

**GREEN BAY PACKERS LOS ANGELES RAMS** 

## WEEK 5

SUNDAY, OCT. 6, 2024 3:25 P.M. CT **SOFI STADIUM** 



Packers Communications • Lambeau Field Atrium • 1265 Lombardi Avenue • Green Bay, WI 54304 920/569-7500 • 920/569-7201 fax

Jason Wahlers, Sarah Quick, Tom Fanning, Nathan LoCascio

#### VOL. XXVI; NO. 10



LOS ANGELES RAMS (1-3)

Sunday, Oct. 6 | SoFi Stadium | 3:25 p.m. CT



The Green Bay Packers return to the road to take on the Los Angeles Rams.

Green Bay has won eight of the last nine regularseason matchups with the Rams and 15 of the last 20. The Packers face the Rams for the fourth consecutive

season, the longest streak between the teams since 1988-97.

- This will be Green Bay's first game at SoFi Stadium and their first contest road contest against the Rams since 2018. The Packers are the only NFC team and one of four NFL teams (Cincinnati, Houston, Indianapolis) that have yet to play a game at SoFi Stadium in the regular season.
- The Packers have won four straight games over the Rams (including playoffs), with a combined point dif-

ferential of plus-51. Green Bay scored 20-plus points in all four games (32, 36, 24, 20). Green Bay has scored 20-plus points in each of the last

12 regular-season games against the Rams Including playoffs, this will be the 100th meeting between the Packers and Rams (Packers lead 50-47-2). The Packers will be looking to beat the Rams in

California for the first time since Dec. 18, 1966. Since 2019, Green Bay is 7-1 against the NFC West in the regular season, an .875 winning percentage that

ranks No. 1 in the NFC and No. 3 in the NFL over that span. The Packers also have a plus-eight turnover differential against the division over that span.

Under Head Coach Matt LaFleur, the Packers are 42-20 against NFC teams, a .677 winning percentage that ranks No. 1 in the conference since 2019.

Last year versus the Rams, QB Jordan Love completed 20 of 26 passes, a 76.9 completion percentage (second highest of his career), along with a TD and a passer rating of 115.5.

TE Luke Musgrave posted his first NFL touchdown catch on a 20-yard grab in the fourth quarter against the Rams last season and finished with a team-high 51 receiving yards on three catches (17.0 avg.)

▶ DL Kenny Clark has posted 4.5 sacks in five games against the Rams (including the postseason). Dating back to 2018, that is the second-most sacks against the Rams by a player behind only 49ers DE Nick Bosa, who has recorded 6.5 sacks in 10 games.

▶ DL Rashan Gary has faced the Rams twice in the regular season and once in the postseason, totaling 2.5 sacks, a forced fumble and seven QB hits

▶ DL Preston Smith has three sacks, six QB hits and a fumble recovery in five regular-season games against the Rams.

► CB Keisean Nixon has faced the Rams twice (2022-23) and has returned four kickoffs for 146 yards (36.5) avg.), including a return of 50-plus yards in each game (52, 51). He was the first NFL player to register a 50-plus yard kick return in consecutive games against the Rams since Seahawks RB Leon Washington (2011-

LB'Quay Walker posted a sack, a forced fumble and two passes defensed in his only game against the Rams (2022).

#### WITH THE CALL

CBS will broadcast the game as play-by-play man Jim Nantz joins analyst Tony Romo in the booth with Tracy Wolfson reporting from the sidelines.

REGULAR-SEASON GAME 5

The game is also available through NFL Sunday Ticket by YouTube.

All Packers games can be heard on the Packers Radio Network, which is made up of 54 stations in Wisconsin, Michigan, Minnesota, Illinois and North and South Dakota. 97.3 The Game – WRNW-Milwaukee begins its third season as the flagship station of the Packers Radio Network. For a map and full listing of radio affiliates, go to packers.com/video/radio-network. Wayne Larrivee (play-by-play) and two-time Packers Pro Bowler Larry McCarren (analyst) call the action. McCarren first joined the team's broadcasts in 1995 and enters his 30th season calling Packers games. After originally being paired together in 1999, McCarren and Larrivee enter their 26th season of broadcasts together. They surpassed Jim Irwin and Max McGee for the most regular-season and postseason games broadcast for the Packers with 313 at the 2018 season opener against Chicago.

The broadcast is also available on Sirius Satellite Radio on channel 106 or 381 or through the app (Packers Radio Network feed).

Compass Media Networks will be broadcasting the game on radio to a national audience with Bill Rosinski (play-by-play) and Merril Hoge (analyst) on the call.

REGULAR SEASON			
Date	Opponent	Time (CT)	TV
Fri., Sept. 6	at Philadelphia Eagles (São Paulo	o) L, 29-34	47,236
Sun., Sept. 15	INDIANAPOLIS COLTS	W, 16-10	77,827
Sun., Sept. 22	at Tennessee Titans	W, 30-14	67,322
Sun., Sept. 29	MINNESOTA VIKINGS (Gold Pkg.	.) L, 29-31	78,335
Sun., Oct. 6	at Los Angeles Rams	3:25 p.m.	CBS
Sun., Oct. 13	ARIZONA CARDINALS	*12 p.m.	FOX
Sun., Oct. 20	HOUSTON TEXANS	*12 p.m.	CBS
Sun., Oct. 27	at Jacksonville Jaguars	*12 p.m.	FOX
Sun., Nov. 3	DETROIT LIONS (Gold Pkg.)	*3:25 p.m.	FOX
Sun., Nov. 10	BYE		
Sun., Nov. 17	at Chicago Bears	*12 p.m.	FOX
Sun., Nov. 24	SAN FRANCISCO 49ERS	*3:25 p.m.	FOX
Thu., Nov. 28	MIAMI DOLPHINS	7:20 p.m.	NBC
Thu., Dec. 5	at Detroit Lions	*7:15 p.m.	Prime
Sun., Dec. 15	at Seattle Seahawks	*7:20 p.m.	NBC
Mon., Dec. 23	NEW ORLEANS SAINTS	*7:15 p.m.	ESPN
Sun., Dec. 29	at Minnesota Vikings	*12 p.m.	FOX
Sat./Sun., Jan. 4/5	CHICAGO BEARS (Gold Pkg.)	TBD	TBD
*—Start time and broadcast may shift due to NFL flexible scheduling			

**NFL POSTSEASON DATES** AFC and NFC Wild Card Playoffs Jan. 11-13 Jan. 18-19 AFC and NFC Divisional Playoffs Jan. 26 AFC and NFC Championship Games

Feb. 9 Super Bowl LIX, Caesars Superdome, New Orleans



# THE DOPE SHEET

#### **HEAD COACH MATT LAFLEUR**

#### LAFLEUR LEADS THE PACK

Head Coach Matt LaFleur (la-flew-er) led the Packers to three straight NFC North titles, is the only coach in franchise history to post 10-plus wins in each of his first three seasons with the team and is the only coach in NFL history to win at least 12 games (13) in each of his first three seasons (2019-21) as an NFL head coach (Elias Sports Bureau).

► LaFleur has led Green Bay to the playoffs in four of his five seasons (2019-21, 2023). The Packers had three postseason wins from 2019-23, No. 7 in the NFL over

that span.

► Per Elias, LaFleur is tied for the second-most wins in NFL history by a head coach in his first five seasons in the league:

Head Coach	Wins In First Five Seasons
1. George Seifert	62 (1989-93)
2t. Matt LaFleur	56 (2019-23)
2t. Mike Smith	56 (2008-12)

- ▶ LaFleur recorded his 50th career regular-season victory as head coach in his 74th career game, becoming the second fastest to 50 wins in team history behind only Vince Lombardi (66 games).
- LaFleur has the highest winning percentage among active head coaches (min. 50 games):

Head Coach	Winning Percentage
1. Matt LaFleur, GB	.667 (58-29-0)
2. Nick Sirianni, PHI	.655 (36-19-0)
3. Andy Reid, PHI/KC	.645 (262-144-1)
4. Sean McDermott, E	BUF .644 (76-42-0)
5. Mike Tomlin, PIT	.634 (176-101-2)

Dating back to 2019, the Packers are tied for the thirdbest regular-season record in the NFL and have the top mark in the NFC:

	Regular-Season
<u>Team</u>	Record (Since 2019)
<ol> <li>Kansas City</li> </ol>	67-20 (.770)
2. Buffalo	61-26 (.701)
3t. Green Bay	58-29 (.667)
3t. Baltimore	58-29 (.667)
5. San Francisco	56-31 (.644)

- ► The Packers have had at least one three-game winning streak in each of the first five seasons under LaFleur.
- LaFleur has guided the Packers to a 33-10 record at home (.767) in the regular season, the **top home mark** in **the NFL** since 2019.
- ➤ Since 2019, Green Bay is 25-19 on the road in the regular season, a .568 winning percentage that is **tied for No. 7 in the NFL** over that span.
- ▶ After beginning the 2023 season 1-4 in one-score games, Green Bay won five of its last six. The Packers' six wins in one-score games tied for No. 4 in the NFL during the 2023 regular season. Green Bay is 1-2 this season and 29-18 in one-score games under LaFleur, a .617 winning percentage that ranks No. 4 in the NFL since 2019 (Pittsburgh, 39-17-1, .693 / Kansas City, 35-16, .686 / Seattle, 33-20, .623).

▶ LaFleur (23-2) tied Guy Chamberlin (23-1-1) for the most wins in NFL history by a head coach in his first

25 regular-season home games (Elias).

➤ 2019-21 was the first time Green Bay won seven-plus games in three straight seasons at Lambeau Field since doing it in three straight years from 2010-12.

LaFleur (39-10, .796, 2019-21) passed George Seifert (38-10, .791, 1989-91) for the most wins by an NFL head coach in his first three seasons in the league (per Elias).

- ▶ LaFleur's 39 wins from 2019-21 tied for the second most by a coach over any three-season span in league history behind Mike Ditka's 40 wins with Chicago from 1985-87 and Reid's 40 with Kansas City from 2020-22 (Elias).
- ► LaFleur is the **only head coach in NFL history** to post 13-plus wins in three straight seasons (Elias).
- ► LaFleur tied Seifert for the **third fastest to 40 wins** by a head coach in NFL history (51 games) behind only Paul Brown (47) and Chuck Knox (50).
- ► LaFleur (33) **tied for the second-most wins** by a head coach in his first 40 regular-season games (Chamberlin, 34: Brown, 33).
- LaFleur reached 30 wins in his first 37 games as a head coach, tied for the third fastest in NFL history (Brown, 37) to reach the 30-win mark (Elias), trailing Seifert (36) and Chamberlin (35).
- According to Elias, LaFleur was the sixth head coach since 1970 to lead his team to the conference championship game in both of his first two seasons as a head coach (2019-20), joining Jim Harbaugh (2011-12), Rex Ryan (2009-10), Barry Switzer (1994-95), Seifert (1989-90) and Don McCafferty (1970-71).
- ▶ LaFleur became just the second NFL head coach since the league went to a divisional format in 1967 to win 13-plus games and a division title in both of his first two seasons (2019-20), joining Seifert (1989-90).
- ► LaFleur (26) posted the **second-most wins in NFL history** by a coach in his first two seasons (2019-20) behind only Seifert (28 in 1989-90).
- ► LaFleur led the biggest one-year win improvement in franchise history in 2019:

<u>Seasons</u> 1. 2018 (6) to 2019 (13)	Win Improvement +7
2t. 1928 (6) to 1929 (12)	+6
2t. 1958 (1) to 1959 (7)	+6
2t. 1971 (4) to 1972 (10)	+6
2t. 1988 (4) to 1989 (10)	+6

► LaFleur is 22-9 (.710) against the NFC North, giving him the **best record in the NFC North/Central** (min. 10 games) according to Elias:

Coach 1. Matt LaFleur	NFC North/Central Record 22-9 (.710)
2. Mike Ditka	58-25 (.699)
3. Bud Grant	80-36-3 (.688)

- ► The Packers' .710 winning percentage in division games is **No. 4** in the NFL since 2019.
- ▶ Green Bay is 11-5 (.688) in division games at home, tied for No. 7 in the NFL since 2019.
- ▶ LaFleur's winning percentage of .917 (11-1) against division opponents in 2019-20 tied for the second best by a coach in his first two seasons as head coach, dating back to 1970 (Mike Tomlin, 11-1, .917 in 2007-08 / Mariucci, 15-1, .938 in 1997-98).
- Among head coaches who began their career since 1970, LaFleur was the **first one** to win his first seven road divisional games (Elias).
- ► LaFleur is the **only coach in NFL history** (Elias) to win his first 10 games against the Bears (Dennis Green won his first six for Minnesota in 1992-94). The 10-game win streak over Chicago tied for the longest by either

team in the history of the series (10 straight by the Packers from 1994-98). Green Bay's 10-game streak against Chicago is tied for its second-longest winning streak against any franchise (15 games, Chicago Cardinals, 1937-46).



Two years after he co-founded the Packers with Curly Lambeau, George Calhoun began writing a piece called The Dope Sheet, which served as the official press release from 1921-24.

# THE DOPE SHEET (Y

#### **NOTES AFTER WEEK 4**

- ► Green Bay started 2-2 for the second straight season. Under Head Coach Matt LaFleur, Green Bay has started with a .500 or better record through the first four games every season (2019-24).
- ▶ The Packers have posted 375-plus yards of total offense in each of the first four games a season for the first time since 2013 and only the third time since the 1970 merger (2011).
- ► Green Bay posted a season-high 465 total yards in Week 4, bringing its season total to 1,640 yards. That is the Packers' most yards through four games since 2020 (1,782) and their fourth most through four games since 2000.
- ► The Packers posted 10 explosive plays in Week 4, bringing their season total to 40, which is tied for their most through four games since 2000 (also 40 in 2020).
- ▶ Dating back to last season, the Packers have posted nine-plus explosive plays in each of their last five games (Week 18 of 2023, Weeks 1-4 of 2024). It is Green Bay's longest streak with nine-plus since a five-game streak in 2011 (Weeks 13-17) and it is the longest current streak in the NFL.
- ► The Packers rank No. 1 in the NFL in explosive plays (run of 12-plus yards or pass of 16-plus yards) and explosive runs this season:

Team 1. Green Bay	Explosive Plays (2024) 40
2. Houston	38
3. Baltimore	36
4t. Detroit	34
4t. Seattle	34

Team	Explosive Runs (2024)
1. Baltimore	19
2. Green Bay	18
<ol><li>Indianapolis</li></ol>	16
4. Arizona	15
5t. Detroit	14
5t. Washington	14

- ► The Packers rank at or near the top of the league in: Offensive Plays of 20-Plus Yards: 24 (No. 1) Runs of 20-Plus Yards: 7 (t-No. 1) Runs of 10-Plus Yards: 21 (No. 2)
  - Completions of 20-plus Yards: 17 (No. 2)
- ▶ Dating back to 2000, the Packers have posted their most explosive runs (18) in the first four games of a season, eclipsing the previous high of 15 in 2020.
- ► The Packers rank in the top 10 of the NFL in the following offensive categories this season:
  Total Yards Per Game: 410.0 (No. 3)
  Yards Per Play: 6.36 (No. 2)

Rushing Yards Per Game: 174.5 (No. 2) Rushing Yards Per Play: 5.37 (No. 3) Passing Yards Per Game: 235.5 (No. 7) Passing Yards Per Play: 7.72 (No. 6)

Sacks Allowed Per Pass Att.: 4.92 (No. 5) Average Time of Possession: 31:54 (No. 7)

Points Per Game: 26.0 (t-No. 6) Sacks Allowed: six (t-No. 5)

► Green Bay has a league-high 474 first-half rushing yards this season (Baltimore is No. 2 with 381). It is the

- most by an NFL team in the first four games of a season since the 2006 Atlanta Falcons (505).
- ► The Packers led the league in points scored on the first possession of the second half in two of the past three seasons (56 in 2023 and 72 in 2021). Green Bay is tied for No. 4 in the NFL on points scored on the first possession of the second half this season:

	Points Scored on First
<u>Team</u>	Possession of Second Half (2024)
1. San Francisco	21
2t. Cinncinnati	20
2t. Kansas City	20
4t. Green Bay	17
4t. Buffalo	17
4t. Philadelphia	17
4t. Washington	17

- ▶ Green Bay's 449 rushing yards in Weeks 2-3 were the most over a two-game span by the Packers in a single season since Nov. 2-10, 2003 (502 yards). It was also the Packers' fifth most over a two-game span in a single season since the 1970 merger.
- ▶ This season was the first time since the merger that the Packers posted 420-plus rushing yards and two or fewer sacks allowed in the first two games of the season. It marked the fifth time it has happened in the NFL since 1970 (San Diego Chargers, 2006 / St. Louis Cardinals, 1979 / Dallas Cowboys, 1978 / Los Angeles Rams, 1976).
- ► Green Bay registered 261 rushing yards on 53 carries (4.9 avg.) in Week 2, the **highest rushing-yardage total in a game** by the Packers since Dec. 28, 2003, vs. Denver (262 yards).
- ▶ The Packers rushed for 163 yards on 21 carries (7.8 avg.) in Week 1, the most rushing yards in a game in team history on 21 or fewer attempts (previous high was 157 yards on 17 carries at Washington on Oct. 10, 2010).
- Green Bay rushed for 237 yards on 24 carries (7.0 avg.) in the first half of Week 2, the first time dating back to 1978 that it rushed for 200-plus yards in either half (per the Elias Sports Bureau).
- In Week 2, the Packers rushed for 164 yards on 20 carries (8.2) in the first quarter, the most by Green Bay in any quarter since it rushed for 166 yards in the third quarter at the St. Louis Cardinals on Sept. 29, 1985 (Elias Sports Bureau). The last NFL team to rush for that many yards in the first quarter of a game was the Denver Broncos (167 yards on Dec. 18, 2011).
- ► The Packers' 53 rushing attempts in Week 2 were their most in a game since they posted 54 attempts vs. Minnesota on Nov. 26, 1978.
- ► The Packers scored 17 points in the first quarter of Week 3, the second most in a first quarter under Head Coach Matt LaFleur behind only the 20 at Detroit in Week 12 last season (Nov. 23, 2023).
- ▶ Week 3 was only the second time in team history (at San Diego, Sept. 24, 1978) that the Packers have posted eight-plus sacks, three-plus takeaways and an INT return for a TD in the same game. Week 3 was the first time since Dec. 26, 1993, vs. the Raiders that the Packers had eight-plus sacks and three-plus takeaways.

# THE DOPE SHEET

- ► The Packers had seven different players register a half-sack or more in Week 3, tied for the second most in a game in team history (since 1982) behind only the eight players on Nov. 4, 2001, vs. Tampa Bay.
- According to the Elias Sports Bureau, this is the first time in team history (since 1933) that the Packers have matched or exceeded their previous season's interception total within the first three games of the season.
- ► Green Bay ranks among the best in the NFL in takeaways, interceptions and interception rate this season:

<u>Team</u> 1. Green Bay	<u>Takeaways (2024)</u> 12
2. Minnesota	10
3t. New Orleans	8
3t. Chicago	8

<u>Team</u>	Interceptions (2024)
1t. Green Bay	8
1t. Minnesota	8
3. New Orleans	6

<u>Team</u>	Interception Rate (2024)
1. Green Bay	6.15
<ol><li>Minnesota</li></ol>	4.55
3. Chicago	4.27
4. New Orleans	4.11
5. Pittsburgh	3.60

- ► The Packers are **tied for the league lead** (Indianapolis and San Francisco) in takeaways by fumble (four).
- ► The 12 takeaways by Green Bay rank No. 2 for the team in the first four games of a season since 1970 (17 in 1996)
- ▶ The eight interceptions are the most by the Packers through the first four games of a season since 2011 (eight).
- ▶ It is the first time since 2003 (Weeks 14-17) that the Packers have had three-plus takeaways in four straight games (Stathead). It is also the longest active streak in the league.
- ► For the first time since 1996, Green Bay has recorded three-plus takeaways in each of the first four games of the season. The Packers are the first NFL team to accomplish the feat since the 2013 Chicago Bears.
- ► The Packers rank No. 6 in the league in third-down defense (30.23 pct.) and No. 7 in sacks/pass attempt (10.00 pct.) this year.
- ► The Packers are No. 1 in the league in turnover differential this season:

Team	Turnover Margin (2024)
1. Green Bay	plus-6
2t. Buffalo	plus-5
2t. L.A. Chargers	plus-5
4t. Minnesota	plus-3
4t. New Orleans	plus-3

- ► S Xavier McKinney became the first player in team history to register an INT in each of his first four games in a Green Bay uniform. Per the Elias Sports Bureau, he is the fourth NFL player since 1970 to post an INT in each of his first four games with a team, joining Bills LB Ken Lee (1972), Giants CB Terry Jackson (1978) and Jets CB Otis Smith (1995).
- McKinney's streak of four straight games with an INT is tied for the second-longest streak in franchise history

- behind only Irv Comp (five in 1943). McKinney is the first Packer with an INT in four straight games since S Nick Collins in 2009. McKinney is the first Green Bay player with four INTs in the first four games of a season since S Darren Sharper in 2000.
- McKinney is the fourth NFL player since 2000 with an interception in each of his team's first four games of a season, joining Trevon Diggs (2021 with Dallas), Devin McCourty (2019 with New England) and Brian Russell (2003 with Minnesota).
- McKinney leads the league with four interceptions this season and CB Jaire Alexander is tied for No. 2 in the NFL with two interceptions:

ı	<u>Player</u>	Interceptions (2024)
ı	1. Xavier McKinney, GB	4
ı	2t. Jaire Alexander, GB,	Eight others 2

- Green Bay is one of two teams in the NFL to have two players with multiple interceptions this season (New Orleans)
- ▶ RB Josh Jacobs ranks No. 7 in the NFL in rushing yards this season:

Player	Rushing Yards (2024)
1. Derrick Henry, BAL	480
2. Jordan Mason, SF	447
3. Saquon Barkley, PHI	435
4. Alvin Kamara, NO	362
5. Jonathan Taylor, IND	349
6. J.K. Dobbins, LAC	342
7. Josh Jacobs, GB	329

- ▶ Jacobs is **tied for No. 7 in the NFL** this season in explosive runs (seven) and runs of 10-plus yards (nine). He is **tied for No. 6 in the league** with three rushes of 20-plus yards (TruMedia).
- ▶ Jacobs ranks No. 10 in the NFL this season with an average of 4.6 yards per rush (min. 50 carries).
- ▶ Jacobs finished with 78 yards from scrimmage (51 rushing, 27 receiving) in Week 4, the ninth time in his last 10 games that he has posted 50-plus yards from scrimmage.
- Jacobs' 128 rushing yards in the first half of Week 2 were the most by a Packer in a first half since RB Ahman Green posted 133 yards vs. Detroit on Sept. 9, 2001.
- Per the Elias Sports Bureau, Jacobs is the first player in team history to have a 150-yard rushing game (Week 2) within his first two games in a Green Bay uniform.
- WR Jayden Reed is the only player in the league since the 1970 merger to post 80-plus receptions, 1,000plus receiving yards, 10-plus receiving TDs and 200plus rushing yards in his first 20 NFL games.
- Reed has 10 total TDs (seven receiving, three rushing) in his last 12 games.
- ▶ Reed registered seven receptions for a career-high 139 yards (19.9 avg.) and a TD in Week 4. In three career games against Minnesota, Reed has posted 17 catches for 311 yards (18.3 avg.) and three TDs.
- Reed has posted 135-plus receiving yards in two games this season, tying for the second-most 135-plus-yard receiving games by a Packer in the first four games of a season:
  - Don Hutson, 1942 3
  - Don Hutson, 1945
  - James Lofton, 1983 2

# THE DOPE SHEET (1941)

Reed ranks near the top of the league in a few offensive categories this season:

Player	Receiving Yards (2024)
1. Nico Collins, HOU	489
2. Malik Nabers, NYG	386
3. DK Metcalf, SEA	366
4. Jauan Jennings, SF	364
5. Justin Jefferson, MI	N 358
6. Jayden Reed, GB	336

<u>Player</u>	Receiving Avg. (2024)
1. Alec Pierce, IND	23.40
2. Jameson Williams, D	ET 22.23
3. Tutu Atwell, LAR	20.27
4. Jayden Reed, GB	19.76
5. Justin Jefferson, MIN	17.90

Player ScrYd/Pl	ay (2024, Min. 250 Scr. Yds.)
1. Jameson Williams,	DET 19.4
2. Jayden Reed, GB	18.6
3. Justin Jefferson, M	IN 17.9

- Among players with 15-plus receptions, Reed's average of 19.8 yards per catch is the third-best mark by a Packer through the first four games of the season since the 1970 AFL-NFL merger behind only James Lofton (22.7 in 1983) and Carroll Dale (20.1 in 1970).
- ▶ Reed is the first NFL wide receiver to post a TD run of 30-plus yards in back-to-back seasons (2023-24) since Eagles WR DeSean Jackson and Jets WR Brad Smith did so in 2009-10.
- ▶ Reed is the **only WR** in **NFL** history (since 1950) to register 195-plus receiving yards and 85-plus rushing yards in the first three games of a season (2024).
- ▶ Reed led the Packers with 138 yards on four receptions (34.5 avg.), including a 70-yard TD, and registered a 33-yard rushing TD in Week 1. He became the **fifth NFL player since 1970** to record a 70-plus-yard TD reception and a 30-plus-yard TD run in the same game:
  - Delvin Williams, SF 11/07/1976 vs WAS (80-yard TD rush, 85-yard TD reception)
  - Curtis Dickey, BAL 09/18/1983 at BUF (33-yard TD rush, 72-yard TD reception)
  - Herschel Walker, DAL 12/14/1986 vs PHI (84-yard TD rush, 84-yard TD reception)
  - Ezekiel Elliott, DAL 11/13/2016 at PIT (32-yard TD rush, 83-yard TD reception)
- ▶ The Packers are the **only team in the NFL** to have two players with 375-plus yards from scrimmage (Reed is No. 7 with 427 and Jacobs is No. 11 with 381) this season. It is just the third time in team history that the Packers have had two players post 375-plus yards from scrimmage in the first four games:
  - Dorsey Levens/Antonio Freeman, 1999
  - Ahman Green/Javon Walker, 2004
- ▶ QB Jordan Love posted career highs for passing yards (389), passing TDs (four) and completions (32) in Week 4 vs. Minnesota. It marked just the third time in franchise history that a Packers QB has posted 375-plus passing yards, four-plus TD passes and 30-plus completions in a game as he joins Matt Flynn (vs. Detroit on Jan. 1, 2012) and Aaron Rodgers (vs. Washington on Sept. 15, 2013).
- ► Love has thrown multiple TD passes in 10 of his last 11 games, posting 26 TD passes in those 11 contests.

- ▶ DL Devonte Wyatt is the only Green Bay defensive lineman since 2008 to register three-plus sacks and six-plus tackles for a loss in the first four games of a season
- ▶ In Week 3 at Tennessee, QB Malik Willis became the fourth NFL player to post 200-plus passing yards, a passing TD, no INTs and a 120-plus passer rating along with 70-plus rushing yards, a rushing TD and an average of 12-plus yards per carry:
  - Lamar Jackson, vs. Miami, 9/18/22
  - Russell Wilson, at Arizona, 12/21/14
  - Randall Cunningham, vs. New England, 11/4/90
- ▶ In Week 3, Willis posted the second-most rushing yards (73) by a Packers QB (since 1960) behind only Don Majkowski's 88 yards at Detroit on Sept. 30, 1990.
- ▶ Willis is the only NFL QB since the 1970 merger to post a 120-plus passer rating and 40-plus rushing yards in both of his first two starts with a team.
- ▶ Willis became the **first NFL QB** with 150-plus passing yards and 70-plus rushing yards (158/73) in a first half (Week 3) since Jackson (168/111) vs. Cincinnati on 10/13/19.
- Willis (126.8 rating in Week 2 and 120.9 rating in Week 3) is the fifth NFL player since 1970 with a passer rating of 120-or-higher in his first two starts with a team, joining Brad Johnson (1999 with Washington), Jeff George (1994 with Atlanta), Jim Plunkett (1980 with the Oakland Raiders) and John Hadl (1973 with the Los Angeles Rams).
- WR Dontayvion Wicks matched his career high with two TD receptions in Week 4, finishing with five grabs for 78 yards (15.6 avg.).
- ► TE Tucker Kraft matched his career high with six receptions for a season-high 53 yards (8.8 avg.) and a TD in Week 4.
- CB Keisean Nixon posted his second sack of the season in Week 4, forcing a fumble on a fourth-quarter sack that was recovered by LB Edgerrin Cooper, the first fumble recovery of his NFL career.
- DL Preston Smith played in his 150th career regularseason game in Week 4.
- P Daniel Whelan posted a career-long 74-yard punt in the second quarter of Week 4. Dating back to 2000, it was the second-longest punt by a Packer behind only Corey Bojorquez's 82-yarder at Chicago on Oct. 17, 2021.
- Whelan registered a 60.0-yard average on his three punts in Week 4, the top mark by a Green Bay punter (min. three punts) since Boyd Dowler recorded a 62.0yard average on three punts vs. San Francisco on Oct. 21, 1962.
- ▶ Whelan's net average of 56.7 yards on his three punts in Week 4 was the top mark by a Packer punter (since 1976) with three-plus punts in a game, topping Tim Masthay's mark of 55.3 yards on three punts at Minnesota on Oct. 23, 2011. Whelan's 56.7-yard net average on Sunday was the top mark by an NFL punter (min. three punts) since Seahawks P Michael Dickson averaged 57.5 yards on six punts at Denver on Sept. 9, 2018.
- ▶ S Evan Williams recorded the first INT of his career on the final play of the win over the Colts in Week 2, the first Packer to register an interception within his first two NFL games since S Jerron McMillian in 2012.

# THE DOPE ON THIS WEEK'S

OPPONENT: Packers at Rams:

> All-time, regular season: 48-46-2 All-time, postseason: 2-1 (0-1 at Rams) All-time, at Rams (regular season): 17-27-2 (7-25-1

in Los Angeles)

Streaks: Green Bay has won the last four games played against the Rams, including playoffs. Last meeting, regular season: Nov. 5, 2023, Lambeau Field, Packers won, 20-3

#### COACHES CAPSULES

Matt LaFleur: 58-29-0, .667; (3-4 postseason); 6th NFL

Sean McVay: 71-48-0, .597; (7-4 postseason); 8th NFL

Head to Head: LaFleur 4-0 vs. McVav

vs. Opponent: LaFleur 4-0 vs. Rams; McVay 1-4 vs.

MATT LaFLEUR...In his sixth season as the Packers' 15th head coach.

- Is in his 16th season in the NFL, having previously served as an offensive coordinator for two seasons (Los Angeles Rams, 2017; Tennessee Titans, 2018), a quarterbacks coach for six seasons (Washington Redskins, 2010-13; Atlanta Falcons, 2015-16), and an offensive assistant for two seasons (Houston Texans, 2008-09)
- In his first five seasons leading the Packers, authored one of the greatest starts to a head-coaching career in NFL history. Per the Elias Sports Bureau, his 56 wins are tied for the second most in league history by a head coach in his first five seasons in the NFL, trailing only George Seifert (62 in 1989-93).
- ▶ Became the first coach in NFL history to post 13-plus wins in three straight seasons and his 39 wins from 2019-21 passed Seifert (38) for the most wins by an NFL head coach in his first three seasons in the league (Elias). His 39 wins are also tied for the second most by à coach over any three-season span in league history, trailing only Andy Reid's 40 wins with the Kansas City Chiefs from 2020-22 and Mike Ditka's 40 wins with the Chicago Bears from 1985-87 (Elias).
- In his first season leading the Packers in 2019, became the first coach in club history to lead the team to the playoffs in his debut season. Also led the largest oneyear win improvement in team history (plus-seven wins).

SEAN McVAY...In his eighth season as the Rams' 23rd head coach.

- ► Spent seven years (2010-2016) in various roles, including his final three as offensive coordinator (2014-16), with the Washington Redskins prior to being named head coach of the Rams.
- ► Has led the Rams to five postseason berths, two Super Bowl appearances and one Super Bowl victory in his seven seasons as head coach.
- Became the youngest head coach in NFL history to lead his team to a Super Bowl (2018) at the age of 33 and also to win a Super Bowl (2021) at the age of 36.
- Named Associated Press Coach of Year following his first season in Los Angeles, and is the youngest coach to ever win the award.

#### THE PACKERS-RAMS SERIES

- The first meeting between these two franchises came in 1937 when the Rams were located in Cleveland, and Green Bay went on to post a 12-1-1 record through the first 14 meetings between the teams.
- ▶ The Packers and the Rams have met three times in the postseason with Green Bay holding a 2-1 record. The most recent postseason meeting was when the Packers defeated the Rams, 32-18, in the 2020 NFC Divisional Playoff.
- Green Bay has won nine of the last 10 games played, scoring 20-plus points in each contest and averaging
- 28.6 points per game against the Rams in that span.

  This will be the first game the Packers will play at SoFi Stadium, which opened in 2020.

NOTABLE CONNECTIONS

Packers head coach Matt LaFleur served as the offensive coordinator for the Rams in 2017 under Rams head coach Sean McVay...LaFleur's brother, Mike, is the offensive coordinator for the Rams...LaFleur (2010-13), Packers assistant DL coach Vince Oghobaase (2010 – practice squad player), DL Preston Smith (2015-16), McVay (2010-16), Rams pass game coordinator/assistant head coach Aubrey Pleasant (2013-16) and QBs coach Dave Ragone (2015) were part of Washington's organization as various times...Packers players with connections to California: DL Kenny Clark Rialto, UCLA), WR Romeo Doubs (Los Angeles), QB Jordan Love (Bakersfield), DL Arron Mosby (Sanger, Fresno State), CB Keisean Nixon (Los Angeles), LS Matt Orzech (Menifee, Azusa Pacific), G Sean Rhyan (San Juan Capistrano, UCLA), Azusa Pacific), G Sean Rhyan (San Juan Capistrano, UCLA), P Daniel Whelan (Rancho Mirage, UC Davis), Evan Williams (Mountain View, Fresno State)...Packers offensive assistant Sean Mannion was drafted by the Rams in the third round (No. 89 overall) of the 2015 NFL Draft and played for the team for four seasons (2015-18)...Mannion was born in San Jose, Calif, and attended Foothill High School in Pleasonton, Calif. ...Orzech played for the Rams in 2021-22 and won a Super Rowl with the team (2021). Packers 22 and won a Super Bowl with the team (2021)...Packers national scout Sam Seale played for the Rams in 1993... Packers running backs coaching Ben Sirmans held the same position on the Rams' coaching staff from 2012-15... Packers offensive coordinator Adam Stenavich coached the offensive line at San Jose State University from 2015-16... Packers assistant special teams coach Byron Storer was born in Modesto, Calif., and played collegiate football at Cal (2004-06)...Rams running backs coach Ron Gould was on the staff at California when Storer played for the Golden Bears...Packers strength and conditioning assistant Todd Hunt attended Mater Dei High School in Santa, Ana, Calif., was a defensive end at Fresno State (2011-15) and served as a graduate assistant for the Bulldogs in 2016-17... Rams inside LB coach Greg Williams served as the Packers' Rams inside LB coach Greg Williams served as the Packers' passing game coordinator (defense) in 2023...Rams OL Rob Havenstein played at the University of Wisconsin (2010-14)...Rams OL Logan Bruss is from Kimberly, Wis, and played at Wisconsin (2018-21)...Pleasant played collegiate football at Wisconsin (2005-08) and also served as an offensive consultant for the Packers for part of the 2022 season...Pleasant coached with Stenavich at Michigan (2011.12). Bams senior analyst Scott Frest was Michigan (2011-12)...Rams senior analyst Scott Frost was with the Packers as a player in 2001-02...McVay (2008), Packers special teams coordinator/assistant head coach Rich Bisaccia (2002-10), Storer (player, 2008-09; coach, 2010-11) and Rams WRs coach Eric Yarber (2010-11) were all part of the Buccaneers organization...Stenavich and Mike LaFleur served together on the 49ers' coaching staff from 2017-18...Mike LaFleur began his NFL coaching career in Cloudhard as an interest in 2014 with 1.00 cloud as an in Cleveland as an intern in 2014 while Packers defensive coordinator Jeff Hafley and DBs coach Ryan Downard were on the Browns' staff...Hafley (2016-18), Stenavich (2017-18), Oghobaase (2016-17), and Packers strength and conditioning coordinator Aaron Hill (2019-23) were on San Francisco's staff with Mike LaFleur (2017-20)...Hafley coached the secondary at the University of Pittsburgh when Williams was a graduate assistant for the team in 2008...Bisaccia (2011-12), Storer (2012-13) and Williams (2009-15) coached together for the Chargers...Rams game management coordinator John Streicher served as the Titans' assistant to the head coach in 2018 when Matt LaFleur was Tennessee's offensive coordinator...Packers QBs coach Tom Clements (2019-20), Grosso (2019-22) and Williams (2019-22) coached for the Cardinals...Packers passing game coordinator (defense) Derrick Ansley and Rams run game coordinator/DL coach Giff Smith were on the Chargers' staff together from 2021-23...Rams assistant OL coach Zak Kromer was a coaching assistant for the Bills when Packers passing game coordinator Jason Vrable and DL coach Jason Rebrovich were on Buffalo's staff...Packers TEs coach John Dunn, Ragone and Rams senior assistant Sean Desai were on the Bears' staff together in 2016-17... Rams senior assistant Jerry Schuplinski was on the Raiders staff as a senior offensive assistant (2022) and TEs coach (2022) who PR Jerk Jacks elsever for Lee Jeans (2023) when RB Josh Jacobs played for Las Vegas.

#### LAST MEETING, REGULAR SEASON

Nov. 5, 2023, Lambeau Field, Packers won, 20-3
Packers QB Jordan Love completed 20 of 26 passes for 228 yards and a TD, which was a 20-yard pass to TE Luke Musgrave for his first career TD reception.

Packers RB Aaron Jones rushed for 73 yards on 20 carries (3.7 avg.) and also scored on a 3-yard TD run.

Rams QB Brett Rypien connected on 13 of 28 passes for 130 yards with an INT.

Green Bay held the Rams to just 68 rushing yards on 26 attempts (2.6 avg.) and did not allow a TD.

# THE DOPE SHEET (Y

#### A LOOK AT THE SCHEDULE

The Green Bay Packers' 2024 NFL schedule will feature 17 regular-season games and three preseason games. It is highlighted by five prime-time contests (subject to flexible scheduling) on the original schedule for the 11th straight year (2014-24). Of the 14 opponents on the schedule, 11 of those teams finished with a record of .500-plus last season, tied for the third most in the NFL behind the 12 that Cleveland and Baltimore face. The Packers have seven games against 2023 playoff teams.

- ▶ With the three-game preseason schedule implemented in 2021, the Packers will alternate between hosting one and two preseason games each year. This year, the Packers will start with two road games, first at the Cleveland Browns and then at the Denver Broncos. The Baltimore Ravens will come to Lambeau Field to close out the preseason. The matchup with the Ravens is designated as the Packers Give Back Game, with a benefiting charity to be highlighted through the game and surrounding activities.
- ▶ This year will be the first time that nine regular-season games will be played at Lambeau Field. As previously announced, the Gold package will receive the ninth regular-season game this year, the first year the ninth game will be hosted at Lambeau Field. Green package season ticket holders will receive their typical allotment of regular-season games (six) and will also receive this year's preseason contest. The next time Lambeau Field hosts the ninth regular-season game, the Green package will receive that game and the Gold package will receive the preseason contest.
- ➤ The Packers opened the season in São Paulo, Brazil, marking the sixth straight year and the 10th time in the last 12 seasons that Green Bay has started the season as the road team. Green Bay is the only team in the NFL to open the season as the road team each of the last six years (2019-24).
- Week 2 saw Green Bay facing the Indianapolis Colts in the home opener, marking the first time the Packers faced an AFC team in the home opener since 2014 against the New York Jets.
- Green Bay went back on the road in Week 3 as it traveled to Nashville to take on the Tennessee Titans. It was the earliest visit to Nashville to play the Titans and the second-earliest visit against the franchise (Week 1 at Houston Oilers in 1983).
- ► The first NFC North opponent the Packers faced was the Minnesota Vikings at home in Week 4.
- Green Bay faces a pair of NFC West teams in Weeks 5-6. First, the Packers go to Los Angeles to play the Rams, who Green Bay has won eight of the last nine regular season matchups against, before welcoming the Arizona Cardinals to Lambeau Field. Dating back to 1955, Green Bay is 8-1 against the Cardinals at home.
- ▶ Green Bay will take on a couple AFC teams after that with a home game against the Houston Texans in Week 7 and a road trip to take on the Jacksonville Jaguars in Week 8. The Packers hold a 4-1 lead in the Texans series, including wins in the last three contests and are 5-2 against the Jaguars, including wins in each of the last three matchups.
- ▶ A home game against the Detroit Lions in Week 9 will precede the bye week, which comes in Week 10 for the first time since 2012. It marks the fourth time in six seasons under Head Coach Matt LaFleur that the Packers' bye has been Week 10 or later.

- ► The Packers stay in the division for a matchup at the Chicago Bears in Week 11. Including a 2010 playoff victory at Chicago, Green Bay has won 25 of the last 30 meetings between the rivals at Soldier Field, including 13 of the last 14.
- ▶ Week 12 will see Green Bay welcome the San Francisco 49ers to Lambeau Field. The Packers have won seven of the last eight regular-season home games against the 49ers.
- ▶ Week 13 will be a short week for the Packers as they will play at home against the Miami Dolphins on Thanksgiving night. It is the second straight year that Green Bay has played on Thanksgiving but only the second time at home on the holiday since 1923 (Chicago, 2015). It starts a run of four consecutive prime-time games, which would be the first time the Packers have played four straight prime-time games in a single season since the merger (Elias Sports Bureau).
- ► The Packers start December on Thursday night in Week 14 at Detroit, where Green Bay has won three of the last five contests.
- ▶ The Packers go west in Week 15 to face the Seattle Seahawks on a Sunday night. Green Bay has not played at Seattle since 2018 and the Packers last won in Seattle in 2008.
- ► For the 32nd straight season (1993-2024), Green Bay will play on *Monday Night Football* as it hosts the New Orleans Saints in Week 16.
- ► For the fourth straight season and the fifth time in the last six years, the Packers will finish the regular season with back-to-back NFC North contests. For the second consecutive season, they will travel a state over to take on the Vikings in Week 17 and then return home to face the Bears in the season finale on a date and time to be determined.

#### A CLOSER LOOK AT THE 2024 OPPONENTS:

		Last Overall	Last Lambeau Field
Home Games	'23 Record	Meeting/Result	Meeting/Result
Colts	9-8	11/22/20, L, 34-31 (OT)	11/6/16, L, 31-26
Vikings	7-10	12/31/23, W, 33-10	10/29/23, L, 24-10
Cardinals	4-13	10/5/20, W, 30-16	10/5/20, W, 30-16
Texans	10-7	10/25/20, W, 35-20	12/4/16, W, 21-13
Lions	12-5	11/23/23, W, 29-22	9/28/23, L, 34-20
49ers	12-5	^1/20/24, L, 24-21	^1/22/22, L, 13-10
Dolphins	11-6	12/25/22, W, 26-20	11/11/18, W, 31-12
Saints	9-8	9/24/23, W, 18-17	9/24/23, W, 18-17
Bears	7-10	1/7/24, W, 17-9	1/7/24, W, 17-9
Totals	81-72	(.529)	

		Last Overall	Last Meeting
Road Games	'23 Record	Meeting/Result	at Site/Result
Eagles	11-6	11/27/22, L, 40-33	11/27/22, L, 40-33
Titans	6-11	11/17/22, L, 27-17	11/13/16, L, 47-25
Rams	10-7	11/5/23, W, 20-3	10/28/18, L, 29-27
Jaguars	9-8	11/15/20, W, 24-20	9/11/16, W, 27-23
Bears	7-10	1/7/24, W, 17-9	9/10/23, W, 38-20
Lions	12-5	11/23/23, W, 29-22	11/23/23, W, 29-22
Seahawks	9-8	11/14/21, W, 17-0	11/15/18, L, 27-24
Vikings	7-10	12/31/23, W, 33-10	12/31/23, W, 33-10
Totals	71-65	(.522)	
Overall	152-137	(.526)	

- + NFC Wild Card Playoff
- ^ NFC Divisional Playoff
- \* NFC Championship

#### CONSECUTIVE-SELLOUT STREAK

Due to health-and-safety concerns, the Packers made the decision to first not have fans at home games and then to sell a limited number tickets to a few home games in 2020 due to the pandemic, which put a pause to the franchise's sellout streak. The Packers were happy to welcome back full crowds for the 2021 season and after Week 4 against the Minnesota Vikings this season, the sellout streak moved to 375 regular-season games at Lambeau Field (not including replacement games).

- ▶ The league's longest-tenured stadium, Lambeau Field is hosting its 66th season of football in 2022. For the victory over Seattle in the Divisional round of the 2019 playoffs, 78,998 Packers fans filled Lambeau Field for the second-highest paid attendance in stadium history (79,704 in the Divisional round of the 2014 playoffs versus Dallas).
- Across American professional sports, only Boston's Fenway Park (1912) and Chicago's Wrigley Field (1914) have longer tenures.
- ► Including the postseason, Green Bay is 277-137-6 (.667) at Lambeau Field (1957-2024).
- ▶ Under Head Coach Matt LaFleur, the Packers are 35-11 at home (including the postseason), a .761 winning percentage that ranks No. 1 in the NFL since 2019 (Kansas City ranks No. 2, 41-13, .759).

#### PACKERS DIGITAL AND SOCIAL MEDIA

Media and fans can visit www.packers.com and follow the Packers on social media for the most up-to-date information throughout the season.

- On-demand video clips of all general manager, head coach, coordinator and player interviews will be available on the website.
- Video conferences will be live streamed on packers. com, the Packers' mobile app, CTV app (Apple TV, Roku, Amazon Fire TV), Facebook, X/Twitter, and YouTube.
- Daily written stories covering practice and interviews with Head Coach Matt LaFleur, assistant coaches and players will be available on the website.
- ► Fun 'off-the field' videos will be shared to give fans a closer look at this year's team.
- ► Follow the Packers on social media on Instagram, TikTok, Facebook, X, Snapchat, and YouTube.

#### REPLAY CHALLENGES - REGULAR SEASON

ı	Packers		
١	<u>Season</u>	Challenge Used	Challenge Overturned
١	2024	2	0
١	2023	7	2
١	2022	6	4
١	2021	7	3
١	2020	3	2
١	2019	8	4
١	2018	3	1
١	2017	3	2
١	2016	5	3
١	2015	5	4
١	2014	3	0
١	2013	5	2
١	2012	8	5
١	2011	9	5
١	2010	6	3
١	2009	14	5
١	2008	7	4
١	2007	11	5
١	2006	4	2
١	2005	7	1

Opponent				
Season	Challenge Used	Challenge Overturned		
2024	3	3		
2023	6	3		
2022	4	3		
2021	5	3		
2020	7	5		
2019	9	3		
2018	4	4		
2017	8	6		
2016	4	2		
2015	4	1		
2014	5	3		
2013	5	4		
2012	4	2		
2011	7	3		
2010	11	3		
2009	8	2		
2008	8	1		
2007	5	0		
2006	11	4		
2005	6	0		

## PRONUNCIATION GUIDE

PLAYERS	
Jaire Alexanderji-air	
Corey Ballentine BAL-en-tine	
Romeo DoubsDOBBS	
Kingsley Enagbare ee-nag-BAR-ee	
Elgton Jenkins EL-ton	
Keisean Nixon KEY-shawn	
Kitan Oladapo	
Matt Orzech OR-zick	
Robert Rochell roh-SHELL	
Lecitus Smithluh-SEET-us	
Carrington Valentine	
Daniel WhelanWEE-lan	
Dontayvion Wicksdon-TAY-vee-in	

#### COACHES/FRONT OFFICE

Rich Bisacciabis-SOTCH-ee-uh
Anthony Campanile camp-uh-nell-ee
Tom Clements
Wendel Davis
Ryan Downard DOWN-erd
Sean DugganDUG-an
Rob Grosso
Brian Gutekunst
Matt LaFleur la-flew-er
Ryan Mahaffeymuh-HAFF-ee
Vince Oghobaase oh-guh-BAH-see
Jason Rebrovichreb-row-vitch
Adam Stenavich STEN-uh-vitch

# THE DOPE SHEET (1941)

#### **BRIAN GUTEKUNST INTERVIEWS**

One-on-one interviews with Gutekunst should be arranged through Jason Wahlers (wahlersj@packers. com).

#### MATT LaFLEUR PRESS CONFERENCES

- ▶ During the regular season, LaFleur generally will be available in-person to media in the media auditorium on Monday, Wednesday, Thursday, Friday and after games.
- One-on-one interviews with LaFleur should be arranged through Jason Wahlers (wahlersj@packers. com).

#### PLAYER INTERVIEWS

- During the regular season, players on the active roster will be available in-person to media in the locker room generally on Monday, Wednesday, Thursday, Friday and following games.
- ► All interviews with players on the practice squad or injured reserve need to be requested and approved through the communications department.
- At the conclusion of all games, players will be made available following the NFL's standard "cooling-off" period.
- ▶ Any requests to interview players other than on the aforementioned days should be directed to a member of the Packers' communications department.

#### ASSISTANT COACH AVAILABILITY

- ► Coordinators Adam Stenavich (offense), Jeff Hafley (defense) and Rich Bisaccia (special teams) will continue to serve as primary spokesmen in their respective areas.
- During the regular season, coordinators will be available in-person to a limited number of media in the media auditorium once a week. Offensive and defensive position coaches generally will be available inperson. Specific availability will be included in our weekly advisory.
- ► Following games, LaFleur will be the only coach available to the media.
- Position coaches are available for questions on specific players and their position group only. Broader interview topics need to be directed to the respective coordinators.
- No assistant coach should be contacted directly by telephone (at his desk, home or on his cell phone), or by email. All interviews must be arranged through the communications department.
- Sarah Quick (quicks@packers.com) serves as the primary contact for assistant coaches. In her absence, feel free to contact another member of the communications staff.

# PRACTICE ACCESS, PHOTOGRAPHY AND SOCIAL-MEDIA GUIDELINES

- ▶ During the regular season, practices will be open to local media who regularly cover the team for designated periods during the beginning of each session. Also as in prior years, photo/video opportunities will be limited to the beginning portions of practice.
- ► The team reserves the right to limit photography/ video to certain periods for competitive reasons. This restriction applies to both training-camp and regularseason practices.
- During practice periods in which B-roll and still photography are NOT permitted, the media may not utilize camera phones, either. The communications staff will alert the media of the permissible "shooting" periods before and during each practice.
- Video of practice or press conferences by an individual or media outlet can be posted on social-media sites in compliance with the NFL online-content policy.
- No live-streaming or live broadcast of practice or press conferences or open locker room is permitted by an individual or media outlet at any time on any platform.
- NO entries about specific schemes, personnel groupings or anything that might be related in any way to game planning. If you have ANY questions about this, please ask a member of the Packers' communications staff before posting.
- ▶ NO entries regarding "football communications," including specific exchanges between coaches and players that might be overheard. Acknowledgement that the conversation occurred is acceptable, but we ask that the details of the conversation be withheld.
- ▶ NO detailed speculation as to the potential nature or severity of an injury. Once again, acknowledging that an injury occurred and providing general details (i.e., "right leg ..." or "left wrist ...") is permitted, but anything beyond that would be purely speculative and possibly inaccurate.
- Media are NOT permitted to photograph or shoot b-roll of injured players rehabbing on the practice field.
- Photographers (video and still) are asked to avoid filming, photographing, printing and/or airing any shots of any injury situation, while the injury occurs, while trainers attend to/treat the injured player, and while the player is leaving the field, either on his own or with aid. This includes minor injuries.
- ▶ Tripods are not allowed to be used while filming from the sideline.

#### **NFL ONLINE-CONTENT POLICY**

Accredited Organizations may supplement its traditional media distribution platform (e.g., newspaper, television, radio) with other new media distribution platforms that it controls (e.g., websites, official social

media accounts, applications, podcasts), provided that, with respect to such new media distribution platforms: (i) any use of film or video or digital still images is limited to a reasonable amount or number (as applicable), and used only to illustrate or support news and editorial coverage of the Game or Event (as opposed to use in connection with or on commercial products (e.g., apparel, posters, commemorative programs, or other types of souvenir or other merchandise, or sponsored content) purposes; (ii) any use of film or video or digital still images is not used to create Simulated Video of game action; (iii) no video of game action is used (except that, if the Accredited Organization is a television broadcaster, Game or Event highlights may be shown as part of a single, non-archived, online "simulcast" of any regularly scheduled television news programming the Accredited Organization may broadcast, provided it adheres to the limits on such broadcasts set forth below); and (iv) use of non-game audio and video content obtained as a result of credentialed card access (e.g., press conferences, training camp, practice and/or interviews at NFL venues or events): (1) must be limited to 90 seconds maximum per day (180 seconds maximum -- 90 seconds per Member Club -- in two-Member Club markets), (2) may not be posted or streamed "live" or in real time in any form or medium and may not be archived (i.e., made available for on-demand public access for more than 24 hours after posting, etc.), (3) may appear only in an editorial context (i.e., no sponsorship, merchandising or advertising integrated with or around the content, including digital advertising, etc.), and (4) must be accompanied by links back to NFL.com and to the applicable Member Club's web site.

#### INJURY INFORMATION

▶ All injury information will be issued by Head Coach Matt LaFleur. Please do not address injury questions to another coach or staff member.

#### **CELL PHONES**

▶ The team does not tolerate cell-phone distractions at practice. Please set all phones to off or vibrate. Phone conversations are strongly discouraged, but if necessary, should be conducted well away from the field.

#### POOL REPORTER

As assigned by the Professional Football Writers of America (PFWA), the Green Bay pool reporter for this season is Rob Demovsky of ESPN.com.

#### MISCELLANEOUS

► All items brought to practice (cameras, bags, tripods, equipment, etc.) should be stored against the wall,

- away from the field, for safety reasons.
- ► Food is not allowed during practice.
- ► Any equipment not stored should be held at all times; when avoiding oncoming action, it is important that anything in your possession moves as you move.
- No players or coaches may be actively engaged in conversation or interviewed while practice is in progress.

#### **CREDENTIALS**

▶ All credential requests may be requested through Sarah Quick, assistant director of communications, via email: quicks@packers.com. All media must now register in Accredit. Credentials will not be mailed. Credentials can be picked up on gameday at Media Will Call on the south side of the stadium near the Invisalign Gate. Media Will Call opens four hours prior to kickoff.

#### PHOTO CREDENTIALS

▶ Photo credentials will not be issued to freelance photographers unless on a specific assignment from an accredited organization. Credentials are not provided to "grips" due to space limitations.

#### STADIUM ACCESS

▶ Please enter through the loading dock/security entrance with your 2024 non-gameday credential. Those with a simplex card can enter through the media workroom entrance. Please email Sarah Quick (quicks@packers.com) if a day pass is needed.

#### **GAME-CREDENTIAL DEADLINES**

- ▶ Following are credential application deadlines for the Packers' regular-season games. All written requests should be directed to Sarah Quick via email at quicks@ packers.com.
- ▶ at Los Angeles Rams Monday, Sept. 30 by 10 a.m.
- vs. Arizona Cardinals Wednesday, Oct. 9 by 12 noon
- vs. Houston Texans Wednesday, Oct. 16 by 12 noon
- ▶ at Jacksonville Jaguars Monday, Oct. 21 by 10 a.m.
- ▶ vs. Detroit Lions Wednesday, Oct. 30 by 12 noon ▶ at Chicago Bears - Monday, Nov. 11 by 10 a.m.
- vs. San Francisco 49ers Wednesday, Nov. 20 by noon
- vs. Miami Dolphins Monday, Nov. 25 by 10 a.m.
- ▶ at Detroit Lions Thursday, Nov. 28 by noon
- ▶ at Seattle Seahawks Monday, Dec. 9 by 10 a.m. vs. New Orleans Saints - Wednesday, Dec. 18 by noon
- ▶ at Minnesota Vikings Monday, Dec. 23 at 10 a.m.
- vs. Chicago Bears Tuesday, Dec. 31 by 12 noon

# ROSTER/ALPHABETICAL

NO.	NAME		HT		DOB	EXP	COLLEGE	HOMETOWN	HOW ACQ
23	Alexander, Jaire	CB	5-10	196	2/9/1997	7	Louisville	Mint Hill, N.C.	D1-18
39	Anderson, Zayne	S	6-2	206	1/3/1997	2	Brigham Young	Stansbury Park, Utah	W-23 (Buf.)
26	Ballentine, Corey	CB	5-11	196	4/13/1996	6	Washburn	Tecumseh, Kan.	FA-22
30	Brooks, Chris	RB	6-1	219	1/11/2000	2	Brigham Young	Oceanside, Calif.	FA-24
94	Brooks, Karl	DL		296	5/8/2000	2	Bowling Green	Lansing, Mich.	D6a-23
0	Bullard, Javon	S	5-10	198	9/5/2002	R	Georgia	Milledgeville, Ga.	D2b-24
97	Clark, Kenny	DL	6-3		10/4/1995	9	UCLA	Rialto, Calif.	D1-16
6	Cooper, Edgerrin	LB	6-2		11/17/2001	Ř	Texas A&M	Covington, La.	D2a-24
7	Cox Jr., Brenton	DL	6-4		1/30/2000	2	Florida	Stockbridge, Ga.	FA-23
73	Dillard, Andre	T	6-5		10/3/1995	6	Washington State	Woodinville, Wash.	FA-24
37	Doubs, Romeo	WR	6-2		4/13/2000	3	Nevada	Los Angeles, Calif.	D4a-22
55	Enagbare, Kingsley	DI	6-4		1/18/2000	3	South Carolina	Atlanta, Ga.	D5-22
52	Gary, Rashan	DL	6-5		12/3/1997	6	Michigan	Paramus, N.J.	D1a-19
79	Glover, Travis	T	6-6		8/17/2000	R	Georgia State	Vienna, Ga.	D1a-19
		WR				n 2			
18	Heath, Malik		6-2	213	3/31/2000		Mississippi	Jackson, Miss.	FA-23
59	Hopper, Ty'Ron	LB	6-2	228	4/26/2001	R	Missouri	Roswell, Ga.	D3b-24
8	Jacobs, Josh	RB		223	2/11/1998	6	Alabama	Tulsa, Okla.	UFA (LV)-24
74	Jenkins, Elgton	G/T	6-5	311	12/26/1995	6	Mississippi State	Clarksdale, Miss.	D2-19
35	Kraft, Tucker	TE	6-5		11/3/2000	2	South Dakota State	Timber Lake, S.D.	D3-23
10	Love, Jordan	QB	6-4		11/2/1998	5	Utah State	Bakersfield, Calif.	D1-20
58	McDuffie, Isaiah	LB	6-1		7/21/1999	4	Boston College	Buffalo, N.Y.	D6b-21
29	McKinney, Xavier	S	6-0		8/9/1999	5	Alabama	Roswell, Ga.	UFA (NYG)-24
30	Melton, Bo	WR	5-11	189	5/18/1999	1	Rutgers	Egg Harbor City, N.J.	FA-22 (PS-Sea.)
62	Monk, Jacob	C/G	6-3	308	6/4/2001	R	Duke	Wendell, N.C.	D5a-24
77	Morgan, Jordan	T/G	6-5	311	8/4/2001	R	Arizona	Tucson, Ariz.	D1-24
53	Mosby, Arron	DL	6-3		4/13/1999	2	Fresno State	Sanger, Calif.	W-23 (Car.)
38	Musgrave, Luke	TE	6-6	253	9/2/2000	2	Oregon State	Bend, Ore.	D2a-23
71	Myers, Josh	C/G	6-5		7/16/1998	4	Ohio State	Miamisburg, Ohio	D2-21
14	Narveson, Brayden	K	5-11		9/28/1999	Ř	North Carolina State	Scottsdale, Ariz.	W-24 (Ten.)
95	Nixon, Keisean	CB	5-11	200	6/22/1997	n 6	South Carolina	Los Angeles, Calif.	FA-22
27	Oladapo, Kitan	S		216	10/10/2000	R	Oregon State	Portland, Ore.	D5b-24
42	Orzech, Matt	LS	6-3		4/12/1995	5	Azusa Pacific	Menifee, Calif.	UFA (LAR)-23
11	Reed, Jayden	WR	5-11		4/28/2000	2	Michigan State	Naperville, III.	D2b-23
75	Rhyan, Sean	G	6-5		9/15/2000	3	UCLA	San Juan Capistrano, Calif.	D3-22
39	Sims, Ben	TE	6-5		5/16/2000	2	Baylor	San Antonio, Texas	W-23 (Min.)
93	Slaton, T.J.	DL	6-4	330	10/3/1997	4	Florida	Plantation, Fla.	D5a-21
91	Smith, Preston	DL	6-5		11/17/1992	10	Mississippi State	Stone Mountain, Ga.	UFA (Was.)-19
21	Stokes, Eric	CB	6-1	194	3/1/1999	4	Georgia	Covington, Ga.	D1-21
76	Telfort, Kadeem	T	6-7	322	11/10/1998	1	UAB	Miami, Fla.	FA-23
50	Tom, Zach	OL	6-4		3/26/1999	3	Wake Forest	Baton Rouge, La.	D4b-22
24	Valentine, Carrington	CB	6-0	189	9/9/2001	2	Kentucky	Cincinnati, Ohio	D7a-23
90	Van Ness, Lukas	DL	6-5	272	7/6/2001	2	Iowa	Barrington, III.	D1-23
7	Walker, Quay	LB	6-4		5/8/2000	3	Georgia	Cordele, Ga.	D1a-22
63	Walker, Rasheed	T	6-6		2/13/2000	3	Penn State	Waldorf, Md.	D7c-22
9	Watson, Christian	WR	6-4	208	5/12/1999	3	North Dakota State	Tampa, Fla.	D2-22
19	Whelan, Daniel	P	6-5	216	2/10/1999	2	UC Davis	Rancho Mirage, Calif.	FA-23
13	Wicks, Dontayvion	WR	6-1		6/16/2001	2	Virginia	Plaquemine, La.	D5b-23
33	Williams, Evan	S		200	7/28/2001	R	Oregon	Mountain View, Calif.	D4-24
2	Willis, Malik	QB		225	5/25/1999	3	Liberty	Roswell, Ga.	T-24 (Ten.)
31	Wilson, Emanuel	RB	5-10		5/8/1999	2	Fort Valley State	Huntersville, N.C.	FA-23
		I B				8			
45 96	Wilson, Eric		6-1		9/26/1994		Cincinnati	Redford, Mich.	FA-22 (PS-NO)
	Wooden, Colby	DL	6-4		12/21/2000	2	Auburn	Lawrenceville, Ga.	D4-23
95	Wyatt, Devonte	DL	6-3	304	3/31/1998	3	Georgia	Decatur, Ga.	D1b-22
							•		
	Reserve (5)	0.5			10/00/1077			0 " 0 "	
40	Davis, LJ	CB	6-1	203		1	Northern Arizona	Cerritos, Calif.	FA-24
84	Davis, Tyler	TE	6-4		4/2/1997	5	Georgia Tech	Bellmore, N.Y.	FA-21 (PS-Ind.)
28	Dillon, AJ	RB			5/2/1998	5	Boston College	Groton, Mass.	D2-20
44	Goforth, Ralen	LB		227	11/2/2000	R	Washington	Bellflower, Calif.	FA-24
32	Lloyd, MarShawn	RB	5-9	220	1/5/2001	R	Southern California	Hyattsville, Md.	D3a-24
							_		
njured	Reserve - Designated Fo	r Retu	n (1)						
99	Ford, Jonathan	DL	6-5	338	9/29/1998	2	Miami (Fla.)	Fort Lauderdale, Fla.	D7b-22
Practice	e Squad (17)								
49	Alexandre, Deslin	DL	6-3	264	6/11/1998	1	Pittsburgh	Deerfield Beach, Fla.	FA-24
47	Beck, Andrew	FB	6-3		5/15/1996	6	Texas	Tampa, Fla.	FA-24
47 40	Brown, Omar	S	6-1	205	10/12/2000	R	Nebraska	Minneapolis, Minn.	FA-24
+U 6	Clifford, Sean	QB	6-2	218	7/14/1998	2	Penn State	Cincinnati, Ohio	D5a-23
65	Ester, James	DL		289	8/30/2001	R	Northern Illinois	Detroit, Mich.	FA-24
36	Hadden, Kamal	CB	6-1	192	1/17/2001	R	Tennessee	River Rouge, Mich.	FA-24
16	Hale, Alex	K	6-1		3/7/1998	R	Oklahoma State	East Gosford, Australia	FA-24
31	Hicks, Julian	WR			9/29/1999	R	Albany	Mayfield, Ohio	FA-24
67	Jennings, Donovan	G/T	6-4		11/24/1999	R	South Florida	Tampa, Fla.	FA-24
83	Johnson, Cornelius	WR	6-3		11/29/2000	R	Michigan	Greenwich, Conn.	FA-24
34	King, Kalen	CB	5-11	190	1/28/2003	R	Penn State	Detroit, Mich.	D7b-24
82	Luther, TJ	WR	5-11	189	5/13/2000	1	Gardner-Webb	Port Charlotte, Fla.	FA-24
38	Merriweather, Ellis	RB	6-1		4/7/1999	i	Massachusetts	Alpharetta, Ga.	FA-23
22	Rochell, Robert	CB	6-0		4/26/1998	4	Central Arkansas	Shreveport, La.	FA-23 (PS-Car.)
46	Russell, Chris	LB	6-1		7/26/2001	Ř	Texas A&M	Dyersburg, Tenn.	FA-24
61	Smith, Lecitus	G/C		314	7/13/1998	2	Virginia Tech	Fitzgerald, Ga.	FA-24
86	Swinson, Messiah	TF	6-7	259	4/20/2000	R	Arizona State	Brookville, N.Y.	FA-24
	Omnoon, wooodi	12	0 1	200	., 20, 2000		zona otato	5. 50KVIII0, 14. 1 .	17-24

# ROSTER/NUMERICAL

							2 - 1		
NO.	NAME	POS		WT	DOB	EXP	COLLEGE	HOMETOWN	HOW ACQ
2	Malik Willis	QB	6-1	225	5/25/1999	3	Liberty	Roswell, Ga.	T-24 (Ten.)
7 8	Quay Walker Josh Jacobs	LB RB	6-4	241	5/8/2000 2/11/1998	3 6	Georgia Alahama	Cordele, Ga. Tulsa, Okla.	D1a-22 UFA (LV)-24
9	Christian Watson	WR			5/12/1999	3	North Dakota State	Tampa, Fla.	D2-22
10	Jordan I ove	QB	6-4		11/2/1998	5	Utah State	Bakersfield, Calif.	D1-20
11	Jayden Reed	WR		187	4/28/2000	2	Michigan State	Naperville, III.	D2b-23
13	Dontayvion Wicks	WR			6/16/2001	2	Virginia	Plaguemine, La.	D5b-23
18	Malik Heath	WR			3/31/2000	2	Mississippi	Jackson, Miss.	FA-23
19	Daniel Whelan	Р	6-5		2/10/1999	2	UC Davis	Rancho Mirage, Calif.	FA-23
20	Javon Bullard	S		198	9/5/2002	R	Georgia	Milledgeville, Ga.	D2b-24
21	Eric Stokes	CB	6-1		3/1/1999	4	Georgia	Covington, Ga.	D1-21
23	Jaire Alexander	CB		196	2/9/1997	7	Louisville	Mint Hill, N.C.	D1-18
24	Carrington Valentine	CB		189	9/9/2001	2	Kentucky	Cincinnati, Ohio	D7a-23
25	Keisean Nixon	CB		200	6/22/1997	6	South Carolina	Los Angeles, Calif.	FA-22
26	Corey Ballentine	CB	5-11		4/13/1996	6	Washburn	Tecumseh, Kan.	FA-22
27	Kitan Oladapo	S		216	10/10/2000	R	Oregon State	Portland, Ore.	D5b-24
29 30	Xavier McKinney Chris Brooks	S RB	6-0 6-1		8/9/1999 1/11/2000	5 2	Alabama Brigham Young	Roswell, Ga. Oceanside, Calif.	UFA (NYG)-24 FA-24
31	Emanuel Wilson	RB	D-1	219	5/8/1999	2	Eart Valley State		FA-24 FA-23
33	Evan Williams	S		200	7/28/2001	R	Fort Valley State Oregon	Huntersville, N.C. Mountain View, Calif.	D4-24
39	Zayne Anderson	S	6-2		1/3/1997	2	Brigham Young	Stansbury Park, Utah	W-23 (Buf.)
42	Matt Orzech	LS	6-3		4/12/1995	5	Azusa Pacific	Menifee, Calif.	UFA (LAR)-23
44	Bravden Narveson	K	5-11		9/28/1999	Ř	North Carolina State	Scottsdale, Ariz.	W-24 (Ten.)
45	Eric Wilson	LB	6-1	230	9/26/1994	8	Cincinnati	Redford, Mich.	FA-22 (PS-NO)
50	Zach Tom	OL	6-4	304	3/26/1999	3	Wake Forest	Baton Rouge, La.	D4b-22
52	Rashan Gary	DL	6-5		12/3/1997	6	Michigan	Paramus, N.J.	D1a-19
53	Arron Mosby	DL	6-3	250	4/13/1999	2	Fresno State	Sanger, Calif.	W-23 (Car.)
55	Kingsley Enagbare	DL	6-4	258	1/18/2000	3	South Carolina	Atlanta, Ga.	D5-22
56	Edgerrin Cooper	LB	6-2	229	11/17/2001	R	Texas A&M	Covington, La.	D2a-24
57	Brenton Cox Jr.	DL	6-4	250	1/30/2000	2	Florida	Stockbridge, Ga.	FA-23
58	Isaiah McDuffie	LB	6-1	227	7/21/1999	4	Boston College	Buffalo, N.Y.	D6b-21
59	Ty'Ron Hopper	LB	6-2		4/26/2001	R	Missouri	Roswell, Ga.	D3b-24
62	Jacob Monk	C/G	6-3		6/4/2001	R	Duke	Wendell, N.C.	D5a-24
63	Rasheed Walker	T C/G	6-6 6-5	324 310	2/13/2000	3	Penn State	Waldorf, Md. Miamisburg, Ohio	D7c-22 D2-21
71 73	Josh Myers Andre Dillard	T T	6-5	315	7/16/1998 10/3/1995	6	Ohio State Washington State	Woodinville, Wash.	FA-24
74	Elgton Jenkins	G/T	6-5	311	12/26/1995	6	Mississippi State	Clarksdale, Miss.	D2-19
75	Sean Rhyan	G	6-5	321	9/15/2000	3	UCLA	San Juan Capistrano, Calif.	D3-22
76	Kadeem Telfort	Ť	6-7	322	11/10/1998	1	UAB	Miami, Fla.	FA-23
77	Jordan Morgan	T/G	6-5	311	8/4/2001	Ř	Arizona	Tucson, Ariz.	D1-24
79	Travis Glover	T	6-6	317	8/17/2000	R	Georgia State	Vienna, Ga.	D6-24
80	Bo Melton	WR	5-11	189	5/18/1999	1	Rutgers	Egg Harbor City, N.J.	FA-22 (PS-Sea.)
85	Tucker Kraft	TE	6-5	259	11/3/2000	2	South Dakota State	Timber Lake, S.D.	D3-23
87	Romeo Doubs	WR		204	4/13/2000	3	Nevada	Los Angeles, Calif.	D4a-22
88	Luke Musgrave	TE	6-6	253	9/2/2000	2	Oregon State	Bend, Ore.	D2a-23
89	Ben Sims	TE	6-5		5/16/2000	2	Baylor	San Antonio, Texas	W-23 (Min.)
90 91	Lukas Van Ness	DL	6-5	272	7/6/2001	2 10	lowa	Barrington, III.	D1-23
93	Preston Smith T.J. Slaton	DL	6-5 6-4	265 330	11/17/1992 10/3/1997	4	Mississippi State Florida	Stone Mountain, Ga.	UFA (Was.)-19
93	Karl Brooks	DL	6-3		5/8/2000	2	Bowling Green	Plantation, Fla. Lansing, Mich.	D5a-21 D6a-23
95	Devonte Wyatt	DL	6-3	304	3/31/1998	3	Georgia	Decatur, Ga.	D1b-22
96	Colby Wooden	DL	6-4		12/21/2000	2	Auburn	Lawrenceville, Ga.	D4-23
97	Kenny Clark	DL		314	10/4/1995	9	UCLA	Rialto, Calif.	D1-16
٠.	nomy out			0	10/1/1000	•	0021	mato, oam.	21.10
Injured	Reserve (5)						•		
28	AJ Dillon	RB	6-0	247	5/2/1998	5	Boston College	Groton, Mass.	D2-20
32	MarShawn Lloyd	RB	5-9		1/5/2001	Ř	Southern California	Hyattsville, Md.	D3a-24
40	LJ Davis	CB	6-1		12/30/1998	1	Northern Arizona	Cerritos, Calif.	FA-24
44	Ralen Goforth	LB	6-1		11/2/2000	R	Washington	Bellflower, Calif.	FA-24
84	Tyler Davis	TE	6-4	252	4/2/1997	5	Georgia Tech	Bellmore, N.Y.	FA-21 (PS-Ind.)
Injured	Reserve - Designated Fo	or Retu	ırn (1)	)					
99	Jonathan Ford	DL	6-5	338	9/29/1998	2	Miami (Fla.)	Fort Lauderdale, Fla.	D7b-22
							-		
	e Squad (17)								
6	Sean Clifford	QB		218	7/14/1998	2	Penn State	Cincinnati, Ohio	D5a-23
16	Alex Hale	K	6-1		3/7/1998	R	Oklahoma State	East Gosford, Australia	FA-24
22 34	Robert Rochell	CB	6-0	193	4/26/1998	4 R	Central Arkansas	Shreveport, La.	FA-23 (PS-Car.)
34	Kalen King Kamal Hadden	CB CB	5-11 6-1		1/28/2003 1/17/2001	R R	Penn State Tennessee	Detroit, Mich. River Rouge, Mich.	D7b-24 FA-24
38	Ellis Merriweather	RB	6-1	220	4/7/1999	n 1	Massachusetts	Alpharetta, Ga.	FA-24 FA-23
40	Omar Brown	S	6-1	205	10/12/2000	Ŕ	Nebraska	Minneapolis, Minn.	FA-24
46	Chris Russell	LB	6-1	235	7/26/2001	R	Texas A&M	Dyersburg, Tenn.	FA-24
47	Andrew Beck	FB	6-3	252	5/15/1996	6	Texas	Tampa, Fla.	FA-24
49	Deslin Alexandre	DL	6-3	264	6/11/1998	1	Pittsburgh	Deerfield Beach, Fla.	FA-24
61	Lecitus Smith	G/C			7/13/1998	2	Virginia Tech	Fitzgerald, Ga.	FA-24
65	James Ester	DL	6-3		8/30/2001	R	Northern Illinois	Detroit, Mich.	FA-24
67	Donovan Jennings	G/T	6-4	323	11/24/1999	R	South Florida	Tampa, Fla.	FA-24
81	Julian Hicks	WR			9/29/1999	R	Albany	Mayfield, Ohio	FA-24
82	TJ Luther	WR		189	5/13/2000	1	Gardner-Webb	Port Charlotte, Fla.	FA-24
83	Cornelius Johnson	WR		212	11/29/2000	R	Michigan	Greenwich, Conn.	FA-24
86	Messiah Swinson	TE	6-7	259	4/20/2000	R	Arizona State	Brookville, N.Y.	FA-24

## ROSTER/POSITIONAL

						/-			
NO.	NAME	POS.	HT.	WT.	AGE	EXP.	COLLEGE	HOMETOWN	HOW ACQ.
					QU	ARTE	RBACKS (2)		
2	Malik Willis	QB	6-1	225	25	3	Liberty	Roswell, Ga.	T-24 (Ten.)
10	Jordan Love	QB	6-4	219	25	5	Utah State	Bakersfield, Calif.	D1-20
							G BACKS (3)		
8	Josh Jacobs	RB	5-10	223	26	6	Alabama	Tulsa, Okla.	UFA (LV)-24
30 31	Chris Brooks Emanuel Wilson	RB RB	6-1 5-10	219 226	24 25	2	Brigham Young Fort Valley State	Oceanside, Calif. Huntersville, N.C.	FA-24 FA-23
31	Lilialiuei Wilson	110	3 10	220			CEIVERS (6)	Huntersvine, N.G.	1A-23
9	Christian Watson	WR	6-4	208	25	3	North Dakota State	Tampa, Fla.	D2-22
11	Jayden Reed	WR	5-11	187	24	2	Michigan State	Naperville, III.	D2b-23
13	Dontayvion Wicks	WR	6-1	206	23	2	Virginia	Plaquemine, La.	D5b-23
18	Malik Heath	WR	6-2	213	24	2	Mississippi	Jackson, Miss.	FA-23
80 87	Bo Melton Romeo Doubs	WR WR	5-11 6-2	189 204	25 24	1	Rutgers Nevada	Egg Harbor City, N.J. Los Angeles, Calif.	FA-22 (PS-Sea.) D4a-22
01	MOTHER DOUDS	WIN	0-2	204		IGHT		LUS Allyeles, Galli.	D4d-22
85	Tucker Kraft	TE	6-5	259	23	2	South Dakota State	Timber Lake, S.D.	D3-23
88	Luke Musgrave	TE	6-6	253	24	2	Oregon State	Bend, Ore.	D2a-23
89	Ben Sims	TE	6-5	250	24	2	Baylor	San Antonio, Texas	W-23 (Min.)
					OFF	ENSI	VE LINE (10)		
50	Zach Tom	0L	6-4	304	25	3	Wake Forest	Baton Rouge, La.	D4b-22
62	Jacob Monk	C/G	6-3	308	23	R	Duke	Wendell, N.C.	D5a-24
63 71	Rasheed Walker Josh Myers	T C/G	6-6 6-5	324 310	24 26	3 4	Penn State Ohio State	Waldorf, Md. Miamisburg, Ohio	D7c-22 D2-21
73	Andre Dillard	T	6-5	315	28	6	Washington State	Woodinville, Wash.	FA-24
74	Elgton Jenkins	G/T	6-5	311	28	6	Mississippi State	Clarksdale, Miss.	D2-19
75	Sean Rhyan	G	6-5	321	24	3	UCLA	San Juan Capistrano, Calif.	D3-22
76	Kadeem Telfort	T	6-7	322	25	1	UAB	Miami, Fla.	FA-23
77 79	Jordan Morgan Travis Glover	T/G T	6-5 6-6	311 317	23 24	R R	Arizona	Tucson, Ariz. Vienna, Ga.	D1-24 D6-24
19	Travis Giovei	'	0-0	317			Georgia State	Vieillia, Ga.	D0-24
7	Quay Walker	LB	6-4	241	24	3	CKERS (5) Georgia	Cordele, Ga.	D1a-22
45	Eric Wilson	LB	6-1	230	30	8	Cincinnati	Redford, Mich.	FA-22 (PS-NO)
56	Edgerrin Cooper	LB	6-2	229	22	R	Texas A&M	Covington, La.	D2a-24
58	Isaiah McDuffie	LB	6-1	227	25	4	Boston College	Buffalo, N.Y.	D6b-21
59	Ty'Ron Hopper	LB	6-2	228	23	R	Missouri	Roswell, Ga.	D3b-24
00	James Bullend		F 10	100			E BACKS (10)	Milledon ille Os	DOI: 0.4
20 21	Javon Bullard Eric Stokes	S CB	5-10 6-1	198 194	22 25	R 4	Georgia Georgia	Milledgeville, Ga. Covington, Ga.	D2b-24 D1-21
23	Jaire Alexander	CB	5-10	196	27	7	Louisville	Mint Hill, N.C.	D1-21 D1-18
24	Carrington Valentine	СВ	6-0	189	23	2	Kentucky	Cincinnati, Ohio	D7a-23
25	Keisean Nixon	CB	5-10	200	27	6	South Carolina	Los Angeles, Calif.	FA-22
26	Corey Ballentine	CB	5-11	196	28	6	Washburn	Tecumseh, Kan.	FA-22
27 29	Kitan Oladapo Xavier McKinney	S S	6-2 6-0	216 201	23 25	R 5	Oregon State Alabama	Portland, Ore. Roswell, Ga.	D5b-24 UFA (NYG)-24
33	Evan Williams	S	5-11	200	23	R	Oregon	Mountain View, Calif.	D4-24
39	Zayne Anderson	S	6-2	206	27	2	Brigham Young	Stansbury Park, Utah	W-23 (Buf.)
	•				DEF	ENSI	VE LINE (11)		
52	Rashan Gary	DL	6-5	277	26	6	Michigan	Paramus, N.J.	D1a-19
53	Arron Mosby	DL	6-3	250	25	2	Fresno State	Sanger, Calif.	W-23 (Car.)
55 57	Kingsley Enagbare Brenton Cox Jr.	DL DL	6-4 6-4	258 250	24 24	3	South Carolina Florida	Atlanta, Ga.	D5-22
90	Lukas Van Ness	DL	6-5	272	23	2	lowa	Stockbridge, Ga. Barrington, III.	FA-23 D1-23
91	Preston Smith	DL	6-5	265	31	10	Mississippi State	Stone Mountain, Ga.	UFA (Was.)-19
93	T.J. Slaton	DL	6-4	330	26	4	Florida	Plantation, Fla.	D5a-21
94	Karl Brooks	DL	6-3	296	24	2	Bowling Green	Lansing, Mich.	D6a-23
95 96	Devonte Wyatt	DL DL	6-3 6-4	304 273	26 23	3	Georgia	Decatur, Ga.	D1b-22
96 97	Colby Wooden Kenny Clark	DL DL	6-3	314	23	9	Auburn UCLA	Lawrenceville, Ga. Rialto, Calif.	D4-23 D1-16
31	Normy Olain	DL	0.0	017			ALISTS (3)	mato, vam.	10-10
19	Daniel Whelan	Р	6-5	216	25	2	UC Davis	Rancho Mirage, Calif.	FA-23
42	Matt Orzech	LS	6-3	245	29	5	Azusa Pacific	Menifee, Calif.	UFA (LAR)-23
44	Brayden Narveson	K	5-11	209	25	R	North Carolina State	Scottsdale, Ariz.	W-24 (Ten.)

#### ROSTER/HOW BUILT

			It/HOW DO		
YEAR	DRAFTEES (33)	FREE AGENTS (9)	COLLEGE FREE AGENTS (4)	TRADES/WAIVERS (5)	PRACTICE SQUAD (2)
2016	DL K. Clark (1)				
2018	CB J. Alexander (1)				
2019	DL R. Gary (1a) G/T E. Jenkins (2)	DL P. Smith (UFA Was19)			
2020	QB J. Love (1)				
2021	CB E. Stokes (1) C/G J. Myers (2) DL T. Slaton (5a) LB I. McDuffie (6b)				
2022	LB Q. Walker (1a) DL D. Wyatt (1b) WR C. Watson (2) G S. Rhyan (3) WR R. Doubs (4a) OL Z. Tom (4b) DL K. Enagbare (5) T R. Walker (7c)	CB C. Ballentine (FA-22) CB K. Nixon (FA-22)			WR B. Melton (FA-22 PS-Sea.) LB E. Wilson (FA-22 PS-NO)
2023	DL L. Van Ness (1) TE L. Musgrave (2a) WR J. Reed (2b) TE T. Kraft (3) DL C. Wooden (4) WR D. Wicks (5b) DL K. Brooks (6a) CB C. Valentine (7a)	LS M. Orzech (UFA LAR -23) P D. Whelan (FA-23)	DL B. Cox Jr. (FA-23) WR M. Heath (FA-23) T K. Telfort (FA-23) RB E. Wilson (FA-23)	S Z. Anderson (W-23 Buf.) DL A. Mosby (W-23 Car.) TE B. Sims (W-23 Min.)	
2024	T/G J. Morgan (1) LB E. Cooper (2a) S J. Bullard (2b) LB T. Hopper (3b) S E. Williams (4) C/G J. Monk (5a) S K. Oladapo (5b) T T. Glover (6)	RB C. Brooks (FA-24) T A. Dillard (FA-24) RB J. Jacobs (UFA LV -24) S X. McKinney (UFA NYG -24)		K B. Narveson (W-24 Ten.) QB M. Willis (T-24 Ten.)	

#### **DEPTH CHART**

Unofficial, Oct. 1, 2024

WR:	9	Christian Watson	13	Dontayvion Wicks		
WR:	87	Romeo Doubs	18	Malik Heath		
LT:	63	Rasheed Walker	73	Andre Dillard		
LG:	74	Elgton Jenkins	<u>77</u>	Jordan Morgan		
C:	71	Josh Myers	<u>62</u>	Jacob Monk		
RG:	75	Sean Rhyan	<u>77</u>	Jordan Morgan		
RT:	50	Zach Tom	76	Kadeem Telfort	<u>79</u>	Travis Glover
TE:	85	Tucker Kraft	88	Luke Musgrave	89	Ben Sims
WR:	11	Jayden Reed	80	Bo Melton		
QB:	10	Jordan Love	2	Malik Willis		
RB:	8	Josh Jacobs	31	Emanuel Wilson	30	Chris Brooks
				DEFENSE		
DE:	91	Preston Smith	90	Lukas Van Ness	57	Brenton Cox Jr.
DT:	97	Kenny Clark	95	Devonte Wyatt	96	Colby Wooden
DT:	93	T.J. Slaton	94	Karl Brooks		
DE:	52	Rashan Gary	55	Kingsley Enagbare	53	Arron Mosby
LB:	58	Isaiah McDuffie	<u>59</u>	Ty'Ron Hopper		
LB:	7	Quay Walker	<u>56</u>	Edgerrin Cooper		
LB:	45	Eric Wilson	<u>56</u>	Edgerrin Cooper		
CB:	23	Jaire Alexander	25	Keisean Nixon	26	Corey Ballentine
CB:	21	Eric Stokes	24	Carrington Valentine		
S:	29	Xavier McKinney	39	Zayne Anderson	<u>27</u>	Kitan Oladapo
S:	<u>20</u>	Javon Bullard	<u>33</u>	Evan Williams		

#### **SPECIAL TEAMS**

P:	19	Daniel Whelan		
H:	19	Daniel Whelan		
PR:	25	Keisean Nixon	11	Jayden Reed
KR:	25	Keisean Nixon	11	Jayden Reed

44 Brayden Narveson

LS: 42 Matt Orzech
## Rookies are underlined ##

#### **COACH LOCATIONS AT LAMBEAU FIELD**

- ▶ Coaches' Box: Jeff Hafley (defensive coordinator), Adam Stenavich (offensive coordinator), Ryan Downard (defensive backs), Vince Oghobaase (assistant defensive line), Connor Lewis (assistant quarterbacks), Sean Duggan (defensive assistant), Eddie Gordon (assistant offensive line), Sean Mannion (offensive assistant), Rob Grosso (offensive quality control) and Anthony Perkins (defensive quality control).
- ▶ Sideline: Rich Bisaccia (assistant head coach/special teams coordinator), Aaron Hill (strength & conditioning coordinator), Derrick Ansley (passing game coordinator/defense), Anthony Campanile (line-backers/running game coordinator), Jason Vrable (passing game coordinator), Luke Butkus (offensive line), Tom Clements (quarterbacks), John Dunn (tight ends), Ryan Mahaffey (wide receivers), Jason Rebrovich (defensive line), Ben Sirmans (running backs), Byron Storer (assistant special teams), Wendel Davis (defensive quality control), Kyle Wilber (special teams quality control), Myles White (coaching assistant minority fellowship), Todd Hunt (strength & conditioning assistant), Marcus Jones (strength & conditioning assistant) and Ben Schumacher (strength & conditioning assistant).

K:

<sup>\*</sup>Locations may vary in away stadiums

# **GAME-BY-GAME STARTERS**

	2024 REGULAR SEASON														
							OFFE	NSE							
DATE	OPPONENT	WR	WR	LT	LG	C	RG	RT	WR	WR	TE	TE	WR	QB	RB
9/6	at Philadelphia	R. Doubs	-	R. Walker	E. Jenkins	J. Myers	S. Rhyan	Z. Tom			L. Musgrave	T. Kraft	C. Watson	J. Love	J. Jacobs
9/15	Indianapolis	C. Watson	-	R. Walker	E. Jenkins	J. Myers	S. Rhyan	Z. Tom			L. Musgrave	T. Kraft	R. Doubs	M. Willis	J. Jacobs
9/22	at Tennessee	R. Doubs	-	R. Walker	E. Jenkins	J. Myers	S. Rhyan	Z. Tom	J. Reed	C. Watson	T. Kraft	-		M. Willis	J. Jacobs
9/29	Minnesota	C. Watson	R. Doubs	R. Walker	E. Jenkins	J. Myers	S. Rhyan	Z. Tom			T. Kraft	-	J. Reed	J. Love	J. Jacobs
10/6		-	-		-						-	-			-
10/13		-	-		-							-			-
10/20		-			-						-	-			-
10/27		-			-							-			-
11/3		-			-						-	-			-
11/17		-			-						-	-			-
11/24		-	-		-						-	-			-
11/28		-	-		-			-							-
12/5		-	-		-			-				-			-
12/15		-	-		-			-				-			-
12/23		-			-							-			
12/29		-	-		-			-					-		-
1/5		-	-		-						-	-			-

	2024 REGULAR SEASON													
							DEFENSE							
DATE	OPPONENT	DE	DT	DT	DE	LB	LB	LB	СВ	СВ	СВ	S	s	
9/6	at Philadelphia	P. Smith	T. Slaton	K. Clark	R. Gary	Q. Walker	E. Wilson	I. McDuffie	E. Stokes	J. Alexander		J. Bullard	X. McKinney	
9/15	Indianapolis	P. Smith	K. Clark	T. Slaton	R. Gary	Q. Walker	I. McDuffie	-	J. Alexander	E. Stokes	K. Nixon	X. McKinney	J. Bullard	
9/22	at Tennessee	P. Smith	K. Clark	T. Slaton	R. Gary	Q. Walker	E. Wilson	I. McDuffie	J. Alexander	E. Stokes		X. McKinney	J. Bullard	
9/29	Minnesota	P. Smith	K. Clark	T. Slaton	R. Gary	I. McDuffie	Q. Walker		E. Stokes	K. Nixon	C. Ballentine	X. McKinney	J. Bullard	
10/6		-		-	-	-	-		-	-				
10/13				-		-	-	-	-	-	-			
10/20		-		-		-	-	-	-	-		-	-	
10/27		-		-	-			-	-	-				
11/3		-		-		-	-	-	-	-		-		
11/17		-		-		-	-	-	-	-				
11/24		-		-	-	-	-	-	-	-		-	-	
11/28		-		-	-	-	-	-	-	-	-	-	-	
12/5		-		-		-	-	-	-	-		-	-	
12/15		-		-	-			-	-					
12/23		-		-			-	-	-	-			-	
12/29		-		-					-	-				
1/5		-		-					-	-		-		

Rookies <u>underlined</u>.

#### PLAYER PARTICIPATION

AT PHI   IND   AT TEN   MIN																						
Absorber   Ce   Ce   Ce   Ce   Ce   Ce   Ce		AT PHI	IND	AT TEN	MIN	GULA			INDAT	PAUKE				IIIUN								
D. Abcondrie PS P						10/6	10/13	10/20	10/27	11/3	11/17	11/24	11/28	12/5	12/15	12/23	12/29					IN
Z. Anderson P P P P P P S S S P S S P P P C B S S S P S S P P P S S S P P P S S P P P S S P P P S S P P P S S P P P S S P P P S S P P P S S P P P S S P P P S S P P P S S P P P S S P P P S S P P P S S P P P S S P P P S S P P P S S P P P S S P P S S P P P S S P P S S P P P S S P P S S P P S S P P P S S P						-	-		-	-				-		-						1
C. Rallenting P P P P C B P C B P P C B P P P P P P P						_	-	-		_		-	-	_	-	-	_					0
C. Brooks PS PS PS P P P																						0
K Brooks P P P P P P P P P P P P P P P P P P P						-	-	-	-	-	-	-	-	-	-	-	-	-				0
S. Clark   S.						-	-	-	-	-	-	-	-	-	-	-	-					0
K Clark  Cooper  PS XX PS						_		-		_		-	_	_	-		-	-				0
S. Clifford						_		-		_		-		_	-		-					0
Ecoper							_	_	_	-	_	_	_		-	_	-					0
S. COX J.T.   N.						-	-	-		-		-	-	-	-	-	-	-				0
L Davis							-	-	-		-	-	-		-	-	-					4
T. Davis							-		-		-	-	-			-		-				0
A Dillard						-	-	-	-	-	-	-	-	-	-	-	-	-				0
A Dillon  IR  IR  IR  IR  IR  IR  IR  IR  IR  I							-	-		-		-			_	-	-					1
R. Doubs WR WR WR WR WR C C C C C C C C C C C C C			IR	IR	IR	-	-	-	-	-	-	-	-	-	-	-	-	-	0	0	0	0
K Engalpare P P P P P P P P P P O D P P O D O D O D					WR		-	-	-	-	-	-	-	-	-	-	-					0
Lister	K. Enagbare					-	-	-	-	-	-	-	-	-	-	-	-	-	4	0		0
J. Ford   IRD   IRD		PS	PS	PS	PS	-	-	-	-	-	-	-	-	-	-	-	-	-	0	0	0	0
R. Gary  DE  DE  DE  DE  DE  DE  DE  DE  DE  D						-	-	-	-	-	-	-	-	-	-	-	-	-				0
T. Glover  N. N							-	-	-	-	-	-	-	-	-	-	-	-				0
R. Golforth R. IR. IR. IR. IR. IR. IR. IR. IR. IR. I							-		-	-	-		-	-		-		-				4
A Hale  PS P							-		-	-	-	-		-	-	-	-	-				0
A Hale  PS P		PS	PS	PS	Р		-		-	-	-		-	-		-		-				0
M. Heath  N. P.					PS	-	-		-	-	-	-	-	-	-	-	-		0			0
J. Hicks	M. Heath	N	P	Р	Р	-	-		-	-	-	-	-	-	-	-		-	3	0	0	1
T. Holpper  RB  RB  RB  RB  RB  RB  RB  RB  RB  R	J. Hicks	PS	PS	PS	PS	-	-	-	-	-	-	-	-	-	-	-	-		0	0	0	0
J.Jacobos   R8   R8   R8   R8   R8   R8   R8   R			P		Р		-		-	-	-	-	-	-		-		-	4		0	0
D. Jennings		RB	RB	RB		-	-	-	-	-	-	-	-	-	-	-	-	-		4		0
C. Johnson         NOT         NOT         PS         PS         .	E. Jenkins	LG	LG	LG	LG		-	-	-	-	-	-	-	-	-	-	-	-			0	0
T. Jones RET RET RET RET RET RET	D. Jennings	PS	PS	PS	PS		-	-	-	-	-	-	-	-	-	-	-	-	0	0	0	0
K. King PS PS PS PS PS	C. Johnson	NOT	NOT	PS		-	-	-	-	-	-	-	-	-	-	-	-	-				0
T. Kraft TE TE TE TE		RET					-	-	-	-	-	-	-		-	-	-					0
M. Lloyd	K. King	PS	PS	PS	PS	-	-	-	-	-	-	-	-	-	-	-	-	-	0	0	0	0
J.Lungkin   NoT   PS   PS   NoT   2   2	T. Kraft					-	-	-	-	-	-	-	-	-	-	-	-	-				0
J. Lumpkin   NOT   PS   PS   NOT   0   0	M. Lloyd					-	-	-	-	-	-	-	-	-	-	-	-					1
T. Luther NOT PS PS PS PS						-	-	-	-	-	-	-	-	-	-	-	-					2
I.McDuffie	J. Lumpkin						-	-	-			-	-		-	-	-					0
X McKinney S S S S S							-	-		-		-			-	-	-					0
B. Melton   P   P   P   P   P   P   P   D   D   D							-	-	-	-	-	-	-	-	-	-	-	-				0
E. Merriweather								-		-												0
J. Monck	B. Melton							-		-												0
J. Morgan P P P GXGI GXGI	E. Merriweather							-														0
A Moshy N P P P P P								_														0
L Musgrave	J. Morgan									_							_					2
J. Myers   C   C   C   C   C   C   C   C   C							-	-	-	-	-	-	-		-	-	-					1
B. Marveson P P P P P P CB P 4 0 0 0 0    K. Nixon P CB P CB P CB 4 2 0 0 0    K. Oladapo P N N N N N							-	-	-		-	-	-	_	-	-	-					0
K. Nixon P. CB P. CB	J. Myers						-	-				-				-						0
K. Oladapo P N N N N 1 0 0 0 0 N Oracch P P P P P P P P P P P P P P P P P P							_	_		_					_		_					0
M. Ozech  P. P. P. WR WR WR								_		_				_								0
J. Reed			IN D		N D	_				-							-					0
S. Rhyan   RG   RG   RG   RG   RG   RG   RG   R							-	-	-	-	-	_			-	-	-					0
R. Rochell PS							-	-	-	i i	-				-	-	-					0
C. Russell PS PS PS PS PS P P P P P P P P P P P	R Rochell									_												0
B. Sins P P P P P P P																-						0
T. Slaton   DT   DT   OT   OT   OT   OT   OT   OT						-	-		-					_								0
L. Smith PS PS PS PS PS							-		-	-	-	-	-			-						0
P. Smith  DE D							-	-	-		-	-	-	_		-						0
E. Stokes CB CB CB CB		DE		DE			-	-	-		-	-	-		-	-	-					0
M. Swinson M. OT NOT NOT NOT PS										_												0
K. Telfort N P P P P P							-	_	_	_		-	_	_	-	-	-	-				0
Z Tom RT							-	-	-		-	-	-		-	-	-					1
C. Valentine P P P GXGI GXGI 2 0 0 0 0						-	-		-	-	-	-	-	-		-		-				0
L Van Mess P P P P P P P P P P P P P P P P P P							-		-	-	-	-		-		-						2
Q. Walker     LB     LB     LB     LB								-		_		-			-	-						0
R. Walker LT LT LT LT								_		_				_								0
C. Walson WR WR WR WR 4 4 4 0 0 1 WR					LT	-	-		-	-	-		-	-		-		-				0
J. Wayne					WR		-		-	-	-					-						0
D. Whelan P P P P P P							-		-		-	-	-	-		-		-	0	0		0
D. Wicks P P P P P 4 0 0 0 0 M. Willis P 08 08 X 4 0 0 0 0 M. Willis P P P P P P P P P P P P P P P P P P P						-	-		-	-	-			-		-						0
E. Williams P P P P P P	D. Wicks	P	P	P	Р	-	-	-	-	-	-	-	-	-	-	-	-	-				0
M. Willis P QB QB X 3 2 1 1 Emanuel Wilson P P P P P 4 0 0 C. Wooden P N N N N						-	-		-	-	-	-		-	-	-	-	-				0
Emanuel Wilson         P         P         P         P         P         -		P	QB	QB	Х		-		-	-			-	-		-		-		2	1	0
Eric Wilson							-									-		-		0	0	0
C. Wooden P N N N 1 0 0							-			-			-			-						0
																						3
						-	-			-		-	-	-		-		-		0		0

LEGEND:

CAPS=Starter, N=On Inactive List, P=Player was a substitution, X=DID NOT PLAY, GXGI=INACTIVE/INJURY, NOT=Not on Roster, PS=Practice Squad, IR=Injured Reserve, IRD=Injured Reserve - Designated For Return, RET=Reserve/Retired


### **WEEKLY INACTIVES**

#### **REGULAR SEASON**

9/6/24 at Philadelphia: B. Cox Jr., T. Glover, M. Heath, M. Lloyd, A. Mosby, K. Telfort 9/14/24 Indianapolis: B. Cox Jr., A. Dillard, T. Glover, J. Love, K. Oladapo, C. Wooden vs. 9/22/24 Tennessee: B. Cox Jr., T. Glover, J. Love, J. Morgan, K. Oladapo, C. Valentine, at C. Wooden 9/29/24 Minnesota: J. Alexander, B. Cox Jr., T. Glover, J. Morgan, K. Oladapo, VS.

C. Valentine, C. Wooden

SEASON TOTALS: B. Cox Jr. (4), T. Glover (4), K. Oladapo (3), C. Wooden (3), J. Love (2), J. Morgan (2),
C. Valentine (2), J. Alexander (1), A. Dillard (1), M. Heath (1), M. Lloyd (1), A. Mosby (1),
K. Telfort (1)



# **Supplemental Stats**



## **TEAM STATS**

									-	RUSHING	110	Vac	-	10	LONG	
WON 2, LOST 2										Josh Jacobs	NO. 71	YDS 329		/ <b>G</b> .6	LONG 34	
19/06 L 19/15 W	29-34			hilade					,236	Emanuel Wilson	29	132		.6	18	
				anapo					827	Malik Willis	12	114		.5	29	
9/22 W				ennes					322	Jayden Reed	6	91		.o 5.2	33t	
9/29 L	29-31		Minr	nesota	1			78	,335		6	15		.5	5	
	2024	1 TEA	M STA	TISTI	CS					MarShawn Lloyd	2	8		.o .0	5 16	
							GB	0	PP.	Bo Melton	1	6		.0	6	
RST DOWNS							78	_	84	Jordan Love	3	3		.0	3	
Rushir	n						32		27	Chris Brooks						
Passin							40		49	TEAM	130	698		.4	34	
Penalt							6		8	OPPONENTS	101	437	4	.3	34	
	) Oown-Made/A	att.					22/54	13	/43	RECEIVING	TAR	NO.	YDS	AVG	LONG	
	own Efficien						0.7%		2%	Jayden Reed	22	17	336	19.8	70t	
	Down-Made					7	1/3		2/5	Romeo Doubs	20	12	169	14.1	39	
	Down-Made					2	3.3%		0%	Tucker Kraft	17	12	130	10.8	29	
TAL NET YARDS	DOWN LINCIE	псу					1.640		359	Dontayvion Wicks	22	8	104	13.0	36	
	er Game						410.0		9.8	Josh Jacobs	10	7	52	7.4	11	
Avy. r Total F							258		244	Luke Musgrave	7	5	22	4.4	6	
										Christian Watson	8	5	80	16.0	37	
Avg. P T <b>Yards Rushin</b> i							6.4 698		5.6 <b>437</b>	Emanuel Wilson	6	4	37	9.3	30t	
										Emanuel Wilson Malik Heath	2	2	12	6.0	9	
	er Game						174.5		19.3		1	1	3	3.0	3	
Total F							130		101	MarShawn Lloyd	3	i	28	28.0	28	
	er Rush						5.4		4.3	Bo Melton		74	973		28 70t	
T YARDS PASSING							942		922	TEAM	118			13.1		
	er Game						235.5		0.5	OPPONENTS	121	83	1,017	12.3	67t	
	I/Yards Lost						6/31		/95	INTERCEPTIONS	NO.	YDS	Δ1	/G	LONG	
Gross							973		017	Xavier McKinney	4	35		.8	18	
	ts/Completic	ns					22/74	130		Jaire Alexander	2	52		3.0	35t	
	Completion					6	0.7%	63.	8%	Evan Williams	ī	1		.0	1	
Had In	tercepted						4		8	Eric Wilson	1	O		.0	ò	
INTS/AVERAGE						13	/49.0	14/4	8.1	TEAM	8	88		.0	35t	
Net Pu	nting Averag	Э					43.3	4	4.1	OPPONENTS	4	29		.3	28	
INT RETURN/AVG.							4/4.0	4/	8.5	UPPUNENTS	4	29	- 1	.3	28	
CKOFF RETURN/AV	G.					1	/24.0	7/2	3.3	FUMBLES	FUN	I LST	F	F	REC	
TERCEPTION RETU	RN/AVG.					8	/11.0	4/	7.3	Josh Jacobs	2	1		0	0	
NALTIES/YARDS						34	1/264	19/		Tucker Kraft	1	1		Ď	Ö	
IMBLES/BALL LOS	г						4/2		8/4	Bo Melton	Ó	Ó		Ď	1	
UCHDOWNS							11		11	Jayden Reed	1	ō		D	ò	
Rushir	n						2		3	TEAM	4	2		0	1	
Passin							8		8	OPPONENTS	8	4		0	2	
Return							1		Ö	UFFUNENTS	0	*		U	2	
TRA POINTS/ATTE							9/9	- 11	/11	PUNTING	NO.	YDS AVO	NET	TB	IN LG	
VO POINT CONVER							1/2		0/0	Daniel Whelan	13	637 49.	43.3	2	6 74	
ELD GOALS/ATTEM							9/13		4/5	TEAM	13	637 49.	0 43.3	2	6 74	
/G. TIME OF POSSI							31:54		:06	OPPONENTS	14	674 48.	1 44.1	2	7 59	
										PUNT RETURNS	RET	FC	YDS	AVG	LONG	
ORE BY PERIODS		Q1	Q2		Q3	Q4		OT	PTS		3	6	15	5.0	12	
AM		33	23		17	31		0	104	Jayden Reed Keisean Nixon	1	0	1	1.0	1	
PONENTS		21	31	1	24	13		0	89		4	6	16	4.0	12	
ORING	TD	RU	PA	RT	K-PAT	FG	2PT	S	PTS	TEAM						
yden Narveson	0	0	0	0	9/9	9/13	0	0	36	OPPONENTS	4	4	34	8.5	13	
	3	1	2	Ö	0/0	0/0	Ö	0		KICKOFF RETURNS	NO.	YDS	A1	/G	LONG	
den Reed	3	0	3	0	0/0	0/0	0	0	18	Keisean Nixon	NU.	24		1.0	24	
ntayvion Wicks	1	0	1	0					18	TEAM	1	24		1.0	24	_
cker Kraft					0/0	0/0	1	0	8		7	163		3.3	33	
re Alexander	1	0	0	1	0/0	0/0	0	0	6	OPPONENTS	- 1	103	23	0.0	33	
ıristian Watson	1	0	1	0	0/0	0/0	0	0	6	FIELD GOALS	1-19	20-29	30	-39	40-49	
alik Willis	1	1	0	0	0/0	0/0	0	0	6	Brayden Narveson	0/0	4/4		/3	3/6	
nanuel Wilson	1	0	1	0	0/0	0/0	0	0	6	TEAM	0/0	4/4		/3	3/6	
	11	2	8	1	9/9	9/13	1	0	104	OPPONENTS	0/0	1/1		/3	0/0	
AM																

2-PI Conv: Tucker Kraft 1, Josh Jacobs 0, TM 1-2, OPP 0-0
SACKS: Devonte Wyatt 3.0, Keisean Nixon 2.0, Preston Smith 2.0, Kingsley Enaptars
15, Guay VMiker 1.5, Rashan Gary 1, 0. Luks V an Ness 1.0, Edgerrin Cooper 0.5,
Isalain McDuffle 0.5, TM 13.0, OPP 6.0 FUM/LOST: Josh Jacobs 2/1, Tucker Kraft
1/1, Jayder Reed 1/0, TM 4/2, OPP 944

0 11/11

OPPONENTS

Brayden Narveson: (316, 23G, 43RU, 26G) (46G, 42G, 34G, 45WR) (21G, 26G, 47G) (37RU, 49WR) OPP: (38G, 21G) (34G, 50WL) (33G)

1/1, Jayuell Neeu 1/0, I	W 4/2, UFF 0/4												
PASSING	ATT	CMP	YDS	CMP%	YDS/ATT	TD	TD%	INT	INT%	LONG	SACK	LOST	RATING
Jordan Love	88	49	649	55.7	7.4	6	6.8	4	4.5	70t	2	15	83.0
Malik Willis	34	25	324	73.5	9.5	2	5.9	0	0.0	39	4	16	122.7
TEAM	122	74	973	60.7	8.0	8	6.6	4	3.3	70t	6	31	94.1
ODDONENTO	130	0.2	1 017	62.0	7.0	0	6.2	9	6.2	67t	12	05	92.9

#### DEFENSIVE STATS

	202	24 REGUL			I BAY PACKERS DEFE GH WEEK 4)	NSIVE ST	ATS			
PLAYER	TKL.	AST.	COMB	TFL	SACKS/SK. YDS.	QBH	FR	FF	INT./YDS.	PD
Q. Walker	22	9	31	2	1.5/13.0	2	0	0	0/0	0
I. McDuffie	14	11	25	0	0.5/0.0	3	0	0	0/0	2
J. Bullard	12	8	20	1	0.0/0.0	0	0	0	0/0	1
K. Nixon	16	3	19	3	2.0/14.0	3	0	1	0/0	1
X. McKinney	11	5	16	1	0.0/0.0	0	0	0	4/35	4
E. Stokes	12	3	15	0	0.0/0.0	0	0	0	0/0	0
J. Alexander	10	1	11	0	0.0/0.0	0	0	0	2/52	4
E. Cooper	7	4	11	1	0.5/5.5	1	1	0	0/0	1
D. Wyatt	8	2	10	6	3.0/16.0	5	1	0	0/0	0
K. Clark	7	3	10	0	0.0/0.0	0	0	0	0/0	0
R. Gary	6	3	9	1	1.0/6.0	2	0	0	0/0	1
P. Smith	5	4	9	2	2.0/17.0	2	0	0	0/0	0
E. Wilson	6	2	8	2	0.0/0.0	0	0	1	1/0	1
T. Slaton	1	7	8	0	0.0/0.0	1	0	0	0/0	0
L. Van Ness	7	0	7	2	1.0/4.0	1	1	0	0/0	0
K. Brooks	4	3	7	0	0.0/0.0	1	0	0	0/0	0
K. Enagbare	1	4	5	1	1.5/19.5	2	0	1	0/0	0
C. Ballentine	2	0	2	0	0.0/0.0	0	0	0	0/0	0
E. Williams	2	0	2	0	0.0/0.0	0	0	0	1/1	1
C. Valentine	0	2	2	0	0.0/0.0	0	0	0	0/0	1
TOTALS	153	74	227	22	13.0/95.0	23	3	3	8/88	17

#### **DEFENSIVE SCORES**

INT (1) (:58) (Shotgun) W.Levis pass short right intended for D.Hopkins INTERCEPTED by J.Alexander at TEN 35. J.Alexander for 35 yards. @ TEN (09/22/24)

FR (0)

Safety (0)

#### SPECIAL TEAMS BIG PLAYS

FR (1) (:50) D.Whelan punts 59 yards to MIN 18, Center-M.Orzech. J.Nailor MUFFS catch,
RECOVERED by GB-B.Melton at MIN 3. vs. MIN (09/29/24)
REGULAR SEASON DEFENSIVE AND SPECIAL TEAMS STATISTICS ARE BASED ON PRESS BOX STATISTICS.

# **SPECIAL TEAMS STATS**

			2024 REGL	LAR SEASON SPECIAL T	EAMS STATS			
PLAYER	TACKLES	SOLO	ASSISTS	FOR FUMBLES	FUMBLE REC	BLKD FG	BLKD PAT	BLKD PUNT
Zayne Anderson	2	2	0	0	0	0	0	0
Edgerrin Cooper	2	1	1	0	0	0	0	0
Eric Wilson	2	1	1	0	0	0	0	0
Malik Heath	1	1	0	0	0	0	0	0
Isaiah McDuffie	1	1	0	0	0	0	0	0
Xavier McKinney	1	1	0	0	0	0	0	0
Robert Rochell	1	1	0	0	0	0	0	0
Evan Williams	1	1	0	0	0	0	0	0
Ty'Ron Hopper	1	0	1	0	0	0	0	0
Tucker Kraft	1	0	1	0	0	0	0	0
Lukas Van Ness	1	0	1	0	0	0	0	0
Bo Melton	0	0	0	0	1	0	0	0
2024 TOTALS	14	9	5	0	1	0	0	0
OPPONENTS	5	4	1	0	0	0	0	0

## **WEEK-BY-WEEK NFL RANKINGS**

	2024 REGULAR SEASON								
			OFF	ENSE			DEF	ENSE	
DATE	OPPONENT	TOTAL	RUSH	PASS	*POINTS Scored	TOTAL	RUSH	PASS	*POINTS Scored
09/06	at Philadelphia	3	T-7	7	T-7	29	23	27	T-29
09/15	Indianapolis	T-4	1	18	13	27	T-21	26	T-17
09/22	at Tennessee	5	1	22	T-7	20	10	22	12
09/29	Minnesota	3	2	7	T-6	20	11	24	20

<sup>\*</sup>Points per game

#### **PACKERS IN TEAM RANKINGS - BY SEASON**

		NFL O	ffense	•		NFL D	efense	•
Year	Total	Rush	Pass	Points	Total	Rush	Pass	<b>Points</b>
GB in 2023	11	15	12	12	17	28	9	10
GB in 2022	17	15	17	14	17	26	6	17t
GB in 2021	10	18	8	9t	9	11	10	13t
GB in 2020	5	8	9	1	9	13t	7	13t
GB in 2019	18	15	17	15	18	23	14	9
GB in 2018	12	22	9	14t	18	22	12	22
GB in 2017	26	17	25	21	22	17	23	26
GB in 2016	8	20	7	4	22	8	31	21
GB in 2015	23	12	25t	15	15	21	6	12
GB in 2014	6	11	8	1	15	23	10	13t
GB in 2013	3	7	6	8t	25	25	24	21t
GB in 2012	13	20	9	5	11	17	11	11
GB in 2011	3	27	3	1	32	14	32	19
GB in 2010	9	24	5	10	5	18	5	2
GB in 2009	6	14	7	3	2	1	5	7
GB in 2008	8	17	8	5	20	26	12	22t
GB in 2007	2	21	2	4	11	14	12	6t
GB in 2006	9	23	8	22t	12	13	17	25t
GB in 2005	18	30	7	22	7	23	1	19t
GB in 2004	3	10	3	5	25	14	25	23
GB in 2003	4	3	16	4	17	10	23	11
GB in 2002	12	12	10	6	12	21	3	12
GB in 2001	6	21	3	5	12	16	15	4t
GB in 2000	15	23	8	10t	15	8	19	14
GB in 1999	9	21	7	10	19	22	18	20t
GB in 1998	5	25	3	6	4	4	10	12
GB in 1997	4	12	3	2	7	20	8	5
GB in 1996	5	11	5	1	1	4	1	1
GB in 1995	7	26	3	6	14	7	21	5
GB in 1994	9	19	9	4	6	3	15	5t
GB in 1993	19	22	18	6	2	8	7	8t
GB in 1992	15	21	9	17	23	16	23	15

## **OPPONENT STATS**

/ REGULAR SEASON WEEK	

LUS ANGELES HAMS	S / REGUL	AH S	EASUN WI	EK 4 /	IHKU	UGH	SUND	AY, SE	PTEMBER 29, 2024								
WON 1. LOST 3									RUSHING	NO.	. Y	DS	A۱	/G	LONG		TD
09/08 L	20-26 (01	7)	at Detr	nit			66	530	K. Williams	73	2	58	3	.5	14		5
09/15 L	10-41	,	at Arizo					331	R. Rivers	10		51	5	.1	12		0
09/22 W	27-24			ancisco				484	B. Corum	8		28	3	.5	9		0
09/29 L	18-24		at Chic					074	C. Kupp	2		10	5	.0	9		0
				-			,		P. Nacua	1		7	7.		7		0
	202	1 IEA	M STATIST	IUS		LAR	0	PP.	M. Stafford	1		-1	-1		-1		0
FIRST DOWNS						EAR 80	U	87	TEAM	95		53	3		14		5
Rushing						28		41	OPPONENTS	133	6	62	5	.0	41		5
Passing						43		36	RECEIVING	TAR	NO.	١	DS	AVG	LON	C	TD
Penalty						9		10	C. Kupp	27	18		147	8.2	24	u	1
	own-Made/A	111				17/46	22	/44	C. Parkinson	19	12		113	9.4	20		Ö
	own Efficien					7.0%	50.		D. Robinson	18	9		161	17.9	42		ō
	Down-Made					4/7		2/2	T. Atwell	15	11	- :	223	20.3	50		ō
	Down Efficie				5	7.1%	100.		T. Johnson	15	10		119	11.9	63		0
TOTAL NET YARDS		,				1.250		541	K. Williams	14	13		68	5.2	15t		1
Avg. Pe	r Game					312.5	38	5.3	J. Whittington	13	11		112	10.2	22		0
Total Pla						239	- 1	242	P. Nacua	4	4		35	8.8	16		0
Avg. Pe	r Play					5.2		6.4	R. Rivers	1	1		0	0.0	0		0
NET YARDS RUSHING						353	- (	662	D. Allen	1	0		0	0.0	0		0
Avg. Pe	r Game					88.3	16	5.5	TEAM	127	89		978	11.0	63		2
Total Ru						95		133	OPPONENTS	101	74		933	12.6	60t		8
Avg. Pe	r Rush					3.7		5.0	INTERCEPTIONS	NO.	٧	DS	Δ١	/G	LONG		TD
NET YARDS PASSING						897		379	J. Johnson III	1		0	0		0		0
Avg. Pe						224.3		9.8	TEAM	- 1		0	0.	.0	0		0
	Yards Lost					13/81		/53	OPPONENTS	2		0		.0	0		0
Gross Y						978		932						_			
	s/Completio	ıns				31/89	102 72.		FUMBLES	FUN 2	1 L	<b>ST</b> 2	F	F	REC		<b>TD</b>
	Completion ercepted				t t	7.9%	12.	o% 1	M. Stafford	2		2		)	0		0
PUNTS/AVERAGE	ercepteu				- 11	/50.0	12/5		TEAM	5		2		)	0		0
	ting Averag				"	43.4		4.0	OPPONENTS	э		2		,	U		U
PUNT RETURN/AVG.	illily Averay					/16.8	7/1		PUNTING	NO.		AVG	NET	TB	IN	LG	В
KICKOFF RETURN/AVG	:					/30.5	1/2		E. Evans	11		50.0	43.4	0	4	67	0
INTERCEPTION RETUR						1/0.0		0.0	TEAM	11		50.0	43.4	0	4	67	0
PENALTIES/YARDS						2/179	28/		OPPONENTS	12	657	54.8	44.2	3	6	67	0
FUMBLES/BALL LOST						2/2		5/2	PUNT RETURNS	RET	FC	١	DS	AVG	LON	C	TD
TOUCHDOWNS						7		14	X. Smith	2	1		55	27.5	38	u	0
Rushing	]					5		5	K. Williams	2	1		12	6.0	12		ō
Passing	i					2		8	TEAM	4	2		67	16.8	38		0
Returns						0		1	OPPONENTS	7	0		73	10.4	17		0
EXTRA POINTS/ATTEN						6/6		/13	KICKOFF RETURNS			20					TD
TWO POINT CONVERS						0/1		0/0	B. Corum	NO. 1		DS 11	A۱	.0	LONG 41		0
FIELD GOALS/ATTEMP						9/10		6/7	J. Whittington	- 1		20		1.0	20		0
AVG. TIME OF POSSES	SSION					28:16	31	:44	TEAM	2		51	30		41		0
SCORE BY PERIODS		Q1	Q2	Q3	Q4		OT	PTS	OPPONENTS	1		27	27		27		0
TEAM		6	13	24	32		0	75									
OPPONENTS		28	30	31	20		6	115	FIELD GOALS	1-19		-29	30-		40-49		50÷
SCORING	TD	RU	PA RT	K-PAT	FG	2PT	S	PTS	J. Karty	0/0		/3	3/		2/3		1/1
K. Williams	6	5	1 0	0/0	0/0	0	0	36	TEAM	0/0		/3	3,		2/3		1/1
J. Karty	ő	ŏ	0 0	6/6	9/10	ŏ	Ö	33	OPPONENTS	0/0	2	2/2	1,	П	2/2		1/2
C. Kupp	1	ō	1 0	0/0	0/0	ō	Ō	6	J. Karty: (41G, 26G) (29G) (3	33G, 370	G) (46G.	37G.	43WL.	25G, 52	2G)		
TEAM	7	5	2 0	6/6	9/10	0	0	75	OPP: (25G, 32G) (48G, 57G)	(26G, 5	55WL) (4	0G)	-,	,	′		
OPPONENTS	14	5	8 1	13/13	6/7	0	0	115									
				,	-, -												

2-Pt Conv: TM 0-1, OPP 0-0 SACKS: B. Young 2.0, M. Hoecht 1.0, B. Fiske 1.0, J. Verse 1.0, Q. Lake 1.0, K. Turner 1.0, TM 7.0, OPP 13.0 FUM/LOST: M. Stafford 2/2, TM 2/2, OPP 5/2

			,	. ,									
PASSING	ATT	CMP	YDS	CMP%	YDS/ATT	TD	TD%	INT	INT%	LONG	SACK	LOST	RATING
M. Stafford	130	89	978	68.5	7.5	2	1.5	2	1.5	63	13	81	89.2
T. Atwell	1	0	0	0.0	0.0	0	0.0	0	0.0	0	0	0	39.6
TEAM	131	89	978	67.9	7.5	2	1.5	2	1.5	63	13	81	88.5
OPPONENTS	102	74	932	72.5	9.1	8	7.8	1	1.0	60t	7	53	122.7

# STATS MATCH-UP: PLAYERS

GREE	N BAY		L.A.	RAMS	
	PLAYER	STAT		PLAYER	STAT
OFFENSIVE			OFFENSIVE		
Passing Yards	Jordan Love	649	Passing Yards	Matthew Stafford	978
Passing Attempts	Jordan Love	88	Passing Attempts	Matthew Stafford	130
Passing Completions	Jordan Love	49	Passing Completions	Matthew Stafford	89
Completion Pct.	Malik Willis	73.5%	Completion Pct.	Matthew Stafford	68.5%
Passing TDs	Jordan Love	6	Passing TDs	Matthew Stafford	2
Rushing Yards	Josh Jacobs	329	Rushing Yards	Kyren Williams	258
Rushing Avg.	Emanuel Wilson	12	Rushing Avg.	Ronnie Rivers	8
Rushing TDs	Malik Willis Jayden Reed	1	Rushing TDs	Kyren Williams	5
Receptions	Jayden Reed	17	Receptions	Cooper Kupp	18
Receiving Yards	Jayden Reed	336	Receiving Yards	Tutu Atwell	223
Avg. Yards-Per-Rec	Jayden Reed	19.8	Avg. Yards-Per-Rec	Tutu Atwell	20.3
Receiving TDs	Dontayvion Wicks	3	Receiving TDs	Cooper Kupp Kyren Williams	1
Points	Brayden Narveson	36	Points	Kyren Williams	36
DEFENSIVE			DEFENSIVE		
Sacks/Yards	Devonte Wyatt	3.0/16.0	Sacks/Yards	Byron Young	2.0/13.0
Int/Yards/Longest	Xavier McKinney	4/35/35	Int/Yards/Longest	John Johnson III	1/0/0
Solo/Assists/Tackles	Quay Walker	22/9/31	Solo/Assists/Tackles	Quentin Lake	21/16/37
FF/FR	Edgerrin Cooper Devonte Wyatt Lukas Van Ness	1/0	FF/FR	Braden Fiske	2/1
Quarterback Hits	Devonte Wyatt	5	Quarterback Hits	Jared Verse	4
Passes Defensed	Xavier McKinney Jaire Alexander	4	Passes Defensed	Tre'Davious White	2
Tackles for Loss	Devonte Wyatt	6	Tackles for Loss	Jared Verse	5
SPECIAL TEAMS			SPECIAL TEAMS		
ST Tackles	Zayne Anderson	2	ST Tackles	Jacob Hummel Nick Hampton	2
KO Returns	Keisean Nixon	1	KO Returns	Jordan Whittington Blake Corum	1
KO Returns Yards (avg)	Keisean Nixon	24 (24.0)	KO Returns Yards (avg)	Blake Corum	41 (41.0)
Punt Returns	Jayden Reed	3	Punt Returns	Kyren Williams Xavier Smith	2
Punt Returns Yards (avg)	Jayden Reed	15 (5.0)	Punt Returns Yards (avg)	Xavier Smith	55 (27.5)
Field Goals Made/Att	Brayden Narveson	9/13 (69.2%)	Field Goals Made/Att	Joshua Karty	9/10 (90.0%)
Punts	Daniel Whelan	13	Punts	Ethan Evans	11
Punt Yards (Avg/Net Avg)	Daniel Whelan	637 (49.0/43.3)	Punt Yards (Avg/Net Avg)	Ethan Evans	550 (50.0/43.4)

## **OFFENSE - TEAM STATS - GAME-BY-GAME**

				REGUL														
	09/06 @	09/15	09/22 @	09/29	10/06	10/13	10/20	10/27	11/03	11/17 @	11/24	11/28	12/05 @	12/15 @	12/23	12/29 @	01/05	
	PHI	IND	TEN	MIN	LAR	ARI	HOU	_	DET	CHI	SF	MIA	DET	SEA	NO	MIN	CHI	Totals
FIRST DOWNS	FIII	IIVD	ILIV	IVIIIV	LAN	Anı	1100	JAA	DLI	GHI	JI	IVIIA	DLI	JLA	NO	IVIIIV	UIII	TULAIS
Total	19	19	16	24														78
Rushing	7	13	9	3														32
Passing	9	6	6	19														40
Penalty	3	0	1	2														6
THIRD DOWNS																		
Attempts	11	17	14	12														54
Converted	3	10	5	4														22
Percentage	27.3%	58.8%	35.7%	33.3%														40.7%
FOURTH DOWNS																		
Attempts	1	0	0	2														3
Converted	1	0	0	0														1
Percentage	100.0%	0	0	0.0%														33.3%
TOT. OFFENSE																		
Net Yards	414	383	378	465														1,640
Plays	58 7.1	67 5.7	59 6.4	74 6.3														258
Avg./Play	7.1	5.7	6.4	0.3														6.4
RUSHING Net Yords	163	261	188	86														euo
Net Yards Rush. Att.	21	53	37	19														698 130
Avg./Att.	7.8	4.9	5.1	4.5														5.4
	7.0	1.0	0.1	7.0														VT
PASSING Net Yards	251	122	190	379														942
Attempts	35	14	19	54														122
Completions	17	12	13	32														74
Intercepted	1	0	0	3														4
Gross Yards	260	122	202	389														973
Sacked	2.0	0.0	3.0	1.0														6.0
Yards Lost	9	0	12	10														31
ADVANCES																		
Rushes	21	53	37	19														130
Completions	17	12	13	32														74
Totals	38	65	50	51														204
Total Drives	11	10	10	15														46
PENALTIES																		
Number	10	6	10	8														34
Yards	71	50	75	68														264
<u>FUMBLES</u>			_															
Number	1	2	0	1														4 2
Lost	U	1	U	1														2
PUNTING	7.4	100	044	100														607
Yards	74	139	244	180														637
Punts Not Ava	2 37.0	3 46.3	5 36.0	3 56.7														13 43.3
Net Avg. Gross Avg.	37.0	46.3	48.8	60.0														49.0
SCORING	07.0	10.0	10.0	00.0														75.0
Points	29	16	30	29														104
Q1	6	10	17	0														33
Q2	13	0	3	7														23
Q3	7	3	7	0														17
Q4	3	3	3	22														31
ОТ	0	0	0	0														0
TD Rushing	1	0	1	0														2
TD Passing	2	1	1	4														8
TD KO Returns	0	0	0	0														0
TD Punt Returns	0	0	0	0														0
TD Sp. Teams	0	0	0	0														0
TD Def. Returns	4	4	1	0 2														1 13
FG Attempts FG Made	3	3	3	0														9
Safety	0	0	0	0														0
2-Pt Attempts	1	0	0	1														2
2-Pt Made	0	0	0	1														1
TOP	27:13	40:11	32:28	27:45														31:54
	3		3220	0														55

## **DEFENSE - TEAM STATS - GAME-BY-GAME**

	00.00		024 RE											40.45	40.00	40.00	04 '05	
	09/06 @	09/15	09/22 @	09/29	10/06	10/13	10/20	10/27 @	11/03	11/17 @	11/24	11/28	12/05 @	12/15 @	12/23	12/29 @	01/05	
	PHI	IND	TEN	MIN		ARI	HOU	_	DFT	_	SF	MIA	_	_	NO	_	CHI	Totals
FIRST DOWNS					_,(		55	5.01	JL.	5111	31		221	02,1			5111	
Total	25	19	18	22														84
Rushing	8	8	3	8														27
Passing	14	10	14	11														49
Penalty	3	1	1	3														8
THIRD DOWNS																		
Attempts	14	9	9	11														43
Converted	4	2	3	4														13
Percentage	28.6%	22.2%	33.3%	36.4%														30.2%
FOURTH DOWNS																		
Attempts	1	2	1	1														5
Converted	1	1	0	0														2
Percentage	100.0%	50.0%	0.0%	0.0%														40.0%
TOT. OFFENSE																		
Net Yards	410	338	237	374														1,359
Plays	74	53	53	64														244
Avg./Play	5.5	6.4	4.5	5.8														5.6
RUSHING				l														
Net Yards	144	140	33	120														437
Rush. Att.	38	18	11	34														101
Avg./Att.	3.8	7.8	3.0	3.5														4.3
PASSING																		
Net Yards	266	198	204	254														922
Attempts	34	34	34	28														130
Completions	20	17	26	20														83
Intercepted	2 278	3 204	2 260	1 275														8
Gross Yards	2.0	1.0	8.0	2.0														1,017
Sacked	12	6	8.0 56	2.0														13.0 95
Yards Lost	12	U	50	21												_		90
ADVANCES	38	18	-1-1	34														101
Rushes	20	17	11 26	20														83
Completions Totals	58	35	37	54														184
Total Drives	11	10	11	15														47
		10		10						-						-		
PENALTIES Number	7	3	2	7														19
Yards	57	20	15	55														147
FUMBLES			10	- 00												_		
Number	2	3	1	2														8
Lost	1	0	i	2														4
PUNTING	-	, ,		-												-		
Yards	101	161	187	225														674
Punts	2	3	4	5														14
Net Avg.	50.5	47.0	43.0	40.8														44.1
Gross Avg.	50.5	53.7	46.8	45.0														48.1
SCORING																		
Points	34	10	14	31														89
01	0	0	7	14														21
Q2	17	Ö	0	14														31
Q3	14	3	7	0														24
Q4	3	7	0	3														13
OT	0	0	0	0														0
TD Rushing	2	0	0	1														3
TD Passing	2	1	2	3														8
TD KO Returns	0	0	0	0														0
TD Punt Returns	0	0	0	0														0
TD Sp. Teams	0	0	0	0														0
TD Def. Returns	0	0	0	0														0
FG Attempts	2	2	0	1														5
FG Made	2	1 0	0	1														4
Safety 2. Dt. Attampte	0	0	0	0														0
2-Pt Attempts 2-Pt Made	0	0	0	0														0
TOP	32:47		27:32															28:05
101	UL.41	10.40	21.02	UL. 1J														20.00

# SACKS / QB HITS / PASSES DEFENSED

				2024 REGULAR SEASON
				QUARTERBACK SACKS
DATE	OPPONENT	SACKS	YARDS	PLAYERS
09/06	at Philadelphia	2.0	12	Rashan Gary 1.0-6.0, Keisean Nixon 1.0-6.0
09/15	Indianapolis	1.0	6	Devonte Wyatt 1.0-6.0
09/22	at Tennessee	8.0	56	Preston Smith 2.0-17.0, Devonte Wyatt 2.0-10.0, Kingsley Enagbare 1.5-19.5, Lukas Van Ness 1.0-4.0, Edgerrin Cooper 0.5-5.5, Isaiah McDuffie 0.5-0.0, Quay Walker 0.5-0.0
09/29	Minnesota	2.0	21	Keisean Nixon 1.0-8.0, Quay Walker 1.0-13.0
10/06	at L.A. Rams			
10/13	Arizona			
10/20	Houston			
10/27	at Jacksonville			
11/03	Detroit			
11/17	at Chicago			
11/24	San Francisco			
11/28	Miami			
12/05	at Detroit			
12/15	at Seattle			
12/23	New Orleans			
12/29	at Minnesota			
01/05	Chicago			
TOTAL	S	13.0	95	DEVONTE WYATT 3.0-16.0, KEISEAN MIXON 2.0-14.0, PRESTON SMITH 2.0-17.0, KINGSLEY ENAGBARE 1.5-19.5, QUAY WALKER 1.5-13.0, RASHAN GARY 1.0-6.0, LUKAS VAN NESS 1.0-4.0, EDGERRIN COOPER 0.5-5.5, ISAIAH MCDUFFIE 0.5-0.0

			QUARTERBACK HITS
DATE	OPPONENT	QBH	PLAYERS
09/06	at Philadelphia	5	Rashan Gary 2, Keisean Nixon 2, Isaiah McDuffie 1
09/15	Indianapolis	3	Devonte Wyatt 2, Isaiah McDuffie 1
09/22	at Tennessee	12	Devonte Wyatt 3, Kingsley Enagbare 2, Preston Smith 2, Karl Brooks 1, Edgerrin Cooper 1, Isaiah McDuffie 1, Lukas Van Ness 1, Quay Walker 1
09/29	Minnesota	3	Keisean Nixon 1, T.J. Slaton 1, Quay Walker 1
10/06	at L.A. Rams		
10/13	Arizona		
10/20	Houston		
10/27	at Jacksonville		
11/03	Detroit		
11/17	at Chicago		
11/24	San Francisco		
11/28	Miami		
12/05	at Detroit		
12/15	at Seattle		
12/23	New Orleans		
12/29	at Minnesota		
01/05	Chicago		
TOTAL	S	23	DEVONTE WYATT 5, ISAIAH MCDUFFIE 3, KEISEAN NIXON 3, KINGSLEY ENAGBARE 2, RASHAN GARY 2, Preston Smith 2, Quay Walker 2, Karl Brooks 1, Edgerrin Cooper 1, T.J. Slaton 1, Lukas van Ness 1

			PASSES DEFENSED
DATE	OPPONENT	PD	PLAYERS
09/06	at Philadelphia	6	Jaire Alexander 2, Edgerrin Cooper 1, Rashan Gary 1, Xavier McKinney 1, Keisean Nixon 1
09/15	Indianapolis	7	Jaire Alexander 1, Javon Bullard 1, Isaiah McDuffie 1, Xavier McKinney 1, Carrington Valentine 1, Evan Williams 1, Eric Wilson 1
09/22	at Tennessee	2	Jaire Alexander 1, Xavier McKinney 1
09/29	Minnesota	2	Isaiah McDuffie 1, Xavier McKinney 1
10/06	at L.A. Rams		
10/13	Arizona		
10/20	Houston		
10/27	at Jacksonville		-
11/03	Detroit		
11/17	at Chicago		
11/24	San Francisco		-
11/28	Miami		
12/05	at Detroit		
12/15	at Seattle		-
12/23	New Orleans		-
12/29	at Minnesota		
01/05	Chicago		
TOTAL	S	17	JAIRE ALEXANDER 4, XAVIER MCKINNEY 4, ISAIAH MCDUFFIE 2, JAVON BULLARD 1, EDGERRIN COOPER 1, RASHAN GARY 1, KEISEAN NIXON 1, CARRINGTON VALENTINE 1, EVAN WILLIAMS 1, ERIC WILSON 1

# **INTERCEPTIONS - FUMBLES**

INTERCEPTIONS		(AS OF OCT 1, 2024, 11:31 AM CDT)	2024 : REGULAR SEASON
PACKERS INTERCEPTIONS			
PLAYERS	TIMES	WHERE/WHEN	
Xavier McKinney	4	1 at Philadelphia - (9/6); 1 Indianapolis - (9/15); 1 at Tennessee - (9/22); 1 Minnesota - (9/29)	
Jaire Alexander	2	1 at Philadelphia - (9/6); 1 at Tennessee - (9/22)	
Evan Williams	1	1 Indianapolis - (9/15)	
Eric Wilson	1	1 Indianapolis - (9/15)	
2024 TOTALS	8		

		(AS	OF OCT 1, 202	I, 11:31 AM CDT)	2024 : REGULAR SEASON
PLAYER	FUMBLES	LOST	OWN RECOVERED	OWN REC YARDS	FUMBLED GAMES
Josh Jacobs	2	1	0	0	0 - at Philadelphia (9/6); 1 - vs Indianapolis (9/15);
Tucker Kraft	1	1	0	0	1 - vs Minnesota (9/29);
Jayden Reed	1	0	0	0	0 - vs Indianapolis (9/15);
Bo Melton	0	0	1	0	0 - at Philadelphia (9/6); 0 - vs Minnesota (9/29);
2024 TOTALS	4	2	1	0	

# **INDIVIDUAL GXG STATS: PASSING**

			2024	REGUL	AR SEAS	ON INDI	VIDUAL (	GAME-E	Y-GAME	STATS				
PASSING:							JOF	RDAN L	OVE					
DATE OP	P.	ATT	CMP	YDS	CMP%	Y/A	Y/C	TD	TD%	INT	INT%	LG	SK/YD	RATE
09/06 at P	hiladelphia	34	17	260	50.0%	7.6	15.3	2	5.9%	1	2.9%	70t	1/5	83.0
09/15 India	anapolis						INA	CTIVE/INJ	URY					
09/22 at To	ennessee						INA	CTIVE/INJ	URY					
09/29 Min	nesota	54	32	389	59.3%	7.2	12.2	4	7.4%	3	5.6%	42	1/10	83.0
10/06 at L.	.A. Rams													
10/13 Ariz	ona													
10/20 Hou	ston													
10/27 at Ja	acksonville													
11/03 Detr	roit													
11/17 at C	hicago													
11/24 San	Francisco													
11/28 Miai	mi													
12/05 at D	etroit													
12/15 at S	eattle													
12/23 New	/ Orleans													
12/29 at M	1innesota													
TBD Chic	cago													
TOTALS		88	49	649	55.7%	7.4	13.2	6	6.8%	4	4.5%	70t	2/15	83.0
CAREER T	TOTALS	750	471	5,414	62.8%	7.2	0.0	41	5.5%	18	2.4%	77	35/280	92.7

PASS	ING:						MA	LIK WIL	LIS					
DATE	OPP.	ATT	CMP	YDS	CMP%	Y/A	Y/C	TD	TD%	INT	INT%	LG	SK/YD	RATE
09/06	at Philadelphia	1	0	0	0.0%	0.0	0.0	0	0.0%	0	0.0%	0	1/4	39.6
09/15	Indianapolis	14	12	122	85.7%	8.7	10.2	1	7.1%	0	0.0%	39	0/0	126.8
09/22	at Tennessee	19	13	202	68.4%	10.6	15.5	1	5.3%	0	0.0%	37	3/12	120.9
09/29	Minnesota						D	ID NOT PL	4 <i>Y</i>					
10/06	at L.A. Rams													
10/13	Arizona													
10/20	Houston													
10/27	at Jacksonville													
11/03	Detroit													
11/17	at Chicago													
11/24	San Francisco													
11/28	Miami													
12/05	at Detroit													
12/15	at Seattle													
12/23	New Orleans													
12/29	at Minnesota													
TBD	Chicago													
TOTA	LS	34	25	324	73.5%	9.5	13.0	2	5.9%	0	0.0%	39	4/16	122.7
CARE	ER TOTALS	100	60	674	60.0%	6.7	0.0	2	2.0%	3	3.0%	48	18/95	74.3

# INDIVIDUAL GXG STATS: RUSHING

			2024	REGUI	LAR SE	ASON	INDIV	DUAL (	GAME-	BY-GA	ME ST	ATS				
RUSH	ING:		CHR	IS BRO	OKS			JOS	H JAC	OBS			MARS	HAWN I	LOYD	
DATE	OPP.	NO.	YDS	AVG	LG	TD	NO.	YDS	AVG	LG	TD	NO.	YDS	AVG	LG	TD
09/06	at Philadelphia		PR.	ACTICE SQL	IAD		16	84	5.3	32	0		INA	ACTIVE/INJU	RY	
09/15	Indianapolis		PR.	ACTICE SQL	IAD		32	151	4.7	34	0	6	15	2.5	5	0
09/22	at Tennessee	3	3	1.0	3	0	14	43	3.1	10	0		INJ	URED RESE	RVE	
09/29	Minnesota	0	0	0.0		0	9	51	5.7	13	0		INJ	URED RESE	RVE	
10/06	at L.A. Rams															
10/13	Arizona															
10/20	Houston															
10/27	at Jacksonville															
11/03	Detroit															
11/17	at Chicago															
11/24	San Francisco															
11/28	Miami															
12/05	at Detroit															
12/15	at Seattle															
12/23	New Orleans															
12/29	at Minnesota															
TBD	Chicago															
TOTAL	S	3	3	1.0	3	0	71	329	4.6	34	0	6	15	2.5	5	0
CARE	ER TOTALS	22	109	5.0	52	0	1,376	5,874	4.3	86t	46	6	15	2.5	5	0

RUSH			JOF	RDAN L	OVE			ВО	MELT	ON			JAY	DEN R	EED	
DATE	OPP.	NO.	YDS	AVG	LG	TD	NO.	YDS	AVG	LG	TD	NO.	YDS	AVG	LG	TD
09/06	at Philadelphia	0	0	0.0		0	0	0	0.0		0	1	33	33.0	33t	1
09/15	Indianapolis		INA	ACTIVE/INJU	JRY		2	8	4.0	16	0	2	37	18.5	22	0
09/22	at Tennessee		INA	ACTIVE/INJU	JRY		0	0	0.0		0	2	19	9.5	15	0
09/29	Minnesota	1	6	6.0	6	0	0	0	0.0		0	1	2	2.0	2	0
10/06	at L.A. Rams															
10/13	Arizona															
10/20	Houston															
10/27	at Jacksonville															
11/03	Detroit															
11/17	at Chicago															
11/24	San Francisco															
11/28	Miami															
12/05	at Detroit															
12/15	at Seattle															
12/23	New Orleans															
12/29	at Minnesota															
TBD	Chicago															
TOTA	LS	1	6	6.0	6	0	2	8	4.0	16	0	6	91	15.2	33t	1
CARE	ER TOTALS	64	279	4.4	37	4	5	29	5.8	16	0	17	210	12.4	33t	3

RUSI	HING:		MAI	LIK WIL	LIS			EMAN	UEL W	ILSON	
DATE	OPP.	NO.	YDS	AVG	LG	TD	NO.	YDS	AVG	LG	TD
09/06	at Philadelphia	0	0	0.0		0	4	46	11.5	18	0
09/15	Indianapolis	6	41	6.8	19	0	5	9	1.8	4	0
09/22	at Tennessee	6	73	12.2	29	1	12	50	4.2	10	0
09/29	Minnesota		D	NOT PLA	lY		8	27	3.4	8	0
10/06	at L.A. Rams										
10/13	Arizona										
10/20	Houston										
10/27	at Jacksonville										
11/03	Detroit										
11/17	at Chicago										
11/24	San Francisco										
11/28	Miami										
12/05	at Detroit										
12/15	at Seattle										
12/23	New Orleans										
12/29	at Minnesota										
TBD	Chicago										
TOTA	LS	12	114	9.5	29	1	29	132	4.6	18	0
CARE	ER TOTALS	44	258	5.9	29	2	43	217	5.0	31	0

# INDIVIDUAL GXG STATS: RECEIVING

		20	24 REG	ULAR S	SEASON	INDIV	IDUAL (	GAME-B	Y-GAM	E STAT	S				
RECEIVING:		RON	1E0 D0	UBS			MA	LIK HEA	ΛTH			JOS	H JACC	BS	
DATE OPP.	NO.	YDS	AVG	LG	TD	NO.	YDS	AVG	LG	TD	NO.	YDS	AVG	LG	TD
09/06 at Philadelphia	4	50	12.5	19	0			INACTIVE			2	20	10.0	11	0
09/15 Indianapolis	3	62	20.7	39	0	0	0	0.0		0	0	0	0.0		0
09/22 at Tennessee	1	18	18.0	18	0	0	0	0.0		0	1	5	5.0	5	0
09/29 Minnesota	4	39	9.8	20	0	2	12	6.0	9	0	4	27	6.8	9	0
10/06 at L.A. Rams															
10/13 Arizona															
10/20 Houston															
10/27 at Jacksonville															
11/03 Detroit															
11/17 at Chicago															
11/24 San Francisco															
11/28 Miami															
12/05 at Detroit															
12/15 at Seattle															
12/23 New Orleans															
12/29 at Minnesota															
TBD Chicago															
TOTALS	12	169	14.1	39	0	2	12	6.0	9	0	7	52	7.4	11	0
CAREER TOTALS	113	1.268	11.2	39	11	17	137	8.1	16	1	204	1.500	7.4	43	0

RECEIVING:		TUC	KER KR	AFT			MARS	HAWN	LLOYD			В	MELT	ON	
DATE OPP.	NO.	YDS	AVG	LG	TD	NO.	YDS	AVG	LG	TD	NO.	YDS	AVG	LG	TD
09/06 at Philadelphia	2	37	18.5	29	0		INA	ACTIVE/INJU	JRY		0	0	0.0		0
09/15 Indianapolis	2	16	8.0	17	0	1	3	3.0	3	0	0	0	0.0		0
09/22 at Tennessee	2	24	12.0	21	0		INJ	URED RESE	RVE		0	0	0.0		0
09/29 Minnesota	6	53	8.8	21	1		INU	URED RESE	RVE		1	28	28.0	28	0
10/06 at L.A. Rams															
10/13 Arizona															
10/20 Houston															
10/27 at Jacksonville															
11/03 Detroit															
11/17 at Chicago															
11/24 San Francisco															
11/28 Miami															
12/05 at Detroit															
12/15 at Seattle															
12/23 New Orleans															
12/29 at Minnesota															
TBD Chicago															
TOTALS	12	130	10.8	29	1	1	3	3.0	3	0	1	28	28.0	28	0
CAREER TOTALS	43	485	11.3	43	3	1	3	3.0	3	0	17	246	14.5	37	1

RECE	IVING:		LUKE	MUSG	RAVE			JAY	DEN RI	EED			CHRIS	TIAN W	ATSON	
DATE	OPP.	NO.	YDS	AVG	LG	TD	NO.	YDS	AVG	LG	TD	NO.	YDS	AVG	LG	TD
09/06	at Philadelphia	0	0	0.0		0	4	138	34.5	70t	1	3	13	4.3	6	1
09/15	Indianapolis	1	6	6.0	6	0	2	9	4.5	9	0	0	0	0.0		0
09/22	at Tennessee	1	3	3.0	3	0	4	50	12.5	30	0	2	67	33.5	37	0
09/29	Minnesota	3	13	4.3	5	0	7	139	19.9	42	1	0	0	0.0		0
10/06	at L.A. Rams															
10/13	Arizona															
10/20	Houston															
10/27	at Jacksonville															
11/03	Detroit															
11/17	at Chicago															
11/24	San Francisco															
11/28	Miami															
12/05	at Detroit															
12/15	at Seattle															
12/23	New Orleans															
12/29	at Minnesota															
TBD	Chicago															
TOTA	LS	5	22	4.4	6	0	17	336	19.8	70t	2	5	80	16.0	37	1
CARE	ER TOTALS	39	374	9.6	37	1	81	1,129	13.9	70t	10	74	1,113	15.0	77	13

# INDIVIDUAL GXG STATS: RECEIVING

RECE	IVING:		DONTA	AYVION	WICKS			EMAN	IUEL W	LSON	
DATE	OPP.	NO.	YDS	AVG	LG	TD	NO.	YDS	AVG	LG	TD
09/06	at Philadelphia	0	0	0.0		0	2	2	1.0	2	0
09/15	Indianapolis	3	26	8.7	14t	1	0	0	0.0		0
09/22	at Tennessee	0	0	0.0		0	2	35	17.5	30t	1
09/29	Minnesota	5	78	15.6	36	2	0	0	0.0		0
10/06	at L.A. Rams										
10/13	Arizona										
10/20	Houston										
10/27	at Jacksonville										
11/03	Detroit										
11/17	at Chicago										
11/24	San Francisco										
11/28	Miami										
12/05	at Detroit										
12/15	at Seattle										
12/23	New Orleans										
12/29	at Minnesota										
TBD	Chicago										
TOTA	LS	8	104	13.0	36	3	4	37	9.3	30t	1
CARE	ER TOTALS	47	685	14.6	36	7	8	60	7.5	30t	1

# INDIVIDUAL GXG STATS: DEFENSIVE

								20	24 F	REGI	JLA	R SE	ASC	N II	NDI	/IDL	JAL	DEF	NSIVE	GAI	ME-B	Y-G	AME	STA	ATS											i
					J	AIRE	AL	EXAI	NDE	R							CI	ORE	Y BALLI	NT	INE								KA	RL E	BROC	KS				
DATE	OPP.	S	A	TK	TFL	TFLY	SK	SKY	INT	FR	FF	PR	PD	S	A	TK	TFL	TFLY	SK SK	r IN	T FR	FF	PR	PD	S	A	TK	TFL	TFLY	SK	SKY	INT	FR	FF	PR PI	í
09/06	at Philadelphia	4	0	4	0	0	0.0	0.0	1	0	0	0	2	0	0	0	0	0	0.0 0.0	0	0	0	0	0	2	2	4	0	0	0.0	0.0	0	0	0	0 0	
09/15	Indianapolis	2	0	2	0	0	0.0	0.0	0	0	0	0	1	0	0	0	0	0	0.0 0.0	0	0	0	0	0	0	0	0	0	0	0.0	0.0	0	0	0	0 0	
09/22	at Tennessee	4	1	5	0	0	0.0	0.0	1	0	0	0	1	0	0	0	0	0	0.0 0.0	0	0	0	0	0	1	0	1	0	0	0.0	0.0	0	0	0	1 0	Π
09/29	Minnesota					INA	CTIVE	E/INJU	JRY					2	0	2	0	0	0.0 0.0	0	0	0	0	0	1	1	2	0	0	0.0	0.0	0	0	0	0 0	Π
10/06	at L.A. Rams																													_						ī
10/13	Arizona																																			Ī
10/20	Houston																																			_
10/27	at Jacksonville																																			ī
11/03	Detroit																																			Ξ
11/17	at Chicago																																			Ī
11/24	San Francisco																																			
11/28	Miami																																			
12/05	at Detroit																																			Ī
12/15	at Seattle																																			
12/23	New Orleans																																			
12/29	at Minnesota																																			
TBD	Chicago																																			
TOTAL		10	1	11	0	0		0.0		0	0	0	4	2	0	2	0	0	0.0 0.0		0	0	0	0	4	3	7	0	0		0.0	0	0	0	1 0	
CAREE	R TOTALS	227	70	297	12	50	1.5	7.0	12	1	3	2	77	57	20	77	0	0	0.0 0.0	1 1	0	0	1	9	16	11	27	6	34	4.0	31.0	0	2	1	6 4	ï

						JAV	ON	BUL	LAI	RD									K	ENNY	CLAR	K								Е	DGE	RRII	v co	0PE	R			
DATE	OPP.	S			TFL	TFLY	r s	K SK	Y II	(T F	R	FF	PR	PD	S			TFL	TFLY	SK	SKY	INT	FR		PR	PD	S			TFL	TFLY	/ SK	SKY	INT		FF	PR	PD
09/06	at Philadelphia	7	4	11	0	0	0.	0.0	) (	) (	)	0	0	0	1	1	2	0	0	0.0	0.0	0	0	0	0	0	2	1	3	0	0	0.0	0.0	0	0	0	0	1
09/15	Indianapolis	3	2	5	0	0	0.	0.0	) (	) (	)	0	0	1	2	1	3	0	0	0.0	0.0	0	0	0	0	0	1	0	1	0	0	0.0	0.0	0	0	0	0	0
09/22	at Tennessee	0	0	0	0	0	0.	0.0	) (	) (	)	0	0	0	1	0	1	0	0	0.0	0.0	0	0	0	0	0	0	3	3	0	0	0.5	5.5	0	0	0	1	0
09/29	Minnesota	2	2	4	1	2	0.	0.0	) (	) (	)	0	0	0	3	1	4	0	0	0.0	0.0	0	0	0	0	0	4	0	4	1	5	0.0	0.0	0	1	0	0	0
10/06	at L.A. Rams																																					
10/13	Arizona																																					
10/20	Houston																																					
10/27	at Jacksonville																																					
11/03	Detroit																																					
11/17	at Chicago																																					
11/24	San Francisco																																					
11/28	Miami																																					
12/05	at Detroit																																					
12/15	at Seattle																																					
12/23	New Orleans																																					
12/29	at Minnesota																																					
TBD	Chicago				_		_		_							_		_	_	_		_	_		_	_		_		_								
TOTAL		12	8	20	1	2		0.0		0 1	_	0	0	1	7	3	10	0	0	0.0	0.0	0	0	0	0	0	7	4	11	1	5		5.5		1	0	1	1
CAREE	R TOTALS	12	8	20	1	2	0.	0.0	)	0 1	)	0	0	1	262	208	470	52	219	34.0	236.5	0	6	7	90	9	7	4	11	1	5	0.5	5.5	0	1	0	1	1

		_												_												_			_				_			_
								ENA				_					_			N GAF				_							H MCDI				_	
DATE	OPP.	8	A	TK	TFL	TFLY	SK	SKY	INT	FR	FF	PR	PD	8	Α	TK	TFL	TFLY	SK	SKY	INT	FR	FF	PR	PD	S	A	TK	TFL	TFLY	SK SKY	INT	FR	FF	PR	PD
09/06	at Philadelphia	0	0	0	0	0	0.0	0.0	0	0	0	0	0	1	2	3	1	6	1.0	6.0	0	0	0	2	1	3	3	6	0	0	0.0 0.0	0	0	0	1	0
09/15	Indianapolis	0	1	1	0	0		0.0	0	0	0	0	0	0	0	0	0	0	0.0	0.0	0	0	0	0	0	3	1	4	0	0	0.0 0.0	0	0	0	1	1
09/22	at Tennessee	1	3	4	1	14	1.5	19.5	0	0	1	2	0	1	1	2	0	0	0.0	0.0	0	0	0	0	0	6	3	9	0	0	0.5 0.0	0	0	0	1	0
09/29	Minnesota	0	0	0	0	0	0.0	0.0	0	0	0	0	0	4	0	4	0	0	0.0	0.0	0	0	0	0	0	2	4	6	0	0	0.0 0.0	0	0	0	0	1
10/06	at L.A. Rams																																			
10/13	Arizona																																			
10/20	Houston																																			
10/27	at Jacksonville																																			
11/03	Detroit																																			
11/17	at Chicago																																			
11/24	San Francisco																																			
11/28	Miami																																			
12/05	at Detroit																																			
12/15	at Seattle																																			
12/23	New Orleans																																			
12/29	at Minnesota																																			
TBD	Chicago																																			
TOTAL	.S	1	4	5	1	14	1.5	19.5	0	0	1	2	0	6	3	9	1	6	1.0	6.0	0	0	0	2	1	14	11	25	0	0	0.5 0.0	0	0	0	3	2
CARFE	R TOTALS	44	27	71	14	46	6.5	36.5	0	1	2	16	4	110	87	107	31	188	32 5	213 5	0	6	5	82	5	85	52	137	5	8	1 0 5 0	0	0	0	6	3

					,	KAVI	FR	MCI	INN	IFY									KFI	SFA	N NIX	'nМ									T	J. SL	ATO	N			_	_
DATE	OPP.	S	Α	TK		TFL						FF	PR	PD	S	Α	TK	TFL			SKY		FR	FF	PR	PD	S	Α	TK	TFL		SK S			FR	FF	PR	PD
09/06	at Philadelphia	3	1	4	0	0	0.0	0.	0	1	0	0	0	1	6	1	7	2	9	1.0	6.0	0	0	0	2	1	1	4	5	0	0	0.0	0.0	0	0	0	0	0
09/15	Indianapolis	3	1	4	1	4	0.0	0.	0	1	0	0	0	1	3	0	3	0	0	0.0	0.0	0	0	0	0	0	0	1	1	0	0	0.0	0.0	0	0	0	0	0
09/22	at Tennessee	3	1	4	0	0	0.	0.	0	1	0	0	0	1	2	0	2	0	0	0.0	0.0	0	0	0	0	0	0	0	0	0	0	0.0	0.0	0	0	0	0	0
09/29	Minnesota	2	2	4	0	0	0.0	0.	0	1	0	0	0	1	5	2	7	1	8	1.0	8.0	0	0	1	1	0	0	2	2	0	0	0.0	0.0	0	0	0	1	0
10/06	at L.A. Rams																																					
10/13	Arizona																																					
10/20	Houston																																					
10/27	at Jacksonville																																					
11/03	Detroit																																					
11/17	at Chicago																																					
11/24	San Francisco																																					
11/28	Miami																																					
12/05	at Detroit																																					
12/15	at Seattle																																					
12/23	New Orleans																																					
12/29	at Minnesota																																					
TBD	Chicago																																					
TOTAL	.S	11	5	16	1	4	0.	0.	0	4	0	0	0	4	16	3	19	3	17		14.0		0	1	3	1	1	7	8	0	0	0.0	0.0	0	0	0	1	0
CAREE	R TOTALS	190	103	293	7	19	11.3	5 11	.0 1	13	2	2	2	31	103	32	135	7	27	2.5	18.0	2	0	2	6	10	52	59	111	4	4	1.0 4	1.5	0	0	0	5	4

# INDIVIDUAL GXG STATS: DEFENSIVE

				_		PRI	STO	N SM	TH						_		_	ER	IC S	ток	ES	_	_						CAR	RIN	GTO	N VA	LEN	TINE	_	_	
DATE	OPP.	S	Α	TK	TFL	TFLY	SK	SKY	INT	FR	FF	PR	PD	S	A	TK	TFL			SKY		FR	FF	PR	PD	S	Α					SKY				PR	PD
09/06	at Philadelphia	1	1	2	0	0	0.0	0.0	0	0	0	0	0	1	1	2	0	0	0.0	0.0	0	0	0	0	0	0	0	0	0	0	0.0	0.0	0	0	0	0	0
09/15	Indianapolis	1	1	2	0	0	0.0	0.0	0	0	0	0	0	0	1	1	0	0	0.0	0.0	0	0	0	0	0	0	2	2	0	0	0.0	0.0	0	0	0	0	1
09/22	at Tennessee	3	0	3	2	17	2.0	17.0	0	0	0	2	0	5	0	5	0	0	0.0	0.0	0	0	0	0	0				_	INA	CTIV	E/INJ	JRY				П
09/29	Minnesota	0	2	2	0	0	0.0	0.0	0	0	0	0	0	6	1	7	0	0	0.0	0.0	0	0	0	0	0					INA	CTIV	E/INJU	JRY				
10/06	at L.A. Rams																																				
10/13	Arizona																																				
10/20	Houston																																				
10/27	at Jacksonville																																				
11/03	Detroit																																				
11/17	at Chicago																																				
11/24	San Francisco																																				
11/28	Miami																																				
12/05	at Detroit																																				
12/15	at Seattle																																				
12/23	New Orleans																																				
12/29	at Minnesota																																				
TBD	Chicago											_					_		_					_													
TOTAL		5	4	9	2	17		17.0	0	0	0	2	0	12	3	15	0	0		0.0	0	0	0	0	0	0	2	2	0	0		0.0	0	0	0	0	1
CAREE	R TOTALS	270	164	434	71	395	68.0	483.5	5	5	9	159	26	80	21	101	1	0	0.0	0.0	1	0	0	0	14	32	12	44	0	0	0.0	0.0	0	1	0	0	10

						LUK	AS	VA	N N	ESS									QU	AY V	VALK	ER									EVA	N WILI	IAN	18			
DATE	OPP.	S	Α	TK	TFL	TFLY	r s	K S	KY	INT	FR	FF	PR	PD	S	A	TK	TFL	TFLY	SK	SKY	INT	FR	FF	PR	PD	S	Α	TK	TFL	TFLY	SK SI	Y IN	IT FI	R FF	PR	PD
09/06	at Philadelphia	2	0	2	0	0	0.	0 0	0.0	0	0	0	0	0	7	4	11	1	2	0.0	0.0	0	0	0	0	0	0	0	0	0	0	0.0 0.	0 0	0 0	0	0	0
09/15	Indianapolis	1	0	1	1	3	0.	0 0	0.0	0	0	0	0	0	6	0	6	0	0	0.0	0.0	0	0	0	0	0	2	0	2	0	0	0.0 0.	0 1	1 0	0	0	1
09/22	at Tennessee	1	0	1	1	4	1.	0 4	1.0	0	1	0	1	0	3	3	6	0	0	0.5	0.0	0	0	0	1	0	0	0	0	0	0	0.0 0.	0 0	) (	0	0	0
09/29	Minnesota	3	0	3	0	0	0.	0 0	0.0	0	0	0	0	0	6	2	8	1	13	1.0	13.0	0	0	0	1	0	0	0	0	0	0	0.0 0.	0 0	) (	0	0	0
10/06	at L.A. Rams																																				
10/13	Arizona																																				
10/20	Houston																																				
10/27	at Jacksonville																																				
11/03	Detroit																																				
11/17	at Chicago																																				
11/24	San Francisco																																				
11/28	Miami																																				
12/05	at Detroit																																				
12/15	at Seattle																																				
12/23	New Orleans																																				
12/29	at Minnesota																																				
TBD	Chicago																																				
TOTAL	S	7	0	7	2	7	1.	0 4	1.0	0	1	0	1	0	22	9	31	2	15	1.5	13.0	0	0	0	2	0	2	0	2	0	0	0.0 0.	0 1	1 0	0	0	1
CAREE	R TOTALS	31	8	39	10	47	5.	0 3	5.0	0	1	0	11	1	154	114	268	14	43	5.5	43.0	1	1	3	11	10	2	0	2	0	0	0.0 0.	0 1	1 0	0	0	1

							IC W	ILSC	N										ONT	E WY	ATT				
DATE	OPP.	s	A	TK	TFL	TFL	SK	SKY	INT	FR	FF	PR	PD	s	А	TK		TFL Y	SK	SKY	INT	FR	FF	PR	PD
09/06	at Philadelphia	3	1	4	2	6		0.0	0	0	0	0	0	1	0	1	1	3	0.0	0.0	0	1	0	0	0
09/15	Indianapolis	1	0	1	0	0		0.0	1	0	1	0	1	2	0	2	2	7	1.0	6.0	0	0	0	2	0
09/22	at Tennessee	1	0	1	0	0	0.0	0.0	0	0	0	0	0	3	1	4	2	10	2.0	10. 0	0	0	0	3	0
09/29	Minnesota	1	1	2	0	0	0.0	0.0	0	0	0	0	0	2	1	3	1	1	0.0	0.0	0	0	0	0	0
10/06	at L.A. Rams																								
10/13	Arizona																								
10/20	Houston																								
10/27	at Jacksonville																								
11/03	Detroit																								_
11/17	at Chicago																								
11/24	San Francisco																								
11/28	Miami																								
12/05	at Detroit																								
12/15	at Seattle																								_
12/23	New Orleans																								
12/29	at Minnesota																								
TBD	Chicago																								
TOTAL	.S	6	2	8	2	6	0.0	0.0	1	0	1	0	1	8	2	10	6	21	3.0	16. 0	0	1	0	5	0
CARE	R TOTALS	153	133	286	22	93	9.0	53. 5	5	2	2	21	10	34	27	61	12	58	10.0	58. 0	0	2	1	19	1

# INDIVIDUAL GXG STATS: FIELD GOALS

			2024	REGULAR SE	ASON INDIVI	DUAL GAME	-BY-GAME ST	ATS			
FIELD	GOALS:					BRAYDEN	NARVESON				
DATE	OPP.	0-19	20-29	30-39	40-49	50+	TOTAL	FGM	FGA	PCT	LG
09/06	at Philadelphia	0/0	2/2	1/1	0/1	0/0	3/4	3	4	75.0%	31
09/15	Indianapolis	0/0	0/0	1/1	2/3	0/0	3/4	3	4	75.0%	46
09/22	at Tennessee	0/0	2/2	0/0	1/1	0/0	3/3	3	3	100.0%	47
09/29	Minnesota	0/0	0/0	0/1	0/1	0/0	0/2	0	2	0.0%	0
10/06	at L.A. Rams										
10/13	Arizona										
10/20	Houston										
10/27	at Jacksonville										
11/03	Detroit										
11/17	at Chicago										
11/24	San Francisco										
11/28	Miami										
12/05	at Detroit										
12/15	at Seattle										
12/23	New Orleans										
12/29	at Minnesota										
TBD	Chicago										
TOTAL	S	0/0	4/4	2/3	3/6	0/0	9/13	9	13	69.2%	47

# **INDIVIDUAL GXG STATS: PUNTING**

			2024 REGUI	AR SEASON IND	IVIDUAL GAME	-BY-GAME STATS	3		
PUNTI	NG:				DANIEL	WHELAN			
DATE	OPP.	NO.	YDS	AVG	ТВ	IN 20	LG	NET	BLK
09/06	at Philadelphia	2	74	37.0	0	1	41	37.0	0
09/15	Indianapolis	3	139	46.3	0	3	59	46.3	0
09/22	at Tennessee	5	244	48.8	2	0	63	36.0	0
09/29	Minnesota	3	180	60.0	0	2	74	56.7	0
10/06	at L.A. Rams								
10/13	Arizona								
10/20	Houston								
10/27	at Jacksonville								
11/03	Detroit								
11/17	at Chicago								
11/24	San Francisco								
11/28	Miami								
12/05	at Detroit								
12/15	at Seattle								
12/23	New Orleans								
12/29	at Minnesota								
TBD	Chicago								
TOTAL	S	13	637	49.0	2	6	74	43.3	0

# INDIVIDUAL GXG STATS: KICKOFF RETURNS

		2	024 REGULAR SEASO	N INDIVIDUAL GAME-	BY-GAME STATS		
KICKO	FF RETURNS:			KEISEAN	INIXON		
DATE	OPP.	NO.	YDS	AVG	LG	FC	TD
09/06	at Philadelphia	1	24	24.0	24	0	0
09/15	Indianapolis	0	0	0.0	0	0	0
09/22	at Tennessee	0	0	0.0	0	0	0
09/29	Minnesota	0	0	0.0	0	0	0
10/06	at L.A. Rams						
10/13	Arizona						
10/20	Houston						
10/27	at Jacksonville						
11/03	Detroit						
11/17	at Chicago						
11/24	San Francisco						
11/28	Miami						
12/05	at Detroit						
12/15	at Seattle						
12/23	New Orleans						
12/29	at Minnesota						
TBD	Chicago						
TOTAL	S	1	24	24.0	24	0	0

# INDIVIDUAL GXG STATS: PUNT RETURNS

			2	024 REGUL	AR SEASO	N INDIVID	JAL GAME	-BY-GAME	STATS				
PUNT	RETURNS:			KEISEAN	INIXON					JAYDEI	N REED		
DATE	OPP.	NO.	YDS	AVG	LG	FC	TD	NO.	YDS	AVG	LG	FC	TD
09/06	at Philadelphia	0	0	0.0	0	0	0	0	0	0.0	0	2	0
09/15	Indianapolis	0	0	0.0	0	0	0	1	0	0.0	0	1	0
09/22	at Tennessee	0	0	0.0	0	0	0	2	15	7.5	12	2	0
09/29	Minnesota	1	1	1.0	1	0	0	0	0	0.0	0	1	0
10/06	at L.A. Rams												
10/13	Arizona												
10/20	Houston												
10/27	at Jacksonville												
11/03	Detroit												
11/17	at Chicago												
11/24	San Francisco												
11/28	Miami												
12/05	at Detroit												
12/15	at Seattle												
12/23	New Orleans												
12/29	at Minnesota												
TBD	Chicago												
TOTAL	S	1	1	1.0	1	0	0	3	15	5.0	12	6	0

## INDIVIDUAL SINGLE-GAME HIGHS

Touchdowne	JAL SINGLE-GAM	Dontousion Miele	un Mikingo	00
Touchdowns	2	Dontayvion Wicks	vs. Vikings	09/
Name	54	Jayden Reed	at Eagles	09/
asses Attempted asses Completed	32	Jordan Love Jordan Love	vs. Vikings vs. Vikings	09/
ompletion Percentage	85.7	Malik Willis	vs. vikings vs. Colts	09/
assing Yards	389	Jordan Love	vs. Vikings	09
ards Per Attempt	10.6	Malik Willis	at Titans	09
ouchdown Passes	4	Jordan Love	vs. Vikings	09
ass Receptions	7	Jayden Reed	vs. Vikings	09
eceiving Yards	139	Jayden Reed	vs. Vikings	09
ouchdown Receptions	2	Dontayvion Wicks	vs. Vikings	09
ushing Yards	151	Josh Jacobs	vs. Colts	09
ushing Attempts	32	Josh Jacobs	vs. Colts	09
ushing Average	5.7	Josh Jacobs	vs. Vikings	09
ushing Touchdowns	1	Malik Willis	at Titans	09
usining routinuowiis	· ·	Jayden Reed	at Eagles	09
ards From Scrimmage	171	Jayden Reed	at Eagles	09
ombined Net Yards	171	Jayden Reed	at Eagles	09
terceptions Made	1	Xavier McKinney	vs. Vikings	09
.o.oopo.a muuo		Jaire Alexander	at Titans	09
		Xavier McKinney	at Titans	09
		Xavier McKinney	vs. Colts	09
		Evan Williams	vs. Colts	09
		Eric Wilson	vs. Colts	09
		Jaire Alexander	at Eagles	09
		Xavier McKinnev	at Eagles	09
terceptions Thrown	3	Jordan Love	vs. Vikings	09
IT Return Yards	35	Jaire Alexander	at Titans	09
ackles	11	Javon Bullard	at Eagles	09
		Quay Walker	at Eagles	09
acks	2.0	Preston Smith	at Titans	09
	2.0	Devonte Wyatt	at Titans	09
unts	5	Daniel Whelan	at Titans	09
unts Inside the 20	3	Daniel Whelan	vs. Colts	09
unting Average	60.0	Daniel Whelan	vs. Vikings	09
unt Returns	2	Jayden Reed	at Titans	09
unt Return Yards	15	Jayden Reed	at Titans	09
ickoff Returns	1	Keisean Nixon	at Eagles	09
ickoff Return Yards	24	Keisean Nixon	at Eagles	09
ield Goals Attempted	4	Brayden Narveson	vs. Colts	09
	· · · · · · · · · · · · · · · · · · ·	Brayden Narveson	at Eagles	09
ield Goals Made	3	Brayden Narveson	at Titans	09
iora dodro mado		Brayden Narveson	vs. Colts	09
		Brayden Narveson	at Eagles	09
		.,,		-
024 REGULAR SEASON GREEN BAY PACKE	RS LONGEST PLA	AYS		
un From Scrimmage	34	Josh Jacobs	vs. Colts	09
ouchdown Run	33	Jayden Reed	at Eagles	09
assing Long	70	Jordan Love	at Eagles	09
ouchdown Pass Long	70	Jordan Love	at Eagles	09
ass Reception	70	Jayden Reed	at Eagles	09
ouchdown Reception	70	Jayden Reed	at Eagles	09
terception Return	35	Jaire Alexander	at Titans	09
ongest INT Return for TD	35	Jaire Alexander	at Titans	09
ongest Opponent's Fumble Return	4	Edgerrin Cooper	vs. Vikings	09
unt Return	12	Jayden Reed	at Titans	09
ickoff Return	24	Keisean Nixon	at Eagles	09
unt	74	Daniel Whelan	vs. Vikinas	09
ield Goal	47	Brayden Narveson	at Titans	09
ield Goal Attempt	49	Brayden Narveson	vs. Vikings	09

#### SCORING DRIVES

					A COLOR					
			PACKER	RS 2024	REGULA	IR SEASON SC	ORING DRIV	IES .		
			DRIVE				FIRST			
DATE	OPPONENT	ACQUIRED	START	PLAYS	YARDS	Q TIME	DOWNS	SCORING PLAY	GB	OPP
09/06	at Philadelphia	Interception	PHI 19	5	6	Q1 2:20	1	B. Narveson: 31-yard FG	3	0
		Fumble	PHI 13	8 5	8	Q1 4:05	1 3	B. Narveson: 23-yard FG	6 12	0
		Kickoff Kickoff	GB 30 GB 30	3	70 70	02 2:22	3 1	J. Reed: 33-yard run J. Reed: 70-yard pass from J. Love	19	7 14
		Kickoff	GB 30	3 6	70 70	Q2 0:23	4		26	24
		Interception	GB 13	10	79	Q3 2:14 Q4 5:01	3	C. Watson: 2-yard pass from J. Love B. Narveson: 26-yard FG	29	31
20/45	to diaments			8	42				3	0
09/15	Indianapolis	Kickoff Punt	GB 30 GB 18	8 11	42 82	Q1 4:30 Q1 6:21	2 5	B. Narveson: 46-yard FG	ა 10	0
		Downs	IND	7	23		1	D. Wicks: 14-yard pass from M. Willis	13	0
		Missed FG	46	7	44	Q3 3:55 Q4 3:22	i	B. Narveson: 42-yard FG	16	3
		WIISSEU FU	GB 40	'	44	U4 3.22		B. Narveson: 34-yard FG	10	3
00/22	at Tennessee	Kickoff	GB 30	6	70	Q1 2:35	3	M. Willis: 5-yard run	7	0
03/22	at remiessee	Kickoff	GB 30	11	67	Q1 6:10	3	B. Narveson: 21-yard FG	10	7
		Punt	GB 25	12	67	Q2 6:02	3	B. Narveson: 26-yard FG	20	7
		Downs	TEN	5	36	Q3 3:13	2	E. Wilson: 30-yard pass from M.	27	7
		Punt	36	8	31	Q4 3:11	2	Willis	30	14
			GB 40	-			_	B. Narveson: 47-yard FG		
09/29	Minnesota	Muffed Punt	MIN 3	2	3	Q2 0:24	1	J. Reed: 15-yard pass from J. Love	7	28
00/20	· · · · · · · · · · · · · · · · · · ·	Punt	GB 11	11	89	Q3 3:55	5	Q4: D. Wicks: 6-yard pass from J.	14	28
		Fumble	MIN	2	20	Q4 0:27	1	Love	22	28
		Downs	20	5	96	Q4 1:22	4	T. Kraft: 13-yard pass from J. Love	29	31
			GB 4					D. Wicks: 17-yard pass from J. Love		
10/06										
10/13										
10/20										
10/27										
11/03						-				
11/17										
11/24								-		
11/28										
12/05						-				
12/15						-				
12/23										
12/29										
01/05										
	AVG			6.9	51.2	3:15	2.4			
	TOTALS			132	973	61:52	46			

## **DRIVE CHARTS - OPENING DRIVES**

						20	24 RI	EGULA	R SEAS	SON							
						OPPO	NENT										
	FIRST HALF SECOND HALF										FIRS	T HALF			SECO	ND HAL	F
DATE	OPPONENT	PLAYS	YDS	TIME	RESULT	PLAYS	YDS	TIME	RESULT	PLAYS	YDS	TIME	RESULT	PLAYS	YDS	TIME	RESULT
09/06	at Philadelphia	6	22	3:20	Punt	6	70	2:14	TD	3	-5	0:54	INT	2	70	0:51	TD
09/15	Indianapolis	8	42	4:30	FG	7	23	3:55	FG	3	3	0:51	Punt	6	16	2:40	Downs
09/22	at Tennessee	6	70	2:35	TD	5	36	3:13	TD	10	70	5:10	TD	6	22	3:22	Downs
09/29	Minnesota	10	51	5:06	Miss FG	3	6	1:07	Punt	6	73	3:07	TD	7	62	3:35	INT

## **DRIVE EFFICIENCY - GAME-BY-GAME**

			2024	REGULAI	R SEASON	I GREEN B (THROUG			S ENDED	ВҮ				
DATE	TEAMS	DRIVES	3/0UT	TD	FGA	FGM	PNT	DWN	TRN	SAF	CLK	POINTS	PTS/DRV	EFF
9/6	Green Bay	11	- 1	3	4	3	2	0	1	0	1	29	2.64	0.545
	at Philadelphia	11	4	4	2	2	2	0	3	0	0	34	3.09	0.545
9/15	Green Bay	10	2	1	4	3	3	0	1	0	1	16	1.60	0.400
	Indianapolis	10	1	1	2	1	3	1	3	0	0	10	1.00	0.200
9/22	Green Bay	10	3	2	3	3	5	0	0	0	0	23	2.30	0.500
	at Tennessee	11	3	2	0	0	4	1	3	0	1	14	1.27	0.182
9/29	Green Bay	15	5	4	2	0	3	2	4	0	0	29	1.93	0.267
	Minnesota	15	7	4	1	1	5	1	2	0	2	31	2.07	0.333
10/6	Green Bay													
	at L.A. Rams													
10/13	Green Bay													
	Arizona													
10/20	Green Bay													
	Houston													
10/27	Green Bay													
	at Jacksonville													
11/3	Green Bay													
	Detroit													
11/17	Green Bay													
	at Chicago													
11/24	Green Bay													
	San Francisco													
11/28	Green Bay													
	Miami													
12/5	Green Bay													
	at Detroit													
12/15	Green Bay													
	at Seattle													
12/23	Green Bay													
	New Orleans													
12/29	Green Bay													
	at Minnesota													
1/5	Green Bay													
	Chicago													
TOTALS	PACKERS	46	11	10	13	9	13	2	6	0	2	97	2.11	0.413
	OPPONENTS	47	15	11	5	4	14	3	11	0	3	89	1.89	0.319

#### YARDS GAINED BY DOWN

PACKERS 2024 REGULAR SEASON YARDS GAINED BY DOWN PACKERS OPPONENT																									
D-4-	0	_	ST DO			ID DO			RD DC			H DO			T DO			ID DO			RD DO		_	TH DO	
Date 09/06	Opponent at Philadelphia	Att 27	219	<b>Avg</b> 8.1	19	<b>Yds</b> 74	3.9		<b>Yds</b> 119		Att	Yds 2	2.0	Att 32	Yds 128	4.0		Yds 219	8.1	14	Yds 56	4.0	Att	Yds 7	7.0
		21																		14					
09/15	Indianapolis	28	147	5.3	22	108	4.9	17	139	8.2	0	0	0.0	27	215	8.0	15	58	3.9	9	54	6.0	2	11	5.5
09/22	at Tennessee	25	170	6.8	20	105	5.3	14	121	8.6	0	0	0.0	26	159	6.1	17	61	3.6	9	17	1.9	1	0	0.0
09/29	Minnesota	35	261	7.5	25	171	6.8	12	54	4.5	2	0	0.0	31	216	7.0	21	66	3.1	11	92	8.4	1	0	0.0
10/06	at L.A. Rams																								
10/13	Arizona																								
10/20	Houston																								
10/27	at Jacksonville																								
11/03	Detroit																								
11/17	at Chicago																								
11/24	San Francisco								-																
11/28	Miami								-																
12/05	at Detroit														-										
12/15	at Seattle																								
12/23	New Orleans																								
12/29	at Minnesota								-																
01/05	Chicago																								
	TOTALS	115	797	6.9	86	458	5.3	54	433	8.0	3	2	0.7	116	718	6.2	80	404	5.1	43	219	5.1	5	18	3.6

## THIRD-DOWN EFFICIENCY

			PACK	ERS 2024 R			D-DOWN E	FFICIENCY				
						CKERS						
Date	Opponent	3rd & 1	3rd & 2	3rd & 3	3rd & 4	3rd & 5	3rd & 6	3rd & 7	3rd & 8	3rd & 9	3rd & 10+	Total
09/06	at Philadelphia	0/1	0/0	0/0	0/0	1/3	1/3	0/0	0/0	0/0	1/4	3 / 11
09/15	Indianapolis	2/2	1/1	1/1	1/1	4/4	0/1	0/1	0/0	1/1	0/5	10 / 17
09/22	at Tennessee	0/0	1/2	0/2	0/0	0/2	1/2	1/2	0/0	0/0	2/4	5 / 14
09/29	Minnesota	1/1	1/1	0/1	0/1	0/0	1/2	0/1	0/0	0/0	1/5	4 / 12
10/06	at L.A. Rams											
10/13	Arizona											
10/20	Houston											
10/27	at Jacksonville											
11/03	Detroit											
11/17	at Chicago											
11/24	San Francisco											
11/28	Miami											
12/05	at Detroit											
12/15	at Seattle											
12/23	New Orleans											
12/29	at Minnesota											
01/05	Chicago											
	TOTALS	3 / 4	3 / 4	1/4	1/2	5/9	3/8	1/4	0/0	1/1	4 / 18	22 / 54
		75.0%	75.0%	25.0%	50.0%	55.6%	37.5%	25.0%	0.0%	100.0%	22.2%	40.7%
		3RD &	1-3: 7 / 12 =	58.3%	3RD &	4-6: 9 / 19 =	47.4%	3R	D & 7-10+:	6/23 = 26.	1%	

			OPPOI	NENT 2024 I			RD-DOWN E	FFICIENCY				
						PONENT						
Date	Opponent	3rd & 1	3rd & 2	3rd & 3	3rd & 4	3rd & 5	3rd & 6	3rd & 7	3rd & 8	3rd & 9	3rd & 10+	Total
09/06	at Philadelphia	2/4	0/1	0/0	0/0	0/0	0/1	1/2	1/3	0/0	0/3	4 / 14
09/15	Indianapolis	1/2	0/0	0/0	0/0	0/0	0/0	0/1	0/2	0/0	1/4	2/9
09/22	at Tennessee	1/1	0/0	1/2	0/0	0/0	0/0	0/1	0/1	1/1	0/3	3/9
09/29	Minnesota	1/4	0/0	0/0	0/0	0/0	0/1	0/1	0/1	0/0	3/4	4/11
10/06	at L.A. Rams											
10/13	Arizona											
10/20	Houston											
10/27	at Jacksonville											
11/03	Detroit											
11/17	at Chicago											
11/24	San Francisco											
11/28	Miami											
12/05	at Detroit											
12/15	at Seattle											
12/23	New Orleans											
12/29	at Minnesota											
01/05	Chicago											
	TOTALS	5 / 11	0/1	1/2	0/0	0/0	0/2	1/5	1/7	1/1	4 / 14	13 / 43
		45.5%	0.0%	50.0%	0.0%	0.0%	0.0%	20.0%	14.3%	100.0%	28.6%	30.2%
		3RD &	1-3: 6 / 14 =	42.9%	3RD 8	4-6: 0 / 2 =	0.0%	3R	D & 7-10+:	7 / 27 = 25.	.9%	

# FOURTH-DOWN EFFICIENCY

				2024 RF	GIII AR SE	ASON FOU	RTH-DOW	N FEEICIEN	CY				
				PACE		.Aooit 1 oo	IIIII DOW	LITTOLLI	01	OPPO	NENT		
Date	Opponent	4th & 1	4th & 2	4th & 3	4th & 4	4th & 5+	Total	4th & 1	4th & 2	4th & 3	4th & 4	4th & 5+	Total
09/06	at Philadelphia	0/0	1/1	0/0	0/0	0/0	1/1	0/0	0/0	1/1	0/0	0/0	1/1
09/15	Indianapolis	0/0	0/0	0/0	0/0	0/0	0/0	0/0	0/0	0/0	0/1	1/1	1/2
09/22	at Tennessee	0/0	0/0	0/0	0/0	0/0	0/0	0/0	0/1	0/0	0/0	0/0	0/1
09/29	Minnesota	0/0	0/0	0/0	0/0	0/2	0/2	0/1	0/0	0/0	0/0	0/0	0/1
10/06	at L.A. Rams												
10/13	Arizona												
10/20	Houston												
10/27	at Jacksonville												
11/03	Detroit												
11/17	at Chicago												
11/24	San Francisco												
11/28	Miami												
12/05	at Detroit												
12/15	at Seattle												
12/23	New Orleans												
12/29	at Minnesota												
01/05	Chicago												
	TOTALS	0/0	1/1	0/0	0/0	0/2	1/3	0/1	0/1	1/1	0/1	1/1	2/5
		0.0%	100.0%	0.0%	0.0%	0.0%	33.3%	0.0%	0.0%	100.0%	0.0%	100.0%	40.0%

## **INSIDE THE 20**

DATE	OPPONENT	OFFENSE	DEFENSE
09/06	at Philadelphia	FG - 31 yards	TD - Pass
09/06	at Pillaueipilla	FG - 31 yards	TD - Pass TD - Run
		TD - Pass	FG - 38 yards
		FG - 26 yards	FG - 38 yards TD - Run
			Interception
			FG - 21 yards
09/15	Indianapolis	TD - Pass	FG - 34 yards
		Fumble	TD - Pass
09/22	at Tennessee	FG - 34 yards TD - Run	TD - Pass
09/22	at rennessee	ID - KUII	TD - Pass TD - Pass
		FG - 21 yards FG - 26 yards	ID-Fass
09/29	Minnesota	Missed FG	TD - Pass
		TD - Pass	TD - Run
		TD - Pass TD - Pass	TD - Pass
		TD - Pass TD - Pass	FG - 33 yards Downs
10/06	at L.A. Rams		
10/00	Arizona		
10/13	Houston		
10/27	at Jacksonville		
11/03	Detroit		
11/17	at Chicago		
11/24	San Francisco		
11/28	Miami		
12/05	at Detroit		
12/15	at Seattle		
12/23	New Orleans		
12/29	at Minnesota		
01/05	Chicago		

	OFFENSE	DEFENSE
Inside the 20	15	15
Scores	13	13
Touchdowns	7	9
Field Goals	6	4
Total Points in 20	68	75
Fumbles	1	0
Interceptions	0	1
Missed Field Goals	1	0
Lost on Downs	0	1
End of Half/Game	0	0
TDs Outside	3	2
Red-Zone Percentage	46.7	60.0

# GOAL-TO-GO SITUATIONS

DATE	OPPONENT	OFFENSE	DEFENSE
09/06	at Philadelphia	Field Goal - 23 yards TD - Pass	Field Goal - 21 yards
09/15	Indianapolis	Fumble	TD - Pass
09/22	at Tennessee	TD - Run Field Goal - 21 yards	TD - Pass
09/29	Minnesota	TD - Pass	TD - Pass TD - Run TD - Pass
10/06	at L.A. Rams		
10/13	Arizona		
10/20	Houston		
10/27	at Jacksonville		
11/03	Detroit		
11/17	at Chicago		
11/24	San Francisco		
11/28	Miami		
12/05	at Detroit		
12/15	at Seattle		
12/23	New Orleans		
12/29	at Minnesota		
01/05	Chicago		

	OFFENSE	DEFENSE
Goal-To-Go Situations	6	6
Scores	5	6
Touchdowns	3	5
Field Goals	2	1
Total Points	27	38
Fumbles	1	0
Interceptions	0	0
Missed Field Goals	0	0
Missed Field Goals (G2G)	0	0
Lost on Downs	0	0
End of Half/Game	0	0
Goal-to-Go Percentage	50.0	83.3

## **BIG PLAYS OF 20+ YARDS**

DATE	OPPONENT	QTR	PACKERS PLAYER	RUN	PASS	DOWN	RESULT	QTR	OPP. PLAYER	RUN	PASS	DOWN	RESUL
9/06	at Philadelphia	2	Jayden Reed run	33t		1-10-PHI 33	TD	2	Jalen Hurts -> A.J. Brown		20	3-8-PHI 32	TD
		2	Jordan Love -> Jayden Reed		70t	3-10-GB 30	TD	2	Jalen Hurts -> DeVonta Smith		25	2-9-GB 47	TD
		3	Jordan Love -> Tucker Kraft		29	1-10-PHI 45	TD	2	Jalen Hurts -> Dallas Goedert		21	3-7-PHI 39	FG
		3	Josh Jacobs run	22		1-10-PHI 47	Miss FG	3	Jalen Hurts -> A.J. Brown		67t	2-7-PHI 33	TD
		4	Josh Jacobs run	32		1-10-GB 13	FG	3	Saguon Barkley run	34		1-10-PHI 33	INT
		4	Jordan Love -> Jayden Reed		26	3-5-50	FG						
		4	Jordan Love -> Jayden Reed		33	1-10-GB 16	Game						
9/15	Indianapolis	1	Josh Jacobs run	34		1-20-GB 35	FG	3	Anthony Richardson -> Mo Alie-Cox		22	1-10-GB 43	FG
		1	Jayden Reed run	22		1-10-GB 18	TD	3	Jonathan Taylor run	29		1-10-IND 34	Miss
		4	Malik Willis -> Romeo Doubs		39	3-5-GB 45	FG	4	Anthony Richardson -> Adonai Mitchell		30	1-10-IND 30	INT
								4	Anthony Richardson run	21		3-10-IND 20	INT
09/22	at Tennessee	1	Malik Willis -> Jayden Reed		30	1-10-GB 30	TD	1	Will Levis -> Josh Whyle		23	1-10-TEN 30	TD
		- 1	Malik Willis -> Christian Watson		30	3-6-TEN 36	TD	1	Will Levis -> Tyler Boyd		20	3-9-GB 35	TD
		1	Malik Willis run	20		3-2-GB 38	FG	3	Will Levis -> Tviae Spears		29	1-10-TEN 32	TD
		1	Malik Willis run	29		1-10-TEN 31	FG	3	Will Levis -> DeAndre Hopkins		20	1-10-TEN 30	FUN
		2	Malik Willis -> Tucker Kraft		21	1-10-GB 18	Punt						
		2	Malik Willis -> Christian Watson		37	3-18-50	FG						
		3	Malik Willis -> Emanuel Wilson		30t	2-15-TEN 30	TD						
19/29	Minnesota	1	Jordan Love -> Jayden Reed		24	2-8-MIN 40	Miss FG	1	Sam Darnold -> Jalen Nailor		31	3-14-MIN 40	TD
		2	Jordan Love -> Romeo Doubs		20	1-10-GB 30	Miss FG	1	Sam Darnold -> Jordan Addison		29t	1-10-GB 29	TD
		2	Jordan Love -> Tucker Kraft		21	3-10-GB 30	Downs	3	Sam Darnold -> Jordan Addison		25	3-10-MIN 18	INT
		4	Jordan Love -> Bo Melton		28	2-7-GB 45	TD	4	Sam Darnold -> Justin Jefferson		27	2-2-GB 45	FG
		4	Jordan Love -> Dontavvion Wicks		36	1-10-GB 30	INT						
		4	Jordan Love -> Javden Reed		21	1-10-GB 20	TD						
		4	Jordan Love -> Jayden Reed		42	1-10-GB 41	TD						
0/06			-						-				
10/13			-						-				
10/20									-				
10/27									-				
1/03									-				
1/17									-				
11/24			**						-				
11/28									-				
2/05			**						-				
2/15									-				
2/23			**						-				
2/29									-				
1/05									-				

# BIG PLAYS: RUSH 10+, RECEPTIONS 20+, RETURNS 30+

			RUSHES				RECEPTIONS				RETURNS		
DATE	OPPONENT	GAIN	PLAYER	QTR	RESULT	GAIN	PLAYER	QTR		GAIN	PLAYER	QTR	RESULT
09/06	at Philadelphia	14	Emanuel Wilson	2'	TD	70t	Jayden Reed	2	TD				ĺ
		18	Emanuel Wilson	2'	TD	29	Tucker Kraft	3	TD				ĺ
		33t	Jayden Reed	2'	TD	26	Jayden Reed	4	FG				ĺ
		22	Josh Jacobs	3	Miss FG	33	Jayden Reed	4	Game				ĺ
		32	Josh Jacobs	4	FG								
09/15	Indianapolis	12	Josh Jacobs	1'	FG	39	Romeo Doubs	4	FG				ĺ
		34	Josh Jacobs	1"	FG								ĺ
		22	Jayden Reed	1'	TD								ĺ
		16	Bo Melton	1"	TD								ĺ
		12	Malik Willis	1"	TD								ĺ
		15	Jayden Reed	1"	Fumble								ĺ
		19	Malik Willis	2'	Fumble								ĺ
		16	Josh Jacobs	2	Punt								ĺ
		12	Josh Jacobs	4	Miss FG								
09/22	at Tennessee	20	Malik Willis	1'	FG	30	Jayden Reed	1'	TD	35t	Jaire Alexander (INT)	1	INT
		29	Malik Willis	1"	FG	30	Christian Watson	1'	TD				ĺ
		10	Emanuel Wilson	2	Punt	21	Tucker Kraft	2	Punt				ĺ
		15	Jayden Reed	2	FG	37	Christian Watson	2	FG				ĺ
		10	Josh Jacobs	4	FG	30t	Emanuel Wilson	3	TD				ĺ
09/29	Minnesota	13	Josh Jacobs	1	Miss FG	24	Jayden Reed	1	Miss FG				
		11	Josh Jacobs	4	TD	20	Romeo Doubs	2	Miss FG				ĺ
						21	Tucker Kraft	2	Downs				ĺ
						28	Bo Melton	4	TD				ĺ
						36	Dontayvion Wicks	4	INT				ĺ
						21	Jayden Reed	4'	TD				ĺ
						42	Jayden Reed	4	TD				ĺ
10/06	at L.A. Rams												
10/13	Arizona												
10/20	Houston												
10/27	at Jacksonville												
11/03	Detroit												
11/17	at Chicago												
11/24	San Francisco												
11/28	Miami												
12/05	at Detroit												
12/15	at Seattle												
12/23	New Orleans												
12/29	at Minnesota												
TBD	Chicago												

<sup>&#</sup>x27; - result within the same drive

#### **BIG-YARDAGE GAMES**

		2024 REGULAR SEASON BIG-YARD	AGE GAMES				
		100-YARD PASS RECEIVE	RS				
DATE	OPPONENT	PLAYER	REC.	YDS.	AVG.	LG	TD
9/6	at Philadelphia	Jayden Reed	4	138	34.5	70t	1
9/29	vs. Minnesota	Jayden Reed	7	139	19.9	42	1
		100-YARD RUSHERS					
DATE	OPPONENT	PLAYER	ATT.	YDS.	AVG.	LG	TD
9/15	vs. Indianapolis	Josh Jacobs	32	151	4.7	34	0
		300-YARD PASSERS					
DATE	OPPONENT	PLAYER	ATT.	YDS.	COMP.	LG	TD
9/29	vs. Minnesota	Jordan Love	54	389	32	42	4
		2024 OPPONENTS BIG-YARDAGE					
		100-YARD PASS RECEIVE	RS				
DATE	OPPONENT	PLAYER	REC.	YDS.	AVG.	LG	TD
9/6	at Philadelphia	A.J. Brown	5	119	23.8	67t	1

100-YARD RUSHERS

Saquon Barkley

Jonathan Taylor

24 12

109

103

4.5 8.6

34 29

**DATE** 9/6

9/15

at Philadelphia

vs. Indianapolis

## **COMPLETIONS BY DISTANCE**

				2024 RE	GULAR SE	ASON			
DATE	OPPONENT	QUARTERBACK	LOSS	0-9	10-19	20-29	30-39	40-49	50+
09/06	at Philadelphia	Love		9 (1)	4	2	1		1 (1)
09/15	Indianapolis	Willis	1	7	3 (1)		1		
09/22	at Tennessee	Willis		7	1	1	4 (1)		
09/29	Minnesota	Love	1	16 (1)	8 (3)	5	1	1	
10/06	at L.A. Rams								
10/13	Arizona								
10/20	Houston								
10/27	at Jacksonville								
11/03	Detroit								
11/17	at Chicago								
11/24	San Francisco								
11/28	Miami								
12/05	at Detroit								
12/15	at Seattle								
12/23	New Orleans								
12/29	at Minnesota								
01/05	Chicago								
DI	LAYER TOTALS	Love	1	25 (2)	12 (3)	7	2	1	1 (1)
	LATER TOTALS	Willis	1	14	4 (1)	1	5 (1)		
		TEAM TOTALS	2	39 (2)	16 (4)	8	7 (1)	1	1 (1)

# WEEKLY INDIVIDUAL STATISTICAL LEADERS

									RS (THROUGH WEEK 4)				
		SCORING	PASSING YAR	RDS	CARRIES				RECEIVING YARDS	TACKLES	SOLO TACKLES	SACKS	
DATE	OPPONENT	PLAYER NO	PLAYER N	10.				PLAYER NO.	PLAYER NO.			PLAYER	
09/06	at Eagles	J. Reed 12	J. Love 2	260	J. Jacobs	16	J. Jacobs 84	R. Doubs 4 J. Reed	J. Reed 138	Q. Walker	Q. Walker	K. Nixon R. Gary	
09/15	Colts	B. Narveson 10	M. Willis 1	22	J. Jacobs	32	J. Jacobs 151	D. Wicks 3 R. Doubs	R. Doubs 62	Q. Walker 6	Q. Walker 6	D. Wyatt	1.0
09/22	at Titans	B. Narveson 12	M. Willis 2	202	J. Jacobs	14	M. Willis 73	J. Reed 4	C. Watson 67	I. McDuffie 9		D. Wyatt P. Smith	2.0
09/29	Vikings	D. Wicks 12	J. Love 3	889	J. Jacobs	9	J. Jacobs 51	J. Reed 7	J. Reed 139	Q. Walker 8		Q. Walker K. Nixon	1.0
10/06	at Rams						-						П
10/13	Cardinals					$\neg$							П
10/20	Texans												
10/27	at Jaguars					$\neg$			-				П
11/03	Lions												
11/17	at Bears								-				П
11/24	49ers												
11/28	Dolphins												
12/05	at Lions												
12/15	at Seahawks												П
12/23	Saints												
12/29	at Vikings								-				
01/05	Bears												
MOST TIM (INCLUDIN		B. NARVESON 2	J. LOVE M. WILLIS	2	J. JACOBS	4	J. JACOBS 3	J. REED 3	J. REED 2	Q. WALKER 3		K. NIXON D. WYATT	2

					OPPONENT	S					
		SCORING	PASSING YARDS	CARRIES	RUSHING YARDS	RECEPTIONS	RECEIVING YARDS	TACKLES	SOLO TACKLES	SACKS	
DATE	OPPONENT	PLAYER NO.	PLAYER NO	PLAYER NO	PLAYER NO.	PLAYER NO.	PLAYER NO.	PLAYER NO.	PLAYER NO.		NO.
09/06	at Eagles	S. Barkley 18	J. Hurts 278	S. Barkley 24	S. Barkley 109	D. Smith 7	A. Brown 119	Z. Baun 15	Z. Baun 11	Z. Baun 2	2.0
09/15	Colts	A. Pierce 6	A. Richardson 204	J. Taylor 12	J. Taylor 103	A. Pierce 5	A. Pierce 56	N. Cross 15	N. Cross 10		П
09/22	at Titans	D. Hopkins 6 N. Vannett	W. Levis 260	T. Pollard 6	T. Pollard 14	D. Hopkins 6	D. Hopkins 73	E. Jones IV 12	E. Jones IV 10	K. Murray Jr. 2	2.0
09/29	Vikings	J. Addison 12	S. Darnold 275	A. Jones Sr. 22	A. Jones Sr. 93	J. Jefferson 6	J. Jefferson 85	B. Cashman 11	B. Cashman 6 C. Bynum	P. Jones II	1.0
10/06	at Rams		-		-				-		
10/13	Cardinals		-		-		-				П
10/20	Texans		-		-						
10/27	at Jaguars										П
11/03	Lions		-								
11/17	at Bears										П
11/24	49ers		-								
11/28	Dolphins										П
12/05	at Lions		-		-				-		
12/15	at Seahawks										П
12/23	Saints		-		-						
12/29	at Vikings		-		-		-		-		
01/05	Bears		-		-						

# **TURNOVER CHART**

		2024 REGULAR SEASON - DEFENSIVE TAKEAWAYS				
DATE	OPPONENT	TAKEAWAY	QTR.	SCORE	YD-LINE	RESULT
09/06	at Philadelphia	X. McKinney INT (J. Hurts)	1	0-0	PHI-36	FG
		D. Wyatt FŘ (J. Hùrts fumble) J. Alexander INT (J. Hurts)	1	3-0	PHI-13	FG
			4	26-31	GB-(-4)	FG
09/15	Indianapolis	X. McKinney INT (A. Richardson)	1	10-0	GB-13	Fumble
		E. Wilson INT (A. Richardson)	4	16-3	GB-25	Missed FG
		E. Williams INT (A. Richardson)	- 4	16-10	GB-7	EOG
09/22	at Tennessee	J. Alexander INT (W. Levis)	1	17-7	TEN-35	_TD
		L. Van Ness FR (K. Enagbare FF)	3	27-14	GB-47	Punt
		X. McKinney INT (W. Levis)	4	30-14	GB-18	Punt
09/29	Minnesota	X. McKinney INT (S. Darnold)	3	7-28	GB-2	Punt
		E. Cooper FR (K. Nixon FF)	4	14-28	MIN-24	TD
10/06		**				
10/13						
10/20						
10/27						
11/03						
11/17						
11/24						
11/28						
12/05						
12/15						
12/23						
12/29						
01/05						

		2024 REGULAR SEASON - OFFENSIVE GIVEAWAYS				
DATE	OPPONENT	TAKEAWAY	QTR.	SCORE	YD-LINE	RESULT
09/06	at Philadelphia	J. Love INT (R. Blankenship)	3	26-24	GB-25	TD
09/15	Indianapolis	J. Jacobs fumble (Z. Franklin FF; L. Latu FR: touchback)	2	10-0	IND-(-3)	Punt
09/22	at Tennessee	None				
09/29	Minnesota	J. Love INT (K. Grugier-Hill) J. Love INT (S. Griffin) J. Love INT (B. Murphy Jr.: touchback) T. Kraft fumble (B. Murphy Jr. FF; C. Bynum FR)	1 2 4 4	0-14 0-21 22-31 22-31	GB-46 GB-32 MIN-(-4) GB-42	TD TD Punt Downs
10/06						
10/13						
10/20		-				
10/27						
11/03						
11/17						
11/24						
11/28		-				
12/05						
12/15		-				
12/23		-				
12/29		-				
01/05		-				

	2024 REGULAR SEASON - SPECIAL TEAMS/MISC TAKEAWAYS					
DATE OPPONENT	TAKEAWAY	QTR.	SCORE	YD-LINE	RESULT	
09/29 Minnesota	B. Melton FR (J. Nailor fumble)	2	0-28	MIN-3	TD	

	2024 REGULAR SEAS	ON - TURNOVERS
Offense:	6 Giveaways 21 Points (3 TD, 0 FG)	Ratio
Defense:	11 Takeaways 24 Points (2 TD, 3 FG)	+6 (12 takes, 6 gives)
Special Teams:	0 Giveaways 0 Points (0 TD, 0 FG)	Points Off Turnovers Ratio
	1 Takeaway 7 Points (1 TD, 0 FG)	+10 (31 scored, 21 allowed)

# TAKEAWAY/GIVEAWAY CHART

		GB +/-	GB	POINTS OFF	GB	POINTS OFF	POINTS OFF
DATE	OPPONENT	RATIO	TAKES	TAKES	GIVES	GIVES	TO RATIO
09/06	at Philadelphia	+2	3 (1 FUM, 2 INT)	9	1 (0 FUM, 1 INT)	7	+2
09/15	Indianapolis	+2	3 (0 FUM, 3 INT)	0	1 (1 FUM, 0 INT)	0	0
09/22	at Tennessee	+3	3 (1 FUM, 2 INT)	7	0 (0 FUM, 0 INT)	0	+7
09/29	Minnesota	-1	3 (2 FUM, 1 INT)	15	4 (1 FUM, 3 INT)	14	+1
10/06							
10/13							
10/20							
10/27							
11/03							
11/17							
11/24							
11/28							
12/05							
12/15							
12/23							
12/29							
TBD							
	TOTALS	+6	12 (4 FUM, 8 INT)	31	6 (2 FUM, 4 INT)	21	+10

## **TEAM HIGHS AND LOWS**

	2024 REGULAR SEASON GREEN BAY PACKERS OFFENSIVE HIGHS AND LOWS							
HIGH	DATE	OPPONENT	(THROUGH WEEK 4) CATEGORY	OPPONENT	DATE	Low		
30	9/22	at Tennessee	Points	vs. Indianapolis	9/15	16		
22	9/29	vs. Minnesota	Points in a Quarter	vs. Indianapolis	9/15	0		
	3,23	vs. wiiiiiiosota	i omis in a quartor	vs. Minnesota	9/29	ľ		
22	9/29	vs. Minnesota	Points in a Half	vs. Indianapolis	9/15	6		
4	9/29	vs. Minnesota	Total Touchdowns	vs. Indianapolis	9/15	Ĭ		
74	9/29	vs. Minnesota	Total Plays	at Philadelphia	9/6	58		
465	9/29	vs. Minnesota	Total Net Yards	at Tennessee	9/22	378		
24	9/29	vs. Minnesota	Total First Downs	at Tennessee	9/22	16		
13	9/15	vs. Indianapolis	First Downs Rushing	vs. Minnesota	9/29	3		
19	9/29	vs. Minnesota	First Downs Passing	vs. Indianapolis	9/15	6		
	0,20	10.11111100010	i not bound i doomig	at Tennessee	9/22	"		
3	9/6	at Philadelphia	First-Down Penalties	vs. Indianapolis	9/15	0		
58.8%	9/15	vs. Indianapolis	Third-Down Efficiency	at Philadelphia	9/6	27.3%		
7.1	9/6	at Philadelphia	Average Yards Per Play	vs. Indianapolis	9/15	5.7		
261	9/15	vs. Indianapolis	Total Net Yards Rushing	vs. Minnesota	9/29	86		
53	9/15	vs. Indianapolis	Rushing Attempts	vs. Minnesota	9/29	19		
7.8	9/6	at Philadelphia	Rushing Average Yards	vs. Minnesota	9/29	4.5		
1	9/6	at Philadelphia	Rushing Touchdowns	vs. Indianapolis	9/15	0		
			• • • • • • • • • • • • • • • • • • • •	vs. Minnesota	9/29			
379	9/29	vs. Minnesota	Total Net Yards Passing	vs. Indianapolis	9/15	122		
54	9/29	vs. Minnesota	Passing Attempts	vs. Indianapolis	9/15	14		
32	9/29	vs. Minnesota	Passing Completions	vs. Indianapolis	9/15	12		
4	9/29	vs. Minnesota	Passing Touchdowns	vs. Indianapolis	9/15	1		
			• • • • • • • • • • • • • • • • • • • •	at Tennessee	9/22			
8.7	9/15	vs. Indianapolis	Passing Yards Average	at Philadelphia	9/6	6.8		
3	9/29	vs. Minnesota	Passes Thrown for Interception	vs. Indianapolis	9/15	0		
				at Tennessee	9/22			
3	9/22	at Tennessee	Times Sacked	vs. Indianapolis	9/15	0		
3	9/22	at Tennessee	QB Sacks	vs. Indianapolis	9/15	0		
12	9/22	at Tennessee	Sack Yards Lost	vs. Indianapolis	9/15	0		
5	9/22	at Tennessee	Total Punts	at Philadelphia	9/6	2		
244	9/22	at Tennessee	Total Punt Yards	at Philadelphia	9/6	74		
60	9/29	vs. Minnesota	Punt Gross Average Yards	at Philadelphia	9/6	37		
56.7	9/29	vs. Minnesota	Punt Net Average Yards	at Tennessee	9/22	36		
2_	9/22	at Tennessee	Punt Returns	at Philadelphia	9/6	0		
15	9/22	at Tennessee	Punt Return Yards	at Philadelphia	9/6	0		
	0.100			vs. Indianapolis	9/15			
7.5	9/22	at Tennessee	Punt Return Yards Average	at Philadelphia	9/6	0.0		
	0.0		W. L. W. B. L.	vs. Indianapolis	9/15	0		
1	9/6	at Philadelphia	Kickoff Returns	vs. Indianapolis	9/15	0		
				at Tennessee	9/22 9/29			
24	9/6	at Philadelphia	Kickoff Return Yards	vs. Minnesota vs. Indianapolis	9/29	0		
24	9/0	at Filliaueipilia	KICKUII NELUIII TATUS	at Tennessee	9/22	"		
				vs. Minnesota	9/22			
10	9/6	at Philadelphia	Total Penalties	vs. Indianapolis	9/29	6		
75	9/22	at Tennessee	Penalty Yards	vs. Indianapolis	9/15	50		
2	9/22	vs. Indianapolis	Total Fumbles	at Tennessee	9/15	0		
1	9/15	vs. Indianapolis	Fumbles Lost	at Philadelphia	9/6	0		
	3/10	vs. mulanapons	I UIIIDIGO LUSI	at Tennessee	9/22	"		
40:11	9/15	vs. Indianapolis	Time of Possession	at Philadelphia	9/6	27:13		
4	9/29	vs. Minnesota	Turnovers	at Tennessee	9/22	0		
78,335	9/29	vs. Minnesota	Attendance	at Philadelphia	9/6	47.236		
. 5,500	1 0,20	1	·viidalioo	, at i illiadolphia	1 5/0	,,200		

## **TEAM HIGHS AND LOWS**

CHROUGH WEEK 4    CHROUGH	0 1 1 53
17   9/6   at Philadelphia   Points   Points   Vs. Indianapolis   9/15	0 0 1 53
17   9/6	0 0 1 53
Vis. Indianapolis at Tennessee   972	0 1 53
28 9/29 vs. Minnesota Points in a Half vs. Indianapolis 9/15 4 9/6 at Philadelphia Total Touchdowns vs. Indianapolis 9/15 74 9/6 at Philadelphia Total Plays vs. Indianapolis 9/15 410 9/6 at Philadelphia Total Plays vs. Indianapolis 9/15 410 9/6 at Philadelphia Total Net Yards at Tennessee 9/22 410 9/6 at Philadelphia Total First Downs at Tennessee 9/22 8 9/6 at Philadelphia First Downs Rassing at Tennessee 9/22 8 9/6 at Philadelphia First Downs Passing vs. Indianapolis 9/15 3 9/6 at Philadelphia First Downs Passing vs. Indianapolis 9/15 3 9/6 at Philadelphia First Downs Passing vs. Indianapolis 9/15 3 9/6 at Philadelphia First Downs Passing vs. Indianapolis 9/15 3 9/6 at Philadelphia First Downs Passing vs. Indianapolis 9/15 4 Tennessee 9/22	0 1 53
28   9/29   vs. Minnesota   Points in a Half   vs. Minnesota   9/29	0 1 53
28         9/29         vs. Minnesota         Points in a Half         vs. Indianapolis         9/15           4         9/6         at Philadelphia         Total Touchdowns         vs. Indianapolis         9/15           74         9/6         at Philadelphia         Total Plays         vs. Indianapolis         9/15           410         9/6         at Philadelphia         Total Net Yards         at Tennessee         9/22           25         9/6         at Philadelphia         Total First Downs         at Tennessee         9/22           8         9/6         at Philadelphia         First Downs Passing         at Tennessee         9/22           14         9/6         at Philadelphia         First Downs Passing         vs. Indianapolis         9/15           3         9/6         at Philadelphia         First Down Penalties         vs. Indianapolis         9/15	0 1 53
4         9/6         at Philadelphia         Total Touchdowns         vs. Indianapolis         9/15           74         9/6         at Philadelphia         Total Plays         vs. Indianapolis         9/15           410         9/6         at Philadelphia         Total Net Yards         at Tennessee         9/22           25         9/6         at Philadelphia         Total First Downs         at Tennessee         9/22           8         9/6         at Philadelphia         First Downs Passing         at Tennessee         9/22           14         9/6         at Philadelphia         First Downs Passing         vs. Indianapolis         9/15           3         9/6         at Philadelphia         First Down Penatties         vs. Indianapolis	1 53
74         9/6         at Philadelphia         Total Plays         vs. Indianapolis at Tennessee         9/2           410         9/6         at Philadelphia         Total Net Yards         at Tennessee         9/22           25         9/6         at Philadelphia         Total First Downs         at Tennessee         9/22           8         9/6         at Philadelphia         First Downs Passing         at Tennessee         9/22           14         9/6         at Philadelphia         First Downs Passing         vs. Indianapolis         9/15           3         9/6         at Philadelphia         First Down Penalties         vs. Indianapolis         9/15	53
410   9/6   at Philadelphia   Total Net Yards   at Tennessee   9/22   25   9/6   at Philadelphia   Total First Downs   at Tennessee   9/22   8   9/6   at Philadelphia   First Downs Passing   at Tennessee   9/22   14   9/6   at Philadelphia   First Downs Passing   vs. Indianapolis   9/15   3   9/6   at Philadelphia   First Downs Passing   vs. Indianapolis   9/15   4   9/6   at Philadelphia   First Down Penalties   vs. Indianapolis   9/15   4   9/6   at Philadelphia   First Down Penalties   vs. Indianapolis   9/15   4   9/6   4   9/6   9/15	
410         9/6         at Philadelphia         Total Net Yards         at Tennessee         9/22           25         9/6         at Philadelphia         Total First Downs         at Tennessee         9/22           8         9/6         at Philadelphia         First Downs Passing         at Tennessee         9/22           3         9/6         at Philadelphia         First Downs Passing         vs. Indianapolis         ys. Indianapolis           3         9/6         at Philadelphia         First Down Penalties         vs. Indianapolis           4         Tennessee         9/22	
25     9/6     at Philadelphia     Total First Downs     at Tennessee     9/22       8     9/6     at Philadelphia     First Downs Rushing     at Tennessee     9/22       14     9/6     at Philadelphia     First Downs Passing     vs. Indianapolis     9/15       3     9/6     at Philadelphia     First-Down Penalties     vs. Indianapolis     41       4     4     4     4     4     4       5     4     4     4     4     4       6     4     4     4     4     4     4     4     4	237
8 9/6 at Philadelphia First Downs Rushing at Tennessee 9/22 14 9/6 at Philadelphia First Downs Passing vs. Indianapolis 9/15 3 9/6 at Philadelphia First-Down Penalties vs. Indianapolis 9/15 at Tennessee 9/22	
14 9/6 at Philadelphia First Downs Passing vs. Indianapolis 9/15 3 9/6 at Philadelphia First-Down Penalties vs. Indianapolis 9/15 4 Tennessee 9/22	
3 9/6 at Philadelphia First-Down Penalties vs. Indianapolis 9/15 at Tennessee 9/22	
at Tennessee 9/22	
30.4 /s 3/29 vs. initializations 9/15 (s. initializations) 9/15 vs. initializations 9/15 vs. ini	
144 9/6 at Philadelphia Total Net Yards Rushing at Tennessee 9/22	
38 9/6 at Philadelphia Rushing Attempts at Tennessee 9/22	
7.8 9/15 vs. Indianapolis Rushing Average Yards at Tennessee 9/22	
2 9/6 at Philadelphia Rushing Touchdowns vs. Indianapolis 9/15	
at Tennessee 9/22	
266 9/6 at Philadelphia <b>Total Net Yards Passing</b> vs. Indianapolis 9/15	
34 9/6 at Philadelphia Passing Attempts vs. Minnesota 9/29	
26 9/22 at Tennessee Passing Completions vs. Indianapolis 9/15	
3 9/29 vs. Minnesota Passing Touchdowns vs. Indianapolis 9/15	
8.5 9/29 vs. Minnesota Passing Yards Average at Tennessee 9/22	
3 9/15 vs. Indianapolis Passes Thrown for Interception vs. Minnesota 9/29	
8 9/22 at Tennessee Times Sacked vs. Indianapolis 9/15	
8 9/22 at Tennessee OB Sacks vs. Indianapolis 9/15	
56 9/22 at Tennessee Sack Yards Lost vs. Indianapolis 9/15	
5 9/29 vs. Minnesota Total Punts at Philadelphia 9/6	ž
225 9/29 vs. Minnesota Total Punt Yards at Philadelphia 9/6	101
53.7 9/15 vs. Indianapolis Punt Gross Average Yards vs. Minnesota 9/29	45
50.5 9/6 at Philadelphia Punt Net Average Yards vs. Minnesota 9/29	40.8
2 9/22 at Tennessee Punt Returns at Philadelphia 9/6	0
vs. Indianapolis 9/15	
24 9/22 at Tennessee Punt Return Yards at Philadelphia 9/6	0
vs. Indianapolis 9/15	
12.0 9/22 at Tennessee Punt Return Yards Average at Philadelphia 9/6	0.0
vs. Indianapolis 9/15	
3 9/22 at Tennessee Kickoff Returns vs. Indianapolis 9/15	
84 9/22 at Tennessee Kickoff Return Yards vs. Indianapolis 9/15	
7 9/6 at Philadelphia <b>Total Penalties</b> at <u>Tennessee</u> 9/22	
57 9/6 at Philadelphia Penalty Yards at Tennessee 9/22	
3 9/15 vs. Indianapolis <b>Total Fumbles</b> at Tennessee 9/22	
2 9/29 vs. Minnesota Fumbles Lost vs. Indianapolis 9/15	
32:47 9/6 at Philadelphia Time of Possession vs. Indianapolis 9/15	
3 9/6 at Philadelphia Turnovers at Philadelphia 9/6	3
vs. Indianapolis 9/15	
at Tennessee 9/22	
vs. Minnesota 9/29	
78,335   9/29   vs. Minnesota   Attendance   at Philadelphia   9/6	47.236

## INDIVIDUAL SINGLE-GAME HIGHS

2024 REGULAR SEASON PACKI Touchdowns			vo Viking-	09/29	9	Coguen Parking	et Feelee	09/0
louchdowns	2	Dontayvion Wicks	vs. Vikings		3	Saquon Barkley	at Eagles	09/0
		Jayden Reed	at Eagles	09/06				
asses Attempted	54	Jordan Love	vs. Vikings	09/29	34	Will Levis	at Titans	09/2
						Anthony Richardson	vs. Colts	09/1
						Jalen Hurts	at Eagles	09/0
asses Completed	32	Jordan Love	vs. Vikings	09/29	26	Will Levis	at Titans	09/2
ompletion Percentage	85.7	Malik Willis	vs. Colts	09/15	76.4	Will Levis	at Titans	09/2
assing Yards	389	Jordan Love	vs. Vikings	09/29	278	Jalen Hurts	at Eagles	09/0
ards Per Attempt	10.6	Malik Willis	at Titans	09/22	9.8	Sam Darnold	vs. Vikings	09/2
ouchdown Passes	4	Jordan Love	vs. Vikings	09/29	3	Sam Darnold	vs. Vikings	09/2
Pass Receptions	7	Jayden Reed	vs. Vikings	09/29	7	DeVonta Smith	at Eagles	09/0
Receiving Yards	139	Jayden Reed	vs. Vikings	09/29	119	A.J. Brown	at Eagles	09/0
ouchdown Receptions	2	Dontayvion Wicks	vs. Vikings	09/29	1	Jordan Addison	vs. Vikings	09/
						Justin Jefferson	vs. Vikings	09/
						Josh Oliver	vs. Vikings	09/
						DeAndre Hopkins	at Titans	09/
					-	Nick Vannett	at Titans	09/
					-	Alec Pierce	vs. Colts	09/
					_			
					-	Saquon Barkley	at Eagles	09/
						A.J. Brown	at Eagles	09/0
ushing Yards	151	Josh Jacobs	vs. Colts	09/15	109	Saquon Barkley	at Eagles	09/
lushing Attempts	32	Josh Jacobs	vs. Colts	09/15	24	Saquon Barkley	at Eagles	09/
lushing Average	5.7	Josh Jacobs	vs. Vikings	09/29	8.6	Jonathan Taylor	vs. Colts	09/
tushing Touchdowns	1	Malik Willis	at Titans	09/22	2	Saquon Barkley	at Eagles	09/
		Jayden Reed	at Eagles	09/06				
ards From Scrimmage	171	Jayden Reed	at Eagles	09/06	139	Aaron Jones Sr.	vs. Vikings	09/2
ombined Net Yards	171	Jayden Reed	at Eagles	09/06	139	Aaron Jones Sr.	vs. Vikings	09/
nterceptions Made	1	Xavier McKinney	vs. Vikings	09/29	1	Shaq Griffin	vs. Vikings	09/
noroopiiono maao		Jaire Alexander	at Titans	09/22	· ·	Kamu Grugier-Hill	vs. Vikings	09/2
		Xavier McKinney	at Titans	09/22		Byron Murphy Jr.	vs. Vikings	09/
					_			
		Xavier McKinney	vs. Colts	09/15	-	Reed Blankenship	at Eagles	09/
		Evan Williams	vs. Colts	09/15				
		Eric Wilson	vs. Colts	09/15				
		Jaire Alexander	at Eagles	09/06				
		Xavier McKinney	at Eagles	09/06				
nterceptions Thrown	3	Jordan Love	vs. Vikings	09/29	3	Anthony Richardson	vs. Colts	09/1
NT Return Yards	35	Jaire Alexander	at Titans	09/22	28	Shaq Griffin	vs. Vikings	09/2
ackles	11	Javon Bullard	at Eagles	09/06	15	Nick Cross	vs. Colts	09/
		Quay Walker	at Eagles	09/06		Zack Baun	at Eagles	09/0
acks	2.0	Preston Smith	at Titans	09/22	2.0	Kenneth Murray Jr.	at Titans	09/2
		Devonte Wyatt	at Titans	09/22		Zack Baun	at Eagles	09/0
unts	5	Daniel Whelan	at Titans	09/22	5	Ryan Wright	vs. Vikings	09/
unts Inside the 20	3	Daniel Whelan	vs. Colts	09/15	3	Ryan Wright	vs. Vikings	09/2
unting Average	60.0	Daniel Whelan	vs. Vikings	09/29	53.7	Rigoberto Sanchez	vs. Colts	09/
unt Returns	2	Jayden Reed	at Titans	09/22	2	Jha'Quan Jackson	at Titans	09/2
unt Return Yards	15	Jayden Reed	at Titans	09/22	24	Jha'Quan Jackson	at Titans	09/
ickoff Returns	1	Keisean Nixon	at Eagles	09/06	3	Jha'Quan Jackson	at Titans	09/
lickoff Return Yards	24	Keisean Nixon	at Eagles	09/06	84	Jha'Quan Jackson	at Titans	09/
ield Goals Attempted	4	Brayden Narveson	vs. Colts	09/15	2	Matt Gay	vs. Colts	09/
		Brayden Narveson	at Eagles	09/06		Jake Elliott	at Eagles	09/
ield Goals Made	3	Brayden Narveson	at Titans	09/22	2	Jake Elliott	at Eagles	09/
		Brayden Narveson	vs. Colts	09/15	_			
		Brayden Narveson	at Eagles	09/06				_
	-	Diayacii Naivesoii	at Lagios	03/00	1			
024 REGULAR SEASON GREE	N RAY PACI	CERS I ONGEST PLAYS						
lun From Scrimmage	34	Josh Jacobs	vs. Colts	09/15	34	Saquon Barkley	at Eagles	09/
ouchdown Run	33	Jayden Reed	at Eagles	09/06	11	Saquon Barkley	at Eagles	09/
assing Long	70	Jordan Love	at Eagles	09/06	67	Jalen Hurts	at Eagles	09/
ouchdown Pass Long	70	Jordan Love	at Eagles	09/06	67	Jalen Hurts	at Eagles	09/
ass Reception	70	Jayden Reed	at Eagles	09/06	67	A.J. Brown	at Eagles	09/
ouchdown Reception	70	Jayden Reed	at Eagles	09/06	67	A.J. Brown	at Eagles	09/
nterception Return	35	Jaire Alexander	at Titans	09/22	28	Shaq Griffin	vs. Vikings	09/2
ongest INT Return for TD	35	Jaire Alexander	at Titans	09/22				
ongest Opponent's Fumble Re	eturn 4	Edgerrin Cooper	vs. Vikings	09/29				
Punt Return	12	Jayden Reed	at Titans	09/22	13	Jha'Quan Jackson	at Titans	09/
lickoff Return	24	Keisean Nixon	at Eagles	09/06	33	Jha'Quan Jackson	at Titans	09/
Punt	74	Daniel Whelan	vs. Vikings	09/29	59	Rigoberto Sanchez	vs. Colts	09/1
Field Goal Field Goal Attempt	47	Brayden Narveson	at Titans	09/22	38	Jake Elliott	at Eagles	09/0
	49	Brayden Narveson	vs. Vikings	09/29	50	Matt Gay	vs. Colts	09/1

# TEAM RECORD WHEN...

PACKERS REGULAR SEASON RECORD WHEN					
	2024 Season	FROM 1992		2024 Season	FROM 1992
CATEGORY	W-L-T	W-L-T	CATEGORY	W-L-T	W-L-T
PACKERS AT HOME	1-1	194-63-2	ON SUNDAY NIGHT	0-0	36-18
PACKERS ON THE ROAD	1-1	131-129	ON THURSDAY NIGHT	0-0	14-12
PACKERS ON GRASS	1-2	266-115-2	ON MONDAY NIGHT	0-0	30-24
PACKERS ON ARTIFICIAL TURF	1-0	59-77	ON SATURDAY	0-0	6-1
PACKERS IN DOMES	0-0	44-45			
PACKERS OUTDOORS	2-2	268-141-2	KICKOFF AT 12:00 CDT	2-1	167-94-2
			KICKOFF AT 3:00/3:05/3:15/3:35 CDT	0-0	71-41
PACKERS SCORE FIRST	2-1	208-74-2			
OPPONENT SCORES FIRST	0-1	115-118	VS. NFC	0-2	245-139-2
			VS. OWN DIVISION OVERALL	0-1	140-71-2
PACKERS LEAD AFTER 1ST QUARTER	2-1	180-52-1	VS. OWN DIVISION AT HOME	0-1	80-25-2
PACKERS TRAIL AFTER 1ST QUARTER	0-1	69-91	VS. OWN DIVISION ON THE ROAD	0-0	60-46
PACKERS LEAD AT HALFTIME	2-1	249-48-2	VS. AFC	2-0	80-53
PACKERS TRAIL AT HALFTIME	0-1	59-124-1			
SCORE TIED AT HALFTIME	0-0	17-19	OPPONENTS HAVE 100-YARD RUSHER	1-1	57-62-1
PACKERS LEAD AFTER 3RD QUARTER	2-0	273-33-2	WITH A 300-YARD PASSER	0-1	87-42
PACKERS TRAIL AFTER 3RD QUARTER	0-2	34-151-1	VERSUS A 100-YARD RECEIVER	0-1	98-71-2
GAME GOES TO OVERTIME	0-0	13-9-2	VERSUS A 300-YARD PASSER	0-0	51-35-2
			WITH A 100-YARD RECEIVER	0-2	67-45
PACKERS HAVE 100-YARD RUSHER	1-0	91-21-1			
PACKERS HAVE 300 NET PASSING YARDS	0-1	86-42			
PACKERS HAVE 100-YARD RECEIVER	0-2	149-62			

#### THE LAST TIME

BY PACKERS		BY OPPONENT
	PASSING	
* Never Has Happened *	500+ YARDS PASSING	503 yards, Philip Rivers vs. San Diego, 10/18/15
54 att., Jordan Love vs. Minnesota, 09/29/24	40+ PASS ATTEMPTS	44 att., Jared Goff @ Detroit, 11/23/23
54 att., Jordan Love vs. Minnesota, 09/29/24	50+ PASS ATTEMPTS	53 att., Mitchell Trubisky vs. Chicago, 12/15/19
129 yards, Aaron Rodgers vs. Oakland, 10/20/19	400+ YARDS PASSING	463 yards, Dak Prescott @ Dallas, 10/06/19
389 yards, Jordan Love vs. Minnesota, 09/29/24	300+ YARDS PASSING	312 yards, Bryce Young @ Carolina, 12/24/23
* Never Has Happened *	SEVEN TOUCHDOWN PASSES	* Never Has Happened *
6 tds, Aaron Rodgers (1, 4, 73, 40, 56, 18) vs. Chicago, 11/09/14	SIX TOUCHDOWN PASSES	6 tds, Tommy Kramer (23, 13, 36, 2, 17, 7) @ Minnesota, 09/28/86
5 tds, Aaron Rodgers vs. Oakland, 10/20/19	FIVE TOUCHDOWN PASSES	5 tds, Jameis Winston @ New Orleans, 09/12/21
4 tds, Jordan Love: (15, 6, 13, 17) vs. Minnesota, 09/29/24	FOUR TOUCHDOWN PASSES	4 tds, Baker Mayfield: (19, 26, 2, 52) vs. Tampa Bay, 12/17/23
3 tds, Jordan Love: (33, 25, 9) @ Minnesota, 12/31/23	THREE TOUCHDOWN PASSES	3 tds, Sam Darnold: (29, 2, 14) vs. Minnesota, 09/29/24
* Never Has Happened *	SEVEN INTERCEPTIONS THROWN	* Never Has Happened *
6, Tom O'Malley vs. Detroit, 09/17/50	SIX INTERCEPTIONS THROWN	6, Don Horn vs. Denver, 09/26/71
5 ints, Brett Favre @ Cincinnati, 10/30/05	FIVE INTERCEPTIONS THROWN	5 ints, Russell Wilson vs. Seattle, 12/11/16
4 ints, Brett Favre vs. Chicago, 12/25/05	FOUR INTERCEPTIONS THROWN	4 ints, Baker Mayfield vs. Cleveland, 12/25/21
3 ints, Jordan Love vs. Minnesota, 09/29/24	THREE INTERCEPTIONS THROWN	3 ints, Anthony Richardson vs. Indianapolis, 09/15/24
2 ints, Jordan Love @ Pittsburgh, 11/12/23	TWO INTERCEPTIONS THROWN	2 ints, Will Levis @ Tennessee, 09/22/24
	RUSHING	
* Never Has Happened *	300+ YARDS RUSHING	* Never Has Happened *
218 yards, Ahman Green vs. Denver, 12/28/03	200+ YARDS RUSHING	210 yards, Adrian Peterson vs. Minnesota, 12/02/12
151 yards, Josh Jacobs vs. Indianapolis, 09/15/24	150-199 YARDS RUSHING	157 yards, Jalen Hurts @ Philadelphia, 11/27/22
151 yards, Josh Jacobs vs. Indianapolis, 09/15/24	100+ YARDS RUSHING	103 yards, Jonathan Taylor vs. Indianapolis, 09/15/24
111 yards, Aaron Jones vs. Chicago, 01/07/24	100-149 YARDS RUSHING	103 yards, Jonathan Taylor vs. Indianapolis, 09/15/24
106 yards/106 yards, DeShawn Wynn/Ryan Grant vs. Detroit, 12/28/08	TWO 100-YARD RUSHERS	157 yards/143 yards, Jalen Hurts/Miles Sanders @ Philadelphia, 11/27/22
151 yards, Josh Jacobs vs. Indianapolis, 09/15/24	75+ YARDS RUSHING	93 yards, Aaron Jones Sr. vs. Minnesota, 09/29/24
51 yards, Josh Jacobs vs. Minnesota, 09/29/24	50-74 YARDS RUSHING	71 yards, Tommy DeVito @ N.Y. Giants, 12/11/23
* Never Has Happened *	FIVE TOUCHDOWNS RUSHING	* Never Has Happened *
4 tds, Aaron Jones: (18, 3, 5, 1) @ Dallas, 10/06/19	FOUR TOUCHDOWNS RUSHING	4 tds, DeAngelo Williams: (1, 1, 1, 1) vs. Carolina, 11/30/08
3 tds, Aaron Jones: (5, 1, 13) vs. Carolina, 11/10/19	THREE TOUCHDOWNS RUSHING	3 tds, David Montgomery: (3, 2, 1) vs. Detroit, 09/28/23
2 tds, AJ Dillon: (8, 1) vs. L.A. Rams, 12/19/22	TWO TOUCHDOWNS RUSHING	2 tds, Saquon Barkley: (11, 2) @ Philadelphia, 09/06/24
Brandon Jackson: (6, 4)/Ryan Grant: (3, 56) vs. Seattle, 12/27/09	TWO PLAYERS WITH TWO TDS RUSHING	Tony Dorsett (9, 33)/Robert Newhouse (14, 3) vs. Dallas, 11/12/78
1 td, Edgar Bennett (3, 1, 13)/Reggie Cobb (9)/ Brett Favre (36) @ Chicago, 10/31/94	THREE PLAYERS WITH ONE TD RUSHING	1 td, Alfred Anderson (8)/Ted Brown (12)/Darrin Nelson (12) vs. Minnesota, 12/07/86
32 att., Josh Jacobs vs. Indianapolis, 09/15/24	30+ RUSHING ATTEMPTS	32 att., David Montgomery vs. Detroit, 09/28/23
* Never Has Happened *	40+ RUSHING ATTEMPTS	40 att., Shaun Alexander @ Seattle, 11/27/06
* Never Has Happened *	400+ YARDS RUSHING (TEAM)	* Never Has Happened *
303 yards, Green Bay 37, Baltimore Colts 14 @ Green Bay, 10/18/53	300+ YARDS RUSHING (TEAM)	363 yards, Philadelphia 40, Green Bay 33 @ Philadelphia, 11/27/22
261 yards, Green Bay 16, Indianapolis 10 vs. Indianapolis, 09/15/24	200+ YARDS RUSHING (TEAM)	363 yards, Philadelphia 40, Green Bay 33 @ Philadelphia, 11/27/22
	RECEIVING	
123 yards/115 yards, Marquez Valdes- Scantling/Davante Adams @ Minnesota, 11/21/21	TWO 100-YARD RECEIVERS	143 yards/103 yards, Jaylen Waddle/Tyreek Hill @ Miami, 12/25/22
139 yards, Jayden Reed vs. Minnesota, 09/29/24	100+ YARDS RECEIVING	119 yards, A.J. Brown @ Philadelphia, 09/06/24
206 yards, Davante Adams @ Cincinnati, 10/10/21	200+ YARDS RECEIVING	226 yards, Amari Cooper @ Dallas, 10/06/19

#### THE LAST TIME

March Stefring Sharpe (), se. 2s. 9		THE LAST TIME	
THREE TOUGHOWN RECEPTIONS   3 de, Vincent Jackson (23. 5.29 @ Son pt 11 (90 of 11 (9	* Never Has Happened *	FIVE TOUCHDOWN RECEPTIONS	* Never Has Happened
11/13/22   2 tots, Duthaylor Wicks: (a, 17) vis. Minnesota,   TWO TOUCHOUWN RECEPTIONS   2 tots, DU Chark, Jr.: (11, 10) @ Carolina, 12/24/   2 tots (b) U Chark, Jr.: (11, 10	4 tds, Sterling Sharpe (1, 36, 30, 5) @ Dallas, 11/24/94	FOUR TOUCHDOWN RECEPTIONS	* Never Has Happened
Massan Jones (Nr. 17)/Steven Jordan (2.7)		THREE TOUCHDOWN RECEPTIONS	3 tds, Vincent Jackson: (23, 5, 29) @ San Diego 11/06/1
150 yards Davide Adams & Clincinnal, 10/10/21   150 yards RECEIVING   155 yards, Chris Godwin vs. Tampa Bay, 12/17.	2 tds, Dontayvion Wicks: (6, 17) vs. Minnesota, 09/29/24	TWO TOUCHDOWN RECEPTIONS	2 tds, DJ Chark Jr.: (11, 10) @ Carolina, 12/24/2
10, Robert Tonyan vs. N.Y. Jets. 10/16/22 10 Or MORE RECEPTIONS 10, John MORE RECEPTIONS 10, Or MORE RECEPTIONS 10, Or MORE RECEPTIONS 11/1yards. 315 yards. Aaron Jones. Orderal Love vs. 100-YARD RUSHER AMD 300-YARD PASSER 108 yards. 393 yard	Jordy Nelson: (3, 11)/Randall Cobb: (22, 3) @ Chicago, 09/28/14	TWO PLAYERS WITH TWO TD RECEPTIONS	Hassan Jones (36, 17)/Steven Jordan (23, 2) € Minnesota, 09/28/8
COMBINED YARDS  109-YARD RUSHER AND 300-YARD PASSER 108 yards/397 yards, Christian McCaffrey/Kyle All Nicago, 01/07/24 119 yards, Juyden Reed/Jordan Love vs. 100-YARD RUSHER AND 300-YARD PASSER 109-YARD PASSER 119 yards/119 yards, Auron Jones/Gordan Love vs. 100-YARD RUSHER AND 100-YARD RECEIVER 119 yards/319 yards, Ayron Jones/Gordan 100-YARD RUSHER, 200-YARD PASSER 1119 yards/316 yards/319 yards, Saquon Bards/yA. J. Brown Philadelphia Sague 1109-YARD RUSHER, 200-YARD PASSER, 100-YARD 1109 yards/119 yards, Saquon Bards/yA. J. Brown Philadelphia Sague 1109-YARD RUSHER, 200-YARD PASSER, 100-YARD 1109 yards/119 yards, Saquon Bards/yA. J. Brown Philadelphia Sague 1109-YARD RUSHER, 200-YARD PASSER, 100-YARD 1109 yards/119 yards, Saquon Bards/yA. J. Brown Philadelphia Sague 1109-YARD RUSHER, 200-YARD PASSER, 100-YARD 1109 yards/119 yards, Saquon Bards/yA. J. Brown Philadelphia Sague 1109-YARD RUSHER, 200-YARD PASSER, 100-YARD 1109 yards/119 yards, Saquon Bards/yA. J. Brown Philadelphia Sague 1109-YARD RUSHER, 200-YARD PASSER 1109-YARD RUSHER, 200-YARD RUSHER, 200-YA	206 yards, Davante Adams @ Cincinnati, 10/10/21	150+ YARDS RECEIVING	155 yards, Chris Godwin vs. Tampa Bay, 12/17/2
111 yards 35 yards, Aaron Jones-Jordan Love vs. 100-YARD RUSHER AND 300-YARD PASSER 103 yards, 393 yards, 394 yards, 397 yards, Christian McCartiny, York ARD (1049), 010724 111 yards 712 yards, Aaron Jones-Jordan 100-YARD RECEIVER AND 300-YARD PASSER 100-YARD RUSHER AND 100-YARD RECEIVER 1109 yards/139 yards, Christian Males Mayful (vs. Tampa Bay, 12177 111 yards 712 yards, Aaron Jones-Jordan 100-YARD RUSHER AND 100-YARD RECEIVER 100-YARD RUSHER AND 100-YARD RECEIVER 1109 yards/139 yards, 294 yards, 2	10 , Robert Tonyan vs. N.Y. Jets, 10/16/22		10 , Chris Godwin vs. Tampa Bay, 12/17/2
109 yards/389 yards, Jayden Reed/Jordan Love vs.   100-YARD RECEIVER AND 300-YARD PASSER   155 yards/381 yards, Chris Godwin/Baker Mayfin (1) yards/112 yards, Aaron Jones/Jordan   100-YARD RUSHER AND 100-YARD RECEIVER   109 yards/119 yards, Saquon Barty/A.J. Brown Philadophin, 109-06   100-YARD RUSHER AND 100-YARD RECEIVER   109 yards/119 yards, Saquon Barty/A.J. Brown Philadophin, 109-06   100-YARD RUSHER AND 100-YARD RECEIVER   109 yards/119 yards, Saquon Barty/A.J. Brown Philadophin, 109-07   100-YARD RUSHER, 200-YARD PASSER, 100-YARD RECEIVER   100-YARD RECEIVER   100-YARD RECEIVER   137 yards/116 yards, 207 yards, 207 yards, 207 yards/116 yards, 207 yards/116 yards, 207 yards, 207 yards, 207 yards, 207 yards, 207 yards, 207 yards/116 yards, 207 yards, 207 yar	111 yards/316 yards, Aaron Jones/Jordan Love vs. Chicago, 01/07/24		108 yards/307 yards, Christian McCaffrey/Kyle Alle vs. Carolina, 11/10/1
111 yards 11 07724   109 yards 119 yards   Saquon Barsloy/A.   Brown Pincago, 010724   109 yards 119 yards   109 yards   1	139 yards/389 yards, Jayden Reed/Jordan Love vs.	100-YARD RECEIVER AND 300-YARD PASSER	155 yards/381 yards. Chris Godwin/Baker Mayfiel
111 yards/316 yards/112 yards, Aaron Jones/Jordan 100-YARD RUSHER, 300-YARD RECEIVER 100-YARD RUSHER, 100-YARD RECEIVER 101 Moore to Zachania, 11/10/10 103 yards/3207 yards/3207 yards/320 yards/3207 yard	111 yards/112 yards, Aaron Jones/Jayden Reed vs.	100-YARD RUSHER AND 100-YARD RECEIVER	109 yards/119 yards, Saquon Barkley/A.J. Brown @
JORGEN FRANCISCO NO. 10.00 ARD RECEIVERS GOO-YARD PASSER  JUNES OF THE STATE OF THE	111 yards/316 yards/112 yards, Aaron Jones/Jordan Love	100-YARD RUSHER, 300-YARD PASSER, 100-YARD RECEIVER	108 yards/307 yards/120 yards, Christia McCaffrey/Kyle Alle DJ Moore vs. Carolina, 11/10/1
DEFENSE  TWO 109-YARD RECEIVERS;000-YARD PASSER  HIII/Tua Tagovailoa @ Mami, 12/25/ Minnesota, 11/21/21  DEFENSE  INTERCEPTED PASS RETURNED FOR A TOUCHDOWN  INTERCEPTED PASS RETURNED FOR A TOUCHDOWN  A Rodgers pass abort right intended for 10-0 Hopkins interface for 10-3 Hopkins interface f	132 yards/178/128 yards, James Starks/James Jones/Randall Cobb vs. Washington, 09/15/13	100-YARD RUSHER/TWO 100-YARD RECEIVERS	137 yards/116/102 yards, Rob Kelley/Pierr Garcon/Jamison Crowder @ Washington, 11/20/1
DEFENSE  DEFENSE  INTERCEPTED PASS RETURNED FOR A TOUCHDOWN  INTERCEPTED PASS RETURNED FOR A TOUCHDOWN INTERCEPTED PASS RETURN INTERCEPTED PASS RETURNED FOR A TOUCHDOWN INTERCEPTED PASS RETURNED FOR A TOUCHDOWN INTERCEPTED PASS RETURN PASS RETURNED FOR A TOUCHDOWN INTERCEPTED	Scantling/Dayante Adams/Aaron Rodgers @	TWO 100-YARD RECEIVERS/300-YARD PASSER	143/103 yards/310 yards, Jaylen Waddle/Tyree Hill/Tua Tagovailoa @ Miami, 12/25/2
INTERCEPTED PASS RETUNNED FOR A TOUCHDOWN  INTERCEPTED PASS RETUNNED FOR PASS RETUNNED FOR PASS RETUNNED FOR PASS RETUNNED FOR PASS RETURNED TO PASS A COUNTY THAT THERE A FOR PASS RETURNED FOR PASS RETURN FOR PASS RETURN FOR PASS RETURNED FOR PASS RETURN FOR PASS RETURNED FOR PASS RETURN FOR PASS RETURNED FOR PASS RETURN FOR PASS RETURN FOR PASS RETURN FOR PASS RETURNED TOUCHDOWN  INTERCEPTED FOR PASS RETURNED FO		DEFENSE	
saided at DET 19 for 4 yards (S.P.R.Gary), FUNBELS (S.P.R.Gary) SEPS RADY), RECOVED by (S.P.4.) Automotic by (S.P.R.Gary) SEPS RADY), RECOVED by (S.P.R.Gary) SEPS RADY), RECOVED by (S.P.R.Gary) SEPS RADY), RECOVED by (S.P.R.Gary) SAFETY (S.P.D.Gary), Penalty on the rolling on the rided and the bit may be recovered by the recovery of the rolling on the rided subsets of the rolling of the rolling of the rided subsets of the rolling of the rided subsets of the rolling of the rided subsets of the rolling of the rollin	short right intended for 10-D.Hopkins INTERCEPTED by 23- J.Alexander at TEN 35. 23-J.Alexander for 35 yards,	INTERCEPTED PASS RETURNED FOR A TOUCHDOWN	40 yards, Jack Jones: (:22) (No Huddle, Shotgun) 12 A Rodgers pass short right intended for 13-A.Lazar INTERCEPTED by 13-La.Jones at 68 40.13-A.Jones for 49 yards, TOUCHDOWN. vs. New England, 10/02/2:
bil his End Zome for -3 yards, SAFETY (31-) Degurary, Penalty on YVEZ-77-) Pinnock, Untersafe biologing, declined, vis. N.Y.         SAFETY SCORED         Zome for -1 yards, SAFETY (26-M.Barron). @ L.A. Ram 10/28/ Silants, 10/09/22           Siren Bay 17, Seattle 0 vs. Seattle, 11/14/21         SHUTOUT         Detroit 31, Green Bay 0 vs. Detroit, 12/30/ Detroit, 12/30/ Detroit 31, Green Bay 0 vs. Detroit, 12/30/ Six-SACK GAME         * Never Has Happened           5.0 sk, Vonnie Holliday vs. Buffalo, 12/22/02         FIVE-SACK GAME         5.0 sk, Antwan Odom vs. Cincinnati, 09/20/ 4.0 sk, Kabeer Gbaja-Biamila @ Chicago, 01/02/05         FOUR-SACK GAME         4.0 sk, Chris Clemons @ Seattle, 09/24/ 3.0 sk, Rashan Gary @ Detroit, 11/23/23         THREE-SACK GAME         3.0 sk, Ezekiel Ansah @ Detroit, 12/31/ 2.0 sk/ 2.0 sk, Devonte Wyatt/Preston Smith @ TWO-SACK GAME         2.0 sk, Kenneth Murray Jr. @ Tennessee, 09/22/ Tennessee, 09/22/24           * Never Has Happened *         TWO INTERCEPTIONS BY TEAMMATES         Deltha O'Neal: @ 21/0dell Thurman: @ 10/0cincinnati, 10/30/ Cincinnati, 10/30/ Cincinnati, 10/30/ 21/12 yards, Darnell Savage vs. Minnesota, 01/01/23         TOH YARD INTERCEPTION RETURN         75t yards, William Jackson III vs. Cincinnati, 10/30/ 21/12 yards, Darnell Savage vs. Minnesota, 01/01/23         TOH YARD INTERCEPTIONS         2 ints, Robert Spillane @ Las Vegas, 10/09/ 21/12 yards, Oteroit, 10/28/34         THREE INTERCEPTIONS         3 ints, Robert Spillane @ Las Vegas, 10/09/ 21/12 yards, Green Bay 20, Tampa Bay 3 @ Tampa Bay 3 @ Tampa Bay 11/28/13         16 yards, Green Bay 20, Tampa Bay 3 @ Tampa Bay 11/28/13 yards, Green Bay 20, Tampa Bay 3 @ Tampa Bay 11/28/13         16 yards, Green	sacked at DET 19 for -4 yards (52-R.Gary). FUMBLES (52-R.Gary) 52-R.Gary], RECOVERED by GB-34-J.Owens at DET 27. 34- J. Owens for 27 yards, TOUCHDOWN. The Replay Official reviewed the fumble ruling, and the play was Upheld. The ruling on the field	FUMBLE RETURNED FOR A TOUCHDOWN	15 yards, Desmond Trufant: (14:17) (Shotgun) 1: A Rodgers sacked at 68 21 for -9 yards (44-V.Beasley), F.UMBLE (44-V.Beasley), F.GOVERED by ATI-21-0. Turfaut at 68 15. 21-0. Turfaut for 15 yards, T.OUCHOOW. The Replay Official reviewed the backward pass ruling, and the play we Upheld. The ruling on the field stands. @ Atlanta, 09/17/1
**Never Has Happened * SIX-SACK GAME * Never Has Happened * SIX-SACK GAME \$ 1.0 sk, Antwan Odom vs. Cincinnati, 09/20/ 4.0 sk, Vanie Holliday vs. Buffalo, 12/22/02 FIVE-SACK GAME \$ 5.0 sk, Antwan Odom vs. Cincinnati, 09/20/ 4.0 sk, Kabeer Gbaja-Biamila @ Chicago, 01/02/05 FOUR-SACK GAME \$ 4.0 sk, Chris Clemons @ Seattle, 09/24/ 3.0 sk, Rashan Gary @ Detroit, 11/23/23 THREE-SACK GAME \$ 3.0 sk, Ezekiel Ansah @ Detroit, 12/31/ 2.0 sk/. 20 sk, Devonte Wyatt/Preston Smith @ TWO-SACK GAME \$ 2.0 sk, Kenneth Murray Jr. @ Tennessee, 09/22/ Tennessee, 09/22/24  * Never Has Happened * TWO INTERCEPTIONS BY TEAMMATES Delitha O'Neal: (0, 21)/Odell Thurman: (0, 10) Cincinnati, 10/30/ 2 fr, Morgan Burnett @ Detroit, 11/28/13 TWO OPPONENT FUMBLE RECOVERIES 2 fr, Eric Kendricks @ Minnesota, 12/23/ 75t yards, Darnell Savage vs. Minnesota, 01/01/23 70+ yARD INTERCEPTIONS 75t yards, William Jackson IIII vs. Cincinnati, 10/30/ 2 ints, Rudy Ford vs. Dalias, 11/13/22 TWO INTERCEPTIONS 2 ints, Robert Spillane @ Las Vegas, 10/39/ 3 ints, Tom Flynn vs. Detroit, 10/28/84 THREE INTERCEPTIONS 3 ints, Vencie Glenn @ Minnesota, 12/27/ 4 ints, Willie Buchanon @ San Diego, 09/24/78 FOUR INTERCEPTIONS * Never Has Happened * Never Has Happened * LESS THAN 50 RUSHING YARDS 16 yards, Green Bay 20, Tampa Bay 3 @ Tampa Bay 11/28/13  27 yards, Detroit 40, Green Bay 10 @ Detroit, LESS THAN 50 RUSHING YARDS 86 yards, Minnesota 31, Green Bay 29, 99/22/24  * Never Has Happened * LESS THAN 50 NET PASSING YARDS 48 yards, Green Bay 27, Chicago 10 vs. Chicago 19/29/20  * Never Has Happened * LESS THAN 100 NET PASSING YARDS 117 yards, Green Bay 24, La Rams 12/19/20  * Poly yards, Green Bay 16, Indianapolis 10 vs. LESS THAN 100 NET PASSING YARDS 117 yards, Green Bay 17, Chicago 9 vs. Chicago 10 vs. Chicago 11/29/20	ob in End Zone for -3 yards, SAFETY (81-J.Deguara). Penalty on NYG-27-J.Pinnock, Offensive Holding, declined. VS. N.Y.	SAFETY SCORED	Mark Barron: (2:54) 33-A.Jones up the middle tackled in En Zone for -1 yards, SAFETY (26-M.Barron). @ L.A. Rams 10/28/1
5.0 sk, Vonnie Holliday vs. Buffalo, 12/22/02 FIVE-SACK GAME 5.0 sk, Antwan Odom vs. Cincinnati, 09/20/4.0 sk, Kabeer Gbaja-Biamila @ Chicago, 01/02/05 FOUR-SACK GAME 4.0 sk, Chris Clemons @ Seattle, 09/24/3.0 sk, Rashan Gary @ Detroit, 11/23/23 THREE-SACK GAME 3.0 sk, Ezekiel Ansah @ Detroit, 12/31/20 Sk/2.0 sk/2.0 sk, Devonte Wyatt/Preston Smith @ TWO-SACK GAME 2.0 sk, Kenneth Murray Jr. @ Tennessee, 09/22/24 TWO-SACK GAME 2.0 sk, Kenneth Murray Jr. @ Tennessee, 09/22/24 TWO-SACK GAME 2.0 sk, Kenneth Murray Jr. @ Tennessee, 09/22/24 TWO INTERCEPTIONS BY TEAMMATES Deltha O'Neal: (0. 21)/Odell Thurman: (0. 10) Cincinnati, 10/30/20 Chr. Morgan Burnett @ Detroit, 11/28/13 TWO OPPONENT FUMBLE RECOVERIES 2 fr, Eric Kendricks @ Minnesota, 12/23/75t yards, Darnell Savage vs. Minnesota, 01/01/23 70+ YARD INTERCEPTION RETURN 75t yards, William Jackson III vs. Chord of Size Advances of Size And Size	Green Bay 17, Seattle 0 vs. Seattle, 11/14/21	SHUTOUT	Detroit 31, Green Bay 0 vs. Detroit, 12/30/1
4.0 sk, Kabeer Gbaja-Biamila @ Chicago, 01/02/05 FOUR-SACK GAME 4.0 sk, Chris Clemons @ Seattle, 09/24/ 3.0 sk, Rashan Gary @ Detroit, 11/23/23 THREE-SACK GAME 3.0 sk, Ezekiel Ansah @ Detroit, 12/31/ 2.0 sk/, Devontle Wyatt/Preston Smith @ TWO-SACK GAME 2.0 sk, Kenneth Murray Jr. @ Tennessee, 09/22/ 2.0 sk, Kenneth Murray Jr. @ Tennessee, 09/22/ 2.1 *Never Has Happened * TWO INTERCEPTIONS BY TEAMMATES Deltha O'Neal: (0. 21)/Odell Thurman: (0. 10) 2.2 fr, Morgan Burnett @ Detroit, 11/28/13 TWO OPPONENT FUMBLE RECOVERIES 2 fr, Eric Kendricks @ Minnesota, 12/23/ 2.7 *St yards, Darnell Savage vs. Minnesota, 01/01/23 70+ YARD INTERCEPTION RETURN 75t yards, William Jackson III vs. Cincinna 09/24/ 2. *Ints, Rudy Ford vs. Dallas, 11/13/22 TWO INTERCEPTIONS 2 ints, Robert Spillane @ Las Vegas, 10/09/ 3. *Ints, Tom Flynn vs. Detroit, 10/28/84 THREE INTERCEPTIONS 3 ints, Vencie Glenn @ Minnesota, 12/27/ 4. *Ints, Willie Buchanon @ San Diego, 09/24/78 FOUR INTERCEPTIONS 3 ints, Vencie Glenn @ Minnesota, 12/27/ 4. *Ints, Willie Buchanon @ San Diego, 09/24/78 FOUR INTERCEPTIONS 16 yards, Green Bay 20, Tampa Bay 3 @ Tampa Bay 24, Vards, Detroit 40, Green Bay 10 @ Detroit, LESS THAN 25 RUSHING YARDS 16 yards, Green Bay 20, Tampa Bay 3 @ Tampa Bay 11/28/13 27 yards, Green Bay 30, Tennessee 14 @ Tennessee, LESS THAN 100 RUSHING YARDS 86 yards, Minnesota 31, Green Bay 29, Minnesota, 09/29/ 39/22/24 30 yards, Green Bay 24, Carolina, LESS THAN 100 NET PASSING YARDS 84 yards, Green Bay 27, Chicago 10 vs. Chicago 90 vs. Chicago 12 yards, Green Bay 24, Lar Rams, 12/19/20 30 yards, Green Bay 16, Indianapolis 10 vs. LESS THAN 100 NET PASSING YARDS 117 yards, Green Bay 17, Chicago 9 vs. Chicago 112 yards, Green Bay 16, Indianapolis 10 vs.	* Never Has Happened *	SIX-SACK GAME	* Never Has Happened
3.0 sk, Rashan Gary @ Detroit, 11/23/23 THREE-SACK GAME 3.0 sk, Ezekiel Ansah @ Detroit, 12/31/ 2.0 sk/2.0 sk, Devonte Wyatt/Preston Smith @ TWO-SACK GAME 2.0 sk/2.0 sk, Kenneth Murray Jr. @ Tennessee, 09/22/ Tennessee, 09/22/24  * Never Has Happened * TWO INTERCEPTIONS BY TEAMMATES Deltha O'Neal: (0, 21)/Odell Thurman: (1, 10) Cinclinnati, 10/30/ 22 fr, Morgan Burnett @ Detroit, 11/28/13 TWO OPPONENT FUMBLE RECOVERIES 2 fr, Eric Kendricks @ Minnesota, 12/23/ 25 tyards, Darnell Savage vs. Minnesota, 01/01/23 70+ YARD INTERCEPTION RETURN 75 tyards, William Jackson III vs. Cincinna 08/24/ 2 ints, Rudy Ford vs. Dallas, 11/13/22 TWO INTERCEPTIONS 2 ints, Robert Spillane @ Las Vegas, 10/09/ 3 ints, Tom Flynn vs. Detroit, 10/28/84 THREE INTERCEPTIONS 3 ints, Vencie Glenn @ Minnesota, 12/27/ 4 ints, Willie Buchanon @ San Diego, 09/24/78 FOUR INTERCEPTIONS * Never Has Happened 24 yards, Detroit 40, Green Bay 10 @ Detroit, LESS THAN 25 RUSHING YARDS 16 yards, Green Bay 20, Tampa Bay 3 @ Tampa Bay 11/28/13 33 yards, Green Bay 30, Tennessee 14 @ Tennessee, 18 S THAN 50 RUSHING YARDS 48 yards, Green Bay 27, Chicago 10 vs. Chicago 29/22/24  * Never Has Happened * LESS THAN 100 RUSHING YARDS 48 yards, Green Bay 27, Chicago 10 vs. Chicago 29 vs. Chicago 112 yards, Green Bay 16, Indianapolis 10 vs.	5.0 sk, Vonnie Holliday vs. Buffalo, 12/22/02	FIVE-SACK GAME	5.0 sk, Antwan Odom vs. Cincinnati, 09/20/0
2.0 sk/2.0 sk, Devonte Wyatt/Preston Smith @ TWO-SACK GAME 2.0 sk, Kenneth Murray Jr. @ Tennessee, 09/22/24  * Never Has Happened * TWO INTERCEPTIONS BY TEAMMATES Deltha O'Neal: (0, 21)/Odell Thurman; (0, 10) Clincinnati, 10/30/ 2 fr, Morgan Burnett @ Detroit, 11/28/13 TWO OPPONENT FUMBLE RECOVERIES 2 fr, Eric Kendricks @ Minnesota, 12/23/ 75t yards, Darnell Savage vs. Minnesota, 01/01/23 70+ YARD INTERCEPTION RETURN 75t yards, William Jackson III vs. Cincinna 09/24/ 2 ints, Rudy Ford vs. Dallas, 11/13/22 TWO INTERCEPTIONS 2 ints, Robert Spillane @ Las Vegas, 10/09/ 3 ints, Tom Flynn vs. Detroit, 10/28/84 THREE INTERCEPTIONS 3 ints, Vencie Glenn @ Minnesota, 12/27/ 4 ints, Willie Buchanon @ San Diego, 09/24/78 FOUR INTERCEPTIONS * Never Has Happened* 24 yards, Detroit 40, Green Bay 10 @ Detroit, LESS THAN 25 RUSHING YARDS 16 yards, Green Bay 20, Tampa Bay 3 @ Tampa Ba 12/21/ 27 yards, Detroit 34, Green Bay 20 vs. Detroit, LESS THAN 50 RUSHING YARDS 86 yards, Minnesota 31, Green Bay 29, 99/22/24  * Never Has Happened * LESS THAN 50 NET PASSING YARDS 48 yards, Green Bay 27, Chicago 10 vs. Chicago 90 vs. Chicago 11/29/20	4.0 sk, Kabeer Gbaja-Biamila @ Chicago, 01/02/05	FOUR-SACK GAME	4.0 sk, Chris Clemons @ Seattle, 09/24/1
* Never Has Happened * TWO INTERCEPTIONS BY TEAMMATES Deltha O'Neal: (0, 21)/Odell Thurman; (0, 10) Cincinnati, 10/30/ 2fr, Morgan Burnett @ Detroit, 11/28/13 TWO OPPONENT FUMBLE RECOVERIES 2 fr, Eric Kendricks @ Minnesota, 12/23/ 75t yards, Darnell Savage vs. Minnesota, 01/01/23 70+ YARD INTERCEPTION RETURN 75t yards, William Jackson III vs. Cincinna 09/24/ 2 ints, Rudy Ford vs. Dallas, 11/13/22 TWO INTERCEPTIONS 2 ints, Robert Spillane @ Las Vegas, 10/09/ 3 ints, Tom Flynn vs. Detroit, 10/28/84 THREE INTERCEPTIONS 3 ints, Vencie Glenn @ Minnesota, 12/27/ 4 ints, Willie Buchanon @ San Diego, 09/24/78 FOUR INTERCEPTIONS * Never Has Happened 24 yards, Detroit 40, Green Bay 10 @ Detroit, LESS THAN 25 RUSHING YARDS 16 yards, Green Bay 20, Tampa Bay 3 @ Tampa Ba 12/21/ 27 yards, Detroit 34, Green Bay 20 vs. Detroit, LESS THAN 50 RUSHING YARDS 33 yards, Green Bay 30, Tennessee 14 @ Tennessee, 19/22/24 * Never Has Happened * LESS THAN 100 RUSHING YARDS 48 yards, Green Bay 27, Chicago 10 vs. Chicago 99 vs. Chicago 90 vs. Chicago 90 vs. Chicago 90 vs. Chicago 90	3.0 sk, Rashan Gary @ Detroit, 11/23/23	THREE-SACK GAME	3.0 sk, Ezekiel Ansah @ Detroit, 12/31/1
Cincinnati, 10/30/ 2 fr, Morgan Burnett @ Detroit, 11/28/13  TWO OPPONENT FUMBLE RECOVERIES  2 fr, Eric Kendricks @ Minnesota, 12/23/ 75t yards, Darnell Savage vs. Minnesota, 01/01/23  70+ YARD INTERCEPTION RETURN  75t yards, William Jackson III vs. Cincinna 09/24/ 2 ints, Rudy Ford vs. Dallas, 11/13/22  TWO INTERCEPTIONS  2 ints, Robert Spillane @ Las Vegas, 10/09/ 3 ints, Tom Flynn vs. Detroit, 10/28/84  THREE INTERCEPTIONS  3 ints, Vencie Glenn @ Minnesota, 12/27/ 4 ints, Willie Buchanon @ San Diego, 09/24/78  FOUR INTERCEPTIONS  * Never Has Happened 24 yards, Detroit 40, Green Bay 10 @ Detroit, 11/28/13  LESS THAN 25 RUSHING YARDS  16 yards, Green Bay 20, Tampa Bay 3 @ Tampa Bay 11/28/13  33 yards, Green Bay 30, Tennessee 14 @ Tennessee, 09/22/ 9/22/24  * Never Has Happened *  LESS THAN 100 RUSHING YARDS  84 yards, Green Bay 27, Chicago 10 vs. Chicago 99 vs. Chicago 10 vs. Chicago 11/29/20  LESS THAN 100 NET PASSING YARDS  84 yards, Green Bay 24, La Rams 12 vs. L Rams, 12/19/20  117 yards, Green Bay 16, Indianapolis 10 vs.  LESS THAN 100 NET PASSING YARDS  117 yards, Green Bay 17, Chicago 9 vs. Chicago 11/29/20  117 yards, Green Bay 16, Indianapolis 10 vs.  LESS THAN 100 NET PASSING YARDS  117 yards, Green Bay 17, Chicago 9 vs. Chicago 11/29/20	2.0 sk/2.0 sk, Devonte Wyatt/Preston Smith @ Tennessee, 09/22/24	TWO-SACK GAME	2.0 sk, Kenneth Murray Jr. @ Tennessee, 09/22/2
75t yards, Darnell Savage vs. Minnesota, 01/01/23 70+ YARD INTERCEPTION RETURN 75t yards, William Jackson III vs. Cincinna 08/124/ 2 ints, Rudy Ford vs. Dallas, 11/13/22 TWO INTERCEPTIONS 2 ints, Robert Spillane @ Las Vegas, 10/09/ 3 ints, Tom Flynn vs. Detroit, 10/28/84 THREE INTERCEPTIONS 3 ints, Vencie Glenn @ Minnesota, 12/27/ 4 ints, Willie Buchanon @ San Diego, 09/24/78 FOUR INTERCEPTIONS * Never Has Happened 24 yards, Detroit 40, Green Bay 10 @ Detroit, 1/22/15 16 yards, Green Bay 20, Tampa Bay 3 @ Tampa Ba 12/21/ 27 yards, Detroit 34, Green Bay 20 vs. Detroit, 1/22/15 18 yards, Green Bay 20 vs. Detroit, 19/28/23 18 yards, Green Bay 30, Tennessee 14 @ Tennessee, 18 yards, Green Bay 30, Tennessee 14 @ Tennessee, 19/22/24 19 Never Has Happened 18 yards, Green Bay 30, Tennessee 14 @ Tennessee, 19/22/24 10 yards, Green Bay 24, Carolina 16 vs. Carolina, 19/29/20 11 yards, Green Bay 24, Carolina 16 vs. Carolina, 11 yards, Green Bay 24, Carolina 16 vs. Carolina, 11 yards, Green Bay 17, Chicago 9 vs. Chicag 11 yards, Green Bay 17, Chicago 9 vs. Chicago 10 vs. 11 yards, Green Bay 17, Chicago 9 vs. Chicago 10 vs. 11 yards, Green Bay 17, Chicago 9 vs. Chicago 10 vs. 11 yards, Green Bay 17, Chicago 9 vs. Chicago 10 vs. 11 yards, Green Bay 17, Chicago 9 vs. Chicago 10 vs. 11 yards, Green Bay 17, Chicago 9 vs. Chicago 10 vs. 11 yards, Green Bay 17, Chicago 9 vs. Chicago 10 vs. 11 yards, Green Bay 17, Chicago 9 vs. Chicago 10 vs. 11 yards, Green Bay 17, Chicago 9 vs. Chicago 10 vs. 11 yards, Green Bay 17, Chicago 9 vs. Chicago 10 vs. 11 yards, Green Bay 17, Chicago 9 vs. Chicago 10 vs. 11 yards, Green Bay 17, Chicago 9 vs. Chicago 10 vs. 11 yards, Green Bay 17, Chicago 9 vs. Chicago 10 vs. 11 yards, Green Bay 17, Chicago 9 vs. Chicago 10 vs. 11 yards, Green Bay 17, Chicago 10 vs. 11 yards, Green Bay 17, Chicago 10 vs. 11 yards, Green Bay 17, Chicago 10 vs. 11 yards, Green Bay 18, Indianapolis 10 vs.	* Never Has Happened *	TWO INTERCEPTIONS BY TEAMMATES	Deltha O'Neal: (0, 21)/Odell Thurman: (0, 10) @ Cincinnati, 10/30/0
2 ints, Rudy Ford vs. Dallas, 11/13/22  TWO INTERCEPTIONS  2 ints, Robert Spillane @ Las Vegas, 10/09/ 3 ints, Tom Flynn vs. Detroit, 10/28/84  THREE INTERCEPTIONS  3 ints, Vencie Glenn @ Minnesota, 12/27/ 4 ints, Willie Buchanon @ San Diego, 09/24/78  FOUR INTERCEPTIONS  * Never Has Happened 24 yards, Detroit 40, Green Bay 10 @ Detroit, 1/28/13  16 yards, Green Bay 20, Tampa Bay 3 @ Tampa Ba 1/2/21/ 27 yards, Detroit 34, Green Bay 20 vs. Detroit, 1/28/13  18 yards, Green Bay 20 vs. Detroit, 1/28/13  19/28/23  33 yards, Green Bay 30, Tennessee 14 @ Tennessee, 1/28/21  18 yards, Green Bay 30, Tennessee 14 @ Tennessee, 1/28/21  18 yards, Green Bay 30, Tennessee 14 @ Tennessee, 1/28/21  18 yards, Green Bay 30, Tennessee 14 @ Tennessee, 1/28/21  18 yards, Green Bay 27, Chicago 10 vs. Chicago 30/22/  18 yards, Green Bay 24, Carolina 16 vs. Carolina, 1/29/20  LESS THAN 100 NET PASSING YARDS  84 yards, Green Bay 24, LA. Rams 12 vs. L Rams, 12/19/20  117 yards, Green Bay 17, Chicago 9 vs. Chicago 10 vs. Chicago 30/38  117 yards, Green Bay 24, La. Rams 12 vs. L Rams, 12/19/20	2 fr, Morgan Burnett @ Detroit, 11/28/13	TWO OPPONENT FUMBLE RECOVERIES	2 fr, Eric Kendricks @ Minnesota, 12/23/1
3 ints, Tom Flynn vs. Detroit, 10/28/84  THREE INTERCEPTIONS  3 ints, Vencie Glenn @ Minnesota, 12/27/ 4 ints, Willie Buchanon @ San Diego, 09/24/78  FOUR INTERCEPTIONS  * Never Has Happened 24 yards, Detroit 40, Green Bay 10 @ Detroit, 1/28/13  LESS THAN 25 RUSHING YARDS  16 yards, Green Bay 20, Tampa Bay 3 @ Tampa Bay 2 1/2/21/ 27 yards, Detroit 34, Green Bay 20 vs. Detroit, 1/28/13  33 yards, Green Bay 30, Tennessee 14 @ Tennessee, 1/28/13  34 yards, Green Bay 30, Tennessee 14 @ Tennessee, 1/28/13  48 yards, Minnesota 31, Green Bay 29, Minnesota 31, Green Bay 29, Minnesota 09/29/ 5 Never Has Happened  LESS THAN 50 NET PASSING YARDS  48 yards, Green Bay 27, Chicago 10 vs. Chicago 90 yards, Green Bay 24, Lar Rams 12 vs. L 12/19/20  LESS THAN 100 NET PASSING YARDS  84 yards, Green Bay 24, Lar Rams 12 vs. L 12/19/20  117 yards, Green Bay 16, Indianapolis 10 vs.  LESS THAN 101 NET PASSING YARDS  117 yards, Green Bay 17, Chicago 9 vs. Chicago 10 vs. Chica	75t yards, Darnell Savage vs. Minnesota, 01/01/23	70+ YARD INTERCEPTION RETURN	75t yards, William Jackson III vs. Cincinnat 09/24/1
I ints, Willie Buchanon @ San Diego, 09/24/78 FOUR INTERCEPTIONS * Never Has Happened 24 yards. Detroit 40, Green Bay 10 @ Detroit,  LESS THAN 25 RUSHING YARDS  16 yards, Green Bay 20, Tampa Bay 3 @ Tampa Bay 1/2/21/  27 yards, Detroit 34, Green Bay 20 vs. Detroit,  LESS THAN 50 RUSHING YARDS  33 yards, Green Bay 30, Tennessee 14 @ Tennessee,  LESS THAN 100 RUSHING YARDS  86 yards, Minnesota 31, Green Bay 29 y  Minnesota, 09/29/  18 yards, Green Bay 27, Chicago 10 vs. Chicag  09/38/  19 yards, Green Bay 24, Carolina 16 vs. Carolina,  LESS THAN 100 NET PASSING YARDS  84 yards, Green Bay 24, LA. Rams 12 vs. L  Rams, 12/19/20  117 yards, Green Bay 16, Indianapolis 10 vs.  LESS THAN 100 NET PASSING YARDS  117 yards, Green Bay 17, Chicago 9 vs. Chicago  117 yards, Green Bay 17, Chicago 9 vs. Chicago	2 ints, Rudy Ford vs. Dallas, 11/13/22	TWO INTERCEPTIONS	2 ints, Robert Spillane @ Las Vegas, 10/09/2
24 yards, Detroit 40, Green Bay 10 @ Detroit, 11/28/13 16 yards, Green Bay 20, Tampa Bay 3 @ Tampa Bay 12/21/ 27 yards, Detroit 34, Green Bay 20 vs. Detroit, 12/21/37 27 yards, Detroit 34, Green Bay 20 vs. Detroit, 12/21/37 28 yards, Green Bay 20 vs. Detroit, 12/28/13 38 yards, Green Bay 30, Tennessee 14 @ Tennessee, 12/28/13 39 yards, Green Bay 30, Tennessee 14 @ Tennessee, 12/28/28 12/28/28 12/28/28 12/28/28 12/28/28 12/28/28 12/28/28 13/28/28 14/28/28/28 15/28/28/28 15/28/28/28 16/28/28/28/28/28/28/28/28/28/28/28/28/28/	3 ints, Tom Flynn vs. Detroit, 10/28/84	THREE INTERCEPTIONS	3 ints, Vencie Glenn @ Minnesota, 12/27/9
27 yards, Detroit 34, Green Bay 20 vs. Detroit,       LESS THAN 50 RUSHING YARDS       33 yards, Green Bay 30, Tennessee 14 @ Tennessee, 29/22/2         33 yards, Green Bay 30, Tennessee 14 @ Tennessee.       LESS THAN 100 RUSHING YARDS       86 yards, Minnesota 31, Green Bay 29 Minnesota, 09/29/         Never Has Happened *       LESS THAN 50 NET PASSING YARDS       48 yards, Green Bay 27, Chicago 10 vs. Chicago 90 vs. Chicago 90 vs. Chicago 90 vs. Chicago 10 vs. Chicago 90 vs.	1 ints, Willie Buchanon @ San Diego, 09/24/78	FOUR INTERCEPTIONS	* Never Has Happened
19/28/23       LESS THAN 30 NOSHING TANDS       86 yards, Minnesota 31, Green Bay 29, 27, 27, 27, 27, 27, 27, 27, 27, 27, 27	24 yards, Detroit 40, Green Bay 10 @ Detroit, 11/28/13	LESS THAN 25 RUSHING YARDS	16 yards, Green Bay 20, Tampa Bay 3 @ Tampa Bay 12/21/1
* Never Has Happened * LESS THAN 50 NET PASSING YARDS 48 yards, Green Bay 27, Chicago 10 vs. Chi	27 yards, Detroit 34, Green Bay 20 vs. Detroit, 09/28/23	LESS THAN 50 RUSHING YARDS	33 yards, Green Bay 30, Tennessee 14 @ Tennessee 09/22/2
09/18/ 36 yards, Green Bay 24, Carolina 16 vs. Carolina, 12/19/20  LESS THAN 100 NET PASSING YARDS  84 yards, Green Bay 24, LA. Rams 12 vs. L Rams, 12/19/ 122 yards, Green Bay 16, Indianapolis 10 vs.  LESS THAN 100 NET PASSING YARDS  117 yards, Green Bay 17, Chicago 9 vs. Chicag	33 yards, Green Bay 30, Tennessee 14 @ Tennessee, 09/22/24	LESS THAN 100 RUSHING YARDS	86 yards, Minnesota 31, Green Bay 29 v Minnesota, 09/29/2
12/19/20 Rams, 12/19/ 122 yards, Green Bay 16, Indianapolis 10 vs. LECS THAN 150 NET PASSING VARDS 117 yards, Green Bay 17, Chicago 9 vs. Chicag	* Never Has Happened *	LESS THAN 50 NET PASSING YARDS	48 yards, Green Bay 27, Chicago 10 vs. Chicago 09/18/2
122 yards, Green Bay 16, Indianapolis 10 vs. LESS THAN 150 NET PASSING YARDS 117 yards, Green Bay 17, Chicago 9 vs. Chicac ndianapolis, 09/15/24	96 yards, Green Bay 24, Carolina 16 vs. Carolina, 12/19/20	LESS THAN 100 NET PASSING YARDS	84 yards, Green Bay 24, L.A. Rams 12 vs. L./ Rams, 12/19/2
	122 yards, Green Bay 16, Indianapolis 10 vs. Indianapolis, 09/15/24	LESS THAN 150 NET PASSING YARDS	117 yards, Green Bay 17, Chicago 9 vs. Chicago 01/07/2

	THE LAST TIME	
139 yards, Green Bay 23, Minnesota 10 @ Minnesota, 12/23/19	LESS THAN 150 YARDS NET OFFENSE	140 yards, Denver 29, Green Bay 10 @ Denver, 11/01/15
192 yards, Green Bay 17, Chicago 9 vs. Chicago, 01/07/24	LESS THAN 200 YARDS NET OFFENSE	198 yards, San Francisco 37, Green Bay 8 @ San Francisco, 11/24/19
237 yards, Green Bay 30, Tennessee 14 @ Tennessee, 09/22/24	LESS THAN 300 YARDS NET OFFENSE	270 yards, Minnesota 24, Green Bay 10 vs. Minnesota, 10/29/23
3 to, Minnesota 31, Green Bay 29 vs. Minnesota, 09/29/24	FORCED THREE-PLUS TURNOVERS	4 to, Minnesota 31, Green Bay 29 vs. Minnesota, 09/29/24
4 to, Minnesota 31, Green Bay 29 vs. Minnesota, 09/29/24	FORCED FOUR-PLUS TURNOVERS	4 to, Green Bay 41, Minnesota 17 vs. Minnesota, 01/01/23
5 to, Baltimore 23, Green Bay 0 vs. Baltimore, 11/19/17	FORCED FIVE-PLUS TURNOVERS	6 to, Green Bay 38, Seattle 10 vs. Seattle, 12/11/16
4 to, Minnesota 31, Green Bay 29 vs. Minnesota, 09/29/24	AT LEAST ONE TURNOVER	3 to, Minnesota 31, Green Bay 29 vs. Minnesota, 09/29/24
	SPECIAL TEAMS	
105 yards, Keisean Nixon: 1-G Joseph kicks 70 yards from MIN 35 to GB -5. 25-K.Nixon for 105 yards, TOUCHDOWN. vs. Minnesota, 01/01/23	KICKOFF RETURNED FOR A TOUCHDOWN	99 yards, Andre Roberts: 2-M.Crosby kicks 64 yards from GB 35 to NYJ 1. 19-A.Roberts for 99 yards, TOUCHDOWN. @ N.Y. Jets, 12/23/18
55 yards, Micah Hyde: (5:04) 6-S.Martin punts 45 yards to GB 45, Center-48-D.Muhlbach. 33-M.Hyde for 55 yards, TOUCHDOWN. vs. Detroit, 12/28/14	PUNT RETURNED FOR A TOUCHDOWN	76 yards, Rashid Shaheed: (10:47) 19-D.Whelan punts 40 yards to NO 24, Center-42-M.Orzech. 22-R.Shaheed for 76 yards, TOUCHDOWN. vs. New Orleans, 09/24/23
57 yards, Willie Buchanon (Chester Marcol, Kicker) @ New Orleans, 12/17/72	BLOCKED FIELD GOAL RETURNED FOR A TOUCHDOWN	61 yards, Shawn Springs: (8:10) R.Longwell 50 yard field goal is BLOCKED (L.King), Center-R.Davis, Holder-M.Hasselbeck, RECOVERED by SEA-S.Springs at SEA 39. S.Springs for 61 yards, TUUCHDOWN. Vs. Seattle, 11/01/99
Geronimo Allison: (7:33) 6-M.Wile punt is BLOCKED by 81- G.Allison, Center-47-K.McDermott, RECOVERED by 68-37- J.Jackson at MIN -1. TOUCHDOWN. vs. Minnesota, 09/16/18	BLOCKED PUNT RETURNED FOR A TOUCHDOWN	Micheal Clemons: (5:52) 16-P.0' Donnell punt is BLOCKED by 72-M.Clemons, Center-56-J.Coco, RECOVERED by NYJ-39-W.Parks at GB 20. 39-W.Parks for 20 yards, TOUCHDOWN. VS. N.Y. Jets, 10/16/22
53 yards, Anders Carlson: (7:56) 17-A.Carlson 53 yard field goal is GOOD, Center-42-M.Orzech, Holder-19-D.Whelan. @ Carolina, 12/24/23	MADE FIELD GOAL OF 50 YARDS OR LONGER	50 yards, Cairo Santos: (8:59) 8-C.Santos 50 yard field goal is GOOD, Center-48-P.Scales, Holder-16-T.Gill. vs. Chicago, 01/07/24
47 yards, Mason Crosby: (15:00) 2-M.Crosby 47 yard field goal is BLOCKED (95-0.Williams), Center-56-J.Coco, Holder-16-P.O'Donnell. vs. N.Y. Jets, 10/16/22	BLOCKED FIELD GOAL	44 yards, Greg Joseph: (9:50) 1-6.Joseph 44 yard field goal is BLOCKED (94-K.Brooks), Center-42-A.DePaola, Holder-14- R.Wright, RECOVERED by GB-34-J.Dwens at GB 21. 34-J.Dwens pushed ob at GB 44 for 23 yards (1-6.Joseph). VS. Minnesofta. 10/29/23
Pat O'Donnell: (11-59) 16-P.O'Donnell punt is BLOCKED by 44-J.Metellus, Center-56-J.Coco, recovered by GB-6-D.Leavitt at GB 4.6-D.Leavitt to GB 1 for -3 yards (91-P.Jones). VS. Minnesota, 01/01/23	BLOCKED PUNT	Matt Wile: (7:33) 6-M.Wile punt is BLOCKED by 81-G.Allison, Center-47-K.McDermott, RECOVERED by GB-37-J.Jackson at MIN -1. TOUCHDOWN. vs. Minnesota, 09/16/18
Green Bay 17, Chicago 9 vs. Chicago, 01/07/24	NO PUNTS	Green Bay 24, Washington 10 vs. Washington, 10/24/21
Anders Carlson: 17-A.Carlson extra point is No Good, Wide Left, Center-42-M.Orzech, Holder-19-D.Whelan. @ Minnesota, 12/31/23	MISSED POINT AFTER TOUCHDOWN ATTEMPT	Eddy Piñeiro/Eddy Piñeiro: 4-E-Pineiro extra point is No Good, Wide Left, Center-44-Juansen, Holder-10-J.Hekker.4- E-Pineiro extra point is No Good, Wide Left, Center-44-Juansen, Holder-10-J.Hekker. @ Carollina, 12/24/23
Dan Bailey [Tony Brown blocked]: 5-D.Bailey extra point is Blocked (28-T.Brown), Center-58-A.Cutting, Holder-2-B.Colquitt. vs. Minnesota, 09/15/19	POINT AFTER TOUCHDOWN ATTEMPT BLOCKED	Anders Carlson [Patrick Peterson blocked]: 17- A.Carlson extra point is Blocked (20-P.Peterson), Center-42- M.Orzech, Holder-19-D.Whelan. @ Pittsburgh, 11/12/23
Jermaine Whitehead: 2-M.Crosby kicks onside 14 yards from GB 35 to GB 49. RECOVERED by GB-35-J.Whitehead. @ Detroit, 12/31/17	SUCCESSFUL ONSIDE KICK	Khalil Herbert: 2-C.Santos kicks onside 19 yards from CHI 35 to GB 46. RECOVERED by CHI-24-K.Herbert. Vs. Chicago, 12/12/21
4 fg, Mason Crosby: (36, 46, 28, 26) @ Miami, 12/25/22	FOUR FIELD GOALS	4 fg, Wil Lutz: (32, 29, 35, 52) @ Denver, 10/22/23
5 fg, Mason Crosby: (37, 40, 31, 48, 36) vs. Minnesota, 09/16/18	FIVE FIELD GOALS	5 fg, Matt Prater: (26, 22, 41, 51, 54) vs. Detroit, 10/14/19
* Never Has Happened *	SIX FIELD GOALS	* Never Has Happened *
53 yards, Anders Carlson: (:22) 17-A.Carlson 32 yard field goal is GOOD, Center-42-M.Orzech, Holder-19-D.Whelan. @ Carolina, 12/24/23	50-59 YARD FIELD GOAL	50 yards, Cairo Santos: (13:07) 8-C.Santos 35 yard field goal is GOOD, Center-48-P.Scales, Holder-16-T.Gill. VS. Chicago, 01/07/24
* Never Has Happened *	60+ YARD FIELD GOAL	63 yards, David Akers: (:02) 2-D.Akers 63 yard field goal is GOOD, Center-86-B.Jennings, Holder-4-A.Lee. vs. San Francisco, 09/09/12
3 fg, Brayden Narveson: (21, 26, 47) @ Tennessee, 09/22/24	THREE FIELD GOALS	3 fg, Cairo Santos: (50, 39, 35) vs. Chicago, 01/07/24
65 yards, Trevor Davis @ Cleveland, 12/10/17	50-69 YARD PUNT RETURN	62t yards, Devin Hester @ Chicago, 09/27/10
75t yards, Micah Hyde vs. Philadelphia, 11/16/14	70-89 YARD PUNT RETURN	76t yards, Rashid Shaheed vs. New Orleans, 09/24/23
93t yards, Micah Hyde @ Minnesota, 10/27/13	90+ YARD PUNT RETURN	97t yards, Jakeem Grant Sr. vs. Chicago, 12/12/21
63 yds, Daniel Whelan @ Tennessee, 09/22/24	60-69 YARD PUNT	68 yds, Ryan Wright @ Minnesota, 12/31/23
74 yds, Daniel Whelan vs. Minnesota, 09/29/24	70+ YARD PUNT	73 yds, Jon Ryan @ Seattle, 09/24/12

10 punts, Jon Ryan vs. New England, 11/19/06

10 punts, Chris Kluwe vs. Minnesota, 12/21/06

	THE LAST TIME	
51 yards, Keisean Nixon vs. L.A. Rams, 11/05/23	50-69 YARD KICKOFF RETURN	68 yards, Trenton Cannon @ San Francisco, 09/26/21
70 yards, Jeff Janis @ Minnesota, 11/22/15	70-89 YARD KICKOFF RETURN	71 yards, Jamal Agnew @ Detroit, 12/13/20
105t yards, Keisean Nixon vs. Minnesota, 01/01/23	90+ YARD KICKOFF RETURN	99t yards, Andre Roberts @ N.Y. Jets, 12/23/18
	TEAM/MISCELLANEOUS	
465 yards, Green Bay 465, Minnesota 374 vs. Minnesota, 09/29/24	400+ TOTAL YARDS OF OFFENSE	410 yards, Green Bay 414, Philadelphia 410 @ Philadelphia, 09/06/24
522 yards, Green Bay 522, Minnesota 382 @ Minnesota, 09/13/20	500+ TOTAL YARDS OF OFFENSE	500 yards, Philadelphia 500, Green Bay 342 @ Philadelphia, 11/27/22
ST: (6:33) (Shotgun) K.Cousins pass short middle intended for Indocenson INTERCEPTED by D. Savage (R.Douglas) at 68 25. D. Savage for 75 yards, TOUCHDOWN.DEF: (15:00) A.Dillon lett tackle for 2 yards, TOUCHDOWN.DEF: (9:31) A.Rodgers scrambles right end for 2 yards, TOUCHDOWN.DEF: (2:48) (Shotgun) A.Rodgers pass deep right to R.Tonyan for 21 yards, TOUCHDOWN.DEF: 6.Joseph kinks 70 yards from MIN 35 to 68 -5. K.Nixon for 105 yards, TOUCHDOWN. Vs. Minnesota, 01/01/23	TOUCHDOWN ON OFFENSE, DEFENSE AND SPECIAL TEAMS	ST: (1144) (Shotgun) J.Freeman pass short left to K.Winslow for 7 yards, TOUCHDOWN.ST: (420) (Shotgun) J.Freeman pass short right to S.Stroughter for 7 yards, TOUCHDOWN.ST: (8:22) (Shotgun) J.Freeman pass short right to D.Ward for 6 yards, TOUCHDOWN.DF: (52) (Shotgun) A.Rodgers pass deep left intended for D.Driver INTERCEPTED by T.Jackson at 68 35. T.Jackson for 35 yards, TOUCHDOWN.DF: (1209) (Punt formation) J.Kapinos punt is BLOCKED by G. Hayes, Center-B. Goode, RECOVERED by TB-Raber at 68 31. Raber for 31 yards, TOUCHDOWN.DF: Tampa Bay, 11/08/09
Jordan Love: TWO-POINT CONVERSION ATTEMPT. 10-J.Love pass to 85-T.Kraft is complete. ATTEMPT SUCCEEDS. VS. Minnesota, 09/29/24	MADE TWO-POINT CONVERSION	Raheem Blackshear: TWO-POINT CONVERSION ATTEMPT. 3-R.Blackshear rushes left end. ATTEMPT SUCCEEDS. @ Carolina, 12/24/23
Josh Jacobs: 77-J.Morgan reported in as eligible. TWO-POINT CONVERSION ATTEMPT. 8-J.Jacobs rushes left tackle. ATTEMPT FAILS. @ Philadelphia, 09/06/24	FAILED TWO-POINT CONVERSION	Isiah Pacheco: TWO-POINT CONVERSION ATTEMPT. 10- I.Pacheco rushes left end. ATTEMPT FAILS. VS. Kansas City, 12/03/23
Green Bay 53, Philadelphia 20 vs. Philadelphia, 11/16/14	50+ POINTS	New Orleans 51, Green Bay 29 @ New Orleans, 11/24/08
Green Bay 41, Minnesota 17 vs. Minnesota, 01/01/23	40+ POINTS	Philadelphia 40, Green Bay 33 @ Philadelphia, 11/27/22
Green Bay 31, Dallas 28 VS. Dallas, 11/13/22	OVERTIME WIN	Indianapolis 34, Green Bay 31 @ Indianapolis, 11/22/20
Indianapolis 34, Green Bay 31 @ Indianapolis, 11/22/20	OVERTIME LOSS	Green Bay 31, Dallas 28 vs. Dallas, 11/13/22
Minnesota 29, Green Bay 29 vs. Minnesota, 09/16/18	OVERTIME TIE	Minnesota 29, Green Bay 29 vs. Minnesota, 09/16/18
Green Bay 20, Detroit 6 @ Detroit, 11/23/23	20 FIRST-QUARTER POINTS	Tennessee 21, Green Bay 0 @ Tennessee, 11/13/16
Green Bay 21, Chicago 0 vs. Chicago, 09/18/22	20 SECOND-QUARTER POINTS	Chicago 24, Green Bay 21 VS. Chicago, 12/12/21
Green Bay 20, Minnesota 0 @ Minnesota, 10/23/11	20 THIRD-QUARTER POINTS	Arizona 21, Green Bay 8 @ Arizona, 12/27/15
Green Bay 22, Minnesota 3 vs. Minnesota, 09/29/24	20 FOURTH-QUARTER POINTS	Minnesota 24, Green Bay 14 @ Minnesota, 09/13/20
Green Bay 17, Seattle 0 vs. Seattle, 11/14/21	SHUTOUT AT HOME	Detroit 31, Green Bay 0 vs. Detroit, 12/30/18
Green Bay 9, N.Y. Jets 0 @ N.Y. Jets, 10/31/10	SHUTOUT ON THE ROAD	* Never Has Happened *
Green Bay 31, Dallas 28 vs. Dallas, 11/13/22	OVERTIME WIN AT HOME	Miami 23, Green Bay 20 vs. Miami, 10/17/10
Green Bay 25, Cincinnati 22 @ Cincinnati, 10/10/21	OVERTIME WIN ON THE ROAD	Indianapolis 34, Green Bay 31 @ Indianapolis, 11/22/20
10 pen, Green Bay 30, Tennessee 14 @ Tennessee, 09/22/24	10 PENALTIES	11 pen, Green Bay 34, Dallas 24 @ Dallas, 10/06/19
0 pen, Detroit 37, Green Bay 30 @ Detroit, 01/09/22	NO PENALTIES	0 pen, Tampa Bay 38, Green Bay 10 @ Tampa Bay, 10/18/20
0 to, Green Bay 30, Tennessee 14 @ Tennessee, 09/22/24	NO TURNOVERS	0 to, Green Bay 17, Chicago 9 vs. Chicago, 01/07/24
3 td. Green Bay 30. Tennessee 14 (12-30) (Shotgun) M.Willis right end for 5 yards, TOUCHOWM: (-58) (Shotgun) W. Levis pass short right intended for D. Hopkins INTERCEPTED by J. Alexander at TEN 35. J. Alexander for 35 yards, TOUCHDOWN (8-33) (Shotgun) M.Willis pass short left to Em. Wilson for 30 yards, TOUCHDOWN. @ Tennessee, 09/22/24	THREE TOTAL TOUCHDOWNS	(12:00) S.Barkley left end for 5 yards, TOLCHDOWN. (11:27) S.Barkley right tackle for 5 yards, TOLCHDOWN. (11:27) S.Barkley right tackle for 1 yard. TOLCHDOWN. (1:35) (Shotgun) T.DeVito pass short right to I.Hodgins for 8 yards, TOUCHDOWN. @ N.Y. Glants, 12/11/23
4 td, Minnesota 31, Green Bay 29 (:20) (Shotgun) J.Love pass short right to J.Reed for 15 yards, TOUCHDOWN. (11:42) (Shotgun) J.Love pass short middle to D.Wicks for 6 yards, TOUCHDOWN. (10:22) (No Huddle, Shotgun) J.Love pass short left to T.Kraff tor 13 yards, TOUCHDOWN. (10:2) (No Huddle, Shotgun) J.Love pass deep middle to D.Wicks for 17 yards, TOUCHDOWN. vs. Minnesota, 09/29/24	FOUR TOTAL TOUCHDOWNS	4 td, Minnesota 31, Green Bay 29 (11:59) (Shotgun) S. Darnold pass deep right to J.Addison for 29 yards, TUOCHDOWN, Penalty on GB-K.Enapbare, Defensive Offside, declined, (1:41) S.Darnold pass short left to J.Oliver for 2 yards, TUOCHDOWN, (11:54) J.Addison right end for 7 yards, TUOCHDOWN, (5:32) (Shotgun) S.Darnold pass short right to J.Jefferson for 14 yards, TUOCHDOWN, Minnesota, 09/23/24
40:11 TOP, Green Bay 16, Indianapolis 10 vs. Indianapolis, 09/15/24	OVER 40:00 TIME OF POSSESSION (NON-OT)	40:26 TOP, Detroit 40, Green Bay 10 @ Detroit, 11/28/13
vs. Indianapolis, 09/15/24	NO SACKS/NO INTERCEPTIONS ALLOWED	@ N.Y. Giants, 12/11/23
(7, 7, 14, 7 Points), Green Bay 35, Detroit 17 vs. Detroit, 09/20/21	SCORE TOUCHDOWN IN EACH QUARTER	(7, 7, 6, 7 Points), Tennessee 27, Green Bay 17 vs. Tennessee, 11/17/22

64

#### THE LAST TIME

Green Bay 33, Minnesota 10 @ Minnesota, 12/31/23

WON GAME BY 20+ POINTS

65

New Orleans 38, Green Bay 3 @ New Orleans, 09/12/21

## TRANSACTIONS BY DATE

		. PLAYER	TRANSACTION
9/28	CB	Kamal Hadden	Elevated from the practice squad to the active roster for gameday
9/28	CB	Robert Rochell	Elevated from the practice squad to the
9/26	TE	Messiah Swinson	active roster for gameday Signed to practice squad
9/24	TE	Johnny Lumpkin	Released from practice squad
9/21	QB	Sean Clifford	Elevated from the practice squad to the active roster for gameday
9/21	СВ	Robert Rochell	Elevated from the practice squad to the
9/18	WR	Cornelius Johnson	active roster for gameday Signed to practice squad
9/17	RB	Chris Brooks	Signed to practice squad
9/17	RB	MarShawn Lloyd	Placed on injured reserve
9/14	QB	Sean Clifford	Elevated from the practice squad to the active roster for gameday
9/10	TE	Johnny Lumpkin	Signed to practice squad
9/10 9/10	RB	TJ Luther La'Mical Perine	Signed to practice squad  Released from practice squad
9/10	WR	Jalen Wayne	Released from practice squad
9/6	RB	Ellis Merriweather	Elevated from the practice squad to the active roster for gameday
9/3	RB	Chris Brooks	Signed to practice squad
9/3	TE	Messiah Swinson	Contract terminated by player
8/30 8/30	FB CB	Andrew Beck Kamal Hadden	Signed to practice squad Signed to practice squad
8/30	RB	Nate McCrary	Placed on practice squad/injured reserve
8/30	RB	La'Mical Perine	Signed to practice squad
8/29 8/29	S K	Omar Brown Brayden Narveson	Signed to practice squad Claimed off waivers from the Tennessee
			Titans
8/29 8/28	LB WR	Chris Russell Jalen Wayne	Signed to practice squad Signed to practice squad
8/28	DL	Deslin Alexandre	Signed to practice squad
8/28	QB	Sean Clifford	Signed to practice squad
8/28 8/28	DL K	James Ester Alex Hale	Signed to practice squad Signed to practice squad
8/28	WR	Julian Hicks	Signed to practice squad
8/28 8/28	G/T K	Donovan Jennings	Signed to practice squad Released
8/28	CB	Greg Joseph Kalen King	Signed to practice squad
8/28	RB	Nate McCrary	Signed to practice squad
8/28 8/28	RB CB	Ellis Merriweather Robert Rochell	Signed to practice squad Signed to practice squad
8/28	G/C	Lecitus Smith	Signed to practice squad
8/28	TE	Messiah Swinson	Signed to practice squad
8/27 8/27	DL	Deslin Alexandre Brevin Allen	Released Released
8/27	DL	Keshawn Banks	Released
8/27 8/27	OB.	Anders Carlson Sean Clifford	Released Released
8/27	CB	LJ Davis	Waived/injured
8/27	TE	Tyler Davis	Placed on injured reserve
8/27 8/27	RB WR	AJ Dillon Grant DuBose	Placed on injured reserve Released
8/27	DL	James Ester	Released
8/27	DL	Jonathan Ford	Placed on injured reserve/designated for
8/27	LB	Ralen Goforth	return Waived/injured
8/27	CB	Gemon Green	Released
8/27 8/27	WR	Alex Hale Julian Hicks	Released Released
8/27	G/T	Donovan Jennings	Released
8/27	S	Anthony Johnson Jr.	
8/27 8/27	CB	Kalen King	Released Released
8/27	RB	Nate McCrary	Released
8/27	RB	Ellis Merriweather	Released
8/27 8/27	DL G/T	Zach Morton Royce Newman	Released Released
8/27	TE	Henry Pearson	Released
8/27	QB	Michael Pratt	Released
8/27 8/27	LB	Robert Rochell Chris Russell	Released Released
8/27	S	Benny Sapp III	Released
8/27 8/27	DL G/C	Keonte Schad Lecitus Smith	Released Released
8/27	WR	Dimitri Stanley	Released
8/27	TE	Messiah Swinson	Released
8/27 8/27	T WR	Luke Tenuta Samori Toure	Released Released
8/27	DL	Spencer Waege	Released
8/27 8/27		Jalen Wayne	Released
017/	LB	Kristian Welch	Released
8/27	TE	Joel Wilson	Released

	5 A		
8/22	DL	Keonte Schad	Signed
8/21	DL	Kenneth Odumegwu	
8/20	RB FB	Jarveon Howard Henry Pearson	Waived/injured Signed
8/14	LS	Peter Bowden	Released
8/14	S	Tyler Coyle	Released
8/14	RB	Nate McCrary	Signed
8/14	LB	Chris Russell	Signed
8/7 8/7	DL CB	Don Callis	Signed Waived/injured
8/7	DL	Zach Morton	Signed
8/7	WR	Rory Starkey	Waived/injured
8/5	QB	Jacob Eason	Released
7/30	LS	Peter Bowden	Signed
7/30	CB CB	Don Callis	Signed
7/30 7/30	CB	LJ Davis Zyon Gilbert	Signed Released
7/30	FB	Henry Pearson	Released
7/30	K	James Turner	Released
7/27	QB	Jordan Love	Signed contract extension
7/23	LS	Peter Bowden	Released
7/23 7/21	QB DL	Jacob Eason Kenny Clark	Signed Signed contract extension
7/19	WR	Alex McGough	Waived/injured
7/19	WR	Rory Starkey	Signed
7/19	WR	Jalen Wayne	Signed
6/24	K	James Turner	Claimed off waivers from the Detroit Lions
6/19 6/13	K T/G	Jack Podlesny Jordan Morgan	Released
6/3	S	Javon Bullard	Signed Signed
5/23	LB	Edgerrin Cooper	Signed
5/14	0L	Travis Glover	Signed
5/14	LB	Ty'Ron Hopper	Signed
5/14	RB	MarShawn Lloyd	Signed
5/14	OL S	Jacob Monk Kitan Oladapo	Signed Signed
5/14	S	Evan Williams	Signed
5/13	DL	Spencer Waege	Claimed off waivers from the San Francisco
F (0			49ers
5/6 5/6	WR CB	Julian Hicks Anthony Johnson	Signed Released
5/6	DL	Deandre Johnson	Released
5/6	WR	Thyrick Pitts	Waived/injured
5/6	0L	Lecitus Smith	Signed
5/6	WR	Dimitri Stanley	Signed
5/3	LS	Peter Bowden	Signed
5/3 5/3	DL LB	James Ester Ralen Goforth	Signed Signed
5/3	RB	Jarveon Howard	Signed Signed
5/3	0L	Donovan Jennings	Signed
5/3	CB	Kalen King	Signed
5/3	QB	Michael Pratt	Signed
5/3 4/18	TE T	Messiah Swinson Andre Dillard	Signed Signed
4/10	CB	Gemon Green	Signed
3/28	K	Greg Joseph	Signed
3/23	LB	Eric Wilson	Re-signed
3/19	CB	Robert Rochell	Re-signed
3/15	RB CB	AJ Dillon Kejsean Nivon	Re-signed
3/15	RB	Josh Jacobs	Re-signed Signed
3/14	S	Xavier McKinney	Signed
3/14	LB	Kristian Welch	Re-signed
3/13	LB	De'Vondre Campbell	
3/12	CB	Corey Ballentine	Re-signed
3/12	TE T	Tyler Davis David Bakhtiari	Re-signed Released
3/11	RB	Aaron Jones	Released
1/24	K	Jack Podlesny	Signed
1/22	LB	Keshawn Banks	Signed
1/22	S	Tyler Coyle	Signed
1/22	WR DL	Grant DuBose	Signed
1/22	CB	Jonathan Ford Zyon Gilbert	Signed Signed
1/22	CB	Anthony Johnson	Signed
1/22	QB	Alex McGough	Signed
1/22	RB	Ellis Merriweather	Signed
1/22	LB	Arron Mosby	Signed
1/22	LB FB	Kenneth Odumegwu Henry Pearson	Signed Signed
1/22	WR	Thyrick Pitts	Signed
1/22	T	Kadeem Telfort	Signed
1/22	TE	Joel Wilson	Signed

#### TRANSACTIONS BY PLAYER

Alexandre, Deslin - DL 8/27/24 Released

8/28/24 Signed to practice squad

Allen, Brevin - DL 8/7/24 Signed 8/27/24 Released

Bakhtiari, David - T 3/11/24 Released

Ballentine, Corey - CB 3/12/24 Re-signed

Banks, Keshawn - DL 1/22/24 Signed 8/27/24 Released

Beck, Andrew - FB 8/30/24 Signed to practice squad

Bowden, Peter - LS 5/3/24 Signed 7/23/24 Released 7/30/24 Signed 8/14/24 Released

Brooks, Chris - RB

9/3/24 Signed to practice squad 9/17/24 Signed to active roster from practice squad

Brown, Omar - S 8/29/24 Signed to practice squad

Bullard, Javon - S 6/3/24 Signed

Callis, Don - CB 7/30/24 Signed 8/7/24 Waived/injured

Campbell, De'Vondre - LB 3/13/24 Released

Carlson, Anders - K 8/27/24 Released

8/27/24 Released

Clark, Kenny - DL 7/21/24 Signed contract extension

sion

Clifford, Sean - QB

8/28/24 Signed to practice squad 9/14/24 Elevated from the practice squad to the active roster for gameday 9/21/24 Elevated from the prac-

tice squad to the active roster for gameday

Cooper, Edgerrin - LB

5/23/24 Signed

Coyle, Tyler - S

1/22/24 Signed 8/14/24 Released

**Davis, LJ - CB** 7/30/24 Signed 8/27/24 Waived/injured

Davis, Tyler - TE 3/12/24 Re-signed 8/27/24 Placed on injured reserve Dillard, Andre - T 4/18/24 Signed

Dillon, AJ - RB 3/15/24 Re-signed 8/27/24 Placed on injured reserve

**DuBose, Grant - WR** 1/22/24 Signed 8/27/24 Released

Ester, James - DL 5/3/24 Signed 8/27/24 Released 8/28/24 Signed to practice squad

Eason, Jacob - QB 7/23/24 Signed 8/5/24 Released

Ford, Jonathan - DL 1/22/24 Signed 8/27/24 Placed on injured reserve/designated for

Gilbert, Zyon - CB 1/22/24 Signed 7/30/24 Released

Glover, Travis - T 5/14/24 Signed

Goforth, Ralen - LB 5/3/24 Signed 8/27/24 Waived/injured

**Green, Gemon - CB** 4/10/24 Signed 8/27/24 Released

Hadden, Kamal - CB 8/30/24 Signed to practice squad 9/28/24 Elevated from the practice squad to the active roster for gameday

roster for gameday **Hale, Alex - K**8/7/24 Signed

8/27/24 Released 8/28/24 Signed to practice squad Hicks, Julian - WR

5/6/24 Signed 8/27/24 Released 8/28/24 Signed to practice squad

Hopper, Ty'Ron - LB 5/14/24 Signed

Howard, Jarveon - RB 5/3/24 Signed 8/20/24 Waived/injured

Jacobs, Josh - RB 3/14/24 Signed

Jennings, Donovan - G/T 5/3/24 Signed 8/27/24 Released 8/28/24 Signed to practice squad

Johnson, Anthony - CB 1/22/24 Signed 5/6/24 Released Johnson, Cornelius - WR 9/18/24 Signed to practice squad

Johnson Jr., Anthony - S 8/27/24 Released

Johnson, Deandre - DL 5/6/24 Released

Jones, Aaron - RB 3/11/24 Released

Jones, Caleb - T 8/27/24 Released

Jones, Trente - OL 5/3/24 Signed 5/13/24 Placed on reserve/ retired list

Joseph, Greg - K 3/28/24 Signed 8/28/24 Released

King, Kalen - CB 5/3/24 Signed 8/27/24 Released 8/28/24 Signed to practice squad

Lloyd, MarShawn - RB 5/14/24 Signed 9/17/24 Placed on injured reserve

Love, Jordan - QB 7/27/24 Signed contract extension

Lumpkin, Johmmy - TE 9/10/24 Signed to practice squad 9/24/24 Released from practice

Luther, TJ - WR 9/10/24 Signed to practice squad

Mathews, Rodney - DL 5/3/24 Signed 5/9/24 Released

McCrary, Nate - RB 8/14/24 Signed 8/27/24 Released 8/28/24 Signed to practice squad 8/30/24 Placed on practice squad/injured reserve

McGough, Alex - WR 1/22/24 Signed 7/19/24 Waived/injured

McKinney, Xavier - S 3/14/24 Signed

Merriweather, Ellis - RB 1/22/24 Signed 8/27/24 Released

8/28/24 Signed to practice squad 9/6/24 Elevated from the practice squad to the active roster for gameday

Monk, Jacob - C/G 5/14/24 Signed

Morgan, Jordan - T/G 6/13/24 Signed Mosby, Arron - DL 1/22/24 Signed

Morton, Zach - DL 8/7/24 Signed 8/27/24 Released

Narveson, Brayden - K 8/29/24 Claimed off waivers from Tennessee Titans

Newman, Royce - G/T 8/27/24 Released

Nixon, Keisean - CB 3/15/24 Re-signed

Odumegwu, Kenneth - DL 1/22/24 Signed 8/21/24 Released

Oladapo, Kitan - S 5/14/24 Signed

**Pearson, Henry - TE** 1/22/24 Signed 7/30/24 Released 8/20/24 Signed 8/27/24 Released

Perine, La'Mical - RB

8/30/24 Signed to practice squad 9/10/24 Released from practice squad

Pitts, Thyrick - WR 1/22/24 Signed 5/6/24 Waived/injured

Podlesny, Jack - K 1/24/24 Signed 6/19/24 Released

Pratt, Michael - QB 5/3/24 Signed 8/27/24 Released

Rochell, Robert - CB
3/19/24 Re-signed
8/27/24 Released
8/28/24 Signed to practice squad
9/21/24 Elevated from the practice squad to the active roster for gameday
9/28/24 Elevated from the practice squad to the active roster for gameday

8/14/24 Signed 8/27/24 Released 8/29/24 Signed to practice squad

Sapp III, Benny - S 8/27/24 Released

Russell, Chris - LB

Schad, Keonte - DL 8/22/24 Signed 8/27/24 Released

Smith, Lecitus - G/C 5/6/24 Signed 8/27/24 Released 8/28/24 Signed to practice squad Stanley, Dimitri - WR 5/6/24 Signed 8/27/24 Released

Starkey, Rory - WR 7/19/24 Signed 8/7/24 Waived/injured

Swinson, Messiah - TE
5/3/24 Signed
8/27/24 Released
8/28/24 Signed to practice squad
9/3/24 Contract terminated by
player
9/26/24 Signed to practice squad

Telfort, Kadeem - T 1/22/24 Signed

Tenuta, Luke - T 8/27/24 Released

Toure, Samori - WR 8/27/24 Released

Turner, James - K 6/24/24 Claimed off waivers from Detroit Lions 7/30/24 Released

Waege, Spencer - DL 5/13/24 Claimed off waivers from San Francisco 49ers 8/27/24 Released

Wayne, Jalen - WR
7/19/24 Signed
8/27/24 Released
8/28/24 Signed to practice squad
9/10/24 Released from practice
squad

Welch, Kristian - LB 3/14/24 Re-signed 8/27/24 Released

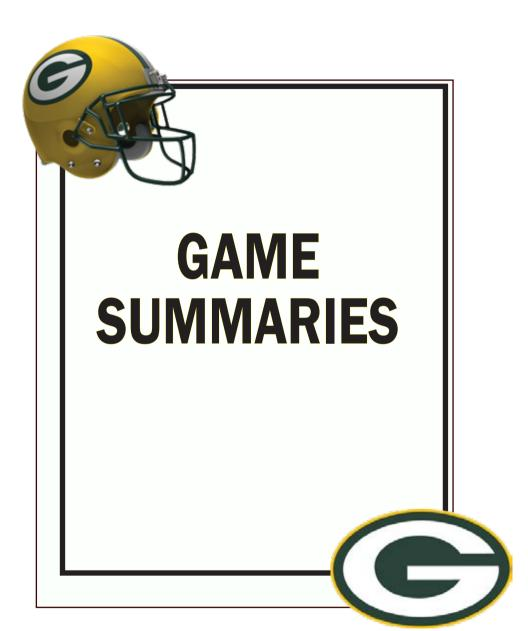
Williams, Evan - S 5/14/24 Signed

Willis, Malik - QB 8/27/24 Acquired via trade from Tennessee Titans

Wilson, Eric - LB 3/23/24 Re-signed

Wilson, Joel - TE 1/22/24 Signed 8/27/24 Released

Young, Christian - LB 8/27/24 Released





#### 2023 WEEK 9

Green Bay Packers 20, Los Angeles Rams 3 77,409 🐑 Lambeau Field 🏵 Nov 5, 2023



Los Angeles Rams 0 Green Bay Packers 0

Green Bay Packers .		0 7 3 10 — 20
Los Angeles Ran		Green Bay Packers Starters
OFFENSE WR 17 P. Nacua	DE 92 J. Williams	OFFENSE         DEFENSE           WR 9 C. Watson         DE 97 K. Clark
TE 89 T. Higbee	NT 91 K. Turner	WR 11 J. Reed NT 93 T. Slaton
LT 77 A. Jackson	DT 99 A. Donald	LT 73 Y. Nijman OLB 91 P. Smith
LG 73 S. Avila C 65 C. Shelton	OLB 0 B. Young OLB 97 M. Hoecht	LG 74 E. Jenkins ILB 59 D. Campbell C 71 J. Myers ILB 58 I. McDuffie
RG 69 K. Dotson	ILB 51 T. Reeder	RG 76 J. Runyan OLB 52 R. Gary
RT 70 J. Noteboom	CB 14 C. Durant	RT 50 Z. Tom CB 23 J. Alexander
VR 10 C. Kupp	CB 4 A. Witherspoon	TE 88 L. Musgrave CB 24 C. Valentine
WR 5 T. Atwell	S 37 Q. Lake	WR 87 R. Doubs CB 25 K. Nixon
QB 11 B. Rypien	S 2 R. Yeast	QB 10 J. Love S 34 J. Owens
RB 27 D. Henderson Jr.	S 4 J. Fuller	RB 33 A. Jones S 36 A. Johnson Jr.
	SCORING	DRIVES
EAM QTR TIN	IE SCORING PLAY	LAR (
Packers 2 14: Rams 2 01:4		
tams 2 01.4		
ackers 4 09:0		3
ackers 4 03:4		
LOS A	NGELES RAMS	GREEN BAY PACKERS
PASSING	ATT CP YDS SK/YD TD LG INT RTG	PASSING ATT CP YDS SK/YD TD LG INT R
Brett Rypien	28 13 130 1/11 0 34 1 45.2	Jordan Love 26 20 228 4/21 1 37 0 11
TOTAL	28 13 130 1/11 0 34 1 45.2	TOTAL 26 20 228 4/21 1 37 0 115
RUSHING	ATT YDS AVG LG TD 12 32 2.7 7 0	RUSHING ATT YDS AVG LG
Royce Freeman Darrell Henderson Jr.	12 32 2.7 7 0 10 19 1.9 6 0	Aaron Jones 20 73 3.7 9 Emanuel Wilson 4 43 10.8 31
Brett Rypien	3 19 6.3 8 0	AJ Dillon 9 40 4.4 12
Ben Skowronek	1 -2 -2.0 -2 0	Jayden Reed 1 21 21.0 21
OTAL	26 68 2.6 8 0	Jordan Love 4 7 1.8 8
		TOTAL 38 184 4.8 31
ECEIVING	NO YDS AVG LG TD	RECEIVING NO YDS AVG LG
utu Atwell	4 13 3.3 5 0	Dontayvion Wicks 4 49 12.3 18
Puka Nacua	3 32 10.7 18 0	Aaron Jones 4 26 6.5 13
Cooper Kupp	2 48 24.0 34 0 2 16 8.0 8 0	Luke Musgrave 3 51 17.0 25 Romeo Doubs 3 36 12.0 17
Darrell Henderson Jr. Demarcus Robinson	2 16 8.0 8 0 1 15 15.0 15 0	Romeo Doubs 3 36 12.0 17 Jayden Reed 3 19 6.3 11
Austin Trammell	1 6 6.0 6 0	Christian Watson 1 37 37.0 37
TOTAL	13 130 10.0 34 0	Josiah Deguara 1 7 7.0 7
		AJ Dillon 1 3 3.0 3
		TOTAL 20 228 11.4 37
OP DEFENSE	TOT SOLO AST SCK YDS INT	TOP DEFENSE TOT SOLO AST SCK YDS
Byron Young Kobie Turner	10 8 2 2.0 10.0 0 10 7 3 1.0 7.0 0	Jonathan Owens 8 4 4 1.0 11.0 Jaire Alexander 7 6 1 0.0 0.0
Russ Yeast	7 4 3 0.0 0.0 0	Isaiah McDuffie 7 6 1 0.0 0.0
IELD GOALS ucas Havrisik	FGM/FGA PERCENT RESULTS 1-2 50.0 52G, 49WR	FIELD GOALS FGM/FGA PERCENT RESULT Anders Carlson 2-3 66.7 48WL, 2
TOTAL	1-2 50.0	TOTAL 2-3 66.0
	Toom Statistics	Rams Packers
	Team Statistics First Downs	Rams Packers
	3rd-Down Eff. (Made/Att/Pct)	5/14/36% 7/14/50%
	4th-Down Eff. (Made/Att/Pct)	0/2/0% 1/1/100%
	Total Net Yards	187 391
	Total Plays	55 68
	Yards Per Play	3.4 5.8
	Rushes/Net Yards	26/68 38/184 119 207
	Net Passing	119 207 28/13 26/20
	Pass Attempts/Completions Had Intercepted	28/13 26/20 1 0
	Sacked/Yards Lost	1/11 4/21
	Punts/Average	5/44.8 4/43.5
	Penalties/Yards	5/36 8/57
	Fumbles/Lost	2/1 3/2
	Possession Time	24:44 35:16

#### **GAME SUMMARIES**



# WEEK 1 Philadelphia Eagles 34, Green Bay Packers 29 47,236 Corinthians Arena Sep 6, 2024



Green Bay Packers 6 13 7 3 — 29
Philadelohia Egoles 0 17 14 3 — 34

Ph	ila	delphia Ea	agles S	taı	rters	G	reen	Bay Pack	ers S	tar	ters	<b>;</b>
OFFEN	SE		DEFENS	SE		OFFE	NSE		DE	FENSE		
WR	11	A. Brown	DE	0	B. Huff	WR	87	R. Doubs	DE		91 P.	. Smith
TE	81	G. Calcaterra	DT	98	J. Carter	LT	63	R. Walker	DT		93 T.	Slaton
TE	88	D. Goedert	DT	90	J. Davis	LG	74	E. Jenkins	DT		97 K.	Clark
LT	68	J. Mailata	DT	93	M. Williams	C	71	J. Myers	DE		52 R.	. Gary
LG	69	L. Dickerson	LB	53	Z. Baun	RG	75	S. Rhyan	LE	1 7	7 Q.	. Walker
C	51	C. Jurgens	LB	17	N. Dean	RT	50	Z. Tom	LE	4	45 E.	Wilson
RG	77	M. Becton	OLB	19	J. Sweat	TE	88	L. Musgrave	LE		58 I.	McDuffie
RT	65	L. Johnson	CB	27	Q. Mitchell	TE	85	T. Kraft	CE	3 2	21 E.	Stokes
WR	6	D. Smith	CB	2	D. Slay	WR	9	C. Watson	CE	1 2	23 J.	Alexander
QB	1	J. Hurts	S	8	C. Gardner-Johnson	QB	10	J. Love	S	2	20 J.	Bullard
RB	26	S. Barkley	S	32	R. Blankenship	RB	8	J. Jacobs	S	2	29 X.	McKinney

OFFICIALS: Referee: Ronald Torbert (62), Umpire: Barry Anderson (20), Down Judge: Frank LeBlanc (44), Line Judge: Brian Bolimger (40), Field Judge: Ryan Dickson (25), Side Judge: Keith Washington (7), Back Judge: Tony Josseyn (67), Replay Official: Mike Chase, Replay Assistant: Jamie Alfleri-Tuss

			SCORING DRIVES	3		
TEAM	QTR	TIME	SCORING PLAY		GB	PHI
Packers	1	08:26	B.Narveson 31 yd. Field Goal (5-6, 2:20)		3	0
Packers	1	03:01	B.Narveson 23 yd. Field Goal (8-8, 4:05)		6	0
Eagles	2	12:38	S.Barkley 18 yd. pass from J.Hurts (J.Elliott kick) (11-70, 5:23)		6	7
Packers	2	10:16	J.Reed 33 yd. run (run failed) (5-70, 2:22)		12	7
Eagles	2	05:34	S.Barkley 11 yd. run (J.Elliott kick) (9-70, 4:42)		12	14
Packers	2	05:11	J.Reed 70 yd. pass from J.Love (B.Narveson kick) (3-70, 0:23)		18	14
Eagles	2	00:00	J.Elliott 38 yd. Field Goal (15-57, 5:11)		19	17
Eagles	3	14:09	A.Brown 67 vd. pass from J.Hurts (J.Elliott kick) (2-70, 0:51)		19	24
Packers	3	11:55	C.Watson 2 yd. pass from J.Love (B.Narveson kick) (6-70, 2:14)		26	24
Eagles	3	04:26	S.Barkley 2 yd. run (J.Elliott kick) (4-24, 1:42)		26	31
Packers	4	07:52	B.Narveson 26 yd. Field Goal (10-79, 5:01)		29	31
Eagles	4	00:27	J.Elliott 21 yd. Field Goal (16-67, 7:25)		29	34
	GRI	EEN E	BAY PACKERS	PHILADELPHIA EAGLES		

-		•		,							
GREEN	BAY P	ACKER	RS			PHILAI	<u>DELPHIA</u>	EAG	GLES		
PASSING	ATT CP	YDS SK/YD	TD LG	INT	RTG	PASSING	ATT CP	YDS S	K/YD TD I	LG INT	RTG
Jordan Love	34 17	260 1/5	2 70t	- 1	83.0	Jalen Hurts	34 20	278	2/12 2 6	67t 2	80.3
Malik Willis	1 0	0 1/4	0 0	0	39.6	TOTAL	34 20	278	2/12 2 6	7t 2	80.3
TOTAL	35 17	260 2/9	2 70t	1	80.7						
RUSHING	ATT	YDS	AVG	LG	TD	RUSHING	ATT	YDS	AVG	LG	TD
Josh Jacobs	16	84	5.3	32	0	Saquon Barkley	24	109	4.5	34	2
Emanuel Wilson	4	46	11.5	18	0	Jalen Hurts	13	33	2.5	8	0
Jayden Reed	1	33	33.0	33t	1	Kenneth Gainwell	1	2	2.0	2	0
TOTAL	21	163	7.8	33t	1	TOTAL	38	144	3.8	34	2
RECEIVING	NO	YDS	AVG	LG	TD	RECEIVING	NO	YDS	AVG	LG	TD
Jayden Reed	4	138	34.5	70t	1	DeVonta Smith	7	84	12.0	25	0
Romeo Doubs	4	50	12.5	19	0	A.J. Brown	5	119	23.8	67t	1
Christian Watson	3	13	4.3	6	1	Dallas Goedert	4	31	7.8	21	0
Tucker Kraft	2		18.5	29	0	Saquon Barkley	2	23	11.5	18t	1
Josh Jacobs	2	20	10.0	11	0	Grant Calcaterra	1	11	11.0	11	0
Emanuel Wilson	2	2	1.0	2	0	Kenneth Gainwell	1	10	10.0	10	0
TOTAL	17	260	15.3 7	70t	2	TOTAL	20	278	13.9	67t	2
TOP DEFENSE	TOT S	SOLO AST	SCK	YDS	INT	TOP DEFENSE	TOT	SOLO	AST SCK	YDS	INT
Javon Bullard	11	7 4	0.0	0.0	0	Zack Baun	15	11	4 2.0		0
Quay Walker	11	7 4	0.0	0.0	0	Reed Blankenship	8	4	4 0.0		1
Keisean Nixon	7	6 1	1.0	6.0	0	Quinyon Mitchell	5	4	1 0.0	0.0	0
FIELD GOALS	FGM/FGA F	PERCENT		RES	ULTS	FIELD GOALS	FGM	/FGA	PERCENT		ULTS
Brayden Narveson	3-4		31G, 23G,	43RU	I, 26G	Jake Elliott		2-2	100.0	38G	G, 21G
TOTAL	3-4	75.0				TOTAL		2-2	100.0		

SAO PAULO (AP) — Saquon Barkley scored three touchdowns Friday night in the first NFL game in South America and led the Eagles to a 34-29 victory over the Green Bay Packers, who lost quarterback Jordan Love to an injury in the closing seconds. Barkley usualed for 109 yards and scored on an 18-yard catch and runs of 11 and 2 yards. Jalen Hurts was 20 of 34 for 278 yards with two touchdowns and two interceptions for the Eagles. Green Bay's Jayden Reed scored on a 33-yard jet sweep and a 70-yard reception, which was the longest touchdown completion of Love's career. Reed became the first player to have a touchdown catch of 30-plus yards and a touchdown run of 30-plus yards and a touchdown run of 30-plus yards and a touchdown run of 30-plus yards in a season opener since Hall of Famer Jim Brown of the Cleveland Browns against Washington in 1963. Love went 17 of 34 for 260 yards with two touchdowns and an interception. Philadelphia committed turnovers on each of its first two series, enabling Green Bay to start back-to-back drives in the red zone, but the Packers settled of field goals both times. The offenses took over in the second and third quarters. Six of seven possessions resulted in touchdowns.

Team Statistics	Packers	Eagles
3rd-Down Eff. (Made/Att/Pct)	3/11/27%	4/14/29%
4th-Down Eff. (Made/Att/Pct)	1/1/100%	1/1/100%
Total Net Yards	414	410
Total Plays	58	74
Yards Per Play	7.1	5.5
Rushes/Net Yards	21/163	38/144
Net Passing	251	266
Pass Attempts/Completions	35/17	34/20
Had Intercepted	1	2
Sacked/Yards Lost	2/9	2/12
Punts/Average	2/37.0	2/50.5
Penalties/Yards	10/71	7/57
Fumbles/Lost	1/0	2/1
Possession Time	27:13	32:47

#### **GAME SUMMARIES**



#### WEEK 2

Green Bay Packers 16, Indianapolis Colts 10 77,827 🐑 Lambeau Field 🐑 Sep 15, 2024



Indiananolis Colts Green Bay Packers

10 **Green Bay Packers Starters** 

CREEN BAY BACKERS

India	ananalie	Calte	Starters

INDIANABOLIC COLTC

		impoile o	J. 10 - 101.		_						
OFFEN	SE		DEFENSE			OFFEN	SE		D	EFENSE	
LT	79	B. Raimann	DE	94	T. Lewis	WR	9	C. Watson	D	E 91	P. Smith
LG	56	Q. Nelson	DT	96	T. Bryan	LT	63	R. Walker	D	T 97	K. Clark
C	78	R. Kelly	NT	90	G. Stewart	LG	74	E. Jenkins	D	T 93	T. Slaton
RG	75	W. Fries	DE	51	K. Paye	C	71	J. Myers	D	E 52	R. Gary
RT	72	B. Smith	WLB	45	E. Speed	RG	75	S. Rhyan	L	B 7	Q. Walker
TE	85	D. Ogletree	MLB	44	Z. Franklin	RT	50	Z. Tom	L	B 58	I. McDuffie
WR	10	A. Mitchell	CB	40	J. Jones	TE	88	L. Musgrave	C	B 23	J. Alexander
WR	14	A. Pierce	CB	23	K. Moore II	TE	85	T. Kraft	C	B 21	E. Stokes
WR	11	M. Pittman Jr.	CB	33	S. Womack III	WR	87	R. Doubs	C	B 25	K. Nixon
QB	5	A. Richardson	FS	25	R. Thomas II	QB	2	M. Willis	S	29	X. McKinney
RB	28	J. Taylor	SS	20	N. Cross	RB	8	J. Jacobs	S	20	J. Bullard

OFFICIALS: Referee: Shawn Hochuli (83), Umpire: Terry Killens Jr. (77), Down Judge: Patrick Holt (106), Line Judge: Tim Podraza (47), Field Judge: Jason Ledet (72), Side Judge: Jim Quirk (5), Back Judge: Jimmy Russ (82), Renlaw Official: Jannes Mitchalon, Benlaw Desictant: Adam Chapte

		VES

			SCORING DRIVES		
TEAM	QTR	TIME	SCORING PLAY	IND	GB
Packers	1	10:30	B.Narveson 46 yd. Field Goal (8-42, 4:30)	0	3
Packers	1	03:18	D.Wicks 14 yd. pass from M.Willis (B.Narveson kick) (11-82, 6:21)	0	10
Packers	3	08:25	B.Narveson 42 yd. Field Goal (7-23, 3:55)	0	13
Colts	3	04:32	M.Gay 34 yd. Field Goal (7-54, 3:53)	3	13
Packers	4	10:50	B.Narveson 34 yd. Field Goal (7-44, 3:22)	3	16
Colts	4	01:47	A.Pierce 4 yd. pass from A.Richardson (M.Gay kick) (12-65, 2:23)	10	16

ATT CP YDS SK/YD TD LG INT				_		GREEN BAT	NEK:						
	ATT CE	YDS	SK/YD	TD	LG	INT	RTG	PASSING	ATT	CP	YDS	SK/YD	TI

INDIANA	<u>POLI</u>			GREEN BAY PACKERS											
PASSING	ATT C	P YDS	SK/YD	TD	LG	INT	RTG	PASSING	ATT	СР	YDS S	K/YD T	D L	G INT	RTG
Anthony Richardson	34 1	7 204	1/6	1	30	3	41.8	Malik Willis	14	12	122	0/0	1 3	39 0	126.8
TOTAL	34 1	7 204	1/6	1	30	3	41.8	TOTAL	14	12	122	0/0	1 3	39 0	126.8
RUSHING	AT	г үр	S.	AVG		LG	TD	RUSHING	A	TT	YDS	A	/G	LG	TD
Jonathan Taylor	12	2 10	03	8.6		29	0	Josh Jacobs		32	151	4	1.7	34	0
Anthony Richardson	4	1 3	37	9.3		21	0	Malik Willis		6	41	6	8.6	19	0
Trey Sermon	2	2	0	0.0		4	0	Jayden Reed		2	37	18	3.5	22	0
TOTAL	18	3 14	10	7.8		29	0	MarShawn Lloyd		6	15	2	2.5	5	0
								Emanuel Wilson		5	9	1 1	8.	4	0
								Bo Melton		2	8	. 4	1.0	16	0
								TOTAL		53	261	4	.9	34	0
RECEIVING	NO	YD	s i	AVG		LG	TD	RECEIVING	N	0	YDS	AV	G	LG	TD
Alec Pierce	5	5	6 '	11.2		18	1	Romeo Doubs		3	62	20	.7	39	0
Michael Pittman Jr.	3	2	1	7.0		11	0	Dontayvion Wicks		3	26	8	.7	14t	1
Jonathan Taylor	2	3	2 .	16.0		18	0	Tucker Kraft		2	16	8	.0	17	0
Adonai Mitchell	1	3	0 :	30.0		30	0	Jayden Reed		2	9	4	.5	9	0
Mo Alie-Cox	1	2	2 1	22.0		22	0	Luke Musgrave		1	6	6	.0	6	0
Ashton Dulin	1	1	3 .	13.0		13	0	MarShawn Lloyd		1	3	3	.0	3	0
Drew Ogletree	1	1	2 .	12.0		12	0	TOTAL	1	2	122	10	.2	39	1
Kylen Granson	1		9	9.0		9	0								
Trey Sermon	1		7	7.0		7	0								
Tyler Goodson	1		2	2.0		2	0								
TOTAL	17	20	4 1	12.0		30	1								
TOP DEFENSE	TOT	SOLO	AST	SCK	(	YDS	INT	TOP DEFENSE	TOT		SOLO	AST	SCK	YDS	INT
Nick Cross	15	10	5	0.0	)	0.0	0	Quay Walker	6	,	6	0	0.0	0.0	0
E.J. Speed	12	8	4	0.0	)	0.0	0	Javon Bullard	5	,	3	2	0.0	0.0	0
Zaire Franklin	10	5	5	0.0	)	0.0	0	Isaiah McDuffie	4		3	1	0.0	0.0	0
FIELD GOALS	FGI	И/FGA	PERC	ENT		RES	SULTS	FIELD GOALS	FGM/F	GA	PERCEN	Т		RE	SULTS
Matt Gay		1-2		50.0		34G,	50WL	Brayden Narveson		3-4	75.	0 460	G, 42	2G, 34G	, 45WR
TOTAL		1-2		50.0				TOTAL	:	3-4	75.				

GREEN BAY, Wis. (AP) — With plenty of help from his new teammates, Malik Willis went out and led the Packers to a victory over the Indianapolis Malik Willis Well four all bettier leakaces to a victory over the inhibitations Colts, 16-10, on Sunday. Acquired by Green Bay on Aug. 27 in a trade from Tennessee, Willis threw his first career fouchdown pass to help the Packers withstand the absence of the injured Jordan Love. Willis played efficiently and went 12 of 14 for 122 yards, including a 14-yard fouchdown pass to Dontayvion Wicks. Brayden Narveson went 3 of 4 on field-goal attempts to account for Green Bay's other points. Josh Jacobs ran for 151 yards on 32 account for dreem by a cute promise, so an account and or years a carries to lead Green Bay's 261-yard rushing attack. The Packers gained 164 yards rushing in the first quarter alone, the highest first-quarter total for any NFL team since the Denver Broncos had 167 in the opening period of a 41-23 loss to the New England Patriots on Dec. 18, 2011. By halftime, the Packers had 237 yards rushing on 34 carries. The defense hounded Anthony Richardson into three interceptions. Indianapolis' Jonathan Taylor rushed for 103 yards on 12 carries, but didn't touch the ball in the fourth quarter. Richardson was 17 of 34 for 204 yards with one touchdown to go along with his three interceptions. Richardson also ran for 37 yards on four carries. Packers rookie Evan Williams intercepted a Hail Mary attempt from the Indianapolis 41 to end the game.

Team Statistics	Colts	Packers
First Downs	19	19
3rd-Down Eff. (Made/Att/Pct)	2/9/22%	10/17/59%
4th-Down Eff. (Made/Att/Pct)	1/2/50%	0/0/0%
Total Net Yards	338	383
Total Plays	53	67
Yards Per Play	6.4	5.7
Rushes/Net Yards	18/140	53/261
Net Passing	198	122
Pass Attempts/Completions	34/17	14/12
Had Intercepted	3	0
Sacked/Yards Lost	1/6	0/0
Punts/Average	3/53.7	3/46.3
Penalties/Yards	3/20	6/50
Fumbles/Lost	3/0	2/1
Possession Time	19:49	40:11

# **GAME SUMMARIES**



# WEEK 3 Green Bay Packers 30, Tennessee Titans 14 67,322 🐚 Nissan Stadium 🐚 Sep 22, 2024



Green Bay Packers Tennessee Titans

Tennessee Titans Starters	Green Bay Packers Starters

OFFENS	SE .		DEFENS	Ε		OFFENSE			DEFENS	Ε	
WR	16	T. Burks	NT	93	T. Sweat	WR	87	R. Doubs	DE	91	P. Smith
TE	81	J. Whyle	DT	98	J. Simmons	LT	63	R. Walker	DT	97	K. Clark
LT	55	J. Latham	OLB	49	A. Key	LG	74	E. Jenkins	DT	93	T. Slaton
LG	77	P. Skoronski	ILB	56	K. Murray Jr.	C	71	J. Myers	DE	52	R. Gary
C	79	L. Cushenberry III	OLB	58	H. Landry III	RG	75	S. Rhyan	LB	7	Q. Walker
RG	75	D. Radunz	LB	53	E. Jones IV	RT	50	Z. Tom	LB	45	E. Wilson
RT	78	N. Petit-Frere	CB	13	C. Awuzie	WR	11	J. Reed	LB	58	I. McDuffie
0L	71	J. Duncan	CB	38	L. Sneed	WR	9	C. Watson	CB	23	J. Alexander
TE	84	N. Vannett	S	28	Q. Diggs	TE	85	T. Kraft	CB	21	E. Stokes
QB	8	W. Levis	S	33	J. Adams	QB	2	M. Willis	S	29	X. McKinney
RB	20	T. Pollard	S	37	A. Hooker	RB	8	J. Jacobs	S	20	J. Bullard

OFFICIALS: Referee: Clay Martin (19), Umpire: James Carter II (73), Down Judge: Jerod Phillips (6), Line Judge: Brian Perry (170), Field Judge: Dave Hawkshaw (107), Side Judge: Alonzo Ramsey III (80), Back Judge: Gree Wisson (119), Replay Official: Brian Matoren

# **SCORING DRIVES**

TEAM	QTR	TIME	SCORING	PLAY												G	В	TEN
Packers	1	12:25	M.Willis 8	yd. ru	ın (B.Na	rvesc	n ki	ck) (6	5-70, 2:3	35)						7		0
Titans	1	07:15	N.Vannet	1 yd.	pass fro	m W	.Levi	s (N.	Folk kicl	k) (10-70, 5:10)						7		7
Packers	1	01:05	B.Narves	on 21 y	d. Field	Goal	(11-	67, 6	:10)							1	0	7
Packers	1	00:51	J.Alexand	er 35	d. interd	eptio	on re	turn	(B.Narve	eson kick)						- 1	7	7
Packers	2	00:00	B.Narves	on 26 y	d. Field	Goal	(12-	67, 6	:02)							2	0	7
Packers	3	08:25	Em.Wilso	n 30 y	d. pass f	rom	M.W	illis (	B.Narve	son kick) (5-36, 3:13)						2	7	7
Titans	3	04:55	D.Hopkin	s 11 yo	l. pass fi	rom 1	W.Le	vis (l	N.Folk k	ick) (7-68, 3:30)						2	7	14
Packers	4	03:29	B.Narves	on 47 y	d. Field	Goal	(8-3	1, 3:	11)							3	0	14
	GR	EEN E	BAY P	AC	KER	S					TENNESSE	Ε.	ΓIT	ANS	•			
PASSING			ATT CP	YDS	SK/YD	TD	LG	INT	RTG	PASSING	AT	CP	YDS	SK/YD	TD	LG	INT	RTG
Malik Willis			19 13	202	3/12	- 1	37	0	120.9	Will Levis	34	26	260	8/56	2	29	2	92.8
TOTAL			19 13	202	3/12	1	37	0	120.9	TOTAL	34	26	260	8/56	2	29	2	92.8

GREE	N BAY I	PACI	KER	S			TEN	TENNESSEE TITANS									
PASSING	ATT C	P YDS	SK/YD	TD	LG IN	RTG	PASSING	ATT C	P YDS	SK/YD TD	LG INT	RTG					
Malik Willis	19 1	3 202	3/12	1	37 (	120.9	Will Levis	34 2	6 260	8/56 2	29 2	92.8					
TOTAL	19 1	3 202	3/12	1	37 (	120.9	TOTAL	34 2	6 260	8/56 2	29 2	92.8					
RUSHING	AT	T YE	os .	AVG	LG	TD	RUSHING	ATT	YD:	S AVG	LG	TD					
Malik Willis			73	12.2	29	1	Tony Pollard	6	5 1	4 2.3	4	0					
Emanuel Wilson	1:	2 :	50	4.2	10	0	Will Levis	3	3 1:	2 4.0	8	0					
Josh Jacobs	14	4 4	13	3.1	10	0	Tyjae Spears	2	2	7 3.5	6	0					
Jayden Reed	:	2 .	19	9.5	15	0	TOTAL	11	3	3 3.0	8	0					
Chris Brooks		3	3	1.0	3	0											
TOTAL	3	7 18	38	5.1	29	1											
RECEIVING	NO	YD	s A	VG	LG	TD	RECEIVING	NO	YDS	AVG	LG	TD					
Jayden Reed	4	5	0 1	2.5	30	0	DeAndre Hopkins	6	73	12.2	20	1					
Christian Watson	2	6	7 3	3.5	37	0	Tyjae Spears	4	54	13.5	29	0					
Emanuel Wilson	2	. 3	5 1	7.5	30t	1	Josh Whyle	4	43	10.8	23	0					
Tucker Kraft	2	. 2	4 1	2.0	21	0	Tyler Boyd	3	33	11.0	20	0					
Romeo Doubs	1	1	8 1	8.0	18	0	Tony Pollard	3	15	5.0	12	0					
Josh Jacobs	1		5	5.0	5	0	Chig Okonkwo	2	15	7.5	8	0					
Luke Musgrave	1		3	3.0	3	0	Nick Vannett	2	9	4.5	8	1					
TOTAL	13	20	2 1	5.5	37	1	Treylon Burks	1	9	9.0	9	0					
							Calvin Ridley	1	9	9.0	9	0					
							TOTAL	26	260	10.0	29	2					
TOP DEFENSE	тот	SOLO	AST	SCI	K YD	S INT	TOP DEFENSE	тот	SOLO	AST SO	K YDS	INT					
Isaiah McDuffie	9	6	3	0.	5 0.	0 0	Ernest Jones IV	12	10	2 0	.0 0.0	0 (					
Quay Walker	6	3	3	0.	5 0.	0 0	Quandre Diggs	8	7	1 0	.0 0.0	0					
Eric Stokes	5	5	0	0.0	0 0.	0 0	Kenneth Murray Jr.	8	5	3 2	.0 10.0	0					
FIELD GOALS	FGM	/FGA	PERCE	IT	R	ESULTS	FIELD GOALS	FGI	M/FGA	PERCEN	T RE	SULTS					
Draudon Manusson		2.2	100	0	210 2	CC 47C		No Field Co.	alc								

Brayden Narveson TOTAL	3-3 3-3	100.0 100.0	21G, 26G, 47G	FIELD GUALS	No Field Goals	ENI KESULI
NASHVILLE, Tenn. (AP) — Miscore, leading the Packers to	o a 30-14 rout o	f the Tenne	ssee Titans on	Team Statistics First Downs	Packers 16	Titans

Sunday. Willis accounted for 134 of the Packers' 137 yards in the first quarter. He finished with 202 yards passing and 73 rushing. Two-time Pro Bowl cornerback Jaire Alexander scored a touchdown on his first career powr Connectack agree Alexanuer's accepted a Qualculowin or his lifst career pick-6 late in the first quarter, helping Green Bay lead, 17-7, after 15 minutes and 20-7 at halftime. The Packers had eight sacks, their most since getting nine at Chicago on Jan. 2, 2005. They also forced three turnovers. Will Levis threw two TD passes, one to Nick Vannett and the other to DeAndre Hopkins. Tennessee's defense forced its first three-and-out after Hopkins 'TD pulled the Titans within 27-14. Levis drove the Titans to the Green Bay 31, but was sacked two plays later by Kingsley Enagbare. Lukas Van Ness recovered the fumble near midfield. Green Bay came in leading the NFL with five interceptions and six takeaways. Now the Packers have seven picks through three games, matching their total from all of 2023. Xavier McKinney got the other interception in the final minutes.

Team Statistics	Packers	Titans
First Downs	16	18
3rd-Down Eff. (Made/Att/Pct)	5/14/36%	3/9/33%
4th-Down Eff. (Made/Att/Pct)	0/0/0%	0/1/0%
Total Net Yards	378	237
Total Plays	59	53
Yards Per Play	6.4	4.5
Rushes/Net Yards	37/188	11/33
Net Passing	190	204
Pass Attempts/Completions	19/13	34/26
Had Intercepted	0	2
Sacked/Yards Lost	3/12	8/56
Punts/Average	5/48.8	4/46.8
Penalties/Yards	10/75	2/15
Fumbles/Lost	0/0	1/1
Possession Time	32:28	27:32

# **GAME SUMMARIES**



# WEEK 4 Minnesota Vikings 31, Green Bay Packers 29



78,335 🕞 Lambeau Field 🕞 Sep 29, 2024

Minnesota Vikings	. 14	14	0	3	_	31
Green Bay Packers	0	7	0	22	_	29

Mi	nne	sota Vikin	gs Sta	rte	rs	Gı	een	<b>Bay Pac</b>	kers St	arte	ers	
OFFEN	SE		DEFENS	Ε		OFFEI	ISE		DEFEN	SE		Т
WR	18	J. Jefferson	OLB	58	J. Greenard	WR	9	C. Watson	DE	91	P. Smith	
TE	84	J. Oliver	DL	99	J. Tillery	WR	87	R. Doubs	DT	97	K. Clark	
LT	71	C. Darrisaw	DL	97	H. Phillips	LT	63	R. Walker	DT	93	T. Slaton	
LG	64	B. Brandel	DL	90	J. Bullard	LG	74	E. Jenkins	DE	52	R. Gary	
C	56	G. Bradbury	OLB	43	A. Van Ginkel	C	71	J. Myers	LB	58	I. McDuffie	
RG	67	E. Ingram	LB	51	B. Cashman	RG	75	S. Rhyan	LB	7	Q. Walker	
RT	75	B. O'Neill	CB	2	S. Gilmore	RT	50	Z. Tom	CB	21	E. Stokes	
WR	3	J. Addison	CB	7	B. Murphy Jr.	TE	85	T. Kraft	CB	25	K. Nixon	
WR	4	B. Powell	S	22	H. Smith	WR	11	J. Reed	CB	26	C. Ballentine	
QB	14	S. Darnold	S	24	C. Bynum	QB	10	J. Love	S	29	X. McKinney	
RB	33	A. Jones Sr.	S	44	J. Metellus	RB	8	J. Jacobs	S	20	J. Bullard	

vich (52), Umpire: Scott Walker (11), Down Judge: Dale Keller (129), Line Judge: Tim Podraza (47), Field Judge: Aaron Santi (50), Side Judge: Jimmy Buchanan (86), Back Judge: Todd Prukop Truduo. Replay Assistant: Chad Wakefield OFFICIALS: Bef

SC	ORIN	IG D	RIV	ES
----	------	------	-----	----

SCOKING DRIVES												
TEAM	QTR	TIME	SCORING PLAY	MIN	GB							
Vikings	1	11:53	J.Addison 29 yd. pass from S.Darnold (W.Reichard kick) (6-73, 3:07)	7	0							
Vikings	1	01:37	J.Oliver 2 yd. pass from S.Darnold (W.Reichard kick) (8-73, 5:10)	14	0							
Vikings	2	11:50	J.Addison 7 yd. run (W.Reichard kick) (7-46, 3:30)	21	0							
Vikings	2	05:28	J.Jefferson 14 yd. pass from S.Darnold (W.Reichard kick) (1-4, 0:27)	28	0							
Packers	2	00:15	J.Reed 15 yd. pass from J.Love (B.Narveson kick) (2-3, 0:24)	28	7							
Packers	4	11:38	D.Wicks 6 yd. pass from J.Love (B.Narveson kick) (11-89, 3:55)	28	14							
Packers	4	10:16	T.Kraft 13 yd. pass from J.Love (J.Love-T.Kraft pass) (2-20, 0:27)	28	22							
Vikings	4	06:50	W.Reichard 33 yd. Field Goal (7-55, 3:26)	31	22							
Packers	4	00:56	D.Wicks 17 yd. pass from J.Love (B.Narveson kick) (5-96, 1:22)	31	29							

	WINNESUTA VIKINUS			GREEN DAT PACKERS							
PASSING	ATT CP YDS SK/YD TD LG INT RTG	Ī	PASSING	ATT	CP	YDS	SK/YD	TD	٦		

WIINNESUTA VIKINUS							UKEEN BAT PACK					REKO						
PASSING	ATT CI	YDS	SK/YD	TD L	G INT	RTG	PASSING	ATT	CP	YDS S	SK/YD	TD	LG I	NT	RTG			
Sam Darnold	28 2		2/21	3 3	1 1	123.4	Jordan Love	54	32	389	1/10	4	42	3	83.0			
TOTAL	28 2	275	2/21	3 3	1 1	123.4	TOTAL	54	32	389	1/10	4	42	3	83.0			
RUSHING	ATT		S i	AVG	LG	TD	RUSHING		ATT	YDS		AVG	L		TD			
Aaron Jones Sr.	22	9	3	4.2	17	0	Josh Jacobs		9	51		5.7	1	3	0			
Sam Darnold	7	1	5	2.1	12	0	Emanuel Wilson		8	27	7	3.4		8	0			
Jordan Addison	1		7	7.0	7t	1	Jordan Love		1	6		6.0		6	0			
Ty Chandler	3		5	1.7	3	0	Jayden Reed		1	2		2.0		2	0			
Jalen Nailor	1		0	0.0	0	0	TOTAL		19	86	6	4.5	1	3	0			
TOTAL	34	12	0	3.5	17	1												
RECEIVING	NO	YDS	S #	IVG	LG	TD	RECEIVING		NO	YDS		VG	L	G	TD			
Justin Jefferson	6	85	5 1	4.2	27	1	Jayden Reed		7	139	1	9.9	4	2	- 1			
Aaron Jones Sr.	4	46	3 1	1.5	14	0	Tucker Kraft		6	53		8.8	2	1	- 1			
Jordan Addison	3	72	2 2	4.0	29t	1	Dontayvion Wicks		5	78	1	5.6	3	6	2			
Johnny Mundt	2	15	5	7.5	9	0	Romeo Doubs		4	39		9.8	2	0	0			
Josh Oliver	2	10	)	5.0	8	1	Josh Jacobs		4	27		6.8		9	0			
Jalen Nailor	1	31	1 3	1.0	31	0	Luke Musgrave		3	13		4.3		5	0			
Ty Chandler	1	8	3	8.0	8	0	Malik Heath		2	12		6.0		9	0			
Trent Sherfield Sr.	1	8		8.0	8	0	Bo Melton		1	28		8.0	2		0			
TOTAL	20	275	5 1	3.8	31	3	TOTAL		32	389	1	2.2	4:	2	4			
TOP DEFENSE	TOT	SOLO	AST	SCK	YDS	INT	TOP DEFENSE	TO	т :	SOLO	AST	SCK	Y	DS	INT			
Blake Cashman	11	6	5	0.0	0.0	) 0	Quay Walker		8	6	2	1.0	13	3.0	0			
Camryn Bynum	7	6	1	0.0	0.0	0 (	Eric Stokes		7	6	1	0.0	) (	0.0	0			
Byron Murphy Jr.	7	5	2	0.0	0.0	) 1	Keisean Nixon		7	5	2	1.0	1 8	3.0	0			
FIELD GOALS	FGI	Л/FGA	PER	CENT	RE	SULTS	FIELD GOALS	F	GM/F	GA	PERCE	NT		RESI	ULTS			
Will Reichard		1-1		100.0		33G	Brayden Narveson			0-2	(	0.0	37F	RU, 4	9WR			
TOTAL		1-1	1	100.0			TOTAL		-	0-2	(	0.0						

GREEN BAY, Wis. (AP) - Sam Darnold threw three touchdown passes and Jordan Addison scored twice as the undefeated Vikings built an early 28point lead and hung on down the stretch to beat the Green Bay Packers, 31-29, on Sunday. Jordan Love, who returned after missing two games with an injured left medial collateral ligament, threw for 389 yards and four touchdowns, both career highs. But he also matched a career high with three interceptions while going 32 of 54. Darnold was 20 of 28 for 275 yards with touchdown passes of 29 yards to Addison, 2 yards to Josh Oliver and 14 yards to Justin Jefferson. He also threw an interception and lost a fumble. Former Packers running back Aaron Jones had 22 carries for 93 yards and four catches for 46 yards in his return to Lambeau Field. Jayden Reed had seven receptions for a career-high 139 yards and a touchdown for the Packers. The Vikings led 28-7 and had second-and-1 from the Green Bay 20 in the third quarter when Xavier McKinney picked off Darnold, becoming the first Packer to intercept a pass in each of his first four games with the team. Green Bay got within 31-29 on Dontayvion Wicks' second fourth-quarter touchdown catch — a 17-yarder with 56 seconds left. Oliver recovered Daniel Whelan's ensuing onside kick — it actually was a drop kick - to secure the victory.

MINNESOTA VIVINCE

Team Statistics	Vikings	Packers
3rd-Down Eff. (Made/Att/Pct)	4/11/36%	4/12/33%
4th-Down Eff. (Made/Att/Pct)	0/1/0%	0/2/0%
Total Net Yards	374	465
Total Plays	64	74
Yards Per Play	5.8	6.3
Rushes/Net Yards	34/120	19/86
Net Passing	254	379
Pass Attempts/Completions	28/20	54/32
Had Intercepted	1	3
Sacked/Yards Lost	2/21	1/10
Punts/Average	5/45.0	3/60.0
Penalties/Yards	7/55	8/68
Fumbles/Lost	2/2	1/1
Possession Time	32:15	27:45

# **National Football League Game Summary**

NFL Copyright © 2024 by The National Football League. All rights reserved. This summary and play-by-play is for the express purpose of assisting media in their coverage of the game; any other use of this material is prohibited without the written permission of the National Football League.

Duce: Suite	lay, 9/29,	2024		М	linnesota Viki	_		•	Packers		5	Start	Time: 12:02	PM CDT
					at Lambe	au Fiek	d, Green Bay,	WI						
					——— Gam	e Day	Weather —							
Game Wea	ther: Sur	iny							Temp: 7	1° F (21.7°	C) Humidit	y: 6	8%, Wind: NE	15 mp
Open Stadi	ium on N	atural Grass	5											
						- Offic	ials —							
P	eferee '	Vinovich, Bi	ill (52)		Umnire:		er, Jabir (26)			Down 1	udge: Kelle	r Da	ale (129)	
		Sutter, Trip	. ,		Field Judge:						-		n, Jimmy (86)	
		Prukop, To			Replay Official:					0.000	aagor bao		,, ,,,,,,,,,,,,,,,,,,,,,,,,,,,,,,,,,,,,	
		• • •	, ,		. ,									
						— Line	eups —							
			innesota Vikings							Freen Bay	Packers			
	Offe				Defense				Offense				Defense	
	18 J.Jeff		OLB		J.Greenard		WR		C.Watson				P.Smith	
	84 J.Oliv		DL		J.Tillery		WR		R.Doubs		DT		K.Clark	
	71 C.Da				H.Phillips		LT		R.Walker		DT		T.Slaton	
	64 B.Bra		DL		J.Bullard		LG		E.Jenkins				R.Gary	
	56 G.Bra		OLB		A.Van Ginkel		С		J.Myers		LB		I McDuffie	
	67 E.Ing		LB		B.Cashman		RG		S.Rhyan		LB		Q.Walker	
	75 B.O'N		СВ		S.Gilmore		RT		Z.Tom				E.Stokes	
WR	3 J.Add		CB		B.Murphy		TE		T.Kraft		CB		K.Nixon	
WR	4 B.Pov		S		H.Smith		WR		J.Reed		СВ		C.Ballentine	
	14 S.Da		S		C.Bynum		QB		J.Love		S		X.McKinney	
RB	33 A.Jor	ies	S	44	J.Metellus		RB	8	J.Jacobs		S	20	J.Bullard	
		B.Asamoah	- Substitutions —								Whelan, Cl		R.Rochell, RB	30
W Reichard 30 C Ham, Ji Ward, LE D Quessen	i, P 17 R. RB 32 T. 3 54 K.Gri berry, Wi	B.Asamoah Wright, S.2 Chandler, F ugier-Hill, E R.83 J.Naild		42 A 69	ans, S 26 Th Jackso A DePaola, OLB 52 D Feeney, T 76	on, FB	C.Brooks, RI Z.Anderson, A.Mosby, DI T 73 A.Dilla	3 31 LS 4 . 55 I d, T	Em Wilson, S 12 M.Orzech, K.Enagbare, I	ath, P 19 D 33 E Willia K 44 B Nar LB 56 E Co WR 80 B N	Whelan, Cl ams, CB 36 veson, LB 4 oper, LB 59 Melton, TE 8	K Ha IS Er T Ho IS L I	ndden, S 39 .Wilson, DL 53 opper, C/G 62 Musgrave, TE	3 J.Monk
W.Reichard 30 C.Ham, Ji.Ward, LE D.Quessen	i, P 17 R. RB 32 T. 3 54 K.Gri berry, Wi	B Asamoah Wright, S 2 Chandler, F ugier-Hill, E R 83 J Naild imani, OLB	, WR 11 T.Sherfield 0 Jy.Ward, CB 21 A RB 37 M.Gaskin, LS DL 61 J.Redmond, C Dr, TE 85 R.Tonyan,	42 A 69	ans, S 26 Th Jackso A DePaola, OLB 52 D Feeney, T 76	on, FB	C.Brooks, RI Z.Anderson, A.Mosby, DI T 73 A.Dilla	3 31 LS 4 . 55 I d, T	Em Wilson, S 2 M.Orzech, K.Enagbare, I 76 K.Telfort,	ath, P 19 D 33 E Willia K 44 B Nar LB 56 E Co WR 80 B N . 94 K Broo	Whelan, Cl ams, CB 36 veson, LB 4 oper, LB 59 Melton, TE 8	K Ha IS Er T Ho IS L I	ndden, S 39 .Wilson, DL 53 opper, C/G 62 Musgrave, TE	3 J.Monk
W Reichard 30 C.Ham, Ji.Ward, LE D.Quessen P.Jones, Di	d, P 17 R. RB 32 T. 3 54 K.Gri berry, WI L 94 T.Ta	B Asamoah Wright, S 2 Chandler, F ugier-Hill, E R 83 J Naild imani, OLB	, WR 11 T.Sherfield (0 Jy.Ward, CB 21 / RB 37 M.Gaskin, LS 0L 61 J.Redmond, C or, TE 85 R.Tonyan, 98 B.Richter - <b>Did Not Play</b> —	42 A 69	ans, S 26 Th Jackso A DePaola, OLB 52 D Feeney, T 76	on, FB	C.Brooks, RI Z.Anderson, A.Mosby, DI T 73 A.Dilla	3 31 LS 4 . 55 I d, T 90 L.	Em Wilson, S 2 M.Orzech, K.Enagbare, I 76 K.Telfort,	ath, P 19 D 33 E Willia K 44 B Nar LB 56 E Co WR 80 B N . 94 K Broo	Whelan, Cl ams, CB 36 veson, LB 4 oper, LB 59 Melton, TE 8 ks, DL 95 D	K Ha IS Er T Ho IS L I	ndden, S 39 .Wilson, DL 53 opper, C/G 62 Musgrave, TE	3 J.Monk
W Reichard 30 C.Ham, Ji.Ward, LE D.Quessen P.Jones, Di	d, P 17 R. RB 32 T. 3 54 K.Gri berry, WI L 94 T.Ta	B.Asamoah Wright, S 2 Chandler, F ugier-Hill, E R 83 J.Naild imani, OLB	, WR 11 T.Sherfield (0 Jy.Ward, CB 21 A RB 37 M.Gaskin, LS bl 61 J.Redmond, C or, TE 85 R.Tonyan, 98 B.Richter - <b>Did Not Play</b> —	42 A 69	ans, S 26 Th Jackso A DePaola, OLB 52 D Feeney, T 76	on, FB	C.Brooks, RI Z.Anderson, A.Mosby, DI T 73 A Dillar B.Sims, DL 9	3 31 LS 4 . 55 I d, T 90 L.	Em Wilson, S 2 M.Orzech, K.Enagbare, I 76 K.Telfort,	ath, P 19 D 33 E Willia K 44 B Nar LB 56 E Coo WR 80 B N 94 K Broo — <b>Did No</b>	D.Whelan, CI ams, CB 36 veson, LB 4 oper, LB 59 Melton, TE 8 ks, DL 95 D	K Ha IS Er T Ho IS L I	ndden, S 39 .Wilson, DL 53 opper, C/G 62 Musgrave, TE	3 J.Monl
W.Reichard 30 C.Ham, Ji.Ward, LE D.Quessen P.Jones, DI QB 12 N.M LB 0 I.Pace	d, P 17 R. RB 32 T. 3 54 K.Gri berry, Wi L 94 T.Ta ullens, G	B. Asamoah Wright, S. 2 Chandler, F ugier-Hill, E R. 83 J. Nailc imani, OLB 65 M. Jurge r. Jackson,	, WR 11 T.Sherfield (0 Jy.Ward, CB 21 / RB 37 M.Gaskin, LS 0L 61 J.Redmond, C or, TE 85 R.Tonyan, 98 B.Richter - <b>Did Not Play</b> —	42 A 69 TE	ans, S 26 Th. Jackso A.DePaola, OLB 52 D.Feeney, T 76 86 J.Mundt, OLB 9	on, FB	C.Brooks, RI Z.Anderson, A.Mosby, DI T 73 A.Dillan B.Sims, DL 9 QB 2 M.Willi	3 31 LS 4 . 55 I d, T 90 L.	Em.Wilson, S 12 M.Orzech, K.Enagbare, I 76 K.Telfort, Van Ness, DL	ath, P 19 D 3 33 E.Willia K 44 B.Nar LB 56 E.Co WR 80 B.N 94 K.Broo  Did No  Not A	D.Whelan, CI ams, CB 36 rveson, LB 4 oper, LB 59 Melton, TE 8 ks, DL 95 D t Play  ctive  27 K.Olada	K.Ha 15 Er T.Ha 18 L.I Wya	ndden, S 39 .Wilson, DL 53 opper, C/G 62 Musgrave, TE	3 J.Monl 89
W.Reichard 30 C.Ham, Ji.Ward, LE D.Quessen P.Jones, DI QB 12 N.M	d, P 17 R. RB 32 T. 3 54 K.Gri berry, Wi L 94 T.Ta ullens, G	B. Asamoah Wright, S. 2 Chandler, F ugier-Hill, E R. 83 J. Nailc imani, OLB 65 M. Jurge r. Jackson,	, WR 11 T.Sherfield 10 Jy.Ward, CB 21 A 18 37 M.Gaskin, LS 10 61 J.Redmond, C 10 r, TE 85 R.Tonyan, 98 B.Richter - Did Not Play — 20 ens - Not Active — 3QB 19 B.Rypien, C	42 A 69 TE	ans, S 26 Th. Jackso A.DePaola, OLB 52 D.Feeney, T 76 86 J.Mundt, OLB 9	on, FB	C.Brooks, RI Z.Anderson, A.Mosby, DI T 73 A.Dillan B.Sims, DL 9 QB 2 M.Willi	3 31 LS 4 . 55 I d, T 90 L.' s	Em. Wilson, S 12 M.Orzech, K.Enagbare, 76 K. Telfort, Van Ness, DL er, CB 24 C.V Glover, DL S	ath, P 19 D 3 33 E.Willia K 44 B.Nar LB 56 E.Co WR 80 B.N 94 K.Broo  Did No  Not A	D.Whelan, CI ams, CB 36 rveson, LB 4 oper, LB 59 Melton, TE 8 ks, DL 95 D t Play  ctive  27 K.Olada	K.Ha 15 Er T.Ha 18 L.I Wya	adden, S 39 .Wilson, DL 5: opper, C/G 62 Musgrave, TE att	3 J.Monl 89
W.Reichard 30 C.Ham, Ji.Ward, LE D.Quessen P.Jones, DI QB 12 N.M LB 0 I.Pace D.McGlothe	d, P 17 R. RB 32 T. 3 54 K.Griberry, Wi L 94 T. Ta ullens, G e, WR 8 T ern, DL 5	B. Asamoah Wright, S. 2 Chandler, F ugier-Hill, E R. 83 J. Nailc imani, OLB 65 M. Jurge r. Jackson,	, WR 11 T.Sherfield 10 Jy.Ward, CB 21 A 18 37 M.Gaskin, LS 10 61 J.Redmond, C 10 r, TE 85 R.Tonyan, 98 B.Richter - Did Not Play — 20 ens - Not Active — 3QB 19 B.Rypien, C	42 A 69 TE	ans, S 26 Th. Jackso A.DePaola, OLB 52 D.Feeney, T 76 86 J.Mundt, OLB 9	on, FB	C.Brooks, RI Z.Anderson, A.Mosby, DI T 73 A.Dillan B.Sims, DL 9 QB 2 M.Willi CB 23 J.Aley J.Morgan, T	3 31 LS 4 . 55 I d, T 90 L.' s	Em. Wilson, S 12 M.Orzech, K.Enagbare, 76 K. Telfort, Van Ness, DL er, CB 24 C.V Glover, DL S	ath, P 19 D 3 33 E.Willia K 44 B.Nar LB 56 E.Co WR 80 B.N 94 K.Broo  Did No  Not A	D.Whelan, CI ams, CB 36 rveson, LB 4 oper, LB 59 Melton, TE 8 ks, DL 95 D t Play  ctive  27 K.Olada	K Ha 15 Er T Ho 18 L I Wya	adden, S 39 .Wilson, DL 5: opper, C/G 62 Musgrave, TE att	3 J.Monk 89
W.Reichard 30 C.Ham, Ji.Ward, LE D.Quessen P.Jones, DI QB 12 N.M LB 0 I.Pace D.McGlothe	d, P 17 R. RB 32 T. 3 54 K.Griberry, Wi L 94 T. Ta ullens, G e, WR 8 T ern, DL 5	B. Asamoah Wright, S. 2 Chandler, F ugier-Hill, E R. 83 J. Nailc imani, OLB 65 M. Jurge r. Jackson,	, WR 11 T.Sherfield O Jy.Ward, CB 21 / R 83 7 M.Gaskin, LS DL 61 J.Redmond, C IV, TE 85 R.Tonyan, 98 B.Richter - Did Not Play — ens - Not Active — 3QB 19 B.Rypien, C ez, T 78 W.Rouse	42 A 69 TE	ans, S 26 Th. Jackso A.DePaola, OLB 52 D.Feeney, T 76 86 J.Mundt, OLB 9	on, FB	C.Brooks, RI Z.Anderson, A.Mosby, DI T 73 A.Dillai B.Sims, DL 9 QB 2 M.Willi CB 23 J.Aley J.Morgan, T de () & miss B.Narveson	3 31 LS 4 . 55 I d, T 90 L.' s	Em.Wilson, S 12 M.Orzech, K.Enagbare, I 76 K.Telfort, Van Ness, DL	ath, P 19 D 3 3 E.Willia K 44 B.Nar B 56 E.Co. WR 80 B.N. 94 K.Broo — Did No — Not A. alentine, S.	D.Whelan, Cl ams, CB 36 veson, LB 4 oper, LB 59 detton, TE & ks, DL 95 D t Play — 27 K.Olada en	K Ha 15 Er T Ho 18 L I Wya	adden, S 39 Wilson, DL 5: opper, C/G 62 Musgrave, TE att	3 J.Monl 89 F/G 77
W.Reichard 30 C.Ham, Ji. Ward, LE D.Quessen P.Jones, DI QB 12 N.M LB 0 I.Pace D.McGlothe	d, P 17 R. RB 32 T. S 34 K.Gri berry, Wi L 94 T.Ta ullens, G ullens, G	B.Asamoah Wright, S 2 Chandler, F, Gugier-Hill, C R 83 J.Naidi imani, OLB 65 M.Jurge 'r.Jackson, O L.Rodrigu	, WR 11 T.Sherfield (0 Jy.Ward, CB 21, 4 KB 37 M.Gaskin, 2 L 61 J. Redmond, C , T E 8 S. R. Tonyan, 98 B.Richter  Did Not Play  ns  Not Active  2, T 78 W.Rouse  (33)	42 A 69 TE	ans, S 26 Th. Jackso A.DePaola, OLB 52 D.Feeney, T 76 86 J.Mundt, OLB 9	on, FB	C.Brooks, RI Z.Anderson, A.Mosby, DI T 73 A.Dillar B.Sims, DL 9 QB 2 M.Willi CB 23 J.Aley J.Morgan, T de () & miss B.Narveson	3 31 LS 4 . 55 I d, T 90 L.' s	Em.Wilson, S 12 M.Orzech, K.Enagbare, I 76 K.Telfort, Van Ness, DL	ath, P 19 D 3 3 E.Willia K 44 B.Nar LB 56 E.Co. WR 80 B.N. 94 K.Broo — <b>Did No</b> — <b>Not A</b> alentine, S 36 C.Woodd	o.Whelan, Cl ams, CB 36 veson, LB 4 oper, LB 59 Melton, TE 8 ks, DL 95 D t t Play ————————————————————————————————————	K Ha 15 Er T Ho 18 L I Wya	odden, S 39 Wilson, DL 5: Opper, C/G 62 Musgrave, TE att  OL 57 B.Cox, 1	J.Monl 89
W.Reichard 30 C.Ham, ii. Ward, LE D.Quessen P.Jones, Di QB 12 N.M LB 0 I.Pace D.McGlothe W.Reichard	d, P 17 R. RB 34 Z T. S 34 K.Gri berry, Wi L 94 T.Ta ullens, G ullens, G	B.Asamoah Wright, S 2 Chandler, F, Gerender, F, R 83 J.Nailc imani, OLB 65 M.Jurge r.Jackson, D.L.Rodrigu	, WR 11 T.Sherfield O Jy.Ward, CB 21/ BS 37 M.Gaskin, LS Jol 61 J.Redmond, C or, TE 85 R.Tonyan, 96 B.Richter Did Not Play — ens Not Active — 3QB 19 B.Rypien, (ez, T 78 W.Rouse (33)	42 A 69 TE	ans, S 26 Th. Jackso A.DePaola, OLB 52 D.Feeney, T 76 86 J.Mundt, OLB 9	on, FB	C.Brooks, RI Z.Anderson, A.Mosby, DI T 73 A.Dillai B.Sims, DL 9 QB 2 M.Willi CB 23 J.Aley J.Morgan, T de () & miss B.Narveson	3 31 LS 4 . 55 I d, T 90 L.' s	Em.Wilson, S 12 M.Orzech, K.Enagbare, I 76 K.Telfort, Van Ness, DL	ath, P 19 D 3 3 E.Willia K 44 B.Nar B 56 E.Co. WR 80 B.N. 94 K.Broo — Did No — Not A. alentine, S.	D.Whelan, Cl ams, CB 36 veson, LB 4 oper, LB 59 detton, TE & ks, DL 95 D t Play — 27 K.Olada en	K Ha 15 Er T Ho 18 L I Wya	adden, S 39 Wilson, DL 5: opper, C/G 62 Musgrave, TE att	3 J.Monl 89 F/G 77
W.Reichard 30 C.Ham, Ji.Ward, LE D.Quessen P.Jones, DI  QB 12 N.M  LB 0 I.Pace D.McGlothe	d, P 17 R. RB 34 Z T. S 34 K.Gri berry, Wi L 94 T.Ta ullens, G ullens, G	B.Asamoah Wright, S 2 Chandler, F, Gugier-Hill, C R 83 J.Naidi imani, OLB 65 M.Jurge 'r.Jackson, O L.Rodrigu	, WR 11 T.Sherfield O Jy.Ward, CB 21/ BS 37 M.Gaskin, LS Jol 61 J.Redmond, C or, TE 85 R.Tonyan, 96 B.Richter Did Not Play — ens Not Active — 3QB 19 B.Rypien, (ez, T 78 W.Rouse (33)	42 A 69 TE	ans, S 26 Th.Jackss, DePaola, OLB 52 D.Feeney, T 76 86 J.Mundt, OLB 9 S F.Moreau, CB 29 Field Goa	on, FB	C.Brooks, RI Z.Anderson, A.Mosby, DI T 73 A.Dilla B.Sims, DL 9  QB 2 M.Willi  CB 23 J.Alea J.Morgan, T de ( ) & miss B.Narveson 1 14 0	3 31 LS 4 . 55 I d, T 90 L.' s	Em.Wilson, S 22 M.Orzech, K.Enagbare, 76 K.Telfort, Van Ness, DL	ath, P 19 D  3 3 E.Willia K 44 B.Nar B 56 E.Co WR 80 B.N 94 K.Broo  — <b>Did No</b> Not A alentine, S 36 C.Woode	D.Whelan, Cl ams, CB 36 Vveson, LB 4 oper, LB 59 Melton, TE 8 ks, DL 95 D tt Play ————————————————————————————————————	K Ha 15 Er T Ho 18 L I Wya	oten, S. 39 Wilson, DL 5: Speer, C/G 62 Musgrave, TE att  OL 57 B.Cox, 1	3 J.Monl 89 F/G 77 Tota 3:
W.Reichard 310 C.Ham, 311 Ward, LE D.Quessen P.Jones, DI QB 12 N.M  LB 0 I.Pace D.McGlothe W.Reichard  WISITOR: HOME:	d, P 17 R. RB 32 T. 8 54 K.Griberry, Wi L 94 T.Ta ullens, G	B.Asamoah Wright, S 2 Chandler, F G 83 J.Naild imani, OLB 65 M.Jurge T.Jackson, O L.Rodrigu Minnesota Minnesota	, WR 11 T.Sherfield O Jy.Ward, CB 21/ BS 37 M.Gaskin, LS U 61 J.Redmond, C yr, TE 85 R.Tonyan, 96 B.Richter Did Not Play — ens Not Active — 23QB 19 B.Rypien, C ez, T 78 W.Rouse  (33)	42 A 42 A 69 TE	ans, S 26 Th.Jackss, DePaola, OLB 52 D.Feeney, T 76 86 J.Mundt, OLB 9 B.F.Moreau, CB 29	on, FB  1  Scoring	C.Brooks, RI Z.Anderson, A.Mosby, DI T 73 A.Dillai B.Sims, DL 9 QB 2 M.Willi CB 23 J.Alea J.Morgan, T de () & misss B.Narveson 1 14 0	3 31 LS 4 . 55 I d, T 90 L.' s	Em.Wilson, S 22 M.Orzech, K.Enagbare, 76 K.Telfort, Van Ness, DL	ath, P 19 D  3 3 E.Willia K 44 B.Nar B 56 E.Co WR 80 B.N 94 K.Broo  — <b>Did No</b> Not A alentine, S 36 C.Woode	D.Whelan, Cl ams, CB 36 Vveson, LB 4 oper, LB 59 Melton, TE 8 ks, DL 95 D tt Play ————————————————————————————————————	K Ha 15 Er T Ho 18 L I Wya	odden, S. 39 Wilson, D. IS: opper, C/G 62 Musgrave, TE att	Tota 3:29
W.Reichard 30 C.Ham, 31 Ward, LE D.Quessen P.Jones, DI QB 12 N.M LB 0 I.Pace D.McGlothe W.Reichard VISITOR: HOME:	d, P 17 R. RB 32 T. 3 54 K.Griberry, Wi L 94 T.Ta ullens, G e, WR 8 T ern, DL 5i	B.Asamoah Wright, S 2 Chandler, F Ligier-Hill, C R 83 J.Naild imani, OLB 65 M.Jurge r.Jackson, 0 L.Rodrigu Minnesota Minnesota Green Bay	, WR 11 T.Sherfield O Jy.Ward, CB 21, O Jy.Ward, CB 21, O J. Gard, CB 21, O L 61 J.Redmond, C V, TE 85 R.Tonyan, 98 B.Richter - Did Not Play — ens - Not Active — 3QB 19 B.Rypien, C e2, T 78 W.Rouse  Vikings Packers  Play Description	42 A 69 69 TE:	ans, S 26 Th.Jackss, DePaola, OLB 52 D.Feeney, T 76 86 J.Mundt, OLB 9 9 8 F.Moreau, CB 29 Field Goa	Scoringe Info)	C.Brooks, RI C.Brooks, RI Z.Anderson, A.Mosby, DI T 73 A.Dillai B.Sims, DL 9  QB 2 M.Willi  CB 23 J.Ale J.Morgan, T de () & miss B.Narveson  1 14 0 g Plays	3 31 LS 4 . 55 I d, T d, T 90 L.'	Em.Wilson, S. 12 M.Orzech, K.Enagbare, 176 K.Telfort, Van Ness, D.L. 197 M. 197	ath, P 19 D  3 3 E.Willia K 44 B.Nar B 56 E.Co WR 80 B.N 94 K.Broo  — <b>Did No</b> Not A alentine, S 36 C.Woode	D.Whelan, Cl ams, CB 36 Vveson, LB 4 oper, LB 59 Melton, TE 8 ks, DL 95 D tt Play ————————————————————————————————————	K Ha 15 Er T Ho 18 L I Wya	odden, S. 39 Wilson, D. IS: spper, C/G 62 Musgrave, TE att  OT 0 0  Visitor	3 J.Moni 89 F/G 77 <b>Tota</b> 3
W.Reichard M.Reichard M.Reichard M.Reichard M.Reichard W.Reichard W.Reichard W.Reichard W.Reichard W.Reichard W.Reichard W.Reichard W.Reichard	d, P 17 R. RB 32 T. S 54 K.Grib berry, Wi L 94 T.Ta  ullens, G  e, WR 8 T  ern, DL 5i	B.Asamoah Wright, S 2 Chandler, F, ugier-Hill, C R 83 J.Naild imani, OLB 65 M.Jurge r.Jackson, 0 L.Rodrigu Minnesota \ Green Bay	, WR 11 T.Sherfield  (1) Jy.Ward, CB 21 / R  (2) Jy.Ward, CB 21 / R  (3) M.Gaski, J. Redmond, C  (4) T. Fe SR T. Tonyan,  98 B.Richter  Did Not Play  Not Active  3QB 19 B.Rypien, C  (22, T 78 W.Rouse  (33)  //ikings  Packers  Play Description  J.Addison 29 yd. ;	A.Eva 42 A 669 TE:	ans, S 26 Th.Jackst. DoPeado, Dd. B. D.Feeney, T 76 86 J.Mundt, OLB 9 8 F.Moreau, CB 29 Field Goa  **Trial Go	Scoring Scoring N.Reicha	C.Brooks, RI Z.Anderson, A.Mosby, DI T 73 A.Dillan B.Sims, DL 9  QB 2 M.Willi  CB 23 J.Ale J.Morgan, T  de ( ) & miss B.Narveson  1 14 0 g Plays  g Plays  ard kick) (6-73	3 31 LS 4 . 55 I d, T 90 L s s ande 79 T <b>ed</b> ) -	Em.Wilson, S. 12 M.Orzech, K.Enagbare, 176 K.Telfort, Van Ness, D.L. 197 M. 197	ath, P 19 D  3 3 E.Willia K 44 B.Nar B 56 E.Co WR 80 B.N 94 K.Broo  — <b>Did No</b> Not A alentine, S 36 C.Woode	D.Whelan, Cl ams, CB 36 Vveson, LB 4 oper, LB 59 Melton, TE 8 ks, DL 95 D tt Play ————————————————————————————————————	K Ha 15 Er T Ho 18 L I Wya	odden, S. 39 Wilson, D. IS. Speper, C/G 62 Musgrave, TE att  ODL 57 B.Cox, 1  OT  O  Visitor  7	3 J.Moni 89 F/G 77 <b>Tota</b> 3
W.Reichard 30 C.Ham, Ji.Ward, LE D.Quessen P.Jones, DI QB 12 N.M  LB 0 I.Pace D.McGlothe W.Reichard  VISITOR: HOME:  eam  likings	d, P 17 R. RB 32 T. 3 54 K.Gri berry, Wi L 94 T.Ta ullens, G e, WR 8 T ern, DL 50	B.Asamoah Wright, S. 2 Chandler, B. Jogier-Hill, C. Joseph Hill, C. G. M. Jurge G. M. Jurge G. M. Jurge G. J. Askson, J. L. Rodrigu Minnesota M. Green Bay Time 11:53	, WR 11 T.Sherfield (0 Jy.Ward, CB 21, LS (10 Jy.Ward, CB 21, LS ) L6 1 J.Redmond, C, (17 TE \$5 R.Tonyan, 96 B.Richter  - Did Not Play  - Not Active  - Not Active  (33)  //kings  Play Description  J.Addison 29 yd. , J.Oliver 2 yd. pass	A.Eva 42 A 669 TE:	ans, S 26 Th.Jacksz, DoPeado, Ol. 25 D.Feeney, T 76 86 J.Mundt, OLB 9 87 J.Mundt, OLB 9 88 J.Mundt, OLB 9 88 F.Moreau, CB 29 Field Goa water Point) (Drive from S.Darnold (W. Rm	Scoring Scoring // Reichard	C.Brooks, RI Z.Anderson, A.Mosby, DI T 73 A.Dillal B.Sims, DL 9  QB 2 M.Willi  CB 23 J.Ale J.Morgan, T  de () & miss B.Narveson  1  q g Plays  ord kick) (6-73, 5  kick) (6-73, 5	3 31 LS 4 . 55 I d, T 90 L s s ande 79 T <b>ed</b> ) -	Em.Wilson, S. 12 M.Orzech, K.Enagbare, 176 K.Telfort, Van Ness, D.L. 197 M. 197	ath, P 19 D  3 3 E.Willia K 44 B.Nar B 56 E.Co WR 80 B.N 94 K.Broo  — <b>Did No</b> Not A alentine, S 36 C.Woode	D.Whelan, Cl ams, CB 36 Vveson, LB 4 oper, LB 59 Melton, TE 8 ks, DL 95 D tt Play ————————————————————————————————————	K Ha 15 Er T Ho 18 L I Wya	odden, S. 39 Wilson, D. S. Opper, C/G 62 Musgrave, TE att	3 J.Moni 89 F/G 77 <b>Tota</b> 3
W.Reichard M.Reichard M.Reichard M.Reichard W.Reichard	d, P 17 R. RB 32 T. 3 54 K.Gm is 54 K.Gm is 54 K.Gm is 64 K.Gm is	B.Asamoah Wright, S. 2 Chandler, F. Lugier-Hill, C. R. 83 J.Nailc Imani, OLB 65 M.Jurge T.Jackson, D.L.Rodrigu Minnesota Green Bay Time 11:53 1:37 11:50	, WR 11 T.Sherfield (D Jy.Ward, CB 21/ BS 37 M.Gaskin, LS L61 J.Redmond, C m, TE 85 R.Tonyan, 96 B.Richter  Did Not Play — ens  Not Active — 30B 19 B.Rypien, (23)  //ikings Packers  Play Description J.Addison 29 yd., J.Oliver 2 yd., pas J.Addison 7 yd. rd.	A.Eva 42 A 69 TE	ans, S 26 Th.Jackss, DePaola, OLB 52 D.Feeney, T 76 86 J.Mundt, OLB 9 9 B.F.Moreau, CB 29 Field Goa Frield Goa with the properties of the	Scoring Scoring Leading	C.Brooks, RI Z.Anderson, A.Mosby, DI T 73 A.Dillai B.Sims, DL 9  QB 2 M.Willi  CB 23 J.Alea J.Morgan, T de () & miss B.Narveson  1 1 9 g Plays  g Plays  J  Kick) (6-73, 5  30)	3 31 LS 4 . 55 I d, T 90 L.' s sande 79 T <b>ed)</b> -	Em.Wilson, S. Uz M.Orzech, C. K. Enagbare, 76 K. Telfort, Van Ness, D.L. C.	ath, P 19 D  3 3 E.Willia K 44 B.Nar B 56 E.Co WR 80 B.N 94 K.Broo  — <b>Did No</b> Not A alentine, S 36 C.Woode	D.Whelan, Cl ams, CB 36 Vveson, LB 4 oper, LB 59 Melton, TE 8 ks, DL 95 D tt Play ————————————————————————————————————	K Ha 15 Er T Ho 18 L I Wya	odden, S. 39 Wilson, D. IS: spiper, C/G 62 Musgrave, TE att  OT 0 0  Visitor 7 14 21	3 J.Mon 89 Γ/G 77
W.Reichard JONE B 12 N.M B 0 I.Pace D.McGlothe W.Reichard W.Reichard W.Reichard Wikings ikings ikings	d, P 17 R. R. RB 32 T. S T. RB 32 T. S T. RB 32 T. S T. RB 35 H. K. Grit L 94 T. Ta ullens, G	B.Asamoah Wright, S. 2 Chandler, R. 2 Germann, S. 2 B. 3. Naidi (as a. 3) Andre (as a. 3) Andr	, WR 11 T.Sherfield  () Jy.Ward, CB 21, I  (S 13 M.Gaskin, T. Groyne,  98 B.Richter  - Did Not Play  - Not Active  - Odd Not Play  (33)  //kings  Packers  Play Description  J.Addison 29 yd. 1  J.Oliver 2 yd. pass  J.Addison 7 yd. r.  J.Jefferson 14 yd.  J.Jefferson 14 yd.	A.Eva 42 A 69 TE	ans, S 26 Th.Jackss, DePaola, OLB 52 D.Feeney, T 76 86 J.Mundt, OLB 9 9 8 F.Moreau, CB 29 Field Goa Field Goa Frield Goa	Scoring  Scoring  FB  Scoring  FB  FB  SCORING  SCORING	C.Brooks, RI C.Brooks, RI Z.Anderson, A.Mosby, DI T 73 A.Dillai B.Sims, DL 9  QB 2 M.Willi  CB 23 J.Alea J.Morgan, T  de () & miss B.Narveson  1 14 0 g Plays  g Plays  ard kick) (6-73 kick) (8-73, 5  nord kick) (1-7  nord kick)	3 31 LS 4 . 55 I d, T 90 L.' s sande 79 T <b>ed)</b> -	Em.Wilson, S. Uz M.Orzech, C. K. Enagbare, 76 K. Telfort, Van Ness, D.L. C.	ath, P 19 D  3 3 E.Willia K 44 B.Nar B 56 E.Co WR 80 B.N 94 K.Broo  — <b>Did No</b> Not A alentine, S 36 C.Woode	D.Whelan, Cl ams, CB 36 Vveson, LB 4 oper, LB 59 Melton, TE 8 ks, DL 95 D tt Play ————————————————————————————————————	K Ha 15 Er T Ho 18 L I Wya	odden, S. 39 Wilson, D. IS: opper, C/G 62 Musgrave, TE att  OT 0 0 Visitor 7 14 21 28	3 J.Mon 89 Γ/G 77
W.Reichard JO C.Ham, Ji.Ward, LE J. Quessen P. Jones, DI QB 12 N.M LB 0 I.Pace D.McGlothe W.Reichard W.Reichard Wisings ikings ikings ikings ikings ackers	J, P 17 R. RB 32 T. S 17 RB 32 T. S 18 S 18 C. S 18 S 1	B.Asamoah Wright, S. 2 Chandler, R. giger-Hill, C. R. 83 J.Naild Imani, OLB 65 M.Jurge ir.Jackson, O L.Rodrigu  Time 11:53 1:37 11:50 5:288 0:15	, WR 11 T.Sherfield  (1) Jy.Ward, CB 21 / B  (2) Jy.Ward, CB 21 / B  (3) M.Gaski, J. Redmond, C  , TE 85 R.Tonyan,  98 B.Richter  Did Not Play —  ens  Not Active —  3QB 19 B.Rypien, C  ez, T 78 W.Rouse  //kings  Packers  Play Description  J.Addison 29 yd. 1  J.Oliver 2 yd. pass  J.Addison 7 yd. rt  J.Jefferson 12 J.Fefferson 14, page 15  J.Addison 7 yd. rt  J.Jefferson 12 yd. pass  J.Addison 15 yd. pass	A.Eva 42 A 69 TE: Dass s from (W pass s from	ans, S 26 Th.Jacks. Do.Peadoa, D Lo. Do. Do.Peadoa	Scorini e Info) /.Reichad -46, 3:33	C.Brooks, RI Z.Anderson, A.Mosby, DI T 73 A.Dillah B.Sims, DL 9  QB 2 M.Willi  CB 23 J.Ale J.Morgan, T  de () & miss B.Narveson  1 14 0 g Plays  or g Plays  ard kick) (6-7; kick) (8-73, 5  30)  nard kick) (1-4 k) (2-3, 0:24)	3 31 LS 4 . 55 I d, T 90 L.' s ande 79 T ed) -	Em.Wilson, S. Uz M.Orzech, K. Enagbare, 76 K. Telfort, Van Ness, D.L. Carlott, Van Ness, D.L. Carlott, Van Ness, D.L. Carlott, Van Ness, D.L. S. Carlott, C. Glover, D.L. S. Carlott, Van Ness, D.L. S. Carlott, V	ath, P 19 D  3 3 E.Willia K 44 B.Nar B 56 E.Co WR 80 B.N 94 K.Broo  — <b>Did No</b> Not A alentine, S 36 C.Woode	D.Whelan, Cl ams, CB 36 Vveson, LB 4 oper, LB 59 Melton, TE 8 ks, DL 95 D tt Play ————————————————————————————————————	K Ha 15 Er T Ho 18 L I Wya	odden, S. 39 Wilson, D. S. 5 poper, C/G 62 Musgrave, TE att	3 J.Moni 89 F/G 77 Tota 3 2:
W.Reichard 30 C.Ham, Ji.Ward, LE D.Quessen P.Jones, DI QB 12 N.M  LB 0 I.Pace D.McGlothe W.Reichard VISITOR: HOME:  lakings likings likings likings likings likings likings likings likings likings	1, P. 17 R. R. B. 32 T. T. R. B. 32 T. B. 33 T. B. 33 T. B. 33 T. B. 34 T. B. 35 T.	B.Asamoah Wright, S. 2 Chandler, F. Ligier-Hill, C. Rigier-Hill, C. Rigier-Hil	, WR 11 T.Sherfield (O Jy.Ward, CB 21/ EN 37 M.Gaskin, LS Jol. 61 J.Redmond, C , T E 85 R.Tonyan, 98 B.Richter  Did Not Play — ens  Not Active — 3QB 19 B.Rypien, C ez, T 78 W.Rouse  (33)  Addison 29 yd., J.Oliver 2 yd. pass J.Addison 7 yd. rt. J.Jefferson 14 yd. J.Reed 15 yd. pas D.Wicks 6 yd. pas D.Wicks 6 yd. pas D.Wicks 6 yd. pas	A.Eva 42 A 69 TE: CB 23 CB 23 CB 23 CB 23 CB 23 CB 23 CB 23	ans, S 26 Th.Jackss, DePeade, Ols, DePeade, Ols, DePeade, Ols, DePeade, Ols, Ols, Ols, Ols, Ols, Ols, Ols, Ols	Scoring Scoring Find Scoring Find Scoring Find Find Find Find Find Find Find Find	C.Brooks, RI Z.Anderson, A.Mosby, DI T 73 A.Dillan B.Sims, DL 9  QB 2 M.Willi  CB 23 J.Alea J.Morgan, T  de () & miss B.Narveson  1 1 9 g Plays  ord drick) (6-73, 5  30) nard kick) (6-73, 5  30) nard kick) (1-4  k) (2-3, 0:24) k) (11-89, 3:5	3 31 LS 4 . 55 I d, T 90 L.' ss aande 79 T ed) -	Em.Wilson, S. Liz M.Orzech, K. Enagbare, 76 K. Telfort, Van Ness, DL  er, CB 24 C.V.  2 14 7	ath, P 19 D  3 3 E.Willia K 44 B.Nar B 56 E.Co WR 80 B.N 94 K.Broo  — <b>Did No</b> Not A alentine, S 36 C.Woode	D.Whelan, Cl ams, CB 36 Vveson, LB 4 oper, LB 59 Melton, TE 8 ks, DL 95 D tt Play ————————————————————————————————————	K Ha 15 Er T Ho 18 L I Wya	otton of the state	3 J.Moni 89 F/G 77 Tota 3 2:
W.Reichard 30 C.Ham, 31 Ward, LE D.Quessen P.Jones, Dl QB 12 N.M B 0 I.Pace D.McGlothe W.Reichard W.Reichard Wikings ikings ikings ikings ackers ackers ackers	J, P, 17 R, R8 32 T, 18 R8 52	B.Asamoah Wright, S. 2 Chandler, F. guiger-Hill, L. R. 83 J.Nalic imani, OLB 65 M.Jurge  T.Jackson, D.Rodrigu  Minnesota Green Bay  Time 11:53 1:37 5:28 0:15 11:38 10:16	, WR 11 T.Sherfield (10 Jy.Ward, CB 21/ (10 Jy.Ward, CB 21/ (18 JY.M.Gaskin, LS ) (16 1) Redmond, C (17 TE 85 R.Tonyan, 96 B.Richter  Did Not Play — ens  Not Active — 30B 19 B.Rypien, C (27, 78 W.Rouse  (33)  //kings Packers  Play Description J.Addison 29 yd., J.Red 15 yd. pas J.Addison 4 yd., J.Red 15 yd. pas J.Kirsh 13 yd. pas T.Kraft 13 yd. pas	A.Eva 42 A 69 TE: CB 23 CB 24 CB 25 CB 25	ans, S 26 Th.Jackss, A.DePaola, O.L B 52 D.Feeney, T 76 86 J.Mundt, O.LB 9 3 F.Moreau, CB 29 Field Goa Field Goa From S.Darnold (W. Re. V. Reichard kick) (7 s from S.Darnold (W. Ru. V. Reichard kick) (7 s from S.Darnold (U. Ru. V. Reichard kick) (7 s from S.Darnold (U. Ru. V. Reichard kick) (7 s from S.Darnold (U. Ru. V. Reichard kick) (7 s from S.Darnold (U. Ru. V. Reichard kick) (7 s from J.Love (B.Narve mr J.Love (B.Narve mr J.Love (J.Love-	Scorin: e Info) // Reichad -46, 3:3	C.Brooks, RI Z.Anderson, A.Mosby, DI T 73 A.Dillan B.Sims, DL 9  QB 2 M.Willi  CB 23 J.Alea J.Morgan, T  de () & miss B.Narveson  1 1 9 g Plays  ord drick) (6-73, 5  30) nard kick) (6-73, 5  30) nard kick) (1-4  k) (2-3, 0:24) k) (11-89, 3:5	3 31 LS 4 . 55 I d, T 90 L.' ss aande 79 T ed) -	Em.Wilson, S. Liz M.Orzech, K. Enagbare, 76 K. Telfort, Van Ness, DL  er, CB 24 C.V.  2 14 7	ath, P 19 D  3 3 E.Willia K 44 B.Nar B 56 E.Co WR 80 B.N 94 K.Broo  — <b>Did No</b> Not A alentine, S 36 C.Woode	D.Whelan, Cl ams, CB 36 Vveson, LB 4 oper, LB 59 Melton, TE 8 ks, DL 95 D tt Play ————————————————————————————————————	K Ha 15 Er T Ho 18 L I Wya	odden, S. 39 Wilson, D. L. S. poper, C/G 62 Musgrave, TE att  OL 57 B.Cox, 1  OT  0  0  Visitor  7  14  28  28  28  28  28	3 J.Monl 89 T/G 77 Tota 3: 29 Hom
W.Reichard 30 C.Ham, ii.Ward, LE D.Quessen P.Jones, Di QB 12 N.M LB 0 I.Pace D.McGlothe W.Reichard	1, P. 17 R. R. B. 32 T. T. R. B. 32 T. B. 33 T. B. 33 T. B. 33 T. B. 34 T. B. 35 T.	B.Asamoah Wright, S. 2 Chandler, F. Jogier-Hill, C. R. 83. J.Naidie R. 83. J. Naidie R. 31. J. Naidie R. J. Chandler, C. Green Bay  Time 11:53 1:37 11:50 5:28 0:15 11:38 10:16 6:50	, WR 11 T.Sherfield (O Jy.Ward, CB 21/ EN 37 M.Gaskin, LS Jol. 61 J.Redmond, C , T E 85 R.Tonyan, 98 B.Richter  Did Not Play — ens  Not Active — 3QB 19 B.Rypien, C ez, T 78 W.Rouse  (33)  Addison 29 yd., J.Oliver 2 yd. pass J.Addison 7 yd. rt. J.Jefferson 14 yd. J.Reed 15 yd. pas D.Wicks 6 yd. pas D.Wicks 6 yd. pas D.Wicks 6 yd. pas	A.Eva 42 A 69 TE: 69 TE	ans, S 26 Th.Jacks, DoPaola, OLB S2 D.Feeney, T 76 86 J.Mundt, OLB 9 D.Feeney, T 76 86 J.Mundt, OLB 9 Field Goa Fiel	Scoring Scoring V. Reichard 46, 3:3 W. Reichard 46, 3:5 Scoring T. Kraft II. Kraft II. Kraft III.	C.Brooks, RI Z.Anderson, A.Mosby, DI T 73 A.Dillan B.Sims, DL 9  QB 2 M.Willi  CB 23 J.Ale J.Morgan, T  de ( ) & miss B.Narveson  1 14 0 g Plays  og Plays  history  (6-73, 5  90)  ard kick) (6-73, 5  90)  ki (2-3, 0:24) k) (11-89, 3:5  pass) (2-20, C	3 31 LS 4 . 55 II d, T d, T oo L s s ande 79 T <b>ed)</b>	Em.Wilson, S. Liz M.Orzech, K. Enagbare, 76 K. Telfort, Van Ness, DL  er, CB 24 C.V.  2 14 7	ath, P 19 D  3 3 E.Willia K 44 B.Nar B 56 E.Co WR 80 B.N 94 K.Broo  — <b>Did No</b> Not A alentine, S 36 C.Woode	D.Whelan, Cl ams, CB 36 Vveson, LB 4 oper, LB 59 Melton, TE 8 ks, DL 95 D tt Play ————————————————————————————————————	K Ha 15 Er T Ho 18 L I Wya	otton of the state	3 J.Monl 89 Tota 3: 29 Hom

# **National Football League Game Summary**

NFL Copyright © 2024 by The National Football League. All rights reserved. This summary and play-by-play is for the express purpose of assisting media in their coverage of the game; any other use of this material is prohibited without the written permission of the National Football League.

Paid Attendance: 78,335 Time: 3:28

# **Final Individual Statistics**

				Fi	nal	l Ir	١d	ivid	ual	St	atistic	S						
	Min	nesot	a Viki	inas								Gre	en Ba	v Pac	kers			
RUSHING			ATT	YDS	AVG	i	LG	TD	RUSH	IING				ATT	YDS	AVG	LG	TD
A.Jones			22	93	4.2	!	17	0	J.Jaco	bs				9	51	5.7	13	0
S.Darnold			7	15	2.1		12	0	Em.W					8	27	3.4	8	0
J.Addison			1	7	7.0	)	7	1	J.Love					1	6	6.0	6	0
T.Chandler			3	5	1.7	,	3	0	J.Reed	i				1	2	2.0	2	0
J.Nailor			1	0	0.0	)	0	0										
Total			34	120	3.5	i	17	1	Total					19	86	4.5	13	0
PASSING	ATT	СМР	YDS	SK/YD	TD	LG I	IN	RT	PASS	ING		ATT	СМР	YDS	SK/YD	TD	LG IN	RT
S.Darnold	28	20	275	2/21	3	31	1	123.4	J.Love	:		54	32	389	1/10	4	42 3	83.0
Total	28	20	275	2/21	3	31	1	123.4	Total			54	32	389	1/10	4	42 3	83.0
PASS RECEIVING		TAR	REC	YDS	AVG	i	LG	TD	PASS	RECE	IVING		TAR	REC	YDS	AVG	LG	TD
J.Jefferson		8	6	85	14.2		27	1	J.Reed	1			8	7	139	19.9	42	1
A.Jones		5	4	46	11.5	;	14	0	T.Kraf	t			9	6	53	8.8	21	1
J.Addison		4	3	72	24.0	)	29	1	D.Wic	ks			13	5	78	15.6	36	2
J.Mundt		2	2	15	7.5	i	9	0	R.Dou	bs			8	4	39	9.8	20	0
J.Oliver		2	2	10	5.0	)	8	1	J.Jaco	bs			6	4	27	6.8	9	0
J.Nailor		2	1	31	31.0		31	0	L.Mus				3	3	13	4.3	5	0
T.Chandler		1	1	8	8.0	,	8	0	M.Hea	-			2	2	12	6.0	9	0
T.Sherfield		1	1	8	8.0	)	8	0	B.Melt				3	1	28	28.0	28	0
B.Powell		2	0	0	0.0		0	0	C. Wat				1	0	0	0.0	0	0
		_							Em.W				1	0	0	0.0	0	0
Total		27	20	275	13.8	;	31	3	Total				54	32	389	12.2	42	4
INTERCEPTIONS			NO	YDS	AVG	i	LG	TD	INTE	RCEP	TIONS			NO	YDS	AVG	LG	TD
S.Griffin			1	28	28.0	)	28	0	X.McK	innev				1	0	0.0	0	0
K.Grugier-Hill			1	0	0.0	)	0	0										
B.Murphy			1	0	0.0		0	0										
Total			3	28	9.3		28	0	Total					1	0	0.0	0	0
PUNTING	NO	YDS	AVG	NET	ТВ	IN	20	LG	PUNT	ING		NO	YDS	AVG	NET	ТВ	IN20	LG
R.Wright	5	225	45.0	40.8	1		3	53	D.Whe	elan		3	180	60.0	56.7	0	2	74
Total	5	225	45.0	40.8	1		3	53	Total			3	180	60.0	56.7	0	2	74
PUNT RETURNS		NO	YDS	AVG	FC	;	LG	TD	PUNT	RET	JRNS		NO	YDS	AVG	FC	LG	TD
B.Powell		1	10	10.0	1		10	0	K.Nixo	n			1	1	1.0	0	1	0
J.Nailor		1	0	0.0	0	)	0	0	J.Reed	t			0	0	0.0	1	0	0
									[DOW	NED]			1	0	0.0	0	0	0
									[OUT	OF BC	UNDS]		1	0	0.0	0	0	0
									[TOUG	CHBAC	K]		1	0	0.0	0	0	0
Total		2	10	5.0	1		10	0	Total				1	1	1.0	1	1	0
KICKOFF RETURNS		NO	YDS	AVG	FC	:	LG	TD	KICK	OFF R	ETURNS		NO	YDS	AVG	FC	LG	TD
M.Gaskin		2	41	20.5	0	)	26	0	[TOUC	CHBAC	K]		6	0	0.0	0	0	0
[TOUCHBACK]		2	0	0.0	0		0	0										
Total		2	41	20.5	0	)	26	0	Total				0	0	0.0	0	0	0
Minnesota V	ikings																	
FUMBLES				FUM			ΟV	VN-REC		TD	FORCED	OPF	-REC	YDS	TD	OUT-		
S.Darnold				1		1		0	0	0	0		0	0	0		0	
J.Nailor				1		1		0	0	0	0		0	0	0		0	
B.Murphy				0	)	0		0	0	0	1		0	0	0		0	
C Diameter:						^		^	^		^						^	

FUMBLES	FUM	LUST	OWN-REC	YDS	טו	FORCED	OPP-REC	YDS	טו	001-805
S.Darnold	1	1	0	0	0	0	0	0	0	0
J.Nailor	1	1	0	0	0	0	0	0	0	0
B.Murphy	0	0	0	0	0	1	0	0	0	0
C.Bynum	0	0	0	0	0	0	1	0	0	0
Total	2	2	0	0	0	1	1	0	0	0
Green Bay Packers										
	F1154	LOCT	OWN DEC	VDC		FORCER		VDC	-	OUT DDG

FUMBLES		.OST	OWN-REC	YDS	TD	FORCED	OPP-REC	YDS	TD	OUT-BDS
T.Kraft	1	1	0	0	0	0	0	0	0	0

# **Final Individual Statistics**

K.Nixon	0	0	0	0	0	1	0	0	0	0
E.Cooper	0	0	0	0	0	0	1	4	0	0
B.Melton	0	0	0	0	0	0	1	0	0	0
Total	1	1	0	Λ	n	1	2	4	0	0

# **Final Team Statistics**

	Visitor Vikings	Home Packers
TOTAL FIRST DOWNS	22	24
By Rushing	8	3
By Passing	11	19
By Penalty	3	2
THIRD DOWN EFFICIENCY	4-11-36,4%	4-12-33.3%
FOURTH DOWN EFFICIENCY	0-1-0.0%	0-2-0.0%
TOTAL NET YARDS	374	465
Total Offensive Plays (inc. times thrown passing)	64	74
Average gain per offensive play	5.8	6.3
NET YARDS RUSHING	120	86
Total Rushing Plays	34	19
Average gain per rushing play	3.5	4,5
Tackles for a loss-number and yards	3-8	2-3
NET YARDS PASSING	254	379
Times thrown - yards lost attempting to pass	2-21	1-10
Gross yards passing	275	389
PASS ATTEMPTS-COMPLETIONS-HAD INTERCEPTED	28-20-1	54-32-3
Avg gain per pass play (inc.# thrown passing)	8.5	6.9
KICKOFFS Number-In End Zone-Touchbacks	6-6-6	5-2-2
PUNTS Number and Average	5-45.0	3-60.0
Had Blocked	0	0
FGs - PATs Had Blocked	0-0	0-0
Net Punting Average	40.8	56.7
TOTAL RETURN YARDAGE (Not Including Kickoffs)	38	1
No. and Yards Punt Returns	2-10	1-1
No. and Yards Kickoff Returns	2-41	0-0
No. and Yards Interception Returns	3-28	1-0
PENALTIES Number and Yards	7 <b>-</b> 55	8-68
FUMBLES Number and Lost	2-2	1-1
TOUCHDOWNS	4	4
Rushing	1	0
Passing	3	4
EXTRA POINTS Made-Attempts	4-4	4-4
Kicking Made-Attempts	4-4	3-3
Passing Made-Attempts	0-0	1-1
FIELD GOALS Made-Attempts	1-1	0-2
RED ZONE EFFICIENCY	3-5-60%	4-5-80%
GOAL TO GO EFFICIENCY	3-3-100%	1-1-100%
SAFETIES	0	0
FINAL SCORE	31	29
TIME OF POSSESSION	32:15	27:45

# **Ball Possession And Drive Chart**

Min	nesota	Vibi	nac
MILL	mesota	I VIKI	nas

#	Time Recd	Time Lost		How Ball Obtained	Drive Began	# Play	Yds Gain	Yds Pen	Net Yds	1st Down	Last Scrm	How Given Up
1	15:00	11:53	3:07	Kickoff	MIN 27	6	78	<b>-</b> 5	73	3	GB 29	Touchdown
2	6:47	1:37	5:10	Missed FG	MIN 27	8	44	29	73	6	* GB 2	Touchdown
3	0:20	11:50	3:30	Interception	GB 46	7	46	0	46	4	* GB 7	Touchdown
4	8:04	7:01	1:03	Missed FG	MIN 39	3	2	0	2	0	MIN 41	Punt
5	5:55	5:28	0:27	Interception	GB 4	1	14	-10	4	1	* GB 14	Touchdown
6	2:03	1:11	0:52	Downs	MIN 34	3	9	0	9	0	MIN 43	Punt
7	0:15	0:00	0:15	Kickoff	MIN 20	1	-1	0	-1	0	MIN 20	End of Half
8	13:53	10:18	3:35	Punt	MIN 18	7	62	0	62	3	GB 20	Interception
9	9:16	6:28	2:48	Punt	MIN 44	4	12	0	12	1	GB 44	Punt
10	3:02	0:33	2:29	Downs	MIN 33	3	14	<b>-</b> 5	9	0	MIN 42	Punt
11	11:38	10:43	0:55	Kickoff	MIN 30	2	-6	0	<del>-</del> 6	0	MIN 32	Fumble
12	10:16	6:50	3:26	Kickoff	MIN 30	7	55	0	55	2	* GB 15	Field Goal
13	6:13	4:31	1:42	Interception	MIN 20	3	4	0	4	0	MIN 24	Punt
14	4:18	2:18	2:00	Fumb <b>l</b> e	GB 42	8	43	<b>-</b> 5	38	2	* GB 4	Downs
15	0:56	0:00	0:56	Kickoff	GB 47	2	<del>-</del> 2	0	-2	0	GB 48	End of Game

(583) Average MIN 39

Green	Bay	Packers
-------	-----	---------

#	Time Recd	Time Lost		How Ball Obtained	Drive Began	# Play	Yds Gain	Yds Pen	Net Yds	1st Down	Last Scrm	How Given Up
1	11:53	6:47	5:06	Kickoff	GB 30	10	56	<b>-</b> 5	51	3	* MIN 19	Missed FG
2	1:37	0:20	1:17	Kickoff	GB 30	3	3	0	3	0	GB 33	Interception
3	11:50	8:04	3:46	Kickoff	GB 30	7	19	20	39	2	MIN 31	Missed FG
4	7:01	5:55	1:06	Punt	GB 6	3	13	0	13	1	GB 19	Interception
5	5:28	2:03	3:25	Kickoff	GB 30	10	36	0	36	3	MIN 34	Downs
6	1:11	0:39	0:32	Punt	GB 16	3	7	0	7	0	GB 23	Punt
7	0:39	0:15	0:24	Muffed Punt	MIN 3	2	17	-14	3	1	* MIN 15	Touchdown
8	15:00	13:53	1:07	Kickoff	GB 30	3	6	0	6	0	GB 36	Punt
9	10:18	9:16	1:02	Interception	GB 2	3	4	0	4	0	GB 6	Punt
10	6:28	3:02	3:26	Punt	GB 20	10	58	-10	48	3	MIN 32	Downs
11	0:33	11:38	3:55	Punt	GB 11	11	89	0	89	5	* MIN 6	Touchdown
12	10:43	10:16	0:27	Fumble	MIN 20	2	20	0	20	1	* MIN 13	Touchdown
13	6:50	6:13	0:37	Kickoff	GB 30	2	36	0	36	1	MIN 34	Interception
14	4:31	4:18	0:13	Punt	GB 37	2	5	0	5	0	GB 37	Fumble
15	2:18	0:56	1:22	Downs	GB 4	5	96	0	96	4	* MIN 17	Touchdown

(453) Average GB 30

* inside opponent's 20	*	inside	opponent	5 20
------------------------	---	--------	----------	------

Time of	Possession by Quarter	1st	2nd	3rd	4th	ОТ	Total
Visitor	Minnesota Vikings	8:37	5:47	8:52	8:59		32:15
Home	Green Bay Packers	6:23	9:13	6:08	6:01		27:45

Vikings: 4 - MIN 27

Packers: 6 - GB 30

Kickoff Drive No.-Start Average

# **Final Defensive Statistics**

Minnesota Vikings			R	egular	Defens	ive Pl	ays					S	pecial	Team	s			Misc		
	TKL	AST	сомв	SK	/ YDS	TFL	Q	IN	PD	FF	FR	TKL	AST	FF	FR	BL	TKL	AST	FF	FR
B.Cashman	6	5	11	0	0	1	2	0	1	0	0	0	0	0	0	0	0	0	0	0
C.Bynum	6	1	7	0	0	0	0	0	2	0	1	0	0	0	0	0	0	0	0	0
B.Murphy	5	2	7	0	0	0	0	1	2	1	0	0	0	0	0	0	0	0	0	0
H.Phillips	2	4	6	0	0	0	1	0	0	0	0	0	0	0	0	0	0	0	0	0
J.Greenard	4	1	5	0	0	0	1	0	0	0	0	0	0	0	0	0	0	0	0	0
J.Metellus	2	3	5	0	0	0	0	0	1	0	0	0	0	0	0	0	0	0	0	0
H.Smith	4	0	4	0	0	0	0	0	1	0	0	0	0	0	0	0	0	0	0	0
A.Van Ginkel	4	0	4	0	0	0	0	0	0	0	0	0	0	0	0	0	0	0	0	0
S.Griffin	3	0	3	0	0	0	0	1	3	0	0	0	0	0	0	0	0	0	0	0
J.Bullard	2	1	3	0	0	0	2	0	0	0	0	0	0	0	0	0	0	0	0	0
P.Jones	1	2	3	1	10	1	2	0	0	0	0	0	0	0	0	0	0	0	0	0
K.Grugier-Hill	1	1	2	0	0	0	0	1	1	0	0	0	0	0	0	0	0	0	0	0
J.Tillery	1	1	2	0	0	1	0	0	0	0	0	0	0	0	0	0	0	0	0	0
Ji.Ward	0	0	0	0	0	0	2	0	0	0	0	0	0	0	0	0	0	0	0	0
S.Gilmore	0	0	0	0	0	0	0	0	1	0	0	0	0	0	0	0	0	0	0	0
A.Evans	0	0	0	0	0	0	0	0	0	0	0	1	0	0	0	0	0	0	0	0
A.Jones	0	0	0	0	0	0	0	0	0	0	0	0	0	0	0	0	1	0	0	0
Total	41	21	62	1	10	3	10	3	12	1	1	1	0	0	0	0	1	0	0	0

TKL = Tackle AST = Assist COMB = Combined QH=QB Hit IN = Interception PD = Pass Defense FF = Forced Fumble FR = Fumble Recovery

Green Bay Packers			R	egular	Defens	ive Pla	ays					9	Special '	Team	ıs			Misc		
	TKL	AST	сомв	SK	/ YDS	TFL	QН	IN	PD	FF	FR	TKL	AST	FF	FR	BL	TKL	AST	FF	FR
Q.Walker	6	2	8	1	13	1	1	0	0	0	0	0	0	0	0	0	0	0	0	0
E.Stokes	6	1	7	0	0	0	0	0	0	0	0	0	0	0	0	0	0	0	0	0
K.Nixon	5	2	7	1	8	1	1	0	0	1	0	0	0	0	0	0	0	0	0	0
I.McDuffie	2	4	6	0	0	0	0	0	1	0	0	1	0	0	0	0	0	0	0	0
E.Cooper	4	0	4	0	0	1	0	0	0	0	1	0	0	0	0	0	0	0	0	0
R.Gary	4	0	4	0	0	0	0	0	0	0	0	0	0	0	0	0	0	0	0	0
K.Clark	3	1	4	0	0	0	0	0	0	0	0	0	0	0	0	0	0	0	0	0
X.McKinney	2	2	4	0	0	0	0	1	1	0	0	0	0	0	0	0	0	0	0	0
J.Bullard	2	2	4	0	0	1	0	0	0	0	0	0	0	0	0	0	0	0	0	0
L.Van Ness	3	0	3	0	0	0	0	0	0	0	0	0	0	0	0	0	0	0	0	0
D.Wyatt	2	1	3	0	0	1	0	0	0	0	0	0	0	0	0	0	0	0	0	0
C.Ballentine	2	0	2	0	0	0	0	0	0	0	0	0	0	0	0	0	0	0	0	0
K.Brooks	1	1	2	0	0	0	0	0	0	0	0	0	0	0	0	0	0	0	0	0
Er.Wilson	1	1	2	0	0	0	0	0	0	0	0	0	0	0	0	0	0	0	0	0
T.Slaton	0	2	2	0	0	0	1	0	0	0	0	0	0	0	0	0	0	0	0	0
P.Smith	0	2	2	0	0	0	0	0	0	0	0	0	0	0	0	0	0	0	0	0
M.Heath	0	0	0	0	0	0	0	0	0	0	0	1	0	0	0	0	0	0	0	0
Z.Anderson	0	0	0	0	0	0	0	0	0	0	0	1	0	0	0	0	0	0	0	0
T.Hopper	0	0	0	0	0	0	0	0	0	0	0	0	1	0	0	0	0	0	0	0
B.Melton	0	0	0	0	0	0	0	0	0	0	0	0	0	0	1	0	0	0	0	0
C.Watson	0	0	0	0	0	0	0	0	0	0	0	0	0	0	0	0	1	0	0	0
E.Jenkins	0	0	0	0	0	0	0	0	0	0	0	0	0	0	0	0	1	0	0	0
J.Myers	0	0	0	0	0	0	0	0	0	0	0	0	0	0	0	0	0	1	0	0
Total	43	21	64	2	21	5	3	1	2	1	1	3	1	0	1	0	2	1	0	0

# **First Half Summary**

	PERIOD SCORES		TIME OF POSSESSION
Vikings	14 14 = 28	Vikings	14:24
Packers	0 7 = 7	Packers	15:36
		Scoring Plays	

Visitor	Home
7	0
14	0
21	0
28	0
28	7
	7 14 21 28

	Minnesota Vikings	Green Bay Packers
TOTAL FIRST DOWNS	14	10
First Downs Rushing-Passing-by Penalty	5-6-3	2-6-2
THIRD DOWN EFFICIENCY	2-4-50.0%	2-7-28.6%
TOTAL NET YARDS	192	151
Total Offensive Plays	29	36
NET YARDS RUSHING	56	43
NET YARDS PASSING	136	108
Gross Yards Passing	136	118
Times thrown-yards lost attempting to pass	0-0	1-10
Pass Attempts-Completions-Had Intercepted	15 - 11 - 0	24 - 12 - 2
Punts-Number and Average	2 - 47.0	1 - 74.0
Penalties-Number and Yards	5 - 45	7 - 58
Fumbles-Number and Lost	1 - 1	0 - 0
Red Zone Efficiency	3-3-100%	1-2-50%
Average Drive Start	MIN 42	GB 34

· · · · · · · · · · · · · · · · · · ·												-					
	М	innesot	a Vikir	ngs						Gre	en Bay	Packe	ers				
RUSHING			ATT	YDS	AV	G	LG	TD	RUSHING			ATT	YDS	AVC	3	LG	TD
A.Jones			9	36	4.	.0	17	0	J.Jacobs			5	26	5.	2	13	0
S.Darnold			2	8	4.	.0	9	0	Em Wilson			4	9	2.	3	5	0
J.Addison			1	7	7.	.0	7	1	J.Love			1	6	6.0	0	6	0
T.Chandler			2	5	2.	.5	3	0	J.Reed			1	2	2.0	0	2	0
Total			14	56	4.	.0	17	1	Total			11	43	3.	9	13	0
PASSING	ATT	СМР	YDS	SK/YD	TD	LG	IN	RT	PASSING	ATT	СМР	YDS	SK/YD	TD	LG	IN	RT
S.Darnold	15	11	136	0/0	3	31	0	140.6	J.Love	24	12	118	1/10	1	24	2	43.4
Total	15	11	136	0/0	3	31	0	140.6	Total	24	12	118	1/10	1	24	2	43.4
PASS RECEIVING		TAR	REC	YDS	AV	G	LG	TD	PASS RECEIVING		TAR	REC	YDS	AVC	3	LG	TD
AJones		2	2	24	12.	.0	12	0	J.Reed		3	3	47	15.	7	24	1
J.Jefferson		3	2	19	9.	.5	14	1	R.Doubs		7	3	29	9.	7	20	0
J.Mundt		2	2	15	7.	.5	9	0	L.Musgrave		3	3	13	4.	3	5	0
J.Nailor		1	1	31	31.	.0	31	0	T.Kraft		4	2	22	11.0	0	21	0
J.Addison		2	1	29	29.	.0	29	1	J.Jacobs		1	1	7	7.0	0	7	0
T.Chandler		1	1	8	8.	.0	8	0	D.Wicks		3	0	0	0.0	0	0	0
T.Sherfield		1	1	8	8.	.0	8	0	Em.Wilson		1	0	0	0.0	0	0	0
J.Oliver		1	1	2	2.	.0	2	1	B.Melton		1	0	0	0.0	0	0	0
B.Powell		2	0	0	0.	.0	0	0	C.Watson		1	0	0	0.0	0	0	0
Total		15	11	136	12.	4	31	3	Total		24	12	118	9.	8	24	1

Minnesota Vikings Regular Defensive Plays Special Teams Misc

# **First Half Summary**

	TKL	AST	сомв	SK	/ YDS	TFL	Q	IN	PD	FF	FR	TKL	AST	FF	FR	BL	TKL	AST	FF	FR
H.Phillips	2	4	6	0	0	0	0	0	0	0	0	0	0	0	0	0	0	0	0	0
B.Cashman	4	1	5	0	0	1	2	0	1	0	0	0	0	0	0	0	0	0	0	0
B.Murphy	2	2	4	0	0	0	0	0	1	0	0	0	0	0	0	0	0	0	0	0
A.Van Ginkel	3	0	3	0	0	0	0	0	0	0	0	0	0	0	0	0	0	0	0	0
Total	11	7	18	0	0	1	2	0	2	0	0	0	0	0	0	0	0	0	0	0

Green Bay Packers			R	egular	Defens	ive Pl	ays					s	pecial '	Team	ıs			Misc		
	TKL	AST	сомв	SK	/ YDS	TFL	QН	IN	PD	FF	FR	TKL	AST	FF	FR	BL	TKL	AST	FF	FR
K.Nixon	3	1	4	0	0	0	0	0	0	0	0	0	0	0	0	0	0	0	0	0
I.McDuffie	2	1	3	0	0	0	0	0	1	0	0	0	0	0	0	0	0	0	0	0
D.Wyatt	2	1	3	0	0	1	0	0	0	0	0	0	0	0	0	0	0	0	0	0
E.Cooper	2	0	2	0	0	0	0	0	0	0	0	0	0	0	0	0	0	0	0	0
Total	9	3	12	0	0	1	0	0	1	0	0	0	0	0	0	0	0	0	0	0

Play By Play	First Quarter	9/29/2024
GB wins the coin to	ass and elects to defer. MIN elects to Receive, and GB elects to defend the north goal.	
B.Narveson kicks 6	4 yards from GB 35 to MIN 1. M.Gaskin to MIN 27 for 26 yards (M.Heath, T.Hopper).	
_	s at 15:00, (1st play from scrimmage 14:54)	
1-10-MIN 27	(14:54) A.Jones left end to MIN 32 for 5 yards (K.Nixon).	
2-5-MIN 32	(14:15) S.Darnold pass short left to A.Jones to MIN 44 for 12 yards (J.Bullard; I.McDuffie).	P1
1-10-MIN 44	(13:33) A.Jones left end to MIN 45 for 1 yard (D.Wyatt, K.Clark).	
2-9-MIN 45	(12:51) (Shotgun) S.Darnold pass incomplete short left to J.Jefferson (I.McDuffie).	
3-9-MIN 45	(12:43) (Shotgun) PENALTY on MIN, Delay of Game, 5 yards, enforced at MIN 45 - No Play.	
3-14-MIN 40	(12:43) (Shotgun) S.Darnold pass deep right to J.Nailor to GB 29 for 31 yards (E.Stokes; X.McKinney).	P2
1-10-GB 29	(11:59) (Shotgun) S.Darnold pass deep right to J.Addison for 29 yards, TOUCHDOWN.	P3
	Penalty on GB-K.Enagbare, Defensive Offside, declined.	
	W.Reichard extra point is GOOD, Center-A.DePaola, Holder-R.Wright.	
Timeout at 11:53.		
	MIN 7 GB 0, 6 plays, 73 yards, 3:07 drive, 3:07 clapsed	
W.Reichard kicks 6	5 yards from MIN 35 to end zone, Touchback to the GB 30.	
Green Bay Packer	s at 11:53	
1-10-GB 30	(11:53) (Shotgun) J.Jacobs right guard to GB 38 for 8 yards (B.Cashman, H.Phillips).	
2-2-GB 38	(11:11) (Shotgun) J.Love pass short left to L.Musgrave to GB 42 for 4 yards (B.Murphy; B.Cashman).	P1
1-10-GB 42	(10:34) (Shotgun) Em. Wilson left tackle to GB 45 for 3 yards (H.Phillips).	
2-7-GB 45	(9:56) J.Jacobs left guard to MIN 42 for 13 yards (H.Smith, B.Murphy).	R2
1-10-MIN 42	(9:17) (Shotgun) J.Reed right end to MIN 40 for 2 yards (B.Cashman, J.Bullard).	
2-8-MIN 40	(8:40) (Shotgun) J.Love pass short middle to J.Reed to MIN 16 for 24 yards (H.Smith).	P3
1-10-MIN 16	(7:55) (Shotgun) J.Love pass short left to T.Kraft to MIN 15 for 1 yard (A.Van Ginkel).	
2-9-MIN 15	(7:12) J.Jacobs left tackle to MIN 14 for 1 yard (J.Greenard, J.Tillery).	
	Timeout #1 by MIN at 06:56.	
3-8-MIN 14	(6:56) (Shotgun) PENALTY on GB-E.Jenkins, False Start, 5 yards, enforced at MIN 14 - No Play.	
3-13-MIN 19	(6:56) (Shotgun) J.Love pass incomplete short middle to D.Wicks.	
4-13-MIN 19	(6:52) B.Narveson 37 yard field goal is No Good, Hit Right Upright, Center-M.Orzech, Holder-D.Whelan.	
Timeout at 06:47.		
Minnesota Vikings	s at 6:47	
1-10-MIN 27	(6:47) A.Jones up the middle to MIN 44 for 17 yards (E.Stokes, X.McKinney).	R4
	PENALTY on GB-E.Cooper, Face Mask, 15 yards, enforced at MIN 44.	X5
1-10-GB 41	(6:26) A.Jones right tackle to GB 40 for 1 yard (E.Cooper).	
2-9-GB 40	(5:46) (Shotgun) S.Darnold pass short left to J.Addison to GB 34 for 6 yards (E.Stokes).	
	PENALTY on GB-D.Wyatt, Defensive Offside, 5 yards, enforced at GB 40 - No Play.	
2-4-GB 35	(5:30) A.Jones up the middle to GB 32 for 3 yards (I.McDuffie, K.Nixon).	
3-1-GB 32	(4:47) (Shotgun) S.Darnold scrambles left end pushed ob at GB 23 for 9 yards (J.Bullard).	R6
1-10-GB 23	(4:03) PENALTY on MIN, Delay of Game, 5 yards, enforced at GB 23 - No Play.	
1-15-GB 28	(3:49) (Shotgun) S.Darnold pass short left to J.Jefferson ran ob at GB 23 for 5 yards (I.McDuffie).	
2-10-GB 23	(3:12) (Shotgun) S.Darnold pass short left to T.Chandler to GB 15 for 8 yards (L.Van Ness).	
3-2-GB 15	(2:29) (Shotgun) S.Darnold pass incomplete short left to J.Jefferson.	
	PENALTY on GB-E.Stokes, Defensive Pass Interference, 12 yards, enforced at GB 15 - No Play.	X7
<u>1-3-GB 3</u>	(2:25) S.Darnold pass incomplete short middle to J.Jefferson.	
	PENALTY on GB-K.Nixon, Defensive Holding, 2 yards, enforced at GB 3 - No Play.	X8
<u>1-1-GB 1</u>	(2:19) A.Jones left end to GB 2 for -1 yards (D.Wyatt, K.Brooks).	
2-2-GB 2	(1:41) S.Darnold pass short left to J.Oliver for 2 yards, TOUCHDOWN.	P9
	W.Reichard extra point is GOOD, Center-A.DePaola, Holder-R.Wright.	
Timeout at 01:37.	W.Reichard extra point is GOOD, Center-A.DePaola, Holder-R.Wright.	

W.Reichard kicks 65 yards from MIN 35 to end zone, Touchback to the GB 30.

# Green Bay Packers at 1:37

1-10-GB 30	(1:37) (Shotgun	) J.Jacobs left end to	GB 28 for -2 yard	(B.Cashman).
------------	-----------------	------------------------	-------------------	--------------

2-12-GB 28 (1:01) J.Love pass short middle to L.Musgrave to GB 33 for 5 yards (A.Van Ginkel, K.Grugier-Hill) [J.Bullard].

3-7-GB 33 (23) (No Huddle, Shotgun) J.Love pass short middle intended for C.Watson INTERCEPTED by K.Grugier-Hill at GB 46. K.Grugier-Hill to GB 46 for no gain (C.Watson). GB-C.Watson was injured during the play.

Timeout at 00:20.

# Minnesota Vikings at 0:20

1-10-GB 46 (:20) S.Darnold pass short left to J.Mundt to GB 37 for 9 yards (E.Cooper).

END OF QUARTER		Time	F	irst D	owns		Effici	encies
	Score	Poss	R	P	X	T	3 Down	4 Down
Minnesota Vikings	14	8:37	2	4	3	9	2/2	0/0
Green Bay Packers	0	6:23	1	2	0	3	0/2	0/0

	Minnesora Vikings vs Green Bay Packers at Lambeau Field	
Play By Play Minnesota Vikings of		/29/2024
	** Injury Update: GB-C.Watson return is Questionable.	
2-1-GB 37	(15:00) (Shotgun) A.Jones up the middle to GB 34 for 3 yards (Q.Walker).	R10
1-10-GB 34	(14:35) (No Huddle, Shotgun) S.Darnold pass short right to T.Sherfield to GB 26 for 8 yards (K.Nixon).	
2-2-GB 26	(14:03) A.Jones left end to GB 22 for 4 yards (D.Wyatt; P.Smith).	R11
1-10-GB 22	(13:23) A.Jones right guard to GB 19 for 3 yards (K.Clark, Er.Wilson).	
2-7-GB 19	(12:41) (Shotgun) S.Darnold pass short right to A.Jones to GB 7 for 12 yards (Q.Walker).	P12
	Timeout #2 by MIN at 11:54.	
1-7-GB 7	(11:54) J.Addison right end for 7 yards, TOUCHDOWN.	R13
	W.Reichard extra point is GOOD, Center-A.DePaola, Holder-R.Wright.	
Timeout at 11:50.		_
	MIN 21 GB 0, 7 plays, 46 yards, 3:30 drive, 3:10 elapsed	
W.Reichard kicks 65	yards from MIN 35 to end zone, Touchback to the GB 30.	
Green Bay Packers	at 11:50	
1-10-GB 30	(11:50) (Shotgun) J.Love pass deep middle to R.Doubs to 50 for 20 yards (B.Murphy).	P4
1-10-50	(11:12) (Shotgun) Em. Wilson up the middle to GB 49 for -1 yards (J. Tillery, H. Phillips).	
2-11-GB 49	(10:30) (Shotgun) J.Love pass short right to J.Reed to MIN 43 for 8 yards (B.Cashman).	
3-3-MIN 43	(9:51) (No Huddle, Shotgun) J.Love pass incomplete deep right to J.Reed.	
	PENALTY on MIN-J.Metellus, Defensive Pass Interference, 20 yards, enforced at MIN 43 - No Play.	X5
1-10-MIN 23	(9:45) (Shotgun) Em. Wilson left guard to MIN 21 for 2 yards (H. Phillips, P. Jones).	
2-8-MIN 21	(9:02) (Shotgun) J.Love sacked at MIN 31 for -10 yards (P.Jones).	
3-18-MIN 31	(8:14) (Shotgun) J.Love pass incomplete deep left to T.Kraft (C.Bynum).	
4-18-MIN 31	(8:09) B.Narveson 49 yard field goal is No Good, Wide Right, Center-M.Orzech, Holder-D.Whelan.	
Timeout at 08:04.		
Minnesota Vikings	at 8:04	
1-10-MIN 39	(8:04) S.Darnold pass incomplete short middle to J.Addison.	
2-10-MIN 39	(7:58) (No Huddle, Shotgun) T.Chandler right tackle to MIN 41 for 2 yards (K.Brooks).	
3-8-MIN 41	(7:14) (Shotgun) S.Darnold pass incomplete deep left to B.Powell.	
4-8-MIN 41	(7:09) R.Wright punts 53 yards to GB 6, Center-A.DePaola, downed by MIN-A.Evans.	
Timeout at 07:01.		
Green Bay Packers	at 7:01	
1-10-GB 6	(7:01) (Shotgun) J.Jacobs up the middle to GB 12 for 6 yards (J.Bullard, H.Phillips).	
2-4-GB 12	(6:42) (No Huddle, Shotgun) J.Love pass short left to R.Doubs pushed ob at GB 19 for 7 yards (S.Griffin).	P6
1-10-GB 19 Minnesota Vikings	(6:05) (Shotgun) J.Love pass short left intended for R.Doubs INTERCEPTED by S.Griffin [B.Cashman] at GB 32. S.Griffin to GB 4 for 28 yard (E.Jenkins, J.Mvers).	ls
1-4-GB 4	(5:55) A.Jones up the middle to GB 3 for 1 yard (E.Williams, K.Nixon).	
1-4-OB 4	PENALTY on MIN-B.O'Neill, Offensive Holding, 10 yards, enforced at GB 4 - No Play,	
1-14-GB 14	(5:32) (Shotgun) S.Darnold pass short right to J.Jefferson for 14 yards, TOUCHDOWN.	P14
1-14-GB 14	W.Reichard extra point is GOOD, Center-A.DePaola, Holder-R.Wright.	F14
Timeout at 05:28.	w.reienaru extra point is GOOD, Ceiner-A.Deraoia, riouer-rc.wrigin.	
	MIN 28 GB 0, 1 plays, 4 yards, 0:27 drive, 9:32 elapsed	
W.Reichard kicks 65	yards from MIN 35 to end zone, Touchback to the GB 30.	
Green Bay Packers	at 5:28	
1-10-GB 30	(5:28) (Shotgun) J.Love pass incomplete short right to T.Kraft [B.Cashman].	
2-10-GB 30	(5:22) (Shotgun) J.Love pass incomplete short left to Em.Wilson (B.Cashman).	
3-10-GB 30	(5:18) (Shotgun) J.Love pass short right to T.Kraft to MIN 49 for 21 yards (C.Bynum) [Ji.Ward].	P7
1-10-MIN 49	(4:35) (Shotgun) Em. Wilson right guard to MIN 44 for 5 yards (J. Greenard, H. Phillips).	
2-5-MIN 44	(3:54) (Shotgun) J.Love pass short right to L.Musgrave to MIN 40 for 4 yards (S.Griffin).	
3-1-MIN 40	(3:13) PENALTY on GB-Em. Wilson, False Start, 5 yards, enforced at MIN 40 - No Play.	
3-6-MIN 45	(2:52) (Shotgun) J.Love scrambles up the middle to MIN 39 for 6 yards (A.Van Ginkel).	R8

	PENALTY on MIN-J.Greenard, Illegal Use of Hands, 5 yards, enforced at MIN 39.
1-10-MIN 34	(2:27) (Shotgun) J.Love pass deep middle to R.Doubs to MIN 17 for 17 yards (H.Smith). Minnesota challenged the pass completion ruling, and the play was REVERSED.
2-10-MIN 34	(Shotgun) J.Love pass incomplete deep middle to R.Doubs (H.Smith). (2-23) (Shotgun) J.Love pass incomplete deep middle to D.Wicks. Green Bay challenced the incomplete pass ruling, and the play was Upheld. The ruling on the field stands, (Timeout #1.)
3-10-MIN 34	(2:16) (Shotgun) J.Love pass incomplete deep left to D.Wicks (S.Griffin) [P.Jones].
4-10-MIN 34	(2:11) (Shotgun) J.Love pass incomplete deep middle to B.Melton (B.Murphy).

### Minnesota Vikings at 2:03

1-10-MIN 34	(2:03) (Shotgun) T.Chandler right guard to MIN 37 for 3 yards (R.Gary).
1 10 1111111	(2.05) (Oliolgan) Troublater right gallet to Print 57 for 5 yards (10 olis)).

#### Two-Minute Warning

2-7-MIN 37	(1:59) (Shotgun) S.Darnold pass short left to J.Mundt to MIN 43 for 6 yards (K.Nixon).	
3-1-MIN 43	(1:21) (Shotgun) S.Darnold pass incomplete short middle to B.Powell. MIN-B.Powell was injured during the play.	
	Timeout #3 by MIN at 01:17.	
4-1-MIN 43	(1:17) R.Wright punts 41 yards to GB 16, Center-A.DePaola, fair catch by J.Reed.	

# Green Bay Packers at 1:11

1-10-GB 16	(1:11) (Shotgun) J.Love pass incomplete short middle to R.Doubs (C.Bynum).
2-10-GB 16	(1:07) (Shotgun) J.Love pass short left to J.Jacobs pushed ob at GB 23 for 7 yards (C.Bynum).
3-3-GB 23	(:58) (Shotgun) J.Love pass incomplete deep right to R.Doubs.
4-3-GB 23	(:50) D.Whelan punts 59 yards to MIN 18, Center-M.Orzech. J.Nailor MUFFS catch, RECOVERED by GB-B.Melton at MIN 3.

### Green Bay Packers at 0:39

1-3-MIN 3 (:39) (Shotgun) J.Love pass short middle to R.Doubs to MIN 1 for 2 yards (B.Murphy).

PENALTY on GB, Unsportsmanlike Conduct, 14 yards, enforced at MIN 1.

Timeout #2 by GB at 00:20.

2-15-MIN 15 (:20) (Shotgun) J.Love pass short right to J.Reed for 15 yards, TOUCHDOWN.

B.Narveson extra point is GOOD, Center-M.Orzech, Holder-D.Whelan.

# MIN 28 GB 7, 2 plays, 3 yards, 0:24 drive, 14:45 elapsed

B.Narveson kicks 58 yards from GB 35 to MIN 7. M.Gaskin MUFFS catch, and recovers at MIN 5. M.Gaskin to MIN 20 for 15 yards (Z.Anderson).

# Minnesota Vikings at 0:15, (1st play from scrimmage 0:08)

1-10-MIN 20 (:08) S.Darnold kneels to MIN 19 for -1 yards.

END OF QUARTER		Time	First Downs				Efficiencies	
	Score	Poss	R	P	$\mathbf{X}$	T	3 Down	4 Down
Minnesota Vikings	28	5:47	3	2	0	5	0/2	0/0
Green Bay Packers	7	9:13	1	4	2	7	2/5	0/1

Х9

P10

Third Ouarter Play By Play 9/29/2024 GB elects to Receive, and MIN elects to defend the North goal. W.Reichard kicks 65 yards from MIN 35 to end zone, Touchback to the GB 30. Green Bay Packers at 15:00 1-10-GB 30 (15:00) (Shotgun) J.Jacobs left guard to GB 33 for 3 yards (J.Bullard). 2-7-GB 33 (14:28) (Shotgun) J.Love pass short left to J.Jacobs to GB 36 for 3 yards (J.Greenard). 3-4-GB 36 (14:03) (No Huddle, Shotgun) J.Love pass short left to D.Wicks ran ob at GB 47 for 11 yards. Minnesota challenged the pass completion ruling, and the play was REVERSED. (No Huddle, Shotgun) J.Love pass incomplete short left to D.Wicks. 4-4-GB 36 (14:00) D.Whelan punts 46 yards to MIN 18, Center-M.Orzech, fair catch by B.Powell. \*\* Injury Update: MIN-B.Powell has returned to the Minnesota Vikings at 13:53 1-10-MIN 18 (13:53) A.Jones up the middle to MIN 18 for no gain (K.Clark). 2-10-MIN 18 (13:16) S.Darnold pass incomplete deep left to J.Jefferson. 3-10-MIN 18 (13:10) (Shotgun) S.Darnold pass deep left to J.Addison to MIN 43 for 25 yards (E.Stokes). P15 (12:28) A.Jones left end to GB 41 for 16 yards (E.Cooper). 1-10-MIN 43 R16 1-10-GB 41 (11:54) (No Huddle, Shotgun) S.Darnold scrambles left end ran ob at GB 29 for 12 yards (E.Stokes). R17 \*\* Injury Undate: GB-C Watson is Out of the game 1-10-GB 29 (11:10) A.Jones left guard to GB 20 for 9 yards (X.McKinney, I.McDuffie). 2-1-GB 20 (10:24) (Shotgun) S.Darnold pass deep left intended for A.Jones INTERCEPTED by X.McKinney at GB 2. X.McKinney ran ob at GB 2 for no The Replay Official reviewed the interception ruling, and the play was Upheld. The ruling on the field stands. Green Bay Packers at 10:18 1-10-GB 2 (10:18) (Shotgun) J.Jacobs right tackle to GB 6 for 4 vards (K.Grugier-Hill). 2-6-GB 6 (9:38) (Shotgun) J.Love pass incomplete short right to J.Jacobs [J.Greenard]. 3-6-GB 6 (9:32) (Shotgun) J.Love pass incomplete short right to D.Wicks [Ji.Ward]. 4-6-GB 6 (9:28) D.Whelan punts 60 yards to MIN 34, Center-M.Orzech. B.Powell to MIN 44 for 10 yards (LMcDuffie). Timeout at 09:16 Minnesota Vikings at 9:16 1-10-MIN 44 (9:16) A.Jones right end to GB 43 for 13 yards (C.Ballentine, Q.Walker). R18 (8:38) A.Jones right end to GB 45 for -2 yards (J.Bullard). 1-10-GB 43 2-12-GB 45 (7:57) (Shotgun) S.Darnold sacked at MIN 42 for -13 yards (Q.Walker). 3-25-MIN 42 (7:14) (Shotgun) S.Darnold pass short middle to A.Jones to GB 44 for 14 yards (I.McDuffie; K.Nixon). 4-11-GB 44 (6:35) R.Wright punts 44 yards to end zone, Center-A.DePaola, Touchback. Timeout at 06:28. Green Bay Packers at 6:28 1-10-GB 20 (6:28) (Shotgun) J.Love pass short right to D.Wicks to GB 31 for 11 yards (J.Greenard). P11 1-10-GB 31 (6:02) (No Huddle, Shotgun) Em. Wilson right guard to GB 39 for 8 yards (J. Metellus). 2-2-GB 39 (5:43) (No Huddle, Shotgun) J.Love pass short right to D.Wicks pushed ob at GB 47 for 8 yards (B.Murphy). P12 1-10-GB 47 (5:19) (No Huddle, Shotgun) Em. Wilson up the middle to GB 49 for 2 yards (P.Jones; B.Cashman). 2-8-GB 49 (4:58) (No Huddle, Shotgun) J.Love pass short left to J.Reed to MIN 34 for 17 yards (C.Bynum). P13 1-10-MIN 34 (4:14) Em. Wilson left guard to MIN 11 for 23 yards (C.Bynum). PENALTY on GB-T.Kraft, Offensive Holding, 10 yards, enforced at MIN 32. 1.18 MIN 42 (3:50) (Shotgun) J.Love pass incomplete deep middle to B.Melton (J.Metellus). 2-18-MIN 42 (3:42) (Shotgun) J.Love pass incomplete short right to J.Reed. 3-18-MIN 42 (3:39) (Shotgun) J.Love pass short right to T.Kraft to MIN 32 for 10 yards (A.Van Ginkel, B.Cashman). 4-8-MIN 32 (3:12) (No Huddle, Shotgun) J.Love pass incomplete deep right to D.Wicks (S.Griffin) Minnesota Vikings at 3:02 1-10-MIN 33 (3:02) A.Jones right end to MIN 38 for 5 yards (L.Van Ness). 2-5-MIN 38 (2:22) PENALTY on MIN-B.Brandel, False Start, 5 yards, enforced at MIN 38 - No Play. 2-10-MIN 33 (2:05) (Shotgun) S.Darnold pass short left to J.Jefferson pushed ob at MIN 42 for 9 yards (Er.Wilson). 3-1-MIN 42 (1:25) T.Chandler left end to MIN 42 for no gain (Q.Walker).

Green Bay Packers at 0:33

(:41) R.Wright punts 47 yards to GB 11, Center-A.DePaola, out of bounds.

4-1-MIN 42

0/3

0/1

(:33) (Shotgun) J.Love pass short left to J.Reed to GB 23 for 12 yards (B.Cashman; C.Bynum). 1-10-GB 11 1-10-GB 23 (:09) (No Huddle, Shotgun) J.Love pass short middle to J.Jacobs to GB 31 for 8 yards (J.Metellus).

END OF QUARTER First Downs Efficiencies Poss R P X T 8:52 3 1 0 4 6:08 0 4 0 4 Score 3 Down 4 Down 1/3 Minnesota Vikings 28 0/0

7

Green Bay Packers

P14

	Minnesota Vikings vs Green Bay Packers at Lambeau Field	
Play By Play	Fourth Quarter	/29/2024
Green Bay Packers	continued.	
2-2-GB 31	(15:00) (Shotgun) J.Love pass incomplete short right to T.Kraft [J.Bullard].	
3-2-GB 31	(14:55) (Shotgun) J.Jacobs up the middle to GB 42 for 11 yards (H.Smith, J.Metellus).	R15
1-10-GB 42	(14:33) (No Huddle, Shotgun) J.Love pass short right to T.Kraft pushed ob at GB 45 for 3 yards (S.Griffin).	
2-7-GB 45	(14:08) (No Huddle, Shotgun) J.Love pass deep right to B.Melton pushed ob at MIN 27 for 28 yards (C.Bynum).	P16
1-10-MIN 27	(13:40) (No Huddle, Shotgun) J.Love pass short left to M.Heath ran ob at MIN 24 for 3 yards.	
2-7-MIN 24	(13:00) (No Huddle, Shotgun) J.Love pass short right to M.Heath to MIN 15 for 9 yards (B.Cashman).	P17
1-10-MIN 15	(12:35) (No Huddle, Shotgun) J.Love pass short middle to J.Jacobs to MIN 6 for 9 yards (B.Cashman).	
2-1-MIN 6	(11:49) (Shotgun) J.Love pass incomplete short right to J.Jacobs [H.Phillips].	
3-1-MIN 6	(11:42) (Shotgun) J.Love pass short middle to D.Wicks for 6 yards, TOUCHDOWN.	P18
	B.Narveson extra point is GOOD, Center-M.Orzech, Holder-D.Whelan.	
Timeout at 11:38.		
	MIN 28 GB 14, 11 plays, 89 yards, 3:55 drive, 3:22 elapsed	7
B.Narveson kicks 6:	5 yards from GB 35 to end zone, Touchback to the MIN 30.	
Minnesota Vikings	at 11:38	
1-10-MIN 30	(11:38) S.Darnold scrambles right end to MIN 32 for 2 yards (R.Gary).	
2-8-MIN 32 Green Bay Packers	(10:50) (Shotgun) S.Damold sacked at MIN 24 for -8 yards (K.Nixon). FUMBLES (K.Nixon) [K.Nixon], RECOVERED by GB-E.Cooper at MI 24. E.Cooper to MIN 20 for 4 yards (A.Jones).	ίΝ
1-10-MIN 20	(10:43) (Shotgun) J.Jacobs up the middle to MIN 13 for 7 yards (J.Metellus; B.Cashman).	
2-3-MIN 13	(10:22) (No Huddle, Shotgun) J.Love pass short left to T.Kraft for 13 yards, TOUCHDOWN.	P19
2-5-MIN 15	TWO-POINT CONVERSION ATTEMPT. J.Love pass to T.Kraft is complete. ATTEMPT SUCCEEDS.	117
Timeout at 10:16.	TWO FORTY CONVERGION TITLE HILL IN SECURE PLANT IS COMPINED. THE ENTER OF CELEBRAS.	
	MIN 28 GB 22, 2 plays, 20 yards, 0:27 drive, 4:44 elapsed	7
B.Narveson kicks 6:	5 yards from GB 35 to end zone, Touchback to the MIN 30.	
Minnesota Vikings		
1-10-MIN 30	(10:16) S.Darnold pass deep left to J.Jefferson to MIN 47 for 17 yards (K.Nixon).	P19
1-10-MIN 47	(9:36) S.Darnold pass short right to J.Oliver to GB 45 for 8 yards (Q.Walker, I.McDuffie).	
2-2-GB 45	(8:54) (No Huddle, Shotgun) S.Darnold pass short right to J.Jefferson to GB 18 for 27 yards (C.Ballentine). GB-D.Wyatt was injured during the	P20
Timeout at 08:42.	play.	
1-10-GB 18	(8:23) (Shotgun) S.Darnold pass short left to A.Jones pushed ob at GB 10 for 8 yards (Q.Walker).	
2-2-GB 10	(7:42) S.Darnold up the middle to GB 15 for -5 vards (E.Cooper).	
3-7-GB 15	(6:58) (Shotgun) S.Darnold pass incomplete short right.	
4-7-GB 15	(6:53) W.Reichard 33 yard field goal is GOOD, Center-A.DePaola, Holder-R.Wright.	
4 7 GB 13	MIN 31 GB 22, 7 plays, 55 yards, 3:26 drive, 8:10 elapsed	_
W.Reichard kicks 6	5 yards from MIN 35 to end zone, Touchback to the GB 30.	I
Green Bay Packers		
1-10-GB 30	(6:50) (Shotgun) J.Love pass deep right to D.Wicks pushed ob at MIN 34 for 36 yards (B.Murphy).	P20
1-10-MIN 34	(6:20) (No Huddle, Shotgun) J.Love pass deep right intended for D.Wicks INTERCEPTED by B.Murphy at MIN -4. Touchback.	120
Minnesota Vikings		
1-10-MIN 20	(6:13) (Shotgun) A.Jones up the middle to MIN 24 for 4 yards (L.Van Ness).	
2-6-MIN 24	(5:29) A.Jones right guard to MIN 24 for no gain (K.Clark, P.Smith).	
3-6-MIN 24	(4:44) (Shotgun) S.Darnold pass incomplete short left to J.Nailor.	
4-6-MIN 24	(4:40) R.Wright punts 40 yards to GB 36, Center-A.DePaola. K.Nixon to GB 37 for 1 yard (A.Evans).	
Green Bay Packers		
1-10-GB 37	(4:31) (Shotgun) J.Love pass incomplete short left to D.Wieks (S.Gilmore).	
2-10-GB 37	(4:27) (Shotgun) J.Love pass short right to T.Kraft to GB 44 for 7 yards (B.Murphy), FUMBLES (B.Murphy), RECOVERED by MIN-C.Bynum	1
	at GB 42.	
Minnesota Vikings		
Minnasata Vil-i	** Injury Update: GB-D.Wyatt return is Questionable.	
Minnesota Vikings	at 4:16	

1-10-GB 42	(4:18) A.Jones left tackle to GB 40 for 2 yards (Q.Walker, T.Slaton).	
	Timeout #1 by GB at 04:12.	
2-8-GB 40	(4:12) (Shotgun) PENALTY on MIN-J.Oliver, False Start, 5 yards, enforced at GB 40 - No Play.	
2-13-GB 45	(4:12) (Shotgun) A.Jones left guard to GB 44 for 1 yard (R.Gary, J.Bullard).	
	Timeout #2 by GB at 04:08.	
3-12-GB 44	(4:08) (Shotgun) S.Darnold pass incomplete short left to JJefferson. Minnesota challenged the incomplete pass ruling, and the play was REVERSED. (Shotgun) S.Darnold pass short left to JJefferson ran ob at GB 31 for 13 yards.	P21
1-10-GB 31	(4:04) S.Darnold pass deep middle to J.Addison to GB 13 for 18 yards (E.Stokes) [T.Slaton].	P22
1-10-GB 13	(3:17) A.Jones left end pushed ob at GB 8 for 5 yards (E.Stokes).	
2-5-GB 8	(3:11) A.Jones up the middle to GB 4 for 4 yards (X.McKinney, T.Slaton).	
	Timeout #3 by GB at 03:07.	
3-1-GB 4	(3:07) A.Jones left end to GB 4 for no gain (R.Gary).	
	Timeout #1 by MIN at 02:21.	
	** Injury Update: GB-D.Wyatt is Out of the game.	
4-1-GB 4	(2:21) J.Nailor left end to GB 4 for no gain (E.Stokes).	
Green Bay Packers a	t 2:18	
1-10-GB 4	(2:18) (Shotgun) Em.Wilson up the middle to GB 10 for 6 yards (J.Greenard; J.Metellus).	
2-4-GB 10	(2:01) (No Huddle, Shotgun) J.Love pass short left to R.Doubs ran ob at GB 20 for 10 yards.	P21
Two-Minute Warning		
1-10-GB 20	(1:56) (Shotgun) J.Love pass short middle to J.Reed to GB 41 for 21 yards (C.Bynum).	P22
<u>1-10-GB 41</u>	(1:35) (No Huddle, Shotgun) J.Love pass deep right to J.Reed to MIN 17 for 42 yards (H.Smith).	P23
1-10-MIN 17	(1:02) (No Huddle, Shotgun) J.Love pass deep middle to D.Wicks for 17 yards, TOUCHDOWN.	P24
	B.Narveson extra point is GOOD, Center-M.Orzech, Holder-D.Whelan.	
	Timeout #2 by MIN at 00:56.	
	MIN 31 GB 29, 5 plays, 96 yards, 1:22 drive, 14:04 elapsed	

D.Whelan kicks onside 12 yards from GB 35 to GB 47. J.Oliver (didn't try to advance) to GB 47 for no gain.

# Minnesota Vikings at 0:56, (1st play from scrimmage 0:55)

1-10-GB 47 (:55) S.Darnold kneels to GB 48 for -1 yards.

2-11-GB 48 (:32) S.Darnold kneels to GB 49 for -1 yards.

END OF QUARTER		Time			owns		Efficiencies	
	Score	Poss	R	P	X	T	3 Down	4 Down
Minnesota Vikings	31	8:59	0	4	0	4	1/4	0/1
Green Bay Packers	29	6:01	1	9	0	10	2/2	0/0

# **Miscellaneous Statistics Report**

# Minnesota Vikings vs Green Bay Packers 9/29/2024 at Lambeau Field

# Ten Longest Plays for Minnesota Vikings

Yards	Qtr	Play Start	Play Description
32	1	1-10-MIN 27	(6:47) A.Jones up the middle to MIN 44 for 17 yards (E.Stokes, X.McKinney). PENALTY on GB-E.Cooper, Face Mask, 15 yards, enforced at MIN 44.
31	1	3-14-MIN 40	(12:43) (Shotgun) S.Darnold pass deep right to J.Nailor to GB 29 for 31 yards (E.Stokes; X.McKinney).
29	1	1-10-GB 29	(11:59) (Shotgun) S.Darnold pass deep right to J.Addison for 29 yards, TOUCHDOWN. Penalty on GB-K.Enagbare, Defensive Offside, declined.
27	4	2-2-GB 45	(8:54) (No Huddle, Shotgun) S.Darnold pass short right to J.Jefferson to GB 18 for 27 yards (C.Ballentine). GB-D.Wyatt was injured during the play.
25	3	3-10-MIN 18	(13:10) (Shotgun) S.Darnold pass deep left to J.Addison to MIN 43 for 25 yards (E.Stokes).
18	4	1-10-GB 31	(4:04) S.Darnold pass deep middle to J.Addison to GB 13 for 18 yards (E.Stokes) [T.Slaton].
17	4	1-10-MIN 30	(10:16) S.Darnold pass deep left to J.Jefferson to MIN 47 for 17 yards (K.Nixon).
16	3	1-10-MIN 43	(12:28) A.Jones left end to GB 41 for 16 yards (E.Cooper).
14	2	1-14-GB 14	(5:32) (Shotgun) S.Darnold pass short right to J.Jefferson for 14 yards, TOUCHDOWN.
14	3	3-25-MIN 42	(7:14) (Shotgun) S.Darnold pass short middle to A.Jones to GB 44 for 14 yards (I.McDuffie; K.Nixon).
Ten Lo	ngest	Plays for Gree	en Bay Packers
Yards	Qtr	Play Start	Play Description
42	4	1-10-GB 41	(1:35) (No Huddle, Shotgun) J.Love pass deep right to J.Reed to MIN 17 for 42 yards (H.Smith).
20		4 40 60 30	(C.FO) (Ch.) - 2.71

# <u>Te</u>

W	O	DI CAA	Diana Danamination
Yards	OTT	Play Start	Play Description

ards/	Qtr	Play Start	Play Description
42	4	1-10-GB 41	(1:35) (No Huddle, Shotgun) J.Love pass deep right to J.Reed to MIN 17 for 42 yards (H.Smith).
36	4	1-10-GB 30	(6:50) (Shotgun) J.Love pass deep right to D.Wicks pushed ob at MIN 34 for 36 yards (B.Murphy).
28	4	2-7-GB 45	(14:08) (No Huddle, Shotgun) J.Love pass deep right to B.Melton pushed ob at MIN 27 for 28 yards (C.Bynum).
24	1	2-8-MIN 40	(8:40) (Shotgun) J.Love pass short middle to J.Reed to MIN 16 for 24 yards (H.Smith).
21	2	3-10-GB 30	(5:18) (Shotgun) J.Love pass short right to T.Kraft to MIN 49 for 21 yards (C.Bynum) [Ji.Ward].
21	4	1-10-GB 20	(1:56) (Shotgun) J.Love pass short middle to J.Reed to GB 41 for 21 yards (C.Bynum).
20	2	1-10-GB 30	(11:50) (Shotgun) J.Love pass deep middle to R.Doubs to 50 for 20 yards (B.Murphy).
17	3	2-8-GB 49	(4:58) (No Huddle, Shotgun) J.Love pass short left to J.Reed to MIN 34 for 17 yards (C.Bynum).
17	4	1-10-MIN 17	(1:02) (No Huddle, Shotgun) J.Love pass deep middle to D.Wicks for 17 yards, TOUCHDOWN.
15	2	2-15-MIN 15	(:20) (Shotgun) J Love pass short right to J Reed for 15 yards, TOUCHDOWN.

Touchdown Sco	ring Information	Offense	Defense	Special Teams
VISITOR	Minnesota Vikings	4	0	0
HOME	Green Bay Packers	4	0	0

# Player Scoring Information

Club	Player	TD	Rush TD	Rec K TD	O TD	Punt In	t TD	Fum TD	Misc TD	FG	ХP	2Pt Rush	2Pt Rec	Sfty	Points
MIN	J.Addison	0	1	1	0	0	0	0	0	0	0	0	0	0	12
MIN	W.Reichard	0	0	0	0	0	0	0	0	1	4	0	0	0	7
MIN	J.Jefferson	0	0	1	0	0	0	0	0	0	0	0	0	0	6
MIN	J.Oliver	0	0	1	0	0	0	0	0	0	0	0	0	0	6
GB	D.Wicks	0	0	2	0	0	0	0	0	0	0	0	0	0	12
GB	T.Kraft	0	0	1	0	0	0	0	0	0	0	0	1	0	8
GB	J.Reed	0	0	1	0	0	0	0	0	0	0	0	0	0	6
GB	B.Narveson	0	0	0	0	0	0	0	0	0	3	0	0	0	3


Possession Detail	First H	alf	Second	Half	Game	e
	Visitor	Home	Visitor	Home	Visitor	Home
Largest Lead	28	0	14	0	28	0
Drives Leading	6	0	8	0	14	0
Time of Possession Leading	11:17	0:00	17:51	0:00	29:08	0:00
Largest Deficit	0	-28	0	-14	0	<del>-</del> 28
Drives Trailing	0	7	0	8	0	15
Time of Possession Trailing	0:00	15:36	0:00	12:09	0:00	27:45
Times Score Tied Up		0		0		0
Lead Changes		1		0		1

# **Playtime Percentage**

Percent of playtime per player on offense, defense and special teams (Unofficial)

	Min	Percent of Inesota Vikir		r player or	offens	e, defense and special		<i>Unofficial)</i> en Bay Pack	orc		
		Offense	Defense	Special '	Taame		O.C	Offense	Defense	Special	Toame
B.Brandel	G	68 100%	Delense	5		R.Walker	т	76 100%	Deletise	5	17%
B.O'Neill	T	68 100%		5		S.Rhyan	G	76 100%		5	17%
C.Darrisaw	T	68 100%		5		Z.Tom	T	76 100%		5	17%
E.Ingram	G	68 100%		5	17%	E.Jenkins	G	76 100%		,	17 70
G.Bradbury	С	68 100%		3	17 /0	J.Love	QB	76 100% 76 100%			
S.Darnold	QB	68 100%					QB C	76 100% 76 100%			
J.Jefferson	WR	61 90%		1	20/-	J.Myers					200/
A.Jones	RB	56 82%		1	370	T.Kraft	TE	65 86%		8	28%
J.Oliver	TE	46 68%		3	10%	R.Doubs	WR	65 86%			
J. Addison	WR	45 66%		1	3%	J.Reed	WR	59 78%		4	14%
J.Mundt	TE	41 60%		6	21%	D.Wicks	WR	58 76%			
B.Powell	WR	23 34%		3	10%	J.Jacobs	RB	46 61%			
T.Sherfield	WR	22 32%		7	24%	Em.Wilson	RB	30 39%			
C.Ham	FB	17 25%		18		L.Musgrave	TE	25 33%		6	21%
J.Nailor	WR	14 21%		2	62% 7%	B.Melton	WR	11 14%		14	48%
T.Chandler	RB	8 12%		9		M.Heath	WR	10 13%		10	34%
	TE	7 10%		10	31%	C.Watson	WR	9 12%			
R.Tonyan		/ 10%	76 4000/		34%	B.Sims	TE	2 3%		6	21%
J.Metellus	SS		76 100%	14	48%	X.McKinney	FS		68 100%	12	41%
B.Cashman	LB		76 100%	12	41%	Q.Walker	LB		68 100%	7	24%
H.Smith	SS		76 100%		240/	K.Nixon	CB		66 97%	13	45%
C.Bynum	FS		70 92%	6	21%	E.Stokes	CB		66 97%	2	7%
B.Murphy	CB		70 92%			J.Bullard	SS		57 84%	12	41%
A.Van Ginkel	LB		63 83%			K.Clark	DT		55 81%	1	3%
S.Gilmore	CB		62 82%			I.McDuffie	LB		52 76%	10	34%
J.Greenard	LB		61 80%			R.Gary	DE		45 66%	1	3%
H.Phillips	NT		46 61%		2.40/	P.Smith	DE		44 65%	1	3%
P.Jones	LB		43 57%	10	34%	C.Ballentine	CB		37 54%	7	24%
S.Griffin	CB		40 53%			T.Slaton	DT		33 49%	11	38%
J.Bullard	DE		35 46%	_	470/	K.Brooks	DT		27 40%	5	17%
J.Tillery	DE		31 41%	5	17%	Er.Wilson	LB		26 38%	24	83%
Ji.Ward	LB		31 41%	5	17%	D.Wyatt	DT		25 37%	2	7%
K.Grugier-Hill	LB		26 34%	24	83%	L.Van Ness	DE		24 35%	12	41%
T.Taimani	NT		12 16%	6	21%	K.Enagbare	DE		23 34%	12	41%
D.Turner	LB		11 14%	18	62%	E.Cooper	LB		21 31%	5	17%
J.Redmond	DE		7 9%	1	3%	E.Williams	SS		10 15%	15	52%
Jy Ward	SS			23	79%	Z.Anderson	FS		20 20 10	17	59%
Th Jackson	FS			22	76%	T.Hopper	LB			14	48%
B.Asamoah	LB			17	59%	A.Mosby	DE			12	41%
B.Richter	LB			17	59%	R.Rochell	СВ			11	38%
A.Evans	CB			13	45%					9	31%
W Reichard	K			11	38%	B.Narveson	K P			9	
A.DePaola	LS			10	34%	D.Whelan					31%
R.Wright	Р			10	34%	M.Orzech	LS			8	28%
D.Feeney	С			5	17%	C. Brooks	RB			6	21%
D.Quessenberry	Т			5	17%	A.Dillard	Т			5	17%

M.Gaskin	RB	4	14%	K.Telfort	Т	5	17%
				J.Monk	C	5	17%
				K.Hadden	CB	3	10%





### AT A GLANC

- Dating back to the start of his career (2018), is tied for No. 1 in the NFL in postseason interceptions (three in seven games).
  Earned second-team All-Pro Honors from *The Associated Press* in 2022 for the second time (2020), joining Charles Woodson (four) and Herb Adderley (seven) as the only Packers cornerbacks to be named to multiple AP All-Pro teams.
  Named to his second career Pro Bowl in 2022, becoming the 13th defensive back in franchise history to be named to multiple
- » According to Stathead.com, became the sixth Packers defensive back to earn multiple Pro Bowl honors in the first five years of his career and the first since S Nick Collins (2008-09).

- Named to the All-NFC team by the Pro Football Writers of America in 2020 and 2022.
   Has led the team in passes defensed four times (14 in 2022, 13 in 2020, career-high 23 in 2019, 15 in 2018).
   Was named to the PFWA's All-Rookie team in 2018, becoming just the second Packers CB to be honored since 1974 (CB Casey Hayward, 2012)
- Earned second-team All-Atlantic Coast Conference recognition as a sophomore in 2016 after posting a team-high five INTs (tied for No. 11 in the country) along with a career-best 39 tackles (31 solo) and 14 passes defensed.

2024 SEASON: Has started all three contests he has played in (missed Week 4 due to quadricep/groin injuries), recording 11 tackles (10 solo), two interceptions (tied for No. 2 in the NFL), an interception return for a TD and tfour passes defensed (tied for No. 1 on the team and No. 4 in the NFL)...Became the first Packer with multiple interceptions, an interception return for a TD and four-plus passes defensed in the first three games of the season since S Nick Collins and CB Charles Woodson both did it in 2008... 4Philadelphia (Sept. 6): Played all 76 defensive snaps, posting four tackles (all solo) and a team-best two passes defensed, and picked off QB Jalen Hurts early in the fourth quarter in the end zone. It was the second time in his career he registered an interception in Week 1 (2001). All adiagnaphic Sept. 15.1. Weep one of three defenders to alzy all 56 spans, posting two tackles (put) solo and a pass. (2020)...Vs. Indianapolis (Sept. 15): Was one of three defenders to play all 56 snaps, pointing two tackles (both solo) and a pass defensed.. At Tennessee (Sept. 22): Saw action on 53 of 54 defensive snaps, recording five tackles (four solo), a pass defensed and jumped a route to pick off OB Will Levis late in the first quarter and returned it 35 yards for his first career TD... Vs. Minnesota (Sept. 29): Inactive (quadricep/groin).

#### REGULAR-SEASON COMPARISON: DEFENSIVE - LOS ANGELES RAMS

				1	ACKLES								- 1	MISC	
DATE (	OPP	W/L	GP/GS	TOT	SOLO	ASST	SACK	YDS.	INT	TFL	PD	QBH	TD	FF	FR
10/28/18	GB @ LA	Ĺ	S	8	7	1	0.0	0.0	0	0	5	0	0	0	0
12/19/22	GB vs. LA	W	S	1	1	0	0.0	0.0	0	0	0	0	0	0	0
11/5/23	GB vs. LA	W	S	7	6	1	0.0	0.0	0	1	2	0	0	0	0
TOTALS		2/1	3/3	16	14	2	0.0	0.0	Π	- 1	7	n	Π	Π	Π

## POSTSEASON COMPARISON: DEFENSIVE - LOS ANGELES RAMS

					IACKLES								- 1	VII36	
DATE	OPP	W/L	GP/GS	TOT	SOLO	ASST	SACK	YDS.	INT	TFL	PD	QBH	TD	FF	FR
1/16/21	GB vs. LA	W	S	1	1	0	0.0	0.0	0	1	0	0	0	0	0
TOTALS	S	1/0	1/1	1	1	0	0.0	0.0	0	1	0	0	0	0	0

JAIR	E ALEXAN	DER'S NFL	RE	GUI	LAR	-SE	AS	ON E	DEF	ENS	IVE:	ST	ATIS	TIC	S											
							TAC	KLES	S			IN	TERO	EPT	101	S						8	Т		MI	SC
YEAR	TEAM	GP	GS	TK	S	Α	TFL	YDS	SK	YDS	QBH	NO	YDS	LG	TD	PD	FF	FR	TD	YDS	TK	SA	FF	FR	S	Α
2018	Packers	13	11	76	61	15	3	27	0.5	3.0	1	1	27	27	0	15	0	0	0	0	2	2 0	0	2	0	0
2019	Packers	16	16	63	41	22	2	4	0.0	0.0	0	2	37	37	0	23	1	1	0	0	0	0 0	0	0	0	0
2020	Packers	15	15	51	40	11	2	6	1.0	4.0	1	1	-4	0	0	13	1	0	0	0	0	0 0	0	0	0	0
2021	Packers	4	4	13	9	4	0	0	0.0	0.0	0	1	30	30	0	3	0	0	0	0	0	0 0	0	0	0	0
2022	Packers	16	16	56	43	13	4	11	0.0	0.0	0	5	59	29	0	14	0	0	0	0	0	0 0	0	0	0	0
2023	Packers	7	7	27	23	4	1	2	0.0	0.0	0	0	0	0	0	5	1	0	0	0	0	0 0	0	0	0	0
2024	Packers	3	3	11	10	1	0	0	0.0	0.0	0	2	52	35t	1	4	0	0	0	0	0	0 0	0	0	0	0
NFL T	OTALS	74	72	297	227	70	12	50	1.5	7.0	2	12	201	37	1	77	3	1	0	0	2	2 (	0	2	0	0

JAIR	E ALEXAI	NDER'S NFL	. POS	ST	SE	AS	SON	DEF	EN	SIVE	STA	TIS	STIC	S													
							T	ACKL	ES			IN	TERC	EPT	ION	IS							ST			MIS	SC
YEAR	TEAM	GP	GS	TK	S	Α	TFL	YDS	SK	YDS	QBH	NO	YDS	LG	TD	PD	FF	FR	TD	YDS	TK	S	Α	FF	FR	S	Α
2019	Packers	2	2	13	10	3	0	0	0.0	0.0	0	0	0	0	0	1	0	0	0	0	0	0	0	0	0	0	0
2020	Packers	2	2	4	3	1	1	3	0.0	0.0	0	2	16	16	0	3	0	0	0	0	0	0	0	0	0	0	0
2021	Packers	1	0	0	0	0	0	0	0.0	0.0	0	0	0	0	0	0	0	0	0	0	0	0	0	0	0	0	0
2023	Packers	2	2	12	7	5	0	0	0.0	0.0	0	1	0	0	0	1	0	0	0	0	0	0	0	0	0	0	0
NFL TO	DTALS	7	6	29	20	9	1	3	0.0	0.0	0	3	16	16	0	5	0	0	0	0	0	0	0	0	0	0	0

### SINGLE-GAME HIGHS: DEFENSIVE

12 vs. Atlanta Falcons, Dec 09, 2018 10 vs. Minnesota Vikings, Sep 16, 2018 10 vs. Atlanta Falcons, Dec 09, 2018 Solo Tackles

7 vs. Dallas Cowboys, Nov 13, 2022 ...2 more at 7.

Sacks

1.0 at Minnesota Vikings, Sep 13, 2020 0.5 vs. Minnesota Vikings, Sep 16, 2018 5 at Los Angeles Rams, Oct 28, 2018

Passes Defensed

4 at Buffalo Bills, Oct 30, 2022

...1 more at 4.

1 at Carolina Panthers, Dec 24, 2023 Forced Fumbles 1 at Chicago Bears, Jan 03, 2021

...1 more at 1.

# 2024 GXG REGULAR SEASON (PACKERS)

DATE OPPONENT	P/S	TK	S A	SK	YDS	INT	PD	FF	FR
09/06 at Eagles	S	4	4 0	0.0	0.0	1	2	0	0
09/15 Colts	S	2	2 0	0.0	0.0	0	1	0	0
09/22 at Titans	S	5	4 1	0.0	0.0	1	1	0	0
09/29 Vikings			- 11	NAC	TIVE/I	INJU	RY		
2024 TOTALS	3-3	11	10 1	0.0	0.0	2	4	0	0

Fumble Recoveries 1 vs. Denver Broncos, Sep 22, 2019 Tackles For Loss 2 at Chicago Bears, Dec 04, 2022

Interceptions

1 vs. New York Giants, Oct 09, 2022 ...8 more at 1.

1 at Tennessee Titans, Sep 22, 2024 1 at Philadelphia Eagles, Sep 06, 2024

...10 more at 1. Interception Return Yards 37 at Dallas Cowboys, Oct 06, 2019

35 at Tennessee Titans, Sep 22, 2024 1 at Minnesota Vikings, Sep 13, 2020

2024 GREEN BAY PACKERS

**PLAYERS** 

### AT A GLANC

- » Claimed off waivers by the Green Bay Packers from the Buffalo Bills after the 2023 training camp and set career highs in
- games played (10) and special teams tackles (four, tied for No. 4 on the team).
  Originally signed as an undrafted free agent in 2021 by the Kansas City Chiefs and spent time on the Chiefs' practice squad in 2021-22, appearing in seven games and posting a tackle on special teams during the regular season.
- Has also played in five postseason contests (two for the Packers and three for the Chiefs), totaling two tackles on special teams and one (solo) on defense.
- Appeared in 50 games as a linebacker/defensive back at Brigham Young (2015-20), recording 162 tackles. Redshirted in 2018 and medically redshirted in 2019, serving as a team captain both seasons.

2024 SEASON: Has played in all four games, recording two special teams tackles on kickoff coverage...Is tied for No. 1 on the team in special teams tackles...At Philadelphia (Sept. 6): Appeared on 18 special teams snaps, recording one tackle on kickoff coverage...Vs. Indianapolis (Sept. 15): Played 14 snaps on special teams...At Tennessee (Sept. 22): Appeared on 19 special teams snaps...Vs. Minnesota (Sept. 29): Played 17 snaps on special teams, recording one tackle on kickoff coverage.

# **REGULAR-SEASON COMPARISON: DEFENSIVE - LOS ANGELES RAMS**

				1	TACKLES								- 1	/IISC	
DATE	OPP	W/L	GP/GS	TOT	SOLO	ASST	SACK	YDS.	INT	TFL	PD	QBH	TD	FF	FR
11/27/22	KC vs. LA	W	Р	0	0	0	0.0	0.0	0	0	0	0	0	0	0
11/5/23	GB vs. LA	W	Р	0	0	0	0.0	0.0	0	0	0	0	0	0	0
TOTALS		2/0	2/0	Π	n	n	0.0	0.0	Π	n	n	n	n	n	Π

ZAYN	IE ANDEF	RSON'S NFL	RE	GU	L	۱R	-SE	ASO	N D	EFEI	NSIV	E S	TAT	IST	ICS	•							· ·				
							T	ACKL	.ES			IN	TERC	EPT	ION	S							ST			MI	SC
YEAR	TEAM	GP	GS	ΤK	S	Α	TFL	YDS	SK	YDS	QBH	NO	YDS	LG	TD	PD	FF	FR	TD	YDS	TK	S	Α	FF	FR	S	Α
2021	Chiefs	4	0	0	0	0	0	0	0.0	0.0	0	0	0	0	0	0	0	0	0	0	1	1	0	0	0	0	0
2022	Chiefs	3	0	0	0	0	0	0	0.0	0.0	0	0	0	0	0	0	0	0	0	0	0	0	0	0	0	0	0
2023	Packers	10	0	0	0	0	0	0	0.0	0.0	0	0	0	0	0	0	0	0	0	0	4	3	1	0	0	0	0
2024	Packers	4	0	0	0	0	0	0	0.0	0.0	0	0	0	0	0	0	0	0	0	0	2	2	0	0	0	0	0
NFL TO	OTALS	21	0	0	0	0	0	0	0.0	0.0	0	0	0	0	0	0	0	0	0	0	7	6	1	0	0	0	0

ZAYN	IE ANDEI	RSON'S NFL	. POS	ST	SI	A	102	I DE	FEN	ISIVI	E ST	ATI	STIC	S													
							T	ACKL	.ES			IN	ITERC	EPT	TION	IS							ST			MI	SC
YEAR	TEAM	GP	GS	ΤK	S	Α	TFL	YDS	SK	YDS	QBH	NO	YDS	LG	TD	PD	FF	FR	TD	YDS	TK	S	Α	FF	FR	S	Α
2021	Chiefs	3	0	0	0	0	0	0	0.0	0.0	0	0	0	0	0	0	0	0	0	0	1	1	0	0	0	0	0
2023	Packers	2	0	1	1	0	0	0	0.0	0.0	0	0	0	0	0	0	0	0	0	0	1	1	0	0	0	0	0
NFL TO	OTALS	5	0	1	1	0	0	0	0.0	0.0	0	0	0	0	0	0	0	0	0	0	2	2	0	0	0	0	0

# SINGLE-GAME HIGHS: SPECIAL TEAMS

Special Teams Tackles

1 at Philadelphia Eagles, Sep 06, 2024 1 vs. Chicago Bears, Jan 07, 2024 1 vs. Los Angeles Chargers, Nov 19, 2023 1 at Pittsburgh Steelers, Nov 12, 2023

1 vs. Los Angeles Rams, Nov 05, 2023

...1 more at 1.

# 2024 GVG DEGIII AD SEASON (DACKEDS)

2024 GAG REGUI	AK SEA	SUN	(PAC	ZEK	ວ)				
DATE OPPONENT	P/S	TK S	A SK	YDS	INT	PD	FF	FR	
09/06 at Eagles	Р	0 0	0.0	0.0	0	0	0	0	
09/15 Colts	P	0.0	0.0	0.0	0	0	0	0	
09/22 at Titans	P	0.0	0.0	0.0	0	0	0	0	
09/29 Vikings	Р	0 0	0.0	0.0	0	0	0	0	
2024 TOTALS	4-0	0 0	0.0	0.0	0	0	0	0	

Ht: 5-11 | Wt: 196 | Born: April 13, 1996 | NFL Games Played/Started: 58/11 | Acquired: FA-22

- Last name is pronounced bal-en-tine.
- Last name is pronounced bal-en-tine.
   Started each of the last two seasons on the Packers' practice squad and finished on the active roster, playing in eight games in 2022 and seeing action in 14 games with a career-best six starts in 2023 as well as playing in both 2023 postseason contests.
   Prior to joining the Packers, the former eixth-round pick played for the N.Y. Giants (2019-20), N.Y. Jets (2020) and Detroit Lions (2021) while spending the 2022 offseason and training camp with the Atlanta Falcons.
   In his first four NFL seasons, recorded 36 tackles (28 solo), two passes defensed and a QB hit as well as 15 tackles and a forced fumble on special teams. Also returned 36 kickoffs for 355 yards (23.3 avg.) with a long of 66 yards.
   Was one of only six players in the league to register a kickoff return of 50-plus yards in both 2019 and 2020.
   Named the Cliff Harris Award winner as the small-college defensive player of the year as enior and was the first player from Washburn and one of only three NCAA Division II players to be selected for the 2019 Reese's Senior Bowl.

2024 SEASON: Has played in all four games, making one start and recording two tackles (both solo)...At Philadelphia (Sept. 6): Appeared on 18 special teams snaps...Vs. Indianapolis (Sept. 15): Played 13 snaps on special teams...At Tennessee (Sept. 22): Played one snap on defense and 18 on special teams...Vs. Minnesota (Sept. 29): Started in place of injured CB Jaire Alexander (quadricep/groin), playing 37 snaps on defense and recording two tackles (both solo). Also played seven snaps on special teams.

# **REGULAR-SEASON COMPARISON: DEFENSIVE - LOS ANGELES RAMS**

				- 1	TACKLES									/IISC	
DATE	OPP	W/L	GP/GS	TOT	SOLO	ASST	SACK	YDS.	INT	TFL	PD	QBH	TD	FF	FR
10/4/20	NYG @ LA	Ĺ	Р	0	0	0	0.0	0.0	0	0	0	0	0	0	0
12/20/20	NYJ @ LA	W	Р	0	0	0	0.0	0.0	0	0	0	0	0	0	0
12/19/22	GB vs. LA	W	Р	0	0	0	0.0	0.0	0	0	0	0	0	0	0
11/5/23	GB vs. LA	W	P	0	0	0	0.0	0.0	0	0	0	0	0	0	0
TOTALS		3/1	4/0	0	0	0	0.0	0.0	0	0	0	0	0	0	0

CORE	Y RALLE	ENTINE'S N	FI R	FG	111	ΔE	-SF	ASO	N D	FFF	NSI	/F :	STAT	ris'	TIC	:5											
-											NOI	_	JIA														=
							<u>ta</u>	CKLE	S			IN	TERC	EPT	101	IS							ST			MI	SC
YEAR	TEAM	GP	GS	ΤK	S	Α	TFL	YDS	SK	YDS	QBH	NO	YDS	LG	TD	PD	FF	FR	TD	YDS	TK	S	Α	FF	FR	S	Α
2019	Giants	13	2	25	20	5	0	0	0.0	0.0	1	0	0	0	0	2	0	0	0	0	1	1	0	0	0	0	0
2020	Giants	9	2	10	8	2	0	0	0.0	0.0	0	0	0	0	0	0	0	0	0	0	6	5	1	0	0	0	0
2020	Jets	6	0	0	0	0	0	0	0.0	0.0	0	0	0	0	0	0	0	0	0	0	4	4	0	0	0	0	0
2020	TOTAL	15	2	10	8	2	0	0	0.0	0.0	0	0	0	0	0	0	0	0	0	0	10	9	1	0	0	0	0
2021	Lions	4	0	0	0	0	0	0	0.0	0.0	0	0	0	0	0	0	0	0	0	0	0	0	0	0	0	0	0
2022	Packers	8	0	1	0	1	0	0	0.0	0.0	0	0	0	0	0	0	0	0	0	0	4	4	0	1	0	0	0
2023	Packers	14	6	39	27	12	0	0	0.0	0.0	0	1	0	0	0	7	0	0	0	0	4	1	3	0	0	0	0
2024	Packers	4	1	2	2	0	0	0	0.0	0.0	0	0	0	0	0	0	0	0	0	0	0	0	0	0	0	0	0
NFL T	OTALS	58	11	77	57	20	0	0	0.0	0.0	1	1	0	0	0	9	0	0	0	0	19	15	4	1	0	0	0

CORE	Y BALLE	NTINE'S N	FL PC	S	TS	EAS	ON D	EFE	ENSI	VE S	TA	rist	ICS	•												
							TACKL	.ES			IN	TERC	EPI	TION	IS							<b>S</b> 1	i		MIS	SC
YEAR	TEAM	GP	GS T	K	S	TFI	YDS	SK	YDS	QBH	NO	YDS	LG	TD	PD	FF	FR	TD	YDS	ΤK	S	Α	FF	FR	S	Α
2023	Packers	2	0	5	4 1	(	0	0.0	0.0	0	0	0	0	0	0	0	0	0	0	0	0	0	0	0	0	0
NFL TO	DTALS	2	0	5	4 1	1	0	0.0	0.0	0	0	0	0	0	0	0	0	0	0	0	0	0	0	0	0	0

CORE	Y BALLEN	ITINE'S NFL	. REGULA	R-SEASO	N RET	JRN ST	ATISTIC	S				
			KICKOFF	RETURNS					PUNT RETU	IRNS		
DATE	TEAM	RET.	YDS.	AVG.	LG	TD	NO.	FC	YDS.	AVG.	LG	TD
2019	Giants	10	256	25.6	52	0	0	0	0	0.0	0	0
2020	Giants	9	191	21.2	28	0	0	0	0	0.0	0	0
2020	Jets	12	314	26.2	66	0	0	0	0	0.0	0	0
2020	TOTAL	21	505	24.0	66	0	0	0	0	0.0	0	0
2021	Lions	4	94	23.5	26	0	0	0	0	0.0	0	0
2022	Packers	1	0	0.0	0	0	0	0	0	0.0	0	0
2023	Packers	0	0	0.0	0	0	0	0	0	0.0	0	0
2024	Packers	0	0	0.0	0	0	0	0	0	0.0	0	0
NFL TO	DTALS	36	855	23.8	66	0	0	0	0	0.0	0	0

### SINGLE-GAME HIGHS: DEFENSIVE

10 vs. Kansas City Chiefs, Dec 03, 2023

Interceptions 1 at Minnesota Vikings, Dec 31, 2023 9 vs. Pittsburgh Steelers, Sep 14, 2020 Special Teams Tackles 3 vs. Cleveland Browns, Dec 27, 2020 3 vs. Washington Football Team, Oct 18, 2020

Longest Kickoff Return

Kickoff Return Average

Special Teams Tackles

Special Teams Forced Fumbles 1 vs. Dallas Cowboys, Nov 13, 2022

66 at Seattle Seahawks, Dec 13, 2020

23.5 at Chicago Bears, Oct 03, 2021

3 vs. Cleveland Browns, Dec 27, 2020

3 vs. Washington Football Team, Oct 18, 2020

52 vs. Minnesota Vikings. Oct 06, 2019

...1 more at 9.

8 at Chicago Bears, Nov 24, 2019 7 vs. Pittsburgh Steelers, Sep 14, 2020 3 at Minnesota Vikings, Dec 31, 2023 Solo Tackles Passes Defensed

2 at Pittsburgh Steelers, Nov 12, 2023

### SINGLE-GAME HIGHS: RETURNS

100 at Seattle Seahawks, Dec 13, 2020 All-Purpose Yards 94 at Chicago Bears, Oct 03, 2021 Kickoff Returns 4 at Chicago Bears, Oct 03, 2021

3 at Seattle Seahawks, Dec 13, 2020 ...1 more at 3.

100 at Seattle Seahawks, Dec 13, 2020 Kickoff Return Yards

# 94 at Chicago Bears, Oct 03, 2021

#### 2024 GXG REGULAR SEASON (PACKERS) P 0 0 0 0.0 0.0 0 0 0 0 09/06 at Eagles 0 09/15 Colts P 0 0 0 0.0 0.0 0 0 0 P 09/22 at Titans 0 0 0 0.0 0.0 0 0 0 09/29 Vikings S 2 2 0 0.0 0.0 0 ō 0 0 2 2 0 0.0 0.0 2024 TOTALS 4-1 0 0 0 0

**PLAYERS** 

#### AT A GLANCE

Originally signed by the Miami Dolphins as an undrafted free agent on May 12, 2023. Played in nine games for the Dolphins as a

rookie, recording 19 carries for 106 yards (5.6 avg.), and appeared in a postseason contest.

Spent four years at the University of California-Berkeley (2018-21) before spending one season at BYU (2022), where he registered 130 carries for 817 yards (6.3 avg.) and six TDs. His rushing average ranked No. 4 in single-season school history.

2024 SEASON: Has appeared in two games, seeing time on offense and special teams...Has rushed for 3 yards on three carries (1.0 avg.)...Was signed to the Packers' practice squad on Sept. 3 and then was signed to the active roster on Sept. 17...Al Tennessee (Sept. 22): Played four snaps on offense and three on special teams in his Green Bay debut, carrying the ball three times for 3 yards (1.0 avg.)...Vs. Minnesota (Sept. 29): Appeared on six plays on special teams.

#### CHRIS BROOKS' NFL REGULAR-SEASON RUSHING/RECEIVING STATISTICS DATE TEAM GP NO AVG ΤN NO ΔVG 2023 Dolphins 9 0 19 106 5.6 52 0 0 0 0.0 0 0 0 0 2024 Packers 2 3 3 1.0 3 0 0 0.0 0 0 11 0 5.0 0 0 0 0.0 0 0 **NFL TOTALS** 22 109 52

CHRI	S BROOKS'	NFL POSTSEA	SON	RUSHIN	IG/RECE	EIVING S	STATIS	STICS	•				
					RU	SHING				REC	EIVING		
DATE	TEAM	GP	GS	NO.	YDS.	AVG.	LG	TD	NO.	YDS.	AVG.	LG	TD
2023	Dolphins	1	0	0	0	0.0	0	0	0	0	0.0	0	0
NFL T	OTALS	1	0	0	0	0.0	0	0	0	0	0.0	0	0

## SINGLE-GAME HIGHS: RUSHING/RECEIVING

Rush Attempts	9 vs. Denver Broncos, Sep 24, 2023	Longest Runs	52 vs. Denver Broncos, Sep 24, 2023
	6 vs. Carolina Panthers, Oct 15, 2023		28 vs. Carolina Panthers, Oct 15, 2023
Rushing Yards	66 vs. Denver Broncos, Sep 24, 2023	All-Purpose Yards	66 vs. Denver Broncos, Sep 24, 2023
	28 vs. Carolina Panthers, Oct 15, 2023		28 vs. Carolina Panthers, Oct 15, 2023
Rushing Average	7.3 vs. Denver Broncos, Sep 24, 2023	Scrimmage Yards	66 vs. Denver Broncos, Sep 24, 2023
			28 vs. Carolina Panthers, Oct 15, 2023

#### 2024 GYG REGIJI AR SEASON (PACKERS)

		-MOOR (FACE		RUS	SHING				REC	EIVING		
DATE	OPPONENT	P/S	NO.	YDS.	AVG.	LG	TD	NO.	YDS.	AVG.	LG	TD
09/06	at Eagles					PF	RACTICE S	QUAD				
09/15	Colts					PF	RACTICE S	QUAD				
09/22	at Titans	P	3	3	1.0	3	0	0	0	0.0	0	0
09/29	Vikings	P	0	0	0.0	0	0	0	0	0.0	0	0
2024 TOT	ALS.	2-0	3	3	1.0	3	n	n	п	0.0	n	n

Ht: 6-3 | Wt: 296 | Born: May 8, 2000 | NFL Games Played/Started: 21/0 | Acquired: D6a-23

- Became the first Packers rookie to register four-plus sacks (four) and multiple fumble recoveries (two) in a season since LB Clay Matthews in 2009 and was one of only two NFL rookies to accomplish that feat during the 2023 season, joining Buccaneers LB YaYa Diaby.
- Became the first Green Bay rookie with two fumble recoveries in a season since CB Jaire Alexander in 2018. Finished his Bowling Green career with 27½ career sacks to rank No. 3 all-time in program history.

- Started all 52 games he played in over five seasons (2018-22) and served as a team captain for his final two seasons. Selected first-team All-American by Pro Football Focus, honorable mention All-American by Pro Football Network and first-team All-MAC (PFF, PFN) in 2022 and earned third-team All-MAC honors and honorable mention All-MAC (PFF) in 2021.

2024 SEASON: Has played in all four games, recording seven tackles (four solo) and a quarterback hit... At Philadelphia (Sept. 6): Played 20 snaps on defense, recording a career-high four tackles (two solo). Also appeared on eight special teams snaps...Vs. Indianapolis (Sept. 15): Played 23 snaps on defense and three on special teams...At Tennessee (Sept. 22): Posted a solo tackle and a QB hit on 26 defensive snaps. Also played two special teams snaps...Vs. Minnesota (Sept. 29): Played 27 snaps on defense, recording two tackles (one solo).

### REGULAR-SEASON COMPARISON: DEFENSIVE - LOS ANGELES RAMS

				1	ACKLES								- 1	AISC .	
DATE	OPP	W/L	GP/GS	TOT	SOLO	ASST	SACK	YDS.	INT	TFL	PD	QBH	TD	FF	FR
11/5/23	GB vs. LA	W	Р	1	1	0	0.0	0.0	0	0	2	0	0	0	0
TOTALS		1/0	1/0	- 1	1	Ο	0.0	0.0	U	Π	2	0	Π	Π	Π

KARL	. BROOKS	' NFL REGI	JLAR-	SE	450	ON E	DEFE	NS	IVE :	STAT	TIST	TICS													
						T/	ACKLI	S			IN	TERC	EPT	TION	IS						5	ST		M	SC
YEAR	TEAM	GP	GS TI	S	Α	TFL	YDS	SK	YDS	QBH	NO	YDS	LG	TD	PD	FF	FR	TD	YDS	ΤK	S	A F	F FR	S	Α
2023	Packers	17	0 20	12	8	6	34	4.0	31.0	5	0	0	0	0	4	1	2	0	0	0	0 0	כ	0 0	0 (0	0
2024	Packers	4	0 7	4	3	0	0	0.0	0.0	1	0	0	0	0	0	0	0	0	0	0	0 0	וכ	0 0	0 (	0
NFL TO	OTALS	21	0 2	16	11	6	34	4.0	31.0	6	0	0	0	0	4	1	2	0	0	0	0 (	0	0 0	0	0

KARI	L BROOKS	S' NFL POS	TSE	45	10	1	DEF	ENS	VE	STA	TIST	TICS	•														
							T	ACKL	.ES			IN	TERC	EPT	ION	IS							ST			MIS	SC
YEAR	TEAM	GP	GS	ΤK	S	Α	TFL	YDS	SK	YDS	QBH	NO	YDS	LG	TD	PD	FF	FR	TD	YDS	TK	S	Α	FF	FR	S	Α
2023	Packers	2	0	3	0	3	0	0	0.0	0.0	1	0	0	0	0	0	0	0	0	0	0	0	0	0	0	0	0
NFL T	OTALS	2	0	3	0	3	0	0	0.0	0.0	1	0	0	0	0	0	0	0	0	0	0	0	0	0	0	0	0

## SINGLE-GAME HIGHS: DEFENSIVE

4 at Philadelphia Eagles, Sep 06, 2024

2 vs. Chicago Bears, Jan 07, 2024

..6 more at 2.

Solo Tackles 2 at Philadelphia Eagles, Sep 06, 2024

2 vs. Chicago Bears, Jan 07, 2024

..2 more at 2.

1 0 vs. Chicago Bears, Jan 07, 2024 Sacks

1.0 vs. Los Angeles Chargers, Nov 19, 2023

...2 more at 1.0.

#### 2024 CVC DECILI AD SEASON (DACKEDS)

TOTA OVO HERON			-	١-			υ,			
DATE OPPONENT	P/S	TK	S	A	SK	YDS	INT	PD	FF	FR
09/06 at Eagles	Р	4	2	2	0.0	0.0	0	0	0	0
09/15 Colts	Р	0	0	0	0.0	0.0	0	0	0	0
09/22 at Titans	Р	1	1	0	0.0	0.0	0	0	0	0
09/29 Vikings	Р	2	1	1	0.0	0.0	0	0	0	0
2024 TOTALS	4-0	7	4	3	0.0	0.0	0	0	0	0

Passes Defensed

Tackles For Loss

2 vs. Los Angeles Rams, Nov 05, 2023

1 vs. Los Angeles Chargers, Nov 19, 2023

1 vs. Detroit Lions, Sep 28, 2023

2 vs. Chicago Bears, Jan 07, 2024

..1 more at 1.

...3 more at 1.

2024 GREEN BAY PACKERS



Appeared in 40 games with 22 starts at defensive back for the Bulldogs, finishing his career with 114 tackles (80 solo), eight

tackles for a loss, 3½ sacks, four interceptions, 12 passes defensed and a fumble recovery.

Earned second-team All-Southeastern Conference honors from *The Associated Press* in 2023 after ranking No. 3 on the team with a career-high 56 tackles (39 solo) while adding two INTs and seven passes defensed.

>> Was named the Defensive MVP of the 2022 College Football Playoff national title game after posting two INTs and a fumble recovery against TCU.

Appeared in 14 contests with 10 starts in 2022, posting 46 tackles (33 solo), a career-high 31/2 sacks, a career-best seven

Appeared in 14 contests with 10 starts in 2022, posting 40 tackies (33 solo), a career-ingn 372 sacks, a career-uest seven tackies for a loss, two INTs and five passes defensed.
 Was a part of Georgia defenses that finished in the top 10 in the nation in scoring defense (No. 5 in both 2022 and 2023) and total defense (No. 9 in both 2022 and 2023) in both of his final two seasons.
 Selected by the Packers in the second round (No. 58 overall) of the 2024 NFL Draft, just the third defensive back drafted by Green Bay out of the University of Georgia (DB Darryl Jones, fourth round in 1984; CB Eric Stokes, first round in 2021).
 Was a four-time all-region selection at Baldwin High School (Milledgeville, Ga.), recording a team-high 74 tackles, seven backled for a loss 4 f

tackles for a loss, 10 passes defensed and two sacks as a senior in 2020.

2024 SEASON: Has started all four games, recording 20 tackles (12 solo), a tackle for a loss and a pass defensed...Ranks No. 3 on the team in tackles...At Philadelphia (Sept. 6): Started and played all 76 snaps on defense in his NFL debut, finishing tied for the team lead with 11 tackles (seven solo). His 11 tackles were the most by a rookle defense beach in the NFL in a season opener since Dolphins CB Xavien Howard (11) in 2016. Also saw action on 15 special teams snaps. Became just the sixth rookle safety to start in Week 1 for the Packers since the 1970 merger and the first since S Darnell Savage at Chicago in 2019...Vs. Indianapolis (Sept. 15): Started and played 42 snaps on defense, posting five tackles (three solo) and his first career pass defensed. Broke up a pass intended for TE Kylen Granson in the fourth quarter. Also appeared on 12 special teams.snaps...At Tennessee (Sept. 22): Started and played 49 snaps on defense and 12 on special teams. Lys. Minnesota (Sept. 29): Started and played 57 snaps on defense, posting four tackles (two solo) and his first career tackle for a loss. Chased down RB Aaron Jones and tackled him from behind for a loss of 2 loss of started and played to the start them to the total content. yards on a first-down play in the third quarter.

JAVO	N BULLA	ARD'S NFL	REGU	LAF	<b>!-S</b>	EAS	ON I	DEF	ENS	IVE:	STA	ATIS	TIC	S												
						T.	ACKL	ES			IN	ITERO	EPT	TION	S							ST			MIS	SC
YEAR	TEAM	GP	GS T	K S	A	TFL	YDS	SK	YDS	QBH	NO	YDS	LG	TD	PD	FF	FR	TD	YDS	TK	S	Α	FF	FR	S	Α
2024	Packers	4	4 2	0 12	2 8	1	2	0.0	0.0	0	0	0	0	0	1	0	0	0	0	0	0	0	0	0	0	0
NFL T	OTALS	4	4 2	0 12	8	1	2	0.0	0.0	0	0	0	0	0	1	0	0	0	0	0	0	0	0	0	0	0

#### SINGLE-GAME HIGHS: DEFENSIVE

Total Tackles 11 at Philadelphia Fagles, Sep 06, 2024 Passes Defensed 1 vs. Indianapolis Colts. Sep 15, 2024 5 vs. Indianapolis Colts, Sep 15, 2024 Tackles For Loss 1 vs. Minnesota Vikings, Sep 29, 2024 7 at Philadelphia Eagles, Sep 06, 2024 Solo Tackles 3 vs. Indianapolis Colts, Sep 15, 2024

# 2024 GXG REGULAR SEASON (PACKERS)

DATE OPPONENT	P/S	TK	S A	SK	YDS	INT	PD	FF	FR
09/06 at Eagles	S	11	7 4	0.0	0.0	0	0	0	0
09/15 Colts	S	5	3 2	0.0	0.0	0	1	0	0
09/22 at Titans	S	0	0 0	0.0	0.0	0	0	0	0
09/29 Vikings	S	4	2 2	0.0	0.0	0	0	0	0
2024 TOTALS	4-4	20	12 8	0.0	0.0	0	1	0	0

- » Has earned three trips to the Pro Bowl (2019, 2021, 2023), joining Henry Jordan (1960-61, 1963, 1966) as the only Packers
- \*\* Has Salled unler this to the F10 bown (2019, 2021, 2023), joining Heiny Sordan (1900-01, 1903, 1900) as the only Fackers defensive tackles to make three-plus Pro Bowls.

  \*\*With 34 career sacks, passed DE Vonnie Holiday and LB Nick Perry (32) for No. 10 and LB Bryce Paup (32½) for No. 9 on Green Bay's all-time list (since 1982). Trails LB Tony Bennett (36) for the No. 8 spot on the list.

  \*\*Has five career postseason sacks, No. 4 in team history (since 1982), and No. 6 in the NFL from 2019-23.

- Has led or tied for the lead on the defensive line in tackles in seven of his eight years with the Packers.
   His 34 sacks from 2017-23 ranked No. 2 on the team over that span (LB Preston Smith, 41½) and his seven forced fumbles led the Packers
- \*\* Earned third-team All-America honors from The Associated Press and first-team All-Pacific-12 recognition from the coaches and media as a junior at UCLA in 2015.

2024 SEASON: Has started all four contests, posting 10 tackles (seven solo), and ranks No. 3 on the team with nine NextGenStat QB pressures (TruMedia)...At Philadelphia (Sept. 6): Led the defensive line with 56 snaps played, recording two tackles (one solo) and tied for the team lead with three NGS QB pressures...Vs. Indianapolis (Sept. 15): Played on 35 defensive snaps, registering three tackles (two solo) and three NGS QB pressures...Vs. Indianapolis (Sept. 15): Played on 35 defensive snaps, registering three tackles (two solo) and three NGS QB pressure...Vs. Minnesota (Sept. 29): Led the defensive line with 55 snaps played, posting a season-high four tackles (three solo), two of which were for no gain and one for a gain of a yard. Also posted two NGS QB pressures.

# **REGULAR-SEASON COMPARISON: DEFENSIVE - LOS ANGELES RAMS**

				<b>TACKLES</b>								- 1	MISC	
DATE OPP	W/L	GP/GS	TOT	SOLO	ASST	SACK	YDS.	INT	TFL	PD	QBH	TD	FF	FR
10/28/18 GB @		S	8	5	3	2.0	12.0	0	4	0	3	0	0	0
11/28/21 GB vs	.LA W	S	6	3	3	1.0	8.0	0	1	0	2	0	0	0
12/19/22 GB vs		S	2	2	0	0.0	0.0	0	1	0	1	0	0	0
11/5/23 GB vs		S	1	1	0	0.0	0.0	0	0	0	0	0	0	0
TOTALS	3/1	4/4	17	11	6	3.0	20.0	0	6	0	6	0	0	0

### POSTSEASON COMPARISON: DEFENSIVE - LOS ANGELES RAMS

					IACKLES								- 1	MISC	
DATE	OPP	W/L	GP/GS	TOT	SOLO	ASST	SACK	YDS.	INT	TFL	PD	QBH	TD	FF	FR
1/16/21	GB vs. LA	W	S	3	1	2	1.5	10.5	0	1	0	2	0	0	0
TOTALS		1/0	1/1	3	1	2	1.5	10.5	0	1	0	2	0	0	0

KENN	IY CLARI	K'S NFL RE	GUL	AR-S	EAS	ON E	EFE	NSIV	E ST	ATISTI	ICS									
							TA	CKLES				I	NTERC	EPTI	ONS					
YEAR	TEAM	GP	GS	TK	S	Α	TFL	YDS	SK	YDS	QBH	NO	YDS	LG	TD	PD	FF	FR	TD	YDS
2016	Packers	16	2	33	14	19	1	1	0.0	0.0	2	0	0	0	0	2	0	2	0	2
2017	Packers	15	15	78	39	39	6	24	4.5	26.5	6	0	0	0	0	1	2	0	0	0
2018	Packers	13	13	73	46	27	11	48	6.0	43.0	9	0	0	0	0	3	1	2	0	0
2019	Packers	16	16	89	52	37	11	34	6.0	36.5	28	0	0	0	0	0	1	0	0	0
2020	Packers	13	13	42	28	14	3	14	2.0	12.0	6	0	0	0	0	0	0	0	0	0
2021	Packers	16	16	48	27	21	6	34	4.0	46.0	13	0	0	0	0	0	0	1	0	0
2022	Packers	17	17	53	27	26	5	17	4.0	24.0	10	0	0	0	0	0	1	1	0	0
2023	Packers	17	17	44	22	22	9	47	7.5	48.5	16	0	0	0	0	3	2	0	0	0
2024	Packers	4	4	10	7	3	0	0	0.0	0.0	0	0	0	0	0	0	0	0	0	0
NFL TO	OTALS	127	113	470	262	208	52	219	34.0	236.5	90	0	0	0	0	9	7	6	0	2

KENN	IY CLARI	K'S NFL PO	STSI	EAS	ON	DEF	ENS	VE S	TATI	STIC	5									
							T/	CKLES	3				NTERO	EPT	ONS					
YEAR	TEAM	GP	GS	TK	S	Α	TFL	YDS	SK	YDS	QBH	NO	YDS	LG	TD	PD	FF	FR	TD	YDS
2016	Packers	3	0	9	5	4	1	2	0.0	0.0	0	0	0	0	0	0	0	0	0	0
2019	Packers	2	2	7	5	2	1	2	1.0	2.0	3	0	0	0	0	0	0	0	0	0
2020	Packers	2	2	11	6	5	2	11	2.5	15.5	3	0	0	0	0	0	0	0	0	0
2021	Packers	1	1	6	4	2	1	6	1.0	6.0	2	0	0	0	0	0	0	0	0	0
2023	Packers	2	2	7	4	3	1	1	0.5	3.5	2	0	0	0	0	0	0	0	0	0
NFL TO	OTALS	10	7	40	24	16	6	22	5.0	27.0	10	0	0	0	0	0	0	0	0	0

### SINGLE-GAME HIGHS: DEFENSIVE

**Total Tackles** 10 at Washington Redskins, Sep 23, 2018 10 at Minnesota Vikings, Oct 15, 2017

Solo Tackles 7 vs. Arizona Cardinals, Dec 02, 2018

7 at Washington Redskins, Sep 23, 2018

...1 more at 7.
2.0 vs. Tampa Bay Buccaneers, Dec 17, 2023
2.0 at Tampa Bay Buccaneers, Sep 25, 2022
...4 more at 2.0. Sacks

Passes Defensed 1 at Minnesota Vikings, Dec 31, 2023

1 vs. Tampa Bay Buccaneers, Dec 17, 2023

...7 more at 1.

# 2024 GXG REGULAR SEASON (PACKERS)

DATE OPPONENT	P/S	TK S	Α	SK	YDS	INT	PD	FF	FR
09/06 at Eagles	S	2 1	1	0.0	0.0	0	0	0	0
09/15 Colts	S	3 2	1	0.0	0.0	0	0	0	0
09/22 at Titans	S	1 1	0	0.0	0.0	0	0	0	0
09/29 Vikings	S	4 3	1	0.0	0.0	0	0	0	0
2024 TOTALS	4-4	10 7	3	0.0	0.0	0	0	0	0

Forced Fumbles 1 at Chicago Bears, Sep 10, 2023

1 vs. Minnesota Vikings, Jan 01, 2023

...4 more at 1.

Fumble Recoveries 1 vs. Minnesota Vikings, Jan 01, 2023 1 vs. Pittsburgh Steelers, Oct 03, 2021

...4 more at 1. 4 at Los Angeles Rams, Oct 28, 2018 Tackles For Loss 3 vs. Chicago Bears, Dec 15, 2019

Longest Opp Fumble Return 2 vs. New York Giants, Oct 09, 2016

DATE OPPONENT	P/S	TKSA	SK	YDS	INT	PD	FF	FR
09/06 at Eagles	S	2 1 1	0.0	0.0	0	0	0	0
09/15 Colts	S	3 2 1	0.0	0.0	0	0	0	0
09/22 at Titans	S	110	0.0	0.0	0	0	0	0
09/29 Vikings	S	4 3 1	0.0	0.0	0	0	0	0
2024 TOTALS	4-4	10 7 3	0.0	0.0	0	0	0	0

Ht: 6-2 | Wt: 229 | Born: November 17, 2001 | NFL Games Played/Started: 4/0 | Acquired: D2a-24

- Saw action in 45 games with 21 starts in four seasons (2020-23) at Texas A&M, recording 205 tackles (111 solo), 30½ tackles for a loss, 8½ sacks, 17 QB hurries, two interceptions, eight passes defensed, three forced fumbles and two fumble recoveries. Received first-team All-America honors from the Walter Camp Football Foundation, *The Associated Press* and the American Football Coaches Association to become a consensus All-America selection in 2023. Also earned first-team All-America accolades from The Athletic, ESPN and CBS Sports.
- Earned first-team All-SEC honors from the league's coaches in 2023 and was named the Defensive MVP at the annual team hanquet
- Played in 23 total games in 2021-22, making nine starts and finishing No. 4 on the team in tackles in each of those seasons with 58 in 2021 and 61 in 2022.
- Selected by the Packers with the first of two picks in the second round (No. 45 overall) of the 2024 NFL Draft, becoming just the second Texas A&M linebacker to be drafted by Green Bay (Johnny Holland, second round, No. 41 overall, 1987). Was a three-year letterwinner at Covington (La.) High School, where he played running back and linebacker.

2024 SEASON: Has played in all four games, recording 11 tackles (seven solo), a shared sack, a tackle for a loss, a quarterback hit, a

2024 SEASON: Has played in all four games, recording 11 tackles (seven solo), a shared sack, a tackle for a loss, a quarterback hit, a pass defensed and a fumble recovery... Is tied for No. 1 on the team in special teams tackles with two... At Philadelphia (Sept. 6): Made his NFL debut, playing 11 snaps on defense and recording three tackles (two solo) and a pass defensed. Broke up a pass intended for WR A.J. Brown on the first play of the fourth quarter. Also saw action on seven special teams snaps and made a tackle on kickoff coverage that pinned Philadelphia inside its own 20... Vs. Indianapolis (Sept. 15): Appeared on seven defensive snaps, recording a solo tackle. Also played five snaps on special teams...At Tennessee (Sept. 22): Played 18 snaps on defense, recording three tackles (all assists), a OB hit and his first career shared sack. Combined with D.K. Kingsye Fnagbare to sack QB Will Levis for a loss of 11 yards on third-and-long, forcing Tennessee to punt in the fourth quarter. Also played six snaps on special teams, recording a tackle on kickoff coverage... Vs. Minnessta (Sept. 29): Recorded his first career tackle for loss and fumble recovery and posted a career-high four tackles (all solo) on 21 defensive snaps. In the fourth quarter, recovered QB Sam Darnold's fumble that was forced by CB Kiessean Nivon and returned it 4 vards to set up the Packers' offense to score have playe later making it a pnescore game with by CB Keisean Nixon and returned it 4 yards to set up the Packers' offense to score two plays later, making it a one-score game with 10:16 left. On Minnesota's next drive, tackle Darnold for a loss of 5 yards and helped hold the Vikings to just a field goal. Also saw action on five special teams plays.

#### DGERRIN COOPER'S NFL REGULAR-SEASON DEFENSIVE STATISTICS INTERCEPTIONS TFAM GP GS TK S A TFL YDS SK YDS QBH NO YDS LG TD PD FF FR TD YDS TK S A FF FR YFAR 0 11 7 4 1 5 0.5 5.5 1 0 0 0 0 1 0 1 4 2 1 1 0 4 0 0 0 0 2024 Packers 0 11 7 4 2 1 NFL TOTALS 4 5 0.5 5.5 1 0 0 0 0 1 0 0 0 0 0

# SINGLE-GAME HIGHS: DEFENSIVE

Total Tackles 4 vs. Minnesota Vikings, Sep 29, 2024 Fumble Recoveries 3 at Tennessee Titans, Sep 22, 2024 Tackles For Loss Special Teams Tackles ...1 more at 3.

Solo Tackles 4 vs. Minnesota Vikings, Sep 29, 2024 2 at Philadelphia Eagles, Sep 06, 2024 Sacks 0.5 at Tennessee Titans, Sep 22, 2024

2024 GXG REGULAR SEASON (PACKERS)

DATE OPPONENT	P/S	TK S A SK	YDS INT PD	FF FR
09/06 at Eagles	Р	3 2 1 0.0	0.0 0 1	0 0
09/15 Colts	Р	1 1 0 0.0	0.0 0 0	0 0
09/22 at Titans	Р	3 0 3 0.5	5.5 0 0	0 0
09/29 Vikings	Р	4 4 0 0.0	0.0 0 0	0 1
2024 TOTALS	4-0	11 7 4 0.5	5.5 0 1	0 1

1 vs. Minnesota Vikings, Sep 29, 2024

1 vs. Minnesota Vikings, Sep 29, 2024

1 at Philadelphia Eagles, Sep 06, 2024

Ht: 6-4 | Wt: 250 | Born: January 30, 2000 | NFL Games Played/Started: 4/0 | Acquired: FA-23

- Was active for five games, playing in four contests, and was inactive (healthy scratch) for the other 12 regular-season games as a rookie in 2023
- Originally signed by Green Bay as an undrafted free agent on May 5, 2023

- Spent one season at Georgia (2018) and three seasons at Florida (2020-22).
   Appeared in 46 games with 34 starts during his collegiate career.
   Registered 137 tackles (69 solo), 34 tackles for a loss, 15½ sacks, 40 QB hurries, 10 passes defensed, a forced fumble and a fumble recovery.
- \*\* Earned second-team All-SEC honors from The Associated Press after posting 41 tackles (21 solo), 9½ tackles for a loss, four sacks and a team-high 18 OB hurries in his first season at Florida (2020).

2024 SEASON: Has been inactive (healthy scratch) for all four games...At Philadelphia (Sept. 6): Inactive (healthy scratch)...Vs. Indianapolis (Sept. 15): Inactive (healthy scratch)...Vs. Minnesota (Sept. 29): Inactive (healthy scratch).

BREN	ITON COX	K JR.'S NFI	L RE	GU	L/	۱R	-SE	ASO	N D	EFEI	NSIV	E S	TAT	IST	ICS	5											
							1	ACKL	E\$			IN	ITERO	EPT	TION	IS							<b>\$</b> 1			MIS	SC
YEAR	TEAM	GP	GS	TK	S	Α	TFL	YDS	SK	YDS	QBH	NO	YDS	LG	TD	PD	FF	FR	TD	YDS	TK	S	Α	FF	FR	S	Α
2023	Packers	4	0	0	0	0	0	0	0.0	0.0	0	0	0	0	0	0	0	0	0	0	0	0	0	0	0	0	0
NFL TO	OTALS	4	0	0	0	0	0	0	0.0	0.0	0	0	0	0	0	0	0	0	0	0	0	0	0	0	0	0	0

2024	GXG	<b>REGULAR</b>	SEASON	(PACKERS)

DATE OPPONENT	P/S	TK S A SK YDS INT PD FF FR
09/06 at Eagles		INACTIVE
09/15 Colts		INACTIVE
09/22 at Titans		INACTIVE
09/29 Vikings		INACTIVE
2024 TOTALS		0 0 0 0.0 0.0 0 0 0

Ht: 6-5 | Wt: 315 | Born: October 3, 1995 | NFL Games Played/Started: 61/19 | Acquired: FA-24

- Appeared in 16 games with a career-high 10 starts for the Tennessee Titans in 2023, with all 10 starts coming at left tackle. Played in 59 games with 19 starts (18 at LT, one at RT) from 2019-23, spending his first four seasons in the NFL with the Philadelphia Eagles (2019-22).
- Was selected by the Eagles in the first round (No. 22 overall) of the 2019 NFL Draft, becoming the first-ever Washington State
- offensive lineman to be drafted in the first round.

  \*\* Earned first-team All-Pacific-12 honors as a senior in 2018 and was part of a line that helped the Cougars rank No. 8 in the nation in sacks allowed (13.0 in 13 games).
- Helped Washington State rank in the top three in the country in passing yards in each of his final three seasons (No. 1 in 2018, No. 2 in 2017, No. 3 in 2016) as the Cougars ranked No. 1 in the nation in passing yards from 2016-18.

2024 SEASON: Has appeared in two games, seeing action on special teams...At Philadelphia (Sept. 6): Dressed, but did not see any action...Vs. Indianapolis (Sept. 15): Inactive (healthy scratch)...At Tennessee (Sept. 22): Appeared on seven plays on special teams in his Green Bay debut...Vs. Minnesota (Sept. 29): Played five snaps on special teams.

ANDF	RE DILLAR	D'S NFL I	REGUL	AR-SEASON STATISTICS
DATE	TEAM	GP	GS	
			นอ	
2019	Eagles	16	4	
2021	Eagles	15	5	
2022	Eagles	12	0	
2023	Titans	16	10	
2024	Packers	2	0	
NFL TOTALS		61	19	

ANDRE DILLARD'S NFL POSTSEASON STATISTICS								
DATE	TEAM	GP	GS					
2019	Eagles	1	0					
2021	Eagles	1	0					
2022	Eagles	3	0					
NFL TOTALS 5		5	0					

Last name is pronounced DOBBS

- Is one of only three players in team history to post 100-plus catches, 1,000-plus receiving yards and 10-plus receiving TDs in his first two NFL seasons, joining WRs James Lofton (1978-79) and Sterling Sharpe (1988-89). Was the only player selected in the 2022 NFL Draft to hit those marks in the last two seasons.
- >> Was tied for the team lead and tied for No. 8 in the NFL with eight receiving TDs in 2023, including seven receiving TDs in the
- red zone (No. 4 in the league).

  Played in 13 games with seven starts as a rookie in 2022 and ranked No. 4 on the team with 42 catches for 425 yards (10.1
- avg.) and three TDs (No. 4 on the team).

  Posted 26 catches in the first six games in 2022, the most in franchise history by a rookie in the team's opening six contests.

  Earned first-team All-Mountain West honors as a senior at Nevada in 2021 after tying for the conference lead with 11 receiving
- This and ranking No. 2 in receiving yards per game (100.8).
  Led the Mountain West in receiving yards per game (100.8).
  Led the Mountain West in receiving yards (1,002) as a junior in 2020 and was tied for the conference lead with nine TD catches. Among players with 50-plus catches, ranked No. 3 in the nation in yards per catch (17.3).

2024 SEASON: Has started all three games and ranks No. 2 on the team with eight receptions for 130 yards (16.3 avg.), with six of his catches going for first downs...At Philadelphia (Sept. 6): Started and played 58 of 67 snaps, tying for the team lead with four receptions for 50 yards (12.5 avg.)...Vs. Indianapolis (Sept. 15): Started and played 55 of 70 snaps, pacing the team with 62 receiving yards on three catches (20.7 avg.), highlighted by a 39-yard grab on third down over CB Jaylon Jones early in the fourth quarter down to the Indianapolis 16...At Tennessee (Sept. 22): Started and played 46 of 63 snaps, posting an 18-yard reception.

### REGULAR-SEASON COMPARISON: RECEIVING - LOS ANGELES RAMS

DATE OI	PP W/L	GP/GS	REC	YDS.	AVG.	TD	LG	TGTS	YAC
12/19/22 GI	3 vs. LA W	Р	5	55	11.0	0	23	5	18
11/5/23 GF	3 vs. LA W	S	3	36	12.0	0	17	3	1
TOTALS	2/0	2/1	8	91	11.4	0	23	8	19

ROMI	EO DOUBS' N	IFL REGULAR	R-SEA	SON RU	SHING/F	RECEIVI	NG ST	ATIS	TICS				
					RECI	EIVING				RU	SHING		
DATE	TEAM	GP	GS	NO.	YDS.	AVG.	LG	TD	NO.	YDS.	AVG.	LG	TD
2022	Packers	13	7	42	425	10.1	26	3	1	11	11.0	11	0
2023	Packers	17	16	59	674	11.4	36	8	0	0	0.0	0	0
2024	Packers	4	4	12	169	14.1	39	0	0	0	0.0	0	0
NFL TO	OTALS	34	27	113	1,268	11.2	39	11	1	11	11.0	-11	0

ROMI	EO DOUBS'	NFL POSTSEASO	)N F	RUSHIN	G/RECE	IVING S	TATIS	TICS	i				
					REC	EIVING				RUS	SHING		
DATE	TEAM	GP (	GS	NO.	YDS.	AVG.	LG	TD	NO.	YDS.	AVG.	LG	TD
2023	Packers	2	2	10	234	23.4	46	1	0	0	0.0	0	0
NFL TO	OTALS	2	2	10	234	23.4	46	1	0	0	0.0	0	0

## SINGLE-GAME HIGHS: RECEIVING

9 vs. Detroit Lions, Sep 28, 2023 Receptions Longest Receptions 39 vs. Indianapolis Colts, Sep 15, 2024 8 at Tampa Bay Buccaneers, Sep 25, 2022 36 at Carolina Panthers, Dec 24, 2023 Receiving Yards 95 vs. Detroit Lions, Sep 28, 2023 Receiving TDs 2 at Chicago Bears, Sep 10, 2023 79 at Carolina Panthers, Dec 24, 2023 1 at Carolina Panthers, Dec 24, 2023 Receiving Average 20.7 vs. Indianapolis Colts, Sep 15, 2024 .8 more at 1.

19.8 at Carolina Panthers, Dec 24, 2023 Scrimmage Yards 95 vs. Detroit Lions, Sep 28, 2023 79 at Carolina Panthers, Dec 24, 2023

**PLAYERS** 

				REC	EIVING				RUS	SHING		
DATE	OPPONENT	P/S	NO.	YDS.	AVG.	LG	TD	NO.	YDS.	AVG.	LG	TD
09/06	at Eagles	S	4	50	12.5	19	0	0	0	0.0	0	0
09/15	Colts	S	3	62	20.7	39	0	0	0	0.0	0	0
09/22	at Titans	S	1	18	18.0	18	0	0	0	0.0	0	0
09/29	Vikings	S	4	39	9.8	20	0	0	0	0.0	0	0
2024 TOT	ALS	4-4	12	169	14.1	39	0	0	0	0.0	0	0

Ht: 6-4 | Wt: 258 | Born: January 18, 2000 | NFL Games Played/Started: 38/11 | Acquired: D5-22

Last name is pronounced ee-nag-BAR-ee.

One of five players on Green Bay's defense to play in all 34 regular-season games in 2022-23.

- "Saw action in all 17 games with four starts in his second season (2023) and recorded a career-high 35 tackles (25 solo), two sacks, eight tackles for a loss (tied for No. 2 on the team), six quarterback hits, a pass defensed, a forced fumble and a fumble
- Played in all 17 games with seven starts as a rookie in 2022, registering 31 tackles (18 solo), three sacks, five tackles for a loss, eight QB hits and three passes defensed.
- loss, eight ub flins and unee passes detensed.

  Earned first-team All-Southeastern Conference honors and third-team All-America recognition from Pro Football Focus as a senior in 2021 after leading the team in tackles for a loss (seven), sacks (4½) and QB hurries (11).
- Finished his junior season (2020) with a career-high six sacks on his way to earning first-team All-SEC honors from the coaches and second-team recognition from *The Associated Press*.

2024 SEASON: Has played in all four games, recording five tackles (one solo), a tackle for a loss, 1.5 sacks, two quarterback hits and a forced fumble...At Philadelphia (Sept. 6): Played 30 snaps on defense and 17 on special teams...Vs. Indianapolis (Sept. 15): Appeared on 31 defensive snaps, recording an assisted tackle when he helped CB Carrington Valentine take down RB Jonathan Taylor after a gain of only 2 yards...At Tennessee (Sept. 22): Posted a season-high four tackles (or solo), a career-high 1.5 sacks, a tackle for a loss, two QB hits and a forced fumble on 22 defensive snaps. Sacked QB Will Levis and forced a fumble late in the third quarter, which was recovered by DL Lukas Van Ness. Split a sack of Levis with LB Edgerrin Cooper for a loss of 11 yards on third-and-long, forcing the Titans to punt midway through the fourth quarter. Also saw action on 11 special teams snaps...Vs. Minnesota (Sept. 29): Played 23 snaps on defense and 12 on special teams.

# REGULAR-SEASON COMPARISON: DEFENSIVE - LOS ANGELES RAMS

				1	TACKLES									MISC	
DATE	OPP	W/L	GP/GS	TOT	SOLO	ASST	SACK	YDS.	INT	TFL	PD	QBH	TD	FF	FR
12/19/22	GB vs. LA	W	S	2	2	0	1.0	1.0	0	1	1	1	0	0	0
11/5/23	GB vs. LA	W	Р	1	1	0	0.0	0.0	0	1	0	0	0	0	0
TOTALS		2/0	2/1	3	3	0	1.0	1.0	0	2	1	1	0	0	0

KINGSLEY ENAGBARE'S NFL	REGULAR-SEASON DEI	ENSIVE STATISTICS

							TA	CKLI	ES			IN	TERC	EPT	TION	IS						8	Т		MI	SC
YEAR	TEAM	GP	GS	TK	S	A.	TFL	YDS	SK	YDS	QBH	NO	YDS	LG	TD	PD	FF	FR	TD	YDS	TK	SA	FF	FR	S	Α
2022	Packers	17	7	31 1	18 1	13	5	17	3.0	8.0	8	0	0	0	0	3	0	0	0	0	0	0 0	0	0	0	0
2023	Packers	17	4	35 2	25 1	0	8	15	2.0	9.0	6	0	0	0	0	1	1	1	0	0	2	2 0	0	0	0	0
2024	Packers	4	0	5	1	4	1	14	1.5	19.5	2	0	0	0	0	0	1	0	0	0	0	0 0	0	0	0	0
NFL T	OTALS	38	11	71	14 2	27	14	46	6.5	36.5	16	0	0	0	0	4	2	1	0	0	2	2 (	0	0	0	0

### KINGSLEY ENAGBARE'S NFL POSTSEASON DEFENSIVE STATISTICS

								ACKL	.ES			IN	ITERC	EPT	TION	IS							<b>S</b> 1			MI	SC
YEAR	TEAM	GP	GS	TK	S	Α	TFL	YDS	SK	YDS	QBH	NO	YDS	LG	TD	PD	FF	FR	TD	YDS	ΤK	S	Α	FF	FR	S	Α
2023	Packers	1	0	1	1	0	0	0	0.0	0.0	2	0	0	0	0	0	0	0	0	0	0	0	0	0	0	0	0
NFL T	OTALS	1	0	1	1	0	0	0	0.0	0.0	2	0	0	0	0	0	0	0	0	0	0	0	0	0	0	0	0

Forced Fumbles

Tackles For Loss

Special Teams Tackles

## SINGLE-GAME HIGHS: DEFENSIVE

**Total Tackles** 7 at Philadelphia Eagles, Nov 27, 2022

5 vs. Detroit Lions, Sep 28, 2023 ..1 more at 5.

4 vs. Detroit Lions, Sep 28, 2023 Solo Tackles

3 vs. New Orleans Saints, Sep 24, 2023

2 more at 3

Sacks 1.5 at Tennessee Titans, Sep 22, 2024 1.0 vs. Tampa Bay Buccaneers, Dec 17, 2023

1.0 at Las Vegas Raiders, Oct 09, 2023

.3 more at 1.0.

Passes Defensed 1 at Chicago Bears, Sep 10, 2023

1 at Miami Dolphins, Dec 25, 2022

...2 more at 1

## 2024 GXG REGULAR SEASON (PACKERS)

DATE OPPONENT	P/S	TK	S	A	SK	YDS	INT	PD	FF	FR	
09/06 at Eagles	Р	0	0	0	0.0	0.0	0	0	0	0	
09/15 Colts	Р	1	0	1	0.0	0.0	0	0	0	0	
09/22 at Titans	Р	4	1	3	1.5	19.5	0	0	1	0	
09/29 Vikings	Р	0	0	0	0.0	0.0	0	0	0	0	
2024 TOTALS	4-0	5	1	4	1.5	19.5	0	0	1	0	

1 at Tennessee Titans, Sep 22, 2024

2 at Las Vegas Raiders, Oct 09, 2023

1 at Atlanta Falcons, Sep 17, 2023

1 more at 2 1 at Denver Broncos, Oct 22, 2023

1 vs. Tampa Bay Buccaneers, Dec 17, 2023 2 vs. Chicago Bears, Jan 07, 2024



Ht: 6-5 | Wt: 277 | Born: December 3, 1997 | NFL Games Played/Started: 77/46 | Acquired: D1a-19

### AT A GLANC

- » In 2023, was one of four NFL players with nine-plus sacks (nine), two-plus forced fumbles (two) and two-plus fumble recoveries (two) during the regular season.
- From 2020-23, ranked in the top 10 among NFL linebackers in fumble recoveries (five, t-No. 4), QB hits per game (1.28, No. 5), QB hits (73, No. 7), sacks (29.5, t-No. 9), sacks per game (0.52, No. 9) and NextGenStats QB pressures (73, No. 10), according to TruMedia
- according to IruMedia.

  Started nine contests in 2022 before a knee injury ended his season. From Weeks 1-9, ranked in the top 10 among NFL linebackers in QB hits (12, 1-No. 6), sacks (six, 1-No. 8), and pressures (27, No. 9) according to TruMedia.

  Led the team in both sacks (9½) and QB hits (28, No. 7 in the NFL) in 2021 and finished No. 5 among NFL LBs with 53 QB pressures according to NFL Next Gen Stats.

  Finished No. 2 on the team with five sacks and tied for No. 2 on the team with 11 QB hits in 2020. Also appeared in both postseason contests, finishing with 1½ sacks (No. 2 on the team) and three QB hits (tied for No. 1 on the team).

  Earned first-team All-Big Ten recognition from the league's coaches as a sophomore and as a junior at the University of Withing and the page of the pa

- Michigan, also earning second-team honors from *The Associated Press* in both of those seasons.

2024 SEASON: Has started all four contests, recording nine tackles (six solo), a tackle for a loss, a sack, two OB hits (tied for No. 4 on the team) and a pass defensed, and is No. 1 on the team with 11 NextGenStat QB pressures (TruMedia)...At Philadelphia (Sept. 6): Played 49 defensive snaps, contributing three tackles (one solo), two QB hits, three NGS QB pressures, a tackle for a loss, a pass defensed and beat T Lane Johnson around the corner to sack QB Jalen Hurts for a loss of 6 yards on a third-and-8 early in the third quarter to force a punt...Vs. Indianapolis (Sept. 15): Led the defensive line with 37 snaps played and finished No. 3 on the team with two NGS QB pressures...At Tennessee (Sept. 22): Led the defensive line with 37 snaps played and posted two tackles (one solo) and tied for the team lead with four NGS QB pressures. On three of his four pressures, the Packers recorded a sack and the other led to an incompletion...Vs. Minnesota (Sept. 29): Saw action on 45 defensive plays, recording four tackles (all solo) and tying for No. 2 on the team with two NGS QB pressures. All four tackles were within 3 yards of the line of scrimage, including chasing down RB Aaron Jones outside for no gain on a third-and-1 at the Green Bay 4-yard line with just over three minutes to play in the game. The Packers stronged the Vikins on the ensuing neally for a turnover on downs. stopped the Vikings on the ensuing play for a turnover on downs.

### REGULAR-SEASON COMPARISON: DEFENSIVE - LOS ANGELES RAMS

					1	TACKLES								- 1	VIISC	
DA	TE	OPP	W/L	GP/GS	TOT	SOLO	ASST	SACK	YDS.	INT	TFL	PD	QBH	TD	FF	FR
11,	/28/21	GB vs. LA	W	S	3	2	1	1.0	9.0	0	0	0	2	0	1	0
11,	/5/23	GB vs. LA	W	S	3	1	2	0.0	0.0	0	0	0	2	0	0	0
TO	TALS		2/0	2/2	6	3	3	1.0	9.0	0	0	0	4	0	1	0

## POSTSEASON COMPARISON: DEFENSIVE - LOS ANGELES RAMS

					IACKLES									/IIOC	
DATE	OPP	W/L	GP/GS	TOT	SOLO	ASST	SACK	YDS.	INT	TFL	PD	QBH	TD	FF	FR
1/16/21	GB vs. LA	W	Р	3	2	1	1.5	8.5	0	1	0	3	0	0	0
TOTALS		1/0	1/0	3	2	1	1.5	8.5	0	1	0	3	0	0	0

RASH	IAN GARY	'S NFL RE	GUL	AR-	SEA	S	) N	DEF	ENSI	VE S	TATI	ST	ICS														
							T/	ACKL	ES			IN	TERC	EPT	101	IS							ST		ı	VIIS	SC
YEAR	TEAM	GP	GS	TK	S	Α	TFL	YDS	SK	YDS	QBH	NO	YDS	LG	TD	PD	FF	FR	TD	YDS	ΤK	S	ΑI	FF	R	S	Α
2019	Packers	16	0	30	14	16	3	16	2.0	13.0	7	0	0	0	0	0	0	1	0	0	0	0	0	0	0	0	0
2020	Packers	15	4	35	19	16	5	27	5.0	31.0	11	0	0	0	0	1	0	1	0	1	0	0	0	0	0	0	0
2021	Packers	16	16	47	27	20	8	52	9.5	71.0	28	0	0	0	0	0	2	1	0	0	0	0	0	0	0	0	0
2022	Packers	9	9	32	21	11	7	41	6.0	45.0	12	0	0	0	0	1	1	1	0	0	0	0	0	0	0	0	0
2023	Packers	17	13	44	23	21	7	46	9.0	47.5	22	0	0	0	0	2	2	2	0	0	0	0	0	0	0	0	0
2024	Packers	4	4	9	6	3	- 1	6	1.0	6.0	2	0	0	0	0	1	0	0	0	0	0	0	0	0	0	0	0
NFL TO	OTALS	77	46	197	110	87	31	188	32.5	213.5	82	0	0	0	0	5	5	6	0	1	0	0	0	0	0	0	0

RASH	IAN GARY	Y'S NFL PO	STSI	EA:	sc	DN	DE	FEN:	SIV	E ST.	ATIS	TIC	S														
							T	ACKL	ES.			IN	TERC	EPT	TION	S							ST		M	118	C
YEAR	TEAM	GP	GS	TK	S	Α	TFL	YDS	SK	YDS	QBH	NO	YDS	LG	TD	PD	FF	FR	TD	YDS	TK	S	A FI	F	R	S	Α
2019	Packers	2	0	2	0	2	0	0	0.0	0.0	0	0	0	0	0	0	0	0	0	0	0	0	0 (	וכ	0 (	0	0
2020	Packers	2	0	5	3	2	1	4	1.5	8.5	3	0	0	0	0	0	0	0	0	0	0	0	0 (	וכ	0 0	0	0
2021	Packers	1	1	4	4	0	3	10	2.0	10.0	3	0	0	0	0	0	0	0	0	0	0	0	0 (	)	0 0	0	0
2023	Packers	2	2	5	1	4	0	0	0.0	0.0	2	0	0	0	0	0	0	0	0	0	0	0	0 (	וכ	0 0	0	0
NFL TO	DTALS	7	3	16	8	8	4	14	3.5	18.5	8	0	0	0	0	0	0	0	0	0	0	0	0 (	ונ	0 (	0	0

## SINGLE-GAME HIGHS: DEFENSIVE

**Total Tackles** 7 at Detroit Lions, Nov 23, 2023

7 vs. New England Patriots, Oct 02, 2022

...2 more at 7.

Solo Tackles 5 at Detroit Lions, Nov 23, 2023

4 vs. Minnesota Vikings, Sep 29, 2024

...3 more at 4. 3.0 at Detroit Lions, Nov 23, 2023 Sacks 3.0 vs. New Orleans Saints, Sep 24, 2023

Passes Defensed 1 at Philadelphia Eagles, Sep 06, 2024 1 vs. Chicago Bears, Jan 07, 2024

...3 more at 1.

2024 GVG DEGIJI AD SEASON (DACKEDS)

ZUZ- GAG KEGG	LAIL OLA	2014	(-	~~		σ,			
DATE OPPONENT	P/S	TK S	Α	SK	YDS	INT	PD	FF	FR
09/06 at Eagles	S	3 1	2	1.0	6.0	0	1	0	0
09/15 Colts	S	0 0	0	0.0	0.0	0	0	0	0
09/22 at Titans	S	2 1	1	0.0	0.0	0	0	0	0
09/29 Vikings	S	4 4	0	0.0	0.0	0	0	0	0
2024 TOTALS	4-4	96	3	1.0	6.0	0	1	0	0

Forced Fumbles 2 at Detroit Lions, Nov 23, 2023

**Fumble Recoveries** 

1 vs. New England Patriots, Oct 02, 2022

...2 more at 1. 1 at Detroit Lions, Nov 23, 2023

1 vs. Los Angeles Chargers, Nov 19, 2023 ...4 more at 1. 3 vs. New Orleans Saints, Sep 24, 2023

Tackles For Loss 2 vs. New York Jets, Oct 16, 2022

...3 more at 2.

Longest Opp Fumble Return 1 at Chicago Bears, Jan 03, 2021

Ht: 6-6 | Wt: 317 | Born: August 17, 2000 | Acquired: D6-24

- Played in 59 games with 57 starts (35 at left tackle, 18 at right tackle and four at left guard) in five seasons at Georgia State
- Made 45 consecutive starts to begin his career at Georgia State from 2019-2022 before missing a game due to injury late in the 2022 season.
- Earned first-team All-Sun Belt Conference honors from the coaches and media as a senior in 2023.
   Was named to the FWAA-Shaun Alexander Freshman All-America team in 2019, joining WR Penny Hart (2015) as the only

- Was named to the FWAR-Shadin Alexander Presimant All-America team in 2019, joining WR Penny Hart (2015) as the only honorees in program history.
   Helped the Panthers to four bowl games in five seasons while being part of an offense that set single-season program records in multiple categories during his career.
   Helped Georgia State rank No. 8 in the nation in rushing (209.2 ypg) from 2021-23.
   Earned first-team all-state honors from the Atlanta Journal-Constitution and the Georgia Sportswriters Association and first-team All-Region 4-A recognition after helping Dooly County reach the state playoffs as a senior.

2024 SEASON: Has been inactive (healthy scratch) for all four games...At Philadelphia (Sept. 6): Inactive (healthy scratch)...Vs. Indianapolis (Sept. 15): Inactive (healthy scratch)...At Tennessee (Sept. 22): Inactive (healthy scratch)...Vs. Minnesota (Sept. 29): Inactive (healthy scratch).

AT A CLANCE

Started in the season opener last season at Chicago, becoming the first undrafted rookie to start at WR for the Packers in Week 1 since the 1970 AFL-NFL merger.

» Appeared in 13 games as a rookie last season, posting 15 catches for 125 yards (8.3 avg.) and a TD along with two tackles on special teams.

Posted a career-high four catches for a career-best 46 yards (11.5 avg.) in just 11 snaps of work at Detroit in Week 12, including a career-logal 16 yard erch

including a career-long 16-yard grab.

Earned third-team All-SEC honors from Pro Football Focus in 2022 after leading Ole Miss with 60 receptions for a team-high 971 yards (16.2 and ) and fine The

971 yards (16.2 avg.) and five TDs.

Played two seasons at Mississippi State (2020-21), appearing in 34 games with 21 starts during his three seasons in the SEC and posting 131 receptions for 1,720 yards (13.1 avg.) and 13 TDs.

2024 SEASON: Has appeared in three games, seeing action on offense and special teams...Has registered two catches for 12 yards (6.0 avg.) and one tackle on special teams...At Philadelphia (Sept. 6): Inactive (healthy scratch)...Vs. Indianapolis (Sept. 15): Appeared on one play on special teams...At Tennessee (Sept. 22): Played 11 snaps on offense and four on special teams...Vs. Minnesota (Sept. 29): Played 10 snaps on offense, posting two catches for 12 yards (6.0 avg.), and registered a tackle on special teams in 10 snaps of action.

## **REGULAR-SEASON COMPARISON: RECEIVING - LOS ANGELES RAMS**

DATE	OPP	W/L	GP/GS	REC	YDS.	AVG.	TD	LG	TGTS	YAC
11/5/23	GB vs. LA	Ŵ	Р	0	0	0	0	0	1	0
TOTALS		1/0	1/0	0	0	0	0	0	1	0

MALIK H	EATH'S NFL REGULA	R-SE/	ASON RECEIVI	NG STATISTIC	S		
					RECEIVING		
DATE TE	AM GP	GS	NO.	YDS.	AVG.	LG	TD
2023 Pa	ckers 13	1	15	125	8.3	16	1
2024 Pa	ckers 3	0	2	12	6.0	9	0
NFL TOTAL	.S 16	1	17	137	8.1	16	1

MALI	MALIK HEATH'S NFL REGULAR-SEASON RETURN STATISTICS													
			KICKOFF	RETURNS					PUNT RETU	JRNS				
DATE	TEAM	RET.	YDS.	AVG.	LG	TD	NO.	FC	YDS.	AVG.	LG	TD		
2023	Packers	1	1	1.0	1	0	0	0	0	0.0	0	0		
2024	Packers	0	0	0.0	0	0	0	0	0	0.0	0	0		
NFL TO	OTALS	1	1	1.0	1	0	0	0	0	0.0	0	0		

Longest Kickoff Return

Special Teams Tackles

Scrimmage Yards

Most TDs

1 vs. Los Angeles Chargers, Nov 19, 2023

2 vs. Los Angeles Chargers, Nov 19, 2023

29 vs. Tampa Bay Buccaneers, Dec 17, 2023

1 at New York Giants, Dec 11, 2023

46 at Detroit Lions, Nov 23, 2023

# SINGLE-GAME HIGHS: RUSHING/RECEIVING

Receptions 4 at Detroit Lions, Nov 23, 2023 3 vs. Chicago Bears, Jan 07, 2024

...1 more at 3.

Receiving Yards 46 at Detroit Lions, Nov 23, 2023

Receiving Average 29 vs. Tampa Bay Buccaneers, Dec 17, 2023 11.5 at Detroit Lions, Nov 23, 2023 9.7 vs. Tampa Bay Buccaneers, Dec 17, 2023

Longest Receptions 16 at Detroit Lions, Nov 23, 2023

15 vs. Tampa Bay Buccaneers, Dec 17, 2023

...1 more at 15.

Receiving TDs 1 at New York Giants, Dec 11, 2023

				REC	EIVING				RUS	SHING		
DATE	OPPONENT	P/S	NO.	YDS.	AVG.	LG	TD	NO.	YDS.	AVG.	LG	TD
09/06	at Eagles						INACTIV	/E				
09/15	Colts	P	0	0	0.0	0	0	0	0	0.0	0	0
09/22	at Titans	P	0	0	0.0	0	0	0	0	0.0	0	0
09/29	Vikings	P	2	12	6.0	9	0	0	0	0.0	0	0
2024 TOT	TALS	3-0	2	12	6.0	9	0	0	0	0.0	0	0



Appeared in 51 games with 26 starts during his five seasons in the Southeastern Conference (Florida, 2019-21; Missouri, 2022-23), posting 214 tackles (135 solo), 31½ tackles for a loss, 9½ sacks, 13 QB hurries, an interception, 10 passes defensed and two forced fumbles.

Earned second-team All-Southeastern Conference honors from the coaches in 2023, posting a team-high 55 tackles (36 solo), six tackles for a loss and three sacks through 10 games before an injury sidelined him for the final two contests of the regular

Was named one of five finalists for the Butkus Award in 2023, which honors the nation's most outstanding linebacker, as he became just the third Missouri player to be selected as a finalist (Sean Weatherspoon, 2008-09; Nick Bolton, 2020).
 Led the team with 14 tackles for a loss and ranked No. 2 on the Tigers with a career-high 77 tackles (59 solo) in his first

season at Missouri in 2022.

Selected by the Packers with the second of two picks in the third round (No. 91 overall) of the 2024 NFL Draft, just the second

linebacker out of Missouri to be drafted by Green Bay (Bill Powell, seventh round in 1967).

As a senior at Roswell (Ga.) High School, posted 74 tackles, five interceptions, a forced fumble and a fumble recovery and was selected to play in the 2019 All-American Bowl.

2024 SEASON: Has played in all four games on special teams, recording one tackle on kickoff coverage...At Philadelphia (Sept. 6): Made his NFL debut, playing 14 snaps on special teams...Vs. Indianapolis (Sept. 15): Appeared on 10 special teams snaps...At Tennessee (Sept. 22): Played 13 snaps on special teams...Vs. Minnesota (Sept. 29): Appeared on 14 special teams plays and recorded his first career tackle on special teams on kickoff coverage.

#### TY'RON HOPPER'S NFL REGULAR-SEASON YFAR TEAM GP GS TK S A TFL YDS SK YDS QBH NO YDS LG TD PD FF FR TD YDS TK S A FF FR 2024 Packers 4 0 0 0 0 0 0.0 0.0 0 0 0 0 0 0 0 0 0 0 1 0 1 0 0 0 0 0 0 0 0 0 4 0 0 0.0 0.0 0 0 0 0 0 0 0 0 1 0 1 0 0 0 0 NEL TOTALS

DATE OPPONENT	P/S	TK S	Α :	SK Y	DS	NT	PD	FF	FR
09/06 at Eagles	Р	0 0	0 0	0.0	0.0	0	0	0	0
09/15 Colts	Р	0 0	0 (	0.0	0.0	0	0	0	0
09/22 at Titans	P	0.0	0 0	0.0	0.0	0	0	0	0
09/29 Vikings	P	0 0	0 (	0.0	0.0	0	0	0	0
2024 TOTALS	4-0	0 0	0 0	0.0	0.0	0	0	0	0

Ranks No. 2 in the NFL in rushing yards (5,874) and rushing first downs (301) and No. 3 in rushing TDs (46) since entering the league in 2019.

Is one of six players in NFL history to post 5,500-plus rushing yards, 45-plus rushing TDs and 175-plus receptions in his first five seasons in the league (Emmitt Smith, Ricky Watters, Curtis Martin, LaDainian Tomlinson, Ezekiel Elliott).

Was the only RB in the league to register 1,100-plus yards from scrimmage and six-plus scrimmage TDs each of the last five

seasons (2019-23) Earned first-team All-Pro honors from *The Associated Press* and Pro Bowl recognition in 2022 after posting a league-high 1,653 rushing yards, becoming just the third player in Raiders history to win the league rushing title (Marcus Allen in 1985; Clem Daniels, AFL in 1963).

Clem Danels, AR. In 1963). Was selected to his first career Pro Bowl in 2020 after rushing for 1,065 yards and 12 TDs on 273 attempts (3.9 avg.). Was named the 2019 PFWA Offensive Rookie of the Year after setting a franchise rookie record with 1,150 rushing yards and seven TDs on 242 carries (4.8 avg.), including five 100-yard games, the most by a rookie in team history. Played in 42 games during his three seasons at Alabama (2016-18), rushing for 1,491 yards and 16 TDs on 251 carries (5.9 avg.) while adding 18 kickoff returns for 514 yards and a TD as he finished his career ranked No. 3 in school history with an average of 28.6 vards per return.

2024 SEASON: Has started all four games and has posted a team-high 329 rushing yards on 71 carries (4.6 avg.)...Ranks No. 7 in the NFL in rushing yards and No. 11 in yards from scrimmage (381)...Is tied for No. 7 in the NFL in explosive runs (12-plus yards) with seven...His rushing-yardage total of 235 yards in the first two games is the top mark in team history by a player in his first two games in a Green Bay uniform and the most by a Packer in the first two games of the season since RB Ahman Green (236 in 2001)...At Philadelphia (Sept. 6): Started and led the team with 84 rushing yards on 16 carries (5.3 avg.) in his Green Bay debut, including 80 yards on 10 carries (8.0 avg.) in the second half. His 84 yards on the ground were the most by a Packer in his Green Bay debut dating back to 1950. Posted a 32-yard run early in the fourth quarter and added a pair of receptions for 20 yards (10.0 avg.)...Vs. Indianapolis (Sept. 15): Started and posted a team-high 151 rushing yards on 32 carries (4.7 avg.), including 128 rushing yards in the first half, the most by a Packer in a first half since Green registered 133 yards vs. Detroit on Sept. 9, 2001...At Tennessee (Sept. 22): Started and rushed for 43 yards on 14 attempts (3.1 avg.). Added a 5-yard reception, the 200th reception of his career in the regular season. "Vs. Minnesota (Sept. 29): Started and led the team with 51 yards rushing on nine carries (5.7 avg.) while adding a season-high four receptions for 27 yards (6.8 avg.) and the start of the season of the

## REGULAR-SEASON COMPARISON: RECEIVING/RUSHING - LOS ANGELES RAMS

					RU	SHING						EIVING			
DATE	OPP	W/L	GP/GS	NO.	YDS.	AVG.	LG	TD	NO.	YDS.	AVG.	LG	TD	TGTS	YAC
12/8/22	LV @ LA	Ĺ	S	27	99	3.7	15	1	2	15	7.5	8	0	2	17
TOTALS		0/1	1/1	27	99	3.7	15	1	2	15	7.5	8	0	2	17

JOSH	JACOBS'	NFL REGULAR	-SEAS	ON RUS	HING/RE	CEIVIN	G STA	TISTI	CS				
					RUS	HING				RECI	IVING		
DATE	TEAM	GP	GS	NO.	YDS.	AVG.	LG	TD	NO.	YDS.	AVG.	LG	TD
2019	Raiders	13	13	242	1,150	4.8	51	7	20	166	8.3	28	0
2020	Raiders	15	15	273	1,065	3.9	28t	12	33	238	7.2	29	0
2021	Raiders	15	14	217	872	4.0	28	9	54	348	6.4	29	0
2022	Raiders	17	17	340	1,653	4.9	86t	12	53	400	7.5	43	0
2023	Raiders	13	13	233	805	3.5	63t	6	37	296	8.0	21	0
2024	Packers	4	4	71	329	4.6	34	0	7	52	7.4	11	0
NFL TO	OTALS	77	76	1,376	5,874	4.3	86t	46	204	1,500	7.4	43	0

JOSH	JOSH JACOBS' NFL POSTSEASON RUSHING/RECEIVING STATISTICS												ļ.,
					RUS	SHING				REC	EIVING		
DATE	TEAM	GP	GS	NO.	YDS.	AVG.	LG	TD	NO.	YDS.	AVG.	LG	TD
2021	Raiders	1	1	13	83	6.4	35	0	4	44	11.0	15	0
NFL TO	OTALS	1	1	13	83	6.4	35	0	4	44	11.0	15	0

SINGLE-GAN	IE HIGHS: RUSHING/RECEIVING		
Rush Attempts	33 at Seattle Seahawks, Nov 27, 2022	Receiving Yards	81 at Los Angeles Chargers, Oct 01, 2023
	32 vs. Indianapolis Colts, Sep 15, 2024		74 at Seattle Seahawks, Nov 27, 2022
Rushing Yards	229 at Seattle Seahawks, Nov 27, 2022	Receiving Average	17.0 at Denver Broncos, Nov 20, 2022
	154 at Kansas City Chiefs, Oct 10, 2022		14.0 at Cleveland Browns, Dec 20, 2021
Rushing Average	8.3 vs. Kansas City Chiefs, Sep 15, 2019	Longest Receptions	43 at Denver Broncos, Nov 20, 2022
	7.3 at Kansas City Chiefs, Oct 10, 2022		29 at Denver Broncos, Oct 17, 2021
Longest Runs	86t at Seattle Seahawks, Nov 27, 2022		1 more at 29.
	63t vs. Kansas City Chiefs, Nov 26, 2023	Most TDs	3 vs. Houston Texans, Oct 23, 2022
Rushing TDs	3 vs. Houston Texans, Oct 23, 2022		3 at Carolina Panthers, Sep 13, 2020
	3 at Carolina Panthers, Sep 13, 2020	Scrimmage Yards	303 at Seattle Seahawks, Nov 27, 2022
Receptions	9 vs. Washington Football Team, Dec 05, 2021		193 at Kansas City Chiefs, Oct 10, 2022
	8 at Los Angeles Chargers, Oct 01, 2023		

2024 GREEN BAY PACKERS

				RU	SHING				REC	EIVING		
DATE	OPPONENT	P/S	NO.	YDS.	AVG.	LG	TD	NO.	YDS.	AVG.	LG	TD
09/06	at Eagles	S	16	84	5.3	32	0	2	20	10.0	11	0
09/15	Colts	S	32	151	4.7	34	0	0	0	0.0	0	0
09/22	at Titans	S	14	43	3.1	10	0	1	5	5.0	5	0
09/29	Vikings	S	9	51	5.7	13	0	4	27	6.8	9	0
2024 TOT	ALS	4-4	71	329	4.6	34	0	7	52	7.4	11	0

Ht: 6-5 | Wt: 311 | Born: December 26, 1995 | NFL Games Played/Started: 74/72 | Acquired: D2-19

- Has appeared in 74 career games with 72 starts and has started games at four different positions on the line (55 at LG, eight at LT, six at RT, three at C)
- In 2022, started all 15 games he appeared in (10 at LG and five at RT) and earned Pro Bowl recognition for the second time
- (replacement for Eagles G Landon Dickerson).
  Was selected to his first career Pro Bowl in 2020, becoming just the third offensive lineman in team history to be named to the

- Was selected to his first career Pro Bowl in 2020, becoming just the third offensive lineman in team history to be named to the Pro Bowl within his first two seasons in the NFL (Deral Teteak, 1952; Charley Brock, 1940). Started games at three different positions in 2020 (12 at LG, three at C, one at RT), becoming the first Green Bay offensive lineman to start a game at guard, center and tackle in the same season since the 1970 AFL-NFL merger.

  Was named to the PFWA All-Rookie team in 2019, only the second Packers guard to be selected since 1974 (Daryn Colledge, 2006), after appearing in all 16 games with 14 starts at LG.

  Selected by the Packers in the second round (No. 44 overall) of the 2019 NFL Draft out of Mississippi State, where he opened games at four different spots on the line (26 at C, five at LT, two at LG, one at RT).

2024 SEASON: Has started all four games at LG and has helped the offense rank No. 2 in the NFL in rushing (174.5 ypg), yards per play (6.36) and explosive runs (18), No. 3 in total offense (410.0 ypg) and yards per carry (5.37) and tied for No. 5 in sacks allowed (six)...At Philadelphia (Sept. 6): Started at LG and played all 67 snaps, taking over at center for the final two plays of the game for an injured Josh Myers. Helped protect QB Jordan Love as he was sacked just once on the evening and cleared holes for Green Bay to register 163 rushing yards on just 21 carries (7.8 avg.)...Vs. Indianapolis (Sept. 15): Started at LG and played all 70 snaps. Was part of a line that did not allow a sack of QB Malik Willis and cleared the way for the Packers' 261 rushing yards on 53 carries (4.9 avg.), the highest rushing-yardage total in a game by Green Bay since Sep. 28, 2003, vs. Denver (262 yards)...At Tennessee (Sept. 22): Started at LG and played all 63 snaps, helping to clear the way for the Packers' 188 rushing yards on 57 attempts (5.1 avg.), bringing their total over their past two games to 449 rushing yards, the most over a two-game span by Green Bay in a single season since Nov. 2-10, 2003 (502 yards)...Vs. Minnesota (Sept. 29): Started at LG and helped the offense register a season-high 465 total yards as 1 over posted single-pance gareer highs for nessing vards (389) nassing TDs (four) dargonaled and completions (32) yards as Love posted single-game career highs for passing yards (389), passing TDs (four) and completions (32).

ELGT	ON JENKII	NS' NFL I	REGUL	AR-SEASON STATISTICS
DATE	TEAM	GP	GS	
2019	Packers	16	14	
2020	Packers	16	16	
2021	Packers	8	8	
2022	Packers	15	15	
2023	Packers	15	15	
2024	Packers	4	4	
NFL T	OTALS	74	72	

LGT	ON JENK	INS' NFL F	POSTS	EASON STATISTICS
DATE	TEAM	GP	GS	
2019	Packers	2	2	
2020	Packers	2	2	
2023	Packers	2	2	
NFL TO	OTALS	6	6	

- » Posted the second-most receiving yards (355) and the third-most receptions (31) by a rookie tight end in team history last
- Ranked No. 3 in the NFL in receiving yards and No. 4 in receptions among rookie TEs in 2023, and among TEs with 20-plus
- catches, ranked No. 1 among rookies and No. 8 in the league in yards per catch (11.5 avg.).

  In Weeks 14-17 last season, became the first Green Bay tight end since the 1970 merger to register four-plus receptions and
- 45-plus receiving yards in four straight games in a single season.
  Selected by the Packers in the third round (lo. 78 overall) of the 2023 NFL Draft, becoming the fourth-highest pick in South
  Dakota State history. Was the first Jackrabbit drafted by the Packers since G Adam Timmerman (seventh round, No. 230 overall) in 1995.
- Earned numerous All-America honors (third-team recognition in 2022; first- and second-team honors in 2021) and was a first-team All-Missouri Valley Football Conference selection in each of his last two seasons at South Dakota State. Ranked in the top 10 among FCS tight ends in receptions (92, No. 4), receiving yards (1,128, No. 5) and receiving TDs (nine, t-No. 7) in 2021-22.

2024 SEASON: Has started all four games and is tied for No. 2 on the team with 12 receptions for 130 yards (10.8 avg.)...Has helped the offense rank No. 2 in the NFL in rushing (174.5 ypg) and explosive runs (18) and No. 3 in yards per carry (5.37)...Has posted one tackle on special teams...At Philadelphia (Sept. 6): Started and played 64 of 67 snaps, hauling in two passes for 37 yards (18.5 avg.) and helping to clear the way for the Packers' 163 rushing yards on 21 carries (7.8 avg.)...Vs. Indianapolis (Sept. 15): Started and played 56 of 70 snaps, catching two passes for 16 yards (8.0 avg.) and helping to block for the Packers' 261 rushing yards on 53 carries (4.9 avg.), the highest rushing-yardage total in a game by Green Bay since Sept. 28, 2003, vs. Denver (262 yards)...At Tennessee (Sept. 22): Started and played 42 of 63 snaps, posting a pair of catches for 24 yards (12.0 avg.) and helping to block for the Packers' 188 rushing yards on 37 carries (5.1 avg.). Added a tackle on special teams... Vs. Minnesota (Sept. 29): Started and played 65 of 76 snaps, matching his career high with six receptions for 53 yards (8.8 avg.) and a 13-yard TD grab with 10:16 remaining in the game.

### REGULAR-SEASON COMPARISON: RECEIVING - LOS ANGELES RAMS

DATE	OPP	W/L	GP/GS	REC	YDS.	AVG.	TD	LG	TGTS	YAC
11/5/23	GB vs. LA	Ŵ	Р	0	0	0	0	0	0	0
TOTALS		1/0	1/0	0	0	0	0	0	0	0

TUCKER KRAFT'S NFL REGULAR-SEASON RECEIVING STATISTICS													
						RECEIVING							
DATE	TEAM	GP	GS	NO.	YDS.	AVG.	LG	TD					
2023	Packers	17	8	31	355	11.5	43	2					
2024	Packers	4	4	12	130	10.8	29	1					
NFL TO	OTALS	21	12	43	485	11.3	43	3					

TUCKER KRAFT'S NFL POSTSEASON RECEIVING STATISTICS													
						RECEIVING							
DATE	TEAM	GP	GS	NO.	YDS.	AVG.	LG	TD					
2023	Packers	2	2	5	24	4.8	10	1					
NFL T	OTALS	2	2	5	24	4.8	10	1					

SINGLE-GAME	HIGHS: RECEIVING		
Receptions	6 vs. Minnesota Vikings, Sep 29, 2024 6 at Minnesota Vikings, Dec 31, 2023	Receiving TDs	1 vs. Minnesota Vikings, Sep 29, 2024 1 vs. Tampa Bay Buccaneers, Dec 17, 2023
Receiving Yards	64 at New York Giants, Dec 11, 2023		1 more at 1.
	60 at Carolina Panthers, Dec 24, 2023	Special Teams Tackles	1 vs. Los Angeles Rams, Nov 05, 2023
Receiving Average	16.0 at New York Giants, Dec 11, 2023		1 vs. Minnesota Vikings, Oct 29, 2023
	15.0 at Carolina Panthers, Dec 24, 2023		1 more at 1.
Longest Receptions	43 at New York Giants, Dec 11, 2023	Most TDs	1 vs. Minnesota Vikings, Sep 29, 2024
	36 vs. Tampa Bay Buccaneers, Dec 17, 2023		1 vs. Tampa Bay Buccaneers, Dec 17, 2023 1 more at 1.
		Scrimmage Yards	64 at New York Giants, Dec 11, 2023

### 2024 GXG REGULAR SEASON (PACKERS)

				REC	EIVING				RU:	SHING		
DATE	OPPONENT	P/S	NO.	YDS.	AVG.	LG	TD	NO.	YDS.	AVG.	LG	TD
09/06	at Eagles	S	2	37	18.5	29	0	0	0	0.0	0	0
09/15	Colts	S	2	16	8.0	17	0	0	0	0.0	0	0
09/22	at Titans	S	2	24	12.0	21	0	0	0	0.0	0	0
09/29	Vikings	S	6	53	8.8	21	1	0	0	0.0	0	0
2024 TOT	024 TOTALS 4-4			130	10.8	29	1	0	0	0.0	0	0

60 at Carolina Panthers, Dec 24, 2023

Ht: 6-4 | Wt: 219 | Born: November 2, 1998 | NFL Games Played/Started: 29/20 | Acquired: D1-20

AT A GLAI

Became just the third quarterback in NFL history to post 4,000-plus passing yards (4,159) and 32-plus passing TDs (32) in his first season with multiple starts, joining Kurt Warner (1999) and Patrick Mahomes (2018).

Became the first QB to help lead the Packers to the postseason in his first full year as a starter since at least 1950, when the

league began recording starts for every player.

Was one of four QBs (Dak Prescott, Brock Purdy, Baker Mayfield) to rank in the top 10 in the league in passing TDs (No. 2), passing yards (No. 7) and TD/INT ratio (No. 7, 2.91) in 2023.

His 32 passing TDs were the fourth most by a QB in his first season with multiple starts, trailing only Mahomes (50 in 2018), Warner (41 in 1999) and Daunte Culpepper (33 in 2000).

Threw for multiple TD passes with no INTs in a league-high nine games in 2023, tied for No. 1 in NFL history (Purdy) for the

most by a QB in his first 18 career starts.

Over the final eight games last season, completed 196 of 279 passes (70.3 pct.) for 2,150 yards and 18 TDs with one INT for a 11.7 rating, joining Aaron Rodgers (Nov. 14, 2021-Jan. 9, 2022) as the only Green Bay QBs to post 2,150-plus passing yards, 18-plus passing TDs, one/zero interceptions and a completion percentage of 70-plus over an eight-game span in a single season.

season. Finished his career at Utah State ranked No. 2 in school history in passing yards (8,600), completions (689) and attempts (1,125), tied for No. 2 in TD passes (60), and No. 3 in completion percentage (61.2) despite playing just three seasons. Earned honorable mention All-Mountain West recognition as a junior in 2019 after setting a single-season school record with 293 completions and posting 3,402 passing yards, the second most in a season in school history. As a sophomore in 2018, set Utah State single-season records for TD passes (32), passing yards (3,567) and 300-yard passing games (seven).

2024 SEASON: Has started both games he has appeared in and has thrown for 649 yards and six TDs with four INTs on 49-of-88 2024 SEASUN: Has started both games he has appeared in and has thrown for 649 yards and six IDs with four INTs on 49-01-88 passing (55.7 pct.) for an 83.0 rating...Ranks tied for No. 5 in the NFL in TD passes, No. 3 in TD percentage (6.8) and tied for No. 8 in completions of 25-plus yards...Was sidelined for two games (Weeks 2-3) due to a knee injury...At Philadelphia (Sept. 6): Threw for 260 yards and two TDs on 17-0f-34 passing (50.0 pct.) with one INT for an 83.0 rating. Connected with WR Jayden Reed on a 70-yard TD pass with just over five minutes remaining in the third quarter, the longest TD pass of his career and the second-longest completion of his career. Went over the 5,000-yard passing mark for his career on his 33-yard completion to Reed late in the fourth quarter. Sustained a knee injury with six seconds remaining in the game and was sidelined for the final two plays of the game...Vs. Indianapolis (Sept. 15): Inactive (knee), the first game he had missed due to injury in his career...At Tennessee (Sept. 22): Inactive (knee). Vs. Minnesota (Sept. 29): Threw for a career-high 389 yards and a career-best four TDs on 32-of-54 passing (pct.), with the 32 completions being a single-game career high. Became just the third QB in team history to post 375-plus passing yards, four-plus TD pass and 30-plus completions in a game (Matt Flynn, Jan. 1, 2012; Aaron Rodgers, Sept. 15, 2013). Posted 271 passing yards in the second half, the most in his career in either half, along with three TD passes and one INT for a 114.7 rating.

**REGULAR-SEASON COMPARISON: PASSING - LOS ANGELES RAMS** 

DATE	OPP	W/L	GP/GS	C	ATT	YDS.	AVG.	TD	LG	INT	SK	SKYD	RTG
11/5/23	GB vs. LA	Ŵ	S	20	26	228	8.8	1	37	0	4	21	115.5
TOTALS		1/0	1/1	20	26	228	8.8	1	37	0	4	21	

JORD	AN LOVE	'S NFL RE	GUL	AR-SI	EASON	I PAS	SING	RUSH	IINC	ST/	ATIS	TIC	S						
	PASSING ATE TEAM GP GS ATT. CMP. PCT. YDS AVG. TD INT. LG SK LST RATE															RUS	SHING		
DATE	TEAM	GP	GS	ATT.	CMP.	PCT.	YDS	AVG.	TD	INT.	LG	SK	LST	RATE	NO.	YDS.	AVG.	LG	TD
2021	Packers	6	1	62	36	58.1	411	6.6	2	3	62t	3	23	68.7	12	27	2.3	10	0
2022	Packers	4	0	21	14	66.7	195	9.3	1	0	63t	0	0	112.2	1	-1	-1.0	0	0
2023	Packers	17	17	579	372	64.2	4,159	7.2	32	11	77	30	242	96.1	50	247	4.9	37	4
2024	Packers	2	2	88	49	55.7	649	7.4	6	4	70t	2	15	83.0	1	6	6.0	6	0
TOTAL	.S	29	20	750	471	62.8	5,414	7.2	41	18	77	35	280	92.7	64	279	4.4	37	4

JORDAN LOVE'S NFL POSTSEASON PASSING/RUSHING STATISTICS																			
	PASSING												RUSHING						
DATE	TEAM	GP	GS	ATT.	CMP.	PCT.	YDS	AVG.	TD	INT.	LG	SK	LST	RATE	NO.	YDS.	AVG.	LG	TD
2023	Packers	2	2	55	37	67.3	466	8.5	5	2	46	0	0	108.6	6	2	0.3	3	0
TOTAL	.S	2	2	55	37	67.3	466	8.5	5	2	46	0	0	108.6	6	2	0.3	3	0

## SINGLE-GAME HIGHS: QUARTERBACK

54 vs. Minnesota Vikings, Sep 29, 2024 44 vs. New Orleans Saints, Sep 24, 2023 **Pass Completions** 32 vs. Minnesota Vikings, Sep 29, 2024

29 vs. Tampa Bay Buccaneers, Dec 17, 2023 Yards Passing 389 vs. Minnesota Vikings, Sep 29, 2024 322 vs. Los Angeles Chargers, Nov 19, 2023 4 vs. Minnesota Vikings, Sep 29, 2024 TD Passes

3 at Minnesota Vikings, Dec 31, 2023 ...4 more at 3.

77 at Las Vegas Raiders, Oct 09, 2023

Long Passes 70t at Philadelphia Eagles, Sep 06, 2024 **Completion Percentage** 84.4 vs. Chicago Bears, Jan 07, 2024 76.9 vs. Los Angeles Rams, Nov 05, 2023

Passer Rating 146.8 at Philadelphia Eagles, Nov 27, 2022 128.6 vs. Chicago Bears, Jan 07, 2024 9 vs. New Orleans Saints, Sep 24, 2023 **Rush Attempts** 5 at Kansas City Chiefs, Nov 07, 2021 **Rushing Yards** 39 at Detroit Lions, Nov 23, 2023 39 vs. New Orleans Saints, Sep 24, 2023 4.3 vs. New Orleans Saints, Sep 24, 2023

Rushing Average Longest Runs 37 at Detroit Lions, Nov 23, 2023 26 at Las Vegas Raiders, Oct 09, 2023 1 at Minnesota Vikings, Dec 31, 2023 1 at Carolina Panthers, Dec 24, 2023 Rushing TDs

...2 more at 1.

			PASSING											RUSHING			
DATE	OPPONENT	P/S	ATT	CMP	YDS	PCT	Y/A	Y/C	TD	INT	LG	SK/YD	RATE	ATT	YDS	LG	TD
09/06	at Eagles	S	34	17	260	50.0	7.6	15.3	2	1	70t	1/5	83.0	0	0	0	0
09/15	Colts							11	IACTI	VE/IN	JURY						
09/22	at Titans			INACTIVE/INJURY													
09/29	Vikings	S	54	32	389	59.3	7.2	12.2	4	3	42	1/10	83.0	1	6	6	0
2024 T	OTALS	2-2	88	49	649	55.7	7.4	13.2	6	4	70t	2/15	83.0	1	6	6	0

#### AT A GLANCE

- Played in 16 games in 2023 and set career highs in games started (eight), tackles (82, No. 2 on the team), solo tackles (52, tied for No. 3 on the team), tackles for a loss (five) and QB hits (three), and recorded the first half-sack and pass defensed of his career. Also appeared in both postseason contests and made his first career playoff start.
- Saw action in all 17 games in 2022 and made his first career start. Posted 30 tackles (19 solo) on defense and was tied for the team lead with a career-high 13 special teams tackles.
- Played in 13 games as a rookie and registered two tackles on special teams while also appearing in the postseason contest, where he recorded a special teams tackle.
- where he recorded a special teams tackle.
  Earned second-team All-Atlantic Coast Conference honors in 2020 after ranking No. 5 in the nation and No. 2 in the ACC with a career-best 107 tackles (54 solo).
- Career-uses for lacknes (34 solut).

  A two-way performer at linebacker and running back who played for his dad, head coach Stevenson McDuffie, at Bennett High School in Buffalo, N.Y. Was a three-time captain and finished with school records for single-season tackles (161), single-game tackles (29), career touchdowns (70) and career rushing yards (5,529).

2024 SEASON: Has started all four games, recording 25 tackles (14 solo), a shared sack, three quarterback hits and two passes defensed...Ranks No. 2 on the team in tackles...Has posted one tackle on special teams...At Philadelphia (Sept. 6): Started and played 74 of 76 snaps on defense, recording six tackles (three solo) and a QB hit. Also saw action on nine special teams snaps...Vs. Indianapolis (Sept. 15): Started and played 50 of 56 snaps on defense, recording four tackles (three solo), a QB hit and a pass defensed. Broke up a pass intended for RB Jonathan Taylor on third down on the Colts' first drive of the game, forcing lanicapolis to punt. Hit QB Anthony Richardson, forcing an incompletion to WR Michael Pittman Jr. on the Colts' first drive of the second half...At Tennessee (Sept. 22): Started and played 42 snaps on defense, leading the team with a season-high nine tackles (six solo), a shared sack and a QB hit. Helped LB Quay Walker sack QB WIII Levis on fourth-and-2 to force a turnover on downs and give the Packers' offense the ball at the Tennessee 36...Vs. Minnesota (Sept. 29): Started and played 52 snaps on defense, recording is xit tackles (two solo) and a pass defensed. Deflected a pass intended for WR Justin Jefferson on the Vikings' first drive of the game. Also appeared on 10 special teams snaps. postling a tackle on punt coverage.

### REGULAR-SEASON COMPARISON: DEFENSIVE - LOS ANGELES RAMS

				1	<b>TACKLES</b>								I	MISC		
DATE	OPP	W/L	GP/GS	TOT	SOLO	ASST	SACK	YDS.	INT	TFL	PD	QBH	TD	FF	FR	
11/28/21	GB vs. LA	W	Р	0	0	0	0.0	0.0	0	0	0	0	0	0	0	
12/19/22	GB vs. LA	W	Р	0	0	0	0.0	0.0	0	0	0	0	0	0	0	
11/5/23	GB vs. LA	W	S	7	6	1	0.0	0.0	0	2	0	0	0	0	0	
TOTALS		3/0	3/1	7	6	- 1	0.0	0.0	0	2	0	0	0	0	0	

ISAIA	H MCDU	FFIE'S NFL	REG	UL/	AR-	SE	AS	ON E	DEF	ENS	IVE:	ST/	ATIS	TIC	S												
							TA	CKLE	S			IN	TERC	EPT	TION	IS							ST			MIS	SC
YEAR	TEAM	GP	GS	TK	S	A.	TFL	YDS	SK	YDS	QBH	NO	YDS	LG	TD	PD	FF	FR 1	D	YDS	TK	S	Α	FF	FR	S	Α
2021	Packers	13	0	0	0	0	0	0	0.0	0.0	0	0	0	0	0	0	0	0	0	0	2	0	2	0	0	0	0
2022	Packers	17	1	30	19	11	0	0	0.0	0.0	0	0	0	0	0	0	0	0	0	0	13	8	5	0	1	0	0
2023	Packers	16	8	82	52	30	5	8	0.5	5.0	3	0	0	0	0	1	0	0	0	0	4	4	0	0	0	0	0
2024	Packers	4	4	25	14	11	0	0	0.5	0.0	3	0	0	0	0	2	0	0	0	0	1	1	0	0	0	0	0
NFL T	OTALS	50	13 1	137	85	52	5	8	1.0	5.0	6	0	0	0	0	3	0	0	0	0	20	13	7	0	1	0	0

ISAIA	H MCDUF	FIE'S NFL	. POS	T5	E/	45	ON	DEF	EN:	SIVE	STA	TIS	TIC	5													
							T	ACKL	.ES			IN	TERC	EPT	TION	IS							ST			MI	SC
YEAR	TEAM	GP	GS	TK	S	Α	TFL	YDS	SK	YDS	QBH	NO	YDS	LG	TD	PD	FF	FR	TD	YDS	TK	S	Α	FF	FR	S	Α
2021	Packers	1	0	0	0	0	0	0	0.0	0.0	0	0	0	0	0	0	0	0	0	0	1	1	0	0	0	0	0
2023	Packers	2	1	4	3	1	0	0	0.0	0.0	0	0	0	0	0	0	0	0	0	0	2	2	0	0	0	0	0
NFL TO	OTALS	3	1	4	3	1	0	0	0.0	0.0	0	0	0	0	0	0	0	0	0	0	3	3	0	0	0	0	0

### SINGLE-GAME HIGHS: DEFENSIVE

SHIGEL-OF	AME INGIIS. DEI ENSIVE
Total Tackles	12 vs. Dallas Cowboys, Nov 13, 2022
	11 at Detroit Lions, Nov 23, 2023
Solo Tackles	7 at Pittsburgh Steelers, Nov 12, 2023
	7 at Denver Broncos, Oct 22, 2023

...1 more at 7.

Sacks 0.5 at Tennessee Titans, Sep 22, 2024 0.5 at Minnesota Vikings, Dec 31, 2023 Passes Defensed 1 vs. Minnesota Vikings, Sep 29, 2024

1 vs. Indianapolis Colts, Sep 15, 2024 ...1 more at 1.

Tackles For Loss 2 vs. Los Angeles Rams, Nov 05, 2023 1 at Carolina Panthers, Dec 24, 2023

...2 more at 1.

Special Teams Tackles 2 vs. Detroit Lions, Sep 28, 2023

2 vs. Detroit Lions, Jan 08, 2023 ...1 more at 2.

# 2024 GXG REGULAR SEASON (PACKERS)

DATE OPPONENT	P/S	TK	S	Α	SK	YDS	ÍNT	PD	FF	FR
09/06 at Eagles	S	6	3	3	0.0	0.0	0	0	0	0
09/15 Colts	S	4	3	1	0.0	0.0	0	1	0	0
09/22 at Titans	S	9	6	3	0.5	0.0	0	0	0	0
09/29 Vikings	S	6	2	4	0.0	0.0	0	1	0	0
2024 TOTALS	4-4	25	14	11	0.5	0.0	0	2	0	0

28

- First name is pronounced ZAY-vier
- Was one of only two NFL players (S Jordan Whitehead) to register 250-plus tackles (254), eight-plus interceptions (eight) and 25-plus passes defensed (26) over the past three seasons (2021-23).
- Ranked No. 2 in the NFL (per STATS) among NFL safeties in passes defensed (26) over the past three seasons (2021-23) behind only Justin Simmons (27)
- In 2023, was one of only four players in the league (Antoine Winfield Jr., Julian Love, Quincy Williams) to post 100-plus tackles (116), 10-plus passes defensed (11), a forced fumble (one) and a fumble recovery (two). Was the first Giant to hit those marks in a season since DB Terrell Thomas in 2010.

- Was tied for the league lead among safeties with a career-high five INTs in 2021.

  During his four seasons with the Giants, helped the defense rank No. 10 in the NFL over that span in opponent passer rating (89.0) and tied for No. 7 in TD passes allowed (91).

  As a junior at Alabama in 2019, earned first-team All-Southeastern Conference honors from the coaches and media and was named a semifinalist for the Jim Thorpe Award, presented annually to the nation's top defensive back.

2024 SEASON: Has started all four contests and has posted 16 tackles (11 solo), a tackle for a loss, four passes defensed (tied for the Package in a league-best four interceptions. Became the first player in team history to register an INT in each of his first four games in a Green Bay uniform...Per the Elias Sports Bureau, is the fourth NFL player since 1970 to post an INT in each of his first four games with a team, joining Bills LB Ken Lee (1972), Ginsts CB Terry Jackson (1978) and Jets Obts Smith (1995)...His streak of four straight games with an INT is tied for the second-longest streak in franchise history behind only Irv Comp (five in 1943)...Is the first Packer with a four-game INT streak since S Nick Collins in 2009...Is the fourth NFL player since 2000 with an interception in each instracked with a four-game in Streak Shire S vick origins in 2004. The four first four games of a season, joining Trevon Diggs (2021 with Dallas), Devin McCourty (2019 with New England) and Brian Russell (2003 with Minnesota)... At Philadelphia (Sept. 6): Played all 76 defensive snaps in his Packer debut, posting four tackles (three solo), a pass defensed and intercepted QB Jalen Hurts when he undercut a deep pass early in the first quarter, returning it 17 yards to the Philadelphia 19-yard line. It was his fourth interception in five regular-season games against the Eagles, the most he has against one team. Tied Dallas CB Trevon Diggs for the most interceptions against Philadelphia since 2020... Vs. Indianapolis (Sept. 15): Was one of three players to play all 56 defensive snaps, recording four tackles (three solo), a tackle for a loss, a pass (Sept. 19): Was one of infee players to play all so dereiensive sinals, recording four tackles (tiffee soll), a tackle for a loss, a pass defensed and picked off QB Anthony Richardson on an overthrow deep over the middle, returning it 18 yards to the Green Bay 31-yard line. On third-and-1 on the first play of the fourth quarter, tracked down RB Trey Sermon on an option play for a loss of 4 yards, forcing a 50-yard field goal that missed wide left. At Tennessee (Sept. 22): One of two defenders to play all 54 defensive snaps, recording four tackles (three solo) and a pass defensed, and leaped into the air on a deep ball down the sideline to intercept QB Will Levis at the Green Bay 18-yard line with just over two minutes to play in the game... Vs. Minnesota (Sept. 29): One of two Packers to see action on all 68 defensive snaps, posting four tackles (two solo), an interception and a pass defensed. With 10:24 left in the third quarter and the Vikings on the Green Bay 20-yard line, intercepted a pass to the sideline at the Green Bay 2 when he jumped to cut in front of RB Agron Lopes. front of RB Aaron Jones.

### **REGULAR-SEASON COMPARISON: DEFENSIVE - LOS ANGELES RAMS**

				1	<b>TACKLES</b>								- I	MISC	
DATE	OPP	W/L	GP/GS	TOT	SOLO	ASST	SACK	YDS.	INT	TFL	PD	QBH	TD	FF	FR
10/17/21	NYG vs. LA	Ĺ	S	3	3	0	0.0	0.0	2	0	2	0	0	0	0
12/31/23	NYG vs. LA	L	S	6	4	2	0.0	0.0	0	1	0	0	0	0	0
TOTALS		0/2	2/2	9	7	2	0.0	0.0	2	1	2	0	0	0	0

XAVI	ER MCKII	NNEY'S NFL	. RE	GU	LAR	-SE	ASC	DN D	EF	ENSI	VE S	STA	TIS	TIC	S												
							TAC	KLES				IN	TERC	EPT	101	IS							ST			MIS	SC
YEAR	TEAM	GP	GS	TK	S	Α	TFL	YDS	SK	YDS	QBH	NO	YDS	LG	TD	PD	FF	FR	TD	YDS	ΤK	S	Α	FF	FR	S	Α
2020	Giants	6	4	24	14	10	1	3	0.0	0.0	0	1	0	0	0	1	0	0	0	0	1	0	1	0	0	0	0
2021	Giants	17	16	93	59	34	1	2	0.0	0.0	0	5	64	41t	1	10	0	0	0	0	0	0	0	0	0	0	0
2022	Giants	9	9	44	28	16	2	8	1.0	8.0	1	0	0	0	0	5	1	0	0	0	1	1	0	0	0	0	0
2023	Giants	17	17	116	78	38	2	2	0.5	3.0	1	3	22	18	0	11	1	2	0	0	0	0	0	0	0	0	0
2024	Packers	4	4	16	11	5	1	4	0.0	0.0	0	4	35	18	0	4	0	0	0	0	1	1	0	0	0	0	0
NFL TO	OTALS	53	50	293	190	103	7	19	1.5	11.0	2	13	121	41t	1	31	2	2	0	0	3	2	1	0	0	0	0

XAVI	ER MCK	(INNEY'S I	IFL PO	ost	rsi	ĒΑ	SO	N DE	FEI	VSIV	E ST	AT	STIC	cs													
							1	ACKL	E\$			IN	TERC	EPT	TION	IS							ST			MIS	SC.
YEAR	TEAM	GP	GS	TK	S	Α	TFL	YDS	SK	YDS	QBH	NO	YDS	LG	TD	PD	FF	FR	TD	YDS	TK	S	Α	FF	FR	S	Α
2022	Giants	2	2	16	8	8	1	1	1.0	6.0	0	0	0	0	0	2	1	0	0	0	0	0	0	0	0	0	0
NFL T	OTALS	2	2	16	8	8	1	- 1	1.0	6.0	0	0	0	0	0	2	1	0	0	0	0	0	0	0	0	0	0

## SINGLE-GAME HIGHS: DEFENSIVE

13 at Washington Commanders, Nov 19, 2023

10 at Philadelphia Eagles, Dec 25, 2023

...3 more at 10.

Solo Tackles 8 at Washington Commanders, Nov 19, 2023

8 at Dallas Cowboys, Nov 12, 2023 1.0 at Seattle Seahawks, Oct 30, 2022 0.5 at Philadelphia Eagles, Dec 25, 2023 3 vs. Philadelphia Eagles, Jan 07, 2024 Sacks

Passes Defensed

2 vs. New England Patriots, Nov 26, 2023

...7 more at 2.

Forced Fumbles 1 at Miami Dolphins, Oct 08, 2023

1 at Jacksonville Jaguars, Oct 23, 2022

2024 GXG REGULAR SEASON (PACKERS)

**Fumble Recoveries** 1 vs. Green Bay Packers, Dec 11, 2023 1 at Washington Commanders, Nov 19, 2023

**Tackles For Loss** 1 vs. Indianapolis Colts, Sep 15, 2024

1 vs. Los Angeles Rams, Dec 31, 2023

...5 more at 1. 2 vs. Philadelphia Eagles, Jan 07, 2024 2 vs. Las Vegas Raiders, Nov 07, 2021 ...1 more at 2. Interceptions

Interception Return Yards 41 vs. Las Vegas Raiders, Nov 07, 2021 23 vs. Los Angeles Rams, Oct 17, 2021

**Special Teams Tackles** 1 vs. Chicago Bears, Oct 02, 2022

1 at Cincinnati Bengals, Nov 29, 2020

DATE OPPONENT	P/S	TK	S A	SK	YDS	INT	PD	FF	FR
09/06 at Eagles	S	4	3 1	0.0	0.0	- 1	1	0	0
09/15 Colts	S	4	3 1	0.0	0.0	- 1	1	0	0
09/22 at Titans	S	4	3 1	0.0	0.0	1	1	0	0
09/29 Vikings	S	4	2 2	0.0	0.0	- 1	1	0	0
2024 TOTALS	4-4	16	11 5	0.0	0.0	4	4	0	0

Appeared in five games with one start for the Packers last season, posting 16 receptions for 218 yards (13.6 avg.) and a TD

along with three carries for 21 yards (7.0 avg.).
Made his first NFL start at Minnesota in Week 17 and posted a career-high six catches for a career-best 105 yards (17.5 avg.) and a TD, becoming the first Packer to post 100-plus receiving yards and a receiving TD in his first NFL start since WR Jarrett

Was signed to Green Bay's active roster from Seattle's practice squad on Dec. 27, 2022.

Was selected by the Seahawks in the seventh round (No. 229 overall) of the 2022 NFL Draft, the first WR from Rutgers to be

drafted since Leonte Carroo (third round) by the Miami Dolphins in 2016.

Appeared in 56 games with 42 starts in five seasons at Rutgers (2017-21), finishing his career ranked No. 3 in school history in games played, No. 6 in receptions (164), tied for No. 8 in 100-yard receiving games (five) and No. 10 in receiving yards

2024 SEASON: Has appeared in all four games, seeing time on offense and special teams...Has posted a 28-yard reception and a fumble recovery on special teams...At Philadelphia (Sept. 6): Appeared on eight plays on offense and nine on special teams...Vs. Indianapolis (Sept. 15): Played 16 snaps on offense and seven on special teams... At Tennessee (Sept. 22): Appeared on 17 plays on offense and six on special teams... Vs. Minnesota (Sept. 29): Played 11 snaps on offense and hauled in a 28-yard pass early in the fourth quarter. Also appeared on 14 plays on special teams and recovered a muffed punt by Vikings WR Jalen Nailor with under a minute remaining in the first half, giving Green Bay the ball at the Minnesota 3 to set up a TD two plays later.

#### **BO MELTON'S NFL REGULAR-SEASON RECEIVING STATISTICS** DATE TFΔM GP NO YDS 2023 5 218 13.6 37 Packers 16 2024 **Packers** 4 0 28 28.0 28 0 NEL TOTALS 1 17 246 14.5 37 1

во м	ELTON'S NFL	. POSTSEASON	RECEIVING STA	ATISTICS			
					RECEIVING		
DATE	TEAM	GP G	S NO.	YDS.	AVG.	LG	TD
2023	Packers	2	0 2	26	13.0	19t	1
NFL TO	DTALS	2	0 2	26	13.0	19t	1

## SINGLE-GAME HIGHS: RUSHING/RECEIVING

**Rush Attemnts** 2 vs. Indiananolis Colts. Sen 15, 2024 Longest Receptions 37 at Minnesota Vikings Dec 31, 2023 2 vs. Chicago Bears, Jan 07, 2024 28 vs. Minnesota Vikings, Sep 29, 2024 14 vs. Chicago Bears, Jan 07, 2024 **Rushing Yards** ...1 more at 28. 8 vs. Indianapolis Colts, Sep 15, 2024 Receiving TDs 1 at Minnesota Vikings, Dec 31, 2023 16 vs. Indianapolis Colts, Sep 15, 2024 Special Teams Tackles 1 at Minnesota Vikings, Dec 31, 2023 Longest Runs 12 vs. Chicago Bears, Jan 07, 2024 Most TDs 1 at Minnesota Vikings, Dec 31, 2023 Receptions 6 at Minnesota Vikings, Dec 31, 2023 Scrimmage Yards 105 at Minnesota Vikings, Dec 31, 2023 5 vs. Chicago Bears, Jan 07, 2024 76 vs. Chicago Bears, Jan 07, 2024 105 at Minnesota Vikings, Dec 31, 2023 62 vs. Chicago Bears, Jan 07, 2024 Receiving Yards

2024 CVC DECILI AD SEASON (DACKEDS)

17.5 at Minnesota Vikings, Dec 31, 2023 12.4 vs. Chicago Bears, Jan 07, 2024

Receiving Average

2024	ING REGULAR 3	EASUN (PACI	NERJ)									
				REC	EIVING				RU	SHING		
DATE	OPPONENT	P/S	NO.	YDS.	AVG.	LG	TD	NO.	YDS.	AVG.	LG	TD
09/06	at Eagles	P	0	0	0.0	0	0	0	0	0.0	0	0
09/15	Colts	P	0	0	0.0	0	0	2	8	4.0	16	0
09/22	at Titans	P	0	0	0.0	0	0	0	0	0.0	0	0
09/29	Vikings	Р	1	28	28.0	28	0	0	0	0.0	0	0
2024 TOT	ALS	4-0	1	28	28.0	28	0	2	8	4.0	16	0

- Appeared in 59 games with 58 starts in his five seasons at Duke, opening games at three different spots on the offensive line (34 at right guard, 12 at center, 12 at right tackle).
- Earned second-team All-Atlantic Coast honors in 2023 and twice earned All-ACC honorable mention (2021-22) while also being a two-time team captain (2022-23)
- » Anchored an offensive line that helped the Blue Devils rank tied for No. 24 in the nation in sacks allowed per game in 2023
- (1.31, 17 sacks in 13 games). In 2022, helped clear the way for Duke to register a school-record 31 rushing TDs as the Blue Devils also ranked No. 1 in the ACC in sacks allowed (17).
- In 2019, became the first true freshman to start a season opener on the offensive line for Duke since Bryan Morgan in 2007. Selected by the Packers with the first of two picks in the fifth round (No. 163 overall) of the 2024 NFL Draft, becoming the first offensive lineman from Duke to be drafted by Green Bay. Was a three-year team captain and a three-time all-conference selection at Corinth Holders High School in Wendell, N.C.

2024 SEASON: Has appeared in all four games, seeing time on special teams...At Philadelphia (Sept. 6): Appeared on seven plays on special teams in his NFL debut...Vs. Indianapolis (Sept. 15): Played five snaps on special teams...At Tennessee (Sept. 22): Appeared on seven plays on special teams...Vs. Minnesota (Sept. 29): Played five snaps on special teams...

JACO	B MONK'S	NFL REG	ULAR	-SEASON STATISTICS
DATE	TEAM	GP	GS	
2024	Packers	4	0	
NFL TO	TALS	4	0	

state playoffs (2016-18).

Inactive (shoulder).

Appeared in 41 games with 37 starts at left tackle during his five seasons at the University of Arizona, starting all 33 games he played in over his final three seasons.

Earned first-team All-Pacific-12 honors from *The Associated Press* and from the coaches in 2023, helping the Wildcats rank No. 20 in the nation in total offense (448.0 ypg), No. 8 in passing offense (308.3 ypg) and No. 18 in scoring offense (34.6

ppg).
Allowed only two sacks in 787 snaps of work in 2023 as he led the Arizona offensive line in total blocking grade (84.3), run-blocking grade (77.0) and pass-blocking grade (87.3), per Pro Football Focus.
Helped the Wildcats post a 10-3 record in 2023, a nine-win improvement from 2021, the largest win improvement over two years in the history of the program.
Started all 10 games he played in at LT during the 2022 season, taking home first-team AP All-Pac-12 recognition after allowing just one sack in 670 snaps of action and helping Arizona rank No. 6 in the nation in passing offense (318.4 ypg).
Selected by the Packers in the first round (No. 25 overall) of the 2024 NFL Draft, the first offensive lineman from the University of Arizona to be picked in the first round since John Fina (No. 27 overall) by Buffalo in 1992.
Earned all-state honors at Marana High School (Tucson, Ariz.), helping lead the team to three consecutive appearances in the

2024 SEASON: Has played in two games, seeing action on offense...Has been sidelined for two games (Weeks 3-4) due to a shoulder injury...Alt Philadelphia (Sept. 6): Rotated with Sean Rhyan at RG, appearing on 28 of 67 snaps as he played one out of every three series...Vs. Indianapolis (Sept. 15): Rotated with Rhyan at RG in the first half, playing two series (20 snaps) before sustaining a shoulder injury that sidelined him for the second half...At Tennessee (Sept. 22): Inactive (shoulder)...Vs. Minnesota (Sept. 29):

JORD	AN MORG	AN'S NFL	REGU	AR-SEASON STATISTICS	
DATE	TEAM	GP	GS		
2024	Packers	2	0		
NFL TO	TALS	2	0		

» Second-year player out of Fresno State, originally signed with the Carolina Panthers as an undrafted free agent in 2022.

 He spent his rookie season on the Panthers' practice squad and active roster, appearing in three games.
 In college, Mosby played in 58 games over five seasons with the Bulldogs (2017-21). As a senior, he led the team with 15.5 tackles for a loss, tied for the sixth most in a season in program history.

2024 SEASON: Has played in three games on special teams...Has been inactive for one game...At Philadelphia (Sept. 6): Inactive...Vs. Indianapolis (Sept. 15): Made his Packers debut, appearing on eight special teams snaps...At Tennessee (Sept. 22): Played 17 snaps on special teams...Vs. Minnesota (Sept. 29): Appeared on 12 special teams snaps.

### REGULAR-SEASON COMPARISON: DEFENSIVE - LOS ANGELES RAMS

			- 1	TACKLES								I I	MISC	
DATE OP	PP W/L	GP/GS	TOT	SOLO	ASST	SACK	YDS.	INT	TFL	PD	QBH	TD	FF	FR
10/16/22 CA	∖R@LA Ĺ	Р	1	1	0	0.0	0.0	0	0	0	0	0	0	0
TOTALS	0/1	1/0	1	1	0	0.0	0.0	0	0	0	0	0	0	0

### ARRON MOSBY'S NFL REGULAR-SEASON DEFENSIVE STATISTICS

	TACKLES INTERCEPTIONS  R TEAM GP GS TK S A TFL YDS SK YDS OBH NO YDS LG TD PD FF FR TD YDS TK S										ST			MI	SC												
YEAR	TEAM	GP	GS	ΤK	S	A 1	TFL	YDS	SK	YDS	QBH	NO	YDS	LG	TD	PD	FF	FR	TD	YDS	TK	S	Α	FF	FR	S	Α
2022	Panthers	3	0	1	1	0	0	0	0.0	0.0	0	0	0	0	0	0	0	0	0	0	0	0	0	0	0	0	0
2024	Packers	3	0	0	0	0	0	0	0.0	0.0	0	0	0	0	0	0	0	0	0	0	0	0	0	0	0	0	0
NFL TO	OTALS	6	0	1	1	0	0	0	0.0	0.0	0	0	0	0	0	0	0	0	0	0	0	0	0	0	0	0	0

DATE OPPONENT	P/S	TK S A SK YDS INT PD FF FR
09/06 at Eagles		INACTIVE
09/15 Colts	Р	0 0 0 0.0 0.0 0 0 0 0
09/22 at Titans	P	0 0 0 0.0 0.0 0 0 0
09/29 Vikings	Р	0 0 0 0.0 0.0 0 0 0 0
2024 TOTALS	3-0	0 0 0 0.0 0.0 0 0 0

- Tied the franchise rookie record (Bubba Franks, 2000) for the most receptions by a tight end with 34 despite missing six contests due to injury last season.
- Finished with 352 receiving yards last season, good for No. 3 among rookie TEs in team history behind only Franks (363 in 2000) and Tucker Kraft (355 in 2023).
- » Ranked No. 3 in the NFL among rookie tight ends in receptions and yards per reception (min. 20 rec.) and No. 4 in receiving
- yards in 2023. Ranked No. 2 among Pacific-12 tight ends and No. 8 among tight ends in the Power Five in yards per reception (14.3) in 2021-22
- Set career highs in games played (13), games started (nine), receptions (22) and receiving yards (304) in 2021. Also blocked a punt and returned it 27 yards for a TD.
   Became the highest-drafted tight end out of Oregon State in school history and was the highest-drafted TE by Green Bay since
- Franks (first round, No. 14 overall) in 2000.

2024 SEASON: Has appeared in all four games with two starts and has posted five catches for 22 yards (4.4 avg.)...At Philadelphia (Sept. 6): Appeared on 17 plays on offense...Vs. Indianapolis (Sept. 15): Started and played 31 of 70 snaps, posting a 6-yard catch and helping to block for the Packers' 261 rushing yards on 53 carries (4.9 avg.), the highest rushing-yardage total in a game by Green Bay since Sept. 28, 2003, vs. Denver (262 yards)...At Tennessee (Sept. 22): Appeared on 35 of 63 offensive snaps and recorded a 3-yard catch...Vs. Minnesota (Sept. 29): Played 25 snaps and caught three passes for 13 yards (4.3 avg.).

REGULAR-SEASON COMPARISON: RECEIVING - LOS ANGELES RAMS

DATE	OPP	W/L	GP/GS	REC	YDS.	AVG.	TD	LG	TGTS	YAC
11/5/23	GB vs. LA	Ŵ	S	3	51	17.0	1	25	4	26
TOTALS		1/0	1/1	3	51	17.0	1	25	4	26

LUKE	MUSGRAVE	'S NFL REGU	LAR-	SEASON RECE	IVING STATIS	TICS									
	RECEIVING														
DATE	TEAM	GP	GS	NO.	YDS.	AVG.	LG	TD							
2023	Packers	11	9	34	352	10.4	37	1							
2024	Packers	4	2	5	22	4.4	6	0							
NFL TO	TALS	15	11	39	374	9.6	37	1							

LUKE	LUKE MUSGRAVE'S NFL POSTSEASON RECEIVING STATISTICS													
					RECEIVING									
DATE	TEAM	GP G	NO.	YDS.	AVG.	LG	TD							
2023	Packers	2	1 6	66	11.0	38t	1							
NFL TO	OTALS	2	1 6	66	11.0	38t	1							

## SINGLE-GAME HIGHS: RECEIVING

6 at Las Venas Baiders, Oct 09, 2023 Receptions Receiving TDs 1 vs. Los Angeles Rams, Nov 05, 2023 6 vs. New Orleans Saints, Sep 24, 2023 Most TDs 1 vs. Los Angeles Rams, Nov 05, 2023 Receiving Yards 64 at Pittsburgh Steelers, Nov 12, 2023 Scrimmane Yards 64 at Pittsburgh Steelers, Nov 12, 2023 51 vs. Los Angeles Rams, Nov 05, 2023 51 vs. Los Angeles Rams, Nov 05, 2023 Receiving Average 17.0 vs. Los Angeles Rams, Nov 05, 2023

16.7 at Chicago Bears, Sep 10, 2023 Longest Receptions 37 at Chicago Bears, Sep 10, 2023

36 at Pittsburgh Steelers, Nov 12, 2023

				REC	EIVING			RUSHING						
DATE	OPPONENT	P/S	NO.	YDS.	AVG.	LG	TD	NO.	YDS.	AVG.	LG	TD		
09/06	at Eagles	S	0	0	0.0	0	0	0	0	0.0	0	0		
09/15	Colts	S	1	6	6.0	6	0	0	0	0.0	0	0		
09/22	at Titans	P	1	3	3.0	3	0	0	0	0.0	0	0		
09/29	Vikings	Р	3	13	4.3	5	0	0	0	0.0	0	0		
2024 TOT	ALS	4-2	5	22	4.4	6	0	0	0	0.0	0	0		

Ht: 6-5 | Wt: 310 | Born: July 16, 1998 | NFL Games Played/Started: 44/44 | Acquired: D2-21

- Started all 34 games at center in 2022-23, one of only two offensive linemen on the Packers (G Jon Runyan) to open every game over that span.
- Was one of only six centers in the NFL (Jake Brendel, Mason Cole, Jason Kelce, Robert Hainsey, Luke Fortner) to start all 34 regular-season games over the past two seasons.

  Part of a line that allowed just 62 sacks in 2022-23, tied for No. 4 in the NFL over that span.

  Started all 17 games at center in 2022 and appeared on a team-high 1,047 offensive snaps.

- In 2021, joined Corey Linsley (2014) as the only rookies to start at center for the Packers in the season opener since the 1970
- Played in 31 games in three years (2018-20) at Ohio State and started his final 21 contests at center for the Buckeyes. Was a part of teams that only lost one game each season he played, won three Big Ten titles and appeared in back-to-back College Football Playoffs (2019-20).
- In 2020, earned second-team All-America honors from Sporting News and first-team All-Big Ten recognition from the coaches.

2024 SEASON: Has started all four games at C and has helped the offense rank No. 2 in the NFL in rushing (174.5 ypg), yards per 2024 SEASON: Has started all four games at C and has helped the offense rank No. 2 in the NFL in rushing (174,5 ypg), yards per play (6.36) and explosive runs (18), No. 3 in total offense (410.0 ypg) and yards per carry (5.37) and tied for No. 5 in sacks allowed (six). All Philadelphia (Sept. 6): Started at C and played 65 of 67 snaps, missing the final two plays due to injury, Helped protect OB Jordan Love as he was sacked just once on the evening and cleared holes for Green Bay to register 163 rushing yards on just 21 carries (7.8 avg.)... Vs. Indianapolis (Sept. 15): Started at C and played all 70 snaps. Was part of a line that did not allow a sack of OB Malik Willis and cleared the way for the Packers' 261 rushing yards on 53 carries (4.9 avg.), the highest rushing-yardage total in a game by Green Bay since Sept. 28, 2009, vs. Denver (262 yards)...At Tennessee (Sept. 25; Started at C and played all 63 snaps, helping to clear the way for the Packers' 188 rushing yards on 37 attempts (5.1 avg.), bringing their total over their past two games to 449 rushing yards. The most over a two-game span by Green Bay in a single season since Nov. 2-10, 2003 (502 yards)... VS. Minnesota (Sept. 29): Started at C and helped the offense register a season-high 465 total yards as Love posted single-game career highs for nessing vards (380), nessing 175 (four) and completions (23). highs for passing yards (389), passing TDs (four) and completions (32).

JOSH	MYERS'	NFL REGU	LAR-S	SEASON STATISTICS
DATE	TEAM	GP	GS	
2021	Packers	6	6	
2022	Packers	17	17	
2023	Packers	17	17	
2024	Packers	4	4	
NFL TO	OTALS	44	44	

JOSH	MYERS' N	IFL POST	SEASO	ON STATISTICS
DATE	TEAM	GP	GS	
2021	Packers	1	1	
2023	Packers	2	2	
NFL TO	OTALS	3	3	

Originally signed by the Titans as an undrafted free agent on May 10, 2024, but was released following training camp. In the preseason, he connected on 6 of 7 field goals and made both extra point attempts for Tennessee.

Appeared in 57 games during his collegiate career, playing his final season at N.C. State (2023) after three seasons (2020-22)

at Western Kentucky and two seasons at Iowa State (2018-19).

Scored 409 points overall, converting 71 of 91 field goal attempts and all 196 extra point attempts in his college career

Named a first team all-district, all-region and all-state honoree as a senior at Desert Mountain (Scottsdale, Ariz.) High School.

2024 SEASON: Has played in all four games, connecting on 9 of 13 field-goal attempts (69.2 pct.) and all nine extra points...Of his 22 kickoffs, 15 have resulted in a touchback (68.2 pct.)...Is ranked No. 11 in the league in touchbacks...At Philadelphia (Sept. 6): Made three field goals (31, 23, 26) and both his extra points in his NFL debut. Connected on 31- and 23-yard FGs in the first quarter and added a 26-yard FG in the fourth quarter. Posted five touchbacks on seven kickoffs... Vs. Indianapolis (Sept. 15): Connected on 3 of 4 FGs and his lone extra point, recording a 46-yard FGi in the first quarter. Posted a touchback on each of his five kickoffs. ...4 Tennessee (Sept. 22): Connected on all three field-goal attempts (21, 26, 47) and all three extra points. Made a career-long 47-yard FG in the fourth quarter. Posted three touchbacks on six kickoffs...Vs. Minnesota (Sept. 29): Connected on all three extra points. Posted two touchbacks on four kickoffs.

BRAYDEN NARVESON'S NFL REGULAR-SEASON KICKING STATISTICS													
DATE	TEAM	GP	FGM	FGA	PCT.	LG	ХР	XPA	PCT.	BLK	PTS		
2024	Packers	4	9	13	69.2	47	9	9	100.0	0	36		
NFL TO	OTALS	4	9	13	69.2	47	9	9	100.0	0	36		

BRAY	DEN NARV	ESON'S NF	L REGU	LAR-SEAS	ON FIELD	D-GOAL A	CCURAC	Y STATIS	TICS		
DATE	TEAM	1-19	PCT.	20-29	PCT.	30-39	PCT.	40-49	PCT.	50+	PCT.
2024	Packers	0-0	0.0	4-4	100.0	2-3	66.7	3-6	50.0	0-0	0.0
NFL TO	OTALS	0-0	0.0	4-4	100.0	2-3	66.7	3-6	50.0	0-0	0.0

## SINGLE-GAME HIGHS: KICKER

Field Goals Made

3 vs. Indianapolis Colts, Sep 15, 2024 ...1 more at 3. Field Goal Attempts 4 vs. Indianapolis Colts, Sep 15, 2024 4 at Philadelphia Eagles, Sep 06, 2024 Longest Field Goals Made 47 at Tennessee Titans, Sep 22, 2024

3 at Tennessee Titans, Sep 22, 2024

46 vs. Indianapolis Colts, Sep 15, 2024 Longest Field Goal Attempts 49 vs. Minnesota Vikings, Sep 29, 2024 47 at Tennessee Titans, Sep 22, 2024 3 vs. Minnesota Vikings, Sep 29, 2024 PATs Made

3 at Tennessee Titans, Sep 22, 2024

PAT Attempts 3 vs. Minnesota Vikings, Sep 29, 2024 3 at Tennessee Titans, Sep 22, 2024 12 at Tennessee Titans, Sep 22, 2024 **Points** 11 at Philadelphia Eagles, Sep 06, 2024 Kickoff Average

65.3 at Philadelphia Eagles, Sep 06, 2024 65.0 vs. Indianapolis Colts, Sep 15, 2024 Field Goal Percentage 75.0 vs. Indianapolis Colts, Sep 15, 2024 75.0 at Philadelphia Eagles, Sep 06, 2024

5 vs. Indianapolis Colts, Sep 15, 2024 Touchhacks 5 at Philadelphia Eagles, Sep 06, 2024

# 2024 GYG REGIJI AR SEASON (PACKERS)

				FIELD GO	DALS			EXTRA POINTS				
DATE	OPPONENT		FGM	FGA	PCT	LG	XP	XPA	PCT	BLK	PTS	
09/06	at Eagles	Р	3	4	75.0	31	2	2	100.0	0	11	
09/15	Colts	Р	3	4	75.0	46	1	1	100.0	0	10	
09/22	at Titans	Р	3	3	100.0	47	3	3	100.0	0	12	
09/29	Vikings	Р	0	2	0.0	0	3	3	100.0	0	3	
2024 1	OTALS	4	9	13	69.2	47	9	9	100.0	0	36	

- First name is pronounced KEY-shawn Became the fourth kick returner to be named first-team All-Pro by *The Associated Press* in back-to-back years (2022-23), joining Cordarrelle Patterson (2019-20), Devin Hester (2006-07) and Mel Gray (1990-91). Was the first Packer to earn a spot
- joining Conditions Patterson (2016-20), Devin Hester (2006-07) and whe dray (1906-17). The transfer to on the AP All-Pro team at KR since the position was added in 1976 by the Pro Football Writers of America in both 2022 and 2023, and in 2023 he was selected to the NFLPA Players' All-Pro team as a kick returner. Became just the second kick returner in franchise history to be selected to the All-NFL team by the PFWA (KR Roell Preston in 1998).
- In trancisise history to be selected to the All-Art. learn by the Preva (kit Rober Pression in 1996). In 2022-23, joined Al Carmichael (1956-57) as the only players in team history to lead the NFL in kickoff return yards in back-to-back seasons (min. 20 att.). Ranked No. 2 in the NFL with an average of 28.83 yards per kickoff return in 2022, the best single-season mark in franchise history among players with 30-plus kickoff returns. Spent the first three years of his career (2019-21) with the Raiders, appearing in 40 games with two starts. Played two years at the University of South Carolina after transferring from Arizona Western College (Yuma, Ariz.), where he

earned second-team All-America honors.

2024 SEASON: Has played in all four games with two starts, recording 19 tackles (16 solo), three tackles for a loss, a career-high two **ZU24 SEASUN:** Has played in all four games with two starts, recording 19 tackles (16 solo), three tackles for a loss, a career-high two sacks, a career-best three quarterback hits, a pass defensed and a forced fumble... Has returned one kickoff for 24 yards (24.0 avg.) and one punt for 1 yard... Ranks No. 4 on the team in tackles, No. 2 in tackles for a loss and tied for No. 2 in sacks... At Philadelphia (Sept. 6): Saw action on 52 defensive snaps, recording six tackles (one solo), his first career full sack, two tackles for a loss, two quarterback hits and a pass defensed. Brought down 0B Jalen Hurts for a loss of 6 yards on first down near the end of the first half to help hold the Eagles to a field goal. Broke up a pass intended for WR Jahan Dotson early in the fourth quarter. Also appeared on 12 special teams snaps, returning one kickoff for 24 yards (24.0 avg.) in the fourth quarter... Vs. Indianapolis (Sept. 15): Started and played 47 snaps on defense, recording three tackles (all solo). Also appeared on seven special teams plays... At Tennessee (Sept. 22): Recorded two tackles (both solo) on 40 defensive snaps. Also saw action on five special teams plays... Vs. Minnesota (Sept. 29): Started and played 66 of 68 defensive snaps. Recording seven tackles (five solo) a least a loss a OR bit and a forced. 29): Started and played 66 of 68 defensive snaps, recording seven tackles (five solo), a sack, a tackle for a loss, a QB hit and a forced fumble. Sacked QB Sam Darnold for a loss of 8 yards and forced him to fumble, one that was recovered by LB Edgerrin Cooper and led to a TD two plays later to make it a one-score game with 10:16 left. Also played 13 snaps on special teams and returned a punt for

## **REGULAR-SEASON COMPARISON: DEFENSIVE - LOS ANGELES RAMS**

				- 1	TACKLES									IISC	
DATE	OPP	W/L	GP/GS	TOT	SOLO	ASST	SACK	YDS.	INT	TFL	PD	QBH	TD	FF	FR
12/19/22 (	GB vs. LA	Ŵ	S	3	3	0	0.0	0.0	0	0	0	0	0	0	0
11/5/23 (	GB vs. LA	W	S	5	5	0	0.0	0.0	0	0	0	0	0	0	0
TOTALS		2/0	2/2	8	8	0	0.0	0.0	0	0	0	0	0	0	0

#### REGULAR-SEASON COMPARISON: KICK RETURNS - LOS ANGELES RAMS DATE 0PP GP/GS S 12/19/22 GB vs. LA 3 95 31.7 52 Š 11/5/23 GB vs. LA W TOTALS 2/0 2/2 146 36.5

REGULA	AR-SEASON	COMP	ARISON	: PUNT RETURNS -	LOS ANGELES	RAMS		
DATE	OPP	W/L	GP/GS	NO.	YDS.	AVG.	LG	TD
12/19/22	GB vs. LA	W	S	2	36	18.0	19	0
11/5/23	GB vs. LA	W	S	1	15	15.0	15	0
TOTALS		2/0	2/2	3	51	17.0	19	0

KEIS	EAN NIXO	ON'S NFL	REGU	ILAI	R-SE	AS	SON	DEI	FEN	SIVI	E ST.	ATI	STI	cs													
							TAC	CKLE	S			IN	TERC	EPT	101	IS							ST			MIS	C
YEAR	TEAM	GP	GS	TK	S	Α	TFL	YDS	SK	YDS	QBH	NO	YDS	LG	TD	PD	FF	FR	TD	YDS	ΤK	S	А	FF	FR	S	Α
2019	Raiders	14	0	3	3	0	0	0	0.0	0.0	0	0	0	0	0	1	0	0	0	0	9	9	0	0	0	0	0
2020	Raiders	15	1	9	6	3	0	0	0.0	0.0	1	0	0	0	0	0	0	0	0	0	5	3	2	0	0	0	0
2021	Raiders	11	1	8	6	2	0	0	0.0	0.0	1	0	0	0	0	0	0	0	0	0	4	1	3	0	0	0	0
2022	Packers	17	4	17	14	3	1	2	0.0	0.0	0	1	1	1	0	2	1	0	0	0	6	4	2	0	0	0	0
2023	Packers	17	13	79	58	21	3	8	0.5	4.0	1	1	2	2	0	6	0	0	0	0	1	1	0	0	2	0	0
2024	Packers	4	2	19	16	3	3	17	2.0	14.0	3	0	0	0	0	1	1	0	0	0	0	0	0	0	0	0	0
NFL TO	OTALS	78	21	135	103	32	7	27	2.5	18.0	6	2	3	2	0	10	2	0	0	0	25	18	7	0	2	0	0

KEISI	EAN NIX	ON'S NFL	POSTS	SE.	AS	10	N DE	FEN	ISIV	'E S1	ΓΑΤΙ	STI	CS												,		
							T	ACKL	ES			IN	TERC	EPT	TION	IS							<b>S</b> 1			MI	SC
YEAR	TEAM	GP	GS 1	ГΚ	S	Α	TFL	YDS	SK	YDS	QBH	NO	YDS	LG	TD	PD	FF	FR	TD	YDS	ΤK	S	Α	FF	FR	S	Α
2021	Raiders	1	0	0	0	0	0	0	0.0	0.0	0	0	0	0	0	0	0	0	0	0	2	0	2	0	0	0	0
2023	Packers	2	1 1	16	10	6	1	6	1.0	6.0	1	0	0	0	0	2	0	0	0	0	0	0	0	0	0	0	0
NFL TO	OTALS	3	1 1	16	10	6	1	6	1.0	6.0	1	0	0	0	0	2	0	0	0	0	2	0	2	0	0	0	0

KEIS	EAN NIXO	N'S NFL RE	GULAR-S	EASON R	ETURN :	STATIS	TICS					
			KICKOF	F RETURN	S				PUNT RETI	JRNS		
DATE	TEAM	RET.	YDS.	AVG.	LG	TD	NO.	FC	YDS.	AVG.	LG	TD
2019	Raiders	3	63	21.0	26	0	0	0	0	0.0	0	0
2020	Raiders	3	21	7.0	18	0	0	0	0	0.0	0	0
2021	Raiders	0	0	0.0	0	0	0	0	0	0.0	0	0
2022	Packers	35	1,009	28.8	105t	1	11	0	140	12.7	24	0
2023	Packers	30	782	26.1	51	0	14	1	95	6.8	34	0
2024	Packers	1	24	24.0	24	0	1	0	1	1.0	1	0
NFL T	OTALS	72	1,899	26.4	105t	1	26	1	236	9.1	34	0

KEIS	EAN NIXON	I'S NFL POS	TSEASO	N RETUR	N STAT	TISTIC:	S					
			KICKOFF	RETURNS					PUNT RETU	JRNS		
DATE	TEAM	RET.	YDS.	AVG.	LG	TD	NO.	FC	YDS.	AVG.	LG	TD
2021	Raiders	0	0	0.0	0	0	0	0	0	0.0	0	0
2023	Packers	2	97	48.5	73	0	0	0	0	0.0	0	0
NFL TO	OTALS	2	97	48.5	73	0	0	0	0	0.0	0	0

Forced Fumbles

**Tackles For Loss** 

Interceptions

Special Teams Tackles

## SINGLE-GAME HIGHS: DEFENSIVE

Total Tackles 11 at Minnesota Vikings, Dec 31, 2023

7 vs. Minnesota Vikings, Sep 29, 2024

...4 more at 7. 7 at Minnesota Vikings, Dec 31, 2023 Solo Tackles

6 at Philadelphia Eagles, Sep 06, 2024

..3 more at 6.

1.0 vs. Minnesota Vikings, Sep 29, 2024 1.0 at Philadelphia Eagles, Sep 06, 2024 Sacks

2 vs. Minnesota Vikings, Oct 29, 2023 Passes Defensed

1 at Philadelphia Eagles, Sep 06, 2024 ...7 more at 1.

1 vs. Kansas City Chiefs, Dec 03, 2023 1 at Chicago Bears, Dec 04, 2022 Special Teams Fumble Recoveries 1 at New York Giants, Dec 11, 2023

...4 more at 1.

1 vs. Los Angeles Chargers, Nov 19, 2023

1 vs. Minnesota Vikings, Sep 29, 2024

2 at Philadelphia Eagles, Sep 06, 2024

1 vs. Minnesota Vikings, Sep 29, 2024

1 at Tampa Bay Buccaneers, Sep 25, 2022

## SINGLE-GAME HIGHS: SPECIAL TEAMS

Kickoff Returns 5 at Pittsburgh Steelers, Nov 12, 2023

5 vs. Detroit Lions, Sep 28, 2023

.3 more at 5.

**Kickoff Return Yards** 172 at Philadelphia Eagles, Nov 27, 2022 139 at Pittsburgh Steelers, Nov 12, 2023 Longest Kickoff Return 105t vs. Minnesota Vikings, Jan 01, 2023

Punt Return Yards 38 vs. Detroit Lions, Jan 08, 2023

37 vs. Tennessee Titans, Nov 17, 2022 Longest Punt Return 34 vs. Detroit Lions, Sep 28, 2023

24 vs. Tennessee Titans, Nov 17, 2022

93 at Miami Dolphins, Dec 25, 2022

4 vs. Detroit Lions, Jan 08, 2023 **Punt Returns** 2 at Carolina Panthers, Dec 24, 2023

.5 more at 2.

**Punt Return Average** 9.5 vs. Detroit Lions, Jan 08, 2023 Kickoff Return Average 34.4 at Philadelphia Eagles, Nov 27, 2022

27.8 at Pittsburgh Steelers, Nov 12, 2023 3 at Los Angeles Chargers, Dec 22, 2019 2 at Washington Commanders, Oct 23, 2022 ...3 more at 2.

2024 GAG REGUL	AK SEA	SUI	4 (F	ACI	LEK	>)			
DATE OPPONENT	P/S	TK	SI	A SK	YDS	INT	PD	FF	FR
09/06 at Eagles	Р	7	6	1 1.0	6.0	0	1	0	0
09/15 Colts	S	3	3 (	0.0	0.0	0	0	0	0
09/22 at Titans	P	2	2 (	0.0	0.0	0	0	0	0
09/29 Vikings	S	7	5 3	2 1.0	8.0	0	0	1	0
2024 TOTALS	4-2	19	16 3	3 2.0	14.0	0	1	1	0

				RU	SHING				REC	EIVING		
DATE	OPPONENT	P/S	NO.	YDS.	AVG.	LG	TD	NO.	YDS.	AVG.	LG	TD
09/06	at Eagles	P	0	0	0.0	0	0	0	0	0.0	0	0
09/15	Colts	S	0	0	0.0	0	0	0	0	0.0	0	0
09/22	at Titans	P	0	0	0.0	0	0	0	0	0.0	0	0
09/29	Vikings	S	0	0	0.0	0	0	0	0	0.0	0	0
2024 TOT	ALS	4-2	0	0	0.0	0	0	0	0	0.0	0	0

- » Name is pronounced kuh-TAWN oh-luh-DAPP-oh
- » Played in 46 games with 38 starts in five seasons (2019-23) at Oregon State, recording 248 tackles (145 solo), 151/2 tackles for
- a loss, 6½ sacks, five QB hurries, three INTs, 27 passes defensed, two forced fumbles and a fumble recovery.

  Earned first-team All-America honors from Pro Football Focus and first-team All-Pacific-12 recognition from The Associated
- Press in 2023.

  Started all 26 games over his final two seasons and finished No. 2 on the team in tackles in both of those seasons, including a career-best 80 tackles in 2022 on his way to earning first-team AP All-Pac-12 recognition.

  Selected by the Packers with the second of two picks in the fifth round (No. 169 overall) of the 2024 NFL Draft, becoming just the second Oregon State defensive back to be drafted by the Packers (DB Tim Smith, eighth round in 1980).

  Earned first-team all-state honors at Central Catholic High School (Portland Ore.), helping the Rams win a state title in 2017.

2024 SEASON: Has played in one game, seeing time on special teams...Has been inactive (healthy scratch) for three games...At Philadelphia (Sept. 6): Made his NFL debut, appearing on six special teams snaps...Vs. Indianapolis (Sept. 15): Inactive (healthy scratch)...At Tennessee (Sept. 22): Inactive (healthy scratch)...Vs. Minnesota (Sept. 29): Inactive (healthy scratch).

#### KITAN OLADAPO'S NFL REGULAR-SEASON DEFENSIVE STATISTICS YEAR TEAM GS TK S A TFL YDS SK YDS QBH NO YDS LG TD PD FF FR TD YDS TK S A FF FR S A 0 0 0 0 0 0 0 2024 0 0 0 0 0 0 0.0 0.0 0 0 0 0 0 0 0 0 Packers 1 0 0 0 0 0.0 0.0 0 0 0 0 0 0 0 0 0 0 0 0 0 0 0 0 **NFL TOTALS** 1

2024 GYG PEGIII AP SEASON (PACKEPS)

ZUZ- UNU ILLUU	LAIL OLA	7014 (FA		٠,				
DATE OPPONENT	P/S	TK S A S	( YDS	INT	PD	FF	FR	
09/06 at Eagles	P	0 0 0 0.	0.0	0	0	0	0	
09/15 Colts			INACT	TIVE				
09/22 at Titans			INAC	ΠVΕ				
09/29 Vikings			INACT	TIVE				
2024 TOTALS	1-0	0 0 0 0.	0.0	0	0	0	0	

Ht: 6-3 | Wt: 245 | Born: April 12, 1995 | NFL Games Played/Started: 71/0 | Acquired: UFA (LAR)-23

....

» Last name is pronounced OR-zick.

- Appeared in 67 regular-season games during his first four seasons in the league, handling snapping duties for all 17 contests for the Packers last season, for all 34 games for the Los Angeles Rams in 2021-22 and all 16 games for the Jacksonville Jacuars in 2019.
- \*\* Helped Rams K Matt Gay connect on 60 of 64 field goals in 2021-22, a 93.8 percentage that ranked No. 2 in the NFL over that span.
- Handled snapping duties for the Packers during both 2023 playoff contests and for the Rams for all four of their postseason games in 2021 so the team control of world title with a win over the Cincinnett Pagalle in Sunga Payul I.V.
- games in 2021 as the team captured a world title with a win over the Cincinnati Bengals in Super Bowl LVI.

  As a rookie with Jacksonville in 2019, helped K Josh Lambo set a single-season team record for field goals made (33) and P Logan Coke lead the RIV with a franchise-record net numbing average of 44 5 vards.
- Logan Cooke lead the NFL with a franchise-record net punting average of 44.5 yards.

  Played in 46 games with eight starts during his five seasons at Azusa Pacific (2013-15, 2017-18), seeing time at tight end and long snapper.

2024 SEASON: Has played in all four games, handling the snapping duties for all punts and placements... At Philadelphia (Sept. 6): Played 10 special teams snaps, handling the snapping duties for all punts and placements. Helped rookie K Brayden Narveson connect on three field goals (31, 23, 26) and two extra points in his NFL debut... Vs. Indianapolis (Sept. 15): Appeared on eight special teams snaps, handling the snapping duties for all punts and placements. Helped Narveson make three F6s (46, 42, 34) and his lone extra point. Also snapped for P Daniel Whelan, who placed a season-high three punts inside the 20... At Tennessee (Sept. 22): Played 13 special teams snaps, handling the snapping duties for all punts and placements. Helped Narveson connect on all three field goals (21, 26, 47) and all three extra points, including a career-long 47-yard F6 in the fourth quarter. Also snapped for Whelan, who recorded a season-long punt of 63 yards... Vs. Minnesota (Sept. 29): Played eight special teams snaps, handling the snapping duties for all punts and placements. Snapped for Whelan, who recorded a career-long 74-yard punt. Helped Narveson connect on all three extra points.

MATT	ORZECH	'S NFL REGUL	AR-SEASON STATISTICS	
DATE	TEAM	GP		
2019	Jaguars	16		
2021	Rams	17		
2022	Rams	17		
2023	Packers	17		
2024	Packers	4		
NFL TO	TALS	71		

MATT	ORZECH	'S NFL POSTS	EASON STATISTICS
DATE	TFAM	GP	
2021	Rams	4	
2023	Packers	2	
NFL TO	OTALS	6	

2024 (	SXG REGULAR S	EASON (PACI	KERS)									
				REC	EIVING				RUS	SHING		
DATE	OPPONENT	P/S	NO.	YDS.	AVG.	LG	TD	NO.	YDS.	AVG.	LG	TD
09/06	at Eagles	P	0	0	0.0	0	0	0	0	0.0	0	0
09/15	Colts	P	0	0	0.0	0	0	0	0	0.0	0	0
09/22	at Titans	P	0	0	0.0	0	0	0	0	0.0	0	0
09/29	Vikings	P	0	0	0.0	0	0	0	0	0.0	0	0
2024 TOT	TALS	4-0	n	n	0.0	Π	n	n	Π	0.0	Π	n

Ht: 5-11 | Wt: 187 | Born: April 28, 2000 | NFL Games Played/Started: 20/15 | Acquired: D2b-23

- Is the first NFL player since the 1970 AFL-NFL merger to post 80-plus receptions (81), 1,000-plus receiving yards (1,129), 10-plus receiving TDs (10) and 200-plus rushing yards (210) in his first 20 NFL games.
- Set a franchise rookie record with 64 receptions in 2023, eclipsing WR Sterling Sharpe's mark of 55 catches in 1988

- Set a franchise rookie record with 64 receptions in 2023, eclipsing WR Sterling Sharpe's mark of 55 catches in 1988.
   Tied for the team lead with eight receiving TDs last season, the third most by a rookie in and posted a team-best 793 receiving yards as he became the first rookie to lead the Packers in catches and receiving yards since Sharpe in 1988.
   Became the first rookie in NFL history to post 100-plus rushing yards (119), multiple rushing TDs (two), 60-plus receptions, 750-plus receiving yards and eight-plus receiving TDs.
   Was one of only three players in the NFL last season (Cowboys WR CeeDee Lamb, Raiders WR Jakobi Myers) to post eight-plus receiving TDs and multiple rushing TDs and was just the third rookie WR in NFL history to hit those marks in a season (Ray Ramsey, 1947; Chase Claypool, 2020).
   Played three seasons at Michigan State (2020-22), finishing his career ranked No. 6 in school history in receptions (147) and tind for No. 7 in TD, extended 149.
- tied for No. 7 in TD catches (18).
  Earned first-team All-America honors from the American Football Coaches Association as a junior in 2021 as an all-purpose player after leading the Big Ten in punt return TDs (two) and ranking No. 2 in the conference in all-purpose yards (128.8 ypg).

2024 SEASON: Has played in all four games with two starts and has posted a team-high 17 catches for a team-best 336 yards (19.8 2024 SEASON: Has played in all four games with two starts and has posted a team-high 17 catches for a team-best 336 yards (19.8 avg.) and a TD...Ranks No. 6 in the league in receiving yards and No. 4 in yards per catch. Among players with 15-plus receptions, his average of 19.8 yards per catch is the third-best mark by a Packer through the first four games of the season since the 1970 AFL-NFL merger behind only James Lotton (22.7 in 1983) and Carroll Dale (20.1 in 1970)... Is one of only three players in franchise history (Don Hutson, three in 1942 and two in 1945; Lofton, two in 1983) to register two games with 135-plus receiving yards in the first four games of the season...Has added 91 rushing yards and a TD on six carries (15.2 avg.) and is the only WR in NFL history (since 1950) to register 300-plus receiving yards and 90-plus rushing yards in the first four games of a season...Lead all NFL wide receivers with the 91 rushing yards, with four of his six attempts going for 15-plus yards (33-yard TD, 22-yard run, two 15-yard runs)...Among players with 250-plus yards from scrimmage this season, ranks No. 2 in the NFL in yards per touch (18.6)...At Philadelphia (Sept. 6): Played 48 snaps and led the team with 138 yards on four receptions (34.5 avg.), highlighted by a career-long 70-yard TD catch with 5:11 remaining in the third quarter. It marked his second TD of the night as he posted a career-long 33-yard TD run early in the second quarter hecoming the first Packer since the 1970 AFL-NFL merger and intent the firth NFL player since 1970 to run early in the second quarter, becoming the first Packer since the 1970 AFL-NFL merger and just the fifth NFL player since 1970 to register a TD catch of 70-plus yards and a TD run of 30-plus yards in the same game. Became the first NFL player to post a TD catch of 30-plus yards and a TD run of 30-plus yards in a season opener since Browns RB Jim Brown in 1963. Became the first NFL wide of 30-plus yards and a TD run of 30-plus yards in a season opener since Browns RB Jim Brown in 1963. Became the first NFL wide receiver to record a TD run of 30-plus yards in back-to-back season since Eagles WR DeSean Jackson and Jets WR Brad Smith in 2009-10. Became the first Green Bay WR to register 135-plus receiving yards and 30-plus rushing yards in a game since Max McGee at Philadelphia on Nov. 11, 1962. Became the first NFL wide receiver with 170-plus yards from scrimmage (171), a rushing TD and a receiving TD in the same game since Broncos WR Javon Walker at Pittsburgh on Nov. 5, 2006... Vs. Indianapolis (Sept. 15): Appeared on 39 snaps and posted two receptions for 9 yards (4.5 avg.) and 37 rushing yards on two attempts (18.5 avg.), becoming the first Green Bay WR since the 1970 merger to register 30-plus rushing yards in back-host games... At Tennessee (Sept. 22): Started and played 36 of 63 snaps, pacing the team with four receptions for 50 yards (12.5 avg.), highlighted by a 30-yard catch over the middle on Green Bay's first play from scrimmage. Added 19 rushing yards on two carries (9.5 avg.)... Vs. Minnesota (Sept. 29): Started and played 59 of 76 snaps, leading the team with a career-high 139 yards receiving and a TD on seven catches (19.9 avg.). Caught a 15-yard TD pass with 15 seconds remaining in the first half. Posted a 42-yard grab down to the Minnesota 17 with 1:35 remaining in the agme. remaining in the game

## REGULAR-SEASON COMPARISON: RECEIVING - LOS ANGELES RAMS

DATE	OPP	W/L	GP/GS	REC	YDS.	AVG.	TD	LG	TGTS	YAC
11/5/23	GB vs. LA	W	S	3	19	6.3	0	11	3	6
TOTALS		1/0	1/1	3	19	6.3	0	11	3	6

## JAYDEN REED'S NFL REGULAR-SEASON RUSHING/RECEIVING STATISTICS

			RECEIVING						RUSHING			
DATE TEAN	GP	GS	NO.	YDS.	AVG.	LG	TD	NO.	YDS.	AVG.	LG	TD
2023 Pack	rs 16	13	64	793	12.4	59	8	11	119	10.8	32t	2
2024 Pack	rs 4	2	17	336	19.8	70t	2	6	91	15.2	33t	1
NFL TOTALS	20	15	81	1,129	13.9	70t	10	17	210	12.4	33t	3

## JAYDEN REED'S NFL POSTSEASON RUSHING/RECEIVING STATISTICS

	RECEIVING							RUSHING					
DATE	TEAM	GP	GS	NO.	YDS.	AVG.	LG	TD	NO.	YDS.	AVG.	LG	TD
2023	Packers	2	1	4	35	8.8	27	0	1	9	9.0	9	0
NFL TOTALS		2	- 1	4	35	8.8	27	0	1	9	9.0	9	0

## JAYDEN REED'S NFL REGULAR-SEASON RETURN STATISTICS

PUNT RETURNS										
DATE	TEAM	NO.	FC	YDS.	AVG.	LG	TD			
2023	Packers	11	14	94	8.5	35	0			
2024	Packers	3	6	15	5.0	12	0			
NFL TOTALS		14	20	109	7.8	35	0			

JAYDEN REED'S NFL POSTSEASON RETURN STATISTICS											
	PUNT RETURNS										
DATE	TEAM	NO.	FC	YDS.	AVG.	LG	TD				
2023	Packers	2	4	16	8.0	12	0				
NFL TOTALS		2	4	16	8.0	12	0				

# SINGLE-GAME HIGHS: RUSHING/RECEIVING/RETURNS

Rush Attempts	4 at New York Giants, Dec 11, 2023 3 vs. Los Angeles Chargers, Nov 19, 2023	Longest Receptions	70t at Philadelphia Eagles, Sep 06, 2024 59 vs. Chicago Bears, Jan 07, 2024
Rushing Yards	46 vs. Los Angeles Chargers, Nov 19, 2023 38 at New York Giants, Dec 11, 2023	Receiving TDs	2 at Minnesota Vikings, Dec 31, 2023 2 at Atlanta Falcons, Sep 17, 2023
Longest Runs	33t at Philadelphia Eagles, Sep 06, 2024 32t vs. Los Angeles Chargers, Nov 19, 2023	Punt Return Yards	54 at Chicago Bears, Sep 10, 2023 22 vs. Los Angeles Rams, Nov 05, 2023
Rushing TDs	1 at New York Giants, Dec 11, 2023 1 vs. Los Angeles Chargers, Nov 19, 2023	Longest Punt Return	35 at Chicago Bears, Sep 10, 2023 22 vs. Los Angeles Rams, Nov 05, 2023
Receptions	8 at New York Giants, Dec 11, 2023 7 vs. Minnesota Vikings, Sep 29, 2024	Punt Returns	3 at Chicago Bears, Sep 10, 2023 2 at Tennessee Titans, Sep 22, 2024
Receiving Yards	139 vs. Minnesota Vikings, Sep 29, 2024 138 at Philadelphia Eagles, Sep 06, 2024	Most TDs	2 more at 2. 2 at Philadelphia Eagles, Sep 06, 2024
Receiving Average	34.5 at Philadelphia Eagles, Sep 06, 2024 28.0 vs. Chicago Bears, Jan 07, 2024		2 at Minnesota Vikings, Dec 31, 2023
	20.0 vs. Omougo Board, out 07, 2024	Scrimmage Yards	171 at Philadelphia Eagles, Sep 06, 2024 141 vs. Minnesota Vikings, Sep 29, 2024

# 2024 GXG REGULAR SEASON (PACKERS)

				RECEIVING				RUSHING				
DATE	OPPONENT	P/S	NO.	YDS.	AVG.	LG	TD	NO.	YDS.	AVG.	LG	TD
09/06	at Eagles	P	4	138	34.5	70t	1	1	33	33.0	33t	1
09/15	Colts	P	2	9	4.5	9	0	2	37	18.5	22	0
09/22	at Titans	S	4	50	12.5	30	0	2	19	9.5	15	0
09/29	Vikings	S	7	139	19.9	42	1	1	2	2.0	2	0
2024 TOT	2024 TOTALS		17	336	19.8	70t	2	6	91	15.2	33t	1

43

» Played in 12 contests for the Packers in 2023, splitting time at right guard with Jon Runyan for the final four regular-season

games and both playoff contests.

Part of a line that did not allow a sack in the playoffs, the first time in franchise history that the Packers did not give up a sack

 Part of a line that did not allow a sack in true playous, the instrument manufacture in back-to-back games in a single postseason.
 Selected by the Packers in the third round (No. 92 overall) of the 2022 NFL Draft, becoming the first UCLA offensive lineman to be drafted by Green Bay since C Mike Flanagan (third round) in 1996.
 Started all 31 games he appeared in at LT during his three years at UCLA, helping the Bruins rank No. 2 in the Pac-12 with an average of 193.5 rushing yards per game from 2019-21.
 Earned first-team All-Pac-12 honors from the league's coaches and Phil Steele's College Football as a junior in 2021 as UCLA ranked No. 14 in the nation in rushing offense (215.1 ypg).

2024 SEASON: Has started all four games at RG and has helped the offense rank No. 2 in the NFL in rushing (174.5 ypg), yards per 2024 SEASON: Has started all four games at RG and has helped the offense rank No. 2 in the NFL in rushing (174.5 ypg), yards per play (6.36) and explosive runs (18), No. 3 in total offense (410.0 ypg) and yards per carry (5.37) and tied for No. 5 in sacks allowed (six)...Al Philadelphia (Sept. 6): Started at RG and played 42 of 67 snaps, rotating with Jordan Morgan at RG. Moved over to LG for the final two plays of the game after G Elgton Jenkins slid over to center in place of an injured Josh Myers. Helped protect 0B Jordan Love as he was sacked just once on the evening and cleared holes for Green Bay to register 163 rushing yards on just 21 carries (7.8 avg.)...Vs. Indianapolis (Sept. 15): Started at RG and played 50 of 70 snaps, appearing on offense on eight of 10 drives with Morgan rotating in for two in the first half. Was part of a line that did not allow a sack of 0B Malik Willis and cleared the way for the Packers' 261 rushing yards on 53 carries (4.9 avg.), the highest rushing-yardage total in a game by Green Bay since Sept. 28, 2003, vs. Denver (262 yards)...At Tennessee (Sept. 22): Started at RG and played all 63 snaps, helping to clear the way for the Packers' 188 rushing yards on 37 attempts (5.1 avg.), bringing their total over their past two games to 449 rushing yards, the most over a two-game span by Green Bay in a single season since Nov. 2-10, 2003 (502 yards)...Vs. Minnesota (Sept. 29): Started at RG and helped the offense register a season-high 465 total yards as Love posted single-game career highs for passing yards (389), passing TDs (four) and completions (32). completions (32).

SEAN	RHYAN'S	NFL REG	ULAR
DATE	TEAM	GP	GS
2022	Packers	1	0
2023	Packers	12	0
2024	Packers	4	4
NFL TO	OTALS	17	4

SEAN RHYAN'S NFL POSTSEASON STATISTICS										
DATE	TEAM	GP	GS							
2023	Packers	2	0							
NFL TO	OTALS	2	0							

Ht: 6-5 | Wt: 250 | Born: May 16, 2000 | NFL Games Played/Started: 21/1 | Acquired: W-23 (Min.)

- Played in all 17 games with one start for Green Bay as a rookie last season, posting four catches for 21 yards (5.3 avg.) and a
- » Registered his first NFL touchdown catch vs. Kansas City in Week 13, capping off Green Bay's opening drive with a 1-yard TD
- grab from QB Jordan Love.
  Signed with the Minnesota Vikings as an undrafted free agent in May 2023 and was claimed off waivers by the Packers on Aug. 31, 2023.
- Among tight ends at Baylor, finished No. 1 in school history in receiving TDs (12), No. 2 in receptions (78) and No. 4 in receiving yards (785).
  Earned All-Big 12 honorable mention from the conference's coaches in 2022 after catching 31 passes for 255 yards (8.2 avg.)
- and three TDs.
- Caught nine TD passes in 2021, the most by a tight end in a season in school history.

2024 SEASON: Has appeared in all four games, seeing time on offense and special teams...At Philadelphia (Sept. 6): Appeared on one play on offense and eight on special teams... Vs. Indianapolis (Sept. 15): Played six snaps on offense and two on special teams...At Tennessee (Sept. 22): Appeared on two plays on offense and three on special teams...Vs. Minnesota (Sept. 29): Played two snaps on offense and six on special teams.

## **REGULAR-SEASON COMPARISON: RECEIVING - LOS ANGELES RAMS**

DATE	OPP	W/L (	GP/GS	REC	YDS.	AVG.	TD	LG	TGTS	YAC
11/5/23	GB vs. LA	Ŵ	Р	0	0	0	0	0	0	0
TOTALS		1/0	1/0	0	0	0	0	0	0	0

BEN SIMS' NFL REGULAR-SEASON RECEIVING STATISTICS												
RECEIVING												
DATE	TEAM	GP	GS	NO.	YDS.	AVG.	LG	TD				
2023	Packers	17	1	4	21	5.3	12	1				
2024	Packers	4	0	0	0	0.0	0	0				
NFL TO	NFL TOTALS 2			4	21	5.3	12	1				

BEN SIMS' NFL POSTSEASON RECEIVING STATISTICS												
RECEIVING												
DATE	TEAM	GP	GS	NO.	YDS.	AVG.	LG	TD				
2023	Packers	2	0	1	4	4.0	4	0				
NFL T	OTALS	2	0	1	4	4.0	4	0				

### SINGLE-GAME HIGHS: DECEIVING

SINGLE-GAME	HIGHS: KECEIVING		
Receptions	1 at Minnesota Vikings, Dec 31, 2023	Receiving TDs	1 vs. Kansas City Chiefs, Dec 03, 2023
	1 vs. Kansas City Chiefs, Dec 03, 2023	All-Purpose Yards	12 at Las Vegas Raiders, Oct 09, 2023
	2 more at 1.		6 at Minnesota Vikings, Dec 31, 2023
Receiving Yards	12 at Las Vegas Raiders, Oct 09, 2023	Most TDs	1 vs. Kansas City Chiefs, Dec 03, 2023
	6 at Minnesota Vikings, Dec 31, 2023		
Longest Receptions	12 at Las Vegas Raiders, Oct 09, 2023		

### 2024 GXG REGULAR SEASON (PACKERS)

6 at Minnesota Vikings, Dec 31, 2023

		,		REC	EIVING				RUS	SHING		
DATE	OPPONENT	P/S	NO.	YDS.	AVG.	LG	TD	NO.	YDS.	AVG.	LG	TD
09/06	at Eagles	Р	0	0	0.0	0	0	0	0	0.0	0	0
09/15	Colts	P	0	0	0.0	0	0	0	0	0.0	0	0
09/22	at Titans	P	0	0	0.0	0	0	0	0	0.0	0	0
09/29	Vikings	Р	0	0	0.0	0	0	0	0	0.0	0	0
2024 TOT	ALS	4-0	0	0	0.0	0	0	0	0	0.0	0	0

Ht: 6-4 | Wt: 330 | Born: October 3, 1997 | NFL Games Played/Started: 55/23 | Acquired: D5a-21

### AT A GLANCI

- Was the only defensive player to appear in all 54 games for the Packers (including postseason) from 2021-23.
   In his first three seasons, recorded 103 tackles (51 solo), four tackles for a loss, a sack, four QB hits, four passes defensed and a blocked FG.
- Has appeared in three postseason contests with two starts.
   Set career highs in 2023 in games started (17), tackles (49) and solo tackles (22) while tying his career-best mark in tackles
- For a loss (two), OB hits (two) and passes defensed (two).

  Played in 45 games with 14 starts in four seasons at Florida (2017-20), recording 98 tackles (34 solo), 3½ sacks, 10 tackles for a loss, nine QB hurries, a pass defensed and a fumble recovery.

2024 SEASON: Has started all four games, recording eight tackles (one solo) and a quarterback hit... At Philadelphia (Sept. 6): Started and played 40 snaps on defense, leading the defensive line with five tackles (one solo). Also appeared on 12 special teams snaps...Vs. Indianapolis (Sept. 15): Started and played 19 snaps on defense, recording an assisted tackle when he helped DL Kenny Clark stop RB Jonathan Taylor after a gain of only a yard on a run up the middle. Also appeared on eight special teams snaps... At Tennessee (Sept. 22): Started and played 15 snaps on defense and nine on special teams... Vs. Minnesota (Sept. 29): Started and played 33 snaps on defense, recording two tackles (both assists) and a QB hit. Also saw action on 11 special teams snaps.

## **REGULAR-SEASON COMPARISON: DEFENSIVE - LOS ANGELES RAMS**

				1	<b>TACKLES</b>									MISC	
DATE	OPP	W/L	GP/GS	TOT	SOLO	ASST	SACK	YDS.	INT	TFL	PD	QBH	TD	FF	FR
11/28/21	GB vs. LA	W	Р	0	0	0	0.0	0.0	0	0	0	0	0	0	0
12/19/22	GB vs. LA	W	Р	2	1	1	0.0	0.0	0	0	0	0	0	0	0
11/5/23	GB vs. LA	W	S	1	1	0	0.0	0.0	0	0	0	0	0	0	0
PINTAL		3/0	3/1	3	2	- 1	0.0	0.0	Π	n	n	n	n	n	n

T.J. S	LATON'S	NFL REGUL	AR	R-SE	AS	10	I DE	FEN	ISIV	E S	CATI	STI	cs											ĺ		ĺ	
							TA	CKLE	S			IN	TERC	FP1	TION	IS							ST			MIS	s C
YEAR	TEAM	GP	GS	TK	S	Α	TFL	YDS	_	YDS	QBH		YDS	_	_	_	FF	FR	TD	YDS	TK	_		FF	FR	-	~~
2021	Packers	17	0	23	14	9	0	0	1.0	4.5	2	0	0	0	0	0	0	0	0	0	0	0	0	0	0	0	0
2022	Packers	17	2	31	15	16	2	0	0.0	0.0	0	0	0	0	0	2	0	0	0	0	0	0	0	0	0	0	0
2023	Packers	17	17	49	22	27	2	4	0.0	0.0	2	0	0	0	0	2	0	0	0	0	1	1	0	0	0	0	0
2024	Packers	4	4	8	1	7	0	0	0.0	0.0	1	0	0	0	0	0	0	0	0	0	0	0	0	0	0	0	0
NFL TO	DTALS	55	23	111	52	59	4	4	1.0	4.5	5	0	0	0	0	4	0	0	0	0	1	1	0	0	0	0	0

T.J. S	SLATON'S	NFL POST	SEA	SO	N	DE	FENS	SIVE	ST	TAT	ISTI	cs															
							TAC	CKLES				IN	TERC	EPT	TION	IS							ST			MI	SC
YEAR	TEAM	GP	GS	TK	S	A 1	TFL YI	DS S	K Y	'DS	QBH	NO	YDS	LG	TD	PD	FF	FR	TD	YDS	TK	S	Α	FF	FR	S	Α
2021	Packers	1	0	1	1	0	1	2 0.	0 (	0.0	0	0	0	0	0	0	0	0	0	0	0	0	0	0	0	0	0
2023	Packers	2	2	6	4	2	0	0 0.	0 (	0.0	0	0	0	0	0	0	0	0	0	0	0	0	0	0	0	0	0
NFL TO	OTALS	3	2	7	5	2	1	2 0.	0 0	0.0	0	0	0	0	0	0	0	0	0	0	0	0	0	0	0	0	0

### SINGLE-GAME HIGHS: DECENSIVE

SHIGEL-GA	AME INGIIO. DEI ENGIVE		
<b>Total Tackles</b>	9 vs. Minnesota Vikings, Oct 29, 2023	Passes Defensed	2 vs. Minnesota Vikings, Jan 01, 2023
	8 at Pittsburgh Steelers, Nov 12, 2023		1 vs. Kansas City Chiefs, Dec 03, 2023
Solo Tackles	4 at Pittsburgh Steelers, Nov 12, 2023		1 more at 1.
	4 vs. Minnesota Vikings, Oct 29, 2023	Tackles For Loss	2 vs. Minnesota Vikings, Oct 29, 2023
Sacks	0.5 at Cincinnati Bengals, Oct 10, 2021		1 vs. Minnesota Vikings, Jan 01, 2023
	0.5 at San Francisco 49ers, Sep 26, 2021		1 more at 1.

P/S	TK S	A SK	YDS	INT	PD	FF	FR
S	5 1	4 0.0	0.0	0	0	0	0
S	1 0	1 0.0	0.0	0	0	0	0
S	0 0	0.0	0.0	0	0	0	0
S	2 0	2 0.0	0.0	0	0	0	0
4-4	8 1	7 0.0	0.0	0	0	0	0
	\$ \$ \$ \$	S 5 1 S 1 0 S 0 0 S 2 0	S 5 1 4 0.0 S 1 0 1 0.0 S 0 0 0 0.0 S 2 0 2 0.0	S 5 1 4 0.0 0.0 S 1 0 1 0.0 0.0 S 0 0 0 0.0 0.0 S 2 0 2 0.0 0.0	S 5 1 4 0.0 0.0 0 S 1 0 1 0.0 0.0 0 S 0 0 0 0.0 0.0 0 S 2 0 2 0.0 0.0 0	S 5 1 4 0.0 0.0 0 0 0 S 1 0 1 0.0 0.0 0 0 0 S 0 0 0 0.0 0.0 0 0 0 S 2 0 2 0.0 0.0 0 0	S 5 1 4 0.0 0.0 0 0 0 0 S 1 0 1 0.0 0.0 0.0 0 0 0 0 S 2 0 2 0.0 0.0 0.0 0 0

Ht: 6-5 | Wt: 265 | Born: November 17, 1992 | NFL Games Played/Started: 150/133 | Acquired: UFA (Was.)-19

### AT A GLANCE

- Is tied for No. 1 in the NFL among defensive players in games played (150) since 2015.
- "With 43½ sacks as a Packer, passed Ezra Johnson for No. 6 on Green Bay's all-time list. His 43½ sacks since 2019 lead the
- Was one of only two NFL players (T.J. Watt) to register 65-plus sacks (66), five-plus interceptions (five) and five-plus forced fumbles (nine) from 2015-23.

- Was one of only 11 players in the NFL to post eight-plus sacks each of the last three seasons (2021-23).
   Is the only active player in the NFL with 30-plus tackles and four-plus sacks in each of the last nine seasons (2015-23).
   Played in 64 games with 50 starts for the Washington Redskins (2015-18), including starts in all 48 games over his final three seasons with the team.
- Played collegated with the carm.

  Played collegated at Mississippi State from 2011-14. As a senior, earned first-team All-SEC honors from the league's coaches and became the first player in conference history to be named SEC Defensive Lineman of the Week for three consecutive.

2024 SEASON: Has started all four contests, recording eight tackles (five solo) and two sacks (tied for No. 2 on the team), and is No. 4 on team with eight NextGenStat QB pressures (TruMedia)...At Philadelphia (Sept. 6): Played 54 defensive snaps, posting two tackles (one solo) and two NGS QB pressures (TruMedia). Both tackles came on QB Jalen Hurts, stopping him for no gain and teaming with CB Keisean Nixon to bring Hurts down for a loss of 3 yards...Vs. Indianapolis (Sept. 15): Saw action on 28 defensive snaps, recording a tackle (solo) and a NGS QB pressure...At Tennessee (Sept. 22): Played 33 defensive snaps, registering three tackles (all solo), two tackles for a loss, two QB hits, two sacks for a total loss of 17 yards and four NGS QB pressures. It was his 11th regular-season game (eighth as a Packer) with two-plus sacks...Vs. Minnesota (Sept. 29): Played in his 150th career game and saw action on 44 defensive snaps, posting two tackles (both assists) and a NGS QB pressure. Took on a chip from the tight end before beating the tackle to the inside to pressure QB Sam Darnold on an incompletion on third-and-8 in the second quarter.

## REGULAR-SEASON COMPARISON: DEFENSIVE - LOS ANGELES RAMS

				- 1	TACKLES									/IISC	
DATE	OPP	W/L	GP/GS	TOT	SOLO	ASST	SACK	YDS.	INT	TFL	PD	QBH	TD	FF	FR
9/20/15	WAS vs. SL	W	Р	0	0	0	0.0	0.0	0	0	1	0	0	0	0
9/17/17	WAS @ LA	W	S	3	2	1	1.0	7.0	0	1	0	2	0	0	0
11/28/21	GB vs. LA	W	S	2	2	0	0.0	0.0	0	0	1	0	0	0	1
12/19/22	GB vs. LA	W	S	3	2	1	2.0	14.0	0	2	0	4	0	0	0
11/5/23	GB vs. LA	W	S	1	1	0	0.0	0.0	0	0	1	0	0	0	0
TOTALS		5/0	5/4	9	7	2	3.0	21.0	0	3	3	6	0	0	- 1

## POSTSEASON COMPARISON: DEFENSIVE - LOS ANGELES RAMS

				1	TACKLES									VIISC	
DATE	OPP	W/L	GP/GS	TOT	SOLO	ASST	SACK	YDS.	INT	TFL	PD	QBH	TD	FF	FR
1/16/21	GB vs. LA	W	S	3	2	1	0.0	0.0	0	0	2	1	0	0	0
TOTALS		1/0	1/1	3	2	1	0.0	0.0	0	0	2	1	0	0	0

PRES	TON SMIT	H'S NFL F	REGL	JLA	R-S	EAS	ON	DE	ENS	IVE :	STAT	ΓIS	TICS	5												
							TA	CKLE	S			IN.	TERC	EPT	101	IS						S	T		MI	SC
YEAR	TEAM	GP	GS	TK	S	Α	TFL	YDS	SK	YDS	QBH	NO	YDS	LG	TD	PD	FF	FR	TD	YDS	TK	SA	FF	FR	S	Α
2015	Redskins	16	2	30	20	10	6	39	8.0	77.0	10	0	0	0	0	4	2	1	0	0	5	4 1	1	0	0	0
2016	Redskins	16	16	38	22	16	8	37	4.5	31.5	12	1	22	22	0	3	0	0	0	0	0	0 0	0	0	0	0
2017	Redskins	16	16	42	31	11	10	48	8.0	40.5	21	2	26	18	0	3	1	1	0	12	0	0 0	0	0	0	0
2018	Redskins	16	16	53	30	23	5	26	4.0	32.5	16	1	3	3	0	3	0	1	1	1	0	0 0	0	0	0	0
2019	Packers	16	16	75	42	33	11	69	12.0	88.0	29	1	5	5	0	3	1	0	0	0	0	0 0	0	0	0	0
2020	Packers	16	13	42	29	13	7	25	4.0	24.0	11	0	0	0	0	3	0	1	1	14	0	0 0	0	0	0	0
2021	Packers	16	16	38	25	13	9	55	9.0	65.0	17	0	0	0	0	2	2	1	0	6	0	0 0	0	0	0	0
2022	Packers	17	17	59	38	21	9	49	8.5	64.0	20	0	0	0	0	1	1	0	0	0	0	0 0	0	0	0	0
2023	Packers	17	17	48	28	20	4	30	8.0	44.0	21	0	0	0	0	4	2	0	0	0	0	0 0	0	0	0	0
2024	Packers	4	4	9	5	4	2	17	2.0	17.0	2	0	0	0	0	0	0	0	0	0	0	0 0	0	0	0	0
NFL TO	OTALS	150	133	434	270	164	71	395	68.0	483.5	159	5	56	22	0	26	9	5	2	33	5	4 1	1	0	0	0

#### PRESTON SMITH'S NFL POSTSEASON DEFENSIVE STATISTICS YEAR TEAM GP GS TK A TFL YDS SK YDS OBH NO YDS LG TD PD FF FR TD YDS TK S A FF FR Redskins 5 1.0 5.0 0 0 0 0 0 0 6 2.0 6.0 ololol Packers 0.0 ololol Packers 0.0 ol 0.0 0.0 ol Packers 0 0 Packers 1.5 8.5 0 0 0 0 0 0 NFL TOTALS 16 4.5 19.5

## SINGLE-GAME HIGHS: DEFENSIVE

| Total Tackles | 9 vs. Carolina Panthers, Nov 10, 2019 | 9 at Los Angeles Chargers, Nov 03, 2019 | 7 vs. Carolina Panthers, Nov 10, 2019 | 6 at Los Angeles Chargers, Nov 03, 2019 | ... 1 more at 6. | Sacks | 3.0 vs. Denver Broncos, Sep 22, 2019 |

3.0 at Philadelphia Eagles, Dec 26, 2015
1 at Detroit Lions, Nov 23, 2023
1 vs. Los Angeles Rams, Nov 05, 2023
...24 more at 1.

Forced Fumbles 1 at Minnesota Vikings, Dec 31, 2023 1 vs. Minnesota Vikings, Oct 29, 2023 ...7 more at 1.

2024 GXG REGULAR SEASON (PACKERS)

DATE OPPONENT	P/S	TK S A SK YDS INT PD FF FR
09/06 at Eagles	S	2 1 1 0.0 0.0 0 0 0
09/15 Colts	S	2 1 1 0.0 0.0 0 0 0 0
09/22 at Titans	S	3 3 0 2.0 17.0 0 0 0 0
09/29 Vikings	S	2 0 2 0.0 0.0 0 0 0
2024 TOTALS	4-4	9 5 4 2.0 17.0 0 0 0

Fumble Recoveries 1 vs. Los Angeles Rams, Nov 28, 2021 1 vs. Chicago Bears, Nov 29, 2020

...3 more at 1. 2 at Tennessee Titans, Sep 22, 2024

Tackles For Loss 2 at Tennessee Titans, Sep 22, 2024 2 vs. Los Angeles Rams, Dec 19, 2022 ...13 more at 2.

Interceptions 1 vs. Minnesota Vikings, Sep 15, 2019 1 vs. Houston Texans, Nov 18, 2018 ...3 more at 1.

Interception Return Yards 22 vs. Minnesota Vikings, Nov 13, 2016 18 vs. Arizona Cardinals, Dec 17, 2017

2024 GREEN BAY PACKERS

Ht: 6-1 | Wt: 194 | Born: March 1, 1999 | NFL Games Played/Started: 32/29 | Acquired: D1-21

#### AT A GLANCE

- Was limited to three games with two starts last season as he recovered from ankle/knee injuries from the 2022 season and a hamstring injury suffered in Week 7 of the 2023 season.
- Started the first nine games of the 2022 season before ankle/knee injuries ended his season.
- Played in 16 games with 14 starts as a rookie and recorded a team-high 14 passes defensed, tied for No. 11 in the NFL and tied for No. 1 among NFL rookies in 2021.
- For all NFL defensive backs targeted over 45 times in 2021, ranked No. 4 in the league in lowest completion percentage (49.5) when targeted (Stathead.com).
- Started at CB in all nine regular-season games as a junior at Georgia in 2020, earning first-team All-Southeastern Conference honors from The Associated Press after finishing tied for No. 2 in the conference and tied for No. 8 in the nation with four intercentions.
- Earned Class 4A honorable mention from the Atlanta Journal-Constitution as a senior at Eastside High School (Covington, Ga.) in 2016 after posting 20 tackles, two INTs and five passes defensed.

2024 SEASON: Has started all four contests, recording 15 tackles (12 solo)...At Philadelphia (Sept. 6): Played 67 defensive snaps, posting two tackles (one solo)...Vs. Indianapolis (Sept. 15): Saw action on 24 defensive snaps, recording a tackle (assist)...At Tennessee (Sept. 22): Played 53 of 54 defensive snaps and finished No. 3 on the team with five tackles (all solo). On second-and-15, came up on a screen play and tackled RB Tony Pollard for a 1-yard gain on a series that would result in a turnover on downs early in the third quarter, giving the Packers the ball at the Tennessee 36...Vs. Minnesota (Sept. 29): Saw action on 66 of 68 defensive snaps and tied for No. 2 on the team with a season-best seven tackles and tied for the team lead his xis solo tackles. Took WR Jalen Nailor down for no gain on an end around on fourth-and-1 at the Green Bay 4 with just over two minutes to play in the game.

## REGULAR-SEASON COMPARISON: DEFENSIVE - LOS ANGELES RAMS

				- 1	<b>TACKLES</b>								- 1	NISC	
DATE	OPP	W/L	GP/GS	TOT	SOLO	ASST	SACK	YDS.	INT	TFL	PD	QBH	TD	FF	FR
11/28/21	GB vs. LA	W	S	3	3	0	0.0	0.0	0	0	2	0	0	0	0
TOTALS		1/0	1/1	3	3	0	0.0	0.0	0	0	2	0	0	0	0

ERIC	STOKES'	NFL REGU	ILAR	-SE	AS	ON	I DE	FEN	SIV	E \$1	ATI	STI	CS														
			TA	TACKLES INTERC								RCEPTIONS										MISC					
YEAR	TEAM	GP	GS	TK	S	Α	TFL	YDS	SK	YDS	QBH	NO	YDS	LG	TD	PD	FF	FR	TD	YDS	TK	S	Α	FF	FR	S	Α
2021	Packers	16	14	55	43	12	0	0	0.0	0.0	0	1	0	0	0	14	0	0	0	0	0	0	0	0	0	0	0
2022	Packers	9	9	25	20	5	0	0	0.0	0.0	0	0	0	0	0	0	0	0	0	0	1	1	0	0	0	0	0
2023	Packers	3	2	6	5	1	1	0	0.0	0.0	0	0	0	0	0	0	0	0	0	0	0	0	0	0	0	0	0
2024	Packers	4	4	15	12	3	0	0	0.0	0.0	0	0	0	0	0	0	0	0	0	0	0	0	0	0	0	0	0
NFL TO	OTALS	32	29	101	80	21	- 1	0	0.0	0.0	0	1	0	0	0	14	0	0	0	0	1	1	0	0	0	0	0

ERIC	ERIC STOKES' NFL POSTSEASON DEFENSIVE STATISTICS																										
TACKLES INTERCEPTIONS															<b>S</b> 1		MISC										
YEAR	TEAM	GP	GS	TK	S	Α	TFL	YDS	SK	YDS	QBH	NO	YDS	LG	TD	PD	FF	FR	TD	YDS	TK	S	Α	FF	FR	S	Α
2021	Packers	1	1	4	3	1	0	0	0.0	0.0	0	0	0	0	0	0	0	0	0	0	0	0	0	0	0	0	0
NFL TO	OTALS	1	1	4	3	1	0	0	0.0	0.0	0	0	0	0	0	0	0	0	0	0	0	0	0	0	0	0	0

## SINGLE-GAME HIGHS: DEFENSIVE

DATE OPPONENT	P/S	TK	S	A	SK	YDS	INT	PD	FF	FR				
09/06 at Eagles	S	2	1	1	0.0	0.0	0	0	0	0				
09/15 Colts	S	1	0	1	0.0	0.0	0	0	0	0				
09/22 at Titans	S	5	5	0	0.0	0.0	0	0	0	0				
09/29 Vikings	S	7	6	1	0.0	0.0	0	0	0	0				
2024 TOTALS	4-4	15	12	3	0.0	0.0	0	0	0	0				



Ht: 6-7 | Wt: 322 | Born: November 10, 1998 | NFL Games Played/Started: 3/0 | Acquired: FA-23

>>

Spent the entire 2023 season on Green Bay's practice squad.
Originally signed by the Packers as an undrafted free agent on May 5, 2023.
Appeared in 31 games with 28 starts in three seasons at UAB (2020-22), earning first-team All-Conference USA honors in his final season as he helped the Blazers rank No. 8 in the country in rushing offense with an average of 235.6 yards per game.
Began his college career at the University of Florida (2017) and later went on to attend Garden City (Kan.) Community College in 2018 and Highland Community College (Freeport, III.) in 2019.
Attended Booker T. Washington High School (Miami, Fla.) as a senior, where he helped the Tornadoes to a semifinal appearance in the 2016 FHSAA Class 4A state playoffs.

2024 SEASON: Has appeared in three games, seeing time on special teams...At Philadelphia (Sept. 6): Inactive (healthy scratch)...Vs. Indianapolis (Sept. 15): Made his NFL regular-season debut, appearing on five snaps on special teams...At Tennessee (Sept. 22): Played seven snaps on special teams...Vs. Minnesota (Sept. 29): Appeared on five plays on special teams...

KADE	EM TELFO	RT'S NFL	. REGU	ILAR-SEASON STATISTICS
DATE	TFAM	GP	GS	
2024	Packers	3	0	
NFL TO	OTALS	3	0	



Ht: 6-4 | Wt: 304 | Born: March 26, 1999 | NFL Games Played/Started: 30/26 | Acquired: D4b-22

- Has appeared in 40 games with 26 starts in his first two-plus NFL seasons, opening games at three different spots on the offensive line (21 at RT, four at LT, one at LG).
- Part of a line that has allowed 43 total sacks in the 26 games he has started, including 13 contests with one sack/zero sacks.
- » Started all 17 games at RT in 2023 and helped the Packers rank No. 3 in the NFL in sacks allowed (30) and No. 4 in sacks
- Started all 17 games at R1 in 2023 and helped the Packers rank No. 3 in the NFL in sacks allowed (30) and No. 4 in sacks allowed grapsing play (4.9 pct.).
  Played in nine games with five starts as a rookie in 2022, opening four contests at LT and one at LG. Made his first NFL start at Washington in Week 7, becoming the first Green Bay rookie to start a game at LT since David Bakhtiari in 2013.
  Appeared in 48 games with 37 starts (23 at LT, 14 at C) over the course of four seasons at Wake Forest (2018-21), giving up just two sacks in 3,107 collegiate snaps.
  In 2021, earned second-team All-America honors from Phil Steele's College Football, The Athletic and the Football Writers Association of America and earned first-team All-Atlantic Coast Conference recognition from the coaches and media.

2024 SEASON: Has started all four games at RT and has helped the offense rank No. 2 in the NFL in rushing (174.5 ypg), yards per play (6.36) and explosive runs (18), No. 3 in total offense (410.0 ypg) and yards per carry (5.37) and tied for No. 5 in sacks allowed (six)... At Philadelphia (Sept. 6): Started at RT and played all 67 snaps. Helped protect QB Jordan Love as he was sacked just once on the evening and cleared holes for Green Bay to register 163 rushing yards on just 21 carries (7.8 avg.)... Vs. Indianapolis (Sept. 15): Started at RT and played all 70 snaps. Was part of a line that did not allow a sack of QB Malik Willis and cleared the way for the Packers' 261 rushing yards on 53 carries (4.9 avg.), the highest rushing-yardage total in agme by Green Bay since Sept. 28, 2003, vs. Denver (262 yards)... At Tennessee (Sept. 22): Started at RT and played all 63 snaps, helping to clear the way for the Packers' 188 rushing yards on 37 attempts (5.1 avg.), bringing their total over their past two games to 449 rushing yards, the most over a two-game span by Green Bay in a single season since Nov. 2-10, 2003 (502 yards)... Vs. Minnesota (Sept. 29): Started at RT and helped the offense register a season-high 465 total yards as Love posted single-game career highs for passing yards (389), passing TDs (four) and completions (32) TDs (four) and completions (32).

ZACH	I TOM'S NI	FL REGUL	AR-SE	ASON STATISTICS
DATE	TEAM	GP	GS	
2022	Packers	9	5	
2023	Packers	17	17	
2024	Packers	4	4	
NFL TO	OTALS	30	26	

ZACH	TOM'S N	FL POSTS	EASO
DATE	TEAM	GP	GS
2023	Packers	2	2
NFL TO	OTALS	2	2

Ht: 6-0 | Wt: 189 | Born: September 9, 2001 | NFL Games Played/Started: 19/12 | Acquired: D7a-23

#### AT A GLANCE

- Led the team and ranked No. 7 among NFL rookies with nine passes defensed last season. Dating back to 2000, became the sixth Packer rookie to post nine-plus passes defensed and the first since CB Eric Stokes (14) in 2021.
- Played in all 17 games with 12 starts and recorded 42 tackles (32 solo), nine passes defensed and a fumble recovery as a rookie. Also started both postseason contests and was tied for No. 4 on the team with 12 tackles (nine solo).
- Became the first Green Bay rookie to register two games (Weeks 9 and 11) with three-plus passes defensed since CB Casey Hayward (2012).
- Played in 35 career games with 25 straight starts to finish his career at Kentucky (2020-22). In 2022, led the Wildcats and ranked No. 9 in the Southeastern Conference in passes defensed with 11.

2024 SEASON: Has played in two games, recording two tackles (both assists) and a pass defensed...Has been inactive (ankle) for two games...At Philadelphia (Sept. 6): Appeared on nine snaps on defense and 16 on special teams...Vs. Indianapolis (Sept. 15): Played 32 snaps on defense, recording two tackles (both assists) and a pass defensed. Broke up a deep pass intended for WR Michael Pittman Jr. in the fourth quarter...At Tennessee (Sept. 22): Inactive (ankle)...Vs. Minnesota (Sept. 29): Inactive (ankle)...Vs.

### **REGULAR-SEASON COMPARISON: DEFENSIVE - LOS ANGELES RAMS**

					1	TACKLES								- 1	VIISC	
	DATE	OPP	W/L	GP/GS	TOT	SOLO	ASST	SACK	YDS.	INT	TFL	PD	QBH	TD	FF	FR
1	1/5/23	GB vs. LA	W	S	2	2	0	0.0	0.0	0	0	3	0	0	0	0
ī	TOTALS		1/0	1/1	2	2	0	0.0	0.0	0	0	3	0	0	0	0

CARE	RINGTON	VALENTIN	E'S N	FL	REC	JUL	AR-S	EAS	ON	DEF	ENS	SIVE	ST	ΆΤ	IST	IC	S								
						T/	CKLI	S			IN	TERC	EPT	TION	IS						5	Т		MI	SC
YEAR	TEAM	GP	GS T	K	S A	TFL	YDS	SK	YDS	QBH	NO	YDS	LG	TD	PD	FF	FR	TD	YDS	TK	S	\ FF	FR	S	Α
2023	Packers	17	12 4	2 3	2 10	0	0	0.0	0.0	0	0	0	0	0	9	0	1	0	50	2	1 1	0	0	0	0
2024	Packers	2	0	2	0 2	0	0	0.0	0.0	0	0	0	0	0	1	0	0	0	0	0	0 0	0	0	0	0
NFL TO	OTALS	19	12 4	4 3	2 12	0	0	0.0	0.0	0	0	0	0	0	10	0	1	0	50	2	1 1	0	0	0	0

CARE	RINGTON	VALENT	INE'S	NF	LI	PO	ST	SEAS	ON	DEF	ENS	IVE	ST	ATI	STI	CS											
							1	ACKL	.ES			IN	ITERO	EPT	TION	IS							ST			MIS	SC
YEAR	TEAM	GP	GS	TK	S	Α	TFL	YDS	SK	YDS	QBH	NO	YDS	LG	TD	PD	FF	FR	TD	YDS	ΤK	S	Α	FF	FR	S	Α
2023	Packers	2	2	12	9	3	0	0	0.0	0.0	0	0	0	0	0	0	0	0	0	0	0	0	0	0	0	0	0
NFL TO	OTALS	2	2	12	9	3	0	0	0.0	0.0	0	0	0	0	0	0	0	0	0	0	0	0	0	0	0	0	0

**Fumble Recoveries** 

**Special Teams Tackles** 

# SINGLE-GAME HIGHS: DEFENSIVE

...2 more at 4.

Passes Defensed 3 vs. Los Angeles Chargers, Nov 19, 2023 3 vs. Los Angeles Rams, Nov 05, 2023

2024 GXG REGULAR SEASON (PACKERS)

DATE OPPONENT	P/S	TK S A SK YDS INT PD FF FR
09/06 at Eagles	Р	0 0 0 0.0 0.0 0 0 0 0
09/15 Colts	P	2 0 2 0.0 0.0 0 1 0 0
09/22 at Titans		INACTIVE/INJURY
09/29 Vikings		INACTIVE/INJURY
2024 TOTALS	2-0	2 0 2 0.0 0.0 0 1 0 0

1 at New York Giants, Dec 11, 2023

2 vs. Minnesota Vikings, Oct 29, 2023

#### AT A GLANCE

"Saw action in all 17 games as a rookie, registering 32 tackles (24 solo), eight tackles for a loss (tied for No. 2 on the team), a pass defensed, four sacks and 10 quarterback hits (No. 5 on the team).

Became the first Packers rookie to post four-plus sacks and eight-plus tackles for a loss since LB Clay Matthews in 2009.

» Appeared in both postseason contests, recording five tackles (four solo), a sack, a tackle for a loss and a QB hit.

\*\* Earned second-team All-Big Ten honors from the conference's coaches and media as a redshirt software in 2022, playing both and and tackle and recording 38 tackles (17 cals), a farm-high 11 tackles for a loss and 616 cacke (tied for team land)

both end and tackle and recording 38 tackles (17 solo), a team-high 11 tackles for a loss and 6½ sacks (tied for team lead).

Earned first-team all-state honors from the *Champaign News Gazette* as a senior in 2019 at Barrington (III.) High School after posting 67 tackles, eight tackles for a loss, 17 QB pressures, five sacks, a forced fumble and a blocked punt.

2024 SEASON: Has played in all four contests, recording seven tackles (all solo), a sack, two tackles for a loss (tied for No. 3 on the team) and five NextGenStat OB pressure (TruMedia). At Philadelphia (Sept. 6): Recorded two tackles (both solo) on 19 defensive snaps...Vs. Indianapolis (Sept. 15): Posted a tackle (solo), a tackle for a loss and a NGS QB presure. With just over six minutes to play in the third quarter, worked down the line to drop RB Jonathan Taylor for a 3-yard loss on second-and-5. The Colts did not convert the ensuing third down and settled for a field goal...At Tennessee (Sept. 22): Played 22 defensive snaps and recorded a tackle (solo), a tackle for a loss, a QB hit, a sack and recovered a fumble on a sack by DL Risgley Enagbare to give the Packers the ball at their own 47-yard line late in the third quarter. Sacked QB Will Levis for a loss of 4 yards on a third-and-3 to force a punt in the second quarter...Vs. Minnesuta (Sept. 29): Saw action on 24 plays on defense, posting three tackles (all solo) and two NGS QB pressures (tied for No. 2 on the team).

#### REGULAR-SEASON COMPARISON: DEFENSIVE - LOS ANGELES RAMS

				1	ACKLES								I	/IISC	
DATE	OPP	W/L	GP/GS	TOT	SOLO	ASST	SACK	YDS.	INT	TFL	PD	QBH	TD	FF	FR
11/5/23	GB vs. LA	W	Р	2	2	0	0.0	0.0	0	1	0	1	0	0	0
TOTALS		1/0	1/0	2	2	0	0.0	0.0	0	1	0	1	0	0	0

LUKA	S VAN N	IESS' NFL	REGI	JL	\R-	SE	EAS	DN E	EF	ENSI	VE S	TA	TIST	IC:	5										ı		
							T	ACKL	ES			IN	TERC	EPT	TION	IS							ST			МІ	SC
YEAR	TEAM	GP	GS	TK	S	Α	TFL	YDS	SK	YDS	QBH	NO	YDS	LG	TD	PD	FF	FR	TD	YDS	TK	S	Α	FF	FR	S	Α
2023	Packers	17	0	32	24	8	8	40	4.0	31.0	10	0	0	0	0	1	0	0	0	0	0	0	0	0	0	0	0
2024	Packers	4	0	7	7	0	2	7	1.0	4.0	1	0	0	0	0	0	0	1	0	0	1	0	1	0	0	0	0
NFL TO	OTALS	21	0	39	31	8	10	47	5.0	35.0	11	0	0	0	0	1	0	1	0	0	1	0	1	0	0	0	0

LUKA	S VAN NE	SS' NFL P	OST	SE	A	SC	N D	EFE	NSI	VE S	TAT	IST	ICS														
							Т	ACKL	E\$			IN	ITERC	EPT	ION	S							ST			MI	SC
YEAR	TEAM	GP	GS	TK	S	Α	TFL	YDS	SK	YDS	QBH	NO	YDS	LG	TD	PD	FF	FR	TD	YDS	TK	S	Α	FF	FR	S	A
2023	Packers	2	0	5	4	1	- 1	5	1.0	5.0	1	0	0	0	0	0	0	0	0	0	0	0	0	0	0	0	0
NFL TO	OTALS	2	0	5	4	1	1	5	1.0	5.0	1	0	0	0	0	0	0	0	0	0	0	0	0	0	0	0	0

**Fumble Recoveries** 

Special Teams Tackles

Tackles For Loss

# SINGLE-GAME HIGHS: DEFENSIVE

Total Tackles 4 vs. Tampa Bay Buccaneers, Dec 17, 2023 3 vs. Minnesota Vikings, Sep 29, 2024

...2 more at 3.

Solo Tackles 3 vs. Minnesota Vikings, Sep 29, 2024

3 vs. Tampa Bay Buccaneers, Dec 17, 2023

...1 more at 3.

Sacks 1.0 vs. Chicago Bears, Jan 07, 2024 1.0 vs. Tampa Bay Buccaneers, Dec 17, 2023

...2 more at 1.0.

Passes Defensed 1 vs. Minnesota Vikings, Oct 29, 2023

# 2024 GXG REGULAR SEASON (PACKERS)

ZUZ- UNU ILLUU	LAIL OLA	2014 (F	TONLIN	υ,		
DATE OPPONENT	P/S	TK S A	SK YDS	INT P	D FF	FR
09/06 at Eagles	Р	2 2 0	0.0 0.0	0	0 0	0
09/15 Colts	Р	110	0.0 0.0	0	0 0	0
09/22 at Titans	Р	1 1 0	1.0 4.0	0	0 0	1
09/29 Vikings	Р	3 3 0	0.0 0.0	0	0 0	0
2024 TOTALS	4-N	770	1 0 4 0	n	n n	1

1 at Tennessee Titans, Sep 22, 2024

1 vs. Tampa Bay Buccaneers, Dec 17, 2023

1 vs. Chicago Bears, Jan 07, 2024

1 at Tennessee Titans, Sep 22, 2024

.6 more at 1

Is one of three Packers since the merger (1970) with 100-plus tackles in both of his first two NFL seasons (Nick Barnett,

2003-04; A.J. Hawk, 2006-07), per Stathead Has led Green Bay in tackles for two straight seasons, tying for the third-longest streak for the Packers since 1975 (Nick Barnett, 2003-05; Blake Martinez, 2017-19).

Ranked No. 2 among NFL rookies with a team-best 119 total tackles in 2022, the fifth most by a Green Bay rookie since 1975 (Johnnie Gray, 123 in 1975 / Nick Barnett, 134 in 2003 / A.J. Hawk, 155 in 2006 / Rich Wingo, 166 in 1979).
 Earned All-Rookie team honors from the Pro Football Writers of America, the first Green Bay inside LB to be selected to the

Earnistic Hawk in 2006.

Started at LB in all 15 games as a senior in 2021, tying for No. 3 on the team with a career-high 67 tackles (39 solo) while adding 5½ tackles for a loss, 1½ sacks and 25 QB pressures. Was part of a Georgia defense that ranked No. 1 in the country in 2021 in points allowed (10.2 ppg), the top mark posted since Alabama (8.2 ppg) in 2011, and helped the Bulldogs win their first national championship since 1980.

2024 SEASON: Has started all four contests, posting a team-high 31 tackles (22 solo), 1.5 sacks, two QB hits, two tackles for a loss and two NextGenStat QB pressures...At Philadelphia (Sept. 6): Played all 76 defensive snaps and tied for the team lead in tackles (11) and solo tackles (seven). Five tackles were for gains of 3 yards or less, including bringing down RB Saquan Barkley for a loss of 2 yards with just under eight minutes to play in the fourth quarter. It marked the eighth 10-plus tackle game of his career during the regular season...Vs. Indianapolis (Sept. 15): Was one of three defenders to play all 56 snaps, leading the team with six tackles (all solo)...At Tennessee (Sept. 22): One of two Packers to play all 54 defensive snaps, finishing 0.2 on the team with six tackles (three solo) and a QB hit, and registered a half-sack when he teamed with LB Isaiah McDuffle to chase down QB Will Levis on a fourthsolo) and a U Bir iii, and registered a nan-sack when he teamed with LB isalah incounte to chase down UB will Levis on a nourn-and-2, giving Green Bay the ball at the Tennessee 36-yard line early in the third quarter. The ensuing drive resulted in a touchdown to but the Packers up, 27-7...Vs. Minnesota (Sept. 29): One of two Green Bay defenders to play all 68 snaps, leading the team with eight tackles (six solo), a tackle for a loss, a 0B hit, a NGS 0B pressure and blitzed up the middle, splitting the running back and guard to sack 0B Sam Darnold for a loss of 13 yards in the third quarter. Dating back to last season, has four sacks in the last seven regular-season games.

### REGULAR-SEASON COMPARISON: DEFENSIVE - LOS ANGELES RAMS

				- 1	TACKLES .								- 1	NISC	
DATE (	OPP	W/L	GP/GS	TOT	SOLO	ASST	SACK	YDS.	INT	TFL	PD	QBH	TD	FF	FR
12/19/22 (	GB vs. LA	Ŵ	S	5	5	0	1.0	9.0	0	1	2	1	0	1	0
TOTALS		1/0	1/1	5	5	0	1.0	9.0	0	1	2	1	0	1	0

QUAY	QUAY WALKER'S NFL REGULAR-SEASON DEFENSIVE STATISTICS																										
	TACKLES INTERCEPTIONS ST MISC																										
YEAR	TEAM	GP	GS	TK	S	Α	TFL	YDS	SK	YDS	QBH	NO	YDS	LG	TD	PD	FF	FR	TD	YDS	ΤK	S	ΑI	F	FR	S	Α
2022	Packers	17	16	119	73	46	5	8	1.5	13.5	4	0	0	0	0	7	3	1	0	63	2	2	0	0	0	0	0
2023	Packers	14	14	118	59	59	7	20	2.5	16.5	5	1	37	37t	1	3	0	0	0	0	0	0	0	0	0	0	0
2024	Packers	4	4	31	22	9	2	15	1.5	13.0	2	0	0	0	0	0	0	0	0	0	0	0	0	0	0	0	0
NFL TO	OTALS	35	34	268	154	114	14	43	5.5	43.0	11	1	37	37t	1	10	3	1	0	63	2	2	0	0	0	0	0

QUA	QUAY WALKER'S NFL POSTSEASON DEFENSIVE STATISTICS																										
	TACKLES INTERCEPTIONS ST MISC																										
YEAR	TEAM	GP	GS	TK	S	Α	TFL	YDS	SK	YDS	QBH	NO	YDS	LG	TD	PD	FF	FR	TD	YDS	TK	S	Α	FF	FR	S	Α
2023	Packers	2	2	20	9	11	1	0	0.0	0.0	0	0	0	0	0	0	0	0	0	0	0	0	0	0	0	0	0
NFL 1	OTALS	2	2	20	9	11	- 1	0	0.0	0.0	0	0	0	0	0	0	0	0	0	0	0	0	0	0	0	0	0

#### SINGLE-GAME HIGHS: DECENSIVE

Total Tackles	19 vs. Detroit Lions, Sep 28, 2023
	17 at Atlanta Falcons, Sep 17, 2023
Solo Tackles	10 vs. Detroit Lions, Sep 28, 2023
	8 at Atlanta Falcons, Sep 17, 2023
Sacks	1.0 vs. Minnesota Vikings, Sep 29, 2024
	1.0 vs. Chicago Bears, Jan 07, 2024
	2 more at 1.0.
Passes Defensed	2 vs. Los Angeles Rams, Dec 19, 2022

1 at Atlanta Falcons, Sep 17, 2023 6 more at 1 Forced Fumbles 1 vs. Los Angeles Rams, Dec 19, 2022

1 at Buffalo Bills, Oct 30, 2022 ...1 more at 1

1 at Philadelphia Eagles, Nov 27, 2022 Fumble Recoveries 2 at Denver Broncos, Oct 22, 2023 Tackles For Loss 1 vs. Minnesota Vikings, Sep 29, 2024 ..11 more at 1. 1 at Chicago Bears, Sep 10, 2023 Interceptions Interception Return Yards 37 at Chicago Bears, Sep 10, 2023 Special Teams Tackles 1 vs. Tennessee Titans, Nov 17, 2022

1 vs. New England Patriots, Oct 02, 2022

2024 GREEN BAY PACKERS

DATE OPPONENT	P/S	TK	S	Α	SK	YDS	INT	PD	FF	FR
09/06 at Eagles	S	11	7	4	0.0	0.0	0	0	0	0
09/15 Colts	S	6	6	0	0.0	0.0	0	0	0	0
09/22 at Titans	S	6	3	3	0.5	0.0	0	0	0	0
09/29 Vikings	S	8	6	2	1.0	13.0	0	0	0	0
2024 TOTALS	4-4	31	22	9	1.5	13.0	0	0	0	0

Ht: 6-6 | Wt: 324 | Born: February 13, 2000 | NFL Games Played/Started: 22/19 | Acquired: D7c-22

- Appeared in all 17 games with 15 starts at LT in 2023 and was part of a line that helped the Packers rank No. 3 in the NFL in sacks allowed (30) and No. 4 in sacks allowed per passing play (4.9 pct.).
  His 15 starts last season were the most by a Green Bay offensive lineman selected in the seventh round within his first two

- His 15 starts last season were the most by a Green Bay offensive lineman selected in the seventh round within his first two NFL seasons since T Mark Tauscher started all 16 games in his second season (2001).

  Selected by the Packers with the third of four picks in the seventh round (No. 249 overall) of the 2022 NFL Draft, becoming the first offensive lineman drafted by Green Bay out of Penn State since G Marco Rivera in 1996.

  Appeared in 36 games over four seasons at Penn State (2018-21), starting the final 32 contests at LT.

  Earned third-team All-Big Ten honors as a senior in 2021, helping the Nittany Lions feature a 3,000-yard passer (QB Sean Clifford, 3,107) and a 1,000-yard receiver (WR Jahan Dotson, 1,182) for only the second time in school history.

2024 SEASON: Has started all four games at LT and has helped the offense rank No. 2 in the NFL in rushing (174.5 ypg), yards per play (6.36) and explosive runs (18), No. 3 in total offense (410.0 ypg) and yards per carry (5.37) and tied for No. 5 in sacks allowed (six)...At Philadelphia (Sept. 6): Started at LT and played all 67 snaps. Helped protect QB Jordan Love as he was sacked just once on the evening and cleared holes for Green Bay to register 163 rushing yards on just 21 carries (7.8 avg)...VS. Indianapolis (Sept. 15): Started at LT and played all 70 snaps. Was part of a line that did not allow a sack of QB Malik Willis and cleared the way for the Packers' 261 rushing yards on 53 carries (4.9 avg.), the highest rushing-yardage total in a game by Green Bay since Sept. 28, 2003, vs. Denver (262 yards)...At Tennessee (Sept. 22): Started at LT and played all 63 snaps, helping to clear the way for the Packers' 188 rushing yards on 37 attempts (5.1 avg.), bringing their total over their past two games to 449 rushing yards, the most over a two-game span by Green Bay in a single season since Nov. 2-10, 2003 (502 yards)...Vs. Minnesota (Sept. 29): Started at LT and helped the offense register a season-high 465 total yards as Love posted single-game career highs for passing yards (389), passing TDs (four) and completions (32) TDs (four) and completions (32).

RASH	EED WALK	ER'S NF	L REG	ULAR-SEASON STATISTICS
DATE	TEAM	GP	GS	
2022	Packers	1	0	
2023	Packers	17	15	
2024	Packers	4	4	
NFL TO	OTALS	22	19	

RASH	IEED WALI	(ER'S NFI	L POST	TSEASON STATISTICS
DATE	TEAM	GP	GS	
2023	Packers	2	2	
NFL T	OTALS	2	2	

#### AT A GLANC

- Posted a team-high 12 TD receptions in 2022-23, the fifth most by a Packer in his first two NFL seasons behind only Billy Howton (17), Greg Jennings (15), Don Hutson (14) and Sterling Sharpe (13).

  Led the team with seven TD catches in 2022, the fourth most in team history by a rookie behind only Howton (13 in 1952),
- Max McGee (nine in 1954) and Jayden Reed (eight in 2023).
- In 2022, became only the third player in franchise history to that point to post seven-plus receiving TDs and multiple rushing TDs in a season, joining Johnny "Blood" McNally (1931) and Don Hutson (1941).
   Posted eight TDs from scrimmage in Weeks 10-13 in 2022, tied for the most over a four-game span by a rookie WR in league little with the Modern State of th

- Posted eight TDs from scrimmage in weeks 10-13 in 2022, tied for the most over a four-game span by a rooke with neagonistory (Vikings WR Randy Moss, 1998).
   Finished his career at North Dakota State ranked No. 2 in school history (min. 50 rec.) in yards per reception (20.4 avg.) and yards per kickoff return (26.4 avg.), No. 8 in receiving yards (2,140) and No. 10 in receptions (105).
   Earned second-team All-America honors at wide receiver from *The Associated Press* as a senior in 2021 after leading the Bison with a career-high 43 catches for a career-best 801 yards (18.6 avg.) and seven TDs. Earned first-team *AP* All-America recognition at kickoff returner as a junior in 2020 after averaging 33.8 yards on 10 kickoff returns.

2024 SEASON: Has started all four games and has posted five catches for 80 yards (16.0 avg.) and a TD...At Philadelphia (Sept. 6): Started and played 42 of 67 snaps, posting three catches for 13 yards (4.3 avg.), highlighted by a 2-yard TD catch early in the second half...Vs. Indianapolis (Sept. 15): Started and appeared on 41 plays on offense...At Tennessee (Sept. 22): Started and played 34 of 63 snaps, leading the team with 67 yards receiving on two catches (33.5 avg.), posting a 37-yard grab down to the Tennessee 13 late in the first half on third-and-18 and a 30-yard leaping grab to the Tennessee 6 on third-and-6 on Green Bay's opening drive that helped set up a 0 Malik Willis TD run two plays later. Became the first Packer to register two third-down catches of 30-plus yards each since WR Davante Adams did so at San Francisco on Nov. 5, 2020... Vs. Minnesoda (Sept. 29): Started and played nine snaps before sustaining an ankle injury late in the first quarter that sidelined him for the remainder of the game.

# REGULAR-SEASON COMPARISON: RECEIVING/RUSHING - LOS ANGELES RAMS

						REC	LIVING					KU	SHING		
DATE	OPP	W/L	GP/GS	NO.	YDS.	AVG.	LG	TD	TGTS	YAC	NO.	YDS.	AVG.	LG	TD
12/19/22	GB vs. LA	W	S	4	46	11.5	15	0	6	20	0	0	0	0	0
11/5/23	GB vs. LA	W	S	1	37	37.0	37	0	2	0	0	0	0	0	0
TOTALS		2/0	2/2	5	83	16.6	37	0	8	20	0	0	0	0	0

CHRI	CHRISTIAN WATSON'S NFL REGULAR-SEASON RUSHING/RECEIVING STATISTICS														
	RECEIVING RUSHING														
DATE	TEAM	GP	GS	NO.	YDS.	AVG.	LG	TD	NO.	YDS.	AVG.	LG	TD		
2022	Packers	14	11	41	611	14.9	63t	7	7	80	11.4	46t	2		
2023	Packers	9	9	28	422	15.1	77	5	4	11	2.8	13	0		
2024	Packers	4	4	5	80	16.0	37	1	0	0	0.0	0	0		
NFL TO	OTALS	27	24	74	1,113	15.0	77	13	11	91	8.3	46t	2		

CHRI	STIAN WATS	ON'S NFL POS	TSE	ASON R	RUSHIN	G/RECEI	VING	STATI	ISTICS				
					REC	EIVING				RUS	SHING		
DATE	TEAM	GP	GS	NO.	YDS.	AVG.	LG	TD	NO.	YDS.	AVG.	LG	TD
2023	Packers	2	0	2	20	10.0	11	0	0	0	0.0	0	0
NFL TO	OTALS	2	0	2	20	10.0	11	0	0	0	0.0	0	0

CHRI	STIAN WATSO	CHRISTIAN WATSON'S NFL REGULAR-SEASON RETURN STATISTICS													
	KICKOFF RETURNS														
DATE	TEAM	RET.	YDS.	AVG.	LG	TD									
2022	Packers	2	35	17.5	18	0									
2023	Packers	0	0	0.0	0	0									
2024	Packers	0	0	0.0	0	0									
NFL TO	OTALS	2	35	17.5	18	0									

### SINGLE-GAME HIGHS: RUSHING/RECEIVING

**Rush Attempts** 2 vs. Kansas City Chiefs, Dec 03, 2023 2 vs. Detroit Lions, Jan 08, 2023

**Rushing Yards** 46 at Chicago Bears, Dec 04, 2022

15 vs. Kansas City Chiefs, Dec 03, 2023

...1 more at 15.

46t at Chicago Bears, Dec 04, 2022 15t vs. New England Patriots, Oct 02, 2022 Longest Runs

1 at Chicago Bears, Dec 04, 2022 Rushing TDs 1 vs. New England Patriots, Oct 02, 2022

Receptions 7 vs. Kansas City Chiefs, Dec 03, 2023

6 at Miami Dolphins, Dec 25, 2022

Receiving Yards 110 at Philadelphia Eagles, Nov 27, 2022

107 vs. Dallas Cowboys, Nov 13, 2022 30.3 at Las Vegas Raiders, Oct 09, 2023 Receiving Average

27.5 at Philadelphia Eagles, Nov 27, 2022 Longest Receptions 77 at Las Vegas Raiders, Oct 09, 2023

63t at Philadelphia Eagles, Nov 27, 2022 3 vs. Dallas Cowboys, Nov 13, 2022 Receiving TDs 2 vs. Kansas City Chiefs, Dec 03, 2023 ...1 more at 2.

Scrimmage Yards 116 vs. Detroit Lions, Jan 08, 2023 110 at Philadelphia Eagles, Nov 27, 2022

				REC	EIVING				RU	SHING		
DATE	OPPONENT	P/S	NO.	YDS.	AVG.	LG	TD	NO.	YDS.	AVG.	LG	TD
09/06	at Eagles	S	3	13	4.3	6	1	0	0	0.0	0	0
09/15	Colts	S	0	0	0.0	0	0	0	0	0.0	0	0
09/22	at Titans	S	2	67	33.5	37	0	0	0	0.0	0	0
09/29	Vikings	S	0	0	0.0	0	0	0	0	0.0	0	0
2024 TOT	ALS	4-4	5	80	16.0	37	1	0	0	0.0	0	0

Averaged 46.2 yards per punt in 2023 in his first season with the Packers, the second-best single-season mark in team history

behind only Corey Bojorquez (46.5 avg. in 2021).
Posted 22 punts of 50-plus yards last season, tied for the third most in a season by a Green Bay punter since 2000 behind only

Jon Ryan (24 in 2006) and Justin Vogel (23 in 2017).

Became the first Irish-born player to play in the NFL since 1985 (Cardinals K Neil O'Donoghue).

Played for the D.C. Defenders in 2023, earning All-XFL honors after ranking No. 3 in the league in both punting average (45.6) Played for the D.C. Determines in 2020, earning Arriva Emotions and ratinisting 162. On this league most planning drival Emotions and punts inside the 20 (11).
Played in 47 games in five seasons (2017-21) at UC-Davis, finishing his career ranked No. 1 in school history in punting average (44.0) and punts inside the 20 (86).
Moved to California with his mother when he was 13 years old and earned All-Southern Section and All-DeAnza League honors in both of his final two years at Rancho Mirage (Calif.) High School.

2024 SEASON: Has played in all four games, punting 13 times for 637 yards (49.0-yard gross average, 43.3-yard net average)...Has posted six punts of 50-plus yards...Has placed six punts inside the 20...Recorded a long of 74 yards, which is the second-longest punt in the NFL this season...Ranks No. 9 in the NFL in net punting average...Philadelphia (Sept. 6): Punted twice for a total of 74 yards (37.0-yard gross and net average), placing one punt inside the 20 and recording a long of 41 yards...Vs. Indianapolis (Sept. 15): Punted three times for 139 yards (46.3-yard gross and net average) with a long of 59 yards in the third quarter that pinned the Colts at their own 16. Placed a season-high three punts inside the 20...Al Tennessee (Sept. 22): Punted a season-high five times for 244 yards, averaging 48.9 yards (36.0-yard net average). Recorded a season-long punt of 6 yards in the fourth quarter, the second-longest punt of his career...Vs. Minnesota (Sept. 29): Punted three times for 180 yards, registering a 60.0-yard average, which was the top mark by a Green Bay punter (min. three punts) since Boyd Dowler recorded a 62.0-yard average on three punts vs. San Francisco on Oct. 21, 1962. Posted a 56.7-yard net average, which was the top mark by a Packers punter (since 1976) with three-plus punts in a game, topping Tim Masthay's mark of 55.3 yards on three punts at Minnesota on Oct. 23, 2011. His 56.7-yard net average was also the top mark by an NFL punter (min. three punts) since Seahawks P Michael Discon averaged 57.5 yards on six punts at Denver on Sept. 9, 2018. Recorded a career-long 74-yard punt, which is the second-longest punt by a Packer (since 2000) behind only Corey Bojorquez's 82-yarder at Chicago on Oct. 17, 2021. Two of his three punts landed inside the 20.

#### REGULAR-SEASON COMPARISON: PUNTING - LOS ANGELES RAMS

DATE	OPP	W/L	GP/GS	NO.	YDS.	AVG.	TB	120	LG
11/5/23	GB vs. LA	Ŵ	Р	4	174	43.5	0	1	52
TOTALS		1/0	1/0	4	174	43.5	0	1	52

DANI	EL WHELA	N'S NF	L REGU	LAR-SEA	SON PU	NTING S	STATIS	TICS					
DATE	TEAM	GP	NO.	YDS.	AVG.	OPP. RET.	YDS.	NET YDS.	AVG.	ТВ	IN20	l G	ВК
2023	Packers	17	57	2,634	46.2	23	270	2,264	39.7	5	18	68	0
2024	Packers	4	13	637	49.0	4	34	563	43.3	2	6	74	0
NFL TO	OTALS	21	70	3,271	46.7	27	304	2,827	40.4	7	24	74	0

DANI	EL WHELA	N'S NF	L POSTS	SEASON	PUNTIN	G STAT	ISTICS						
DATE	TEAM	GP	NO.	YDS.	AVG.	OPP. Ret.	YDS.	NET YDS.	AVG.	ТВ	IN20	LG	ВК
2023	Packers	2	4	155	38.8	0	0	155	38.8	0	3	42	0
NFL T	OTALS	2	4	155	38.8	0	0	155	38.8	0	3	42	0

### SINGLE-GAME HIGHS: PUNTER

Gross Punting Ava

5 at Tennessee Titans, Sep 22, 2024 Punts 5 vs. Detroit Lions, Sep 28, 2023

..1 more at 5.

**Gross Punting Yards** 259 vs. Detroit Lions, Sep 28, 2023

249 at Chicago Bears, Sep 10, 2023 51.8 vs. Minnesota Vikings, Oct 29, 2023

51.8 vs. Detroit Lions, Sep 28, 2023 Net Punting Yards 232 vs. Detroit Lions, Sep 28, 2023 193 at Chicago Bears, Sep 10, 2023

Net Punting Avg 46.4 vs. Detroit Lions, Sep 28, 2023 44.5 at Las Vegas Raiders, Oct 09, 2023

Longest Punts 74 vs. Minnesota Vikings, Sep 29, 2024 68 at Chicago Bears, Sep 10, 2023 Inside the 20 4 at Detroit Lions, Nov 23, 2023 3 vs. Indianapolis Colts, Sep 15, 2024

2024 GREEN BAY PACKERS PLAYERS

						OPP.		NET					
DATE	OPPONENT		NO.	YDS.	AVG.	RET.	YDS.	YDS.	AVG	TB	IN20	LG	BK
09/06	at Eagles	Р	2	74	37.0	0	0	74	37.0	0	1	41	0
09/15	Colts	Р	3	139	46.3	0	0	139	46.3	0	3	59	0
09/22	at Titans	Р	5	244	48.8	2	24	180	36.0	2	0	63	0
09/29	Vikings	Р	3	180	60.0	2	10	170	56.7	0	2	74	0
2024 T	OTALS	4	13	637	49.0	4	34	563	43.3	2	6	74	0

- » Ranked No. 3 on the team with 39 receptions for 581 yards (14.9 avg.) and four TDs in 2023, finishing No. 2 in the league in
- yards per catch among rookies.

  Posted a team-high 18 explosive receptions (16-plus yards), the most by a Packers rookie dating back to 2000 and tied for No.

- Posted a team-high 18 explosive receptions (16-plus yards), the most by a rackers rooke dating back to zovo and use no not a damong NFL rookies last season.
   Of his 39 receptions, 18 went for 16-plus yards, a 46.2 percentage that ranked No. 4 in the NFL among players with two-plus catches a game. Dating back to 2000, his 46.2 mark was the top percentage posted by a Packer with 30-plus receptions.
   Set the University of Virginia single-season school record for receiving yards with 1,203 yards on 57 catches (21.1 avg.) in 2021, surpassing WR Herman Moore's mark of 1,190 yards in 1990.
   His average of 21.1 yards per reception in 2021 led the Atlantic Coast Conference and ranked No. 5 in the country.
   Registered six 100-yard receiving games in 2021, tying WR Germane Crowell (1997) for the most in a season in school history.

2024 SEASON: Has appeared in all four games and has posted eight receptions for 104 yards (13.0 avg.) and a team-high three TDs...Is tied for No. 3 in the NFL in TD receptions...At Philadelphia (Sept. 6): Appeared on 31 plays on offense...Vs. Indianapolis (Sept. 15): Played 36 snaps and caught three passes for 26 yards (8.7 avg.), highlighted by a 14-yard TD grab from QB Malik Willis late in the first quarter, his fourth TD reception in his last four regular-season games...At Tennessee (Sept. 22): Appeared on 29 plays on offense...Vs. Minnesota (Sept. 29): Played a season-high 58 snaps and posted a season-best five catches for a season-high 78 yards (15.6 avg.) and two TDs (tied career high). All five of his receptions came in the second half with both of his TD catches (6, 17 yards) coming in the fourth quarter.

#### REGULAR-SEASON COMPARISON: RECEIVING - LOS ANGELES RAMS

DATE	OPP	W/L	GP/GS	REC	YDS.	AVG.	TD	LG	TGTS	YAC
11/5/23	GB vs. LA	W	Р	4	49	12.3	0	18	4	12
2 IATOT		1/0	1/0	1	40	12 3	n	12	4	12

DONT	AYVION W	ICKS' NFL REGU	LAF	R-SEASON RECE	EIVING STATI	STICS		
						RECEIVING		
DATE	TEAM	GP	GS	NO.	YDS.	AVG.	LG	TD
2023	Packers	15	6	39	581	14.9	35	4
2024	Packers	4	0	8	104	13.0	36	3
NFL TO	OTALS	19	6	47	685	14.6	36	7

DONT	TAYVION W	ICKS' NFL POSTSE	ASON RECEIV	ING STATISTIC	S		
					RECEIVING		
DATE	TEAM	GP GS	NO.	YDS.	AVG.	LG	TD
2023	Packers	2 2	2	25	12.5	20t	1
NFL TO	OTALS	2 2	2	25	12.5	20t	1

Longest Receptions

## SINGLE-GAME HIGHS: RUSHING/RECEIVING

Longest Runs 1 at Denver Broncos, Oct 22, 2023 Recentions 6 vs. Chicago Bears, Jan 07, 2024 6 vs. Tampa Bay Buccaneers, Dec 17, 2023 97 vs. Tampa Bay Buccaneers, Dec 17, 2023 Receiving Yards 91 vs. Los Angeles Chargers, Nov 19, 2023 Receiving Average 30.3 vs. Los Angeles Chargers, Nov 19, 2023 17.0 at Pittsburgh Steelers, Nov 12, 2023

35 vs. Los Angeles Chargers, Nov 19, 2023 2 vs. Minnesota Vikings, Sep 29, 2024 Receiving TDs 2 vs. Chicago Bears, Jan 07, 2024 2 vs. Minnesota Vikings, Sep 29, 2024 Most TDs 2 vs. Chicago Bears, Jan 07, 2024 Scrimmage Yards 97 vs. Tampa Bay Buccaneers, Dec 17, 2023 91 vs. Los Angeles Chargers, Nov 19, 2023

36 vs. Minnesota Vikings, Sep 29, 2024

				REC	EIVING				RU	SHING		
DATE	OPPONENT	P/S	NO.	YDS.	AVG.	LG	TD	NO.	YDS.	AVG.	LG	TD
09/06	at Eagles	P	0	0	0.0	0	0	0	0	0.0	0	0
09/15	Colts	P	3	26	8.7	14t	1	0	0	0.0	0	0
09/22	at Titans	P	0	0	0.0	0	0	0	0	0.0	0	0
09/29	Vikings	P	5	78	15.6	36	2	0	0	0.0	0	0
2024 TOT	ALS	4-0	8	104	13.0	36	3	0	0	0.0	0	0

Ht: 5-11 | Wt: 200 | Born: July 28, 2001 | NFL Games Played/Started: 4/0 | Acquired: D4-24

Played four seasons at Fresno State (2019-22) and one season at Oregon (2023).
 Overall, saw action in 52 games with 45 starts in five seasons (2019-23), recording 307 tackles (214 solo), 16 tackles for a loss, 5½ sacks, four QB hurries, four interceptions, 16 passes defensed, four forced fumbles and five fumble recoveries.

Was selected to an all-conference team in each of his final four seasons in college.

Earned second-team All-Pacific-12 honors from the coaches and third-team All-Pac-12 recognition from Phil Steele's College Football in 2023 after leading the Ducks with 82 tackles (49 solo) and recording a career-high 4½ sacks (No. 2 on the team

and No. 1 among Pac-12 defensive backs).

Selected by the Packers in the fourth round (No. 111 overall) of the 2024 NFL Draft, becoming the first University of Oregon defensive player to be drafted by Green Bay since DE Emery Barnes (18th round, No. 207 overall) in 1954.

Was named the CIF-Central Coast Section All-Around Player of the Year and the West Catholic Athletic League Player of the Year in 2018 at St. Francis High School (Mountain View, Calif.).

2024 SEASON: Has played in all four games, recording two tackles (both solo), an interception and a pass defensed...On special teams, has posted a tackle on kickoff coverage and recovered an onside kick...At Philadelphia (Sept. 6): Made his NFL debut, seeing action on 16 special teams snaps...Vs. Indianapolis (Sept. 15): Played 20 snaps on defense, recording two tackles (both solo), an interception and a pass defensed. Snagged his first career interception on a Hail Mary attempt by 0B Anthony Richardson to seal the victory for Green Bay. Became the first Packer to register an INT within his first two NFL games since S Jerron McMillian in 2012. Also contributed on special teams, playing 11 snaps and recovering an onside-kick attempt by the Colts late in the fourth quarter...At Tennessee (Sept. 22): Played 13 special teams snaps, posting a tackle on kickoff coverage. Also saw action on four defensive snaps...Vs. Minnesota (Sept. 29): Played 10 snaps on defense and 15 on special teams.

EVA	N WILLIAN	NS' NFL RE	GUL	AR	<b>1-5</b>	E/	450	N DI	EFE	NSI\	/E \$1	ГАТ	ISTI	cs													
							T	ACKL	.ES			IN	TERC	EPT	TION	S							<b>S</b> 1		_	MI	SC
YEAR	TEAM	GP	GS	TK	S	Α	TFL	YDS	SK	YDS	QBH	NO	YDS	LG	TD	PD	FF	FR	TD	YDS	ΤK	S	Α	FF	FR	S	Α
2024	Packers	4	0	2	2	0	0	0	0.0	0.0	0	1	1	1	0	1	0	0	0	0	1	1	0	0	0	0	0
NFL T	OTALS	4	0	2	2	0	0	0	0.0	0.0	0	1	1	1	0	1	0	0	0	0	1	1	0	0	0	0	0

# SINGLE-GAME HIGHS: DEFENSIVE

Total Tackles 2 vs. Indianapolis Colts, Sep 15, 2024 Solo Tackles 2 vs. Indianapolis Colts, Sep 15, 2024

2024 GXG REGULAR SEASON (PACKERS)

DATE OPPONENT	P/S	TK S A SK YDS	INT PD	FF FR
09/06 at Eagles	Р	0.0 0.0 0.0	0 0	0 0
09/15 Colts	Р	2 2 0 0.0 0.0	1 1	0 0
09/22 at Titans	Р	0 0 0 0.0 0.0	0 0	0 0
09/29 Vikings	Р	0 0 0 0.0 0.0	0 0	0 0
2024 TOTALS	<b>4-</b> N	2200000	1 1	0 0

Passes Defensed 1 vs. Indianapolis Colts, Sep 15, 2024 Interceptions 1 vs. Indianapolis Colts, Sep 15, 2024 Ht: 6-1 | Wt: 225 | Born: May 25, 1999 | NFL Games Played/Started: 14/5 | Acquired: T-24 (Ten.)

Appeared in 11 regular-season games with three starts for the Tennessee Titans in 2022-23. Originally selected by the Titans in the third round (No. 86 overall) of the 2022 NFL Draft.

Appeared in 38 games with 23 starts in four total collegiate seasons, playing two seasons at Liberty University (2020-21) after

Appeared in 38 games with 23 starts in four total collegiate seasons, playing two seasons at Liberty University (2U2U-21) after starting his collegiate acreer at Auburn (2017-18). In his four collegiate seasons, completed 388 of 618 passes (62.8 pct.) for 5,191 yards and 48 TDs with 18 interceptions. He also rushed for 2,131 yards and 29 TDs on 366 career rushing attempts (5.8 avg.). His 74 total passing and rushing TDs in 2020-21 ranked No. 1 among all FBs players.
In his final season at Liberty University in 2021, completed 207 of 339 passes (61.1 pct.) for 2,862 yards and 27 touchdowns to go along with 197 rushing attempts for 878 yards (4.5 avg.) and 13 TDs.
Named the 2021 Bobby Bowden Trophy winner, which is presented annually to "a college football player who epitomizes a student-athlete of faith and conducts himself as an exemplary model in the classroom, on the field, on the campus and in the

community

2024 SEASON: Has played in three games with two starts, connecting on 25 of 34 passes (73.5 pct.) for 324 yards and two TDs with no INTs for a 122.6 rating...Ranks No. 3 on the team and No. 8 among NFL quarterbacks with 114 rushing yards and a TD on 12 carries (9.5 avg.)...Ranks No. 2 in the NFL with a 127.1 passer rating on third down (12 of 17 for 190 yards and a TD) and leads the NFL in yards per attempt (11.18) on third down...ls the first QB since the 1970 merger to post a 120-plus passer rating and 40-plus rushing yards in both of his first two starts with a team...ls only the fifth QB since the merger with a 120-plus passer rating in both of his first two starts with a team...ls only the fifth QB since the merger with a 120-plus passer rating in both of his first two starts with a team,...ls only the fifth QB since the merger with a 120-plus passer rating in both of his first two starts with a team,...ls only the fifth QB since the merger with a 120-plus passer rating in both of his first two starts with a team, joining Brad Johnson (1999 with Washington). Jeff George (1994 with Atlanta), Jim Plunkett (1980 with the Oakland Raiders) and John Hadl (1973 with the Los Angeles Rams)... At Philadelphia (Sept. 6): Took over for an injured Jordan Love (knee) for the final two plays of the game in his Green Bay debut and had one passing attempt... Vs. Indianapolis (Sept. 15): Made his first start in a Green Bay uniform with Love (knee) sidelined, connecting on 12 of 14 passes (pct.) for 122 yards and a TD with no INTs for a 126.8 rating, Late in the first quarter, threw his first TD pass in the NFL when he found WR Dontayrion Wicks for a 14-yard score. Completed 7 of 8 passes (87.5 pct.) for 94 yards and a TD for a 155.2 rating, on third down, including a 39-yard completion to WR Romeo Doubs to the Indianapolis 16 early in the fourth quarter on third-and-5. Added 41 rushing yards on six carries (6.8 avg.), highlighted by runs of 19 and 12 yards...At Tennessee (Sept. 22): Started for the second straight week in p

MALI	K WILLIS	NFL REGI	ULAF	R-SEA	SON F	PASSI	NG/F	RUSHI	NG	STA	TIS1	TICS	•						
								PASS	ING							RUS	SHING		
DATE	TEAM	GP	GS	ATT.	CMP.	PCT.	YDS	AVG.	TD	INT.	LG	SK	LST	RATE	NO.	YDS.	AVG.	LG	TD
2022	Titans	8	3	61	31	50.8	276	4.5	0	3	48	10	49	42.8	27	123	4.6	17	1
2023	Titans	3	0	5	4	80.0	74	14.8	0	0	48	4	30	118.8	5	21	4.2	11	0
2024	Packers	3	2	34	25	73.5	324	9.5	2	0	39	4	16	122.7	12	114	9.5	29	1
TOTAL	.S	14	5	100	60	60.0	674	6.7	2	3	48	18	95	74.3	44	258	5.9	29	2

#### Pass Attempts 23 vs. Houston Texans, Dec 24, 2022 Passer Rating 126.8 vs. Indianapolis Colts, Sep 15, 2024 19 at Tennessee Titans, Sep 22, 2024 120.9 at Tennessee Titans, Sep 22, 2024 14 vs. Houston Texans, Dec 24, 2022 8 at Kansas City Chiefs, Nov 06, 2022 Pass Completions **Rush Attemnts** 13 at Tennessee Titans, Sep 22, 2024 7 vs. Houston Texans, Dec 24, 2022 73 at Tennessee Titans, Sep 22, 2024 202 at Tennessee Titans, Sep 22, 2024 Yards Passing **Rushing Yards** 122 vs. Indianapolis Colts, Sep 15, 2024 43 vs. Houston Texans, Dec 24, 2022 TD Passes 1 at Tennessee Titans, Sep 22, 2024 Rushing Average 6.1 vs. Houston Texans, Dec 24, 2022

1 vs. Indianapolis Colts, Sep 15, 2024 5.0 at Kansas City Chiefs, Nov 06, 2022 Long Passes 48 vs. Baltimore Ravens, Oct 15, 2023 Longest Runs 29 at Tennessee Titans, Sep 22, 2024 48 at Kansas City Chiefs, Nov 06, 2022 20 at Tennessee Titans, Sep 22, 2024 Completion Percentage 68.4 at Tennessee Titans, Sep 22, 2024 Rushing TDs 1 vs. Houston Texans, Dec 24, 2022

# 2024 GYG REGIII AR SEASON (PACKERS)

60.9 vs. Houston Texans, Dec 24, 2022

SINGLE-GAME HIGHS: QUARTERBACK

							P/	ASSING							RUSHI	NG	
DATE	OPPONENT	P/S	ATT	CMP	YDS	PCT	Y/A	Y/C	TD	INT	LG	SK/YD	RATE	ATT	YDS	LG	TD
09/06	at Eagles	Р	1	0	0	0.0	0.0	0.0	0	0	0	1/4	39.6	0	0	0	0
09/15	Colts	S	14	12	122	85.7	8.7	10.2	1	0	39	0/0	126.8	6	41	19	0
09/22	at Titans	S	19	13	202	68.4	10.6	15.5	1	0	37	3/12	120.9	6	73	29	1
09/29 Vikings DID NOT PLAY																	
2024 T	OTALS	3-2	34	25	324	73.5	9.5	13.0	2	0	39	4/16	122.7	12	114	29	- 1

Played in seven games for the Packers as a rookie last season, posting 85 rushing yards on 14 carries (6.1 avg.) while adding four receptions for 23 yards (5.8 avg.)

Rushed for a career-best 43 yards on four carries (10.8 avg.) vs. the L.A. Rams in Week 9, including a career-long 31-yard run late in the fourth quarter, the longest run by a rookie RB for the Packers since Aaron Jones' 46-yarder vs. New Orleans on Oct.

Led Fort Valley State with 1,371 rushing yards and 17 TDs on 209 carries (6.6 avg.) in 2022 on his way to being named the Southern Intercollegiate Athletic Conference Player of the Year and the conference's Offensive Player of the Year. Started all 17 games he appeared in at Fort Valley State (2021-22), rushing for 2,206 yards and 24 TDs on 356 carries (6.2 avg.) along with 35 receptions for 330 yards (9.4 avg.) and two TDs after beginning his career at Johnson C. Smith University

Was named the CIAA Freshman of the Year at Johnson C. Smith in 2019 after leading the team with 1.040 yards and 13 TDs on 159 carries (6.5 avg.).

2024 SEASON: Has appeared in all four games and ranks No. 2 on the team with 132 yards on 29 carries (4.6 avg.) while adding four catches for 37 yards (9.3 avg.) and a TD... At Philadelphia (Sept. 6): Rushed for 46 yards on just four carries (11.5 avg.), posting runs of 14 and 18 yards on Green Bay's second-quarter drive that was capped off with WR Jayden Reed's 33-yard TD run. Added two catches for 2 yards (1.0 avg.)... Vs. Indianapolis (Sept. 15): Played 13 snaps and posted 9 rushing yards on five carries (1.8 avg.).

... At Tennessee (Sept. 22): Appeared on a career-high 26 offensive plays, rushing for a career-high 50 yards on 12 carries (4.5 avg.) while adding a career-best 35 receiving yards on two catches (17.5 avg.), highlighted by a 30-yard TD catch on a screen pass on the opening drive of the second half for his first career NFL touchdown...Vs. Minnesota (Sept. 29): Played 30 snaps and rushed for 27 yards on a but carries (1.3 4 avg.) yards on eight carries (3.4 avg.).

### REGULAR-SEASON COMPARISON: RECEIVING - LOS ANGELES RAMS

DATE	OPP	W/L	GP/GS	REC	YDS.	AVG.	TD	LG	TGTS	YAC
11/5/23	GB vs. LA	Ŵ	Р	0	0	0	0	0	0	0
TOTALS		1/0	1/0	0	0	0	0	0	0	0

EMAN	NUEL WILSO	N'S NFL REGL	JLAR	-SEASO	N RUSH	ING/RE	CEIVIN	IG ST	ATISTIC	cs			
					RU	SHING				REC	EIVING		
DATE	TEAM	GP	GS	NO.	YDS.	AVG.	LG	TD	NO.	YDS.	AVG.	LG	TD
2023	Packers	7	0	14	85	6.1	31	0	4	23	5.8	9	0
2024	Packers	4	0	29	132	4.6	18	0	4	37	9.3	30t	- 1
NFL TO	OTALS	0	43	217	5.0	31	0	8	60	7.5	30t	1	

<b>EMANUEL WILS</b>	ON'S NFL POSTSE	SON RU	SHING/	RECEIVI	ING ST	<b>TATIS</b>	TICS				
				REC	EIVING						
DATE TEAM	GP GS	NO.	YDS.	AVG.	LG	TD	NO.	YDS.	AVG.	LG	TD
2023 Packers	2 0	12	36	3.0	8	0	1	11	11.0	11	0
NFL TOTALS	2 0	12	36	3.0	8	0	1	11	11.0	11	0

# SINGLE-GAME HIGHS: RUSHING/RECEIVING

**Rush Attempts** 12 at Tennessee Titans, Sep 22, 2024 35 at Tennessee Titans, Sep 22, 2024 Receiving Yards 8 vs. Minnesota Vikings, Sep 29, 2024 9 vs. Los Angeles Chargers, Nov 19, 2023 **Rushing Yards** 50 at Tennessee Titans, Sep 22, 2024 Longest Receptions 30t at Tennessee Titans, Sep 22, 2024 46 at Philadelphia Eagles, Sep 06, 2024 9 vs. Los Angeles Chargers, Nov 19, 2023 **Rushing Average** 4.2 at Tennessee Titans, Sep 22, 2024 Receiving TDs 1 at Tennessee Titans, Sep 22, 2024 3.4 vs. Minnesota Vikings, Sep 29, 2024 Most TDs 1 at Tennessee Titans, Sep 22, 2024 Longest Runs 31 vs. Los Angeles Rams, Nov 05, 2023 Scrimmage Yards 85 at Tennessee Titans, Sep 22, 2024 18 at Philadelphia Eagles, Sep 06, 2024 48 at Philadelphia Eagles, Sep 06, 2024 2 at Tennessee Titans, Sep 22, 2024 Recentions 2 at Philadelphia Eagles, Sep 06, 2024

# ...1 more at 2. 2024 GXG REGULAR SEASON (PACKERS)

				RU	SHING				REC	EIVING		
DATE	OPPONENT	P/S	NO.	YDS.	AVG.	LG	TD	NO.	YDS.	AVG.	LG	TD
09/06	at Eagles	Р	4	46	11.5	18	0	2	2	1.0	2	0
09/15	Colts	P	5	9	1.8	4	0	0	0	0.0	0	0
09/22	at Titans	P	12	50	4.2	10	0	2	35	17.5	30t	1
09/29	Vikings	P	8	27	3.4	8	0	0	0	0.0	0	0
2024 TOT	ALS	4-0	29	132	4.6	18	0	4	37	9.3	30t	1

Ht: 6-1 | Wt: 230 | Born: September 26, 1994 | NFL Games Played/Started: 112/29 | Acquired: FA-22 (PS-NO)

AT A GLANC

- In his first seven seasons in the NFL, appeared in 108 regular-season games with 27 starts for the Minnesota Vikings (2017-20), Philadelphia Eagles (2021), Houston Texans (2021) and Packers (2022-23), recording 278 tackles (147 solo), nine sacks, four interceptions, nine passes defensed, two forced fumbles and three fumble recoveries.

- Has played in six postseason contests with two starts, recording 13 tackles (five solo), a QB hit and two special teams tackles. Ranks No. 4 in the NFL with 24 special teams tackles over the past two seasons (2022-23), per TruMedia. Posted 50 special teams tackles from 2017-23, tied for No. 7 in the NFL among linebackers over that span (TruMedia). Started a career-high 15 games for the Vikings in 2020 and posted career bests in tackles (121), sacks (three) and INTs (three), the only player in the NFL to register 100-plus tackles, three-plus sacks and three-plus INTs in 2020.

2024 SEASON: Has played in all four games with two starts, recording eight tackles (six solo), two tackles for a loss, an interception, a pass defensed and a forced fumble...Is tied for No. 1 on the team in special teams tackles with two...At Philadelphia (Sept. 6):
Made his first start as a Packer and played 15 snaps on defense, recording four tackles (three solo) and two tackles for a loss. Made his first start as a Packer and played 15 snaps on defense, recording four tackles (three solo) and two tackles for a loss. Brought down RB Saquon Barkley for a loss of 5 yards on the Eagles' first play from scrimenge. Tackled Barkley again for a loss of a yard on a run up the middle in the second quarter. Also played a team-high 24 special teams snaps... Vs. Indianapolis (Sept. 15): Played eight snaps on defense, recording a solo tackle, an interception, a pass defensed and a forced fumble. Forced RB Jonathan Taylor to fumble the ball out of bounds after a catch-and-run late in the third quarter. The Colts' next drive early in the fourth quarter, intercepted OB Anthony Richardson's pass intended for WR Michael Pittman Jr. over the middle for his first INT as a Packer. Also played a team-high 17 special teams snaps... Al Tennessee (Sept. 22): Started and played eight snaps on defense, posting a solo tackle. Also appeared on a team-high 21 special teams snaps and recorded a season-high two tackles, one on kickoft coverage and one on punt coverage... Vs. Minnesota (Sept. 29): Played 26 snaps on defense, recording two tackles (one solo). Also saw action on a team-high 24 special teams snaps. action on a team-high 24 special teams snaps.

#### REGULAR-SEASON COMPARISON: DEFENSIVE - LOS ANGELES RAMS

				1	ACKLES								I	/IISC	
DATE	OPP	W/L	GP/GS	TOT	SOLO	ASST	SACK	YDS.	INT	TFL	PD	QBH	TD	FF	FR
11/19/17	MIN vs. LA	Ŵ	Р	0	0	0	0.0	0.0	0	0	0	0	0	0	0
9/27/18	MIN @ LA	L	Р	0	0	0	0.0	0.0	0	0	0	0	0	0	0
11/20/22	NO vs. LA	W	0	0	0	0	0.0	0.0	0	0	0	0	0	0	0
12/19/22	GB vs. LA	W	Р	0	0	0	0.0	0.0	0	0	0	0	0	0	0
11/5/23	GB vs. LA	W	Р	1	1	0	0.0	0.0	0	0	0	0	0	0	0
TOTALS		4/1	5/1	1	1	0	0.0	0.0	0	0	0	0	0	0	0

ERIC	WILSON'S	S NFL REGI	ULA	R-S	EAS	ON	DE	FEN	SIV	'E S1	TATI	STI	CS														
							TAC	KLES				IN.	ΓERC	EPT	101	IS							ST			MIS	SC
YEAR	TEAM	GP	GS	TK	S	Α	TFL	YDS	SK	YDS	QBH	NO	YDS	LG	TD	PD	FF	FR	TD	YDS	TK	S	Α	FF	FR	S	Α
2017	Vikings	16	0	0	0	0	0	0	0.0	0.0	0	0	0	0	0	0	0	0	0	0	8	5	3	1	0	0	0
2018	Vikings	16	4	32	23	9	4	18	2.0	13.0	5	0	0	0	0	0	0	0	0	0	10	8	2	0	0	0	0
2019	Vikings	16	6	57	32	25	6	28	3.0	24.0	5	0	0	0	0	0	0	0	0	0	5	4	1	0	1	0	0
2020	Vikings	16	15	121	62	59	8	36	3.0	14.5	9	3	23	16	0	8	1	2	0	7	1	0	1	0	0	0	0
2021	Eagles	7	2	43	18	25	1	3	0.0	0.0	1	1	7	7	0	1	0	0	0	0	0	0	0	0	0	0	0
2021	Texans	7	0	1	1	0	0	0	0.0	0.0	0	0	0	0	0	0	0	0	0	0	2	1	1	0	0	0	0
2021	TOTAL	14	2	44	19	25	1	3	0.0	0.0	1	1	7	7	0	1	0	0	0	0	2	1	1	0	0	0	0
2022	Packers	13	0	4	2	2	1	2	1.0	2.0	0	0	0	0	0	0	0	0	0	0	13	7	6	0	0	0	0
2023	Packers	17	0	20	9	11	0	0	0.0	0.0	1	0	0	0	0	0	0	0	0	0	11	7	4	0	0	0	0
2024	Packers	4	2	8	6	2	2	6	0.0	0.0	0	1	0	0	0	1	1	0	0	0	2	1	1	0	0	0	0
NFL TO	OTALS	112	29	286	153	133	22	93	9.0	53.5	21	5	30	16	0	10	2	2	0	7	52	33	19	1	1	0	0

ERIC	WILSON	'S NFL POS	TSE	AS	ON	D	EFE	NSI	VE :	STAT	rist	ICS															
							T	ACKL	ES			IN	TERC	EPT	101	IS							ST			MI	SC
YEAR	TEAM	GP	GS	ΤK	S	Α	TFL	YDS	SK	YDS	QBH	NO	YDS	LG	TD	PD	FF	FR	TD	YDS	TK	S	Α	FF	FR	S	Α
2017	Vikings	2	0	0	0	0	0	0	0.0	0.0	0	0	0	0	0	0	0	0	0	0	1	0	1	0	0	0	0
2019	Vikings	2	2	13	9	4	0	0	0.0	0.0	1	0	0	0	0	0	0	0	0	0	0	0	0	0	0	0	0
2023	Packers	2	0	5	4	1	0	0	0.0	0.0	0	0	0	0	0	0	0	0	0	0	1	1	0	0	1	0	0
NFL TO	OTALS	6	2	18	13	5	0	0	0.0	0.0	1	0	0	0	0	0	0	0	0	0	2	1	1	0	1	0	0

### SINGLE-GAME HIGHS: DEFENSIVE

**Total Tackles** 13 vs. Detroit Lions, Nov 08, 2020

12 vs. Chicago Bears, Dec 29, 2019 8 vs. Detroit Lions, Nov 08, 2020

Solo Tackles 7 vs. Chicago Bears, Dec 29, 2019 .1 more at 7.

2.0 vs. Oakland Raiders, Sep 22, 2019 1.0 at Buffalo Bills, Oct 30, 2022 Sacks

...5 more at 1.0.

Passes Defensed 2 at New Orleans Saints, Dec 25, 2020 1 vs. Indianapolis Colts, Sep 15, 2024

...7 more at 1.

Forced Fumbles 1 vs. Green Bay Packers, Sep 13, 2020 1 at Green Bay Packers, Nov 01, 2020 **Fumble Recoveries** 

1 vs. Atlanta Falcons, Oct 18, 2020 3 at Detroit Lions, Dec 23, 2018 Tackles For Loss

2 at Detroit Lions, Jan 03, 2021

...3 more at 2.

Interceptions 1 vs. Indianapolis Colts, Sep 15, 2024

1 vs. Kansas City Chiefs, Oct 03, 2021

...3 more at 1.

Interception Return Yards 16 vs. Detroit Lions, Nov 08, 2020 7 vs. Kansas City Chiefs, Oct 03, 2021

...1 more at 7. 3 at Detroit Lions, Nov 06, 2022 Special Teams Tackles

2 at Tennessee Titans, Sep 22, 2024

...9 more at 2.

Special Teams Forced Fumbles 1 vs. Cincinnati Bengals, Dec 17, 2017

Special Teams Fumble Recoveries 1 vs. Denver Broncos, Nov 17, 2019 Longest Opp Fumble Return 4 at Green Bay Packers, Nov 01, 2020

3 vs. Atlanta Falcons, Oct 18, 2020

DATE OPPONENT	P/S	TK S A SK YDS INT PD FF F	R
09/06 at Eagles	S	4 3 1 0.0 0.0 0 0 0	0
09/15 Colts	P	1 1 0 0.0 0.0 1 1 1	0
09/22 at Titans	S	1 1 0 0.0 0.0 0 0 0	0
09/29 Vikings	P	2 1 1 0.0 0.0 0 0 0	0
2024 TOTALS	4-2	8 6 2 0.0 0.0 1 1 1	0

Ht: 6-4 | Wt: 273 | Born: December 21, 2000 | NFL Games Played/Started: 18/0 | Acquired: D4-23

#### AT A GLANCE

- Played in all 17 regular-season games as a rookie and registered 17 tackles (10 solo), a half-sack, a tackle for a loss and two OB hits.
- » Appeared in both 2023 postseason contests, recording three tackles (one solo) and a QB hit on defense and adding a blocked field goal on special teams.
- Appeared in 40 games with 36 starts in four seasons with Auburn, finishing his career with 152 tackles (91 solo), 30 tackles for a less 15 sacks 23 OR hydrigs six passes defensed three forced fumbles and three fumble recoveries.
- for a loss, 15 sacks, 23 QB hurries, six passes defensed, three forced fumbles and three fumble recoveries.

  Earned first-team all-state honors at Archer High School (Lawrenceville, Ga.), where he helped the Tigers advance to the Class 7A state semifinals.

2024 SEASON: Has played in one game on special teams...Has been inactive (healthy scratch) for three games...At Philadelphia (Sept. 6): Played two snaps on special teams...Vs. Indianapolis (Sept. 15): Inactive (healthy scratch)...At Tennessee (Sept. 22): Inactive (healthy scratch)...Vs. Minnesota (Sept. 29): Inactive (healthy scratch).

# REGULAR-SEASON COMPARISON: DEFENSIVE - LOS ANGELES RAMS

				1	TACKLES								- 1	NISC	
DATE	OPP	W/L	GP/GS	TOT	SOLO	ASST	SACK	YDS.	INT	TFL	PD	QBH	TD	FF	FR
11/5/23	GB vs. LA	W	Р	1	1	0	0.0	0.0	0	0	0	0	0	0	0
TOTALS		1/0	1/0	1	1	0	0.0	0.0	0	0	0	0	0	0	0

COLE	Y WOOD	EN'S NFL F	REGUL	AR-	SE	EAS	ON E	EFE	ENSI	VE S	TA	TIST	IC:	5												
						T.	ACKL	ES			IN	TERC	EPT	TION	IS							<b>\$</b> 1			MI	SC
YEAR	TEAM	GP	GS TH	S	Α	TFL	YDS	SK	YDS	QBH	NO	YDS	LG	TD	PD	FF	FR	TD	YDS	TK	S	Α	FF	FR	S	Α
2023	Packers	17	0 17	10	7	1	2	0.5	5.0	2	0	0	0	0	0	0	0	0	0	0	0	0	0	0	0	0
2024	Packers	1	0 0	0	0	0	0	0.0	0.0	0	0	0	0	0	0	0	0	0	0	0	0	0	0	0	0	0
NFL TO	OTALS	18	0 17	10	7	1	2	0.5	5.0	2	0	0	0	0	0	0	0	0	0	0	0	0	0	0	0	0

COLE	Y WOOD	EN'S NFL	. POS1	<b>ISE</b>	AS	ON I	DEFE	NSI	VE S	TAT	IST	ICS														
							TACKI	_ES			IN	TERC	EPT	TION	IS							<b>\$</b> 1			MI	SC
YEAR	TEAM	GP	GS	TK	S	A TFL	YDS	SK	YDS	QBH	NO	YDS	LG	TD	PD	FF	FR	TD	YDS	ΤK	S	Α	FF	FR	S	Α
2023	Packers	2	0	3	1 :	2 (	0	0.0	0.0	1	0	0	0	0	0	0	0	0	0	0	0	0	0	0	0	0
NFL TO	OTALS	2	0	3	1	2 (	0	0.0	0.0	1	0	0	0	0	0	0	0	0	0	0	0	0	0	0	0	0

Tackles For Loss

# SINGLE-GAME HIGHS: DEFENSIVE

2 at Denver Broncos, Oct 22, 2023

...1 more at 2.

# 2024 GXG REGULAR SEASON (PACKERS)

TOTA OVO VITOR		DOIT (I MOILEILO)	
DATE OPPONENT	P/S	TK S A SK YDS INT PD FF FR	
09/06 at Eagles	P	0 0 0 0.0 0.0 0 0 0	
09/15 Colts		INACTIVE	
09/22 at Titans		INACTIVE	
09/29 Vikings		INACTIVE	
2024 TOTALS	1-0	0 0 0 0.0 0.0 0 0 0	

1 vs. Detroit Lions, Sep 28, 2023

Ht: 6-3 | Wt: 304 | Born: March 31, 1998 | NFL Games Played/Started: 37/5 | Acquired: D1b-22

- Set career marks for games played (17), games started (five), tackles (36), solo tackles (18), tackles for a loss (six, tied for No. 4 on the team), sacks (5½, No. 4 on the team) and QB hits (11, No. 4 on the team), and registered his first career fumble
- Appeared in 16 games as a rookie in 2022 and recorded 15 tackles (eight solo), 1½ sacks, three QB hits, a pass defensed and a forced fumble
- Was one of only two rookie defensive linemen (Dallas DE Sam Williams) to record at least one sack, one forced fumble and three QB hits in 2022 (Stathead.com).
- Earned second-team All-America honors from The Associated Press, first-team All-SEC recognition from the coaches and
- Earned Second-team Ani-Anieth Roman Anieth Roman Anieth Roman Anieth Roman Anieth Roman Ro

2024 SEASON: Has played in all four games, recording 10 tackles (eight solo), six tackles for a loss, three sacks, five quarterback hits and a fumble recovery...Ranks No. 1 on the team in tackles for a loss, sacks and QB hits...Is tied for No. 2 in the NFL in tackles for a loss...Is the only Green Bay defensive lineman since 2008 to register three-plus sacks and six-plus tackles for a loss in the first four games of a season...At Philadelphia (Sept. 6): Played 36 snaps on defense, recording a solo tackle, a tackle for a loss and a fumble recovery. Recovered a fumbled snap by QB Jalen Hurts in the first quarter that gave Green Bay the ball at the Philadelphia 13 and the drive resulted in a field goal to extend the lead. Brought down RB Saquon Barkley for a loss of 3 yards on a run up the middle in the fourth quarter...Vs. Indianapolis (Sept. 15): Appeared on 25 defensive snaps, recording two tackles (both solo), two tackles for a loss, a sack and two QB hits. Tackled RB Jonathan Taylor for a loss of a yard on a run up the middle in the second quarter. Sacked QB Anthony Richardson for a loss of 6 yards on second-and-10 and the Colts turned it over on downs two plays later...At Tennessee (Sept. 22): Played 26 defensive snaps, tying his career high in total tackles (four) and tackles for a loss (two) and Set new career highs in sacks (two) and QB hits (three). Became the first Green Bay defensive lineman with two-plus sacks and three-plus QB hits in a game since DL Kenny Clark at the L.A. Rams on Oct. 28, 2018. Sacked QB Will Levis for a loss of 5 yards on a first-down play in the third quarter, leading to a Tennessee punt three plays later. Brought down Levis again for a loss of 5 yards on second-and-8 in the fourth quarter, another drive that ended in a punt two plays later...Vs. Minnesota (Sept. 29): Played 25 snaps on defense, ecording three tackles (two solo) and a tackle for a loss of roa loss of for a loss of for a loss of roa loss of ro 2024 SEASON: Has played in all four games, recording 10 tackles (eight solo), six tackles for a loss, three sacks, five quarterback hits three tackles (two solo) and a tackle for a loss before exiting in the fourth quarter with an injury. Tackled RB Aaron Jones for a loss of 1 vard in the first quarter.

#### REGULAR-SEASON COMPARISON: DEFENSIVE - LOS ANGELES RAMS

				1	TACKLES								I	MISC	
DATE	OPP	W/L	GP/GS	TOT	SOLO	ASST	SACK	YDS.	INT	TFL	PD	QBH	TD	FF	FR
12/19/22	GB vs. LA	W	Р	2	1	1	0.5	1.5	0	0	0	1	0	0	0
11/5/23	GB vs. LA	W	Р	2	0	2	0.0	0.0	0	0	0	0	0	0	0
TOTALS		2/0	2/0	4	1	3	0.5	1.5	0	0	0	1	0	0	0

DEVO	DEVONTE WYATT'S NFL REGULAR-SEASON DEFENSIVE STATISTICS																								
						T	ACKL	ES.			IN	TERC	EPT	101	S						S	Т		MI	SC
YEAR	TEAM	GP	GS TK	S	Α	TFL	YDS	SK	YDS	QBH	NO	YDS	LG	TD	PD	FF	FR	TD	YDS	TK	SA	FF	FR	S	Α
2022	Packers	16	0 15	8	7	0	0	1.5	6.5	3	0	0	0	0	1	1	0	0	0	0	0 0	0	0	0	0
2023	Packers	17	5 36	18	18	6	37	5.5	35.5	11	0	0	0	0	0	0	1	0	0	0	0 0	0	0	0	0
2024	Packers	4	0 10	8	2	6	21	3.0	16.0	5	0	0	0	0	0	0	1	0	0	0	0 0	0	0	0	0
NFL T	OTALS	37	5 61	34	27	12	58	10.0	58.0	19	0	0	0	0	1	1	2	0	0	0	0 0	0	0	0	0

DEVO	NTE WY	ATT'S NFL	POS	TS	ΕA	S	ON	DEF	ENS	IVE	STA	TIS	TICS	,													
							T	ACKL	ES.			IN	ITERO	EPT	ION	IS							ST			MI	SC
YEAR	TEAM	GP	GS	TK	S	Α	TFL	YDS	SK	YDS	QBH	NO	YDS	LG	TD	PD	FF	FR	TD	YDS	TK	S	Α	FF	FR	S	Α
2023	Packers	2	1	2	2	0	0	0	0.0	0.0	0	0	0	0	0	0	0	0	0	0	0	0	0	0	0	0	0
NFL TO	OTALS	2	1	2	2	0	0	0	0.0	0.0	0	0	0	0	0	0	0	0	0	0	0	0	0	0	0	0	0

# SINGLE-GAME HIGHS: DEFENSIVE

Total Tackles	4 at Tennessee Titans, Sep 22, 2024	Forced Fumbles	1 vs. Detroit Lions, Jan 08, 2023
	4 at New York Giants, Dec 11, 2023	Fumble Recoveries	1 vs. Minnesota Vikings, Oct 29, 2023
	1 more at 4.	Tackles For Loss	2 at Tennessee Titans, Sep 22, 2024
Solo Tackles	4 at New York Giants, Dec 11, 2023		2 vs. Indianapolis Colts, Sep 15, 202
	3 at Tennessee Titans, Sep 22, 2024		2 more at 2.

..2 more at 3. Sacks 2.0 at Tennessee Titans, Sep 22, 2024 1.5 at Chicago Bears, Sep 10, 2023

Passes Defensed 1 at Detroit Lions, Nov 06, 2022

INT P	) FF	FR
0 (	0 0	1
0 (	0 0	0
0 (	0 0	0
0 (	0 0	0
0 (	0  0	1
	0 0 0 0	NT PD   FF   0 0 0 0 0 0 0 0 0 0 0 0 0 0 0 0