

# SEASON REVIEW GREEN BAY PACKERS 2023



PRESEASON							
<u>Date</u>		OpponentRes	<u>GB</u>	Орр	<u>Attendance</u>	<u>Temp</u>	
Fri., Aug. 11	at	Cincinnati Bengals W	36	19	64,243	83	
Sat., Aug. 19		NEW ENGLAND PATRIOTS L	17	21	71,650	81	
Sat., Aug. 26		SEATTLE SEAHAWKS W	19	15	72,105	65	
		REGULA	R SEASO	ON			
<u>Date</u>		OpponentRes	GB	Орр	<u>Attendance</u>	Temp	_
Sun., Sept. 10	at	Chicago Bears W	38	20	62,456	75	
Sun., Sept. 17	at	Atlanta Falcons L	24	25	69,251	indoors	
Sun., Sept. 24		NEW ORLEANS SAINTS W	18	17	78,043	68	
Thu., Sept. 28		DETROIT LIONS L	20	34	78,052	64	
Mon., Oct. 9	at	Las Vegas Raiders L	13	17	62,572	indoors	
Sun., Oct. 15		OPEN DATE					
Sun., Oct. 22	at	Denver BroncosL	17	19	76,880	72	
Sun., Oct. 29		MINNESOTA VIKINGS L	10	24	78,113	39	
Sun., Nov. 5		LOS ANGELES RAMS W	20	3	77,409	51	
Sun., Nov. 12	at	Pittsburgh Steelers L	19	23	67,617	50	
Sun., Nov. 19		LOS ANGELES CHARGERS W	23	20	77,432	45	
Thu., Nov. 23	at	Detroit Lions W	29	22	66,476	indoors	
Sun., Dec. 3		KANSAS CITY CHIEFS W	27	19	78,124	31	
Mon., Dec. 11	at	New York Giants L	22	24	76,637	39	
Sun., Dec. 17		TAMPA BAY BUCCANEERS L	20	34	77,275	42	
Sun., Dec. 24	at	Carolina Panthers W	33	30	70,875	67	
Sun., Dec. 31	at	Minnesota Vikings W	33	10	67,003	indoors	
Sun., Jan. 7		CHICAGO BEARS W	17	9	78,188	34	
		POST	SEASON				
Date		OpponentRes	GB	Орр	Attendance	Temp	-
Sun., Jan. 14	at	Dallas Cowboys W	48	32	93,799	indoors	
Sat., Jan. 20	at	San Francisco 49ers L	21	24	71,824	59	
541., 54 25		54			7 1,02 .	33	
		ATTENDAN	CE SUM	MARY			
Preseason		ne (two dates)					
		ay (one date)				_	
		al (three dates)					
Regular Season		ne (eight dates)	•			,	
		ay (nine dates)					
		al (17 dates)					
Postseason		al (two dates, both away)					
All games		ne (10 dates)					
	Awa	ay (12 dates)	849,633		70	,803 average	
	-	1/00 1					

Packers Communications • Lambeau Field Atrium • 1265 Lombardi Avenue • Green Bay, WI 54304 920/569-7500 • 920/569-7201 fax

Jason Wahlers, Sarah Quick, Tom Fanning, Nathan LoCascio

VOL. XXV; NO. 25

# PACKERS RETURN TO PLAYOFFS IN 2023 The Green Bay Packers returned to the postseason after

finishing 9-8 in the 2023 regular season.

Green Bay (37) is tied with New England for the

- Green Bay (37) is tied with New England for the second-most postseason wins in league history (San Francisco, 38).
- ► The Packers are tied with the Dallas Cowboys for the most all-time postseason appearances with 36 each.
- ► The Cowboys have played the most playoff games in NFL history (67), Pittsburgh is No. 2 (64) and the Packers rank No. 3 (63).
- ▶ Dating back to realignment (2002), Green Bay leads the NFC with 16 playoff appearances.
- ▶ It was the franchise's 23rd playoff appearance in the last 31 seasons (1993-2023).
- ▶ It was the first time in team history that the Packers made the playoffs after winning three or fewer games in their first nine contests, per the Elias Sports Bureau.
- ▶ Green Bay (four) was one of five NFL teams to make it to the postseason four-plus times from 2019-23 (Buffalo and Kansas City, five times / Philadelphia and Tampa Bay, four times).
- ▶ The Packers are **one of five NFL teams** to score 1,100-plus points in the postseason.
- ► The Packers have 13 wins in playoff road games, No. 1 in the NFL (Baltimore and Tennessee rank No. 2 with 11)
- ► Green Bay (one) and Kansas City (two) were the only teams to win on the road in the 2023 playoffs. It was the first time since 2017 that only one NFC team won a road playoff game.
- Green Bay has played 31 road playoff games, the most in the NFL (Dallas and L.A. Rams are tied for No. 2 with 27)
- Green Bay opened up the 2023 playoffs with a 48-32 victory at Dallas, ending the Cowboys' 16-game home winning streak.
- ► The Wild Card win at Dallas was the first time in franchise history (regular season or playoffs) that the Packers posted 48-plus points, 400-plus total yards, zero giveaways and zero sacks allowed in a game. Green Bay also became the first NFL team in postseason history to hit those marks in a game.
- The Packers (four) were one of four teams to play in the Divisional Playoffs four-plus times from 2019-23 (Kansas Cirty, five times / Buffalo and San Francisco, four times).
- ► For the first time in team history, Green Bay did not allow a sack in back-to-back playoff games in a single postseason. If you include the regular season, the Packers gave up two sacks over their final five games, the fewest allowed over a five-game span by Green Bay since giving up two sacks in five games in 2004 (Oct. 24 Nov. 29), per Elias.
- ▶ RB Aaron Jones posted 100-plus rushing yards and an average of 5.6-plus yards per carry in back-to-back playoff games, tied for the second-longest streak in NFL postseason history behind only RB Marcus Allen's three-game streak in the 1983 postseason.
- ▶ Jones totaled 226 yards in the 2023 postseason (two games), No. 4 in a single postseason in franchise history behind Dorsey Levens (1997, 316 in three games), James Starks (2010, 315 in four games) and Ryan Grant (2007, 230 in two games).

# YOUTH MOVEMENT

QB Jordan Love led the Packers to the playoffs in his first year as a starter and posted a passer rating of 108.6 in the playoffs, the fourth-highest single-postseason mark in franchise history, (min. 30 pass att.), trailing Bart Starr (135.6, 1966) and Aaron Rodgers (121.4 in 2009 and 109.8 in 2010).

2023 SEASON

- Green Bay became the youngest team to win a playoff game since the merger (1970).
- ▶ Per Elias, the Packers were the fourth-youngest team to make the playoffs since the 1970 AFL-NFL merger. With a weighted age of 25.58, Green Bay was the youngest playoff team since the 1974 Buffalo Bills (25.56). The other two younger teams were the 1970 Bengals (25.22) and the 1970 Dolphins (25.44).
- ▶ Green Bay entered the postseason with a combined 74 games of playoff experience, the fewest for the Packers since the 1993 team that had 67 games of postseason experience entering the playoffs (Elias).
- WR Romeo Doubs posted 234 receiving yards, No. 7 in franchise history in a single postseason and the second most by a player with only one or two playoff games behind only WR Davante Adams (298 yards in two games in 2019).
- ➤ WR Jayden Reed led the Packers in receptions (64) and receiving yards (793) in the 2023 regular season. Dating back to 1932, Reed joined Sterling Sharpe in 1988, James Lofton in 1978, Billy Howton in 1952, Don Hutson in 1935 and Joe Laws in 1934 as the only rookies to lead the Packers in receiving yards.

	REGULAR SEASON (9-	8)	
Date	Opponent	Time (CT)	TV
Sun., Sept. 10	at Chicago Bears	W, 38-20	62,456
Sun., Sept. 17	at Atlanta Falcons	L, 24-25	69,251
Sun., Sept. 24	NEW ORLEANS SAINTS	W, 18-17	78,043
Thu., Sept. 28	DETROIT LIONS (Gold Pkg.)	L, 20-34	78,052
Mon., Oct. 9	at Las Vegas Raiders	L, 13-17	62,572
Sun., Oct. 15	BYE		
Sun., Oct. 22	at Denver Broncos	L, 17-19	76,880
Sun., Oct. 29	MINNESOTA VIKINGS	L, 10-24	78,113
Sun., Nov. 5	LOS ANGELES RAMS	W, 20-3	77,409
Sun., Nov. 12	at Pittsburgh Steelers	L, 19-23	67,617
Sun., Nov. 19	LOS ANGELES CHARGERS (Gold Pkg.)	W, 23-20	77,432
Thu., Nov. 23	at Detroit Lions	W, 29-22	66,476
Sun., Dec. 3	KANSAS CITY CHIEFS	W, 27-19	78,124
Mon., Dec. 11	at New York Giants	L, 22-24	76,637
Sun., Dec. 17	TAMPA BAY BUCCANEERS	L, 20-34	77,275
Sun., Dec. 24	at Carolina Panthers	W, 33-30	70,875
Sun., Dec. 31	at Minnesota Vikings	W, 33-10	67,003
Sun., Jan. 7	CHICAGO BEARS	W, 17-9	78,188
	POSTSEASON (1-1)		
lan. 14	at Dallas Cowboys	W. 48-32	93,799
Jan. 20	at San Francisco	L, 21-24	71,824



# THE DOPE SHEET

# **HEAD COACH MATT LAFLEUR**

# LAFLEUR LEADS THE PACK

Head Coach Matt LaFleur (la-flew-er) led the Packers to three straight NFC North titles, is the only coach in franchise history to post 10-plus wins in each of his first three seasons with the team and is the only coach in NFL history to win at least 12 games (13) in each of his first three seasons (2019-21) as an NFL head coach (Elias Sports Bureau).

 LaFleur has led Green Bay to the playoffs in four of his five seasons (2019-21, 2023). The Packers have three postseason wins from 2019-23, No. 7 in the NFL over

that span.

► Per Elias, LaFleur is tied for the second-most wins in NFL history by a head coach in his first five seasons in the league:

Head Coach	wins in First Five Seasons
1. George Seifert	62 (1989-93)
2t. Matt LaFleur	56 (2019-23)
2t. Mike Smith	56 (2008-12)

LaFleur recorded his 50th career regular-season victory as head coach in his 74th career game, becoming the second fastest to 50 wins in team history behind only Vince Lombardi (66 games).

 Dating back to 2019, the Packers have tied for the third-best regular-season record in the NFL and have

the top mark in the NFC:

	Regular-Season
<u>Team</u>	Record (Since 2019)
<ol> <li>Kansas City</li> </ol>	63-20 (.759)
2. Buffalo	58-24 (.707)
3t. Green Bay	56-27 (.675)
3t. Baltimore	56-27 (.675)
5. San Francisco	54-29 (.651)

▶ The Packers have had at least one three-game winning streak in all five seasons under LaFleur.

LaFleur has guided the Packers to a 32-9 record at home (.780) in the regular season, the **top home mark** in **the NFL** since 2019.

Since 2019, Green Bay is 24-18 on the road in the regular season, a .571 winning percentage that ranks No. 7

in the NFL over that span.

▶ After beginning the 2023 season 1-4 in one-score games, Green Bay won five of its last six. The Packers' six wins in one-score games tied for No. 4 in the NFL during the 2023 regular season. Green Bay is 28-16 in one-score games under LaFleur, a .636 winning percentage that ranks No. 3 in the NFL since 2019 (Pittsburgh, 37-16, .694 / Kansas City, 31-16, .660).

LaFleur (23-2) tied Guy Chamberlin (23-1-1) for the most wins in NFL history by a head coach in his first

25 regular-season home games (Elias).

▶ 2019-21 was the first time Green Bay won seven-plus games in three straight seasons at Lambeau Field since doing it in three straight years from 2010-12.

- Green Bay started 16-0 in the month of December under LaFleur before a loss in Week 14 (2023), marking the longest in NFL history under an individual head coach and the second longest by a team. Only the San Diego Chargers won more consecutive December games (18 from 2006-09). Five of those Chargers wins came under head coach Marty Schottenheimer and 13 under Norv Turner. Other than LaFleur, the only head coach to win 14-plus consecutive December games was Andy Reid (14 with Kansas City from 2018-21).
- ➤ The Packers are 22-4 during the regular season in December/January under LaFleur, an .846 winning percentage that ranks **No. 1** in the NFL since **2019** (Buffalo is No. 2 at 20-5, .800).
- ▶ LaFleur (39-10, .796, 2019-21) passed George Seifert (38-10, .791, 1989-91) for the most wins by an NFL head coach in his first three seasons in the league (per Elias).

► LaFleur's 39 wins from 2019-21 tied for the second most by a coach over any three-season span in league history behind Mike Ditka's 40 wins with Chicago from 1985-87 and Reid's 40 with Kansas City from 2020-22 (Elias).

LaFleur is the only head coach in NFL history to post 13-plus wins in three straight seasons (Elias).

- LaFleur tied Seifert for the third fastest to 40 wins by a head coach in NFL history (51 games) behind only Paul Brown (47) and Chuck Knox (50).
- LaFleur (33) tied for the second-most wins by a head coach in his first 40 regular-season games (Chamberlin, 34: Brown, 33).
- ► LaFleur reached 30 wins in his first 37 games as a head coach, tied for the third fastest in NFL history (Brown, 37) to reach the 30-win mark (Elias), trailing Seifert (36) and Chamberlin (35).
- According to Elias, LaFléur was the sixth head coach since 1970 to lead his team to the conference championship game in both of his first two seasons as a head coach (2019-20), joining Jim Harbaugh (2011-12), Rex Ryan (2009-10), Barry Switzer (1994-95), Seifert (1989-90) and Don McCafferty (1970-71)
- 9Ó) and Don McCafférty (1970-71).
  LaFleur became just the second NFL head coach since the league went to a divisional format in 1967 to win 13-plus games and a division title in both of his first two seasons (2019-20), joining Seifert (1989-90).
- LaFleur (26) posted the second-most wins in NFL history by a coach in his first two seasons (2019-20) behind only Seifert (28 in 1989-90).
- LaFleur led the biggest one-year win improvement in franchise history in 2019:

<u>Seasons</u>	Win Improvement
1. 2018 (6) to 2019 (13)	+7
2t. 1928 (6) to 1929 (12)	+6
2t. 1958 (1) to 1959 (7)	+6
2t. 1971 (4) to 1972 (10)	+6
2t. 1988 (4) to 1989 (10)	+6

► LaFleur is 22-8 (.733) against the NFC North, giving him the best record in the NFC North/Central (min. 10 games) according to Elias:

Coach	NFC North/Central Record
1. Matt LaFleur	22-8 (.733)
<ol><li>Mike Ditka</li></ol>	58-25 (.699)
3. Bud Grant	80-36-3 (.688)
4. Mike McCarthy	51-23-2 (.684)
5. Jim Caldwell	16-8 (.667)

- ▶ The Packers' .733 winning percentage in division games is tied for No. 2 in the NFL since 2019.
  - Forem Bay is 11-4 (.733) in division games at home, tied for No. 4 in the NFL since 2019 (Dallas ranks No. 1, 14-1, .933).

    ► LaFleur's winning percentage of .917 (11-1) against
- ▶ LaFleur's winning percentage of .917 (11-1) against division opponents in 2019-20 tied for the second best by a coach in his first two seasons as head coach, dating back to 1970 (Mike Tomlin, 11-1, .917 in 2007-08 / Mariucci, 15-1, .938 in 1997-98).
- Among head coaches who began their career since 1970, LaFleur was the first one to win his first seven road divisional games (Elias).
- ▶ LaFleur is the only coach in NFL history (Elias) to win his first 10 games against the Bears (Dennis Green won his first six for Minnesota in 1992-94). The 10-game win streak over Chicago tied for the longest by

either team in the history of the series (10 straight by the Packers from 1994-98). Green Bay's 10-game streak against Chicago is tied for its secondlongest winning streak against any franchise (15 games, Chicago Cardinals, 1937-46).



Two years after he co-founded the Packers with Curly Lambeau, George Calhoun began writing a piece called The Dope Sheet, which served as the official press release from 1921-24.

# THE DOPE SHEET (74)

#### MORE POSTSEASON NOTES

► The Packers have a 37-26 all-time record in the postseason, a .587 winning percentage that ranks No. 3 in the NFL:

***************************************	
<u>Team</u>	Postseason Winning Pct.
1. New England	.627 (37-22)
2. San Francisco	.610 (37-23)
3. Green Bay	.587 (37-26)
4. Baltimore	.567 (17-13)
5. Pittsburgh	.563 (36-28)

► Green Bay has played the **third-most** postseason games in league history:

<u>Team</u>	Postseason Games
1. Dallas	67
2. Pittsburgh	64
3. Green Bay	63
4. San Francisco	61
5. New England	59

Green Bay has scored 1,592 points in the postseason, No. 1 in NFL history (STATS):

<u>Team</u>	Points Scored
1. Green Bay	1,592
2. Dallas	1,569
3. San Francisco	1,526
4. Pittsburgh	1,516
5. New England	1,433

➤ The Packers rank No. 1 in postseason history in points per game (TruMedia):

Team 1. Green Bay	Points Per Game 25.27
2. San Francisco	25.02
3. New Orleans	24.52
4. New England	24.29
5. Jacksonville	24.25

▶ Prior to missing the playoffs in 2017-18, Green Bay made the postseason in a franchise-record eight consecutive seasons:

ĺ		Consecutive
I	Seasons	Playoff Berths
I	1. 2009-16	8
I	2. 1993-98	6
I	3. 2001-04	4
	<b>1. 2009-16</b> 2. 1993-98	8

► The Packers rank No. 5 in the NFL in winning percentage in road playoff games (TruMedia):

<u>Team</u>	Road Playoff Winning Pct.
1. Baltimore	.579 (11-8)
2. Carolina	.500 (4-4)
3. Kansas City	.444 (8-10)
4. Tennessee	.423 (11-15)
5. Green Bay	.419 (13-18)
6. N.Y. Jets	.412 (7-10)

# **HOW THEY HAVE FARED**

From 1990-2019, the NFL had a 12-team playoff format and the Packers made postseason appearances as all six seeds. The league expanded to a 14-team playoff in 2020 and 2023 was the first time that Green Bay was the No. 7 seed.

Green Bay became the first No. 7 seed to win after defeating the Dallas Cowboys, 48-32, in the Wild Card round.

- ▶ Dating back to 1990, Green Bay has been the No. 6 seed in the NFC two times (2010, 1993) and has a 5-1 record.
- ➤ Since 1990, the Packers have earned the No. 1 seed four times (2021, 2020, 2011, 1996).
- ▶ In 2019, the Packers were the No. 2 seed in the NFC for the fourth time and for the first time since 2014.
- ► A breakdown of the Packers' playoff seeds, and their postseason record as that seed. from 1990-2023:

PLAYOFF SEED			
No. 1	5 times (4-3)	No. 5	3 times (1-3)
No. 2	4 times (5-4)	No. 6	2 times (5-1)
No. 3	4 times (3-4)	No. 7	1 time (1-1)
No. 4	5 times (5-4)		

# **DIVISIONAL PLAYOFFS**

- Green Bay faced San Francisco in the playoffs for the third time in the last four seasons (2020, 2022, 2023). Dating back to the 2014 season, the 49ers became the second opponent the Packers have faced three times in the playoffs (Dallas, 2014, 2016, 2023).
- ► The Packers and 49ers met for the 10th time, the most between any two teams in NFL playoff history.
- ▶ Of the 10 postseason contests betweeen the Packers and 49ers, it was the fourth game to be decided by single digits with all four of those contests having a margin of three points. Three of those three-point games have come in the last four matchups (2013 Wild Card and 2021/2023 Divisional).
- ▶ It was the fifth meeting between Green Bay and San Francisco in the Divisional Playoffs (1995, 1996, 2012, 2021, 2023).
- ► The Packers (56) and 49ers (54) had the top regularseason win totals in the NFC from 2019-23. Including the playoffs, Green Bay had the No. 2 winning percentage in the NFC (.6556, 59-31) while the 49ers checked in at No. 1 (.6559, 61-32) over that span.
- ► The Packers played a postseason game on a Saturday for the 15th time and for the first time since the 2021 playoffs. Green Bay is 10-5 in Saturday postseason contests, a .667 winning percentage that ranks No. 2 in the NFL behind only the 49ers (14-5, 737).
- RB Aaron Jones posted 108 rushing yards on 18 carries (6.0 avg.) at the 49ers, snapping San Francisco's 50-game streak (including playoffs) of not allowing a 100-yard rusher.
- ► The Packers are 11-12 (.478) in Divisional Playoff games.
- Green Bay ranks in the top 10 in the NFL in a couple Divisional Playoff categories (TruMedia):

<u>Team</u>	<b>Divisional Playoff Games</b>
1. Dallas	28
2. San Francisco	27
3. Pittsburgh	26
4t. Green Bay	23
4t. Minnesota	23
6. New England	22

Team	Divisional Playoff Wins
1. San Francisco	19
2t. New England	16
2t. Pittsburgh	16
4. Dallas	15
5. Las Vegas	13
6. L.A. Rams	12
7. Green Bay	11

# THE DOPE SHEET

# WILD CARD PLAYOFF

- Green Bay registered 48 points at Dallas to tie for the highest single-game point total in franchise playoff history (2010 at Atlanta).
- ▶ Including playoffs, the Packers have scored 34-plus points against Dallas in all five of their games at AT&T Stadium. That is the longest streak by any NFL team vs. Dallas at AT&T, with no team doing it in more than two consecutive games (Atlanta and the N.Y. Giants have had two-game streaks).
- ► The Packers faced former head coach Mike McCarthy in the Wild Card Playoff, marking just the second time in league history a team faced a former head coach that led them to a Super Bowl win (STATS). The other was Mike Holmgren, who won Super Bowl XXXI with the Packers and then faced off against the Packers as the head coach of the Seahawks (Holmgren lost both games with the Seahawks).
- ► The Packers are the only NFL team with four-plus wins (five) and no losses against Dallas at AT&T Stadium (including playoffs).
- ► The Packers have won their last three Wild Card road games (Philadelphia in 2010, Washington in 2015 and Dallas in 2023).
- ► The Packers scored TDs on six of their first seven drives at Dallas, their first time doing so in any game since vs. Chicago on Nov. 9, 2014 (55-14 win).
- Dating back to 2000, the Packers' six TDs on their first seven drives at Dallas were the second most by an NFL team in a playoff game behind only Buffalo's seven vs. New England on Jan. 15, 2022.
- The Packers posted nine explosive plays at Dallas, their most in a playoff game in the Matt LaFleur era and the most since the 2016 NFC Championship at Atlanta (10 plays).
- QB Jordan Love and Houston Texans QB C.J. Stroud tied for the top passer rating (157.2) in a quarterback's first playoff start (min. 15 pass att.) according to the Elias Sports Bureau.
- Overall, Love and Stroud (157.2) tied for the thirdhighest QB rating (min. 20 pass att.) in a playoff game in NFL history behind Josh Allen (157.6 in the 2021 Wild Card playoff vs. New England) and Peyton Manning (158.3 in 2003 Wild Card vs. Denver).
- From Week 11 through the Wild Card win at Dallas, Love completed 212 of 300 passes (70.7 pct.) for 2,422 yards and 21 TDs with one INT for a 116.6 rating. He joined Drew Brees (2018) and Matt Ryan (2016-17) as the only quarterbacks to throw for 2,400-plus yards, 21-plus TDs with one or zero INTs and a completion percentage of 70-plus over a nine-game span.
- ▶ RB Aaron Jones has played against the Cowboys four times, totaling 488 rushing yards on 83 attempts (5.9 avg.) with nine TDs while also hauling in 11 receptions for 115 yards (10.5 avg.). Jones has rushed for 100-plus yards and averaged over 5.5 yards per carry in all four games. Jones and Walter Payton (four, 1979-85) are the only two players with four straight 100-yard rushing games against Dallas (including playoffs).
- ▶ Jones' nine rushing TDs are the most in the NFL against Dallas since 2017 and his 488 rushing yards are No. 2 against the Cowboys over that span, trailing New York Giants RB Saquon Barkley, who has 581 rushing yards on 120 attempts (4.8 avg.) in 10 games.
- ▶ Jones posted three rushing TDs against Dallas to tie the single-game team playoff record for rushing TDs and overall TDs (WR Randall Cobb, 2016, three receiving vs. N.Y. Giants / RB Ryan Grant, 2007 vs. Seattle, three rushing / WR Sterling Sharpe, 1993 at Detroit, three receiving).
- Jones has the most TDs (nine) by a player in his first four games against the Cowboys (including postseason) according to Elias.

- ▶ Jones is the only player in the history of AT&T Stadium (Cowboys players included) to have two games with three-plus TDs from scrimmage (including playoffs).
- ▶ Jones is the **franchise leader** in rushing touchdowns in the postseason:

Packer	Postsea	son Rushing TDs	
1. Aaron Jones, 2019-2023		7	
2. Edgar Bennett, 1993-96		5	
3t. Three players		4	

Jones is tied for No. 2 in franchise history in playoff touchdowns:

Packer P	ostseason TDs
1. Antonio Freeman, 1995-2	003 12
2t. Aaron Jones, 2019-2023	8
2t. Davante Adams, 2014-21	8
4. John Kuhn, 2017-15	7

- ▶ Jones tied Curtis Martin (eight) for the **fifth-most** touchdowns in a player's first six postseason games (Stathead).
- WR Romeo Doubs recorded four receptions of 20-plus yards at Dallas, tied for the second most in a playoff game for the Packers since 2000 (Greg Jennings, five, at Chicago, Jan. 23, 2011).
- ▶ Doubs became only the eighth player in NFL post-season history and the first Packer to have 150-plus receiving yards and a receiving TD on six or fewer catches. He became the first NFL player to accomplish the feat in a playoff game since Broncos WR Demaryius Thomas (4-204-1) vs. Pittsburgh on Jan. 8, 2012.
- ➤ Since the merger (1970), there have been two NFL playoff games where two-plus rookies on a team each had a TD catch, with both making their playoff debut, and both were the Packers against the Cowboys (Elias):

Jan. 14, 2024, Wild Card Playoff

TE Luke Musgrave and WR Dontayvion Wicks Jan. 11, 2015, Divisional Playoff

- WR Davante Adams and TE Richard Rodgers

  The Packers are 11-5 (.688) in the Wild Card Playoffs,
- including 4-2 (.667) on the road.

  ▶ Green Bay ranks in the top 10 in the NFL in a few Wild Card categories (TruMedia):

Team	Wild Card Wins
1. Green Bay	11
2t. Seattle	9
2t. Tennessee	9
4t. Baltimore	8
4t. Philadelphia	8
4t. Dallas	8

Team	Wild Card Games
1. Philadelphia	19
2t. Green Bay	16
2t. Seattle	16

<u>Team</u>	Wild Card Winning Pct.
1t. Carolina	.750 (3-1)
1t. San Francisco	.750 (6-2)
3. Baltimore	.727 (8-3)
4t. Houston	.714 (5-2)
4t. Jacksonville	.714 (5-2)
6. Green Bay	.688 (11-5)

<u>Team</u>	Wild Card Road Winning Pct.
1. Baltimore	.857 (6-1)
2t. L.A. Chargers	.750 (3-1)
2t. Washington	.750 (3-1)
4. Green Bay	.667 (4-2)

# **REGULAR-SEASON NOTES**

The Packers finished the regular season with 117 explosive plays (12-plus-yard runs and 16-plus-yard passes) on the season, their most under LaFleur and their most since 2018 (120).

Green Bay recorded seven-plus explosive plays in each of the final 10 regular-season contests (Weeks 9-18). the Packers' longest single-season streak since 2014

The Packers registered at least six explosive plays in each of the last 11 regular-season games (Weeks 7-18), the second-longest streak in the NFL this season behind only Miami's 13-game streak (Weeks 1-9, 11-14). Dating back to 2000, it was the third-longest single-season streak by Green Bay:

	Consecutive Games With
Season	Six-Plus Explosive Plays (Since 2000)
1. 2011	16
2. 2014	13
3. 2023	12
4. 2016	11

- ► The Packers recorded at least five explosive passing plays (16-plus yards) in 10 straight games (Weeks 7-16), the longest single-season streak by Green Bay dating back to 2000 and the longest current streak in the NFL.
- From Weeks 9-18, the Packers ranked near the top of the league in both explosive plays (12-plus-yard runs and 16-plus-yard passes) and explosive pass plays, according to TruMedia:

Team Explosive	Plays (2023, Week 9-18)
1. San Francisco	95
2. Houston	87
3. Green Bay	81

Team Explosive Pa	ss Plays (2023, Week 9-18)
1. Houston	64
2. San Francisco	58
3. Green Bay	57
4. Dallas	55

- ▶ QB Jordan Love finished No. 7 in the NFL with 85 explosive passes (16-plus yards) in the 2023 regular season. It was the third most by a Green Bay QB since 2000 (Aaron Rodgers, 102 in 2011 and 86 in 2018).
- Green Bay tied for No. 3 in the NFL in 25-plus-yard pass plays in the 2023 regular season (Stats Pass):

Team 25	5-Plus-Yard Pass Plays (2023)
1. San Francisco	46
2. Houston	41
3t. Green Bay	40
3t. Minnesota	40
5. Dallas	39

- In Weeks 15-18 of 2023, Green Bay led the NFL with 16
- The Packers ranked **No. 9** in sacks/pass attempt (8.6 pct.) in 2023.
- The Packers had three players with at least seven sacks each in the 2023 regular season, the team's most since 2007 (three players)
- Green Bay tied for No. 11 in the NFL in QB hits (102) during the 2023 regular season (TruMedia).
- The Packers allowed 20 or fewer points nine times during the regular season, tied for No. 10 in the league.
- Green Bay's defense allowed 34 points after giveaways (18) in the regular season, **No. 3** in **the NFL** (Stats Pass). The Packers finished **No. 3** in **the NFL** in average points allowed after a turnover (1.89) in 2023 (Stats Pass).
- The Green Bay defense finished No. 9 in red-zone percentage (50.88) in the 2023 regular season and ranked No. 4 in opponent red-zone third-down percentage
- (25.0, 9-36), according to Stats Pass. The Packers' defense tied for No. 7 in the NFL in fumble recoveries this season (10).
- Dating back to the 2022 season, the Packers have not allowed a touchdown on an opening drive in 20 of their last 22 games.
- Green Bay finished the 2023 regular season ranked No. 3 in sacks allowed (30) and No. 4 in sacks allowed/pass attempt (5.16). It is the second time in the last four 5

- seasons that the Packers finished in the top three in the league in sacks allowed (tied for No. 2 in 2020 with 21)
- The Packers were one of only two teams in the NFL (San Francisco) to rank in the top six in the league this season in sacks allowed (No. 3, 30), giveaways (t-No. 6, 18) and third-down percentage (No. 5, 47.1). Green Bay finished the season with a TD percentage
- of 95.0 (19-20) in goal-to-go situations. That is the top single-season mark by any NFL team dating back to
- Green Bay ranked in the top 10 in the following categories this season:

20-Plus Yard Runs: 13 - t-No. 7 Pct. of Runs Gaining 4-Plus Yards: 46.5 - No. 8 Takeaways Via Fumble - 11 - t-No. 8 Yards Per Play: 5.58 - No. 8 Fumbles Lost: 7 - t-No. 9

Rushing Yards Per Play: 4.32 - No. 9
Passing Yards Per Play: 6.83 - No. 10

The Packers did not punt in Week 18 and committed only one penalty. It marked just the second time in

team history (since 1950) that Green Bay did not punt in a game and committed one penalty/zero penalties (vs. Tennessee, Dec. 27, 2020). The Packers were only the seventh team to accomplish the feat in a game since the 1970 merger. The Packers finished the 2023 regular season tied for

No. 1 in the NFL in opponent drives started inside the

20-yard line after kickoffs (12), according to Stats Pass. Green Bay ranked **No. 3 in the NFL** in percentage of kickoff returns that went 20-plus yards (83.9, 26-31). The Packers led the league this season in kickoff

returns of 20-plus yards (26)

CB Keisean Nixon led the NFL in a few kickoff-return categories in 2023:

Player Kicke	Kickoff Returns (2023)	
1. Keisean Nixon, GB	30	
<ol><li>Xavier Gipson, NYJ</li></ol>	22	

<u>Player</u>	Kickoff Re	turn Yards (2023)
1. Keisean Nixon,	GB	782
2. Xavier Gipson,	NYJ	511
2. Xavier Gipson,	NYJ	511

Diaman	Kickoff Return Avg.
Player  1. Keisean Nixon, GB	(Min. 16 att.) 26.1
2. DeeJay Dallas, SEA	

- Nixon (2022-23) joined Al Carmichael (1956-57) as the only players in team history to lead the NFL in kickoff return yards in back-to-back seasons (min. 20 att.).
- Nixon was just the second player in team history to post 750-plus yards on kickoff returns in back-to-back seasons (2022-23), joining Randall Cobb (2011-12). Nixon leads the NFL with eight games with 100-plus
- kickoff return yards since 2022.
- Week 10 of 2023 was Nixon's eighth game with 100plus kickoff return yards on five or fewer returns since the start of the 2022 season, the most over a two-season span by an NFL player since Cordarrelle Patterson had nine in 2013-14
- Nixon has six kickoff returns of 50-plus yards and 19 of 30-plus yards since 2022, No. 1 in the NFL in both categories over that span.
- The Packers scored 115 points in the third quarter of games in the regular season, No. 1 in the NFL
- Love finished the 2023 regular season ranked **No. 1 in** the NFL in third-quarter passer rating (128.9)
- The Packers finished the regular season in the top 10 of the league in a few second-half statistics:

TDs Scored on Opening Drive: 7 - t-No. 1 Points Scored on Opening Drive: 56 - No. 1 Yards per Game: 187.3 - No. 4 Third-Down Conversions: 45.7 - No. 4 Points per Game: 12.59 - No. 6 Sacks Allowed Per Pass Att.: 5.2 - No. 5

Points-Per-Game Diff: plus-1.94 - No. 6

Love led the NFL or ranked near the top in a few second-half categories in the 2023 regular season:

Passing TDs: 19 - No. 1
TDs: 21 - t-No. 1
Passing Yards: 2,396 - No. 1
Completions: 195 - No. 2 Passer Rating: 98.2 - No. 10

# **MORE REGULAR-SEASON NOTES**

- ▶ QB Jordan Love became just the third NFL quarterback to post 4,000-plus passing yards (4,159) and 32-plus passing TDs (32) in his first season with multiple starts (2023), joining Kurt Warner (1999) and Patrick Mahomes (2018).
- Love became the first quarterback to help lead the Packers to the postseason in his first full year as a starter since at least 1950, when the league began recording starts for every player (Elias Sports Bureau).
- Love's 32 passing TDs were the fourth most by a QB in is first season with multiple starts, trailing Mahomes (50 in 2018), Warner (41 in 1999) and Daunte Culpepper (33 in 2000).
- Love finished the regular season No. 2 in the NFL in passing TDs:

Quarterback	Passing TDs (2023)
1. Dak Prescott, DA	L 36
2. Jordan Love, GB	32
3. Brock Purdy, SF	31
4. Jared Goff, DET	30
5t. Josh Allen, BUF	29
5t. Tua Tagovailoa,	MIA 29

▶ Love became the second Packer QB to record 30-plus passing TDs (32) and four-plus rushing TDs (four) in a season:

> Aaron Rodgers, 2009 (30/5) Aaron Rodgers, 2016 (40/4)

Love posted nine games in the regular season with multiple TD passes and zero INTs. No. 1 in the NFL:

Games With Multiple Player Passing TDs/Zero INTs (2023)		
1. Jordan Love,	GB 9	
2. Brock Purdy,	SF 8	
3t. Jared Goff, D	DET 7	
3t. Dak Prescott	, DAL 7	

- Love tied Brock Purdy for the most games with multiple TD passes/zero interceptions (nine) in a player's first 18 NFL starts.
- Love posted five games this season with three-plus TD passes and zero INTs, tied for No. 2 in the NFL among QBs within their first 18 career starts (Mahomes, six).
- Love was tied for No. 1 in the league in games with three-plus passing TDs and zero interceptions in the 2023 regular season:

	Games With Three-Plus		
Player	<b>Passing</b>	TDs/Zero INTs (2023)	
1t. Jordan Love,	GB	5	
1t. Brock Purdy,	SF	5	
3. Dak Prescott,	DAL	3	

Love finished the 2023 regular season in the top 10 of the NFL in:

> Games With Three-Plus Passing TDs: 5 - t-No. 2 Red-Zone Passing TDs: 24 - t-No. 2 Third-Down Passing TDs: 14 - No. 2 25-Plus-Yard Completions: 39 - No. 3 TD Percentage: 5.5 - No. 5 Third-Down Completions: 97 - No. 5 Average Pass Length: 8.46 - No. 6

Third-Down Passing Yards: 1,093 - No. 6 Passing Yards: 4,159 - No. 7

TD/INT Ratio: 2.91 - No. 7 Completions: 372 - No. 8

- Love was one of four NFL quarterbacks this season (Dak Prescott, Purdy, Baker Mayfield) to rank in the top 10 in the NFL in passing TDs, passing yards and TD/INT
- Love finished No. 3 in the NFL in completions of 30-plus yards this season (27).
- The 27 completions of 30-plus yards by Love were the most by a Packer QB since Rodgers recorded 27 in 2020.

Love was tied for No. 2 among quarterbacks in rushes of 20-plus yards during the 2023 season (TruMedia):

Quarterback Rushes Of 20	-Plus Yards (2023)
1. Joshua Dobbs, ARI/MIN	6
2t. Jordan Love, GB	4
2t. Lamar Jackson, BAL	4
2t. Justin Fields, CHI	4

- ► Among quarterbacks with 40-plus rushing attempts in 2023, Love ranked No. 9 in average yards per rush (4.9), according to TruMedia.
- Love finished the regular season ranked No. 4 among quarterbacks in TDs scored this season:

Quarterback	Touchdowns (2023)
	TOUCHUOWIIS (2023)
<ol> <li>Josh Allen, BUF</li> </ol>	44
2t. Jalen Hurts, PH	I 38
2t. Dak Prescott, D	AL 38
4. Jordan Love, GB	36
5t. Three Players	29

- Love finished the 2023 regular season with a passer rating of 96.0, No. 11 in the NFL.
- Love posted a career-high completion percentage of 84.4 in Week 18 as he connected on 27 of 32 passes for 316 yards and two TDs with no INTs (128.6 rating). Love became the first QB in team history to throw for 300-plus yards and multiple TDs with no INTs while posting 25-plus completions and a completion percentage of 84-plus.
- Love's 84.4 completion percentage in Week 18 was the second-best mark in team history among QBs with 30-plus attempts in a game behind only Lynn Dickey at Houston on Sept. 4, 1983 (27 of 31, 87.1).
- ▶ Love joined Tom Brady (30 of 35, Oct. 26, 2014) as the only QBs in NFL history to have 30-plus passing attempts and a completion percentage of 84-plus against the Bears.
- In two games against Chicago in 2023, Love completed 14 of 17 passes for 182 yards, three TDs, no INTs for a 150.9 passer rating, becoming the only NFL quarterback since 2000 to have 15-plus passing attempts with a rating of 150-plus on third down in a season against the Bears.
- ▶ Over the final eight games (Week 11-18) of the 2023 regular season, Love completed 196 of 279 passes (70.3 pct.) for 2,150 yards and 18 TDs with one INT for a 112.7 rating. He posted a 100-plus rating and multiple TD passes/zero INTs in seven of those eight contests. Love joined Rodgers (Nov. 14, 2021-Jan. 9, 2022) as the only Green Bay QBs to post 2,150-plus passing yards, 18-plus pass-ing TDs, one/zero interceptions and a completion percentage of 70-plus over an eight-game span in a single season.
- Over the final 10 games of the regular season (Weeks 9-18), Love completed 59 of 95 passes (62.1 pct.) on third down for 716 yards, 12 TDs and zero INTs for a 124.8 passer rating. Love led the league in passer rating, passing TDs, third down passing-TD percentage (12.6) and third-down passing first downs (50) over that span.
- Love recorded three games this season (Weeks 9, 15 and 18) with a completion percentage of at least 74 percent and 200 passing yards and zero interceptions. According to STATS, the only other Packers with multiple such games in a season are Rodgers (eight times), Brett Favre (three times) and Bart Starr (two games in 1961). Rodgers is the only one with more than two such games in a season.
- The Packers had seven players with 25-plus receptions during the 2023 regular season, tied for the second most in a season by the Packers behind only 2005 (eight players).

# THE DOPE SHEET (YA)

# **MORE REGULAR-SEASON NOTES**

- WRs Romeo Doubs and Jayden Reed finished the 2023 regular season tied for No. 8 in the NFL in receiving TDs with eight.
- Doubs and Reed were one of four teammate tandems in the league to both have eight-plus receiving TDs this season
- ▶ Doubs posted a TD reception in seven games during the regular season, tied for No. 7 in the NFL.
- ▶ Doubs finished the regular season ranked No. 4 in the NFL in red-zone TD receptions (seven).
- Green Bay had three players with at least five receiving TDs this season – WRs Doubs (eight), Reed (eight) and Christian Watson (five) – each starting the season at 24 or younger. The only team to have more such players in NFL listory is the 2020 Steelers (four), according to STATS.
- ▶ Reed became the first rookie in NFL history with:

60-plus receptions 750-plus receiving yards Eight-plus receiving TDs 100-plus rushing yards Two-plus rushing TDs

- ▶ Reed posted a career-high 112 receiving yards on four catches (28.0 avg.) in Week 18, including a career-long 59-yard reception. He finished No. 1 on the team this season in receptions (64) and receiving yards (793) and tied for the team lead in receiving TDs (eight). Reed was the first Green Bay rookie to lead the team in receptions and receiving yards since WR Sterling Sharpe in 1988.
- Reed (64), WR Dontayvion Wicks (39), TE Luke Musgrave (34) and TE Tucker Kraft marked the first time in team history that four rookies each registered 30-plus receptions in a season. Dating back to the 1970 AFL-NFL merger, the Packers are the only team to accomplish that feat.
- According to the Elias Sports Bureau, the Packers had six rookies with at least one TD reception this season, the most in franchise history and the most by an NFL team in the Super Bowl era (excluding the 1987 strike season)
- ▶ With 64 receptions, Reed passed Sharpe (55 in 1988) for the most catches by a rookie in franchise history.
- Reed is one of only two rookies in team history to post
   S0-plus receptions, 500-plus receiving yards and six-plus receiving TDs in a season (Billy Howton in 1952).
- Reed was one of only three players in the league this season (Cowboys WR CeeDee Lamb and Raiders WR Jakobi Meyers) to post eight-plus receiving TDs and multiple rushing TDs and was just the third rookie in NFL history to hit those marks in a season (Ray Ramsey, 1947; Chase Claypool, 2020).
- ▶ Reed finished tied for No. 5 in the NFL with 10 receptions of 30-plus yards this season (Miami WR Tyreek Hill led the league with 14). Dating back to 2000, Reed recorded the most 30-plus-yard receptions by a Green Bay rookie and tied for the fifth most by an NFL rookie (Ja'Marr Chase is No. 1 with 13 in 2021).
- Among rookies, Reed finished in the top 10 in scrimmage TDs (10, t-No. 3), receiving TDs (eight, No. 3), receiving yards (793, No. 6) and receptions (64, No. 8) this season.
- Reed's 10 TDs were the third most by a rookie in team history (Eddie Lacy, 11 in 2013 and Billy Howton, 13 in 1952).
- Reed was the first Packer since Walter Stanley in 1987 to record a reception of 40-plus yards, a run of 20-plus yards and a punt return of 35-plus yards in the same season (Elias Sports Bureau).
- Wicks finished No. 2 among NFL rookies (min. two rec./team game) with an average of 14.9 yards per reception this season (Houston WR Tank Dell, 15.1).
- Wicks ranked No. 2 among rookies in first downs per reception (74.4), min. two rec./team game.
   Wicks posted four explosive catches (16-plus yards) in

- Week 15, the most by a Packer in a game in the regular season and he was the only Green Bay rookie since 2000 to record four explosive receptions in a game.
- Wicks had 18 explosive receptions in the regular season, No. 4 among NFL rookies in 2023 and the most by a Packers rookie since 2000. Reed finished tied for No. 6 among rookies with with 17.
- ▶ Among players with two-plus receptions per team game in the 2023 regular season, Wicks ranked No. 1 among rookies and in the top five of the NFL as far as percentage of catches being explosive ones:

Player	Explosive	e-Reception Pct. (202	3)
1. D.J. Chark, C.	AR	51.4 (18-35)	
2. Josh Reynold	ls, DET	50.0 (20-40)	
3. Brandon Aiyı	uk, SF	49.3 (37-75)	
4. Dontayvion Wicks, GB		46.2 (18-39)	
5. Gabe Davis,	BUF	44.4 (20-45)	
5. Gabe Davis,	виг	44.4 (20-45)	

- Dating back to 2000, Wicks (46.2) passed WR Bill Schroeder (45.3 percent in 2001, 24 of 53) for the top single-season mark for explosive-reception percentage posted by any Packer (min. 30 rec.).
- Musgrave tied Bubba Franks (34 in 2000) for the most receptions by a rookie tight end in team history.
- ▶ Kraft registered four consecutive games (Weeks 14-17, 2023) with four-plus receptions and 45-plus receiving yards, tying for the third-longest streak by a rookie tight end dating back to 1970. Keith Jackson (1988) and Dalton Kincaid (2023) both had five-game streaks.
- ► Kraft and Musgrave were only the second rookie TE combo since the 1970 merger to both have 30-plus catches, 350-plus receiving yards and at least one receiving TD (2010, Patriots TEs Rob Gronkowski and Aaron Hernandez).
- ► Kraft became the first rookie TE to post multiple TD catches in a season (two) for the Packers since Richard Rodgers (two) in 2014.
- Musgrave and Kraft both finished the regular season in the top five in the league among rookie tight ends in: Receptions:

Musgrave: 34 - No. 3 Kraft: 31 - No. 4 Receiving Yards: Kraft: 355 - No. 3 Musgrave: 352 - No. 4 Yards Per Reception (min. 15 rec.): Kraft: 11.5 - No. 2 Musgrave: 10.4 - No. 4

► The Packers set or were close to a few franchise and league rookie records this season:

	Most Rookies To Play In A Game
Season	In Team History (Since 1970)
1t. 2005	19
1t. 2006	19
3. 2023	18

Most Games Played By Rookies		
<u>Season</u>	In Team History (Since 1932)	
1. 2023	206	
2. 2005	192	
3. 2006	174	

Team Receptions B	y Rookies (Since 1970)
1. Green Bay, 2023	191
2. New Orleans, 2006	163
3. Indinapolis, 2012	151
o	

Team Rec. Yards By	Rookies (Since 1970)
1. Green Bay, 2023	2,250
2. Indinapolis, 2012	2,005
3. New Orleans, 2006	1,815

# THE DOPE SHEET

# **MORE REGULAR-SEASON NOTES**

- ► The Packers posted 902 total yards and 52 first downs in the final two games of the season (Weeks 17-18), the first time they registered 900-plus yards and 50-plus first downs over a two-game span in a single season since Weeks 1-2 in 2020.
- ► Green Bay's 77 first downs over the final three games were the most in the league in Weeks 16-18 and the most by the Packers over a three-game span since Weeks 1-3 in 2020 (81 first downs).
- Week 18 was the first time the Packers had a 300-yard passer (Love, 316), a 100-yard rusher (RB Aaron Jones, 111) and a 100-yard receiver (Reed, 112) in a game since Oct. 10, 2021 (at Cincinnati).
- ▶ In Weeks 16-18, the Packers converted 24 of 38 third downs, a 63.2 percentage that was the top mark by Green Bay over a three-game span in a single season (min. 30 att.) since the 1970 merger.
- ▶ In team history, the Packers have had four games where rookies accounted for 200-plus receiving yards in a game, with all four coming this season (224 vs. Chicago in Week 18, 235 vs. Tampa Bay in Week 15, 213 vs. L.A. Chargers in Week 11 and 205 at Pittsburgh in Week 10). Green Bay is the first NFL team to have four 200-yard receiving games from a group of rookies since the merger (1970).
- ▶ The Packers' 19 combined catches for a combined 235 yards in Week 15 against Tampa Bay were the most in both categories by a group of rookies in team history (Elias Sports Bureau).
- ▶ The Packers posted season highs for first downs (28), total yards (470) and time of possession (37:32) at Minnesota in Week 17. The yardage total was Green Bay's best since Week 17 vs. Minnesota in 2021 (481 yards) and the first-down total was its top mark since Week 17 vs. Minnesota in 2021 (29 first downs).
- ► The Packers posted 30-plus points, 365-plus yards, 25-plus first downs and one sack/zero sacks allowed in both Week 16 and 17. It was only the second time since the NFL merger (1970) that Green Bay had hit those marks in back-to-back games in a single season (Weeks 1-2, 2020).
- Jones is the only player in NFL history to hit each of these marks in his first seven seasons in the league:

5,000-plus rushing yards (5,940) 45-plus rushing TDs (45)

5-plus yards per rushing attempt (5.04)

250-plus receptions (272)

2,000-plus receiving yards (2,076) 15-plus receiving TDs (18)

- ▶ Jones joined Ahman Green (2000-04) as the only running backs in team history to have 30-plus catches and at least one receiving TD in five consecutive seasons. Jones joined Alvin Kamara and Austin Ekeler as the only running backs in the league to do so in each of the last five seasons.
- ▶ Jones became the first Packer since Green in 2006 to register three consecutive 100-yard rushing games (Weeks 16-18). Over his last three games, Jones rushed for 358 yards on 63 carries (5.7 avg.). He is the first Packer to rush for 355-plus yards with an average of 5.6-plus yards per carry over a three-game span in a single season since Green in 2003 (Sept. 29-Oct. 12).
- Jones posted two straight games with 120-plus yards rushing and 6.0-plus yards per carrry (Dec. 24-31, 2023), joining Green (Nov. 2-10, 2003) as the only Packers with 120-plus rushing yards and an average of 6-plus yards per carry in back-to-back games in a season (since the 1970 merger).
- ▶ Jones has 15 career 100-yard rushing games in which he averaged 6.0-plus yards per carry, passing Jim Taylor and Green (14 each) for the most games with 100-plus rushing yards and an average of 6.0-plus yards per attempt in team history.

▶ Jones ranks in the top five in the NFL in games with 100-plus rushing yards and 6-plus yards per carry since 2017:

#### 

► From Week 16-18, Jones ranked near the top of the league in several rushing categories:

Rushing Yards (Weeks 16-18)	

Player	Yards Per	Carry (Week	s 16-18)
1. De'Von Achar	ne, MIA	6.03	
2. Aaron Jones,	GB	5.68	
<ol><li>Khalil Herbert</li></ol>	t, CHI	5.66	

Player Rushing First	t Downs (Weeks 16-18)
1. Aaron Jones, GB	22
2. James Conner, ARI	20
3. Three Players	18

Player	Explosive F	Runs (We	eks 16-18)
1. Aaron Jo	nes, GB	8	
2t. James (	Conner, ARI	7	
2t. Joe Mix	on, CIN	7	

- ► The Packers finished 4-2 against the NFC North this season, a .667 winning percentage that tied for the best in the division (Detroit) and tied for No. 5 in the NFL. Green Bay finished 3-0 on the road against the divison for the third time in the last five years, it is tied with San Francisco for the second most 3-0 seasons in road division games since 2019 behind Kansas City (four).
- ► The Packers are 22-8 against the NFC North since 2019, a .733 divisional winning percentage that is tied for No. 2 in the NFL over that span (Kansas City, 25-5, .833).
- With 41.5 sacks as a Packer, LB Preston Smith is tied with Ezra Johnson (41.5) for No. 6 on Green Bay's alltime list. DE Aaron Kampman holds the No. 5 spot with 54.0 sacks.
- ➤ Smith was one of 11 NFL players to post eight-plus sacks (8.0) each of the last three seasons (2021-23) according to Stathead.
- ► Smith posted eight-plus sacks for the sixth season since 2015, tied for the fifth most in the NFL over that span.
- ► With 34.0 career sacks, DL Kenny Clark moved up to No. 9 on Green Bay's all-time list (since 1982), trailing LB Tony Bennett (36.0) for the No. 8 spot on the list.
- ► For the first time since 2007, the Packers had three players register seven-plus sacks (Clark, LBs **Rashan Gary** and Smith). It tied for the second-most players in a season in team history (since 1982).
- ► LB Lukas Van Ness and DL Karl Brooks each recorded four sacks, marking just the second time (since 1982) that Green Bay had a pair of rookies both register fourplus sacks (LBs Clay Matthews and Brad Jones in 2009).

# THE DOPE SHEET (YA)

# **MORE REGULAR-SEASON NOTES**

WRs Christian Watson and Romeo Doubs have registered the fifth- and sixth-most TD receptions by a Packer in their first two NFL seasons:

	TD Reception	ons By A Packer/
<u>Player</u>	First Two	NFL SeasonS
1. Billy Howton, 195	52-53	17
2. Greg Jennings, 20	006-07	15
3. Don Hutson, 193	5-36	14
4. Sterling Sharpe, 1	1988-89	13
5. Christian Watsor	1, 2022-23	12
6. Romeo Doubs, 2	022-23	11

Doubs (2022-23) became just the third Packers player with 100-plus receptions, 1,000-plus receiving yards and 10-plus receiving TDs in their first two NFL seasons:

> James Lofton, 1978-79 Sterling Sharpe, 1988-89

QB Jordan Love posted both a passing TD and a rushing TD in both Weeks 3-4, becoming only the third Packer quarterback since the 1970 AFL-NFL merger to accomplish that feat in back-to-back games (Rodgers, four times; Lynn Dickey, twice).

▶ Love joined QB Brett Favre (1996) as the only Packers to register three-plus passing TDs and zero interceptions in both of the first two games of a season.

Love is the only QB in team history to throw at least one TD pass in each of his first five career starts (per STATS, since QB starts were tracked in 1950).

- ▶ Love, in his third career start, recorded three touch-down passes with no interceptions for a 113.5 rating in Week 2. Love, who posted three TD passes and no interceptions in his second career start in Week 1, was the **fourth player ever** with at least three TD passes and no interceptions in two of his first three career starts, joining Case Keenum (2013), Patrick Mahomes (2017-18) and Kurt Warner (1999).
- ▶ in Week 5, Love connected with Watson on a 77-yard pass and also recorded a 26-yard run. Dating back to 1978, Love is the only Green Bay QB to post a pass of 75-plus yards and a run of 25-plus yards in the same game (Elias).
- WR Dontayvion Wicks completed a 14-yard pass to RB Aaron Jones in Week 7, becoming the first non-quarterback to complete a pass for the Packers as a rookie since RB Willard Harrell on Nov. 30, 1975, according to the Elias Sports Bureau.
- ▶ Wicks led the team in Week 11 with a career-high 91 receiving yards on three receptions (30.3 avg.), with all three of his catches going for 25-plus yards. Over the last 45 seasons, he is the only Packers rookie with three receptions of 25-plus yards in a game (Elias Sports Bureau).
- ➤ CB Carrington Valentine led the team and ranked No. 7 among NFL rookies with nine passes defensed during the 2023 regular season (TruMedia). Dating back to 2000, he was the sixth Packer rookie to post nine-plus passes defensed and first since CB Eric Stokes (14) in 2021.
- ▶ In Week 11, Valentine matched his career high with a team-leading three passes defensed (also Week 9 vs. L.A. Rams). He was the first Green Bay rookie to register two games with three-plus passes defensed since CB Casey Hayward (2012).
- ▶ K Anders Carlson became the first NFL rookie to make at least one field goal in all 17 regular-season games, topping the previous mark of 15. He also passed Ryan Longwell (15 in 2004) and Mason Crosby (15 in 2013, 2018, 2021) for the most games with a field goal in a single season in team history, according to STATS.
- Carlson also tied Crosby (17 in 2013-14) for the franchise record for most consecutive games with a field goal.
- ► Green Bay won after trailing, 17-0, at the end of the third quarter in Week 3, marking only the second time in the history of the franchise (per the Elias Sports

- Bureau) that the Packers won a game after trailing by 17-plus points entering the fourth quarter. The Packers beat the Chicago Bears, 24-23, on Sept. 9, 2018, after trailing, 20-3, after three quarters.
- ▶ Per Elias, it marked the first time a team won a game after being down by 17-plus points and not scoring in the first three quarters since the Carolina Panthers beat the Philadelphia Eagles, 21-17, on Oct. 21, 2018, after trailing, 17-0, through three quarters.
- The Packers had two 80-yard TD drives in the fourth quarter of Week 3 (seven plays for 80 yards, nine plays for 80 yards), the first time they had two TD drives of 80-plus yards in a fourth quarter since Dec. 23, 2018, at the N.Y. Jets.
- ► The Packers featured three running backs with 40-plus rushing yards in Week 9 (Aaron Jones, 73; Emanuel Wilson, 43; Al Dillon, 40). It marked the first time Green Bay had three RBs each register 40-plus rushing yards in a game since Dec. 11, 1994, vs. Chicago (Edgar Bennett, Reggie Cobb, LeShon Johnson).
- ▶ Green Bay held the Rams to 68 yards rushing on 26 carries (2.8 avg.) with a long of 8 yards in a Week 9 victory. The week before the Packers held the Vikings to 62 rushing yards on 31 carries (2.0 avg.), marking only the fourth time since the 1970 merger that the Packers allowed 2 or fewer yards per carry in a game with 30-plus opponent rushing attempts:

Oct. 29, 2023 vs. Minnesota (31-62) Nov. 6, 2017 vs. Detroit (33-64) Nov. 5, 1978 at Philadelphia (30-51) Oct. 22, 1978 at Minnesota (32-60)

- ► The last time the Packers held their opponent to less than 70 rushing yards on 25 or more attempts in backto-back games was 1945 (three straight, Nov. 18-Dec. 2).
- The Packers lost two fumbles in Week 9, their first ones of the season, snapping a streak of seven straight games without a lost fumble. That tied for the team's longest streak in the last 70 years (seven-game streaks in 1967 and 2019-20).
- In Week 10, for the first time in franchise history, Green Bay had three rookies (WR Jayden Reed, five for 84 / TE Luke Musgrave, two for 64 / Wicks, three for 51) each post 50-plus receiving yards, per the Elias Sports Bureau.
- ➤ According to the Elias Sports Bureau, the 2023 Packers (Weeks 10-11) and the 2017 Jaguars (Weeks 15-16) are the only **two times** in the Super Bowl era that a team has had rookies account for 200-plus receiving yards in back-to-back games.
- ► The 27 points scored by the Packers in Week 13 were the most allowed by the Chiefs in a game during the 2023 regular and postseason. Its napped Kansas City's streak of not allowing more than 24 points in a game in 15 straight contests dating back to last season, its longest streak since a 19-game streak in 1997-98.
- Green Bay has won 11 consecutive games at Lambeau Field against AFC West teams dating back to 2003. That is the longest home winning streak by an NFL team against AFC West clubs since 2002, besting the Chiefs' nine-game streak from 2015-18 and the Patriots' ninegame streak from 2007-14.
- ► The Packers are 9-2 (.818) at Lambeau Field against AFC teams under Head Coach Matt LaFleur.
- ▶ In two games against Kansas City QB Patrick Mahomes (2021 and 2023), the Packers have limited him to a 76.8 passer rating, his lowest vs. any team in the NFL that he has started against multiple times. Green Bay is the only NFL team to limit him to a QB rating of less than 80 in back-to-back games.
- ► The Packers posted 375-plus yards in five consecutive games (Weeks 9-13), their longest single-season streak since a five-game streak in 2013 (Weeks 1-3, 5-6).
- Green Bay posted 375-plus total yards and no turnovers in three consecutive games (Weeks 11-13) for the second time in franchise history (2021, Weeks 11-13).

# **MORE REGULAR-SEASON NOTES**

- ► On Thanksgiving at Detroit, QB Jordan Love became the first Green Bay quarterback with a pass of 50-plus yards (53) and a run of 35-plus yards (37) in a game since Brett Favre vs. Tennessee on Dec. 20, 1998.
- Love posted a career-high 322 passing yards in Week 11, the most passing yards by a Green Bay QB since Aaron Rodgers registered 341 yards vs. Chicago on Dec. 12, 2021.
- Love's 879 passing vards from Week 10-12 were the fourth most in the NFL over that span.
- Love had five pass plays of at least 25 yards at Pittsburgh in Week 10, matching the most by any Packers quarterback in a road game in the last 20 seasons
- The Packers did not allow more than 24 points in a game in nine straight contests (Week 5, Weeks 7-14), their longest single-season streak since a nine-game streak in 2010.
- ► From Week 11-15, Love completed 128 of 186 passes for 1,359 yards, 11 TDs and one INT for a 107.3 passer rating. Since the 1970 AFL-NFL merger, Love is one of only two Green Bay quarterbacks to complete 125plus passes for 1,350-plus passing yards with 11-plus passing TDs and one/zero INTs over a five-game span during a single season. Aaron Rodgers (four times in 2021) is the only other Packers QB to accomplish that feat since 1970.
- Green Bay registered a goal-to-go touchdown efficiency of 95.0 percent, the best single season mark in league history (TruMedia).
- The Packers played in eight games decided by four points or less during the 2023 regular season (3-5). According to STATS, it was the most such games in a single season by the Packers since they played in eight in 2010 (2-6 in those games).

# HONORS

- ► CB Keisean Nixon was named first-team All-Pro by The Associated Press at kick returner. He became the fourth kick returner to receive AP honors in back-toback years, joining Cordarrelle Patterson (2019-20). Devin Hester (2006-07) and Mel Gray (1990-91).
- Nixon was also named to the All-NFL team as a kick returner by the Pro Football Writers of America and to the NFLPA Players' All-Pro team as a kick returner.
- DL Kenny Clark was named to the Pro Bowl Games, replacing San Francisco 49ers DL Javon Hargrave, who was unable to participate due to the Super Bowl.
- It was Clark's third trip to the Pro Bowl after being an original selection in 2021 and an injury replacement in 2019. He was also named an alternate in 2018.
- Clark joins Henry Jordan (1960-61, 1963, 1966) as the only Packers defensive tackles to make three-plus Pro Bowls.
- ▶ QB Jordan Love earned NFC Offensive Player of the Week honors for the final two weeks of the regular season after leading the Packers to wins over the Vikings and Bears. It was the first player of the week honors of his career.
- Love was the second Packers player to win any of the league's weekly awards (offense, defense, special teams) in back-to-back weeks since their inception in 1984, joining WR Don Beebe, who in 1996 won the special teams award in Week 6 and the offensive award in Week 7.
- Love became the fourth Packer QB to earn the honor at least two times (Don Maikowski, twice / Brett Favre. 12 times / Aaron Rodgers, 19 times)
- Love was one of two players this season to win any of the league's weekly awards in consecutive weeks, joining Browns P Dustin Hopkins (AFC special teams, Weeks 6-7).
- ► The last quarterbacks to win either conference's offensive award in back-to-back weeks were Philadelphia's Jalen Hurts (Weeks 12-13, 2022) and Buffalo's Josh Allen (Weeks 5-6, 2022).
- Love is the first Utah State quarterback to win OPOW twice. Love was also voted FedEx Air NFL Player of the Week for Week 18

# REPLAY CHALLENGES - REGULAR SEASON

Packers		
Season	Challenge Used	Challenge Overturned
2023	7	2
2022	6	4
2021	7	3
2020	3	2
2019	8	4
2018	3	1
2017	3	2
2016	5	3
2015	5	4
2014	3	0
2013	5	2
2012	8	5
2011	9	5
2010	6	3
2009	14	5
2008	7	4
2007	11	5
2006	4	2
2005	7	1

Oppon	ent
Season	Cha

Opponent			
Season	Challenge Used	Challenge Overturned	
2023	6	3	
2022	4	3	
2021	5	3 5	
2020	7	5	
2019	9	3	
2018	4	4	
2017	8	6	
2016	4	2	
2015	4	1	
2014	5	3	
2013	5	4	
2012	4	2	
2011	7	3	
2010	11	3	
2009	8	2	
2008	8	1	
2007	5	0	
2006	11	4	
2005	6	0	

# REPLAY CHALLENGES - POSTSEASON

Packers		
<u>Season</u>	Challenge Used	Challenge Overturned
2023	2	1
2021	0	0
2020	1	1
2019	2	1
2016	0	0
2015	2	0
2014	1	1
2013	0	0
2012	1	1
2011	1	1
2010	2	1
2009	0	0
2007	2	1

# Opponent

<u>Season</u>	Challenge Used	Challenge Overturned
2023	Ō	0
2021	0	0
2020	0	0
2019	0	0
2016	1	1
2015	1	1
2014	0	0
2013	0	0
2012	0	0
2011	1	0
2010	1	1
2009	0	0
2007	0	0

# THE DOPE SHEET (

#### CAMPBELL NOMINATED FOR WPMOY

- ► Green Bay nominated LB **De'Vondre Campbell** for the NFL's Walter Payton Man of the Year Award. The award is the league's most prestigious honor and acknowledges NFL players that excel on the field and demonstrate a passion for creating a lasting positive impact beyond the game in their communities.
- ▶ Founded in 2019, the De'Vondre Campbell Family Youth Foundation's mission is to empower at-risk youth and families in need through resource distribution, scholarship, educational advancement and mentorship-based programming. It organizes community-centered events that directly provide relief, impact and create change for those in need.
- Campbell and his foundation have taken their efforts to new heights in recent years. In addition to his annual football camp in his home community in Florida. he has demonstrated his passion for education with programs that focus on helping students and teachers gain access to resources and much needed school supplies. He provided \$10,000 in teacher supply kits, paper, writing utensils and classroom supplies to a local elementary school in Green Bay, along with 200 backpacks and supply kits for families in need. The foundation has also worked to address food insecurity by teaming up with local grocery stores to distribute hundreds of turkeys over the years to those in need for Thanksgiving. Campbell and his wife, Nicole, also have helped lead several distribution and volunteer sessions at Paul's Pantry, a local Green Bay food pantry. This fall, the pair also volunteered at Feeding America. Eastern Wisconsin, packing holiday food boxes with volunteers
- Additionally, Campbell's annual Adopt a Family Program seeks out families in need to aid around the holidays. Last year, the program donated a sum of \$50,000 in gifts, fulfilling every item on the Christmas wish lists of 25 families in need in both the Green Bay and Minnesota areas. He also went door-to-door delivering many of the gifts, from new appliances to toys to a new car. After being connected to one of the families through the Adopt a Family program, Campbell's foundation also helped provide and gift a wedding to one of the families, providing over \$30,000 in donations and in-kind support. This year, Adopt a Family is aiming to reach 35 families in need during the holidays.
- All 32 nominees will be recognized for their achievements during the week leading up to Super Bowl LVIII. The 2023 Walter Payton NFL Man of the Year winner will be announced during NFL Honors on CBS on Thursday, Feb. 8.
- ▶ This year, fans are once again encouraged to participate in the annual Charity Challenge, a social media and online contest that allows fans to show support for their favorite Walter Payton NFL Man of the Year nominee. Fans can vote on X (formerly Twitter) by posting #WPMOYChallenge along with the last name/X handle of their chosen nominee or by voting directly on NFL.com/ManOfTheYear.

# JONES A FINALIST FOR SALUTE TO SERVICE AWARD

- ► The Packers nominated RB **Aaron Jones** for the annual Salute to Service Award presented by USAA and he was **named one of three finalists** (San Francisco TE George Kittle and New England LS Joe Cardona.
- ▶ The award recognizes NFL players, coaches, staff and alumni with proven commitment to honoring and

- supporting military and veteran communities, as nominated by NFL clubs.
- ➤ Returning this year, fans had an opportunity to vote for their favorite nominee to help determine the award's three finalists.
- ➤ The finalists were announced in January, and the recipient will be recognized at NFL Honors, a primetime awards special to air nationally in February during the week of Super Bowl LVIII.
- ▶ Last year's award recipient was Washington Commanders Head Coach Ron Rivera. Rivera will serve on the award panel that selects the 2023 Salute to Service Award recipient once the three finalists are determined by the fan vote. Additional panel members include Chad Hennings, Air Force Academy graduate and three-time Super Bowl champion; Jim Mora, Sr., Marine Corps veteran and former NFL head coach; Lenny Bandy, U.S. Marine Corps veteran and NFL Vice President of Security; and Major General (Ret.) Robert Whittle. USAA Senior Vice President and Chief of Staff.
- Jones, who grew up with both of his parents serving in the U.S. Army, knows firsthand the sacrifices involved with serving, and he has made giving back to activeduty and veterans, a special focus of his community involvement. Jones is a big part of the Packers' Salute to Service efforts, serving as a spokesperson for the initiative and taking part in every opportunity to honor veterans. Last November, he spent time promoting Patriot K9s of Wisconsin, a nonprofit devoted to connecting veterans with trained service dogs. In the last several years, Jones has sent videos to veterans, spoken with youth at military academies and taken part in events like the team's Huddle for Heroes aimed at honoring veterans. He's visited service members in the hospital and visited military bases, including Fort Bliss in his native town of El Paso, Texas. Jones' A&A All the Way Foundation, which he founded with his twin brother, Alvin, also demonstrates his dedication to military members, helping those in need with special focus on honoring and empowering military families. They provide special, joy-filled experiences to children who have parents serving in the military, honoring the sacrifice these families make. The Foundation's annual gala also raises money for military families, aimed at connecting them with the resources and care they need.

# **CONSECUTIVE-SELLOUT STREAK**

Due to health-and-safety concerns, the Packers made the decision to first not have fans at home games and then to sell a limited number tickets to a few home games in 2020 due to the pandemic, which put a pause to the franchise's sellout streak. The Packers were happy to welcome back full crowds for the 2021 season and after Week 18 against the Chicago Bears in 2023, the sellout streak moved to 373 regular-season games at Lambeau Field (not including replacement games).

- ▶ The league's longest-tenured stadium, Lambeau Field is hosting its 66th season of football in 2022. For the victory over Seattle in the Divisional round of the 2019 playoffs, 78,998 Packers fans filled Lambeau Field for the second-highest paid attendance in stadium history (79,704 in the Divisional round of the 2014 playoffs versus Dallas).
- ► Across American professional sports, only Boston's Fenway Park (1912) and Chicago's Wrigley Field (1914) have longer tenures.

# THE DOPE SHEET

# 2024 OPPONENTS

HOME: Chicago Bears, Detroit Lions, Minnesota Vikings, Arizona Cardinals, San Francisco 49ers, Houston Texans, Indianapolis Colts, New Orleans Saints. Miami Dolphins

AWAY: Chicago Bears, Detroit Lions, Minnesota Vikings, Los Angeles Rams, Seattle Seahawks, Jacksonville Jaguars, Tennessee Titans, Philadelphia Eagles

# A LOOK BACK AT THE 2023 SCHEDULE

The Green Bay Packers' 2023 NFL schedule featured 17 regular-season games and three preseason games. It was highlighted by five prime-time contests on the original schedule for the 10th straight year (2014-23).

- Green Bay ended up playing six games against teams that made the playoffs this season and were 3-3 in those contests (Detroit Lions twice, Los Angeles Rams, Pittsburgh Steelers, Kansas City Chiefs, Tampa Bay Buccaneers). Three of the five 2023 playoff teams won their division
- ▶ With the three-game preseason schedule implemented for the 2021 season, the Packers will alternate between hosting one and two preseason games each year. This year, Green Bay opened at the Cincinnati Bengals before returning home to face the New England Patriots and then the Seattle Seahawks. Both home games had a charitable aspect to them, with the first contest designated as the Play Football Game and the second game as the Packers Give Back Game.
- ▶ The Packers opened the regular season at the Chicago Bears, marking the fifth straight year and the ninth time in the last 11 seasons that Green Bay has started the season on the road. Green Bay is the only team in the NFL to open the season on the road each of the last five years (2019-23). It was also the fourth time in the last five years that the Packers have opened the season on the road against a division opponent.
- Week 2 saw Green Bay travel to take on the Atlanta Falcons, marking the first time since 2016 that the Packers opened the season with back-to-back road contests.
- ► Green Bay had its home opener at Lambeau Field in Week 3 against the New Orleans Saints.
- ▶ The Packers stayed at home for a short week to host the Detroit Lions on a Thursday for the first time.
- Week 5 had the Packers visiting Las Vegas for the first time to play the Raiders on Monday Night Football. It marked the 31st straight season (1993-2023) that Green Bay will play on MNF.
- ► The Packers were on the bye in Week 6, marking the

- first Week 6 bye for Green Bay since 2006.
- After the bye week, the Packers traveled back out west to face the Denver Broncos. It was the first time since 2011 that Green Bay played road games on each side of the bye week.
- In Week 8, the Packers hosted Minnesota in the first of four scheduled noon (CT) games in a row, with three of them at home.
- ▶ In Week 9, Lambeau Field welcomed the Los Angeles Rams, marking the first time the Rams have played in Green Bay in three consecutive seasons.
- ▶ After a trip to play the Pittsburgh Steelers in Week 10, the Packers return home to take on the Los Angeles Chargers in Week 11. Including Super Bowl XLV, seven of the last nine games between the Packers and Steelers have been decided by seven points or less. Green Bay improved to 11-2 (.846) record against the Chargers, including 5-1 at home.
- Week 12 was another short week for the Packers as they played at the Lions on Thanksgiving. It was the first time Green Bay played on the holiday since they hosted the Bears in 2015 and the first time at Detroit since 2013. According to the Elias Sports Bureau, the two Thursday games against Detroit marked just the second time that two teams have squared off multiple times on a Thursday in the same season (1926 Chicago Bears/Chicago Cardinals).
- The month of December started with the first of three prime-time matchups for Green Bay, which would be the most played by the Packers in a single season in the month of December. The Packer beat the Kansas City Chiefs on Sunday night in Week 13, marking the first time that the Packers have defeated the defending Super Bowl champions at home in back-to-back seasons (24-12 win over the Rams on Dec. 19, 2023).
- ► The Packers traveled to take on the New York Giants on MNF in Week 14. It was just the second time (2019) that Green Bay has multiple Thursday games and multiple Monday games.
- ▶ In Week 15, the Packers returned to Lambeau to play Tampa Bay in what was the second-latest visit by the Buccaneers (Week 17 in 2000).
- After two straight seasons of playing on Christmas, Green Bay visited the Carolina Panthers in Week 16 on Christmas Eve. Each of the last five games and seven of the last eight games between the two have been decided by eight points or less.
- For the third straight season and the fourth time in the last five, the Packers finished the regular season with back-to-back NFC North contests. They traveled a state over to take on the Vikings in a prime-time matchup on New Year's Eve in Week 17 and then returned home to face the Bears in the season finale on Jan. 7.

# **PRONUNCIATION GUIDE**

<u>PLAYERS</u>	
Jaire Alexander	ji-air
David Bakhtiari	
Corey Ballentine	BAL-en-tine
Keshawn Banks	KEY-shawn
De'Vondre Campbell	duh-VONN-dray
Anders Carlson	ON-ders
Josiah Deguara	duh-gwa-ruh
Romeo Doubs	
Kingsley Enagbare	ee-nag-BAR-ee
Elgton Jenkins	EL-ton
Alex McGough	ma-goo
Yosh Nijman	. (rhymes with Josh) NY-man
Keisean Nixon	KEY-shawn
Kenneth Odumegwu	oh-doo-MAY-goo
Matt Orzech	OR-zick
Luke Tenuta	
Samori Toure	suh-MORE-ee too-ray

Carrington Valentine	
Daniel Whelan	WEE-lan
Dontayvion Wicks	don-TAY-vee-in

# **COACHES/FRONT OFFICE**

Rich Bisaccia	.bis-SOTCH-ee-uh
Tom Clements	KLEMM-ints
Wendel Davis	WEN-del
Ryan Downard	DOWN-erd
Ramsen Golpashin	GOAL-passion
Rob Grosso	GROW-so
Brian Gutekunst	G00-tuh-kunst
Matt LaFleur	la-flew-er
Mark Lovat	luh-VOTT
Ryan Mahaffey	muh-HAFF-ee
Kirk Olivadottia	
Jason Rebrovich	reb-row-vitch
Adam Stenavich	STEN-uh-vitch

# PARTICIPATION - PLAYOFFS

Player         GP           Jaire Alexander         7           Zayne Anderson         5           Corey Ballentine         2           Keshawn Banks         1           Karl Brooks         2           De'Vondre Campbell         8           Anders Carlson         2           Kenny Clark         10           Sean Clifford         1           Josiah Deguara         3	GS 6 0 0 0 0 0 7 0 0 0 0 0 0 0 0 0 0 0 0 0	Green GP 7 2 2 1 2 3 2 10 1	6 0 0 0 0 0 2 0 7 0	Quay Walker     2     2     2       Rasheed Walker     2     2     2       Christian Watson     2     0     2       Kristian Welch     5     0     2       Daniel Whelan     2     0     2       Dontayvion Wicks     2     2     2       Emanuel Wilson     2     0     2       Eric Wilson     6     2     2       Colby Wooden     2     0     2	0 2 2 0 0 0 0 0 0 0 0 0 1 <b>6</b>
AJ Dillon 3	0	3	0	_	
Romeo Doubs 2	2	2	2	Games Games	
Kingsley Enagbare 1 Rashan Gary 7	0 3	1 7	0	Coach         Career         Green Bay           Matt LaFleur12         7	
Elgton Jenkins 6	6	6	6	Joe Barry17 3	
Anthony Johnson Jr 2	ŏ	2	ŏ	Rich Bisaccia11 2	
Aaron Jones 7	7	7	7	Luke Butkus9 7	
Tucker Kraft 2	2	2	2	Tom Clements24 20	
Jordan Love 2	2	2	2	Wendel Davis7 7	
Isaiah McDuffie 3	1	3	1	Ryan Downard7 7	
Bo Melton 2	0	2	0	John Dunn3 3	
Luke Musgrave 2	1	2	1	Chris Gizzi14 14	
Josh Myers	3	3	3	Ramsen Golpashin	
Royce Newman 3	0	3 5	0	Rob Grosso3 2	
Yosh Nijman 5 Keisean Nixon 3	1	2	1	Justin Hood         3           Tim Lester         2	
Matt Orzech6	0	2	Ö	Connor Lewis	
Jonathan Owens 2	2	2	2	Ryan Mahaffey3	
Jayden Reed	1	2	1	Jerry Montgomery12	
Sean Rhyan 2	ō	2	ō	Quinshon Odom2 2	
Robert Rochell2	ŏ	2	ŏ	Kirk Olivadotti11 7	
Jon Runyan 5	3	5	3	Jason Rebrovich5 2	
Darnell Savage7	7	7	7	Ben Sirmans	
Ben Sims 2	0	2	0	Adam Stenavich7 7	
T.J. Slaton	2	3	2	Byron Storer5 2	
Preston Smith 8	7	7	7	Jason Vrable7 7	
Patrick Taylor 3	0	3	0	Kyle Wilber2 2	
Zach Tom 2	2	2	2	Greg Williams6 2	
Carrington Valentine 2	2	2	2	Totals 189 140	

# PACKERS AMONG THE BEST IN THE POSTSEASON

Highlighted by 22 playoff appearances in the last 30 seasons (tied with New England's 22 trips for the most in the league over that span). Including three trips to the Super Bowl, the Packers own the third-best postseason winning percentage in National Football League history. They have won 37 of 63 playoff games, starting with their first-ever postseason contest – the 1936 NFL Championship Game, a 21-6 victory over the Boston Redskins. The standings:

Franchise	w	100	Pct	Pts	Onn
*New England Patriots		22	.627	1.433	<u>Орр</u> 1.249
San Francisco 49ers	36	23	.610	1,468	1,221
Green Bay Packers	30	26	.587	1.592	1,367
Baltimore Ravens	17	12	.586	620	493
Dittehurgh Steelere	36	28	.563	1.516	1.422
Pittsburgh Steelers *Las Vegas Raiders	30	20	.556	1,061	850
Denver Broncos		19	.548	906	1.044
Dallas Cowboys		31	.537	1.569	1.334
*Washington Commanders		20	.535	874	797
Carolina Panthers	20	8	.529	389	367
*Kansas City Chiefs.		21	.512	975	974
Tampa Bay Buccaneers.	12	12	.500	480	473
Jacksonville Jaguars		12	.500	388	414
New York Giants	25	26	.490	916	989
Philadelphia Eagles	25	26	.490	1.042	963
*Los Angeles Rams	26	28	.481	1.020	1.179
New York Jets	12	13	.480	510	508
*Indianapolis Colts	23	25	.479	976	1,030
Buffalo Bills		21	.475	953	916
Seattle Seahawks	17	19	.472	830	803
Miami Dolphins	20	23	.465	839	965
Chicago Bears	17	20	.459	775	763
Houston Texans		-6	.455	239	267
New Orleans Saints	10	13	.435	564	619
*Tennessee Titans	17	23	.425	716	917
Atlanta Falcons		14	.417	543	592
*Arizona Cardinals		10	.412	373	491
Detroit Lions		13	.409	474	545
Minnesota Vikings		31	.404	1.015	1.191
*Los Angeles Chargers	12	19	.387	'613	715
Cincinnati Bengals		16	.385	499	565
Cleveland Browns	12	22	353	708	832

\*— Arizona totals include two games when franchise was in Chicago (won 28-21, lost 7-0) and three games when franchise was in St. Louis (lost 30-14, lost 35-23, lost 41-16); Indianapolis totals include 15 games when franchise was in Baltimore (won 8, lost 7, 264 points scored, 262 points allowed); Kanasa City totals include one game while tranchise was ballas texans (won 20-17); Los Angeles Chargiers totals include 22 games when tranchise was in San Diego (won 11, lost 16, 516 points scored, 602 points allowed); Los Angeles Rams totals include one game when tranchise was in Calenda (won 15-14) and 10 games when tranchise was in St. Louis (won 6, lost 4, 269 points scored, 247 points allowed); Las Jegas totals include 32 games when the tranchise was in Ostaland (won 19, lost 13, 774 points scored, 260 points allowed); Las Jegas totals include 32 games when the tranchise was in Ostaland (won 19, lost 13, 774 points scored, 260 points allowed); Las Jegas totals include 24 games when tranchise was in Los Angeles (won 6, lost 6, 268 points scored, 224 points allowed); Wew England totals include two games when tranchise was in Boston (won 26.8 lost 51-10); Lenpessee totals include 22 games when franchise was in Houston and known as the Uiers (won 9, lost 13, 371 points scored, 533 points allowed); Washington totals include one game when franchise was in Boston (lost 21-6).

# INDIVIDUAL PLAYOFF RECORDS

# RUSHING

#### Most Attempts, Career

- 163 Edgar Bennett (10 games)
- 146 Jim Taylor (7 games)
- 144 Dorsey Levens (14 games)

#### Most Attempts, Game

- Jim Taylor, at NYG, Dec. 30, 1962 31
- 27 Ryan Grant, vs. Sea., Jan. 12, 2008 Jim Taylor, vs. CleB, Jan. 2, 1966

#### Dorsey Levens, at SF, Jan. 11, 1998 Dorsey Levens, at SF, Jan. 3, 1999

# Most Yards Rushing, Career

- 647 Dorsey Levens (14 games)
- 561 Edgar Bennett (10 games)
- James Starks (10 games) 523

#### Most Yards Rushing, Game

- 201 Ryan Grant, vs. Sea., Jan. 12, 2008 (27 att.)
- 156
- Ahman Green, at Phi., Jan. 11, 2004 (25 att.) James Starks, at Phi., Jan. 9, 2011 (23 att.) 123
- 118 Aaron Jones, at DalC, Jan. 14, 2024 (21 att.)

#### Dorsey Levens, at SF, Jan. 3, 1999 (27 att.) 116 Longest Run From Scrimmage

- 71 James Lofton, at DalC, Jan. 16, 1983 (TD)
  - 61 Eddie Lacv. at Ari., Jan. 16, 2016
  - Aaron Jones, vs. LARm, Jan. 16, 2021

# Most Games, 100 or More Yards Rushing, Career

- Dorsey Levens (14 games)
- Aaron Jones (7 games)
- Paul Hornung (5 games)
  - Eddie Lacy (5 games)
- Ryan Grant (6 games)
  - Edgar Bennett (7 games) Ahman Green (7 games)
  - Jim Taylor (7 games)
  - James Starks (10 games)

# Most Consec. Games, 100 or More Yards Rushing

- Dorsey Levens (1997)
- Aaron Jones (2023)

#### Eight times (last: Eddie Lacy, 2014) Most Rushing Touchdowns, Career

- Aaron Jones (7 games)
  - Edgar Bennett (10 games)
  - 4 Dorsey Levens (14 games)
  - John Kuhn (15 games)
  - Paul Hornung (5 games) Rvan Grant (6 games) Ahman Green (7 games)
  - Aaron Rodgers (21 games)

# Most Rushing Touchdowns, Game

- Ryan Grant, vs. Sea., Jan 12, 2008
- Aaron Jones, at DalC, Jan. 14, 2024
- Elijah Pitts, vs. KC, Jan. 15, 1967
  - Travis Williams, vs. LARm, Dec. 23, 1967 Edgar Bennett, vs. SF, Jan. 4, 1997

  - Ahman Green, vs. Sea., Jan. 4, 2004
  - Ty Montgomery, at DalC, Jan. 15, 2017

# Aaron Jones, vs. Sea., Jan. 12, 2020 Most Consecutive Games, Rushing for Touchdowns

- Aaron Jones (2019-20)
  - 2 Paul Hornung (1965)
  - Edgar Bennett (1994-95)
    - Edgar Bennett (1996)
    - Dorsey Levens (1997)
    - DuJuan Harris (2012)

# **PASSING**

- Most Passes Completed, Career 501 Aaron Rodgers (22 games)
  - 438 Brett Favre (22 games)
  - 130 Bart Starr (10 games)

# Most Passes Completed, Game

- Aaron Rodgers, vs. TB., Jan. 24, 2021 (48 att.)
- 31 Aaron Rodgers, at Atl., Jan. 15, 2011 (36 att.)
- Aaron Rodgers, at SF, Jan. 19, 2020 (39 att.) Brett Favre, at DalC, Jan. 16, 1994 (45 att.)
- Aaron Rodgers, at Ari., Jan. 10, 2010 (42 att.)
  - Aaron Rodgers, at DalC, Jan. 15, 2017 (43 att.)

#### Most Passes Attempted, Career Aaron Rodgers (22 games) 774

- 721 Brett Favre (22 games) 213 Bart Starr (10 games)

#### Most Passes Attempted, Game

- Aaron Rodgers, vs. TB, Jan. 24, 2021 (33 comp.)
- 46 Aaron Rodgers, vs. NYG, Jan. 15, 2012 (26 comp.)
- 15 Brett Favre, at DalC, Jan. 16, 1994 (28 comp.)
  - Aaron Rodgers, at Atl., Jan. 22, 2017 (27 comp.)
- Brett Favre, at StLR, Jan. 20, 2002 (26 comp.) Aaron Rodgers, at Ari., Jan. 16, 2016 (24 comp.) Aaron Rodgers, at DalC, Jan. 15, 2017 (28 comp.)

#### Most Yards Passing, Career

- Aaron Rodgers (22 games) 5 894
- 5.311 Brett Favre (22 games)
- 1,753 Bart Starr (10 games)

# Most Yards Passing, Game

- 423 Aaron Rodgers, at Ari., Jan. 10, 2010
- 366 Aaron Rodgers, at Atl., Jan. 15, 2011
- 362 Aaron Rodgers, vs. NYG, Jan. 8, 2017
- 355 Aaron Rodgers, at DalC, Jan. 15, 2017 346 Aaron Rodgers, vs. TB, Jan. 24, 2021
- Most Games, 300 or More Yards Passing, Career
  - 8 Aaron Rodgers (22 games)
  - Brett Favre (22 games)
  - Lvnn Dickey (2 games) Bart Starr (10 games)

# Most Consecutive Games, 300 or More Yards Passing

# 2 Aaron Rodgers, 2016

- Most Touchdown Passes, Career
  - Aaron Rodgers (22 games) Brett Favre (22 games)
  - 15 Bart Starr (10 games)

# Most Touchdown Passes, Game

- Bart Starr, at DalC, Jan. 1, 1967 Lynn Dickey, vs. StLC, Jan. 8, 1983
  - Aaron Rodgers, at Ari., Jan. 10, 2010
  - Aaron Rodgers, vs. NYG, Jan. 8, 2017 13 times (last: Jordan Love, at DalC, Jan. 14, 2024)

#### Most Consecutive Games, Touchdown Pass

- Brett Favre (1995-98, 2001-04, 2007) (\*NFL record now 20)
- Aaron Rodgers (2010-16)
  - Bart Starr (1965-67)

# Most Passes Had Intercepted, Career

- 28 Brett Favre (22 games) 13
- Aaron Rodgers (22 games) Arnie Herber (3 games)
- Irv Comp (1 game) 2
  - Lynn Dickey (2 games)
  - Bart Starr (10 games)

#### Most Passes Had Intercepted, Game

- \*\*6 Brett Favre, at StLR, Jan. 20, 2002 (44 att.)
  - Brett Favre, vs. Min., Jan. 9, 2005 (33 att.)
  - Arnie Herber, vs. NYG, Dec. 10, 1939 (8 att.) Irv Comp, at NYG, Dec. 17, 1944 (10 att.)
    - Lynn Dickey, at DalC, Jan. 8, 1983 (36 att.)

# **Longest Pass Completion**

- Brett Favre to Donald Driver. 90
- vs. NYG, Jan. 20, 2008 (TD) Brett Favre to Antonio Freeman,

  - vs. NE, Jan. 26, 1997 (TD)
- Aaron Rodgers to Aaron Jones, vs. SF, Jan. 22, 2022
- Brett Favre to Robert Brooks.
  - at DalC, Jan. 14, 1996 (TD)
  - Cecil Isbell to Wayland Becker.
  - at NYG, Dec. 11, 1938
- 66 Brett Favre to Dorsev Levens.
  - vs. Car., Jan. 12, 1997

#### Aaron Rodgers to Dayante Adams. at SF, Jan. 19, 2020

#### Highest Completion Percentage, Career (Min. 50 att.)

- 67 27% Jordan Love (37-55) 64.73% Aaron Rodgers (501-774)
- Bart Starr (130-213) 61.03%

66

65

# Highest Completion Percentage, Game (Min. 20 att.)

- 86.11% Aaron Rodgers, at Atl, Jan. 15, 2011 (31-36)
- Aaron Rodgers, at SF, Jan. 19, 2020 (31-39) 79.49%
- 78.26% Brett Favre, vs. Sea., Jan. 12, 2008 (18-23)
- 76 19% Jordan Love, at DalC, Jan. 14, 2024 (16-21)
- 75.86% Brett Favre, vs. SF, Jan. 13, 2002 (22-29)
  - \* NFL record \*\* Shares NFL record

# INDIVIDUAL PLAYOFF RECORDS

# RECEIVING

# Most Receptions, Career

- Davante Adams (11 games) 72
- Jordy Nelson (13 games) 54
- 50 Greg Jennings (10 games)
- 10 Donald Driver (15 games)
- 17 Randall Cobb (11 games) Antonio Freeman (14 games)
- Most Receptions, Game

Edgar Bennett, at DalC, Jan. 16, 1994 (53 vds.) Antonio Freeman, vs. Den., Jan. 25, 1998 (126 yds.) Jordy Nelson, vs. Pit., Feb. 6, 2011 (140 vds.) Davante Adams, at SF, Jan. 19, 2020 (138 yds.) Davante Adams, vs. LARm, Jan. 16, 2021 (66 yds.) Davante Adams, vs. TB, Jan. 24, 2021 (67 vds.) Aaron Jones, vs. SF, Jan. 22, 2022 (129 yds.) Davante Adams, vs. SF, Jan. 22, 2022 (90 yds.)

(10 times, last; Davante Adams vs. Sea, Jan. 12. 2020, 160 yds.)

# Most Consecutive Games, Reception

- Dorsev Levens (1994-98, 2001)
- 12 Antonio Freeman (1995-98, 2001) Donald Driver (2002-04, 2007, 2009-11)
- Robert Brooks (1993-95, 1997-98) Jordy Nelson (2010-14, 2016) Davante Adams (2014-16, 2019-21)
- 10 Greg Jennings (2007, 2009-12) James Jones (2009-13, 2015)

# Most Yards Receiving, Career

- 910 Davante Adams (11 games)
- Antonio Freeman (14 games)
- Donald Driver (15 games) 675

#### Most Yards Receiving, Game

- 160 Davante Adams, vs. Sea., Jan. 12, 2020 (8 rec.)
- 159 Jermichael Finley, at Ari., Jan. 10, 2010 (6 rec.)
- 151 Romeo Doubs, at DalC, Jan. 14, 2024 (6 rec.)
- 148 John Jefferson, vs. StLC, Jan. 8, 1983 (6 rec.)
- 145 Jeff Janis, at Ari., Jan. 16, 2016 (7 rec.)

#### Most Games, 100 or More Yards Receiving, Career

- Davante Adams (11 games)
- 3 Greg Jennings (10 games) Robert Brooks (11 games)
  - Antonio Freeman (14 games)
- Sterling Sharpe (2 games) Javon Walker (4 games)
  - Carroll Dale (8 games) Randall Cobb (12 games)

# Most Consecutive Games, 100 or More Yards Receiving

Sterling Sharpe (1993) Robert Brooks (1995) Antonio Freeman (1997) Javon Walker (2002-03) Greg Jennings (2010) Davante Adams (2019)

#### Most Touchdown Receptions, Career

- Antonio Freeman (14 games)
- Davante Adams (11 games) 8
- Greg Jennings (10 games)
- Boyd Dowler (10 games) Randall Cobb (12 games) Jordy Nelson (13 games)



# Most Touchdown Receptions, Game

- Sterling Sharpe, at Det., Jan. 8, 1994 Randall Cobb, vs. NYG, Jan. 8, 2017
  - Ron Kramer, at Phi., Dec. 26, 1960 Max McGee, vs. KC, Jan. 15, 1967 Boyd Dowler, vs. DalC, Dec. 31, 1967 John Jefferson, vs. StLC, Jan. 8, 1983 Robert Brooks, at DalC, Jan. 14, 1996 Antonio Freeman, vs. Den., Jan. 25, 1998 Antonio Freeman, at SF, Jan. 3, 1999 Antonio Freeman, at StLR, Jan. 20, 2002 Robert Ferguson, at Phi., Jan. 11, 2004 Greg Jennings, vs. Sea., Jan. 12, 2008 Greg Jennings, vs. Pit., Feb. 6, 2011 Jeff Janis, at Ari., Jan. 16, 2016 Davante Adams, vs. Sea., Jan. 12, 2020

# Most Consecutive Games, Touchdown Reception

- Antonio Freeman (1997-98, 2001)
- James Jones (2009-10)
  - Carroll Dale (1965-66) Max McGee (1966)

Boyd Dowler (1967)

James Lofton (1982)

Sterling Sharpe (1993)

Mark Chmura (1995) Keith Jackson (1995)

Antonio Freeman (1996)

John Kuhn (2011-12)

Randall Cobb (2014-15)

Jared Cook (2016)

Dayante Adams (2020)

# INTERCEPTIONS BY

# Most Interceptions By, Career

- Sam Shields (10 games)
- Joe Laws (4 games) Eugene Robinson (6 games) Craig Newsome (7 games) Herb Adderley (9 games)
- Tramon Williams (15 games) Jaire Alexander (7 games) Ha Ha Clinton-Dix (7 games) Tyrone Williams (10 games) Mike Prior (14 games)

# Most Interceptions By, Game

- Joe Laws, at NYG, Dec. 17, 1944
- Charley Brock, vs. NYG, Dec. 10, 1939 Eugene Robinson, vs. SF, Jan. 4, 1997 Tramon Williams, at Atl., Jan. 15, 2011 Sam Shields, at ChiB, Jan. 23, 2011 Ha Ha Clinton-Dix, at Sea., Jan. 18, 2015 Jaire Alexander, vs. TB, Jan. 24, 2021

#### Most Consecutive Games, Interception

- Craig Newsome (1996)
  - Herb Adderley (1967) Terrell Buckley (1993) Eugene Robinson (1997)

Tramon Williams (2010) Sam Shields (2012)

Damarious Randall (2015-16)

# Longest Interception Return

- George Teague, at Det., Jan. 8, 1994 (TD) 101
- 78 Damarious Randall, vs. NYG, Jan. 8, 2017
- 70 Tramon Williams, at Atl, Jan. 15, 2011 (TD)
- Darnell Savage, at DalC, Jan. 14, 2024 (TD) 64
- Herb Adderley, vs. Oak., Jan. 14, 1968 (TD)

# **SCORING**

# Most Points, Career

- Mason Crosby (31 FG, 70 PAT) (23 games) 163
- Chris Jacke (15 FG, 28 PAT) (10 games)
- Antonio Freeman (12 TD) (14 games)

# Most Points, Game

- Paul Hornung, vs. NYG, Dec. 31, 1961 19 (1 TD, 3 FG, 4 PAT)
- Sterling Sharpe, at Det., Jan. 8, 1994 (3 TD)
- Ryan Grant, vs. Sea., Jan. 12, 2008 (3 TD) Randall Cobb. vs. NYG. Jan. 8, 2017 (3 TD)
- Mason Crosby, vs. Sea., Jan. 18, 2015 (5 FG, 1 PAT)

- Most Consecutive Games Scoring
  23 Mason Crosby (2007, 2009-16, 2019-21)
  - Chris Jacke (1993-96) 10
  - Rvan Longwell (1997-98, 2001-04)
  - Don Chandler (1965-67)

#### Most Touchdowns, Career

- Antonio Freeman (14 games) 12
- Я Aaron Jones (7 games)
- Davante Adams (11 games)
- John Kuhn (15 games)
- 6 Greg Jennings (10 games) Dorsey Levens (14 games)

#### Most Touchdowns, Game

Sterling Sharpe, at Det., Jan. 8, 1994 Ryan Grant, vs. Sea., Jan. 12, 2008 Randall Cobb, vs. NYG, Jan. 8, 2017 Aaron Jones, at DalC, Jan. 14, 2024

# Most Consecutive Games Scoring Touchdown

- Antonio Freeman (1997-98, 2001)
  - 3 Antonio Freeman (1996)
- Aaron Jones (2019-20) 18 times (last: Davante Adams, 2020)

# Most Field Goals Attempted, Career

- Mason Crosby (23 games)
- Chris Jacke (10 games)
- Ryan Longwell (10 games)

#### Most Field Goals Attempted, Game

- Jerry Kramer, at NYG, Dec. 30, 1962
  - Mason Crosby, at Sea., Jan. 18, 2015 Don Chandler, vs. Oak., Jan. 14, 1968
  - Chris Jacke, vs. Det., Dec. 31, 1994 Chris Jacke, vs. Car., Jan. 12, 1997
  - Ryan Longwell, at SF, Jan. 11, 1998 10 times (last: Anders Carlson, at SF, Jan. 20, 2024)

#### Most Field Goals, Career

- Mason Crosby (23 games) Chris Jacke (10 games) 31
- 15
- Ryan Longwell (10 games) Don Chandler (7 games)

# Most Field Goals, Game

- Mason Crosby, at Sea., Jan. 18, 2015
- Don Chandler, vs. Oak., Jan. 14, 1968 Paul Hornung, vs. NYG, Dec. 31, 1961
  - Jerry Kramer, at NYG, Dec. 30, 1962 Don Chandler, vs. CleB, Jan. 2, 1966 Chris Jacke, vs. Det., Dec. 31, 1994
    - Chris Jacke, vs. Car., Jan. 12, 1997 Ryan Longwell, at SF, Jan. 11, 1998

#### Most Consecutive Field Goals

- \*23 Mason Crosby (2010-16)
  - Don Chandler (1965) 5 Chris Jacke (1996)
  - Don Chandler (1967) 4 Jan Stenerud (1982)
  - Chris Jacke (1994) Chris Jacke (1995)
    - Ryan Longwell (1997-98) Rvan Longwell (1998-2001)
- Mason Crosby (2020)

# Longest Field Goal

- Mason Crosby, at DalC, Jan. 15, 2017
- 51 Chris Jacke, vs. Det., Dec. 31, 1994
- Mason Crosby, at DalC, Jan. 15, 2017 50 Chris Jacke, at DalC, Jan. 8, 1995
- Mason Crosby, at Sea., Jan. 18, 2015

# Mason Crosby, at Sea., Jan. 18, 2015 Most (One-Point) Points After Touchdown, Career

- Mason Crosby (23 games)
- 28 Chris Jacke (10 games)
- Don Chandler (7 games)

#### Most (One-Point) Points After Touchdown, Game

- Mason Crosby, vs. Sea., Jan. 12, 2008 Mason Crosby, at Ari., Jan. 10, 2010 Mason Crosby, at Atl., Jan. 15, 2011
- Anders Carlson, at DalC, Jan. 14, 2024
- Don Chandler, vs. KC, Jan. 15, 1967 Jan Stenerud, vs. StLC, Jan. 8, 1983 Chris Jacke, vs. SF, Jan. 4, 1997
- Mason Crosby, vs. NYG, Jan. 8, 2017 Paul Hornung, vs. NYG, Dec. 31, 1961 Don Chandler, at DalC, Jan. 1, 1967 Don Chandler, vs. LARm, Dec. 23, 1967 Chris Jacke, at Det., Jan. 8, 1994 Chris Jacke, vs. Atl., Dec. 31, 1995
  - Mason Crosby, vs. Pit., Feb. 6, 2011 Mason Crosby, at SF, Jan. 12, 2013
  - Mason Crosby, at DalC, Jan. 15, 2017
- Mason Crosby, vs. Sea., Jan. 12, 2020 Safeties

# None

# KICKOFF RETURNS

#### Most Kickoff Returns, Career

- Antonio Freeman (14 games)
- Randall Cobb (12 games) 12
- Corey Harris (4 games) 11

# Most Kickoff Returns, Game

- Del Rodgers, at DalC, Jan. 16, 1983 (148 yds.) Antonio Freeman, at DalC, Jan. 14, 1996 (148 yds.)
  - Roell Preston, at SF, Jan. 3, 1999 (194 vds.)
  - Antonio Freeman, vs. Den., Jan. 25, 1998 (104 yds.) Corev Harris, at DalC, Jan. 8, 1995 (132 vds.)
  - Tramon Williams, vs. Sea., Jan. 12, 2008 (111 yds.)

# Most Kickoff Return Yards, Career

- 112 Antonio Freeman (14 games)
- 277 Desmond Howard (3 games)
- Corey Harris (4 games) 253

# Most Kickoff Return Yards, Game

- Roell Preston, at SF, Jan. 3, 1999 (7 ret.)
- Desmond Howard, vs. NE, Jan. 26, 1997 (4 ret.) 154
- 148 Antonio Freeman, at DalC, Jan. 14, 1996 (7 ret.)

# Highest Average, Career (Min. 10 returns)

- 23 N Corey Harris (11-253) (4 games)
  - 20.8 Najeh Davenport (10-208) (3 games)
  - Antonio Freeman (20-413) (14 games) 20.7

#### Highest Average, Game (Min. 3 returns)

- 38.5 Desmond Howard, vs. NE, Jan. 26, 1997 (4-154)
- 29.7 Corey Harris, at Det., Jan. 8, 1994 (3-89)
- Roell Preston, at SF, Jan. 3, 1999 (7-194) 27.7

# Longest Kickoff Return

- Desmond Howard, vs. NE, Jan. 26, 1997 (TD) qq
- 72 Keisean Nixon, at SF, Jan. 20, 2024
- Corey Harris, at DalC, Jan. 8, 1995

# **PUNTING**

#### Most Punts, Game

- Donny Anderson, at DalC, Dec. 31, 1967 Ron Widby, at Was., Dec. 24, 1972
  - Tim Masthay, at ChiB, Jan. 23, 2011 Tim Masthay, vs. Min., Jan. 5, 2013
- Clarke Hinkle, vs. BosR, Dec. 13, 1936 Craig Hentrich, vs. NE, Jan. 26, 1997 Josh Bidwell, at Phi., Jan. 11, 2004
- Six times (last: Jacob Schum, vs. NYG, Jan. 8, 2017)

#### Highest Gross Punting Average, Game (Min. 4 punts)

- Tim Masthay, at SF, Jan. 12, 2013 (4-188) Corey Bojorquez, vs. SF, Jan. 22, 2022 (5-235)
- 45.3 Tim Masthay, at Was., Jan. 10, 2016 (4-181)

# Longest Punt

10

- 66 Jacob Schum, at DalC, Jan. 15, 2017
- Tim Masthay, at ChiB, Jan. 23, 2011 65
- Boyd Dowler, vs. NYG, Dec. 31, 1961

# **PUNT RETURNS**

# Most Punt Returns, Career

- 19 Willie Wood (10 games)
- 14 Robert Brooks (11 games)
- 11 Micah Hyde (8 games)
  - Antonio Chatman (3 games)
  - Antonio Freeman (14 games)

# Most Punt Returns, Game

- ##6 Desmond Howard, vs. NE, Jan. 26, 1997 (90 yds.) Antonio Chatman, at Phi., Jan. 11, 2004 (27 yds.)
  - Willie Wood, vs. Oak., Jan. 14, 1968 (35 yds.) Micah Hyde, vs. NYG, Jan. 8, 2017 (50 vds.)
  - Irv Comp, at NYG, Dec. 17, 1944 (55 yds.) Willie Wood, vs. DalC, Dec. 31, 1967 (21 vds.) Antonio Freeman, at DalC, Jan. 14, 1996 (54 yds.) Randall Cobb, vs. Min., Jan. 5, 2013 (17 yds.)

\* NFI record \*\* Shares NFL record ## Shares Super Bowl record

# INDIVIDUAL/TEAM PLAYOFF RECORDS

# Most Punt Return Yards, Career

- 214 Robert Brooks (11 games)
- Desmond Howard (3 games) 210
- 143 Antonio Freeman (14 games)

#### Most Punt Return Yards, Game

# 117

# Desmond Howard, vs. SF, Jan. 4, 1997 (2 ret.) Desmond Howard, vs. NE, Jan. 26, 1997 (6 ret.) Antonio Freeman, vs. Atl., Dec. 31, 1995 (3 ret.)

# Highest Punt Return Average, Career (Min. 9 returns)

- Desmond Howard (9-210) (3 games) 23.3
- 153 Robert Brooks (14-214) (11 games)
- 143 Antonio Freeman (10-143) (14 games)

# Highest Punt Return Average, Game (Min. 3 returns)

- Antonio Freeman, vs. Atl., Dec. 31, 1995 (3-72) 24 0
- 15.7 Robert Brooks, vs. TB, Jan. 4, 1998 (3-47)
- 15.0 Desmond Howard, vs. NE, Jan. 26, 1997 (6-90)

# Longest Punt Return

- 76 Antonio Freeman, vs. Atl., Dec. 31, 1995 (TD)
- 71 Desmond Howard, vs. SF, Jan. 4, 1997 (TD)
- Desmond Howard, vs. SF, Jan. 4, 1997 46

# **MISCELLANEOUS**

#### Most Sacks, Career (Since 1982)

- Clay Matthews (15 games)
- 8 Reggie White (14 games)
- Nick Perry (8 games)
- 5 Kenny Clark (10 games) Julius Peppers (7 games) 45

#### Most Sacks, Game (Since 1982)

- ##3 Reggie White, vs. NE, Jan. 26, 1997
- 25 Nick Perry, at Was., Jan. 10, 2016
  - Mike Butler, vs. StLC, Jan. 8, 1983 Reggie White, at Det., Jan. 8, 1994 Bryce Paup, vs. Det., Dec. 31, 1994 Sean Jones, vs. Atl., Dec. 31, 1995 Keith McKenzie, at SF, Jan. 11, 1998 Aaron Kampman, at Phi., Jan. 11, 2004 Clay Matthews, at Atl., Jan. 15, 2011 Clay Matthews, vs. Min., Jan. 5, 2013 Morgan Burnett, at Sea., Jan. 18, 2015 Mike Neal, at Was., Jan. 10, 2016 Preston Smith, vs. Sea., Jan. 12, 2020 Za'Darius Smith, vs. Sea., Jan. 12, 2020

#### Rashan Gary, vs. SF, Jan. 22, 2022 Blocked Kicks, Game

- Lon Evans, vs. BosR, Dec. 13, 1936 (FG, punt) Gary Lewis, vs. StLC, Jan. 8, 1983 (PAT, FG)
- Ernie Smith, vs. BosR, Dec. 13, 1936 (punt) Lee McLaughlin, at ChiB, Dec. 14, 1941 (PAT) Henry Jordan, vs. CleB, Jan. 2, 1966 (FG) Dave Robinson, vs. LARm, Dec. 23, 1967 (FG) Bernardo Harris, at DalC, Jan. 14, 1996 (punt) Bob Kuberski, vs. TB, Jan. 4, 1998 (FG) Cletidus Hunt, vs. SF, Jan. 13, 2002 (FG) Brad Jones, vs. NYG, Jan. 15, 2012 (FG) Datone Jones, vs. DalC, Jan. 11, 2015 (FG)

# **GAMES**

- Mason Crosby (2007, 2009-16, 2019-21) 23
- 22 Brett Favre (1993-98, 2001-04, 2007) Aaron Rodgers (2007, 2009-16, 2019-21)
- 16 William Henderson (1995-98, 2001-04) T.J. Lang (2009-16)
- 15 Gilbert Brown (1993, 1995-98, 2001-03) Earl Dotson (1993, 1995-98, 2001-02) Donald Driver (2001-04, 2007, 2009-12) John Kuhn (2007, 2009-15) Clay Matthews (2009-16) Tramon Williams (2007, 2009-14, 2019)

# MOST POSTSEASON MEETINGS, OVERALL

# No. Teams

- Green Bay vs. San Fran. 1995-98, 2001, 2012-13, 2019, 2021, 2023 Dal. Cowboys vs. L.A. Rams 1973, 1975-76, 1978-80, 1983, 1985, 2018
- 1970-72, 1981, 1992-94, 2021-22 Dal. Cowboys vs. San Fran.
- Green Bay vs. Dal. Cowboys
- 1993-95, 2014, 2016, 2023

1966-67, 1982,

- Chi. Bears vs. N.Y. Giants 1933-34, 1941, 1946, 1956, 1963, 1985,
- 1990 Denver vs. Pittsburgh 1977-78, 1984, 1989, 1997, 2005, 2011, 2015

# **TEAM RECORDS**

all single-game records

# **NET YARDS GAINED**

# Most Yards Gained, Game

- at Arizona, Jan. 10, 2010 (89 ru., 404 pa.)
- vs. Los Angeles Rams, Jan. 16, 2021 (188 ru., 296 pa.) 484
- vs. Carolina, Jan. 12, 1997 (201 ru., 278 pa.) 479
- 466 at Dallas Cowboys, Jan. 16, 1983 (158 ru., 308 pa.)
- 442 at Atlanta, Jan. 15, 2011 (96 ru., 346 pa.)

#### Fewest Yards Gained, Game

- vs. Dallas Cowboys, Dec. 31, 1967 (80 ru., 115 pa.)
- 210 vs. San Francisco, Jan. 4, 1997 (139 ru., 71 pa.)
- 211 at Washington, Dec. 24, 1972 (78 ru., 133 pa.)



Butler

# **FIRST DOWNS**

#### Most First Downs, Game

- at Arizona, Jan. 10, 2010 32
  - at Atlanta, Jan. 15, 2011
- vs. Los Angeles Rams, Jan. 16, 2021
- at Dallas Cowboys, Jan. 15, 2017
- 25 vs. Seattle, Jan. 12, 2008
  - vs. New York Giants, Jan. 15, 2012

#### Fewest First Downs, Game

- vs. Boston Redskins at New York, Dec. 13, 1936
- vs. New York Giants, Dec. 10, 1939 at Washington, Dec. 24, 1972
- at New York Giants, Dec. 17, 1944 11

# RUSHING

# Most Yards Gained Rushing, Game

- vs. Seattle, Jan. 12, 2008 (35 att.) 235
- at Philadelphia, Dec. 26, 1960 (42 att.) 223
- at Philadelphia, Jan. 11, 2004 (37 att.) 210
- 204 vs. Cleveland Browns, Jan. 2, 1966 (47 att.)
- vs. Carolina, Jan. 12, 1997 (45 att.) 201

# Fewest Yards Gained Rushing, Game

- vs. New York Giants, Jan. 20, 2008 (14 att.)
- 31 at Dallas Cowboys, Jan. 16, 1994 (13 att.)
- at Chicago Bears, Dec. 14, 1941 (33 att.)

# Super Bowl record ## Shares Super Bowl record

# No. Teams Green Bay vs. N.Y. Giants

# Seasons 1938-39, 1944, 1961-62,

- 2007, 2011, 2016 1981, 1984-86, 1990, 1993, 2002, 2011 N.Y. Giants vs. San Fran.
- Chi. Bears vs. Wash./Bos. Redskins 1937, 1940, 1942-43, 1984, 1986-87 Dal. Cowbovs vs. Minnesota 1971, 1973, 1975, 1977
- 1996, 1999, 2009 Minnesota vs. L.A./Stl. Rams 1969, 1974, 1976-78, 1988, 1999

#### TEAM PLAYOFF RECORDS

#### Most Rushing Attempts, Game

- vs. New York Giants, Dec. 10, 1939 (131 yds.)
- at New York Giants, Dec. 17, 1944 (162 vds.)
- vs. Cleveland Browns, Jan. 2, 1966 (204 yds.) 47

#### Fewest Rushing Attempts, Game

- 12 at Dallas Cowboys, Jan. 14, 1996 (48 yds.)
  - at Dallas Cowboys, Jan. 16, 1994 (31 yds.) vs. Pittsburgh, Feb. 6, 2011 (50 vds.)

# **PASSING**

#### Most Passes Attempted, Game

- vs. Tampa Bay, Jan. 24, 2021 (33 comp.)
- 46 at Dallas Cowbovs, Jan. 8, 1995 (21 comp.)
  - vs. New York Giants, Jan. 15, 2012 (26 comp.)
- at Dallas Cowboys, Jan. 16, 1994 (28 comp.) at Atlanta, Jan. 22, 2017 (27 comp.)

# Fewest Passes Attempted, Game

- vs. New York Giants, Dec. 10, 1939
- at New York Giants, Dec. 17, 1944
- vs. San Francisco, Jan. 4, 1997

#### Most Passes Completed, Game

- vs. Tampa Bay, Jan. 24, 2021 (48 att.) 33
  - 31 at Atlanta, Jan. 15, 2011 (36 att.)
  - at San Francisco, Jan. 19, 2020 (39 att.)
  - at Dallas Cowboys, Jan. 16, 1994 (45 att.) 28
- at Arizona, Jan. 10, 2010 (42 att.) at Dallas Cowboys, Jan. 15, 2017 (43 att.)

#### Fewest Passes Completed, Game

- at New York Giants, Dec. 17, 1944
- vs. New York Giants. Dec. 10, 1939
- at New York Giants, Dec. 11, 1938 8

#### Most Net Yards Gained, Passing, Game

- at Arizona, Jan. 10, 2010 (42-28-1, 4 TD) at Atlanta, Jan. 15, 2011 (36-31-0, 3 TD)
- vs. New York Giants, Jan. 8, 2017 (40-25-0, 4 TD) 331

# Fewest Net Yards Gained, Passing, Game

- 71 vs. San Francisco, Jan. 4, 1997
  - 73 at New York Giants, Dec. 17, 1944

#### at New York Giants, Dec. 30, 1962 Most Touchdowns, Passing, Game

- at Dallas Cowboys, Jan. 1, 1967 1
  - vs. St. Louis Cardinals, Jan. 8, 1983
    - at Arizona, Jan. 10, 2010
  - vs. New York Giants, Jan. 8, 2017 13 times (last: at Dallas Cowboys, Jan. 14, 2024)

# Most Passes Had Intercepted, Game

- at St. Louis Rams, Jan. 20, 2002 6
- vs. Minnesota, Jan. 9, 2005
- 3 vs. New York Giants, Dec. 10, 1939 at New York Giants, Dec. 17, 1944 at Dallas Cowboys, Jan. 8, 1983

# **SCORING**

#### Most Points, Game

- at Atlanta, Jan. 15, 2011 (48-21) 48
- at Dallas Cowboys, Jan. 14, 2024 (48-32)
- 45 at Arizona, Jan. 10, 2010 (45-51)
- 42 vs. Seattle, Jan. 12, 2008 (42-20)
- vs. St. Louis Cardinals, Jan. 8, 1983 (41-16) 41

# Fewest Points, Game

- at Washington, Dec. 24, 1972 (16-3) 3
- vs. Atlanta. Jan. 4. 2003 (27-7)
- at Dallas Cowboys, Jan. 8, 1995 (35-9)

# Largest Margin of Victory

- 37 vs. New York Giants, Dec. 31, 1961 (37-0)
  - vs. New York Giants, Dec. 10, 1939 (27-0)
- at Atlanta, Jan. 15, 2011 (48-21)
- vs. Kansas City. Jan. 15, 1967 (35-10)
- vs. St. Louis Cardinals, Jan. 8, 1983 (41-16) vs. New York Giants, Jan. 8, 2017 (38-13)

# Most Overall Touchdowns, Game

- at Dallas Cowboys, Jan. 14, 2024
  - vs. Seattle, Jan. 12, 2008
  - at Arizona, Jan. 10, 2010 at Atlanta, Jan. 15, 2011
  - at Dallas Cowboys, Jan. 1, 1967
  - - vs. Kansas Citv. Jan. 15, 1967
    - vs. St. Louis Cardinals, Jan. 8, 1983 vs. Atlanta. Dec. 31, 1995
    - vs. San Francisco, Jan. 4, 1997
    - vs. New York Giants, Jan. 8, 2017

# Most Field Goals, Game

- at Seattle, Jan. 18, 2015
- ##1 vs. 0akland, Jan. 14, 1968
  - 3 vs. New York Giants, Dec. 31, 1961
    - at New York Giants, Dec. 30, 1962
    - vs. Detroit. Dec. 31, 1994 vs. Carolina, Jan. 12, 1997

#### at San Francisco, Jan. 11, 1998 Most (One-Point) Points After Touchdown, Game

- vs. Seattle, Jan. 12, 2008
  - at Arizona, Jan. 10, 2010
  - at Atlanta, Jan. 15, 2011 at Dallas Cowboys, Jan. 24, 2024
  - vs. Kansas City, Jan. 15, 1967
  - vs. St. Louis Cardinals, Jan. 8, 1983
  - vs. San Francisco, Jan. 4, 1997
  - vs. New York Giants, Jan. 8, 2017

# Most Safeties

No individual safeties (one team safety, 1994)

# **PUNTING**

# Most Punts, Game

- at New York Giants, Dec. 17, 1944 10
  - vs. Boston Redskins at New York, Dec. 13, 1936
    - vs. Dallas Cowbovs. Dec. 31, 1967
    - at Washington, Dec. 24, 1972 at Chicago Bears, Jan. 23, 2011
  - vs. Minnesota, Jan. 5, 2013

#### Fewest Punts, Game

- \*\*N at Atlanta, Jan. 15, 2011
  - vs. St. Louis Cardinals, Jan. 8, 1983
    - vs. Atlanta, Jan. 4, 2003
    - at Arizona, Jan. 10, 2010
    - at San Francisco, Jan. 20, 2024
    - vs. Carolina, Jan. 12, 1997
    - at San Francisco, Jan. 3, 1999
    - vs. New York Giants, Jan. 15, 2012

    - vs. Dallas Cowboys, Jan. 11, 2015
- at Atlanta, Jan. 22, 2017

#### Highest Gross Average, Game (Min. 4 punts) 47.0

- at San Francisco, Jan. 12, 2013 (4-188) 45.3 at Washington, Jan. 10, 2016 (4-181)
- at Philadelphia, Dec. 26, 1960 (5-226)
  - \*\* Shares NFL record ## Shares Super Bowl record

5	*Pittsburgh over Bal./Ind. Colts	1975-76, 1995- <del>96, 2005</del>
5	*San Francisco over Green Bay 2	012-13, 2019, 2021, 2023
4	Dal. Cowboys over Green Bay	1982, 1993-95
5 <b>544</b> 444443333333333333	Dal. Cowboys over Green Bay Green Bay over N.Y. Giants	1939, 1944, 1961-62
4	Indianapolis over Kansas City	1995, 2003, 2006, 2013
į.	Minnesota over L.A. Rams	1969, 1974, 1976-77
À	*Oakland over Hou, Oilers/Ten, Titans	1967-68, 1980, 2002
Ž	*Philadelphia over Minnesota	1980, 2004, 2008, 2017
Ž	*San Francisco over Minnesota	1988-89, 1997, 2019
3	Buffalo over Miami	1990, 1992, 1995
ž	*Cincinnati over Buffalo	1981, 1988, 2022
3	Dal. Cowboys over San Francisco	1970-72
3	Dal. Cowboys over Minnesota	1975, 1977, 1996
သို	*Dol. Combono over Philadelphia	
3	*Dal. Cowbóys over Philadelphia	1992, 1995, 2009
3	*Dal. Cowboys over Tampa Bay	1981-82, 2022
3	*Denver over Cle. Browns	1986-87, 1989
3	Green Bay over San Francisco	1995-97
3	*Green Bay over Dallas	2014, 2016, 2023
3	*Green Bay over Dallas Hou. Oilers over L.A./S.D. Chargers	s 1960-61, 1979
ŭ	Tiod: Olloro Otor Elita, Olb: Ollargon	

CONSECUTIVE POSTSEASON WINS. VS. ONE TEAM

IIIS	1 Edillo	36420112
<u>::</u> :	*Indianapolis over Denver	2004-05, 2014
3	*Kansas City over Buffalo	2020, 2021, 2023
3	*L.A. Rams over Dallas	1983, 1985, 2018
3	*L.A. Rams over Tampa Bay	1979, 1999, 2021
3	*Miami over Kansas City	1971, 1990, 1994
3	*New England over Jacksonville	2005, 2007, 2017
3	*New England over Pittsburgh	2001, 2004, 2016
3	*New England over L.A./S.D. Chargers	2006-07, 2018
3	New Orleans over Philadelphia	2006, 2013, 2018
3	N.Y. Giants over San Francisco	1985-86, 1990
3	*Philadelphia over Atlanta	2002, 2004, 2017
3	*Philadelphia over N.Y. Giants	2006, 2008, 2022
3	Pittsburgh over Hou, Oilers	1978-79, 1989
š	*San Francisco over Chi. Bears	1984, 1988, 1994
3	*San Francisco over Dallas	1994, 2021, 2022
š	*Seattle over Washington	2005, 2007, 2012
3	*Washington over Detroit	1982, 1991, 1999
3	*Washington over Minnesota	1982, 1987, 1992
-	Tradinington over Millinosota	*—active streak
		-duve streak

# **PUNT RETURNS**

#### Most Punt Returns, Game

- \*8 at New York Giants, Dec. 17, 1944
- 6 vs. Baltimore Colts. Dec. 26, 1965
- ##6 vs. New England, Jan. 26, 1997
  - at Philadelphia, Jan. 11, 2004
  - vs. Boston Redskins at New York, Dec. 13, 1936
    - at Chicago Bears, Dec. 14, 1941
    - at Philadelphia, Dec. 26, 1960
  - vs. Dallas Cowbovs. Dec. 31, 1967
    - vs. Oakland, Jan. 14, 1968
    - vs. New York Giants, Jan. 8, 2017

# Most Yards, Punt Returns, Game

- vs. San Francisco, Jan. 4, 1997 (3 returns)
- at New York Giants, Dec. 17, 1944 (8 returns) #an vs. New England, Jan. 26, 1997 (6 returns)

# **KICKOFF RETURNS**

#### Most Kickoff Returns, Game

- at Dallas Cowboys, Jan. 16, 1983
  - at Dallas Cowboys, Jan. 14, 1996
  - at San Francisco, Jan. 3, 1999
  - at St. Louis Rams, Jan. 20, 2002
  - 6 at Dallas Cowbovs, Jan. 1, 1967
  - at Dallas Cowboys, Jan. 16, 1994
    - at Dallas Cowboys, Jan. 8, 1995
    - vs. Denver, Jan. 25, 1998
    - vs. Seattle, Jan. 4, 2004 at Arizona, Jan. 10, 2010

#### Most Yards, Kickoff Returns, Game

- at San Francisco, Jan. 3, 1999 (7 returns)
- vs. New England, Jan. 26, 1997 (4 returns)
  - at Dallas Cowboys, Jan. 16, 1983 (7 returns) at Dallas Cowboys, Jan. 14, 1996 (7 returns)

# **PENALTIES**

# Most Penalties, Game

- at Dallas Cowbovs, Jan. 14, 1996
- vs. Dallas Cowboys, Jan. 11, 2015
  - at San Francisco, Jan. 11, 1998
  - vs. Denver, Jan. 25, 1998

# Fewest Penalties, Game

- vs. 0akland, Jan. 14, 1968
  - vs. San Francisco, Jan. 4, 1997
- at San Francisco, Jan. 20, 2024
- 2 at New York Giants, Dec. 11, 1938
  - vs. Cleveland Browns, Jan. 2, 1966
  - at Dallas Cowboys, Jan. 1, 1967
  - vs. Dallas Cowbovs. Dec. 31, 1967
  - at Philadelphia, Jan. 9, 2011
  - vs. Minnesota, Jan. 5, 2013
  - vs. New York Giants, Jan. 8, 2017

# **DEFENSIVE RECORDS**

# TOTAL YARDS ALLOWED

# Fewest Net Yards Allowed, Game

- 116 vs. Boston Redskins at New York, Dec. 13, 1936
- vs. New York Giants. Dec. 31, 1961
- vs. Cleveland Browns, Jan. 2, 1966

# Most Net Yards Allowed, Game

- at San Francisco, Jan. 12, 2013
- at Arizona, Jan. 10, 2010
- at Dallas Cowbovs, Jan. 14, 2024 510

# FIRST DOWNS

# Fewest First Downs Allowed, Game

- \*6 vs. New York Giants. Dec. 31, 1961
- vs. Bos. Redskins at New York, Dec. 13, 1936 vs. Cleveland Browns, Jan. 2, 1966
- vs. New York Giants. Dec. 10, 1939
  - vs. Baltimore Colts, Dec. 26, 1965
  - vs. Detroit, Dec. 31, 1994

# Most First Downs Allowed, Game

- at Dallas Cowboys, Jan. 14, 2024
  - at Arizona, Jan. 10, 2010
    - at Atlanta, Jan. 22, 2017

#### RUSHING

#### Fewest Yards Allowed, Rushing, Game

- \* -4 vs. Detroit, Dec. 31, 1994 (15 att.)
  - vs. Atlanta, Dec. 31, 1995 (10 att.)
  - vs. Seattle, Jan. 12, 2008 (18 att.)

# Most Yards Allowed, Rushing, Game

- 323 at San Francisco, Jan. 12, 2013 (43 att.) 285
- at San Francisco, Jan. 19, 2020 (42 att.)
- 277 at Chicago Bears, Dec. 14, 1941 (48 att.)

# **PASSING**

# Fewest Opponent Passes Attempted, Game

- at San Francisco, Jan. 19, 2020 at Chicago Bears, Dec. 14, 1941
- vs. Baltimore Colts, Dec. 26, 1965 Most Opponent Passes Attempted, Game

# at San Francisco, Jan. 6, 1996 (32 comp.)

- at Dallas Cowboys, Jan. 14, 2024 (41 comp.)
- vs. Atlanta, Dec. 31, 1995 (30 comp.) 54

#### Fewest Opponent Passes Completed, Game

- at Chicago Bears, Dec. 14, 1941
  - vs. Baltimore Colts, Dec. 26, 1965 at San Francisco, Jan. 19, 2020

# Most Opponent Passes Completed, Game

- at Dallas Cowboys, Jan. 14, 2024 (60 att.)
- vs. St. Louis Cardinals, Jan. 8, 1983 (51 att.)

#### at San Francisco, Jan. 6, 1996 (65 att.) Fewest Opponent Net Yards, Passing, Game

- vs. Baltimore Colts, Dec. 26, 1965
- at Chicago Bears, Dec. 14, 1941
- at San Francisco, Jan. 19, 2020

# Most Opponent Net Yards, Passing, Game

- 392 at Atlanta, Jan. 22, 2017
- at Dallas Cowboys, Jan. 14, 2024
- at Arizona, Jan. 10, 2010

# Most Opponent Touchdown Passes, Game

- at Arizona, Jan. 10, 2010
- vs. Minnesota, Jan. 9, 2005
  - at Atlanta, Jan. 22, 2017

\* NFL record

# Super Bowl record ## Shares Super Bowl record

# BEST POSTSEASON RECORDS VS. ONE TEAM (MINIMUM FOUR GAMES) Team Opponent W L

Team	Opponent	<u>W</u> 5	L	Pct	Last Meeting
Pit.	BalC/Ind.	5	ō	1.000	2005 AFC Divisional
0ak.	Hou0/TenT	4	0	1.000	2002 AFC Championship
Phi.	Min.	4	0	1.000	2017 NFC Championship
SF	Min.	5	1	.833	2019 NFC Divisional
Buf.	Mia.	4	1	.800	2022 AFC Wild Card
Den.	NE	4	1	.800	2015 AFC Championship
Ind.	KC	4	1	.800	2018 AFC Divisional
Min.	NO	4	1	.800	2019 NFC Wild Card
NE	Ind.	4	1	.800	2014 AFC Championship
NE	Jax.	4	1	.800	2017 AFC Championship
NE	Pit.	4	1	.800	2016 AFC Championship
DalC	Phi.	3	1	.750	2009 NFC Wild Card
Det.	CleB	3	1	.750	1957 NFL Championship
GR	Saa	2	1	750	2010 NFC Divisional

HouO/Ten.T	SD	3	ī	.750	2007 AFC Wild Card
KC	TenT/Hou0	3	1	.750	2019 AFC Championship
Mia.	KC	3	1	.750	2023 AFC Wild Card
NE	Pit.	3	1	.750	2004 AFC Championship
NE	SD/LAC	3	1	.750	2018 AFC Divisional
NO	Phi.	3		.750	2018 NFC Divisional
NYG	Min	3	1	.750	2022 NFC Wild Card
0ak.	Mia.	3	1	.750	2000 AFC Divisional
Phi.	Atl.	3	1	.750	2017 NFC Divisional
Phi	ChiB	3	1	.750	2018 NFC Wild Card
Pit.	BalR	3	1	.750	2014 AFC Wild Card
Pit.	HouO/TenT			.750	2002 AFC Divisional
CE.	Mac	2	1	750	1002 NEC Divisional

Pct

#### TEAM PLAYOFF RECORDS

#### Most Opponent Passes Intercepted

- vs. New York Giants, Dec. 10, 1939
- at New York Giants, Dec. 17, 1944 vs. New York Giants. Dec. 31, 1961
- vs. New England, Jan. 26, 1997 at Seattle, Jan. 18, 2015
- vs. San Francisco, Jan. 4, 1997
- at Chicago Bears, Jan. 23, 2011 vs. Tampa Bay, Jan. 24, 2021

#### **SCORING**

#### Most Points Allowed, Game

- 51 at Arizona, Jan. 10, 2010 (51-45)
- at St. Louis Rams, Jan. 20, 2002 (45-17)
  - at San Francisco, Jan. 12, 2013 (45-31)

#### at Atlanta, Jan. 22, 2017 (44-21) Fewest Points Allowed, Game

- \*\*0 vs. New York Giants. Dec. 10, 1939

  - vs. New York Giants. Dec. 31, 1961
  - 6 vs. Boston Redskins at New York, Dec. 13, 1936
  - at New York Giants, Dec. 17, 1944
    - at New York Giants, Dec. 30, 1962
    - vs. Los Angeles Rams, Dec. 23, 1967
    - vs. Tampa Bay, Jan. 4, 1998

#### Opponent Largest Margin of Victory

- at St. Louis Rams, Jan. 20, 2002 (45-17)
- at Dallas Cowboys, Jan. 8, 1995 (35-9)
- at Atlanta, Jan. 22, 2017 (44-21)

# Most Opponent Touchdowns Scored, Game

- at Arizona, Jan. 10, 2010
  - at St. Louis Rams, Jan. 20. 2002 at San Francisco, Jan. 12, 2013
  - at Atlanta, Jan. 22, 2017
- at Dallas Cowboys, Jan. 8, 1995 at Dallas Cowboys, Jan. 14, 1996
- 9 times (last: at Dallas Cowboys, Jan. 14, 2024)

#### Most Opponent Field Goals Scored, Game

- at Washington, Dec. 24, 1972
  - at Dallas Cowboys, Jan. 16, 1983
  - at San Francisco, Jan. 3, 1999
  - vs. New York Giants, Jan. 20, 2008
  - vs. New York Giants, Jan. 15, 2012
  - vs. San Francisco, Jan. 5, 2014
  - at Dallas Cowboys, Jan. 15, 2017
  - at San Francisco, Jan. 19, 2020
- 13 times (last: vs. San Francisco, Jan. 22, 2022)

#### Most Opponent (One-Point) Points After TD, Game

- at St. Louis Rams, Jan. 20, 2002
  - at Arizona, Jan. 10, 2010
  - at San Francisco, Jan. 12, 2013
- at Dallas Cowboys, Jan. 8, 1995
- at Dallas Cowboys, Jan. 14, 1996
  - at Atlanta, Jan. 22, 2017
- at Dallas Cowboys, Jan. 16, 1983
  - vs. Denver, Jan. 25, 1998
  - vs. Minnesota, Jan. 9, 2005
  - vs. New York Giants, Jan. 15, 2012
  - at San Francisco, Jan. 19, 2020
  - vs. Tampa Bay, Jan. 24, 2021

# Most Safeties, Game

1 vs. Detroit, Dec. 31, 1994

#### **PUNTING**

#### Most Opponent Punts, Game

- vs. Boston Redskins at New York, Dec. 13, 1936
  - at New York Giants, Dec. 17, 1944
- at Chicago Bears, Jan. 23, 2011
- at New York Giants, Dec. 11, 1938
- vs. Baltimore Colts, Dec. 26, 1965
- vs. Dallas Cowboys, Dec. 31, 1967

  - vs. Detroit, Dec. 31, 1994
  - vs. New England, Jan. 26, 1997 vs. New York Giants, Jan. 8, 2017
- at New York Giants, Dec. 30, 1962
- vs. Kansas City, Jan. 15, 1967
  - at Philadelphia, Jan. 11, 2004

#### Fewest Opponent Punts, Game

- vs. St. Louis Cardinals, Jan. 8, 1983
- at Arizona, Jan. 10, 2010
- vs. New York Giants, Jan. 15, 2012
  - vs. Dallas Cowboys, Jan. 11, 2015
  - at Dallas Cowboys, Jan. 15, 2017
    - at Atlanta, Jan. 22, 2017
    - at San Francisco, Jan. 19, 2020

    - vs. Tampa Bay, Jan. 24, 2021
  - at Dallas Cowboys, Jan. 14, 2024

# Opponent Highest Gross Average, Game (Min. 4 Punts)

- at Washington, Jan. 10, 2016
- vs. Minnesota, Jan. 5, 2013
- vs. San Francisco, Jan. 22, 2022 46.8

#### **PUNT RETURNS**

## Most Opponent Punt Returns, Game

- vs. Baltimore Colts. Dec. 26, 1965
  - vs. Boston Redskins at New York, Dec. 13, 1936
- vs. New England, Jan. 26, 1997
  - at Philadelphia, Jan. 11, 2004
  - vs. New York Giants, Jan. 20, 2008
  - at Chicago Bears, Jan. 23, 2011

#### vs. Pittsburgh, Feb. 6, 2011 Most Yards, Opponent Punt Returns, Game

- at Chicago Bears, Dec. 14, 1941 (3 returns)
- vs. Boston Redskins at New York, Dec. 13, 1936 (5 returns)
- at Philadelphia, Jan. 9, 2011 (4 returns)

# KICKOFF RETURNS

#### Most Opponent Kickoff Returns, Game

- at Atlanta, Jan. 15, 2011 (232 vds.) 8 7
  - vs. Oakland, Jan. 14, 1968 (127 yds.) vs. St. Louis Cardinals, Jan. 8, 1983 (178 vds.)
  - vs. Carolina, Jan. 12, 1997 (86 yds.)
  - vs. Seattle, Jan. 4, 2004 (98 vds.)
  - vs. Seattle, Jan. 12, 2008 (105 yds.)

#### Nine times (last: vs. Pittsburgh, Feb. 6, 2011) Most Yards, Opponent Kickoff Returns, Game

- at Atlanta, Jan. 15, 2011 (8 returns)
- 186 vs. Detroit, Dec. 31, 1994 (5 returns)
- vs. St. Louis Cardinals, Jan. 8, 1983 (7 returns) 178

#### SACKS

# Most Sacks, Game (Since 1963)

- at Philadelphia, Jan. 11, 2004 8
- vs. Kansas City, Jan. 15, 1967
- at Washington, Jan. 10, 2016
- vs. Los Angeles Rams. Dec. 23, 1967
- vs. St. Louis Cardinals, Jan. 8, 1983 vs. New England, Jan. 26, 1997
- at Atlanta, Jan. 15, 2011
- at Seattle, Jan. 18, 2015
- vs. Seattle, Jan. 12, 2020

# **PENALTIES**

# Most Opponent Penalties, Game

- at Chicago Bears, Dec. 14, 1941
- at New York Giants, Dec. 17, 1944
  - at San Francisco, Jan. 6, 1996 at San Francisco, Jan. 12, 2013

# at Seattle, Jan. 18, 2015

- Fewest Opponent Penalties, Game \*\*N
  - at Philadelphia, Dec. 26, 1960 at New York Giants, Dec. 11, 1938
  - vs. New England, Jan. 26, 1997
  - vs. Seattle, Jan. 4, 2004
  - vs. San Francisco, Jan. 5, 2014
  - at San Francisco, Jan. 19, 2020
  - vs. Tampa Bay, Jan. 24, 2021
  - 12 times (last: vs. Los Angeles Rams, Jan. 16, 2021)

\*\* Shares NFL record

# **ALPHABETICAL ROSTER**

							ckers ALPHABETICAL R of 1/22/2024)		
NO.			HT			EXP	COLLEGE	HOMETOWN	HOW ACQ
23	Alexander, Jaire				2/9/1997	6	Louisville	Mint Hill, N.C.	D1-18
39	Anderson, Zayne	S			1/3/1997	1	Brigham Young	Stansbury Park, Utah	W-23 (Buf.)
35	Ballentine, Corey				4/13/1996	5	Washburn	Tecumseh, Kan.	FA-22
94	Brooks, Karl				5/8/2000	R	Bowling Green	Lansing, Mich.	D6a-23
59	Campbell, De'Vondre	LB			7/1/1993	8	Minnesota	Fort Myers, Fla.	FA-21
17	Carlson, Anders	K			6/16/1998	R	Auburn	Colorado Springs, Colo.	D6b-23
97	Clark, Kenny				10/4/1995	8	UCLA	Rialto, Calif.	D1-16
3	Clifford, Sean				7/14/1998	R	Penn State	Cincinnati, Ohio	D5a-23
57	Cox Jr., Brenton				1/30/2000	R	Florida	Stockbridge, Ga.	FA-23
31	Deguara, Josiah				2/14/1997	4	Cincinnati	Folsom, Calif.	D3-20
28	Dillon, AJ	RB			5/2/1998	4	Boston College	Groton, Mass.	D2-20
37	Doubs, Romeo				4/13/2000	2	Nevada	Los Angeles, Calif.	D4a-22
55	Enagbare, Kingsley	LB	6-4	258	1/18/2000	2	South Carolina	Atlanta, Ga.	D5-22
52	Gary, Rashan	LB	6-5	277	12/3/1997	5	Michigan	Paramus, N.J.	D1a-19
8	Heath, Malik	WR	6-2	213	3/31/2000	R	Mississippi	Jackson, Miss.	FA-23
'4	Jenkins, Elgton	G/T	6-5	311	12/26/1995	5	Mississippi State	Clarksdale, Miss.	D2-19
6	Johnson Jr., Anthony	S	6-0	205	12/2/1999	R	Iowa State	St. Petersburg, Fla.	D7c-23
3	Jones, Aaron	RB			12/2/1994	7	Texas-El Paso	El Paso, Texas	D5b-17
2	Jones, Caleb	Т			2/10/1999	2	Indiana	Indianapolis, Ind.	FA-22
5	Kraft, Tucker	TE			11/3/2000	R	South Dakota State	Timber Lake, S.D.	D3-23
0	Love, Jordan	QB			11/2/1998	4	Utah State	Bakersfield, Calif.	D1-20
8	McDuffie, Isaiah				7/21/1999	3	Boston College	Buffalo, N.Y.	D6b-21
0	Melton, Bo				5/18/1999	1	Rutgers	Egg Harbor City, N.J.	FA-22 (PS-Sea
8	Musgrave, Luke				9/2/2000	Ŕ	Oregon State	Bend, Ore.	D2a-23
1	Myers, Josh				7/16/1998	3	Ohio State	Miamisburg, Ohio	D2-21
0	Newman, Royce	G/T			8/17/1997	3	Mississippi	Nashville, III.	D4-21
3	Nijman, Yosh	T			1/2/1996	4	Virginia Tech	Maplewood, N.J.	FA-19
5	Nixon, Keisean				6/22/1997	5	South Carolina	Los Angeles, Calif.	FA-19 FA-22
2					4/12/1995	4	Azusa Pacific	Menifee, Calif.	UFA (LAR)-23
4	Orzech, Matt				7/22/1995				
	Owens, Jonathan					5	Missouri Western	St. Louis, Mo.	FA-23
1	Reed, Jayden				4/28/2000	R	Michigan State	Naperville, III.	D2b-23
5	Rhyan, Sean	G			9/13/2000	2	UCLA	San Juan Capistrano, Calif.	D3-22
2	Rochell, Robert				4/26/1998	3	Central Arkansas	Shreveport, La.	FA-23 (PS-Ca
76	Runyan, Jon	G			8/8/1997	4	Michigan	Philadelphia, Pa.	D6a-20
18	Sapp III, Benny				6/27/2000	R	Northern Iowa	Eden Prairie, Minn.	FA-23
26	Savage, Darnell				7/30/1997	5	Maryland	Bear, Del.	D1b-19
39	Sims, Ben	TE	6-5	250	5/16/2000	R	Baylor	San Antonio, Texas	W-23 (Min.)
93	Slaton, T.J.				10/3/1997	3	Florida	Plantation, Fla.	D5a-21
91	Smith, Preston				11/17/1992	9	Mississippi State	Stone Mountain, Ga.	UFA (Was.)-19
27	Taylor, Patrick	RB	6-1	217	4/29/1998	3	Memphis	Humble, Texas	FA-20
0	Tom, Zach	0L	6-4	304	3/26/1999	2	Wake Forest	Baton Rouge, La.	D4b-22
37	Valentine, Carrington	CB	6-0	189	9/9/2001	R	Kentucky	Cincinnati, Ohio	D7a-23
90	Van Ness, Lukas				7/6/2001	R	Iowa	Barrington, III.	D1-23
7	Walker, Quay	LB	6-4	241	5/8/2000	2	Georgia	Cordele, Ga.	D1a-22
3	Walker, Rasheed	Τ	6-6	324	2/13/2000	2	Penn State	Waldorf, Md.	D7c-22
)	Watson, Christian	WR	6-4	208	5/12/1999	2	North Dakota State	Tampa, Fla.	D2-22
54	Welch, Kristian	LB	6-3	240	5/24/1998	4	Iowa	Iola, Wis.	FA-23
9	Whelan, Daniel	Ρ			2/10/1999	1	UC Davis	Rancho Mirage, Calif.	FA-23
3	Wicks, Dontayvion	WR			6/16/2001	R	Virginia	Plaquemine, La.	D5b-23
1	Wilson, Emanuel				5/8/1999	R	Fort Valley State	Huntersville, N.C.	FA-23
5	Wilson, Eric	LB			9/26/1994	7	Cincinnati	Redford, Mich.	FA-22 (PS-NO
16	Wooden, Colby				12/21/2000		Auburn	Lawrenceville, Ga.	D4-23
15	Wyatt, Devonte				3/31/1998		Georgia	Decatur, Ga.	D1b-22
	,,		- 3			-	=	,	
niure	d Reserve (6)								
11 <b>1u1e</b> 1 39	Bakhtiari, David	Т	6-4	310	9/30/1991	11	Colorado	San Mateo, Calif.	D4a-13
14					4/2/1997	4	Georgia Tech		FA-21 (PS-Inc
	Davis, Tyler							Bellmore, N.Y.	FA-21 (PS-IIIC
20	Ford, Rudy	S			11/1/1994	7	Auburn	New Hope, Ala.	
21	Stokes, Eric				3/1/1999	3	Georgia	Covington, Ga.	D1-21
8	Tenuta, Luke				9/1/1999	2	Virginia Tech	Crozet, Va.	W-22 (Ind.)
13	Toure, Samori	WK	b-1	191	3/24/1998	2	Nebraska	Portland, Ore.	D7d-22
	0								
	ce Squad (17)			05.	10/01//02-	_	0 0 0	D: D 1	E4 00
1	Banks, Keshawn				12/21/1999		San Diego State	Rio Rancho, N.M.	FA-23
4	Coyle, Tyler	S			7/27/1998	1	Purdue	Windsor, Conn.	FA-23
6	DuBose, Grant	WR	6-2	201	6/20/2001	R	Charlotte	Montgomery, Ala.	D7d-23
9	Ford, Jonathan				9/29/1998	2	Miami (Fla.)	Fort Lauderdale, Fla.	D7b-22
9	Gilbert, Zyon				2/4/1999	1	Florida Atlantic	Montgomery, Ala.	FA-23
0	Johnson, Anthony				6/12/1999	R	Virginia	Hollywood, Fla.	FA-23
0	Long Jr., David				2/6/1998	5	Michigan	Los Angeles, Calif.	W-23 (Car.)
	McGough, Alex				11/19/1995		Florida International	Tampa, Fla.	FA-23
	Merriweather, Ellis				4/7/1999	Ŕ	Massachusetts	Alpharetta, Ga.	FA-23
					., . ,				
8				250	4/13/1999	2	Fresno State	Sanger Calif	W-23 (Car )
38 33 6	Mosby, Arron O'Donnell, Pat		6-3		4/13/1999 2/22/1991	10	Fresno State Miami (Fla.)	Sanger, Calif. Lake Worth, Fla.	W-23 (Car.) UFA (Chi.)-22

44	Pearson, Henry	FB	6-2 249	11/23/1999	R	Appalachian State	Paramus, N.J.	FA-23
16	Pitts, Thyrick	WR	6-2 201	4/8/2001	R	Delaware	Manassas, Va.	FA-23
98	Slayton, Chris	DL	6-4 307	8/6/1996	1	Syracuse	Crete, III.	W-22 (SF)
77	Telfort, Kadeem	T	6-7 322	11/10/1998	R	UAB	Miami, Fla.	FA-23
82	Wilson, Joel	TE	6-4 242	6/21/2000	R	Central Michigan	Petoskey, Mich.	FA-23

# **NUMERICAL ROSTER**

	2023 Green Bay Packers NUMERICAL ROSTER (as of 1/22/2024)											
NO.	NAME	POS	HT	WT	DOB	EXP	COLLEGE	HOMETOWN	HOW ACQ			
7	Quay Walker	LB			5/8/2000	2	Georgia	Cordele, Ga.	D1a-22			
8	Sean Clifford				7/14/1998	R	Penn State	Cincinnati, Ohio	D5a-23			
9	Christian Watson				5/12/1999	2	North Dakota State	Tampa, Fla.	D2-22			
10 11	Jordan Love				11/2/1998	4 R	Utah State	Bakersfield, Calif.	D1-20 D2b-23			
13	Jayden Reed Dontayvion Wicks				4/28/2000 6/16/2001	R	Michigan State Virginia	Naperville, III. Plaguemine, La.	D5b-23			
17	Anders Carlson	K			6/16/1998	R	Auburn	Colorado Springs, Colo.	D6b-23			
18	Malik Heath	WR			3/31/2000	R	Mississippi	Jackson, Miss.	FA-23			
19	Daniel Whelan	Ρ			2/10/1999	1	UC Davis	Rancho Mirage, Calif.	FA-23			
22	Robert Rochell	CB			4/26/1998	3	Central Arkansas	Shreveport, La.	FA-23 (PS-Car.)			
23 25	Jaire Alexander				2/9/1997	6 5	Louisville	Mint Hill, N.C. Los Angeles, Calif.	D1-18 FA-22			
25 26	Keisean Nixon Darnell Savage				6/22/1997 7/30/1997	5 5	South Carolina Maryland	Bear, Del.	D1b-19			
27	Patrick Taylor				4/29/1998	3	Memphis	Humble, Texas	FA-20			
28	AJ Dillon	RB			5/2/1998	4	Boston College	Groton, Mass.	D2-20			
31	Emanuel Wilson				5/8/1999	R	Fort Valley State	Huntersville, N.C.	FA-23			
33	Aaron Jones				12/2/1994	7	Texas-El Paso	El Paso, Texas	D5b-17			
34	Jonathan Owens				7/22/1995	5	Missouri Western	St. Louis, Mo.	FA-23			
35 36	Corey Ballentine Anthony Johnson Jr.				4/13/1996 12/2/1999	5 R	Washburn Iowa State	Tecumseh, Kan. St. Petersburg, Fla.	FA-22 D7c-23			
37	Carrington Valentine				9/9/2001	R	Kentucky	Cincinnati, Ohio	D7a-23			
39	Zayne Anderson	S			1/3/1997	1	Brigham Young	Stansbury Park, Utah	W-23 (Buf.)			
42	Matt Orzech	LS	6-3	245	4/12/1995	4	Azusa Pacific	Menifee, Calif.	UFA (LAR)-23			
45	Eric Wilson	LB			9/26/1994	7	Cincinnati	Redford, Mich.	FA-22 (PS-NO)			
48	Benny Sapp III	S			6/27/2000	R	Northern Iowa	Eden Prairie, Minn.	FA-23			
50 52	Zach Tom	OL LB			3/26/1999 12/3/1997	2 5	Wake Forest Michigan	Baton Rouge, La. Paramus, N.J.	D4b-22 D1a-19			
54	Rashan Gary Kristian Welch	LB			5/24/1998	4	lowa	lola, Wis.	FA-23			
55	Kingsley Enagbare	LB			1/18/2000	2	South Carolina	Atlanta, Ga.	D5-22			
57	Brenton Cox Jr.	LB			1/30/2000	R	Florida	Stockbridge, Ga.	FA-23			
58	Isaiah McDuffie	LB			7/21/1999	3	Boston College	Buffalo, N.Y.	D6b-21			
59	De'Vondre Campbell				7/1/1993	8	Minnesota	Fort Myers, Fla.	FA-21			
63 70	Rasheed Walker	T C/T			2/13/2000 8/17/1997	2	Penn State	Waldorf, Md.	D7c-22 D4-21			
70 71	Royce Newman Josh Myers	C/G			7/16/1998	3	Mississippi Ohio State	Nashville, III. Miamisburg, Ohio	D2-21			
72	Caleb Jones	T			2/10/1999	2	Indiana	Indianapolis, Ind.	FA-22			
73	Yosh Nijman	Ť			1/2/1996	4	Virginia Tech	Maplewood, N.J.	FA-19			
74	Elgton Jenkins	G/T			12/26/1995	5	Mississippi State	Clarksdale, Miss.	D2-19			
75	Sean Rhyan	G			9/13/2000	2	UCLA	San Juan Capistrano, Calif.	D3-22			
76 80	Jon Runyan Bo Melton	G			8/8/1997 5/18/1999	1	Michigan Rutgers	Philadelphia, Pa.	D6a-20 FA-22 (PS-Sea.)			
81	Josiah Deguara				2/14/1997	4	Cincinnati	Egg Harbor City, N.J. Folsom, Calif.	D3-20			
85	Tucker Kraft	TE			11/3/2000	R	South Dakota State	Timber Lake, S.D.	D3-23			
87	Romeo Doubs	WR			4/13/2000	2	Nevada	Los Angeles, Calif.	D4a-22			
88	Luke Musgrave	TE			9/2/2000	R	Oregon State	Bend, Ore.	D2a-23			
89	Ben Sims	TE			5/16/2000	R	Baylor	San Antonio, Texas	W-23 (Min.)			
90 91	Lukas Van Ness Preston Smith	LB LB			7/6/2001 11/17/1992	R 9	lowa Mississippi State	Barrington, III.	D1-23			
93	T.J. Slaton				10/3/1997	3	Mississippi State Florida	Stone Mountain, Ga. Plantation, Fla.	UFA (Was.)-19 D5a-21			
94	Karl Brooks	DL			5/8/2000	R	Bowling Green	Lansing, Mich.	D6a-23			
95	Devonte Wyatt	DL			3/31/1998	2	Georgia	Decatur, Ga.	D1b-22			
96	Colby Wooden	DL				R	Auburn	Lawrenceville, Ga.	D4-23			
97	Kenny Clark	DL	6-3	314	10/4/1995	8	UCLA	Rialto, Calif.	D1-16			
Injure 20	d Reserve (6) Rudy Ford	S	6-0	210	11/1/1994	7	Auburn	New Hope, Ala.	FA-22			
20	Eric Stokes	CB			3/1/1999	3	Georgia	New Hope, Ala. Covington, Ga.	D1-21			
69	David Bakhtiari	Т			9/30/1991	11	Colorado	San Mateo, Calif.	D4a-13			
78	Luke Tenuta	Ť			9/1/1999	2	Virginia Tech	Crozet, Va.	W-22 (Ind.)			
83	Samori Toure				3/24/1998	2	Nebraska	Portland, Ore.	D7d-22			
84	Tyler Davis	TE	6-4	252	4/2/1997	4	Georgia Tech	Bellmore, N.Y.	FA-21 (PS-Ind.)			
Dracti	ce Squad (17)						•					
2	Alex McGough	QB	6-3	214	11/19/1995	1	Florida International	Tampa, Fla.	FA-23			
16	Pat O'Donnell	P			2/22/1991		Miami (Fla.)	Lake Worth, Fla.	UFA (Chi.)-22			
16	Thyrick Pitts				4/8/2001	R	Delaware	Manassas, Va.	FA-23			
24	Tyler Coyle	S	6-1	209	7/27/1998	1	Purdue	Windsor, Conn.	FA-23			
29	Zyon Gilbert	CB			2/4/1999	1	Florida Atlantic	Montgomery, Ala.	FA-23			
30	David Long Jr. Ellis Merriweather				2/6/1998	5 D	Michigan Massachusetts	Los Angeles, Calif.	W-23 (Car.)			
38	Anthony Johnson	CB			4/7/1999 6/12/1999	R R	Massachusetts Virginia	Alpharetta, Ga. Hollywood, Fla.	FA-23 FA-23			
40			0-2	درارا	011211000	11			1 A-23			
40 44			6-2	249	11/23/1999	R	Appalachian State	Paramus, N.J.	FA-23			
40 44 51	Henry Pearson Keshawn Banks	FB LB			11/23/1999 12/21/1999		Appalachian State San Diego State	Paramus, N.J. Rio Rancho, N.M.	FA-23 FA-23			

56	Kenneth Odumegwu	LB	6-6 25	9 11/29/2000	R	NFL International	Lagos, Nigeria	FA-23
77	Kadeem Telfort	Τ	6-7 32	2 11/10/1998	R	UAB	Miami, Fla.	FA-23
82	Joel Wilson	TE	6-4 24	2 6/21/2000	R	Central Michigan	Petoskey, Mich.	FA-23
86	Grant DuBose	WR	6-2 20	1 6/20/2001	R	Charlotte	Montgomery, Ala.	D7d-23
98	Chris Slayton	DL	6-4 30	7 8/6/1996	1	Syracuse	Crete, III.	W-22 (SF)
99	Jonathan Ford	DL	6-5 33	8 9/29/1998	2	Miami (Fla.)	Fort Lauderdale, Fla.	D7b-22

# **POSITIONAL ROSTER**

NO.	NAME	POS.	HT.	WT.	AGE	EXP.	COLLEGE	HOMETOWN	HOW ACQ.
					011	ARTERI	BACKS (2)		
8	Clifford, Sean	QB	6-2	218	25	R	Penn State	Cincinnati, Ohio	D5a-23
10	Love, Jordan	QB	6-4	219	25	4	Utah State	Bakersfield, Calif.	D1-20
27	Taylor, Patrick	RB	6-1	217	25	NNING I	BACKS (4) Memphis	Humble, Texas	FA-20
28	Dillon, AJ	RB	6-0	247	25	4	Boston College	Groton, Mass.	D2-20
31	Wilson, Emanuel	RB	5-10	226	24	R	Fort Valley State	Huntersville, N.C.	FA-23
33	Jones, Aaron	RB	5-9	208	29	7	Texas-El Paso	El Paso, Texas	D5b-17
9	Watson, Christian	WR	6-4	208	24	DE RECE 2	North Dakota State	Tampa, Fla.	D2-22
11	Reed, Javden	WR	5-11	187	23	Ŕ	Michigan State	Naperville, III.	D2b-23
13	Wicks, Dontayvion	WR	6-1	206	22	R	Virginia	Plaquemine, La.	D5b-23
18	Heath, Malik	WR	6-2	213	23	R	Mississippi	Jackson, Miss.	FA-23
80 87	Melton, Bo Doubs, Romeo	WR WR	5-11 6-2	189 204	24 23	1 2	Rutgers Nevada	Egg Harbor City, N.J. Los Angeles, Calif.	FA-22 (PS-Sea.) D4a-22
0/	Doubs, Rollied	WIN	0-2	204			NDS (4)	LOS Aligeles, Galli.	D4d-22
81	Deguara, Josiah	TE	6-2	238	26	4	Cincinnati	Folsom, Calif.	D3-20
85	Kraft, Tucker	TE	6-5	259	23	R	South Dakota State	Timber Lake, S.D.	D3-23
88	Musgrave, Luke	TE TF	6-6 6-5	253 250	23 23	R R	Oregon State	Bend, Ore.	D2a-23
89	Sims, Ben	10	0-0	200			Baylor E LINE (9)	San Antonio, Texas	W-23 (Min.)
50	Tom, Zach	OL	6-4	304	24	2	Wake Forest	Baton Rouge, La.	D4b-22
63	Walker, Rasheed	T	6-6	324	23	2	Penn State	Waldorf, Md.	D7c-22
70	Newman, Royce	G/T	6-5	310	26	3	Mississippi	Nashville, III.	D4-21
71 72	Myers, Josh Jones, Caleb	C/G T	6-5 6-9	310 370	25 24	3 2	Ohio State Indiana	Miamisburg, Ohio Indianapolis, Ind.	D2-21 FA-22
73	Nijman, Yosh	Ť	6-7	314	28	4	Virginia Tech	Maplewood, N.J.	FA-22 FA-19
74	Jenkins, Elgton	G/T	6-5	311	28	5	Mississippi State	Clarksdale, Miss.	D2-19
75	Rhyan, Sean	G	6-5	321	23	2	UCLA	San Juan Capistrano, Calif.	D3-22
76	Runyan, Jon	G	6-4	307	26	4	Michigan	Philadelphia, Pa.	D6a-20
7	Walker, Quay	LB	6-4	241	23	NEBACK 2	ERS (10) Georgia	Cordele, Ga.	D1a-22
45	Wilson, Eric	LB	6-1	230	29	7	Cincinnati	Redford, Mich.	FA-22 (PS-NO)
52	Gary, Rashan	LB	6-5	277	26	5	Michigan	Paramus, N.J.	D1a-19
54	Welch, Kristian	LB LB	6-3 6-4	240 258	25 24	4	lowa	Iola, Wis.	FA-23 D5-22
55 57	Enagbare, Kingsley Cox Jr., Brenton	I B	6-4	250	23	R	South Carolina Florida	Atlanta, Ga. Stockbridge, Ga.	FA-23
58	McDuffie, Isaiah	LB	6-1	227	24	3	Boston College	Buffalo, N.Y.	D6b-21
59	Campbell, De'Vondre	LB	6-4	232	30	8	Minnesota	Fort Myers, Fla.	FA-21
90	Van Ness, Lukas	LB I B	6-5 6-5	272 265	22 31	R 9	lowa	Barrington, III.	D1-23
91	Smith, Preston	LD	0-0	200		-	Mississippi State BACKS (10)	Stone Mountain, Ga.	UFA (Was.)-19
22	Rochell, Robert	CB	6-0	193	25	3	Central Arkansas	Shreveport, La.	FA-23 (PS-Car.)
23	Alexander, Jaire	CB	5-10	196	26	6	Louisville	Mint Hill, N.C.	D1-18
25	Nixon, Keisean	CB	5-10	200	26	5	South Carolina	Los Angeles, Calif.	FA-22
26 34	Savage, Darnell	S S	5-11 5-11	198 210	26 28	5 5	Maryland Missouri Western	Bear, Del.	D1b-19 FA-23
35	Owens, Jonathan Ballentine, Corey	CB	5-11	196	27	5	Washburn	St. Louis, Mo. Tecumseh, Kan.	FA-23
36	Johnson Jr., Anthony	S	6-0	205	24	Ř	Iowa State	St. Petersburg, Fla.	D7c-23
37	Valentine, Carrington	CB	6-0	189	22	R	Kentucky	Cincinnati, Ohio	D7a-23
39	Anderson, Zayne	S S	6-2 5-11	206 200	27 23	1 R	Brigham Young	Stansbury Park, Utah	W-23 (Buf.)
48	Sapp III, Benny	3	5-11	200			Northern Iowa E LINE (5)	Eden Prairie, Minn.	FA-23
93	Slaton, T.J.	DL	6-4	330	26	3	Florida	Plantation, Fla.	D5a-21
94	Brooks, Karl	DL	6-3	296	23	R	Bowling Green	Lansing, Mich.	D6a-23
95	Wyatt, Devonte	DL	6-3	304	25	2	Georgia	Decatur, Ga.	D1b-22
96 97	Wooden, Colby	DL DI	6-4 6-3	273 314	23 28	R 8	Auburn	Lawrenceville, Ga.	D4-23
9/	Clark, Kenny	UL	0-3	314			UCLA ISTS (3)	Rialto, Calif.	D1-16
17	Carlson, Anders	К	6-5	219	25	R	Auburn	Colorado Springs, Colo.	D6b-23
19	Whelan, Daniel	Р	6-5	216	24	1	UC Davis	Rancho Mirage, Calif.	FA-23
42	Orzech, Matt	LS	6-3	245	28	4	Azusa Pacific	Menifee, Calif.	UFA (LAR)-23

# CURRENT HOW BUILT

			N. I. C. C.		
YEAR	DRAFTEES (33)	FREE AGENTS (6)	COLLEGE FREE AGENTS (6)	TRADES/WAIVERS (2)	PRACTICE SQUAD (6)
2016	DL Kenny Clark (1)				
2017	RB Aaron Jones (5b)				
2018	CB Jaire Alexander (1)				
2019	LB Rashan Gary (1a) S Darnell Savage (1b) G/T Elgton Jenkins (2)	LB Preston Smith (UFA Was19)	T Yosh Nijman (FA-19)		
2020	QB Jordan Love (1) RB AJ Dillon (2) TE Josiah Deguara (3) G Jon Runyan (6a)		RB Patrick Taylor (FA-20)		
2021	C/G Josh Myers (2) G/T Royce Newman (4) DL T.J. Slaton (5a) LB Isaiah McDuffie (6b)	LB De'Vondre Campbell (FA-21)			
2022	LB Quay Walker (1a) DL Devonte Wyatt (1b) WR Christian Watson (2) G Sean Rhyan (3) WR Romeo Doubs (4a) DL Zach Tom (4b) LB Kingsley Enagbare (5) T Rasheed Walker (7c)	CB Keisean Nixon (FA-22)	T Caleb Jones (FA-22)		CB Corey Ballentine (FA-22) WR Bo Melton (FA-22 PS-Sea.) LB Eric Wilson (FA-22 PS-NO)
2023	LB Lukas Van Ness (1) TE Luke Musgrave (2a) WM Jayden Reed (2b) TE Tucker Kraft (3) DL Colby Wooden (4) OB Sean Clifford (5a) WM Dontayvion Wicks (5b) DL Karl Brooks (6a) K Anders Carlson (6b) CR Carrington Valentine (7a) S Anthony Johnson Jr. (7c)	LS Matt Orzech (UFA LAR -23) S. Jonathan Owens (FA-23) P. Daniel Whelan (FA-23)	LB Brenton Cox Jr. (FA-23) WR Malik Heath (FA-23) RB Emanuel Wilson (FA-23)	S Zayne Anderson (W-23 But.) TE Ben Sims (W-23 Min.)	CB Robert Rochell (FA-23 PS-Car.) S Benny Sapp III (FA-23) LB Kristian Welch (FA-23)

# **DEPTH CHART**

Unofficial, Jan. 16, 2024

$\sim$	гг	NΙC	
	FF	v.	١г

				OFFENSE		
WR:	9	Christian Watson	<u>18</u>	Malik Heath		
WR:	87	Romeo Doubs	<u>13</u>	<b>Dontayvion Wicks</b>		
LT:	63	Rasheed Walker	73	Yosh Nijman		
LG:	74	Elgton Jenkins	70	Royce Newman		
C:	71	Josh Myers	76	Jon Runyan		
RG:	76	Jon Runyan	75	Sean Rhyan		
RT:	50	Zach Tom	72	Caleb Jones		
TE:	<u>85</u>	Tucker Kraft	88	Luke Musgrave	81	Josiah Deguara
					<u>89</u>	Ben Sims
WR:	<u>11</u>	Jayden Reed	80	Bo Melton		
QB:	10	Jordan Love	<u>8</u>	Sean Clifford		
RB:	33	Aaron Jones	28	AJ Dillon	27	Patrick Taylor
					<u>31</u>	Emanuel Wilson
				DEFENSE		
DE:	97	Kenny Clark	<u>96</u>	Colby Wooden		
NT:	93	T.J. Slaton	94	Karl Brooks		
DE:	95	Devonte Wyatt	94	Karl Brooks		
OLB:	91	Preston Smith	90	Lukas Van Ness		
ILB:	59	De'Vondre Campbell	58	Isaiah McDuffie	54	Kristian Welch
ILB:	7	Quay Walker	45	Eric Wilson		
OLB:	52	Rashan Gary	55	Kingsley Enagbare	<u>57</u>	Brenton Cox Jr.
CB:	23	Jaire Alexander	25	Keisean Nixon	22	Robert Rochell
CB:	<u>37</u>	Carrington Valentine	35	Corey Ballentine		
S:	26	Darnell Savage	<u>36</u>	Anthony Johnson Jr.	<u>48</u>	Benny Sapp III
S:	34	Jonathan Owens	39	Zayne Anderson		
			CD	CCIAL TEARAC		

# SPECIAL TEAMS

K:	<u>17</u>	Anders Carlson		
P:	19	Daniel Whelan		
H:	19	Daniel Whelan		
PR:	25	Keisean Nixon	<u>11</u>	Jayden Reed
KR:	25	Keisean Nixon	<u>11</u>	Jayden Reed
LS:	42	Matt Orzech		
## Roo	kies a	re underlined ##		

# **COACH LOCATIONS AT LAMBEAU FIELD**

- ▶Coaches' Box: Joe Barry (defensive coordinator), Adam Stenavich (offensive coordinator), Ryan Downard (defensive backs), Ryan Mahaffey (assistant offensive line), Connor Lewis (assistant quarterbacks), Tim Lester (senior analyst), Wendel Davis (defensive quality control), Ramsen Golpashin (offensive quality control), Rob Grosso (offensive quality control) and Justin Hood (defensive quality control).
- ▶Sideline: Rich Bisaccia (assistant head coach/special teams coordinator), Chris Gizzi (strength & conditioning coordinator), Greg Williams (passing game coordinator - defense), Jerry Montgomery (defensive line/running game coordinator), Jason Vrable (wide receivers/passing game coordinator), Luke Butkus (offensive line), Tom Clements (quarterbacks), John Dunn (tight ends), Kirk Olivadotti (inside linebackers), Jason Rebrovich (pass rush specialist), Ben Sirmans (running backs), Byron Storer (assistant special teams), Kyle Wilber (special teams quality control), Quinshon Odom (coaching assistant - minority fellowship), Thadeus Jackson (strength & conditioning assistant), Mark Lovat (strength & conditioning assistant) and Grant Thorne (strength & conditioning assistant).

\*Locations may vary in away stadiums

# **GAME-BY-GAME STARTERS**

					20	123 REGULAR	SEASON						
						OFFENSI							
DATE	OPPONENT	WR	WR	LT	LG	С	RG	RT	TE	TE	WR	QB	RB
9/10	at Chicago	M. Heath	J. Reed	D. Bakhtiari	E. Jenkins	J. Myers	J. Runyan	Z. Tom	L. Musgrave	J. Deguara		J. Love	A. Jones
9/17	at Atlanta	R. Doubs	D. Wicks	R. Walker	E. Jenkins	J. Myers	J. Runyan	Z. Tom	L. Musgrave	J. Deguara		J. Love	A. Dillon
9/24	New Orleans	R. Doubs	D. Wicks	R. Walker	R. Newman	J. Myers	J. Runyan	Z. Tom	J. Deguara		J. Reed	J. Love	A. Dillon
9/28	Detroit	C. Watson	R. Doubs	R. Walker	R. Newman	J. Myers	J. Runyan	Z. Tom	L. Musgrave		J. Reed	J. Love	A. Jones
10/9	at Las Vegas	C. Watson	R. Doubs	R. Walker	E. Jenkins	J. Myers	J. Runyan	Z. Tom	L. Musgrave		J. Reed	J. Love	A. Dillon
10/22	at Denver	R. Doubs	J. Reed	R. Walker	E. Jenkins	J. Myers	J. Runyan	Z. Tom	L. Musgrave		C. Watson	J. Love	A. Jones
10/29	Minnesota	C. Watson	J. Reed	R. Walker	E. Jenkins	J. Myers	J. Runyan	Z. Tom	L. Musgrave		R. Doubs	J. Love	A. Jones
11/5	L.A. Rams	C. Watson	J. Reed	Y. Nijman	E. Jenkins	J. Myers	J. Runyan	Z. Tom	L. Musgrave		R. Doubs	J. Love	A. Jones
11/12	at Pittsburgh	C. Watson	R. Doubs	R. Walker	E. Jenkins	J. Myers	J. Runyan	Z. Tom	L. Musgrave	T. Kraft		J. Love	A. Jones
11/19	L.A. Chargers	C. Watson	J. Reed	R. Walker	E. Jenkins	J. Myers	J. Runyan	Z. Tom	L. Musgrave		R. Doubs	J. Love	A. Jones
11/23	at Detroit	R. Doubs	J. Reed	R. Walker	E. Jenkins	J. Myers	J. Runyan	Z. Tom	T. Kraft		C. Watson	J. Love	A. Dillon
12/3	Kansas City	C. Watson	J. Reed	R. Walker	E. Jenkins	J. Myers	J. Runyan	Z. Tom	T. Kraft		R. Doubs	J. Love	A. Dillon
12/11	at N.Y. Giants	D. Wicks	J. Reed	R. Walker	E. Jenkins	J. Myers	J. Runyan	Z. Tom	T. Kraft		R. Doubs	J. Love	A. Dillon
12/17	Tampa Bay	R. Doubs		R. Walker	E. Jenkins	J. Myers	J. Runyan	Z. Tom	T. Kraft	J. Deguara	D. Wicks	J. Love	A. Jones
12/24	at Carolina	R. Doubs		R. Walker	E. Jenkins	J. Myers	J. Runyan	Z. Tom	T. Kraft	B. Sims	D. Wicks	J. Love	A. Jones
12/31	at Minnesota	R. Doubs	J. Reed	R. Walker	E. Jenkins	J. Myers	J. Runyan	Z. Tom	T. Kraft/ B. Sims		B. Melton	J. Love	A. Jones
1/7	Chicago	R. Doubs	D. Wicks	R. Walker	E. Jenkins	J. Myers	J. Runyan	Z. Tom	T. Kraft		J. Reed	J. Love	A. Jones

						2023	REGULAR SEAS	ON					
							DEFENSE						
DATE	OPPONENT	DE	NT	DE	OLB	ILB	ILB	OLB	СВ	СВ	СВ	s	s
9/10	at Chicago	K. Clark	T. Slaton		P. Smith	D. Campbell	Q. Walker	K. Enagbare	J. Alexander	R. Douglas	K. Nixon	D. Savage	R. Ford
9/17	at Atlanta	K. Clark	T. Slaton		P. Smith	D. Campbell	Q. Walker	K. Enagbare	J. Alexander	R. Douglas	K. Nixon	D. Savage	R. Ford
9/24	New Orleans	K. Clark	T. Slaton	D. Wyatt	P. Smith	D. Campbell	Q. Walker	K. Enagbare	C. Valentine	R. Douglas		D. Savage	R. Ford
9/28	Detroit	K. Clark	T. Slaton	D. Wyatt	P. Smith	I. McDuffie	Q. Walker	K. Enagbare	C. Valentine	R. Douglas		D. Savage	R. Ford
10/9	at Las Vegas	K. Clark	T. Slaton		P. Smith	I. McDuffie	Q. Walker	R. Gary	J. Alexander	R. Douglas	K. Nixon	D. Savage	R. Ford
10/22	at Denver	K. Clark	T. Slaton		P. Smith	I. McDuffie	Q. Walker	R. Gary	R. Douglas	C. Valentine	K. Nixon	D. Savage	R. Ford
10/29	Minnesota	K. Clark	T. Slaton		P. Smith	D. Campbell	Q. Walker	R. Gary	J. Alexander	R. Douglas	K. Nixon	J. Owens	R. Ford
11/5	L.A. Rams	K. Clark	T. Slaton		P. Smith	D. Campbell	I. McDuffie	R. Gary	J. Alexander	C. Valentine	K. Nixon	J. Owens	A. Johnson Jr.
11/12	at Pittsburgh	K. Clark	T. Slaton		P. Smith	D. Campbell	I. McDuffie	R. Gary	C. Ballentine	C. Valentine	K. Nixon	J. Owens	R. Ford
11/19	L.A. Chargers	K. Clark	T. Slaton		P. Smith	D. Campbell	Q. Walker	R. Gary	C. Ballentine	C. Valentine	K. Nixon	J. Owens	A. Johnson Jr.
11/23	at Detroit	K. Clark	T. Slaton	D. Wyatt	P. Smith	I. McDuffie	Q. Walker	R. Gary	C. Ballentine	C. Valentine		J. Owens	A. Johnson Jr.
12/3	Kansas City	K. Clark	T. Slaton		P. Smith	D. Campbell	Q. Walker	R. Gary	C. Ballentine	C. Valentine	K. Nixon	J. Owens	D. Savage
12/11	at N.Y. Giants	K. Clark	T. Slaton		P. Smith	D. Campbell	I. McDuffie	R. Gary	K. Nixon	C. Ballentine	C. Valentine	D. Savage	J. Owens
12/17	Tampa Bay	K. Clark	T. Slaton		P. Smith	D. Campbell	Q. Walker	R. Gary	C. Valentine	E. Stokes	K. Nixon	J. Owens	R. Ford
12/24	at Carolina	K. Clark	T. Slaton	D. Wyatt	P. Smith	Q. Walker	-	R. Gary	J. Alexander	E. Stokes	K. Nixon	A. Johnson Jr.	J. Owens
12/31	at Minnesota	K. Clark	T. Slaton		P. Smith	Q. Walker	I. McDuffie	R. Gary	K. Nixon	C. Ballentine	C. Valentine	J. Owens	D. Savage
1/7	Chicago	K. Clark	T. Slaton	D. Wyatt	P. Smith	Q. Walker	D. Campbell	R. Gary	J. Alexander	C. Valentine	-	D. Savage	J. Owens

Rookies <u>underlined</u>.

# **GAME-BY-GAME STARTERS**

						2023 POSTS	EASON						
						OFFENS	E						
DATE	OPPONENT	WR	TE	LT	LG	С	RG	RT	TE	WR	WR	QB	RB
1/14	at Dallas	R. Doubs	T. Kraft	R. Walker	E. Jenkins	J. Myers	J. Runyan	Z. Tom	L. Musgrave	D. Wicks		J. Love	A. Jones
1/20	at San Francisco	R. Doubs	T. Kraft	R. Walker	E. Jenkins	J. Myers	J. Runyan	Z. Tom		J. Reed	D. Wicks	J. Love	A. Jones

	2023 POSTSEASON												
						DEFE	ISE						
DATE	OPPONENT	DE	NT	DE	OLB	ILB	ILB	OLB	СВ	СВ	СВ	S	s
1/14	at Dallas	K. Clark	T. Slaton		P. Smith	D. Campbell	Q. Walker	R. Gary	J. Alexander	C. Valentine	K. Nixon	D. Savage	J. Owens
1/20	at San Francisco	K. Clark	T. Slaton	D. Wyatt	P. Smith	I. McDuffie	Q. Walker	R. Gary	J. Alexander	C. Valentine		D. Savage	J. Owens

Rookies <u>underlined</u>.

# **PLAYER PARTICIPATION**

	AT CHI	ΔΤ ΔΤΙ	NO	2023 R	ATIV	AT DEN	MIN	N BAY	AT PIT	RS PLA	YER PA AT DET	RTICIP KC	ATION AT NYG	ТВ	AT CAP	AT MIN	Сні				Ŧ
PLAYERS	9/10	9/17	9/24	9/28	10/9	10/22	10/29	11/5	11/12	11/19	11/23	12/3	12/11	12/17	12/24	12/31	1/7	GP	GS	DNF	PI
A. Ajiake	NOT	NOT	NOT	NOT	NOT	NOT	NOT	NOT	NOT	PS	PS	PS	NOT	NOT	NOT	NOT	NOT	0	0	0	i
J. Alexander	CB	CB	GXGI	GXGI	CB	GXGI	CB	CB	GXGI	GXGI	GXGI	GXGI	GXGI	GXGI	CB	SUS/T	CB	7	7	0	1
A. Allen	PS	NOT	NOT	NOT	NOT	NOT	NOT	NOT	NOT	NOT	NOT	NOT	NOT	NOT	NOT	NOT	NOT	0	0	0	1
Z. Anderson D. Bakhtiari	N	N GXGI	GXGI	GXGI	GXGI	GXGI	N	P IR	IR	IR.	P IR	P IR	P IR	IR	IR	IR	P	10	0	0	
C. Ballentine	LT PS	PS	GXGI P	IR P	IR P	IR PS	IR P	P	CB	CB	CB	CB	CB	P	P	CB	IR P	14	6	0	t
K. Banks	PS	PS	PS	PS	PS	PS	PS	PS	PS	PS	PS	PS	PS	PS	PS	PS	PS	0	0	0	ľ
K. Brooks	P	P	P	P	P	P	P	P	P	P	P	P	P	P	P	P	P	17	0	0	T
D. Campbell	ILB	ILB	ILB	GXGI	GXGI	GXGI	ILB	ILB	ILB	ILB	GXGI	ILB	ILB	ILB	GXGI	GXGI	ILB	11	11	0	
A. Carlson	P	P	P	P	P	P	P	P	P	P	P	P	P	P	P	P	P	17	0	0	1
K. Clark	DE	DE	DE	DE	DE	DE	DE	DE	DE	DE	DE	DE	DE	DE	DE	DE	DE	17	17	0	1
S. Clifford	P N	X N	X	X N	X P	X P	X N	X N	X N	X	X P	X N	X	X N	X N	P N	X N	2	0	15	1
B. Cox Jr. T. Covle	NOT	NOT	NOT	NOT	NOT	NOT	NOT	NOT	NOT	NOT	NOT	NOT	NOT	NOT	NOT	NOT	PS	4	0	0	1
T. Davis	IR	IR	IR	IR	IR	IR	IR	IR	IR	IR	IR	IR	IR	IR	IR	IR	IR	0	0	0	ť
J. Deguara	TE	TE	TE	P	P	P	P	P	P	P	GXGI	GXGI	P	TE	P	P	P	15	4	0	T
A. Dillon	P	RB	RB	P	RB	P	P	P	P	P	RB	RB	RB	GXGI	P	P	GXGI	15	6	0	
R. Doubs	P	WR	WR	WR	WR	WR	WR	WR	WR	WR	WR	WR	WR	WR	WR	WR	WR	17	16	0	T
R. Douglas	CB	CB	CB	CB	CB	CB	CB	NOT	NOT	NOT	NOT	NOT	NOT	NOT	NOT	NOT	NOT	7	7	0	1
K. Drake	NOT	NOT	NOT	NOT	NOT	NOT	NOT	NOT	NOT	NOT	NOT	NOT	Х	P	PS	PS	PS	1	0	1	1
G. DuBose	PS OLB	PS OLB	PS OLB	PS OLB	PS P	PS P	PS P	PS P	PS P	PS P	PS P	PS P	PS P	PS P	PS P	PS P	N P	17	0	0	
K. Enagbare J. Ford	PS	PS	PS	PS	PS	PS	PS	PS	PS	PS	PS	PS	PS	PS	PS	PS	PS	0	0	0	ď
J. FOID B. Ford	S	S	S	S	S	S	S	GXGI	S	GXGI	GXGI	P	P	S	P	P	IR	13		0	Ŧ,
I. Gaines	P	P	PS	PS	PS	PS	PS	P	P	NOT	NOT	NOT	NOT	NOT	NOT	NOT	NOT	4	0	0	i
R. Gary	P	P	P	P	OLB	OLB	OLB	OLB	OLB	OLB	OLB	OLB	OLB	OLB	OLB	OLB	OLB	17	13	0	Т
Z. Gilbert	NOT	NOT	NOT	NOT	NOT	NOT	PS	PS	PS	PS	PS	PS	PS	PS	PS	PS	PS	0	0	0	
M. Heath	WR	P	P	N	N	N	N	Р	Р	P	P	Р	Р	P	Р	P	P	13	1	0	1
J. Hollins	P	P	Р	P	NOT	NOT	NOT	NOT	NOT	NOT	NOT	NOT	NOT	NOT	NOT	NOT	NOT	4	0	0	1
E. Jenkins	LG	LG	GXGI	GXGI	LG	LG	LG	LG	LG	LG	LG	LG	LG	LG	LG	LG	LG	15	15	0	
A. Johnson Jr.	NOT	NOT	N	N	N	P PS	P PS	S PS	P PS	S PS	S PS	P PS	P PS	P	NOT	P NOT	P	12	0	0	1
A. Johnson A. Jones	NO I	GXGI	NOT	NOT RB	NOT	RB	RB	PS RR	PS RB	RB	GXGI	GXGI	GXGI	NO I	NO I	NO I	PS RR	11	11	0	ľ
C. Jones	N N	N	Х	P P	N	N	N N	N	N	N	N	N	N	N	N N	N	N	1	0	1	1
M. Jordan	PS	PS	PS	PS	PS	PS	PS	PS	PS	PS	PS	PS	PS	PS	PS	PS	PS	0	0	0	ď
K. Kelly	NOT	NOT	NOT	NOT	NOT	NOT	NOT	NOT	NOT	N	P	X	N	NOT	NOT	NOT	NOT	1	0	1	
T. Kraft	P	P	P	P	P	P	Р	Р	TE	Р	TE	TE	TE	TE	TE	TE	TE	17	8	0	
D. Leavitt	P	P	P	P	P	P	P	Р	Р	P	NOT	NOT	NOT	NOT	NOT	NOT	NOT	10	0	0	T
D. Long Jr.	NOT	NOT	NOT	NOT	NOT	NOT	NOT	NOT	NOT	NOT	NOT	NOT	Х	Р	Р	P	NOT	3	0	1	1
J. Love	QB	QB	QB	QB	QB	QB	QB	QB	QB	QB	QB	QB	QB	QB	QB	QB	QB	17	17	0	1
I. McDuffie	P PS	P PS	P PS	ILB PS	PS PS	ILB PS	P PS	ILB PS	PS PS	P PS	ILB PS	P PS	PS PS	P PS	P PS	ILB PS	GXGI PS	16	8	0	1
A. McGough B. Melton	PS	PS	PS	PS	PS	PS	PS	PS	PS	PS	P	PS	PS	P	PS	WR	P	5	1	0	ť
E. Merriweather	NOT	NOT	NOT	NOT	NOT	NOT	NOT	NOT	PS	PS	PS	PS	PS	PS	PS	PS	PS	0	0	0	T,
A. Mosby	PS	PS	PS	PS	PS	PS	PS	PS	PS	PS	PS	PS	PS	PS	PS	PS	PS	0	0	0	T,
L. Musgrave	TE	TE	P	TE	TE	TE	TE	TE	TE	TE	IR	IR	IR	IR	IR	IR	P	11	9	0	T
J. Myers	C	C	C	C	C	C	C	C	C	C	С	C	C	C	С	C	C	17	17	0	
R. Newman	P	P	LG	LG	P	P	P	Р	P	P	Р	P	P	P	P	P	P	17	2	0	Т
Y. Nijman	P	P	P	P	Р	Р	Р	LT	P	P	P	P	P	P	Р	Р	P	17	1	0	1
K. Nixon	CB	CB	P	P	CB	CB	CB	CB	CB	CB	P	CB	CB	CB	CB	CB	P	17	13	0	1
K. Odumegwu M. Orzech	PS P	PS P	PS P	PS P	PS P	PS P	PS P	PS P	PS P	PS P	PS P	PS P	PS P	PS P	PS P	PS P	PS P	17	0	0	+
J. Owens	P	P	P	P	P	P	S	S	S	S	S	S	S	S	S	S	S	17	11	0	ď
H. Pearson	PS	PS	PS	PS	PS	PS	PS	PS	PS	PS	P	P	PS	PS	PS	PS	PS	2	0	0	T
T. Pitts	NOT	NOT	NOT	NOT	NOT	NOT	NOT	NOT	NOT	NOT	NOT	NOT	NOT	PS	PS	PS	PS	0	0	0	
J. Reed	WR	P	WR	WR	WR	WR	WR	WR	Р	WR	WR	WR	WR	P	GXGI	WR	WR	16	13	0	T
S. Rhyan	N	Х	X	P	Х	P	P	Р	Х	P	P	P	P	P	P	P	P	12	0	4	T
J. Robinson	NOT	NOT	NOT	NOT	NOT	PS	PS	PS	NOT	NOT	Х	P	NOT	NOT	NOT	NOT	NOT	1	0	1	Ţ
R. Rochell	NOT	NOT	NOT	NOT	NOT	NOT	N	P	P	P	P	P	P	P	GXGI	P	P	9	0	0	
J. Runyan	RG	RG	RG	RG PS	RG	RG	RG PS	RG	RG PS	RG	RG P	RG	RG	RG	RG P	RG	RG	17	17	0	4
B. Sapp III D. Savage	PS S	PS S	PS S	\$ \$	PS S	PS S	IR	PS IR	IR	P IR	IR.	PS S	PS S	PS GXGI	GXGI	P S	P S	5 10	10	0	1
B. Sims	P	P	P	P	P	P	P	P	In P	P	P	P	P	P	TE	TE	P	17	2	0	ď
T. Slaton	NT	NT	NT	NT	NT	NT	NT	NT	NT	NT	NT	NT	NT	NT	NT	NT	NT	17	17	0	T
C. Slayton	PS	PS	PS	PS	PS	PS	PS	PS	PS	PS	PS	PS	PS	PS	PS	PS	PS	0	0	0	
P. Smith	OLB	OLB	OLB	OLB	OLB	OLB	OLB	OLB	OLB	OLB	OLB	OLB	OLB	OLB	OLB	OLB	OLB	17	17	0	T
E. Stokes	R/PUP	R/PUP	R/PUP	R/PUP	R/PUP	Р	IR	IR	IR	IR	IR	IR	IR	CB	CB	IR	IR	3	2	0	1
P. Taylor	P	P	P	PS	Р	NOT	NOT	NOT	NOT	NOT	Р	Р	P	Р	Р	P	Р	11	0	0	1
K. Telfort	PS	PS	PS	PS	PS	PS	PS	PS	PS	PS	PS	PS	PS	PS	PS	PS	PS	0	0	0	1
L. Tenuta	IR PS	IR DC	IR PS	IR P	IR PS	IR NOT	IR NOT	IR NOT	IR NOT	IR NOT	IR	IR NOT	IR NOT	IR NOT	IR NOT	IR NOT	IR NOT	0	0	0	Ţ
K. Thomas Z. Tom	RT	PS RT	RT	RT	RT	NO1	RT	RT	RT	RT	NOT RT	RT	NO1	RT	NO1	RT	RT	17	17	0	+
S. Toure	RI P	P	P	RI P	P	P	RI P	N N	N	N	R I	N	P	N	P	P	IR	11	0	0	ľ
C. Valentine	P	P	CB	CB	P	CB	P	CB	CB	CB	CB	CB	CB	CB	P	CB	CB	17	12	0	T,
L. Van Ness	P	P	P	P	P	P	P	P	P	P	P	P	P	P	P	P	P	17		0	
Q. Walker	ILB	ILB	ILB	ILB	ILB	ILB	ILB	GXGI	GXGI	ILB	ILB	ILB	GXGI	ILB	ILB	ILB	ILB	14	14	0	T
R. Walker	P	LT	LT	LT	LT	LT	LT	Р	LT	LT	LT	LT	LT	LT	LT	LT	LT	17	15	0	
C. Watson	GXGI	GXGI	GXGI	WR	WR	WR	WR	WR	WR	WR	WR	WR	GXGI	GXGI	GXGI	GXGI	GXGI	9	9	0	
K. Welch	PS	PS	PS	P	P	P	P	P	P	P	P	P	P	P	P	P	P	14	0	0	1
D. Whelan	P	P	P	P	P	P	P	P	P	P	P	P	P	Р	P	P	Р	17	0	0	I
D. Wicks	P	WR P	WR P	P	P	P P	P	P	P	P	GXGI	P IR	WR IR	WR IR	WR IR	GXGI	WR	7	6	3	+
Emanuel Wilson Eric Wilson	N P	P	P	X P	P	P	X P	P	P	P	IR P	IR P	IR P	IR P	IR P	IR P	X P	17	0	0	
J. Wilson	NOT	NOT	NOT	NOT	NOT	NOT	NOT	NOT	NOT	NOT	NOT	PS	PS	PS	PS	PS	PS	0	0	0	ť
	P	P	P	P	P	P	P	P	P	P	P	P	P	P	P	P	P	17	0	0	ď
C. Wooden							-												-		
C. Wooden D. Wyatt	P	P	DE	DE	P	P	P	P	P	P	DE	P	P	P	DE	P	DE	17	5	0	П

CAPS=Starter, P=Player was a substitution, N=On Inactive List, GXGI=INACTIVE/INJURY, X=DID NOT PLAY, NOT=Not on Roster, IR=Injured Reserve, PS=Practice Squad, R/PUP=Reserve/PUP, SUS/T=Reserve/Team Susp.

# **PLAYER PARTICIPATION**

		2023 POSTSEASON GRE	EN BAY PACKERS PLAYE	R PARTICIPATION		
	AT DAL	AT SF				
PLAYERS	1/14	1/20	GP	GS	DNP	IN
J. Alexander	СВ	СВ	2	2	0	0
Z. Anderson	P	P	2	0	0	0
D. Bakhtiari	IR	IR	0	0	0	0
C. Ballentine	P	P P	2	0	0	0
K. Banks K. Brooks	PS P	P	1 2	0	0	0
		P	2		0	0
D. Campbell	ILB P	P	2	1		
A. Carlson K. Clark	DE	DE	2	0 2	0	0
S. Clifford	P	X	1	0	1	0
B. Cox Jr.	N N	N N	0	0	0	2
T. Coyle	PS	PS	0	0	0	0
T. Davis	IR	IR	0	0	0	0
J. Deguara	P	P	2	0	0	0
A. Dillon	GXGI	GXGI	0	0	0	2
R. Doubs	WR	WR	2	2	0	0
G. DuBose	PS	PS	0	0	0	0
K. Enagbare	P	GXGI	1	0	0	1
J. Ford	PS	PS	0	0	0	0
R. Ford	IR	IR	0	0	0	0
R. Gary	OLB	OLB	2	2	0	0
Z. Gilbert	PS	PS	0	0	0	0
M. Heath	N N	N N	0	0	0	2
E. Jenkins	LG	LG	2	2	0	0
A. Johnson Jr.	P	P	2	0	0	0
A. Johnson	PS	PS	0	0	0	0
A. Jones	RB	RB	2	2	0	0
C. Jones	N N	N N	0	0	0	2
M. Jordan	PS	NOT	0	0	0	0
T. Kraft	TE	TE	2	2	0	0
D. Long Jr.	N	PS	0	0	0	1
J. Love	QB	QB	2	2	0	0
I. McDuffie	P	ILB	2	1	0	0
A. McGough	PS	PS	0	0	0	0
B. Melton	P	P	2	0	0	0
E. Merriweather	PS	PS	0	0	0	0
A. Mosby	PS	PS	0	0	0	0
L. Musgrave	TE	P	2	1	0	0
J. Myers	C	C	2	2	0	0
R. Newman	P	P	2	0	0	0
Y. Nijman	P	P	2	0	0	0
K. Nixon	СВ	P	2	1	0	0
P. O'Donnell	NOT	PS	0	0	0	0
K. Odumegwu	PS	PS	0	0	0	0
M. Orzech	P	P	2	0	0	0
J. Owens	S	S	2	2	0	0
H. Pearson	PS	PS	0	0	0	0
T. Pitts	PS	PS	0	0	0	0
J. Reed	P	WR	2	1	0	0
S. Rhyan	P	P	2	0	0	0
R. Rochell	P	P	2	0	0	0
J. Runyan	RG	RG	2	2	0	0
B. Sapp III	N	N	0	0	0	2
D. Savage	S	S	2	2	0	0
B. Sims	P	P	2	0	0	0
T. Slaton	NT DO	NT	2	2	0	0
C. Slayton	PS	PS	0	0	0	0
P. Smith	OLB	OLB	2	2	0	0
E. Stokes	IR	IR	0	0	0	0
P. Taylor	P	P	2	0	0	0
K. Telfort	PS	PS	0	0	0	0
L. Tenuta	IR	IR	0	0	0	0
Z. Tom	RT	RT	2	2	0	0
S. Toure	IR OR	IR OR	0	0	0	0
C. Valentine	CB	СВ	2	2	0	0
L. Van Ness	P	P	2	0	0	0
Q. Walker	ILB LT	ILB LT	2 2	2 2	0	0
R. Walker						
C. Watson	P	P	2	0	0	0
K. Welch	P		2	0	0	0
D. Whelan		P	2	0	0	0
D. Wicks	WR	WR	2	2	0	0
Emanuel Wilson	P	P	2	0	0	0
Eric Wilson	P	P	2	0	0	0
J. Wilson	PS	PS	0	0	0	0
C. Wooden	P	P	2	0	0	0
D. Wyatt	P	DE	2	1	0	0

LEGEND:

CAPS=Starter, P=Player was a substitution, N=On Inactive List, GXGI=INACTIVE/INJURY, X=DID NOT PLAY, IR=Injured Reserve, NOT=Not on Roster, PS=Practice Squad

# **WEEKLY INACTIVES**

# **REGULAR SEASON**


9/10/23	at	Chicago:	Z. Anderson, B. Cox Jr., A. Johnson Jr., C. Jones, S. Rhyan,							
			C. Watson, Em. Wilson							
9/17/23	at	Atlanta:	Z. Anderson, D. Bakhtiari, B. Cox Jr., A. Johnson Jr., A. Jones,							
			C. Jones, C. Watson							
9/24/23	VS.	New Orleans:	J. Alexander, Z. Anderson, D. Bakhtiari, E. Jenkins, A. Johnson Jr.,							
			A. Jones, C. Watson							
9/28/23	VS.	Detroit:	J. Alexander, Z. Anderson, D. Campbell, B. Cox Jr., M. Heath,							
			E. Jenkins, A. Johnson Jr.							
10/9/23	at	Las Vegas:	Z. Anderson, D. Campbell, M. Heath, A. Johnson Jr., A. Jones,							
			C. Jones							
10/22/23	at	Denver:	J. Alexander, Z. Anderson, D. Campbell, M. Heath, C. Jones							
10/29/23	VS.	Minnesota:	Z. Anderson, B. Cox Jr., M. Heath, C. Jones, R. Rochell							
11/5/23	VS.	L.A. Rams:	B. Cox Jr., R. Ford, C. Jones, S. Toure, Q. Walker							
11/12/23	at	Pittsburgh:	J. Alexander, B. Cox Jr., C. Jones, S. Toure, Q. Walker							
11/19/23	VS.	L.A. Chargers:	J. Alexander, B. Cox Jr., R. Ford, C. Jones, K. Kelly, S. Toure							
11/23/23	at	Detroit:	J. Alexander, D. Campbell, J. Deguara, R. Ford, A. Jones, C. Jones,							
			D. Wicks							
12/3/23	VS.	Kansas City:	J. Aexander, B. Cox Jr., J. Deguara, A. Jones, C. Jones, S. Toure							
12/11/23	at	N.Y. Giants:	J. Alexander, A. Jones, C. Jones, K. Kelly, Q. Walker, C. Watson							
12/17/23	VS.	Tampa Bay:	J. Alexander, B. Cox Jr., A. Dillon, C. Jones, D. Savage, S. Toure,							
			C. Watson							
12/24/23	at	Carolina:	D. Campbell, B. Cox Jr., C. Jones, J. Reed, R. Rochell, D. Savage,							
			C. Watson							
12/31/23	at	Minnesota:	D. Campbell, B. Cox Jr., C. Jones, C. Watson, D. Wicks							
1/7/24	VS.	Chicago:	B. Cox Jr., A. Dillon, G. DuBose, C. Jones, I. McDuffie, C. Watson							

REGULAR-SEASON TOTALS: C. Jones (15), B. Cox Jr. (12), J. Alexander (9), C. Watson (8), Z. Anderson (7), D. Campbell (6), A. Jones (6), A. Johnson Jr. (5), S. Toure (5), M. Heath (4), R. Ford (3), Q. Walker (3), D. Bakhtiari (2), J. Deguara (2), A. Dillon (2), E. Jenkins (2), K. Kelly (2), R.Rochell (2), D. Savage (2), D. Wicks (2), G. DuBose (1), I. McDuffie (1), J. Reed (1), S. Rhyan (1), Em. Wilson (1)

# **POSTSEASON**

1/14/24	at	Dallas:	B. Cox Jr., A. Dillon, M. Heath, C. Jones, D. Long Jr., B. Sapp III
1/20/24	at	San Francisco:	B. Cox Jr., A. Dillon, K. Enagbare, M. Heath, C. Jones, B. Sapp III

POSTSEASON TOTALS: B. Cox Jr. (2), A. Dillon (2), M. Heath (2), C. Jones (2), B. Sapp III (2), K. Enagbare (1), D. Long Jr. (1)



# **Supplemental Stats**



# **TEAM STATS - REGULAR SEASON**

		HEA	D CO	ACH: MA	TT LAFLEU	R (17	GAMES)	RUSHING Aaron Jones	NO. 142	YDS 656	A
VON 9, LOST 8								AJ Dillon	178	613	3
9/10 W	38-20	- 7	at Chic	cano		e	32.456	Jordan Love	50	247	4
9/17 L	24-25		at Atla	nta			59,251	Patrick Taylor	32	141	4
9/24 W	18-17	ì	New O	rleans		7	78,043	Jayden Reed	11	119	1
/28 L	20-34		Detroit				78.052	Emanuel Wilson	14	85	·
/09 L	13-17			Vegas			32,572	Bo Melton	3	21	
/22 L	17-19		at Den				76.880	Keisean Nixon	ĭ	11	1
/29 L	10-24		Minne				78,113	Christian Watson	4	- 11	- 2
/05 W	20-3		A. R			- 4	77,409	James Robinson	1	2	ź
12 L	19-23		m. Ni	ams sburgh			77,409 37.617		i	1	1
			IL PILLS	borgor				Dontayvion Wicks	- 1	ó	(
	23-20			hargers			77,432	Kenyan Drake			
/23 W	29-22		at Detr				66,476	Sean Clifford	3	-2	-
/03 W	27-19		(ansa				78,124	TEAM	441	1,905	
/11 L	22-24			Giants			76,637	OPPONENTS	493	2,181	1 4
/17 L	20-34	Ī	Tampa	Bay		7	77,275	RECEIVING	TAR	NO.	VD0
/24 W	33-30		at Caro				70,875	Jayden Reed	94	64	<b>YDS</b> 793
/31 W	33-10	- 2	at Min	nesota		6	37,003		96	59	674
07 W	17-9	(	Chicag	10		7	78,188	Romeo Doubs		39	581
	2022	TEAM ST	ATIO	TICS				Dontayvion Wicks	58 52		
	2023	I EAW S	MIIS	1109	-	n .	ODD	Christian Watson	53	28	422
OT DOUBLE					G		OPP.	Tucker Kraft	40	31	355
IST DOWNS					33		340	Luke Musgrave	46	34	352
Rushing					10		120	Aaron Jones	43	30	233
Passing					21		189	AJ Dillon	28	22	223
Penalty					2	6	31	Bo Melton	24	16	218
Third Down-	-Made/Att	t			105/22		2/224	Malik Heath	24	15	125
Third Down	Efficiency	/			47.19		11.1%	Patrick Taylor	17	11	49
Fourth Down	n-Made/A	tt			12/2		14/30	Samori Toure	18	8	78
Fourth Down					50.09	6 4	16.7%	Josiah Deguara	8	8	65
TAL NET YARDS					5,87	3	5,696	Emanuel Wilson	5	4	23
Avg. Per Ga	me				345		335.1	Ben Sims	6	4	21
Total Plays					1,05		1,061	James Robinson	1	1	-2
Avg. Per Pla	IV				5.		5.4	TEAM	561	374	4.210
T YARDS RUSHING	,				1.90		2,181	OPPONENTS	497	342	3,803
Avg. Per Ga	mρ				112.		128.3			342	3,003
Total Rushe					44		493	INTERCEPTIONS	NO.	YDS	Α
Avg. Per Ru					44		493	Rudy Ford	2	30	1
T YARDS PASSING	311				3.96		3.515	Quay Walker	1	37	3
	mo							Keisean Nixon	1	2	- 2
Avg. Per Ga					233. 30/24	9 4	206.8	Anthony Johnson Jr.	1	1	1
Sacked/Yard							5/288	Corey Ballentine	i	ó	Ċ
Gross Yards		_			4,21		3,803	Rasul Douglas	i	-2	-
Attempts/Co	mpletion	S			581/37		3/342	TEAM	7	68	
Pct. of Com					64.49		65.4%		11	202	
Had Intercep	pted				1		7	OPPONENTS	11	202	1
NTS/AVERAGE					57/46.		6/46.3	FUMBLES	FUM	I LST	
Net Punting	Average				39.		42.2	Jordan Love		3	
INT RETURN/AVG.					26/7.		3/11.7	Keisean Nixon	9	ī	
CKOFF RETURN/AVG.					31/25.		0/23.8	Aaron Jones	2	i	
TERCEPTION RETURN/A	VG.				7/9.	7 11	1/18.4	Dontayvion Wicks	3	i	
NALTIES/YARDS					105/85	69	5/907	Samori Toure	1	i	
MBLES/BALL LOST					23/	7	15/11	Zach Tom	ó	ó	
UCHDOWNS					4	4	37	Emanuel Wilson	1	Ö	
Rushing					i	0	15		2	Ö	
Passing					3		21	Jayden Reed			
Returns						2	1	Sean Clifford	1	0	
TRA POINTS/ATTEMPTS	:				34/3		27/31	Romeo Doubs	1	0	
INA POINTS/ATTEMPTS IO POINT CONVERSION	, /ΔΤΤ				34/3	5	4/6	Elgton Jenkins	0	0	
ELD GOALS/ATTEMPTS	MII.				27/3	2	31/38	Kiondre Thomas	0	0	
	M							Josiah Deguara	0	0	
G. TIME OF POSSESSIO	in .				29:4		30:17	TEAM	23	7	
ORE BY PERIODS	Q		Q2	Q3	Q4	OT	PTS	OPPONENTS	15	11	
AM	7		91	115	99	0	383	PUNTING	NO	VDO COM	NIET
DOMENTO	6		04	86	95	ō	350	Daniel Whelan	NO. 57	YDS AVO 2,634 46.2	
PUNENIS		-		W DAT							
	TD F	RU PA	RT	K-PAT	FG 2PT	S	PTS	TEAM	0/ /	2,634 46.3	2 39.7 3 42.2
ORING	ID I	0 0 2 8	0		27/33 0	0	115	OPPONENTS	56	2,591 46.	o 42.2
ORING ders Carlson	0			0/0	0/0 1	0	62	PUNT RETURNS	RET	FC	YDS
ORING ders Carlson /den Reed	0 10		0	0/0	0/0 0	0	48	Keisean Nixon	14	1	95
ORING ders Carlson /den Reed meo Doubs	0 10 8	0 8		0/0	0/0 0	0	30	Jayden Reed	11	14	94
ORING ders Carlson /den Reed meo Doubs ristian Watson	0 10 8 5	0 8	0				24	oayucii need		0	0
ORING ders Carlson /den Reed meo Doubs ristian Watson rdan Love	0 10 8 5 4	0 8 0 5 4 0	0	0/0	0/0 0	0					
DRING ders Carlson den Reed meo Doubs ristian Watson dan Love ntayvion Wicks	0 10 8 5 4 4	0 8 0 5 4 0 0 4	0	0/0	0/0 0	0	24	Samori Toure	1 26	15	
ORING ders Carlson /den Reed meo Doubs ristian Watson /dan Love ntayvion Wicks ron Jones	0 10 8 5 4 4 3	0 8 0 5 4 0 0 4 2 1	0	0/0 0/0	0/0 0 0/0 0	0	18	TEAM	26	15	189
ORING ders Carlson /den Reed meo Doubs ristian Watson /dan Love ntayvion Wicks ron Jones	0 10 8 5 4 4 3	0 8 0 5 4 0 0 4 2 1 2 0	0 0 0	0/0 0/0 0/0	0/0 0 0/0 0 0/0 0	0	18 12			15 22	
ORING ders Carlson den Reed meo Doubs ristian Watson rdan Love ntayvion Wicks ron Jones Dillon	0 10 8 5 4 4 3	0 8 0 5 4 0 0 4 2 1	0	0/0 0/0	0/0 0 0/0 0	0	18	TEAM OPPONENTS	26 23	22	189 270
ORING ders Carlson yden Reed meo Doubs ristian Watson rdan Love ntayvion Wicks ron Jones Dillon	0 10 8 5 4 4 3 2	0 8 0 5 4 0 0 4 2 1 2 0	0 0 0	0/0 0/0 0/0 0/0	0/0 0 0/0 0 0/0 0 0/0 0	0 0 0 0	18 12 12	TEAM OPPONENTS KICKOFF RETURNS	26 23	22 YDS	189 270
ORING ders Carlson /den Reed meo Doubs ristian Watson rdan Love ntayvion Wicks ron Jones Dillon cker Kraft lilk Heath	0 10 8 5 4 4 3 2 2	0 8 0 5 4 0 0 4 2 1 2 0 0 2	0 0 0 0 0	0/0 0/0 0/0 0/0 0/0 0/0	0/0 0 0/0 0 0/0 0 0/0 0 0/0 0	0 0 0 0	18 12 12 6	TEAM OPPONENTS KICKOFF RETURNS Keisean Nixon	26 23 NO. 30	22 YDS 782	189 270
ORING ders Carlson /den Reed meo Doubs ristian Watson rdan Love ntayvion Wicks ron Jones Dillon cker Kraft liik Heath Melton	0 10 8 5 4 4 3 2 2 1	0 8 0 5 4 0 0 4 2 1 2 0 0 2 0 1	0 0 0 0 0 0	0/0 0/0 0/0 0/0 0/0 0/0	0/0 0 0/0 0 0/0 0 0/0 0 0/0 0 0/0 0	0 0 0 0	18 12 12 6 6	TEAM OPPONENTS KICKOFF RETURNS Keisean Nixon Malik Heath	26 23 NO. 30	22 YDS 782 1	189 270
ORING ders Carlson ders Carlson der Reed meo Doubs ristian Watson dan Love ntayvion Wicks ron Jones Dillon keer Kraft liik Heath Melton Melton	0 10 8 5 4 4 3 2 2 1 1	0 8 0 5 4 0 0 4 2 1 2 0 0 2 0 2 0 1 0 1	0 0 0 0 0 0	0/0 0/0 0/0 0/0 0/0 0/0 0/0 0/0	0/0 0 0/0 0 0/0 0 0/0 0 0/0 0 0/0 0 0/0 0	0 0 0 0 0	18 12 12 6 6 6	TEAM OPPONENTS KICKOFF RETURNS Keisean Nixon Malik Heath TEAM	26 23 NO. 30 1	22 782 1 783	189 270
ORING ders Carlson dyden Reed meo Doubs ristian Watson dan Love ntayvion Wicks ron Jones Dillon cker Kraft liik Heath Melton ke Musgrave authan Owens	0 10 8 5 4 3 2 2 1 1 1	8 0 5 4 0 0 4 2 1 2 0 0 2 0 1 0 1 0 1	0 0 0 0 0 0 0	0/0 0/0 0/0 0/0 0/0 0/0 0/0 0/0	0/0 0 0/0 0 0/0 0 0/0 0 0/0 0 0/0 0 0/0 0 0/0 0	0 0 0 0 0	18 12 12 6 6 6 6	TEAM OPPONENTS KICKOFF RETURNS Keisean Nixon Malik Heath	26 23 NO. 30	22 YDS 782 1	189 270
DRIME ders Carlson den Reed med Doubs misblan Watson dan Love trapyvion Wicks ron Jones Dillion cker Kraft tilk Heath Melton ke Musgrave athan Owens n Sims Sims	0 10 8 5 4 4 3 2 2 1 1 1 1	0 8 0 5 4 0 0 4 2 1 2 0 0 2 0 1 0 1 0 0	0 0 0 0 0 0 0 0	0/0 0/0 0/0 0/0 0/0 0/0 0/0 0/0 0/0	0/0 0 0/0 0 0/0 0 0/0 0 0/0 0 0/0 0 0/0 0 0/0 0	0 0 0 0 0 0	18 12 12 6 6 6 6	TEAM OPPONENTS KICKOFF RETURNS Keisean Nixon Malik Heath TEAM OPPONENTS	26 23 NO. 30 1 31 40	22 YDS 782 1 783 950	189 270
ORING ders Carlson dyden Reed meo Doubs ristian Watson dan Love ntayvion Wicks ron Jones Dillon oker Kraft liik Heath Metton ke Musgrave authan Owens n Sims	0 10 8 5 4 4 3 2 2 1 1 1 1	0 8 0 5 4 0 0 4 2 1 2 0 0 2 0 1 0 1 0 0 0 1	0 0 0 0 0 0 0 0 1	0/0 0/0 0/0 0/0 0/0 0/0 0/0 0/0 0/0 0/0	0/0 0 0/0 0 0/0 0 0/0 0 0/0 0 0/0 0 0/0 0 0/0 0 0/0 0	0 0 0 0 0 0 0	18 12 12 6 6 6 6	TEAM OPPONENTS KICKOFF RETURNS Keisean Nixon Malik Heath TEAM OPPONENTS FIELD GOALS	26 23 NO. 30 1 31 40	70S 782 1 783 950	189 270 2 2
DRING ders Carlson dyden Reed ders Carlson dyden Reed misstan Watson ristlan Watson rdan Love Intlayvion Wicks ron Jones Dillon cker Kraft liik Heath Melton Ke Musgrave nathan Owens n Sims ay Walker mori Toure	0 10 8 5 4 4 3 2 2 1 1 1 1 1	0 8 8 0 5 4 0 0 4 2 1 1 2 2 0 0 2 2 0 0 1 1 0 0 0 0 0 0 0	0 0 0 0 0 0 0 0 1 0	0/0 0/0 0/0 0/0 0/0 0/0 0/0 0/0 0/0 0/0	0/0 0 0/0 0	0 0 0 0 0 0 0	18 12 12 6 6 6 6 6	TEAM OPPONENTS KICKOFF RETURNS Keisean Nixon Malik Heath TEAM OPPONENTS FIELD GOALS Anders Carlson	26 23 NO. 30 1 31 40 1-19 0/0	705 782 1 783 950 20-29 6/6	189 270 A 2 1 2 2 2 2
ORING dess Carlson rden Reed meo Doubs ristian Watson rdan Love ntayvion Wicks ron Jones Dillon Metton kee Musgrave natman Owen s Sims s Sims s Sims orion s Sims orion oriones	0 10 8 5 4 4 3 2 2 1 1 1 1 1 1 0	0 8 0 5 4 0 0 4 2 1 2 0 0 2 0 1 0 1 0 0 0 1 0 0 0 0 0 32	0 0 0 0 0 0 0 0 1 0 1	0/0 0/0 0/0 0/0 0/0 0/0 0/0 0/0 0/0 0/0	0/0 0 0/0 1 27/33 2	0 0 0 0 0 0 0	18 12 12 6 6 6 6 6 6 2 383	TEAM OPPONENTS KICKOFF RETURNS Keisean Nixon Mailk Heath TEAM OPPONENTS FIELD GOALS Anders Carlson TEAM	26 23 NO. 30 1 31 40 1-19 0/0 0/0	22 YDS 782 1 783 950 20-29 6/6 6/6	189 270 A 2 1 2 2 2 2 3 14 14
PONENTS  ORING  ders Carlson  yden Reed  web Verster  ders Carlson  ders Carlson  ders Carlson  ders Carlson  ders Carlson  mee Doubs  ristian Watson  metayvion Wicks  ron Jones  Dillon  cker Kraft  aliki Heath  Melton  Melton  som  and no Vers  som  som  som  som  som  som  som  s	0 10 8 5 4 4 3 2 2 1 1 1 1 1 1 0	0 8 8 0 5 4 0 0 4 2 1 1 2 2 0 0 2 2 0 0 1 1 0 0 0 0 0 0 0	0 0 0 0 0 0 0 0 1 0	0/0 0/0 0/0 0/0 0/0 0/0 0/0 0/0 0/0 0/0	0/0 0 0/0 1 27/33 2	0 0 0 0 0 0 0	18 12 12 6 6 6 6 6	TEAM OPPONENTS KICKOFF RETURNS Keisean Nixon Malik Heath TEAM OPPONENTS FIELD GOALS Anders Carlson	26 23 NO. 30 1 31 40 1-19 0/0 0/0	22 YDS 782 1 783 950 20-25 6/6 6/6 9/9	189 270 A 2 2 1 2 2 2 2 3 14 14 15

SACKS: Rashan Gary 9.0, Preston Smith 8.0, Kenny Clark 7.5, Devonte Wyatt 5.5, Karl Brooks 4.0, Lukas Van Ness 4.0, Quay Walker 25, Kingley Enaphagre 2.0, Jonathan Owens 1.0, Isalah McDuffle 0.5, Colby Wooden 0.5, Kelsean Nixon 31, Ostro 44, O. OPP 30.0 PUMIO.051: Ostro 1.0 ve 93. Kelsean Nixon 31, Ostravivion Wicks 31, Aaron Jones 271, Juyden Reed 210, Samori Toure 1/1, Emanuel Wilson 1/0, Sean Clifford 1/0, Romen Doubs 1/0, IT M 237, OPP 1511.

5/i 6, 22G) (43WL, 29G) (30G) 3) (40G, 48G) (36G, 32G, 45WL, 4001 (306, 33G) (53G, 32G) (34G, 37G) (41WL, 725G) (500, 32G) (32G, 32G) (32G

4.6 3.4 4.9 4.4 10.8 6.1 7.0 11.0 2.8 2.0 1.0 0.0 -0.7 4.3 39 40 37 24 32t 31 12 11 13 2 1 0 0

37t 43 REC

2 0 0

14 0

51

12.4 11.4 14.9 15.1 11.5 10.4 7.8 10.1 13.6 8.3 4.5

9.8 8.1 5.8 5.3 -2.0

6.8 8.5 34 35

0.0 7.3 11.7 0 35 761

23.8 47 40-49 4/8 4/8 4/9

0 0 0

50+ 3/5 3/5 5/7

PASSING	ATT	CMP	YDS	CMP%	YDS/ATT	TD	TD%	INT	INT%	LONG	SACK	LOST	RATING
Jordan Love	579	372	4,159	64.2	7.2	32	5.5	- 11	1.9	77	30	242	96.1
Sean Clifford	1	1	37	100.0	37.0	0	0.0	0	0.0	37	0	0	118.8
Dontayvion Wicks	1	1	14	100.0	14.0	0	0.0	0	0.0	14	0	0	118.8
TEAM	582	374	4,210	64.3	7.2	32	5.5	11	1.9	77	30	242	96.2
OPPONENTS	523	342	3.803	65.4	7.3	21	4.0	7	1.3	52t	45	288	94.7

WON 1, LO	OT 4					0.07	TTIA	EI EIJE	R (2 GA	MEC
WUN I, LU	31 I	NEC V	Nild C	ard Pi	avoff G		III LA	FLEUF	1 (2 0)	IIVIES
01/14	W 4	8-32	wiiu o	at Da		anic			93	799
			Divisio			ame			,	
01/20	L 2	1-24		at Sa	n Fran	cisco			71,	824
		20	23 TEA	M ST/	ATISTI	CS		GB	OF	ND.
FIRST DOW	2N							42		56
	Rushing							17		15
	Passing							21		37
	Penalty							4		4
	Third Down-	Made	/Att					13/23	20/	
	Third Down	Efficie	ncy				5	6.5%	62.5	5%
	Fourth Down	n-Mad	e/Att					1/2	- (	0/2
	Fourth Down	n Effici	iency				5	0.0%	0.0	)%
TOTAL NET								745	_	66
	Avg. Per Ga	me						372.5	43	
	Total Plays							116		53
	Avg. Per Pla	У						6.4		5.7
NET YARDS								279		34
	Avg. Per Ga							139.5	113	
	Total Rushe Avg. Per Ru							61 4.6		49 4.8
NET YARDS		SII						4.6		4.8 32
NLI IANDO	Avg. Per Ga	me						233.0	310	
	Sacked/Yard			0/0		23				
	Gross Yards			466		55				
	Attempts/Co			55/37	99/					
	Pct. of Com							7.3%	64.6	
	Had Intercep							2		2
PUNTS/AVE	RAGE						4	/38.8	6/43	3.2
	Net Punting	Avera	ge					38.8		0.5
PUNT RETU								2/8.0		0/0
	TURN/AVG.							/48.5	7/24	
	ION RETURN/A	VG.					2	/32.0	2/12	
PENALTIES,								8/71	12/1	
FUMBLES/E								2/0		0/0
TOUCHDOW								<b>9</b> 3		7
	Rushing Passing							5		4
	Returns							1		0
FYTRA POII	NTS/ATTEMPTS							7/8		1/5
								1/1		2/2
TWO POINT	CONVERSION							2/3		
	CONVERSION									2/3
FIELD GOAL		N					:	29:37	30:	-,-
FIELD GOAL	S/ATTEMPTS Of Possessio	N	Q1	Q	2	Q3	Q4	29:37	30: OT	23
FIELD GOAL AVG. TIME Score by I Team	S/ATTEMPTS Of Possessio Periods	N	10	2	3	29	<b>Q4</b>	29:37	<b>0T</b>	23 P1
FIELD GOAI AVG. TIME SCORE BY I TEAM DPPONENTS	S/ATTEMPTS Of Possessio Periods	N			3 4	29 16	<b>Q4</b> 7 26	29:37	OT	23 P1
FIELD GOAL AVG. TIME SCORE BY I TEAM OPPONENT: SCORING	S/ATTEMPTS Of Possessio Periods	TD	10 0	2 1 <b>PA</b>	3 4 RT	29 16 <b>K-PAT</b>	Q4 7 26 FG	29:37 2PT	0T 0 0	23 P1
FIELD GOAL AVG. TIME SCORE BY I TEAM OPPONENTS SCORING A. Jones	S/ATTEMPTS Of Possessio Periods	<b>TD</b> 3	10 0 <b>RU</b> 3	2 1 <b>PA</b> 0	3 4 <b>RT</b> 0	29 16 <b>K-PAT</b> 0/0	Q4 7 26 FG 0/0	29:37 2PT 1	0 0 0 8 0	23 P1
FIELD GOAI AVG. TIME SCORE BY I TEAM OPPONENT: SCORING A. Jones A. Carlson	S/ATTEMPTS Of Possessio Periods	<b>TD</b> 3 0	10 0 <b>RU</b> 3 0	2 1 <b>PA</b> 0 0	3 4 <b>RT</b> 0 0	29 16 <b>K-PAT</b> 0/0 7/8	7 26 FG 0/0 2/3	29:37 2PT 1 0	0 0 0 <b>S</b> 0	23 P1
FIELD GOAL AVG. TIME SCORE BY I TEAM OPPONENT: SCORING A. Jones A. Carlson R. Doubs	S/ATTEMPTS Of Possessio Periods	<b>TD</b> 3 0 1	10 0 <b>RU</b> 3 0	2 1 PA 0 0 1	3 4 <b>RT</b> 0 0 0	29 16 <b>K-PAT</b> 0/0 7/8 0/0	7 26 FG 0/0 2/3 0/0	29:37 2PT 1 0	0T 0 0 0 S 0 0 0 0 0	23 P1
FIELD GOAL AVG. TIME SCORE BY I TEAM OPPONENT: SCORING A. Jones A. Carlson R. Doubs T. Kraft	S/ATTEMPTS Of Possessio Periods	TD 3 0 1	10 0 <b>RU</b> 3 0 0	2 1 PA 0 0 1	3 4 RT 0 0 0 0	29 16 <b>K-PAT</b> 0/0 7/8 0/0 0/0	7 26 FG 0/0 2/3 0/0 0/0	29:37 2PT 1 0 0	0T 0 0 0 0 0 0 0 0 0 0 0 0	23 P1
FIELD GOAL AVG. TIME SCORE BY I TEAM OPPONENT: SCORING A. Jones A. Carlson R. Doubs T. Kraft B. Melton	CS/ATTEMPTS OF POSSESSIO PERIODS S	TD 3 0 1 1	10 0 <b>RU</b> 3 0 0	2 1 PA 0 0 1 1	3 4 RT 0 0 0 0	29 16 <b>K-PAT</b> 0/0 7/8 0/0 0/0 0/0	7 26 FG 0/0 2/3 0/0 0/0 0/0	29:37 2PT 1 0 0 0	0T 0 0 0 0 0 0 0 0 0 0 0 0	-,-
FIELD GOAL AVG. TIME SCORE BY I TEAM OPPONENT: SCORING A. Jones A. Carlson R. Doubs T. Kraft B. Melton L. Musgrave	CS/ATTEMPTS OF POSSESSIO PERIODS S	TD 3 0 1 1 1	10 0 <b>RU</b> 3 0 0 0	2 1 PA 0 0 1 1 1	3 4 <b>RT</b> 0 0 0 0 0	29 16 <b>K-PAT</b> 0/0 7/8 0/0 0/0 0/0 0/0	7 26 FG 0/0 2/3 0/0 0/0 0/0 0/0	29:37 2PT 1 0 0 0	0T 0 0 0 0 0 0 0 0 0 0 0 0 0 0 0 0 0 0	23 P1
FIELD GOAL AVG. TIME SCORE BY I TEAM OPPONENT: SCORING A. Jones A. Carlson R. Doubs T. Kraft B. Melton L. Musgrave D. Savage	CS/ATTEMPTS OF POSSESSIO PERIODS S	TD 3 0 1 1 1 1 1 1 1 1	10 0 <b>RU</b> 3 0 0 0 0	2 1 PA 0 0 1 1 1 1 0	3 4 <b>RT</b> 0 0 0 0 0	29 16 <b>K-PAT</b> 0/0 7/8 0/0 0/0 0/0 0/0 0/0	04 7 26 0/0 2/3 0/0 0/0 0/0 0/0 0/0	29:37 2PT 1 0 0 0 0	0T 0 0 0 0 0 0 0 0 0 0 0 0 0 0 0 0 0 0	23 P1
FIELD GOAL AVG. TIME SCORE BY I TEAM OPPONENT: SCORING A. Jones A. Carlson R. Doubs T. Kraft B. Melton L. Musgrave	CS/ATTEMPTS OF POSSESSIO PERIODS S	TD 3 0 1 1 1	10 0 <b>RU</b> 3 0 0 0	2 1 PA 0 0 1 1 1	3 4 <b>RT</b> 0 0 0 0 0	29 16 <b>K-PAT</b> 0/0 7/8 0/0 0/0 0/0 0/0	7 26 FG 0/0 2/3 0/0 0/0 0/0 0/0	29:37 2PT 1 0 0 0	0T 0 0 0 0 0 0 0 0 0 0 0 0 0 0 0 0 0 0	23 P1

The second second	411	-					
RUSHING	NO.	YDS		VG	LONG		TD
A. Jones	39	226		i.8	53		3
E. Wilson	12	36		1.0	8		0
J. Reed	1	9	-	1.0	9		0
P. Taylor	3	6		2.0	3		0
J. Love	6	2	0	1.3	3		0
TEAM	61	279	4	.6	53		3
OPPONENTS	49	234	4	.8	39t		3
RECEIVING	TAR	NO.	YDS	AVG	LON		TD
R. Doubs	12	10	234	23.4	46		- 1
T. Kraft	9	5	24	4.8	10		- 1
L. Musgrave	7	6	66	11.0	38		- 1
J. Reed	7	4	35	8.8	27		0
A. Jones	7	4	21	5.3	13		0
D. Wicks	4	2	25	12.5	20	t	1
B. Melton	3	2	26	13.0	19	t	1
C. Watson	3	2	20	10.0	11		0
F. Wilson	1	1	11	11.0	- 11		0
B. Sims	1	1	4	4.0	4		ō
TEAM	54	37	466	12.6	46		5
OPPONENTS	94	64	655	10.2	47		4
INTERCEPTIONS	NO.	YDS	A	VG	LONG		TD
D. Savage	1	64		4.0	64t		1
J. Alexander	1	0	0	0.0	0		0
TEAM	2	64	32	2.0	64t		1
OPPONENTS	2	25		2.5	18		
FUMBLES	FUM	LST		FF	REC		TD
A. Jones	FUIW 0	0		0	HEU 1		0
J. I ove	1	0		0	ò		0
K. Nixon	1	0		0	0		0
E. Wilson	0	0		0	1		0
TEAM	2	0		0	2		0
PUNTING	NO.	YDS AVG	NET	TB	IN	LG	В
D. Whelan	NU.	155 38.8		0	3	42	0
TEAM	4	155 38.8		0	3	42	0
OPPONENTS	6	259 43.2		0	4	57	0
PUNT RETURNS	RET	FC	YDS	AVG	LOI	10	TD
J. Reed	2	4	16	8.0	12		0
	2	4	16	8.0	12		0
TEAM	0	4	0	0.0	0		-
OPPONENTS			-				0
KICKOFF RETURNS	NO.	<b>YDS</b> 97		VG 8.5	LONG 73		TD
K. Nixon							0
TEAM	2	97		B.5	73		0
OPPONENTS	7	171	24	4.4	47		0
FIELD GOALS	1-19	20-29		-39	40-49		50÷
A. Carlson	0/0	2/2		/0	0/1		0/0
TEAM	0/0	2/2		/0	0/1		0/0
OPPONENTS	0/0	0/0	1	/1	0/1		1/1

A. Carlson: (-) (29G, 29G, 41WL) **OPP:** (34G) (48B, 52G)

2-Pt Conv: A. Jones 1, TM 1-1, OPP 2-2

SACKS: P. Smith 1.5, K. Nixon 1.0, L. Van Ness 1.0, D. Campbell 1.0, K. Clark 0.5, TM 5.0, OPP 0.0 FUM/LOST: K. Nixon 1/0, J. Love 1/0, TM 2/0, OPP 0/0

PASSING	ATT	CMP	YDS	CMP%	YDS/ATT	TD	TD%	INT	INT%	LONG	SACK	LOST	RATING
J. Love	55	37	466	67.3	8.5	5	9.1	2	3.6	46	0	0	108.6
TEAM	55	37	466	67.3	8.5	5	9.1	2	3.6	46	0	0	108.6
ODDONENTO	00	C/	CEE	EA E	6.6	- 4	4.0	2	2.0	47		22	99.6

#### DEFENSIVE STATS

	2023	REGULA			N BAY PACKERS DEF GH WEEK 18)	ENSIVE	STATS			
PLAYER	TKL.	AST.	СОМВ	TFL	SACKS/SK. YDS.	QBH	FR	FF	INT./YDS.	PD
Q. Walker	59	59	118	7	2.5/16.5	5	0	0	1/37	3
I. McDuffie	52	30	82	5	0.5/5.0	3	0	0	0/0	1
K. Nixon	58	21	79	3	0.5/4.0	1	0	0	1/2	6
D. Campbell	46	29	75	3	0.0/0.0	2	1	0	0/0	1
J. Owens	51	23	74	2	1.0/11.0	1	1	1	0/0	3
R. Ford	45	23	68	0	0.0/0.0	0	0	0	2/30	6
D. Savage	35	15	50	1	0.0/0.0	0	0	0	0/0	1
T. Slaton	22	27	49	2	0.0/0.0	2	0	0	0/0	2
P. Smith	28	20	48	4	8.0/44.0	21	0	2	0/0	4
R. Gary	23	21	44	7	9.0/47.5	22	2	2	0/0	2
K. Clark	22	22	44	9	7.5/48.5	16	0	2	0/0	3
C. Valentine	32	10	42	0	0.0/0.0	0	1	0	0/0	9
C. Ballentine	27	12	39	0	0.0/0.0	0	0	0	1/0	7
D. Wyatt	18	18	36	6	5.5/35.5	11	1	0	0/0	0
K. Enagbare	25	10	35	8	2.0/9.0	6	1	1	0/0	1
R. Douglas	26	6	32	2	0.0/0.0	0	1	0	1/-2	6
L. Van Ness	24	8	32	8	4.0/31.0	10	0	0	0/0	1
J. Alexander	23	4	27	1	0.0/0.0	0	0	1	0/0	5
A. Johnson Jr.	17	6	23	0	0.0/0.0	0	0	0	1/1	3
K. Brooks	12	8	20	6	4.0/31.0	5	2	1	0/0	4
E. Wilson	9	11	20	0	0.0/0.0	1	0	0	0/0	0
C. Wooden	10	7	17	1	0.5/5.0	2	0	0	0/0	0
J. Hollins	5	4	9	0	0.0/0.0	0	0	0	0/0	0
E. Stokes	5	1	6	1	0.0/0.0	0	0	0	0/0	0
I. Gaines	1	0	1	0	0.0/0.0	0	0	0	0/0	0
D. Leavitt	1	0	1	0	0.0/0.0	0	0	0	0/0	0
TOTALS	676	395	1071	76	45.0/288.0	108	10	10	7/68	68

#### **DEFENSIVE SCORES**

- INT (1) (12:53) (Shotgun) J.Fields pass short middle intended for D.Mooney INTERCEPTED by Q.Walker [K.Clark] at CHI 37. Q.Walker for 37 yards. PENALTY on GB-R.Douglas, Unsportsmanlike Conduct, 15 yards, enforced between downs. @ CHI (09/10/23)
- FR (1) (2:23) (Shotgun) J.Goff sacked at DET 19 for -4 yards (R.Gary). FUMBLES (R.Gary) [R.Gary], RECOVERED by GB-J.Owens at DET 27. J.Owens for 27 yards. The Replay Official reviewed the fumble ruling, and the play was Upheld. The ruling on the field stands. @ DET (11/23/23)

#### Safety (0)

#### SPECIAL TEAMS BIG PLAYS

FR (1) (9:16) D. Whelan punts 36 yards to NYG 26, Center-M.Orzech. B.McCain MUFFS catch,
RECOVERED by GB-R-Ford at NYG 14. @ NYG (12/11/23)
REGULAN SEASON DEFENSIVE AND SPECIAL TEAMS STATISTICS ARE BASED ON PRESS BOX STATISTICS.

#### **DEFENSIVE STATS**

	20	23 POST			AY PACKERS DEFEN GH WEEK 2)	SIVE ST	ATS			
PLAYER	TKL.	AST.	сомв	TFL	SACKS/SK. YDS.	QBH	FR	FF	INT./YDS.	PD
Q. Walker	9	11	20	1	0.0/0.0	0	0	0	0/0	0
D. Campbell	11	5	16	0	1.0/0.0	2	0	0	0/0	2
K. Nixon	10	6	16	1	1.0/6.0	1	0	0	0/0	2
C. Valentine	9	3	12	0	0.0/0.0	0	0	0	0/0	0
J. Alexander	7	5	12	0	0.0/0.0	0	0	0	1/0	1
D. Savage	5	3	8	0	0.0/0.0	0	0	0	1/64	2
K. Clark	4	3	7	1	0.5/3.5	2	0	0	0/0	0
J. Owens	4	3	7	0	0.0/0.0	0	0	0	0/0	0
T. Slaton	4	2	6	0	0.0/0.0	0	0	0	0/0	0
C. Ballentine	4	1	5	0	0.0/0.0	0	0	0	0/0	0
L. Van Ness	4	1	5	1	1.0/5.0	1	0	0	0/0	0
E. Wilson	4	1	5	0	0.0/0.0	0	0	0	0/0	0
R. Gary	1	4	5	0	0.0/0.0	2	0	0	0/0	0
I. McDuffie	3	1	4	0	0.0/0.0	0	0	0	0/0	0
P. Smith	2	1	3	1	1.5/8.5	3	0	0	0/0	1
C. Wooden	1	2	3	0	0.0/0.0	1	0	0	0/0	0
K. Brooks	0	3	3	0	0.0/0.0	1	0	0	0/0	0
D. Wyatt	2	0	2	0	0.0/0.0	0	0	0	0/0	0
Z. Anderson	1	0	1	0	0.0/0.0	0	0	0	0/0	0
K. Enagbare	1	0	1	0	0.0/0.0	2	0	0	0/0	0
A. Johnson Jr.	1	0	1	0	0.0/0.0	0	0	0	0/0	0
TOTALS	87	55	142	5	5.0/23.0	15	0	0	2/64	8

#### **DEFENSIVE SCORES**

INT (1) (2:00) (Shotgun) D.Prescott pass short left intended for C.Lamb INTERCEPTED by D.Savage at GB 36. D.Savage for 64 yards. @ DAL (01/14/24)

FR (0) Safety (0)

SPECIAL TEAMS BIG PLAYS

FR (0)

POSTSEASON DEFENSIVE AND SPECIAL TEAMS STATISTICS ARE BASED ON PRESS BOX STATISTICS.

## **SPECIAL TEAMS STATS**

2023 REGULAR SEASON SPECIAL TEAMS STATS												
PLAYER	TACKLES	SOLO	ASSISTS	FOR FUMBLES	FUMBLE REC	BLKD FG	BLKD PAT	BLKD PUNT				
E. Wilson	11	7	4	0	0	0	0	0				
J. Owens	10	7	3	0	0	0	0	0				
K. Welch	6	4	2	0	0	0	0	0				
I. McDuffie	4	4	0	0	0	0	0	0				
R. Rochell	4	4	0	0	0	0	0	0				
Z. Anderson	4	3	1	0	0	0	0	0				
J. Deguara	4	3	1	0	0	0	0	0				
C. Ballentine	4	1	3	0	0	0	0	0				
R. Ford	3	2	1	0	1	0	0	0				
I. Gaines	3	2	1	0	0	0	0	0				
T. Kraft	3	2	1	0	0	0	0	0				
P. Taylor	3	2	1	0	0	0	0	0				
K. Enagbare	2	2	0	0	0	0	0	0				
M. Heath	2	2	0	0	0	0	0	0				
B. Sapp III	2	1	1	0	0	0	0	0				
C. Valentine	2	1	1	0	0	0	0	0				
A. Carlson	1	1	0	0	0	0	0	0				
A. Johnson Jr.	1	1	0	0	0	0	0	0				
B. Melton	1	1	0	0	0	0	0	0				
K. Nixon	1	1	0	0	2	0	0	0				
D. Savage	1	1	0	0	0	0	0	0				
T. Slaton	1	1	0	0	0	0	0	0				
D. Leavitt	1	0	1	0	0	0	0	0				
K. Brooks	0	0	0	0	0	1	0	0				
Y. Nijman	0	0	0	0	0	1	0	0				
J. Reed	0	0	0	0	1	0	0	0				
K. Thomas	0	0	0	0	1	0	0	0				
2023 TOTALS	74	53	21	0	5	2	0	0				
OPPONENTS	66	47	19	1	2	0	1	0				

## SPECIAL TEAMS STATS

2023 POSTSEASON SPECIAL TEAMS STATS												
PLAYER	TACKLES	SOLO	ASSISTS	FOR FUMBLES	FUMBLE REC	BLKD FG	BLKD PAT	BLKD PUNT				
I. McDuffie	2	2	0	0	0	0	0	0				
Z. Anderson	1	1	0	0	0	0	0	0				
J. Deguara	1	1	0	0	0	0	0	0				
A. Johnson Jr.	1	1	0	0	0	0	0	0				
K. Welch	1	1	0	0	0	0	0	0				
E. Wilson	1	1	0	0	1	0	0	0				
C. Wooden	0	0	0	0	0	1	0	0				
2023 TOTALS	7	7	0	0	1	1	0	0				
OPPONENTS	4	4	0	1	0	0	0	0				

## OFFENSE - TEAM STATS - GAME-BY-GAME

				2022	DECIII /	D CEAG	ON D	CVEDO	CAME	DV CA	ME OF	EEMOE						
	09/10	09/17	09/24	09/28	10/09	10/22	10/29	11/05	11/12	11/19	11/23	12/03	12/11	12/17	12/24	12/31	01/07	
	@	@	03/24	03/20	@	@	10/23	11/03	@	11/13	@	12/00	@	12/17	@	@	01/01	
	CHI	ATL	NO	DET	LV	DEN	MIN	LAR	PIT	LAC	DET	KC	NYG	TB	CAR	MIN	CHI	Totals
FIRST DOWNS																		
Total	15	17	21	15	18	20	16	21	17	23	17	24	19	18	25	28	24	338
Rushing	5	4	5	2	9	5	1	10	3	5	4	9	6	4	10	9	10	101
Passing	10	10	13	9	7	13	14	10	13	16	13	15	12	13	12	17	14	211
Penalty	0	3	3	4	2	2	1	1	1	2	0	0	1	1	3	2	0	26
THIRD DOWNS																		
Attempts	16	9	18	11	12	14	14	14	16	14	11	10	14	12	14	14	10	223
Converted	9	3	8	3	4	6	5	7	8	7	5	5	5	6	8	9	7	105
Percentage	56.3%	33.3%	44.4%	27.3%	33.3%	42.9%	35.7%	50.0%	50.0%	50.0%	45.5%	50.0%	35.7%	50.0%	57.1%	64.3%	70.0%	47.1%
FOURTH DOWNS																		
Attempts	2	1	3	1	1	2	4	1	2	1	1	1	1	2	0	1	0	24
Converted	1	-	1	1	100.0%	2	1		2			1 100.0%			0	0.0%	0	12 50.0%
Percentage	30.0%	0.076	33.370	100.070	100.0%	100.070	23.0%	100.070	100.070	0.076	0.076	100.0%	100.070	0.076	- 0	0.076	U	30.070
TOT. OFFENSE	329	224	240	220	285	331	270	391	399	397	377	382	326	321	369	470	432	5.873
Net Yards	60	224 47	340 71	230 53	285 57	61	270 62	68	65	71	54	63	326 66	58	63	73	60	1,052
Plays Avg /Play	5.5	4.8	4.8	4.3	5.0	5.4	4.4	5.8	6.1	5.6	7.0	6.1	4.9	5.5	5.9	6.4	7.2	5.6
Avg./Play	0.0	7.0	7.0	7.0	0.0	0.7	4.4	0.0	0.1	0.0	7.0	0.1	7.0	0.0	0.0	0.4	7.2	0.0
RUSHING Net Yards	92	84	95	27	110	137	74	184	116	102	109	129	123	60	162	177	124	1.905
Rush. Att.	32	21	26	12	25	29	17	38	24	28	22	25	25	17	34	39	27	441
Avg./Att.	2.9	4.0	3.7	2.3	4.4	4.7	4.4	4.8	4.8	3.6	5.0	5.2	4.9	3.5	4.8	4.5	4.6	4.3
PASSING																		
Net Yards	237	140	245	203	175	194	196	207	283	295	268	253	203	261	207	293	308	3,968
Attempts	27	25	44	36	30	32	41	26	40	40	32	36	39	39	28	34	32	581
Completions	15	14	22	23	16	22	24	20	21	27	22	25	25	29	17	25	27	374
Intercepted	0	0	1	2	3	1	1	0	2	0	0	0	1	0	0	0	0	11
Gross Yards	245	151	259	246	182	194	229	228	289	322	268	267	218	284	219	293	316	4,210
Sacked	1.0	1.0	1.0	5.0	2.0	0.0	4.0	4.0	1.0	3.0	0.0	2.0	2.0	2.0	1.0	0.0	1.0	30.0
Yards Lost	8	11	14	43	7	0	33	21	6	27	0	14	15	23	12	0	8	242
ADVANCES																		
Rushes	32	21	26	12	25	29	17	38	24	28	22	25	25	17	34	39	27	441
Completions	15	14	22	23	16	22	24	20	21	27	22	25	25	29	17	25	27	374
Totals	47	35	48	35	41	51	41	58	45	55	44	50	50	46	51	64	54	815
Total Drives	11	10	12	12	11	9	10	12	11	11	11	7	11	9	10	10	7	174
PENALTIES		_				_		_	_	_	_	_						
Number	9	7	11	4	3	7	11	8	5	7	7	7	4	4	6	4	1	105
Yards	90	40	90	31	18	56	99	57	32	46	60	63	39	31	67	32	5	856
FUMBLES		_				_					_							
Number	2	0	1	2	0	0	2	3	2	3	0	0	3	2	1	1	1	23
Lost	0	0	0	0	0	0	0	2	0	0	0	0	2	1	0	1	1	7
PUNTING	0.40	400	450	050	404	455	00=	474	470	400	450	70	440		4.40	00	0	
Yards	249	199 4	153	259	184 4	155	207	174	179	193	152	76 2	119	94	142	99 2	0	2,634
Punts	5 38.6	39.8	4 19.3	5 46.4	44.5	3 41.3	4 43.3	4 34.3	4 39.8	41.8	4 38.0	38.0	3 39.7	40.5	3 47.3	47.5	0.0	57 39.7
Net Avg.	49.8	49.8	38.3	51.8	46.0	51.7	51.8	43.5	44.8	48.3	38.0	38.0	39.7	47.0	47.3	49.5	0.0	46.2
Gross Avg.	75.0	73.0	00.0	J 1.0	70.0	31.7	01.0	TJ.J	74.0	70.0	55.0	50.0	55.1	77.0	77.0	73.3	0.0	40.2
SCORING Points	38	24	18	20	13	17	10	20	19	23	29	27	22	20	33	33	17	383
Q1	7	0	0	3	3	0	0	0	7	0	20	7	7	7	7	10	0	78
02	3	10	0	0	0	0	3	7	6	10	3	7	3	3	16	13	7	91
Q3	14	14	0	8	10	10	7	3	6	6	6	7	3	7	0	7	7	115
Q4	14	0	18	9	0	7	0	10	0	7	0	6	9	3	10	3	3	99
OT	0	0	0	0	0	0	0	0	0	0	0	0	0	0	0	0	0	0
TD Rushing	1	0	1	1	1	0	0	1	0	1	0	0	1	0	2	1	0	10
TD Passing	3	3	1	1	0	2	1	1	2	2	3	3	1	2	2	3	2	32
TD KO Returns	0	0	0	0	0	0	0	0	0	0	0	0	0	0	0	0	0	0
TD Punt Returns	0	0	0	0	0	0	0	0	0	0	0	0	0	0	0	0	0	0
TD Sp. Teams	0	0	0	0	0	0	0	0	0	0	0	0	0	0	0	0	0	0
TD Def. Returns	1	0	0	0	0	0	0	0	0	0	1	0	0	0	0	0	0	2
FG Attempts	1	1	1	2	2	2	1	3	2	2	2	2	4	2	2	2	2	33
FG Made	1	1	1	2	2	1	1	2	2	1	1	2	3	2	2	2	1	27
Safety	0	0	0	0	0	0	0	0	0	0	0	0	0	0	0	0	0	0
2-Pt Attempts	0	0	1	2	0	0	0	0	0	0	1	0	1	0	0	0	0	5
2-Pt Made			32:35	22:02	27:26	31:37		-	29:27		•		31:06					-
TOP	23.17	20.40	32.33	22.02	21.20	31.37	20.00	JJ. 10	25.21	31.08	20.04	JU.JZ	31.00	JU.JJ	20.39	31.32	31.24	25.43

#### **OFFENSE - TEAM STATS - GAME-BY-GAME**

		PACKERS GAME-BY-GAME OFFENSE	
	01/14	01/20	
	@	@	
	DAL	SF	Totals
FIRST DOWNS			
Total	22	20	42
Rushing	10	7	17
Passing	11	10	21
Penalty	1	3	4
THIRD DOWNS			
Attempts	10	13	23
Converted	6	7	13
Percentage	60.0%	53.8%	56.5%
FOURTH DOWNS			
Attempts	1	1	2
Converted	1	0	1
Percentage	100.0%	0.0%	50.0%
TOT. OFFENSE			
Net Yards	415	330	745
Plays	54	62	116
Avg./Play	7.7	5.3	6.4
RUSHING			
Net Yards	143	136	279
Rush, Att.	33	28	61
Avg./Att.	4.3	4.9	4.6
	т.0	7.0	4.0
PASSING	272	194	466
Net Yards	212	34	400 55
Attempts	16		37
Completions		21 2	2
Intercepted	0 272		466
Gross Yards		194	
Sacked	0.0 0	0.0 0	0.0 0
Yards Lost	U	U	U
ADVANCES			
Rushes	33	28	61
Completions	16	21	37
Totals	49	49	98
Total Drives	10	10	20
PENALTIES	_		
Number	7	1	8
Yards	66	5	71
FUMBLES			
Number	0	2	2
Lost	0	0	0
PUNTING			
Yards	113	42	155
Punts	3	1	4
Net Avg.	37.7	42.0	38.8
Gross Avg.	37.7	42.0	38.8
SCORING			
Points	48	21	69
Q1	7	3	10
Q2	20	3	23
Q3	14	15	29
Q4	7	0	7
OT	0	0	0
TD Rushing	3	0	3
TD Passing	3	2	5
TD KO Returns	0	0	0
TD Punt Returns	0	0	0
TD Sp. Teams	0	0	0
TD Def. Returns	1	0	1
FG Attempts	0	3	3
FG Made	0	2	2
Safety	0	0	0
2-Pt Attempts	0	1	1
	0	1	1
2-Pt Made TOP	28:55	30:19	29:37

#### **DEFENSE - TEAM STATS - GAME-BY-GAME**

Converted   Conv	340 120 189 31 224 92
FIRST DOWNS   Total   22 27 15 25 19 18 24 10 21 17 25 25 18 22 26 13 13 13   Rushing   8 15 5 13 6 6 6 6 6 3 12 5 6 10 9 8 3 8 18 14 10 8   Penalty   2 2 1 1 1 0 3 4 1 13 14 15 11 10 11 13 10 11   Converted   3 6 4 7 7 5 5 10 5 4 7 7 7 3 7 6 3 3   Rushing   23.1% 40.0% 28.6% 41.2% 38.5% 41.7% 55.6% 35.7% 30.8% 50.0% 46.7% 63.6% 30.0% 63.6% 46.2% 30.0% 27.3% 41   4 15 11 10 11 1 2 2 1   4 12 2 1	340 120 189 31 224 92
FIRST DOWNS   Total   Rushing   8   15   5   13   13   13   14   15   11   10   11   13   10   11   11   10   11   10   11   10   11   10   11   10   11   10   11   10   11   10   11   10   11   10   11   10   11   10   11   10   11   10   11   10   11   10   11   10   11   10   11   10   11   10   11   10   11   10   11   10   11   10   11   10   11   10   11   10   11   10   11   10   11   10   11   10   11   10   11   10   11   10   11   10   11   10   11   10   11   10   11   10   11   10   11   10   11   10   11   10   11   10   11   10   11   10   11   10   11   10   11   10   11   10   11   10   11   10   11   10   11   10   11   10   11   10   11   10   11   10   11   10   11   10   11   10   11   10   11   10   11   10   11   10   11   10   11   10   11   10   11   10   11   10   11   10   11   10   11   10   11   10   11   10   11   10   11   10   11   10   11   10   11   10   11   10   11   10   11   10   11   10   11   10   11   10   11   10   11   10   11   10   11   10   11   10   11   10   11   10   11   10   11   10   11   10   11   10   11   10   11   10   11   10   11   10   11   10   11   10   11   10   11   10   11   10   11   10   11   10   11   10   11   10   11   10   11   10   11   10   11   10   11   10   11   10   11   10   11   10   11   10   11   10   11   10   11   10   11   10   11   10   11   10   11   10   11   10   11   10   11   10   11   10   11   10   11   10   11   10   11   10   11   10   11   10   11   10   11   10   11   10   11   10   11   10   11   10   11   10   11   10   11   10   11   10   11   10   11   10   11   10   11   10   11   10   11   10   11   10   11   10   11   10   11   10   11   10   11   10   11   10   11   10   11   10   11   10   11   10   11   10   11   10   11   10   11   10   11   10   11   10   11   10   11   10   11   10   11   10   11   10   11   10   11   10   11   10   11   10   11   10   11   10   11   10   11   10   11   10   11   10   11   10   11   10   11   10   11   10   11   10   11   10   11   10   11   10   11   10   11   10   11	340 120 189 31 224 92
FIRST DOWNS   Total   22 27   15 25 19   18 24 10 21   17 25 25 18 22 26 13 13   13   Rushing   8 15 5 13 6 6 6 6 3 12 5 6 10 9 3 8 1 4   4   4   4   4   4   5   5   5   6   6   6   6   6   6   6	340 120 189 31 224 92
Total	120 189 31 224 92
Rushing	120 189 31 224 92
Passing	189 31 224 92
Penalty	31 224 92
THIRD DOWNS Attempts 13 15 14 17 13 12 18 14 13 14 15 11 10 11 13 10 11 Converted 3 6 4 7 5 5 10 5 4 7 7 7 7 3 7 6 3 3 Percentage 23.1%40.0% 28.6% 41.2% 38.5% 41.7% 55.6% 35.7% 30.8% 50.0% 46.7% 63.6% 30.0% 63.6% 46.2% 30.0% 27.3% 4  FOURTH DOWNS Attempts 2 4 1 2 1 1 1 2 1 2 5 1 1 1 2 2 1 Converted 1 3 1 2 1 0 1 0 1 0 1 0 1 0 1 1 0 1 1 1 0 1	224 92
Attempts         13         15         14         17         13         12         18         14         13         14         15         11         10         11         13         10         11         13         10         11         20         11         13         10         11         13         10         11         13         10         11         33         3         Percentage         23.1%         40.0%         28.6%         41.2%         38.5%         41.7%         55.6%         35.7%         30.8%         50.0%         46.7%         63.6%         30.0%         63.6%         46.2%         30.0%         27.3%         4           FOURTH DOWNS           Attempts         2         4         1         2         1         1         2         1         1         1         2         5         1         1         1         2         2         1           Converted         1         3         1         2         1         0         1         0         1         1         0         1         1         0         1         0         1         1         0         1         0         1	92
Converted         3         6         4         7         5         5         10         5         4         7         7         7         3         7         6         3         3           Percentage         23.1%40.0% 28.6% 41.2% 38.5% 41.7% 55.6% 35.7% 30.8% 50.0%46.7% 63.6% 30.0% 63.6% 46.2% 30.0% 27.3% 4         4         7         7         7         7         7         8         4         62.6% 30.0% 27.3% 4         4           FOURTH DOWNS           Attempts         2         4         1         2         1         1         1         2         5         1         1         1         2         2         1           Converted         1         3         1         2         1         0         1         0         1         0         1         0         1         0         1         0         1         0         1         0         1         0         1         0         1         0         0         1         1         0         1         0         1         0         1         0         1         0         1         0         1         0         1         0         1         0	92
Percentage 23.1%40.0% 28.6% 41.2% 38.5% 41.7% 55.6% 35.7% 30.8% 50.0% 46.7% 63.6% 30.0% 63.6% 46.2% 30.0% 27.3% 4  FOURTH DOWNS Attempts 2	
FOURTH DOWNS           Attempts         2         4         1         2         1         1         2         1         1         2         5         1         1         1         2         1           Converted         1         3         1         2         1         0         1         0         1         0         0         1         1         0         1	/0
Attempts 2 4 1 2 1 1 1 2 1 2 5 1 1 1 2 2 1 Converted 1 3 1 2 1 0 1 0 1 0 1 0 0 1 1 0 1	
Converted 1 3 1 2 1 0 1 0 1 0 1 0 0 1 1 0 1	30
	14
TOT. OFFENSE	-
	5.696
	1,061
Avg./Play 4.4 5.7 4.2 5.5 4.4 6.2 5.0 3.4 5.4 6.4 5.9 5.5 6.7 7.5 6.3 4.1 4.2	5.4
RUSHING	
	2,181
Rush, Att. 29 45 22 43 29 25 31 26 36 24 31 25 34 27 25 16 25	493
Avg./Att. 4.2 4.7 3.5 4.9 3.3 5.8 2.0 2.6 5.7 6.3 4.5 5.9 6.1 3.7 3.8 4.2 3.0	4.4
PASSING	
	3,515
Attempts 37 32 34 28 31 29 35 28 23 36 44 33 21 28 36 32 16	523
Completions 24 19 23 19 22 20 26 13 14 21 29 21 17 22 23 18 11	342
Intercepted 1 1 0 1 1 0 0 1 0 0 0 0 0 1 0 0 0 1 0	7
Gross Yards 216 237 204 210 208 194 297 130 126 260 332 210 158 381 312 180 148 3	3,803
	45.0
	288
ADVANCES	
Rushes 29 45 22 43 29 25 31 26 36 24 31 25 34 27 25 16 25	493
Completions 24 19 23 19 22 20 26 13 14 21 29 21 17 22 23 18 11	342
Totals 53 64 45 62 51 45 57 39 50 45 60 46 51 49 48 34 36	835
Total Drives 12 10 10 12 11 9 11 11 10 11 11 8 12 9 10 11 6	174
PENALTIES 7 C 7 O 4 O 7 C O 4 7 C C 4	0.5
Number 7 6 7 8 4 8 7 5 3 4 7 5 5 4 8 6 1	95
Yards 61 110 102 70 28 60 35 36 27 54 51 50 47 52 87 27 10	907
<u>FUMBLES</u>	45
Number 1 0 0 0 0 0 1 2 0 2 3 0 2 1 2 1 0 lost 1 0 0 0 0 0 1 1 0 1 3 0 2 1 0 1	15 11
2001	11
PUNTING	
	2,591
Punts 4 1 7 4 4 3 2 5 5 3 2 1 4 1 3 4 3 Net Avg. 39.5 45.0 41.3 36.5 46.8 38.3 40.5 37.4 42.4 44.7 41.5 56.0 39.3 65.0 48.3 46.3 39.0	56 42.2
'	46.3
	<del>-</del> 0.0
SCORING   Points   20 25 17 34 17 19 24 3 23 20 22 19 24 34 30 10 9	350
POINTS 20 25 17 34 17 19 24 3 23 20 22 19 24 34 30 10 9 01 01 01 01 01 01 01 01 01 01 01 01 01	35U 65
Q2 3 6 10 13 10 6 3 3 10 7 0 3 7 10 7 3 3	104
03 8 3 0 0 0 7 14 0 3 3 8 6 14 14 6 0 0	86
04 6 13 0 7 7 3 0 0 3 7 8 7 3 7 14 7 3	95
OT 0 0 0 0 0 0 0 0 0 0 0 0 0 0 0 0 0 0 0	0
TD Rushing 1 1 0 3 1 0 1 0 2 0 1 1 2 0 2 0 0	15
TD Passing 1 1 1 1 1 1 2 0 0 2 2 1 1 4 2 1 0	21
TD KO Returns 0 0 0 0 0 0 0 0 0 0 0 0 0 0 0 0 0	0
TD Punt Returns 0 0 1 0 0 0 0 0 0 0 0 0 0 0 0 0 0 0	1
TD Sp. Teams 0 0 0 0 0 0 0 0 0 0 0 0 0 0 0 0 0 0 0	0
TD Def. Returns 0 0 0 0 0 0 0 0 0 0 0 0 0 0 0 0 0	0
FG Attempts 2 4 2 2 3 4 3 2 0 2 2 1 1 3	38
FG Made 2 4 1 2 1 4 1 1 3 2 0 2 1 2 1 1 3	31
Safety 0 0 0 0 0 0 0 0 0 0 0 0 0 0 0 0 0 0	0
2-Pt Attempts 2 0 0 0 0 0 0 0 0 2 1 0 0 1 0 0	6
2-Pt Made 1 0 0 0 0 0 0 0 0 0 0 0 0 0 0 0 0 0 0	4 30:17

#### **DEFENSE - TEAM STATS - GAME-BY-GAME**

		PACKERS GAME-BY-GAME DEFENSE	
	01/14	01/20	
	@	@	
	DAL	SF	Totals
FIRST DOWNS			
Total	37	19	56
Rushing	8	7	15
Passing	25	12	37
Penalty	4	0	4
THIRD DOWNS			
Attempts	16	16	32
Converted	10	10	20
Percentage	62.5%	62.5%	62.5%
FOURTH DOWNS			
Attempts	2	0	2
Converted	0	0	0
Percentage	0.0%	0	0.0%
TOT. OFFENSE		-	
	510	356	866
Net Yards Plays	89	64	153
Avg./Play	5.7	5.6	5.7
	0.1	0.0	U.1
RUSHING	100	444	904
Net Yards	123	111	234
Rush. Att.	25	24	49
Avg./Att.	4.9	4.6	4.8
PASSING		_	
Net Yards	387	245	632
Attempts	60	39	99
Completions	41	23	64
Intercepted	2	0	2
Gross Yards	403	252	655
Sacked	4.0	1.0	5.0
Yards Lost	16	7	23
ADVANCES			
Rushes	25	24	49
Completions	41	23	64
Totals	66	47	113
Total Drives	11	10	21
PENALTIES			
Number	6	6	12
Yards	48	83	131
FUMBLES			
Number	0	0	0
Lost	0	0	Õ
	<b>J</b>	<b>J</b>	,
PUNTING	80	179	259
Yards	2	4	259 6
Punts Not Ava		40.8	6 40.5
Net Avg.	40.0 40.0	40.8 44.8	40.5 43.2
Gross Avg.	40.0	44.0	43.2
SCORING	80	0.4	F.
Points	32	24	56
Q1	0	0	0
Q2	7	7	14
Q3	9	7	16
Q4	16	10	26
OT	0	0	0
TD Rushing	1	2	3
TD Passing	3	1	4
TD KO Returns	0	0	0
TD Punt Returns	0	0	0
TD Sp. Teams	0	0	0
TD Def. Returns	0	0	0
FG Attempts	1	2	3
FG Made	1	1	2
Safety	0	0	0
2-Pt Attempts	2	0	2
2-Pt Made	2	0	2
TOP	31:05	29:41	30:23

## **WEEK-BY-WEEK NFL RANKINGS**

	2023 REGULAR SEASON											
			OFF	ENSE			DEF	ENSE				
DATE	OPPONENT	TOTAL	RUSH	PASS	*POINTS Scored	TOTAL	RUSH	PASS	*POINTS Scored			
09/10	at Chicago	11	T-18	T-7	2	19	T-25	16	T-13			
09/17	at Atlanta	26	25	23	2	27	30	17	14			
09/24	New Orleans	22	T-23	T-18	8	15	T-27	10	T-13			
09/28	Detroit	27	30	19	T-10	T-21	30	11	20			
10/09	at Las Vegas	28	28	21	14	17	27	9	18			
10/22	at Denver	26	24	23	17	16	30	8	21			
10/29	Minnesota	25	25	21	21	21	26	11	20			
11/05	L.A. Rams	24	22	22	20	11	23	9	10			
11/12	at Pittsburgh	21	21	19	21	11	27	7	T-11			
11/19	L.A. Chargers	21	21	19	T-20	17	28	7	10			
11/23	at Detroit	18	T-21	16	17	18	27	9	T-10			
12/03	Kansas City	17	20	18	T-17	18	30	10	9			
12/11	at N.Y. Giants	18	19	18	T-17	19	31	8	11			
12/17	Tampa Bay	18	21	17	T-18	23	30	12	T-17			
12/24	at Carolina	17	18	18	T-11	23	30	13	T-17			
12/31	at Minnesota	13	15	17	11	21	28	11	14			
01/07	Chicago	11	15	12	12	17	28	9	10			

<sup>\*</sup>Points per game

#### **PACKERS IN TEAM RANKINGS - BY SEASON**

		NFL O	ffense	:		NFL D	efense	e
Year	Total	Rush	Pass	<b>Points</b>	Total	Rush	Pass	Points
GB in 2023	11	15	12	12	17	28	9	10
GB in 2022	17	15	17	14	17	26	6	17t
GB in 2021	10	18	8	9t	9	11	10	13t
GB in 2020	5	8	9	1	9	13t	7	13t
GB in 2019	18	15	17	15	18	23	14	9
GB in 2018	12	22	9	14t	18	22	12	22
GB in 2017	26	17	25	21	22	17	23	26
GB in 2016	8	20	7	4	22	8	31	21
GB in 2015	23	12	25t	15	15	21	6	12
GB in 2014	6	11	8	1	15	23	10	13t
GB in 2013	3	7	6	8t	25	25	24	21t
GB in 2012	13	20	9	5	11	17	11	11
GB in 2011	3	27	3	1	32	14	32	19
GB in 2010	9	24	5	10	5	18	5	2
GB in 2009	6	14	7	3	2	1	5	7
GB in 2008	8	17	8	5	20	26	12	22t
GB in 2007	2	21	2	4	11	14	12	6t
GB in 2006	9	23	8	22t	12	13	17	25t
GB in 2005	18	30	7	22	7	23	1	19t
GB in 2004	3	10	3	5	25	14	25	23
GB in 2003	4	3	16	4	17	10	23	11
GB in 2002	12	12	10	6	12	21	3	12
GB in 2001	6	21	3	5	12	16	15	4t
GB in 2000	15	23	8	10t	15	8	19	14
GB in 1999	9	21	7	10	19	22	18	20t
GB in 1998	5	25	3	6	4	4	10	12
GB in 1997	4	12	3	2	7	20	8	5
GB in 1996	5	11	5	1	1	4	1	1
GB in 1995	7	26	3	6	14	7	21	5
GB in 1994	9	19	9	4	6	3	15	5t
GB in 1993	19	22	18	6	2	8	7	8t
GB in 1992	15	21	9	17	23	16	23	15

## SACKS / QB HITS / PASSES DEFENSED

				2023 REGULAR SEASON				
				QUARTERBACK SACKS				
DATE	OPPONENT	SACKS	YARDS	PLAYERS				
09/10	at Chicago	4.0	27	Devonte Wyatt 1.5-11.0, Karl Brooks 1.0-9.0, Lukas Van Ness 1.0-7.0, Kenny Clark 0.5-0.0				
09/17	at Atlanta	1.0	2	Kenny Clark 0.5-1.0, Rashan Gary 0.5-1.0				
09/24	New Orleans	4.0	29	Rashan Gary 3.0-20.0, Kenny Clark 1.0-9.0				
09/28	Detroit	2.0	20	Karl Brooks 1.0-10.0, Devonte Wyatt 1.0-10.0				
10/09	at Las Vegas	4.0	25	Kenny Clark 1.0-9.0, Kingsley Enagbare 1.0-4.0, Rashan Gary 1.0-5.0, Preston Smith 1.0-7.0				
10/22	at Denver	1.0	0	Preston Smith 1.0-0.0				
10/29	Minnesota	3.0	13	Preston Smith 2.0-9.0, Kenny Clark 1.0-4.0				
11/05	L.A. Rams	1.0	11	Jonathan Owens 1.0-11.0				
11/12	at Pittsburgh	1.0	7	Preston Smith 1.0-7.0				
11/19	L.A. Chargers	2.0	16	Karl Brooks 1.0-6.0, Rashan Gary 1.0-10.0				
11/23	at Detroit	3.0	8	Rashan Gary 3.0-8.0				
12/03	Kansas City	3.0	21	Lukas Van Ness 1.0-9.0, Kenny Clark 0.5-3.5, Rashan Gary 0.5-3.5, Preston Smith 0.5-2.5, Devonte Wyatt 0.5-2.5				
12/11	at N.Y. Giants	0.0	0					
12/17	Tampa Bay	5.0	28	Kenny Clark 2.0-14.0, Kingsley Enagbare 1.0-5.0, Lukas Van Ness 1.0-9.0, Devonte Wyatt 1.0-0.0				
12/24	at Carolina	2.0	14	Preston Smith 1.5-10.5, Quay Walker 0.5-3.5				
12/31	at Minnesota	4.0	36	Preston Smith 1.0-8.0, Quay Walker 1.0-10.0, Isaiah McDuffie 0.5-5.0, Keisean Nixon 0.5-4.0, Colby Wooden 0.5-5.0, Devonte Wyatt 0.5-4.0				
01/07	Chicago	5.0	31	Karl Brooks 1.0-6.0, Kenny Clark 1.0-8.0, Lukas Van Ness 1.0-6.0, Quay Walker 1.0-3.0, Devonte Wyatt 1.0-8.0				
TOTAL	TOTALS 45.0 288		288	RASHAN GARY 9.0-47.5, PRESTON SMITH 8.0-44.0, KENNY CLARK 7.5-48.5, DEVONTE WYATT 5.5-35.5, KARL BROOKS 4.0-31.0, LUKAS VAN NESS 4.0-31.0, QUAY WALKER 2.5-16.5, KINGSLEY ENAGGARE 2.9-0., JONATHAN OWENS 1.0-11.0, ISAIAH MCDUFFIE 0.5-5.0, KEISEAN NIXON 0.5-4.0, COLBY WOODEN 0.5-5.0				

			QUARTERBACK HITS
DATE	OPPONENT	QBH	PLAYERS
09/10	at Chicago	6	Kenny Clark 2, Devonte Wyatt 2, Karl Brooks 1, Lukas Van Ness 1
09/17	at Atlanta	6	Kenny Clark 2, Rashan Gary 1, T.J. Slaton 1, Preston Smith 1, Quay Walker 1
09/24	New Orleans	6	Rashan Gary 4, Kenny Clark 1, Kingsley Enagbare 1
09/28	Detroit	6	Karl Brooks 1, Rashan Gary 1, Isaiah McDuffie 1, Preston Smith 1, Colby Wooden 1, Devonte Wyatt 1
10/09	at Las Vegas	6	Preston Smith 2, Kenny Clark 1, Kingsley Enagbare 1, Rashan Gary 1, Eric Wilson 1
10/22	at Denver	3	Kingsley Enagbare 1, Rashan Gary 1, Preston Smith 1
10/29	Minnesota	8	Preston Smith 4, Kenny Clark 2, De'Vondre Campbell 1, Devonte Wyatt 1
11/05	L.A. Rams	4	Rashan Gary 2, Jonathan Owens 1, Lukas Van Ness 1
11/12	at Pittsburgh	4	De'Vondre Campbell 1, Rashan Gary 1, Isaiah McDuffie 1, Preston Smith 1
11/19	L.A. Chargers	5	Rashan Gary 2, Preston Smith 2, Karl Brooks 1
11/23	at Detroit	12	Rashan Gary 3, Kenny Clark 2, Kingsley Enagbare 2, Lukas Van Ness 2, Karl Brooks 1, Preston Smith 1, Devonte Wyatt 1
12/03	Kansas City	7	Kenny Clark 2, Lukas Van Ness 2, Rashan Gary 1, Preston Smith 1, Devonte Wyatt 1
12/11	at N.Y. Giants	2	Rashan Gary 2
12/17	Tampa Bay	4	Kenny Clark 2, Lukas Van Ness 1, Devonte Wyatt 1
12/24	at Carolina	10	Preston Smith 4, Lukas Van Ness 2, Kenny Clark 1, Rashan Gary 1, Quay Walker 1, Devonte Wyatt 1
12/31	at Minnesota	14	Preston Smith 3, Rashan Gary 2, Quay Walker 2, Devonte Wyatt 2, Kingsley Enagbare 1, Isaiah McDuffie 1, Keisean Nixon 1, T.J. Slaton 1, Colby Wooden 1
01/07	Chicago	5	Karl Brooks 1, Kenny Clark 1, Lukas Van Ness 1, Quay Walker 1, Devonte Wyatt 1
TOTALS 10		108	RASHAM GARY 22, PRESTON SMITH 21, KENNY CLARK 18, DEVONTE WYATT 11, LUKAS VAN NESS 10, KINGSLEY ENAGBARE 6, KARL BROOKS 5, QUAY WALKER 5, ISAIAH MCDUFFIE 3, DE'VONDRE CAMPBELL 2, T.J. SLATON 2, COLBY WOODEN 2, KEISEAN NIXON 1, JONATHAN OWENS 1, ERIC WILSON 1

			PASSES DEFENSED
DATE	OPPONENT	PD	PLAYERS
09/10	at Chicago	6	Jaire Alexander 1, Rasul Douglas 1, Kingsley Enagbare 1, Rashan Gary 1, T.J. Slaton 1, Quay Walker 1
09/17	at Atlanta	4	Rasul Douglas 2, Jaire Alexander 1, Quay Walker 1
09/24	New Orleans	6	Rudy Ford 2, Corey Ballentine 1, Karl Brooks 1, Rasul Douglas 1, Keisean Nixon 1
09/28	Detroit	2	Karl Brooks 1, Rudy Ford 1
10/09	at Las Vegas	4	Rasul Douglas 2, Rudy Ford 1, Preston Smith 1
10/22	at Denver	0	
10/29	Minnesota	5	Keisean Nixon 2, Preston Smith 1, Lukas Van Ness 1, Quay Walker 1
11/05	L.A. Rams	10	Carrington Valentine 3, Jaire Alexander 2, Karl Brooks 2, Anthony Johnson Jr. 2, Preston Smith 1
11/12	at Pittsburgh	5	Corey Ballentine 2, De'Vondre Campbell 1, Keisean Nixon 1, Jonathan Owens 1
11/19	L.A. Chargers	5	Carrington Valentine 3, Corey Ballentine 1, Kenny Clark 1
11/23	at Detroit	2	Anthony Johnson Jr. 1, Preston Smith 1
12/03	Kansas City	5	Rudy Ford 1, Keisean Nixon 1, Darnell Savage 1, T.J. Slaton 1, Carrington Valentine 1
12/11	at N.Y. Giants	0	
12/17	Tampa Bay	3	Kenny Clark 1, Rudy Ford 1, Carrington Valentine 1
12/24	at Carolina	1	Jonathan Owens 1
12/31	at Minnesota	7	Corey Ballentine 3, Kenny Clark 1, Isaiah McDuffie 1, Keisean Nixon 1, Jonathan Owens 1
01/07	Chicago	3	Jaire Alexander 1, Rashan Gary 1, Carrington Valentine 1
TOTAL	S	68	CARRINGTON VALENTINE 9, COREY BALLENTINE 7, RASUL DOUGLAS 6, RUDY FORD 6, KEISEAN NIXON 6, JAIRE ALEXANDER 5, KARL BROOKS 4, PRESTON SMITH 4, KENNY CLARK 3, ANTHONY JOHNSON JR. 3, JONATHAN OWENS 3, QUAY WALKER 3, RASHAN GARY 2, T.J. SLATON 2, DE'VONDRE CAMPBELL 1, KINGSLEY ENAGBARE 1, ISAIAH MCDUFFIE 1, DARNELL SAVAGE 1, LUKAS VAN NESS 1

#### SACKS / QB HITS / PASSES DEFENSED

# 2023 POSTSEASON QUARTERBACK SACKS DATE OPPONENT SACKS YARDS PLAYERS 01/14 at Dallas 4.0 16 De Vondre Campbell 1.0-0.0, Keisean Nixon 1.0-6.0, Preston Smith 1.0-5.0, Lukas Van Ness 1.0-5.0 01/20 at San Francisco 1.0 7 Kenny Clark 0.5-3.5, Preston Smith 0.5-3.5 TOTALS 5.0 23 PRESTON SMITH 1.5-8.5, DE'VONDRE CAMPBELL 1.0-0.0, KEISEAN NIXON 1.0-6.0, LUKAS VAN NESS 1.0-5.0, KENNY CLARK 0.5-3.5

	QUARTERBACK HITS									
DATE	OPPONENT	QBH	PLAYERS							
01/14	at Dallas	9	Kingsley Enagbare 2, Karl Brooks 1, De'Vondre Campbell 1, Kenny Clark 1, Rashan Gary 1, Keisean Nixon 1, Preston Smith 1, Lukas Van Ness 1							
01/20	at San Francisco	6	Preston Smith 2, De'Vondre Campbell 1, Kenny Clark 1, Rashan Gary 1, Colby Wooden 1							
TOTAL	.S	15	PRESTON SMITH 3, DE'VONDRE CAMPBELL 2, KENNY CLARK 2, KINGSLEY ENAGBARE 2, RASHAN GARY 2, Karl Brooks 1, Keisean Nixon 1, Lukas van Ness 1, Colby Wooden 1							

	PASSES DEFENSED								
DATE	DATE OPPONENT PD PLAYERS								
01/14	01/14 at Dallas 6 Keisean Nixon 2, Jaire Alexander 1, De'Vondre Campbell 1, Darnell Savage 1, Preston Smith 1								
01/20	at San Francisco	2	De'Vondre Campbell 1, Darnell Savage 1						
TOTALS 8 DE'VONDRE CAMPBELL 2, KEISEAN NIXON 2, DARNELL SAVAGE 2, JAIRE ALEXANDER 1, F									

## INTERCEPTIONS REGULAR SEASON

INTERCEPTIONS		(AS OF FEB 8, 2024, 1:35 PM PST)	2023 : REGULAR SEASON
PACKERS INTERCEPTIONS			
PLAYERS	TIMES	WHERE/WHEN	
Rudy Ford	2	1 Detroit - (9/28); 1 at Las Vegas - (10/9)	
Corey Ballentine	1	1 at Minnesota - (12/31)	
Rasul Douglas	1	1 at Atlanta - (9/17)	
Anthony Johnson Jr.	1	1 L.A. Rams - (11/5)	
Keisean Nixon	1	1 Kansas City - (12/3)	
Quay Walker	1	1 at Chicago - (9/10)	
2023 TOTALS	7		

## INTERCEPTIONS POSTSEASON

INTERCEPTIONS		(AS OF FEB 8, 2024, 1:35 PM PST)	2023 : POSTSEASON
PACKERS INTERCEPTIONS			
PLAYERS	TIMES	WHERE/WHEN	
Jaire Alexander	1	1 at Dallas - (1/14)	
Darnell Savage	1	1 at Dallas - (1/14)	
2023 TOTALS	2		

#### **FUMBLES REGULAR SEASON**

	(1	AS OF FEE	3 8, 2024, 1:35 PM	PST)	2023 : REGULAR SEASON
PLAYER	FUMBLES	LOST	OWN RECOVERED	OWN REC YARDS	FUMBLED GAMES
Jordan Love	9	3	3	-6	0 - at Chicago (9/10); 0 - vs New Orleans (9/24); 0 - vs Detroit (9/28); 0 - vs Minnesota (10/29); 0 - vs L.A. Rams (11/5); 0 - vs L.A. Chargers (11/19); 1 - at N.Y. Giants (12/11); 1 - vs Tampa Bay (12/17); 1 - vs Chicago (1/7);
Aaron Jones	2	1	1	-1	0 - vs Minnesota (10/29); 1 - vs L.A. Rams (11/5); 0 - at Pittsburgh (11/12);
Keisean Nixon	3	1	2	0	0 - vs L.A. Chargers (11/19); 1 - at N.Y. Giants (12/11);
Samori Toure	1	1	0	0	1 - at Minnesota (12/31);
Dontayvion Wicks	3	1	1	0	1 - vs L.A. Rams (11/5); 0 - at Pittsburgh (11/12); 0 - vs Tampa Bay (12/17);
Sean Clifford	1	0	1	-1	0 - at Chicago (9/10);
Josiah Deguara	0	0	1	0	0 - at Carolina (12/24);
Romeo Doubs	1	0	0	0	0 - at Carolina (12/24);
Elgton Jenkins	0	0	1	0	0 - vs Minnesota (10/29);
Jayden Reed	2	0	1	0	0 - vs Detroit (9/28); 0 - at Pittsburgh (11/12);
Kiondre Thomas	0	0	1	0	0 - vs Detroit (9/28);
Zach Tom	0	0	2	0	0 - vs Minnesota (10/29); 0 - vs L.A. Chargers (11/19);
Emanuel Wilson	1	0	0	0	0 - vs New Orleans (9/24);
2023 TOTALS	23	7	14	-8	

#### **FUMBLES POSTSEASON**

	(AS OF FEB 8, 2024, 1:35 PM PST) 2023 : POSTSEA											
PLAYER	FUMBLES	LOST	OWN RECOVERED	OWN REC Yards	FUMBLED GAMES							
Aaron Jones	0	0	1	0	0 - at San Francisco (1/20);							
Jordan Love	1	0	0	-11	0 - at San Francisco (1/20);							
Keisean Nixon	1	0	0	0	0 - at San Francisco (1/20);							
Eric Wilson	0	0	1	0	0 - at San Francisco (1/20);							
2023 TOTALS	2	0	2	-11								

## INDIVIDUAL GXG STATS: PASSING

		2023	REGUL	AR SEAS	ON INDI	VIDUAL (	GAME-I	BY-GAME	STATS					
PASSING:		SEAN CLIFFORD												
DATE OPP.	ATT	СМР	YDS	CMP%	Y/A	Y/C	TD	TD%	INT	INT%	LG	SK/YD	RATE	
09/10 at Chicago	0	0	0	0.0%	0.0	0.0	0	0.0%	0	0.0%	0	0/0	0.0	
09/17 at Atlanta						D	ID NOT PL	AY						
09/24 New Orleans						D	ID NOT PL	AY						
09/28 Detroit		DID NOT PLAY												
10/09 at Las Vegas						D	ID NOT PL	AY						
10/22 at Denver		DID NOT PLAY												
10/29 Minnesota		DID NOT PLAY												
11/05 L.A. Rams						D	ID NOT PL	AY						
11/12 at Pittsburgh						D	ID NOT PL	AY						
11/19 L.A. Chargers						D	ID NOT PL	AY						
11/23 at Detroit						D	ID NOT PL	AY						
12/03 Kansas City						D	ID NOT PL	AY						
12/11 at N.Y. Giants						D	ID NOT PL	AY						
12/17 Tampa Bay						D	ID NOT PL	AY						
12/24 at Carolina						D	ID NOT PL	AY						
12/31 at Minnesota	1	1	37	100.0%	37.0	37.0	0	0.0%	0	0.0%	37	0/0	118.8	
01/07 Chicago						D	ID NOT PL	AY						
TOTALS	1	1	37	100.0%	37.0	37.0	0	0.0%	0	0.0%	37	0/0	118.8	
CAREER TOTALS	1	1	37	100.0%	37.0	0.0	0	0.0%	0	0.0%	37	0/0	118.8	

PASS	ING:						JOF	RDAN L	OVE					
DATE	OPP.	ATT	CMP	YDS	CMP%	Y/A	Y/C	TD	TD%	INT	INT%	LG	SK/YD	RATE
09/10	at Chicago	27	15	245	55.6%	9.1	16.3	3	11.1%	0	0.0%	51	1/8	123.2
09/17	at Atlanta	25	14	151	56.0%	6.0	10.8	3	12.0%	0	0.0%	32t	1/11	113.5
09/24	New Orleans	44	22	259	50.0%	5.9	11.8	1	2.3%	1	2.3%	30	1/14	66.4
09/28	Detroit	36	23	246	63.9%	6.8	10.7	1	2.8%	2	5.6%	44	5/43	69.9
10/09	at Las Vegas	30	16	182	53.3%	6.1	11.4	0	0.0%	3	10.0%	77	2/7	32.2
10/22	at Denver	31	21	180	67.7%	5.8	8.6	2	6.5%	1	3.2%	29	0/0	90.8
10/29	Minnesota	41	24	229	58.5%	5.6	9.5	1	2.4%	1	2.4%	34	4/33	72.1
11/05	L.A. Rams	26	20	228	76.9%	8.8	11.4	1	3.8%	0	0.0%	37	4/21	115.5
11/12	at Pittsburgh	40	21	289	52.5%	7.2	13.8	2	5.0%	2	5.0%	46	1/6	71.8
11/19	L.A. Chargers	40	27	322	67.5%	8.1	11.9	2	5.0%	0	0.0%	35	3/27	108.5
11/23	at Detroit	32	22	268	68.8%	8.4	12.2	3	9.4%	0	0.0%	53	0/0	125.5
12/03	Kansas City	36	25	267	69.4%	7.4	10.7	3	8.3%	0	0.0%	33	2/14	118.6
12/11	at N.Y. Giants	39	25	218	64.1%	5.6	8.7	1	2.6%	1	2.6%	43	2/15	76.7
12/17	Tampa Bay	39	29	284	74.4%	7.3	9.8	2	5.1%	0	0.0%	36	2/23	111.5
12/24	at Carolina	28	17	219	60.7%	7.8	12.9	2	7.1%	0	0.0%	36	1/12	109.1
12/31	at Minnesota	33	24	256	72.7%	7.8	10.7	3	9.1%	0	0.0%	33t	0/0	125.3
01/07	Chicago	32	27	316	84.4%	9.9	11.7	2	6.3%	0	0.0%	59	1/8	128.6
TOTA	LS	579	372	4,159	64.2%	7.2	11.2	32	5.5%	11	1.9%	77	30/242	96.1
CARE	ER TOTALS	662	422	4,765	63.7%	7.2	0.0	35	5.3%	14	2.1%	77	33/265	94.0

## INDIVIDUAL GXG STATS: PASSING

PASSING:						DONTA	YVION	WICKS					
DATE OPP.	ATT	СМР	YDS	CMP%	Y/A	Y/C	TD	TD%	INT	INT%	LG	SK/YD	RATE
09/10 at Chicago	0	0	0	0.0%	0.0	0.0	0	0.0%	0	0.0%	0	0/0	0.0
09/17 at Atlanta	0	0	0	0.0%	0.0	0.0	0	0.0%	0	0.0%	0	0/0	0.0
09/24 New Orleans	0	0	0	0.0%	0.0	0.0	0	0.0%	0	0.0%	0	0/0	0.0
09/28 Detroit	0	0	0	0.0%	0.0	0.0	0	0.0%	0	0.0%	0	0/0	0.0
10/09 at Las Vegas	0	0	0	0.0%	0.0	0.0	0	0.0%	0	0.0%	0	0/0	0.0
10/22 at Denver	1	1	14	100.0%	14.0	14.0	0	0.0%	0	0.0%	14	0/0	118.8
10/29 Minnesota	0	0	0	0.0%	0.0	0.0	0	0.0%	0	0.0%	0	0/0	0.0
11/05 L.A. Rams	0	0	0	0.0%	0.0	0.0	0	0.0%	0	0.0%	0	0/0	0.0
11/12 at Pittsburgh	0	0	0	0.0%	0.0	0.0	0	0.0%	0	0.0%	0	0/0	0.0
11/19 L.A. Chargers	0	0	0	0.0%	0.0	0.0	0	0.0%	0	0.0%	0	0/0	0.0
11/23 at Detroit						INA	CTIVE/INJU	URY					
12/03 Kansas City	0	0	0	0.0%	0.0	0.0	0	0.0%	0	0.0%	0	0/0	0.0
12/11 at N.Y. Giants	0	0	0	0.0%	0.0	0.0	0	0.0%	0	0.0%	0	0/0	0.0
12/17 Tampa Bay	0	0	0	0.0%	0.0	0.0	0	0.0%	0	0.0%	0	0/0	0.0
12/24 at Carolina	0	0	0	0.0%	0.0	0.0	0	0.0%	0	0.0%	0	0/0	0.0
12/31 at Minnesota						INA	CTIVE/INJ	URY					
01/07 Chicago	0	0	0	0.0%	0.0	0.0	0	0.0%	0	0.0%	0	0/0	0.0
TOTALS	1	1	14	100.0%	14.0	14.0	0	0.0%	0	0.0%	14	0/0	118.8
CAREER TOTALS	1	1	14	100.0%	14.0	0.0	0	0.0%	0	0.0%	14	0/0	118.8

		20	23 POS	TSEASON	INDIVI	DUAL GA	ME-BY	GAME ST	ATS								
PASSING:						JOF	RDAN L	OVE									
DATE OPP.	ATT	СМР															
01/14 at Dallas	21	16 272 76.2% 13.0 17.0 3 14.3% 0 0.0% 46 0/0 157.															
01/20 at San Francisco	34	21	194	61.8%	5.7	9.2	2	5.9%	2	5.9%	38	0/0	72.4				
TOTALS	55	37	466	67.3%	8.5	12.6	5	9.1%	2	3.6%	46	0/0	108.6				
CAREER POSTSEASON	55	37	466	67.3%	8.5	0.0	5	9.1%	2	3.6%	46	0/0	108.6				

# INDIVIDUAL GXG STATS: RUSHING

			2023	REGUL	AR SE	ASON	INDIV	IDUAL (	GAME-	BY-GA	ME ST	ATS				
RUSHING:			SEAI	V CLIFF	ORD			AJ	DILLO	N			KENY	'AN DF	AKE	
DATE OPP.		NO.	YDS	AVG	LG	TD	NO.	YDS	AVG	LG	TD	NO.	YDS	AVG	LG	TD
09/10 at Chicag	0	1	0	0.0		0	13	19	1.5	7	0		NO	T ON ROST	ER	
09/17 at Atlanta			D	ID NOT PLA	Υ		15	55	3.7	8	0		NO	T ON ROST	ER	
09/24 New Orle	ans		D	ID NOT PLA	Υ		11	33	3.0	14	0			Ravens		
09/28 Detroit			D	ND NOT PLA	Υ		5	11	2.2	6	0			Ravens		
10/09 at Las Ve	gas		D	ND NOT PLA	Υ		20	76	3.8	11	1			Ravens		
10/22 at Denve	•		D	ND NOT PLA	Υ		15	61	4.1	15	0		NO	T ON ROST	ER	
10/29 Minnesot	а		D	ND NOT PLA	Υ		6	11	1.8	7	0		NO	T ON ROST	ER	
11/05 L.A. Ram	s		D	ND NOT PLA	Υ		9	40	4.4	12	0			Browns		
11/12 at Pittsbu	ırgh		D	ND NOT PLA	Υ		9	70	7.8	40	0			Browns		
11/19 L.A. Char	gers		D	ID NOT PLA	Υ		14	29	2.1	6	0			Browns		
11/23 at Detroit			D	IID NOT PLA	Υ		14	43	3.1	17	0			Browns		
12/03 Kansas C	ity		D	ID NOT PLA	Υ		18	73	4.1	10	0			Browns		
12/11 at N.Y. G	iants		D	IID NOT PLA	Υ		15	53	3.5	8	0		DI	D NOT PLA	Υ	
12/17 Tampa B	ay		D	ID NOT PLA	Υ			INA	CTIVE/INJ	JRY		1	0	0.0		0
12/24 at Carolin	ıa		D	ID NOT PLA	Υ		7	12	1.7	3	1		PRA	CTICE SQL	IAD	
12/31 at Minne	sota	2	-2	-1.0	-1	0	7	27	3.9	11	0		PRA	CTICE SQL	AD	
01/07 Chicago			D	NOT PLA	Υ			INA	CTIVE/INJ	JRY			PRA	CTICE SQL	IAD .	
TOTALS		3	-2	-0.7		0	178	613	3.4	40	2	1	0	0.0		0
CAREER TOT	ALS	3	-2	-0.7	0	0	597	2,428	4.1	40	16	869	3,866	4.4	80t	33

RUSHIN	NG:		AAR	ON JO	NES			JOF	DAN L	OVE			ВО	MELT	ON	
DATE O	IPP.	NO.	YDS	AVG	LG	TD	NO.	YDS	AVG	LG	TD	NO.	YDS	AVG	LG	TD
09/10 at	Chicago	9	41	4.6	9	1	3	12	4.0	9	0		PR.	ACTICE SQL	IAD	
09/17 at	Atlanta		INA	CTIVE/INJU	JRY		2	23	11.5	24	0		PR.	ACTICE SQL	JAD	
09/24 Ne	ew Orleans		INA	CTIVE/INJU	JRY		9	39	4.3	24	1		PR.	ACTICE SQL	JAD	
09/28 De	etroit	5	18	3.6	9	0	2	-2	-1.0	9t	1		PR.	ACTICE SQL	IAD	
10/09 at	Las Vegas		INA	CTIVE/INJU	JRY		2	37	18.5	26	0		PR.	ACTICE SQL	JAD	
10/22 at	Denver	8	35	4.4	11	0	3	21	7.0	10	0		PR.	ACTICE SQL	JAD	
10/29 M	linnesota	7	29	4.1	7	0	4	34	8.5	15	0	PRACTICE SQUAD PRACTICE SQUAD				
11/05 L.	.A. Rams	20	73	3.7	9	1	4	7	1.8	8	0	PRACTICE SQUAD				
11/12 at	Pittsburgh	13	35	2.7	9	0	2	11	5.5	8	0		PR.	ACTICE SQL	IAD	
11/19 L.	.A. Chargers	4	14	3.5	9	0	3	0	0.0	1	0		PR.	ACTICE SQL	JAD	
11/23 at	Detroit		INA	CTIVE/INJU	JRY		3	39	13.0	37	0	0	0	0.0		0
12/03 Ka	ansas City		INA	CTIVE/INJU	JRY		2	10	5.0	8	0		PR.	ACTICE SQL	JAD	
12/11 at	N.Y. Giants		INA	CTIVE/INJU	JRY		2	2	1.0	2	0		PR.	ACTICE SQL	JAD	
12/17 Ta	ampa Bay	13	53	4.1	20	0	2	1	0.5	2	0	0	0	0.0		0
12/24 at	Carolina	21	127	6.0	39	0	2	12	6.0	11	1	1	7	7.0	7	0
12/31 at	Minnesota	20	120	6.0	25	0	2	2	1.0	2t	1	0	0	0.0		0
01/07 Ch	hicago	22	111	5.0	17	0	3	-1	-0.3	1	0	2	14	7.0	12	0
TOTALS	3	142	656	4.6	39	2	50	247	4.9	37	4	3	21	7.0	12	0
CAREER	R TOTALS	1,177	5,940	5.0	77t	45	63	273	4.3	37	4	3	21	7.0	12	0

RUSH	HING:		KEIS	SEAN NI	XON			JAY	DEN R	EED			JAMES	ROBI	NSON	
DATE	OPP.	NO.	YDS	AVG	LG	TD	NO.	YDS	AVG	LG	TD	NO.	YDS	AVG	LG	TD
09/10	at Chicago	0	0	0.0		0	1	-2	-2.0	-2	0		NO	T ON ROST	ER	
09/17	at Atlanta	0	0	0.0		0	0	0	0.0		0		NO	T ON ROST	ER	
09/24	New Orleans	1	11	11.0	11	0	0	0	0.0		0		NO	T ON ROST	ER	
09/28	Detroit	0	0	0.0		0	0	0	0.0		0		NO	T ON ROST	ER	
10/09	at Las Vegas	0	0	0.0		0	0	0	0.0		0		NO	T ON ROST	ER	
10/22	at Denver	0	0	0.0		0	0	0	0.0		0		PRA	CTICE SQL	IAD	
10/29	Minnesota	0	0	0.0		0	0	0	0.0		0	PRACTICE SQUAD  PRACTICE SQUAD				
11/05	L.A. Rams	0	0	0.0		0	1	21	21.0	21	0	PRACTICE SQUAD				
11/12	at Pittsburgh	0	0	0.0		0	0	0	0.0		0	PRACTICE SQUAD  NOT ON ROSTER				
11/19	L.A. Chargers	0	0	0.0		0	3	46	15.3	32t	1		NO	T ON ROST	ER	
11/23	at Detroit	0	0	0.0		0	2	16	8.0	15	0		Di	D NOT PLA	Υ	
12/03	Kansas City	0	0	0.0		0	0	0	0.0		0	1	2	2.0	2	0
12/11	at N.Y. Giants	0	0	0.0		0	4	38	9.5	20	1		NO	T ON ROST	ER	
12/17	Tampa Bay	0	0	0.0		0	0	0	0.0		0		NO	T ON ROST	ER	
12/24	at Carolina	0	0	0.0		0		INA	ACTIVE/INJU	JRY			NO	T ON ROST	ER	
12/31	at Minnesota	0	0	0.0		0	0	0	0.0		0	NOT ON ROSTER				
01/07	Chicago	0	0	0.0		0	0	0	0.0		0	NOT ON ROSTER				
TOTA	LS	1	11	11.0	11	0	11	119	10.8	32t	2	1	2	2.0	2	0
CARE	ER TOTALS	1	11	11.0	11	0	11	119	10.8	32t	2	515	2,264	4.4	58	18

# INDIVIDUAL GXG STATS: RUSHING

RUSH	IING:		PATR	ICK TA	YLOR			CHRIS	TIAN W	ATSON	l	ı	DONTA	YVION	WICKS	S
DATE	OPP.	NO.	YDS	AVG	LG	TD	NO.	YDS	AVG	LG	TD	NO.	YDS	AVG	LG	TD
09/10	at Chicago	5	22	4.4	10	0		INA	ACTIVE/INJU	JRY		0	0	0.0		0
09/17	at Atlanta	1	1	1.0	1	0		INA	ACTIVE/INJU	JRY		0	0	0.0		0
09/24	New Orleans	3	6	2.0	4	0		INA	CTIVE/INJ	JRY		0	0	0.0		0
09/28	Detroit		PR	ACTICE SQL	JAD		0	0	0.0		0	0	0	0.0		0
10/09	at Las Vegas	2	2	1.0	5	0	1	-5	-5.0	-5	0	0	0	0.0		0
10/22	at Denver		No	OT ON ROST	ER		0	0	0.0		0	1	1	1.0	1	0
10/29	Minnesota		NO	OT ON ROST	ER		0 0 0.0 0						0	0.0		0
11/05	L.A. Rams		N	OT ON ROST	ER		0 0 0.0 0						0	0.0		0
11/12	at Pittsburgh		No	OT ON ROST	ER		0 0 0.0 0					0	0	0.0		0
11/19	L.A. Chargers		N	OT ON ROST	ER		1	1	1.0	1	0	0	0	0.0		0
11/23	at Detroit	3	11	3.7	5	0	0	0	0.0		0		INA	CTIVE/INJL	IRY	
12/03	Kansas City	2	29	14.5	24	0	2	15	7.5	13	0	0	0	0.0		0
12/11	at N.Y. Giants	4	30	7.5	14	0		INA	CTIVE/INJ	JRY		0	0	0.0		0
12/17	Tampa Bay	1	6	6.0	6	0		INA	CTIVE/INJU	JRY		0	0	0.0		0
12/24	at Carolina	3	4	1.3	2	0		INA	CTIVE/INJU	JRY		0	0	0.0		0
12/31	at Minnesota	8	30	3.8	10	0		INA	CTIVE/INJ	JRY			INA	CTIVE/INJL	IRY	
01/07	Chicago	0	0	0.0		0		INA	ACTIVE/INJU	JRY		0	0	0.0		0
TOTA	LS	32	141	4.4	24	0	4	11	2.8	13	0	1	1	1.0	1	0
CARE	ER TOTALS	65	261	4.0	24	1	11	91	8.3	46t	2	1	1	1.0	1	0

RUSH	ING:		EMAN	UEL W	ILSON	
DATE	OPP.	NO.	YDS	AVG	LG	TD
09/10	at Chicago			INACTIVE		
09/17	at Atlanta	3	5	1.7	7	0
09/24	New Orleans	2	6	3.0	4	0
09/28	Detroit		D	OID NOT PLA	IY	
10/09	at Las Vegas	0	0	0.0		0
10/22	at Denver	2	19	9.5	14	0
10/29	Minnesota		D	OID NOT PLA	IY	
11/05	L.A. Rams	4	43	10.8	31	0
11/12	at Pittsburgh	0	0	0.0		0
11/19	L.A. Chargers	3	12	4.0	5	0
11/23	at Detroit		INU	URED RESE	RVE	
12/03	Kansas City		INU	URED RESE	RVE	
12/11	at N.Y. Giants		INU	URED RESE	RVE	
12/17	Tampa Bay		INU	URED RESE	RVE	
12/24	at Carolina		INJ	URED RESE	RVE	
12/31	at Minnesota		INU	URED RESE	RVE	
01/07	Chicago		D	OID NOT PLA	IY	
TOTA	LS	14	85	6.1	31	0
CARE	ER TOTALS	14	85	6.1	31	0

		20	23 POS	STSEAS	SON IN	DIVID	JAL GA	ME-BY	-GAMI	STAT	S				
RUSHING:		AAR	ON JO	NES			J0F	RDAN L	OVE			JAY	DEN R	EED	
DAT															
E OPP.	NO.	YDS	AVG	LG	TD	NO.	YDS	AVG	LG	TD	NO.	YDS	AVG	LG	TD
01/14 at Dallas	21	118	5.6	27	3	1	-1	-1.0	-1	0	0	0	0.0		0
01/20 at San Francisco	18	108	6.0	53	0	5	3	0.6	3	0	1	9	9.0	9	0
TOTALS	39	226	5.8	53	3	6	2	0.3	3	0	1	9	9.0	9	0
CAREER POSTSEASON	104	511	4.9	60	7	6	2	0.3	3	0	1	9	9.0	9	0

RUSI	HING:		PATR	ICK TA	YLOR			EMAN	UEL W	ILSON	
DAT E	OPP.	NO.	YDS	AVG	LG	TD	NO.	YDS	AVG	LG	TD
01/14	at Dallas	3	6	2.0	3	0	8	20	2.5	7	0
01/20	at San Francisco	0	0	0.0		0	4	16	4.0	8	0
TOTA	LS	3	6	2.0	3	0	12	36	3.0	8	0
CARI	ER Iseason	3	6	2.0	3	0	12	36	3.0	8	0

# INDIVIDUAL GXG STATS: RECEIVING

		20	23 REG	ULAR S	SEASON	INDIV	IDUAL (	GAME-B	Y-GAN	IE STAT	S				
RECEIVING:		JOSI	AH DEG	UARA			А	J DILLO	N			RON	1EO DO	UBS	
DATE OPP.	NO.	YDS	AVG	LG	TD	NO.	YDS	AVG	LG	TD	NO.	YDS	AVG	LG	TD
09/10 at Chicago	0	0	0.0		0	2	17	8.5	12	0	4	26	6.5	13	2
09/17 at Atlanta	2	5	2.5	4	0	1	8	8.0	8	0	2	30	15.0	15	0
09/24 New Orleans	0	0	0.0		0	0	0	0.0		0	5	73	14.6	30	1
09/28 Detroit	4	34	8.5	13	0	0	0	0.0		0	9	95	10.6	16	0
10/09 at Las Vegas	1	19	19.0	19	0	0	0	0.0		0	1	4	4.0	4	0
10/22 at Denver	0	0	0.0		0	2	34	17.0	29	0	2	30	15.0	16t	1
10/29 Minnesota	0	0	0.0		0	5	41	8.2	16	0	4	18	4.5	10	1
11/05 L.A. Rams	1	7	7.0	7	0	1	3	3.0	3	0	3	36	12.0	17	0
11/12 at Pittsburgh	0	0	0.0		0	1	11	11.0	11	0	3	31	10.3	20	1
11/19 L.A. Chargers	0	0	0.0		0	4	32	8.0	20	0	5	53	10.6	24t	1
11/23 at Detroit		IN	ACTIVE/INJ	URY		3	38	12.7	22	0	3	37	12.3	16	0
12/03 Kansas City		IN	ACTIVE/INJ	JRY		1	14	14.0	14	0	4	72	18.0	33	0
12/11 at N.Y. Giants	0	0	0.0		0	2	25	12.5	35	0	4	32	8.0	14	0
12/17 Tampa Bay	0	0	0.0		0		INA	ACTIVE/INJU	URY		3	30	10.0	12	0
12/24 at Carolina	0	0	0.0		0	0	0	0.0		0	4	79	19.8	36	1
12/31 at Minnesota	0	0	0.0		0	0	0	0.0		0	3	28	9.3	12	0
01/07 Chicago	0	0	0.0		0		INA	ACTIVE/INJU	JRY		0	0	0.0		0
TOTALS	8	65	8.1	19	0	22	223	10.1	35	0	59	674	11.4	36	8
CAREER TOTALS	47	436	9.3	62t	2	86	763	8.9	50	2	101	1,099	10.9	36	11

RECEIVING:		MA	LIK HE	ATH			AAF	ON JO	NES			TUC	KER KR	AFT	
DATE OPP.	NO.	YDS	AVG	LG	TD	NO.	YDS	AVG	LG	TD	NO.	YDS	AVG	LG	TD
09/10 at Chicago	0	0	0.0		0	2	86	43.0	51	1	0	0	0.0		0
09/17 at Atlanta	0	0	0.0		0		INA	CTIVE/INJ	JRY		0	0	0.0		0
09/24 New Orleans	0	0	0.0		0		INA	CTIVE/INJ	JRY		0	0	0.0		0
09/28 Detroit			INACTIVE			1	-4	-4.0	-4	0	2	5	2.5	6	0
10/09 at Las Vegas			INACTIVE				INA	CTIVE/INJ	URY		0	0	0.0		0
10/22 at Denver			INACTIVE			3	22	7.3	14	0	0	0	0.0		0
10/29 Minnesota			INACTIVE			4	17	4.3	7	0	0	0	0.0		0
11/05 L.A. Rams	0	0	0.0		0	4	26	6.5	13	0	0	0	0.0		0
11/12 at Pittsburgh	0	0	0.0		0	4	19	4.8	12	0	1	6	6.0	6	0
11/19 L.A. Chargers	1	7	7.0	7	0	1	3	3.0	3	0	2	32	16.0	27	0
11/23 at Detroit	4	46	11.5	16	0		INA	CTIVE/INJ	URY		2	15	7.5	9t	1
12/03 Kansas City	1	15	15.0	15	0		INA	CTIVE/INJ	URY		3	37	12.3	19	0
12/11 at N.Y. Giants	1	6	6.0	6t	1		INA	CTIVE/INJ	JRY		4	64	16.0	43	0
12/17 Tampa Bay	3	29	9.7	15	0	4	16	4.0	5	0	4	57	14.3	36	1
12/24 at Carolina	1	0	0.0		0	1	8	8.0	8	0	4	60	15.0	27	0
12/31 at Minnesota	1	13	13.0	13	0	1	10	10.0	10	0	6	48	8.0	13	0
01/07 Chicago	3	9	3.0	4	0	5	30	6.0	13	0	3	31	10.3	15	0
TOTALS	15	125	8.3	16	1	30	233	7.8	51	1	31	355	11.5	43	2
CAREER TOTALS	15	125	8.3	16	1	272	2,076	7.6	67t	18	31	355	11.5	43	2

RECEIVING:		Rí	) MELT	) N			LIIKE	MUSG	BVAE			IAN	/DEN RE	ED	
DATE OPP.	NO.	YDS	AVG	LG	TD	NO.	YDS	AVG	LG	TD	NO.	YDS	AVG	LG	TD
09/10 at Chicago		PR	ACTICE SQL	JAD		3	50	16.7	37	0	2	48	24.0	30	0
09/17 at Atlanta		PR	ACTICE SQL	JAD		2	25	12.5	17	0	4	37	9.3	10t	2
09/24 New Orleans		PR	ACTICE SQL	JAD		6	49	8.2	12	0	3	63	21.0	30	0
09/28 Detroit		PR	ACTICE SQL	JAD		1	1	1.0	1	0	3	55	18.3	44	0
10/09 at Las Vegas		PR	ACTICE SQL	JAD		6	34	5.7	8	0	1	7	7.0	7	0
10/22 at Denver		PR	ACTICE SQL	JAD		4	30	7.5	18	0	3	21	7.0	12	1
10/29 Minnesota		PR	ACTICE SQL	JAD		2	9	4.5	7	0	4	83	20.8	34	0
11/05 L.A. Rams		PR	ACTICE SQL	JAD		3	51	17.0	25	1	3	19	6.3	11	0
11/12 at Pittsburgh		PR	ACTICE SQL	JAD		2	64	32.0	36	0	5	84	16.8	46	1
11/19 L.A. Chargers		PR	ACTICE SQL	JAD		4	28	7.0	11	0	4	46	11.5	19	0
11/23 at Detroit	0	0	0.0		0		INJ	URED RESE	RVE		4	34	8.5	14	1
12/03 Kansas City		PR	ACTICE SQL	JAD			INJ	URED RESE	RVE		4	16	4.0	9	0
12/11 at N.Y. Giants		PR	ACTICE SQL	JAD			INJ	URED RESE	RVE		8	27	3.4	8	0
12/17 Tampa Bay	1	7	7.0	7	0		INJ	URED RESE	RVE		6	52	8.7	20	1
12/24 at Carolina	4	44	11.0	17	0		INJ	URED RESE	RVE			INA	ACTIVE/INJU	IRY	
12/31 at Minnesota	6	105	17.5	37	1		INJ	URED RESE	RVE		6	89	14.8	33t	2
01/07 Chicago	5	62	12.4	24	0	1	11	11.0	11	0	4	112	28.0	59	0
TOTALS	16	218	13.6	37	1	34	352	10.4	37	1	64	793	12.4	59	8
CAREER TOTALS	16	218	13.6	37	1	34	352	10.4	37	1	64	793	12.4	59	8

# INDIVIDUAL GXG STATS: RECEIVING

RECEIVING:		JAME	S ROBII	NSON			В	EN SIM	S			PATE	ICK TAY	/LOR	
DATE OPP.	NO.	YDS	AVG	LG	TD	NO.	YDS	AVG	LG	TD	NO.	YDS	AVG	LG	TD
09/10 at Chicago		NO	T ON ROST	ER		0	0	0.0		0	0	0	0.0		0
09/17 at Atlanta		NO	T ON ROST	ER		0	0	0.0		0	0	0	0.0		0
09/24 New Orleans		NO	T ON ROST	ER		0	0	0.0		0	3	23	7.7	12	0
09/28 Detroit		NO	T ON ROST	ER		0	0	0.0		0		PR	ACTICE SQL	IAD	
10/09 at Las Vegas		NO	T ON ROST	ER		1	12	12.0	12	0	2	5	2.5	3	0
10/22 at Denver		PRA	ACTICE SQL	IAD		1	2	2.0	2	0		NO	T ON ROST	ER	
10/29 Minnesota		PRA	ACTICE SQL	IAD		0	0	0.0		0		NO	T ON ROST	ER	
11/05 L.A. Rams		PRA	ACTICE SQL	IAD		0	0	0.0		0		NO	T ON ROST	ER	
11/12 at Pittsburgh		NO	T ON ROST	ER		0	0	0.0		0		NO	T ON ROST	ER	
11/19 L.A. Chargers		NO	T ON ROST	ER		0	0	0.0		0		NO	T ON ROST	ER	
11/23 at Detroit		D	ID NOT PLA	IY .		0	0	0.0		0	1	4	4.0	4	0
12/03 Kansas City	1	-2	-2.0	-2	0	1	1	1.0	1t	1	0	0	0.0		0
12/11 at N.Y. Giants		NO	T ON ROST	ER		0	0	0.0		0	2	22	11.0	16	0
12/17 Tampa Bay		NO	T ON ROST	ER		0	0	0.0		0	2	-4	-2.0	-1	0
12/24 at Carolina		NO	T ON ROST	ER		0	0	0.0		0	1	-1	-1.0	-1	0
12/31 at Minnesota		NO	T ON ROST	ER		1	6	6.0	6	0	0	0	0.0		0
01/07 Chicago		NO	T ON ROST	ER		0	0	0.0		0	0	0	0.0		0
TOTALS	1	-2	-2.0	-2	0	4	21	5.3	12	1	11	49	4.5	16	0
CAREER TOTALS	92	615	6.7	28	5	4	21	5.3	12	1	14	69	4.9	17	0

RECEIVING:		SAN	10RI TO	URE			CHRIS	TIAN W	ATSON			DONTA	YVION	WICKS	
DATE OPP.	NO.	YDS	AVG	LG	TD	NO.	YDS	AVG	LG	TD	NO.	YDS	AVG	LG	TD
09/10 at Chicago	2	18	9.0	16	0		INA	CTIVE/INJU	JRY		0	0	0.0		0
09/17 at Atlanta	1	6	6.0	6	0		INA	CTIVE/INJU	JRY		2	40	20.0	32t	1
09/24 New Orleans	0	0	0.0		0		INA	CTIVE/INJU	JRY		4	45	11.3	18	0
09/28 Detroit	1	35	35.0	35	0	2	25	12.5	24	1	0	0	0.0		0
10/09 at Las Vegas	0	0	0.0		0	3	91	30.3	77	0	1	10	10.0	10	0
10/22 at Denver	1	3	3.0	3	0	3	27	9.0	23	0	1	17	17.0	17	0
10/29 Minnesota	0	0	0.0		0	3	33	11.0	17	0	2	28	14.0	17	0
11/05 L.A. Rams			INACTIVE			1	37	37.0	37	0	4	49	12.3	18	0
11/12 at Pittsburgh			INACTIVE			2	23	11.5	14	0	3	51	17.0	32	0
11/19 L.A. Chargers			INACTIVE			2	21	10.5	11t	1	3	91	30.3	35	0
11/23 at Detroit	0	0	0.0		0	5	94	18.8	53	1		INA	ACTIVE/INJL	IRY	
12/03 Kansas City			INACTIVE			7	71	10.1	19	2	3	43	14.3	27	0
12/11 at N.Y. Giants	2	22	11.0	16	0		INA	CTIVE/INJU	JRY		2	20	10.0	19	0
12/17 Tampa Bay			INACTIVE				INA	CTIVE/INJU	JRY		6	97	16.2	22	0
12/24 at Carolina	0	0	0.0		0		INA	CTIVE/INJU	JRY		2	29	14.5	21t	1
12/31 at Minnesota		INJ	URED RESE	RVE			INA	CTIVE/INJU	JRY			INA	ACTIVE/INJU	IRY	
01/07 Chicago		INJ	URED RESE	RVE			INA	CTIVE/INJU	JRY		6	61	10.2	19	2
TOTALS	7	84	12.0	35	0	28	422	15.1	77	5	39	581	14.9	35	4
CAREER TOTALS	13	160	12.3	37t	1	69	1,033	15.0	77	12	39	581	14.9	35	4

RECEI	VING:		EMAN	UEL WI	LSON	
DATE	OPP.	NO.	YDS	AVG	LG	TD
09/10	at Chicago			INACTIVE		
09/17	at Atlanta	0	0	0.0		0
09/24	New Orleans	1	6	6.0	6	0
09/28	Detroit		D	ID NOT PLA	IY	
10/09	at Las Vegas	0	0	0.0		0
10/22	at Denver	2	8	4.0	4	0
10/29	Minnesota		D	ID NOT PLA	IY	
11/05	L.A. Rams	0	0	0.0		0
11/12	at Pittsburgh	0	0	0.0		0
11/19	L.A. Chargers	1	9	9.0	9	0
11/23	at Detroit		INJ	JRED RESE	RVE	
12/03	Kansas City		INJ	JRED RESE	RVE	
12/11	at N.Y. Giants		INJ	JRED RESE	RVE	
12/17	Tampa Bay		INJ	JRED RESE	RVE	
12/24	at Carolina		INJ	JRED RESE	RVE	
12/31	at Minnesota		INJ	JRED RESE	RVE	
01/07	Chicago		D	ID NOT PLA	lY .	
TOTAL	S	4	23	5.8	9	0
CARE	R TOTALS	4	23	5.8	9	0

# INDIVIDUAL GXG STATS: RECEIVING

			2023 PO	OSTSE	ASON II	IDIVID	JAL GA	ME-BY-	GAME	STATS					
RECEIVING:		ROI	MEO DO	UBS			AAF	RON JOI	NES			TUC	KER KF	AFT	
DATE OPP.	NO.	YDS	AVG	LG	TD	NO.	YDS	AVG	LG	TD	NO.	YDS	AVG	LG	TD
01/14 at Dallas	6	151	25.2	46	1	1	13	13.0	13	0	2	15	7.5	10	0
01/20 at San Francisco	4	83	20.8	38	0	3	8	2.7	6	0	3	9	3.0	7	1
TOTALS	10	234	23.4	46	1	4	21	5.3	13	0	5	24	4.8	10	1
CAREER POSTSEASON	10	234	23.4	46	1	24	202	8.4	75	1	5	24	4.8	10	1

RECEIVING:		В	) MELT	ON			LUKE	MUSG	RAVE			JA۱	DEN R	EED	
DATE OPP.	NO.	YDS	AVG	LG	TD	NO.	YDS	AVG	LG	TD	NO.	YDS	AVG	LG	TD
01/14 at Dallas	1	7	7.0	7	0	3	52	17.3	38t	1	0	0	0.0		0
01/20 at San Francisco	1	19	19.0	19t	1	3	14	4.7	7	0	4	35	8.8	27	0
TOTALS	2	26	13.0	19t	1	6	66	11.0	38t	1	4	35	8.8	27	0
CAREER POSTSEASON	2	26	13.0	19t	1	6	66	11.0	38t	1	4	35	8.8	27	0

RECEIVING:		В	EN SIM	S			CHRIS	TIAN W	ATSON			DONTA	YVION	WICKS	
DATE OPP.	NO.	YDS	AVG	LG	TD	NO.	YDS	AVG	LG	TD	NO.	YDS	AVG	LG	TD
01/14 at Dallas	0	0	0.0		0	1	9	9.0	9	0	2	25	12.5	20t	1
01/20 at San Francisco	1	4	4.0	4	0	1	11	11.0	11	0	0	0	0.0		0
TOTALS	1	4	4.0	4	0	2	20	10.0	11	0	2	25	12.5	20t	1
CAREER POSTSEASON	1	4	4.0	4	0	2	20	10.0	11	0	2	25	12.5	20t	1

RECEIVING:		EMAN	IUEL WI	LSON	
DATE OPP.	NO.	YDS	AVG	LG	
01/14 at Dallas	0	0	0.0		0
01/20 at San Francisco	1	11	11.0	11	0
TOTALS	1	11	11.0	11	0
CAREER POSTSEASON	1	11	11.0	11	0

				2	023 F	EGUL	AR S	FASOI	N IND	וחועו	IAI D	FEEN	SIVE	SAME	-RY-(	SAME	STAT	S							_
					0201			EXAN		TTIDE	INL D	LI LI	OIVE			artific.	UIAI		EY BAI	I FN	TINE				
DATE	OPP.	S	Α	TK	TFL	TFLY		SKY		FR	FF	PR	PD	S	Α	TK	TFL		SK			FR	FF	PR	PD
09/10	at Chicago	3	0	3	0	0	0.0	0.0	0	0	0	0	1						RACTICE						
09/17	at Atlanta	5	0	5	0	0	0.0	0.0	0	0	0	0	1					PI	RACTICE	SQUA	ID .			_	_
09/24	New Orleans					//	ACTIV	E/INJUF	?Y			_		4	0	4	0	0	0.0	0.0	0	0	0	0	1
09/28	Detroit					//	ACTIV	E/INJUF	RY					0	0	0	0	0	0.0	0.0	0	0	0	0	0
10/09	at Las Vegas	1	2	3	0	0	0.0	0.0	0	0	0	0	0	0	0	0	0	0	0.0	0.0	0	0	0	0	0
10/22	at Denver					//	ACTIV	E/INJUI	?Y									PI	RACTICE	SQUA	D				
10/29	Minnesota	3	1	4	0	0	0.0	0.0	0	0	0	0	0	0	0	0	0	0	0.0	0.0	0	0	0	0	0
11/05	L.A. Rams	6	1	7	1	2	0.0	0.0	0	0	0	0	2	0	0	0	0	0	0.0	0.0	0	0	0	0	0
11/12	at Pittsburgh					//	ACTIV	E/INJUF	?Y					3	3	6	0	0	0.0	0.0	0	0	0	0	2
11/19	L.A. Chargers					//	ACTIV	E/INJUI	?Y					4	1	5	0	0	0.0	0.0	0	0	0	0	1
11/23	at Detroit					//	ACTIV	E/INJUI	?Y					6	1	7	0	0	0.0	0.0	0	0	0	0	0
12/03	Kansas City					//	ACTIV	E/INJUI	?Y					5	5	10	0	0	0.0	0.0	0	0	0	0	0
12/11	at N.Y. Giants					//	ACTIV	E/INJUI	?Y					1	0	1	0	0	0.0	0.0	0	0	0	0	0
12/17	Tampa Bay					//	ACTIV	E/INJUF	?Y					0	1	1	0	0	0.0	0.0	0	0	0	0	0
12/24	at Carolina	3	0 3 0 0 0.0 0.0 0 0 1 0												0	0	0	0	0.0	0.0	0	0	0	0	0
12/31	at Minnesota		RESERVE/TEAM SUSP.												1	5	0	0	0.0	0.0	1	0	0	0	3
01/07	Chicago	2	0	2	0	0	0.0	0.0	0	0	0	0	1	0	0	0	0	0	0.0	0.0	0	0	0	0	0
TOTAL	.S	23	4	27	1	2	0.0	0.0	0	0	1	0	5	27	12	39	0	0	0.0	0.0	1	0	0	0	7
CARE	REER TOTALS 217 69 286 12 50 1.5 7.0 10 1 3 2 73										73	55	20	75	0	0	0.0	0.0	1	0	0	1	9		

						K/	ARL B	ROOK	S									DE'VO	NDRE	CAM	PBEL	L			
DATE	OPP.	S	A	TK	TFL	TFLY	SK	SKY	INT	FR	FF	PR	PD	S	A	TK	TFL	TFLY	SK	SKY	INT	FR	FF	PR	PD
09/10	at Chicago	1	0	1	1	9	1.0	9.0	0	0	0	1	0	4	3	7	0	0	0.0	0.0	0	0	0	0	0
09/17	at Atlanta	1	0	1	1	0	0.0	0.0	0	0	0	0	0	7	7	14	0	0	0.0	0.0	0	0	0	0	0
09/24	New Orleans	0	0	0	0	0	0.0	0.0	0	0	0	0	1	1	0	1	0	0	0.0	0.0	0	0	0	0	0
09/28	Detroit	2	0	2	1	10	1.0	10.0	0	0	0	1	1					//v	ACTIV	E/INJUF	PΥ				
10/09	at Las Vegas	0	2	2	0	0	0.0	0.0	0	0	0	0	0					//V	ACTIV	E/INJUF	RY				
10/22	at Denver	2	0	2	0	0	0.0	0.0	0	0	0	0	0					//V	ACTIV	E/INJUF	RY				
10/29	Minnesota	0	0	0	0	0	0.0	0.0	0	0	0	0	0	10	4	14	0	0	0.0	0.0	0	0	0	1	0
11/05	L.A. Rams	1	0	1	0	0	0.0	0.0	0	0	0	0	2	3	3	6	0	0	0.0	0.0	0	1	0	0	0
11/12	at Pittsburgh	0	0	0	0	0	0.0	0.0	0	0	0	0	0	1	2	3	0	0	0.0	0.0	0	0	0	1	1
11/19	L.A. Chargers	1	0	1	1	6	1.0	6.0	0	0	0	1	0	6	1	7	1	0	0.0	0.0	0	0	0	0	0
11/23	at Detroit	1	1	2	0	0	0.0	0.0	0	1	1	1	0					//V	ACTIV	E/INJUF	RΥ				
12/03	Kansas City	0	2	2	0	0	0.0	0.0	0	0	0	0	0	1	3	4	0	0	0.0	0.0	0	0	0	0	0
12/11	at N.Y. Giants	1	1	2	0	0	0.0	0.0	0	0	0	0	0	4	2	6	0	0	0.0	0.0	0	0	0	0	0
12/17	Tampa Bay	0	1	1	0	0	0.0	0.0	0	0	0	0	0	5	0	5	1	0	0.0	0.0	0	0	0	0	0
12/24	at Carolina	0	1	1	0	0	0.0	0.0	0	0	0	0	0 INACTIVE/INJURY												
12/31	at Minnesota	0	0	0	0	0	0.0	0.0	0	1	0	0	0					//v	ACTIV	E/INJUF	?Y				
01/07	Chicago	2	0	2	2	9	1.0	6.0	0	0	0	1	0	4	4	8	1	2	0.0	0.0	0	0	0	0	0
TOTAL	.S	12	8	20	6	34	4.0	31.0	0	2	1	5	4	46	29	75	3	2	0.0	0.0	0	1	0	2	1
CAREE	R TOTALS	12	8	20	6	34	4.0	31.0	0	2	1	5	4	506	272	778	40	133	9.5	69.5	7	3	8	22	28

						K	ENNY	CLAR	K									RAS	SUL D	OUGI	AS				
DATE	OPP.	S	A	TK	TFL	TFLY	SK	SKY	INT	FR	FF	PR	PD	S	A	TK	TFL	TFLY	SK	SKY	INT	FR	FF	PR	PD
09/10	at Chicago	0	2	2	0	0	0.5	0.0	0	0	1	2	0	6	2	8	0	0	0.0	0.0	0	1	0	0	1
09/17	at Atlanta	1	5	6	0	0	0.5	1.0	0	0	0	2	0	4	0	4	0	0	0.0	0.0	1	0	0	0	2
09/24	New Orleans	3	1	4	1	9	1.0	9.0	0	0	0	1	0	2	0	2	0	0	0.0	0.0	0	0	0	0	1
09/28	Detroit	0	1	1	0	0	0.0	0.0	0	0	0	0	0	4	0	4	1	2	0.0	0.0	0	0	0	0	0
10/09	at Las Vegas	2	3	5	1	9	1.0	9.0	0	0	0	1	0	4	0	4	0	0	0.0	0.0	0	0	0	0	2
10/22	at Denver	0	0	0	0	0	0.0	0.0	0	0	0	0	0	3	2	5	1	11	0.0	0.0	0	0	0	0	0
10/29	Minnesota	1	2	3	1	4	1.0	4.0	0	0	0	2	0	3	2	5	0	0	0.0	0.0	0	0	0	0	0
11/05	L.A. Rams	1	0	1	0	0	0.0	0.0	0	0	0	0 0 0 Bills													
11/12	at Pittsburgh	3	0	3	0	0	0.0	0.0	0	0	0	0 0 Bills													
11/19	L.A. Chargers	1	0	1	0	0	0.0	0.0	0	0	1	0	1						Bi	lls					
11/23	at Detroit	0	2	2	0	0	0.0	0.0	0	0	0	2	0						Bi	lls					
12/03	Kansas City	2	3	5	1	1	0.5	3.5	0	0	0	2	0						Bi	lls					
12/11	at N.Y. Giants	3	0	3	2	2	0.0	0.0	0	0	0	0	0						Bi	lls					
12/17	Tampa Bay	3	1	4	2	14	2.0	14.0	0	0	0	2	1						Bi	lls					
12/24	at Carolina	0	1	1	0	0	0.0	0.0	0	0	0	1	0						Ві	lls					
12/31	at Minnesota	1	0	1	0	0	0.0	0.0	0	0	0	0	· , •												
01/07	Chicago	1																							
TOTAL	S	22	22	44	9	47	7.5	48.5	0	0	2	16	3	26	6	32	2	13	0.0	0.0	1	1	0	0	6
CAREE	R TOTALS	255	205	460	52	219	34.0	236.5	0	6	7	90	9	302	65	367	18	54	2.0	10.0	19	3	2	3	74

						KINGS	SLEY	ENAG	BARE									F	RUDY	FORE	)				
DATE	OPP.	S	A	TK	TFL	TFLY	SK	SKY	INT	FR	FF	PR	PD	S	A	TK	TFL	TFLY	SK	SKY	INT	FR	FF	PR	PD
09/10	at Chicago	1	0	1	0	0	0.0	0.0	0	0	0	0	1	1	3	4	0	0	0.0	0.0	0	0	0	0	0
09/17	at Atlanta	2	1	3	0	0	0.0	0.0	0	0	0	0	0	5	2	7	0	0	0.0	0.0	0	0	0	0	0
09/24	New Orleans	3	1	4	1	1	0.0	0.0	0	0	0	1	0	6	1	7	0	0	0.0	0.0	0	0	0	0	2
09/28	Detroit	4	1	5	0	0	0.0	0.0	0	0	0	0	0	7	1	8	0	0	0.0	0.0	1	0	0	0	1
10/09	at Las Vegas	2	1	3	2	7	1.0	4.0	0	0	0	1	0	5	4	9	0	0	0.0	0.0	1	0	0	0	1
10/22	at Denver	0	2	2	0	0	0.0	0.0	0	0	0	1	0	4	3	7	0	0	0.0	0.0	0	0	0	0	0
10/29	Minnesota	2	0	2	1	0	0.0	0.0	0	0	0	0	0	4	2	6	0	0	0.0	0.0	0	0	0	0	0
11/05	L.A. Rams	1 0 1 1 1 0.0 0.0 0 0 0 0 0 0 IMACTIVE/INJURY																							
11/12	at Pittsburgh	0	0	0	0	0	0.0	0.0	0	0	0	0	0 7 3 10 0 0 0.0 0.0 0 0 0 0 0 0												
11/19	L.A. Chargers	1	0	1	1	3	0.0	0.0	0	0	0	0	0					IN	ACTIV	E/INJUF	RY.				
11/23	at Detroit	2	0	2	0	0	0.0	0.0	0	0	0	2	0					IN	ACTIV	E/INJUF	RY				
12/03	Kansas City	1	2	3	0	0	0.0	0.0	0	0	0	0	0	1	0	1	0	0	0.0	0.0	0	0	0	0	1
12/11	at N.Y. Giants	1	0	1	0	0	0.0	0.0	0	0	0	0	0	1	0	1	0	0	0.0	0.0	0	0	0	0	0
12/17	Tampa Bay	2	0	2	0	0	1.0	5.0	0	1	1	0	0	4	4	8	0	0	0.0	0.0	0	0	0	0	1
12/24											0	0	0	0	0	0	0	0	0.0	0.0	0	0	0	0	0
12/31	at Minnesota	1	0	1	0	0	0.0	0.0	0	0	0	1	0	0	0	0	0	0	0.0	0.0	0	0	0	0	0
01/07	Chicago	2	0	2	2	3	0.0	0.0	0	0	0	0	0					/N.	IURED	RESER	VE				
TOTAL	.S	25	10	35	8	15	2.0	9.0	0	1	1	6	1	45	23	68	0	0	0.0	0.0	2	0	0	0	6
CAREE	R TOTALS	43	23	66	13	32	5.0	17.0	0	1	1	14	4	116	51	167	2	2	0.5	2.5	6	1	1	2	12

						IN	INIS (	SAINE	S									R	ASHA	N GAR	Υ				
DATE	OPP.	S	A	TK	TFL	TFLY	SK	SKY	INT	FR	FF	PR	PD	S	A	TK	TFL	TFLY	SK	SKY	INT	FR	FF	PR	PD
09/10	at Chicago	1	0	1	0	0	0.0	0.0	0	0	0	0	0	0	0	0	0	0	0.0	0.0	0	0	0	0	1
09/17	at Atlanta	0	0	0	0	0	0.0	0.0	0	0	0	0	0	0	2	2	0	0	0.5	1.0	0	0	0	1	0
09/24	New Orleans					PF	RACTIC	E SQUA	ND.					3	0	3	3	20	3.0	20.0	0	0	0	4	0
09/28	Detroit					PF	RACTIC	E SQUA	ND					0	0	0	0	0	0.0	0.0	0	0	0	1	0
10/09	at Las Vegas					PF	RACTIC	E SQUA	ND					2	2	4	1	5	1.0	5.0	0	0	0	1	0
10/22	at Denver					PF	RACTIC	E SQUA	ID					2	1	3	0	0	0.0	0.0	0	0	0	1	0
10/29	Minnesota					PF	RACTIC	E SQUA	ND					2	1	3	1	7	0.0	0.0	0	0	0	0	0
11/05	L.A. Rams	0	0	0	0	0	0.0	0.0	0	0	0	0	0	1	2	3	0	0	0.0	0.0	0	0	0	2	0
11/12	at Pittsburgh	0	0	0	0	0	0.0	0.0	0	0	0	0	0	1	2	3	0	0	0.0	0.0	0	0	0	1	0
11/19	L.A. Chargers					N	OT ON	ROSTE	R					1	1	2	1	10	1.0	10.0	0	1	0	2	0
11/23	at Detroit					N	OT ON	ROSTE	R					5	2	7	0	0	3.0	8.0	0	1	2	3	0
12/03	Kansas City					N	OT ON	ROSTE	R					0	4	4	0	0	0.5	3.5	0	0	0	1	0
12/11	at N.Y. Giants					W	OT ON	ROSTE	R					1	1	2	0	0	0.0	0.0	0	0	0	2	0
12/17	Tampa Bay					N	OT ON	ROSTE	R					1	0	1	0	0	0.0	0.0	0	0	0	0	0
12/24	at Carolina					N	OT ON	ROSTE	R					2	0	2	0	0	0.0	0.0	0	0	0	1	0
12/31	at Minnesota					N	OT ON	ROSTE	R					1	2	3	0	0	0.0	0.0	0	0	0	2	0
01/07	Chicago		NOT ON ROSTER													2	1	4	0.0	0.0	0	0	0	0	1
TOTAL	OTALS 1 0 1 0 0 0.0 0.0 0 0 0 0 0												0	23	21	44	7	46	9.0	47.5	0	2	2	22	2
CAREER TOTALS 4 0 4 0 0 0.0 0.0 0 0 0 0											104	84	188	30	182	31.5	207.5	0	6	5	80	4			

						JUS	STIN H	HOLLI	NS								A	NTHO	NY JO	OHNS	ON JR	l.			
DATE	OPP.	S	A	TK	TFL	TFLY	SK	SKY	INT	FR	FF	PR	PD	S	A	TK	TFL	TFLY	SK	SKY	INT	FR	FF	PR	PD
09/10	at Chicago	0	2	2	0	0	0.0	0.0	0	0	0	0	0						INAC	TIVE					
09/17	at Atlanta	3	0	3	0	0	0.0	0.0	0	0	0	0	0						INAC	TIVE					
09/24	New Orleans	0	2	2	0	0	0.0	0.0	0	0	0	0	0						INAC	TIVE					
09/28	Detroit	2	0	2	0	0	0.0	0.0	0	0	0	0	0						INAC	TIVE					
10/09	at Las Vegas					N	OT ON	ROSTE	R										INAC	TIVE					
10/22	at Denver					N	OT ON	ROSTE	R					0	0	0	0	0	0.0	0.0	0	0	0	0	0
10/29	Minnesota						Gia	nts						0	0	0	0	0	0.0	0.0	0	0	0	0	0
11/05	L.A. Rams						Gia	nts						1	0	1	0	0	0.0	0.0	1	0	0	0	2
11/12	at Pittsburgh						Gia	nts						0	1	1	0	0	0.0	0.0	0	0	0	0	0
11/19	L.A. Chargers						Char	gers						3	1	4	0	0	0.0	0.0	0	0	0	0	0
11/23	at Detroit						Char	gers						7	1	8	0	0	0.0	0.0	0	0	0	0	1
12/03	Kansas City						Char	gers						0	1	1	0	0	0.0	0.0	0	0	0	0	0
12/11	at N.Y. Giants						Char	gers						0	0	0	0	0	0.0	0.0	0	0	0	0	0
12/17	Tampa Bay						Char	gers						0	0	0	0	0	0.0	0.0	0	0	0	0	0
12/24	at Carolina						Char	gers						6	2	8	0	0	0.0	0.0	0	0	0	0	0
12/31	at Minnesota						Char	gers						0	0	0	0	0	0.0	0.0	0	0	0	0	0
01/07	Chicago						Char	gers						0	0	0	0	0	0.0	0.0	0	0	0	0	0
TOTAL	.S	5	4	9	0	0	0.0	0.0	0	0	0	0	0	17	6	23	0	0	0.0	0.0	1	0	0	0	3
CAREE	R TOTALS	70	47	117	10	59	10.5	93.5	0	1	3	16	3	17	6	23	0	0	0.0	0.0	1	0	0	0	3

61

						DA	LLIN	LEAVI	TT									ISAI	IAH M	ICDUF	FIE				
DATE	OPP.	S	A	TK	TFL	TFLY	SK	SKY	INT	FR	FF	PR	PD	S	A	TK	TFL	TFLY	SK	SKY	INT	FR	FF	PR	PD
09/10	at Chicago	1	0	1	0	0	0.0	0.0	0	0	0	0	0	2	1	3	0	0	0.0	0.0	0	0	0	0	0
09/17	at Atlanta	0	0	0	0	0	0.0	0.0	0	0	0	0	0	0	0	0	0	0	0.0	0.0	0	0	0	0	0
09/24														5	1	6	0	0	0.0	0.0	0	0	0	0	0
09/28	9/28 Detroit 0 0 0 0 0 0.0 0.0 0 0 0 0 0													3	4	7	0	0	0.0	0.0	0	0	0	1	0
10/09														6	4	10	1	0	0.0	0.0	0	0	0	0	0
10/22	at Denver	0	0	0	0	0	0.0	0.0	0	0	0	0	0	7	3	10	0	0	0.0	0.0	0	0	0	0	0
10/29	Minnesota	0	0	0	0	0	0.0	0.0	0	0	0	0	0	0	0	0	0	0	0.0	0.0	0	0	0	0	0
11/05	L.A. Rams	0	0	0	0	0	0.0	0.0	0	0	0	0	0	6	1	7	2	5	0.0	0.0	0	0	0	0	0
11/12	at Pittsburgh	0	0	0	0	0	0.0	0.0	0	0	0	0	0	7	3	10	0	0	0.0	0.0	0	0	0	1	0
11/19	L.A. Chargers	0	0	0	0	0	0.0	0.0	0	0	0	0	0	0	0	0	0	0	0.0	0.0	0	0	0	0	0
11/23	at Detroit					N	OT ON	ROSTE	R					5	6	11	0	0	0.0	0.0	0	0	0	0	0
12/03	Kansas City					N	OT ON	ROSTE	R					0	0	0	0	0	0.0	0.0	0	0	0	0	0
12/11	at N.Y. Giants					N	OT ON	ROSTE	R					5	2	7	1	3	0.0	0.0	0	0	0	0	0
12/17	Tampa Bay					N	OT ON	ROSTE	R					0	0	0	0	0	0.0	0.0	0	0	0	0	0
12/24	at Carolina					N	OT ON	ROSTE	R					5	3	8	1	0	0.0	0.0	0	0	0	0	0
12/31	at Minnesota					N	OT ON	ROSTE	R					1	2	3	0	0	0.5	5.0	0	0	0	1	1
01/07	Chicago					N	OT ON	ROSTE	R									IN	ACTIV	E/INJUI	RY				
TOTAL	.S	1	0	1	0	0	0.0	0.0	0	0	0	0	0	52	30	82	5	8	0.5	5.0	0	0	0	3	1
CAREE	R TOTALS	17	16	33	0	0	0.0	0.0	0	1	0	0	4	71	41	112	5	8	0.5	5.0	0	0	0	3	1

						KE	ISEAI	NIX	ON									JON	ATHA	N OW	ENS				
DATE	OPP.	S	Α	TK	TFL	TFLY	SK	SKY	INT	FR	FF	PR	PD	S	A	TK	TFL	TFLY	SK	SKY	INT	FR	FF	PR	PD
09/10	at Chicago	6	1	7	1	4	0.0	0.0	0	0	0	0	0	2	0	2	0	0	0.0	0.0	0	0	0	0	0
09/17	at Atlanta	0	2	2	0	0	0.0	0.0	0	0	0	0	0	0	0	0	0	0	0.0	0.0	0	0	0	0	0
09/24	New Orleans	3	0	3	0	0	0.0	0.0	0	0	0	0	1	0	0	0	0	0	0.0	0.0	0	0	0	0	0
09/28	Detroit	1	1	2	0	0	0.0	0.0	0	0	0	0	0	0	0	0	0	0	0.0	0.0	0	0	0	0	0
10/09	at Las Vegas	5	1	6	0	0	0.0	0.0	0	0	0	0	0	1	0	1	1	0	0.0	0.0	0	0	0	0	0
10/22	at Denver	1	1	2	0	0	0.0	0.0	0	0	0	0	0	1	0	1	0	0	0.0	0.0	0	0	0	0	0
10/29	Minnesota	4	1	5	0	0	0.0	0.0	0	0	0	0	2	2	1	3	0	0	0.0	0.0	0	0	0	0	0
11/05	L.A. Rams	5	0	5	0	0	0.0	0.0	0	0	0	0	0	4	4	8	0	0	1.0	11.0	0	0	1	1	0
11/12	at Pittsburgh	2	2	4	0	0	0.0	0.0	0	0	0	0	1	7	1	8	0	0	0.0	0.0	0	0	0	0	1
11/19	L.A. Chargers	6	1	7	1	3	0.0	0.0	0	0	0	0	0	4	4	8	0	0	0.0	0.0	0	0	0	0	0
11/23	at Detroit	3	1	4	0	0	0.0	0.0	0	0	0	0	0	8	4	12	1	2	0.0	0.0	0	1	0	0	0
12/03	Kansas City	3	2	5	0	0	0.0	0.0	1	0	0	0	1	5	0	5	0	0	0.0	0.0	0	0	0	0	0
12/11	at N.Y. Giants	3	1	4	0	0	0.0	0.0	0	0	0	0	0	2	0	2	0	0	0.0	0.0	0	0	0	0	0
12/17	Tampa Bay	0	1	1	0	0	0.0	0.0	0	0	0	0	0	6	5	11	0	0	0.0	0.0	0	0	0	0	0
12/24	at Carolina	6	1	7	0	0	0.0	0.0	0	0	0	0	0	4	2	6	0	0	0.0	0.0	0	0	0	0	1
12/31	at Minnesota	7	4	11	1	1	0.5	4.0	0	0	0	1	1	2	0	2	0	0	0.0	0.0	0	0	0	0	1
01/07	Chicago	3	1	4	0	0	0.0	0.0	0	0	0	0	0	3	2	5	0	0	0.0	0.0	0	0	0	0	0
TOTAL	.S	58	21	79	3	8	0.5	4.0	1	0	0	1	6	51	23	74	2	2	1.0	11.0	0	1	1	1	3
CAREE	R TOTALS	87	29	116	4	10	0.5	4.0	2	0	1	3	9	143	72	215	2	2	2.0	11.0	1	2	1	2	8

						DAF	NELL	. SAV	AGE									Т	J. SI	LATOI	V				
DATE	OPP.	S	Α	TK	TFL	TFLY	SK	SKY	INT	FR	FF	PR	PD	S	A	TK	TFL	TFLY	SK	SKY	INT	FR	FF	PR	PD
09/10	at Chicago	5	4	9	1	7	0.0	0.0	0	0	0	0	0	0	1	1	0	0	0.0	0.0	0	0	0	0	1
09/17	at Atlanta	6	2	8	0	0	0.0	0.0	0	0	0	0	0	1	3	4	0	0	0.0	0.0	0	0	0	1	0
09/24	New Orleans	5	1	6	0	0	0.0	0.0	0	0	0	0	0	1	1	2	0	0	0.0	0.0	0	0	0	0	0
09/28	2 2 3 7 7 8 8 7 7 7 7 7														2	4	0	0	0.0	0.0	0	0	0	0	0
10/09															1	2	0	0	0.0	0.0	0	0	0	0	0
10/22	at Denver	1	0	1	0	0	0.0	0.0	0	0	0	0	0	1	0	1	0	0	0.0	0.0	0	0	0	0	0
10/29															5	9	2	4	0.0	0.0	0	0	0	0	0
11/05	L.A. Rams					IN.	IURED	RESER	VE					1	0	1	0	0	0.0	0.0	0	0	0	0	0
11/12	at Pittsburgh					IN.	IURED	RESER	VE					4	4	8	0	0	0.0	0.0	0	0	0	0	0
11/19	L.A. Chargers					IN.	IURED	RESER	VE					1	0	1	0	0	0.0	0.0	0	0	0	0	0
11/23	at Detroit					/N.	IURED	RESER	VE					1	1	2	0	0	0.0	0.0	0	0	0	0	0
12/03	Kansas City	4	0	4	0	0	0.0	0.0	0	0	0	0	1	0	3	3	0	0	0.0	0.0	0	0	0	0	1
12/11	at N.Y. Giants	6	1	7	0	0	0.0	0.0	0	0	0	0	0	1	1	2	0	0	0.0	0.0	0	0	0	0	0
12/17	Tampa Bay					///	ACTIV	E/INJUF	PΥ					3	2	5	0	0	0.0	0.0	0	0	0	0	0
12/24	at Carolina					///	ACTIV	E/INJUF	PΥ					1	0	1	0	0	0.0	0.0	0	0	0	0	0
12/31														0	1	1	0	0	0.0	0.0	0	0	0	1	0
01/07	ut IIIIII000tu													0	2	2	0	0	0.0	0.0	0	0	0	0	0
TOTAL	S	35 15 50 1 7 0.0 0.0 0 0 0 0 1 2													27	49	2	4	0.0	0.0	0	0	0	2	2
CAREE	R TOTALS	222	84	306	9	30	1.0	10.0	9	2	2	3	34	51	52	103	4	4	1.0	4.5	0	0	0	4	4

						PF	ESTO	N SMI	ГН									Е	RIC S	TOKE	s				
DATE	OPP.	S	Α	TK	TFL	TFLY	SK	SKY	INT	FR	FF	PR	PD	S	Α	TK	TFL				INT	FR	FF	PR	PD
09/10	at Chicago	4	1	5	0	0	0.0	0.0	0	0	0	0	0						RESERI	/E/PUP					
09/17	at Atlanta	4	2	6	0	0	0.0	0.0	0	0	0	1	0						RESERI	/E/PUP					
09/24	New Orleans	0	1	1	0	0	0.0	0.0	0	0	0	0	0						RESERI	/E/PUP	,				
09/28	Detroit	4	1	5	0	0	0.0	0.0	0	0	0	1	0						RESERI	/E/PUP	,				
10/09	at Las Vegas	2	1	3	1	7	1.0	7.0	0	0	0	2	1						RESERI	/E/PUP	,				
10/22	at Denver 1 1 2 0 0 1.0 0.0 0 0 0 1 0 0													0	0	0	0	0	0.0	0.0	0	0	0	0	0
10/29	Minnesota	2																IN.	IURED	RESER	VE				
11/05	L.A. Rams																	IN.	IURED	RESER	VE				
11/12	at Pittsburgh	1         0         1         0         0         0.0         0.0         0         0         0         0         0         1           3         1         4         1         7         1.0         7.0         0         0         0         1         0																IN.	IURED	RESER	VE				
11/19	L.A. Chargers															IURED	RESER	VE							
11/23	at Detroit	0	4	4	0	0	0.0	0.0	0	0	0	1	1					IN.	IURED	RESER	VE				
12/03	Kansas City	1	1	2	0	0	0.5	2.5	0	0	0	1	0					IN	IURED	RESER	VE				
12/11	at N.Y. Giants	0	1	1	0	0	0.0	0.0	0	0	0	0	0					IN.	IURED	RESER	VE				
12/17	Tampa Bay	0	1	1	0	0	0.0	0.0	0	0	0	0	0	1	0	1	1	0	0.0	0.0	0	0	0	0	0
12/24	at Carolina													4	1	5	0	0	0.0	0.0	0	0	0	0	0
12/31	at Minnesota 1 0 1 0 0 1.0 8.0 0 0 1 3 0												0					IN.	IURED	RESER	VE				
01/07																	IN	IURED	RESER	VE					
TOTAL														5	1	6	1	0	0.0	0.0	0	0	0	0	0
CAREE	R TOTALS	265	160	425	69	378	66.0	466.5	5	5	9	157	26	68	18	86	1	0	0.0	0.0	1	0	0	0	14

					C	ARRIN	IGTO	N VAL	ENTIN	IE								LUI	(AS V	AN NE	SS				
DATE	OPP.	S	Α	TK	TFL	TFLY	SK	SKY	INT	FR	FF	PR	PD	S	A	TK	TFL	TFLY	SK	SKY	INT	FR	FF	PR	PD
09/10	at Chicago	2	0	2	0	0	0.0	0.0	0	0	0	0	0	2	0	2	1	7	1.0	7.0	0	0	0	1	0
09/17	at Atlanta	0	0	0	0	0	0.0	0.0	0	0	0	0	0	1	1	2	1	1	0.0	0.0	0	0	0	0	0
09/24	New Orleans	0	0	0	0	0	0.0	0.0	0	0	0	0	0	1	0	1	0	0	0.0	0.0	0	0	0	0	0
09/28	Detroit	1	0	1	0	0	0.0	0.0	0	0	0	0	0	1	0	1	0	0	0.0	0.0	0	0	0	0	0
10/09	at Las Vegas	0	0	0	0	0	0.0	0.0	0	0	0	0	0	1	1	2	0	0	0.0	0.0	0	0	0	0	0
10/22	at Denver	7	1	8	0	0	0.0	0.0	0	0	0	0	0	0	0	0	0	0	0.0	0.0	0	0	0	0	0
10/29	Minnesota	0	0	0	0	0	0.0	0.0	0	0	0	0	0	0	0	0	0	0	0.0	0.0	0	0	0	0	1
11/05	L.A. Rams	2	0	2	0	0	0.0	0.0	0	0	0	0	3	2	0	2	1	5	0.0	0.0	0	0	0	1	0
11/12	at Pittsburgh	1	1	2	0	0	0.0	0.0	0	0	0	0	0	2	1	3	1	1	0.0	0.0	0	0	0	0	0
11/19	L.A. Chargers	3	1	4	0	0	0.0	0.0	0	0	0	0	3	2	0	2	0	0	0.0	0.0	0	0	0	0	0
11/23	at Detroit	4	0	4	0	0	0.0	0.0	0	0	0	0	0	3	0	3	1	2	0.0	0.0	0	0	0	2	0
12/03	Kansas City	0	2	2	0	0	0.0	0.0	0	0	0	0	1	2	0	2	1	9	1.0	9.0	0	0	0	2	0
12/11	at N.Y. Giants	4	0	4	0	0	0.0	0.0	0	1	0	0	0	1	1	2	0	0	0.0	0.0	0	0	0	0	0
12/17	Tampa Bay	4	1	5	0	0	0.0	0.0	0	0	0	0	1	3	1	4	1	9	1.0	9.0	0	0	0	1	0
12/24	at Carolina	0	0	0	0	0	0.0	0.0	0	0	0	0	0	0	2	2	0	0	0.0	0.0	0	0	0	2	0
12/31	at Minnesota	1	3	4	0	0	0.0	0.0	0	0	0	0	0	1	1	2	0	0	0.0	0.0	0	0	0	0	0
01/07	Chicago	3	1	4	0	0	0.0	0.0	0	0	0	0	1	2	0	2	1	6	1.0	6.0	0	0	0	1	0
TOTAL	.S	32	10	42	0	0	0.0	0.0	0	1	0	0	9	24	8	32	8	40	4.0	31.0	0	0	0	10	1
CAREE	R TOTALS	32	10	42	0	0	0.0	0.0	0	1	0	0	9	24	8	32	8	40	4.0	31.0	0	0	0	10	1

						Ql	JAY V	VALKE	R									El	RIC W	/ILSO	N				
DATE	OPP.	S	A	TK	TFL	TFLY	SK	SKY	INT	FR	FF	PR	PD	S	A	TK	TFL	TFLY	SK	SKY	INT	FR	FF	PR	PD
09/10	at Chicago	1	3	4	1	0	0.0	0.0	1	0	0	0	1	0	2	2	0	0	0.0	0.0	0	0	0	0	0
09/17	at Atlanta	8	9	17	0	0	0.0	0.0	0	0	0	1	1	0	0	0	0	0	0.0	0.0	0	0	0	0	0
09/24	New Orleans	3	4	7	0	0	0.0	0.0	0	0	0	0	0	1	0	1	0	0	0.0	0.0	0	0	0	0	0
09/28	Detroit	10	9	19	1	5	0.0	0.0	0	0	0	0	0	2	1	3	0	0	0.0	0.0	0	0	0	0	0
10/09	at Las Vegas	3	1	4	1	2	0.0	0.0	0	0	0	0	0	3	4	7	0	0	0.0	0.0	0	0	0	1	0
10/22	at Denver	4	1	5	2	0	0.0	0.0	0	0	0	0	0	0	1	1	0	0	0.0	0.0	0	0	0	0	0
10/29	Minnesota	7	3	10	0	0	0.0	0.0	0	0	0	0	1	0	0	0	0	0	0.0	0.0	0	0	0	0	0
11/05	L.A. Rams					IN	ACTIV	E/INJUF	ìΥ					1	0	1	0	0	0.0	0.0	0	0	0	0	0
11/12	at Pittsburgh					IN	ACTIV	E/INJUF	PΥ					0	0	0	0	0	0.0	0.0	0	0	0	0	0
11/19	L.A. Chargers	2	5	7	0	0	0.0	0.0	0	0	0	0	0	0	0	0	0	0	0.0	0.0	0	0	0	0	0
11/23	at Detroit	5	1	6	0	0	0.0	0.0	0	0	0	0	0	0	0	0	0	0	0.0	0.0	0	0	0	0	0
12/03	Kansas City	4	9	13	0	0	0.0	0.0	0	0	0	0	0	0	0	0	0	0	0.0	0.0	0	0	0	0	0
12/11	at N.Y. Giants					IN	ACTIV	E/INJUF	ìΥ					1	0	1	0	0	0.0	0.0	0	0	0	0	0
12/17	Tampa Bay	3	3	6	0	0	0.0	0.0	0	0	0	0	0	0	0	0	0	0	0.0	0.0	0	0	0	0	0
12/24	at Carolina	1	4	5	0	0	0.5	3.5	0	0	0	1	0	0	0	0	0	0	0.0	0.0	0	0	0	0	0
12/31	at Minnesota	2	4	6	1	10	1.0	10.0	0	0	0	2	0	1	3	4	0	0	0.0	0.0	0	0	0	0	0
01/07	Chicago	6	3	9	1	3	1.0	3.0	0	0	0	1	0	0	0	0	0	0	0.0	0.0	0	0	0	0	0
TOTAL	.S	59	59	118	7	20	2.5	16.5	1	0	0	5	3	9	11	20	0	0	0.0	0.0	0	0	0	1	0
CAREE	R TOTALS	132	105	237	12	28	4.0	30.0	1	1	3	9	10	147	131	278	20	87	9.0	53.5	4	2	1	21	9

						CO	LBY \	WOOD	EN									DE\	ONT	E WY	ATT			_	
DATE	OPP.	S	Α	TK	TFL	TFLY	SK	SKY	INT	FR	FF	PR	PD	S	A	TK	TFL	TFLY	SK	SKY	INT	FR	FF	PR	PD
09/10	at Chicago	1	0	1	0	0	0.0	0.0	0	0	0	0	0	2	1	3	2	12	1.5	11.0	0	0	0	2	0
09/17	at Atlanta	0	0	0	0	0	0.0	0.0	0	0	0	0	0	0	3	3	0	0	0.0	0.0	0	0	0	0	0
09/24	New Orleans	0	0	0	0	0	0.0	0.0	0	0	0	0	0	1	1	2	0	0	0.0	0.0	0	0	0	0	0
09/28	Detroit	2	2	4	1	2	0.0	0.0	0	0	0	1	0	3	1	4	2	14	1.0	10.0	0	0	0	1	0
10/09	at Las Vegas	0	1	1	0	0	0.0	0.0	0	0	0	0	0	0	1	1	0	0	0.0	0.0	0	0	0	0	0
10/22	at Denver	2	1	3	0	0	0.0	0.0	0	0	0	0	0	1	1	2	0	0	0.0	0.0	0	0	0	0	0
10/29	Minnesota	0	1	1	0	0	0.0	0.0	0	0	0	0	0	1	0	1	0	0	0.0	0.0	0	1	0	1	0
11/05	L.A. Rams	1	0	1	0	0	0.0	0.0	0	0	0	0	0	0	2	2	0	0	0.0	0.0	0	0	0	0	0
11/12	at Pittsburgh	0	0	0	0	0	0.0	0.0	0	0	0	0	0	0	2	2	0	0	0.0	0.0	0	0	0	0	0
11/19	L.A. Chargers	0	0	0	0	0	0.0	0.0	0	0	0	0	0	1	0	1	0	0	0.0	0.0	0	0	0	0	0
11/23	at Detroit	0	0	0	0	0	0.0	0.0	0	0	0	0	0	1	0	1	0	0	0.0	0.0	0	0	0	1	0
12/03	Kansas City	0	0	0	0	0	0.0	0.0	0	0	0	0	0	0	1	1	0	0	0.5	2.5	0	0	0	1	0
12/11	at N.Y. Giants	2	0	2	0	0	0.0	0.0	0	0	0	0	0	4	0	4	1	3	0.0	0.0	0	0	0	0	0
12/17	Tampa Bay	1	0	1	0	0	0.0	0.0	0	0	0	0	0	3	0	3	0	0	1.0	0.0	0	0	0	1	0
12/24	at Carolina	0	1	1	0	0	0.0	0.0	0	0	0	0	0	0	3	3	0	0	0.0	0.0	0	0	0	1	0
12/31	at Minnesota	0	1	1	0	0	0.5	5.0	0	0	0	1	0	0	2	2	0	0	0.5	4.0	0	0	0	2	0
01/07	Chicago	1	0	1	0	0	0.0	0.0	0	0	0	0	0	1	0	1	1	8	1.0	8.0	0	0	0	1	0
TOTAL	.S	10	7	17	1	2	0.5	5.0	0	0	0	2	0	18	18	36	6	37	5.5	35.5	0	1	0	11	0
CAREE	R TOTALS	10	7	17	1	2	0.5	5.0	0	0	0	2	0	26	25	51	6	37	7.0	42.0	0	1	1	14	1

					202	3 POS	<b>TSEA</b>	SONI	NDIVI	DUAL	DEF	ENSI	/E GA	ME-B	Y-GA	ME S	TATS								
	JAIRE ALEXANDER  DATE OPP. S A TK TFL TFLY SK SKY INT FR FF PR PD S																	ZAY	NE AI	NDER:	SON				
DATE	OPP.	S	A	TK	TFL	TFLY	SK	SKY	INT	FR	FF	PR	PD	S	Α	TK	TFL	TFLY	SK	SKY	INT	FR	FF	PR	PD
01/14	at Dallas	3	4	7	0	0	0.0	0.0	1	0	0	0	1	0	1	0	0	0.0	0.0	0	0	0	0	0	
01/20	at San Francisco	4	1	5	0	0	0.0	0.0	0	0	0	0	0	0	0	0	0	0	0.0	0.0	0	0	0	0	0
TOTAL	.S	7	5													1	0	0	0.0	0.0	0	0	0	0	0
CAREE	R POSTSEASON	20	9	29	1	3	0.0	0.0	3	0	0	0	5	1	0	1	0	0	0.0	0.0	0	0	0	0	0

						CORE	Y B <i>F</i>	LLEN	TINE									K/	IRL B	ROOK	(S				
DATE	OPP.	S	A	TK	TFL	TFLY	SK	SKY	INT	FR	FF	PR	A	TK	TFL	TFLY	SK	SKY	INT	FR	FF	PR	PD		
01/14	at Dallas	4	1	5	0	0	0.0	0.0	0	0	0	0	0	0	2	2	0	0	0.0	0.0	0	0	0	1	0
01/20	at San Francisco	0	0	0	0	0	0.0	0.0	0	0	0	0	0	0	1	1	0	0	0.0	0.0	0	0	0	0	0
TOTAL	.S	4														3	0	0	0.0	0.0	0	0	0	1	0
CAREE	R POSTSEASON	4	1	5	0	0	0.0	0.0	0	0	0	0	0	0	3	3	0	0	0.0	0.0	0	0	0	1	0

						DE'VOI	NDRE	CAM	PBEL	L								KE	NNY	CLAR	K				
DATE	ATE OPP. S A TK TFL TFLY SK SKY INT FR FF PR PD S														A	TK	TFL	TFLY	SK	SKY	INT	FR	FF	PR	PD
01/14	at Dallas	6	2	8	0	0	1.0	0.0	0	0	0	1	1	2	0	2	1	1	0.0	0.0	0	0	0	1	0
01/20	at San Francisco	5	3	8	0	0	0.0	0.0	0	0	0	1	1	2	3	5	0	0	0.5	3.5	0	0	0	1	0
TOTAL	.S	11	5	16	0	0	1.0	0.0	0	0	0	2	2	4	3	7	1	1	0.5	3.5	0	0	0	2	0
CAREE	R POSTSEASON	33	9	42	2	14	2.0	7.0	0	0	0	5	3	24	16	40	6	22	5.0	27.0	0	0	0	10	0

																		R/	SHA	N GAF	RY				
DATE	OPP.	S	A	TK	TFL	TFLY	SK	SKY	INT	FR	FF	PR	S	A	TK	TFL	TFLY	SK	SKY	INT	FR	FF	PR	PD	
01/14	at Dallas	1	0	1	0	0	0.0	0.0	0	0	0	2	1	0	1	0	0	0.0	0.0	0	0	0	1	0	
01/20	at San Francisco					IN	4CTIV	E/INJUF	?Y				0	4	4	0	0	0.0	0.0	0	0	0	1	0	
TOTAL	.S	1	0	1	0	0	0.0	0.0	0	0	0	2	0	1	4	5	0	0	0.0	0.0	0	0	0	2	0
CAREE	R POSTSEASON	1	0	1	0	0	0.0	0.0	0	0	0	2	0	8	8	16	4	14	3.5	18.5	0	0	0	8	0

					F	ANTHO	NY J	DHNS	ON JF	₹.								ISAI	AH N	ICDUI	FFIE				
DATE	OPP.	S	Α	TK	TFL	TFLY	SK	SKY	INT	FR	FF	PR	PD	S	A	TK	TFL	TFLY	SK	SKY	INT	FR	FF	PR	PD
01/14	at Dallas	0	0	0	0	0	0.0	0.0	0	0	0	0	0	3	1	4	0	0	0.0	0.0	0	0	0	0	0
01/20	at San Francisco	1	0	1	0	0	0.0	0.0	0	0	0	0	0	0	0	0	0	0	0.0	0.0	0	0	0	0	0
TOTAL	S	1	0	1	0	0	0.0	0.0	0	0	0	0	0	3	1	4	0	0	0.0	0.0	0	0	0	0	0
CAREE	R POSTSEASON	1	0	1	0	0	0.0	0.0	0	0	0	0	0	3	1	4	0	0	0.0	0.0	0	0	0	0	0

						KE	ISEAI	N NIX	ON									JON	ATHA	N OW	ENS				
DATE	OPP.	S	A	TK	TFL	TFLY	SK	SKY	INT	FR	FF	PR	PD	S	A	TK	TFL	TFLY	SK	SKY	INT	FR	FF	PR	PD
01/14	at Dallas	7	4	11	1	6	1.0	6.0	0	0	0	1	2	3	1	4	0	0	0.0	0.0	0	0	0	0	0
01/20	at San Francisco	3	2	5	0	0	0.0	0.0	0	0	0	0	0	1	2	3	0	0	0.0	0.0	0	0	0	0	0
TOTAL	.S	10	6	16	1	6	1.0	6.0	0	0	0	1	2	4	3	7	0	0	0.0	0.0	0	0	0	0	0
CAREE	R POSTSEASON	10	6	16	1	6	1.0	6.0	0	0	0	1	2	4	3	7	0	0	0.0	0.0	0	0	0	0	0

						DAR	NELI	SAV	AGE									Т	J. SI	LATOI	1				
DATE	OPP.	S	A	TK	TFL	TFLY	SK	SKY	INT	FR	FF	PR	PD	S	A	TK	TFL	TFLY	SK	SKY	INT	FR	FF	PR	PD
01/14	at Dallas	3	1	4	0	0	0.0	0.0	1	0	0	0	1	1	1	2	0	0	0.0	0.0	0	0	0	0	0
01/20	at San Francisco	2	2	4	0	0	0.0	0.0	0	0	0	0	1	3	1	4	0	0	0.0	0.0	0	0	0	0	0
TOTAL	.S	5	3	8	0	0	0.0	0.0	1	0	0	0	2	4	2	6	0	0	0.0	0.0	0	0	0	0	0
CAREE	R POSTSEASON	17	7	24	1	4	0.0	0.0	1	0	0	1	2	5	2	7	1	2	0.0	0.0	0	0	0	0	0

						PRI	EST0	N SMI	TH								(	CARRIN	GTO	N VAL	ENTIN	IE			
DATE	OPP.	S	A	TK	TFL	TFLY	SK	SKY	INT	FR	FF	PR	PD	S	A	TK	TFL	TFLY	SK	SKY	INT	FR	FF	PR	PD
01/14	at Dallas	1	0	1	1	5	1.0	5.0	0	0	0	1	1	6	2	8	0	0	0.0	0.0	0	0	0	0	0
01/20	at San Francisco	1	1	2	0	0	0.5	3.5	0	0	0	2	0	3	1	4	0	0	0.0	0.0	0	0	0	0	0
TOTAL	.S	2	1	3	1	5	1.5	8.5	0	0	0	3	1	9	3	12	0	0	0.0	0.0	0	0	0	0	0
CARE	R POSTSEASON	18	10	28	3	16	4.5	19.5	0	0	0	9	3	9	3	12	0	0	0.0	0.0	0	0	0	0	0

						LUK	as v	AN NE	SS									Ql	JAY V	VALKE	R				
DATE	OPP.	S	A	TK	TFL	TFLY	SK	SKY	INT	FR	FF	PR	PD	S	Α	TK	TFL	TFLY	SK	SKY	INT	FR	FF	PR	PD
01/14	at Dallas	2	1	3	1	5	1.0	5.0	0	0	0	1	0	4	7	11	0	0	0.0	0.0	0	0	0	0	0
01/20	at San Francisco	2	0	2	0	0	0.0	0.0	0	0	0	0	0	5	4	9	1	0	0.0	0.0	0	0	0	0	0
TOTAL	S	4	1	5	1	5	1.0	5.0	0	0	0	1	0	9	11	20	1	0	0.0	0.0	0	0	0	0	0
CAREE	R POSTSEASON	4	1	5	1	5	1.0	5.0	0	0	0	1	0	9	11	20	1	0	0.0	0.0	0	0	0	0	0

						El	RIC V	/ILSO	N									CO	LBY \	WOOD	EN				
DATE	OPP.	S	A	TK	TFL	TFLY	SK	SKY	INT	FR	FF	PR	PD	S	A	TK	TFL	TFLY	SK	SKY	INT	FR	FF	PR	PD
01/14	at Dallas	4	1	5	0	0	0.0	0.0	0	0	0	0	0	1	2	3	0	0	0.0	0.0	0	0	0	0	0
01/20	at San Francisco	0	0	0	0	0	0.0	0.0	0	0	0	0	0	0	0	0	0	0	0.0	0.0	0	0	0	1	0
TOTAL	.S	4	1	5	0	0	0.0	0.0	0	0	0	0	0	1	2	3	0	0	0.0	0.0	0	0	0	1	0
CAREE	R POSTSEASON	13	5	18	0	0	0.0	0.0	0	0	0	1	0	1	2	3	0	0	0.0	0.0	0	0	0	1	0

						DE	/ONT	E WY	ATT				
DATE	OPP.	S	Α	TK	TFL	TFLY	SK	SKY	INT	FR	FF	PR	PD
01/14	at Dallas	1	0	1	0	0	0.0	0.0	0	0	0	0	0
01/20	at San Francisco	1	0	1	0	0	0.0	0.0	0	0	0	0	0
TOTAL	.S	2	0	2	0	0	0.0	0.0	0	0	0	0	0
CAREE	R POSTSEASON	2	0	2	0	0	0.0	0.0	0	0	0	0	0

#### **INDIVIDUAL GXG STATS: FIELD GOALS**

		202	3 REGUL	AR SEASO	N INDIVI	DUAL GA	ME-BY-G	AME STA	TS		
FIELD	GOALS:					ANDERS	CARLSON	<u>l</u>			
DATE	OPP.	0-19	20-29	30-39	40-49	50+	TOTAL	FGM	FGA	PCT	LG
09/10	at Chicago	0/0	0/0	0/0	0/0	1/1	1/1	1	1	100.0%	52
09/17	at Atlanta	0/0	0/0	1/1	0/0	0/0	1/1	1	1	100.0%	33
09/24	New Orleans	0/0	0/0	1/1	0/0	0/0	1/1	1	1	100.0%	38
09/28	Detroit	0/0	0/0	1/1	0/0	1/1	2/2	2	2	100.0%	50
10/09	at Las Vegas	0/0	1/1	1/1	0/0	0/0	2/2	2	2	100.0%	37
10/22	at Denver	0/0	1/1	0/0	0/1	0/0	1/2	1	2	50.0%	29
10/29	Minnesota	0/0	0/0	1/1	0/0	0/0	1/1	1	1	100.0%	30
11/05	L.A. Rams	0/0	1/1	1/1	0/1	0/0	2/3	2	3	66.7%	34
11/12	at Pittsburgh	0/0	1/1	1/1	0/0	0/0	2/2	2	2	100.0%	31
11/19	L.A. Chargers	0/0	1/1	0/0	0/0	0/1	1/2	1	2	50.0%	28
11/23	at Detroit	0/0	0/0	0/0	1/1	0/1	1/2	1	2	50.0%	43
12/03	Kansas City	0/0	0/0	0/0	2/2	0/0	2/2	2	2	100.0%	48
12/11	at N.Y. Giants	0/0	0/0	2/2	1/2	0/0	3/4	3	4	75.0%	48
12/17	Tampa Bay	0/0	0/0	2/2	0/0	0/0	2/2	2	2	100.0%	36
12/24	at Carolina	0/0	0/0	1/1	0/0	1/1	2/2	2	2	100.0%	53
12/31	at Minnesota	0/0	0/0	2/2	0/0	0/0	2/2	2	2	100.0%	37
01/07	Chicago	0/0	1/1	0/0	0/1	0/0	1/2	1	2	50.0%	25
TOTAL	_S	0/0	6/6	14/14	4/8	3/5	27/33	27	33	81.8%	53

	2	023 POS1	<b>ISFASON</b>	וחועוחוו	IAI GAM	E-BY-GAN	F STATS			
FIELD GOALS:		.0201001	OLHOON			CARLSON				
DATE OPP.	0-19	20-29	30-39	40-49	50+	TOTAL	FGM	FGA	PCT	LG
01/14 at Dallas	0/0	0/0	0/0	0/0	0/0	0/0	0	0	0.0%	0
01/20 at San Francisco	0/0	2/2	0/0	0/1	0/0	2/3	2	3	66.7%	29
TOTALS	0/0	2/2	0/0	0/1	0/0	2/3	2	3	66.7%	29

## **INDIVIDUAL GXG STATS: PUNTING**

		2023	REGULAR SI	EASON INDI	VIDUAL GA	ME-BY-GAN	IE STATS		
PUN	TING:				DANIEL	WHELAN			
DATE	OPP.	NO.	YDS	AVG	ТВ	IN 20	LG	NET	BLK
09/10	at Chicago	5	249	49.8	2	1	68	38.6	0
09/17	at Atlanta	4	199	49.8	1	0	59	39.8	0
09/24	New Orleans	4	153	38.3	0	2	45	19.3	0
09/28	Detroit	5	259	51.8	0	0	57	46.4	0
10/09	at Las Vegas	4	184	46.0	0	1	54	44.5	0
10/22	at Denver	3	155	51.7	1	2	59	41.3	0
10/29	Minnesota	4	207	51.8	0	0	59	43.3	0
11/05	L.A. Rams	4	174	43.5	0	1	52	34.3	0
11/12	at Pittsburgh	4	179	44.8	0	1	53	39.8	0
11/19	L.A. Chargers	4	193	48.3	1	2	61	41.8	0
11/23	at Detroit	4	152	38.0	0	4	46	38.0	0
12/03	Kansas City	2	76	38.0	0	2	40	38.0	0
12/11	at N.Y. Giants	3	119	39.7	0	1	48	39.7	0
12/17	Tampa Bay	2	94	47.0	0	1	51	40.5	0
12/24	at Carolina	3	142	47.3	0	0	54	47.3	0
12/31	at Minnesota	2	99	49.5	0	0	54	47.5	0
01/07	Chicago	0	0	0.0	0	0	0	0.0	0
TOTA	LS	57	2,634	46.2	5	18	68	39.7	0

		000	0.00000000			- DV 04545	07470		
		202	3 POSTSEA	SON INDIVID	JUAL GAMI	E-BY-GAME	STATS		
PUNT	ING:				DANIEL	WHELAN			
DATE	OPP.	NO.	YDS	AVG	ТВ	IN 20	LG	NET	BLK
01/14	at Dallas	3	113	37.7	0	3	40	37.7	0
01/20	at San Francisco	1	42	42.0	0	0	42	42.0	0
TOTA	LS	4	155	38.8	0	3	42	38.8	0

## **INDIVIDUAL GXG STATS: KICKOFF RETURNS**

			2023 RE	GULAR S	SEASON	INDIVID	UAL GA	ME-BY-G	AME ST	ATS			
KICK	OFF RETURNS:			MALIK	HEATH					KEISEAN	INIXON		
DATE	OPP.	NO.	YDS	AVG	LG	FC	TD	NO.	YDS	AVG	LG	FC	TD
09/10	at Chicago	0	0	0.0	0	0	0	2	55	27.5	28	0	0
09/17	at Atlanta	0	0	0.0	0	0	0	2	55	27.5	30	0	0
09/24	New Orleans	0	0	0.0	0	0	0	1	24	24.0	24	0	0
09/28	Detroit			INAC	TIVE			5	116	23.2	26	0	0
10/09	at Las Vegas			INAC	TIVE			0	0	0.0	0	0	0
10/22	at Denver			INAC	TIVE			0	0	0.0	0	0	0
10/29	Minnesota			INAC	TIVE			3	62	20.7	25	0	0
11/05	L.A. Rams	0	0	0.0	0	0	0	1	51	51.0	51	0	0
11/12	at Pittsburgh	0	0	0.0	0	0	0	5	139	27.8	49	0	0
11/19	L.A. Chargers	1	1	1.0	1	0	0	2	60	30.0	30	0	0
11/23	at Detroit	0	0	0.0	0	0	0	0	0	0.0	0	0	0
12/03	Kansas City	0	0	0.0	0	0	0	2	60	30.0	35	0	0
12/11	at N.Y. Giants	0	0	0.0	0	0	0	1	25	25.0	25	0	0
12/17	Tampa Bay	0	0	0.0	0	0	0	2	28	14.0	20	0	0
12/24	at Carolina	0	0	0.0	0	0	0	2	63	31.5	38	0	0
12/31	at Minnesota	0	0	0.0	0	0	0	1	23	23.0	23	0	0
01/07	Chicago	0	0	0.0	0	0	0	1	21	21.0	21	0	0
TOTA	LS	1	1	1.0	1	0	0	30	782	26.1	51	0	0

2023 POSTSEASON INDIVIDUAL GAME-BY-GAME STATS										
KICKOFF RETURNS:	<u>KEISEAN NIXON</u>									
DATE OPP.	NO.	YDS	AVG	LG	FC	TD				
01/14 at Dallas	0	0	0.0	0	0	0				
01/20 at San Francisco	2	97	48.5	73	0	0				
TOTALS	2	97	48.5	73	0	0				

## INDIVIDUAL GXG STATS: PUNT RETURNS

		20	23 RE	GULA	R SE	ASON	INDIV	/IDUA	L GAI	NE-B	Y-GAN	IE ST	ATS						
PUNT RETURNS:		KI	EISEAN	NIX	ON			J	AYDEI	N REE	D			SA	MORI	RI TOURE			
DATE OPP.	NO.	YDS	AVG	LG	FC	TD	NO.	YDS	AVG	LG	FC	TD	NO.	YDS	AVG	LG	FC	TD	
09/10 at Chicago	0	0	0.0	0	0	0	3	54	18.0	35	0	0	0	0	0.0	0	0	0	
09/17 at Atlanta	0	0	0.0	0	0	0	0	0	0.0	0	1	0	0	0	0.0	0	0	0	
09/24 New Orleans	1	0	0.0	0	0	0	2	4	2.0	2	0	0	0	0	0.0	0	0	0	
09/28 Detroit	1	34	34.0	34	0	0	1	0	0.0	0	1	0	0	0	0.0	0	0	0	
10/09 at Las Vegas	1	2	2.0	2	0	0	0	0	0.0	0	2	0	0	0	0.0	0	0	0	
10/22 at Denver	2	17	8.5	15	0	0	0	0	0.0	0	1	0	0	0	0.0	0	0	0	
10/29 Minnesota	1	6	6.0	6	0	0	0	0	0.0	0	1	0	0	0	0.0	0	0	0	
11/05 L.A. Rams	1	15	15.0	15	0	0	1	22	22.0	22	2	0	INACTIVE						
11/12 at Pittsburgh	1	12	12.0	12	0	0	1	0	0.0	0	1	0	INACTIVE						
11/19 L.A. Chargers	2	2	1.0	1	0	0	1	7	7.0	7	0	0			INAC	TIVE			
11/23 at Detroit	0	0	0.0	0	1	0	0	0	0.0	0	1	0	0	0	0.0	0	0	0	
12/03 Kansas City	1	1	1.0	1	0	0	0	0	0.0	0	0	0			INAC	TIVE			
12/11 at N.Y. Giants	1	0	0.0	0	0	0	2	7	3.5	7	1	0	0	0	0.0	0	0	0	
12/17 Tampa Bay	0	0	0.0	0	0	0	0	0	0.0	0	0	0			INAC	TIVE			
12/24 at Carolina	2	6	3.0	9	0	0			INACTIVE	/INJUR	/		0	0	0.0	0	0	0	
12/31 at Minnesota	0	0	0.0	0	0	0	0	0	0.0	0	1	0			INJURED	RESERV	E		
01/07 Chicago	0	0	0.0	0	0	0	0	0	0.0	0	2	0			INJURED	RESERV	E		
TOTALS	14	95	6.8	34	1	0	11	94	8.5	35	14	0	0	0	0.0		0	0	

	2023	POSTSEASON IN	DIVIDUAL GAME	-BY-GAME STAT	S				
PUNT RETURNS:	T RETURNS: JAYDEN REED								
DATE OPP.	NO.	YDS	AVG	LG	FC	TD			
01/14 at Dallas	0	0	0.0	0	2	0			
01/20 at San Francisco	2	16	8.0	12	2	0			
TOTALS	2	16	8.0	12	4	0			

#### INDIVIDUAL SINGLE-GAME HIGHS

<mark>2023 Regular Season Pach</mark> Touchdowns	2	Dontayvion Wicks	vs. Bears	01/07	3	David Montgomery	vs. Lions	09/2
		Jayden Reed	at Vikings	12/31	-			
		Christian Watson Jayden Reed	vs. Chiefs at Falcons	12/03 09/17				
		Romeo Doubs	at Bears	09/10				_
		Aaron Jones	at Bears	09/10				_
Passes Attempted	44	Jordan Love	vs. Saints	09/24	44	Jared Goff	at Lions	11/
Passes Completed	29	Jordan Love	vs. Buccaneers	12/17	29	Jared Goff	at Lions	11.
Completion Percentage	84.3	Jordan Love	vs. Bears	01/07	80.9	Tommy DeVito	at Giants	12
Passing Yards	322	Jordan Love	vs. Chargers	11/19	381	Baker Mayfield	vs. Buccaneers	12
/ards Per Attempt	9.9	Jordan Love	vs. Bears	01/07	13.6	Baker Mayfield	vs. Buccaneers	12
Touchdown Passes	3	Jordan Love	at Vikings	12/31	4	Baker Mayfield	vs. Buccaneers	12
		Jordan Love Jordan Love	vs. Chiefs at Lions	12/03	-			_
		Jordan Love	at Falcons	09/17				_
		Jordan Love	at Bears	09/10	_			_
Pass Receptions	9	Romeo Doubs	vs. Lions	09/28	10	Chris Godwin	vs. Buccaneers	12
uoo mooopiiono		Tiomico Boabo	VO. LIONO	00/20	1.0	Keenan Allen	vs. Chargers	11
Receiving Yards	112	Jayden Reed	vs. Bears	01/07	155	Chris Godwin	vs. Buccaneers	12
Touchdown Receptions	2	Dontayvion Wicks	vs. Bears	01/07	2	DJ Chark Jr.	at Panthers	12
		Jayden Reed	at Vikings	12/31				
		Christian Watson	vs. Chiefs	12/03				
		Jayden Reed	at Falcons	09/17				
		Romeo Doubs	at Bears	09/10				
Rushing Yards	127	Aaron Jones	at Panthers	12/24	124	Bijan Robinson	at Falcons	09
Rushing Attempts	22	Aaron Jones	vs. Bears	01/07	32	David Montgomery	vs. Lions	09
Rushing Average	7.8	AJ Dillon	at Steelers	11/12	9.1	Justin Herbert	vs. Chargers	09
Rushing Touchdowns		Jordan Love AJ Dillon	at Vikings at Panthers	12/31	3	David Montgomery	vs. Lions	- 09
		Jordan Love	at Panthers	12/24	1			_
		Jayden Reed	at Giants	12/11				_
		Jayden Reed	vs. Chargers	11/19	<u> </u>			_
		Aaron Jones	vs. Rams	11/05				_
		AJ Dillon	at Raiders	10/09				_
		Jordan Love	vs. Lions	09/28				
		Jordan Love	vs. Saints	09/24				
		Aaron Jones	at Bears	09/10				
Yards From Scrimmage	141	Aaron Jones	vs. Bears	01/07	172	Bijan Robinson	at Falcons	09
Combined Net Yards	151	Keisean Nixon	at Steelers	11/12	172	Bijan Robinson	at Falcons	09/
nterceptions Made	1	Corey Ballentine	at Vikings	12/31	2	Robert Spillane	at Raiders	10
		Keisean Nixon	vs. Chiefs	12/03		Jerry Jacobs	vs. Lions	09
		Anthony Johnson Jr.	vs. Rams	11/05				
		Rudy Ford	at Raiders	10/09	-			
		Rudy Ford Rasul Douglas	vs. Lions at Falcons	09/28 09/17	-			_
		Quay Walker	at Bears	09/17				
Interceptions Thrown	3	Jordan Love	at Raiders	10/09	1	Jaren Hall	at Vikings	12/
interceptions rinown		oordan Eove	at Haidel3	10/03	+	Patrick Mahomes	vs. Chiefs	12/
						Brett Rypien	vs. Rams	11/
						Jimmy Garoppolo	at Raiders	10
						Jared Goff	vs. Lions	09/
						Desmond Ridder	at Falcons	09/
						Justin Fields	at Bears	09/
INT Return Yards	37	Quay Walker	at Bears	09/10	43	Josh Metellus	vs. Vikings	10/
Tackles	19	Quay Walker	vs. Lions	09/28	14	T.J. Edwards	at Bears	09/
Sacks	3.0	Rashan Gary	at Lions	11/23	2.0	Khalil Mack	vs. Chargers	11/
		Rashan Gary	vs. Saints	09/24		Byron Young	vs. Rams	11/
Data	-	Daniel Whales	!!	09/28	7	D.J. Wonnum	vs. Vikings	10/
Punts	5	Daniel Whelan Daniel Whelan	vs. Lions at Bears	09/28	7	Lou Hedley	vs. Saints	09
Punts Inside the 20	4	Daniel Whelan	at Lions	11/23	4	AJ Cole	at Raiders	10/
Punting Average	51.8	Daniel Whelan	vs. Vikings	10/29	65.0	Jake Camarda	vs. Buccaneers	12
unning revoluge	31.0	Daniel Whelan	vs. Lions	09/28	00.0	Jano Jamarda	vs. paudanedis	- 12
Punt Returns	3	Javden Reed	at Bears	09/10	3	Austin Trammell	vs. Rams	11/
		. ,		/.0	Ť	Brandon Powell	vs. Vikings	10
						Kalif Raymond	vs. Lions	09/
Punt Return Yards	54	Jayden Reed	at Bears	09/10	76	Rashid Shaheed	vs. Saints	09
Kickoff Returns	5	Keisean Nixon	at Steelers	11/12	6	Kene Nwangwu	at Vikings	12
		Keisean Nixon	vs. Lions	09/28		· ·		
Kickoff Return Yards	139	Keisean Nixon	at Steelers	11/12	166	Kene Nwangwu	at Vikings	12
Field Goals Attempted	4	Anders Carlson	at Giants	12/11	4	Wil Lutz	at Broncos	10
					_	Younghoe Koo	at Falcons	09
Field Goals Made	3	Anders Carlson	at Giants	12/11	4	Wil Lutz	at Broncos	10/
						Younghoe Koo	at Falcons	09/
2022 DECILIAD OF ACOM COST	EN DAY DACH	EDO I ONCEOT DI AVO						
<mark>2023 REGULAR SEASON GREE</mark> Run From Scrimmage		AJ Dillon	at Steelers	11/12	40	Kalif Raymond	we Liene	09/
Kun From Scrimmage Fouchdown Run	40 32	Jayden Reed	vs. Chargers	11/12	20	Ihmir Smith-Marsette	vs. Lions at Panthers	12/
Passing Long	77	Jordan Love	at Raiders	10/09	52	Baker Mayfield	vs. Buccaneers	12
rassing Long Fouchdown Pass Long	35	Jordan Love	at Steelers	11/12	52	Baker Mayfield	vs. Buccaneers	12
Outsidowii i uda Lully	JJ	Jordan Love	at Bears	09/10	02	Sanot maynetu	vs. paudanedis	- 12
Pass Reception	77	Christian Watson	at Raiders	10/09	52	David Moore	vs. Buccaneers	12
Touchdown Reception	35	Jayden Reed	at Steelers	11/12	52	David Moore	vs. Buccaneers	12/
		Aaron Jones	at Bears	09/10	1		10. 20000110013	
nterception Return	37	Quay Walker	at Bears	09/10	43	Josh Metellus	vs. Vikings	10.
Longest INT Return for TD	37	Quay Walker	at Bears	09/10	T .		9-	
Longest Opponent's Fumble R		Carrington Valentine	at Giants	12/11	9	Duke Shelley	vs. Rams	11.
Punt Return	35	Jayden Reed	at Bears	09/10	76	Rashid Shaheed	vs. Saints	09
Cickoff Return	51	Keisean Nixon	vs. Rams	11/05	47	Kene Nwangwu	at Vikings	12
Punt	68	Daniel Whelan	at Bears	09/10	68	Ryan Wright	at Vikings	12
Field Goal Field Goal Attempt	53 63	Anders Carlson Anders Carlson	at Panthers at Lions	12/24	54 54	Greg Joseph Greg Joseph	at Vikings at Vikings	12

70

#### INDIVIDUAL SINGLE-GAME HIGHS

2022 DOCTOTACON DACK	CDC IND	IVIDUAL SINGLE-GAME HIGHS						
Touchdowns	3		at Cambana	01/14	3	Jaka Farausan	at Cauchaua	01/14
	34	Aaron Jones Jordan Love	at Cowboys	01/14	60	Jake Ferguson	at Cowboys	01/14
Passes Attempted Passes Completed	21	Jordan Love	at 49ers at 49ers	01/20	41	Dak Prescott  Dak Prescott	at Cowboys at Cowboys	01/14
Completion Percentage	76.1	Jordan Love	at Cowboys	01/20	68.3	Dak Prescott	at Cowboys	01/14
Passing Yards	272	Jordan Love	at Cowboys	01/14	403	Dak Prescott	at Cowboys	01/14
Yards Per Attempt	13.0		at Cowboys	01/14	6.7	Dak Prescott	at Cowboys	01/14
Touchdown Passes	3	Jordan Love Jordan Love		01/14	3	Dak Prescott  Dak Prescott	at Cowboys at Cowboys	01/14
Pass Receptions	6	Romeo Doubs	at Cowboys at Cowboys	01/14	10	Jake Ferguson	at Cowboys	01/14
Receiving Yards	151	Romeo Doubs	at Cowboys	01/14	110	CeeDee Lamb	at Cowboys	01/14
	1	Tucker Kraft		01/14	3			
Touchdown Receptions			at 49ers		3	Jake Ferguson	at Cowboys	01/14
		Bo Melton	at 49ers	01/20	-			
		Romeo Doubs	at Cowboys	01/14				
		Luke Musgrave	at Cowboys	01/14	-			
Donalds - Vanda	440	Dontayvion Wicks	at Cowboys	01/14	00	01-1-1 14-0-#	-+ 40	04/00
Rushing Yards	118	Aaron Jones	at Cowboys	01/14	98	Christian McCaffrey	at 49ers	01/20
Rushing Attempts	21	Aaron Jones	at Cowboys	01/14	17	Christian McCaffrey	at 49ers	01/20
Rushing Average	6.0	Aaron Jones	at 49ers	01/20	5.8	Christian McCaffrey	at 49ers	01/20
Rushing Touchdowns	3	Aaron Jones	at Cowboys	01/14	2	Christian McCaffrey	at 49ers	01/20
Yards From Scrimmage	151	Romeo Doubs	at Cowboys	01/14	128	Christian McCaffrey	at 49ers	01/20
Combined Net Yards	151	Romeo Doubs	at Cowboys	01/14	128	Christian McCaffrey	at 49ers	01/20
Interceptions Made	1	Jaire Alexander	at Cowboys	01/14	2	Dre Greenlaw	at 49ers	01/20
		Darnell Savage	at Cowboys	01/14	_			
Interceptions Thrown	2	Jordan Love	at 49ers	01/20	2	Dak Prescott	at Cowboys	01/14
INT Return Yards	64	Darnell Savage	at Cowboys	01/14	25	Dre Greenlaw	at 49ers	01/20
Tackles	11	Keisean Nixon	at Cowboys	01/14	10	Damone Clark	at Cowboys	01/14
		Quay Walker	at Cowboys	01/14				
Sacks	1.0	De'Vondre Campbell	at Cowboys	01/14				
		Keisean Nixon	at Cowboys	01/14				
		Preston Smith	at Cowboys	01/14				
		Lukas Van Ness	at Cowboys	01/14				
Punts	3	Daniel Whelan	at Cowboys	01/14	4	Mitch Wishnowsky	at 49ers	01/20
Punts Inside the 20	3	Daniel Whelan	at Cowboys	01/14	2	Mitch Wishnowsky	at 49ers	01/20
						Bryan Anger	at Cowboys	01/14
Punting Average	42.0	Daniel Whelan	at 49ers	01/20	44.8	Mitch Wishnowsky	at 49ers	01/20
Punt Returns	2	Jayden Reed	at 49ers	01/20				
Punt Return Yards	16	Jayden Reed	at 49ers	01/20				
Kickoff Returns	2	Keisean Nixon	at 49ers	01/20	5	KaVontae Turpin	at Cowboys	01/14
Kickoff Return Yards	97	Keisean Nixon	at 49ers	01/20	127	KaVontae Turpin	at Cowboys	01/14
Field Goals Attempted	3	Anders Carlson	at 49ers	01/20	2	Jake Moody	at 49ers	01/20
Field Goals Made	2	Anders Carlson	at 49ers	01/20	1	Jake Moody	at 49ers	01/20
						Brandon Aubrey	at Cowboys	01/14
2023 POSTSEASON GREE				04/0-		01.111.111.011	. 40	0.4.15.
Run From Scrimmage	53	Aaron Jones	at 49ers	01/20	39	Christian McCaffrey	at 49ers	01/20
Touchdown Run	9	Aaron Jones	at Cowboys	01/14	39	Christian McCaffrey	at 49ers	01/20
Passing Long	46	Jordan Love	at Cowboys	01/14	47	Dak Prescott	at Cowboys	01/14
Touchdown Pass Long	38	Jordan Love	at Cowboys	01/14	32	Brock Purdy	at 49ers	01/20
Pass Reception	46	Romeo Doubs	at Cowboys	01/14	47	CeeDee Lamb	at Cowboys	01/14
Touchdown Reception	38	Luke Musgrave	at Cowboys	01/14	32	George Kittle	at 49ers	01/20
Interception Return	64	Darnell Savage	at Cowboys	01/14	18	Dre Greenlaw	at 49ers	01/20
				01/14				
Longest INT Return for TI		Darnell Savage	at Cowboys		_			
Punt Return	12	Jayden Reed	at 49ers	01/20				
Punt Return Kickoff Return	12 73	Jayden Reed Keisean Nixon	at 49ers at 49ers	01/20 01/20	47	KaVontae Turpin	at Cowboys	
Punt Return Kickoff Return Punt	12 73 42	Jayden Reed Keisean Nixon Daniel Whelan	at 49ers at 49ers at 49ers	01/20 01/20 01/20	57	Mitch Wishnowsky	at 49ers	01/20
Punt Return Kickoff Return	12 73	Jayden Reed Keisean Nixon	at 49ers at 49ers	01/20 01/20				01/14 01/20 01/20 01/20

## **SCORING DRIVES**

09/10 09/17	OPPONENT at Chicago		DRIVE				FIRST			
09/10		ACQUIRED								
	at Chicago		START	PLAYS	YARDS	Q TIME	DOWNS	SCORING PLAY	GB	0P
09/17		Domino	CHI 40	11	40	Q1 5:23	4	R. Doubs: 8-yard pass from J. Love	7	0
09/17			GB 44	6	22	02 1:12	1	A. Carlson: 52-yard FG	10	6
9/17			GB 25 CHI 42	8	75 42	Q3 4:41	3 1	A. Jones: 1-yard run	17 24	6
9/17			GB 39	5	61	Q3 1:39 Q3 2:29	3	A. Jones: 35-yard pass from J. Love Q4: R. Doubs: 4-yard pass from J. Love	31	1
75/11	at Atlanta		GB 16	11	84	Q1 5:17	5	Q2: J. Reed: 9-yard pass from J. Love	7	- 3
	at Adama		GB 41	10	44	Q2I5:45	3	A. Carlson: 33-vard FG	10	3
			GB 35	6	65	Q3 3:58	4	D. Wicks: 32-yard pass from J. Love	17	
		Kickoff	GB 22	4	78	Q3 2:11	4	J. Reed: 10-yard pass from J. Love	24	- 1
09/24	New Orleans	Punt	GB 34	7	46	Q4 1:50	2	A. Carlson: 38-yard FG	3	- 1
			GB 20	7	80	Q4 1:29	4	J. Love: 1-yard run	11	1
		Punt	GB 20	9	80	Q4 2:27	4	R. Doubs: 8-yard pass from J. Love	18	1
09/28	Detroit		DET 16	4	0	Q1 1:35	0	A. Carlson: 34-yard FG	3	(
			GB 14	12	86	Q3 6:43	6	C. Watson: 1-yard pass from J. Love	11	2
			GB 34	5	66	03 1:02	3	Q4: J. Love: 9-yard run	17	2
			DET 35	4	3	Q4 0:40	0	A. Carlson: 50-yard FG	20	3
10/09	at Las Vegas		GB 7 LV 37	8	75 37	Q1 3:52	4	A. Carlson: 37-yard FG	3 10	1
			GB 17	8 5	79	Q3 4:22 Q3 1:59	2	A. Dillon: 5-yard run A. Carlson: 22-yard FG	13	1
10/22	at Denver		GB 25	12	64	Q3 1:39 Q3 4:36	3	A. Carlson: 29-yard FG	3	- '
10/22	at Delivei		GB 25	9	75	Q3 4:31	5	R. Doubs: 16-yard pass from J. Love	10	1
			GB 24	11	76	Q4 6:19	5	J. Reed: 4-yard pass from J. Love	17	1
10/29	Minnesota	Punt	GB 15	14	73	Q2 4:56	5	A. Carlson: 30-yard FG	3	1
0,20	MININGOOLA .		GB 19	14	81	Q3 5:09	6	R. Doubs: 1-yard pass from J. Love	10	2
11/05	I.A. Rams	Fumble	LAR 41	7	41	Q1 4:05	4	Q2: A. Jones: 3-yard run	7	-
			GB 39	7	53	Q3 4:19	2	A. Carlson: 26-yard FG	10	
		Interception	50 yard line	7	34	Q4 4:15	2	A. Carlson: 34-yard FG	13	
		Punt	GB 28	8	72	Q4 4:45	3	L. Musgrave: 20-yard pass from J. Love	20	
1/12	at Pittsburgh		GB 31	10	69	Q1 5:19	4	R. Doubs: 8-yard pass from J. Love	7	- 7
		GB 13	7	87	Q2 3:54	4	J. Reed: 35-yard pass from J. Love	13	1	
		PIT 44	11	31	Q3 5:52	2	A. Carlson: 31-yard FG	16	1	
			GB 22	9	68	Q3 4:06	2	A. Carlson: 28-yard FG	19	1
11/19	L.A. Chargers		GB 31	6	69	Q1 1:29	3	Q2: J. Reed: 32-yard run	7	- 3
			GB 19 GB 30	16	71 70	02 5:44	5	A. Carlson: 28-yard FG	10	1
		GB 30 GB 25	5 6	70 75	Q3 2:21 Q4 2:51	3	C. Watson: 11-yard pass from J. Love R. Doubs: 24-yard pass from J. Love	16 23	1	
11/23	at Detroit		GB 25	5	75	Q1 2:44	3	J. Reed: 10-yard pass from J. Love	7	- (
11/23	at Detroit		GB 25	10	75	Q1 5:22	5	T. Kraft: 9-yard pass from J. Love	14	
			GB 14	9	62	Q2 4:42	3	A. Carlson: 43-yard FG	23	
			DET 23	3	23	Q3 1:57	1	C. Watson: 16-yard pass from J. Love	29	1
12/03	Kansas City	Kickoff	GB 25	13	75	Q1 7:47	6	B. Sims: 1-yard pass from J. Love	7	(
		Kickoff	GB 25	8	75	Q2 4:21	4	C. Watson: 9-yard pass from J. Love	14	
		Kickoff	GB 33	7	67	Q3 4:16	3	C. Watson: 12-yard pass from J. Love	21	1
			GB 23	11	55	Q4 4:38	4	A. Carlson: 40-yard FG	24	1
		Interception	GB 35	11	35	Q4 4:05	3	A. Carlson: 48-yard FG	27	1
12/11	at N.Y. Giants		GB 38	7	62	Q1 3:51	3	J. Reed: 16-yard run	7	(
			GB 17	10	65	Q2 2:32	3	A. Carlson: 36-yard FG	10	7
			NYG 14	4	0	Q3 1:34	0	A. Carlson: 32-yard FG	13	1
			GB 16 NYG 36	7 9	54 36	Q4 3:29 Q4 2:01	2	A. Carlson: 48-yard FG	16 22	2
12/17	Terres Dev		TB 4	2	4			M. Heath: 6-yard pass from J. Love	7	- 3
12/1/	Tampa Bay		GB 25	8	57	Q1 0:52 Q2 5:12	1 2	T. Kraft: 5-yard pass from J. Love A. Carlson: 36-yard FG	10	1
			GB 25	11	75	Q3 6:37	4	J. Reed: 17-yard pass from J. Love	17	2
			GB 25	10	60	Q3 5:16	3	Q4: A. Carlson: 33-yard FG	20	2
12/24	at Carolina		GB 20	7	80	Q1 3:58	7	A. Dillon: 1-yard run	7	-
		Kickoff	GB 21	10	79	Q1 5:27	5	Q2: J. Love: 1-yard run	13	
			GB 25	7	40	Q2 2:38	2	A. Carlson: 53-yard FG	16	1
			GB 40	11	60	Q2 3:23	4	D. Wicks: 21-yard pass from J. Love	23	1
			GB 34	9	66	Q3 5:14	4	Q4: R. Doubs: 5-yard pass from J. Love	30	1
			GB 25	9	61	Q4 3:46	2	A. Carlson: 32-yard FG	33	3
2/31	at Minnesota		GB 20	12	64	Q1 5:53	4	A. Carlson: 34-yard FG	3	
			MIN 33	2	33	Q1 0:48	1	J. Reed: 33-yard pass from J. Love	10	(
			GB 25	10	75	02 5:26	7	J. Love: 2-yard run	17	
			MIN 37 GB 10	3 13	37 90	Q2 0:18	2 6	J. Reed: 25-yard pass from J. Love	23	
			GB 10 GB 25	13	90 57	Q3 8:00 Q4 7:55	4	B. Melton: 9-yard pass from J. Love A. Carlson: 37-yard FG	33	1
01/07	Chicago		GB 8	11	92	Q2 6:42	5	D. Wicks: 10-yard pass from J. Love	7	- 1
,1/0/	оппсадо		GB 25	9	92 75	Q3 5:13	5	D. Wicks: 10-yard pass from J. Love D. Wicks: 12-yard pass from J. Love	14	i
			GB 28	5	65	Q4 2:09	1	A. Carlson: 25-yard FG	17	
	AVG		-							_
	AVU			8.2	59.4	J.00	3.3			

### **SCORING DRIVES**

			PAG	CKERS 2	023 POS	TSEASON SCORI	NG DRIVES			
			DRIVE				FIRST			
DATE	OPPONENT	ACQUIRED	START	PLAYS	YARDS	Q TIME	DOWNS	SCORING PLAY	GB	0PP
01/14	at Dallas	Kickoff	GB 25	12	75	Q1 7:52	6	A. Jones: 3-yard run	7	0
		Interception	DAL 19	3	19	Q1 1:28	2	Q2: A. Jones: 1-yard run	14	0
		Punt	GB 7	10	93	Q2 5:44	4	D. Wicks: 20-yard pass from J. Love	20	0
		Kickoff	GB 25	5	75	Q3 2:45	3	A. Jones: 9-yard run	34	10
		Kickoff	GB 25	3	75	Q3 1:36	3	L. Musgrave: 38-yard pass from J. Love	41	16
		Downs	DAL 40	8	40	Q4 4:37	3	R. Doubs: 3-yard pass from J. Love	48	16
01/20	at San Francisco	Kickoff	GB 31	14	58	Q1 7:38	4	A. Carlson: 29-yard FG	3	0
		Kickoff	GB 25	10	64	Q2 4:33	3	A. Carlson: 29-yard FG	6	7
		Punt	GB 25	9	75	Q3 4:01	4	B. Melton: 19-yard pass from J. Love	13	7
		Kickoff	SF 20	4	20	Q3 2:16	2	T. Kraft: 2-yard pass from J. Love	21	14
	AVG			7.8	59.4	4:15	3.4			
	TOTALS			78	594	42:30	34			

# **DRIVE CHARTS - OPENING DRIVES**

						20	23 R	EGULA	R SEAS	SON							
					PACI	(ERS							OPP0	NENT			
			FIRS	ST HALF			SECO	ND HAL	F		FIRS	T HALF			SEC0	ND HAL	F
DATE	OPPONENT	PLAYS	YDS	TIME	RESULT	PLAYS	YDS	TIME	RESULT	PLAYS	YDS	TIME	RESULT	PLAYS	YDS	TIME	RESULT
09/10	at Chicago	11	40	5:23	TD	8	75	4:41	TD	6	28	3:29	Downs	3	-2	2:14	Punt
09/17	at Atlanta	3	37	1:06	Punt	6	65	3:58	TD	3	16	1:24	INT	3	-5	0:31	Punt
09/24	New Orleans	4	8	2:57	Downs	3	-4	1:43	INT	3	-9	1:19	Punt	5	5	3:00	Punt
09/28	Detroit	4	0	1:35	FG	12	86	6:43	TD	3	-2	1:26	INT	3	1	2:01	Punt
10/09	at Las Vegas	8	23	4:39	Punt	8	37	4:22	TD	6	25	3:51	Punt	4	12	2:11	INT
10/22	at Denver	3	8	1:52	Punt	12	64	4:36	FG	11	62	6:33	FG	7	75	4:07	TD
10/29	Minnesota	3	4	2:22	Punt	3	2	1:32	INT	11	42	5:31	Miss FG	13	75	5:35	TD
11/05	L.A. Rams	9	28	5:36	Punt	1	11	0:15	FUM	6	22	3:33	Punt	6	22	4:02	Punt
11/12	at Pittsburgh	10	69	5:19	TD	11	31	5:52	FG	9	75	4:59	TD	3	0	1:58	Punt
11/19	L.A. Chargers	7	41	3:57	Downs	10	26	6:37	Punt	4	6	1:27	Downs	10	71	4:16	FG
11/23	at Detroit	5	75	2:44	TD	6	28	4:05	Punt	7	73	3:46	TD	7	72	3:14	TD
12/03	Kansas City	13	75	7:47	TD	7	67	4:16	TD	13	60	7:13	FG	9	75	5:21	TD
12/11	at N.Y. Giants	5	19	2:49	Punt	4	13	2:17	Punt	6	26	3:21	Punt	3	8	2:08	Punt
12/17	Tampa Bay	11	71	6:37	Downs	3	3	0:39	Punt	10	54	5:58	FG	8	66	3:26	TD
12/24	at Carolina	7	80	3:58	TD	3	-7	1:29	Punt	6	18	3:32	Punt	14	72	8:20	TD
12/31	at Minnesota	3	3	0:59	Punt	13	90	8:00	TD	3	9	1:25	Punt	10	48	6:11	Downs
01/07	Chicago	12	52	6:18	Miss FG	9	75	5:13	TD	10	37	6:06	FG	7	27	4:53	Punt

						2	023 F	POSTS	EASON	I							
					PACI	<b>KERS</b>							0PP0	NENT			
			FIRS	T HALF			F		FIRS	T HALF			SECO	ND HAL	F		
DATE	OPPONENT	PLAYS	YDS	TIME	RESULT	PLAYS	YDS	TIME	RESULT	PLAYS	YDS	TIME	RESULT	PLAYS	YDS	TIME	RESULT
01/14	at Dallas	12	75	7:52	TD	5	75	2:45	TD	6	27	3:13	Punt	12	60	5:37	FG
01/20	at San Francisco	14	58	7:38	FG	9	75	4:01	TD	5	17	3:13	Punt	3	6	1:32	Punt

## **DRIVE EFFICIENCY - GAME-BY-GAME**

		202	3 REGU	LAR SE		REEN B <i>e</i> Rough		ERS DR 8)	IVES EN	DED BY				
DATE	TEAMS	DRIVES	3/0UT	TD	FGA	FGM	PNT	DWN	TRN	SAF	CLK	POINTS	PTS/DRV	EFF
9/10	Green Bay	11	3	4	1	1	5	1	0	0	0	31	2.82	0.455
	at Chicago	12	4	2	2	2	4	1	2	0	1	20	1.67	0.333
9/17	Green Bay	10	5	3	1	1	4	1	0	0	1	24	2.40	0.400
	at Atlanta	10	2	2	4	4	1	1	1	0	1	25	2.50	0.600
9/24	Green Bay	12	5	2	1	1	4	2	1	0	2	18	1.50	0.250
	New Orleans	10	3	1	2	1	7	0	0	0	0	10	1.00	0.200
9/28	Green Bay	12	5	2	2	2	5	0	2	0	1	20	1.67	0.333
	Detroit	12	2	4	2	2	4	0	1	0	1	34	2.83	0.500
10/9	Green Bay	11	3	1	2	2	4	0	3	0	1	13	1.18	0.273
	at Las Vegas	11	3	2	3	1	4	0	1	0	1	17	1.55	0.273
10/22	Green Bay	9	1	2	2	1	3	0	1	0	1	17	1.89	0.333
	at Denver	9	3	1	4	4	3	1	0	0	0	19	2.11	0.556
10/29	Green Bay	10	6	1	1	1	4	3	1	0	0	10	1.00	0.200
	Minnesota	11	3	3	3	1	2	0	1	0	2	24	2.18	0.364
11/5	Green Bay	12	3	2	3	2	4	0	2	0	1	20	1.67	0.333
	L.A. Rams	11	5	0	2	1	5	2	2	0	0	3	0.27	0.091
11/12	Green Bay	11	4	2	2	2	4	0	2	0	1	19	1.73	0.364
	at Pittsburgh	10	2	2	3	3	5	0	0	0	0	23	2.30	0.500
11/19	Green Bay	11	3	3	2	1	4	1	0	0	1	23	2.09	0.364
	L.A. Chargers	11	5	2	2	2	3	2	1	0	1	20	1.82	0.364
11/23	Green Bay	11	2	3	2	1	4	1	0	0	1	23	2.09	0.364
	at Detroit	11	3	3	0	0	2	3	3	0	0	22	2.00	0.273
12/3	Green Bay	7	0	3	2	2	2	0	0	0	0	27	3.86	0.714
	Kansas City	8	2	2	2	2	1	1	1	0	1	19	2.38	0.500
12/11	Green Bay	11	2	2	4	3	3	0	2	0	0	22	2.00	0.455
	at N.Y. Giants	12	5	3	2	1	4	1	1	0	1	24	2.00	0.333
12/17	Green Bay	9	2	2	2	2	2	1	1	0	1	20	2.22	0.444
	Tampa Bay	9	2	4	2	2	1	0	1	0	1	34	3.78	0.667
12/24	Green Bay	10	3	4	2	2	3	0	0	0	1	33	3.30	0.600
	at Carolina	10	1	4	1	1	3	1	0	0	1	30	3.00	0.500
12/31	Green Bay	10	2	4	2	2	2	1	0	0	1	33	3.30	0.600
	at Minnesota	11	5	1	1	1	4	2	2	0	1	10	0.91	0.182
1/7	Green Bay	7	0	2	2	1	0	0	1	0	2	17	2.43	0.429
	Chicago	6	0	0	3	3	3	0	0	0	0	9	1.50	0.500
TOTALS	PACKERS	174	49	42	33	27	57	11	16	0	15	370	2.13	0.397
	OPPONENTS	174	50	36	38	31	56	15	17	0	12	343	1.97	0.385

		2	023 PO	STSEAS			PACKER I WEEK :	IS DRIVI 2)	S ENDE	D BY					
DATE	5.00 10 10 10 10 10 10 10 10 10 10 10 10 1														
1/14	Green Bay	10	3	6	0	0	3	0	0	0	1	41	4.10	0.600	
	at Dallas	11	1	4	1	1	2	2	2	0	0	32	2.91	0.455	
1/20	Green Bay	10	2	2	3	2	1	1	2	0	1	21	2.10	0.400	
	at San Francisco	10	3	3	2	1	4	0	0	0	1	24	2.40	0.400	
TOTALS	PACKERS	20	5	8	3	2	4	1	2	0	2	62	3.10	0.500	
	OPPONENTS	21	4	7	3	2	6	2	2	0	1	56	2.67	0.429	

## YARDS GAINED BY DOWN

																									_
									REGUL	AR S	EAS	ON Y	ARDS	GAINI	ED BY	DOW	N								
							PACK	ERS										0	PPO	IENT					
		18	ST DOV	VN	21	ID DO	NN	31	RD DOV	WN	4	TH D	OWN	18	ST DOV	VN	21	ID DO/	WN	3F	RD DOV	WN	4T	H DO	)WN
Date	Opponent	Att	Yds	Avg	Att	Yds	Avg	Att	Yds	Avg	Att	Yds	Avg	Att	Yds	Avg	Att	Yds	Avg	Att	Yds	Avg	Att	Yds	Avg
09/10	at CHI	23	102	4.4	19	65	3.4	16	131	8.2	2	40	20.0	31	134	4.3	24	137	5.7	13	40	3.1	2	6	3.0
09/17	at ATL	22	132	6.0	15	60	4.0	9	32	3.6	0	0	0.0	35	196	5.6	24	107	4.5	15	117	7.8	4	26	6.5
09/24	NO	29	173	6.0	21	93	4.4	18	73	4.1	3	1	0.3	25	108	4.3	20	134	6.7	14	16	1.1	1	2	2.0
09/28	DET	23	98	4.3	18	47	2.6	11	70	6.4	1	15	15.0	33	263	8.0	21	16	0.8	17	116	6.8	2	6	3.0
10/09	at LV	25	201	8.0	19	50	2.6	12	31	2.6	1	3	3.0	28	152	5.4	22	87	4.0	13	37	2.8	1	3	3.0
10/22	at DEN	25	124	5.0	20	132	6.6	14	69	4.9	2	6	3.0	25	177	7.1	17	80	4.7	12	82	6.8	1	0	0.0
10/29	MIN	25	136	5.4	19	69	3.6	14	49	3.5	4	16	4.0	28	142	5.1	22	46	2.1	18	156	8.7	1	2	2.0
11/05	LAR	30	173	5.8	23	120	5.2	14	96	6.9	1	2	2.0	21	50	2.4	18	41	2.3	14	96	6.9	3	0	0.0
11/12	at PIT	25	162	6.5	22	82	3.7	16	137	8.6	2	18	9.0	28	181	6.5	18	79	4.4	13	56	4.3	1	8	8.0
11/19	LAC	31	140	4.5	25	206	8.2	14	52	3.7	1	-1	-1.0	26	165	6.3	20	75	3.8	14	154	11.0	2	0	0.0
11/23	at DET	24	173	7.2	18	113	6.3	11	91	8.3	1	0	0.0	33	222	6.7	24	156	6.5	16	89	5.6	4	-1	-0.3
12/03	KC	28	138	4.9	24	191	8.0	10	20	2.0	1	33	33.0	30	159	5.3	19	118	6.2	11	60	5.5	1	0	0.0
12/11	at NYG	28	215	7.7	23	61	2.7	14	49	3.5	1	1	1.0	27	207	7.7	17	128	7.5	10	32	3.2	1	0	0.0
12/17	TB	24	130	5.4	20	114	5.7	12	98	8.2	2	-21	-10.5	27	148	5.5	21	170	8.1	11	131	11.9	1	3	3.0
12/24	at CAR	29	200	6.9	20	77	3.9	14	92	6.6	0	0	0.0	30	209	7.0	18	82	4.6	13	103	7.9	2	0	0.0
12/31	at MIN	34	194	5.7	24	182	7.6	14	100	7.1	1	0	0.0	23	112	4.9	17	44	2.6	10	55	5.5	2	0	0.0
01/07	CHI	29	250	8.6	21	113	5.4	10	69	6.9	0	0	0.0	19	114	6.0	15	47	3.1	11	30	2.7	1	1	1.0
	TOTALS	454	2,741	6.0	351	1,775	5.1	223	1,259	5.6	23	113	4.9	469	2,739	5.8	337	1,547	4.6	225	1,370	6.1	30	56	1.9

						P	ACKEF	RS 20	)23 P(			N YAR EASON	DS G <i>A</i> I	INED	BY D	OWN									
							PACI	KERS											OPPO	NEN	T				
	1ST DOWN 2ND DOWN 3RD DOWN 4TH DO												WN	18	ST DO	WN	21	ID DO	WN	3F	RD DO	WN	4T	H DO	WN
Date	Opponent	Att	Yds	Avg	Att	Yds	Avg	Att	Yds	Avg	Att	Yds	Avg	Att	Yds	Avg	Att	Yds	Avg	Att	Yds	Avg	Att	Yds	Avg
01/14	at DAL	26	248	9.5	17	96	5.6	10	68	6.8	1	3	3.0	43	327	7.6	28	126	4.5	16	57	3.6	2	0	0.0
01/20											0	0.0	26	127	4.9	22	110	5.0	16	119	7.4	0	0	0.0	
	Opponent         Att         Yds         Avg         Att         Yds         Avg         Att         Yds         Avg         Att         Yds           at DAL         26         248         9.5         17         96         5.6         10         68         6.8         1         3											1.5	69	454	6.6	50	236		32	176	5.5			0.0	

#### THIRD-DOWN EFFICIENCY

#### PACKERS 2023 REGULAR SEASON THIRD-DOWN EFFICIENCY

					P	ACKERS						
Date	Opponent	3rd & 1	3rd & 2	3rd & 3	3rd & 4	3rd & 5	3rd & 6	3rd & 7	3rd & 8	3rd & 9	3rd & 10+	Total
09/10	at Chicago	2/2	1/2	0/0	0/0	1/1	1/2	0/0	2/4	0/0	2/5	9/16
09/17	at Atlanta	1/2	1/1	0/0	0/0	0/0	0/1	0/0	0/1	0/0	1/4	3/9
09/24	New Orleans	1/1	0/1	1/1	2/2	0/1	1/1	0/2	0/1	0/1	3/7	8 / 18
09/28	Detroit	2/2	0/0	0/1	1/1	0/0	0/0	0/2	0/0	0/0	0/5	3/11
10/09	at Las Vegas	0/0	2/2	0/1	1/2	0/1	0/0	1/1	0/1	0/0	0/4	4 / 12
10/22	at Denver	2/2	1/2	0/0	1/3	0/0	1/1	1/4	0/0	0/1	0/1	6 / 14
10/29	Minnesota	0/2	1/1	1/1	0/0	0/1	2/3	1/1	0/1	0/0	0/4	5 / 14
11/05	L.A. Rams	1/3	0/1	1/2	0/0	0/1	1/1	1/2	0/0	0/0	3/4	7 / 14
11/12	at Pittsburgh	1/1	1/2	2/2	0/1	0/1	0/1	2/3	0/1	0/1	2/3	8 / 16
11/19	L.A. Chargers	2/3	1/1	0/0	1/1	0/0	0/2	0/1	1/2	0/0	2/4	7 / 14
11/23	at Detroit	2/2	1/1	1/1	0/1	0/2	0/1	0/1	1/1	0/0	0/1	5/11
12/03	Kansas City	1/1	1/1	1/1	1/1	1/1	0/1	0/0	0/1	0/0	0/3	5/10
12/11	at N.Y. Giants	1/1	0/1	0/1	1/2	2/3	1/2	0/0	0/0	0/0	0/4	5/14
12/17	Tampa Bay	1/2	1/1	0/0	0/1	1/1	1/1	0/1	1/1	0/1	1/3	6 / 12
12/24	at Carolina	2/2	1/2	0/0	1/1	1/2	0/0	1/2	1/1	0/1	1/3	8 / 14
12/31	at Minnesota	4/6	0/0	2/3	0/0	0/0	1/1	1/2	1/2	0/0	0/0	9/14
01/07	Chicago	2/2	1/2	1/1	0/1	1/1	1/2	1/1	0/0	0/0	0/0	7/10
	TOTALS	25 / 34	13 / 21	10 / 15	9 / 17	7 / 16	10 / 20	9 / 23	7 / 17	0/5	15 / 55	105 / 223
		73.5%	61.9%	66.7%	52.9%	43.8%	50.0%	39.1%	41.2%	0.0%	27.3%	47.1%
		3RD & 1	-3: 48 / 70	= 68.6%	3RD & 4	-6: 26 / 53	= 49.1%	3RD	& 7-10+: 3	1 / 100 = 3	31.0%	

UDDUNENT 3033 BECIII	AR SEASON THIRD-DOWN FEEL	CIENCA

					OF	PONENT						
Date	Opponent	3rd & 1	3rd & 2	3rd & 3	3rd & 4	3rd & 5	3rd & 6	3rd & 7	3rd & 8	3rd & 9	3rd & 10+	Total
09/10	at Chicago	0/1	1/1	0/1	0/0	1/2	0/0	1/2	0/0	0/1	0/5	3 / 13
09/17	at Atlanta	0/2	1/1	3 / 4	0/0	0/0	0/1	1/2	0/1	0/1	1/3	6 / 15
09/24	New Orleans	1/2	0/0	1/2	0/1	1/1	1/2	0/1	0/1	0/3	0/1	4 / 14
09/28	Detroit	2/2	2/2	1/1	0/0	1/2	0/1	0/1	0/0	0/2	1/6	7 / 17
10/09	at Las Vegas	0/1	0/0	1/3	1/1	1/2	0/3	0/0	0/1	0/0	2/2	5 / 13
10/22	at Denver	1/1	1/1	0/1	1/1	1/2	0/0	1/3	0/1	0/0	0/2	5 / 12
10/29	Minnesota	3/3	1/1	0/2	0/0	0/0	0/0	0/0	5/8	1/1	0/3	10 / 18
11/05	L.A. Rams	0/1	0/1	1/1	1/1	1/1	0/1	0/0	1/2	0/1	1/5	5 / 14
11/12	at Pittsburgh	2/3	0/2	1/2	0/0	0/0	1/1	0/0	0/0	0/1	0/4	4 / 13
11/19	L.A. Chargers	1/1	0/0	1/1	1/2	1/4	0/1	1/2	1/1	1/1	0/1	7 / 14
11/23	at Detroit	4/4	1/2	0/0	0/2	1/3	0/0	1/1	0/0	0/0	0/3	7 / 15
12/03	Kansas City	1/1	3/3	0/0	1/1	0/0	0/0	0/0	0/1	0/2	2/3	7/11
12/11	at N.Y. Giants	1/2	0/0	0/1	0/1	0/0	0/1	1/1	0/1	1/2	0/1	3 / 10
12/17	Tampa Bay	0/0	0/0	1/1	3/5	0/1	2/3	0/0	0/0	0/0	1/1	7/11
12/24	at Carolina	2/2	1/2	0/0	0/1	1/1	0/0	1/2	0/1	0/1	1/3	6 / 13
12/31	at Minnesota	0/1	0/0	0/1	0/2	1/2	0/0	0/0	0/0	0/0	2/4	3/10
01/07	Chicago	0/0	0/0	0/1	2/2	0/1	0/2	1/2	0/0	0/0	0/3	3 / 11
	TOTALS	18 / 27	11 / 16	10 / 22	10 / 20	10 / 22	4 / 16	8 / 17	7 / 18	3 / 16	11 / 50	92 / 224
		66.7%	68.8%	45.5%	50.0%	45.5%	25.0%	47.1%	38.9%	18.8%	22.0%	41.1%
		3RD & 1	-3: 39 / 65	= 60.0%	3RD & 4	-6: 24 / 58	= 41.4%	3RD	& 7-10+: 2	9 / 101 = 2	28.7%	

#### THIRD-DOWN EFFICIENCY

#### PACKERS 2023 POSTSEASON THIRD-DOWN EFFICIENCY

#### POSTSEASON

					PA	CKERS						
Date	Opponent	3rd & 1	3rd & 2	3rd & 3	3rd & 4	3rd & 5	3rd & 6	3rd & 7	3rd & 8	3rd & 9	3rd & 10+	Total
01/14	at Dallas	2/2	1/1	0/1	1/1	0/0	0/0	1/2	0/0	1/2	0/1	6 / 10
01/20	at San Francisco	3/4	1/2	1/1	0/0	0/0	1/1	1/1	0/1	0/1	0/2	7 / 13
	TOTALS	5/6	2/3	1/2	1/1	0/0	1/1	2/3	0/1	1/3	0/3	13 / 23
		83.3%	66.7%	50.0%	100.0%	0.0%	100.0%	66.7%	0.0%	33.3%	0.0%	56.5%
		3RD & 1	-3: 8 / 11 :	= 72.7%	3RD & 4	l-6: 2 / 2 =	100.0%	3RI	) & 7-10+:	3 / 10 = 3	0.0%	

#### OPPONENT 2023 POSTSEASON THIRD-DOWN EFFICIENCY

#### **POSTSEASON**

				OP.	PONENT									
Opponent	3rd & 1	3rd & 2	3rd & 3	3rd & 4	3rd & 5	3rd & 6	3rd & 7	3rd & 8	3rd & 9	3rd & 10+	Total			
at Dallas	4/4	1/1	2/3	0/0	0/3	1/1	1/1	0/1	0/0	1/2	10 / 16			
01/20 at San Francisco 4/4 1/2 0/0 0/1 2/3 1/2 0/0 0/0 1/1 1/3 10.0														
TOTALS	8 / 8	2/3	2/3	0/1	2/6	2/3	1/1	0/1	1/1	2/5	20 / 32			
	100.0%	66.7%	66.7%	0.0%	33.3%	66.7%	100.0%	0.0%	100.0%	40.0%	62.5%			
	3RD & 1	-3: 12 / 14	= 85.7%	3RD & 4	l-6: 4 / 10 :	= 40.0%	3R	D & 7-10+:	4 / 8 = 50	.0%				
	at Dallas at San Francisco	at Dallas 4/4 at San Francisco 4/4 TOTALS 8/8 100.0%	at Dallas 4/4 1/1 at San Francisco 4/4 1/2 TOTALS 8/8 2/3 100.0% 66.7%	at Dallas 4/4 1/1 2/3 at San Francisco 4/4 1/2 0/0 TOTALS 8/8 2/3 2/3	Opponent         3rd & 1         3rd & 2         3rd & 3         3rd & 4           at Dallas         4/4         1/1         2/3         0/0           at San Francisco         4/4         1/2         0/0         0/1           TOTALS         8/8         2/3         2/3         0/1           100.0%         66.7%         66.7%         0.0%	at Dallas 4/4 1/1 2/3 0/0 0/3 at San Francisco 4/4 1/2 0/0 0/1 2/3 TOTALS 8/8 2/3 2/3 0/1 2/6 100.0% 66.7% 66.7% 0.0% 33.3%	Opponent         3rd & 1         3rd & 2         3rd & 3         3rd & 4         3rd & 5         3rd & 6           at Dallas         4/4         1/1         2/3         0/0         0/3         1/1           at San Francisco         4/4         1/2         0/0         0/1         2/3         1/2           TOTALS         8/8         2/3         2/3         0/1         2/6         2/3           100.0%         66.7%         66.7%         0.0%         33.3%         66.7%	Opponent         3rd & 1         3rd & 2         3rd & 3         3rd & 4         3rd & 5         3rd & 6         3rd & 7           at Dallas         4/4         1/1         2/3         0/0         0/3         1/1         1/1           at San Francisco         4/4         1/2         0/0         0/1         2/3         1/2         0/0           TOTALS         8/8         2/3         2/3         0/1         2/6         2/3         1/1           100.0%         66.7%         66.7%         0.0%         33.3%         66.7%         100.0%	Opponent         3rd & 1         3rd & 2         3rd & 3         3rd & 4         3rd & 5         3rd & 6         3rd & 7         3rd & 8           at Dallas         4/4         1/1         2/3         0/0         0/3         1/1         1/1         0/1           at San Francisco         4/4         1/2         0/0         0/1         2/3         1/2         0/0         0/0           TOTALS         8/8         2/3         2/3         0/1         2/6         2/3         1/1         0/1           100.0%         66.7%         66.7%         0.0%         33.3%         66.7%         100.0%         0.0%	Opponent         3rd & 1         3rd & 2         3rd & 3         3rd & 4         3rd & 5         3rd & 6         3rd & 7         3rd & 8         3rd & 9           at Dallas         4/4         1/1         2/3         0/0         0/3         1/1         1/1         0/1         0/0           at San Francisco         4/4         1/2         0/0         0/1         2/3         1/2         0/0         0/0         1/1           TOTALS         8/8         2/3         2/3         0/1         2/6         2/3         1/1         0/1         1/1           100.0%         66.7%         66.7%         0.0%         33.3%         66.7%         100.0%         0.0%         100.0%	Opponent         3rd & 1         3rd & 2         3rd & 3         3rd & 4         3rd & 5         3rd & 6         3rd & 7         3rd & 8         3rd & 9         3rd & 10+           at Dallas         4/4         1/1         2/3         0/0         0/3         1/1         1/1         0/1         0/0         1/2           at San Francisco         4/4         1/2         0/0         0/1         2/3         1/2         0/0         0/0         1/1         1/3           TOTALS         8/8         2/3         2/3         0/1         2/6         2/3         1/1         0/1         1/1         2/5           100.0%         66.7%         66.7%         0.0%         33.3%         66.7%         100.0%         0.0%         100.0%         40.0%			

# **FOURTH-DOWN EFFICIENCY**

	2023 REGULAR SEASON FOURTH-DOWN EFFICIENCY												
				PACI	(ERS			OPPONENT					
Date	Opponent	4th & 1	4th & 2	4th & 3	4th & 4	4th & 5+	Total	4th & 1	4th & 2	4th & 3	4th & 4	4th & 5+	Total
09/10	at Chicago	0/0	0/0	1/1	0/0	0/1	1/2	0/1	0/0	0/0	0/0	1/1	1/2
09/17	at Atlanta	0/0	0/0	0/0	0/0	0/1	0/1	2/2	0/0	0/0	1/2	0/0	3/4
09/24	New Orleans	1/1	0/2	0/0	0/0	0/0	1/3	1/1	0/0	0/0	0/0	0/0	1/1
09/28	Detroit	0/0	0/0	0/0	0/0	1/1	1/1	1/1	0/0	1/1	0/0	0/0	2/2
10/09	at Las Vegas	0/0	1/1	0/0	0/0	0/0	1/1	1/1	0/0	0/0	0/0	0/0	1/1
10/22	at Denver	1/1	1/1	0/0	0/0	0/0	2/2	0/0	0/0	0/0	0/0	0/1	0/1
10/29	Minnesota	1/1	0/0	0/0	0/0	0/3	1/4	1/1	0/0	0/0	0/0	0/0	1/1
11/05	L.A. Rams	1/1	0/0	0/0	0/0	0/0	1/1	0/0	0/2	0/0	0/0	0/0	0/2
11/12	at Pittsburgh	0/0	1/1	0/0	0/0	1/1	2/2	1/1	0/0	0/0	0/0	0/0	1/1
11/19	L.A. Chargers	0/0	0/1	0/0	0/0	0/0	0/1	0/1	0/0	0/0	0/1	0/0	0/2
11/23	at Detroit	0/1	0/0	0/0	0/0	0/0	0/1	1/1	0/0	0/0	0/2	0/2	1/5
12/03	Kansas City	1/1	0/0	0/0	0/0	0/0	1/1	0/0	0/0	0/0	0/0	0/1	0/1
12/11	at N.Y. Giants	1/1	0/0	0/0	0/0	0/0	1/1	0/1	0/0	0/0	0/0	0/0	0/1
12/17	Tampa Bay	0/0	0/1	0/0	0/0	0/1	0/2	0/0	1/1	0/0	0/0	0/0	1/1
12/24	at Carolina	0/0	0/0	0/0	0/0	0/0	0/0	1/1	0/1	0/0	0/0	0/0	1/2
12/31	at Minnesota	0/1	0/0	0/0	0/0	0/0	0/1	0/0	0/0	0/0	0/2	0/0	0/2
01/07	Chicago	0/0	0/0	0/0	0/0	0/0	0/0	1/1	0/0	0/0	0/0	0/0	1/1
	TOTALS	6/8	3/7	1/1	0/0	2/8	12 / 24	10 / 13	1/4	1/1	1/7	1/5	14/30
		75.0%	42.9%	100.0%	0.0%	25.0%	50.0%	76.9%	25.0%	100.0%	14.3%	20.0%	46.7%

				0000 D0	0705400	N FOURT		FEFIOIENO	W				
	2023 POSTSEASON FOURTH-DOWN EFFICIENCY POSTSEASON												
				PACE	(ERS					OPPO	NENT		
Date	Opponent	4th & 1	4th & 2	4th & 3	4th & 4	4th & 5+	Total	4th & 1	4th & 2	4th & 3	4th & 4	4th & 5+	Total
01/14	at Dallas	0/0	1/1	0/0	0/0	0/0	1/1	0/0	0/0	0/0	0/0	0/2	0/2
01/20	at San Francisco	0/1	0/0	0/0	0/0	0/0	0/1	0/0	0/0	0/0	0/0	0/0	0/0
	TOTALS	0/1	1/1	0/0	0/0	0/0	1/2	0/0	0/0	0/0	0/0	0/2	0/2
		0.0%	100.0%	0.0%	0.0%	0.0%	50.0%	0.0%	0.0%	0.0%	0.0%	0.0%	0.0%

### **INSIDE THE 20**

		2023 REGULAR SEASON - INSIDE TH	IE 20
DATE	OPPONENT	OFFENSE	DEFENSE
09/10	at Chicago	TD - Pass TD - Run TD - Pass	FG - 29 yards TD - Run
09/17	at Atlanta	TD - Pass FG - 33 yards TD - Pass	FG - 24 yards TD - Pass FG - 33 yards TD - Run FG - 25 yards
09/24	New Orleans	Downs TD - Run TD - Pass	TD - Pass FG - 25 yards
09/28	Detroit	FG - 34 yards TD - Pass TD - Run Interception	TD - Run FG - 33 yards TD - Run FG - 37 yards TD - Run End of Game
10/09	at Las Vegas	FG - 37 yards TD - Run FG - 22 yards	TD - Pass FG - 26 yards TD - Run
10/22	at Denver	FG - 29 yards TD - Pass TD - Pass	FG - 32 yards FG - 29 yards FG - 35 yards TD - Pass
10/29	Minnesota	FG - 30 yards TD - Pass Downs Downs	TD - Run FG - 25 yards TD - Pass Blocked FG
11/05	L.A. Rams	TD - Run FG - 26 yards FG - 34 yards End of Game	NONE
11/12	at Pittsburgh	TD - Pass FG - 31 yards FG - 28 yards Interception Interception	TD - Run TD - Run FG - 35 yards
11/19	L.A. Chargers	FG - 28 yards TD - Pass	FG - 25 yards FG - 26 yards Fumble TD - Pass
11/23	at Detroit	TD - Pass TD - Pass Downs TD - Pass	TD - Pass TD - Run Downs TD - Pass
12/03	Kansas City	TD - Pass TD - Pass TD - Pass TD - Pass FG - 40 yards	FG - 34 yards FG - 34 yards TD - Run TD - Pass
12/11	at N.Y. Giants	TD - Run FG - 36 yards FG - 32 yards Missed FG TD - Pass	TD - Run TD - Run TD - Pass FG - 37 yards
12/17	Tampa Bay	Downs TD - Pass FG - 36 yards TD - Pass FG - 33 yards	FG - 39 yards TD - Pass TD - Pass End of Game
12/24	at Carolina	TD - Run TD - Run TD - Pass FG - 32 yards	TD - Run TD - Pass TD - Pass
12/31	at Minnesota	FG - 34 yards TD - Run TD - Pass FG - 37 yards	Downs TD - Pass Downs
01/07	Chicago	Missed FG TD - Pass TD - Pass FG - 25 yards	FG - 39 yards FG - 35 yards

	OFFENSE	DEFENSE
Inside the 20	64	57
Scores	53	50
Touchdowns	33	29
Field Goals	20	21
Total Points in 20	288	263
Fumbles	0	1
Interceptions	3	0
Missed Field Goals	2	1
Lost on Downs	5	3
End of Half/Game	1	2
TDs Outside	9	7
Red-Zone Percentage	51.6	50.9

### **INSIDE THE 20**

		2023 POSTSEASON - INSIDE THE	20
DATE	OPPONENT	OFFENSE	DEFENSE
01/14	at Dallas	TD - Run TD - Run TD - Run TD - Pass	TD - Pass FG - 34 yards TD - Run TD - Pass TD - Pass
01/20	at San Francisco	FG - 29 yards Downs FG - 29 yards TD - Pass TD - Pass	TD - Run

	OFFENSE	<b>DEFENSE</b>
Inside the 20	9	6
Scores	8	6
Touchdowns	6	5
Field Goals	2	1
Total Points in 20	49	39
Fumbles	0	0
Interceptions	0	0
Missed Field Goals	0	0
Lost on Downs	1	0
End of Half/Game	0	0
TDs Outside	2	2
Red-Zone Percentage	66.7	83.3

# GOAL-TO-GO SITUATIONS

		2023 REGULAR SEASON - GOAL-TO-GO SI	TUATIONS
DATE	OPPONENT	OFFENSE	DEFENSE
09/10	at Chicago	TD - Pass TD - Run TD - Pass	Field Goal - 29 yards TD - Run
09/17	at Atlanta	TD - Pass TD - Pass	Field Goal - 24 yards TD - Pass
09/24	New Orleans	TD - Run	Field Goal - 25 yards
09/28	Detroit	TD - Pass TD - Run	TD - Run Field Goal - 33 yards TD - Run TD - Run
10/09	at Las Vegas	TD - Run Field Goal - 22 yards	Field Goal - 26 yards TD - Run
10/22	at Denver	NONE	NONE
10/29	Minnesota	TD - Pass	TD - Run TD - Pass
11/05	L.A. Rams	TD - Run	NONE
11/12	at Pittsburgh	NONE	TD - Run
11/19	L.A. Chargers	NONE	Field Goal - 26 yards Fumble
11/23	at Detroit	TD - Pass	TD - Pass TD - Run
12/03	Kansas City	TD - Pass	Field Goal - 34 yards TD - Run TD - Pass
12/11	at N.Y. Giants	TD - Pass	TD - Run TD - Run
12/17	Tampa Bay	TD - Pass	TD - Pass
12/24	at Carolina	TD - Run TD - Run TD - Pass	TD - Run TD - Pass
12/31	at Minnesota	TD - Run	TD - Pass
01/07	Chicago	NONE	NONE

	<b>OFFENSE</b>	DEFENSE
Goal-To-Go Situations	20	27
Scores	20	26
Touchdowns	19	19
Field Goals	1	7
Total Points	135	151
Fumbles	0	1
Interceptions	0	0
Missed Field Goals	0	0
Missed Field Goals (G2G)	0	0
Lost on Downs	0	0
End of Half/Game	0	0
Goal-to-Go Percentage	95.0	70.4

		2023 POSTSEASON - GOAL-TO-GO SITUATIONS										
DATE	OPPONENT	OFFENSE	DEFENSE									
01/14	at Dallas	TD - Run	TD - Pass TD - Run TD - Pass									
01/20	at San Francisco	Field Goal - 29 yards TD - Pass	NONE									

	OFFENSE	DEFENSE
Goal-To-Go Situations	3	3
Scores	3	3
Touchdowns	2	3
Field Goals	1	0
Total Points	18	21
Fumbles	0	0
Interceptions	0	0
Missed Field Goals	0	0
Missed Field Goals (G2G)	0	0
Lost on Downs	0	0
End of Half/Game	0	0
Goal-to-Go Percentage	66.7	100.0

# **BIG PLAYS OF 20+ YARDS**

DATE			HIG PLAYS OF 20+ YARDS PACKERS PLAYER	RU	N PASS	DOWN	RESULT	QTR	OPP. PLAYER	RUN	PASS	DOWN	RESUI
09/10	at CHI	2	Jordan Love -> Jayden Reed		30	3-10-GB 44	FG	1	Justin Fields -> Darnell Mooney		23	1-10-CHI 34	FG
		3	Jordan Love -> Aaron Jones		51	2-3-GB 42	TD	3	Justin Fields -> Darnell Mooney		20t	2-9-GB 20	TD
		3	Jordan Love -> Aaron Jones		35t	4-3-CHI 35	TD						
		4	Jordan Love -> Luke Musgrave		37	1-10-CHI 41	TD						
9/17	at ATL	1	Jordan Love run	24		3-10-ATL 43	TD	2	Desmond Ridder -> Drake London		22	3-15-ATL 12	Dow
		3	Jordan Love -> Dontayvion Wicks		32t	1-10-ATL 32	TD	4	Desmond Ridder -> Mack Hollins		45	3-3-ATL 43	TD
								4	Desmond Ridder -> Bijan Robinson		29	1-10-ATL 47	FG
								4	Desmond Ridder -> Drake London		24	1-10-ATL 27	FG
19/24	NO	3	Jordan Love -> Romeo Doubs		30	1-10-GB 49	Downs	2	Derek Carr -> Chris Olave		27	1-10-GB 34	FG
		4	Jordan Love -> Jayden Reed		22	2-6-GB 38	FG	4	Jameis Winston -> Chris Olave		28	2-5-NO 30	Miss
		4	Jordan Love run	24		1-10-GB 31	TD						
		4	Jordan Love -> Jayden Reed		30	2-10-NO 45	TD						
9/28	DET	3	Jordan Love -> Christian Watson		24	1-10-GB 28	TD	1	Jared Goff -> Sam LaPorta		35	3-5-DET 41	TD
		3	Jordan Love -> Jayden Reed		44	1-10-GB 47	TD	1	Jared Goff -> Amon-Ra St. Brown		24t	1-10-GB 24	TD
		4	Jordan Love -> Samori Toure		35	1-10-GB 46	INT	1	Jared Goff -> Josh Reynolds		23	3-3-GB 48	TD
								1	Jared Goff -> Josh Reynolds		26	1-10-DET 25	FG
								1	Kalif Raymond run	40		1-10-GB 49	FG
								4	Jared Goff -> Josh Reynolds		20	1-10-GB 39	TD
0/09	at LV	1	Jordan Love run	26		1-10-GB 35	FG	1	Jimmy Garoppolo -> Michael Mayer		20	1-10-LV 13	Pur
		3	Jordan Love -> Christian Watson		77	1-10-GB 17	FG	3	Josh Jacobs run	24		1-10-LV 25	TD
								3	Jimmy Garoppolo -> Davante Adams		21	2-10-GB 37	TD
10/22	at DEN	3	Jordan Love -> Christian Watson		23	1-10-GB 25	TD	1	Russell Wilson -> Courtland Sutton		33	3-7-DEN 28	FG
		4	Jordan Love -> AJ Dillon		29	2-8-GB 27	INT	2	Jaleel McLaughlin run	23		2-31-DEN 15	Pun
								2	Russell Wilson run	21		1-10-GB 38	FG
								3	Javonte Williams run	21		1-10-DEN 43	TD
10/29	MIN	3	Jordan Love -> Jayden Reed		31	1-10-GB 37	TD	1	Kirk Cousins -> T.J. Hockenson		23	3-1-GB 27	TD
		4	Jordan Love -> Jayden Reed		34	2-10-GB 20	Downs	2	Kirk Cousins -> K.J. Osborn		21	3-8-MIN 27	FG
								2	Kirk Cousins -> Jordan Addison		20	1-10-MIN 48	FG
								3	Kirk Cousins -> K.J. Osborn		32	3-9-MIN 26	TD
								3	Kirk Cousins -> Jordan Addison		20t	1-10-GB 20	TD
								4	Kirk Cousins -> T.J. Hockenson		20	1-10-MIN 45	
1/05	LAR	2	Jayden Reed run	21		1-10-GB 38	Punt	2	Brett Rypien -> Cooper Kupp		34	3-11-LAR 21	FG
		3	Jordan Love -> Luke Musgrave		25	1-10-LAR 37	FG						
		4	Jordan Love -> Christian Watson		37	3-12-GB 40	TD						
		4	Jordan Love -> Luke Musgrave		20t	2-7-LAR 20	TD						
		4	Emanuel Wilson run	31		2-3-LAR 44	Game						
11/12	at PIT	1	Jordan Love -> Dontayvion Wicks		23	2-7-PIT 45	TD	3	Kenny Pickett -> George Pickens		28	1-10-PIT 34	FG
		2	AJ Dillon run	40		1-10-GB 31	TD	4	Najee Harris run	24		2-7-PIT 28	Pur
		2	Jordan Love -> Jayden Reed		35t	3-16-PIT 35	TD	4	Jaylen Warren run	20		1-10-GB 45	FG
		3	Jordan Love -> Romeo Doubs		20	2-6-GB 26	FG						
		3	Jordan Love -> Luke Musgrave		36	3-7-GB 49	FG						
		4	Jordan Love -> Luke Musgrave		28	1-10-GB 25	INT						
		4	Jordan Love -> Dontayvion Wicks		32	3-10-PIT 47	INT						
		4	Jordan Love -> Jayden Reed		46	1-10-GB 19	INT						
11/19	LAC	1	Jordan Love -> AJ Dillon		20	3-8-GB 48	TD	1	Austin Ekeler run	37		3-1-GB 49	FG
		2	Jayden Reed run	32t		1-10-LAC 32	TD	2	Justin Herbert -> Stone Smartt		51t	3-3-LAC 49	TD
		2	Jordan Love -> Dontayvion Wicks		29	2-15-GB 12		3	Justin Herbert run	28		3-7-GB 35	FG
		3	Jordan Love -> Dontayvion Wicks		27	1-10-GB 30	TD	4	Justin Herbert -> Keenan Allen		38	1-10-LAC 25	FUN
		3	Jordan Love -> Tucker Kraft		27	2-6-LAC 39	TD	4	Justin Herbert -> Donald Parham Jr.		21	1-10-GB 37	FUN
		4	Jordan Love -> Dontayvion Wicks  Jordan Love -> Romeo Doubs		35 24t	2-10-GB 39 2-8-LAC 24	TD TD						
4 100	. DET	_						-	1. 10 % 0. 1. 0. 1		04	4 40 00 00	
1/23	at DET	1	Jordan Love -> Christian Watson		53	1-10-GB 25	TD	1	Jared Goff -> Sam LaPorta		31	1-10-GB 38	TD
		2	Jordan Love -> AJ Dillon	07	22	1-10-GB 14	FG	2	Jared Goff -> Kalif Raymond		20	3-2-DET 39	Dow
		4	Jordan Love run	37		3-1-GB 21	Punt	3	Jahmyr Gibbs run	23	20	1-10-DET 28	TD
								3	Jared Goff -> Amon-Ra St. Brown		28 38	1-10-GB 49 2-6-DET 23	TD Dow
								4	Jared Goff -> Jameson Williams Jared Goff -> Kalif Raymond		24	2-6-DET 23 2-10-GB 39	Dowi
								4	Jared Goff -> Kaiif Haymond Jared Goff -> Amon-Ra St. Brown		23	2-10-GB 39 2-20-DET 42	TD
								4	Jared Goff -> Kalif Raymond		23	1-10-GB 35	TD
	VC.	-	Jordan Love & Donto Wint		97	0 0 00 40	TD	_		00	20		
10/00	KC	2	Jordan Love -> Dontayvion Wicks	24	27	2-8-GB 46	TD Bust	1 2	Isiah Pacheco run	26	22	1-10-GB 31	FG FG
12/03		3	Patrick Taylor run	24	30	2-5-GB 44 4-1-KC 44	Punt	3	Patrick Mahomes -> Travis Kelce		23	2-8-KC 38	
12/03		3	Jordan Love -> Romeo Doubs		33		TD FG	3	Patrick Mahomes -> Travis Kelce Patrick Mahomes -> Travis Kelce		21	1-10-KC 25	TD
12/03			Jordan Love -> Romeo Doubs		27	2-16-GB 17	FG	-			27	3-18-KC 38	TD
		4						2	Wan'Dale Robinson run	32		1-10-GB 37	TD
12/03	at NYG	1	Jordan Love -> AJ Dillon		35	1-10-GB 48	TD					2-6-GB 27	TD
	at NYG	1	Jayden Reed run	20		1-10-GB 25	Punt	3	Tommy DeVito run	26	or.	4 40 00 00	
	at NYG	1		20	35 43			3	Tommy DeVito -> Wan Dale Robinson		25	1-10-GB 36	TD
	at NYG	1	Jayden Reed run	20		1-10-GB 25	Punt	3 3 4	Tommy DeVito -> Wan'Dale Robinson Saquon Barkley run	26 34		1-10-NYG 48	FUI
12/11		1 3 4	Jayden Reed run Jordan Love -> Tucker Kraft			1-10-GB 25 1-10-GB 16	Punt FG	3 3 4 4	Tommy DeVito -> Wan'Dale Robinson Saquon Barkley run Tommy DeVito -> Wan'Dale Robinson		32	1-10-NYG 48 2-1-NYG 46	FUN FG
	at NYG	1 3 4	Jayden Reed run Jordan Love -> Tucker Kraft  Aaron Jones run	20	43	1-10-GB 25 1-10-GB 16 2-3-GB 32	Punt FG Downs	3 4 4	Tommy DeVito -> Wan'Dale Robinson Saquon Barkley run Tommy DeVito -> Wan'Dale Robinson Baker Mayfield -> Rachaad White		32	1-10-NYG 48 2-1-NYG 46 2-7-TB 39	FU! FG
12/11		1 3 4	Jayden Reed run Jordan Love -> Tucker Kraft  Aaron Jones run Jordan Love -> Jayden Reed		43	1-10-GB 25 1-10-GB 16 2-3-GB 32 3-6-TB 44	Punt FG Downs Downs	3 4 4 1 2	Tommy DeVito -> Wan'Dale Robinson Saquon Barkley run Tommy DeVito -> Wan'Dale Robinson Baker Mayfield -> Rachaad White Baker Mayfield -> Chris Godwin		32 24 25	1-10-NYG 48 2-1-NYG 46 2-7-TB 39 1-10-GB 48	FU! FG FG TD
12/11		1 3 4	Jayden Reed run Jordan Love -> Tucker Kraft  Aaron Jones run Jordan Love -> Jayden Reed Jordan Love -> Tucker Kraft		43 20 36	1-10-GB 25 1-10-GB 16 2-3-GB 32 3-6-TB 44 1-10-GB 41	Punt FG Downs Downs FG	3 4 4 1 2 2	Tommy DeVito -> Wan'Dale Robinson Saquon Barkley run Tommy DeVito -> Wan'Dale Robinson Baker Mayfield -> Chris Godwin Baker Mayfield -> Chris Godwin		32 24 25 25	1-10-NYG 48 2-1-NYG 46 2-7-TB 39 1-10-GB 48 1-10-TB 42	FUI FG FG TD FG
12/11		1 3 4 1 1 2 3	Jayden Reed run Jordan Love -> Tucker Kraft  Aaron Jones run Jordan Love -> Jayden Reed Jordan Love -> Tucker Kraft Jordan Love -> Dontayvion Wicks		20 36 22	1-10-GB 25 1-10-GB 16 2-3-GB 32 3-6-TB 44 1-10-GB 41 3-5-GB 30	Punt FG Downs Downs FG TD	3 4 4 1 2 2	Tommy DeVito -> Wan'Dale Robinson Saquon Barkley run Tommy DeVito -> Wan'Dale Robinson Baker Mayfield -> Rachaad White Baker Mayfield -> Chris Godwin Baker Mayfield -> Chris Godwin Baker Mayfield -> Chris Godwin		32 24 25 25 25 24	1-10-NYG 48 2-1-NYG 46 2-7-TB 39 1-10-GB 48 1-10-TB 42 2-29-TB 48	FUI FG FG TD FG
12/11		1 3 4 1 1 2 3 3	Jayden Reed run Jordan Love -> Tucker Kraft  Aaron Jones run Jordan Love -> Jayden Reed Jordan Love -> Tucker Kraft Jordan Love -> Dontayvion Wicks Jordan Love -> Dontayvion Wicks		20 36 22 21	1-10-GB 25 1-10-GB 16 2-3-GB 32 3-6-TB 44 1-10-GB 41 3-5-GB 30 3-8-TB 46	Punt FG Downs Downs FG TD TD	3 4 4 1 2 2 2 3	Tommy DeVito -> Wan' Dale Robinson Saquon Barkley run Tommy DeVito -> Wan' Dale Robinson Baker Mayfield -> Rachaad White Baker Mayfield -> Chris Godwin Baker Mayfield -> Chris Godwin Baker Mayfield -> Chris Godwin Baker Mayfield -> Chris Godwin Baker Mayfield -> Rachaad White		32 24 25 25 24 <b>26t</b>	1-10-NYG 48 2-1-NYG 46 2-7-TB 39 1-10-GB 48 1-10-TB 42 2-29-TB 48 2-5-GB 26	FUI FG TC FG FG
12/11		1 3 4 1 1 2 3	Jayden Reed run Jordan Love -> Tucker Kraft  Aaron Jones run Jordan Love -> Jayden Reed Jordan Love -> Tucker Kraft Jordan Love -> Dontayvion Wicks		20 36 22	1-10-GB 25 1-10-GB 16 2-3-GB 32 3-6-TB 44 1-10-GB 41 3-5-GB 30	Punt FG Downs Downs FG TD	3 3 4 4 1 2 2 2 3 3	Tommy DeVito -> Wan' Dale Robinson Saquon Barkley run Tommy DeVito -> Wan Dale Robinson Baker Mayfield -> Rachaad White Baker Mayfield -> Chris Godwin Baker Mayfield -> Chris Godwin Baker Mayfield -> Chris Godwin Baker Mayfield -> Baker Mayfield -> Baker Mayfield -> Baker Mayfield -> Sade Otton		32 24 25 25 24 <b>26t</b> 22	1-10-NYG 48 2-1-NYG 46 2-7-TB 39 1-10-GB 48 1-10-TB 42 2-29-TB 48 2-5-GB 26 1-10-TB 25	FUI FG TC FG FG TC
12/11		1 3 4 1 1 2 3 3	Jayden Reed run Jordan Love -> Tucker Kraft  Aaron Jones run Jordan Love -> Jayden Reed Jordan Love -> Tucker Kraft Jordan Love -> Dontayvion Wicks Jordan Love -> Dontayvion Wicks		20 36 22 21	1-10-GB 25 1-10-GB 16 2-3-GB 32 3-6-TB 44 1-10-GB 41 3-5-GB 30 3-8-TB 46	Punt FG Downs Downs FG TD TD	3 4 4 1 2 2 2 3 3 3	Tommy DeVito -> Wan' Dale Robinson Saquon Barkley run Tommy DeVito -> Wan Dale Robinson Barkley run Tommy DeVito -> Wan Dale Robinson Baker Mayfield -> Rachaad White Baker Mayfield -> Chris Godwin Baker Mayfield -> Chris Godwin Baker Mayfield -> Chris Godwin Baker Mayfield -> Rachaad White Baker Mayfield -> Rachaad White Baker Mayfield -> Chris Godwin Baker Mayfield -> Chris Godwin		32 24 25 25 24 <b>26t</b> 22 21	1-10-NYG 48 2-1-NYG 46 2-7-TB 39 1-10-GB 48 1-10-TB 42 2-29-TB 48 2-5-GB 26 1-10-TB 25 2-18-TB 39	FUI FG TC FG TC TC
12/11		1 3 4 1 1 2 3 3	Jayden Reed run Jordan Love -> Tucker Kraft  Aaron Jones run Jordan Love -> Jayden Reed Jordan Love -> Tucker Kraft Jordan Love -> Dontayvion Wicks Jordan Love -> Dontayvion Wicks		20 36 22 21	1-10-GB 25 1-10-GB 16 2-3-GB 32 3-6-TB 44 1-10-GB 41 3-5-GB 30 3-8-TB 46	Punt FG Downs Downs FG TD TD	3 4 4 1 2 2 2 3 3 3 3	Tommy DeVito -> Wan Dale Robinson Saquon Barldey run Tommy DeVito -> Wan Dale Robinson Barker Mayfield -> Rachaad White Baker Mayfield -> Chris Godwin Baker Mayfield -> Cade Otton Baker Mayfield -> Chris Godwin Baker Mayfield -> Cade Otton Baker Mayfield -> Cade Otton		32 24 25 25 24 <b>26t</b> 22 21 22	1-10-NYG 48 2-1-NYG 46 2-7-TB 39 1-10-GB 48 1-10-TB 42 2-29-TB 48 2-5-GB 26 1-10-TB 25 2-18-TB 39 2-7-GB 24	FUI FG TC FG TC TC
2/11		1 3 4 1 1 2 3 3	Jayden Reed run Jordan Love -> Tucker Kraft  Aaron Jones run Jordan Love -> Jayden Reed Jordan Love -> Tucker Kraft Jordan Love -> Dontayvion Wicks Jordan Love -> Dontayvion Wicks		20 36 22 21	1-10-GB 25 1-10-GB 16 2-3-GB 32 3-6-TB 44 1-10-GB 41 3-5-GB 30 3-8-TB 46	Punt FG Downs Downs FG TD TD	3 3 4 4 1 2 2 2 3 3 3 4 4	Tommy DeVito -> Wan' Dale Robinson Saquon Barkley run  Tommy DeVito -> Wan Dale Robinson  Baker Mayfield -> Pachaad White  Baker Mayfield -> Chris Godwin  Baker Mayfield -> Cade Otton  Baker Mayfield -> Chris Godwin  Baker Mayfield -> David Moore	34	32 24 25 25 24 <b>26t</b> 22 21	1-10-NYG 48 2-1-NYG 46 2-7-TB 39 1-10-GB 48 1-10-TB 42 2-29-TB 48 2-5-GB 26 1-10-TB 25 2-18-TB 39 2-7-GB 24 3-4-TB 48	FUI FG TG FG TG TG TG
2/11	ТВ	1 3 4 1 1 2 3 3 4	Jayden Reed run Jordan Love -> Tucker Kraft  Aaron Jones run Jordan Love -> Jayden Reed Jordan Love -> Jayden Reed Jordan Love -> Tucker Kraft  Jordan Love -> Dontayion Wicks		20 36 22 21 20	1-10-GB 25 1-10-GB 16 2-3-GB 32 3-6-TB 44 1-10-GB 41 3-5-GB 30 3-8-TB 46 2-6-GB 29	Punt FG Downs Downs FG TD TD FG	3 3 4 4 1 2 2 2 3 3 3 3 4 4 4	Tommy DeVitio - Wan Dale Robinson Saquon Barkley run  Tommy DeVitio - Wan Dale Robinson  Baker Mayfield - Rachaad White  Baker Mayfield - Chris Godwin  Baker Mayfield - Chris Godwin  Baker Mayfield - Chris Godwin  Baker Mayfield - Rachaad White  Baker Mayfield - Rachaad White  Baker Mayfield - Rachaad White  Baker Mayfield - Chris Godwin		32 24 25 25 24 <b>26t</b> 22 21 22 <b>52t</b>	1-10-NYG 48 2-1-NYG 46 2-7-TB 39 1-10-GB 48 1-10-TB 42 2-29-TB 48 2-5-GB 26 1-10-TB 25 2-18-TB 39 2-7-GB 24 3-4-TB 48 2-5-GB 33	FUI FG TG FG TG TG TG TG Gan
2/11		1 3 4 1 1 2 3 3 4	Jaydan Reed run Jordan Love -> Tucker Kraft  Aaron Jones run Jordan Love -> Jayden Reed Jordan Love -> Tucker Kraft Jordan Love -> Dontayvion Wicks	20	20 36 22 21	1-10-GB 25 1-10-GB 16 2-3-GB 32 3-6-TB 44 1-10-GB 41 3-5-GB 30 3-8-TB 46 2-6-GB 29	Punt FG  Downs  Downs  FG  TD  FG  TD	3 3 4 4 1 2 2 2 3 3 3 3 4 4 4	Tommy DeVito -> Wan Dale Robinson Saquon Barldey run Tommy DeVito -> Wan Dale Robinson Baker Mayfield -> Rachaad White Baker Mayfield -> Chris Godwin Baker Mayfield -> Cade Otton Baker Mayfield -> Cade Otton Baker Mayfield -> David Moore Rachaad White run Bryce Young -> Tommy Tremble	34	32 24 25 25 24 <b>26t</b> 22 21 22	1-10-NYG 48 2-1-NYG 46 2-7-TB 39 1-10-GB 48 1-10-TB 42 2-29-TB 48 2-5-GB 26 1-10-TB 25 2-18-TB 39 2-7-GB 24 3-4-TB 48 2-5-GB 33 2-5-CAR 36	FUN FG FG FG TD TD TD TD Gan
2/11	ТВ	1 3 4 1 1 2 3 3 4	Jayden Reed run Jordan Love > Tucker Kraft  Aaron Jones run Jordan Love > Jayden Reed Jordan Love > Jayden Reed Jordan Love > Dentayion Wicks Jordan Love > Dontayion Wicks Jordan Love > Dontayion Wicks Jordan Love > Tucker Kraft Aaron Jones run		20 36 22 21 20	1-10-GB 25 1-10-GB 16 2-3-GB 32 3-6-TB 44 1-10-GB 41 3-8-TB 46 2-6-GB 29 1-10-CAR 46 1-10-GB 21	Punt FG  Downs  Downs  FG  TD  TD  TD  TD	3 3 4 4 1 2 2 2 3 3 3 3 4 4 4	Tommy DeVitio - Wan Dale Robinson Saquon Barkley run Tommy DeVitio - Wan Dale Robinson Baker Mayfield - Rachaad White Baker Mayfield - Schris Godwin Baker Mayfield - Chris Godwin Baker Mayfield - Chris Godwin Baker Mayfield - Sachaad White Baker Mayfield - Sachaad White Baker Mayfield - Sachaad White Baker Mayfield - Cade Otton Baker Mayfield - Chris Godwin Baker Mayfield - Chris Godwin Baker Mayfield - Chris Godwin Baker Mayfield - Schris Godwin Baker Mayfield - Schris Godwin Baker Mayfield - Shade Mayfield -	34	32 24 25 25 24 <b>26t</b> 22 21 22 <b>52t</b>	1-10-NYG 48 2-1-NYG 46 2-7-TB 39 1-10-GB 48 1-10-TB 42 2-29-TB 48 2-5-GB 26 1-10-TB 25 2-18-TB 39 2-7-GB 24 3-4-TB 48 2-5-GB 33 2-5-CAR 36 1-10-GB 20	FUI FG FG TD TD TD TD Gan
12/11	ТВ	1 3 4 1 1 2 3 3 4	Jayden Reed run Jordan Love >> Tucker Kraft  Aaron Jones run Jordan Love >> Jayden Reed Jordan Love >> Jayden Reed Jordan Love >> Dontayion Wicks	20	20 36 22 21 20	1-10-GB 25 1-10-GB 16 2-3-GB 32 3-6-TB 44 1-10-GB 41 3-5-GB 30 3-8-TB 46 2-6-GB 29 1-10-CAR 46 1-10-GB 21 3-8-CAR 21	Punt FG  Downs  Downs  FG  TD  TD  TD  TD  TD	3 3 4 4 1 2 2 2 3 3 3 3 4 4 4	Tommy DeVito -> Wan Dale Robinson Saquon Barkley run Tommy DeVito -> Wan Dale Robinson Barker Mayfield -> Rachaad White Baker Mayfield -> Chris Godwin Baker Mayfield -> Cade Otton Baker Mayfield -> Cade Otton Baker Mayfield -> Chris Godwin Baker Mayfield -> David Moore Rachaad White un Baker Mayfield -> David Moore Rachaad White un Bryce Young -> Tommy Tremble Itmir Smith-Marsetle run	34	32 24 25 25 24 <b>26t</b> 22 21 22 <b>52t</b> 30	1-10-NYG 48 2-1-NYG 46 2-7-TB 39 1-10-GB 48 1-10-TB 42 2-29-TB 48 2-5-GB 26 1-10-TB 25 2-18-TB 39 2-7-GB 24 3-4-TB 48 2-5-GB 33 2-5-CAR 36 1-10-GB 20 3-2-CAR 38	FUN FG FG TD FG TD TD TD TD TD TD TD TD
12/11	ТВ	1 3 4 1 1 2 3 3 4	Jayden Reed run Jordan Love > Tucker Kraft  Aaron Jones run Jordan Love > Jayden Reed Jordan Love > Jayden Reed Jordan Love > Dentayion Wicks Jordan Love > Dontayion Wicks Jordan Love > Dontayion Wicks Jordan Love > Tucker Kraft Aaron Jones run	20	20 36 22 21 20	1-10-GB 25 1-10-GB 16 2-3-GB 32 3-6-TB 44 1-10-GB 41 3-8-TB 46 2-6-GB 29 1-10-CAR 46 1-10-GB 21	Punt FG  Downs  Downs  FG  TD  TD  TD  TD	3 3 4 4 1 2 2 2 3 3 3 3 4 4 4	Tommy DeVitio - Wan Dale Robinson Saquon Barkley run Tommy DeVitio - Wan Dale Robinson Baker Mayfield - Rachaad White Baker Mayfield - Schris Godwin Baker Mayfield - Chris Godwin Baker Mayfield - Chris Godwin Baker Mayfield - Sachaad White Baker Mayfield - Sachaad White Baker Mayfield - Sachaad White Baker Mayfield - Cade Otton Baker Mayfield - Chris Godwin Baker Mayfield - Chris Godwin Baker Mayfield - Chris Godwin Baker Mayfield - Schris Godwin Baker Mayfield - Schris Godwin Baker Mayfield - Shade Mayfield -	34	32 24 25 25 24 <b>26t</b> 22 21 22 <b>52t</b>	1-10-NYG 48 2-1-NYG 46 2-7-TB 39 1-10-GB 48 1-10-TB 42 2-29-TB 48 2-5-GB 26 1-10-TB 25 2-18-TB 39 2-7-GB 24 3-4-TB 48 2-5-GB 33 2-5-CAR 36 1-10-GB 20	FUI FG FG TD TD TD TD Gan

# **BIG PLAYS OF 20+ YARDS**

12/31	at MIN	1	Jordan Love -> Jayden Reed		33t	2-10-MIN 33	TD	2	Jaren Hall -> Jordan Addison	20	1-10-MIN 41	FG
		1	Jordan Love -> Bo Melton		28	2-8-GB 39	Downs	3	Nick Mullens -> Justin Jefferson	21	3-14-GB 36	Downs
		2	Jordan Love -> Jayden Reed		25t	2-10-MIN 25	TD					
		3	Aaron Jones run	25		1-10-GB 10	TD					
		4	Sean Clifford -> Bo Melton		37	3-6-GB 33	Game					
01/07	CHI	2	Jordan Love -> Jayden Reed		32	2-6-GB 12	TD	2	Justin Fields -> DJ Moore	33	3-4-50	FG
		2	Jordan Love -> Bo Melton		24	1-10-GB 25	Half	4	Justin Fields -> Cole Kmet	27	1-10-GB 44	FG
		4	Jordan Love -> Jayden Reed		59	1-10-GB 28	FG					

TOTALS 69 - 2,117 (30.7), 9 TDS (13 RUNS, 1 TD, 56 PASSES, 8 TDS)

72 - 1,900 (26.4), 7 TDS (16 RUNS, 1 TD, 56 PASSES, 6 TDS)

2023 PO	STSEASON - E	BIG PI	LAYS OF 20+ YARDS										
DATE	OPPONENT	QTR	PACKERS PLAYER	RUN	PASS	DOWN	RESULT	QTF	OPP. PLAYER	RUI	PASS	DOWN	RESULT
01/14	at DAL	1	Jordan Love -> Romeo Doubs		22	2-13-GB 27	TD	2	Dak Prescott -> Jake Ferguson		22	2-10-DAL 37	Punt
		1	Jordan Love -> Romeo Doubs		26	3-9-GB 25	Punt	3	Dak Prescott -> Michael Gallup		42	1-10-DAL 23	TD
		2	Jordan Love -> Romeo Doubs		39	1-10-GB 26	TD	4	Dak Prescott -> CeeDee Lamb		47	1-10-DAL 20	TD
		2	Jordan Love -> Dontayvion Wicks		20t	3-7-DAL 20	TD						
		3	Jordan Love -> Romeo Doubs		46	1-10-GB 37	TD						
		3	Aaron Jones run	27		1-10-GB 35	TD						
		3	Jordan Love -> Luke Musgrave		38t	1-10-DAL 38	TD						
01/20	at SF	1	Jordan Love -> Romeo Doubs		38	3-6-GB 29	Downs	2	Brock Purdy -> George Kittle		32t	3-5-GB 32	TD
		2	Jordan Love -> Jayden Reed		27	1-10-GB 25	FG	3	Brock Purdy -> George Kittle		32	3-6-SF 29	TD
		2	Jordan Love -> Romeo Doubs		22	3-7-SF 31	FG	3	Christian McCaffrey run	39t		1-10-GB 39	TD
		4	Aaron Jones run	53		1-10-GB 10	Miss FG	4	Brock Purdy -> Jauan Jennings		21	3-10-SF 39	Punt

TOTALS

<sup>11 - 358 (32.5), 2</sup> TDS (2 RUNS, 0 TDS, 9 PASSES, 2 TDS)

<sup>7 - 235 (33.6), 2</sup> TDS (1 RUN, 1 TD, 6 PASSES, 1 TD)

# BIG PLAYS: RUSH 10+, RECEPTIONS 20+, RETURNS 30+

			RUSHES				G PLAYS: RUSH 10- RECEPTIONS				RETURNS		
DATE	OPPONENT	GAIN	PLAYER	QTR	RESULT	GAIN	PLAYER	QTR	RESULT	GAIN	PLAYER	QTR	RESUL
09/10	at Chicago		Patrick Taylor	4	Downs	30	Jayden Reed	2	FG	35	Jayden Reed (PR)	3	Punt
			,			51	Aaron Jones	3	TD	37t	Quay Walker (INT)	4	INT
						35t	Aaron Jones	3	TD				
						37	Luke Musgrave	4	TD				
09/17	at Atlanta	24	Jordan Love	1	TD	32t	Dontayvion Wicks	3	TD	30	Keisean Nixon (KR)	3	TD
09/24	New Orleans	14	AJ Dillon	1	Punt	30	Romeo Doubs	3	Downs				
		11	Keisean Nixon	2	Punt	22	Jayden Reed	4	FG				
00/00	Detroit	24	Jordan Love	4	TD	30 24	Jayden Reed	3	TD TD	34	Kalanaa Mirraa (DD)	4	Punt
09/28	Detroit					44	Christian Watson Jayden Reed	3	TD	34	Keisean Nixon (PR)	"	Full
						35	Samori Toure	4	INT				
10/09	at Las Vegas	26	Jordan Love	1	FG	77	Christian Watson	3	FG			_	
10,00	ut Luo Voguo	11	Jordan Love	2	Half		Omionan Watoon						
		11	AJ Dillon	3	TD								
10/22	at Denver	14	Emanuel Wilson	2	Half	23	Christian Watson	3	TD				
		11	Aaron Jones	3	TD	29	AJ Dillon	4	INT				
		15	AJ Dillon	4'	TD								
		10	Jordan Love	4	TD								
10/29	Minnesota	15	Jordan Love	4	Downs	31	Jayden Reed	3	TD				
				L.		34	Jayden Reed	4	Downs	-			-
11/05	L.A. Rams	12	AJ Dillon	1	TD	25	Luke Musgrave	3	FG	51	Keisean Nixon (KR)	3	Fumbl
		21 31	Jayden Reed	2	Punt	37	Christian Watson	4'	TD				
4440	at Dittabassin	40	Emanuel Wilson	2	Game	20t 23	Luke Musgrave	1	TD TD	36	V-i Ni (VD)	1	TD
11/12	at Pittsburgh	40	AJ Dillon	-	10	35t	Dontayvion Wicks Jayden Reed	2	TD	49	Keisean Nixon (KR) Keisean Nixon (KR)	3	FG
						20	Romeo Doubs	3'	FG	43	Keiseaii Nixuii (KK)	"	10
						36	Luke Musgrave	3'	FG				
						28	Luke Musgrave	4'	INT				
						32	Dontayvion Wicks	4'	INT				
						46	Jayden Reed	4	INT				
11/19	L.A. Chargers	15	Jayden Reed	1'	TD	20	AJ Dillon	1	TD	30	Keisean Nixon (KR)	1	Down
		32t	Jayden Reed	2	TD	29	Dontayvion Wicks	2	Miss FG	30	Keisean Nixon (KR)	1	TD
						27	Dontayvion Wicks	3'	TD		` ′		
						27	Tucker Kraft	3'	TD				
						35	Dontayvion Wicks	4'	TD				
						24t	Romeo Doubs	4	TD				
11/23	at Detroit	15	Jayden Reed	1	TD	53	Christian Watson	1	TD				
		17	AJ Dillon	2	Punt	22	AJ Dillon	2	FG				
10/00		37 24	Jordan Love	2	Punt Punt	27	B	0	TD	25	14	3	TD
12/03	Kansas City	13	Patrick Taylor	4'	FG	33	Dontayvion Wicks	2	TD	35	Keisean Nixon (KR)	3	10
		10	Christian Watson AJ Dillon	4	FG	27	Romeo Doubs Romeo Doubs	4	FG				
12/11	at N.Y. Giants	16t	Jayden Reed	1	TD	35	AJ Dillon	1	TD	50	Carrington Valentine (FR)	4	Fumbl
12/11	at W.T. Glains	14	Patrick Taylor	2	FG	43	Tucker Kraft	4	FG	30	Carrington valentine (FK)	1	1 dillibi
		20	Jayden Reed	3	Punt	10	TUCKET KIAIL	7	''				
12/17	Tampa Bay	20	Aaron Jones	1	Downs	20	Jayden Reed	1	Downs			_	
,	. u.i.pu buy			Ι.		36	Tucker Kraft	2	FG				
						22	Dontayvion Wicks	3'	TD				
						21	Dontayvion Wicks	3'	TD				
						20	Dontayvion Wicks	4	FG				
12/24	at Carolina	10	Aaron Jones	1'	TD	27	Tucker Kraft	1	TD	38	Keisean Nixon (KR)	3	TD
		13	Aaron Jones	1'	TD	21t	Dontayvion Wicks	2	TD				
		12	Aaron Jones	1'	TD	25	Romeo Doubs	3	TD				
		39	Aaron Jones	1	TD	36	Romeo Doubs	4'	FG				
		11 10	Jordan Love	2	FG TD	20	Tucker Kraft	4	FG				
10/01			Aaron Jones			004			TD				
12/31	at Minnesota	19 11	Aaron Jones	1	FG Downs	33t	Jayden Reed	1	Downs				
		10	AJ Dillon Aaron Jones	2	TD	28 25t	Bo Melton Jayden Reed	2	TD				
		25	Aaron Jones Aaron Jones	3	TD	37	Bo Melton	4	Game				
		11	Aaron Jones Aaron Jones	4	FG	31	DO IMERON	"	Gaine				
		10	Patrick Taylor	4	Game								
01/07	Chicago	14	Aaron Jones	1	Miss FG	32	Jayden Reed	2	TD				
31/07	Ullicayu	12	Aaron Jones	2	TD	24	Bo Melton	2	Half				
		17	Aaron Jones	3	TD	59	Jayden Reed	4	FG				
			Bo Melton	3	Fumble	"	oayacii iiccu	"	1 "				
		12											

<sup>&#</sup>x27; - result within the same drive

	ı	ACKER	S 2023 POSTSEA	ISON - B	IG PLAYS	: RUS	SH 10+, RECEPTION	S 20+	, RETUR	NS 30	)+		
			RUSH	ES			RECEPTIONS	3			RETURNS		
DATE	OPPONENT	GAIN	PLAYER	QTR	RESULT	GAIN	PLAYER	QTR	RESULT	GAIN	PLAYER	QTR	RESULT
01/14	at Dallas	13	Aaron Jones	1	TD	22	Romeo Doubs	1	TD	64t	Darnell Savage (INT)	2	INT
		10	Aaron Jones	3'	TD	26	Romeo Doubs	1	Punt				
		27	Aaron Jones	3'	TD	39	Romeo Doubs	2'	TD				
		19	Aaron Jones	4	TD	20t	Dontayvion Wicks	2'	TD				
						46	Romeo Doubs	3	TD				
						38t	Luke Musgrave	3	TD				
01/20	at San Francisco	10	Aaron Jones	1	FG	38	Romeo Doubs	1	Downs	73	Keisean Nixon (KR)	3	TD
1		53	Aaron Jones	4	Miss FG	27	Jayden Reed	2'	FG				
							Romeo Doubs	2	FG				

<sup>&#</sup>x27; - result within the same drive

#### RIG-YARDAGE GAMES

		10-TANDAGE OF	TITLE				
	2023	REGULAR SEASON BIG-YARD 100-YARD PASS RECEIVE		ES			
DATE	OPPONENT	PLAYER	REC.	YDS.	AVG.	LG	TD
12/31	at Minnesota	Bo Melton	6	105	17.5	37	1
1/7	vs. Chicago	Jayden Reed	4	112	28.0	59	0
	-	100-YARD RUSHERS					
DATE	OPPONENT	PLAYER	ATT.	YDS.	AVG.	LG	TD
12/24	at Carolina	Aaron Jones	21	127	6.0	39	0
12/31	at Minnesota	Aaron Jones	20	120	6.0	25	0
1/7	vs. Chicago	Aaron Jones	22	111	5.0	17	0
		300-YARD PASSERS					
DATE	OPPONENT	PLAYER	ATT.	YDS.	COMP.	LG	TD
11/19	vs. L.A. Chargers	Jordan Love	40	322	27	35	2
1/7	vs. Chicago	Jordan Love	32	316	27	59	2
	20	023 OPPONENTS BIG-YARDAG					
DATE	ODDONENT	100-YARD PASS RECEIVE		V700			
DATE	OPPONENT	PLAYER Chair Olave	REC.	<b>YDS</b> . 104	AVG. 13.0	<b>LG</b> 28	<b>TD</b> 0
9/24 11/19	vs. New Orleans	Chris Olave Keenan Allen	10	116	11.6	38	1
12/17	vs. L.A. Chargers vs. Tampa Bay	Chris Godwin	10	155	15.5	25	0
12/11	νο. Ταπιρά Βάγ	100-YARD RUSHERS	10	100	10.0		Ū
DATE	OPPONENT	PLAYER	ATT.	YDS.	AVG.	LG	TD
9/17	at Atlanta	Bijan Robinson	19	124	6.5	19	0
9/28	vs. Detroit	David Montgomery	32	121	3.8	16	3
11/12	at Pittsburgh	Jaylen Warren	15	101	6.7	20	1
12/3	vs. Kansas City	Isiah Pacheco	18	110	6.1	26	1
		300-YARD PASSERS					
DATE	OPPONENT	PLAYER	ATT.	YDS.	COMP.	LG	TD
11/23	at Detroit	Jared Goff	44	332	29	38	2
12/17	vs. Tampa Bay	Baker Mayfield	28	381	22	52t	4
12/24	at Carolina	Bryce Young	36	312	23	30	2
	20	23 POSTSEASON BIG-YARDAO	SE CAMES				
	20	100-YARD PASS RECEIVE					
DATE	OPPONENT	PLAYER	REC.	YDS.	AVG.	LG	TD
1/14	at Dallas	Romeo Doubs	6	151	25.2	46	1
		100-YARD RUSHERS					
DATE	OPPONENT	PLAYER	ATT.	YDS.	AVG.	LG	TD
1/14	at Dallas	Aaron Jones	21	118	5.6	27	3
1/20	at San Francisco	Aaron Jones	18	108	6.0	53	0
	20	023 OPPONENTS BIG-YARDAG					
DATE	ODDONENT	100-YARD PASS RECEIVE					
DATE	OPPONENT at Dellas	PLAYER Mishool Collum	REC.	YDS.	AVG.	LG 42	<b>TD</b> 0
1/14	at Dallas	Michael Gallup CeeDee Lamb	6 9	103 110	17.2 12.2	42 47	0
1/14	at Dallas		ฮ	110	12.2	41	J
D. T. T.	OPPONENT	300-YARD PASSERS					
DATE	OPPONENT et Delles	PLAYER Dak Proposit	ATT.	YDS. 403	<b>COMP.</b> 41	<b>LG</b> 47	<b>TD</b> 3
1/14	at Dallas	Dak Prescott	60	403	41	47	3

## **COMPLETIONS BY DISTANCE**

				2023 REGI	JLAR SEAS	SON			
DATE	OPPONENT	QUARTERBACK	LOSS	0-9	10-19	20-29	30-39	40-49	50+
09/10	at Chicago	Love		7 (2)	4		3 (1)		1
09/17	at Atlanta	Love		8 (1)	5 (1)		1 (1)		
09/24	New Orleans	Love		10 (1)	9	1	2		
09/28	Detroit	Love	2	12 (1)	6	1	1	1	
10/09	at Las Vegas	Love		12	3				1
10/22	at Denver	Love	1	13 (1)	4 (1)	2	1		
10/22	at Deliver	Wicks			1				
10/29	Minnesota	Love		14 (1)	8		2		
11/05	L.A. Rams	Love		10	7	2 (1)	1		
11/12	at Pittsburgh	Love	2	9 (1)	3	3	3 (1)	1	
11/19	L.A. Chargers	Love	1	13	7 (1)	5 (1)	1		
11/23	at Detroit	Love	1	9 (1)	10 (2)	1			1
12/03	Kansas City	Love	1	15 (2)	6 (1)	2	1		
12/11	at N.Y. Giants	Love	2	17 (1)	4		1	1	
12/17	Tampa Bay	Love	2	16 (1)	6 (1)	4	1		
12/24	at Carolina	Love	1	7 (1)	4	4 (1)	1		
12/31	at Minnesota	Clifford					1		
12/31	at Minnesota	Love	1	9 (1)	11	2 (1)	1 (1)		
01/07	Chicago	Love	-	15	9 (2)	1	1		1
	•	Love	14	196 (15)	106 (9)	28 (4)	21 (4)	3	4
PL	AYER TOTALS	Wicks			1				
		Clifford					1		
		TEAM TOTALS	14	196 (15)	107 (9)	28 (4)	22 (4)	3	4

				2023 POS	STSEASON	I			
DATE	OPPONENT	QUARTERBACK	LOSS	0-9	10-19	20-29	30-39	40-49	50+
01/14	at Dallas	Love		7 (1)	3	3 (1)	2 (1)	1	
01/20	at San Francisco	Love	1	13 (1)	4 (1)	2	1		
	PLAYER TOTALS	Love	1	20 (2)	7 (1)	5 (1)	3 (1)	1	
		TEAM TOTALS	1	20 (2)	7 (1)	5 (1)	3 (1)	1	

## WEEKLY INDIVIDUAL STATISTICAL LEADERS

												LEADERS (THRO							
		SCORING		PASSING	_	_	_		_	RECEPTIONS		RECEIVING YAR		TACKLES		SOLO TACKLE	_	SACK	_
DATE	OPPONENT			PLAYER			-	PLAYER	NO.			PLAYER		PLAYER	-	PLAYER	-	PLAYER	NO
09/10	at Bears	A. Jones R. Doubs	12	J. Love	245	A. Dillon	13	A. Jones	41	R. Doubs 4	1	A. Jones	86	D. Savage	9	R. Douglas K. Nixon	6	D. Wyatt	1.5
09/17	at Falcons	J. Reed	12	J. Love	151	A. Dillon	15	A. Dillon	55	J. Reed 4	1	D. Wicks	40	Q. Walker	17	Q. Walker	8	K. Clark R. Gary	0.5
09/24	Saints	J. Love	8	J. Love	259	A. Dillon	11	J. Love	39	L. Musgrave 6	3	R. Doubs	73	R. Ford Q. Walker	7	R. Ford	6	R. Gary	3.0
09/28	Lions	J. Love	8	J. Love	246	A. Dillon A. Jones	5	A. Jones	18	R. Doubs 9	9	R. Doubs	95	Q. Walker	19	Q. Walker	10	D. Wyatt K. Brooks	1.0
10/09	at Raiders	A. Carlson	7	J. Love	182	A. Dillon	20	A. Dillon	76	L. Musgrave 6	6	C. Watson	91	I. McDuffie	10	I. McDuffie	6	K. Clark R. Gary K. Enagbar P. Smith	1.0 e
10/22	at Broncos	R. Doubs J. Reed	6	J. Love	180	A. Dillon	15	A. Dillon	61	L. Musgrave 4	1	A. Dillon	34	I. McDuffie	10	I. McDuffie C. Valentine	7	P. Smith	1.0
10/29	Vikings	R. Doubs	6	J. Love	229	A. Jones	7	J. Love	34	A. Dillon 5	5	J. Reed	83	D. Campbell	14	D. Campbell	10	P. Smith	2.0
11/05	Rams	A. Carlson	8	J. Love	228	A. Jones	20	A. Jones	73	D. Wicks 4 A. Jones	•	L. Musgrave	51	J. Owens	8	J. Alexander I. McDuffie	6	J. Owens	1.0
11/12	at Steelers	A. Carlson	7	J. Love	289	A. Jones	13	A. Dillon	70	J. Reed 5	5	J. Reed	84	R. Ford I. McDuffie	10	R. Ford I. McDuffie J. Owens	7	P. Smith	1.0
11/19	Chargers	J. Reed C. Watson R. Doubs	6	J. Love	322	A. Dillon	14	J. Reed	46	R. Doubs 5	5	D. Wicks	91	J. Owens	8	D. Campbell K. Nixon	6	R. Gary K. Brooks	1.0
11/23	at Lions	C. Watson T. Kraft J. Reed J. Owens	6	J. Love	268	A. Dillon	14	A. Dillon	43	C. Watson 5	5	C. Watson	94	J. Owens	12	J. Owens	8	R. Gary	3.0
12/03	Chiefs	C. Watson	12	J. Love	267	A. Dillon	18	A. Dillon	73	C. Watson 7	7	R. Doubs	72	Q. Walker	13	C. Ballentine J. Owens	5	L. Van Nes	s 1.0
12/11	at Giants	A. Carlson	10	J. Love	218	A. Dillon	15	A. Dillon	53	J. Reed 8	3	T. Kraft	64	D. Savage I. McDuffie	7	D. Savage	6	-	
12/17	Buccaneers	A. Carlson	8	J. Love	284	A. Jones	13	A. Jones	53	D. Wicks 6 J. Reed	3	D. Wicks	97	J. Owens	11	J. Owens	6	K. Clark	2.0
12/24	at Panthers	A. Carlson	9	J. Love	219	A. Jones	21	A. Jones	127	B. Melton 4 T. Kraft R. Doubs	1	R. Doubs	79	A. Johnson Jr. I. McDuffie	8	A. Johnson Jr. K. Nixon	6	P. Smith	1.5
12/31	at Vikings	J. Reed	12	J. Love	256	A. Jones	20	A. Jones	120	T. Kraft 6 J. Reed B. Melton	6	B. Melton	105	K. Nixon	11	K. Nixon	7	Q. Walker P. Smith	1.0
01/07	Bears	D. Wicks	12	J. Love	316	A. Jones	22	A. Jones			6	J. Reed	112	Q. Walker	9	Q. Walker	6	Q. Walker K. Brooks L. Van Nes K. Clark D. Wyatt	1.0 s
	MES LED ING TIES)	A. CARLSON	6	J. LOVE	17	A. DILLON	10	A. DILLON A. JONES	7	J. REED 5	5	R. DOUBS	4	Q. WALKER I. MCDUFFIE	5	K. NIXON I. MCDUFFIE J. OWENS	4	P. SMITH	6

								OPP0	NENT	S									
		SCORING		PASSING YA	ARDS	CARRIES		RUSHING YA	RDS	RECEPTION	NS	RECEIVING YA	ARDS	TACKLES		SOLO TACKL	ES	SACKS	
DATE	OPPONENT	PLAYER	NO.	PLAYER	NO	PLAYER	NO.	PLAYER	NO	PLAYER	NO.	PLAYER	NO.	PLAYER	NO	PLAYER	NO.	PLAYER	NO.
09/10	at Bears	R. Johnson D. Mooney C. Santos		J. Fields		K. Herbert J. Fields	9	J. Fields	59	R. Johnson		D. Mooney		T. Edwards		T. Edmunds	7	Y. Ngakoue	1.0
09/17	at Falcons	Y. Koo	13	D. Ridder	237	B. Robinson	19	B. Robinson	124	D. London	6	D. London	67	K. Elliss	6	K. Elliss	6	K. Elliss	1.0
09/24	Saints	J. Graham R. Shaheed	6	D. Carr	103	K. Miller	9	K. Miller	34	C. Olave	8	C. Olave	104	P. Werner	11	P. Werner	7	A. Taylor	1.0
09/28	Lions	D. Montgomery	18	J. Goff	210	D. Montgomery	32	D. Montgomery	121	A. St. Brown	5	J. Reynolds	69	B. Branch	7	B. Branch J. Jacobs	5	A. Hutchinson	n 1.5
10/09	at Raiders	J. Jacobs J. Meyers	6	J. Garoppolo	208	J. Jacobs	20	J. Jacobs	69	J. Meyers	7	J. Meyers	75	D. Deablo	10	D. Deablo	6	M. Crosby T. Moehrig	1.0
10/22	at Broncos	W. Lutz	13	R. Wilson	194	J. Williams	15	J. Williams	82	C. Sutton	6	C. Sutton	76	A. Singleton	11	A. Singleton	6		
10/29	Vikings	C. Akers T. Hockenson J. Addison G. Joseph	6	K. Cousins	274	A. Mattison	16	A. Mattison	31	K. Osborn	8	K. Osborn	99	J. Metellus J. Hicks H. Phillips	8	C. Bynum	6	D. Wonnum	2.0
11/05	Rams	L. Havrisik	3	B. Rypien	130	R. Freeman	12	R. Freeman	32	T. Atwell	4	C. Kupp	48	B. Young K. Turner	10	B. Young	8	B. Young	2.0
11/12	at Steelers	C. Boswell	11	K. Pickett	126	N. Harris	16	J. Warren	101	C. Heyward N. Harris G. Pickens	3	G. Pickens	45	T. Watt E. Roberts K. Neal	8	T. Watt	7	T. Watt	1.0
11/19	Chargers	C. Dicker	8	J. Herbert	260	A. Ekeler	10	J. Herbert	73	K. Allen	10	K. Allen	116	K. Murray Jr.	10	K. Mack	8	K. Mack	2.0
11/23	at Lions	D. Montgomery	8	J. Goff	332	D. Montgomery	15	D. Montgomery	71	A. St. Brown	9	A. St. Brown	95	B. Branch	8	J. Jacobs	7		
12/03	Chiefs	H. Butker	7	P. Mahomes	210	I. Pacheco	18	I. Pacheco	110	R. Rice	8	T. Kelce	81	J. Reid	10	J. Reid	9	M. Danna C. Omenihu	1.0
12/11	at Giants	S. Barkley		T. DeVito		S. Barkley	20	S. Barkley	86	W. Robinson	1 6	W. Robinson	79	D. Banks	12	D. Banks		K. Thibodeau M. McFadden A. Ojulari D. Lawrence II	
12/17	Buccaneers	C. McLaughlin					21	R. White		C. Godwin	10	C. Godwin			10	A. Winfield Jr.	_	A. Nelson	1.0
12/24	at Panthers	D. Chark Jr.	12	B. Young		C. Hubbard		C. Hubbard	43	A. Thielen D. Chark Jr.		D. Chark Jr.		F. Luvu		F. Luvu		F. Luvu	1.0
12/31	at Vikings	J. Mundt	6	N. Mullens	113	T. Chandler	10	T. Chandler	40	J. Jefferson	5	J. Jefferson		I. Pace Jr.		J. Metellus	6		
01/07	Bears	C. Santos	9	J. Fields	148	K. Herbert	12	K. Herbert	28	D. Moore	4	D. Moore	64	T. Edmunds T. Edwards	10	T. Edmunds T. Edwards T. Stevenson	7	D. Walker	1.0

# WEEKLY INDIVIDUAL STATISTICAL LEADERS

			2023 POSTSEAS	ON GREEN BAY	PACKERS WEEK-B	-WEEK LEADE	RS (THROUGH WEEK	(2)		
		SCORING	PASSING YARDS	CARRIES	RUSHING YARDS	RECEPTIONS	RECEIVING YARDS	TACKLES	SOLO TACKLES	SACKS
DATE	OPPONENT	PLAYER NO	PLAYER NO.	PLAYER NO.	PLAYER NO.	PLAYER NO.	PLAYER NO.	PLAYER NO.	PLAYER NO.	PLAYER NO.
01/14	at Cowboys	A. Jones 18	J. Love 272	A. Jones 21	A. Jones 118	R. Doubs 6	R. Doubs 151	K. Nixon 11	K. Nixon 7	K. Nixon 1.0
								Q. Walker		D. Campbell
										L. Van Ness
										P. Smith
01/20	at 49ers	A. Carlson 7	J. Love 194	A. Jones 18	A. Jones 108	J. Reed 4	R. Doubs 83	Q. Walker 9	Q. Walker 5	K. Clark 0.5
						R. Doubs			D. Campbell	P. Smith
MOST TIM	IES LED	A. JONES 1	J. LOVE 2	A. JONES 2	A. JONES 2	R. DOUBS 2	R. DOUBS 2	Q. WALKER 2	K. NIXON 1	P. SMITH 2
(INCLUDIN	IG TIES)	A. CARLSON							Q. WALKER	
									D. CAMPBELL	

								(	PPOI	VENTS								
		SCORING		PASSING Y	ARDS	CARRIES				RECEPTION	S	RECEI	VING YARDS	TACKLES		SOLO TACKL	ES	SACKS
DATE	OPPONENT	PLAYER	NO.	PLAYER	NO.	PLAYER	NO.	PLAYER	NO.	PLAYER	NO.	PLAYER	NO.	PLAYER N	0.	PLAYER N	10.	PLAYER NO
01/14	at Cowboys	J. Ferguson	18	D. Prescott	403	T. Pollard	15	T. Pollard	56	J. Ferguson	10	C. Lamb	110	D. Clark 1	0	D. Clark	6	
01/20	at 49ers	C. McCaffrey	12	B. Purdy	252	C. McCaffrey	17	C. McCaffre	y 98	C. McCaffrey	7	G. Kittle	81	D. Greenlaw 8	3	D. Greenlaw	6	-
																F. Warner		

# TURNOVER CHART

		2023 REGULAR SEASON - DEFENSIVE TAKEAWAYS				
DATE	OPPONENT	TAKEAWAY	QTR.	SCORE	YD-LINE	RESULT
09/10	at Chicago	R. Douglas FR (K. Clark FF)	3	24-6	CHI-28	Punt
		Q. Walker INT (J. Fields)	4	38-14	CHI-37	TD
09/17	at Atlanta	R. Douglas INT (D. Ridder)	1	0-0	GB-42	Punt
09/24	New Orleans	None				
09/28	Detroit	R. Ford INT (J. Goff)	1	0-0	DET-37	FG
10/09	at Las Vegas	R. Ford INT (J. Garoppolo)	3	3-10	LV-46	TD
10/22	at Denver	None				
10/29	Minnesota	D. Wyatt FR (P. Smith FF)	4	10-24	MIN-15	Downs
11/05	L.A. Rams	D. Campbell FR (J. Owens FF)	1	0-0	LA-44	TD
		A. Johnson Jr. INT (B. Rypien)	4	10-3	GB-49	FG
11/12	at Pittsburgh	None				
11/19	L.A. Chargers	R. Gary FR (K. Clark FF)	4	16-13	GB-6	Punt
11/23	at Detroit	J. Owens FR (R. Gary FF)	1	20-6	DET-27	TD
		K. Brooks FR (K. Brooks FF)	1	20-6	DET-23	Downs
		R. Gary FR (R. Gary FF)	4	29-14	GB-39	Punt
12/03	Kansas City	K. Nixon INT (P. Mahomes)	4	24-19	GB-33	FG
12/11	at N.Y. Giants	C. Valentine FR (S. Barkley fumble)	4	16-21	GB-14	TD
12/17	Tampa Bay	K. Enagbare FR (K. Enagbare FF)	1	0-3	TB-4	TD
12/24	at Carolina	None				
12/31	at Minnesota	C. Ballentine INT (J. Hall)	1	3-0	MIN-33	TD
		K. Brooks FR (P. Śmith FF)	2	17-3	MIN-37	TD
01/07	Chicago	None				

		2023 REGULAR SEASON - OFFENSIVE GIVEAWAYS				
DATE	OPPONENT	TAKEAWAY	QTR.	SCORE	YD-LINE	RESULT
09/10	at Chicago	None				
09/17	at Atlanta	None				
09/24	New Orleans	J. Love INT (L. Johnson Jr.)	3	0-17	NO-38	Punt
09/28	Detroit	J. Love INT (J. Jacobs)	2	3-17	GB-27	TD
		J. Love INT (J. Jacobs)	4	17-34	DET-4	Punt
10/09	at Las Vegas	J. Love INT (R. Spillane)	2	3-7	GB-31	FG
		J. Love INT (R. Spillane)	4	13-17	LV-38	Punt
		J. Love INT (A. Robertson: touchback)	4	13-17	LV-(-6)	EOG
10/22	at Denver	J. Love INT (P. Locke)	4	17-19	DEN-12	Downs
10/29	Minnesota	J. Love INT (J. Metellus)	3	3-17	MIN-37	TD
11/05	L.A. Rams	D. Wicks fumble (A. Witherspoon FR)	3	7-3	LA-42	Punt
		A. Jones fumble (J. Fuller FF; D. Shelley FR)	3	7-3	GB-45	Missed FG
11/12	at Pittsburgh	J. Love INT (K. Neal)	4	19-23	PIT-(-8)	Punt
		J. Love INT (D. Kazee)	4	19-23	PIT-2	EOG
11/19	L.A. Chargers	None				
11/23	at Detroit	None				
12/03	Kansas City	None				
12/11	at N.Y. Giants	J. Love fumble (K. Thibodeaux FF; X. McKinney FR)	2	7-7	NYG-27	Downs
		J. Love INT (J. Pinnock)	2	7-7	NYG-23	Punt
12/17	Tampa Bay	J. Love fumble (S. Barrett FF; L. Hall FR)	4	20-34	GB-49	EOG
12/24	at Carolina	None				
12/31	at Minnesota	None				
01/07	Chicago	J. Love fumble (T. Stevenson FF; J. Brisker FR)	3	14-6	CHI-42	FG

	2023 REGULAR SEASON - SPECIAL TEAMS/MISC TAKEAWAYS								
DATE	OPPONENT	TAKEAWAY	QTR.	SCORE	YD-LINE	RESULT			
12/11	at N.Y. Giants	R. Ford FR (B. McCain fumble)	3	10-14	NYG-14	FG			
	2023 REGULAR SEASON - SPECIAL TEAMS/MISC GIVEAWAYS								
DATE	OPPONENT	TAKEAWAY	QTR.	SCORE	YD-LINE	RESULT			
12/11	at N.Y. Giants	K. Nixon fumble (D. Holmes FF; B. Whitley FR)	3	10-7	GB-32	TD			
12/31	at Minnesota	S. Toure; N. Thompson FR	4	30-3	GB-7	TD			

	2023 REGULAR SEASON - TURNOVERS								
Offense:	16 Giveaways 20 Points (2 TD, 2 FG)	Ratio							
Defense:	17 Takeaways 62 Points (8 TD, 3 FG)	0 (18 takes, 18 gives)							
Special Teams:	2 Giveaways 14 Points (2 TD, 0 FG)	Points Off Turnovers Ratio							
	1 Takeaway 3 Points (0 TD, 1 FG)	+31 (65 scored, 34 allowed)							

## **TURNOVER CHART**

	2023 POSTSEASON - DEFENSIVE TAKEAWAYS									
DATE	OPPONENT	TAKEAWAY	QTR.	SCORE	YD-LINE	RESULT				
01/14	01/14 at Dallas J. Alexander INT (D. Prescott)		1	7-0	DAL-19	TD				
		D. Savage INT (D. Prescott)	2	27-0	GB-36	TD				
01/20	at San Francisco	None								

		2023	POSTSEASON - OFFENSIVE GIVEAWAYS				
DATE	OPPONENT	TAKEAWAY	OTTENOISE GIVENWATO	QTR.	SCORE	YD-LINE	RESULT
01/14	at Dallas	None					
01/20	at San Francisco	J. Love INT (D. Greenlaw) J. Love INT (D. Greenlaw)		3 4	21-14 21-24	SF-45 SF-42	FG EOG

	2023 POSTSEASON - TURNOVERS									
Offense:	2 Giveaways 3 Points (0 TD, 1 FG)	Ratio								
Defense:	2 Takeaways 14 Points (2 TD, 0 FG)	0 (2 takes, 2 gives)								
Special Teams:	0 Giveaways 0 Points (0 TD, 0 FG)	Points Off Turnovers Ratio								
	0 Takeaways 0 Points (0 TD, 0 FG)	+11 (14 scored, 3 allowed)								

# TAKEAWAY/GIVEAWAY CHART

		GB +/-	GB	POINTS OFF	GB	POINTS OFF	POINTS OFF
DATE	OPPONENT	RATIO	TAKES	TAKES	GIVES	GIVES	TO RATIO
09/10	at Chicago	+2	2 (1 FUM, 1 INT)	7	0 (0 FUM, 0 INT)	0	+7
09/17	at Atlanta	+1	1 (0 FUM, 1 INT)	0	0 (0 FUM, 0 INT)	0	0
09/24	New Orleans	-1	0 (0 FUM, 0 INT)	0	1 (0 FUM, 1 INT)	0	0
09/28	Detroit	-1	1 (0 FUM, 1 INT)	3	2 (0 FUM, 2 INT)	7	-4
10/09	at Las Vegas	-2	1 (0 FUM, 1 INT)	7	3 (0 FUM, 3 INT)	3	+4
10/22	at Denver	-1	0 (0 FUM, 0 INT)	0	1 (0 FUM, 1 INT)	0	0
10/29	Minnesota	0	1 (1 FUM, 0 INT)	0	1 (0 FUM, 1 INT)	7	-7
11/05	L.A. Rams	0	2 (1 FUM, 1 INT)	10	2 (2 FUM, 0 INT)	0	+10
11/12	at Pittsburgh	-2	0 (0 FUM, 0 INT)	0	2 (0 FUM, 2 INT)	0	0
11/19	L.A. Chargers	+1	1 (1 FUM, 0 INT)	0	0 (0 FUM, 0 INT)	0	0
11/23	at Detroit	+3	3 (3 FUM, 0 INT)	6	0 (0 FUM, 0 INT)	0	+6
12/03	Kansas City	+1	1 (0 FUM, 1 INT)	3	0 (0 FUM, 0 INT)	0	+3
12/11	at N.Y. Giants	-1	2 (2 FUM, 0 INT)	9	3 (2 FUM, 1 INT)	7	+2
12/17	Tampa Bay	0	1 (1 FUM, 0 INT)	7	1 (1 FUM, 0 INT)	0	+7
12/24	at Carolina	0	0 (0 FUM, 0 INT)	0	0 (0 FUM, 0 INT)	0	0
12/31	at Minnesota	+1	2 (1 FUM, 1 INT)	13	1 (1 FUM, 0 INT)	7	+6
01/07	Chicago	-1	0 (0 FUM, 0 INT)	0	1 (1 FUM, 0 INT)	3	-3
	TOTALS	0	18 (11 FUM, 7 INT)	65	18 (7 FUM, 11 INT)	34	+31

DATE	OPPONENT	GB +/- RATIO	GB TAKES	POINTS OFF TAKES	GB GIVES	POINTS OFF	POINTS OFF TO RATIO
01/14	at Dallas	+2	2 (0 FUM, 2 INT)	14	0 (0 FUM, 0 INT)	0	+14
01/20	at San Francisco	-2	0 (0 FUM, 0 INT)	0	2 (0 FUM, 2 INT)	3	-3
	TOTALS	0	2 (0 FUM, 2 INT)	14	2 (0 FUM, 2 INT)	3	+11

## **TEAM HIGHS AND LOWS**

		2023 REG	BULAR SEASON GREEN BAY PACKERS OFFENSIVE HIGHS AN (THROUGH WEEK 18)	ID LOWS		
HIGH	DATE	OPPONENT	CATEGORY	OPPONENT	DATE	LOW
38 20	9/10 11/23	at Chicago at Detroit	Points Points in a Quarter	vs. Minnesota at Atlanta vs. New Orleans vs. Detroit at Las Vegas at Denver vs. Minnesota 6 more at 0.	10/29 9/17 9/24 9/28 10/9 10/22 10/29	10
28	9/10	at Chicago	Points in a Half	vs. New Orleans at Denver	9/24 10/22	0
5	9/10	at Chicago	Total Touchdowns	at Las Vegas vs. Minnesota	10/9	1
73 470	12/31 12/31	at Minnesota at Minnesota	Total Plays Total Net Yards	at Atlanta at Atlanta	9/17 9/17	47 224
28	12/31	at Minnesota	Total First Downs	at Chicago vs. Detroit	9/10 9/28	15
10 17	11/5 12/31	vs. L.A. Rams at Minnesota	First Downs Rushing First Downs Passing	vs. Minnesota at Las Vegas	10/29 10/9	7
4	9/28	vs. Detroit	First-Down Penalties	at Chicago at Detroit vs. Kansas City vs. Chicago	9/10 11/23 12/3 1/7	0
70.0% 7.2	1/7	vs. Chicago vs. Chicago	Third-Down Efficiency Average Yards Per Play	vs. Detroit vs. Detroit	9/28 9/28	27.3% 4.3
184	11/5	vs. L.A. Rams	Total Net Yards Rushing	vs. Detroit	9/28	1 27
39 5.2	12/31 12/3	at Minnesota vs. Kansas City	Rushing Attempts Rushing Average Yards	vs. Detroit vs. Detroit	9/28 9/28	12 2.3
2	12/24	at Carolina	Rushing Touchdowns	at Atlanta at Denver vs. Minnesota at Pittsburgh at Detroit vs. Kansas City 2 more at 0.	9/17 10/22 10/29 11/12 11/23 12/3	0
308 44	1/7 9/24	vs. Chicago vs. New Orleans	Total Net Yards Passing Passing Attempts	at Atlanta at Atlanta	9/17 9/17	140 25
29	12/17	vs. Tampa Bay	Passing Completions Passing Touchdowns	at Atlanta	9/17	14
3 9.3	9/10 1/7	at Chicago vs. Chicago	Passing Touchdowns Passing Yards Average	at Las Vegas vs. Minnesota	10/9 10/29	0 4.4
3	10/9	at Las Vegas	rassing ratus Average Passes Thrown for Interception	at Chicago at Atlanta vs. L.A. Rams vs. L.A. Chargers at Detroit vs. Kansas City 4 more at 0.	9/10 9/17 11/5 11/19 11/23 12/3	0
5	9/28	vs. Detroit	Times Sacked  OB Sacks	at Denver at Detroit at Minnesota at Denver	10/22 11/23 12/31 10/22	0
5	9/20	vs. Detroit	UD SAUKS	at Detroit at Minnesota	11/23 12/31	"
43	9/28	vs. Detroit	Sack Yards Lost	at Denver at Detroit at Minnesota	10/22 11/23 12/31	0
5 259 51.8	9/10 9/28 9/28	at Chicago vs. Detroit vs. Detroit	Total Punts Total Punt Yards Punt Gross Average Yards	vs. Chicago vs. Chicago at Detroit vs. Kansas City	1/7 1/7 11/23 12/3	0 0 38
47.5 3	12/31 9/10	at Minnesota at Chicago	Punt Net Average Yards Punt Returns	vs. Chicago at Atlanta at Detroit vs. Tampa Bay vs. Chicago	1/7 9/17 11/23 12/17 1/7	0
54	9/10	at Chicago	Punt Return Yards	at Atlanta at Detroit vs. Tampa Bay at Minnesota vs. Chicago	9/17 11/23 12/17 12/31	0
18.5	11/5	vs. L.A. Rams	Punt Return Yards Average	at Atlanta at Detroit vs. Tampa Bay at Minnesota vs. Chicago	1/7 9/17 11/23 12/17 12/31 1/7	0.0
5	9/28	vs. Detroit	Kickoff Returns	at Las Vegas at Denver at Detroit	10/9 10/22 11/23	0
139	9/24	at Pittsburgh vs. New Orleans	Kickoff Return Yards  Total Penalties	at Las Vegas at Denver at Detroit	10/9 10/22 11/23	0
99	10/29	vs. Minnesota	Penalty Yards	vs. Chicago vs. Chicago	1/7	5
3	11/5	vs. L.A. Rams	Total Fumbles	at Atlanta at Las Vegas at Denver at Detroit vs. Kansas City	9/17 10/9 10/22 11/23 12/3	0
2	11/5	vs. L.A. Rams	Fumbles Lost	at Chicago at Atlanta vs. New Orleans vs. Detroit at Las Vegas at Denver 6 more at 0.	9/10 9/17 9/24 9/28 10/9 10/22	0
37:32	12/31	at Minnesota	Time of Possession	vs. Detroit	9/28	22:02
3	10/9	at Las Vegas	Turnovers	at Chicago at Atlanta vs. L.A. Chargers at Detroit vs. Kansas City at Carolina	9/10 9/17 11/19 11/23 12/3 12/24	0
	1/7	vs. Chicago	Attendance	at Chicago	9/10	62,456

# **TEAM HIGHS AND LOWS**

			GULAR SEASON GREEN BAY PACKERS DEFENSIVE HIGHS A (THROUGH WEEK 18)			
HIGH	DATE	OPPONENT Vo. Dotroit	CATEGORY Points	OPPONENT VO. I. A. Pomo	DATE 11/6	LOW
34 14	9/28 9/28	vs. Detroit vs. Detroit	Points in a Quarter	vs. L.A. Rams vs. New Orleans vs. Detroit at Las Vegas vs. Minnesota vs. L.A. Rams at Detroit3 more at 0.	11/5 9/24 9/28 10/9 10/29 11/5 11/23	3 0
27	9/28	vs. Detroit	Points in a Half	I vs New Orleans	9/24 11/5	0
4	9/28	vs. Detroit	Total Touchdowns	vs. L.A. Rams vs. L.A. Rams vs. Chicago	11/5 11/5 1/7	0
78 464	9/17 11/23	at Atlanta at Detroit	Total Plays Total Net Yards	vs. Chicago	1/7	46 187
27	9/17	at Atlanta	Total First Downs	vs. L.A. Rams vs. L.A. Rams	11/5	10
15 18	9/17 12/17	at Atlanta vs. Tampa Bay	First Downs Rushing First Downs Passing	at Minnesota vs. L.A. Rams at Pittsburgh	12/31 11/5 11/12	1 6
4	10/29	vs. Minnesota	First-Down Penalties	at Pittsburgh at Las Vegas	11/12 10/9 9/10	0
4 63.6% 7.5 211	12/3 12/17	vs. Kansas City vs. Tampa Bay	First-Down Penalties Third-Down Efficiency Average Yards Per Play	l at Chicago	9/10 11/5	23.1% 3.4 62
211	9/17 9/17	at Atlanta at Atlanta	Average Yards Per Play Total Net Yards Rushing	vs. L.A. Rams vs. Minnesota at Minnesota	10/29 12/31	62
45 6.3	11/19	vs. L.A. Chargers	Rushing Attempts Rushing Average Yards	vs. Minnesota	10/29	16 2 0
3	9/28	vs. Detroit	Rushing Touchdowns	vs. New Orleans at Denver vs. L.A. Rams vs. L.A. Chargers vs. Tampa Bay at Minnesota 1 more at 0.	9/24 10/22 11/5 11/19 12/17 12/31	0
353 44	12/17 11/23 11/23	vs. Tampa Bay at Detroit	Total Net Yards Passing Passing Attempts	vs. Chicago vs. Chicago	1/7 1/7	117 16
29 4	11/23 12/17	at Detroit vs. Tampa Bay	Passing Completions Passing Touchdowns	vs. Chicago vs. L.A. Rams	1/7	11
				at Pittsburgh vs. Chicago	11/12 1/7	
10.7 1	12/17 9/10	vs. Tampa Bay at Chicago	Passing Yards Average Passes Thrown for Interception	at Minnesota vs. New Orleans	12/31 9/24	0
		·		at Denver vs. Minnesota at Pittsburgh vs. L.A. Chargers at Detroit	10/22 10/29 11/12 11/19 11/23	
5 5	12/17 12/17	vs. Tampa Bay	Times Sacked OB Sacks	4 more at 0. at N.Y. Giants at N.Y. Giants	12/11	0
36	12/31	vs. Tampa Bay at Minnesota	Sack Yards Lost	at Denver	12/11 10/22	Ö
7	9/24	vs. New Orleans	Total Punts	at N.Y. Giants at Atlanta vs. Kansas City	12/11 9/17 12/3	1
293	9/24	vs. New Orleans	Total Punt Yards	vs. Tampa Baý at Atlanta	12/17 9/17	45
65 65	12/17 12/17	vs. Tampa Bay vs. Tampa Bay	Punt Gross Average Yards Punt Net Average Yards	at N.Y. Giants vs. Detroit	12/11 9/28	41 36.5
3	9/28	vs. Detroit	Punt Returns	at Detroit vs. Kansas City at Carolina vs. Chicago	11/23 12/3 12/24 1/7 11/23	0
76	9/24	vs. New Orleans	Punt Return Yards	at Detroit vs. Kansas City at N.Y. Giants at Carolina vs. Chicago	11/23 12/3 12/11 12/24 1/7	0
76.0	9/24	vs. New Orleans	Punt Return Yards Average	at Detroit vs. Kansas City at N.Y. Giants at Carolina vs. Chicago	11/23 12/3 12/11 12/24	0.0
6	12/31	at Minnesota	Kickoff Returns	at Denver vs. Tampa Bay	10/22 12/17 10/22	0
166	12/31	at Minnesota	Kickoff Return Yards	at Denver at N.Y. Giants vs. Tampa Bav	10/22 12/11 12/17	0
8 110	9/28 9/17	vs. Detroit at Atlanta	Total Penalties Penalty Yards	vs. Chicago vs. Chicago	1/7	1 10
3	11/23	at Detroit	Total Fumbles	at Atlanta vs. New Orleans vs. Detroit at Las Vegas at Denver at Pittsburgh2 more at 0.	9/17 9/24 9/28 10/9 10/22 11/12	0
3	11/23	at Detroit	Fumbles Lost	at Atlanta vs. New Orleans vs. Detroit at Las Vegas at Denver at Pittsburgh3 more at 0.	9/17 9/24 9/28 10/9 10/22 11/12	0
37:58 3	9/28 11/23	vs. Detroit at Detroit	Time of Possession Turnovers	at Minnesota vs. New Orleans at Denver at Pittsburgh at Carolina	12/31 9/24 10/22 11/12 12/24	22:28 0
8,188	1/7	vs. Chicago	Attendance	vs. Chicago at Chicago	1/7 9/10	62,45

# TEAM RECORD WHEN...

	PACKE	RS REGULAR S	EASON RECORD WHEN		
	2022			2022	
	SEASON	FROM 1992		SEASON	FROM 1992
CATEGORY	W-L-T	W-L-T	CATEGORY	W-L-T	W-L-T
PACKERS AT HOME	5-4	193-62-2	ON SUNDAY NIGHT	1-3	36-18
PACKERS ON THE ROAD	3-5	130-128	ON THURSDAY NIGHT	0-1	14-12
PACKERS ON GRASS	8-5	265-113-2	ON MONDAY NIGHT	1-0	30-24
PACKERS ON ARTIFICIAL TURF	0-4	58-77	ON SATURDAY	0-0	6-1
PACKERS IN DOMES	0-2	44-45			
PACKERS OUTDOORS	8-7	266-139-2	KICKOFF AT 12:00 CST	2-3	165-93-2
			KICKOFF AT 3:00/3:05/3:15/3:35 CST	4-1	71-41
PACKERS SCORE FIRST	2-3	206-73-2			
OPPONENT SCORES FIRST	6-6	115-117	VS. NFC	6-6	245-137-2
			VS. OWN DIVISION OVERALL	3-3	140-70-2
PACKERS LEAD AFTER 1ST QUARTER	3-4	178-51-1	VS. OWN DIVISION AT HOME	2-1	80-24-2
PACKERS TRAIL AFTER 1ST QUARTER	3-3	69-90	VS. OWN DIVISION ON THE ROAD	1-2	60-46
PACKERS LEAD AT HALFTIME	4-3	247-47-2	VS. AFC	2-3	78-53
PACKERS TRAIL AT HALFTIME	3-5	59-123-1			
SCORE TIED AT HALFTIME	1-1	17-19	OPPONENTS HAVE 100-YARD RUSHER	2-2	56-61-1
PACKERS LEAD AFTER 3RD QUARTER	4-2	271-33-2	WITH A 300-YARD PASSER	0-0	87-41
PACKERS TRAIL AFTER 3RD QUARTER	2-7	34-149-1	VERSUS A 100-YARD RECEIVER	2-3	98-70-2
GAME GOES TO OVERTIME	2-0	13-9-2	VERSUS A 300-YARD PASSER	1-1	51-35-2
			WITH A 100-YARD RECEIVER	2-2	67-43
PACKERS HAVE 100-YARD RUSHER	4-1	90-21-1			
PACKERS HAVE 300 NET PASSING YARDS	0-0	86-41			
PACKERS HAVE 100-YARD RECEIVER	2-2	149-60			

# THE LAST TIME

BY PACKERS		BY OPPONENT
	PASSING	
Never Has Happened *	500+ YARDS PASSING	503 yards, Philip Rivers vs. San Diego, 10/18/15
0 att., Jordan Love vs. L.A. Chargers, 11/19/23	40+ PASS ATTEMPTS	44 att., Jared Goff @ Detroit, 11/23/2
55 att., Aaron Rodgers @ Detroit, 12/29/19	50+ PASS ATTEMPTS	53 att., Mitchell Trubisky vs. Chicago, 12/15/1
29 yards, Aaron Rodgers vs. Oakland, 10/20/19	400+ YARDS PASSING	463 yards, Dak Prescott @ Dallas, 10/06/19
316 yards, Jordan Love vs. Chicago, 01/07/24	300+ YARDS PASSING	312 yards, Bryce Young @ Carolina, 12/24/2
Never Has Happened *	SEVEN TOUCHDOWN PASSES	* Never Has Happened
6 tds, Aaron Rodgers (1, 4, 73, 40, 56, 18) vs. Chicago, 1/09/14	SIX TOUCHDOWN PASSES	6 tds, Tommy Kramer (23, 13, 36, 2, 17, 7) Minnesota, 09/28/8
tds, Aaron Rodgers vs. Oakland, 10/20/19	FIVE TOUCHDOWN PASSES	5 tds, Jameis Winston @ New Orleans, 09/12/2
tds, Aaron Rodgers: (2, 38, 23, 3) vs. Chicago, 2/12/21	FOUR TOUCHDOWN PASSES	4 tds, Baker Mayfield: (19, 26, 2, 52) vs. Tampa Bay 12/17/23
8 tds, Jordan Love: (33, 25, 9) @ Minnesota, 12/31/23	THREE TOUCHDOWN PASSES	3 tds, Dak Prescott: (3, 5, 35) vs. Dallas, 11/13/22
Never Has Happened *	SEVEN INTERCEPTIONS THROWN	* Never Has Happened
S, Tom O'Malley vs. Detroit, 09/17/50	SIX INTERCEPTIONS THROWN	6, Don Horn vs. Denver, 09/26/7
ints, Brett Favre @ Cincinnati, 10/30/05	FIVE INTERCEPTIONS THROWN	5 ints, Russell Wilson vs. Seattle, 12/11/16
I ints, Brett Favre vs. Chicago, 12/25/05	FOUR INTERCEPTIONS THROWN	4 ints, Baker Mayfield vs. Cleveland, 12/25/2
ints, Jordan Love @ Las Vegas, 10/09/23	THREE INTERCEPTIONS THROWN	3 ints, Kirk Cousins vs. Minnesota, 01/01/2
ints, Jordan Love @ Pittsburgh, 11/12/23	TWO INTERCEPTIONS THROWN	2 ints, Justin Fields @ Chicago, 12/04/2
	RUSHING	
Never Has Happened *	300+ YARDS RUSHING	* Never Has Happened
218 yards, Ahman Green vs. Denver, 12/28/03	200+ YARDS RUSHING	210 yards, Adrian Peterson vs. Minnesota, 12/02/1
68 yards, Aaron Jones vs. Detroit, 09/20/20	150-199 YARDS RUSHING	157 yards, Jalen Hurts @ Philadelphia, 11/27/2
11 yards, Aaron Jones vs. Chicago, 01/07/24	100+ YARDS RUSHING	110 yards, Isiah Pacheco vs. Kansas City, 12/03/2
11 yards, Aaron Jones vs. Chicago, 01/07/24	100-149 YARDS RUSHING	110 yards, Isiah Pacheco vs. Kansas City, 12/03/2
06 yards/106 yards, DeShawn Wynn/Ryan Grant rs. Detroit, 12/28/08	TWO 100-YARD RUSHERS	157 yards/143 yards, Jalen Hurts/Miles Sanders € Philadelphia, 11/27/2
11 yards, Aaron Jones vs. Chicago, 01/07/24	75+ YARDS RUSHING	89 yards, Rachaad White vs. Tampa Bay, 12/17/2
3 yards, Aaron Jones vs. Tampa Bay, 12/17/23	50-74 YARDS RUSHING	71 yards, Tommy DeVito @ N.Y. Giants, 12/11/2
Never Has Happened *	FIVE TOUCHDOWNS RUSHING	* Never Has Happened
tds, Aaron Jones: (18, 3, 5, 1) @ Dallas, 10/06/19	FOUR TOUCHDOWNS RUSHING	4 tds, DeAngelo Williams: (1, 1, 1, 1) vs. Carolina 11/30/06
8 tds, Aaron Jones: (5, 1, 13) vs. Carolina, 11/10/19	THREE TOUCHDOWNS RUSHING	3 tds, David Montgomery: (3, 2, 1) vs. Detroit 09/28/2:
tds, AJ Dillon: (8, 1) vs. L.A. Rams, 12/19/22	TWO TOUCHDOWNS RUSHING	2 tds, Saquon Barkley: (5, 1) @ N.Y. Giants, 12/11/23
Brandon Jackson: (6, 4)/Ryan Grant: (3, 56) vs. Geattle, 12/27/09	TWO PLAYERS WITH TWO TDS RUSHING	Tony Dorsett (9, 33)/Robert Newhouse (14, 3) vs Dallas, 11/12/7
td, Edgar Bennett (3, 1, 13)/Reggie Cobb (9)/ Brett avre (36) @ Chicago, 10/31/94	THREE PLAYERS WITH ONE TD RUSHING	1 td, Alfred Anderson (8)/Ted Brown (12)/Darri Nelson (12) vs. Minnesota, 12/07/8
31 att., Ryan Grant vs. Indianapolis, 10/19/08	30+ RUSHING ATTEMPTS	32 att., David Montgomery vs. Detroit, 09/28/2
Never Has Happened *	40+ RUSHING ATTEMPTS	40 att., Shaun Alexander @ Seattle, 11/27/0
Never Has Happened *	400+ YARDS RUSHING (TEAM)	* Never Has Happened
303 yards, Green Bay 37, Baltimore Colts 14 @ Green Bay, 10/18/53	300+ YARDS RUSHING (TEAM)	363 yards, Philadelphia 40, Green Bay 33 @ Philadelphia, 11/27/2
207 yards, Green Bay 31, Dallas 28 vs. Dallas, 11/13/22	200+ YARDS RUSHING (TEAM)	363 yards, Philadelphia 40, Green Bay 33 @ Philadelphia, 11/27/2
	RECEIVING	
23 yards/115 yards, Marquez Valdes- cantling/Davante Adams @ Minnesota, 11/21/21	TWO 100-YARD RECEIVERS	143 yards/103 yards, Jaylen Waddle/Tyreek Hill € Miami, 12/25/2
12 yards, Jayden Reed vs. Chicago, 01/07/24	100+ YARDS RECEIVING	155 yards, Chris Godwin vs. Tampa Bay, 12/17/2
206 yards, Davante Adams @ Cincinnati, 10/10/21	200+ YARDS RECEIVING	226 yards, Amari Cooper @ Dallas, 10/06/19
Never Has Happened *	300+ YARDS RECEIVING	* Never Has Happened '
Never Has Happened *	FIVE TOUCHDOWN RECEPTIONS	* Never Has Happened

	THE LAST TIME	
3 tds, Christian Watson: (58, 39, 7) vs. Dallas, 11/13/22	THREE TOUCHDOWN RECEPTIONS	3 tds, Vincent Jackson: (23, 5, 29) @ San Diego 11/06/11
2 tds, Dontayvion Wicks: (10, 12) vs. Chicago, 01/07/24	TWO TOUCHDOWN RECEPTIONS	2 tds, DJ Chark Jr.: (11, 10) @ Carolina, 12/24/23
Randall Cobb: (22, 3)/Jordy Nelson: (3, 11) @ Chicago, 19/28/14	TWO PLAYERS WITH TWO TD RECEPTIONS	Hassan Jones (36, 17)/Steven Jordan (23, 2) @ Minnesota, 09/28/86
206 yards, Davante Adams @ Cincinnati, 10/10/21	150+ YARDS RECEIVING	155 yards, Chris Godwin vs. Tampa Bay, 12/17/23
10 , Robert Tonyan vs. N.Y. Jets, 10/16/22	10 OR MORE RECEPTIONS  COMBINED YARDS	10 , Chris Godwin vs. Tampa Bay, 12/17/23
111 yards/316 yards, Aaron Jones/Jordan Love vs. Chicago, 01/07/24	100-YARD RUSHER AND 300-YARD PASSER	108 yards/307 yards, Christian McCaffrey/Kyle Aller vs. Carolina, 11/10/19
12 yards/316 yards, Jayden Reed/Jordan Love vs. Chicago, 01/07/24	100-YARD RECEIVER AND 300-YARD PASSER	155 yards/381 yards, Chris Godwin/Baker Mayfield vs. Tampa Bay, 12/17/23
11 yards/112 yards, Aaron Jones/Jayden Reed vs. chicago, 01/07/24	100-YARD RUSHER AND 100-YARD RECEIVER	115 yards/150 yards, Tony Pollard/CeeDee Lamb vs Dallas, 11/13/22
11 yards/316 yards/112 yards, Aaron Jones/Jordan ove ayden Reed vs. Chicago, 01/07/24	100-YARD RUSHER, 300-YARD PASSER, 100-YARD RECEIVER	108 yards/307 yards/120 yards, Christiar McCaffrey/Kyle Aller DJ Moore vs. Carolina, 11/10/19
32 yards/178/128 yards, James Starks/James lones/Randall Cobb vs. Washington, 09/15/13	100-YARD RUSHER/TWO 100-YARD RECEIVERS	137 yards/116/102 yards, Rob Kelley/Pierre Garcon/Jamison Crowder @ Washington, 11/20/16
123/115 yards/385 yards, Marquez Valdes- Scantling/Davante Adams/Aaron Rodgers @ Minnesota, 11/21/21	TWO 100-YARD RECEIVERS/300-YARD PASSER	143/103 yards/310 yards, Jaylen Waddle/Tyreel Hill/Tua Tagovailoa @ Miami, 12/25/22
	DEFENSE	
77 yards, Quay Walker: (12:53) (Shotgun) 1-J Fields pass hort middle intended for 11-0 Mooney INTERCEPTED by 7- . Walker [97-K.Clark] at CHI 37. 7-Q. Walker for 37 yards, OUCHDOWN. PENALTY on GB-29-R. Douglas, Unsportsmanlike onduct, 15 yards, enforced between downs. @ Chicago, 99/10/23	INTERCEPTED PASS RETURNED FOR A TOUCHDOWN	40 yards, Jack Jones: (22) (No Huddle, Shotgun) 12- A. Rodgers pass short right intended for 13-A. Lazar. INTERCEPTED by 13-Ja. Jones at GB 40. 13-Ja. Jones for 46 yards, TOUCHDOWN. Vs. New England, 10/02/22
77 yards, Jonathan Owens: (2:23) (Shotqun) 16-J.Goff acked at DET 19 for -4 yards (5:2-R.Gary), FUMBLES (5:2-R.Gary), 25-R.Gary), REOVOREED by 68-34-J.Owens at DET 27 -4 Owens for 27 yards, TOUCHOWW. The Replay Official reviewed te tumble ruling, and the play was Upheld. The ruling on the field lands. @ Detroit, 11/23/23	FUMBLE RETURNED FOR A TOUCHDOWN	15 yards, Desmond Trufant: (14-17) (Shotgun) 12 A Rodgers sacked at 68 21 for -9 yards (44-V Bassley), FUMBLE: (44-V Bassley), FLOVERED by ATL2-17 (MARCHE) at 68 15, 21-D Trufant for 15 yards, TOUCHOOWN. The Replac Official reviewed the ackevant pass ruling, and the play was Uptheld. The ruling on the fleid stands. © Afflanta, 09/17/17
Iosiah Deguara: (:15) (Punt formation) 6-J.Gillan left end ran bi in End Zone for -3 yards, SAFETY (81-J. Deguara). Penalty on 1976-27-J. Pinnock, Offensive Holding, declined. vs. N.Y. Jants, 10/09/22	SAFETY SCORED	Mark Barron: (2:54) 33-A.Jones up the middle tackled in En Zone for -1 yards, SAFETY (26-M.Barron). @ L.A. Rams 10/28/11
Green Bay 17, Seattle 0 vs. Seattle, 11/14/21	SHUTOUT	Detroit 31, Green Bay 0 vs. Detroit, 12/30/18
Never Has Happened *	SIX-SACK GAME	* Never Has Happened
.0 sk, Vonnie Holliday vs. Buffalo, 12/22/02	FIVE-SACK GAME	5.0 sk, Antwan Odom vs. Cincinnati, 09/20/09
.0 sk, Kabeer Gbaja-Biamila @ Chicago, 01/02/05	FOUR-SACK GAME	4.0 sk, Chris Clemons @ Seattle, 09/24/1:
.0 sk, Rashan Gary @ Detroit, 11/23/23	THREE-SACK GAME	3.0 sk, Ezekiel Ansah @ Detroit, 12/31/1
2.0 sk, Kenny Clark vs. Tampa Bay, 12/17/23	TWO-SACK GAME	2.0 sk, Khalil Mack vs. L.A. Chargers, 11/19/2
Never Has Happened *	TWO INTERCEPTIONS BY TEAMMATES	Deltha O'Neal: (0, 21)/Odell Thurman: (0, 10) © Cincinnati, 10/30/08
fr, Morgan Burnett @ Detroit, 11/28/13	TWO OPPONENT FUMBLE RECOVERIES	2 fr, Eric Kendricks @ Minnesota, 12/23/1
5t yards, Darnell Savage vs. Minnesota, 01/01/23	70+ YARD INTERCEPTION RETURN	75t yards, William Jackson III vs. Cincinnati 09/24/17
ints, Rudy Ford vs. Dallas, 11/13/22	TWO INTERCEPTIONS	2 ints, Robert Spillane @ Las Vegas, 10/09/2
ints, Tom Flynn vs. Detroit, 10/28/84	THREE INTERCEPTIONS	3 ints, Vencie Glenn @ Minnesota, 12/27/9
ints, Willie Buchanon @ San Diego, 09/24/78	FOUR INTERCEPTIONS	* Never Has Happened
4 yards, Detroit 40, Green Bay 10 @ Detroit, 1/28/13	LESS THAN 25 RUSHING YARDS	16 yards, Green Bay 20, Tampa Bay 3 @ Tampa Bay 12/21/1-
7 yards, Detroit 34, Green Bay 20 vs. Detroit, 9/28/23	LESS THAN 50 RUSHING YARDS	34 yards, Green Bay 14, Tampa Bay 12 @ Tampa Bay, 09/25/23
5 yards, Green Bay 17, Chicago 9 vs. Chicago, 11/07/24	LESS THAN 100 RUSHING YARDS	60 yards, Tampa Bay 34, Green Bay 20 vs. Tampa Bay, 12/17/23
Never Has Happened *	LESS THAN 50 NET PASSING YARDS	48 yards, Green Bay 27, Chicago 10 vs. Chicago 09/18/2:
96 yards, Green Bay 24, Carolina 16 vs. Carolina, 2/19/20	LESS THAN 100 NET PASSING YARDS	84 yards, Green Bay 24, L.A. Rams 12 vs. L.A Rams, 12/19/2:
40 yards, Atlanta 25, Green Bay 24 @ Atlanta, 19/17/23	LESS THAN 150 NET PASSING YARDS	117 yards, Green Bay 17, Chicago 9 vs. Chicago 01/07/24
139 yards, Green Bay 23, Minnesota 10 @ Minnesota, 12/23/19	LESS THAN 150 YARDS NET OFFENSE	140 yards, Denver 29, Green Bay 10 @ Denver 11/01/15

#### THE LAST TIME

192 yards, Green Bay 17, Chicago 9 vs. Chicago, 01/07/24	LESS THAN 200 YARDS NET OFFENSE	198 yards, San Francisco 37, Green Bay 8 @ San Francisco, 11/24/19
192 yards, Green Bay 17, Chicago 9 vs. Chicago, 01/07/24	LESS THAN 300 YARDS NET OFFENSE	270 yards, Minnesota 24, Green Bay 10 vs. Minnesota, 10/29/23
3 to, Green Bay 29, Detroit 22 @ Detroit, 11/23/23	FORCED THREE-PLUS TURNOVERS	3 to, N.Y. Giants 24, Green Bay 22 @ N.Y. Giants, 12/11/23
4 to, Indianapolis 34, Green Bay 31 @ Indianapolis, 11/22/20	FORCED FOUR-PLUS TURNOVERS	4 to, Green Bay 41, Minnesota 17 vs. Minnesota, 01/01/23
5 to, Baltimore 23, Green Bay 0 vs. Baltimore, 11/19/17	FORCED FIVE-PLUS TURNOVERS	6 to, Green Bay 38, Seattle 10 vs. Seattle, 12/11/16
1 to, Green Bay 17, Chicago 9 vs. Chicago, 01/07/24	AT LEAST ONE TURNOVER	2 to, Green Bay 33, Minnesota 10 @ Minnesota, 12/31/23
	SPECIAL TEAMS	
105 yards, Keisean Nixon: 1-6. Joseph kicks 70 yards from MIN 35 to GB -5. 25-K. Nixon for 105 yards, TOUCHDOWN. VS. Minnesota, 01/01/23	KICKOFF RETURNED FOR A TOUCHDOWN	99 yards, Andre Roberts: 2-M.Crosby kicks 64 yards from GB 35 to NYJ 1. 19-A.Roberts for 99 yards, TOUCHDOWN. @ N.Y. Jets, 12/23/18
55 yards, Micah Hyde: (5:04) 6-S.Martin punts 45 yards to 58 45, Center-48-D.Muhlbach. 33-M.Hyde for 55 yards, TOUCHDOWN. vs. Detroit, 12/28/14	PUNT RETURNED FOR A TOUCHDOWN	76 yards, Rashid Shaheed: (10:47) 19-D.Whelan punts 40 yards to NO 24, Center-42-M.Orzech. 22-R.Shaheed for 76 yards, TOUCHDOWN. vs. New Orleans, 09/24/23
57 yards, Willie Buchanon (Chester Marcol, Kicker) @ New Orleans, 12/17/72	BLOCKED FIELD GOAL RETURNED FOR A TOUCHDOWN	61 yards, Shawn Springs: (8:10) R.Longwell 50 yard field goal is BLOCKED (L.King), Center-R.Davis, Holder-M.Hasselbeck, RECOVERED by SEA-S.Springs at SEA 39. S.Springs for 61 yards, TOUCHDOWN. vs. Seattle, 11/01/99
Geronimo Allison: (7:33) 6-M.Wile punt is BLOCKED by 81- G.Allison, Center-47-K.McDermott, RECOVERED by GB-37- J.Jackson at MIN -1. TOUCHDOWN. vs. Minnesota, 09/16/18	BLOCKED PUNT RETURNED FOR A TOUCHDOWN	Micheal Clemons: (5:52) 16-P.O'Donnell punt is BLOCKED by 72-M.Clemons, Center-56-J.Coco, RECOVERED by NYJ-39- W.Parks at GB 20. 39-W.Parks for 20 yards, TOUCHDOWN. Vs. N.Y. Jets, 10/16/22
53 yards, Anders Carlson: (7:56) 17-A.Carlson 53 yard field goal is GOOD, Center-42-M.Orzech, Holder-19-D.Whelan. @ Carolina, 12/24/23	MADE FIELD GOAL OF 50 YARDS OR LONGER	50 yards, Cairo Santos: (8:59) 8-C.Santos 50 yard field goal is GOOD, Center-48-P.Scales, Holder-16-T.Gill. vs. Chicago, 01/07/24
47 yards, Mason Crosby: (15:00) 2-M.Crosby 47 yard field goal is BLOCKED (95-0.Williams), Center-56-J.Coco, Holder-16-0.O'Donnell. vs. N.Y. Jets, 10/16/22	BLOCKED FIELD GOAL	44 yards, Greg Joseph: (9:50) 1-6.Joseph 44 yard field goal is BLOCKED (94-K.Brooks), Center-42-A.DePaola, Holder-14- R.Wright, RECOVERED by GB-34-J.Dwens at GB 21. 34-J.Dwens pushed ob at GB 44 for 23 yards (1-6.Joseph). VS. Minnesota, 10/29/23
Pat O'Donnell: (11:59) 16-P.O'Donnell punt is BLOCKED by 4-1.Metellus, Center-56-J.Coco, recovered by GB-6-D.Leavitt at 68 4.6-D.Leavitt to GB 1 for -3 yards (91-P.Jones). VS. Minnesota, 01/01/23	BLOCKED PUNT	Matt Wile: (7:33) 6-M.Wile punt is BLOCKED by 81-G.Allison, Center-47-K.McDermott, RECOVERED by GB-37-J.Jackson at MIN -1. TOUCHDOWN. vs. Minnesota, 09/16/18
Green Bay 17, Chicago 9 Vs. Chicago, 01/07/24	NO PUNTS	Green Bay 24, Washington 10 vs. Washington, 10/24/21
Anders Carlson: 17-A.Carlson extra point is No Good, Wide .eft, Center-42-M.Orzech, Holder-19-D.Whelan. @ Minnesota, 12/31/23	MISSED POINT AFTER TOUCHDOWN ATTEMPT	Eddy Piñeiro/Eddy Piñeiro: 4-E.Pineiro extra point is No Good, Wide Left, Center-44-J.Jansen, Holder-10-J.Hekker.4- E.Pineiro extra point is No Good, Wide Left, Center-44-J.Jansen, Holder-10-J.Hekker. @ Carolina, 12/24/23
Dan Bailey [Tony Brown blocked]: 5-D.Bailey extra point s Blocked (28-T.Brown), Center-58-A.Cutting, Holder-2- 3.Colquitt. vs. Minnesota, 09/15/19	POINT AFTER TOUCHDOWN ATTEMPT BLOCKED	Anders Carlson [Patrick Peterson blocked]: 17- A.Carlson extra point is Blocked (20-P.Peterson), Center-42- M.Orzech, Holder-19-D.Whelan. @ Pittsburgh, 11/12/23
Jermaine Whitehead: 2-M.Crosby kicks onside 14 yards from 3B 35 to GB 49. RECOVERED by GB-35-J.Whitehead. @ Detroit, 12/31/17	SUCCESSFUL ONSIDE KICK	Khalil Herbert: 2-C.Santos kicks onside 19 yards from CHI 35 to GB 46. RECOVERED by CHI-24-K.Herbert. Vs. Chicago, 12/12/21
4 fg, Mason Crosby: (36, 46, 28, 26) @ Miami, 12/25/22	FOUR FIELD GOALS	4 fg, Wil Lutz: (32, 29, 35, 52) @ Denver, 10/22/23
5 fg, Mason Crosby: (37, 40, 31, 48, 36) vs. Minnesota, 09/16/18	FIVE FIELD GOALS	5 fg, Matt Prater: (26, 22, 41, 51, 54) vs. Detroit, 10/14/19
* Never Has Happened *	SIX FIELD GOALS	* Never Has Happened *
53 yards, Anders Carlson: (:22) 17-A.Carlson 32 yard field goal is GOOD, Center-42-M.Orzech, Holder-19-D.Whelan. @ Carolina, 12/24/23	50-59 YARD FIELD GOAL	50 yards, Cairo Santos: (13:07) 8-C.Santos 35 yard field goal is GOOD, Center-48-P.Scales, Holder-16-T.Gill. vs. Chicago, 01/07/24
* Never Has Happened *	60+ YARD FIELD GOAL	63 yards, David Akers: (:02) 2-D.Akers 63 yard field goal is GOOD, Center-86-B.Jennings, Holder-4-A.Lee. vs. San Francisco, 09/09/12
3 fg, Anders Carlson: (36, 32, 48) @ N.Y. Giants, 12/11/23	THREE FIELD GOALS	3 fg, Cairo Santos: (50, 39, 35) vs. Chicago, 01/07/24
65 yards, Trevor Davis @ Cleveland, 12/10/17	50-69 YARD PUNT RETURN	62t yards, Devin Hester @ Chicago, 09/27/10
75t yards, Micah Hyde vs. Philadelphia, 11/16/14	70-89 YARD PUNT RETURN	76t yards, Rashid Shaheed vs. New Orleans, 09/24/23
93t yards, Micah Hyde @ Minnesota, 10/27/13	90+ YARD PUNT RETURN	97t yards, Jakeem Grant Sr. vs. Chicago, 12/12/21
61 yds, Daniel Whelan vs. L.A. Chargers, 11/19/23	60-69 YARD PUNT	68 yds, Ryan Wright @ Minnesota, 12/31/23
72 yds, Pat O'Donnell vs. Chicago, 09/18/22	70+ YARD PUNT	73 yds, Jon Ryan @ Seattle, 09/24/12
10 punts, Jon Ryan vs. New England, 11/19/06	PUNTED 10+ TIMES	10 punts, Chris Kluwe vs. Minnesota, 12/21/06
51 yards, Keisean Nixon vs. L.A. Rams, 11/05/23	50-69 YARD KICKOFF RETURN	68 yards, Trenton Cannon @ San Francisco, 09/26/21

### THE LAST TIME

70 yards, Jeff Janis @ Minnesota, 11/22/15	70-89 YARD KICKOFF RETURN	71 yards, Jamal Agnew @ Detroit, 12/13/20
105t yards, Keisean Nixon vs. Minnesota, 01/01/23	90+ YARD KICKOFF RETURN	99t yards, Andre Roberts @ N.Y. Jets, 12/23/18
	TEAM/MISCELLANEOUS	
432 yards, Green Bay 432, Chicago 192 vs. Chicago, 01/07/24	400+ TOTAL YARDS OF OFFENSE	452 yards, Tampa Bay 452, Green Bay 321 vs. Tampa Bay, 12/17/23
522 yards, Green Bay 522, Minnesota 382 @ Minnesota, 09/13/20	500+ TOTAL YARDS OF OFFENSE	500 yards, Philadelphia 500, Green Bay 342 @ Philadelphia, 11/27/22
ST: (5-33) (Shotgun) K Cousins pass short middle intended for T-Hockenson INTERCEPTED by D Savage (R Douglas) at 68 25. D Savage for 75 yask, TOUCHODWO MEP: (15:00) A Dillon left tackle for 2 yards, TOUCHODWO M.DEF: (9:31) A Rodgers scandber girpt end for 2 yards, TOUCHODWN DEF: (2-48) (Shotgun) A Rodgers pass deep right to R.Tonyan for 21 yards, TOUCHODWN DEF: (2-0.0sept hicks? 7) yards from MIN 35 to 68 -5. K.Mixon for 105 yards, TOUCHODWN. PS: Australia Control of 105 yards, TOUCHODWN. Vs. Minnesota, 01/01/23	TOUCHDOWN ON OFFENSE, DEFENSE AND SPECIAL TEAMS	ST: (8-52) (Shotgun) J.Freeman pass short right to D.Ward for 6 yards, T0UCHD0WM ST: (11:44) (Shotgun) J.Freeman pass left to K.Winslow for 7 yards, T0UCHD0WM ST: (420) (Shotgun) J.Freeman pass short right to S.Stroughter for 7 yards, T0UCHD0WN DF: (52) (Shotgun) A.Rodgers pass deep left intended for D.Driver INTERCEPTED by T.Jackson at 68 35. T.Jackson for 35 yards, T0UCHD0WN DF: (1209) (Punt formation) J.Kapinos punt is BLOCKED by G.Hayes, Centerbour Company (1998) (1998) (1998) (1998) (1998) (1998) (1998) (1998) (1998) (1998) (1998) (1998) (1998) (1998) (1998) (1998) (1998) (1998) (1998) (1998) (1998) (1998) (1998) (1998) (1998) (1998) (1998) (1998) (1998) (1998) (1998) (1998) (1998) (1998) (1998) (1998) (1998) (1998) (1998) (1998) (1998) (1998) (1998) (1998) (1998) (1998) (1998) (1998) (1998) (1998) (1998) (1998) (1998) (1998) (1998) (1998) (1998) (1998) (1998) (1998) (1998) (1998) (1998) (1998) (1998) (1998) (1998) (1998) (1998) (1998) (1998) (1998) (1998) (1998) (1998) (1998) (1998) (1998) (1998) (1998) (1998) (1998) (1998) (1998) (1998) (1998) (1998) (1998) (1998) (1998) (1998) (1998) (1998) (1998) (1998) (1998) (1998) (1998) (1998) (1998) (1998) (1998) (1998) (1998) (1998) (1998) (1998) (1998) (1998) (1998) (1998) (1998) (1998) (1998) (1998) (1998) (1998) (1998) (1998) (1998) (1998) (1998) (1998) (1998) (1998) (1998) (1998) (1998) (1998) (1998) (1998) (1998) (1998) (1998) (1998) (1998) (1998) (1998) (1998) (1998) (1998) (1998) (1998) (1998) (1998) (1998) (1998) (1998) (1998) (1998) (1998) (1998) (1998) (1998) (1998) (1998) (1998) (1998) (1998) (1998) (1998) (1998) (1998) (1998) (1998) (1998) (1998) (1998) (1998) (1998) (1998) (1998) (1998) (1998) (1998) (1998) (1998) (1998) (1998) (1998) (1998) (1998) (1998) (1998) (1998) (1998) (1998) (1998) (1998) (1998) (1998) (1998) (1998) (1998) (1998) (1998) (1998) (1998) (1998) (1998) (1998) (1998) (1998) (1998) (1998) (1998) (1998) (1998) (1998) (1998) (1998) (1998) (1998) (1998) (1998) (1998) (1998) (1998) (1998) (1998) (1998) (1998) (1998) (1998) (1998) (1998)
Jordan Love: TWO-POINT CONVERSION ATTEMPT. 10-J.Love pass to 11-J.Reed is complete. ATTEMPT SUCCEEDS. VS. Detroit, 09/28/23	MADE TWO-POINT CONVERSION	Raheem Blackshear: TWO-POINT CONVERSION ATTEMPT. 3-R.Blackshear rushes left end. ATTEMPT SUCCEEDS. @ Carolina, 12/24/23
Jayden Reed: TWO-POINT CONVERSION ATTEMPT. 11-J. Reec rushes left end. ATTEMPT FAILS. @ N.Y. Giants, 12/11/23	FAILED TWO-POINT CONVERSION	Isiah Pacheco: TWO-POINT CONVERSION ATTEMPT. 10- I.Pacheco rushes left end. ATTEMPT FAILS. vs. Kansas City, 12/03/23
Green Bay 53, Philadelphia 20 vs. Philadelphia, 11/16/14	50+ POINTS	New Orleans 51, Green Bay 29 @ New Orleans, 11/24/08
Green Bay 41, Minnesota 17 vs. Minnesota, 01/01/23	40+ POINTS	Philadelphia 40, Green Bay 33 @ Philadelphia, 11/27/22
Green Bay 31, Dallas 28 vs. Dallas, 11/13/22	OVERTIME WIN	Indianapolis 34, Green Bay 31 @ Indianapolis, 11/22/20
Indianapolis 34, Green Bay 31 @ Indianapolis, 11/22/20	OVERTIME LOSS	Green Bay 31, Dallas 28 vs. Dallas, 11/13/22
Minnesota 29, Green Bay 29 vs. Minnesota, 09/16/18	OVERTIME TIE	Minnesota 29, Green Bay 29 vs. Minnesota, 09/16/18
Green Bay 20, Detroit 6 @ Detroit, 11/23/23	20 FIRST-QUARTER POINTS	Tennessee 21, Green Bay 0 @ Tennessee, 11/13/16
Green Bay 21, Chicago 0 vs. Chicago, 09/18/22	20 SECOND-QUARTER POINTS	Chicago 24, Green Bay 21 VS. Chicago, 12/12/21
Green Bay 20, Minnesota 0 @ Minnesota, 10/23/11	20 THIRD-QUARTER POINTS	Arizona 21, Green Bay 8 @ Arizona, 12/27/15
Green Bay 21, Chicago 3 VS. Chicago, 09/09/18	20 FOURTH-QUARTER POINTS	Minnesota 24, Green Bay 14 @ Minnesota, 09/13/20
Green Bay 17, Seattle 0 vs. Seattle, 11/14/21	SHUTOUT AT HOME	Detroit 31, Green Bay 0 vs. Detroit, 12/30/18
Green Bay 9, N.Y. Jets 0 @ N.Y. Jets, 10/31/10	SHUTOUT ON THE ROAD	* Never Has Happened *
Green Bay 31, Dallas 28 vs. Dallas, 11/13/22	OVERTIME WIN AT HOME	Miami 23, Green Bay 20 VS. Miami, 10/17/10
Green Bay 25, Cincinnati 22 @ Cincinnati, 10/10/21	OVERTIME WIN ON THE ROAD	Indianapolis 34, Green Bay 31 @ Indianapolis, 11/22/20
11 pen, Minnesota 24, Green Bay 10 vs. Minnesota, 10/29/23	10 PENALTIES	11 pen, Green Bay 34, Dallas 24 @ Dallas, 10/06/19
0 pen, Detroit 37, Green Bay 30 @ Detroit, 01/09/22	NO PENALTIES	0 pen, Tampa Bay 38, Green Bay 10 @ Tampa Bay, 10/18/20
0 to, Green Bay 33, Carolina 30 @ Carolina, 12/24/23	NO TURNOVERS	0 to, Green Bay 17, Chicago 9 vs. Chicago, 01/07/24
3 td, Green Bay 27, Kansas City 19 (7-17) R. Newman reported in as eligible. J.Love pass short right to 8.5ms for 1 yard, TOUCHDOWN. (10-44) (Shotgun) J.Love pass short middle to C. Watson for 9 yards, TOUCHDOWN). to (5-28) (Shotgun) J.Love pass short right to C. Watson for 9 yards, TOUCHDOWN. Expansion of the pass short right was considered to the control of the pass short right to (C. Watson for 12 yards, TOUCHDOWN. Penalty on KC-L. Sneed, Deltensive Holding, declined. vs. Kansas (City, 12/03/23)	THREE TOTAL TOUCHDOWNS	3 td, N.Y. Giants 24, Green Bay 22 (12:00) S.Barkley left end for 5 yards, TOUCHDOWS, (11:27) S.Barkley right tackle for 1 yard, TOUCHDOWN. (1:35) (Shotgun) T.DeVito pass short right to I.Hodgins for 8 yards, TOUCHDOWN. @ N.Y. Giants. 12/11/23
4 td, Green Bay 33, Minnesota 10 (5-15) (Shotquin) J.Love pass deep middle to J.Reed for 33 yards, T0UCHDOWN. (4-02) (Shotquin) J.Love left end for 2 yards, T0UCHDOWN. (17) (Shotquin) J.Love pass short middle to J.Reed for 25 yards, T0UCHDOWN. (54) (Shotquin) J.Love pass short right to B.Melton for 9 yards, T0UCHDOWN. @ Minnesota, 12/31/23	FOUR TOTAL TOUCHDOWNS	4 td, Green Bay 33, Carolina 30 (10:38) I.Smith-Marsette right end for 20 yards, TOUCHDOWN.  (5:14) C.Hubbard left guard for 4 yards, TOUCHDOWN.  (7:18) (Shotgun) B Young pass short middle to D.Chark for 11 yards, TOUCHDOWN.  (4:12) (Shotgun) B Young pass short right to D.Chark for 10 yards, TOUCHDOWN. @ Carolina, D.Chark for 10 yards, TOUCHDOWN.
41:16 TOP, Green Bay 43, Minnesota 34 @ Minnesota, 09/13/20	OVER 40:00 TIME OF POSSESSION (NON-OT)	40:26 TOP, Detroit 40, Green Bay 10 @ Detroit, 11/28/13
@ Minnesota, 12/31/23	NO SACKS/NO INTERCEPTIONS ALLOWED	@ N.Y. Giants, 12/11/23
(7, 7, 14, 7 Points), Green Bay 35, Detroit 17 vs. Detroit, 09/20/21	SCORE TOUCHDOWN IN EACH QUARTER	(7, 7, 6, 7 Points), Tennessee 27, Green Bay 17 vs. Tennessee, 11/17/22
31 (first half), Green Bay 34, Detroit 27 vs. Detroit,	30 ONE-HALF POINTS	35 (first half), Tennessee 47, Green Bay 25 @
09/25/16		Tennessee, 11/13/16

				***			
DATE	POS.	PLAYER	TRANSACTION	7/28	LB	Jonathan Garvin	Released
1/10	СВ	Tyrell Ford	Signed	7/31	С	James Empey	Claimed off waivers from the
1/10	K	Parker White	Signed	0.14		0	Tennessee Titans
1/10	TE	Austin Allen	Signed	8/1	G	Chuck Filiaga	Released Released
1/10	WR	Jeff Cotton	Signed	8/1	TE WR	Dre Miller	Signed
1/10	T QB	Jean Delance Danny Etling	Signed Signed	8/2	C	Cole Schneider	Signed
1/10	CB	Benjie Franklin	Signed	8/2	LB	La'Darius Hamilton	Released
1/10	RB	Tyler Goodson	Signed	8/3	LB	Arron Mosby	Claimed off waivers from the
1/10	TE	Nick Guggemos	Signed				Carolina Panthers
1/10	LB	La'Darius Hamilton	Signed	8/6	QB	Danny Etling	Released
1/10	DL	Chris Slayton	Signed	8/7	RB	Nate McCrary	Signed
1/10	CB	Kiondre Thomas	Signed	8/21	TE	Tyler Davis	Placed on injured reserve
1/10	S	James Wiggins	Signed	8/21	LB	Marvin Pierre Eliiah Hamilton	Signed
3/15	TE	Tyler Davis	Re-signed	8/22	CB C/G	Jake Hanson	Signed Waived/injured
3/15	CB	Keisean Nixon	Re-signed	8/28	P	Pat O'Donnell	Released
3/17	S	Tarvarius Moore	Signed	8/29	TE	Austin Allen	Released
3/17	LS CB	Matt Orzech	Signed	8/29	CB	Corey Ballentine	Released
3/20	S	Corey Ballentine Rudy Ford	Re-signed Re-signed	8/29	LB	Keshawn Banks	Released
3/23	LB	Justin Hollins	Re-signed	8/29	WR	Jadakis Bonds	Released
3/27	LB	Eric Wilson	Re-signed	8/29	WR	Cody Chrest	Released
4/4	S	Dallin Leavitt	Re-signed	8/29	T	Jean Delance	Released
4/26	QB	Aaron Rodgers	Traded to the New York Jets	8/29	WR	Grant DuBose	Released
5/3	QB	Jordan Love	Signed contract extension	8/29	С	James Empey	Released
5/5	LB	Keshawn Banks	Signed	8/29	CB	Tyrell Ford	Released
5/5	DL	Karl Brooks	Signed	8/29	S	Innis Gaines	Released Weiwed/injured
5/5	K	Anders Carlson	Signed	8/29	RB CB	Tyler Goodson Elijah Hamilton	Waived/injured Released
5/5	QB	Sean Clifford	Signed	8/29	LS	Broughton Hatcher	Waived/injured
5/5	LB	Brenton Cox Jr.	Signed	8/29	CB	William Hooper	Released
5/5	G	Chuck Filiaga	Signed	8/29	CB	Shemar Jean-Charles	Released
5/5 5/5	WR S	Malik Heath	Signed Signed	8/29	DL	Jason Lewan	Released
5/5	DL	Anthony Johnson Jr. Jason Lewan	Signed	8/29	RB	Nate McCrary	Released
5/5	TE	Camren McDonald	Signed	8/29	QB	Alex McGough	Released
5/5	RB	Lew Nichols	Signed	8/29	WR	Bo Melton	Released
5/5	LB	Kenneth Odumegwu	Allocated as part of the NFL	8/29	WR	Dre Miller	Released
			International Player Pathway	8/29	S	Tarvarius Moore	Placed on injured reserve
F /F	- FD	Hanni Dannan	program	8/29	LB	Arron Mosby	Released
5/5 5/5	FB LB	Henry Pearson Jimmy Phillips Jr.	Signed Signed	8/29	DL RB	Antonio Moultrie Lew Nichols	Released Waived/injured
5/5	S	Benny Sapp III	Signed	8/29	LB	Kenneth Odumegwu	Released
5/5	T	Kadeem Telfort	Signed	8/29	LS	Matt Orzech	Released
5/5	CB	Carrington Valentine	Signed	8/29	FB	Henry Pearson	Released
5/5	WR	Duece Watts	Signed	8/29	LB	Jimmy Phillips Jr.	Released
5/5	WR	Dontayvion Wicks	Signed	8/29	LB	Marvin Pierre	Released
5/5	DL	Colby Wooden	Signed	8/29	S	Benny Sapp III	Released
5/8	LS	Jack Coco	Released	8/29	С	Cole Schneider	Released
5/8	WR	Grant DuBose	Signed	8/29	DL	Chris Slayton	Released
5/8 5/8	LS CB	Broughton Hatcher William Hooper	Signed	8/29	CB	Eric Stokes	Placed on reserve/physically unable to perform
5/8	DL	Antonio Moultrie	Signed Signed	8/29	RB	Patrick Taylor	Released
5/12	S	Jonathan Owens	Signed	8/29	T	Kadeem Telfort	Released
5/15	S	James Wiggins	Released	8/29	СВ	Kiondre Thomas	Released
5/17	CB	Benjie Franklin	Released	8/29	WR	Duece Watts	Released
5/17	TE	Tucker Kraft	Signed	8/30	TE	Austin Allen	Signed to practice squad
5/17	С	DJ Scaife	Claimed off waivers from the	8/30	СВ	Corey Ballentine	Signed to practice squad
			Miami Dolphins	8/30	LB	Keshawn Banks	Signed to practice squad
5/17	P	Daniel Whelan	Signed	8/30	LB	Tariq Carpenter	Released
5/22	K	Parker White	Released	8/30	WR	Grant DuBose	Signed to practice squad
5/22	RB	Emanuel Wilson Jadakis Bonds	Signed Signed	8/30	C	James Empey	Signed to practice squad
5/23	WR TE	Nick Guggemos	Released	8/30	DL S	Jonathan Ford Innis Gaines	Released Signed to practice squad
6/27	LB	Lukas Van Ness	Signed	8/30	QB	Alex McGough	Signed to practice squad
7/19	QB	Alex McGough	Signed	8/30	WR	Bo Melton	Signed to practice squad
7/19	TE	Luke Musgrave	Signed	8/30	LB	Arron Mosby	Signed to practice squad
7/19	С	DJ Scaife	Released	8/30	LB	Kenneth Odumegwu	Signed to practice squad
7/20	WR	Jayden Reed	Signed	8/30	FB	Henry Pearson	Signed to practice squad
7/26	WR	Cody Chrest	Signed	8/30	S	Benny Sapp III	Signed to practice squad
7/26	WR	Jeff Cotton	Waived/injured	8/30	DL	Chris Slayton	Signed to practice squad

## TRANSACTIONS BY DATE

			7.00			100	
8/30	RB	Patrick Taylor	Signed to practice squad	11/20		Christian Young	Released from practice squad
8/30	T	Kadeem Telfort	Signed to practice squad	11/22	WR	Bo Melton	Signed to active roster from practice squad
8/30	CB	Kiondre Thomas	Signed to practice squad	11/22	TF	Luke Musgrave	Placed on injured reserve
8/31	S	Zayne Anderson	Claimed off waivers from the Buffalo Bills	11/22		Henry Pearson	Elevated from the practice squad
8/31	LS	Matt Orzech	Signed			,	to the active roster for gameday
8/31	TE	Ben Sims	Claimed off waivers from the	11/22	RB	James Robinson	Signed to active roster from practice squad
8/31	T	Luke Tenuta	Minnesota Vikings Placed on injured reserve	11/22	S	Benny Sapp III	Elevated from the practice squad
8/31	LB	Kristian Welch	Signed to practice squad	11/22	DD	Emanuel Wilson	to the active roster for gameday  Placed on injured reserve
9/1	DL	Jonathan Ford	Signed to practice squad	11/27		Bo Melton	Released
9/1	С	James Empey	Released from practice squad	11/27		James Robinson	Released
9/9	S	Innis Gaines	Elevated from the practice squad to the active roster for gameday	11/28		Anthony Johnson	Released from practice squad
9/9	RB	Patrick Taylor	Elevated from the practice squad	11/28		Joel Wilson Bo Melton	Signed to practice squad Signed to practice squad
0/40	TE	Accession Allera	to the active roster for gameday	11/29		James Robinson	Signed to practice squad
9/12	TE OL	Austin Allen Michael Jordan	Released from practice squad	12/2		Henry Pearson	Elevated from the practice squad
9/16	S	Innis Gaines	Signed to practice squad Elevated from the practice squad	12/2		Tioniy i oaroon	to the active roster for gameday
			to the active roster for gameday	12/2	RB	James Robinson	Elevated from the practice squad to the active roster for gameday
9/16	RB	Patrick Taylor	Elevated from the practice squad to the active roster for gameday	12/2	S	Darnell Savage	Activated off injured reserve
9/23	СВ	Corey Ballentine	Elevated from the practice squad	12/5	RB	Kenyan Drake	Signed to practice squad
9/23	RB	Patrick Taylor	to the active roster for gameday  Elevated from the practice squad	12/5	СВ	David Long Jr.	Claimed off waivers from the Carolina Panthers
9/23	ΝD	ratiick rayioi	to the active roster for gameday	12/5	RB	James Robinson	Released from practice squad
9/28	T	David Bakhtiari	Placed on injured reserve	12/11	RB	Kenyan Drake	Elevated from the practice squad
9/28	СВ	Corey Ballentine	Elevated from the practice squad				to the active roster for gameday
			to the active roster for gameday	12/12		Austin Ajiake	Released from practice squad
9/28	CB	Kiondre Thomas	Elevated from the practice squad	12/12		Kyu Blu Kelly	Released
9/28	LB	Kristian Welch	Signed to active roster from	12/12 12/16		Thyrick Pitts Kenyan Drake	Signed to practice squad  Elevated from the practice squad
10/0	I D	Obviotion Vouse	practice squad				to the active roster for gameday
10/3	LB CB	Christian Young Corey Ballentine	Signed to practice squad Elevated from the practice squad	12/16	WR	Bo Melton	Elevated from the practice squad to the active roster for gameday
1010			to the active roster for gameday	12/16		Eric Stokes	Activated off injured reserve
10/9	LB RB	Justin Hollins Patrick Taylor	Released Signed to active roster from	12/23	WR	Bo Melton	Elevated from the practice squad to the active roster for gameday
			practice squad	12/23	S	Benny Sapp III	Elevated from the practice squad
10/10		Justin Hollins Patrick Taylor	Signed Released	12/27	CD	Jaire Alexander	to the active roster for gameday  Placed on the reserve/suspended
10/17		Anthony Johnson	Signed to practice squad	12/21	OD	Jane Alexander	list by the club for one game
10/17		James Robinson	Signed to practice squad	12/30	WR	Bo Melton	Elevated from the practice squad
10/17		Kiondre Thomas	Released from practice squad				to the active roster for gameday
10/21	LB	Justin Hollins	Released	12/30	S	Benny Sapp III	Signed to active roster from
10/21	CB	Eric Stokes	Activated off of reserve/physically	12/30	CR	Eric Stokes	practice squad  Placed on injured reserve
10/05	CD.	Caran Dallantina	unable to perform	1/1	S	Tyler Coyle	Signed to practice squad
10/25		Corey Ballentine	Signed to active roster from practice squad	1/1	WR	Bo Melton	Signed to active roster from practice squad
10/25		Zyon Gilbert	Signed to practice squad	1/1	WR	Samori Toure	Placed on injured reserve
10/25	CB	Robert Rochell	Signed off the Carolina Panthers' practice squad	1/2	СВ	Anthony Johnson	Signed to practice squad
10/25	S	Darnell Savage	Placed on injured reserve	1/6	WR	Grant DuBose	Elevated from the practice squad
10/25	СВ	Eric Stokes	Placed on injured reserve				to the active roster for gameday
10/30	LB	Rashan Gary	Signed contract extension	1/6	S	Rudy Ford	Placed on injured reserve
10/31	СВ	Rasul Douglas	Traded to the Buffalo Bills	1/6	CB	David Long Jr.	Released
11/4	S	Innis Gaines	Elevated from the practice squad	1/6	TE RB	Luke Musgrave Emanuel Wilson	Activated off injured reserve  Activated off injured reserve
11/6	DD	Ellis Merriweather	to the active roster for gameday  Signed to practice squad	1/12	RB	Kenyan Drake	Released from practice squad
11/6		James Robinson	Released from practice squad	1/12	CB	David Long Jr.	Signed to practice squad
11/11		Innis Gaines	Signed to active roster from	1/13	СВ	David Long Jr.	Elevated from the practice squad
			practice squad	1/16	LB	Deslin Alexandre	to the active roster for gameday Signed to a future/reserve
11/13		Innis Gaines Austin Ajiake	Released Signed to practice squad	1, 10	LU	Scom / novaliuro	contract
11/14		Kyu Blu Kelly	Claimed off waivers from the	1/16	LB	Deandre Johnson	Signed to a future/reserve contract
11/18	S	Benny Sapp III	Seattle Seahawks Elevated from the practice squad	1/16	LB	Christian Young	Signed to a future/reserve
	_	===P	to the active roster for gameday	4100		Washama B. J.	contract
11/20		Dallin Leavitt	Released	1/20	LB	Keshawn Banks	Elevated from the practice squad to the active roster for gameday
11/20		James Robinson	Signed to practice squad	1/20	0L	Michael Jordan	Released from practice squad
11/20	КŖ	Patrick Taylor	Signed off the New England Patriots' practice squad	1/20	Р	Pat O'Donnell	Signed to practice squad
			practice equate				

#### TRANSACTIONS BY PLAYER

TRA	ANSACTIONS BY PLAY	/ER
Ajiake, Austin - LB	Coco, Jack - LS	Franklin, Benjie - CB
11/14/23 Signed to practice squad	5/8/23 Released	1/10/23 Signed 5/17/23 Released
12/12/23 Released from practice	Cotton, Jeff - WR	-, -, -0
squad	1/10/23 Signed	Gaines, Innis - S
Al l l	7/26/23 Waived/injured	8/29/23 Released
Alexander, Jaire - CB 12/27/23 Placed on the reserve/	Cox Jr., Brenton - LB	8/30/23 Signed to practice squad
suspended list by the	5/5/23 Signed	9/9/23 Elevated from the prac-
club for one game	3/3/23 3.8	tice squad to the active
	Coyle, Tyler - S	roster for gameday
Alexandre, Deslin - LB	1/1/24 Signed to practice	9/16/23 Elevated from the prac-
1/16/24 Signed to a future/ reserve contract	squad	tice squad to the active roster for gameday
reserve continue	Davis, Tyler - TE	11/4/23 Elevated from the prac-
Allen, Austin - TE	3/15/23 Re-signed	tice squad to the active
1/10/23 Signed	8/21/23 Placed on injured	roster for gameday
8/29/23 Released 8/30/23 Signed to practice	reserve	11/11/23 Signed to active roster from practice squad
squad	Delance, Jean - T	11/13/23 Released
9/12/23 Released from practice	1/10/23 Signed	
squad	8/29/23 Released	Garvin, Jonathan - LB
Anderson, Zayne - S	Douglas, Rasul - CB	7/28/23 Released
8/31/23 Claimed off waivers	10/31/23 Traded to the Buffalo	Gary, Rashan - LB
from the Buffalo Bills	Bills	10/30/23 Signed contract exten-
8.11.11.11.11.11	B. L. W	sion
Bakhtiari, David - T 9/28/23 Placed on injured	Drake, Kenyan - RB	Gilbort Tyon CP
reserve	12/5/23 Signed to practice squad	Gilbert, Zyon - CB 10/25/23 Signed to the practice
. 636.76	12/11/23 Elevated from the prac-	squad
Ballentine, Corey - CB	tice squad to the active	
3/20/23 Re-signed 8/29/23 Released	roster for gameday 12/16/23 Elevated from the prac-	Goodson, Tyler - RB
8/30/23 Signed to practice	tice squad to the active	1/10/23 Signed 8/29/23 Waived/injured
squad	roster for gameday	5, 25, 25 Trairea,,a. ea
9/23/23 Elevated from the prac-	1/12/24 Released from practice	Guggemos, Nick - TE
tice squad to the active	squadd	1/10/23 Signed
roster for gameday 9/28/23 Elevated from the prac-	DuBose, Grant - WR	5/23/23 Released
tice squad to the active	5/8/23 Signed	Hamilton, Elijah - CB
roster for gameday	8/29/23 Released	8/22/23 Signed
10/9/23 Elevated from the prac-	8/30/23 Signed to practice	8/29/23 Released
tice squad to the active roster for gameday	squad 1/6/24 Elevated from the prac-	Hamilton, La'Darius - LB
10/25/23 Signed to active roster	tice squad to the active	1/10/23 Signed
from practice squad	roster for gameday	8/2/23 Released
Banks, Keshawn - LB	Empey, James - C	Hanson, Jake - C/G
5/5/23 Signed	7/31/23 Signed	8/22/23 Waived/injured
8/29/23 Released	8/29/23 Released	5, 22, 25 Trairea,jarea
8/30/23 Signed to practice	8/30/23 Signed to practice	Hatcher, Broughton - LS
squad 1/20/24 Elevated from the prac-	squad	5/8/23 Signed 8/29/23 Waived/injured
tice squad to the active	9/1/23 Released from practice squad	0/23/23 waiveu/iiijureu
roster for gameday	- 4	Heath, Malik - WR
B 1 1 1 1 1 2 2 2 2	Etling, Danny - QB	5/5/23 Signed
Bonds, Jadakis - WR 5/23/23 Signed	1/10/23 Signed 8/6/23 Released	Hollins, Justin - LB
8/29/23 Released	6/0/23 Released	3/23/23 Re-signed
-,,	Filiaga, Chuck - G	10/9/23 Released
Brooks, Karl - DL	5/5/23 Signed	10/10/23 Signed
5/5/23 Signed	8/1/23 Released	10/21/23 Released
Carlson, Anders - K	Ford, Jonathan - DL	Hooper, William - CB
5/5/23 Signed	8/30/23 Released	5/8/23 Signed
	9/1/23 Signed to practice	8/29/23 Released
Carpenter, Tariq - LB	squad	Jan Charles Shamar CD
8/30/23 Released	Ford, Rudy - S	Jean-Charles, Shemar - CB 8/29/23 Released
Chrest, Cody - WR	3/20/23 Re-signed	5, 25, 25 Neicuseu
7/26/23 Signed	1/6/24 Placed on injured	Johnson, Anthony - CB
8/29/23 Released	reserve	10/17/23 Signed to practice
		squad

Ford, Tyrell - CB 1/10/23 Signed 8/29/23 Released

Clifford, Sean - QB 5/5/23 Signed squad 11/28/23 Released from practice

1/2/24 Signed to practice squad

Johnson, Deandre - LB 1/16/24 Signed to a future/ reserve contract

Johnson Jr., Anthony - S 5/5/23 Signed

Jordan, Michael - OL 9/12/23 Signed to practice squad

1/20/24 Released from practice sauad

Kelly, Kyu Blu - CB 11/15/23 Claimed off waivers from the Seattle Seahawks

12/12/23 Released

Kraft, Tucker - TE 5/17/23 Signed

Leavitt, Dallin - S 4/4/23 Re-signed 11/20/23 Released

Lewan, Jason - DL 5/5/23 Signed 8/29/23 Released

Long Jr., David - CB 12/5/23 Claimed off waivers from the Carolina

**Panthers** 1/6/24 Released 1/12/24 Signed to practice squad

1/13/24 Elevated from the practice squad to the active roster for gameday

Love, Jordan - QB 5/3/23 Signed contract extension

McCrary, Nate - RB 8/7/23 Signed 8/29/23 Released

McDonald, Camren - TE 5/5/23 Signed 8/1/23 Released

McGough, Alex - QB 7/19/23 Signed

Melton, Bo - WR

8/29/23 Released 8/30/23 Signed to practice squad

8/29/23 Released 8/30/23 Signed to practice squad 11/22/23 Signed to active roster from practice squad

11/27/23 Released

11/29/23 Signed to practice squad

12/16/23 Elevated from the practice squad to the active roster for gameday

12/23/23 Elevated from the practice squad to the active roster for gameday

12/30/23 Elevated from the practice squad to the active roster for gameday

1/1/24 Signed to active roster from practice squad

Merriweather, Ellis - RB 11/6/23 Signed to practice squad

Miller. Dre - WR 8/1/23 Signed 8/29/23 Released

Moore, Tarvarius - S 3/17/23 Signed 8/29/23 Placed on injured reserve

Mosby, Arron - LB 8/3/23 Claimed off waivers from the Carolina Panthers 8/29/23 Released 8/30/23 Signed to practice

squad

Moultrie, Antonio - DL 5/8/23 Signed 8/29/23 Released

Musgrave, Luke - TE 7/19/23 Signed 11/22/23 Placed on injured reserve 1/6/24 Activated off injured reserve

Nichols, Lew - RB 5/5/23 Signed 8/29/23 Waived/injured

Nixon, Keisean - CB 3/15/23 Re-signed

O'Donnell, Pat - P 8/28/23 Released 1/20/24 Signed to practice squad

Odumegwu, Kenneth - LB 5/5/23 Allocated as part of the NFL International Player Pathway program

8/29/23 Released 8/30/23 Signed to practice squad

Orzech, Matt - LS 3/17/23 Signed 8/29/23 Released 8/31/23 Signed

Owens, Jonathan - S 5/12/23 Signed

Pearson, Henry - FB 5/5/23 Signed 8/29/23 Released 8/30/23 Signed to practice squad 11/22/23 Elevated from the practice squad to the active roster for gameday

12/2/23 Elevated from the practice squad to the active roster for gameday

Phillips Jr., Jimmy - LB 5/5/23 Signed 8/29/23 Released

Pierre, Marvin - LB 8/21/23 Signed 8/29/23 Released

Pitts, Thyrick - WR 12/12/23 Signed to practice squad

Reed, Jayden - WR 7/20/23 Signed

Robinson, James - RB 10/17/23 Signed to practice squad 11/6/23 Released from practice squad 11/20/23 Signed to practice squad 11/22/23 Signed to active roster

from practice squad 11/27/23 Released 11/29/23 Signed to practice squad 12/2/23 Elevated from the practice squad to the active

roster for gameday 12/5/23 Released from practice sauad Rochell, Robert - CB

10/25/23 Signed off the Carolina Panthers' practice squad

Rodgers, Aaron - QB 4/26/23 Traded to the New York lets

Sapp III, Benny - S 5/5/23 Signed 8/29/23 Released

8/30/23 Signed to practice squad 11/18/23 Elevated from the practice squad to the active

roster for gameday 11/22/23 Elevated from the practice squad to the active roster for gameday

12/23/23 Elevated from the practice squad to the active roster for gameday

12/30/23 Signed to active roster from practice squad

Savage, Darnell - S 10/25/23 Placed on injured reserve 12/2/23 Activated off injured reserve

Scaife, DJ - C 5/17/23 Claimed off waivers from the Miami **Dolphins** 7/19/23 Released

Schneider, Cole - C 8/2/23 Signed 8/29/23 Released Sims. Ben - TE

8/31/23 Claimed off waivers from the Minnesota Vikings

Slayton, Chris - DL

1/10/23 Signed 8/29/23 Released 8/30/23 Signed to practice squad

Stokes, Eric - CB

8/29/23 Placed on reserve/physically unable to perform 10/21/23 Activated off of reserve/physically unable to perform 10/25/23 Placed on injured reserve 12/16/23 Activated off injured

reserve 12/30/23 Placed on injured

reserve

Taylor, Patrick - RB 8/29/23 Released

8/30/23 Signed to practice squad 9/9/23 Elevated from the prac-

tice squad to the active roster for gameday 9/16/23 Elevated from the prac-

tice squad to the active roster for gameday 9/23/23 Elevated from the prac-

tice squad to the active roster for gameday 10/9/23 Signed to active roster

from practice squad 10/10/23 Released

11/20/23 Signed off the New England Patriots' practice squad

Telfort, Kadeem - T 5/5/23 Signed

8/29/23 Released

8/30/23 Signed to practice squad

Tenuta, Luke - T

8/31/23 Placed on injured reserve

Thomas, Kiondre - CB

1/10/23 Signed 8/29/23 Released 8/30/23 Signed to practice sauad 9/28/23 Elevated from the practice squad to the active roster for gameday

10/17/23 Released from practice squad

Toure, Samori - WR

1/1/24 Placed on injured reserve

Valentine, Carrington - CB 5/5/23 Signed

Van Ness, Lukas - LB 6/27/23 Signed

Watts, Duece - WR

5/5/23 Signed 8/29/23 Released

Welch. Kristian - LB

8/31/23 Signed to practice squad

9/28/23 Signed to active roster from practice squad

Whelan, Daniel - P 5/17/23 Signed

White, Parker - K 1/10/23 Signed 5/22/23 Released

Wicks, Dontayvion - WR 5/5/23 Signed

Wiggins, James - S 1/10/23 Signed 5/15/23 Released

Wilson, Emanuel - RB 5/22/23 Signed 11/22/23 Placed on injured reserve 1/6/24 Activated off injured reserve

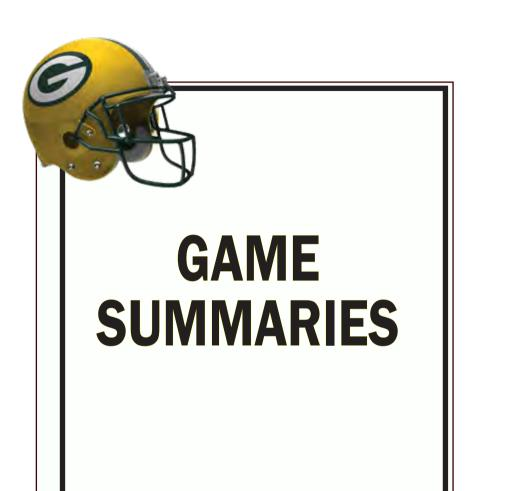
Wilson, Eric - LB 3/27/23 Re-signed

Wilson, Joel - TE 11/28/23 Signed to practice sguad

Wooden, Colby - DL 5/5/23 Signed

Young, Christian - LB 10/3/23 Signed to practice squad 11/20/23 Released from practice

squad 1/16/24 Signed to a future/ reserve contract





#### **GAME SUMMARIES**



#### WEEK 1 Green Bay Packers 38, Chicago Bears 20 62,456 ← Soldier Field ← Sep 10, 2023



Ch	ica	go Bears	Starte	'S		Gı	Green Bay Packers Starters							
OFFEN	SE		DEFEI	ISE		OFFEI	ISE		DEFENS	E				
VR	10	C. Claypool	DE	91	Y. Ngakoue	WR	18	M. Heath	DE	97	K. Clark			
/R	11	D. Mooney	DL	99	G. Dexter Sr.	WR	11	J. Reed	NT	93	T. Slaton			
/R	2	D. Moore	DL	97	A. Billings	LT	69	D. Bakhtiari	OLB	91	P. Smith			
Т	70	B. Jones	DL	93	J. Jones	LG	74	E. Jenkins	ILB	59	D. Campbell			
G	65	C. Whitehair	DL	95	D. Walker	C	71	J. Myers	ILB	7	Q. Walker			
	62	L. Patrick	LB	53	T. Edwards	RG	76	J. Runyan	OLB	55	K. Enagbare			
G	64	N. Davis	LB	49	T. Edmunds	RT	50	Z. Tom	CB	23	J. Alexander			
T	58	D. Wright	CB	33	J. Johnson	TE	88	L. Musgrave	CB	29	R. Douglas			
E	85	C. Kmet	CB	29	T. Stevenson	TE	81	J. Deguara	CB	25	K. Nixon			
В	1	J. Fields	S	4	E. Jackson	QB	10	J. Love	S	26	D. Savage			
В	24	K. Herbert	S	9	J. Brisker	RB	33	A. Jones	S	20	R. Ford			

#### SCORING DRIVES

			SCOKING DRIVES		
TEAM	QTR	TIME	SCORING PLAY	GB	CHI
Packers	1	06:08	R.Doubs 8 yd. pass from J.Love (A.Carlson kick) (11-40, 5:23)	7	0
Bears	1	02:04	C.Santos 47 yd. Field Goal (7-38, 4:04)	7	3
Bears	2	09:00	C.Santos 29 yd. Field Goal (12-52, 6:32)	7	6
Packers	2	00:00	A.Carlson 52 yd. Field Goal (6-22, 1:12)	10	6
Packers	3	10:19	A.Jones 1 yd. run (A.Carlson kick) (8-75, 4:41)	17	6
Packers	3	06:26	A.Jones 35 yd. pass from J.Love (A.Carlson kick) (4-42, 1:39)	24	6
Bears	3	00:59	D.Mooney 20 yd. pass from J.Fields (K.Herbert run) (6-65, 2:23)	24	14
Packers	4	13:30	R.Doubs 4 yd. pass from J.Love (A.Carlson kick) (5-61, 2:29)	31	14
Packers	4	12:36	Q.Walker 37 yd. interception return (A.Carlson kick)	38	14
Bears	4	02:54	R.Johnson 2 yd. run (pass failed) (14-69, 3:24)	38	20

	GREEN E	BAY	P	AC	(EF	RS				СНІ	CAGO	В	EAR	S				
PASSING		ATT	CP	YDS	SK/YD	TD	LG	INT	RTG	PASSING	ATT	CP	YDS S	SK/YD	TD	LG	INT	RTG
Jordan Love		27	15	245	1/8	3	51	0	123.2	Justin Fields	37	24	216	4/27	- 1	23	- 1	78.2
TOTAL		27	15	245	1/8	3	51	0	123.2	TOTAL	37	24	216	4/27	1	23	1	78.2
RUSHING		,	ΛTΤ	YD	S	AVG		LG	TD	RUSHING	A	ΙTΤ	YDS		AVG		LG	TD
Aaron Jones			9	4	1	4.6		9	1	Justin Fields		9	59	)	6.6		10	0
Patrick Taylor			5	2	2	4.4		10	0	Khalil Herbert		9	27		3.0		12	0
AJ Dillon			13	1	9	1.5		7	0	Roschon Johnson		5	20	)	4.0		11	1
Jordan Love			3	1	2	4.0		9	0	D'Onta Foreman		5	16	i	3.2		11	0
Sean Clifford			1		0	0.0		0	0	Cole Kmet		1	0		0.0		0	0
Jayden Reed			1		2	-2.0		-2	0	TOTAL		29	122		4.2		12	1
TOTAL			32	9	12	2.9		10	1									
RECEIVING			00	YDS	S	AVG		LG	TD	RECEIVING	ı	10	YDS		AVG		LG	TD
Romeo Doubs			4	26	6	6.5		13	2	Roschon Johnson		6	35		5.8		8	0
Luke Musgrave			3	50	0	16.7		37	0	Cole Kmet		5	44		8.8		15	0
Aaron Jones			2	86	6	43.0		51	1	Darnell Mooney		4	53		13.3		23	1
Jayden Reed			2	48	В	24.0		30	0	Khalil Herbert		3	37		12.3		19	0
Samori Toure			2	18	В	9.0		16	0	DJ Moore		2	25		12.5		14	0
AJ Dillon			2	17		8.5		12	0	Tyler Scott		2	14		7.0		9	0
TOTAL			15	24	5	16.3		51	3	D'Onta Foreman		2	8		4.0		5	0
										TOTAL	:	24	216		9.0		23	1
TOP DEFENSE		TO	Т	SOLO	AST	S	CK	YDS	INT	TOP DEFENSE	TO	т :	SOLO	AST	SC	K	YDS	INT
Darnell Savage			9	5	4	(	0.0	0.0	0	T.J. Edwards	14	4	6	8	0.	0	0.0	0
Rasul Douglas			8	6	2	(	0.0	0.0	0	Tremaine Edmunds		В	7	1	0.	0	0.0	0
Keisean Nixon			7	6	1	(	0.0	0.0	0	Jaquan Brisker	7	7	3	4	0.	0	0.0	0
FIELD GOALS			GM,	/FGA	PEI	RCEN	IT	RE	SULTS	FIELD GOALS	F	GM/	FGA	PER	CENT		RES	SULTS
Anders Carlson				1-1		100	.0		52G	Cairo Santos			2-2		100.0	)	470	G, 29G
TOTAL				1-1		100.	.0			TOTAL			2-2		100.0	1		

CHICAGO (AP) — Jordan Love thew for three touchdowns to lead the Green Bay Packers to a 38-20 season-opening victory over the Chicago Bears on Sunday, Love completed 15 of 27 passes for 245 yards and posted a 123.2 rating, Aaron Jones set up a TD on the opening drive of the third when he took a screen from Love and turned it into a 51-yard gain to the 7. Jones ran it in from the 1. Jayden Reed returned a punt 35 yards to the Chicago 42, leading to another score. Love hit Jones on a slant for a 35-yard TD, making it 24-6. The Bears pulled within 10 with about a minute left in the third when Darnell Mooney caught a 29-yard TD pass from Justin Fields and Khalil Herbert converted the two-point run. But the Packers quickly quieted the crowd with a 61-yard fouchdown drive. Love found a wide-open Luke Musgrave for a 37-yard pass to the 4 after fumbling the snap and threw a TD to Doubs on the next play, making it 31-14 with 13:30 remaining. Quay Walker returned an interception 37 yards for a TD, and the Packers won for the 13th time in 14 games at Soldier Field.

TOTAL	22 100.	•
Team Statistics	Packers	Bears
First Downs	15	22
3rd-Down Eff. (Made/Att/Pct)	9/16/56%	3/13/23%
4th-Down Eff. (Made/Att/Pct)	1/2/50%	1/2/50%
Total Net Yards	329	311
Total Plays	60	70
Yards Per Play	5.5	4.4
Rushes/Net Yards	32/92	29/122
Net Passing	237	189
Pass Attempts/Completions	27/15	37/24
Had Intercepted	0	1
Sacked/Yards Lost	1/8	4/27
Punts/Average	5/49.8	4/53.0
Penalties/Yards	9/90	7/61
Fumbles/Lost	2/0	1/1
Possession Time	29:17	30:43

#### **GAME SUMMARIES**



#### WEEK 2

Atlanta Falcons 25, Green Bay Packers 24 69,251 \* Mercedes-Benz Stadium \* Sep 17, 2023



Green Bay Packers Atlanta Falcons

II
e
tr
e

#### CCODING DRIVES

			SCOKING DRIVES		
TEAM	QTR	TIME	SCORING PLAY	GB	ATL
Falcons	1	03:50	Y.Koo 24 yd. Field Goal (15-67, 6:43)	0	3
Packers	2	13:33	J.Reed 9 yd. pass from J.Love (A.Carlson kick) (11-84, 5:17)	7	3
Packers	2	03:06	A.Carlson 33 yd. Field Goal (10-44, 5:45)	10	3
Falcons	2	00:12	D.London 3 yd. pass from D.Ridder (kick failed, wl) (11-75, 2:54)	10	9
Packers	3	10:31	D.Wicks 32 yd. pass from J.Love (A.Carlson kick) (6-65, 3:58)	17	9
Falcons	3	03:07	Y.Koo 33 yd. Field Goal (13-60, 7:24)	17	12
Packers	3	00:56	J.Reed 10 yd. pass from J.Love (A.Carlson kick) (4-78, 2:11)	24	12
Falcons	4	11:48	D.Ridder 6 yd. run (Y.Koo kick) (8-75, 4:08)	24	19
Falcons	4	08:10	Y.Koo 39 yd. Field Goal (8-44, 2:41)	24	22
Falcons	4	00:57	Y.Koo 25 yd. Field Goal (12-66, 5:10)	24	25

Falcons 4	00:57	Y.Koo	25 yd. Fi	eld Go	al (12-6	6, 5:10	)						24	25
GRI	EEN BA	AY F	ACI	<b>KE</b> F	RS			ATL	ANTA FA	LCO	NS			
PASSING		ATT C	YDS	SK/YD	TD L	G INT	RTG	PASSING	ATT CP	YDS S	SK/YD T	D LO	i INT	RTG
Jordan Love		25 14	151	1/11	3 32	t 0	113.5	Desmond Ridder	32 19	237	1/2	1 4	5 1	79.8
TOTAL		25 14	151	1/11	3 32	t O	113.5	TOTAL	32 19	237	1/2	1 4	5 1	79.8
RUSHING		ATT	YD	S	AVG	LG	TD	RUSHING	ATT	YDS	. AV	G	LG	TD
AJ Dillon		15	5	55	3.7	8	0	Bijan Robinson	19	124	6.	5	19	0
Jordan Love		2		23	11.5	24	0	Tyler Allgeier	16	48	3.	0	10	0
Emanuel Wilson		3		5	1.7	7	0	Desmond Ridder	10	39	3.	9	9	1
Patrick Taylor		1		1	1.0	1	0	TOTAL	45	211	4.	7	19	1
TOTAL		21	8	34	4.0	24	0							
RECEIVING		NO	YD	S	AVG	LG	TD	RECEIVING	NO	YDS	AV	G	LG	TD
Jayden Reed		4	3	7	9.3	10t	2	Drake London	6	67	11.	2	24	1
Dontayvion Wicks		2	4	0	20.0	32t	1	Bijan Robinson	4	48	12.	0	29	0
Romeo Doubs		2	3	0	15.0	15	0	Jonnu Smith	4	47	11.	8	17	0
Luke Musgrave		2	2	5	12.5	17	0	Mack Hollins	3	60	20.	0	45	0
Josiah Deguara		2		5	2.5	4	0	Kyle Pitts	2	15	7.	5	9	0
AJ Dillon		1		8	8.0	8	0	TOTAL	19	237	12.	5	45	1
Samori Toure		1		6	6.0	6	0							
TOTAL		14	15	1	10.8	32t	3							
TOP DEFENSE		TOT	SOLO	AST	SCK	YDS	INT	TOP DEFENSE	TOT	SOLO	AST S	SCK	YDS	INT
Quay Walker		17	8	9	0.0	0.0	0 (	Kaden Elliss	6	6	0	1.0	11.0	0
De'Vondre Campbell		14	7	7	0.0	0.0	0 (	Richie Grant	4	3	1	0.0	0.0	0
Darnell Savage		8	6	2	0.0	0.0	0	Nate Landman	4	3	1	0.0	0.0	0
FIELD GOALS		FGI	Л/FGA	PEI	RCENT	RE	SULTS	FIELD GOALS	FGM/FGA	PERCEN	Т	RESULTS		
Anders Carlson			1-1		100.0		33G	Younghoe Koo	4-4	100.	0 24	IG, 3	3G, 39	G, 25G
TOTAL			1-1		100.0			TOTAL	4-4	100.	0			

ATLANTA (AP) — Atlanta's running back Bijan Robinson ripped off a 7-yard run on fourth-and-1 to set up Younghoe Koo's 25-yard field goal with 57 seconds remaining as the Falcons rallied for a 25-24 victory over Green Bay on Sunday. The Packers squandered a 24-12 lead and three more touchdown passes from Jordan Love. Love completed 14 of 25 passes for 151 yards and hooked up with a pair of rookies on his three TDs. Love connected with second-round pick Jayden Reed for touchdowns of 10 and 9 connected with security-round pick adjudent need to functionwise in 1 and 9 yards — the first scores of the receiver's young career. Love also found Dontayvion Wicks for a 32-yard touchdown that gave the fifth-round draft choice his first TD as a pro. Atlanta's young quarterback, Desmond Ridder, sparked the comeback by bootlegging for a 6-yard touchdown on fourth-and-4 with just under 12 minutes remaining, Ridder finished 19 of 32 for 237 yards passing, including a 3-yard touchdown to Drake London with 12 seconds remaining in the first half. Robinson rushed for 124 yards on 19 carries and hauled in four catches for another 48 yards.

Team Statistics	Packers	Falcons
First Downs	17	27
3rd-Down Eff. (Made/Att/Pct)	3/9/33%	6/15/40%
4th-Down Eff. (Made/Att/Pct)	0/1/0%	3/4/75%
Total Net Yards	224	446
Total Plays	47	78
Yards Per Play	4.8	5.7
Rushes/Net Yards	21/84	45/211
Net Passing	140	235
Pass Attempts/Completions	25/14	32/19
Had Intercepted	0	1
Sacked/Yards Lost	1/11	1/2
Punts/Average	4/49.8	1/45.0
Penalties/Yards	7/40	6/110
Fumbles/Lost	0/0	0/0
Possession Time	23:45	36:15

#### **GAME SUMMARIES**



#### WEEK 3

Green Bay Packers 18, New Orleans Saints 17 78,043 Lambeau Field Sep 24, 2023



New Orleans Saints Green Bay Packers

New Orleans Saints Starters						Green Bay Packers Starters								
OFFEN	SE		DEFENSE			OFFENS	E		DEFENSE					
WR	18	K. Kirkwood	RDE	96	C. Granderson	WR	87	R. Doubs	DE	97	K. Clark			
TE	83	J. Johnson	DT	99	K. Saunders	WR	13	D. Wicks	NT	93	T. Slaton			
LT	70	T. Penning	DT	93	N. Shepherd	LT	63	R. Walker	DE	95	D. Wyatt			
LG	74	J. Hurst	LDE	94	C. Jordan	LG	70	R. Newman	OLB	91	P. Smith			
C	78	E. McCoy	WILL	20	P. Werner	C	71	J. Myers	ILB	59	D. Campbell			
RG	51	C. Ruiz	MLB	56	D. Davis	RG	76	J. Runyan	ILB	7	Q. Walker			
RT	71	R. Ramczyk	LCB	27	I. Yiadom	RT	50	Z. Tom	OLB	55	K. Enagbare			
WR	22	R. Shaheed	CB	1	A. Taylor	TE	81	J. Deguara	CB	37	C. Valentine			
QB	4	D. Carr	SS	31	J. Howden	WR	11	J. Reed	CB	29	R. Douglas			
FB	46	A. Prentice	FS	32	T. Mathieu	QB	10	J. Love	S	26	D. Savage			
RB	34	T. Jones Jr.	RCB	23	M. Lattimore	RB	28	A. Dillon	S	20	R. Ford			

#### SCORING DRIVES

QTR	TIME	SCORING PLAY	NO	GB
1	06:40	J.Graham 8 yd. pass from D.Carr (B.Grupe kick) (9-56, 4:04)	7	0
2	10:30	R.Shaheed 76 yd. punt return (B.Grupe kick)	14	0
2	00:06	B.Grupe 25 yd. Field Goal (14-82, 4:24)	17	0
4	11:00	A.Carlson 38 yd. Field Goal (7-46, 1:50)	17	3
4	06:58	J.Love 1 yd. run (J.Love-S.Toure pass) (7-80, 1:29)	17	11
4	02:56	R.Doubs 8 yd. pass from J.Love (A.Carlson kick) (9-80, 2:27)	17	18
	QTR 1 2 2 4 4 4	1 06:40 2 10:30 2 00:06 4 11:00 4 06:58	1 06:40 J.Graham 8 yd. pass from D.Carr (B.Grupe kick) (9-56, 4:04) 2 10:30 R.Shaheed 76 yd. punt return (B.Grupe kick) 2 00:06 B.Grupe 25 yd. Field Goal (14-82, 4:24) 4 11:00 A.Carlson 38 yd. Field Goal (7-66, 1:50) 4 06:58 J.Love 1 yd. run (J.Love-S.Toure pass) (7-80, 1:29)	1         06:40         J.Graham 8 yd. pass from D.Carr (B.Grupe kick) (9-56, 4:04)         "7           2         10:30         R. Shaheed 76 yd. punt return (B.Grupe kick)         14           2         00:06         B.Grupe 25 yd. Field Goal (14-82, 424)         17           4         11:00         A.Carlson 38 yd. Field Goal (7-61, 1:50)         17           4         06:58         J.Love 1 yd. run (J.Love-S.Toure pass) (7-80, 1:29)         17

NEW ORLEANS SAINTS								GREEN BAY PACKERS								
PASSING	ATT C	P YDS	SK/YD	TD	LG IN	T RT	PASSING		ATT	CP	YDS	SK/YD	TD	LG	INT	RTG
Derek Carr	18 1	3 103	3/21	1	27	0 104.	5 Jordan Love		44	22	259	1/14	- 1	30	1	66.4
Jameis Winston	16 1		1/8	0	28	0 80.			44	22	259	1/14	1	30	1	66.4
TOTAL	34 2	3 204	4/29	1	28	0 93.	3									
RUSHING	AT			AVG	LG				A	ΙTΤ	YD		AVG		LG	TD
Kendre Miller			34	3.8	10		0 Jordan Love			9	3		4.3		24	1
Tony Jones Jr.			31	3.9	19		0 AJ Dillon			11	3		3.0		14	0
Taysom Hill			2	3.0	6		0 Keisean Nixon			1	1		11.0		11	0
Rashid Shaheed			0	0.0	(		0 Patrick Taylor			3		3	2.0		4	0
TOTAL	2	2 7	77	3.5	19		0 Emanuel Wilsor	1		2		3	3.0		4	0
							TOTAL			26	9	5	3.7		24	1
RECEIVING	NO		-	AVG	LG				N	10	YDS		AVG		LG	TD
Chris Olave	8			13.0	28		0 Luke Musgrave			6	49		8.2		12	0
Michael Thomas	6			8.3	18		O Romeo Doubs			5	73		4.6		30	1
Tony Jones Jr.	4	_		5.3	10		0 Dontayvion Wic	ks		4	45		1.3		18	0
Juwan Johnson	2		_	6.0	7		0 Jayden Reed			3	63		21.0		30	0
Taysom Hill	1		9	9.0	9		0 Patrick Taylor			3	23		7.7		12	0
Jimmy Graham	1		8	8.0	8		<ol> <li>Emanuel Wilsor</li> </ol>	1		1	6		6.0		6	0
Kendre Miller	_ 1		0	0.0			0 TOTAL		- 1	22	259	1	1.8		30	1
TOTAL	23	20	4	8.9	28		1									
TOP DEFENSE	TOT	SOLO	AST	SCI					T01		SOLO	AST	SC		YDS	INT
Pete Werner	11	7	4	0.0	-	-	0 Rudy Ford		- 7		6	1	0.	-	0.0	0
Marshon Lattimore	7	4	3	0.0			0 Quay Walker		7		3	4	0.		0.0	0
Alontae Taylor	5	5	0	1.0	0 14	.0	0 Isaiah McDuffie		(	6	5	1	0.	0	0.0	0
FIELD GOALS	FGI	//FGA	PERC	ENT		ESULT	S FIELD GOALS		F	GM/	FGA	PER	CENT		RES	ULTS
Blake Grupe		1-2		50.0	25	G, 46W	R Anders Carlson				1-1		100.0			38G
TOTAL		1-2		50.0			TOTAL				1-1	1	100.0	1		

GREEN BAY, Wis. (AP) - Jordan Love rallied Green Bay from a 17-point GREEN DAT, WIS. (AP) — Jordan Love failled Green Bay from a 17-point fourth-quarter deficit in his first career home start and the Packers stunned the Saints, 18-17, on Sunday. The Packers (2-1) scored 18 points in the final 11 minutes to win their 11th consecutive home opener, the NFL's longest active streak. They took the lead on Love's 8-yard pass to Romeo Doubs in the right corner of the end zone with 2:56 left. Love was 22 of 44 for 259 yards with one touchdown pass, at TD run and an interception. New Orleans led, 17-0, when Derek Carr left with a shoulder injury in the third quarter after one of Rashan Gary's career-high three sacks. Carr's backup, Jameis Winston, drove the Saints (2-1) into scoring position, but Blake Grupe's 46-Winston, drove the Saimts (2-1) into scoring position, but blake Grupe's 46-yard field-goal attempt with just over a minute left sailed wide right. Anders Carlson's 38-yard field goal with 11 minutes left began Green Bay's comeback. Green Bay became the third team in the past 30 years to win after being shut out 17-0 or worse through three quarters. The others were Carolina against Philadelphia on Oct. 21, 2018, and Tennessee against the New York Giants on Nov. 26, 2006.

Team Statistics	Saints	Packers
First Downs	15	21
3rd-Down Eff. (Made/Att/Pct)	4/14/29%	8/18/44%
4th-Down Eff. (Made/Att/Pct)	1/1/100%	1/3/33%
Total Net Yards	252	340
Total Plays	60	71
Yards Per Play	4.2	4.8
Rushes/Net Yards	22/77	26/95
Net Passing	175	245
Pass Attempts/Completions	34/23	44/22
Had Intercepted	0	1
Sacked/Yards Lost	4/29	1/14
Punts/Average	7/41.9	4/38.3
Penalties/Yards	7/102	11/90
Fumbles/Lost	0/0	1/0
Possession Time	27:25	32:35



# WEEK 4 Detroit Lions 34, Green Bay Packers 20 78,052 Lambeau Field Sep 28, 2023



Detroit Lions

Green day Packers	3	U	0	9	_
<b>Detroit Lions Starters</b>	Green	Bay Pa	ckers	Starte	rs

OFFEN	DFFENSE		DEFE	ISE	OFFENSE				DEFENSE				
WR	14	A. St. Brown	DL	53	C. Harris	WF	9		C. Watson	DE	97	K. Clark	
WR	8	J. Reynolds	DL	54	A. McNeill	WF	8	7	R. Doubs	NT	93	T. Slaton	
WR	68	T. Decker	DL	94	B. Jones	LT	6	3	R. Walker	DE	95	D. Wyatt	
LT	73	J. Jackson	DL	97	A. Hutchinson	LG	7	0	R. Newman	OLB	91	P. Smith	
LT	77	F. Ragnow	LB	55	D. Barnes	C	7	1	J. Myers	ILB	58	I. McDuff	
LG	60	G. Glasgow	LB	34	A. Anzalone	RG	7	6	J. Runyan	ILB	7	Q. Walke	
LG	58	P. Sewell	CB	1	C. Sutton	RT	5	0	Z. Tom	OLB	55	K. Enagb	
C	87	S. LaPorta	CB	23	J. Jacobs	TE	8	8	L. Musgrave	CB	37	C. Valent	
C	89	B. Wright	CB	32	B. Branch	WF	1	1	J. Reed	CB	29	R. Dougl	
C	16	J. Goff	S	21	T. Walker	QB	1	0	J. Love	S	26	D. Savag	
DC.	6	D. Montgomeny	c		1 Malifernin	DD.	2	2	A James	6	20	D Food	

	SCORING DRIVES											
TEAM	QTR	TIME	SCORING PLAY	DET	GB							
Packers	1	11:59	A.Carlson 34 yd. Field Goal (4-0, 1:35)	0	3							
Lions	1	08:16	A.St. Brown 24 yd. pass from J.Goff (R.Patterson kick) (7-75, 3:43)	7	3							
Lions	1	02:54	D.Montgomery 3 yd. run (R.Patterson kick) (8-55, 4:16)	14	3							
Lions	2	14:07	R.Patterson 33 yd. Field Goal (6-61, 2:13)	17	3							
Lions	2	13:19	D.Montgomery 2 yd. run (R.Patterson kick) (2-7, 0:32)	24	3							
Lions	2	00:34	R.Patterson 37 yd. Field Goal (12-57, 5:00)	27	3							
Packers	3	08:17	C.Watson 1 yd. pass from J.Love (J.Love-J.Reed pass) (12-86, 6:43)	27	11							
Packers	4	14:52	J.Love 9 yd. run (run failed) (5-66, 1:02)	27	17							
Lions	4	06:00	D.Montgomery 1 yd. run (R.Patterson kick) (14-75, 8:52)	34	17							
Packers	4	02:52	A.Carlson 50 yd. Field Goal (4-3, 0:40)	34	20							

#### DETROIT LIONS GPEEN BAY DACKEDS

DETROIT LIONS								GREEN BAY PACKERS								
PASSING	ATT	CP	YDS	SK/YD	TD	LG	INT	RTG	PASSING	ATT	CP	YDS S	K/YD 1	D L	G INT	RTG
Jared Goff	28	19	210	2/20	- 1	35	- 1	86.9	Jordan Love	36	23	246	5/43	1 4	4 2	69.9
TOTAL	28	19	210	2/20	1	35	1	86.9	TOTAL	36	23	246	5/43	1 4	4 2	69.9
RUSHING		ATT	YD	S .	AVG		LG	TD	RUSHING		ATT	YDS	ΑV	G	LG	TD
David Montgomery		32	12		3.8		16	3	Aaron Jones		5	18			9	0
Jahmyr Gibbs		8	4	10	5.0		9	0	AJ Dillon		5	11		2	6	0
Kalif Raymond		1	4	10	40.0		40	0	Jordan Love		2	-2		.0	9t	1
Jared Goff		2		10	5.0		11	0	TOTAL		12	27	2	3	9t	1
TOTAL		43	21	11	4.9		40	3								
RECEIVING		NO	YDS	S A	AVG		LG	TD	RECEIVING	1	NO	YDS	AV	G	LG	TD
Amon-Ra St. Brown		5	56	6 1	11.2		24t	1	Romeo Doubs		9	95	10	6	16	0
Sam LaPorta		4	56	6 1	14.0		35	0	Josiah Deguara		4	34	8	5	13	0
Jahmyr Gibbs		4	11	1	2.8		9	0	Jayden Reed		3	55	18	3	44	0
Josh Reynolds		3	69		23.0		26	0	Christian Watson		2	25	12		24	1
David Montgomery		2	20	-	10.0		12	0	Tucker Kraft		2	5	2		6	0
Kalif Raymond		1	-2		-2.0		-2	0	Samori Toure		1	35	35		35	0
TOTAL		19	210	0 1	1.1		35	1	Luke Musgrave		1	1	1		1	0
									Aaron Jones		1	-4	-4		-4	0
									TOTAL		23	246	10.	7	44	1
TOP DEFENSE	TO	T S	0L0	AST	SC	K	YDS	INT	TOP DEFENSE	TO	T	SOLO	AST	SCK	YDS	INT
Brian Branch		7	5	2	0.	0	0.0	0	Quay Walker	1	9	10	9	0.0	0.0	0
Derrick Barnes		6	2	4	0.	0	0.0	0	Rudy Ford		8	7	1	0.0	0.0	1
Jerry Jacobs		5	5	0	0.	0	0.0	2	Isaiah McDuffie		7	3	4	0.0	0.0	0
FIELD GOALS	1	FGM/F	GA	PER	CENT	Г	RES	SULTS	FIELD GOALS	1	FGM.	/FGA	PERCE	NT	RE	SULTS
Riley Patterson			2-2		100.0	)	330	G, 37G	Anders Carlson			2-2	10	0.0	34	G, 50G
TOTAL		:	2-2		100.0	)			TOTAL			2-2	10	0.0		

GREN BAY, Wis. (AP) — The Detroit Lions took an early command of the division with a 34-20 victory at Lambeau Field on Thursday night. Jordan Love threw for a touchdown and ran for another as he tried to rally the Packers in the second half. He finished 29 of 36 for 246 yards and had two passes intercepted by Lions CB Jerry Jacobs. Love had a 1-yard touchdown pass to Christian Watson, capping off a season-long 86-yard drive to open the second half. Jayden Reed ended the third quarter with a 44-yard catch that set up Love 5 9-yard touchdown run with 14-52 left in the game to make it 27-17. Detroit responded with a 14-play, 75-yard drive, capped by David Montgomery's 1-yard touchdown run on fourth-and-goal. Montgomery ran the ball 32 times for 121 vards and three touchdowns. Jared Goff connected the ball 32 times for 121 yards and three touchdowns. Jared Goff connected on 19 of 28 passes for 210 yards, a touchdown and an interception. Rudy Ford intercepted Goff on the third play from scrimmage to set up a 34-yard field goal by Anders Carlson. Carlson also made a 50-yard attempt in the fourth quarter.

Team Statistics	Lions	Packers
First Downs	25	15
3rd-Down Eff. (Made/Att/Pct)	7/17/41%	3/11/27%
4th-Down Eff. (Made/Att/Pct)	2/2/100%	1/1/100%
Total Net Yards	401	230
Total Plays	73	53
Yards Per Play	5.5	4.3
Rushes/Net Yards	43/211	12/27
Net Passing	190	203
Pass Attempts/Completions	28/19	36/23
Had Intercepted	1	2
Sacked/Yards Lost	2/20	5/43
Punts/Average	4/45.0	5/51.8
Penalties/Yards	8/70	4/31
Fumbles/Lost	0/0	2/0
Possession Time	37:58	22:02



### WEEK 5

Las Vegas Raiders 17, Green Bay Packers 13 62,572 V Allegiant Stadium V Oct 9, 2023



#### Green Bay Packers Las Vegas Raiders 10 as Vagas Baidars Startors

Las	5 V (	egas Kaider	s ota	rte	rs	Gr	Green bay Packers Starters									
OFFENS	E		DEFEI	ISE		OFFENS	SE		DEFENS	E						
WR	16	J. Meyers	DE	98	M. Crosby	WR	9	C. Watson	DE	97	K. Clark					
LT	74	K. Miller	DT	91	B. Nichols	WR	87	R. Doubs	NT	93	T. Slaton					
LG	66	D. Parham	DT	95	J. Jenkins	LT	63	R. Walker	OLB	91	P. Smith					
C	68	A. James	DE	51	M. Koonce	LG	74	E. Jenkins	ILB	58	I. McDuffie					
RG	70	G. Van Roten	LB	5	D. Deablo	C	71	J. Myers	ILB	7	Q. Walker					
RT	72	J. Eluemunor	LB	41	R. Spillane	RG	76	J. Runyan	OLB	52	R. Gary					
TE	87	M. Mayer	CB	21	A. Robertson	RT	50	Z. Tom	CB	23	J. Alexander					
WR	17	D. Adams	CB	24	M. Peters	TE	88	L. Musgrave	CB	29	R. Douglas					
WR	13	H. Renfrow	CB	37	T. Hall	WR	11	J. Reed	CB	25	K. Nixon					
QB	10	J. Garoppolo	S	25	T. Moehrig	QB	10	J. Love	S	26	D. Savage					
RB	8	J. Jacobs	S	1	M. Epps	RB	28	A. Dillon	S	20	R. Ford					

# SCORING DRIVES

		OOOKING DIKIYED		
QTR	TIME	SCORING PLAY	GB	LV
1	02:38	A.Carlson 37 yd. Field Goal (8-75, 3:52)	3	0
2	04:09	J.Meyers 9 yd. pass from J.Garoppolo (D.Carlson kick) (14-62, 8:28)	3	7
2	02:32	D.Carlson 26 yd. Field Goal (41, 1:28)	3	10
3	08:27	A.Dillon 5 yd. run (A.Carlson kick) (8-37, 4:22)	10	10
3	05:16	A.Carlson 22 yd. Field Goal (5-79, 1:59)	13	10
4	14:56	J.Jacobs 2 yd. run (D.Carlson kick) (10-75, 5:20)	13	17
	QTR 1 2 2 3 3 4	1 02:38 2 04:09 2 02:32 3 08:27 3 05:16	QTR         TIME         SCORING PLAY           1         02:38         A Carlson 37 yd. Field Goal (8-75, 3:52)           2         04:09         J.Meyers 9 yd. pass from J.Garoppolo (D.Carlson kick) (14-62, 8:28)           2         02:32         D.Carlson 26 yd. Field Goal (4-1, 1:28)           3         08:27         A.Dillon 5 yd. run (A.Carlson kick) (8:37, 4:22)           3         05:16         A.Carlson 22 yd. Field Goal (6:79, 1:59)	OTR         TIME         SCORING PLAY         GB           1         02:38         A.Carlson 37 yd. Field Goal (8-75, 3:52)         3           2         04:09         J.Meyers 9 yd. pass from J.Garoppolo (D.Carlson kick) (14-62, 8:28)         3           2         02:32         D.Carlson 26 yd. Field Goal (4-1, 1:28)         3           3         08:27         A.Dillon 5 yd. run (A.Carlson kick) (8-37, 4:22)         10           3         05:16         A.Carlson 22 yd. Field Goal (5-79, 1:59)         13

				,		,								
GREEI	N BAY F	PACK	ERS			LAS VEGAS RAIDERS								
PASSING	ATT C	P YDS	SK/YD TD	LG IN	RTG	PASSING	ATT C	P YDS	SK/YD TD	LG INT	RTG			
Jordan Love	30 1	6 182	2/7 0	77	32.2	Jimmy Garoppolo	31 2	2 208	3/21 1	21 1	86.5			
TOTAL	30 1	6 182	2/7 0	77	32.2	Josh Jacobs		0 0	1/4 0					
						TOTAL	31 2	2 208	4/25 1	21 1	86.5			
RUSHING	ATT	T YDS	AVG	LG	TD	RUSHING	ATT	YD:	S AVG	LG	TD			
AJ Dillon	20	76	3.8	11	1	Josh Jacobs	20	) 6	9 3.5	24	1			
Jordan Love	2	2 37	18.5	26	0	Tre Tucker	1	1 1	6 16.0	16	0			
Patrick Taylor	2	2 2	1.0	5	0	Jimmy Garoppolo	4		4 1.0	3	0			
Christian Watson	1			-5	0	Ameer Abdullah	1		4 4.0	4	0			
TOTAL	25	5 110	4.4	26	1	DeAndre Carter	2	2 :	3 1.5	3	0			
						Jakobi Meyers	1		0.0	0	0			
						TOTAL	29	9	6 3.3	24	1			
RECEIVING	NO	YDS	AVG	LG	TD	RECEIVING	NO	YDS	AVG	LG	TD			
Luke Musgrave	6	34	5.7	8	0	Jakobi Meyers	7			18	1			
Christian Watson	3		30.3	77	0	Josh Jacobs	5			11	0			
Patrick Taylor	2	5	2.5	3	0	Davante Adams	4	45		21	0			
Josiah Deguara	1	19	19.0	19	0	Michael Mayer	2			20	0			
Ben Sims	1	12	12.0	12	0	Austin Hooper	2			7	0			
Dontayvion Wicks	1	10	10.0	10	0	Ameer Abdullah	1	11		11	0			
Jayden Reed	1	7	7.0	7	0	Hunter Renfrow	1	7		7	0			
Romeo Doubs	1	4	4.0	4	0	TOTAL	22	208	9.5	21	- 1			
TOTAL	16	182	11.4	77	0									
TOP DEFENSE	TOT	SOLO	AST SC			TOP DEFENSE	TOT	SOLO	AST SC					
Isaiah McDuffie	10	6	4 0			Divine Deablo	10	6		.0 0.0				
Rudy Ford	9	5	4 0			Robert Spillane	9	2		.0 0.0	_			
Eric Wilson	7	3	4 0	.0 0.0	0	Marcus Peters	5	5	0 0	.0 0.0	0			
FIELD GOALS	FGI	M/FGA	PERCEN		SULTS	FIELD GOALS	FGM/	FGA P	ERCENT	RE	SULTS			
Anders Carlson		2-2	100.		'G, 22G	Daniel Carlson		1-3		26G, 53B	, 52RU			
TOTAL		2-2	100.	)		TOTAL		1-3	33.0					

LAS VEGAS (AP) — The Las Vegas Raiders' offense did just enough to get the 17-13 victory over the Green Bay Packers. Linebacker Robert Spillane intercepted Green Bay's Jordan Love twice, and CB Amik Robertson made the game-sealing pick in the end zone to stop a three-game skid. Jimmy Garoppolo completed 22 of 31 passes for 208 yards and a touchdown while throwing his NFL-high seventh interception. Jakobi Meyers caught seven passes for 75 yards and a TD, and former Packer Davante Adams had four catches for 45 yards. Love was 16 of 30 for 182 yards and three picks. The Raiders (2-3) gained 279 yards and the Packers (2-3) finished with 285. Las Vegas ended an eight-game skid against the Packers. The franchise last beat Green Bay in 1987 when it played in Los Angeles.

Team Statistics	Packers	Raiders
First Downs	18	19
3rd-Down Eff. (Made/Att/Pct)	4/12/33%	5/13/38%
4th-Down Eff. (Made/Att/Pct)	1/1/100%	1/1/100%
Total Net Yards	285	279
Total Plays	57	64
Yards Per Play	5.0	4.4
Rushes/Net Yards	25/110	29/96
Net Passing	175	183
Pass Attempts/Completions	30/16	31/22
Had Intercepted	3	1
Sacked/Yards Lost	2/7	4/25
Punts/Average	4/46.0	4/47.3
Penalties/Yards	3/18	4/28
Fumbles/Lost	0/0	0/0
Possession Time	27:26	32:34



Denver Broncos

# WEEK 7

Denver Broncos 19, Green Bay Packers 17 76,880 🦱 Empower Field at Mile High 🧠 Oct 22, 2023



Green Bay Packers

De	nve	er Broncos S	Starters	5		Green Bay Packers Starters							
OFFEN	ISE		DEFENS	E		OFF	ENSE		DEFEN	SE			
WR	14	C. Sutton	DE	99	Z. Allen	WR	87	R. Doubs	DE	97	K. Clark		
LT	72	G. Bolles	NT	98	M. Purcell	WR	11	J. Reed	NT	93	T. Slaton		
LG	74	B. Powers	DT	93	D. Jones	LT	63	R. Walker	OLB	91	P. Smith		
C	79	L. Cushenberry III	SLB	0	J. Cooper	LG	74	E. Jenkins	ILB	58	I. McDuffie		
RG	77	Q. Meinerz	OLB	42	N. Bonitto	C	71	J. Myers	ILB	7	Q. Walker		
RT	69	M. McGlinchey	ILB	47	J. Jewell	RG	76	J. Runyan	OLB	52	R. Gary		
WR	10	J. Jeudy	ILB	49	A. Singleton	RT	50	Z. Tom	CB	29	R. Douglas		
TE	82	A. Trautman	LCB	2	P. Surtain II	TE	88	L. Musgrave	CB	37	C. Valentine		
QB	3	R. Wilson	RCB	23	F. Moreau	WR	9	C. Watson	CB	25	K. Nixon		
FB	20	M. Burton	S	22	K. Jackson	QB	10	J. Love	S	26	D. Savage		
RB	33	J. Williams	S	31	J. Simmons	RB	33	A. Jones	S	20	R. Ford		

# SCORING DRIVES

			200KII40 DKI4E3		
TEAM	QTR	TIME	SCORING PLAY	GB	DEN
Broncos	1	08:27	W.Lutz 32 yd. Field Goal (11-62, 6:33)	0	3
Broncos	2	13:14	W.Lutz 29 yd. Field Goal (11-70, 4:17)	0	6
Broncos	2	00:05	W.Lutz 35 yd. Field Goal (6-50, 0:36)	0	9
Packers	3	10:24	A.Carlson 29 yd. Field Goal (12-64, 4:36)	3	9
Broncos	3	06:17	C.Sutton 18 yd. pass from R.Wilson (W.Lutz kick) (7-75, 4:07)	3	16
Packers	3	01:46	R.Doubs 16 yd. pass from J.Love (A.Carlson kick) (9-75, 4:31)	10	16
Packers	4	08:31	J.Reed 4 yd. pass from J.Love (A.Carlson kick) (11-76, 6:19)	17	16
Broncos	4	03:50	W.Lutz 52 yd. Field Goal (9-41, 4:41)	17	19

GREEN B	SAY F	DENVER BRONCOS															
PASSING	ATT C	P YDS	SK/YD	TD	LG I	NT	RTG	PASSING		ATT	CP	YDS S	K/YD	TD	LG	INT	RTG
Jordan Love	31 2		0/0		29	1	90.8	Russell Wilson		29	20	194	1/0	- 1	33	0	
Dontayvion Wicks		1 14	0/0	0		0	118.8	TOTAL		29	20	194	1/0	- 1	33	0	98.9
TOTAL	32 2	2 194	0/0	2	29	1	92.4										
RUSHING	ATT			AVG	L		TD	RUSHING			TT	YDS		AVG		LG	TD
AJ Dillon	15			4.1		5	0	Javonte Williams			15	82		5.5		21	0
Aaron Jones	8			4.4	- 1		0	Jaleel McLaughlin			5	45		9.0		23	0
Jordan Love	3			7.0		0	0	Russell Wilson			1	21		21.0		21	0
Emanuel Wilson	2	2 1	9	9.5	- 1	4	0	Samaje Perine			2	10		5.0		5	0
Dontayvion Wicks	1		1	1.0		1	0	Michael Burton			1	-2		-2.0		-2	0
TOTAL	29	13	7	4.7	1	5	0	Marvin Mims Jr.			1	-11		11.0		-11	0
								TOTAL			25	145		5.8		23	0
RECEIVING	NO	YDS	8 1	AVG	L	G	TD	RECEIVING		N	10	YDS		AVG	-	LG	TD
Luke Musgrave	4	30	)	7.5	- 1	8	0	Courtland Sutton			6	76		12.7		33	1
Christian Watson	3	27	7	9.0	2	:3	0	Jerry Jeudy			5	64		12.8		18	0
Aaron Jones	3	22	2	7.3	1	4	0	Samaje Perine			3	31		10.3		19	0
Jayden Reed	3	21	I	7.0	- 1	2	1	Javonte Williams			3	14		4.7		7	0
AJ Dillon	2	34	1 1	7.0	2	9	0	Adam Trautman			1	5		5.0		5	0
Romeo Doubs	2	30	) 1	5.0	10	6t	1	Nate Adkins			1	3		3.0		3	0
Emanuel Wilson	2			4.0		4	0	Jaleel McLaughlin			1	1		1.0		1	0
Dontayvion Wicks	1	17		7.0		7	0	TOTAL		- 1	20	194		9.7		33	1
Samori Toure	1			3.0		3	0										
Ben Sims	1			2.0		2	0										
TOTAL	22	194	1	8.8	2	9	2										
TOP DEFENSE	TOT	SOLO	AST	SCI	к ү	DS	INT	TOP DEFENSE		TO	т :	SOLO	AST	SC	K	YDS	INT
Isaiah McDuffie	10	7	3	0.0		0.0	0	Alex Singleton		11		6	5	0.	0	0.0	0
Carrington Valentine	8	7	1	0.0	0	0.0	0	Josey Jewell		10	0	5	5	0.	0	0.0	0
Rudy Ford	7	4	3	0.0	0	0.0	0	Jonathon Cooper		-	6	3	3	0.	0	0.0	0
FIELD GOALS	FGN	//FGA	PERC	ENT		RES	SULTS	FIELD GOALS	1	FGM/F	FGA F	PERCEN	Т			RES	SULTS
Anders Carlson		1-2		50.0	4	3WI	L, 29G	Wil Lutz			4-4	100.		32G	, 29G	, 350	G, 52G
TOTAL		1-2		50.0				TOTAL			4-4	100.	0				

DENVER (AP) — Backup safety P.J. Locke saved the Broncos from another second-half meltdown, intercepting Jordan Love's deep pass in the closing minutes to preserve a 19-17 win over the Green Bay Packers on Stunday. The Broncos (2-5) then ran out the clock with Russell Wilson launching a deep heave on fourth-and-9 from his own 26 after taking the shotgun snap with just six seconds are a from its own 20 after lasting the Stronger State with just six seconds remaining and the Packers (2-4) out of timeouts. Wilson rebounded from his worst game as a Bronco a week earlier to throw for 195 yards on 20-61-29 passing with one touchdown, an 18-yarder to Courtland Sutton that gave Deriver a 16-3 lead. Romeo Doubs pulled the Packers within 16-10 in the third quarter on a 16-yard touchdown catch that both he and cornerback Patrick Surtain II corralled as they tumbled to the ground. The Packers then took a 17-16 lead on Love's 4-yard touchdown pass to Jayden Reed midway through the fourth quarter that went off Doubs' hands. Wil Lutz's fourth field goal from 52 yards out with 3:50 remaining in the game put Denver back in front for good.

Team Statistics	Packers	Broncos
First Downs	20	18
3rd-Down Eff. (Made/Att/Pct)	6/14/43%	5/12/42%
4th-Down Eff. (Made/Att/Pct)	2/2/100%	0/1/0%
Total Net Yards	331	339
Total Plays	61	55
Yards Per Play	5.4	6.2
Rushes/Net Yards	29/137	25/145
Net Passing	194	194
Pass Attempts/Completions	32/22	29/20
Had Intercepted	1	0
Sacked/Yards Lost	0/0	1/0
Punts/Average	3/51.7	3/44.0
Penalties/Yards	7/56	8/60
Fumbles/Lost	0/0	0/0
Possession Time	31:37	28:23



### WEEK 8

Minnesota Vikings 24, Green Bay Packers 10 78,113 Lambeau Field Oct 29, 2023



#### Minnesota Vikinos Green Bay Packers

Mi	nne	sota Vikings	Sta	rtei	'S	Gre	een	<b>Bay Packe</b>	rs Sta	rte	rs
OFFEN	SE		DEFEN	SE		OFFENS	E		DEFENSI		
WR	4	B. Powell	OLB	99	D. Hunter	WR	9	C. Watson	DE	97	K. Clark
LT	71	C. Darrisaw	DL	97	H. Phillips	WR	11	J. Reed	NT	93	T. Slaton
LG	66	D. Risner	DL	90	J. Bullard	LT	63	R. Walker	OLB	91	P. Smith
C	56	G. Bradbury	OLB	98	D. Wonnum	LG	74	E. Jenkins	ILB	59	D. Campbell
RG	67	E. Ingram	LB	58	J. Hicks	C	71	J. Myers	ILB	7	Q. Walker
RT	75	B. O'Neill	LB	40	I. Pace Jr.	RG	76	J. Runyan	OLB	52	R. Gary
TE	87	T. Hockenson	CB	21	A. Evans	RT	50	Z. Tom	CB	23	J. Alexander
WR	17	K. Osborn	CB	7	B. Murphy Jr.	TE	88	L. Musgrave	CB	29	R. Douglas
WR	3	J. Addison	S	44	J. Metellus	WR	87	R. Doubs	CB	25	K. Nixon
QB	8	K. Cousins	S	22	H. Smith	QB	10	J. Love	S	34	J. Owens
RB	2	A. Mattison	S	24	C. Bynum	RB	33	A. Jones	S	20	R. Ford

# **SCORING DRIVES**

TEAM	QTR	TIME	SCORING PLAY	MIN	GB
Vikings	1	01:34	C.Akers 6 yd. run (G.Joseph kick) (7-77, 4:33)	7	0
Vikings	2	10:13	G.Joseph 25 yd. Field Goal (9-73, 4:40)	10	0
Packers	2	00:00	A.Carlson 30 yd. Field Goal (14-73, 4:56)	10	3
Vikings	3	09:25	T.Hockenson 2 yd. pass from K.Cousins (G.Joseph kick) (13-75, 5:35)	17	3
Vikings	3	07:48	J.Addison 20 yd. pass from K.Cousins (G.Joseph kick) (1-20, 0:05)	24	3
Packers	3	02:39	R.Doubs 1 yd. pass from J.Love (A.Carlson kick) (14-81, 5:09)	24	10

MINNES	OTA V	IKING	S			GREE	N BAY	PACI	(ERS		
PASSING	ATT CP	YDS SK/YD	TD LO	INT	RTG	PASSING	ATT	CP YDS	SK/YD TD	LG INT	RTG
Kirk Cousins	31 23	274 2/13	2 32	2 0	122.2	Jordan Love	41	24 229	4/33 1	34 1	72.1
Jaren Hall	4 3	23 1/0	0 16	0 6	88.5	TOTAL	41	24 229	4/33 1	34 1	72.1
TOTAL	35 26	297 3/13	2 3	2 0	118.4						
RUSHING	ATT	YDS	AVG	LG	TD	RUSHING	А	TT YE		LG	TD
Alexander Mattison	16	31	1.9	10	0	Jordan Love		4 3	14 8.5	15	0
Cam Akers	9	19	2.1	9	1	Aaron Jones			9 4.1	7	0
Kirk Cousins	2	9	4.5	7	0	AJ Dillon			1 1.8	7	0
Jordan Addison	1	2	2.0	2	0	TOTAL		17 7	4 4.4	15	0
Brandon Powell	1	2	2.0	2	0						
Jaren Hall	2	-1	-0.5	0	0						
TOTAL	31	62	2.0	10	1						
RECEIVING	NO	YDS	AVG	LG	TD	RECEIVING	N	O YD		LG	TD
K.J. Osborn	8	99	12.4	32	0	AJ Dillon		5 4		16	0
Jordan Addison	7	82	11.7	20t	1	Jayden Reed		4 8	3 20.8	34	0
T.J. Hockenson	6	88	14.7	23	1	Romeo Doubs		4 1		10	1
Brandon Powell	1	10	10.0	10	0	Aaron Jones		4 1		7	0
Johnny Mundt	1	8	8.0	8	0	Christian Watson		3 3		17	0
Cam Akers	1	6	6.0	6	0	Dontayvion Wicks		2 2		17	0
C.J. Ham	1	2	2.0	2	0	Luke Musgrave			9 4.5	7	0
Alexander Mattison	1	2	2.0	2	0	TOTAL	2	24 22	9 9.5	34	1
TOTAL	26	297	11.4	32	2						
TOP DEFENSE		OLO AST		YDS		TOP DEFENSE	T01		AST SC		
Josh Metellus	8	5 3		0.0		De'Vondre Campbell	14		4 0		-
Jordan Hicks	8	4 4		0.0		Quay Walker	10	7	3 0	.0 0.0	
Harrison Phillips	8	4 4	0.5	3.5	0	T.J. Slaton	9	4	5 0	.0 0.0	0
FIELD GOALS	FGM/FGA P	ERCENT		RE	SULTS	FIELD GOALS	F	GM/FGA	PERCEN	r re	SULTS
Greg Joseph	1-3	33.3	421	NR, 25	G, 44B	Anders Carlson		1-1	100.	)	30G
TOTAL	1-3	33.0				TOTAL		1-1	100.	)	

GREEN BAY, Wis. (AP) — Kirk Cousins went 23 of 31 for 274 yards and threw a pair of touchdown passes before leaving in the fourth quarter of the Vikings' 24-10 victory over the Green Bay Packers 24-10 on Sunday. T.J. Vixings 24-10 vixtury over the dreem bay Packers 24-10 of Sulmay. 1.3. Hockenson and Jordan Addison had touchdown receptions less than two minutes apart early in the third quarter. Cam Akers put Minnesota ahead for good in the opening period by giving the Vikings their first touchdown run of the season. The Packers lost their fourth straight and continued their penchant for slow starts. Jordan Love was 24 of 41 for 22 yards with one touchdown and an interception. Anders Carlson got the Packers on the board by making a 30-yard field goal on the final play of the farsh solf the board by making a 30-yard field goal on the final play of the first half and Green Bay reached the end zone on Love's 1-yard pass to Romeo Doubs on fourth-and-goal late in the third quarter.

Team Statistics	Vikings	Packers
First Downs	24	16
3rd-Down Eff. (Made/Att/Pct)	10/18/56%	5/14/36%
4th-Down Eff. (Made/Att/Pct)	1/1/100%	1/4/25%
Total Net Yards	346	270
Total Plays	69	62
Yards Per Play	5.0	4.4
Rushes/Net Yards	31/62	17/74
Net Passing	284	196
Pass Attempts/Completions	35/26	41/24
Had Intercepted	0	1
Sacked/Yards Lost	3/13	4/33
Punts/Average	2/43.5	4/51.8
Penalties/Yards	7/35	11/99
Fumbles/Lost	1/1	2/0
Possession Time	36:22	23:38



### WEEK 9

Green Bay Packers 20, Los Angeles Rams 3 77,409 🐑 Lambeau Field 🐑 Nov 5, 2023



Green Bay Packers

Lo	s A	ngeles Ra	ms Star	tei	'S	Gr	een	Bay Pac	kers St	arte	ers
OFFEN	SE		DEFENS	SE		OFFENS	E		DEFENS	Ε	
WR	17	P. Nacua	DE	92	J. Williams	WR	9	C. Watson	DE	97	K. Clark
TE	89	T. Higbee	NT	91	K. Turner	WR	11	J. Reed	NT	93	T. Slaton
LT	77	A. Jackson	DT	99	A. Donald	LT	73	Y. Nijman	OLB	91	P. Smith
LG	73	S. Avila	OLB	0	B. Young	LG	74	E. Jenkins	ILB	59	D. Campbell
C	65	C. Shelton	OLB	97	M. Hoecht	C	71	J. Myers	ILB	58	I. McDuffie
RG	69	K. Dotson	ILB	59	T. Reeder	RG	76	J. Runyan	OLB	52	R. Gary
RT	70	J. Noteboom	CB	14	C. Durant	RT	50	Z. Tom	CB	23	J. Alexander
WR	10	C. Kupp	CB	44	A. Witherspoon	TE	88	L. Musgrave	CB	37	C. Valentine
WR	5	T. Atwell	S	37	Q. Lake	WR	87	R. Doubs	CB	25	K. Nixon
QB	11	B. Rypien	S	2	R. Yeast	QB	10	J. Love	S	34	J. Owens
RR	27	D Henderson Ir	8	4	J. Fuller	RR	33	A Jones	S	36	A Johnson Ir

#### **SCORING DRIVES**

TEAM	QTR	TIME	SCORING PLAY	LA	R	GB
Packers	2	14:19	A.Jones 3 yd. run (A.Carlson kick) (7-41, 4:05)	(	)	7
Rams	2	01:42	L.Havrisik 52 yd. Field Goal (13-56, 5:46)	3		7
Packers	3	02:10	A.Carlson 26 yd. Field Goal (7-53, 4:19)	3		10
Packers	4	09:08	A.Carlson 34 yd. Field Goal (7-34, 4:15)	3		13
Packers	4	03:41	I Musorave 20 vd. pass from LL ove (A Carlson kick) (8-72, 4:45)	3		20

LOS ANO	EL	ES	R	AMS	3				GREEN	BAY	P	ACK	ŒR	S			
PASSING	ATT	CP	YDS	SK/YD	TD	LG	INT	RTG	PASSING	ATT	CP	YDS S	K/YD	TD	LG	INT	RTG
Brett Rypien	28	13	130	1/11	0	34	- 1	45.2	Jordan Love	26	20	228	4/21	1	37	0	115.5
TOTAL	28	13	130	1/11	0	34	1	45.2	TOTAL	26	20	228	4/21	1	37	0	115.5
RUSHING	А	TT	YD		AVG		LG	TD	RUSHING		ATT	YDS		AVG		LG	TD
Royce Freeman		12		2	2.7		7	0	Aaron Jones		20	73		3.7		9	1
Darrell Henderson Jr.		10		9	1.9		6	0	Emanuel Wilson		4	43		10.8		31	0
Brett Rypien		3		9	6.3		8	0	AJ Dillon		9	40		4.4		12	0
Ben Skowronek		1		2	-2.0		-2	0	Jayden Reed		- 1	2	1	21.0		21	0
TOTAL		26	6	i8	2.6		8	0	Jordan Love		4	7	7	1.8		8	0
									TOTAL		38	184	1	4.8		31	1
RECEIVING	N	0	YD	s i	AVG		LG	TD	RECEIVING		NO	YDS		AVG		LG	TD
Tutu Atwell		4	13	3	3.3		5	0	Dontayvion Wicks		4	49	1	12.3		18	0
Puka Nacua		3	3	2 1	10.7		18	0	Aaron Jones		4	26		6.5		13	0
Cooper Kupp		2	4	В 2	24.0		34	0	Luke Musgrave		3	51		17.0		25	1
Darrell Henderson Jr.		2	1	6	8.0		8	0	Romeo Doubs		3	36	,	12.0		17	0
Demarcus Robinson		1	18	5 1	15.0		15	0	Jayden Reed		3	19	1	6.3		11	0
Austin Trammell		1		6	6.0		6	0	Christian Watson		1	37		37.0		37	0
TOTAL	1	13	13	0 1	0.0		34	0	Josiah Deguara		1	7		7.0		7	0
									AJ Dillon		1	3		3.0		3	0
									TOTAL		20	228		11.4		37	1
TOP DEFENSE	T01		SOLO	AST	SC	K	YDS	INT	TOP DEFENSE	TO	T	SOLO	AST	SC	K	YDS	INT
Byron Young	10	)	8	2	2.	0	10.0	0	Jonathan Owens		8	4	4	1.	.0	11.0	0
Kobie Turner	10	)	7	3	1.	0	7.0	0	Jaire Alexander		7	6	- 1	0.	.0	0.0	0
Russ Yeast	7	,	4	3	0.	0	0.0	0	Isaiah McDuffie		7	6	1	0.	.0	0.0	0
FIELD GOALS	F	GM/F	GA	PERC	ENT		RES	ULTS	FIELD GOALS	FGM/	FGA	PERCEN	IT			RE	SULTS
Lucas Havrisik			1-2		50.0		52G,	49WR	Anders Carlson		2-3	66	.7		48W	L, 26	G, 34G
TOTAL			1-2		50.0				TOTAL		2-3	66.	.0				

GREEN BAY, Wis. (AP) - The Green Bay Packers snapped a four-game skid by beating the Los Angeles Rams, 20-3, on a rainy Sunday. Rookie tight end Luke Musgrave scored his first career touchdown on a 20-yard reception from Jordan Love and Anders Carlson went 2 of 3 on field-goal attempts for the Packers. Love went 20 of 26 for 228 yards while Aaron Jones ran for 73 yards on 20 carries to lead Green Bay's 184-yard ground attack. Jones put the Packers ahead for good with a 3-yard touchdown run early in the second quarter. With Brett Rypien starting in Matthew Stafford's place, the Rams failed to reach the end zone. Rypien went 13 of 28 for 130 yards with an interception, and the Rams lost one of his two fumbles. Jones' touchdown followed one of Rypien's turnovers. Jonathan Owens sacked him and forced a fumble that De Vondre Campbell recovered at the Rams' 41-yard line. Anthony Johnson Jr., who had played just eight defensive snaps all season before Sunday, intercepted a pass that teammate Jaire Alexander deflected to set up a fourth-quarter field goal. The Rams' only points came on Lucas Havrisik's 52-yard field goal late in the second quarter.

Team Statistics	Rams	Packers
First Downs	10	21
3rd-Down Eff. (Made/Att/Pct)	5/14/36%	7/14/50%
4th-Down Eff. (Made/Att/Pct)	0/2/0%	1/1/100%
Total Net Yards	187	391
Total Plays	55	68
Yards Per Play	3.4	5.8
Rushes/Net Yards	26/68	38/184
Net Passing	119	207
Pass Attempts/Completions	28/13	26/20
Had Intercepted	1	0
Sacked/Yards Lost	1/11	4/21
Punts/Average	5/44.8	4/43.5
Penalties/Yards	5/36	8/57
Fumbles/Lost	2/1	3/2
Possession Time	24:44	35:16



## WEEK 10

Pittsburgh Steelers 23, Green Bay Packers 19 67,617 
Acrisure Stadium Nov 12, 2023



Green Bay Packers Pittsburgh Steelers

# **Pittsburgh Steelers Starters**

OFFEN	SE		DEFENSE			
WR	14	G. Pickens	DE	99	L. Ogunjobi	
LT	65	D. Moore Jr.	DT	97	C. Heyward	
LG	73	I. Seumalo	NT	95	K. Benton	
C	61	M. Cole	LOLB	90	T. Watt	
RG	78	J. Daniels	LILB	54	K. Alexander	
RT	77	B. Jones	RILB	50	E. Roberts	
RB	22	N. Harris	ROLB	56	A. Highsmith	
QB	8	K. Pickett	LCB	20	P. Peterson	
WR	11	A. Robinson II	FS	23	D. Kazee	
WR	18	D. Johnson	SS	31	K. Neal	
TE	00	D. Machineton	DCD	0.4	I Dortor Is	

**Green Bay Packers Starte** 

OFFENSE			DEFENSE		
WR	9	C. Watson	DE	97	K. Clark
WR	87	R. Doubs	NT	93	T. Slaton
LT	63	R. Walker	OLB	91	P. Smith
LG	74	E. Jenkins	ILB	59	D. Campbell
C	71	J. Myers	ILB	58	I. McDuffie
RG	76	J. Runyan	OLB	52	R. Gary
RT	50	Z. Tom	CB	35	C. Ballentine
TE	88	L. Musgrave	CB	37	C. Valentine
TE	85	T. Kraft	CB	25	K. Nixon
QB	10	J. Love	S	34	J. Owens
RB	33	A. Jones	S	20	R. Ford

## **SCORING DRIVES**

TEAM	QTR	TIME	SCORING PLAY	GB	PIT
Steelers	1	10:01	N.Harris 4 yd. run (C.Boswell kick) (9-75, 4:59)	0	7
Packers	1	04:42	R.Doubs 8 yd. pass from J.Love (A.Carlson kick) (10-69, 5:19)	7	7
Steelers	2	14:12	J.Warren 16 yd. run (C.Boswell kick) (11-60, 5:30)	7	14
Steelers	2	08:08	C.Boswell 42 yd. Field Goal (8-30, 4:58)	7	17
Packers	2	04:14	J.Reed 35 yd. pass from J.Love (kick blocked) (7-87, 3:54)	13	17
Packers	3	09:08	A.Carlson 31 yd. Field Goal (11-31, 5:52)	16	17
Packers	3	03:04	A.Carlson 28 yd. Field Goal (9-68, 4:06)	19	17
Steelers	3	01:05	C.Boswell 49 yd. Field Goal (5-35, 1:59)	19	20
Steelers	4	05:14	C.Boswell 35 yd. Field Goal (8-49, 4:10)	19	23

GREEN I	BAY I	PITTSBURGH STEELERS													
PASSING	ATT C	P YDS	SK/YD	TD	LG	INT	RTG	PASSING	ATT	CP	YDS S	SK/YD	TD L	.G IN	RTG
Jordan Love	40 2	21 289	1/6	2	46	2	71.8	Kenny Pickett	23	14	126	1/7	0 2	28 (	75.6
TOTAL	40 2	21 289	1/6	2	46	2	71.8	TOTAL	23	14	126	1/7	0 2	28 (	75.6
RUSHING	AT	T YD	YDS AVG LG TD		TD	RUSHING	A	ΙΤΤ	YDS	A	VG	LG	TD		
AJ Dillon	9 70 7.8 40 0		Jaylen Warren		15	101		6.7	20	1					
Aaron Jones	10	13 35 2.7 9 0		Najee Harris		16	82	2	5.1	24	1				
Jordan Love	:	2 1	1	5.5		8	0	Kenny Pickett		4	16	,	4.0	- 11	0
TOTAL	24 116 4.8 40 0		Calvin Austin III		1	6	,	6.0	6	0					
								TOTAL		36	205	i !	5.7	24	2
RECEIVING	NO	YDS	3 /	AVG	L	G	TD	RECEIVING	1	10	YDS	A	/G	LG	TD
Jayden Reed	5	84	1 1	16.8	4	46 1		George Pickens		3	45	15	5.0	28	0
Aaron Jones	4	- 19	9	4.8	- 1	2	0	Connor Heyward		3	32	10	).7	13	0
Dontayvion Wicks	3	5	1 1	17.0	3	2	0	Najee Harris		3	14	4	1.7	8	0
Romeo Doubs	3	3	1 1	10.3	2	0!	1	Jaylen Warren		2	9	4	1.5	6	0
Luke Musgrave	2	64	4 3	32.0	3	6	0	Diontae Johnson			17	17	7.0	17	0
Christian Watson	2	23	3 1	11.5	- 1	4	0	Darnell Washington	1			(	6.0	6	0
AJ Dillon	1	11	1 1	11.0	- 1	1	0	Calvin Austin III		1	3		3.0	3	0
Tucker Kraft	1	- 6	3	6.0		6	0	TOTAL		14	126	ç	0.0	28	0
TOTAL	21	289	9 1	13.8	4	6	2								
TOP DEFENSE	тот	SOLO	AST	SCK	Υ	DS	INT	TOP DEFENSE	T01	т :	SOLO	AST	SCK	YDS	INT
Rudy Ford	10	7	3	0.0	)	0.0	0	T.J. Watt		В	7	1	1.0	6.0	0 (
Isaiah McDuffie	10	7	3	0.0	)	0.0	0	Elandon Roberts		В	6	2	0.0	0.0	0 (
Jonathan Owens	8	7	1	0.0	)	0.0	0	Keanu Neal	8	В	4	4	0.0	0.0	) 1
FIELD GOALS	FG	M/FGA	PER	CENT		RES	ULTS	FIELD GOALS	FG	M/F	GA P	PERCENT		RI	SULTS
Anders Carlson		2-2		100.0		316	. 28G	Chris Boswell		. 3	3-3	100.	) 4	12G, 49	G. 35G
TOTAL		2-2	1	100.0				TOTAL		3	3-3	100.0 420, 430,			

PITTSBURGH (AP) — Jordan Love completed 21 of 40 passes for 289 yards and two touchdowns for Green Bay, but the Packers fell to the Steelers, 23-19, on Sunday. Jaylen Warren ran for a career-high 101 yards and a touchdown while Warren and Najee Harris combined for 206 of Pittsburgh's 324 total yards. Love connected with Romeo Doubs for Green Bay's first points of the game. AJ Dillon rushed for 70 yards on nine carries and ripped off a career-long run of 40 yards to set up a 35-yard touchdown pass from Love to Jayden Reed in the second quarter. Anders Carlson made back-to-back field goals in the third quarter to give the Packers their first lead of the game, but Pittsburgh also made back-to-back field goals to regain the lead and help the Steelers improve to 3-1 since their bye week. Green Bay outgained Pittsburgh by 75 yards, making the Steelers the first team to be outgained in their first nine games and still have a winning record.

Team Statistics	Packers	Steelers
First Downs	17	21
3rd-Down Eff. (Made/Att/Pct)	8/16/50%	4/13/31%
4th-Down Eff. (Made/Att/Pct)	2/2/100%	1/1/100%
Total Net Yards	399	324
Total Plays	65	60
Yards Per Play	6.1	5.4
Rushes/Net Yards	24/116	36/205
Net Passing	283	119
Pass Attempts/Completions	40/21	23/14
Had Intercepted	2	0
Sacked/Yards Lost	1/6	1/7
Punts/Average	4/44.8	5/44.8
Penalties/Yards	5/32	3/27
Fumbles/Lost	2/0	0/0
Possession Time	29:27	30:33



## WEEK 11

Green Bay Packers 23, Los Angeles Chargers 20 77,432 🖨 Lambeau Field 🖨 Nov 19, 2023



Los Anneles Charners Green Bay Packers

Lo	s A	ngeles C	hargers	Sta	arters	G	Green Bay Packers Starters								
OFFEN	SE		DEFENSE			OFFE	NSE		DEFENS	E					
WR	13	K. Allen	EDGE	52	K. Mack	WR	9	C. Watson	DE	97	K. Clark				
LT	70	R. Slater	DL	98	A. Johnson	WR	11	J. Reed	NT	93	T. Slaton				
LG	77	Z. Johnson	DL	51	S. Joseph-Day	LT	63	R. Walker	OLB	91	P. Smith				
C	76	W. Clapp	EDGE	97	J. Bosa	LG	74	E. Jenkins	ILB	59	D. Campbell				
RG	68	J. Salyer	LB	6	E. Kendricks	C	71	J. Myers	ILB	7	Q. Walker				
RT	79	T. Pipkins III	LB	9	K. Murray Jr.	RG	76	J. Runyan	OLB	52	R. Gary				
TE	84	S. Smartt	CB	43	M. Davis	RT	50	Z. Tom	CB	35	C. Ballentine				
WR	1	Q. Johnston	S	3	D. James Jr.	TE	88	L. Musgrave	CB	37	C. Valentine				
WR	82	A. Erickson	S	32	A. Gilman	WR	87	R. Doubs	CB	25	K. Nixon				
QB	10	J. Herbert	S	20	D. Marlowe	QB	10	J. Love	S	34	J. Owens				
RR	30	A Ekeler	CB	26	A Samuel Ir	RR	33	A Jones	8	36	A Johnson Ir				

#### SCORING DRIVES

SCORING DRIVES											
TEAM	QTR	TIME	SCORING PLAY	LAC	GB						
Chargers	1	01:22	C.Dicker 25 yd. Field Goal (12-79, 6:38)	3	0						
Packers	2	14:53	J.Reed 32 yd. run (A.Carlson kick) (6-69, 1:29)	3	7						
Chargers	2	12:16	S.Smartt 51 yd. pass from J.Herbert (C.Dicker kick) (6-75, 2:37)	10	7						
Packers	2	00:07	A.Carlson 28 yd. Field Goal (16-71, 5:44)	10	10						
Chargers	3	10:44	C.Dicker 26 yd. Field Goal (10-71, 4:16)	13	10						
Packers	3	00:04	C.Watson 11 yd. pass from J.Love (kick failed, wr) (5-70, 2:21)	13	16						
Chargers	4	05:24	K.Allen 10 yd. pass from J.Herbert (C.Dicker kick) (11-63, 5:36)	20	16						
Packers	4	02:33	R.Doubs 24 yd. pass from J.Love (A.Carlson kick) (6-75, 2:51)	20	23						

LOS ANGEI	LES (	CHA	RGE	ER	S		GREEN BAY PACKERS							
PASSING	ATT C	P YDS	SK/YD	TD	LG INT	RTG	PASSING	ATT	CP	YDS S	K/YD T	D LG	INT	RTG
Justin Herbert	36 2	1 260	2/16	2	51t 0	99.3	Jordan Love	40	27	322	3/27	2 35	0	108.5
TOTAL	36 2	1 260	2/16	2	51t 0	99.3	TOTAL	40	27	322	3/27	2 35	i 0	108.5
RUSHING	ATT	YD	is i	AVG	LG	TD	RUSHING		ATT	YDS	S AV	G	LG	TD
Justin Herbert	8	7	73	9.1	28	0	Jayden Reed		3	46	5 15	.3	32t	1
Austin Ekeler	10	1 6	64	6.4	37	0	AJ Dillon		14	29	9 2	.1	6	0
Joshua Kelley	6	. 1	13	2.2	7	0	Aaron Jones		4	14	1 3	.5	9	0
TOTAL	24	15	50	6.3	37	0	Emanuel Wilson		3	12	2 4	.0	5	0
							Christian Watson		1	1	1 1	.0	1	0
							Jordan Love		3	(	0 0	.0	1	0
							TOTAL		28	102	2 3	.6	32t	1
RECEIVING	NO	YD	s A	AVG	LG	TD	RECEIVING		NO	YDS	AV	G	LG	TD
Keenan Allen	10	11	6 1	1.6	38	1	Romeo Doubs		5	53	10	6	24t	1
Donald Parham Jr.	4	5	7 1	4.3	21	0	Jayden Reed		4	46	11.	5	19	0
Quentin Johnston	2	2	1 1	0.5	17	0	AJ Dillon		4	32	8	0	20	0
Austin Ekeler	2		6	3.0	6	0	Luke Musgrave		4	28	7.	0	11	0
Stone Smartt	1	5	1 5	1.0	51t	1	Dontayvion Wicks		3	91	30	3	35	0
Alex Erickson	1	13	2 1	2.0	12	0	Tucker Kraft		2	32	16	0	27	0
Derius Davis	1	-3	3 -	-3.0	-3	0	Christian Watson		2	21	10	5	11t	1
TOTAL	21	26	0 1	2.4	51t	2	Emanuel Wilson		1	9	9	0	9	0
							Malik Heath		1	7	7.	0	7	0
							Aaron Jones		1	3	3	0	3	0
							TOTAL		27	322	11.	9	35	2
TOP DEFENSE	тот	SOLO	AST	SC	K YDS	INT	TOP DEFENSE	то	Т	SOLO	AST	SCK	YDS	INT
Kenneth Murray Jr.	10	6	4	0.	0.0	0	Jonathan Owens		8	4	4	0.0	0.0	0
Alohi Gilman	9	6	3	0.	0.0	0	De'Vondre Campbell		7	6	1	0.0	0.0	0
Eric Kendricks	9	6	3	0.	0.0	0	Keisean Nixon	7		7 6		0.0		0
FIELD GOALS	FGI	VI/FGA	PER	CENT	RE	SULTS	FIELD GOALS	F	GM/	FGA	PERCE	ΙT	RE	SULTS
Cameron Dicker		2-2		100.0	25	G, 26G	Anders Carlson			1-2	50.0 5		52W	R, 28G
TOTAL		2-2	1	100.0			TOTAL			1-2	50	.0		

GREEN BAY, Wis. (AP) — With Green Bay down to one healthy running back, Jordan Love realized the Packers' hopes likely rested on his right arm. Love threw for 322 yards and found Romeo Doubs for a 24-yard touchdown with 2:33 left to give Green Bay a 23-20 victory over the Los Angeles Chargers on Sunday. Love went 27 of 40 with two touchdowns and became the first Packer to throw for more than 300 yards since Aaron Rodgers had a 341-yard day against the Chicago Bears on Dec. 12, 2021. Love's other touchdown pass was an 11-yarder to Christian Watson with four seconds left in the third quarter. Justin Herbert was 21 of 36 for 260 yards with two touchdowns. He connected with Stone Smartt for a 51-yard score in the second quarter, less than three minutes after Green Bay's Jayden Reed scored on a 32-yard rush. Herbert threw a 10-yard touchdown pass to Keenan Allen on third-and-9 to give the Chargers a 20-16 lead with 5:24 remaining. The Chargers had a final chance when they got the ball at their own 20 with no timeouts and less than 1 1/2 minutes left. Kenny Clark batted down a pass by Herbert on fourth-and-1 from the Los Angeles 35 to put the game away.

Team Statistics	Chargers	<b>Packers</b>
First Downs	17	23
3rd-Down Eff. (Made/Att/Pct)	7/14/50%	7/14/50%
4th-Down Eff. (Made/Att/Pct)	0/2/0%	0/1/0%
Total Net Yards	394	397
Total Plays	62	71
Yards Per Play	6.4	5.6
Rushes/Net Yards	24/150	28/102
Net Passing	244	295
Pass Attempts/Completions	36/21	40/27
Had Intercepted	0	0
Sacked/Yards Lost	2/16	3/27
Punts/Average	3/47.7	4/48.3
Penalties/Yards	4/54	7/46
Fumbles/Lost	2/1	3/0
Possession Time	28-02	31:58



# WEEK 12 Green Bay Packers 29, Detroit Lions 22 66,476 🦛 Ford Field 📌 Nov 23, 2023



Green Bay Packers

# Detroit Lions .

De	Detroit Lions Starters							Green Bay Packers Starters									
OFFEN	ISE		DEFEI	ISE		01	OFFENSE				DEFENSE						
WR	9	J. Williams	DL	97	A. Hutchinson	W	R 8	37	R. Doubs	DE	97	K. Clark					
WR	14	A. St. Brown	DL	54	A. McNeill	W	R 1	11	J. Reed	NT	93	T. Slaton					
WR	68	T. Decker	DL	93	J. Paschal	L1	Γ 6	33	R. Walker	DE	95	D. Wyatt					
LT	75	C. Sorsdal	DL	90	Q. Bohanna	LC	3 7	4	E. Jenkins	OLB	91	P. Smith					
LT	77	F. Ragnow	LB	46	J. Campbell	C	7	71	J. Myers	ILB	58	I. McDuffie					
LG	60	G. Glasgow	LB	34	A. Anzalone	RI	3 7	6	J. Runyan	ILB	7	Q. Walker					
LG	58	P. Sewell	CB	1	C. Sutton	R'	Г 5	50	Z. Tom	OLB	52	R. Gary					
C	87	S. LaPorta	CB	23	J. Jacobs	TE	. 8	35	T. Kraft	CB	35	C. Ballentine					
C	89	B. Wright	S	21	T. Walker	W	R 9	3	C. Watson	CB	37	C. Valentine					
C	16	J. Goff	S	31	K. Joseph	QI	3 1	10	J. Love	S	34	J. Owens					
DC.	6	D. Montgomeny	np	22	D Dranch	DI		90	A Dillon	e	26	A Johnson Ir					

# SCORING DRIVES

TEAM	QTR	TIME	SCORING PLAY	GE	DET
Packers	1	12:16	J.Reed 10 yd. pass from J.Love (A.Carlson kick) (5-75, 2:44)	7	0
Lions	1	08:30	S.LaPorta 7 yd. pass from J.Goff (kick failed, wr) (7-73, 3:46)	7	6
Packers	1	03:08	T.Kraft 9 yd. pass from J.Love (A.Carlson kick) (10-75, 5:22)	14	6
Packers	1	02:12	J.Owens 27 yd. fumble return (kick failed, wl)	20	6
Packers	2	05:56	A.Carlson 43 yd. Field Goal (9-62, 4:42)	23	6
Lions	3	11:46	D.Montgomery 6 yd. run (D.Montgomery run) (7-72, 3:14)	23	14
Packers	3	03:30	C.Watson 16 yd. pass from J.Love (pass failed) (3-23, 1:57)	29	14
Lions	4	00:41	J.Reynolds 12 yd. pass from J.Goff (J.Goff-S.LaPorta pass) (12-91, 2:05)	29	22

GREEN	BAY	PACI	KER		DETROIT LIONS											
PASSING	ATT (	P YDS	SK/YD	TD	LG II	NT	RTG	PASSING	ATT	CP	YDS S	K/YD	TD	LG I	NT	RTG
Jordan Love	32	22 268	0/0	3	53	0	125.5	Jared Goff	44	29	332	3/8	2	38	0	103.6
TOTAL	32	22 268	0/0	3	53	0	125.5	TOTAL	44	29	332	3/8	2	38	0 .	103.6
RUSHING	AT	T YI	os .	AVG	L	G	TD	RUSHING		ATT	YDS	3	AVG	L	.G	TD
AJ Dillon	1	4	43 3.1 17 0		0	David Montgomery		15	71	1	4.7	1	15	1		
Jordan Love	3 39 13.0 37 0		Jahmyr Gibbs		11	54	4	4.9	2	23	0					
Jayden Reed		2	16	8.0	1	5	0	Jared Goff		3	9	9	3.0		4	0
Patrick Taylor		3	11	3.7		5	0	Kalif Raymond		1	6	3	6.0		6	0
TOTAL	2	2 1	09	5.0	3	37	0	Jalen Reeves-Maybin		1	(	)	0.0		0	0
								TOTAL		31	140	0	4.5	2	23	1
RECEIVING	NO	) YD	s i	AVG	L	G	TD	RECEIVING		NO	YDS	1	AVG	L	.G	TD
Christian Watson		5 9	14 1	8.8	5	3	1	Amon-Ra St. Brown		9	95	- 1	10.6	2	28	0
Malik Heath	4	1 4	6 1	1.5	- 1	6	0	Kalif Raymond		5 9		1	18.0	2	24	0
Jayden Reed	4	1 3	4	8.5	1	4	1	Sam LaPorta		5	47		9.4	3	31	1
AJ Dillon		3 3	8 1	12.7	2	2	0	Jahmyr Gibbs		4 19			4.8		7	0
Romeo Doubs		3 3	7 1	12.3	- 1	6	0	Jameson Williams		2 51			25.5	3	38	0
Tucker Kraft		2 1	5	7.5		9t	1	Josh Reynolds		2	15	5 7.5		- 1	2t	1
Patrick Taylor		l	4	4.0		4	0	Brock Wright		1	9		9.0		9	0
TOTAL	2	2 26	i8 1	2.2	5	3	3	Malcolm Rodriguez		1	6		6.0		6	0
								TOTAL		29	332	- 1	11.4	3	38	2
TOP DEFENSE	TOT	SOLO	AST	SCI	K Y	DS	INT	TOP DEFENSE	то	Т	SOLO	AST	SC	KΥ	rDS	INT
Jonathan Owens	12	8	4	0.0	0	0.0	0	Brian Branch		8	3	5	0.	0	0.0	0
Isaiah McDuffie	11	5	6	0.0	0	0.0	0	Jerry Jacobs		7	7	0	0.	0	0.0	0
Anthony Johnson Jr.	8	7	1	0.0	D	0.0	0	Tracy Walker		6	5	1	0.	0	0.0	0
FIELD GOALS	FG	M/FGA	PER	CENT		RES	SULTS	FIELD GOALS		FGM,	/FGA	PERCENT		T RESI		ULTS
Anders Carlson		1-2		50.0		43	G (63)		No Field	Goal	s					
TOTAL		1-2		50.0			,									

DETROIT (AP) — Jordan Love set the tone with a 53-yard pass to Christian Watson on the game's first play and finished with a career-high-tyring three touchdowns, leading Green Bay to a 29-22 win over the NFC North-leading Lions on Thursday. The Packers took advantage of Jared Goff's career-high three fumbles — Jonathan Owens returned one for a score in the first quarter — and Dan Campbell's aggressiveness on fourth down. Rashan Gary led Green Bay's dominant performance on defense with a career-high two forced fumbles, recovering one of them, and tied a career high with three sacks and seven tackles. Love was 22 of 32 for 268 yards high with three sacks and seven tackles. Love was 22 of 32 for 268 yards with three touchdowns, including two in the first quarter to rookies Jayden Reed and Tucker Kraft. Love had a career-long 37-yard run on a read-option play on third down late in the fourth quarter to seal the win. Goff finished 29 of 44 for 332 yards with two touchdowns, including one on a 7-yard pass to Sam LaPorta on the Lions' first drive. Goff pulled Detroit within seven points with a 12-yard fouchdown pass to Josh Reynolds and two-point conversion pass to LaPorta with 41 seconds left, but couldn't get closer.

Team Statistics	Packers	Lions
First Downs	17	25
3rd-Down Eff. (Made/Att/Pct)	5/11/45%	7/15/47%
4th-Down Eff. (Made/Att/Pct)	0/1/0%	1/5/20%
Total Net Yards	377	464
Total Plays	54	78
Yards Per Play	7.0	5.9
Rushes/Net Yards	22/109	31/140
Net Passing	268	324
Pass Attempts/Completions	32/22	44/29
Had Intercepted	0	0
Sacked/Yards Lost	0/0	3/8
Punts/Average	4/38.0	2/41.5
Penalties/Yards	7/60	7/51
Fumbles/Lost	0/0	3/3
Possession Time	28:04	21.56



### WEEK 13

Green Bay Packers 27, Kansas City Chiefs 19 78,124 👄 Lambeau Field 🕞 Dec 3, 2023



Kansas City Chiefs	3	6	7	_	19
Green Bay Packers	7	7	6	-	27

Ka	ansa	is City Cl	hiefs Sta	rte	rs	Gr	Green Bay Packers Starters								
OFFEN	SE		DEFEN	SE		OFFEN	ISE		DEFENSI	E					
TE	87	T. Kelce	DE	51	M. Danna	WR	9	C. Watson	DE	97	K. Clark				
LT	79	D. Smith	DE	56	G. Karlaftis	WR	11	J. Reed	NT	93	T. Slaton				
LG	62	J. Thuney	DT	95	C. Jones	LT	63	R. Walker	OLB	91	P. Smith				
C	52	C. Humphrey	DT	91	D. Nnadi	LG	74	E. Jenkins	ILB	59	D. Campbell				
RG	65	T. Smith	DB	27	C. Conner	C	71	J. Myers	ILB	7	Q. Walker				
RT	74	J. Taylor	LB	23	D. Tranquill	RG	76	J. Runyan	OLB	52	R. Gary				
WR	4	R. Rice	LB	50	W. Gay	RT	50	Z. Tom	CB	35	C. Ballentine				
WR	24	S. Moore	CB	38	L. Sneed	TE	85	T. Kraft	CB	37	C. Valentine				
WR	84	J. Watson	CB	22	T. McDuffie	WR	87	R. Doubs	CB	25	K. Nixon				
QB	15	P. Mahomes	S	20	J. Reid	QB	10	J. Love	S	34	J. Owens				
RB	10	I. Pacheco	S	6	B. Cook	RB	28	A. Dillon	S	26	D. Savage				

# SCORING DRIVES

QTR	TIME	SCORING PLAY	KC	GB
1	07:13	B.Sims 1 yd. pass from J.Love (A.Carlson kick) (13-75, 7:47)	0	7
1	00:00	H.Butker 34 yd. Field Goal (13-60, 7:13)	3	7
2	10:39	C.Watson 9 yd. pass from J.Love (A.Carlson kick) (8-75, 4:21)	3	14
2	02:19	H.Butker 34 yd. Field Goal (14-59, 8:20)	6	14
3	09:39	I.Pacheco 1 yd. run (run failed) (9-75, 5:21)	12	14
3	05:23	C.Watson 12 yd. pass from J.Love (A.Carlson kick) (7-67, 4:16)	12	21
4	14:51	N.Gray 2 yd. pass from P.Mahomes (H.Butker kick) (11-66, 5:32)	19	21
4	06:03	A.Carlson 40 yd. Field Goal (11-55, 4:38)	19	24
4	01:09	A.Carlson 48 yd. Field Goal (11-35, 4:05)	19	27
	1 1 2 2 2 3 3 4 4	1 07:13 1 00:00 2 10:39 2 02:19 3 09:39 3 05:23 4 14:51 4 06:03	1 07:13 B. Sims 1 yd., pass from J.Love (A. Carlson kick) (13-75, 7:47) 1 00:00 H. Butker 34 yd. Field Goal (13-60, 7:13) 2 10:39 C. Watson 9 yd., pass from J.Love (A. Carlson kick) (8-75, 4:21) 2 02:19 H. Butker 34 yd. Field Goal (14-59, 8:20) 3 09:39 I. Pacheco 1 yd. run (run lailed) (9-75, 5:21) 3 05:23 C. Watson 12 yd., pass from J.Love (A. Carlson kick) (7-67, 4:16) 14/51 N. Gray 2 yd., pass from P. Mahomes (H. Butker kick) (11-66, 5:32) 4 06:03 A. Carlson 40 yd. Field Goal (11-55, 4:38)	OTR         TIME         SCORING PLAY         KC           1         07:13         B. Sims 1 yd. pass from J.Love (A.Carlson kick) (13-75, 7:47)         0         3           1         00:00         H. Butker 34 yd. Field Goal (13-60, 7:13)         3         3           2         10:39         C. Watson 9 yd. pass from J.Love (A.Carlson kick) (8-75, 4:21)         3         3           2         02:19         H. Butker 34 yd. Field Goal (14-59, 8:20)         6         1           3         09:39         I. Pacheco 1 yd. run (run failed) (9-75, 5:21)         12         12           3         05:23         C. Watson 12 yd. pass from J.Love (A.Carlson kick) (7-67, 4:16)         12         14:51         N. Gray 2 yd. pass from J. Love (A. Carlson kick) (11-66, 5:32)         19           4         06:03         A. Carlson 40 yd. Field Goal (11-55, 4:39)         19

KANSAS	CITY	CH	IEF	S				GREEN	BAY	PAC	KEF	RS		
PASSING	ATT C	P YDS	SK/YD	TD	LG II	NT	RTG	PASSING	ATT	CP YDS	SK/YD	TD	LG INT	RTG
Patrick Mahomes	33 2	1 210	3/21	1	27	1	79.1	Jordan Love	36	25 267	2/14	3	33 0	118.6
TOTAL	33 2	1 210	3/21	1	27	1	79.1	TOTAL	36	25 267	2/14	3	33 0	118.6
RUSHING	ATT	YD	S	AVG	LG	ì	TD	RUSHING	A	TT Y	DS	AVG	LG	TD
Isiah Pacheco	18	11	0	6.1	26	6	1	AJ Dillon		8	73	4.1	10	0
Patrick Mahomes	4	. 2	16	6.5	10	)	0	Patrick Taylor		2	29	14.5	24	0
Clyde Edwards-Helaire	2		6	3.0	5	5	0	Christian Watson		2	15	7.5	13	0
Kadarius Toney	1		6	6.0	6	6	0	Jordan Love		2	10	5.0	8	0
TOTAL	25	14	8	5.9	26	6	1	James Robinson		1	2	2.0	2	0
								TOTAL		25	129	5.2	24	0
RECEIVING	NO	YD	s i	AVG	LG	1	TD	RECEIVING	N	D Y	DS	AVG	LG	TD
Rashee Rice	8	6-	4	8.0	13	3	0	Christian Watson		7	71	10.1	19	2
Travis Kelce	4	8	1 :	20.3	27	7	0	Romeo Doubs		4	72	18.0	33	0
Isiah Pacheco	3	13	3	4.3	7	7	0	Jayden Reed		4	16	4.0	9	0
Marquez Valdes-Scantling	2	2	5 '	12.5	16	6	0	Dontayvion Wicks		3	43	14.3	27	0
Richie James	1	10	2 '	12.0	12	2	0	Tucker Kraft		3	37	12.3	19	0
Clyde Edwards-Helaire	1		В	8.0	8	3	0	Malik Heath		1	15	15.0	15	0
Skyy Moore	1		5	5.0	5	5	0	AJ Dillon		1	14	14.0	14	0
Noah Gray	1		2	2.0	2		1	Ben Sims		1	1	1.0	1t	1
TOTAL	21	21	0 1	10.0	27	7	1	James Robinson		1	-2	-2.0	-2	0
								TOTAL	2	5 2	67	10.7	33	3
TOP DEFENSE	TOT	SOLO	AST	SCK	Y	os	INT	TOP DEFENSE	тот	SOLO	AST	SC	K YD	S INT
Justin Reid	10	9	1	0.0	0	.0	0	Quay Walker	13	4	9	0	.0 0.	0 0
Jack Cochrane	7	7	0	0.0	0	.0	0	Corey Ballentine	10	5	5	0	.0 0.	0 0
Bryan Cook	7	6	1	0.0	0	0.0	0	Jonathan Owens	5	5	0	0	.0 0.	0 0
FIELD GOALS	FGI	VI/FGA	PER	CENT		RESU	JLTS	FIELD GOALS	F	GM/FGA	PEI	RCEN	г в	ESULTS
Harrison Butker		2-2		100.0	:	34G,	34G	Anders Carlson		2-2		100.0	) 4	0G, 48G
TOTAL		2-2		100.0				TOTAL		2-2		100.0	0	

GREEN BAY, Wis. (AP) — Jordan Love showed the Kansas City Chiefs just how much he's learned since the last time he faced them. Love connected now much ne's learned since the last time he faced them. Love connected with Christian Watson on two of his three touchdown passes and the resurgent Green Bay Packers won their third straight game, 27-19, over Patrick Mahomes and the Kansas City Chiefs on Sunday night. Love went 25 of 36 for 267 yards. Tight end Ben Sims had a 1-yard catch for his first career touchdown, and Love added TD passes of 9 and 12 yards to Watson. Mahomes was 21 of 33 for 210 yards with a touchdown pass and an interception for the Super Bowl champion Chiefs (8-4). The Packers covered touchdown on at the first first critical and part trillful. with scored touchdowns on three of their first four drives and never trailed, with their defense making two big stops in the last 5 1/2 minutes. Green Bay knocked down Mahomes' pass into the end zone on the game's final play. The Packers (6-6) improved their December record to 16-0 under head coach Matt LaFleur. The only team ever to win more consecutive December games was the San Diego Chargers with 18 straight from 2006-09, before their move to Los Angeles.

Team Statistics	Chiefs	Packers
First Downs	25	24
3rd-Down Eff. (Made/Att/Pct)	7/11/64%	5/10/50%
4th-Down Eff. (Made/Att/Pct)	0/1/0%	1/1/100%
Total Net Yards	337	382
Total Plays	61	63
Yards Per Play	5.5	6.1
Rushes/Net Yards	25/148	25/129
Net Passing	189	253
Pass Attempts/Completions	33/21	36/25
Had Intercepted	1	0
Sacked/Yards Lost	3/21	2/14
Punts/Average	1/57.0	2/38.0
Penalties/Yards	5/50	7/63
Fumbles/Lost	0/0	0/0
Procession Time	29-28	30.33



# WEEK 14 New York Giants 24, Green Bay Packers 22 76,637 M MetLife Stadium M Dec 11, 2023



Green Bay Packers

New York Giants .

Ne	W	York Glants	Starte	ers		Gre	een	Bay Pack	ers St	arte	ers
OFFEN	SE		DEFENSE			OFFENS	E		DEFENS	E	
WR	17	W. Robinson	DL	97	D. Lawrence II	WR	13	D. Wicks	DE	97	K. Clark
WR	86	D. Slayton	DL	91	A. Robinson	WR	11	J. Reed	NT	93	T. Slaton
WR	13	J. Hyatt	DE	51	A. Ojulari	LT	63	R. Walker	OLB	91	P. Smith
TE	82	D. Bellinger	RUSH	5	K. Thibodeaux	LG	74	E. Jenkins	ILB	59	D. Campbell
LT	78	A. Thomas	MLB	58	B. Okereke	C	71	J. Myers	ILB	58	I. McDuffie
LG	67	J. Pugh	WILL	41	M. McFadden	RG	76	J. Runyan	OLB	52	R. Gary
C	61	J. Schmitz Jr.	LCB	22	A. Jackson	RT	50	Z. Tom	CB	25	K. Nixon
RG	68	B. Bredeson	RCB	25	D. Banks	TE	85	T. Kraft	CB	35	C. Ballentine
RT	79	T. Phillips	Nickel	28	C. Flott	WR	87	R. Doubs	CB	37	C. Valentine
QB	15	T. DeVito	SS	27	J. Pinnock	QB	10	J. Love	S	26	D. Savage
RB	26	S. Barkley	FS	29	X. McKinney	RB	28	A. Dillon	S	34	J. Owens

#### SCORING DRIVES

TEAM	QTR	TIME	SCORING PLAY	GB	NYG
Packers	1	01:01	J.Reed 16 yd. run (A.Carlson kick) (7-62, 3:51)	7	0
Giants	2	11:55	S.Barkley 5 yd. run (R.Bullock kick) (8-75, 4:06)	7	7
Packers	2	00:13	A.Carlson 36 yd. Field Goal (10-65, 2:32)	10	7
Giants	3	11:22	S.Barkley 1 yd. run (R.Bullock kick) (3-31, 1:30)	10	14
Packers	3	07:31	A.Carlson 32 yd. Field Goal (4-0, 1:34)	13	14
Giants	3	01:28	I.Hodgins 8 yd. pass from T.DeVito (R.Bullock kick) (10-75, 6:03)	13	21
Packers	4	05:30	A.Carlson 48 yd. Field Goal (7-54, 3:29)	16	21
Packers	4	01:33	M.Heath 6 yd. pass from J.Love (run failed) (9-36, 2:01)	22	21
Giants	4	00:00	R.Bullock 37 yd. Field Goal (8-57, 1:33)	22	24

#### **GREEN BAY PACKERS NEW YORK GIANTS**

PASSING	ATT CP	YDS SK/Y	D TD LO	i INT	RTG	PASSING	ATT CI	YDS S	K/YD TD	LG INT	RTG
Jordan Love	39 25	218 2/1	5 1 43	3 1	76.7	Tommy DeVito	21 17	158	0/0 1	32 0	113.9
TOTAL	39 25	5 218 2/1	5 1 4	3 1	76.7	TOTAL	21 1	158	0/0 1	32 0	113.9
RUSHING	ATT	YDS	AVG	LG	TD	RUSHING	ATT	YDS	S AVG	LG	TD
AJ Dillon	15	53	3.5	8	0	Saquon Barkley	20	86	3 4.3	34	2
Jayden Reed	4	38	9.5	20	1	Tommy DeVito	10	71	7.1	26	0
Patrick Taylor	4	30	7.5	14	0	Wan'Dale Robinson	2	36	18.0	32	0
Jordan Love	2	2	1.0	2	0	Matt Breida	2	16	8.0	9	0
TOTAL	25	123	4.9	20	1	TOTAL	34	209	6.1	34	2
RECEIVING	NO	YDS	AVG	LG	TD	RECEIVING	NO	YDS	AVG	LG	TD
Jayden Reed	8	27	3.4	8	0	Wan'Dale Robinson	6	79	13.2	32	0
Tucker Kraft	4	64	16.0	43	0	Saquon Barkley	3	15	5.0	7	0
Romeo Doubs	4	32	8.0	14	0	Isaiah Hodgins	2	22	11.0	14	1
AJ Dillon	2	25	12.5	35	0	Daniel Bellinger	2	15	7.5	9	0
Patrick Taylor	2	22	11.0	16	0	Darius Slayton	2	14	7.0	9	0
Samori Toure	2	22	11.0	16	0	Jalin Hyatt	2	13	6.5	8	0
Dontayvion Wicks	2	20	10.0	19	0	TOTAL	17	158	9.3	32	1
Malik Heath	1	6	6.0	6t	1						
TOTAL	25	218	8.7	43	1						
TOP DEFENSE	TOT	SOLO AST	r sck	YDS	INT	TOP DEFENSE	TOT	SOLO	AST SO	CK YD	S INT
Darnell Savage	7	6 1	0.0	0.0	0	Deonte Banks	12	9	3 0	0.0	0 0
Isaiah McDuffie	7	5 2	0.0	0.0	0	A'Shawn Robinson	8	4	4 0	0.0	0 0
De'Vondre Campbell	6	4 2	2 0.0	0.0	0	Kayvon Thibodeaux	8	1	7 0	1.5 2.	5 0
FIELD GOALS	FGM/FGA	PERCENT		RES	ULTS	FIELD GOALS	FGN	I/FGA	PERCENT	R	ESULTS
Anders Carlson	3-4	75.0	36G, 32G	, 45WL	., 48G	Randy Bullock		1-2	50.0	481	VR, 37G
TOTAL	3-4	75.0				TOTAL		1-2	50.0		

EAST RUTHERFORD, N.J. (AP) — The New York Giants had the ball late in the game, with a chance to rally for an improbable win. That's when Tommy DeVito delivered — again. DeVito threw a 32-yard pass to Wan'Dale Robinson to set up Randy Bullock's 37-yard field goal as time expired, and the Giants beat Green Bay, 24-22, on Monday night to hand the Packers their first December loss since Matt LaFleur took over as coach in 2019. The Giants went 57 yards in eight plays after Jordan Love threw a 6-yard touchdown pass to Malik Heath with 1:33 to play. Green Bay then tried a two-point conversion but Jayden Reed was stopped by linebacker Bobby Okereke. The go-ahead TO was set up by a Saquon Barkley fumble. DeVito rushed for 71 yards and threw an 8-yard TD pass to Isaiah Hodgins while leading four scoring drives, two of them capped by Barkley runs of 5 and 1 yards. The Giants defense forced three turnovers. Reed scored on a 16-yard run and Anders Carlson kicked field goals of 36, 32 and 48 yards for the Packers, who had won three in a row. Green Bay dropped to 16-1 in December under LaFleur. Green Bay and New York scored touchdowns on consecutive series early in the game. Reed scored on a 16-yard sweep late in the first quarter. It came one play after Love hit running back AJ Dillon on a 35-yard pass play.

Team Statistics	Packers	Giants
First Downs	19	18
3rd-Down Eff. (Made/Att/Pct)	5/14/36%	3/10/30%
4th-Down Eff. (Made/Att/Pct)	1/1/100%	0/1/0%
Total Net Yards	326	367
Total Plays	66	55
Yards Per Play	4.9	6.7
Rushes/Net Yards	25/123	34/209
Net Passing	203	158
Pass Attempts/Completions	39/25	21/17
Had Intercepted	1	0
Sacked/Yards Lost	2/15	0/0
Punts/Average	3/39.7	4/41.0
Penalties/Yards	4/39	5/47
Fumbles/Lost	3/2	2/2
Possession Time	31:06	28:54



### WEEK 15

Tampa Bay Buccaneers 34, Green Bay Packers 20 77,275 🖨 Lambeau Field 🕞 Dec 17, 2023



-	Tomna Bay Buccanoors Startors	Green	Ray D	ckore '	Starte	re		
	Green Bay Packers	7	3	7	3	_	20	
	Tampa Day Duccancers		10	1.4			04	

I a	allipa bay buccalleers Starters						aiteis Gieeli bay rack							
OFFEN	SE		DEFENS	E		01	FFENSE			DEFENSE				
WR	13	M. Evans	DL	94	C. Kancey	W	R	87	R. Doubs	DE	97	K. Clark		
WR	14	C. Godwin	NT	50	V. Vea	L1	Г	63	R. Walker	NT	93	T. Slaton		
LT	78	T. Wirfs	DL	90	L. Hall	LC	3	74	E. Jenkins	OLB	91	P. Smith		
LG	64	A. Stinnie	OLB	0	Y. Diaby	C		71	J. Myers	ILB	59	D. Campbell		
C	70	R. Hainsey	ILB	52	K. Britt	RI	G	76	J. Runyan	ILB	7	Q. Walker		
RG	69	C. Mauch	ILB	54	L. David	R'	T	50	Z. Tom	OLB	52	R. Gary		
RT	67	L. Goedeke	OLB	7	S. Barrett	TE	Ē	85	T. Kraft	CB	37	C. Valentine		
TE	88	C. Otton	CB	35	J. Dean	TE	Ε	81	J. Deguara	CB	21	E. Stokes		
WR	10	T. Palmer	CB	27	Z. McCollum	W	R	13	D. Wicks	CB	25	K. Nixon		
QB	6	<ul> <li>B. Mayfield</li> </ul>	S	31	A. Winfield Jr.	QI	В	10	J. Love	S	34	J. Owens		
RB	1	R. White	S	26	K. Merriweather	RI	B	33	A Jones	S	20	R Ford		

#### SCORING DRIVES

		3CORING DRIVES		
QTR	TIME	SCORING PLAY	TB	GB
1	09:02	C.McLaughlin 39 yd. Field Goal (10-54, 5:58)	3	0
1	00:49	T.Kraft 5 yd. pass from J.Love (A.Carlson kick) (2-4, 0:52)	3	7
2	12:21	M.Evans 19 yd. pass from B.Mayfield (C.McLaughlin kick) (7-75, 3:28)	10	7
2	07:09	A.Carlson 36 yd. Field Goal (8-57, 5:12)	10	10
2	00:10	C.McLaughlin 46 yd. Field Goal (9-61, 2:03)	13	10
3	10:55	R.White 26 yd. pass from B.Mayfield (C.McLaughlin kick) (8-66, 3:26)	20	10
3	04:18	J.Reed 17 yd. pass from J.Love (A.Carlson kick) (11-75, 6:37)	20	17
3	00:20	K.Kieft 2 yd. pass from B.Mayfield (C.McLaughlin kick) (9-75, 3:58)	27	17
4	10:04	A.Carlson 33 yd. Field Goal (10-60, 5:16)	27	20
4	06:30	D.Moore 52 yd. pass from B.Mayfield (C.McLaughlin kick) (6-75, 3:34)	34	20
	1 1 2 2 2 2 3 3 3 4	1 09:02 1 00:49 2 12:21 2 07:09 2 00:10 3 10:55 3 04:18 3 00:20 4 10:04	OTR   TIME   SCORING PLAY   1   0.9.02   C. McLaughlin 39 yd. Field Goal (10-54, 5:58)   1   0.9.49   T.Kraft 5 yd. pass from J.Love (A.Carlson kick) (2-4, 0.52)   2   12:21   M.Evans 19 yd. pass from B.Mayfield (C.McLaughlin kick) (7-75, 3:28)   A.Carlson 36 yd. Field Goal (8-67, 5:12)   2   0.0.10   C.McLaughlin 45 yd. Field Goal (9-61, 2:03)   3   10:55   R.White 25 yd. pass from B.Mayfield (D.McLaughlin kick) (8-66, 3:26)   3   04:18   J.Reed 17 yd. pass from J.Love (A.Carlson kick) (11-75, 6:37)   K.Kieft 2 yd. pass from B.Mayfield (C.McLaughlin kick) (9-75, 3:58)   4   10:04   A.Carlson 3 yd. Field Goal (10-60, 5:16)	OTR         TIME         SCORING PLAY         TI           1         09:02         C.McLaughlin 39 yd. Field Goal (10-54, 5:58)         3           1         00:49         T.Kraft 5 yd. pass from J.Love (A.Carlson kick) (2-4, 0:52)         3           2         12:21         McVans 19 yd. pass from B.Mayfield (C.McLaughlin kick) (7-75, 3:28)         10           2         07:09         A.Carlson 36 yd. Field Goal (8-67, 5:12)         10           2         00:10         C.McLaughlin 46 yd. Field Goal (9-61, 2:03)         13           3         10:25         R.White 26 yd. pass from B.Mayfield (C.McLaughlin kick) (8-66, 3:26)         20           3         04:18         J.Reed 17 yd. pass from J.Love (A.Carlson kick) (11-75, 6:37)         20           3         00:20         K.Kielt 2 yd. pass from B.Mayfield (C.McLaughlin kick) (9-75, 3:58)         27           4         10:04         A.Carlson 33 yd. Field Goal (10-60, 5:16)         27

Baccancoro	D	0.0 02 30	a. puoo			, a (oo.	Eddgrilli Mony (0 70, 0.01)						
TAMPA	<b>BAY BU</b>	CCA	NEI	ERS	5		GREEN	BAY	PACI	KER	S		
PASSING	ATT CF	YDS S	SK/YD	TD L	G INT	RTG	PASSING	ATT (	P YDS	SK/YD	TD LO	INT	RTG
Baker Mayfield	28 22	381	5/28	4 52	t 0	158.3	Jordan Love	39	29 284	2/23	2 36	6 0	111.5
TOTAL	28 22	381	5/28	4 52	t O	158.3	TOTAL	39	29 284	2/23	2 36	j 0	111.5
RUSHING	ATT	YD	s i	AVG	LG	TD	RUSHING	AT	т үг	os i	AVG	LG	TD
Rachaad White	21	8	9	4.2	22	0	Aaron Jones	1	3 !	53	4.1	20	0
Chase Edmonds	3	13	3	4.3	9	0	Patrick Taylor		1	6	6.0	6	0
Deven Thompkins	1	-	1	-1.0	-1	0	Jordan Love		2	1	0.5	2	0
Baker Mayfield	2		2	-1.0	-1	0	Kenyan Drake		1	0	0.0	0	0
TOTAL	27	9	9	3.7	22	0	TOTAL	1	7 (	60	3.5	20	0
RECEIVING	NO	YDS		AVG	LG	TD	RECEIVING	N	O YD	S A	VG	LG	TD
Chris Godwin	10	155	1	5.5	25	0	Dontayvion Wicks		6 9	7 1	6.2	22	0
Mike Evans	4	57	' 1	4.3	19t	1	Jayden Reed		6 5	2	8.7	20	1
David Moore	2	68	3	34.0	52t	1	Tucker Kraft		4 5	7 1	4.3	36	1
Rachaad White	2	50	) 2	25.0	26t	1	Aaron Jones		4 1	6	4.0	5	0
Cade Otton	2	44	2	22.0	22	0	Romeo Doubs		3 3	0 1	0.0	12	0
Trey Palmer	1	5	,	5.0	5	0	Malik Heath		3 2	9	9.7	15	0
Ko Kieft	1	2		2.0	2t	1	Patrick Taylor		2 -		2.0	-1	0
TOTAL	22	381	1	7.3	52t	4	Bo Melton			7	7.0	7	0
							TOTAL	2	9 28	14	9.8	36	2
TOP DEFENSE	TOT	SOLO	AST	SCK	YDS	INT	TOP DEFENSE	TOT	SOLO	AST	SCK	YDS	INT
Antoine Winfield Jr.	10	8	2	0.0	0.0	0	Jonathan Owens	11	6	5	0.0	0.0	0
Lavonte David	9	7	2	0.5	10.5	0	Rudy Ford	8	4	4	0.0	0.0	0
Christian Izien	6	5	1	0.0	0.0	0	Quay Walker	6	3	3	0.0	0.0	0
FIELD GOALS	FGI	Л/FGA	PER	CENT	RE	SULTS	FIELD GOALS	FC	M/FGA	PER	CENT	RE	SULTS
Chase McLaughlin		2-2		100.0	39	G, 46G	Anders Carlson		2-2		0.00	36	G, 33G

TOTAL

GREEN BAY, Wis. (AP) — Baker Mayfield threw for 381 yards and four touchdowns as the Tampa Bay Buccaneers won their third straight, 34-20. over the Green Bay Packers on Sunday. Green Bay lost its second straight to deal its playoff hopes a major blow. Jordan Love was 29 of 39 for 284 yards with touchdown passes to Tucker Kraft and Jayden Reed. Kingsley Enagbare with touchdown passes to Tucker Kraff and Jayden Reed. Kingsley Enagbare sacked and forced Mayfield to fumble at the Tampa Bay 4 to set up a first-quarter touchdown from Love to Kraft for Green Bay. Mayfield hit Mike Evans in the end zone to regain the lead early in the second quarter, but Green Bay quickly tied it at 10 on a 36-yard field goal by Anders Carlson. Mayfield drove the Bucs into position for Chase McLaughlin's 46-yard field goal just before halftime that put Tampa Bay ahead at the break. After Tampa Bay forced a three-and-out on the opening drive of the second half, the Bucs extended their lead to 20-10 on Mayfield's touchdown pass to Rachaad White. Green Ray answered on its next series as I ove scrapbled and found Reed in the Bay answered on its next series as Love scrambled and found Reed in the right corner of the end zone for a 17-yard score on third-and-15. Tampa Bay answered as Ko Kieft scored on his first catch of the season. After the Packers cut the lead to 27-20 on Carlson's 33-yard field goal with 10:04 left. Mayfield threw a short pass that David Moore turned into a 52-yard touchdown. Mayfield, who was sacked five times, connected on 22 of 28 passes and posted a perfect passer rating of 158.3.

2-2

100 0

Team Statistics	Buccaneers	Packers
First Downs	22	18
3rd-Down Eff. (Made/Att/Pct)	7/11/64%	6/12/50%
4th-Down Eff. (Made/Att/Pct)	1/1/100%	0/2/0%
Total Net Yards	452	321
Total Plays	60	58
Yards Per Play	7.5	5.5
Rushes/Net Yards	27/99	17/60
Net Passing	353	261
Pass Attempts/Completions	28/22	39/29
Had Intercepted	0	0
Sacked/Yards Lost	5/28	2/23
Punts/Average	1/65.0	2/47.0
Penalties/Yards	4/52	4/31
Fumbles/Lost	1/1	2/1
Possession Time	29:07	30:53

2-2

100 0

TOTAL



Green Bay Packers Carolina Panthers

# WEEK 16

Green Bay Packers 33, Carolina Panthers 30



70,875 - Bank of America Stadium - Dec 24, 2023

10	_	33	

# **Carolina Panthers Starters**

OFFE	NSE		DEFENS	Ε		
LT	79	I. Ekwonu	DT	99	S. Tuttle	
LG	68	C. Mays	DE	95	D. Brown	
C	56	B. Bozeman	OLB	97	Y. Gross-Matos	
RG	66	N. Jensen	OLB	0	B. Burns	
RT	72	T. Moton	LB	49	F. Luvu	
TE	82	T. Tremble	LB	54	K. Grugier-Hill	
WR	17	D. Chark Jr.	CB	26	D. Jackson	
WR	19	A. Thielen	CB	8	J. Horn	
WR	15	J. Mingo	S	25	X. Woods	
QB	9	B. Young	S	24	V. Bell	
RB	30	C. Hubbard	DE	96	D. Williams	

# **Green Bay Packers Starters**

OFFEN	SE		DEFENS	SE	
WR	87	R. Doubs	DE	97	K. Clark
LT	63	R. Walker	NT	93	T. Slaton
LG	74	E. Jenkins	DE	95	D. Wyatt
C	71	J. Myers	OLB	91	P. Smith
RG	76	J. Runyan	ILB	7	Q. Walker
RT	50	Z. Tom	OLB	52	R. Gary
TE	85	T. Kraft	CB	23	J. Alexander
TE	89	B. Sims	CB	21	E. Stokes
WR	13	D. Wicks	CB	25	K. Nixon
QB	10	J. Love	S	36	A. Johnson Jr.
RB	33	A Jones	S	34	J Owens

## **SCORING DRIVES**

TEAM	QTR	TIME	SCORING PLAY	GB	CAR
Packers	1	07:30	A.Dillon 1 yd. run (A.Carlson kick) (7-80, 3:58)	7	0
Panthers	1	05:24	E.Pineiro 52 yd. Field Goal (6-35, 2:06)	7	3
Packers	2	14:57	J.Love 1 yd. run (kick failed, wl) (10-79, 5:27)	13	3
Panthers	2	10:29	I.Smith-Marsette 20 yd. run (E.Pineiro kick) (8-77, 4:28)	13	10
Packers	2	07:51	A.Carlson 53 yd. Field Goal (7-40, 2:38)	16	10
Packers	2	00:49	D.Wicks 21 yd. pass from J.Love (A.Carlson kick) (11-60, 3:23)	23	10
Panthers	3	05:11	C.Hubbard 4 yd. run (kick failed, wl) (14-72, 8:20)	23	16
Packers	4	14:57	R.Doubs 5 yd. pass from J.Love (A.Carlson kick) (9-66, 5:14)	30	16
Panthers	4	07:14	D.Chark 11 yd. pass from B.Young (kick failed, wl) (9-60, 4:24)	30	22
Panthers	4	04:05	D.Chark 10 yd. pass from B.Young (R.Blackshear run) (5-70, 1:42)	30	30
Packers	4	00:19	A.Carlson 32 vd. Field Goal (9-61, 3:46)	33	30

GREEN	I BAY I	PACI	<b>(ER</b>	S			CAROLINA PANTHERS						
PASSING	ATT C	P YDS	SK/YD	TD L	G INT	RTG	PASSING	ATT CI	YDS S	K/YD TD	LG	INT	RTG
Jordan Love	28 1	7 219	1/12	2 3	6 0	109.1	Bryce Young	36 23	312	2/14 2	30	0	110.0
TOTAL	28 1	7 219	1/12	2 3	6 0	109.1	TOTAL	36 23	312	2/14 2	30	0	110.0
RUSHING	AT	T YD	S	AVG	LG	TD	RUSHING	ATT	YDS	AV(	3	LG	TD
Aaron Jones	2	1 12	27	6.0	39	0	Chuba Hubbard	16	43	2.	7	13	1
AJ Dillon		7 1	12	1.7	3	1	Ihmir Smith-Marsette	2	33	16.	5	20t	1
Jordan Love		2 1	12	6.0	11	1	Bryce Young	4	17	4.3	3	9	0
Bo Melton			7	7.0	7	0	Miles Sanders	3				3	0
Patrick Taylor		3	4	1.3	2	0	TOTAL	25	96	3.	В	20t	2
TOTAL	3	4 16	62	4.8	39	2							
RECEIVING	NO	YD	s i	AVG	LG	TD	RECEIVING	NO	YDS	AVO	3	LG	TD
Romeo Doubs	4	7	9 1	9.8	36	1	DJ Chark Jr.	6	98	16.3	3	22	2
Tucker Kraft	4	6	D 1	5.0	27	0	Adam Thielen	6	94	15.3	7	22	0
Bo Melton	4	4	4 1	1.0	17	0	Tommy Tremble	4	59	14.8	В	30	0
Dontayvion Wicks	2	2	9 1	4.5	21t	1	Stephen Sullivan	3	21	7.0	0	9	0
Aaron Jones	1		8	8.0	8	0	Ihmir Smith-Marsette	1	18	18.0	0	18	0
Malik Heath	1		0	0.0	0	0	Jonathan Mingo	1	9	9.0	)	9	0
Patrick Taylor	1	-	1 -	-1.0	-1	0	Chuba Hubbard	1	8	8.0	0	8	0
TOTAL	17	21	9 1	2.9	36	2	Miles Sanders	1	5	5.0	0	5	0
							TOTAL	23	312	13.0	6	30	2
TOP DEFENSE	тот	SOLO	AST	SCK	YDS	INT	TOP DEFENSE	TOT	SOLO	AST S	CK	YDS	INT
Anthony Johnson Jr.	8	6	2	0.0	0.0	) 0	Frankie Luvu	10	6	4	1.0	12.0	0
Isaiah McDuffie	8	5	3	0.0	0.0	0 (	Derrick Brown	9	4	5	0.0	0.0	0
Keisean Nixon	7	6	1	0.0	0.0	0	Vonn Bell	7	4	3	0.0	0.0	0
FIELD GOALS	FG	M/FGA	PER	CENT	RE	SULTS	FIELD GOALS	FGI	Л/FGA	PERCE	NT	RE	SULTS
Anders Carlson		2-2		100.0	53	3G, 32G	Eddy Piñeiro		1-1	100	0.0		52G
TOTAL		2-2		100.0			TOTAL		1-1	100	1.0		

CHARLOTTE, N.C. (AP) — Jordan Love threw for two touchdowns, ran for one and made two big completions to set up Anders Carlson's 32-yard field goal with 19 seconds left, and the Packers survived a fourth-quarter rally by Carolina to beat the Panthers, 33-30. Love had touchdown passes of 21 yards to rookie Dontayvion Wicks and 5 yards to Romeo Doubs and scored on a quarterback sneak as the Packers snapped a two-game skid. Love has averaged 263 yards passing over the last six games with 13 touchdown passes and only one interception. Aaron Jones became the first Packers player this season to exceed 100 yards rushing or receiving in a game, running for 127 yards on 21 carries as the Packers built a 23-10 lead at halftime behind three long touchdown drives. Bryce Young, who threw for a career-high 312 yards, rallied the Panthers from a 14-point deficit with two fourth-quarter touchdown passes to DJ Chark to tie the game at 30 with 4:05 remaining. Love came through for the Packers on the final drive. He completed a 36-yard strike on third-and-4 to Doubs, who hauled in a catch against man-to-man coverage near the sideline at the Carolina 33. Love, who finished 17 of 28 for 219 yards, followed with a 20-yard completion to rookie tight end Tucker Kraft to reach the Carolina 13, setting up Carlson's winning kick. Carolina had one last chance. Young completed a 22-yard pass to Chark on the sideline to stop the clock and then threw over the middle to Adam Thielen for another 22 yards to the Green Bay 31. But the Panthers, without any timeouts, were unable to spike the ball before time expired.

#### **Team Statistics Packers Panthers**

3rd-Down Eff. (Made/Att/Pct)	8/14/57%	6/13/46%
4th-Down Eff. (Made/Att/Pct)	0/0/0%	1/2/50%
Total Net Yards	369	394
Total Plays	63	63
Yards Per Play	5.9	6.3
Rushes/Net Yards	34/162	25/96
Net Passing	207	298
Pass Attempts/Completions	28/17	36/23
Had Intercepted	0	0
Sacked/Yards Lost	1/12	2/14
Punts/Average	3/47.3	3/50.3
Penalties/Yards	6/67	8/87
Fumbles/Lost	1/0	2/0
Possession Time	28:39	31:21



PASSING

TOTAL

Jordan Love

Sean Clifford

### WEEK 17

Green Bay Packers 33, Minnesota Vikings 10 67.003 > U.S. Bank Stadium > Dec 31, 2023



Green Bay Packers Minnesota Vikings

Minnesota	Vikings Starters
OFFENSE	DEFENSE

OLLEW	OE.		DEFENSI			
WR	3	J. Addison	OLB	91	P. Jones II	
WR	17	K. Osborn	OLB	99	D. Hunter	
WR	18	J. Jefferson	DL	90	J. Bullard	
C	56	G. Bradbury	DL	97	H. Phillips	
TE	84	J. Oliver	DL	95	K. Tonga	
QB	16	J. Hall	LB	40	I. Pace Jr.	
RB	32	T. Chandler	LB	58	J. Hicks	
			CB	21	A. Evans	
			S	24	C. Bynum	
			S	44	J. Metellus	
			S	22	H. Smith	

en	<b>Bay Packers</b>	Sta	rteı	'S
		DEFENSE		
87	R. Doubs	DE	97	K. Clark
11	J. Reed	NT	93	T. Slaton
63	R. Walker	OLB	91	P. Smith
74	E. Jenkins	ILB	7	Q. Walker
71	J. Myers	ILB	58	I. McDuffie
76	J. Runyan	OLB	52	R. Gary
50	Z. Tom	CB	25	K. Nixon
85	T. Kraft	CB	35	C. Ballentine
89	B. Sims	CB	37	C. Valentine
80	B. Melton	S	34	J. Owens
10	J. Love	S	26	D. Savage
	87 11 63 74 71 76 50 85 89 80	87 R. Doubs 11 J. Reed 3 R. Walker 74 E. Jenkins 77 J. Myers 50 J. Runyan 50 Z. Tom 89 B. Sims 89 B. Sims 80 B. Meton		87         R. Doubs         DE         97           11         J. Reed         M.T.         93           63         R. Walker         O.L.B.         91           74         E. Jeminins         ILB.         58           75         J. Myers         ILB.         58           50         J. Tom         CB.         25           55         T. Kraft         CB.         35           89         B. Sims         CB.         37           80         B. Melton         S.         34

#### SCORING DRIVES

TEAM	QTR	TIME	SCORING PLAY	GB	MIN
	uin			GB	MIN
Packers	1	06:43	A.Carlson 34 yd. Field Goal (12-64, 5:53)	3	0
Packers	1	05:10	J.Reed 33 yd. pass from J.Love (A.Carlson kick) (2-33, 0:48)	10	0
Vikings	2	09:25	G.Joseph 54 yd. Field Goal (7-40, 3:54)	10	3
Packers	2	03:59	J.Love 2 yd. run (A.Carlson kick) (10-75, 5:26)	17	3
Packers	2	00:08	J.Reed 25 yd. pass from J.Love (kick failed, wl) (3-37, 0:18)	23	3
Packers	3	00:49	B.Melton 9 yd. pass from J.Love (A.Carlson kick) (13-90, 8:00)	30	3
Vikings	4	14:06	J.Mundt 6 yd. pass from N.Mullens (G.Joseph kick) (2-7, 0:44)	30	10
Packers	4	06:11	A.Carlson 37 yd. Field Goal (13-57, 7:55)	33	10

RTG

0 125.3

0 118.8

N 128 7

#### **GREEN BAY PACKERS** ATT CP

33 24 256

34 25 293

37

YDS SK/YD TD LG INT

0/0 0 37

0/0 3 37

0/0 3 33t

TOTAL	34	20	293	U/U	3	31	U	120.1	
RUSHING	A.	TT	YDS		AVG		LG	TD	
Aaron Jones	:	20	120		6.0		25	0	
Patrick Taylor		8	30		3.8		10	0	
AJ Dillon		7	27		3.9		11	0	
Jordan Love		2	2		1.0		2t	1	
Sean Clifford		2	-2		-1.0		-1	0	
TOTAL	;	39	177		4.5		25	1	
RECEIVING	N	0	YDS		AVG		LG	TD	
Bo Melton		6	105		17.5		37	1	
Jayden Reed		6	89		14.8		33t	2	
Tucker Kraft		6	48		8.0		13	0	
Romeo Doubs		3	28		9.3		12	0	
Malik Heath		1	13		13.0		13	0	
Aaron Jones		1	10		10.0		10	0	
Ben Sims		1	6		6.0		6	0	
Samori Toure		1	-6		-6.0		-6	0	
TOTAL	2	5	293		11.7		37	3	
TOP DEFENSE	TOT	. ,	SOLO	AST	SC	K	YDS	INT	
Keisean Nixon	11		7	4	0	.5	4.0	0	
Quay Walker	6	i	2	4	- 1	.0	10.0	0	
Corey Ballentine	5		4	1	0	.0	0.0	1	
FIELD GOALS	F	GM/	/FGA	PEF	RCEN'	Т	RE	SULTS	
Anders Carlson			2-2		100.	D	34	G, 37G	

# **MINNESOTA VIKINGS**

PASSING	ATT	CP	YDS	SK/YD	TD	LG	INT	RTG
Nick Mullens	22	13	113	1/8	- 1	21	0	87.9
Jaren Hall	10	5	67	3/28	0	20	- 1	32.1
TOTAL	32	18	180	4/36	1	21	1	69.8
RUSHING	,	ΙTΤ	YD	s i	AVG		LG	TI
Ty Chandler		10	4	0	4.0		9	(
Alexander Mattison		3	1	7	5.7		9	(
Nick Mullens		1		6	6.0		6	(
Jaren Hall		2		4	2.0		5	(
TOTAL		16	6	7	4.2		9	(
RECEIVING		10	YDS	s 1	AVG		LG	TO
Justin Jefferson		5	59	9 1	1.8		21	
Johnny Mundt		4	39		9.8		14	
Jordan Addison		3	21		9.3		20	(
Tv Chandler		3	2	4	8.0	13		(
Alexander Mattison		2	13	3	6.5		8	(
Josh Oliver		1	17	7 1	7.0		17	(
TOTAL		18	181	0 1	0.0		21	1
TOP DEFENSE	TO	Т	SOLO	AST	SC	K	YDS	IN
Ivan Pace Jr.	1		5	6	0.		0.0	-
Camryn Bynum	1	0	5	5	0.	0	0.0	(
Pat Jones II		9	5	4	0.	0	0.0	
FIELD GOALS	-	GM,	/FGA		CENT		RES	ULT
Greg Joseph			1-1		100.0	)		540

MINNEAPOLIS (AP) — Jordan Love threw three touchdown passes and ran for a score to put the Packers in control of a spot in the playoffs with a 33-10 victory Sunday after the Vikings benched another turnover-prone quarterback. Aaron Jones rushed for 120 yards and Jayden Reed had two touchdown catches for the Packers, giving him 10 touchdown catches this season. The second-round draft pick from Michigan State also set the franchise rookie record with 60 receptions, passing Sterling Sharpe (55 in 1988). Love went 24 for 33 for 256 yards and three TDs. The Vikings watched as an interception and a fumble by Jaren Hall in the first half were converted into touchdowns by the Packers. Hall's off-target throw in the first quarter glanced off the hands of Johnny Mundt and in the air to Corey Ballentine for an interception. Love's 33-yard touchdown pass to Reed came two plays later. Preston Smith's strip-sack of Hall with 26 seconds left before halftime sealed the deal. Karl Brooks recovered at the Minnesota 37, and the Love-to-Reed connection got Green Bay in the end zone three plays after that for a 23-3 lead. Nick Mullens took over for Hall for the second half, the fifth time the Vikings have switched quarterbacks since Kirk Cousins tore his Achilles tendon.

#### **Team Statistics Packers** Vikings First Downs 28 13 3rd-Down Eff. (Made/Att/Pct) 3/10/30% 9/14/64%

Total Net Yards	470	211
Total Plays	73	52
Yards Per Play	6.4	4.1
Rushes/Net Yards	39/177	16/67
Net Passing	293	144
Pass Attempts/Completions	34/25	32/18
Had Intercepted	0	1
Sacked/Yards Lost	0/0	4/36
Punts/Average	2/49.5	4/51.3
Penalties/Yards	4/32	6/27
Fumbles/Lost	1/1	1/1
Possession Time	37:32	22.28

100.0



# **WEEK 18** Green Bay Packers 17, Chicago Bears 9 78,188 🕞 Lambeau Field 🕞 Jan 7, 2024



Green Bay Packers

GI	Chicago Bears Starters						Green bay Fackers Starters						
OFFENSE			DEFEN	SE		OFFENS	OFFENSE			DEFENSE			
WR	2	D. Moore	DE	98	M. Sweat	WR	87	R. Doubs	DE	97	K. Clark		
WR	19	E. St. Brown	DL	93	J. Jones	WR	13	D. Wicks	NT	93	T. Slaton		
LT	70	B. Jones	DL	97	A. Billings	LT	63	R. Walker	DE	95	D. Wyatt		
LG	76	T. Jenkins	DL	95	D. Walker	LG	74	E. Jenkins	OLB	91	P. Smith		
C	67	D. Feeney	LB	53	T. Edwards	C	71	J. Myers	ILB	7	Q. Walker		
RG	64	N. Davis	LB	49	T. Edmunds	RG	76	J. Runyan	ILB	59	D. Campbell		
RT	58	D. Wright	CB	6	K. Gordon	RT	50	Z. Tom	OLB	52	R. Gary		
TE	85	C. Kmet	CB	29	T. Stevenson	TE	85	T. Kraft	CB	23	J. Alexander		
QB	1	J. Fields	CB	32	T. Smith	WR	11	J. Reed	CB	37	C. Valentine		
RB	24	K. Herbert	S	4	E. Jackson	QB	10	J. Love	S	26	D. Savage		
RB	35	K. Blasingame	S	9	J. Brisker	RB	33	A. Jones	S	34	J. Owens		

### **SCORING DRIVES**

TEAM	QTR	TIME	SCORING PLAY	CHI	GB
Bears	1	08:54	C.Santos 50 yd. Field Goal (10-37, 6:06)	3	0
Packers	2	07:20	D.Wicks 10 yd. pass from J.Love (A.Carlson kick) (11-92, 6:42)	3	7
Bears	2	01:17	C.Santos 39 yd. Field Goal (11-45, 6:03)	6	7
Packers	3	09:47	D.Wicks 12 yd. pass from J.Love (A.Carlson kick) (9-75, 5:13)	6	14
Bears	4	13:03	C.Santos 35 yd. Field Goal (8-41, 3:14)	9	14
Packers	4	10:54	A.Carlson 25 yd. Field Goal (5-65, 2:09)	9	17

raukcis 4 10.		OII 23 yu.		(3-03, 2.	U3)					,	"
	CAGO B	EAR:	<u> </u>			GREEN BAY PACKERS					
PASSING	ATT CP	YDS SE	/YD TD		RTG	PASSING	ATT CP	YDS S	K/YD TD	LG INT	RTG
Justin Fields	16 11	148	5/31 0		97.9	Jordan Love	32 27		1/8 2	59 0	
TOTAL	16 11	148	5/31 0	33 0	97.9	TOTAL	32 27	316	1/8 2	59 0	128.6
RUSHING	ATT	YDS	AVG	LG	TD	RUSHING	ATT	YDS	AVG	LG	TD
Khalil Herbert	12	28	2.3	9	0	Aaron Jones	22	111	5.0	17	0
Justin Fields	8	27	3.4	7	0	Bo Melton	2	14	7.0	12	0
Roschon Johnson	5	20	4.0	8	0	Jordan Love	3	-1	-0.3	1	0
TOTAL	25	75	3.0	9	0	TOTAL	27	124	4.6	17	0
RECEIVING	NO	YDS	AVG	LG	TD	RECEIVING	NO	YDS	AVG	LG	TD
DJ Moore	4	64	16.0	33	0	Dontayvion Wicks	6	61	10.2	19	2
Cole Kmet	3	41	13.7	27	0	Bo Melton	5	62	12.4	24	0
Khalil Herbert	2	13	6.5	16	0	Aaron Jones	5	30	6.0	13	0
Equanimeous St. Brown	1	18	18.0	18	0	Jayden Reed	4	112	28.0	59	0
Tyler Scott	1	12	12.0	12	0	Tucker Kraft	3	31	10.3	15	0
TOTAL	11	148	13.5	33	0	Malik Heath	3	9	3.0	4	0
						Luke Musgrave	1	11	11.0	11	0
						TOTAL	27	316	11.7	59	2
TOP DEFENSE	TOT	SOLO A	ST SCI	K YDS	INT	TOP DEFENSE	TOT	SOLO	AST SC	K YDS	INT
Tremaine Edmunds	10	7	3 0.0	0.0	0	Quay Walker	9	6	3 1	.0 3.0	) 0
T.J. Edwards	10	7	3 0.0	0.0	0	De'Vondre Campbell	8	4	4 0	.0 0.0	0 (
Jaquan Brisker	8	4	4 0.0	0.0	0	Jonathan Owens	5	3	2 0	.0 0.0	0
FIELD GOALS	FGM/F	GA PE	RCENT	RE	SULTS	FIELD GOALS	FGM,	/FGA	PERCENT	RI	SULTS
Cairo Santos		3-3	100.0	50G, 39	G, 35G	Anders Carlson		1-2	50.0	411	VL, 25G
TOTAL	:	3-3	100.0			TOTAL		1-2	50.0		

GREEN BAY, Wis. (AP) - Jordan Love threw for 316 yards and connected with Dontayvion Wicks on a pair of touchdowns as the Packers earned a with Dontayvion Wicks on a pair of touchdowns as the Packers earned a wild-card betth with a 1-79 victory over the Chicago Bears on Sunday. The Packers bounced back from a 2-5 start by winning seven of their last 10 games, including three straight. The Packers needed a win to reach the playoffs. Green Bay delivered by beating the Bears for a 10th consecutive time. Love went 27 of 32 as Green Bay never punted all day. Jayden Reed caught four passes for 112 yards. Wicks had six catches for 61 yards to go with his two touchdowns. Bo Melton had five receptions for 62 yards less than a week after the Packers signed him to their active roster from the practice squad. Green Bay's Aaron Jones rushed for 111 yards on 22 carries, his third straight 100-yard performance. Justin Fields went 11 of 16 for 148 yards on Sunday, but he couldn't not the Bears; into the end zone. He was and time straight to Vyaru performers. Justin Flets went 11 of 10 flet ayards on Sunday, but he couldn't get the Bears into the end zone. He was sacked five times and had eight carries for 27 yards. The Bears reached Packers territory on each of their isx series, but had only nine points to show for it. The Bears got inside Green Bay's 35 midway through the fourth quarter, but a holding penalty and a sack caused the drive to stall and forced a punt. Green Bay took over at its own 6 with 6:08 left and held the ball the rest of the game. Love guided the NFL's youngest team to the postseason by throwing 18 touchdown passes and one interception over his last eight games. Green Bay is the NFC's No. 7 seed and will visit NFC East champion Dallas in a matchup with Cowboys coach Mike McCarthy, who guided the Packers from 2006-18 and led them to their last Super Bowl title.

Team Statistics	Bears	<b>Packers</b>
First Downs	13	24
3rd-Down Eff. (Made/Att/Pct)	3/11/27%	7/10/70%
4th-Down Eff. (Made/Att/Pct)	1/1/100%	0/0/0%
Total Net Yards	192	432
Total Plays	46	60
Yards Per Play	4.2	7.2
Rushes/Net Yards	25/75	27/124
Net Passing	117	308
Pass Attempts/Completions	16/11	32/27
Had Intercepted	0	0
Sacked/Yards Lost	5/31	1/8
Punts/Average	3/45.7	0/0.0
Penalties/Yards	1/10	1/5
Fumbles/Lost	0/0	1/1
Possession Time	28:36	31:24



T. Pollard

PASSING

TOTAL

TOP DEFENSE

# NFC WILD CARD PLAYOFF GAME Green Bay Packers 48, Dallas Cowboys 32



93,799 ★ AT@T Stadium ★ Jan 14, 2024

Green Bay Packers	7 20	14	7	_	48
Dallas Cowboys	0 7	9	16	_	32

OFFENS	SE		DEFENS	E		
WR	13	M. Gallup	DE	90	D. Lawrence	
WR	88	C. Lamb	DT	95	J. Hankins	
WR	3	B. Cooks	DT	97	O. Odighizuwa	
LT	77	T. Smith	LB	11	M. Parsons	
LG	73	T. Smith	LB	33	D. Clark	
C	63	T. Biadasz	CB	21	S. Gilmore	
RG	70	Z. Martin	CB	26	D. Bland	
RT	78	T. Steele	CB	2	J. Lewis	
TE	87	J. Ferguson	S	14	M. Bell	
OB	4	D Prescott	8	1	.l Kearse	

D. Wilson

4.3

TOT SOLO AST SCK YDS

# **Green Bay Packers Starters**

OFFENS	SE		DEFENSE			
WR	87	R. Doubs	DE	97	K. Clark	
TE	85	T. Kraft	NT	93	T. Slaton	
LT	63	R. Walker	OLB	91	P. Smith	
LG	74	E. Jenkins	ILB	59	D. Campbell	
C	71	J. Myers	ILB	7	Q. Walker	
RG	76	J. Runyan	OLB	52	R. Gary	
RT	50	Z. Tom	CB	23	J. Alexander	
TE	88	L. Musgrave	CB	37	C. Valentine	
WR	13	D. Wicks	CB	25	K. Nixon	
QB	10	J. Love	S	26	D. Savage	
RB	33	A. Jones	S	34	J. Owens	

## **SCORING DRIVES**

TEAM	QTR	TIME	SCORING PLAY	GB	DAL
Packers	1	07:08	A.Jones 3 yd. run (A.Carlson kick) (12-75, 7:52)	7	0
Packers	2	14:15	A.Jones 1 yd. run (A.Carlson kick) (3-19, 1:28)	14	0
Packers	2	03:23	D.Wicks 20 yd. pass from J.Love (kick failed, hru) (10-93, 5:44)	20	0
Packers	2	01:50	D.Savage 64 yd. interception return (A.Carlson kick)	27	0
Cowboys	2	00:00	J.Ferguson 1 yd. pass from D.Prescott (B.Aubrey kick) (12-55, 1:50)	27	7
Cowboys	3	09:23	B.Aubrey 34 yd. Field Goal (12-60, 5:37)	27	10
Packers	3	06:38	A.Jones 9 yd. run (A.Carlson kick) (5-75, 2:45)	34	10
Cowboys	3	03:03	T.Pollard 1 yd. run (kick failed, hru) (11-88, 3:35)	34	16
Packers	3	01:27	L.Musgrave 38 yd. pass from J.Love (A.Carlson kick) (3-75, 1:36)	41	16
Packers	4	10:23	R.Doubs 3 yd. pass from J.Love (A.Carlson kick) (8-40, 4:37)	48	16
Cowboys	4	05:54	J.Ferguson 7 yd. pass from D.Prescott (R.Dowdle run) (11-75, 4:29)	48	24
Cowboys	4	03:25	J.Ferguson 14 yd. pass from D.Prescott (D.Prescott run) (4-91, 1:24)	48	32

3

INT

n n PASSING

Dak Prescott TOTAL

# GREEN BAY PACKERS ATT CP YDS SK/YD TD LG INT RTG

Jordan Love	21	16	272	0/0	3	46	0	157.2
TOTAL	21	16	272	0/0	3	46	0	157.2
RUSHING	- 1	ATT	YD	S	AVG		LG	TD
Aaron Jones		21	11	18	5.6		27	3
Emanuel Wilson		8	2	20	2.5		7	0
Patrick Taylor		3		6	2.0		3	0
Jordan Love		1		-1	-1.0		-1	0

RECEIVING	NO	YDS	AVG	LG	TD
Romeo Doubs	6	151	25.2	46	1
Luke Musgrave	3	52	17.3	38t	1
Dontayvion Wicks	2	25	12.5	20t	1
Tucker Kraft	2	15	7.5	10	0
Aaron Jones	1	13	13.0	13	0
Christian Watson	1	9	9.0	9	0
Bo Melton	1	7	7.0	7	0
TOTAL	16	272	17.0	46	3

Keisean Nixon	11	7	4	1.0	6.0	0
Quay Walker	11	4	7	0.0	0.0	0
De'Vondre Campbell	8	6	2	1.0	0.0	0
FIELD GOALS	FGM/FGA		PER	CENT	RES	ULTS
No	Field Goa	ıls				

ARLINGTON, Texas (AP) — Aaron Jones ran for three touchdowns, Jordan
Love threw for three more in his postseason debut, Darnell Savage returned
an interception 64 yards for a score and the Packers handed the Cowboys
their first home loss since the 2022 opener in a 48-32 wild-card stunner on
Sunday. First-half catches of 22, 26 and 39 yards helped get Love going, and
the fourth-year QB finished 16 of 21 for 272 yards as the Packers scored
touchdowns on six of their first seven offensive possessions. Jones rushed
for 118 yards, putting him over the century mark in all four career games
against the Cowboys with nine touchdowns. Dak Prescott threw two
interceptions before three mostly empty touchdown passes in another
playoff flop for him and the No. 2 seed Cowboys. The first home loss for the
Cowboys since now-retired Tom Brady and Tampa Bay beat them 16 months
ago was also the most points the franchise has allowed in a postseason
game. The previous high was 38. Prescott finished 41 of 60 for 403 yards,
with all three of his touchdowns to tight end Jake Ferguson.
· · ·

# **DALLAS COWBOYS** ATT CP YDS SK/YD TD LG INT RTG 60 41 403 4/16 3 47 2 89.8 60 41 403 4/16 3 47 2 89.8

RUSHING	ATT	YDS	ΑV	G LG	TD
Tony Pollard	15	56	3	.7 11	1
Dak Prescott	6	45	7	.5 18	0
Rico Dowdle	2	11	5	.5 9	0
Brandin Cooks	1	6	6	.0 6	0
CeeDee Lamb	1	5	5	.0 5	0
TOTAL	25	123	4	.9 18	1
RECEIVING	NO	YDS	AV	G LG	TD
Jake Ferguson	10	93	9	.3 22	3
CeeDee Lamb	9	110	12	.2 47	0
Tony Pollard	7	29	4	.1 9	0
Michael Gallup	6	103	17.	.2 42	0
Brandin Cooks	6	47	7.	.8 18	0
Rico Dowdle	2	14	7.	.0 10	0
Luke Schoonmaker	1	7	7.	.0 7	0
TOTAL	41	403	9.	.8 47	3
TOP DEFENSE	TOT	SOLO	AST	SCK YD	S INT
Damone Clark	10	6	4	0.0 0	.0 0
Markquese Bell	9	5	4	0.0 0	.0 0
DaRon Bland	6	5	1	0.0 0	.0 0

FIELD GOALS	FGM/FGA	PERCENT	RESULTS
Brandon Aubrey	1-1	100.0	(34)
TOTAL	1-1	100.0	

Team Statistics	Packers	Cowboys
First Downs	22	37
3rd-Down Eff. (Made/Att/Pct)	6/10/60%	10/16/63%
4th-Down Eff. (Made/Att/Pct)	1/1/100%	0/2/0%
Total Net Yards	415	510
Total Plays	54	89
Yards Per Play	7.7	5.7
Rushes/Net Yards	33/143	25/123
Net Passing	272	387
Pass Attempts/Completions	21/16	60/41
Had Intercepted	0	2
Sacked/Yards Lost	0/0	4/16
Punts/Average	3/37.7	2/40.0
Penalties/Yards	7/66	6/48
Fumbles/Lost	0/0	0/0
Possession Time	28:55	31:05



Green Bay Packers .... San Francisco 49ers .

# NFC DIVISIONAL PLAYOFF GAME

æ

24

San Francisco 49ers 24, Green Bay Packers 21 71,824 Levi's Stadium Jan 20, 2024

San Francisco 49ers Starters

OFFEN	SE		DEFENSE			
WR	11	B. Aiyuk	DL	91	A. Armstead	
LT	71	T. Williams	DL	92	C. Young	
LG	65	A. Banks	DL	98	J. Hargrave	
C	64	J. Brendel	RDE	97	N. Bosa	
RG	55	J. Feliciano	LB	57	D. Greenlaw	
RT	68	C. McKivitz	LB	54	F. Warner	
TE	85	G. Kittle	DB	2	D. Lenoir	
WR	19	D. Samuel	CB	20	A. Thomas	
QB	13	B. Purdy	CB	7	C. Ward	
FB	44	K. Juszczyk	S	33	L. Ryan	

Green Bay Packers Starters

0		bay I dekers ofarters							
OFFENS	SE			DEFENS	Ε				
WR	87	R. Doubs		DE	97	K. Clark			
TE	85	T. Kraft		NT	93	T. Slaton			
LT	63	R. Walker		DE	95	D. Wyatt			
LG	74	E. Jenkins		OLB	91	P. Smith			
C	71	J. Myers		ILB	58	I. McDuffie			
RG	76	J. Runyan		ILB	7	Q. Walker			
RT	50	Z. Tom		OLB	52	R. Gary			
WR	11	J. Reed		CB	23	J. Alexander			
WR	13	D. Wicks		CB	37	C. Valentine			
QB	10	J. Love		S	26	D. Savage			
RB	33	A. Jones		S	34	J. Owens			

**SCORING DRIVES** 

TEAM	QTR	TIME	SCORING PLAY	GB	SF
Packers	1	07:22	A.Carlson 29 yd. Field Goal (14-58, 7:38)	3	0
49ers	2	08:42	G.Kittle 32 yd. pass from B.Purdy (J.Moody kick) (12-86, 5:48)	3	7
Packers	2	04:09	A.Carlson 29 yd. Field Goal (10-64, 4:33)	6	7
Packers	3	09:27	B.Melton 19 yd. pass from J.Love (A.Carlson kick) (9-75, 4:01)	13	7
49ers	3	07:39	C.McCaffrey 39 yd. run (J.Moody kick) (4-75, 1:48)	13	14
Packers	3	05:23	T.Kraft 2 yd. pass from J.Love (J.Love-A.Jones pass) (4-20, 2:16)	21	14
49ers	4	14:56	J.Moody 52 yd. Field Goal (7-14, 2:06)	21	17
49ers	4	01:07	C.McCaffrey 6 yd. run (J.Moody kick) (12-69, 5:11)	21	24

**GREEN BAY PACKERS** 

PASSING	ATT	CP	YDS	SK/YD	TD	LG	INT	RTG
Jordan Love	34	21	194	0/0	2	38	2	72.4
TOTAL	34	21	194	0/0	2	38	2	72.4
RUSHING	1	ATT	YD	S	AVG		LG	TD
Aaron Jones		18	10	18	6.0		53	0
Emanuel Wilson		4	- 1	6	4.0		8	0
Jayden Reed		1		9	9.0		9	0
Jordan Love		5		3	0.6		3	0
TOTAL		28	13	6	4.9		53	0
RECEIVING	- 1	NO	YD:	S I	AVG		LG	TD
Romeo Doubs		4	8	3 2	20.8		38	0
Jayden Reed		4	3		8.8		27	0
Luke Musgrave		3	1-		4.7		7	0
Tucker Kraft		3		9	3.0		7	- 1
Aaron Jones		3		8	2.7		6	0
Bo Melton		1	1		19.0		19t	- 1
Christian Watson		1	1		11.0		11	0
Emanuel Wilson		1	1		11.0		11	0
Ben Sims		1		4	4.0		4	0
TOTAL		21	19	4	9.2		38	2
TOP DEFENSE	T0		SOLO	AST	SC		YDS	INT
Quay Walker		9	5	4	0.	0	0.0	0

SAN FRANCISCO	49ERS
---------------	-------

PASSING	ATT	CP	YDS	SK/YD	TD	LG	INT	RTG
Brock Purdy	39	23	252	1/7	- 1	32t	0	86.7
TOTAL	39	23	252	1/7	- 1	32t	0	86.7
RUSHING	l l	TT	YE	S .	AVG		LG	TD
Christian McCaffrey		17		98	5.8		39t	2
Brock Purdy		6		14	2.3		9	0
Jauan Jennings		1		-1	-1.0		-1	0
TOTAL		24	- 1	11	4.6		39t	2
RECEIVING	1	10	YD		AVG		LG	TD
Christian McCaffrey		7	3	0	4.3		9	0
Jauan Jennings		5	6	1 '	12.2		21	0
George Kittle		4	8		20.3		32t	1
Brandon Aiyuk		3	3	2 .	10.7		12	0
Deebo Samuel		2	2	4 .	12.0		15	0
Chris Conley		1	1	7 .	17.0		17	0
Ray-Ray McCloud III		1		7	7.0		7	0
TOTAL		23	25	2 1	11.0	- 1	32t	- 1
TOP DEFENSE	то	т	SOLO	AST	SC	:K	YDS	INT
Dro Groonlaw			6	701		0	0.0	2

Quay Walker	9	5	4	0.0	0.0	0
De'Vondre Campbell	8	5	3	0.0	0.0	0
Jaire Alexander	5	4	1	0.0	0.0	0
FIELD GOALS	FGM/FGA		PERCI	ENT	RES	ULTS

TOF DETENSE	101	JULU	MOI	JUK	100	1114
Dre Greenlaw	8	6	2	0.0	0.0	
Fred Warner	7	6	1	0.0	0.0	-
Deommodore Lenoir	5	4	1	0.0	0.0	-

FIELD GOALS	FGM/FGA	PERCENT	RESULTS
Anders Carlson	2-3	66.7	(29, 29, 41)
TOTAL	2-3	66.0	

FIELD GOALS	FGM/FGA	PERCENT	RESULTS
Jake Moody	1-2	50.0	(48, 52)
TOTAL	1-2	50.0	

SANTA CLARA, Calif. (AP) — Christian McCaffrey capped a game-winning, 69-yard drive by running for his second touchdown with 1:07 to play, and the 49ers held on to beat the Green Bay Packers, 24-21, in a divisional-round thriller on Saturday night. The Packers moved the ball easily in the first half, getting into the red zone on three straight drives to open the game. But they couldn't finish any of them off, settling for two field goals and getting
stopped on a fourth-and-1 sneak. The Niners made them pay for that with Brock Purdy hitting George Kittle on a 32-yard pass on the run for a TD that
gave San Francisco the lead. But San Francisco squandered another chance
late in the half, settling for a 48-yard field goal attempt by Jake Moody that
was blocked by Colby Wooden to send the Niners into the half with a 7-6
lead. Jordan Love then put the Niners in the unusual spot of playing from
behind. Green Bay converted a third-and-15 when Ambry Thomas was called
for a 41-yard pass interference penalty against Bo Melton. Love and Melton
connected on the next play for a wide-open 19-yard touchdown. After
McCaffrey put San Francisco back in the lead with a 39-yard TD run, Green
Bay struck quickly thanks to a 73-yard kick return by All-Pro Keisean
Nixon that he fumbled, only to have teammate Eric Wilson recover. Four
plays later, Love threw a 2-yard touchdown pass to Tucker Kraft and the
Packers extended the lead to 21-14 on a two-point conversion pass to Aaron
Jones. A 52-yard field goal from Moody on the first play of the fourth quarter
made it a four-point game. McCaffrey finished it off with his 6-yard run on
third-and-short and the 49ers' defense held on from there, with Dre
Greenlaw intercepting Love for the second time to seal San Francisco's fifth
straight playoff win over Green Bay.

Team Statistics	Packers	49ers
First Downs	20	19
3rd-Down Eff. (Made/Att/Pct)	7/13/54%	10/16/63%
4th-Down Eff. (Made/Att/Pct)	0/1/0%	0/0/0%
Total Net Yards	330	356
Total Plays	62	64
Yards Per Play	5.3	5.6
Rushes/Net Yards	28/136	24/111
Net Passing	194	245
Pass Attempts/Completions	34/21	39/23
Had Intercepted	2	0
Sacked/Yards Lost	0/0	1/7
Punts/Average	1/42.0	4/44.8
Penalties/Yards	1/5	6/83
Fumbles/Lost	2/0	0/0
Possession Time	30:19	29:41

# 2023 Divisional Round National Football League Game Summary

NFL Copyright © 2023 by The National Football League. All rights reserved. This summary and play-by-play is for the express purpose of assisting media in their coverage of the game; any other use of this material is prohibited without the written permission of the National Football League.

Date: Saturday, 1/20/2024 Start Time: 5:15 PM PST **Green Bay Packers at San Francisco 49ers** at Levi's Stadium, Santa Clara, CA Game Day Weather -Game Weather: Rain Temp: 59° F (15,0° C) Humidity: 77%, Wind: SW 8 mph Open Stadium on Natural Grass Outdoor Weather: Rain Officials Referee: Kemp, Alex (55) Umpire: Morton, Mike (89) Down Judge: Short, Danny (113) Line Judge: Gallagher, Daniel (85) Field Judge: Jenkins, John (117) Side Judge: Coleman, James (95) Back Judge: Helverson, Scott (93) Replay Official: Chase, Mike (0) Lineups **Green Bay Packers** San Francisco 49ers Offense Offense Defense Defense WR 87 R Doubs DE 97 K.Clark WR 91 A,Armstead 11 B.Aivuk IT 63 R.Walker 93 T Slaton ΙT 71 T.Williams 92 C.Young IG 74 F Jenkins DE 95 D Wyatt LG 65 A Banks DI 98 J.Hargrave C 71 1.Mvers OI B 91 P.Smith C 64 1.Brendel RDF 97 N.Bosa RG 76 J.Runvan TI B 7 O.Walker RG 55 J.Feliciano ΙB 57 D.Greenlaw C.McKivitz RT 50 Z.Tom ILB 58 I.McDuffie RT 68 LB 54 F.Warner TF 85 T.Kraft OLB 52 R.Garv TF 85 G.Kittle DB 2 D.Lenoir 19 D Samuel WR 11 1 Reed CB 23 1 Alexander WR CB 20 A Thomas WR 13 D Wicks CB 37 C Valentine QB CR 7 C Ward 13 R Purdy OB 10 J.Love S 26 D.Savage FΒ 44 K.Juszczyk S 33 L.Rvan RB 33 A.Jones 34 J.Owens 23 C.McCaffrey 31 T.Gipson Substitutions Substitutions WR 3 R.McCloud, K 4 J.Moody, LB 5 R.Gregory, TE 9 B.Willis, WR 15 WR 9 C.Watson, K 17 A.Carlson, P 19 D.Whelan, CB 22 R.Rochell, CB 25 K. Nixon, RB 27 P. Taylor, RB 31 E. Wilson, CB 35 C. Ballentine, S 36 A. Johnson, J. Jennings, P 18 M. Wishnowsky, RB 24 J. Mason, RB 25 E. Mitchell, CB 26 S 39 Z Anderson, LS 42 M Orzech, LB 45 Er Wilson, LB 51 K Banks, LB 54 I.Oliver, CB 28 D.Luter, S 30 G.Odum, LB 45 D.Flannigan-Fowles, LS 46 K. Welch, LB 59 D. Campbell, G/T 70 R. Newman, T 73 Y. Nijman, G 75 S. Rhyan, T.Pepper, LB 48 O.Burks, DL 51 R.Beal, LB 53 D.Winters, DT 69 S.Joseph, OL WR 80 B.Melton, TE 81 J.Deguara, TE 88 L.Musgrave, TE 89 B.Sims, LB 90 74 S.Burford, OL 76 J.Moore, OL 78 B.Bartch, WR 84 C.Conley, TE 89 L.Van Ness, DL 94 K.Brooks, DL 96 C.Wooden C.Woerner, DL 90 K.Givens, DT 99 J.Kinlaw Did Not Play Did Not Play OB 8 S.Clifford QB 14 S.Darnold, S 27 J.Brown Not Active Not Active WR 18 M.Heath, RB 28 A.Dillon, S 48 B.Sapp, LB 55 K.Enagbare, LB 57 B.Cox, CB 0 S.Womack, WR 10 R.Bell, 3QB 17 B.Allen, LB 50 J.Graham, DL 58 T 72 C. Jones A.Barrett, OL 75 M.Pryor, DL 96 T.McGill Field Goals (made ( ) & missed) A Carlson (29) (29) 41WL 1 Moody 48B (52) 1 2 3 4 ОΤ Total VISITOR: Green Bay Packers 3 3 15 0 0 21 HOME: San Francisco 49ers 0 7 10 0 24 Scoring Plays Time Play Description (Extra Point) (Drive Info) Team Otr Visitor Home Packers 1 7:22 A Carlson 29 yd, Field Goal (14-58, 7:38) 0 2 8:42 G.Kittle 32 yd. pass from B.Purdy (J.Moody kick) (12-86, 5:48) 3 7 49ers 7 Packers 2 4:09 A.Carlson 29 yd. Field Goal (10-64, 4:33) 6 9:27 B.Melton 19 yd. pass from J.Love (A.Carlson kick) (9-75, 4:01) 7 Packers 3 13 7:39 C.McCaffrey 39 yd. run (J.Moody kick) (4-75, 1:48) 49ers 3 13 14 Packers 3 5:23 T.Kraft 2 yd. pass from J.Love (J.Love-A.Jones pass) (4-20, 2:16) 21 14 49ers 4 14:56 J Moody 52 yd. Field Goal (7-14, 2:06) 21 17

21

24

Time: 3:03

49ers

4

Paid Attendance: 71,824

1:07 C.McCaffrey 6 yd. run (J.Moody kick) (12-69, 5:11)

# Green Bay Packers vs San Francisco 49ers

1/20/2024 at Levi's Stadium

# **Final Individual Statistics**

	Gree	Green Bay Packers San Francisco 49ers																
RUSHING			ATT	YDS	AVG		LG	TD	RUSH	ING				ATT	YDS	AVG	LG	TD
A.Jones			18	108	6.0		53	0	C.McC	affrey				17	98	5.8	39	2
E.Wilson			4	16	4.0		8	0	B.Purd	ly				6	14	2.3	9	0
J.Reed			1	9	9.0		9	0	J.Jenn	ings				1	-1	-1.0	-1	0
J.Love			5	3	0.6		3	0										
Total			28	136	4.9		53	0	Total					24	111	4.6	39	2
PASSING	ATT	СМР	YDS	SK/YD	TD	LG	IN	RT	PASS	ING		ATT	СМР	YDS	SK/YD	TD	LG IN	RT
J.Love	34	21	194	0/0	2	38	2	72.4	B.Purd	ly		39	23	252	1/7	1	<b>32</b> 0	86.7
Total	34	21	194	0/0	2	38	2	72.4	Total			39	23	252	1/7	1	32 0	86.7
PASS RECEIVING		TAR	REC	YDS	AVG		LG	TD	PASS	RECE	IVING		TAR	REC	YDS	AVG	LG	TD
R.Doubs		6	4	83	20.8		38	0	C.McC	affrey			12	7	30	4.3	9	0
J.Reed		4	4	35	8.8		27	0	J.Jenn	ings			6	5	61	12.2	21	0
L.Musgrave		4	3	14	4.7		7	0	G.Kittle	e			7	4	81	20.3	32	1
T,Kraft		6	3	9	3,0		7	1	B Aiyu	k			6	3	32	10,7	12	0
A,Jones		6	3	8	2.7		6	0	D Sam				2	2	24	12.0	15	0
B Melton		1	1	19	19.0		19	1	C.Conl				1	1	17	17.0	17	0
C.Watson		2	1	11	11.0		11	0	R,McC	,			2	1	7	7.0	7	0
E.Wilson		1	1	11	11,0		11	0										
B <sub>s</sub> Sims		1	1	4	4.0		4	0										
D.Wicks		2	0	0	0.0		0	0										
Total		33	21	194	9.2		38	2	Total				36	23	252	11.0	32	1
INTERCEPTIONS			NO	YDS	AVG	i	LG	TD	INTE	RCEPT	TIONS			NO	YDS	AVG	LG	TD
									D.Gree	enlaw				2	25	12.5	18	0
Total			0	0	0		0	0	Total					2	25	12.5	18	0
PUNTING	NO	YDS	AVG	NET	ТВ	I	N20	LG	PUNT	ING		NO	YDS	AVG	NET	ТВ	IN20	LG
D.Whelan	1	42	42.0	42.0	0		0	42	M.Wisl	hnows	ky	4	179	44.8	40.8	0	2	57
Total	1	42	42.0	42.0	0		0	42	Total			4	179	44.8	40.8	0	2	57
PUNT RETURNS		NO	YDS	AVG	FC		LG	TD	PUNT	RETU	JRNS		NO	YDS	AVG	FC	LG	TD
J.Reed		2	16	8.0	2		12	0	R.McC	loud			0	0	0.0	1	0	0
Total		2	16	8.0	2		12	0	Total				0	0	0.0	1	0	0
KICKOFF RETURNS		NO	YDS	AVG	FC		LG	TD	кіск	OFF R	ETURNS		NO	YDS	AVG	FC	LG	TD
K.Nixon		2	97	48.5	0		73	0	R.McC	loud			1	23	23.0	0	23	0
[TOUCHBACK]		3	0	0.0	0		0	0	D.Sam	uel			1	21	21.0	0	21	0
									[TOUC	HBAC	K]		3	0	0.0	0	0	0
Total		2	97	48.5	0		73	0	Total		-		2	44	22.0	0	23	0
Green Bay P	ackers																	
FUMBLES				FUM	I LOS	ST	OV	VN-REC	YDS	TD	FORCED	OPP	-REC	YDS	TD	OUT-	BDS	
K.Nixon				1	ı	0		0	0	0	0		0	0	0		0	
J.Love				1	L	0		0	-11	0	0		0	0	0		0	
Er Wilson				(	)	0		1	0	0	0		0	0	0		0	
A.Jones				(	)	0		1	0	0	0		0	0	0		0	
													_					

OWN-REC YDS TD FORCED

0

OPP-REC

1

YDS TD

OUT-BDS

0

0

Total

Total

San Francisco 49ers FUMBLES

D.Flannigan-Fowles

FUM LOST

0 0

# **Final Team Statistics**

	Visitor Packers	Home 49ers
TOTAL FIRST DOWNS	20	19
By Rushing	7	7
By Passing	10	12
By Penalty	3	0
THIRD DOWN EFFICIENCY	7-13-53.8%	10-16-62.5%
FOURTH DOWN EFFICIENCY	0-1-0.0%	0-0-0.0%
TOTAL NET YARDS	330	356
Total Offensive Plays (inc. times thrown passing)	62	64
Average gain per offensive play	5.3	5.6
NET YARDS RUSHING	136	111
Total Rushing Plays	28	24
Average gain per rushing play	4.9	4.6
Tackles for a loss-number and yards	2-3	1-1
NET YARDS PASSING	194	245
Times thrown - yards lost attempting to pass	0-0	1-7
Gross yards passing	194	252
PASS ATTEMPTS-COMPLETIONS-HAD INTERCEPTED	34-21-2	39-23-0
Avg gain per pass play (inc.# thrown passing)	5.7	6.1
KICKOFFS Number-In End Zone-Touchbacks	5-4-3	5-4-3
PUNTS Number and Average	1-42.0	4-44.8
Had Blocked	0	0
FGs - PATs Had Blocked	0-0	1-0
Net Punting Average	42.0	40.8
TOTAL RETURN YARDAGE (Not Including Kickoffs)	16	25
No. and Yards Punt Returns	2-16	0-0
No. and Yards Kickoff Returns	2 <b>-</b> 97	2-44
No. and Yards Interception Returns	0-0	2-25
PENALTIES Number and Yards	1-5	6-83
FUMBLES Number and Lost	2-0	0-0
TOUCHDOWNS	2	3
Rushing	0	2
Passing	2	1
EXTRA POINTS Made-Attempts	2-2	3-3
Kicking Made-Attempts	1-1	3-3
Passing Made-Attempts	1-1	0-0
FIELD GOALS Made-Attempts	2-3	1-2
RED ZONE EFFICIENCY	2-5-40%	1-1-100%
GOAL TO GO EFFICIENCY	1-2-50%	0-0-0%
SAFETIES	0	0
FINAL SCORE	21	24

30:19

29:41

TIME OF POSSESSION

# **Ball Possession And Drive Chart**

### **Green Bay Packers**

#	Time Recd	Time Lost		How Ball Obtained	Drive Began	# Play	Yds Gain	Yds Pen	Net Yds	1st Down	Last Scrm	How Given Up
1	15:00	7:22		Kickoff	GB 31	14	45	13	58	4	* SF 11	Field Goal
2	4:09	14:30		Punt	GB 18	10	66	2	68	3	* SF 14	Downs
3	8:42	4:09	4:33	Kickoff	GB 25	10	64	0	64	3	* SF 11	Field Goal
4	0:05	0:00	0:05	Missed FG	GB 38	1	-1	0	-1	0	GB 38	End of Half
5	13:28	9:27	4:01	Punt	GB 25	9	34	41	75	4	* SF 19	Touchdown
6	7:39	5:23	2:16	Kickoff	SF 20	4	20	0	20	2	* SF 2	Touchdown
7	3:43	2:02	1:41	Punt	GB 38	4	10	0	10	1	GB 48	Interception
8	14:56	13:22	1:34	Kickoff	GB 25	3	8	0	8	0	GB 33	Punt
9	9:37	6:18	3:19	Punt	GB 10	6	62	5	67	2	SF 23	Missed FG
10	1:07	0:34	0:33	Kickoff	GB 25	4	11	0	11	1	GB 36	Interception

(315) Average GB 32

San Francisco 49ers	
---------------------	--

#	Time Recd	Time Lost		How Ball Obtained	Drive Began	# Play	Yds Gain	Yds Pen	Net Yds	1st Down	Last Scrm	How Given Up
1	7:22	4:09		Kickoff	SF 20	5	22	<b>-</b> 5	17	1	SF 37	Punt
2	14:30	8:42		Downs	SF 14	12	86	0	86	5	GB 32	Touchdown
3	4:09	0:05	4:04	Kickoff	SF 25	11	45	0	45	3	GB 30	Missed FG
4	15:00	13:28	1:32	Kickoff	SF 25	3	6	0	6	0	SF 31	Punt
5	9:27	7:39	1:48	Kickoff	SF 25	4	75	0	75	2	GB 39	Touchdown
6	5:23	3:43		Kickoff	SF 13	3	5	0	5	0	SF 18	Punt
7	2:02	14:56		Interception	GB 48	7	14	0	14	1	GB 34	Field Goal
8	13:22	9:37	3:45	Punt	SF 25	8	35	0	35	2	GB 40	Punt
9	6:18	1:07	5:11	Missed FG	SF 31	12	69	0	69	5	* GB 6	Touchdown
10	0:34	0:00	0:34	Interception	GB 40	1	-1	0	-1	0	GB 40	End of Game

(290) Average SF 29

# \* inside opponent's 20

Time of Possession by Quarter	1st	2nd	3rd	4th	ОТ	Total
Visitor Green Bay Packers	11:47	5:08	7:58	5:26		30:19
Home San Francisco 49ers	3:13	9:52	7:02	9:34		29:41

**Kickoff Drive No.-Start Average** Packers: 5 - GB 37 49ers: 5 - SF 22

# **Final Defensive Statistics**

Green Bay Packers		Regular Defensive Plays											Special Teams							Misc			
	TKL	AST	сомв	SK	/ YDS	TFL	Q	IN	PD	FF	FR	TKL	AST	FF	FR	BL	TKL	AST	FF	FR			
Q.Walker	5	4	9	0	0	1	0	0	0	0	0	0	0	0	0	0	0	0	0	0			
D.Campbell	5	3	8	0	0	0	1	0	1	0	0	0	0	0	0	0	0	0	0	0			
J.Alexander	4	1	5	0	0	0	0	0	0	0	0	0	0	0	0	0	0	0	0	0			
K.Nixon	3	2	5	0	0	0	0	0	0	0	0	0	0	0	0	0	0	0	0	0			
K,Clark	2	3	5	0.5	3,5	0	1	0	0	0	0	0	0	0	0	0	0	0	0	0			
T.Slaton	3	1	4	0	0	0	0	0	0	0	0	0	0	0	0	0	0	0	0	0			
C.Valentine	3	1	4	0	0	0	0	0	0	0	0	0	0	0	0	0	0	0	0	0			
D.Savage	2	2	4	0	0	0	0	0	1	0	0	0	0	0	0	0	0	0	0	0			
R.Gary	0	4	4	0	0	0	1	0	0	0	0	0	0	0	0	0	0	0	0	0			
J.Owens	1	2	3	0	0	0	0	0	0	0	0	0	0	0	0	0	0	0	0	0			
L.Van Ness	2	0	2	0	0	0	0	0	0	0	0	0	0	0	0	0	0	0	0	0			
P,Smith	1	1	2	0.5	3,5	0	2	0	0	0	0	0	0	0	0	0	0	0	0	0			
A.Johnson	1	0	1	0	0	0	0	0	0	0	0	1	0	0	0	0	0	0	0	0			
D.Wyatt	1	0	1	0	0	0	0	0	0	0	0	0	0	0	0	0	0	0	0	0			
K,Brooks	0	1	1	0	0	0	0	0	0	0	0	0	0	0	0	0	0	0	0	0			
C.Wooden	0	0	0	0	0	0	1	0	0	0	0	0	0	0	0	1	0	0	0	0			
J.Deguara	0	0	0	0	0	0	0	0	0	0	0	1	0	0	0	0	0	0	0	0			
Er Wilson	0	0	0	0	0	0	0	0	0	0	0	0	0	0	1	0	0	0	0	0			
P.Taylor	0	0	0	0	0	0	0	0	0	0	0	0	0	0	0	0	1	0	0	0			
J.Reed	0	0	0	0	0	0	0	0	0	0	0	0	0	0	0	0	1	0	0	0			
A.Jones	0	0	0	0	0	0	0	0	0	0	0	0	0	0	0	0	0	0	0	1			
Total	33	25	58	- 1	7	1	6	•	2	0	0	2	0	0	- 1	1	2	0	۸	1			

San Francisco 49ers			R	egular	Defens	ive Pla	ays					5	pecial	Team	ıs			Misc		
	TKL	AST	сомв	SK	/ YDS	TFL	QН	IN	PD	FF	FR	TKL	AST	FF	FR	BL	TKL	AST	FF	FR
D.Greenlaw	6	2	8	0	0	1	0	2	2	0	0	0	0	0	0	0	0	0	0	0
F.Warner	6	1	7	0	0	1	0	0	0	0	0	0	0	0	0	0	0	0	0	0
C,Ward	4	1	5	0	0	0	0	0	1	0	0	0	0	0	0	0	0	0	0	0
D.Lenoir	4	1	5	0	0	0	0	0	0	0	0	0	0	0	0	0	0	0	0	0
A.Thomas	3	2	5	0	0	0	0	0	0	0	0	0	0	0	0	0	0	0	0	0
J.Kinlaw	3	0	3	0	0	1	1	0	0	0	0	0	0	0	0	0	0	0	0	0
T,Gipson	3	0	3	0	0	0	0	0	0	0	0	0	0	0	0	0	0	0	0	0
N.Bosa	2	1	3	0	0	0	5	0	0	0	0	0	0	0	0	0	0	0	0	0
C,Young	2	1	3	0	0	0	0	0	0	0	0	0	0	0	0	0	0	0	0	0
L.Ryan	2	1	3	0	0	0	0	0	0	0	0	0	0	0	0	0	0	0	0	0
A.Armstead	1	2	3	0	0	0	0	0	0	0	0	0	0	0	0	0	0	0	0	0
O.Burks	2	0	2	0	0	0	0	0	0	0	0	0	0	0	0	0	0	0	0	0
S.Joseph	2	0	2	0	0	0	0	0	0	0	0	0	0	0	0	0	0	0	0	0
R.Gregory	1	1	2	0	0	1	0	0	0	0	0	0	0	0	0	0	0	0	0	0
D.Luter	0	0	0	0	0	0	0	0	0	0	0	2	0	0	0	0	0	0	0	0
D.Hannigan-Fowles	0	0	0	0	0	0	0	0	0	0	0	1	0	1	0	0	0	0	0	0
D.Winters	0	0	0	0	0	0	0	0	0	0	0	1	0	0	0	0	0	0	0	0
Total	41	13	54	0	0	4	6	2	3	0	0	4	0	1	0	0	0	0	0	0

# First Half Summary TIME OF POSSESSION

DED	D	SCC	DEC	

		Caratara Blassa	
49ers	0 7 = 7	49ers	13:05
Packers	3 3 = 6	Packers	16:55
	I ENTOD SCORES		111-IL OI 1 033L33101

Team	Qtr	Time	Play Description (Extra Point) (Drive Info)	Visitor	Home
Packers	1	7:22	A.Carlson 29 yd. Field Goal (14-58, 7:38)	3	0
49ers	2	8:42	G.Kittle 32 yd. pass from B.Purdy (J.Moody kick) (12-86, 5:48)	3	7
Packers	2	4:09	A.Carlson 29 yd. Field Goal (10-64, 4:33)	6	7

and the state of t		,
	Green Bay Packers	San Francisco 49ers
TOTAL FIRST DOWNS	10	9
First Downs Rushing-Passing-by Penalty	3 - 5 - 2	2 - 7 - 0
THIRD DOWN EFFICIENCY	4-7-57.1%	4-6-66.7%
TOTAL NET YARDS	174	153
Total Offensive Plays	33	27
NET YARDS RUSHING	59	35
NET YARDS PASSING	115	118
Gross Yards Passing	115	125
Times thrown-yards lost attempting to pass	0-0	1-7
Pass Attempts-Completions-Had Intercepted	16 - 10 - 0	16 - 10 - 0
Punts-Number and Average	0 - 0.0	1 - 57.0
Penalties-Number and Yards	1 - 5	3 - 25
Fumbles-Number and Lost	0 - 0	0 - 0
Red Zone Efficiency	0-3-0%	0-0-0%
Average Drive Start	GB 28	SF 20

Green Bay Packers								San Francisco 49ers										
RUSHING			ATT	YDS	AVG	ì	LG	TD	RUSHING			ATT	YDS	AV	G	LG	TD	
A.Jones			11	49	4.5	5	10	0	C.McCaffrey			9	33	3.	7	6	0	
E.Wilson			3	8	2.7	7	4	0	B.Purdy			1	2	2.	0	2	0	
J.Love			3	2	0.7	7	3	0										
Total			17	59	3.5	5	10	0	Total			10	35	3.	5	6	0	
PASSING	ATT	СМР	YDS	SK/YD	TD	LG	IN	RT	PASSING	ATT	СМР	YDS	SK/YD	TD	LG	IN	RT	
J.Love	16	10	115	0/0	0	38	0	84.1	B.Purdy	16	10	125	1/7	1	32	0	107.6	
Total	16	10	115	0/0	0	38	0	84.1	Total	16	10	125	1/7	1	32	0	107.6	
PASS RECEIVING		TAR	REC	YDS	AVG	ì	LG	TD	PASS RECEIVING		TAR	REC	YDS	AV	G	LG	TD	
R.Doubs		3	2	60	30.0	)	38	0	J.Jennings		3	3	33	11.	0	16	0	
J.Reed		2	2	27	13.5	5	27	0	G.Kittle		2	2	41	20.	5	32	1	
L.Musgrave		3	2	11	5.5	5	7	0	D.Samuel		2	2	24	12.	0	15	0	
A.Jones		3	2	2	1.0	)	4	0	C.McCaffrey		4	2	17	8.	5	9	0	
E.Wilson		1	1	11	11.0	)	11	0	B.Aiyuk		2	1	10	10.	0	10	0	
B.Sims		1	1	4	4.0	)	4	0										
T.Kraft		1	0	0	0.0	)	0	0										
D.Wicks		1	0	0	0.0	)	0	0										
Total		15	10	115	11.5	5	38	0	Total		13	10	125	12.	5	32	1	

Green Bay Packers		Regular Defensive Plays									Special Teams						Misc			
	TKL	AST	сомв	SK	/ YDS	TFL	Q	IN	PD	FF	FR	TKL	AST	FF	FR	BL	TKL	AST	FF	FR
D.Campbell	3	3	6	0	0	0	1	0	0	0	0	0	0	0	0	0	0	0	0	0
Q.Walker	2	3	5	0	0	0	0	0	0	0	0	0	0	0	0	0	0	0	0	0
K.Clark	1	2	3	0.5	3.5	0	1	0	0	0	0	0	0	0	0	0	0	0	0	0
T.Slaton	2	0	2	0	0	0	0	0	0	0	0	0	0	0	0	0	0	0	0	0
Total	8	8	16	0.5	3.5	0	2	0	0	0	0	0	0	0	0	0	0	0	0	0

# **First Half Summary**

San Francisco 49ers		Regular Defensive Plays										Special Teams						Misc			
	TKL	AST	сомв	SK	/ YDS	TFL (	QН	IN	PD	FF	FR	TKL	AST	FF	FR	BL	TKL	AST	FF	FR	
D.Greenlaw	3	2	5	0	0	1	0	0	0	0	0	0	0	0	0	0	0	0	0	0	
D.Lenoir	4	0	4	0	0	0	0	0	0	0	0	0	0	0	0	0	0	0	0	0	
F.Warner	3	0	3	0	0	0	0	0	0	0	0	0	0	0	0	0	0	0	0	0	
L.Ryan	2	1	3	0	0	0	0	0	0	0	0	0	0	0	0	0	0	0	0	0	
Total	12	3	15	0	0	1	0	0	0	0	0	0	0	0	0	0	0	0	0	0	

Play By Play			·	Fir	st	Qua	arter		1/20/2024
GB wins toss, elects t	o Receive, and SF elects to defe	end the Sou	th goal	l.					
J.Moody kicks 58 yar	ds from SF 35 to GB 7. K.Nixo	n to GB 31	for 24	yards	(D.Lu	ter).			
Green Bay Packers	at 15:00, (1st play from scrim	nage 14:56	)						
1-10-GB 31	(14:56) (Shotgun) J.Love pass	s incomplet	e short	t right t	to A.J	ones.			
2-10-GB 31	(14:53) A.Jones right tackle to	GB 38 for	7 yard	ds (C.Y	oung	١.			
3-3-GB 38	(14:11) (No Huddle, Shotgun	J.Love pas	s shor	t right	to L.N	1usgra	ve pushed ob	at GB 45 for 7 yards (C.Ward).	P1
1-10-GB 45	(13:38) J.Love pass short left	to L.Musgr	ave to	GB 49	for 4	yards (	D.Lenoir).		
2-6-GB 49	(12:59) A.Jones left tackle to	SF 46 for 5	yards	(O.Bu	rks).				
3-1-SF 46	(12:21) (Shotgun) A.Jones lef	t guard to S	F 44 f	or 2 ya	ırds (L	.Ryan;	A.Thomas).		R2
1-10-SF 44	(11:37) (Shotgun) A.Jones up	the middle	to SF	40 for	4 yarc	ls (F.W	arner, A.Arm	stead).	
2-6-SF 40	(11:00) A.Jones right end to S	F 30 for 10	yards	(O.Bu	rks).				R3
1-10-SF 30	(10:21) (Shotgun) E.Wilson u	p the middl	e to SI	F 26 fo	r 4 ya	rds (S.J	loseph).		
2-6-SF 26	(9:41) E.Wilson up the middle	e to SF 26 f	or no g	gain (N	l.Bosa	).			
3-6-SF 26	(9:00) (Shotgun) J.Love pass	incomplete	deep l	eft to F	R.Dou	bs [C.Y	oung].		
	PENALTY on SF-A.Thomas, I	Defensive P	ass In	terfere	nce, 1.	3 yards	, enforced at	SF 26 - No Play.	X4
1-10-SF 13	(8:54) A.Jones up the middle	to SF 15 fo	r -2 ya	rds (J.l	Kinlav	, C.Y	oung).		
2-12-SF 15	(8:12) (Shotgun) J.Love pass	short middl	e to B.	Sims t	o SF 1	1 for 4	yards (D.Ler	noir).	
3-8-SF 11	(7:30) (Shotgun) J.Love pass	incomplete	short i	right to	R.Do	ubs (C	.Ward).		
4-8-SF 11	(7:26) A.Carlson 29 yard fie	ld goal is C	GOOD	, Cent	er-M.	Orzecl	ı, Holder-D.V	Whelan.	
Timeout at 07:22.	, ,	Ü							
	GI	3.3 SF 0. 1	4 play	s. 58 v	ards.	1 nena	ltv. 7:38 driv	ve, 7:38 elapsed	
A.Carlson kicks 66 va	ards from GB 35 to SF -1. D.Sa					-		•	1
-	at 7:22, (1st play from scrimn			,			<i>'</i>		
1-10-SF 20	(7:17) (Shotgun) C.McCaffre		le to S	F 25 fo	r 5 va	rds (T.:	Slaton)		
2-5-SF 25	(6:42) (Shotgun) B.Purdy pas							mith).	P1
1-10-SF 40	(6:00) (Shotgun) PENALTY o								
1-15-SF 35	(5:40) (Shotgun) B.Purdy pas								
2-15-SF 35				-				Walker; D.Campbell). SF-D.Samuel was injured du	iring the play.
Timeout at 05:18.	() (g)								8 77-
3-6-SF 44	(5:01) (Shotgun) B.Purdy sac	ked at SF 3	7 for -	7 vards	(sack	split b	v P.Smith and	1 K.Clark).	
4-13-SF 37				-				at GB 18 for 12 yards (D.Luter).	
Timeout at 04:09.	(··=-)	,			,				
Green Bay Packers a	at 4:09								
1-10-GB 18	(4:09) J.Love pass incomplete	deen left te	s L. Mi	usorava	P.				
2-10-GB 18	(4:05) (Shotgun) J.Love pass	-				Vatson			
2 10 00 10	PENALTY on SF-T.Gipson, D	-						R 18 - No Play	X5
1-10-GB 25	(4:02) (Shotgun) J.Love pass								110
2-10-GB 25	(3:22) (Shotgun) J.Love pass								
3-6-GB 29	(2:44) (No Huddle, Shotgun)								P6
1-10-SF 33	(2:03) J.Love pass incomplete	•	•	rigin u	, IC.DC	uos ru	roo at or 55	ioi 50 yards (E.Ryan).	10
<u>1-10-31 33</u>	PENALTY on GB-S.Rhyan, In			d Pass	Sum	de ant	oread at SF 3	3 - No Play	
1-15-SF 38	(1:59) (Shotgun) E.Wilson let	-					orcen un sir s	5 - 140 T May.	
2-11-SF 34							SF 23 for 11 x	/ards (D.Greenlaw). GB-T.Kraft was injured during	the play. P7
Timeout at 01:08.	(1.10) (Shotgun) 3.Love pass	short fight (	O L. 11	nson p	Justicu	oo at s	31 23 101 11 y	ratus (D.Otechiaw). Ob-1.ixiait was injured during	ne play.
1-10-SF 23	(:51) J.Love pass incomplete	short right							
2-10-SF 23	(:44) A.Jones right end to SF	-	de (C	Iosen-	١				
END OF QUARTER		Time		irst Do			E cc: ~:	encies	
END OF QUARTER	Score	Poss	R	P	X	Т	3 Down	4 Down	
Green Bay Packers	3	11:47	2	3	2	7	3/4	0/0	
San Francisco 49ers	0	3:13	0	1	0	1	0/1	0/0	

	Green Bay Packers vs San Francisco 49ers at Levi's Stadium	
Play By Play	Second Quarter	1/20/2024
Green Bay Packers		
3-1-SF 14	(15:00) (Shotgun) A.Jones up the middle to SF 14 for no gain (C.Young).	
4-1-SF 14	(14:40) (No Huddle) J.Love up the middle to SF 14 for no gain (D.Greenlaw; A.Armstead).	
San Francisco 49e		
1-10-SF 14	(14:30) B.Purdy pass short right to G.Kittle pushed ob at SF 23 for 9 yards (D.Campbell).	
2-1-SF 23	(13:53) B.Purdy pass incomplete short left to C.McCaffrey.	no.
3-1-SF 23	(13:48) B.Purdy up the middle to SF 25 for 2 yards (T.Slaton).	R2
1-10-SF 25	(13:11) (Shotgun) C.McCaffrey right tackle to SF 28 for 3 yards (D.Wyatt).	
2-7-SF 28	(12:29) (Shotgun) C.McCaffrey left tackle to SF 34 for 6 yards (D.Campbell).	
3-1-SF 34	(11:46) C.McCaffrey left tackle to SF 37 for 3 yards (J.Owens; D.Campbell).	R3
1-10-SF 37	(11:05) (Shotgun) B.Purdy pass incomplete short middle to C.McCaffrey [D.Campbell].	
2-10-SF 37	(11:02) (Shotgun) B.Purdy pass deep middle to J.Jennings to GB 47 for 16 yards (D.Savage).	P4
1-10-GB 47	(10:20) (Shotgun) B.Purdy pass short right to B.Aiyuk pushed ob at GB 37 for 10 yards (C.Valentine).	P5
1-10-GB 37	(9:39) B.Purdy pass incomplete deep right.	
2-10-GB 37	(9:33) (Shotgun) C.McCaffrey right guard to GB 32 for 5 yards (R.Gary; Q.Walker).	
3-5-GB 32	(8:48) (Shotgun) B.Purdy pass deep right to G.Kittle for 32 yards, TOUCHDOWN.	P6
	J.Moody extra point is GOOD, Center-T.Pepper, Holder-M.Wishnowsky.	
Timeout at 08:42.		
	GB 3 SF 7, 12 plays, 86 yards, 5:48 drive, 6:18 elapsed	
J.Moody kicks 65 y	ards from SF 35 to end zone, Touchback.	
Green Bay Packer	s at 8:42	
1-10-GB 25	(8:42) J.Love pass deep right to J.Reed ran ob at SF 48 for 27 yards (C.Ward).	P8
1-10-SF 48	(8:01) (Shotgun) A.Jones left end pushed ob at SF 39 for 9 yards (T.Gipson).	
2-1-SF 39	(7:26) (Shotgun) A.Jones up the middle to SF 34 for 5 yards (D.Greenlaw, R.Gregory).	R9
1-10-SF 34	(6:49) J.Love scrambles right end pushed ob at SF 31 for 3 yards (D.Lenoir).	
2-7-SF 31	Penalty on GB-J.Myers, Unnecessary Roughness, offsetting. Penalty on SF-R-Oregory, Unnecessary Roughness, offsetting. (6:22) (Shotgun) J.Love pass incomplete short left to D.Wicks.	
3-7-SF 31	(6:18) (Shotgun) J.Love pass deep left to R.Doubs ran ob at SF 9 for 22 yards.	P10
1-9-SF 9	(5:45) A.Jones right guard to SF 9 for no gain (D.Lenoir).	
2-9-SF 9	(5:05) (Shotgun) J.Love pass short right to A.Jones to SF 11 for -2 yards (D.Greenlaw) [N.Bosa].	
3-11-SF 11	(4:18) (Shotgun) J.Love pass incomplete short right to T.Kraft.	
4-11-SF 11	(4:13) A.Carlson 29 yard field goal is GOOD, Center-M.Orzech, Holder-D.Whelan.	
Timeout at 04:09.		
	GB 6 SF 7, 10 plays, 64 yards, 4:33 drive, 10:51 elapsed	
A.Carlson kicks 65	yards from GB 35 to end zone, Touchback.	
San Francisco 49e		
1-10-SF 25	(4:09) (Shotgun) C.McCaffrey left end to SF 26 for 1 yard (D.Campbell; K.Nixon).	
2-9-SF 26	(3:26) (Shotgun) B.Purdy pass short left to J.Jennings to SF 38 for 12 yards (D.Campbell, D.Savage).	P7
1-10-SF 38	(2:43) C.McCaffrey left tackle to SF 40 for 2 yards (K.Clark).	
Two-Minute Warni	ng	
2-8-SF 40	(2:00) (Shotgun) B.Purdy pass short left to C.McCaffrey to SF 49 for 9 yards (J.Alexander; Q.Walker).	P8
1-10-SF 49	(1:27) (Shotgun) C.McCaffrey right end pushed ob at GB 46 for 5 yards (Q.Walker).	
2-5-GB 46	(1:19) (Shotgun) C.McCaffrey up the middle to GB 43 for 3 yards (K.Nixon; K.Clark).	
	Timeout #1 by SF at 00:34.	
3-2-GB 43	(:34) (Shotgun) B.Purdy pass short left to J.Jennings to GB 38 for 5 yards (J.Alexander).	P9
	Timeout #2 by SF at 00:28.	
1-10-GB 38	(:28) (Shotgun) B.Purdy pass short middle to C.McCaffrey to GB 30 for 8 yards (Q.Walker).	
2-2-GB 30	(:15) (No Huddle) B.Purdy spiked the ball to stop the clock.	
2 2 32 23	Timeout #1 by GB at 00:14.	
3-2-GB 30	(:14) (Shotgun) B.Purdy pass incomplete short left.	
3-2-GD 30	(1.1) (Shougan) Shi arey pass meaniples short left.	

Timeout #2 by GB at 00:10.

(:10) J.Moody 48 yard field goal is BLOCKED (C.Wooden), Center-T.Pepper, Holder-M.Wishnowsky.

# Green Bay Packers at 0:05

4-2-GB 30

1-10-GB 38 (:05) J.Love kneels to GB 37 for -1 yards.

Score         Poss (Poss Packers)         R (Poss Packers)         Poss Packers         Poss Pack	END OF QUARTER		Time	F	irst D	owns		Efficiencies			
•		Score	Poss	R	P	X	T	3 Down	4 Down		
San Francisco 49ers 7 9:52 2 6 0 8 4/5	Green Bay Packers	6	5:08	1	2	0	3	1/3	0/1		
	San Francisco 49ers	7	9:52	2	6	0	8	4/5	0/0		

#### Third Ouarter Play By Play 1/20/2024 SF elects to Receive, and GB elects to defend the South goal. A.Carlson kicks 65 yards from GB 35 to end zone, Touchback. San Francisco 49ers at 15:00 1-10-SF 25 (15:00) (Shotgun) J.Jennings left tackle to SF 24 for -1 yards (O.Walker, J.Owens). 2-11-SF 24 (14:21) (Shotgun) B.Purdy pass short middle to R.McCloud to SF 31 for 7 yards (D.Campbell). 3-4-SF 31 (13:39) (Shotgun) B.Purdy pass incomplete deep right to B.Aiyuk [R.Gary]. 4-4-SF 31 (13:35) M.Wishnowsky punts 44 yards to GB 25, Center-T.Pepper, fair catch by J.Reed. Timeout at 13:28. Green Bay Packers at 13:28 1-10-GB 25 (13:28) LLove pass short middle to T.Kraft to GB 32 for 7 yards (F.Warner) [N.Bosal. 2-3-GB 32 (12:51) A.Jones left tackle to GB 34 for 2 yards (A.Armstead). 3-1-GB 34 (12:12) (Shotgun) A.Jones up the middle to GB 35 for 1 yard (N.Bosa). R11 1-10-GB 35 (11:34) J.Reed left end to GB 44 for 9 yards (A.Thomas). 2-1-GB 44 (10:52) J.Love pass incomplete short left to A.Jones [J.Kinlaw]. GB-Z.Tom was injured during the play. 3-1-GB 44 (10:46) J.Love up the middle to GB 44 for no gain (J.Kinlaw). R12 Green Bay challenged the short of the line to gain ruling, and the play was REVERSED. J.Love up the middle to GB 45 for 1 yard (J.Kinlaw). 1-10-GB 45 (10:37) J.Love FUMBLES (Aborted) at GB 39, recovered by GB-A.Jones at GB 32. A.Jones to GB 34 for 2 yards (R.Gregory). Penalty on GB-R. Walker, Offensive Holding, declined. 2-21-GB 34 (10:20) J.Love pass short left to A.Jones to GB 40 for 6 yards (D.Greenlaw). 3-15-GB 40 (9:40) (Shotoun) LL ove pass incomplete deep middle to B Melton PENALTY on SF-A.Thomas, Defensive Pass Interference, 41 vards, enforced at GB 40 - No Play. X13 (9:33) (Shotgun) J.Love pass deep right to B.Melton for 19 yards, TOUCHDOWN. P14 1-10-SF 19 A.Carlson extra point is GOOD, Center-M.Orzech, Holder-D.Whelan. Timeout at 09:27. GB 13 SF 7, 9 plays, 75 yards, 1 penalty, 4:01 drive, 5:33 elapsed A.Carlson kicks 65 vards from GB 35 to end zone, Touchback, San Francisco 49ers at 9:27 1-10-SF 25 (9:27) B.Purdy pass short middle to C.McCaffrey to SF 29 for 4 yards (Q.Walker). 2-6-SF 29 (8:44) (Shotgun) B.Purdy pass incomplete short right to C.McCaffrey. 3-6-SF 29 (8:39) (Shotgun) B.Purdy pass short left to G.Kittle to GB 39 for 32 yards (J.Alexander). P10 1-10-GB 39 (7:47) C.McCaffrey right guard for 39 yards, TOUCHDOWN. J.Moody extra point is GOOD, Center-T.Pepper, Holder-M.Wishnowsky. Timeout at 07:39

# GB 13 SF 14, 4 plays, 75 yards, 1:48 drive, 7:21 elapsed

J.Moody kicks 65 yards from SF 35 to GB 0, K.Nixon to SF 27 for 73 yards (D.Flannigan-Fowles), FUMBLES (D.Flannigan-Fowles), recovered by GB-Er, Wilson at SF

∠0.		
Green Bay Packers	at 7:39, (1st play from scrimmage 7:23)	
1 10 CE 20	(7,22) (Chataun) A Janes left tookie to SE 20 for no pain (N. Dogo: E. Women)	

Green Bay Packers a	at 7:39, (1st play from scrimmage 7:23)	
1-10-SF 20	(7:23) (Shotgun) A. Jones left tackle to SF 20 for no gain (N. Bosa: F. Warner).	

#### 2-10-SF 20 (6:46) (Shotgun) J.Love pass short middle to R.Doubs to SF 5 for 15 yards (C.Ward) [N.Bosa].

1-10-SF 20	(7:23) (Shotgun) A.Jones left tackle to SF 20 for no gain (N.Bosa; F.Warner).	

#### 1-5-SF 5 (6:06) (Shotgun) A.Jones up the middle to SF 2 for 3 yards (J.Kinlaw). 2-2-SF 2 (5:26) (Shotgun) J.Love pass short right to T.Kraft for 2 yards, TOUCHDOWN.

TWO-POINT CONVERSION ATTEMPT. J.Love pass to A.Jones is complete. ATTEMPT SUCCEEDS.

Timeout at 05:23.

# GB 21 SF 14, 4 plays, 20 yards, 2:16 drive, 9:37 elapsed

P16

A.Carlson kicks 63 yards from GB 35 to SF 2, R.McCloud to SF 25 for 23 yards (A.Johnson).

PENALTY on SF-T. Williams, Unnecessary Roughness, 12 yards, enforced at SF 25.

#### San Francisco 49ers at 5:23, (1st play from scrimmage 5:15)

1-10-SF 13	(5:15) C.McCaffrey up the middle to SF 14 for 1 yard (R.Gary; T.Slaton).
2-9-SF 14	(4:37) (Shotgun) B.Purdy pass short left to C.McCaffrey to SF 18 for 4 yards (R.Gary; K.Clark).
3-5-SF 18	(3:58) (Shotgun) B.Purdy pass incomplete short right to J.Jennings.

4-5-SF 18 (3:54) M.Wishnowsky punts 48 yards to GB 34, Center-T.Pepper. J.Reed pushed ob at GB 38 for 4 yards (D.Winters).

# Timeout at 03:43.

### Green Bay Packers at 3:43

1-10-GB 38	(3:43) (Shotgun) J.Love pass short left to C.Watson to GB 49 for 11 yards (T.Gipson).	P17
<u>1-10-GB 49</u>	(3:03) A.Jones right tackle to GB 48 for -1 yards (F.Warner).	
2-11-GB 48	(2:21) (Shotgun) J.Love pass incomplete short right to T.Kraft.	

3-11-GB 48 (2:18) (Shotgun) J.Love pass short middle intended for T.Kraft INTERCEPTED by D.Greenlaw at SF 45. D.Greenlaw to GB 48 for 7 yards (P.Taylor).

Timeout at 02:02.

3-10-GB 35

#### San Francisco 49ers at 2:02

1-10-GB 48	(2:02) (Shotgun) B.Purdy right end ran ob at GB 47 for 1 yard (C.Valentine).	
2-9-GB 47	(1:27) (Shotgun) B.Purdy pass incomplete short left to B.Aiyuk (D.Campbell).	
3-9-GB 47	(1:24) (Shotgun) B.Purdy pass short left to B.Aiyuk to GB 35 for 12 yards (J.Alexander).	P12
1-10-GB 35	(:40) (Shotgun) B.Purdy pass incomplete short left to C.McCaffrey [C.Wooden].	
2-10-GB 35	(:36) (Shotgun) B.Purdy pass incomplete short middle to G.Kittle.	

END OF QUARTER		Time	First Downs				Efficiencies	
	Score	Poss	R	P	X	T	3 Down	4 Down
Green Bay Packers	21	7:58	2	4	1	7	2/3	0/0
San Francisco 49ers	14	7:02	1	2	0	3	2/5	0/0

(:33) (Shotgun) B.Purdy scrambles left guard to GB 34 for 1 yard (K.Brooks; R.Gary).

Play By Play

# Fourth Quarter

1/20/2024

P14

R19

San Francisco 49ers continued.

4-9-GB 34	(15:00) J.Moody 52 yard field goal is GOOD, Center-T.Pepper, Holder-M.Wishnowsky.
-----------	-----------------------------------------------------------------------------------

GB 21 SF 17, 7 plays, 14 yards, 2:06 drive, 0:04 elapsed

J.Moody kicks 65 yards from SF 35 to end zone, Touchback.

### Green Bay Packers at 14:56

1-10-GB 25 (14:56) (Shotgun) J.Love pass short middle to J.Reed pushed ob at GB 27 for 2 yards (C.Ward).

2-8-GB 27 (14:20) (Shotgun) J.Love pass short left to J.Reed to GB 33 for 6 yards (A.Thomas).

3-2-GB 33 (13:34) (Shotgun) J.Love pass incomplete short left to A.Jones.

4-2-GB 33 (13:29) D.Whelan punts 42 yards to SF 25, Center-M.Orzech, fair catch by R.McCloud.

Timeout at 13:22.

#### San Francisco 49ers at 13:22

oun rruneises iser	W. Internal Control of the Control o	
1-10-SF 25	(13:22) (Shotgun) C.McCaffrey up the middle to SF 29 for 4 yards (T.Slaton).	
2-6-SF 29	(12:44) C.McCaffrey up the middle to SF 39 for 10 yards (Q.Walker, D.Savage).	R13
1-10-SF 39	(12:03) C.McCaffrey left guard to SF 39 for no gain (J.Owens).	
2-10-SF 39	(11:26) (Shotgun) B.Purdy pass incomplete short left to C.McCaffrey.	

3-10-SF 39 (11:23) (Shotgun) B.Purdy pass deep middle to J.Jennings to GB 40 for 21 yards (A.Johnson) [P.Smith].

1-10-GB 40 (10:38) B.Purdy pass short right to C.McCaffrey to GB 40 for no gain (D.Savage).

2-10-GB 40 (9:54) (Shotgun) B.Purdy pass incomplete deep left to G.Kittle.

3-10-GB 40 (9:49) (Shotgun) B.Purdy pass incomplete deep left to R.McCloud.

4-10-GB 40 (9:43) M.Wishnowsky punts 30 yards to GB 10, Center-T.Pepper, fair catch by J.Reed.

(6:18) B.Purdy pass short left to J.Jennings to SF 38 for 7 yards (J.Alexander).

Timeout at 09:37.

#### Green Bay Packers at 9:37

1-10-GB 10	(9:37) A.Jones left tackle to SF 37 for 53 yards (C.Ward; D.Lenoir).	R18
1-10-SF 37	(8:50) PENALTY on SF-A.Armstead, Neutral Zone Infraction, 5 yards, enforced at SF 37 - No Play.	
1-5-SF 32	(8:32) E.Wilson right end pushed ob at SF 24 for 8 yards (T.Gipson).	R19
1-10-SF 24	(7:51) J.Love pass short left to T.Kraft to SF 24 for no gain (F.Warner).	
2-10-SF 24	(7:07) A.Jones left guard to SF 23 for 1 yard (D.Greenlaw).	
3-9-SF 23	(6:25) (Shotgun) J.Love pass incomplete short left to D.Wicks [N.Bosa].	
4-9-SF 23	(6:21) A.Carlson 41 yard field goal is No Good, Wide Left, Center-M.Orzech, Holder-D.Whelan.	

# Timeout at 06:18 1-10-SF 31

#### San Francisco 49ers at 6:18

2-3	3-SF 38	(5:40) C.McCaffrey up the middle to SF 40 for 2 yards (L.Van Ness).	
3-1	-SF 40	(5:03) B.Purdy up the middle to SF 42 for 2 yards (L.Van Ness).	R15
<u>1-1</u>	0-SF 42	(4:25) B.Purdy pass short middle to C.McCaffrey to SF 47 for 5 yards (D.Campbell).	
2-5	S-SF 47	(3:42) (Shotgun) B.Purdy pass incomplete short left to G.Kittle.	
3-5	5-SF 47	(3:38) (Shotgun) B.Purdy pass short middle to B.Aiyuk to GB 43 for 10 yards (K.Nixon).	P16
<u>1-1</u>	0-GB 43	(3:05) B.Purdy pass deep right to C.Conley pushed ob at GB 26 for 17 yards (C.Valentine).	P17

1-10-GB 26 2-2-GB 18 (2:20) C.McCaffrey left tackle to GB 15 for 3 yards (K.Clark). Two-Minute Warning

1-10-GB 15	(2:00) (Shotgun) B.Purdy pass short right to C.McCattrey pushed ob at GB 15 for no gain (Q.Walker; C.Valentine).
2-10-GB 15	(1:55) (Shotgun) B.Purdy scrambles left end to GB 6 for 9 yards (K.Nixon).
3-1-GB 6	(1:11) C.McCaffrey right guard for 6 yards, TOUCHDOWN.

J.Moody extra point is GOOD, Center-T.Pepper, Holder-M.Wishnowsky.

(3:00) (Shotgun) B.Purdy pass short left to G.Kittle to GB 18 for 8 yards (K.Nixon).

GB 21 SF 24, 12 plays, 69 yards, 5:11 drive, 13:53 elapsed

J.Moody kicks 65 yards from SF 35 to end zone, Touchback.

## Green Bay Packers at 1:07

1-10-GB 25	(1:07) (Shotgun) J.Love pass short left to R.Doubs pushed ob at GB 33 for 8 yards (A.Thomas).
------------	-----------------------------------------------------------------------------------------------

2-2-GB 33 (1:02) (Shotgun) J.Love pass incomplete short left to R.Doubs.

3-2-GB 33 (:59) (Shotgun) J.Love pass short left to L.Musgrave to GB 36 for 3 yards (D.Greenlaw, A.Thomas).

Timeout #1 by GB at 00:52.

(:52) (Shotgun) J.Love pass deep middle intended for C.Watson INTERCEPTED by D.Greenlaw [N.Bosa] at SF 42. D.Greenlaw to GB 40 for 18 1-10-GB 36 yards (J.Reed).
San Francisco 49ers at 0:34

1-10-GB 40 (:34) B.Purdy kneels to GB 41 for -1 yards.

END OF QUARTER		Time	F	irst D	owns		Effici	encies
END OF QUARTER	Score	Poss	R	P	X	Т	3 Down	4 Down
Green Bay Packers	21	5:26	2	1	0	3	1/3	0/0
San Francisco 49ers	24	9:34	4	3	0	7	4/5	0/0

P20

# **Miscellaneous Statistics Report**

Green Bay Packers vs San Francisco 49ers 1/20/2024 at Levi's Stadium

# Ten Longest Plays for Green Bay Packers

Yards	Qtr	Play Start	Play Description
53	4	1-10-GB 10	(9:37) A.Jones left tackle to SF 37 for 53 yards (C.Ward; D.Lenoir).
38	1	3-6-GB 29	(2:44) (No Huddle, Shotgun) J.Love pass deep right to R.Doubs ran ob at SF 33 for 38 yards (L.Ryan).
27	2	1-10-GB 25	(8:42) J.Love pass deep right to J.Reed ran ob at SF 48 for 27 yards (C,Ward).
22	2	3-7-SF 31	(6:18) (Shotgun) J.Love pass deep left to R.Doubs ran ob at SF 9 for 22 yards.
19	3	1-10-SF 19	(9:33) (Shotgun) J.Love pass deep right to B.Melton for 19 yards, TOUCHDOWN.
15	3	2-10-SF 20	(6:46) (Shotgun) J.Love pass short middle to R.Doubs to SF 5 for 15 yards (C.Ward) [N.Bosa].
11	1	2-11-SF 34	(1:16) (Shotgun) J,Love pass short right to E,Wilson pushed ob at SF 23 for 11 yards (D,Greenlaw), GB-T,Kraft was injured during the play.
11	3	1-10-GB 38	(3:43) (Shotgun) J.Love pass short left to C.Watson to GB 49 for 11 yards (T.Gipson).
10	1	2-6-SF 40	(11:00) A.Jones right end to SF 30 for 10 yards (O.Burks).
9	1	2-10-SF 23	(:44) A lones right end to SE 14 for 9 yards (S losenh).

# Ten Longest Plays for San Francisco 49ers

**Touchdown Scoring Information** 

Yards	Qtr	Play Start	Play Description
39	3	1-10-GB 39	(7:47) C.McCaffrey right guard for 39 yards, TOUCHDOWN.
32	2	3-5-GB 32	(8:48) (Shotgun) B.Purdy pass deep right to G.Kittle for 32 yards, TOUCHDOWN.
32	3	3-6-SF 29	(8:39) (Shotgun) B.Purdy pass short left to G.Kittle to GB 39 for 32 yards (J.Alexander).
21	4	3-10-SF 39	(11:23) (Shotgun) B.Purdy pass deep middle to J.Jennings to GB 40 for 21 yards (A.Johnson) [P.Smith].
17	4	1-10-GB 43	(3:05) B.Purdy pass deep right to C.Conley pushed ob at GB 26 for 17 yards (C.Valentine).
16	2	2-10-SF 37	(11:02) (Shotgun) B.Purdy pass deep middle to J.Jennings to GB 47 for 16 yards (D.Savage).
15	1	2-5-SF 25	(6:42) (Shotgun) B.Purdy pass short left to D.Samuel to SF 40 for 15 yards (P.Smith).
12	2	2-9-SF 26	(3:26) (Shotgun) B.Purdy pass short left to J.Jennings to SF 38 for 12 yards (D.Campbell, D.Savage).
12	3	3-9-GB 47	(1:24) (Shotgun) B.Purdy pass short left to B.Aiyuk to GB 35 for 12 yards (J.Alexander).
10	2	1-10-GB 47	(10:20) (Shotgun) B.Purdy pass short right to B.Aiyuk pushed ob at GB 37 for 10 yards (C.Valentine).

VISI	TOR	Green Bay Packers					2		0		0						
ном	E	San Francisco 49ers					3		0		0						
Playe	er Scoring 1	Information															
Club	Player		TD	Rush TD	Rec K	OTD	Punt In	t TD	Fum TD	Misc TD	FG	ХP	2Pt Rush	2Pt Rec	Sfty	Points	
GB	A.Carlson		0	0	0	0	0	0	0	0	2	1	0	0	0	7	
GB	T.Kraft		0	0	1	0	0	0	0	0	0	0	0	0	0	6	
GB	B Melton		0	0	1	0	0	0	0	0	0	0	0	0	0	6	
GB	A.Jones		0	0	0	0	0	0	0	0	0	0	0	1	0	2	
SF	C.McCaffre	ey	0	2	0	0	0	0	0	0	0	0	0	0	0	12	
SF	G.Kittle		0	0	1	0	0	0	0	0	0	0	0	0	0	6	
SF	J.Moody		0	0	0	0	0	0	0	0	1	3	0	0	0	6	

Offense Defense Special Teams

Possession Detail	First Ha	alf	Second I	Half	Game	•
	Visitor	Home	Visitor	Home	Visitor	Home
Largest Lead	3	4	7	3	7	4
Drives Leading	1	1	3	2	4	3
Time of Possession Leading	4:39	4:04	6:34	2:06	11:13	6:10
Largest Deficit	-4	<del>-</del> 3	<del>-</del> 3	<del>-</del> 7	<del>-</del> 4	<del>-</del> 7
Drives Trailing	2	2	3	5	5	7
Time of Possession Trailing	4:38	9:01	6:50	14:30	11:28	23:31
Times Score Tied Up		0		0		0
Lead Changes		2		4		6

# **Playtime Percentage**


Percent of playtime per player on offense, defense and special teams (Unofficial)

Green Bay Packers

San Francisco 49ers

	Gree	n Bay Pack	cers					San	Fran	cisco 49	9ers			
		Offense	Def	ense	Special 1	Гeams			Off	ense	Def	ense	Special	Teams
J Myers	С	67 100%			4	17%	A Banks	G	64	100%			5	21%
R Walker	Т	67 100%			4	17%	C McKivitz	Т	64	100%			5	21%
J Love	QB	67 100%					B Aiyuk	WR	64	100%				
E Jenkins	G	67 100%					B Purdy	QB	64	100%				
T Kraft	TE	57 85%			13	54%	J Brendel	С	64	100%				
R Doubs	WR	54 81%					C McCaffrey	RB	63	98%				
A Jones	RB	54 81%					T Williams	Т	63	98%				
J Runyan	G	47 70%			4	17%	G Kittle	TE	62	97%				
J Reed	WR	41 61%			4	17%	J Fe <b>l</b> iciano	С	54	84%			5	21%
Z Tom	Т	41 61%			2	8%	J Jennings	WR	40	62%			1	4%
C Watson	WR	37 55%					K Juszczyk	FB	26	41%			5	21%
D Wicks	WR	27 40%					C Conley	WR	25	39%			14	58%
Y Nijman	Т	26 39%			4	17%	R McCloud	WR	18	28%			5	21%
S Rhyan	G	20 30%					C Woerner	TE	10	16%			20	83%
L Musgrave	TE	19 28%			2	8%	S Burford	G	10	16%			5	21%
B Melton	WR	17 25%			5	21%	D Samuel	WR	9	14%			1	4%
B Sims	TE	10 15%			5	21%	B Willis	TE	1	2%			20	83%
P Taylor	RB	8 12%			6	25%	J Mason	RB	1	2%			15	62%
J Deguara	TE	6 9%			11	46%	J Moore	Т	1	2%			5	21%
E Wilson	RB	5 7%					E Mitchell	RB	1	2%				
J Owens	SS		64	100%	12	50%	F Warner	LB	-		67	100%	4	17%
D Savage	SS		64	100%			D Lenoir	СВ				100%	4	17%
J Alexander	CB		63	98%			T Gipson	FS				100%	4	17%
C Valentine	CB		62	97%	5	21%	D Greenlaw	LB				100%		17 70
Q Walker	LB		58	91%	1	4%	L Ryan	FS				100%		
K Clark	DE		56	88%			C Ward	СВ			66	99%		
P Smith	LB		53	83%			N Bosa	DE			63	94%		
D Wyatt	DE		42	66%	5	21%	A Thomas	СВ			48	72%	5	21%
R Gary	LB		42	66%			A Armstead	DT			46	69%	,	2170
K Nixon	CB		40	62%	10	42%	C Young	DE			45	67%		
D Campbell	LB		40	62%	6	25%	J Hargrave	DT			44	66%		
T Slaton	NT		29	45%	10	42%	R Gregory	LB			21	31%	4	17%
L Van Ness	LB		28	44%	9	38%	O Burks	LB			20	30%	13	54%
I McDuffie	LB		24	38%	11	46%	J Kin <b>l</b> aw	DT			20	30%	4	17%
K Brooks	NT		16	25%	9	38%	K Givens	DT			14	21%	4	17%
A Johnson	FS		9	14%	5	21%	S Joseph	DT			10	15%	4	1770
C Wooden	DE		8	12%	9	38%	R Beal	DE			5	7%	5	21%
C Ballentine	CB		3	5%	15	62%		FS			5	7%		79%
K Banks	DE		2	3%	9	38%	G Odum						19	
E Wilson	LB		1	2%	19	79%	D Flannigan-Fowles	LB					19	79%
K Welch	LB				14	58%	D Luter	CB					15	62%
R Rochell	CB				14	58%	D Winters	LB					15	62%
Z Anderson	FS				13	54%	I Oliver	CB					10	42%
A Carlson	K				9	38%	J Moody	K					10	42%
D Whelan	Р				5	21%	M Wishnowsky	Р					9	38%

M Orzech	LS	5	21% T Pepper	LS	9	38%
R Newman	G	4	17% B Bartch	G	5	21%



# UPDATED BIOGRAPHIES



- Dating back to the start of his career (2018), is tied for No. 1 in the NFL in postseason interceptions (three in seven games) and tied for No. 7 in franchise postseason history (CB Sam Shields ranks No. 1 with five interceptions in 10 games). Earned second-team All-Pro Honors from *The Associated Press* in 2022 for the second time (2020), joining Charles Woodson
- (four) and Herb Adderley (seven) as the only Packers cornerbacks to be named to multiple AP All-Pro teams
- Named to his second career Pro Bowl in 2022, becoming the 13th defensive back in franchise history to be named to multiple
- According to Stathead.com, became the sixth Packers defensive back to earn multiple Pro Bowl honors in the first five years of

- Named to the All-NFC team by the Pro Football Writers of America in 2020 and 2022.

  Has led the team in passes defensed four times (14 in 2022, 13 in 2020, career-high 23 in 2019, 15 in 2018).

  Was named to the PFWA's All-Rookie team in 2018, becoming just the second Packers CB to be honored since 1974 (CB Casey Hayward, 2012)
- bassy hayward, 2012; Earmed second-team All-Atlantic Coast Conference recognition as a sophomore in 2016 after posting a team-high five INTs (tied for No. 11 in the country) along with a career-best 39 tackles (31 solo) and 14 passes defensed.

2023 SEASON: Started all seven regular-season games he played in and registered 27 tackles (23 solo), five passes defensed (No. 6 on the team) and a forced fumble...Missed Weeks 3-4 and 7 with a back injury and Weeks 10-15 with a shoulder injury...Was placed on the reserve/suspended list by the club for one game (Week 17) for conduct detrimental to the team...Started both postseason contests, recording 12 tackles (seven solo), an interception and a pass defensed...At Chicago (Sept. 10): Played 56 snaps on defense, posting three tackles (all solo) and a pass defensed early in the fourth quarter when he hit WR Chase Claypool as he extended on a crossing route on second-and-11. Also played three snaps on special teams...At Allanta (Sept. 17): One of five Packers to play all 82 defensive snaps, posting five tackles (all solo) and a pass defensed when he stepped in front of a pass on fourth-and-4 in the second quarter. On the first play of the fourth quarter, forced RB Tyler Allgeier out of bounds for no gain on second-and-3...Vs. New Orleans (Sept. 24): Inactive (back)...Vs. Detroit (Sept. 28): Inactive (back)...At Las Vegas (Oct. 29): Was one of three Packers to play all 64 defensive snaps and posted three tackles (one solo)...At Denver (Oct. 22): Inactive (back)...Vs. Minnesota (Oct. 29): One of five Packers to play all 72 defensive snaps, posting four tackles (three solo)...Vs. L.A. Rams (Nov. 5): One of five Packers to play all 84 defensive snaps and pleted three was with seven tackles (solo). a tackle for a loss and to two passes. Minnesota (Oct. 29): One of five Packers to play all 72 defensive snaps, posting four tackles (three solo)...Vs. L.A. Rams (Nov. 5): One of five Packers to play all 58 defensive snaps and led the way with seven tackles (six solo), a tackle for a loss and two passes defensed. Early in the first quarter, stayed home and made a tackle of WR Ben Skowronek for a loss of 2 yards on third-and-1. Both of his passes defensed came on second downs while covering WR Cooper Kupp, including a leaping deflection into the hands of S Anthony Johnson Jr. early in the fourth quarter. The ensuing drive resulted in a field goal to give Green Bay a 13-3 lead. At Pittsburgh (Nov. 12): Inactive (shoulder)...Vs. L.A. Chargers (Nov. 19): Inactive (shoulder)...At Detroit (Nov. 23): Inactive (shoulder)...Vs. Kansas City (Dec. 3): Inactive (shoulder)...At N.Y. Giants (Dec. 11): Inactive (shoulder)...Vs. Tampa Bay (Dec. 17): Inactive (shoulder)...At Carolina (Dec. 24): Was one of four Packers to play all 66 defensive snaps, recording four tackles (all solo) and a forced fumble that was recovered by Carolina...Vs. Chicago (Jan. 7): One of three Packers to play all 48 defensive snaps, recording two tackles (both solo) and a pass defensed when he broke up a pass in the end zone to former teammate. TE Robert Tonyan, with Green Bay up by eight points early in the fourth quarter. At Dallas (NFC Wild Card., Jan. 14): Played on 52 defensive snaps, missing some time in the second half due to his ankle injury. Recorded seven tackles (three solo), a pass defensed and jumped an in route by WR Brandin Cooks to pick off QB Dak Prescott at the Dallas 19 late in the first quarter. The Packers scored on the ensuing drive to go up 14-0...At San Francisco (NFC Divisional, Jan. 20): Saw action on 63 of 64 defensive snaps and tied for No. 3 on the team with five tackles (four solo). five tackles (four solo).

JAIRI	E ALEXAN	IDER'S NFL	RE	GUI	.AR	-SE	AS	ON E	EF	ENS	IVE :	ST/	ATIS	TIC	S												
							TAC	KLES	3			IN	TERC	EPT	101	IS							ST			MI	SC
YEAR	TEAM	GP	GS	TK	S	Α	TFL	YDS	SK	YDS	QBH	NO	YDS	LG	TD	PD	FF	FR	TD	YDS	ΤK	S	Α	FF	FR	S	Α
2018	Packers	13	11	76	61	15	3	27	0.5	3.0	1	1	27	27	0	15	0	0	0	0	2	2	0	0	2	0	0
2019	Packers	16	16	63	41	22	2	4	0.0	0.0	0	2	37	37	0	23	1	1	0	0	0	0	0	0	0	0	0
2020	Packers	15	15	51	40	11	2	6	1.0	4.0	1	1	-4	0	0	13	1	0	0	0	0	0	0	0	0	0	0
2021	Packers	4	4	13	9	4	0	0	0.0	0.0	0	1	30	30	0	3	0	0	0	0	0	0	0	0	0	0	0
2022	Packers	16	16	56	43	13	4	11	0.0	0.0	0	5	59	29	0	14	0	0	0	0	0	0	0	0	0	0	0
2023	Packers	7	7	27	23	4	1	2	0.0	0.0	0	0	0	0	0	5	1	0	0	0	0	0	0	0	0	0	0
NFL TO	OTALS	71	69	286	217	69	12	50	1.5	7.0	2	10	149	37	0	73	3	1	0	0	2	2	0	0	2	0	0

JAIR	E ALEXAI	NDER'S NFL	L POS	šΤ	SE	AS	SON	DEF	EN	SIVE	STA	ATIS	STIC	S													
							T	ACKL	ES			IN	TERC	EPT	TION	IS							<b>S</b> 1			MIS	SC
YEAR	TEAM	GP	GS 1	ГΚ	S	Α	TFL	YDS	SK	YDS	QBH	NO	YDS	LG	TD	PD	FF	FR	TD	YDS	TK	S	Α	FF	FR	S	Α
2019	Packers	2	2	13	10	3	0	0	0.0	0.0	0	0	0	0	0	1	0	0	0	0	0	0	0	0	0	0	0
2020	Packers	2	2	4	3	1	1	3	0.0	0.0	0	2	16	16	0	3	0	0	0	0	0	0	0	0	0	0	0
2021	Packers	1	0	0	0	0	0	0	0.0	0.0	0	0	0	0	0	0	0	0	0	0	0	0	0	0	0	0	0
2023	Packers	2	2	12	7	5	0	0	0.0	0.0	0	1	0	0	0	1	0	0	0	0	0	0	0	0	0	0	0
NFL TO	OTALS	7	6	29	20	9	1	3	0.0	0.0	0	3	16	16	0	5	0	0	0	0	0	0	0	0	0	0	0

#### SINGLE-GAME HIGHS: DEFENSIVE

12 vs. Atlanta Falcons, Dec 09, 2018 10 vs. Minnesota Vikings, Sep 16, 2018 Solo Tackles 10 vs. Atlanta Falcons, Dec 09, 2018

7 vs. Dallas Cowboys, Nov 13, 2022 .2 more at 7.

1.0 at Minnesota Vikings, Sep 13, 2020 Sacke

0.5 vs. Minnesota Vikings, Sep 16, 2018 5 at Los Angeles Rams, Oct 28, 2018 Passes Defensed

4 at Buffalo Bills, Oct 30, 2022 ...1 more at 4.

Forced Fumbles 1 at Carolina Panthers, Dec 24, 2023 1 at Chicago Bears, Jan 03, 2021

...1 more at 1.

#### SINGLE-GAME HIGHS - POSTSEASON: DEFENSIVE

Total Tackles 9 vs. Seattle Seahawks, Jan 12, 2020 7 at Dallas Cowboys, Jan 14, 2024 Solo Tackles 7 vs. Seattle Seahawks, Jan 12, 2020 4 at San Francisco 49ers, Jan 20, 2024 3 vs. Tampa Bay Buccaneers, Jan 24, 2021 1 vs. Seattle Seahawks, Jan 12, 2020 Passes Defensed

2023 GXG REGULAR SEASON (PACKERS)

#### TK S A SK YDS INT PD FF FR 3 3 0 0.0 0.0 0 1 0 0 5 5 0 0.0 0.0 0 1 0 0 DATE OPPONENT P/S 09/10 at Bears S 09/17 at Falcons S

09/24 Saints INACTIVE/İNJURY 09/28 Lions INACTIVE/INJURY 3 1 2 0.0 0.0 0 0 0 0 INACTIVE/INJURY 10/09 at Raiders S 10/22 at Broncos S 4 3 1 0.0 0.0 0 0 0 0 0 7 6 1 0.0 0.0 0 0 2 0 0 10/29 Vikings 11/05 Rams S 11/12 at Steelers INACTIVE/INJURY INACTIVE/INJURY 11/19 Chargers 11/23 at Lions INACTIVE/INJURY 12/03 Chiefs INACTIVE/INJURY 12/11 at Giants INACTIVE/INJURY 12/17 Buccaneers INACTIVE/INJURY 12/24 at Panthers S 3 0 0.0 0.0 0 0 1 0

12/31 at Vikings RESERVE/TEAM SUSP. 2 2 0 0.0 0.0 0 1 0 27 23 4 0.0 0.0 0 5 1 01/07 Rears S 2023 TOTALS 7-7

2023 GXG POSTSEASON (PACKERS)

TK S A SK YDS INT PD FF FR DATE OPPONENT P/S 01/14 at Cowboys S 7 3 4 0.0 0.0 1 0 01/20 at 49ers S 5 4 1 0.0 0.0 2023 TOTALS 12 7 5 0.0 0.0 1 0 2-2 1

Fumble Recoveries 1 vs. Denver Broncos, Sep 22, 2019 Tackles For Loss 2 at Chicago Bears, Dec 04, 2022

1 vs. New York Giants, Oct 09, 2022

.8 more at 1. 1 at Miami Dolphins, Dec 25, 2022

Intercentions 1 at Chicago Bears, Dec 04, 2022 .8 more at 1.

Interception Return Yards 37 at Dallas Cowboys, Oct 06, 2019 30 at San Francisco 49ers, Sep 26, 2021

1 at Minnesota Vikings, Sep 13, 2020

Tackles For Loss 1 vs. Los Angeles Rams, Jan 16, 2021 Interceptions 2 vs. Tampa Bay Buccaneers, Jan 24, 2021 Interception Return Yards 16 vs. Tampa Bay Buccaneers, Jan 24, 2021

- Originally signed as an undrafted free agent in 2021 by the Kansas City Chiefs.

  Spent time on the Chiefs' practice squad in 2021-22, appearing in seven games and posting a tackle on special teams during the regular season. Also played in three postseason contests for Kansas City and recorded a special teams tackle.
- This past offseason, signed with the Buffalo Bills back in February.

2023 SEASON: Played in 10 games, recording four tackles on special teams (tied for No. 4 on the team)...Was inactive for the other seven games...Appeared in both postseason contests, recording a solo tackle on defense and a tackle on special teams...At Chicago (Sept. 10): Inactive (healthy scratch)...Vs. Detroit (Sept. 24): Inactive (hamstring)...At Las Vegas (Oct. 9): Inactive (hamstring)...At Las Vegas (Oct. 9): Inactive (hamstring)...At Las Vegas (Oct. 9): Inactive (hamstring)...At Denver (Oct. 22): Inactive (hamstring)...At Las Vegas (Oct. 9): Inactive (hamstring)...At Denver (Oct. 22): Inactive (hamstring)...At Las Vegas (Oct. 9): Inactive (hamstring)...At Denver (Oct. 22): Inactive (hamstring)...At Las Vegas (Oct. 9): Inactive (hamstring)...At Denver (Oct. 22): Inactive (hamstring)...At Las Vegas (Nov. 12): Logged 12 special teams snaps, recording one tackle...At Detroit (Nov. 23): Played 14 snaps on special teams...At New (Nov. 19): Appeared on 14 special teams snaps, recording one tackle...At Detroit (Nov. 23): Played 14 snaps on special teams...At N. Giants (Dect. 11): Appeared on 14 plays on special teams....Vs. Kansas City (Dec. 3): Logged 12 snaps on special teams....At Carolina (Dec. 24): Logged 17 snaps on special teams...At Carolina (Dec. 24): Logged 17 snaps on special teams...At Carolina (Dec. 24): Logged 17 snaps on special teams...At Carolina (Dec. 24): Logged 17 snaps on special teams snaps, recording one tackle on kickoff coverage...At Dalas (NFC Wild Card, Jan. 14): Played 13 snaps on both defense and special teams snaps, recording one tackle on defense and special teams on kickoff coverage...At San Francisco (NFC Divisional, Jan. 20): Logged 18 snaps on special teams on kickoff coverage...At San Francisco (NFC Divisional, Jan. 20): Logged 18 snaps on special teams...At Carolina (Dec. 24): Logged 18 snaps on special teams on kickoff coverage...At San Fra 2023 SEASON: Played in 10 games, recording four tackles on special teams (tied for No. 4 on the team)...Was inactive for the other Logged 13 snaps on special teams.

ZAYN	IE ANDEI	RSON'S NFI	L RE	GU	IL/	٩F	R-SE	ASO	N D	EFEI	NSIV	E S	TAT	IST	ICS	3											
							1	ACKL	.ES			IN	TERC	EPT	TION	IS							ST			MIS	SC
YEAR	TEAM	GP	GS	TK	S	Α	TFL	YDS	SK	YDS	QBH	NO	YDS	LG	TD	PD	FF	FR	TD	YDS	TK	S	Α	FF	FR	S	Α
2021	Chiefs	4	0	0	0	0	0	0	0.0	0.0	0	0	0	0	0	0	0	0	0	0	1	1	0	0	0	0	0
2022	Chiefs	3	0	0	0	0	0	0	0.0	0.0	0	0	0	0	0	0	0	0	0	0	0	0	0	0	0	0	0
2023	Packers	10	0	0	0	0	0	0	0.0	0.0	0	0	0	0	0	0	0	0	0	0	4	3	1	0	0	0	0
NFL TO	OTALS	17	0	0	0	0	0	0	0.0	0.0	0	0	0	0	0	0	0	0	0	0	5	4	1	0	0	0	0

ZAYN	IE ANDER	SON'S NFL	PO	ST	SE	Α	SON	I DE	FEN	ISIVI	E ST	ATI	STIC	S													
							T	ACKL	.ES			IN	TERC	EPT	TION	IS							ST			MI	SC
YEAR	TEAM	GP	GS	ΤK	S	Α	TFL	YDS	SK	YDS	QBH	NO	YDS	LG	TD	PD	FF	FR	TD	YDS	ΤK	S	Α	FF	FR	S	Α
2021	Chiefs	3	0	0	0	0	0	0	0.0	0.0	0	0	0	0	0	0	0	0	0	0	1	1	0	0	0	0	0
2023	Packers	2	0	1	1	0	0	0	0.0	0.0	0	0	0	0	0	0	0	0	0	0	1	1	0	0	0	0	0
NFL TO	OTALS	5	0	1	1	0	0	0	0.0	0.0	0	0	0	0	0	0	0	0	0	0	2	2	0	0	0	0	0

## SINGLE-GAME HIGHS: DEFENSIVE

Special Teams Tackles 1 vs. Pittsburgh Steelers, Dec 26, 2021

## SINGLE-GAME HIGHS - POSTSEASON: DEFENSIVE

Total Tackles 1 at Dallas Cowboys, Jan 14, 2024 Special Teams Tackles 1 vs. Pittsburgh Steelers, Jan 16, 2022 Solo Tackles 1 at Dallas Cowboys, Jan 14, 2024

### 2023 GYG REGIII AR SEASON (PACKERS)

DATE OPPONENT	P/S	TK S A SK YDS INT PD FF FR
09/10 at Bears		INACTIVE
09/17 at Falcons		INACTIVE
09/24 Saints		INACTIVE/INJURY
09/28 Lions		INACTIVE/INJURY
10/09 at Raiders		INACTIVE/INJURY
10/22 at Broncos		INACTIVE/INJURY
10/29 Vikings		INACTIVE
11/05 Rams	Р	0 0 0 0.0 0.0 0 0 0 0
11/12 at Steelers	P	0 0 0 0.0 0.0 0 0 0 0
11/19 Chargers	Р	0 0 0 0.0 0.0 0 0 0 0
11/23 at Lions	Р	0 0 0 0.0 0.0 0 0 0 0
12/03 Chiefs	Р	0 0 0 0.0 0.0 0 0 0 0
12/11 at Giants	P	0 0 0 0.0 0.0 0 0 0 0
12/17 Buccaneers	Р	0 0 0 0.0 0.0 0 0 0 0
12/24 at Panthers	Р	0 0 0 0.0 0.0 0 0 0 0
12/31 at Vikings	Р	0 0 0 0.0 0.0 0 0 0 0
01/07 Bears	Р	0 0 0 0.0 0.0 0 0 0 0
2023 TOTALS	10-0	0 0 0 0.0 0.0 0 0 0

DATE OPPONENT	P/S	TK	S	Α	SK	YDS	INT	PD	FF	FR	
01/14 at Cowboys	Р	1	1	0	0.0	0.0	0	0	0	0	
01/20 at 49ers	Р	0	0	0	0.0	0.0	0	0	0	0	
2023 TOTALS	2-0	1	1	0	0.0	0.0	0	0	0	0	

Ht: 6-4 | Wt: 310 | Born: September 30, 1991 | NFL Games Played/Started: 131/131 | Acquired: D4a-13

- Last name is pronounced bock-tee-R-ee
- Earned first-team All-Pro honors from The Associated Press in 2020 as he became the only tackle in the league to earn first-team or second-team recognition each season from 2016 to 2020.
- Is one of just two Green Bay offensive tackles in team history (Forrest Gregg, 1962-67) to earn AP All-Pro recognition in fiveplus consecutive seasons.

- pius consecutive seasoins.

  Was named to his third career Pro Bowl in 2020 (also 2016 and 2019), his second straight year as an original selection.

  In 2018, became the first Packers offensive tackle to earn first-team AP All-Pro recognition since Gregg in 1967.

  Has started all 131 regular-season games he has appeared in at LT since entering the league in 2013.

  In 2013, became the first rookie to start every game at LT for Green Bay since the league went to a 16-game schedule in 1978.

2023 SEASON: Started the one game he appeared in and was inactive (knee) for two contests (Weeks 2-3)...Was placed on injured reserve (knee) on Sept. 28...At Chicago (Sept. 10): Started at LT and played 55 of 60 snaps, coming out of the game for the final series with the Packers leading, 38-20. Part of a line that allowed just one sack of OB Jordan Love on the afternoon as he posted a 123.2 passer rating (15 of 27, 245 yards, three TDs, no INTS)...At Atlanta (Sept. 17): Inactive (knee)...Vs. New Orleans (Sept. 24): Inactive (knee).

DAVI	D BAKHTI	IARI'S NFL	L REGI
DATE	TEAM	GP	GS
2013	Packers	16	16
2014	Packers	16	16
2015	Packers	14	14
2016	Packers	16	16
2017	Packers	12	12
2018	Packers	16	16
2019	Packers	16	16
2020	Packers	12	12
2021	Packers	1	1
2022	Packers	11	11
2023	Packers	1	1
NFL TO	OTALS	131	131

DAVI	D BAKHT	IARI'S NFL	POST	SEASON STATISTICS
DATE	TEAM	GP	GS	
2013	Packers	1	1	
2014	Packers	2	2	
2015	Packers	1	1	
2016	Packers	3	3	
2019	Packers	2	2	
NFL T	OTALS	9	9	

DATE	OPPONENT	P/S	
01/14	at Cowboys		INJURED RESERVE
01/20	at 49ers		INJURED RESERVE
2023 1	TOTALS	0-0	)

Ht: 5-11 | Wt: 196 | Born: April 13, 1996 | NFL Games Played/Started: 54/10 | Acquired: FA-22

- Last name is pronounced bal-en-tine
- After spending six weeks on Green Bay's practice squad last season, was signed to the active roster and played in the final

- After spending six weeks on Green Bay's practice squad last season, was signed to the active roster and played in the final eight games for the Packers in 2022.

  Prior to joining the Packers, the former sixth-round pick played for the N.Y. Giants (2019-20), N.Y. Jets (2020) and Detroit Lions (2021) while spending the 2022 offseason and training camp with the Atlanta Falcons.

  In his first four INFL seasons, recorded 36 tackles (28 solo), two passes defensed and a OB hit as well as 15 tackles and a forced fumble on special teams. Also returned 36 kickoffs for 855 yards (23.8 avg.) with a long of 66 yards. Was one of only six players in the league to register a kickoff return of 50-plus yards in both 2019 and 2020.

  Named the Cliff Harris Award winner as the small college defensive player of the year as a senior and was the first player from Washburn and one of only three NCAA Division II players to be selected for the 2019 Reese's Senior Bowl.

2023 SEASON: Played in 14 games with six starts and recorded a career-high 39 tackles (27 solo), an interception and seven passes 2023 SEASON: Played in 14 games with six starts and recorded a career-high 39 tackles (27 solo), an interception and seven passes defensed. Mas tied for No. 4 on the team in spasses defensed. Was tied for No. 4 on the team in spasepial teams tackles with four. Appeared in both postseason contests, recording five tackles (four solo). Was elevated from the practice squad to the active roster in Weeks 3-5...Was signed to the active roster from the practice squad on Oct. 25...Vs. New Orleans (Sept. 24): Played 30 snaps on defense, recording four tackles (all solo) and a pass defensed. Also logged 18 special teams snaps...Vs. Detroit (Sept. 28): Played 50 snaps on defense and 18 on special teams...At Las Vegas (Oct. 9): Appeared on 12 special teams snaps, recording an assisted tackle...Vs. Linnesota (Oct. 29): Played 13 special teams snaps, recording a tackle...Vs. Linnesota (Oct. 29): Played 13 special teams snaps, recording a tackle...Vs. Linnesota (Oct. 29): Played 13 special teams snaps, recording a day on a career-high two passes defensed. Alexander (shoulder) and played all 65 snaps on defense, recording six tackles (three solo) and a career-high two passes defensed. Forced an incompletion to WRD Diontae Johnson on third-and-2 to force Pittsburgh to punt with under two minutes to play in the first half. Defended another pass to Johnson, this one a deep shot on the Steelers' first drive of the second half, and Pittsburgh ended the drive with a punt. Also logged one special teams snap... Vs. L.A. Chargers (Nov. 19): Made his second consecutive start in place of an injured Alexander (shoulder) and played every snap on defense (65), recording five tackles (four solo) and a pass defensed. Broke up a pass on second-and-3 intended for WR Quentin Johnston in the second quarter. Also played one special teams snap...At Detroit up a pass on section-and-3 intended for With Queenin Jointson in the second quarter. Also played one special teams shap... At Detroit (Nov. 23): Started in place of CB Jaire Alexander (shoulder) for a third consecutive game, playing all 84 snaps on defense and recording seven tackles (six solo). Also logged one snap on special teams... Vs. Kansas City (Dec. 3): Started and played all 67 snaps on defense, recording a career-high 10 tackles (five solo)... At N. Y. Giants (Dec. 11): Started and played 55 of 56 snaps, posting one tackle (solo)... Vs. Tampa Bay (Dec. 17): Played 15 snaps on defense and six on special teams, making an assisted tackle on defense... At Carolina (Dec. 24): Logged 20 snaps on special teams, recording a tackle on kickoff coverage... At Minnesota (Dec. 31): Started and played all 53 snaps on defense, recording five tackles (four solo), his first career interception and a career-high three species defensed. Speace defensed. Speace defensed. (Dec. 31): Started and played an 35 snaps on defense, recording five tackies (four solo), his first career interception and a career-high three passes defensed. Snagged his first career interception when he caught a ball that tipped off the hands of TE Johnny Mundt, and two plays later Green Bay's offense found the end zone. Two of his three passes defensed came while matched up with WR Justin Jefferson, breaking up a pass intended for Jefferson late in the first quarter and again late in the fourth quarter. Also logged one snap on special teams...V. S. Chicago (Jan. 7): Played four snaps on defense and nine on special teams...At Dallas (NFC Wild Card, Jan. 14): Logged 43 snaps on defense after replacing an injured Alexander (ankle) in the third quarter, recording five tackles (four solo). Also played 12 snaps on special teams...At San Francisco (NFC Divisional, Jan. 20): Played three snaps on defense and 15 on special teams

CORE	Y BALLE	NTINE'S N	FL R	EG	UL	.AF	R-SE	ASO	N D	EFE	NSI	/E :	STA	TIS	TIC	S											
							TA	CKLE	S			IN	TERC	EPT	101	IS							ST			MI	SC
YEAR	TEAM	GP	GS	TK	S	Α	TFL	YDS	SK	YDS	QBH	NO	YDS	LG	TD	PD	FF	FR	TD	YDS	TK	S	Α	FF	FR	S	Α
2019	Giants	13	2	25	20	5	0	0	0.0	0.0	1	0	0	0	0	2	0	0	0	0	1	1	0	0	0	0	0
2020	Giants	9	2	10	8	2	0	0	0.0	0.0	0	0	0	0	0	0	0	0	0	0	6	5	1	0	0	0	0
2020	Jets	6	0	0	0	0	0	0	0.0	0.0	0	0	0	0	0	0	0	0	0	0	4	4	0	0	0	0	0
2020	TOTAL	15	2	10	8	2	0	0	0.0	0.0	0	0	0	0	0	0	0	0	0	0	10	9	1	0	0	0	0
2021	Lions	4	0	0	0	0	0	0	0.0	0.0	0	0	0	0	0	0	0	0	0	0	0	0	0	0	0	0	0
2022	Packers	8	0	1	0	1	0	0	0.0	0.0	0	0	0	0	0	0	0	0	0	0	4	4	0	1	0	0	0
2023	Packers	14	6	39	27	12	0	0	0.0	0.0	0	1	0	0	0	7	0	0	0	0	4	1	3	0	0	0	0
NFL TO	OTALS	54	10	75	55	20	0	0	0.0	0.0	1	1	0	0	0	9	0	0	0	0	19	15	4	1	0	0	0

CORE	Y BALLE	NTINE'S N	FL P	os	TS	E	ASC	ON D	EFE	INSI	VE S	TA	TIST	ICS													
							T	ACKL	.ES			IN	ITERC	EPT	TION	IS							<b>S</b> T			MIS	SC
YEAR	TEAM	GP	GS	ΤK	S	Α	TFL	YDS	SK	YDS	QBH	NO	YDS	LG	TD	PD	FF	FR	TD	YDS	TK	S	Α	FF	FR	S	Α
2023	Packers	2	0	5	4	1	0	0	0.0	0.0	0	0	0	0	0	0	0	0	0	0	0	0	0	0	0	0	0
NFL TO	OTALS	2	0	5	4	1	0	0	0.0	0.0	0	0	0	0	0	0	0	0	0	0	0	0	0	0	0	0	0

#### SINGLE-GAME HIGHS: DEFENSIVE

Total Tackles	10 vs. Kansas City Chiefs, Dec 03, 2023
	9 vs. Pittsburgh Steelers, Sep 14, 2020
	1 more at 9.

8 at Chicago Bears, Nov 24, 2019 Solo Tackles

7 vs. Pittsburgh Steelers, Sep 14, 2020 3 at Minnesota Vikings, Dec 31, 2023 Passes Defensed 2 at Pittsburgh Steelers, Nov 12, 2023

Interceptions 1 at Minnesota Vikings, Dec 31, 2023 Special Teams Tackles 3 vs. Cleveland Browns, Dec 27, 2020 3 vs. Washington Football Team, Oct 18, 2020 Special Teams Forced Fumbles 1 vs. Dallas Cowboys, Nov 13, 2022

### SINGLE-GAME HIGHS - POSTSEASON: DEFENSIVE

5 at Dallas Cowboys, Jan 14, 2024 Solo Tackles 4 at Dallas Cowboys, Jan 14, 2024

### **SINGLE-GAME HIGHS: RETURNS**

100 at Seattle Seahawks, Dec 13, 2020 All-Purpose Yards 94 at Chicago Bears, Oct 03, 2021 4 at Chicago Bears, Oct 03, 2021 Kickoff Returns 3 at Seattle Seahawks, Dec 13, 2020

...1 more at 3.

Kickoff Return Yards 100 at Seattle Seahawks, Dec 13, 2020

94 at Chicago Bears, Oct 03, 2021

#### 2023 GYG PEGIII AP SEASON (DACKEPS)

2023 GAG REGUI	LAK SEA	3UI	а (	PACK	EKS	"			
DATE OPPONENT	P/S	TK	S	A SK	YDS	INT	PD	FF	FR
09/10 at Bears				PRACT	ICE S	SQUA	۱D		
09/17 at Falcons				PRACT	TICE S	SQUA	۱D		
09/24 Saints	Р	4	4	0.0	0.0	0	1	0	0
09/28 Lions	Р	0	0	0.0	0.0	0	0	0	0
10/09 at Raiders	Р	0	0	0.0	0.0	0	0	0	0
10/22 at Broncos				PRACT		SQUA	۱D		
10/29 Vikings	Р	0	0	0.0	0.0	0	0	0	0
11/05 Rams	Р	0	0	0.0	0.0	0	0	0	0
11/12 at Steelers	S	6	3	3 0.0	0.0	0	2	0	0
11/19 Chargers	S	5	4	1 0.0	0.0	0	1	0	0
11/23 at Lions	S	7	6	1 0.0	0.0	0	0	0	0
12/03 Chiefs	S	10	5	5 0.0	0.0	0	0	0	0
12/11 at Giants	S	1	1	0.0	0.0	0	0	0	0
12/17 Buccaneers	Р	1	0	1 0.0	0.0	0	0	0	0
12/24 at Panthers	Р	0	0	0.0	0.0	0	0	0	0
12/31 at Vikings	S	5	4	1 0.0	0.0	1	3	0	0
01/07 Bears	Р	0	0	0.0	0.0	0	0	0	0
2023 TOTALS	14-6	39	27	12 0.0	0.0	1	7	0	0

#### OOOS CVC BOCTCEACON (BACKERS)

2023 GAG PUSTS										
DATE OPPONENT	P/S	TK	S	Α	SK	YDS	INT	PD	FF	FR
01/14 at Cowboys	Р	5	4	1	0.0	0.0				
01/20 at 49ers	Р	0	0	0	0.0	0.0	0	0	0	0
2023 TOTALS	2-0	5	4	1	0.0	0.0	0	0	0	0

 
 Longest Kickoff Return
 66 at Seattle Seahawks, Dec 13, 2020

 52 vs. Minnesota Vikings, Oct 06, 2019

 Kickoff Return Average
 23.5 at Chicago Bears, Oct 03, 2021
 Special Teams Tackles 3 vs. Cleveland Browns. Dec 27. 2020

3 vs. Washington Football Team, Oct 18, 2020

Ht: 6-3 | Wt: 296 | Born: May 8, 2000 | NFL Games Played/Started: 17/0 | Acquired: D6a-23

- Finished with 271/2 career sacks to rank No. 3 all-time in program history. Dating back to 2005, ranks No. 6 in the Mid-
- American Conference in sacks (www.sports-reference.com).
  Started all 52 games he played in over five seasons (2018-22), recording 167 tackles (77 solo), 46 tackles for a loss, an nterception, six passes defensed, six forced fumbles and a fumble recovery
- Served as a team captain for his final two seasons
- Ranked No. 3 in the conference and tied for No. 10 in the country in 2022 with a career-best 10 sacks and posted a career-best 18 tackles for a loss that ranked No. 3 in the MAC and tied for No. 9 in the nation.
- To tackles for a ross that rained into the form of the

2023 SEASON: Played in all 17 games, recording 20 tackles (12 solo), four sacks, six tackles for a loss, four passes defensed, five 2023 SEASON: Played in all 17 games, recording 20 tackles (12 solo), four sacks, six tackles for a loss, four passes detensed, five quarterback hits, a forced fumble and two fumble recoveries (led for the team lead)... Was the first Green Bay rookie with two fumble recoveries in a season since CB Jaire Alexander in 2018... Was the first Green Bay rookie to register four-plus sacks and multiple fumble recoveries in a season since LB Clay Matthews in 2009... Was one of only two NFL rookies to accomplish that feat this season, joining Buccaneers LB Yaya Diaby... On special teams, blocked a field goal... Appeared in both postseason contests, recording three tackles (all assisted) and a quarterback hit... At Chicago (Sept. 10): Appeared on 29 snaps on defense and two on special teams in his NFL debut. Recorded a solo tackle and his first career sack when he dropped QB Justin Fields for a loss of 9 yards on third down in the fourth quarter, forcing Chicago to punt... At Atlanta (Sept. 17): Played 23 snaps on defense and six on special teams, recording a solo tackle and a tackle for a loss when he brought down Falcons RB Bijan Robinson for a loss of 2 yards. We have Delaced (Sept. 42) Played 28 Adensive, snaps, and five snaps and five snaps, recording bis first carger pass. yards... Vs. New Orleans (Sept. 24): Played 28 defensive snaps and five special teams snaps, recording his first career pass defensed. .Vs. Detroit (Sept. 28): Appeared on 31 defensive snaps and nive special relains snaps, recording two tackens (both solo), a sack, a tackle for a loss, a quarterback hit and a pass defensed. Sacked QB Jared Goff for a loss of 10 yards on second down to force a third-and-long situation that led to a punt late in the third quarter. Also played seven special teams snaps...At Las Vegas (Oct. 9): Appeared on 19 snaps on defense and five on special teams, recording two tackles (both assisted) on defense...At Denver (Oct. 22): Played 26 snaps on defense, recording two tackles (both solo). On third-and-long, brought down WR Jerry Jeudy shy of the first down to force Denver to punt on its second possession of the game. Also appeared on eight special teams plays. ...Vs. Minnesota (Oct. 29): Played 23 snaps on defense and eight on special teams. Blocked a 44-yard field-goal attempt that was recovered by S. Jonathan Owens and returned 23 yards in the fourth quarter. .Vs. L.A. Rams (Mov. 5): Played 23 defensive snaps, recording a tackle and two passes defensed. First pass defensed came in the third quarter which forced a third-and-25 for the Rams and the drive resulted in a punt. Broke up 23 yards in the fourth quarter...Vs. L.A. Hams (Nov. 5): Played 23 defensive snaps, recording a tackle and two passes defensed. First pass defensed are in the third quarter which forced a third-and-25 for the Rams and the drive resulted in a punt. Broke up another pass on third-and-long in the fourth quarter that required the Rams to punt again. Became the first rookie defensive lineman to register two passes defensed in a game for the Packers dating back to 2000 (per TruMed). Also saw action on six special teams plays...At Pittsburgh (Nov. 12): Played 14 snaps on defense and nine on special teams...Vs. L.A. Chargers (Nov. 19): Logged 25 snaps on defense, recording a solo tackle when he sacked OB Justin Herbert for a loss of 6 yards on a first-down play in the second quarter. Also saw action on seven special teams plays...At Detroit (Nov. 23): Played 30 defensive snaps, recording two tackles, a tackle for a loss, a forced fumble and a fumble recovery. Late in the first quarter, tackled OB Jared Goff, forcing a fumble and recovering it on the Detroit 23. Became only the second Green Bay rookie since 2000 to post a forced fumble and a fumble recovery in the same game (LB Clay Matthews, at Minnesota, Oct. 5, 2009). Also appeared on four special teams plays... Vs. Kansas City (Dec. 3): Logged 24 snaps on defense and four on special teams, recording two tackles (both assisted) on defense...At N.Y. Giants (Dec. 11): Appeared on 24 plays on defense and registered two tackles (ne solo). Also played nine snaps on special teams...Vs. Tampa Bay (Dec. 17): Played 12 snaps on defense and seven on special teams, recording an assisted tackle on defense...At Carolina (Dec. 24): Played 17 snaps on defense and eight on special teams, recording an assisted tackle on defense...At Carolina (Dec. 31): Logged 14 snaps on defense, recovering a fumble when LB Preston Smith sacked and knocked the ball loose from OB Jaren Hall, and three plays later, Green Bay scored. Also played six snaps on special teams to defense. Paged 18 snaps on d field goal. Also logged nine snaps on special teams.

KARL	BROOK	S' NFL REG	ULAR-	SE	AS	ON	DEF	ENS	SIVE	STA	TIS	TICS	5													
						T	ACKL	ES			IN	TERC	EPT	TION	S							ST			MIS	SC
YEAR	TEAM	GP	GS TI	S	Α	TFL	YDS	SK	YDS	QBH	NO	YDS	LG	TD	PD	FF	FR	TD	YDS	TK	S	Α	FF	FR	S	Α
2023	Packers	17	0 20	12	8	6	34	4.0	31.0	5	0	0	0	0	4	1	2	0	0	0	0	0	0	0	0	0
NFL TO	TALS	17	0 20	12	8	6	34	4.0	31.0	5	0	0	0	0	4	1	2	0	0	0	0	0	0	0	0	0

KARL	. BROOK	S' NFL POS	STSE	AS	<b>10</b>	I D	EFE	ENS	IVE	STA	TIST	'ICS	5														
							T/	ACKL	E\$			IN	ITERO	EPT	TION	IS							<b>\$</b> 1			MI	SC
YEAR	TEAM	GP	GS	TK	S	Α	TFL	YDS	SK	YDS	QBH	NO	YDS	LG	TD	PD	FF	FR	TD	YDS	TK	S	Α	FF	FR	S	Α
2023	Packers	2	0	3	0	3	0	0	0.0	0.0	1	0	0	0	0	0	0	0	0	0	0	0	0	0	0	0	0
NFL TO	OTALS	2	0	3	0	3	0	0	0.0	0.0	1	0	0	0	0	0	0	0	0	0	0	0	0	0	0	0	0

### SINGLE-GAME HIGHS: DEFENSIVE

Total Tackles 2 vs. Chicago Bears, Jan 07, 2024

2 at New York Giants, Dec 11, 2023

...5 more at 2.

Solo Tackles

2 vs. Chicago Bears, Jan 07, 2024 2 at Denver Broncos, Oct 22, 2023

Sacks

...1 more at 2. 1.0 vs. Chicago Bears, Jan 07, 2024 1.0 vs. Los Angeles Chargers, Nov 19, 2023

Passes Defensed 2 vs. Los Angeles Rams, Nov 05, 2023

...1 more at 1.

...3 more at 1.

Tackles For Loss

1 vs. Detroit Lions, Sep 28, 2023

2 vs. Chicago Bears, Jan 07, 2024

1 vs. Los Angeles Chargers, Nov 19, 2023

...2 more at 1.0.

## SINGLE-GAME HIGHS - POSTSEASON: DEFENSIVE

Total Tackles 2 at Dallas Cowboys, Jan 14, 2024

## 2023 GXG REGULAR SEASON (PACKERS)

DATE OPPONENT	P/S	TK	S A	SK	YDS	INT	PD	FF	FR
09/10 at Bears	Р	1	1 0	1.0	9.0	0	0	0	0
09/17 at Falcons	Р	1	1 0	0.0	0.0	0	0	0	0
09/24 Saints	Р	0	0 0	0.0	0.0	0	1	0	0
09/28 Lions	Р	2	2 0	1.0	10.0	0	1	0	0
10/09 at Raiders	Р	2	0 2	0.0	0.0	0	0	0	0
10/22 at Broncos	Р	2	2 0	0.0	0.0	0	0	0	0
10/29 Vikings	Р	0	0 0	0.0	0.0	0	0	0	0
11/05 Rams	Р	1	10	0.0	0.0	0	2	0	0
11/12 at Steelers	Р	0	0 0	0.0	0.0	0	0	0	0
11/19 Chargers	Р	1	1 0	1.0	6.0	0	0	0	0
11/23 at Lions	Р	2	11	0.0	0.0	0	0	1	1
12/03 Chiefs	Р	2	0 2	0.0	0.0	0	0	0	0
12/11 at Giants	Р	2	1.1	0.0	0.0	0	0	0	0
12/17 Buccaneers	Р	1	0 1	0.0	0.0	0	0	0	0
12/24 at Panthers	Р	1	0 1	0.0	0.0	0	0	0	0
12/31 at Vikings	Р	0	0 0	0.0	0.0	0	0	0	1
01/07 Bears	Р	2	2 0	1.0	6.0	0	0	0	0
2023 TOTALS	17-0	20	12 8	4.0	31.0	0	4	1	2

## 2023 GXG POSTSEASON (PACKERS)

DATE OPPONENT	P/S	TK	S	Α	SK	YDS	INT	PD	FF	FR
01/14 at Cowboys	Р	2	0	2	0.0	0.0	0	0	0	0
01/20 at 49ers	Р	1	0	1	0.0	0.0	0	0	0	0
2023 TOTALS	2-0	3	0	3	0.0	0.0	0	0	0	0

2023 GREEN BAY PACKERS

**PLAYERS** 

Ht: 6-4 | Wt: 232 | Born: July 1, 1993 | NFL Games Played/Started: 115/110 | Acquired: FA-21

- First name is pronounced duh-VONN-dray
- >> Played in 115 regular-season games with 110 starts over his first eight seasons, starting 13-plus games and posting 90-plus tackles in all but two seasons
- His four interceptions from 2021-23 are tied for No. 8 among linebackers over that span (TruMedia)
- According to Stathead.com, was the only NFL linebacker and one of four players overall to post 95-plus tackles and multiple interceptions both the 2021 and 2022 regular seasons.

  Named first-team All-Pro by The Associated Press in 2021, becoming the first Green Bay inside linebacker to earn first-team AP All-Pro honors since Ray Nitschke in 1966.

- APAIL-PTO INDIO'S SINCE HAY NISSURE III 1990.

  Prior to joining Green Bay in 2021, played four seasons for the Atlanta Falcons (2016-19), who originally drafted him in the fourth round, and a season for the Arizona Cardinals (2020).

  After a season (2012) at Hutchinson (Kan.) Community College, played in 39 games with 27 starts during his three years (2013-15) at the University of Minnesota, earning All-Big Ten honorable mention as a senior.

2023 SEASON: Started all 11 contests he played in, recording 75 tackles (46 solo), three tackles for a loss, a fumble recovery, a QB 2023 SEASUN: Started all 11 contests ne piayed in, recording /5 tackies (46 solo), three tackies for a loss, a runine recovery, a up hit and a pass defensed. Has registered 14 tackies in two games this season. Missed most of Week 3 and all of Weeks 4-5 and 7 due to an ankie injury and missed Weeks 12 and 16-17 with a neck injury...Appeared in both postseason contests with one start and tied for No. 2 on the team with 16 tackies (team high 11 solo). Also tied for the team lead in sacks (one), QB hits (two) and passes defensed...At Chicago (Sept. 10): Led the linebackers with 55 snaps played on defense and tied for No. 3 on the team with seven tackies (four solo)...At Atlanta (Sept. 17): Played 68 snaps on defense and finished No. 2 on the team with 14 tackies (seven solo), including teaming with CB Keisean Nixon to stuff QB Desmond Ridder for no gain on third-and-1 late in the second quarter. Teamed including teaming with CB Reisean Nixon to Stuff UB Desmond Ridder for no gain on third-and-1 late in the second quarter. I eamed with LB Quay Walker in the fourth quarter to stack up RB Bijan Robinson for a gain of a yard. JRs. New Orleans (Sept. 24): Started and posted a tackle (solo) before leaving the game after 11 defensive snaps played due to an ankle injury...Vs. Detroit (Sept. 28): Inactive (ankle)...At Las Vegas (Oct. 9): Inactive (ankle)...At Denver (Oct. 22): Inactive (ankle)...Vs. Minnesota (Oct. 29): Started and led the defense with 14 tackles (10 solo) and a OB hit. Made eight stops within 2 yards fite line of scrimmage...Vs. LA. Rams (Nov. 5): One of five Packers to play all 58 defensive snaps, recording six tackles (three solo) and recovering a OB Brett Rypien fumble that was caused by S Jonathan Owens late in the first quarter that gave GB the ball at its own 45-yard line. The ensuing drive resulted in a TD to put the Packers up, 7-0... At Pittsburgh (Nov. 12): One of five Packers to play all 65 defensive snaps, recording three tackles (one solo), a QB hit and a pass defensed when he got his hands on a pass to the flat on a third-and-3 late in the third quarter... Vs. L.A. Chargers (Nov. 19): Saw action on 41 defensive snaps before a stinger ended his day with 11 minutes left in the quarter...Vs. L.A. Chargers (Nov. 19): Saw action on 41 defensive snaps before a stinger ended his day with 11 minutes left in the fourth quarter. Tied for No. 2 on the team with seven tackles (six solo tied for the team high) and a tackle for a loss. Made two tackles for no gain and one for a loss of 2 yards...Al Detroit (Nov. 23): Inactive (neck)...Vs. Kansas City (Dec. 3): Played 55 defensive snaps and posted four tackles (one solo)...Al N.Y. Giants (Dec. 11): One of two Packers to play all 56 defensive snaps, finishing No. 3 on the team with six tackles (four solo). Three of his six tackles took place within 3 yards of fine of scrimmage, including one for no gain...Vs. Tampa Bay (Dec. 17): Played on 61 of 62 defensive snaps, recording five tackles (all solo) and a tackle for a loss. Beat a block by the guard to slice past the center take down RB Rachaad White for a loss so of 2 yards early in the third quarter...Al Carolina (Dec. 24): Inactive (neck)...Vs. Inactive (neck)...Vs. Thinactive (neck) tackles for the second straight week.

DE'V	ONDRE CAI	MPBELL'	S NF	L RI	EGU	LAF	R-SE	EASC	) N	DEFE	ENSI	VE	STA	TIS	TI	cs											
							TAC	KLES				IN	TERC	EPT	101	IS							ST			MI	SC
YEAR	TEAM	GP	GS	TK	S	Α	TFL	YDS	SK	YDS	QBH	NO	YDS	LG	TD	PD	FF	FR	TD	YDS	ΤK	S	Α	FF	FR	S	Α
2016	Falcons	11	10	48	35	13	5	19	0.0	0.0	0	1	7	7	0	7	1	0	0	0	0	0	0	0	0	0	0
2017	Falcons	16	16	92	61	31	3	17	2.0	15.0	6	0	0	0	0	4	1	0	0	0	0	0	0	0	0	0	0
2018	Falcons	16	13	94	63	31	4	11	1.5	13.5	3	0	0	0	0	0	0	0	0	0	0	0	0	0	0	0	0
2019	Falcons	16	15	129	75	54	6	38	2.0	18.0	2	2	-5	0	0	5	3	1	0	0	0	0	0	0	0	0	0
2020	Cardinals	16	16	99	69	30	7	23	2.0	15.0	2	0	0	0	0	3	1	0	0	0	0	0	0	0	0	0	0
2021	Packers	16	16	145	101	44	6	16	2.0	8.0	6	2	15	13	0	5	2	1	0	3	1	1	0	0	0	0	0
2022	Packers	13	13	96	56	40	6	7	0.0	0.0	1	2	77	63t	1	3	0	0	0	0	0	0	0	0	0	0	0
2023	Packers	11	11	75	46	29	3	2	0.0	0.0	2	0	0	0	0	1	0	1	0	3	0	0	0	0	0	0	0
NFL TO	OTALS	115	110	778	506	272	40	133	9.5	69.5	22	7	94	63t	1	28	8	3	0	6	1	1	0	0	0	0	0

DE'V	ONDRE C	AMPBELL'S	NFL	POS	ST.	SEA	SON	DE	FEN	SIVE	ST	ATI	STI	cs											
						T/	ACKL	ES			IN	TERC	EPT	ION	S						8	T		MI	SC
YEAR	TEAM	GP	GS T	K S	Α	TFL	YDS	SK	YDS	QBH	NO	YDS	LG	TD	PD	FF	FR	D YE	S.	TK	S	\ FF	FR	S	Α
2016	Falcons	3	3 1	1 8	3	0	0	0.0	0.0	1	0	0	0	0	0	0	0	0	0	0	0 0	0 (0	0	0	0
2017	Falcons	2	2	8 8	0	2	14	1.0	7.0	2	0	0	0	0	0	0	0	0	0	0	0 0	0 (0	0	0	0
2021	Packers	1	1	7 6	1	0	0	0.0	0.0	0	0	0	0	0	1	0	0	0	0	0	0 0	0 (0	0	0	0
2023	Packers	2	1 1	6 11	5	0	0	1.0	0.0	2	0	0	0	0	2	0	0	0	0	0	0 0	0 (0	0	0	0
NFL TO	OTALS	8	7 4	2 33	9	2	14	2.0	7.0	5	0	0	0	0	3	0	0	0	0	0	0 0	0 0	0	0	0

### SINGLE-GAME HIGHS: DEFENSIVE

Total Tackles 17 vs. Tennessee Titans, Sep 29, 2019 16 vs. Chicago Bears, Dec 12, 2021

12 vs. Cleveland Browns, Dec 25, 2021 Solo Tackles 11 vs. Washington Football Team, Oct 24, 2021

...1 more at 11. 1.0 at Baltimore Ravens, Dec 19, 2021 1.0 at Arizona Cardinals, Oct 28, 2021 Sacks

...7 more at 1.0.

Passes Defensed 3 vs. Arizona Cardinals, Nov 27, 2016

2 vs. Washington Football Team, Sep 20, 2020 ..2 more at 2.

Forced Fumbles 2 vs. Washington Football Team, Oct 24, 2021 2 vs. Tennessee Titans, Sep 29, 2019

### SINGLE-GAME HIGHS - POSTSEASON: DEFENSIVE

Total Tackles 8 at San Francisco 49ers, Jan 20, 2024 8 at Dallas Cowboys, Jan 14, 2024 Solo Tackles 6 at Dallas Cowboys, Jan 14, 2024 6 vs. San Francisco 49ers, Jan 22, 2022

1 more at 6

1.0 at Dallas Cowbovs, Jan 14, 2024 Sacks 1.0 at Los Angeles Rams, Jan 06, 2018

## 2023 GXG REGULAR SEASON (PACKERS)

							-,			
DATE OPPONENT	P/S	TK	S	Α	SK	YDS	INT	PD	FF	FR
09/10 at Bears	S	7	4	3	0.0	0.0	0	0	0	0
09/17 at Falcons	S	14	7	7	0.0	0.0	0	0	0	0
09/24 Saints	S	1	1	0	0.0	0.0	0	0	0	0
09/28 Lions				I۱	IACT	IVE/I	NJUI	RY		
10/09 at Raiders				I٨	IACT	IVE/I	NJUI	RY		
10/22 at Broncos				I٨	IACT	IVE/I	NJU	RY		
10/29 Vikings	S	14	10	4	0.0	0.0	0	0	0	0
11/05 Rams	S	6	3	3	0.0	0.0	0	0	0	1
11/12 at Steelers	S	3	1	2	0.0	0.0	0	1	0	0
11/19 Chargers	S	7	6	1	0.0	0.0	0	0	0	0
11/23 at Lions				I٨	IACT	IVE/I	NJU	RY		
12/03 Chiefs	S	4	1	3	0.0	0.0	0	0	0	0
12/11 at Giants	S	6	4	2	0.0	0.0	0	0	0	0
12/17 Buccaneers	S	5	5	0	0.0	0.0	0	0	0	0
12/24 at Panthers				I۱	IACT	IVE/I	NJUI	RY		
12/31 at Vikings				I۱	IACT	IVE/I	NJUI	RY		
01/07 Bears	S	8	4	4	0.0	0.0	0	0	0	0
2023 TOTALS	11-11	75	46	29	0.0	0.0	0	- 1	0	1

### 2023 GXG POSTSEASON (PACKERS)

DATE OPPONENT	P/S	TK	S	Α	SK	YDS	INT	PD	FF	FR	
01/14 at Cowboys	S	8	6	2	1.0	0.0	0	1	0	0	
01/20 at 49ers	Р	8	5	3	0.0	0.0	0	1	0	0	
2023 TOTALS	2-1	16	11	5	1.0	0.0	0	2	0	0	

**Fumble Recoveries** 1 vs. Los Angeles Rams, Nov 05, 2023

1 at San Francisco 49ers, Sep 26, 2021

...1 more at 1.

Tackles For Loss 3 at Washington Commanders, Oct 23, 2022

2 at Arizona Cardinals, Oct 28, 2021 ...4 more at 2. 1 at Miami Dolphins, Dec 25, 2022

Interceptions 1 at Washington Commanders, Oct 23, 2022

...5 more at 1.

Interception Return Yards 63 at Washington Commanders, Oct 23, 2022

14 at Miami Dolphins, Dec 25, 2022

Passes Defensed 1 at San Francisco 49ers, Jan 20, 2024

1 at Dallas Cowboys, Jan 14, 2024

...1 more at 1

1 at Philadelphia Eagles, Jan 13, 2018 1 at Los Angeles Rams, Jan 06, 2018 Tackles For Loss

Ht: 6-5 | Wt: 219 | Born: June 16, 1998 | NFL Games Played/Started: 17/0 | Acquired: D6b-23

- First name is pronounced ON-ders
- Finished his collegiate career at Auburn ranked No. 2 in school history in scoring (410) and field goals made (79) and No. 3 in extra points made (173)
- Appeared in 56 games in his five seasons with the Tigers (2018-22), connecting on 79 of 110 field goals (71.8 pct.) and 173 of 176 extra points (98.3 pct.) with 184 touchbacks on 312 kickoffs (59.0 pct.)
- 176 extra points (98.3 pct.) with 184 touchbacks on 312 kickoffs (59.0 pct.)
  Earned first-team All-Southeastern Conference honors from The Associated Press in 2020 after connecting on 20 of 22 field
  goals, a 90.9 percentage that ranks No. 2 in school single-season history (min. 10 FGs made).
  Selected by the Packers with the second of two picks in the sixth round (No. 207 overall) of the 2023 NFL Draft, becoming the
  first kicker drafted by the Packers since Mason Crosby in 2007 (sixth round).
  Was the nation's highest-rated kicker in 2016 and was named to the Under Armour All-America Game as a senior at The
  Classical Academy (Colorado Springs, Colo.).
  His older brother, Daniel, who is the all-time leading scorer in SEC history, earned first-team All-Pro recognition at kicker for
  the Las Vegas Raiders last season.

2023 SEASON: Played in all 17 games, connecting on 27 of 33 field goals (81.8 pct.) and 34 of 39 extra points (87.2 pct.)...Posted a field goal in all 17 games, tied with Bengals K Evan McPherson for the most in the league in 2023...Set an NFL rookie mark with his 17 games with a field goal (previous high was 15 games with a field goal)... Tied the franchise record for the most consecutive games with a made field goal at 17 straight (Mason Crosby, 2013-14)...His 27 field goals were the third most by a Green Bay rookie behind only Chester Marcol (33 in 1972) and Mason Crosby (31 in 2007)...Of his 86 kickoffs, 37 (43.0 pct.) resulted in a touchback... Recorded one tackle on special teams... Appeared in both playoff contests, connecting on 2 of 3 field goals (66.7 pct.) and 7 of 8 extra points (87.5 pct.) while posting six touchbacks on 13 kickoffs... At Chicago (Sept. 10): Made all five extra points and recorded his first career field goal from 52 yards out in his NFL debut. Posted two touchbacks on six kickoffs... At Allanta (Sept. 17): Made all three extra points and connected on a 33-yard field goal. Recorded four touchbacks on five kickoffs... Vs. New Orleans (Sept. 24): Connected on a 38-yard field goal to give Green Bay its first points of the game, then finished the game by making his lone extra point of the day that proved to be the winning point in a come-from-behind 18-17 victory for the Packers. Also posted two touchbacks on four kickoffs... Vs. Detroit (Sept. 28): Made a career-high two field goals (38, 50). Three of his four kickoffs were touchbacks. ... At Las Vegas (Oct. 9): Made his lone extra point and tied his career high by connecting on two field goals (37, 22). Three of his four kickoffs went for a touchback... At Denver (Oct. 22): Converted on 1 of 2 field-goal attempts and made both extra points. His second FG was good from 29 yards out in the third quarter. All four of his kickoffs went for a touchback... Vs. Minnesota points. His second FG was good from 29 yards out in the third quarter. All four of his kickoffs went for a touchback... Vs. Minnesota (Oct. 29): Made a 30-yard field goal and an extra point. One of his two kickoffs went for a touchback... Vs. LA. Rams (Nov. 5): Tied a career high, making two field goals (26, 34) and both extra points. Two of his five kickoffs went for a touchback... At Pittsburgh (Nov. 12): Made two field goals (31, 28), tying his career high, and connected on 1 of 2 extra points. His back-to-back field goals gave Green Bay a 19-17 lead late in the third quarter. Posted one touchback on five kickoffs... Vs. LA. Chargers (Nov. 19): Made 1 of 2 field-goal attempts (28) and two extra points. Two of his five kickoffs went for a touchback... At Detroit (Nov. 23): Made 1 of 2 field-goal attempts (43) and two extra points. Logged two touchbacks on six kickoffs... Vs. Lansas City (Dec. 3): Converted both of his field-goal attempts (40, 48) to match his career high and made all three extra points. Beame the first Green Bay kicker to make two field goals of 40-plus yards in a fourth quarter since Mason Crosby on Oct. 6, 2013, at Detroit. Three of his six kickoffs went for a touchback... At N.Y. Giants (Dec. 11): Connected on a career-high three field goals (36, 32, 48) on four attempts and his lone extra points. Posted two touchbacks on six kickoffs... Vs. Tampa Bay (Dec. 17): Made two field goals winth a career-long of 53 yards in the second quarter. His second field goal was good from 32 yards and proved to be the game-stoner winth with a career-long of 53 yards in the second quarter. His second field goal was good from 32 yards and proved to be the game-stoner winth with a career-long of 53 yards in the second quarter. His second field goal was good from 32 yards and proved to be the game-stoner with the second quarter. His means to the second quarter. His second field goal was good from 32 yards and proved to be the game-stoner with the second quarter. His executed (Dec. 31): Made both of his field g and one extra point. Three of his five kickoffs went for a touchback.

ANDERS CARLSON	S NFL REGU	LAR-SEA	SON KIC	KING ST	ATISTI	CS				
DATE TEAM	GP	FGM	FGA	PCT.	LG	XP	XPA	PCT.	BLK	PTS
2023 Packers	17	27	33	81.8	53	34	39	87.2	0	115
NFL TOTALS	17	27	33	81.8	53	34	39	87.2	0	115

ANDE	ERS CARLSON	I'S NFL POS	TSEASON	KICKIN	G STATI	STICS					
DATE	TEAM	GP	FGM	FGA	PCT.	LG	ХР	XPA	PCT.	BLK	PTS
2023	Packers	2	2	3	66.7	29	7	8	87.5	0	13
NFL T	OTALS	2	2	3	66.7	29	7	8	87.5	0	13

ANDE	ERS CARLSO	ON'S NFL F	REGULA	R-SEASON	I FIELD-G	OAL ACC	URACY S	TATISTIC	S		
DATE	TEAM	1-19	PCT.	20-29	PCT.	30-39	PCT.	40-49	PCT.	50+	PCT.
2023	Packers	0-0	0.0	6-6	100.0	14-14	100.0	4-8	50.0	3-5	60.0
NFL TO	OTALS	0-0	0.0	6-6	100.0	14-14	100.0	4-8	50.0	3-5	60.0

ANDE	ERS CARLS	ON'S NFL F	OSTSEA	SON FIEL	D-GOAL	ACCURAC	Y STATI	STICS			
DATE	TEAM	1-19	PCT.	20-29	PCT.	30-39	PCT.	40-49	PCT.	50+	PCT.
2023	Packers	0-0	0.0	2-2	100.0	0-0	0.0	0-1	0.0	0-0	0.0
NFL TO	OTALS	0-0	0.0	2-2	100.0	0-0	0.0	0-1	0.0	0-0	0.0

### SINGLE-GAME HIGHS: KICKER

Field Goals Made 3 at New York Giants. Dec 11, 2023 2 at Minnesota Vikings, Dec 31, 2023

...7 more at 2.

Field Goal Attempts 4 at New York Giants, Dec 11, 2023 3 vs. Los Angeles Rams, Nov 05, 2023 53 at Carolina Panthers, Dec 24, 2023 Longest Field Goals Made 52 at Chicago Bears, Sep 10, 2023 **Longest Field Goals Attempt** 63 at Detroit Lions, Nov 23, 2023

53 at Carolina Panthers, Dec 24, 2023 5 at Chicago Bears, Sep 10, 2023 PATs Made 3 at Minnesota Vikings, Dec 31, 2023 ...3 more at 3. PAT Attempts 5 at Chicago Bears, Sep 10, 2023

4 at Minnesota Vikings, Dec 31, 2023 ...1 more at 4.

**Field Goal Attempts** 3 at San Francisco 49ers, Jan 20, 2024 Longest Field Goals Attempt 41 at San Francisco 49ers, Jan 20, 2024

PATs Made 6 at Dallas Cowboys, Jan 14, 2024 PAT Attempts 7 at Dallas Cowboys, Jan 14, 2024 Points

10 at New York Giants. Dec 11, 2023 9 at Minnesota Vikings, Dec 31, 2023

...2 more at 9.

Special Teams Tackles 1 at Carolina Panthers, Dec 24, 2023 Kickoff Average 66.6 at Minnesota Vikings, Dec 31, 2023 65.4 at Atlanta Falcons, Sep 17, 2023 Extra Point Attempt Percentage Field Goal Percentage

100.0 at Chicago Bears, Sep 10, 2023 75.0 at New York Giants, Dec 11, 2023 4 at Denver Broncos, Oct 22, 2023 4 at Atlanta Falcons, Sep 17, 2023

SINGLE-GAME HIGHS - POSTSEASON: KICKER

Field Goals Made 2 at San Francisco 49ers, Jan 20, 2024

> 29 at San Francisco 49ers, Jan 20, 2024 ...1 more at 29.

Points

Touchhacks

7 at San Francisco 49ers, Jan 20, 2024 6 at Dallas Cowboys, Jan 14, 2024 Kickoff Average 64.8 at San Francisco 49ers, Jan 20, 2024

Extra Point Attempt Percentage 85.7 at Dallas Cowboys, Jan 14, 2024

Touchbacks 3 at San Francisco 49ers, Jan 20, 2024

3 at Dallas Cowboys, Jan 14, 2024

2023 GXG REGULAR SEASON (PACKERS)

1020	GAG REGUL	AIT OLAGO	on (i Aone	FIELD G	OALS			E)	(TRA POINT	S	
DATE	OPPONENT		FGM	FGA	PCT	LG	XP	XPA	PCT	BLK	PTS
09/10	at Bears	Р	1	1	100.0	52	5	5	100.0	0	8
09/17	at Falcons	Р	1	1	100.0	33	3	3	100.0	0	6
09/24	Saints	Р	1	1	100.0	38	1	1	100.0	0	4
09/28	Lions	Р	2	2	100.0	50	0	0	0.0	0	6
10/09	at Raiders	Р	2	2	100.0	37	1	1	100.0	0	7
10/22	at Broncos	Р	1	2	50.0	29	2	2	100.0	0	5
10/29	Vikings	Р	1	1	100.0	30	1	1	100.0	0	4
11/05	Rams	Р	2	3	66.7	34	2	2	100.0	0	8
11/12	at Steelers	Р	2	2	100.0	31	1	2	50.0	1	7
11/19	Chargers	Р	1	2	50.0	28	2	3	66.7	0	5
11/23	at Lions	Р	1	2	50.0	43	2	3	66.7	0	5
12/03	Chiefs	Р	2	2	100.0	48	3	3	100.0	0	9
12/11	at Giants	Р	3	4	75.0	48	1	1	100.0	0	10
12/17	Buccaneers	Р	2	2	100.0	36	2	2	100.0	0	8
12/24	at Panthers	Р	2	2	100.0	53	3	4	75.0	0	9
12/31	at Vikings	Р	2	2	100.0	37	3	4	75.0	0	9
01/07	Bears	Р	1	2	50.0	25	2	2	100.0	0	5
2023 T	OTALS	17	27	33	81.8	53	34	39	87.2	1	115

#### 2023 GYG DOSTSEASON (DACKEDS)

			FIELD GOA	ALS			EXT	TRA POINTS		
DATE OPPONENT		FGM	FGA	PCT	LG	XP	XPA	PCT	BLK	PTS
01/14 at Cowboys	Р	0	0	0.0	0	6	7	85.7	0	6
01/20 at 49ers	Р	2	3	66.7	29	1	1	100.0	0	7
2023 TOTALS	2	2	3	66.7	29	7	8	87.5	0	13

Ht: 6-3 | Wt: 314 | Born: October 4, 1995 | NFL Games Played/Started: 123/109 | Acquired: D1-16

- Has earned three trips to the Pro Bowl (2019, 2021, 2023), joining Henry Jordan (1960-61, 1963, 1966) as the only Packers
- defensive tackles to make three-plus Pro Bowls.

  With 34.0 career sacks, passed DE Vonnie Holiday and LB Nick Perry (32.0) for No. 10 and LB Bryce Paup (32.5) for No. 9 on Green Bay's all-time list (since 1982). Trails LB Tony Bennett (36.0) for the No. 8 spot on the list

- Has five career postseason sacks, No. 4 in team history (since 1982) and No. 6 in the NFL from 2019-23.

  Has led or tied for the lead on the defensive line in tackles (53, 48, 41, 89, 72, 78, 33) in seven of his first eight years with the Packers
- Among those listed as a DL or DT by Stathead.com, was one of only five players to post 40-plus tackles and multiple sacks in each season from 2017-22.
- leach season from 2017-22. Tanked No. 2 on the team over that span (LB Preston Smith, 33½) and his five forced fumbles are tied for No. 1 on the Packers (LB Za'Darius Smith).

  Earned third-team All-America honors from *The Associated Press* and first-team All-Pacific-12 recognition from the coaches

and media as a junior at UCLA in 2015. 2023 SEASON: Started all 17 regular-season games and was named to his third career Pro Bowl after recording 44 tackles (22 solo), a career-best 7.5 sacks (No. 3 on the team), a team-best nine tackles for a loss, two forced fumbles, three passes defensed (tied career high, 2018) and 16 0B hits (No. 3 on the team)...Finished No. 2 on the team with 50 NextGenStat QB pressures in the regular season...Registered at least a half-sack in seven games on the season...Recorded at least a half-sack in the first three games of the season for the first time in his career...It was only the second time in his career he has posted at least a half-sack in three straight games (2019, Games 13-15)...Started both postseason contests, recording seven tackles (four solo), a half a sack, a tackle for a loss and tied for No. 2 on the team with two QB hits...Al Chicago (Sept. 10): Played 38 snaps on defense and registered two tackles (both assists), two QB hits and a half-sack when he teamed with DL Devonte Wyatt to bring down QB Justin Fields while forcing a fumble that was recovered by CB Rasul Douglas...Al Atlanta (Sept. 17): Led the defensive line with 61 snaps played, recording six tackles (five solo), a half-sack and two QB hits. Bull rushed and hit QB Desmond Ridder as he threw to after the ball that was intercepted by CB Rasul Douglas eark in the first rusquer. After LB Parston Swith hit QB besmond Ridder he teamed with LB Rasban Ganz to take B Rasul Douglas early in the first quarter. After LB Preston Smith hit QB Desmond Ridder, he teamed with LB Rashan Gary to take Les has in bruggas early in the inst quarter. After Les Prescon Smith introde Destinoin Ridder, the tearlier with Les Hashari Gary to take Ridder down for a loss of 2 yards at the Green Bay 15 on third-and-11 late in the third quarter... Vs. New Orleans (Sept. 24): Played 51 snaps on defense, recording four tackles (three solo), a tackle for a loss, a QB hit and sacked QB Derek Carr on the first possession of the game for a loss of 9 yards on third down to force a punt... Vs. Detroit (Sept. 28): Led the defensive line with 50 snaps played and posted one tackle (assist)... At Las Vegas (Oct. 9): Played 47 defensive snaps, recording five tackles (two solo), a tackle for a loss, a QB hit and sacked QB Jimmy Garoppolo for a loss of 9 yards on a third-and-7 in the first quarter to force a punt. Teamed with S. Jonathan Owens with 3:23 left in the fourth quarter to stop RB Josh Jacobs for the loss of a yard to the Green Bay 43...At Denver (Oct. 22): Led the defensive line with 49 snaps played...Vs. Minnesota (Oct. 29): Played 55 defensive snaps and finished with three tackles (one solo), a sack, two QB hits and a tackle for a loss. Early in the fourth quarter, fought off a block to sack QB Kirk Cousins for a loss of 4 yards on third-and-19, forcing a field goal that was blocked by DL Karl Brooks...Vs. L.A. Rams (Nov. 5): Posted a tackle (solo) on 15 defensive snaps before a shoulder injury ended his day in the second quarter...At Pittsburgh (Nov. 12): Played 49 defensive snaps, recording three tackles (all solo)...Vs. L.A. Chargers (Nov. 19): Played on 50 defensive snaps, recording a solo tackle, a forced fumble and a pass defensed. Early in the fourth quarter, with the Chargers at the Green Bay 2, forced a fumble on RB Austin Ekeler that was recovered by LB Rashan Gary at the Green Bay 6. Extended to bat a QB Justin Herbert pass down on fourth-and-1 with 23 seconds left in the game to seal the win. It was the first time in his career he posted a pass defensed and forced fumble in the same game...At Detroit (Nov. 23): Saw action on 64 defensive snaps, recording two tackles (both assists), two QB hits and a team-hest seven NextGenStat QB pressures. Caused an incompletion on both QB hits. Ve Kanese Pitt (Nov. 20): The Control of the Control of the Caused an incompletion on both QB hits. Ve Kanese Pitt (Nov. 20): The Control of the Caused an incompletion on both QB hits. Ve Kanese Pitt (Nov. 20): The Caused A team-pass of t Teamed with S Jonathan Owens with 3:23 left in the fourth quarter to stop RB Josh Jacobs for the loss of a yard to the Green Bay and forced further in the same game...At Detroit (NOV. 25) saw action on 64 detensive snaps, recording two tackies (both assists), two QB hits and a team-best seven NextGenStat QB pressures. Caused an incompletion on both QB hits...Vs. Kansas City (Dec. 3): Led the defensive line with 54 snaps played, recording five tackles (two solo), a tackle for a loss, two QB hits and with the Chiefs on the Green Bay 9, bull rushed his way to team with LB Rashan Gary to sack QB Patrick Mahomes for a loss of 7 yards on third-and-9 late in the first quarter. Late in the third quarter with Kansas City on the Green Bay 1, beat C Creed Humphrey to take down RB Isiah Pacheco for a loss of a yard...At N.Y. Giants (Dec. 11): Played 47 of 56 defensive snaps, recording three tackles (all solo) and two tackles for a loss. Early in the third quarter, chased down the line to stop RB Saguon Barkley for a loss of a yard on thirdand-1...Vs. Tampa Bay (Dec. 17): Played 44 snaps on defense, recording four tackles (three solo), two sacks, two QB hits, two tackles for a loss and a pass defensed. It marked the sixth two-sack game of his career and the third time in four regular-season tackles for a loss and a bass defensed. It marked the sixth two-sack game of his career and the third time in four regular-season games against the Buccaneers that he had at least 1.5 sacks. On a third-and-6 in the first quarter with the Bucs at the Green Bay 21, he took down QB Baker Mayfield after initial pressure by LB Rashan Gary...At Carolina (Dec. 24): Led the Packers' line with 53 snaps played, recording a tackle (assist), two NextGenStat QB pressures and a QB hit when he forced an incompletion on a reverse fleaflicker in the first quarter with Carolina driving at the Green Bay 34...At Minnesota (Dec. 31): Led the team with six NexGenStat QB pressures and posted a tackle (solo) and pass defensed on 43 defensive snaps. Of his six QB pressures, one resulted in a CB Corey Ballentine interception, two ended in sacks for teammates and two were incompletions...Vs. Chicago (Jan. 7): Played 40 defensive snaps, recording two tackles (one solo), a QB hit, a tackle for a loss, a team-best four NextGenStat QB pressures, and late in the second quarter with Chicago on the Green Bay 13, sacked Fields for a loss of 8 yards on third-and-6 to force a field goal...At Dallas (NFC Wild Card, Jan. 14): Saw action on 48 defensive snaps, posting two tackles (both sol), a QB hit and a tackle for a loss when he swung RB Tony Pollard down for a loss of a yard on a second-and-4 with just over 10 minutes to play in the second quarter...At San Francisco (NFC Divisional, Jan. 20): Played 56 of 64 defensive snaps and tied for No. 3 on the team with five tackles (two solo), a QB hit and posted a half-sack when he teamed with LB Preston Smith to bring down QB Brock Purdy for a loss of 7 yards on a third-and-6 in the first quarter, forcing a punt. Also tied for the team lead with four NextGenStat QB pressures that resulted in a sack, a completion for 4 yards, an incompletion and a scramble for a yard. a completion for 4 yards, an incompletion and a scramble for a yard.

#### KENNY CLARK'S NFL REGULAR-SEASON DEFENSIVE STATISTICS YEAR TEAM GP GS ΤK TFL YDS SK YDS QBH NO YDS LG TD PD TD Packers 0.0 0.0 Packers 4.5 26.5 Packers 6.0 43.0 36.5 Packers 6.0 n Packers 2.0 12.0 Packers 4.0 46.0 Packers 4.0 24.0 Packers 7.5 48.5 NFL TOTALS 34.0 236.5

KENN	IY CLARI	K'S NFL POS	STSI	EAS	ON	DEF	ENS	VE S	TATI	STICS	5									
							T/	CKLES					INTER	EPT	ONS					
YEAR	TEAM	GP	GS	TK	S	Α	TFL	YDS	SK	YDS	QBH	NO	YDS	LG	TD	PD	FF	FR	TD	YDS
2016	Packers	3	0	9	5	4	1	2	0.0	0.0	0	0	0	0	0	0	0	0	0	0
2019	Packers	2	2	7	5	2	1	2	1.0	2.0	3	0	0	0	0	0	0	0	0	0
2020	Packers	2	2	11	6	5	2	11	2.5	15.5	3	0	0	0	0	0	0	0	0	0
2021	Packers	1	1	6	4	2	1	6	1.0	6.0	2	0	0	0	0	0	0	0	0	0
2023	Packers	2	2	7	4	3	1	1	0.5	3.5	2	0	0	0	0	0	0	0	0	0
NFL TO	OTALS	10	7	40	24	16	6	22	5.0	27.0	10	0	0	0	0	0	0	0	0	0

#### SINGLE-GAME HIGHS: DEFENSIVE

10 at Washington Redskins, Sep 23, 2018 Total Tackles 10 at Minnesota Vikings, Oct 15, 2017 7 vs. Arizona Cardinals, Dec 02, 2018 Solo Tackles

7 at Washington Redskins, Sep 23, 2018 ...1 more at 7 2.0 vs. Tampa Bay Buccaneers, Dec 17, 2023

2.0 at Tampa Bay Buccaneers, Sep 25, 2022 .4 more at 2.0.

Passes Defensed 1 at Minnesota Vikings, Dec 31, 2023 1 vs. Tampa Bay Buccaneers, Dec 17, 2023

...7 more at 1

Sacks

### SINGLE-GAME HIGHS - POSTSEASON: DEFENSIVE

8 vs. Tampa Bay Buccaneers, Jan 24, 2021 Total Tackles 6 vs. San Francisco 49ers. Jan 22, 2022 5 vs. Tampa Bay Buccaneers, Jan 24, 2021 Solo Tackles

4 vs. San Francisco 49ers. Jan 22. 2022

1 at Chicago Bears, Sep 10, 2023 Forced Fumbles 1 vs. Minnesota Vikings, Jan 01, 2023

...4 more at 1.

**Fumble Recoveries** 1 vs. Minnesota Vikings, Jan 01, 2023 1 vs. Pittsburgh Steelers, Oct 03, 2021

...4 more at 1. **Tackles For Loss** 4 at Los Angeles Rams, Oct 28, 2018 3 vs. Chicago Bears, Dec 15, 2019

Longest Opp Fumble Return 2 vs. New York Giants, Oct 09, 2016

Sacks 1.5 vs. Los Angeles Rams, Jan 16, 2021 1.0 vs. San Francisco 49ers, Jan 22, 2022 .2 more at 1.0.

Tackles For Loss 1 vs. San Francisco 49ers, Jan 22, 2022 1 vs. Tampa Bay Buccaneers, Jan 24, 2021

# 2023 GXG REGULAR SEASON (PACKERS)

DATE OPPONENT	P/S	TK	S	A	SK	YDS	INT	PD	FF	FR
09/10 at Bears	S	2	0	2	0.5	0.0	0	0	1	0
09/17 at Falcons	S	6	1	5	0.5	1.0	0	0	0	0
09/24 Saints	S	4	3	1	1.0	9.0	0	0	0	0
09/28 Lions	S	1	0	1	0.0	0.0	0	0	0	0
10/09 at Raiders	S	5	2	3	1.0	9.0	0	0	0	0
10/22 at Broncos	S	0	0	0	0.0	0.0	0	0	0	0
10/29 Vikings	S	3	1	2	1.0	4.0	0	0	0	0
11/05 Rams	S	1	1	0	0.0	0.0	0	0	0	0
11/12 at Steelers	S	3	3	0	0.0	0.0	0	0	0	0
11/19 Chargers	S	1	1	0	0.0	0.0	0	- 1	1	0
11/23 at Lions	S	2	0	2	0.0	0.0	0	0	0	0
12/03 Chiefs	S	5	2	3	0.5	3.5	0	0	0	0
12/11 at Giants	S	3	3	0	0.0	0.0	0	0	0	0
12/17 Buccaneers	S	4	3	1	2.0	14.0	0	- 1	0	0
12/24 at Panthers	S	1	0	1	0.0	0.0	0	0	0	0
12/31 at Vikings	S	1	1	0	0.0	0.0	0	- 1	0	0
01/07 Bears	S	2	1	1	1.0	8.0	0	0	0	0
2023 TOTALS	17-17	44	22	22	7.5	48.5	0	3	2	0

DATE OPPONENT	P/S	TK S A SK Y	/DS	INT	PD	FF	FR
01/14 at Cowboys	S	2 2 0 0.0	0.0	0	0	0	0
01/20 at 49ers	S	5 2 3 0.5	3.5	0	0	0	0
2023 TOTALS	2-2	7 4 3 0.5	3.5	0	0	0	0

Ht: 6-2 | Wt: 218 | Born: July 14, 1998 | NFL Games Played/Started: 2/0 | Acquired: D5a-23

#### AT A GLA

- Played in 51 games with 46 starts in five seasons (2018-22) and finished as Penn State's all-time leader in completion percentage (61.4), completions (833), passing yards (10,661), total yards (11,734), passing touchdowns (86), pass attempts 1,356) and wins as a starting quarterback (32)
- Is one of only two four-time captains in school history (LB Jonathan Sutherland)
- One of two Nittany Lions to reach 11,000 yards of total offense (11,758) and was the only QB in school history to eclipse 10,000 passing yards.
- Though passing yards. Finished his career ranked No. 3 in school history in passing efficiency (143.8) and 300-yard games (eight), No. 2 in TDs responsible for (100) and 200-yard passing games (27) and tied for No. 6 in yards per passing attempt (7.9). Among Penn State QBs, ranks No. 3 all-time in rushing yardage (1,073) and No. 4 in rushing TDs (15). Finished No. 4 in Big Ten history in career TD passes, No. 5 in passing yards and No. 7 in both completions and attempts. Was the first player to be a two-year team captain at St. Xavier High School (Cincinnati, Ohio), finishing his career ranked No. 4 in school history with 4 ONC career passing yards.

- 4 in school history with 4.004 career passing yards.

2023 SEASON: Appeared in two games and was active but did not play in the other 15 contests... Completed his lone passing attempt for 37 yards...Played in one postseason contest...Al Chicago (Sept. 10): Made his NFL debut, taking over at quarterback for Jordan Love for the final series (five snaps) with under three minutes remaining in the game and the Packers leading, 38-20...Alt Allanta (Sept. 17): Was the No. 2 QB, but did not see any action...Vs. Lew Orleans (Sept. 24): Served as the No. 2 QB, but did not play...Vs. Detroit (Sept. 28): Was the No. 2 QB, but did not play...Vs. Meinnesota (Oct. 29): Served as the No. 2 QB, but did not see any action...At Denver (Oct. 22): Was the No. 2 QB, but did not play...Vs. Minnesota (Oct. 29): Served as the No. 2 QB, but did not see any action...Vs. L.A. Chargers (Nov. 19): Was the No. 2 QB, but did not see any action...At Detroit (Nov. 23): Served as the No. 2 QB, but did not play...Vs. Manses City (Dec. 3): Served as the No. 2 QB, but did not see any action...At N.Y. Giants (Dec. 11): Was the No. 2 QB, but did not play...Vs. Tampa Bay (Dec. 17): Served as the No. 2 QB, but did not see any action...At N.Y. Giants (Dec. 24): Was the No. 2 QB, but did not play...Vs. Tampa Bay (Dec. 17): Served as the No. 2 QB, but did not see any action...At N.Y. Giants (Dec. 24): Was the No. 2 QB, but did not see any action...At N.Y. Giants (Dec. 24): Was the No. 2 QB, but did not see any action...At N.Y. Giants (Dec. 24): Was the No. 2 QB, but did not see any action...At N.Y. Giants (Dec. 24): Was the No. 2 QB, but did not see any action...At N.Y. Giants (Dec. 24): Was the No. 2 QB, but did not see any action...At N.Y. Giants (Dec. 24): Was the No. 2 QB, but did not see any action...At N.Y. Giants (Dec. 24): Was the No. 2 QB, but did not see any action...At N.Y. Giants (Dec. 24): Was the No. 2 QB, but did not see any action...At N.Y. Giants (Dec. 24): Was the No. 2 QB, but did not see any action...At N.Y. Giants (Dec. 24): Was the No. 2 QB, but did not see any action...At N.Y. Giants ( action....At Calonia Use. 249, Was title No. 2 big, but not see any action....At Calonia Use 1.2 big. but not see any action....At Immissata (bec. 31). Took over at use 10 to Veror the final series with the Packers leading, 33-10, and played the final eight snaps. Found WR Bo Melton for a 37-yard completion to the Minnesota 30 on his first career passing attempt before kneeling to run out the clock on the final two snaps...Vs. Chicago (Jan. 7): Served as the No. 2 QB, but did not play...At Dallas (NFC Wild Card, Jan. 14): Appeared not here snaps, taking over for Love on one series in the fourth quarter with the Packers holding a 48-24 lead...At San Francisco (NFC Divisional, Jan. 20): Served as the No. 2 QB, but did not see any action.

SEAN	CLIFFOR	RD'S NFL	REGU	LAR-	SEAS	ON PA	SSIN	G/RU	SHI	NG S	TAT	IST	ICS						
								PASS	ING							RUS	SHING		
DATE	TEAM	GP	GS	ATT.	CMP.	PCT.	YDS	AVG.	TD	INT.	LG	SK	LST	RATE	NO.	YDS.	AVG.	LG	TD
2023	Packers	2	0	1	- 1	100.0	37	37.0	0	0	37	0	0	118.8	3	-2	-0.7	0	0
TOTAL	.S	2	0	- 1	1	100.0	37	37.0	0	0	37	0	0	118.8	3	-2	-0.7	0	0

SEAN	CLIFFOR	D'S NFL	POST	SEAS	ON PA	ASSIN	IG/RL	ISHIN	G S	TATI	STI	CS							
								PASS	ING							RUS	SHING		
DATE	TEAM	GP	GS	ATT.	CMP.	PCT.	YDS	AVG.	TD	INT.	LG	SK	LST	RATE	NO.	YDS.	AVG.	LG	TD
2023	Packers	1	0	0	0	0.0	0	0.0	0	0	0	0	0	0.0	0	0	0.0	0	0
TOTAL	.S	1	0	0	0	0.0	0	0.0	0	0	0	0	0	0.0	0	0	0.0	0	0

### SINGLE-GAME HIGHS: QUARTERBACK

37 at Minnesota Vikings, Dec 31, 2023 Long Passes

34 at Minnesota Vikings, Dec 31, 2023

**Rush Attempts** 

2 at Minnesota Vikings, Dec 31, 2023 1 at Chicago Bears, Sep 10, 2023

2023 GXG REGULAR SEASON (PACKERS)

							PA	SSING						l	RUSHII	NG	
DATE	OPPONENT	P/S	ATT	CMP	YDS	PCT	Y/A	Y/C	TD	INT	LG	SK/YD	RATE	ATT	YDS	LG	TD
09/10	at Bears	Р	0	0	0	0.0	0.0	0.0	0	0	0	0/0	0.0	1	0	0	0
09/17	at Falcons							D	ID N	OT PL	.AY						
09/24	Saints							D	ID N	OT PL	.AY						
09/28	Lions							D	ID N	OT PL	.AY						
10/09	at Raiders							D	ID N	OT PL	.AY						
10/22	at Broncos							D	ID N	OT PL	.AY						
10/29	Vikings							D	ID N	OT PL	.AY						
11/05	Rams							D	ID N	OT PL	.AY						
11/12	at Steelers							D	ID N	OT PL	.AY						
11/19	Chargers							D	ID N	OT PL	.AY						
11/23	at Lions							D	ID N	OT PL	.AY						
12/03	Chiefs							D	ID N	OT PL	.AY						
12/11	at Giants							D	ID N	OT PL	.AY						
12/17	Buccaneers							D	ID N	OT PL	.AY						
12/24	at Panthers							D	ID N	OT PL	.AY						
12/31	at Vikings	Р	1	1	37	100.0	37.0	37.0	0	0	37	0/0	118.8	2	-2	-1	0
01/07	Bears							D	ID N	OT PL	.AY						
2023 T	OTALS	2-0	1	1	37	100.0	37.0	37.0	0	0	37	0/0	118.8	3	-2	0	0

						P/	ASSIN	G						RUSHI	NG	
DATE OPPONENT	P/S	ATT	CMP	YDS	PCT	Y/A	Y/C	TD	INT	LG	SK/YD	RATE	ATT	YDS	LG	TD
01/14 at Cowboys	Р	0	0	0	0.0	0.0	0.0	0	0	0	0/0	0.0	0	0	0	0
01/20 at 49ers								DID	NOT F	LAY						
2023 TOTALS	1-0	0	0	0	0.0	0.0	0.0	0	0	0	0/0	0.0	0	0	0	0

Ht: 6-4 | Wt: 250 | Born: January 30, 2000 | NFL Games Played/Started: 4/0 | Acquired: FA-23

- Signed by Green Bay as an undrafted free agent on May 5, 2023
- Spent one season at Georgia (2018) and three seasons at Florida (2020-22).
   Appeared in 46 games with 34 starts during his collegiate career.
- Registered 137 tackles (69 solo), 34 tackles for a loss, 15½ sacks, 40 QB hurries, 10 passes defensed, a forced fumble and a fumble recovery
- Farned second-team All-SEC honors from *The Associated Press* after posting 41 tackles (21 solo), 9½ tackles for a loss, four sacks and a team-high 18 QB hurries in his first season at Florida (2020).

2023 SEASON: Played in four games and was inactive (healthy scratch) for 12 contests...Also dressed for one other game but did not see any action...Was inactive (healthy scratch)...Vs. New Orleans (Sept. 12): Inactive (healthy scratch)...At Allanta (Sept. 17): Inactive (healthy scratch)...Vs. New Orleans (Sept. 24): Made his NFL debut, playing one snap on defense...Vs. Detroit (Sept. 28): Inactive (healthy scratch)...At Las Vegas (Oct. 9): Played three snaps on special teams...At Denver (Oct. 22): Logged three snaps on defense and two on special teams...Vs. Minnesofa (Oct. 29): Inactive (healthy scratch)...Vs. L.A. Rams (Nov. 5): Inactive (healthy scratch)...Vs. L.A. Chargers (Nov. 19): Inactive (healthy scratch)...Vs. L.A. Chargers (Nov. 19): Inactive (healthy scratch)...At Detroit (Nov. 23): Played four snaps on special teams...Vs. Kansas City (Dec. 3): Inactive (healthy scratch)...At N.Y. Giants (Dec. 11): Was active, but did not play...Vs. Tampa Bay (Dec. 17): Inactive (healthy scratch)...At Cargina (Dec. 24): Inactive (healthy scratch)...At Minnesota (Dec. 31): Inactive (healthy scratch)...Vs. Chicago (Jan. 7): Inactive (healthy scratch)...At Dallas (NFC Wild Card, Jan. 14): Inactive (healthy scratch)...At San Francisco (NFC Divisional, Jan. 20): Inactive (healthy scratch)...

BREN	ITON CO	X JR.'S I	IFL RE	GU	L/	۱R	-SE	ASO	N D	EFEI	VISIV	E S	TAT	IST	IC:	5											
							1	ACKL	.ES			IN	TERO	EP1	TIOI	IS							ST			MIS	SC
YEAR	TEAM	GF	GS	TK	S	Α	TFL	YDS	SK	YDS	QBH	NO	YDS	LG	TD	PD	FF	FR	TD	YDS	TK	S	Α	FF	FR	S	Α
2023	Packers	4	. (	0	0	0	0	0	0.0	0.0	0	0	0	0	0	0	0	0	0	0	0	0	0	0	0	0	0
NFL T	OTALS	4		0	0	0	0	0	0.0	0.0	0	0	0	0	0	0	0	0	0	0	0	0	0	0	0	0	0

## 2023 GXG REGULAR SEASON (PACKERS)

DATE OPPONENT	P/S	TK S A SK YDS INT PD FF FR
09/10 at Bears		INACTIVE
09/17 at Falcons		INACTIVE
09/24 Saints	Р	0 0 0 0.0 0.0 0 0 0 0
09/28 Lions		INACTIVE
10/09 at Raiders	Р	0 0 0 0.0 0.0 0 0 0 0
10/22 at Broncos	Р	0 0 0 0.0 0.0 0 0 0 0
10/29 Vikings		INACTIVE
11/05 Rams		INACTIVE
11/12 at Steelers		INACTIVE
11/19 Chargers		INACTIVE
11/23 at Lions	Р	0 0 0 0.0 0.0 0 0 0 0
12/03 Chiefs		INACTIVE
12/11 at Giants		DID NOT PLAY
12/17 Buccaneers		INACTIVE
12/24 at Panthers		INACTIVE
12/31 at Vikings		INACTIVE
01/07 Bears		INACTIVE
2023 TOTALS	4-0	0 0 0 0.0 0.0 0 0 0 0
2023 GXG POSTS	EASON	(PACKERS)
DATE OPPONENT	P/S	TK S A SK YDS INT PD FF FR

INACTIVE

INACTIVE

0 0 0 0.0 0.0 0 0 0

01/14 at Cowboys

01/20 at 49ers

2023 TOTALS

Ht: 6-4 | Wt: 252 | Born: April 2, 1997 | NFL Games Played/Started: 39/1 | Acquired: FA-21 (PS-Ind.)

- Played in all 17 games with one start last season, appearing on a team-high 342 plays on special teams and ranking No. 4 on the club with a career-high 10 tackles on special teams.
- Appeared in 14 games for the Packers in 2021, recording four catches for 35 yards (8.8 avg.) along with five tackles on special

- Ranked No. 1 on the Packers with 15 tackles on special teams over the past two seasons (2021-22).
   Played in eight games as a rookie for the Jacksonville Jaguars in 2020, seeing time primarily on special teams.
   Appeared in 48 games with 26 starts during his collegiate career (Connecticut, 2016-18; Georgia Tech, 2019), posting 64

Appealed in 40 gaines with 20 states using incompanies.
 Catches for 648 yards (10.1 avg.), and eight TDs.
 Posted six TD receptions as a junior at Connecticut in 2018, tied for the second most in a season in school history by a tight

2023 SEASON: Placed on injured reserve (knee) on Aug. 21.

#### **TYLER DAVIS' NFL REGULAR-SEASON RECEIVING STATISTIC** TEAM YDS LG AVG 2020 Jaguars 8 n n n 0.0 n N 0 0 2021 Packers 14 4 35 8.8 22 2022 **Packers** 17 1 4 26 6.5 23 0 8 61 23 0 NFL TOTALS 39 1 7.6

TYLE	R DAVIS'	NFL POS1	TSEA:	SON RECEIVING	STATISTICS			
						RECEIVING		
DATE	TEAM	GP	GS	NO.	YDS.	AVG.	LG	TD
2021	Packers	1	0	0	0	0.0	0	0
NFL T	OTALS	1	0	0	0	0.0	0	0

## SINGLE-GAME HIGHS: RECEIVING

Receptions 2 at Tampa Bay Buccaneers, Sep 25, 2022 2 vs. Minnesota Vikings, Jan 02, 2022 Receiving Yards

26 at Tampa Bay Buccaneers, Sep 25, 2022 22 at Baltimore Ravens, Dec 19, 2021

Longest Receptions **Special Teams Tackles** 

23 at Tampa Bay Buccaneers, Sep 25, 2022 22 at Baltimore Ravens, Dec 19, 2021 2 vs. Minnesota Vikings, Jan 01, 2023 2 vs. Los Angeles Rams, Dec 19, 2022

...1 more at 2.

Last name is pronounced duh-gwa-ruh

Appeared in 33 games with five starts over the last two seasons and caught 38 passes for 359 yards (9.4 avg.) and two TDs.

33 Posted a career-long 62-yard TD catch in the 2021 season finale at Detroit, the longest TD catch by a Green Bay TE since Tom Crabtree's 72-yard score vs. Arizona on Nov. 4, 2012

Played in two games with one start as a rookle in 2020 and had one reception for 12 yards before sustaining a season-ending knee injury in Week 4 vs. Atlanta.

knee injury in Week 4 vs. Atlanta.

Became just the second rookie TE to start for the Packers in Week 1 since the 1970 AFL-NFL merger (Richard Rodgers, 2014).

Posted 1,117 receiving yards at the University of Cincinnati, joining Brent Celek (1,135 yards) as the only tight ends in school history to post 1,000-plus receiving yards, and 92 career receptions, the most by a TE in school annals.

Was selected by the Packers in the third round (No. 94 overall) in 2020, becoming the highest-drafted player from the University of Cincinnati since Chiefs TE Travis Kelce in 2013 (No. 61 overall).

2023 SEASON: Appeared in 15 games with four starts and posted eight receptions for 65 yards (8.1 avg.) and four tackles on special

JOSIA	JOSIAH DEGUARA'S NFL REGULAR-SEASON RECEIVING STATISTICS											
					REC	EIVING						
DATE	TEAM	GP	GS	NO.	YDS.	AVG.	LG	TD				
2020	Packers	2	1	1	12	12.0	12	0				
2021	Packers	16	2	25	245	9.8	62t	2				
2022	Packers	17	3	13	114	8.8	25	0				
2023	Packers	15	4	8	65	8.1	19	0				
NFL TO	OTALS	50	10	47	436	9.3	62t	2				

JOSIA	JOSIAH DEGUARA'S NFL POSTSEASON RECEIVING STATISTICS											
						RECEIVING						
DATE	TEAM	GP	GS	NO.	YDS.	AVG.	LG	TD				
2021	Packers	1	0	0	0	0.0	0	0				
2023	Packers	2	0	0	0	0.0	0	0				
NFL TO	OTALS	3	0	0	0	0.0	0	0				

## SINGLE-GAME HIGHS: RECEIVING

Receptions 5 at Detroit Lions, Nov 06, 2022 **Longest Receptions** 62t at Detroit Lions, Jan 09, 2022 25 at Detroit Lions, Nov 06, 2022 4 vs. Detroit Lions, Sep 28, 2023 66 at Detroit Lions, Jan 09, 2022 **Receiving Yards** ...2 more at 25.

44 vs. Chicago Bears, Dec 12, 2021 Receiving TDs 1 at Detroit Lions, Jan 09, 2022 22.0 at Detroit Lions, Jan 09, 2022 1 at Minnesota Vikings, Nov 21, 2021

Receiving Average 14.7 vs. Chicago Bears, Dec 12, 2021

## SINGLE-GAME HIGHS - POSTSEASON: RUSHING/RECEIVING

Special Teams Tackles 1 vs. San Francisco 49ers, Jan 22, 2022

## 2023 GXG REGULAR SEASON (PACKERS)

			REC	EIVING		
DATE OPPONENT	P/S	NO.	YDS.	AVG.	LG	TD
09/10 at Bears	S	0	0	0.0	0	0
09/17 at Falcons	S	2	5	2.5	4	0
09/24 Saints	S	0	0	0.0	0	0
09/28 Lions	P	4	34	8.5	13	0
10/09 at Raiders	Р	1	19	19.0	19	0
10/22 at Broncos	Р	0	0	0.0	0	0
10/29 Vikings	Р	0	0	0.0	0	0
11/05 Rams	Р	1	7	7.0	7	0
11/12 at Steelers	Р	0	0	0.0	0	0
11/19 Chargers	Р	0	0	0.0	0	0
11/23 at Lions			INACTIV	E/INJURY		
12/03 Chiefs			INACTIV	E/INJURY		
12/11 at Giants	P	0	0	0.0	0	0
12/17 Buccaneers	S	0	0	0.0	0	0
12/24 at Panthers	Р	0	0	0.0	0	0
12/31 at Vikings	Р	0	0	0.0	0	0
01/07 Bears	Р	0	0	0.0	0	0
2023 TOTALS	15-4	8	65	8.1	19	0

			NEU	EIVING		
DATE OPPONENT	P/S	NO.	YDS.	AVG.	LG	TD
01/14 at Cowboys	Р	0	0	0.0	0	0
01/20 at 49ers	P	0	0	0.0	0	0
2023 TOTALS	2-0	0	0	0.0	0	0

Was one of only two running backs in the league (Steelers RB Najee Harris) to rush for 750-plus yards and play in all 17 regular-season games in 2021 and 2022.

Led the team with a career-best seven rushing TDs last season despite starting only three games, the most rushing TDs by a

Green Bay player with three or fewer starts since RB Vince Workman in 1991 (seven rushing TDs, zero starts).

Posted at least one rushing TD in five consecutive games last season (Weeks 12-13, 15-17), tied for the fourth-longest streak

n franchise history

Ranked No. 3 on the team with a career-high 1,116 yards from scrimmage in 2021, teaming with RB Aaron Jones (1,190) to become just the second RB duo in franchise history to both eclipse 1,100 yards from scrimmage in the same season (John Brockington/MacArthur Lane in 1972).

Posited a career-best 124 yards rushing and a career-high two TDs on 21 carries (5.9 avg.) in 2020 vs. Tennessee in Week 16, becoming the first rookie in franchise history to rush for 120-plus yards and two TDs in a game. Was a three-time All-Atlantic Coast Conference first-team selection and finished his career as Boston College's all-time leader in rushing yards (4,238), rushing TDs (38) and all-purpose yards (4,618).

AJ DI	ILLON'S N	FL REGUL	_AR-SI	EASON I	RUSHING	RECEIV	ING ST	ATIS	TICS				
					RUS	SHING				REC	EIVING		
DATE	TEAM	GP	GS	NO.	YDS.	AVG.	LG	TD	NO.	YDS.	AVG.	LG	TD
2020	Packers	11	0	46	242	5.3	30t	2	2	21	10.5	16	0
2021	Packers	17	2	187	803	4.3	36	5	34	313	9.2	50	2
2022	Packers	17	3	186	770	4.1	27	7	28	206	7.4	17	0
2023	Packers	15	6	178	613	3.4	40	2	22	223	10.1	35	0
NFL TO	OTALS	60	11	597	2,428	4.1	40	16	86	763	8.9	50	2

AJ DI	AJ DILLON'S NFL POSTSEASON RUSHING/RECEIVING STATISTICS												
	RUSHING RECEIVING												
DATE	TEAM	GP	GS	NO.	YDS.	AVG.	LG	TD	NO.	YDS.	AVG.	LG	TD
2020	Packers	2	0	9	44	4.9	9	0	1	13	13.0	13	0
2021	Packers	1	0	7	25	3.6	6t	1	0	0	0.0	0	0
NFL TO	NFL TOTALS 3 0 16 69 4.3 9 1 1								1	13	13.0	13	0

### SINGLE-GAME HIGHS: RUSHING/RECEIVING

Rush Attempts 21 vs. Seattle Seahawks, Nov 14, 2021 21 vs. Tennessee Titans, Dec 27, 2020 **Rushing Yards** 124 vs. Tennessee Titans, Dec 27, 2020

93 at Chicago Bears, Dec 04, 2022 Rushing Average 8.0 at Philadelphia Eagles, Nov 27, 2022 7.8 at Pittsburgh Steelers, Nov 12, 2023 40 at Pittsburgh Steelers, Nov 12, 2023

Longest Runs 36 at Chicago Bears, Oct 17, 2021 Rushing TDs 2 vs. Los Angeles Rams, Dec 19, 2022 2 vs. Minnesota Vikings, Jan 02, 2022

.2 more at 2. Receptions 6 at Minnesota Vikings, Nov 21, 2021

5 vs. Minnesota Vikings, Oct 29, 2023 2 more at 5

### SINGLE-GAME HIGHS - POSTSEASON: RUSHING/RECEIVING

1 vs. San Francisco 49ers, Jan 22, 2022

Rush Attempts 7 vs. San Francisco 49ers, Jan 22. 2022 Receptions 1 vs. Tampa Bay Buccaneers, Jan 24, 2021 6 vs. Los Angeles Rams, Jan 16, 2021 Receiving Yards 13 vs. Tampa Bay Buccaneers, Jan 24, 2021 27 vs. Los Angeles Rams, Jan 16, 2021 **Rushing Yards** Longest Receptions 25 vs. San Francisco 49ers, Jan 22, 2022 All-Purpose Yards 3.6 vs. San Francisco 49ers, Jan 22, 2022 Rushing Average 9 vs. Tampa Bay Buccaneers, Jan 24, 2021 Most TDs Longest Runs 9 vs. Los Angeles Rams, Jan 16, 2021

13 vs. Tampa Bay Buccaneers, Jan 24, 2021 30 vs. Tampa Bay Buccaneers, Jan 24, 2021 27 vs. Los Angeles Rams, Jan 16, 2021 1 vs. San Francisco 49ers, Jan 22, 2022

...2 more at 2.

62 vs. Seattle Seahawks, Nov 14, 2021

49 at Cincinnati Bengals, Oct 10, 2021

12.3 at Cincinnati Bengals, Oct 10, 2021

50 vs. Seattle Seahawks, Nov 14, 2021

1 vs. Los Angeles Rams, Nov 28, 2021

129 vs. Tennessee Titans, Dec 27, 2020

128 vs. Seattle Seahawks, Nov 14, 2021

2 vs. Los Angeles Rams, Dec 19, 2022

2 vs. Minnesota Vikings, Jan 02, 2022

35 at New York Giants, Dec 11, 2023

1 at Cincinnati Bengals, Oct 10, 2021

12.7 at Detroit Lions, Nov 23, 2023

### 2023 GXG REGULAR SEASON (PACKERS)

Rushing TDs

		` `		RU	SHING				REC	EIVING		
DATE	OPPONENT	P/S	NO.	YDS.	AVG.	LG	TD	NO.	YDS.	AVG.	LG	TD
09/10	at Bears	P	13	19	1.5	7	0	2	17	8.5	12	0
09/17	at Falcons	S	15	55	3.7	8	0	1	8	8.0	8	0
09/24	Saints	S	11	33	3.0	14	0	0	0	0.0	0	0
09/28	Lions	P	5	11	2.2	6	0	0	0	0.0	0	0
10/09	at Raiders	S	20	76	3.8	11	1	0	0	0.0	0	0
10/22	at Broncos	P	15	61	4.1	15	0	2	34	17.0	29	0
10/29	Vikings	P	6	11	1.8	7	0	5	41	8.2	16	0
11/05	Rams	P	9	40	4.4	12	0	1	3	3.0	3	0
11/12	at Steelers	P	9	70	7.8	40	0	1	11	11.0	11	0
11/19	Chargers	P	14	29	2.1	6	0	4	32	8.0	20	0
11/23	at Lions	S	14	43	3.1	17	0	3	38	12.7	22	0
12/03	Chiefs	S	18	73	4.1	10	0	1	14	14.0	14	0
12/11	at Giants	S	15	53	3.5	8	0	2	25	12.5	35	0
12/17	Buccaneers					IN	ACTIVĖ/IN	JURY				
12/24	at Panthers	P	7	12	1.7	3	1	0	0	0.0	0	0
12/31	at Vikings	P	7	27	3.9	11	0	0	0	0.0	0	0
01/07	Bears					IN	ACTIVĖ/IN	JURY				
2023 TOT	ALS	15-6	178	613	3.4	40	2	22	223	10.1	35	0

Receiving Yards

**Receiving Average** 

Longest Receptions

All-Purpose Yards

Receiving TDs

Most TDs

				RU:	SHING				REC	EIVING		
DATE	OPPONENT	P/S	NO.	YDS.	AVG.	LG	TD	NO.	YDS.	AVG.	LG	TD
01/14	at Cowboys					IN	ACTIVE/IN	IJURY				
01/20	at 49ers					IN	ACTIVE/IN	JURY				
2023 TOT	TALS	N-N	n	n	0.0	Π	n	n	n	0.0	n	Π

Last name is pronounced DOBBS

- ls one of only three players in team history to post 100-plus catches, 1,000-plus receiving yards and 10-plus receiving TDs in his first two NFL seasons, joining WRs James Lofton (1978-79) and Sterling Sharpe (1988-89).

  Played in 13 games with seven starts as a rookie last season and ranked No. 4 on the team with 42 catches for 425 yards (10.1).
- avg.) and three TDs (No. 4 on the team)
- and the best of the carry. For the carry, Posted 26 catches in the first six games last season, the most in franchise history by a rookie in the team's opening six games. Made his first NFL start at Tampa Bay in Week 3 and had a season-high eight catches, tide for the second most by a Green Bay rookie in a game behind only Max McGee's nine receptions at the L.A. Rams on Dec. 12, 1954.

  Earned first-team All-Mountain West honors as a senior at Nevada in 2021 after tying for the conference lead with 11 receiving
- This and ranking No. 2 in receiving yards per game (100.8).
  Led the Mountain West in receiving yards (1,002) as a junior in 2020 and was tied for the conference lead with nine TD catches. Among players with 50-plus catches, ranked No. 3 in the nation in yards per catch (17.3).

223 SEASON: Appeared in all 17 games with 16 starts and ranked No. 2 on the team with 59 receptions for 674 yards (11.4 avg.) and eight TDs (tied for the team lead and tied for No. 8 in the NFL)...Ranked No. 4 in the NFL with seven receiving TDs in the red zone...Started both playoff games and led the team with 10 receptions for 234 yards (23.4 avg.) and a TD...His 234 receiving yards were the seventh most in franchise history in a single postseason and the second most by a player with only one or two playoff games behind only WR Davante Adams (298 yards in two games in 2019)...At Chicago (Sept. 10): Played 29 snaps and posted a career-high two receiving TDs, hauling in an 8-yard TD pass from QB Jordan Love on Grean By's opening drive and a 4-yard score early in the fourth quarter. Finished with a team-high four catches for 26 yards (6.5 avg.)...At Atlanta (Sept. 17): Started and played 38 snaps, hauling in two passes for 30 yards (15.0 avg.)...Vs. New Orleans (Sept. 24): Started and played 68 snaps, posting five receptions for a team-high 73 yards (14.6 avg.), and a TD. Hauled in a game-winning 8-yard TD pass from Love with 2:56 remaining, making the back-shoulder catch over Saints CB Isaac Yiadom...Vs. Detroit (Sept. 28): Started and played 50 of 58 snaps, posting a 4-yard receptions for a career-high nine receptions for a career-high nine receptions for a career-best 95 yards (10.6 avg.)...At Las Vegas (Dct. 9): Started and played 50 of 58 snaps, posting a 4-yard reception...At Denver (Oct. 22): Started and played 50 of 64 snaps, recording a pair of receptions for 30 avdrs (15.0 avg.)... un be went up for more ball and wrestled it away from CB team with a career-high nine receptions for a career-best 95 yards (10.6 avg.)...At Las Vegas (Oct. 9): Started and played 50 of 58 snaps, posting a 4-yard reception. At Denver (Oct. 22): Started and played 52 of 64 snaps, recording a pair of receptions for 30 yards (15.0 avg.), including a 16-yard TD grab late in the third quarter when he went up for a jump ball and wrestled it away from CB Patrick Surtain for the score...Vs. Minnesota (Oct. 29): Started and played 56 of 68 snaps, hauling in a 1-yard TD pass late in the third quarter and finishing with four catches for 18 yards (4.5 avg.) on the afternoon...Vs. L.A. Rams (Nov. 5): Started and played 62 of 72 snaps, posting three receptions for 36 yards (12.0 avg.)...At Pittsburgh (Nov. 12): Started and played 56 of 68 snaps, catching three passes for 31 yards (10.3 avg.), including an 8-yard TD grab in the first quarter...Vs. L.A. Chargers (Nov. 19): Led the team with five receptions for 53 yards (10.6 avg.), highlighted by his 24-yard TD catch with 2:33 remaining that proved to be the game-winner in the 23-20 victory...At Detroit (Nov. 23): Started and played 48 snaps, catching three passes for 37 yards (12.3 avg.)...Vs. Kansas City (Dec. 3): Started and played 52 of 64 snaps, hauling in four passes for 72 yards (18.0 avg.), highlighted by a game-long 33-yard fourth-down reception in the third quarter down to the Kansas City 11 that set up a TD two plays later...At N.Y. Giants (Dec. 11): Started and played 56 of 68 snaps, posting four receptions for 32 yards (8.0 avg.). Ws. Tampa Bay (Dec. 71): Started and played 54 of 60 snaps, catching three passes for 30 yards (10.0 avg.)...At Carolina (Dec. 24): Started and played 58 on 50 pass, catching three passes for 30 yards (10.0 avg.)...At Carolina (Dec. 24): Started and played 56 of 68 snaps, hauling in three passes for 30 yards (10.0 avg.)...St. Chicago (Jan. 7): Started and played 58 of 66 snaps, hauling in three passes for 28 yards (3.9 avg.)...Vs. Chicago (Jan. 7): Started, but was limited to just 11 snaps aft (20.8 avg.)

ROME	ROMEO DOUBS' NFL REGULAR-SEASON RUSHING/RECEIVING STATISTICS												
	RECEIVING RUSHING												
DATE	TEAM	GP	GS	NO.	YDS.	AVG.	LG	TD	NO.	YDS.	AVG.	LG	TD
2022	Packers	13	7	42	425	10.1	26	3	1	11	11.0	11	0
2023	Packers	17	16	59	674	11.4	36	8	0	0	0.0	0	0
NFL TO	DTALS	30	23	101	1,099	10.9	36	11	1	11	11.0	11	0

ROMEO DOUBS' NFL POSTSEASON RUSHING/RECEIVING STATISTICS													
	RECEIVING RUSHING												
DATE	TEAM	GP	GS	NO.	YDS.	AVG.	LG	TD	NO.	YDS.	AVG.	LG	TD
2023	Packers	2	2	10	234	23.4	46	1	0	0	0.0	0	0
NFL TO	OTALS	2	2	10	234	23.4	46	1	0	0	0.0	0	0

### SINGLE-GAME HIGHS: RECEIVING

9 vs. Detroit Lions, Sep 28, 2023 8 at Tampa Bay Buccaneers, Sep 25, 2022

**Receiving Yards** 95 vs. Detroit Lions, Sep 28, 2023

79 at Carolina Panthers, Dec 24, 2023

Receiving Average 19.8 at Carolina Panthers, Dec 24, 2023

18.0 vs. Kansas City Chiefs, Dec 03, 2023

### SINGLE-GAME HIGHS - POSTSEASON: RECEIVING

Receptions 6 at Dallas Cowboys, Jan 14, 2024 4 at San Francisco 49ers, Jan 20, 2024

151 at Dallas Cowboys, Jan 14, 2024 Receiving Yards 83 at San Francisco 49ers, Jan 20, 2024

Receiving Average 25.2 at Dallas Cowboys, Jan 14, 2024 20.8 at San Francisco 49ers, Jan 20, 2024

46 at Dallas Cowboys, Jan 14, 2024 39 at Dallas Cowboys, Jan 14, 2024 Longest Receptions

Receiving TDs 1 at Dallas Cowboys, Jan 14, 2024 All-Purpose Yards

Longest Receptions

Receiving TDs

All-Purpose Yards

151 at Dallas Cowboys, Jan 14, 2024 83 at San Francisco 49ers, Jan 20, 2024

..8 more at 1.

1 at Dallas Cowboys, Jan 14, 2024

36 at Carolina Panthers, Dec 24, 2023

1 at Carolina Panthers, Dec 24, 2023

95 vs. Detroit Lions, Sep 28, 2023 79 at Carolina Panthers, Dec 24, 2023

2 at Chicago Bears, Sep 10, 2023

33 vs. Kansas City Chiefs, Dec 03, 2023

2023 GXG REGULAR SEASON (PACKERS)

DATE OPPONENT	P/S	NO.	YDS.	AVG.	LG	TD
09/10 at Bears	Р	4	26	6.5	13	2
09/17 at Falcons	S	2	30	15.0	15	0
09/24 Saints	S	5	73	14.6	30	1
09/28 Lions	S	9	95	10.6	16	0
10/09 at Raiders	S	1	4	4.0	4	0
10/22 at Broncos	S	2	30	15.0	16t	1
10/29 Vikings	S	4	18	4.5	10	1
11/05 Rams	S	3	36	12.0	17	0
11/12 at Steelers	S	3	31	10.3	20	1
11/19 Chargers	S	5	53	10.6	24t	1
11/23 at Lions	S	3	37	12.3	16	0
12/03 Chiefs	S	4	72	18.0	33	0
12/11 at Giants	S	4	32	8.0	14	0
12/17 Buccaneers	S	3	30	10.0	12	0
12/24 at Panthers	S	4	79	19.8	36	1
12/31 at Vikings	S	3	28	9.3	12	0
01/07 Bears	S	0	0	0.0	0	0
2023 TOTALS	17-16	59	674	11.4	36	8

		RECEIVING							
DATE OPPONENT	P/S	NO.	YDS.	AVG.	LG	TD			
01/14 at Cowboys	S	6	151	25.2	46	- 1			
01/20 at 49ers	S	4	83	20.8	38	0			
2023 TOTALS	2-2	10	234	23.4	46	1			

AT A CLANCE

» Last name is pronounced ee-nag-BAR-ee.

- » Played in all 17 games with seven starts as a rookie in 2022, registering 31 tackles (18 solo), three sacks, five tackles for a loss, eight QB hits and three passes defensed.
- Earned first-team All-Southeastern Conference honors and third-team All-America recognition from Pro Football Focus as a senior in 2021 after leading the team in tackles for a loss (seven), sacks (4½) and QB hurries (11).
- P Finished his junior season (2020) with a career-high six sacks on his way to earning first-team All-SEC honors from the coaches and second-team recognition from The Associated Press.
- Was named the Class AA Defensive Player of the Year and earned first-team all-state honors as a senior at Hapeville Charter Academy (Atlanta, Ga.).

2023 SEASON: Played in all 17 games with four starts and recorded a career-high 35 tackles (25 solo), two sacks, eight tackles for a loss (tied for No. 2 on the team), six quarterback hits. a pass defensed, a forced fumble and a fumble recovery... Also had two special teams tackles... Appeared in one postseason contest and was inactive (knee) for the other, recording one tackle and two quarterback hits... At Chicago (Sept. 10): Started and played 41 defensive snaps, recording a solo tackle. Added a pass defensed on third down to hold Chicago to a field goal in the first quarter. Also saw action on eight special teams plays... At Atlanta (Sept. 17): Started and played 40 snaps on defense and eight snaps on special teams, recording three tackles (two solo) on defense and a tackle on special teams. Stopped RB Tyler Allgeier after a 1-yard gain to force a third-and-long in the second quarter that led to a turnover on downs by Atlanta... Vs. New Orleans (Sept. 24): Started and played 23 snaps on defense, recording four tackles (three solo), a tackle for a loss and a OB hit. Tackled Saints DB Taysom Hill for a loss of a yard in the first quarter. Also played 11 special teams snaps... Vs. Detroit (Sept. 28): Started and played 30 defensive snaps, recording three tackles (two solo), a sack, two tackles for a loss and a quarterback hit. Sacked RB Josh Jacobs in the second quarter for a loss of 4 yards and then tackled Jacobs again for a loss of 3 yards on the first drive of the second half. Also saw action on 13 special teams snaps... At Denver (Oct. 22): Totaled 18 defensive snaps, recording two tackles (both solo) and a tackle for a loss. Also saw action on 13 special teams snaps, recording a tackle on a punt return that helped pin Denver at its 19... Vs. Minnesota (Oct. 29): Appeared on 25 defensive snaps, recording a tackle on a punt return that helped pin Denver at its 19... Vs. Minnesota (Oct. 29): Appeared on 26 defensive snaps, recording a solo tackle and a tackle for a loss. Stopped RB Darrell Henderson for a l

KING	SLEY EN	AGBARE'S	NFL I	REC	UL	AR-S	SEAS	ON	DEF	ENS	IVE	ST	λΤΙ	STI	CS											
						T/	ACKLI	S			IN	TERC	EPT	TION	S							ST		-	VIIS	C
YEAR	TEAM	GP	GS 1	K	S A	TFL	YDS	SK	YDS	QBH	NO	YDS	LG	TD	PD	FF	FR	TD	YDS	ΤK	S	ΑI	FF I	FR	S	Α
2022	Packers	17	7 3	1 1	8 13	5	17	3.0	8.0	8	0	0	0	0	3	0	0	0	0	0	0	0	0	0	0	0
2023	Packers	17	4 3	5 2	5 10	8	15	2.0	9.0	6	0	0	0	0	1	1	1	0	0	2	2	0	0	0	0	0
NFL TO	OTALS	34	11 6	6 4	3 23	13	32	5.0	17.0	14	0	0	0	0	4	1	1	0	0	2	2	0	0	0	0	0

KING	SLEY EN	AGBARE'S	NFL	PC	S	T:	SEA	SON	DE	FEN	SIVE	ST	ATIS	TI	CS												
							Ţ	ACKL	ES.			IN	ITERC	EPT	101	IS							ST			MI	SC
YEAR	TEAM	GP	GS	TK	S	A	TFL	YDS	SK	YDS	QBH	NO	YDS	LG	TD	PD	FF	FR	TD	YDS	TK	S	Α	FF	FR	S	Α
2023	Packers	1	0	1	1	0	0	0	0.0	0.0	2	0	0	0	0	0	0	0	0	0	0	0	0	0	0	0	0
NFL TO	OTALS	1	0	1	1	0	0	0	0.0	0.0	2	0	0	0	0	0	0	0	0	0	0	0	0	0	0	0	0

### SINGLE-GAME HIGHS: DEFENSIVE

Total Tackles 7 at Philadelphia Eagles, Nov 27, 2022

5 vs. Detroit Lions, Sep 28, 2023

...1 more at 5.

Solo Tackles 4 vs. Detroit Lions, Sep 28, 2023

3 vs. New Orleans Saints, Sep 24, 2023

...2 more at 3. 1.0 at Las Vegas Raiders, Oct 09, 2023 Sacks 1.0 vs. Los Angeles Rams, Dec 19, 2022

...2 more at 1.0.

## SINGLE-GAME HIGHS - POSTSEASON: DEFENSIVE

Total Tackles 1 at Dallas Cowboys, Jan 14, 2024 Solo Tackles 1 at Dallas Cowboys, Jan 14, 2024

Passes Defensed

**Tackles For Loss** 

Special Teams Tackles

1 at Chicago Bears, Sep 10, 2023

1 at Miami Dolphins, Dec 25, 2022

2 vs. Chicago Bears, Jan 07, 2024 2 at Las Vegas Raiders, Oct 09, 2023

...1 more at 2. 1 at Denver Broncos, Oct 22, 2023

1 at Atlanta Falcons, Sep 17, 2023

...2 more at 1.

## 2023 GXG REGULAR SEASON (PACKERS)

DATE OPPONENT	P/S	TK	S	Α	SK	YDS	INT	PD	FF	FR
09/10 at Bears	S	1	1	0	0.0	0.0	0	1	0	0
09/17 at Falcons	S	3	2	1	0.0	0.0	0	0	0	0
09/24 Saints	S	4	3	1	0.0	0.0	0	0	0	0
09/28 Lions	S	5	4	1	0.0	0.0	0	0	0	0
10/09 at Raiders	P	3	2	1	1.0	4.0	0	0	0	0
10/22 at Broncos	Р	2	0	2	0.0	0.0	0	0	0	0
10/29 Vikings	P	2	2	0	0.0	0.0	0	0	0	0
11/05 Rams	P	1	1	0	0.0	0.0	0	0	0	0
11/12 at Steelers	Р	0	0	0	0.0	0.0	0	0	0	0
11/19 Chargers	P	1	1	0	0.0	0.0	0	0	0	0
11/23 at Lions	P	2	2	0	0.0	0.0	0	0	0	0
12/03 Chiefs	Р	3	1	2	0.0	0.0	0	0	0	0
12/11 at Giants	Р	1	1	0	0.0	0.0	0	0	0	0
12/17 Buccaneers	Р	2	2	0	1.0	5.0	0	0	1	1
12/24 at Panthers	P	2	0	2	0.0	0.0	0	0	0	0
12/31 at Vikings	P	1	1	0	0.0	0.0	0	0	0	0
01/07 Bears	Р	2	2	0	0.0	0.0	0	0	0	0
2023 TOTALS	17-4	35	25	10	2.0	9.0	0	- 1	1	-1

DATE OPPONENT	P/S	TK S A SK YDS INT PD FF FR
01/14 at Cowboys	Р	1 1 0 0.0 0.0 0 0 0 0
01/20 at 49ers		INACTIVE/INJURY
2023 TOTALS	1-0	1 1 0 0.0 0.0 0 0 0 0

Ht: 6-0 | Wt: 210 | Born: November 1, 1994 | NFL Games Played/Started: 86/21 | Acquired: FA-22

- Appeared in all 17 games with a career-best six starts in 2022 in his first season with the Packers, recording 40 tackles (29 solo), a career-high three interceptions (No. 3 on the team), a forced fumble, a fumble recovery, three passes defensed and four special teams tackles.
- Prior to joining Green Bay, played for the Arizona Cardinals (2017-18), Philadelphia Eagles (2019-20) and Jacksonville Jaguars (2021) and recorded 60 tackles (43 solo), two tackles for a loss, a half-sack, two QB hits, an INT, three passes defensed and 31 spécial teams tackles.
- Appeared in 14 games with four starts for Jacksonville in 2021, setting career highs in tackles (50) and solo tackles (37), while
- Appeared in 14 gaines with four states for account in the posting his first career INT, a tackle for a loss and a half-sack. Played in 52 games with 34 starts in his four seasons at Auburn, finishing with 275 tackles, 1½ sacks, 11½ tackles for loss, five INTs, three forced fumbles and a fumble recovery, leading the Tigers in tackles in both 2014 (93) and 2015 (118). Earned third-team All-SEC honors from Phil Steele's College Football as a senior and third-team All-SEC recognition from the conference's coaches and media as a iunior.

2023 SEASON: Played in 13 games with nine starts and recorded 68 tackles (45 solo) and a team-high two interceptions...Ranked No. 6 on the team in total tackles and solo tackles...Was tied for No. 3 on the team in passes defensed (career-high six)...Had three tackles and a furmble recovery on special teams...Was inactive with an injury for three games...Placed on injured reserve (hamstring) on Jan. 6, 2024...At Chicago (Sept. 10): Started and played 69 of 74 defensive snaps (second most on team) while recording four tackles (one solo)...At Atlanta (Sept. 17): Was one of five players to play every snap on defense and finished fourth on the team with seven tackles (five solo)...Vs. New Orleans (Sept. 24): Was one of four players to play every snap on defense, tying LB Quay Walker with a team-high seven tackles (six solo) and leading the team with two passes defensed...Vs. Detroit (Sept. 28): Was one of four players to play every snap on defense, recording eight tackles (career-high seven solo), an interception and a pass defensed. Picked off QB Jared Goff on the third play from scrimmage and returned the ball 21 yards to the Detroit 16, which led to a Green Bay field goal...At Las Vegas (Ct. 9): Was one of three players to play every snap on defense, thing his career high with nine tackles (five solo) while adding an interception and a pass defensed. Intercepted QB Jimmy Garoppolo on the Raiders' first drive of the second half, returning it 9 yards to the Las Vegas 37 and settling up Green Bay's offense for a game-tying touchdown...At Denver (Oct. 22): Was one of four players to play every defensive snap. recording neven tackles (four solo). Also appeared on three special teams half, returning it 9 yards to the Las Vegas 37 and setting up Green Bay's offense for a game-tying touchdown...Ai Denver (Oct. 22): Was one of four players to play every defensive snap, recording seven tackles (four solo). Also appeared on three special teams plays...Vs. Minnesota (Oct. 29): One of five players to play all 72 snaps on defense, recording six tackles (four solo)...Vs. L.A. Rams (Nov. 5): Inactive (caif)...At Pittsburgh (Nov. 12): Played every snap on defense (65), tying for the team lead with a careerhigh 10 tackles (seven solo)...Vs. L.A. Chargers (Nov. 19): Inactive (biceps)...At Detroit (Wov. 23): Inactive (biceps)...Vs. Kansas City (Dec. 3): Played seven snaps on defense and nine on special teams, recording a solo tackle and a pass defensed on defense. On special teams, downed a punt at the Kansas City 3 late in the second quarter. His pass defensed came on the final play of the game as the Chiefs attempted to score on fourth down on a deep throw by Patrick Mahomes...At N.Y. Giants (Dec. 11): Appeared on three plays on defense and 13 on special teams, posting a solo tackle on defense and a fumble recovery on special teams. In the third quarter, recovered S Bobby McCain's muffed catch on a punt return, giving Green Bay the all at the Giants' 14...Vs. Tampa Bay (Dec. 17): Started and played all 62 defensive snaps, recording eight tackles (four solo) and a pass defensed. Broke up a pass intended for WR Trey Palmer to force a third-and-long situation on Tampa Bay's first drive of the third quarter... At Carolina (Dec. 24): Played seven snaps on defense and 14 on special teams, recording one tackle on punt coverage.

RUDY	FORD'S	NFL REGUL	AR-	SE	ASO	N	DEF	ENS	IVE	ST	ATIS	TIC	S														
							TAC	KLE	S			IN	TERC	EPT	101	IS							ST			MIS	SC
YEAR	TEAM	GP	GS	TK	S	Α	TFL	YDS	SK	YDS	QBH	NO	YDS	LG	TD	PD	FF	FR	TD	YDS	ΤK	S	Α	FF	FR	S	Α
2017	Cardinals	10	0	0	0	0	0	0	0.0	0.0	0	0	0	0	0	0	0	0	0	0	5	5	0	0	0	0	0
2018	Cardinals	13	1	3	1	2	0	0	0.0	0.0	0	0	0	0	0	0	0	0	0	0	6	6	0	0	0	0	0
2019	Eagles	10	0	2	1	1	0	0	0.0	0.0	0	0	0	0	0	0	0	0	0	0	4	2	2	0	0	0	0
2020	Eagles	8	1	4	3	1	1	1	0.0	0.0	0	0	0	0	0	0	0	0	0	0	11	10	1	0	0	0	0
2021	Jaguars	15	4	50	37	13	1	1	0.5	2.5	2	1	8	8	0	3	0	0	0	0	3	2	1	0	0	0	0
2022	Packers	17	6	40	29	11	0	0	0.0	0.0	0	3	87	34	0	3	1	1	0	1	4	2	2	0	0	0	0
2023	Packers	13	9	68	45	23	0	0	0.0	0.0	0	2	30	21	0	6	0	0	0	0	3	2	1	0	1	0	0
NFL TO	DTALS	86	21	167	116	51	2	2	0.5	2.5	2	6	125	34	0	12	1	1	0	1	36	29	7	0	1	0	0

### SINGLE-GAME HIGHS: DEFENSIVE

Total Tackles 10 at Pittsburgh Steelers, Nov 12, 2023 9 at Las Vegas Raiders, Oct 09, 2023

...1 more at 9. 7 at Pittsburgh Steelers, Nov 12, 2023

Solo Tackles 7 vs. Detroit Lions, Sep 28, 2023 Sacks 0.5 at Los Angeles Rams, Dec 05, 2021 Passes Defensed

3 vs. Buffalo Bills, Nov 07, 2021 2 vs. New Orleans Saints, Sep 24, 2023 1 more at 2

1 at Philadelphia Eagles, Nov 27, 2022 Forced Fumbles **Fumble Recoveries** 1 at Chicago Bears, Dec 04, 2022

Tackles For Loss 1 at Los Angeles Rams, Dec 05, 2021 1 at Dallas Cowbovs, Dec 27, 2020 2 vs. Dallas Cowboys, Nov 13, 2022 Interceptions

1 at Las Vegas Raiders, Oct 09, 2023 ...3 more at 1.

Interception Return Yards 68 vs. Dallas Cowboys, Nov 13, 2022 21 vs. Detroit Lions, Sep 28, 2023 Special Teams Tackles 3 at Washington Football Team, Sep 13, 2020 2 at Carolina Panthers, Dec 24, 2023

..4 more at 2

Longest Opp Fumble Return 1 at Chicago Bears, Dec 04, 2022

## 2023 GXG REGULAR SEASON (PACKERS)

DATE OPPONENT	P/S	TK	S	Α	SK	YDS	INT	PD	FF	FR
09/10 at Bears	S	4	1	3	0.0	0.0	0	0	0	0
09/17 at Falcons	S	7	5	2	0.0	0.0	0	0	0	0
09/24 Saints	S	7	6	1	0.0	0.0	0	2	0	0
09/28 Lions	S	8	7	1	0.0	0.0	- 1	1	0	0
10/09 at Raiders	S	9	5	4	0.0	0.0	1	1	0	0
10/22 at Broncos	S	7	4	3	0.0	0.0	0	0	0	0
10/29 Vikings	S	6	4	2	0.0	0.0	0	0	0	0
11/05 Rams				I٨	IACT	IVE/I	NJU	RY		
11/12 at Steelers	S	10	7	3	0.0	0.0	0	0	0	0
11/19 Chargers				I٨	IACT	IVE/I	NJU	RY		
11/23 at Lions				I٨	IACT	IVE/I	NJU	RY		
12/03 Chiefs	P	1	1	0	0.0	0.0	0	-1	0	0
12/11 at Giants	P	1	1	0	0.0	0.0	0	0	0	0
12/17 Buccaneers	S	8	4	4	0.0	0.0	0	1	0	0
12/24 at Panthers	P	0	0	0	0.0	0.0	0	0	0	0
12/31 at Vikings	P	0	0	0	0.0	0.0	0	0	0	0
01/07 Bears				IN.	JURI	ED RI	SEF	VE		
2023 TOTALS	13-9	68	45	23	0.0	0.0	2	6	0	0

2023 GAG PO313										
DATE OPPONENT	P/S	TK	S	Α	SK	YDS	INT	PD	FF	FR
01/14 at Cowboys				11	NJUF	RED F	ESE	RVE		
01/20 at 49ers				11	NJUF	RED F	ESE	RVE		
2023 TOTALS		0	0	0	0.0	0.0	0	0	0	0

### AT A GLANC

In 2023, was one of four NFL players with nine-plus sacks (nine), two-plus forced fumbles (two) and two-plus fumble recoveries (two) during the regular season.

From 2020-23, ranked in the top 10 among NFL linebackers in fumble recoveries (five, t-No. 4), QB hits per game (1.28, No. 5), QB hits (73, No. 7), sacks (29.5, t-No. 9), sacks per game (0.52, No. 9) and NextGenStats QB pressures (73, No. 10), according to TruMedia

according to Irunweda.

Started nine contests in 2022 before a knee injury ended his season. From Weeks 1-9, ranked in the top 10 among NFL linebackers in QB hits (12, t-No. 6), sacks (six, t-No. 8) and pressures (27, No. 9) according to TrunMedia. Led the team in both sacks (9½) and QB hits (28, No. 7 in the NFL) in 2021 and finished No. 5 among NFL LBs with 53 QB pressures according to NFL Next Gen Stats.

Finished No. 2 on the team with five sacks and tied for No. 2 on the team with 11 QB hits in 2020. Also appeared in both postseason contests, finishing with 1½ sacks (No. 2 on the team) and three QB hits (tied for No. 1 on the team).

Earned first-team All-Big Ten recognition from the league's coaches as a sophomore and as a junior at the University of

Michigan, also earning second-team honors from *The Associated Press* in both of those seasons.

2023 SEASON: Played in all 17 regular-season games (13 starts) and recorded 44 tackles (23 solo), nine sacks (No. 1 on the team), seven tackles for a loss (tied for No. 4 on the team), 22 QB hits (No. 1 on the team), two forced fumbles, two fumble recoveries and a career best two passes defensed...Led the team with 63 NextGenStat QB pressures (TruMedia)...Dating back to Week 4 of 2021, has registered 16.5 sacks in his last 18 games played at Lambeau Field...Started both postseason contests and finished with five tackles (one solo), two QB hits (tied for No. 2 on the team) and was No. 2 on the team with six NextGenStat QB pressures...At Chicago (Sept. 10): Played 12 defensive snaps in his first game back from a season-ending knee injury. Posted a pass defensed and four pressures on eight pass rushes, according to NextGenStats (TruMedia). All four pressures came on third downs that were not converted...At Allanta (Sept. 17): Saw action on 22 defensive snaps and finished with two tackles (both assist), a QB hit and after LB Preston Swith bit QR Deemond Ridder he recorded a balf sack when he teamed with IV. Kenny Clark to take Ridder four for a loss of 2 vertes. Smith hit QB Desmond Ridder he recorded a half sack when he teamed with DL Kenny Clark to take Ridder down for a loss of 2 yards at the GB 15-yard line on third-and-11 late in the third quarter. Registered three pressures on 14 pass rush snaps according to Next Generation Stats (TruMedia)...Vs. New Orleans (Sept. 24): Played 23 defensive snaps, posting three tackles (all solo), four GB hins, a career-high three sacks and three tackles for a loss. It was the first three-sack game by a Packer since LB Za'Darius Smith (vs. career-high three sacks and three tackles for a loss. It was the first three-sack game by a Packer since LB Za Darius Smith (vs. Atlanta, Oct. 5, 2020). Two of the three sacks came on third downs, forcing punts, and the third was on first-and-14 early in the fourth quarter and the Saints punted three plays later. Vs. Detroit (Sept. 28); Logged 20 snaps on defense and recorded a OB hit. Alt Las Vegas (Oct. 9): Made his first start of the season and played 30 snaps on defense, posting four tackles (two solo), a sack, a tackle for a loss and a OB hit. On a third-and-3 at the Las Vegas 49 midway through the fourth quarter, sacked OB Jimmy Garoppolo for a loss of 5 yards, forcing a punt...At Denver (Oct. 22): Started and played 40 defensive snaps, recording three tackles (two solo) and a tackle for a loss sold 5 yards, forcing a punt...At Denver (Oct. 22): Started and played 40 defensive snaps, recording three tackles (two solo) and a tackle for a loss...Vs. L. A. Rams (Nov. 5): Started and played 46 defensive snaps, finishing with three tackles (two solo) and a tackle for a loss...Vs. L. A. Rams (Nov. 5): Started and played 46 defensive snaps, recording three tackles (one solo) and two OB hits. To start the fourth quarter, teamed with DL Colby Wooden to stop RB Darrell Henderson for no gain on fourth-and-2 at the Green Bay 47. With 2:46 left in the game on fourth-and-2 and the Rams at the Green Bay 38-yard line, bull rushed OL Alaric Jackson back into OB Brett Rypein as he threw an incompletion...At Pittsburgh (Nov. 12): Totaled 44 defensive snaps and posted three tackles (one solo) and a OB hit. Two of the three tackles were for the gain of a yard and the third was a gain of 3 yards...Vs. L.A. Chargers (Nov. 19): Saw action on 45 defensive snaps, recording two tackles (one solo), a sack, two OB hits, a tackle for a loss and recovered a fumble by RB Austin Ekeler at the Green Bay 6 that was forced by D. Kenny Clark early in the fourth quarter. With 2:26 left in the fourth quarter, sacked OB Justin Herbert for a los outland West and to the first Packer since DE Aaron Kampman in 2006 to record three sacks and two forced fumbles in a game. Was one of two players (LAC LB Khalil Mack, Week 4) to register seven-plus tackles, three-plus sacks and two-plus forced fumbles in a game this season...Vs. Kansas City (Dec. 3): Saw action on 40 defensive snaps, recording four tackles (all plus forced fumbles in a game this season...\(\foats\) is. \(\foats\) kansas \(\circ\) ity \((\text{[Dec. 3}\))\): Saw action on 40 defensive snaps, recording four tackles (all assists), a \((20\) bit and with the Chiefs on the Green \(\frac{Bay}{Bay}\) because \(\frac{Ay}{Bay}\) to the Green \(\frac{Bay}{Bay}\) because \(\frac{Bay}{Bay}\) to the Green \(\frac{Bay}{Bay}\) because \(\frac{Bay}{Bay}\) to a 39 defensive snaps, posting two tackles (one solo) and two \(\frac{Bay}{Bay}\) because \(\frac{Bay}{Bay}\) dec. \(\frac{Ay}{Bay}\) because \(\frac{Ay}{Bay}\) defensive \(\frac{Ay}{Bay}\) because \(\frac{Ay}{ OB hit and two NextGenStat QB pressures. All three passes thrown on his QB hit and QB pressures went incomplete...At San Francisco (NFC Divisional, Jan. 20): Played on 42 defensive snaps, posting four tackles (all assists), a QB hit and tied for the team lead with four NextGenStat QB pressures. All four of his QB pressures came on third downs in the second half with the 49ers only converting one of the four

#### RASHAN GARY'S NFL REGULAR-SEASON DEFENSIVE STATISTICS YEAR TEAM GP GS ΤK S A TFL YDS SK YDS OBH NO YDS LG TD PD FF FR TD YDS TK S A FF FR 2019 Packers 16 0 30 14 16 3 16 2.0 13.0 7 0 0 0 0 0 0 1 0 0 00000 0 0 4 19 16 5 0 ol 0 1 0 0 ololol ol 0 0 0 2020 Packers 15 35 27 5.0 31.0 11 0 1 0 0 2021 16 16 47 27 20 8 52 9.5 71.0 28 0 0 0 0 0 2 1 0 0 ololol ol 0 Packers 9 32 21 11 7 12 0 0 ol 0 1 0 0000 0 0 0 2022 Packers 9 41 6.0 45.0 1 1 0 0 0 0 0 2 0 0000 0 0 0 2023 Packers 17 13 44 23 21 7 46 9.0 47.5 22 2 2 0 0 0 0 0 0 0 0 0 NFL TOTALS 73 42 188 104 84 30 182 31.5 207.5 80 0 0 0 4 5 6 0

RASH	IAN GARY	r'S NFL PO	STSI	EA:	SC	N	DEF	FEN	SIV	E ST.	ATIS	TIC	S														
							T	ACKL	ES.			IN	TERC	EPT	ION	S							ST			MIS	SC
YEAR	TEAM	GP	GS	TK	S	A 1	TFL	YDS	SK	YDS	QBH	NO	YDS	LG	TD	PD	FF	FR	TD	YDS	TK	S	Α	FF	FR	S	Α
2019	Packers	2	0	2	0	2	0	0	0.0	0.0	0	0	0	0	0	0	0	0	0	0	0	0	0	0	0	0	0
2020	Packers	2	0	5	3	2	1	4	1.5	8.5	3	0	0	0	0	0	0	0	0	0	0	0	0	0	0	0	0
2021	Packers	1	1	4	4	0	3	10	2.0	10.0	3	0	0	0	0	0	0	0	0	0	0	0	0	0	0	0	0
2023	Packers	2	2	5	1	4	0	0	0.0	0.0	2	0	0	0	0	0	0	0	0	0	0	0	0	0	0	0	0
NFL TO	DTALS	7	3	16	8	8	4	14	3.5	18.5	8	0	0	0	0	0	0	0	0	0	0	0	0	0	0	0	0

### SINGLE-GAME HIGHS: DEFENSIVE

7 at Detroit Lions, Nov 23, 2023 Total Tackles

7 vs. New England Patriots, Oct 02, 2022

...2 more at 7.

Solo Tackles 5 at Detroit Lions, Nov 23, 2023

4 vs. New York Jets, Oct 16, 2022 .2 more at 4.

Sacks 3 O at Detroit Lions. Nov 23, 2023

3.0 vs. New Orleans Saints, Sep 24, 2023 Passes Defensed 1 vs. Chicago Bears, Jan 07, 2024

1 at Chicago Bears, Sep 10, 2023

...2 more at 1.

### SINGLE-GAME HIGHS - POSTSEASON: DEFENSIVE

4 at San Francisco 49ers, Jan 20, 2024 Total Tackles

4 vs. San Francisco 49ers, Jan 22, 2022 Solo Tackles 4 vs. San Francisco 49ers, Jan 22, 2022

2 vs. Los Angeles Rams, Jan 16, 2021

## 2023 GXG REGULAR SEASON (PACKERS)

DATE OPPONENT	P/S	TK	S	Α	SK	YDS	INT	PD	FF	FR
09/10 at Bears	Р	0	0	0	0.0	0.0	0	- 1	0	0
09/17 at Falcons	Р	2	0	2	0.5	1.0	0	0	0	0
09/24 Saints	Р	3	3	0	3.0	20.0	0	0	0	0
09/28 Lions	Р	0	0	0	0.0	0.0	0	0	0	0
10/09 at Raiders	S	4	2	2	1.0	5.0	0	0	0	0
10/22 at Broncos	S	3	2	1	0.0	0.0	0	0	0	0
10/29 Vikings	S	3	2	1	0.0	0.0	0	0	0	0
11/05 Rams	S	3	1	2	0.0	0.0	0	0	0	0
11/12 at Steelers	S	3	1	2	0.0	0.0	0	0	0	0
11/19 Chargers	S	2	1	1	1.0	10.0	0	0	0	1
11/23 at Lions	S	7	5	2	3.0	8.0	0	0	2	1
12/03 Chiefs	S	4	0	4	0.5	3.5	0	0	0	0
12/11 at Giants	S	2	1	1	0.0	0.0	0	0	0	0
12/17 Buccaneers	S	1	1	0	0.0	0.0	0	0	0	0
12/24 at Panthers	S	2	2	0	0.0	0.0	0	0	0	0
12/31 at Vikings	S	3	1	2	0.0	0.0	0	0	0	0
01/07 Bears	S	2	1	1	0.0	0.0	0	1	0	0
2023 TOTALS	17-13	44	23	21	9.0	47.5	0	2	2	2

## 2023 GXG POSTSEASON (PACKERS)

DATE OPPONENT	P/S	TK S A	SK	YDS	INT	PD	FF	FR
01/14 at Cowboys	S	1 1 0	0.0	0.0	0	0	0	0
01/20 at 49ers	S	4 0 4	0.0	0.0	0	0	0	0
2023 TOTALS	2-2	5 1 4	0.0	0.0	0	0	0	0

Forced Fumbles 2 at Detroit Lions, Nov 23, 2023

1 vs. New England Patriots, Oct 02, 2022 .2 more at 1.

**Fumble Recoveries** 1 at Detroit Lions, Nov 23, 2023 1 vs. Los Angeles Chargers, Nov 19, 2023

...4 more at 1.

Tackles For Loss 3 vs. New Orleans Saints, Sep 24, 2023 2 vs. New York Jets. Oct 16, 2022

..3 more at 2.

Longest Opp Fumble Return 1 at Chicago Bears, Jan 03, 2021

Sacks 2.0 vs. San Francisco 49ers, Jan 22, 2022

1.5 vs. Los Angeles Rams, Jan 16, 2021 **Tackles For Loss** 3 vs. San Francisco 49ers, Jan 22, 2022

1 vs. Los Angeles Rams, Jan 16, 2021

Signed by Green Bay as an undrafted free agent on May 5, 2023

Spent one season at Mississippi (2022), two at Mississippi State (2020-21) and two at Copiah-Lincoln Community College 2018-19)

Played in 34 games with 21 starts during his three seasons in the Southeastern Conference, posting 131 receptions for 1,720 yards (13.1 avg.) and 13 TDs.

Appeared in all 13 games with 12 starts for the Rebels in 2022, earning third-team All-Southeastern Conference honors from Pro Football Focus after posting a team-high 60 receptions for a team-leading 971 yards (16.2 avg.) and five TDs.

2023 SEASON: Appeared in 13 games with one start, seeing time on offense and special teams...Posted 15 catches for 125 yards (8.3 avg.) and a TD...Registered two tackles on special teams...Was inactive for the other four contests (healthy scratch). Also was inactive (healthy scratch) for both postseason games...**At Chicago (Sept. 10)**: Started and played 29 snaps as he became the first undrafted rookie to start at WR for the Packers in Week 1 since the 1970 AFL-NFL merger. Also appeared on four plays on special undrafted rookié to starf at WR for the Packers in Week 1 since the 1970 AFL-NFL merger. Also appeared on four plays on special teams... At Altanta (Sept. 17): Played 10 snaps on offense and seven on special teams... Vs. New Orleans (Sept. 24): Appeared on 11 plays on offense and four on special teams... Vs. Detroit (Sept. 28): Inactive (healthy scratch)... At Las Vegas (Oct. 9): Inactive (healthy scratch)... At Denver (Oct. 22): Inactive (healthy scratch)... Vs. Minnesota (Oct. 29): Inactive (healthy scratch)... Vs. La. Rams (Nov. 5): Played seven snaps on offense and two on special teams... At Pittsburgh (Nov. 12): Appeared on three plays on offense and six on special teams... Vs. L.A. Chargers (Nov. 19): Played 15 snaps on offense and posted the first reception of his career, a 7-yard grab from QB Jordan Love in the second quarter. Also returned a second-quarter kickoff for 1 yard and led the team with two tackles on special teams (both on kickoffs)... At Deroit (Nov. 23): Posted a care-hiph four catches for a career-best 46 yards (11.5 avg.) in just 11 snaps on offense, including a career-long 16-yard grab... Vs. Kansas City (Dec. 3): Played 11 snaps on offense and 11 on special teams, posting a 15-yard reception... At N.Y. Giants (Dec. 11): Appeared on 23 plays on offense, posting his first career TD catch when he hauled in a 6-yard pass from Love with 1:33 remaining in the pane to give the Packers a 22-21 lead. Also played 10 snaps on special teams... Ws. Tampa Bay (Dec. 17): Appeared on 10 plays on offense, hauling in three passes for 29 yards (9.7 avg.). Also played seven snaps on special teams... At Carolina (Dec. 24): Played a career-high 51 snaps on offense, posting one reception for zero yards... At Minnesota (Dec. 31): Appeared on 40 plays on offense and three on special teams... at Carolina (Dec. 24): Played a career-high 51 snaps on offense, posting one reception for zero yards... At Minnesota (Dec. 31): Appeared on 40 plays on offense and three on special teams................................... posting one reception for zero yards...At Minnesota (Dec. 31): Appeared on 46 plays on offense and three on special teams, recording a 13-yard reception...Vs. Chicago (Jan. 7): Played 23 snaps on offense, hauling in three passes for 9 yards (3.0 avg.)...At Dallas (NFC Wild Card, Jan. 14): Inactive (healthy scratch)...At San Francisco (NFC Divisional, Jan. 20): Inactive (healthy scratch).

MALI	K HEATH'S	NFL RE	GULA	R-SEASON RECEIV	ING STATISTICS	i e		
					REC	EIVING		
DATE	TEAM	GP	GS	NO.	YDS.	AVG.	LG	TD
2023	Packers	13	1	15	125	8.3	16	1
NFL T	OTALS	13	1	15	125	8.3	16	1

MALI	K HEATH'S	<b>NFL REGU</b>	LAR-SEA	SON RET	URN S	TATIS	TICS					
			KICKOFF	RETURNS					PUNT RETU	JRNS		
DATE	TEAM	RET.	YDS.	AVG.	LG	TD	NO.	FC	YDS.	AVG.	LG	TD
2023	Packers	1	1	1.0	1	0	0	0	0	0.0	0	0
NFL T	OTALS	1	1	1.0	1	0	0	0	0	0.0	0	0

# SINGLE-GAME HIGHS: RUSHING/RECEIVING

4 at Detroit Lions, Nov 23, 2023 Receptions

Receiving Yards

3 vs. Chicago Bears, Jan 07, 2024

.1 more at 3

46 at Detroit Lions, Nov 23, 2023 29 vs. Tampa Bay Buccaneers, Dec 17, 2023

Receiving Average 11.5 at Detroit Lions, Nov 23, 2023

9.7 vs. Tampa Bay Buccaneers, Dec 17, 2023 Longest Receptions

16 at Detroit Lions, Nov 23, 2023

15 vs. Tampa Bay Buccaneers, Dec 17, 2023

..1 more at 15

Receiving TDs 1 at New York Giants, Dec 11, 2023 **All-Purpose Yards** Longest Kickoff Return Special Teams Tackles 46 at Detroit Lions, Nov 23, 2023 29 vs. Tampa Bay Buccaneers, Dec 17, 2023 1 vs. Los Angeles Chargers, Nov 19, 2023 2 vs. Los Angeles Chargers, Nov 19, 2023

1 at New York Giants, Dec 11, 2023

## 2023 GXG REGULAR SEASON (PACKERS)

			REC	EIVING		
DATE OPPONENT	P/S	NO.	YDS.	AVG.	LG	TD
09/10 at Bears	S	0	0	0.0	0	0
09/17 at Falcons	Р	0	0	0.0	0	0
09/24 Saints	Р	0	0	0.0	0	0
09/28 Lions			INA	CTIVE		
10/09 at Raiders			INA	CTIVE		
10/22 at Broncos			INA	CTIVE		
10/29 Vikings			INA	CTIVE		
11/05 Rams	P	0	0	0.0	0	0
11/12 at Steelers	P	0	0	0.0	0	0
11/19 Chargers	P	1	7	7.0	7	0
11/23 at Lions	P	4	46	11.5	16	0
12/03 Chiefs	P	1	15	15.0	15	0
12/11 at Giants	P	1	6	6.0	6t	1
12/17 Buccaneers	P	3	29	9.7	15	0
12/24 at Panthers	P	1	0	0.0	0	0
12/31 at Vikings	P	1	13	13.0	13	0
01/07 Bears	Р	3	9	3.0	4	0
2023 TOTALS	13-1	15	125	8.3	16	1

			REC	EIVING						
DATE OPPONENT	P/S	NO.	YDS.	AVG.	LG	TD				
01/14 at Cowboys			INA	CTIVE						
01/20 at 49ers										
2023 TOTALS	0-0	0	0	0.0	0	0				

Has appeared in 70 games with 68 starts in his first five seasons and started games at four different positions on the line (51 at LG, eight at LT, six at RT, three at C)

Started all 15 games he appeared in last season (10 at LG and five at RT), earning Pro Bowl recognition for the second time in the last three seasons (replacement for Eagles G Landon Dickerson).

Was selected to his first career Pro Bowl in 2020, becoming just the third offensive lineman in team history to be named to the Pro Bowl within his first two seasons in the NFL (Deral Teteak, 1952; Charley Brock, 1940).

Started games at three different positions in 2020 (12 at LG, three at C, one at RT), becoming the first Green Bay offensive lineman to start a game at guard, center and tackle in the same season since the 1970 AFL-NFL merger.

Was part of a line that allowed one sack or zero sacks in a league-best 13 games in 2020, tied for the most in a season in team

history (2004)

Was named to the PFWA All-Rookie team in 2019, only the second Packers guard to be selected since 1974 (Daryn Colledge, 2006), after appearing in all 16 games with 14 starts at LG.
Selected by the Packers in the second round (No. 44 overall) of the 2019 NFL Draft out of Mississippi State.

2023 SEASON: Started all 15 games he appeared in at LG and was inactive (knee) for the other two contests (Weeks 3-4)...Part of a line that allowed 30 sacks on the season, good for No. 3 in the NFL... Helped the offense rank tied for No. 6 in the NFL in giveaways (18) and No. 5 in third-down percentage (47.1)... Helped protect OB Jordan Love as he ranked No. 2 in the NFL in passing TDs (32) and No. 7 in passing yards (4,159) and TD/INT ratio (2.91)... Also started both playoff contests at LG as the line did not allow a sack in either game, the first time ever that the Packers played multiple games in a postseason and did not allow a sack... Alt Chicago (Sept. 10): Started at LG and played 55 of 60 snaps, coming out of the game for the final series with the Packers leading, 38-20. Part of a line that allowed just one sack of Love on the afternoon as he posted a 123.2 passer rating (15 of 27, 245 yards, three TDs. no INTs)... At Atlanta (Sept. 17): Started at LG and played 18 snaps, but sustained a knee injury in the second quarter and did not return... Vs. New Orleans (Sept. 24): Inactive (knee)... Vs. Detroit (Sept. 29): Inactive (knee)... At Las Vegas (Oct. 9): Returned after missing two games, starting at LG and playing all 58 snaps... At Denver (Oct. 22): Started at LG and played all 64 snaps as the line did not allow a sack of Love, Green Bay's first zero-sack game since 2022 at Chicago in West 13... Vs. Minnesota (Oct. 29): Started at LG and played all 68 snaps... Vs. L. A. Rams (Nov. 5): Started and LG and played 64 of 72 snaps, coming out of the game for the final eight plays with the Packers holding a 20-3 lead. Helped clear the way for the Packers is season-high 184 rushing yards on 38 carries (4.8 avg.)... At Pitisburgh (Nov. 12): Started at LG and played all 68 snaps, helping to protect Love as he threw for 267 yards and two TDs on 27-of-40 passing with no INTs (108.5 rating). At Detroit (Nov. 23): Started at LG and played all 64 snaps, helping to protect Love as he threw for 268 yards and three TDs the Packers holding a big lead)...At San Francisco (NFC Divisional, Jan. 20): Started at LG and played all 67 snaps as the line did not allow a sack, the first time in franchise history that the Packers did not give up a sack in back-to-back games in a single postseason. Helped clear the way for Jones to rush for 108 yards on 18 carries (6.0 avg.) as he became only the second player in team history to register back-to-back 100-yard rushing games in the playoffs (RB Dorsey Levens, 1997).

ELGT	ON JENKI	INS' NFL F	REGUL	AR-SEASON STATISTICS
DATE	TEAM	GP	GS	
2019	Packers	16	14	
2020	Packers	16	16	
2021	Packers	8	8	
2022	Packers	15	15	
2023	Packers	15	15	
NFL TO	OTALS	70	68	

ELGT	ON JENKII	NS' NFL F	POSTS	EASON STATISTICS	S
DATE	TEAM	GP	GS		
2019	Packers	2	2		
2020	Packers	2	2		
2023	Packers	2	2		
NFL TO	OTALS	6	6		

Ht: 6-0 | Wt: 205 | Born: December 2, 1999 | NFL Games Played/Started: 12/4 | Acquired: D7c-23

- Played in 62 games, the second most in school history (Jake Hummel, 63, 2017-21), and set Iowa State and Big 12 records with 54 career starts
- Finished his collegiate career starting the final 53 games.
- Spent his first four seasons at cornerback before switching to safety for his final season
- Earned second-team All-Big 12 honors from the league's coaches in 2022 after earning honorable mention accolades from 2019-2021. Also earned first-team All-Big 12 honors from *Phil Steele's College Football* and honorable mention All-Big 12 from the Pro Football Network in 2022.
- In five seasons, posted 243 tackles (164 solo), 14 tackles for a loss, three sacks, 28 passes defensed, two interceptions and five forced fumbles.
- Was a three-year starter and twice earned all-state honors at St. Petersburg (Fla.) High School.

2023 SEASON: Played in 12 games with four starts and recorded 23 tackles (17 solo), three passes defensed and an interception...Was inactive (healthy scratch) for the other five games...Appeared in both playoff contests, recording a solo tackle on defense and a tackle on special teams...At Chicago (Sept. 10): Inactive (healthy scratch)...At Allanta (Sept. 17): Inactive (healthy scratch)...Vs. New Orleans (Sept. 24): Inactive (healthy scratch)...Vs. Detroit (Sept. 28): Inactive (healthy scratch)...At Las Vegas (Oct. 9): Inactive (healthy scratch)...At Denver (Oct. 22): Made his NFL debut, playing four snaps on defense and 11 on special teams...Vs. L.A. Rams (Nov. 5): Made his first career start in place of injured S Rudy Ford (calf), playing every snap (58) on defense and recording a solo tackle, two passes defensed and an interception. Snagged his first career interception when QB Brett Rypien's pass, intended for WR Cooper Kupp, was tipped by CB Jaire Alexander and Johnson caught it and returned it 1 yard. Became the first Packer to register an interception in his first career start since CB Casey Hayward on Oct. 21, 2012, at the St. Louis Rams... At Pittsburgh (Nov. 12): Logged six snaps on defense and six on special teams, recording an assisted tackle on defense...Vs. L.A. Chargers (Nov. 19): Started and played all 65 snaps on defense, recording a pair of career highs with four tackles (three solo)... At Detroit (Nov. 23): Started in place of an injured S Rudy Ford, playing all 84 snaps on defense and recording a career-high eight tackles (see solo) and a pass defensed. On second-and-12, broke up a pass intended for RB Jahmyr Gibbs, forcing third-and-long in the fourth quarter... Vs. Kansas City (Dec. 3): Played six snaps on both defense and special teams... vs. crording an assisted tackle on defense... At N. Caints (Dec. 11): Appeared on 10 plays on special teams... vs. Tampa Bay (Dec. 17): Played four snaps on defense and five on special teams... vs. Caints 2023 SEASON: Played in 12 games with four starts and recorded 23 tackles (17 solo), three passes defensed and an on 10 plays on special teams...Vs. Tampa Bay (Dec. 17): Played four snaps on defense and five on special teams...At Carolina (Dec. 24): Started and played all 66 snaps on defense, recording eight tackles (six solo), which tied the team high and his career high...At Minnesota (Dec. 31): Played two snaps on defense and eight on special teams, recording one tackle on special teams when he helped pin Minnesota at its own 17 on kickoff coverage in the third quarter... Vs. Chicago (Jan. 7): Logged four snaps on defense and four on special teams... At Dallas (NFC Wild Card, Jan. 14): Played 23 snaps on defense and eight on special teams... At San Francisco (NFC Divisional, Jan. 20): Logged nine snaps on defense, recording a solo tackle. Also saw action on five special teams snaps, making one tackle on kickoff coverage.

ANTH	OL YNO	HNSON J	R.'S N	FL	RE	G	ULA	R-SI	EAS	ON I	DEFE	NS	IVE:	ST	ATI	STI	CS										
							T	ACKL	ES			IN	TERC	EPT	TION	S							ST			MIS	SC
YEAR	TEAM	GP	GS	TK	S	Α	TFL	YDS	SK	YDS	QBH	NO	YDS	LG	TD	PD	FF	FR	TD	YDS	ΤK	S	Α	FF	FR	S	Α
2023	Packers	12	4	23	17	6	0	0	0.0	0.0	0	1	1	1	0	3	0	0	0	0	1	1	0	0	0	0	0
NFL T	OTALS	12	4	23	17	6	0	0	0.0	0.0	0	1	- 1	1	0	3	0	0	0	0	1	1	0	0	0	0	0

ANTH	IONY JOI	HNSON JR.	'S N	FL	P	S	TSE	EASC	I NC	DEFE	NSI	VE :	STAT	ris'	TIC	S											
							T	ACKL	ES.			IN	TERC	EPT	ION	S							ST			MI	SC
YEAR	TEAM	GP	GS	TK	S	Α	TFL	YDS	SK	YDS	QBH	NO	YDS	LG	TD	PD	FF	FR	TD	YDS	TK	S	Α	FF	FR	S	Α
2023	Packers	2	0	1	1	0	0	0	0.0	0.0	0	0	0	0	0	0	0	0	0	0	1	1	0	0	0	0	0
NFL TO	OTALS	2	0	1	1	0	0	0	0.0	0.0	0	0	0	0	0	0	0	0	0	0	1	1	0	0	0	0	0

## SINGLE-GAME HIGHS: DEFENSIVE

8 at Carolina Panthers, Dec 24, 2023 Total Tackles Intercentions 1 vs. Los Angeles Rams, Nov 05, 2023 8 at Detroit Lions, Nov 23, 2023 Interception Return Yards 1 vs. Los Angeles Rams, Nov 05, 2023 Solo Tackles 7 at Detroit Lions, Nov 23, 2023

6 at Carolina Panthers, Dec 24, 2023 2 vs. Los Angeles Rams, Nov 05, 2023 Passes Defensed

1 at Detroit Lions, Nov 23, 2023

SINGLE-GAME HIGHS - POSTSEASON: DEFENSIVE

Total Tackles 1 at San Francisco 49ers, Jan 20, 2024 Solo Tackles 1 at San Francisco 49ers, Jan 20, 2024

# 2023 GXG REGULAR SEASON (PACKERS)

2023 GAG REGU	LAK SEA	301	а (	Ρ,	400	(=K	ອ)			
DATE OPPONENT	P/S	TK	S	A	SK	YDS	INT	PD	FF	FR
09/10 at Bears					IN.	IACT	IVE			
09/17 at Falcons					IN.	IACT	IVE			
09/24 Saints					IN.	IACT	IVE			
09/28 Lions						IACT				
10/09 at Raiders					IN.	IACT	IVE			
10/22 at Broncos	Р	0	0	0	0.0	0.0	0	0	0	0
10/29 Vikings	Р	0	0	0	0.0	0.0	0	0	0	0
11/05 Rams	S	1	1	0	0.0	0.0	1	2	0	0
11/12 at Steelers	Р	1	0	1	0.0	0.0	0	0	0	0
11/19 Chargers	S	4	3	1	0.0	0.0	0	0	0	0
11/23 at Lions	S	8	7	1	0.0	0.0	0	1	0	0
12/03 Chiefs	Р	1	0	1	0.0	0.0	0	0	0	0
12/11 at Giants	Р	0	0		0.0	0.0	0	0	0	0
12/17 Buccaneers	Р	0	0		0.0	0.0	0	0	0	0
12/24 at Panthers	S	8	6	2	0.0	0.0	0	0	0	0
12/31 at Vikings	Р	0	0	0	0.0	0.0	0	0	0	0
01/07 Bears	Р	0	0	0	0.0	0.0	0	0	0	0
2023 TOTALS	12-4	23	17	6	0.0	0.0	1	3	0	0

#### 2023 IUIALS 12-4 23 17 6 0.0 2023 GXG POSTSEASON (PACKERS)

LULU UNO I UUI	0-70011		•			,				
DATE OPPONENT	P/S	TK	S	Α	SK	YDS	INT	PD	FF	FR
01/14 at Cowboys	Р	0	0	0	0.0	0.0	0	0	0	0
01/20 at 49ers	Р	1	1	0	0.0	0.0	0	0	0	0
2023 TOTALS	2-0	1	1	0	0.0	0.0	0	0	0	0

- Is the only player in NFL history to post 5,000-plus rushing yards (5,940), 45-plus rushing TDs (45), an average of 5.0-plus yards per carry (5.04), 250-plus receiving (272), 2,000-plus receiving yards (2,076) and 15-plus receiving TDs (18) in his first seven seasons in the league
- Among RBs with 850-plus career carries, ranks No. 4 in league history with an average of 5.04 yards per carry. Ranks No. 5 in the NFL in scrimmage TDs (50) since 2019, including a career-high 19 in 2019 (tied for No. 1 in the league). Ranks No. 3 in franchise history in both rushing yards (5,940) and 100-yard rushing games (20) and No. 4 in rushing TDs
- Ranked No. 4 in the league with 1,104 rushing yards and nine TDs on 201 carries (5.49 avg.) in 2020, setting a single-season franchise mark for yards per carry (min. 200 att.) as he surpassed FB Jim Taylor's mark of 5.42 yards per carry in 1962
- (272-1474)Was tied for the NFL lead in rushing TDs (16) in 2019, the second most in team history behind only Taylor (19 in 1962), and was tied for the league lead with 19 total TDs, which tied for the second most in franchise annals behind only RB Ahman Green (20 in 2003).

2023 SEASON: Started all 11 games he appeared in and posted 656 rushing yards and two TDs on 142 carries (4.6 avg.) along with 30 receptions for 233 yards (8.1 avg.) and a TD....Joined Ahman Green (2000-04) as the only running backs in team history to post 30-plus catches and at least one receiving TD in five consecutive seasons...Was inactive due to injury for the other six contests (Weeks 2, 3 and 5 with a hamstring injury; Weeks 12-14 with a knee injury)...Started both playoff games and led the team with 226 rushing yards and three TDs on 39 carries (5.8 avg.), the fourth-most rushing yards by a Packer in a single postseason...At Chicago (Sept. 10): Rushed for 41 yards and a TD on nine carries (4.6 avg.) and added a pair of receptions for 86 yards (43.0 avg.) and a TD. It marked the third straight season he posted a rushing TD and a receiving TD in a game against Chicago as he became only the second player in NFL history (Eagles RB Timmy Brown, 1962-64, vs. Washington) to do so against a single opponent in three straight seasons. His 86 receiving yards were his second most in a game, with his 51-yard catch early in the third quarter down to the Chicago 7 on a screen marking the second-longest reception of his career. On the next seige, caught a pass over the middle on fourth down from OB Jordan Love and took it 35 yards for the score. Left the game (hamstring) after the TD grab and did not return...At Allanta (Sept. 17): Inactive (hamstring)...Vs. Detroit (Sept. 28): Returned after missing two games, appearing on 20 snaps and rushing for 18 yards on five carries (3.6 avg.)...At Leeves (1.2): Started and played 23 snaps, carrying the ball eight times for 35 yards (4.4 avg.) along with three catches for 22 yards (7.3 avg.)...Vs. Minnesota (0t. 29): Started and played 35 snaps, finishing with 29 yards on seven carries (4.1 avg.) along with four receptions for 17 yards (4.3 avg.)...Vs. L.A. Rams (Nov. 5): Started and played 41 snaps, leading the team with 73 rushing yards and a TD on 20 carries (3.7 avg.). Got t cuarter that would sideline him for the remainder of the game. Rushed for 14 yards on four carries (3.5 ayg.) and added a 3-yard reception...At Detroit (Nov. 23): Inactive (knee)...Vs. Kansas City (Dec. 3): Inactive (knee)...At N.Y. Giants (Dec. 11): Inactive (knee)...Vs. Tampa Bay (Dec. 17): Started and played 29 of 60 snaps, leading the team with 53 yards rushing on 13 carries (4.1 ayg.), including a 20-yard run midway through the first quarter. Added four catches for 16 yards (4.0 ayg.)...At Carolina (Dec. 24): Started and played 34 of 66 snaps, leading the team with a season-high 172 yards rushing on 21 attempts (6.0 ayg.). Posted a season-long 39-yard run to the Carolina 40 in the first quarter and registered season highs for rushing first downs (eight) and runs of 10-plus yards (five)...At Minneosta (Dec. 31): Started and led the team with 120 rushing yards on 20 attempts (6.0 ayg.), becoming just the second Green Bay player since the 1970 merger to post 120-plus rushing yards and an average of 6.0-plus yards per carry in back-to-back games (Green, Weeks 16-17 in 2003). It marked the 15th time in his career that har furshed for eight first downs on the afternoon, tied for his second most in a game behind only his 10 at Dallas in 2019. Rushed for six first downs and posted four runs of 10-plus yards...Vs. Chicago (Jan. 7): Started and led the team with 111 rushing yards on 10-plus yards in three straight games since Green in 2006. Tied his season high with eight rushing first downs. With two minutes remaining in the game, posted a 10-yard run off the left end on second-and-9 to clinch the 17-9 victory...At Dallas (NFC Wild Card, Jan. 14): Led the team with 111 rushing yards and three TDs on 21 carries (5.6 ayg.), tying the single-game franchise playoff record for rushing TDs. His three rushing TDs gave him seven for his career in the playoffs, the most in team history, this first four games against the Cowboys (including playoffs), the most by a player in NFL history in his first four game in the playoffs,

AARC	N JONES	' NFL REC	JULAI	R-SEASON	RUSHIN	IG/RECE	IVING	STATI	STICS				
					RUS	HING				REC	EIVING		
DATE	TEAM	GP	GS	NO.	YDS.	AVG.	LG	TD	NO.	YDS.	AVG.	LG	TD
2017	Packers	12	4	81	448	5.5	46t	4	9	22	2.4	9	0
2018	Packers	12	8	133	728	5.5	67	8	26	206	7.9	24t	1
2019	Packers	16	16	236	1,084	4.6	56t	16	49	474	9.7	67t	3
2020	Packers	14	14	201	1,104	5.5	77t	9	47	355	7.6	30	2
2021	Packers	15	15	171	799	4.7	57	4	52	391	7.5	26	6
2022	Packers	17	17	213	1,121	5.3	36	2	59	395	6.7	30	5
2023	Packers	11	11	142	656	4.6	39	2	30	233	7.8	51	1
NFL TO	OTALS	97	85	1,177	5,940	5.0	77t	45	272	2,076	7.6	67t	18

AARO	ON JONES'	NFL POS	TSEA	SON RU	SHING/R	ECEIVIN	IG STA	TISTIC	<b>S</b>				
					RU	SHING				REC	EIVING		
DATE	TEAM	GP	GS	NO.	YDS.	AVG.	LG	TD	NO.	YDS.	AVG.	LG	TD
2019	Packers	2	2	33	118	3.6	23	3	6	31	5.2	9t	1
2020	Packers	2	2	20	126	6.3	60	1	5	21	4.2	14	0
2021	Packers	1	1	12	41	3.4	14	0	9	129	14.3	75	0
2023	Packers	2	2	39	226	5.8	53	3	4	21	5.3	13	0
NFL TO	OTALS	7	7	104	511	4.9	60	7	24	202	8.4	75	1

### SINGLE-GAME HIGHS: RUSHING/RECEIVING

Rush Attempts 25 at Detroit Lions Dec 29, 2019 Receiving Average 22.7 at Kansas City Chiefs. Oct 27, 2019 18.7 at Philadelphia Eagles, Nov 27, 2022 24 vs. Dallas Cowboys, Nov 13, 2022 Rushing Yards 168 vs. Detroit Lions, Sep 20, 2020 154 at Minnesota Vikings, Dec 23, 2019 67t at Kansas City Chiefs, Oct 27, 2019 Longest Receptions 51 at Chicago Bears, Sep 10, 2023 3 vs. Detroit Lions, Sep 20, 2021 Longest Runs 77t vs. Philadelphia Eagles, Dec 06, 2020 Receiving TDs 75t vs. Detroit Lions, Sep 20, 2020 2 at Washington Commanders, Oct 23, 2022 Rushing TDs 4 at Dallas Cowboys, Oct 06, 2019 .1 more at 2. 3 vs. Carolina Panthers, Nov 10, 2019 All-Purpose Yards 236 vs. Detroit Lions, Sep 20, 2020 226 at Kansas City Chiefs, Oct 27, 2019 Receptions 9 at Washington Commanders, Oct 23, 2022 7 at Arizona Cardinals, Oct 28, 2021 Most TDs 4 vs. Detroit Lions, Sep 20, 2021 2 more at 7 4 at Dallas Cowboys, Oct 06, 2019 Receiving Yards 159 at Kansas City Chiefs, Oct 27, 2019 86 at Chicago Bears, Sep 10, 2023

#### SINGLE-GAME HIGHS - POSTSEASON: RUSHING/RECEIVING

Rush Attemnts 21 at Dallas Cowboys, Jan 14, 2024 Receiving Yards 129 vs. San Francisco 49ers, Jan 22, 2022 21 vs. Seattle Seahawks, Jan 12, 2020 27 at San Francisco 49ers, Jan 19, 2020 Rushing Yards 118 at Dallas Cowboys, Jan 14, 2024 Receiving Average 14.3 vs. San Francisco 49ers, Jan 22, 2022 108 at San Francisco 49ers, Jan 20, 2024 5.4 at San Francisco 49ers, Jan 19, 2020 Rushing Average 7.1 vs. Los Angeles Rams, Jan 16, 2021 **Longest Receptions** 75 vs. San Francisco 49ers, Jan 22, 2022 6.0 at San Francisco 49ers, Jan 20, 2024 19 vs. San Francisco 49ers, Jan 22, 2022 Longest Runs 60 vs. Los Angeles Rams, Jan 16, 2021 Receiving TDs 1 at San Francisco 49ers, Jan 19, 2020 53 at San Francisco 49ers, Jan 20, 2024 **All-Purpose Yards** 170 vs. San Francisco 49ers. Jan 22, 2022 Rushing TDs 3 at Dallas Cowboys, Jan 14, 2024 131 at Dallas Cowboys, Jan 14, 2024 2 vs. Seattle Seahawks, Jan 12, 2020 3 at Dallas Cowboys, Jan 14, 2024 Most TDs 9 vs. San Francisco 49ers, Jan 22, 2022 2 at San Francisco 49ers, Jan 19, 2020 Receptions 5 at San Francisco 49ers, Jan 19, 2020 ...1 more at 2.

# 2023 GXG REGULAR SEASON (PACKERS)

				RU	SHING				REC	EIVING		
DATE	OPPONENT	P/S	NO.	YDS.	AVG.	LG	TD	NO.	YDS.	AVG.	LG	TD
09/10	at Bears	S	9	41	4.6	9	1	2	86	43.0	51	1
09/17	at Falcons					IN	ACTIVE/IN	JURY				
09/24	Saints					IN	ACTIVE/IN	JURY				
09/28	Lions	S	5	18	3.6	9	0	1	-4	-4.0	-4	0
10/09	at Raiders					IN	ACTIVE/IN	JURY				
10/22	at Broncos	S	8	35	4.4	11	0	3	22	7.3	14	0
10/29	Vikings	S	7	29	4.1	7	0	4	17	4.3	7	0
11/05	Rams	S	20	73	3.7	9	1	4	26	6.5	13	0
11/12	at Steelers	S	13	35	2.7	9	0	4	19	4.8	12	0
11/19	Chargers	S	4	14	3.5	9	0	1	3	3.0	3	0
11/23	at Lions					IN	ACTIVE/IN	JURY				
12/03	Chiefs					IN	ACTIVE/IN	JURY				
12/11	at Giants					IN	ACTIVE/IN	JURY				
12/17	Buccaneers	S	13	53	4.1	20	0	4	16	4.0	5	0
12/24	at Panthers	S	21	127	6.0	39	0	1	8	8.0	8	0
12/31	at Vikings	S	20	120	6.0	25	0	1	10	10.0	10	0
01/07	Bears	S	22	111	5.0	17	0	5	30	6.0	13	0
2023 TOT	ALS	11-11	142	656	4.6	39	2	30	233	7.8	51	1

				RU	SHING				REC	EIVING		
DATE	OPPONENT	P/S	NO.	YDS.	AVG.	LG	TD	NO.	YDS.	AVG.	LG	TD
01/14	at Cowboys	S	21	118	5.6	27	3	1	13	13.0	13	0
01/20	at 49ers	S	18	108	6.0	53	0	3	8	2.7	6	0
2023 TO	TALS	2-2	39	226	5.8	53	3	4	21	5.3	13	0

- Was inactive (healthy scratch) for six games as a rookie in 2022 (Weeks 2-3, 15-18). Was signed to the Packers' active roster from the practice squad on Sept. 13.
- Entered the league with Green Bay as an undrafted free agent on May 6, 2022
- Appeared in 41 games for the Hoósiers and started the final 30 contests, making 24 starts at right tackle and six at left tackle.
  Started all 12 games at RT as a senior in 2021.

2023 SEASON: Played in one game, seeing limited action on special teams... Was active for one other contest (did not play) and was inactive (healthy scratch) for the other 15 games (Weeks 1-2, 5, 7-18) and both playoff contests...At Chicago (Sept. 10): Inactive (healthy scratch)... At Atlanta (Sept. 17): Inactive (healthy scratch)... Vs. New Orleans (Sept. 24): Was active, but did not see any action... Vs. Detroit (Sept. 28): Made his season debut, appearing on one snap on special arms... At Las Vegas (Oct. 9): Inactive (healthy scratch)... At Denver (Oct. 22): Inactive (healthy scratch)... Vs. Minnesota (Oct. 29): Inactive (healthy scratch)... Vs. L.A. Rams (Nov. 5): Inactive (healthy scratch)... Vs. Linactive (healthy scratch)... Vs. L.A. Chargers (Nov. 19): Inactive (healthy scratch)... At Detroit (Nov. 23): Inactive (healthy scratch)... Vs. Kinnesota (Dec. 3): Inactive (healthy scratch)... Vs. Carolina (Dec. 24): Inactive (healthy scratch)... At Detroit (Nov. 23): Inactive (healthy scratch)... Vs. Chicago (Jan. 7): Inactive (healthy scratch)... At Detroit (Nov. 24): Inactive (healthy scratch)... Vs. Chicago (Jan. 7): Inactive (healthy scratch)... At Detroit (Nov. 24): Inactive (healthy scratch)... Vs. Chicago (Jan. 7): Inactive (healthy scrat

CALE	B JONES' I	NFL REG	ULAR-S	EASON STATISTICS
DATE	TEAM	GP	GS	
2023	Packers	1	0	
NFL TO	OTALS	1	0	

Ht: 6-5 | Wt: 259 | Born: November 3, 2000 | NFL Games Played/Started: 17/8 | Acquired: D3-23

#### AT A GLANCE

- Earned numerous All-America honors (third-team recognition in 2022; first- and second-team honors in 2021) and was a first-team All-Missouri Valley Football Conference (MVFC) selection in each of his last two seasons.
- Played in 32 games with 21 starts for South Dakota State, recording 99 receptions for 1,218 yards (12.3 avg.) and nine touchdowns in his four seasons (2019-22).
- » Ranked in the top 10 among FCS tight ends in receptions (92, No. 4), receiving yards (1,128, No. 5) and receiving TDs (nine, t-No. 7) in 2021-22 (Stats Pass).
- Part of teams that brought the Jackrabbits to the first two FCS national championship games (2021-22) in school history,
- including winning their first title in 2022.

  Lettered for four years in football, basketball and track at Timber Lake (S.D.) High School. Primarily played running back, middle linebacker and punter while seeing limited action at quarterback.

TUC	TUCKER KRAFT'S NFL REGULAR-SEASON RECEIVING STATISTICS													
					REC	EIVING								
DATE	TEAM	GP	GS	NO.	YDS.	AVG.	LG	TD						
2023	Packers	17	8	31	355	11.5	43	2						
NFL T	OTALS	17	8	31	355	11.5	43	2						

TUC	TUCKER KRAFT'S NFL POSTSEASON RECEIVING STATISTICS													
						RECEIVING								
DATE	TEAM	GP	GS	NO.	YDS.	AVG.	LG	TD						
2023	Packers	2	2	5	24	4.8	10	1						
NFL T	OTALS	2	2	5	24	4.8	10	1						

### SINGLE-GAME HIGHS: RECEIVING

Receptions 6 at Minnesota Vikings, Dec 31, 2023

4 at Carolina Panthers, Dec 24, 2023

.2 more at 4.

**Receiving Yards** 64 at New York Giants, Dec 11, 2023 60 at Carolina Panthers, Dec 24, 2023

Receiving Average 16.0 at New York Giants, Dec 11, 2023 15.0 at Carolina Panthers, Dec 24, 2023

SINGLE-GAME HIGHS - POSTSEASON: RECEIVING

Receptions 3 at San Francisco 49ers, Jan 20, 2024

2 at Dallas Cowboys, Jan 14, 2024 15 at Dallas Cowboys, Jan 14, 2024 Receiving Yards 9 at San Francisco 49ers, Jan 20, 2024

Receiving Average 3.0 at San Francisco 49ers, Jan 20, 2024 Longest Receptions

10 at Dallas Cowboys, Jan 14, 2024 7 at San Francisco 49ers, Jan 20, 2024

## 2023 GXG REGULAR SEASON (PACKERS)

				RE	CEIVING		
DATE	OPPONENT	P/S	NO.	YDS.	AVG.	LG	TD
09/10	at Bears	Р	0	0	0.0	0	0
09/17	at Falcons	P	0	0	0.0	0	0
09/24	Saints	P	0	0	0.0	0	0
09/28	Lions	P	2	5	2.5	6	0
10/09	at Raiders	P	0	0	0.0	0	0
10/22	at Broncos	P	0	0	0.0	0	0
10/29	Vikings	P	0	0	0.0	0	0
11/05	Rams	P	0	0	0.0	0	0
11/12	at Steelers	S	1	6	6.0	6	0
11/19	Chargers	P	2	32	16.0	27	0
11/23	at Lions	S	2	15	7.5	9t	1
12/03	Chiefs	S	3	37	12.3	19	0
12/11	at Giants	S	4	64	16.0	43	0
12/17	Buccaneers	S	4	57	14.3	36	1
12/24	at Panthers	S	4	60	15.0	27	0
12/31	at Vikings	S	6	48	8.0	13	0
01/07	Bears	S	3	31	10.3	15	0
2023	Z IATOT	17-8	31	355	11 5	43	2

### 2023 GXG POSTSEASON (PACKERS)

			REC	EIVING		
DATE OPPONENT	P/S	NO.	YDS.	AVG.	LG	TD
01/14 at Cowboys	S	2	15	7.5	10	0
01/20 at 49ers	S	3	9	3.0	7	1
2023 TOTALS	2-2	5	24	4.8	10	1

All-Purpose Yards

Most TDs

Longest Receptions 43 at New York Giants, Dec 11, 2023 36 vs. Tampa Bay Buccaneers, Dec 17, 2023 64 at New York Giants, Dec 11, 2023 60 at Carolina Panthers, Dec 24, 2023

1 vs. Tampa Bay Buccaneers, Dec 17, 2023 1 at Detroit Lions, Nov 23, 2023

Receiving TDs 1 at San Francisco 49ers, Jan 20, 2024 All-Purpose Yards 15 at Dallas Cowboys, Jan 14, 2024 9 at San Francisco 49ers, Jan 20, 2024 1 at San Francisco 49ers, Jan 20, 2024

2023 GREEN BAY PACKERS

**PLAYERS** 

Appeared in four games last season and completed 14 of 21 passes (66.7 pct.) for 195 yards and a TD with no INTs for a 112.2 rating

Played in six games with one start in 2021, completing 36 of 62 passes (58.1 pct.) for 411 yards with two TDs and three INTs (68.7 rating)

(68.7 rating).

Was inactive (third QB) for all 16 games and both postseason contests as a rookie in 2020.

Became just the fifth Utah State player in school history to be selected in the first round of the NFL draft, joining Bill Munson (L.A. Rams, 1964, No. 7 overall) as the only QBs in school history to be picked in the first round.

Finished his career at Utah State ranked No. 2 in school history in passing yards (8.600), completions (689) and attempts (1,125), tied for No. 2 in TD passes (60), and No. 3 in completion percentage (61.2) despite playing just three seasons.

Earned honorable mention All-Mountain West recognition as a junior in 2019 after setting a single-season school record with 293 completions and posting 3,402 passing yards, the second most in a season in school history.

As a sophomore in 2018, set Utah State single-season records for TD passes (32), passing yards (3,567) and 300-yard passing games (seven).

nassing games (seven)

2023 SEASON: Started all 17 games, connecting on 372 of 579 passes (64.2 pct.) for 4,159 yards and 32 TDs with 11 INTs for a 96.1 passer rating...Was one of four quarterbacks (Dak Prescott, Brock Purdy, Baker Mayfield) to rank in the top 10 in the league in passing TDs (No. 2), passing yards (No. 7) and TD/INT ratio (No. 7, 2-91)...Was one of only two QBs (Prescott) in the league to hit those marks for passing TDs, passing yards and TD/INT ratio...Also ranked No. 5 in NFL in TD percentage (5.5), No. 8 in completions and No. 11 in passer rating...Became just the third NFL quarterback to top best 4,000-plus passing yards and 32-plus passing TDs in his first season with multiple starts, joining Kurt Warner (1999) and Patrick Mahomes (2018)...Became the first quarterback to help lead the Packers to the postseason in his first full year as a starter since at least 1950, when the league began recording starts for every player...His 32 passing TDs were the fourth most by a QB in his first season with multiple starts, trailing only Mahomes (50 in 2018), Warner (41 in 1999) and Daunte Culpepper (33 in 2000)...Threw for multiple TD passes with no INTs in nine games on the season (No. 1 in the league), which ties him for No. 1 in NFL history (Purdy) for the most by a QB in his first 18 career starts...Posted a 100-plus passer rating in 10 games on the season, titled for No. 2 in the NFL behind only Prescott (11). Ranked No. 7 in the NFL behind only Prescott (11)... Ranked No. 7 in the NFL on the season with 85 explosive passes (16-plus yards), the third most by a Green Bay QB since 2000 (Aaron Rodgers, 102 in 2011 and 86 in 2018)...Was tied for No. 2 in the NFL in red-zone passing TDs (24) and ranked No. 2 in third-down passing TDs (14)... Over the final eight games, completed 196 of 279 passes (70.3 pct.) for 2,150 yards and 18 TDs with one INT for a 112.7 rating, joining Rodgers (Nov. 14, 2021-Jan. 9, 2022) as the only Green Bay QBs to post 2,150-plus passing yards, 18-INT for a 112.7 rating, joining Rodgers (Nov. 14, 2021-Jan. 9, 2022) as the only Green Bay QBs to post 2,150-plus passing yards, 18-plus passing TDs, one/zero interceptions and a completion percentage of 70-plus over an eight-game span in a single season...Rushed for 247 yards and four TDs on 50 carries (4,9 avg.), becoming only the second QB in team history to throw for 30-plus TD passes and rush for four-plus TDs in a season (Rodgers, 2009 and 2016)...Had four runs of 20-plus yards, the most by a Green Bay QB in a season since the 1970 merger and tied for the second most by a QB in the NFL this season...Started both playoff contests, completing 37 of 55 passes (67.3 pct.) for 466 yards and five TDs with two INTs for a 108.6 rating, the fourth-best rating in team history in a single postseason (min. 30 att.)...At Chicago (Sept. 10): Threw for 245 yards and three TDs with no INTs on 15-of-27 passing (55.6 pct.) for a 123.2 rating. On third/fourth down, connected on 8 of 10 passes for 153 yards and two TDs with no INTs for a perfect 158.3 rating, the first Packers QB to register a perfect passer rating on third/fourth down since Rodgers at Minnesota on Oct. 27, 2013. Posted a career-high four completions of 30-plus yards (51, 35, 43), tied for the most in the league in Week 1 and the most by a Green Bay QB since Rodgers posted four at San Francisco on Nov. 5, 2020... At Altanta (Sept. 17): Completed 14 of 25 passes (56.0 pct.) for 151 yards and three TDs with no INTs, becoming just the second QB in franchise history to throw three-plus TD passes and zero INTs in both of the first two games of the season (Brett Favre, 1996). Became just the fourth NFL quarterback with at least three TD passes and no INTs in two of his first three career starts, joining Warner (1999), Case Keenum (2013) and Mahomes (2017-18). Connected on TD passes of 9 and 10 yards to rookie WR Completed 14 of 25 passes (56.0 pct.) for 151 yards and three TDs with no INTs, becoming just the second QB in franchise history to throw three-plus TD passes and zero INTs in both of the first two games of the season (Bert Favre, 1996). Became just the fourth NFL quarterback with at least three TD passes and no INTs in two of his first three career starts, joining Warner (1999). Case Keenum (2013) and Mahomes (2017-18). Connected on TD passes of 9 and 10 yards to rookie WR Jondaywion Wicks. Rushed for 23 yards on two carries (11.5 avg.), highlighted by a 24-yard run to the Atlanta 19 late in the first quarter...Vs. New Orleans (Sept. 24): Threw for 259 yards on 22-01-44 passing (50.0 pct.) with a TD and an INT as he helped the Packers match the biggest fourth-quarter comeback in franchise history (down 17-0 through three quarters). Led two TD drives of 80 yards each in the fourth quarter, capping the first one off with his first career TD run, a 1-yard score on fourth down that cut the Saints' lead to 17-11 following his two-point conversion pass to WR Samori Toure. Guided the Packers on a nine-play, 80-yard drive that included his 24-yard run down the left sideline and was capped off by an 8-yard back-shoulder TD pass to WR Romeo Doubs. Finished with a career-best 39 rushing yards on a career-high nine attempts (4.3 avg.)...Ws. Detroit (Sept. 28): Completed 23 of 36 passes (63.9 pct.) for 246 yards and a TD with two INTs (69.9 rating). Became the first QB in team history (since 1950) to throw at least one TD pass in each of his first five career starts. Also scored on a 9-yard TD run early in the fourth quarter, giving him a passing TD and a rushing TD in back-to-back games for the first time in his career. Became just the third Green Bay QB since the 1970 AFL-NFL merger to accomplish that feat (Rodgers, four times; Lynn Diokey, twice)... At Las Wegas (Oct. 9): Connected on 16 of 30 passes (53.3 pct.) for 182 yards with three INTs (32.2 rating). Completed a career-long 77-yard pass to WR Christian Watson midw game with multiple TD passes, zero INTs and a rating of 100-plus. Threw TD passes of 33, 25 and 9 yards and added a 2-yard rushing TD in the second quarter. Became the first Green Bay OB to post multiple passing TDs and a rushing TD with no INTs in back-to-back games... Vs. Chicago (Jan. 7): Posted a career-high completion percentage of 84.4, the second-best mark in a game in team history among OBs with 30-plus attempts (Dickey, 87.1 on Sept. 4, 1983, at Houston) as he connected on 27 of 32 passes for 316 yards and two TDs with no INTs for a career-best 128.6 rating, His 84.4 percentage was the second best in a game by a OB against the Bears among OBs with 30-plus attempts behind only Tom Brady's mark of 85.7 percent (30 of 35 on Oct. 26, 2014). Posted a 145.8 rating on third down, connecting on 7 of 8 passes for 76 yards and two TDs with no INTs, picking up first downs on all seven of his completions. It brought his season rating on third down against the Bears to 150.9 (14 of 17, 182 yards, three TDs, no INTs), the first NFL quarterback since 2000 to have 15-plus passing attempts with a rating of 150-plus on third down against the Bears in a season...At Dallas (NFC Wild Card, Jan. 14): Posted a 157.2 passer rating in his NFL playoff debut, connecting on 16 of 21 passes (76.2 pct.) for 272 yards and three TDs with no INTs. His passer rating tied the fourth-best mark (min. 15 att.) in NFL postseason history and tied Texans OB C.J. Stroud for the top mark by a OB in his NFL playoff debut. The 157.2 rating was the second best by an NFL OB in a road playoff game behind only Terry Bradshaw's perfect 158.3 rating at Baltimore on Dec. 19, 1976. Led the offense on six TD drives in Green Bay's first seven possessions, the Packers' first time doing so in any game since vs. Chicago on Nov. 9, 2014 (55-14 win)... At San Francisco (NFC Divisional, Jan. 20): Threw for 194 yards and two TDs with two INTs on 21-of-34 passing (61.8 pct.) for a 72.4 rating.

JORDAN LOVE'S NFL REGULAR-SEASON PASSING/RUSHING STATISTICS																			
	PASSING														RUSHING				
DATE	TEAM	GP	GS	ATT.	CMP.	PCT.	YDS	AVG.	TD	INT.	LG	SK	LST	RATE	NO.	YDS.	AVG.	LG	TD
2021	Packers	6	1	62	36	58.1	411	6.6	2	3	62t	3	23	68.7	12	27	2.3	10	0
2022	Packers	4	0	21	14	66.7	195	9.3	1	0	63t	0	0	112.2	1	-1	-1.0	0	0
2023	Packers	17	17	579	372	64.2	4,159	7.2	32	11	77	30	242	96.1	50	247	4.9	37	4
TOTAL	.S	27	18	662	422	63.7	4,765	7.2	35	14	77	33	265	94.0	63	273	4.3	37	4

JORDAN LOVE'S NFL POSTSEASON PASSING/RUSHING STATISTICS																			
	PASSING														RUSHING				
DATE	TEAM	GP	GS	ATT.	CMP.	PCT.	YDS	AVG.	TD	INT.	LG	SK	LST	RATE	NO.	YDS.	AVG.	LG	TD
2023	Packers	2	2	55	37	67.3	466	8.5	5	2	46	0	0	108.6	6	2	0.3	3	0
TOTAL	.S	2	2	55	37	67.3	466	8.5	5	2	46	0	0	108.6	6	2	0.3	3	0

#### SINGLE-GAME HIGHS: QUARTERBACK

Pass Attempts	44 vs. New Orleans Saints, Sep 24, 2023	Passer Rating	146.8 at Philadelphia Eagles, Nov 27, 2022
	41 vs. Minnesota Vikings, Oct 29, 2023		128.6 vs. Chicago Bears, Jan 07, 2024
Pass Completions	29 vs. Tampa Bay Buccaneers, Dec 17, 2023	Rush Attempts	9 vs. New Orleans Saints, Sep 24, 2023
	27 vs. Chicago Bears, Jan 07, 2024		5 at Kansas City Chiefs, Nov 07, 2021
	1 more at 27.	Rushing Yards	39 at Detroit Lions, Nov 23, 2023
Yards Passing	322 vs. Los Angeles Chargers, Nov 19, 2023		39 vs. New Orleans Saints, Sep 24, 2023
	316 vs. Chicago Bears, Jan 07, 2024	Rushing Average	4.3 vs. New Orleans Saints, Sep 24, 2023
TD Passes	3 at Minnesota Vikings, Dec 31, 2023	Longest Runs	37 at Detroit Lions, Nov 23, 2023
	3 vs. Kansas City Chiefs, Dec 03, 2023		26 at Las Vegas Raiders, Oct 09, 2023
	3 more at 3.	Rushing TDs	1 at Minnesota Vikings, Dec 31, 2023
Long Passes	77 at Las Vegas Raiders, Oct 09, 2023		1 at Carolina Panthers, Dec 24, 2023
	63t at Philadelphia Eagles, Nov 27, 2022		2 more at 1.
Completion Percentage	84 4 ve Chicago Roare Jan 07 2024		

### SINGLE-GAME HIGHS - POSTSEASON: QUARTERBACK

76.9 vs. Los Angeles Rams, Nov 05, 2023

Pass Attempts	34 at San Francisco 49ers, Jan 20, 2024	Completion Percentage	76.2 at Dallas Cowboys, Jan 14, 2024
	21 at Dallas Cowboys, Jan 14, 2024		61.8 at San Francisco 49ers, Jan 20, 2024
Pass Completions	21 at San Francisco 49ers, Jan 20, 2024	Passer Rating	157.2 at Dallas Cowboys, Jan 14, 2024
	16 at Dallas Cowboys, Jan 14, 2024		72.4 at San Francisco 49ers, Jan 20, 2024
Yards Passing	272 at Dallas Cowboys, Jan 14, 2024	Rush Attempts	5 at San Francisco 49ers, Jan 20, 2024
•	194 at San Francisco 49ers, Jan 20, 2024	·	1 at Dallas Cowboys, Jan 14, 2024
TD Passes	3 at Dallas Cowboys, Jan 14, 2024	Rushing Yards	3 at San Francisco 49ers, Jan 20, 2024
	2 at San Francisco 49ers, Jan 20, 2024	Longest Runs	3 at San Francisco 49ers, Jan 20, 2024
Long Passes	46 at Dallas Cowbovs, Jan 14, 2024	•	1 at San Francisco 49ers, Jan 20, 2024
3	30 at Dallac Cowhove, Jan 14, 2024		

### 300-YADD DASSING GAMES (2), DEGILI AD-SEASON

000 1711		(-): ::====:::				
DATE	TEAM	NO.	YDS.	AVG.	LG	TD
11/19/23	CHARGERS	27	322	11.9	35	2
01/07/24	REARS	27	316	11 7	59	2

2023 GXG REGULAR SEASON (PACKERS)

	OXO REGGE	PASSING													RUSHI	NG	
DATE	OPPONENT	P/S	ATT	CMP	YDS	PCT	Y/A	Y/C	TD	INT	LG	SK/YD	RATE	ATT	YDS	LG	TD
09/10	at Bears	S	27	15	245	55.6	9.1	16.3	3	0	51	1/8	123.2	3	12	9	0
09/17	at Falcons	S	25	14	151	56.0	6.0	10.8	3	0	32t	1/11	113.5	2	23	24	0
09/24	Saints	S	44	22	259	50.0	5.9	11.8	1	1	30	1/14	66.4	9	39	24	1
09/28	Lions	S	36	23	246	63.9	6.8	10.7	1	2	44	5/43	69.9	2	-2	9t	1
10/09	at Raiders	S	30	16	182	53.3	6.1	11.4	0	3	77	2/7	32.2	2	37	26	0
10/22	at Broncos	S	31	21	180	67.7	5.8	8.6	2	1	29	0/0	90.8	3	21	10	0
10/29	Vikings	S	41	24	229	58.5	5.6	9.5	1	1	34	4/33	72.1	4	34	15	0
11/05	Rams	S	26	20	228	76.9	8.8	11.4	1	0	37	4/21	115.5	4	7	8	0
11/12	at Steelers	S	40	21	289	52.5	7.2	13.8	2	2	46	1/6	71.8	2	11	8	0
11/19	Chargers	S	40	27	322	67.5	8.1	11.9	2	0	35	3/27	108.5	3	0	1	0
11/23	at Lions	S	32	22	268	68.8	8.4	12.2	3	0	53	0/0	125.5	3	39	37	0
12/03	Chiefs	S	36	25	267	69.4	7.4	10.7	3	0	33	2/14	118.6	2	10	8	0
12/11	at Giants	S	39	25	218	64.1	5.6	8.7	1	1	43	2/15	76.7	2	2	2	0
12/17	Buccaneers	S	39	29	284	74.4	7.3	9.8	2	0	36	2/23	111.5	2	1	2	0
12/24	at Panthers	S	28	17	219	60.7	7.8	12.9	2	0	36	1/12	109.1	2	12	11	1
12/31	at Vikings	S	33	24	256	72.7	7.8	10.7	3	0	33t	0/0	125.3	2	2	2t	1
01/07	Bears	S	32	27	316	84.4	9.9	11.7	2	0	59	1/8	128.6	3	-1	1	0
2023 T	OTALS	17-17	579	372	4,159	64.2	7.2	11.2	32	11	77	30/242	96.1	50	247	37	4

PASSING												RUSHING				
DATE OPPONENT	P/S	ATT	CMP	YDS	PCT	Y/A	Y/C	TD	INT	LG	SK/YD	RATE	ATT	YDS	LG	TD
01/14 at Cowboys	S	21	16	272	76.2	13.0	17.0	3	0	46	0/0	157.2	1	-1	-1	0
01/20 at 49ers	S	34	21	194	61.8	5.7	9.2	2	2	38	0/0	72.4	5	3	3	0
2023 TOTALS	2-2	55	37	466	67.3	8.5	12.6	5	2	46	0/0	108.6	6	2	3	0

Ht: 6-1 | Wt: 227 | Born: July 21, 1999 | NFL Games Played/Started: 46/9 | Acquired: D6b-21

#### AT A GLANCE

- "Saw action in all 17 games in 2022 and made his first career start. Posted 30 tackles (19 solo) on defense and was tied for the team lead with a career-high 13 special teams tackles.
- » Played in 13 games as a rookie and registered two tackles on special teams while also appearing in the postseason contest, where he recorded a special teams tackle.
- \*\* Earned second-team All-Atlantic Coast Conference honors in 2020 after ranking No. 5 in the nation and No. 2 in the ACC with a career-best 107 tackles (54 solo).
- According to Stathead.com, was one of three players in the FBS to post at least 100 tackles (107), three sacks (three) and six tackles for a loss (6½) in 2020.
- \*\* A two-way performer at linebacker and running back who played for his dad, head coach Stevenson McDuffie, at Bennett High School in Buffalo, N.Y. Was a three-time captain and finished with school records for single-season tackles (161), single-game tackles (29), career touchdowns (70) and career rushing yards (5,529).

2023 SEASON: Played in 16 games with eight starts and recorded a career-high 82 tackles (52 solo), a half-sack, four tackles for a loss, three quarterback hits and a pass defensed...Ranked No. 2 on the team in total tackles and tied for No. 3 in solo tackles...Was tied for No. 4 on the team with four tackles on special teams...Appeared in both postseason contests with one start and recorded four tackles (three solo) on defense and two tackles on special teams...At Chicago (Sept. 10): Appeared on 19 snaps on both defense and special teams, recording three tackles (two solo) on defense and one tackle on special teams...At Allanta (Sept. 17): Played 19 special teams snaps and two defensive snaps...Vs. New Orleans (Sept. 24): Appeared on 37 snaps on defense and 21 on special teams, recording six tackles (five solo) on defense and recording seven tackles (three solo) and a quarterback hit. Also appeared on 17 special teams snaps and posted a team-high (tied) two tackles...At Las Vegas (Oct. 9): Started in place of injured LB De Vondre Campbell (ankle), playing 46 snaps on defense and recording seven tackles (three solo) and a quarterback hit. Also appeared on 17 special teams snaps and posted a team-high (tied) two tackles...At Las Vegas (Oct. 9): Started in place of an injured Campbell (ankle), playing 61 of 64 defensive snaps and recording a team-high 10 tackles (solo). Notched a tackle for a loss when he stopped RB Josh Jacobs for a loss of a yard in the second quarter. Also logged 15 special teams snaps... At Denver (Oct. 22): Started in place of Campbell (ankle) for the third straight game, playing 39 snaps on defense and recording a team-high 10 tackles (seven solo). Also logged 13 snaps on special teams... Vs. Minnesota (Oct. 29): Appeared on 13 special teams snaps... Vs. LA. Rams (Nov. 5): Started in place of injured LB Quay Walker (groin) for the second straight week, playing 58 snaps on defense and recording 10 tackles (seven solo – tied career high) and a quarterback hit. Also logged 14 snaps on defense a

ISAIA	H MCDU	FFIE'S NFL I	REG	UL	AR	-SI	EAS	ON E	DEF	ENS	IVE:	STA	ATIS	TIC	S												
							TA	CKLE	S			IN	TERC	EP1	ION	IS							ST			MI	SC
YEAR	TEAM	GP	GS	TK	S	Α	TFL	YDS	SK	YDS	QBH	NO	YDS	LG	TD	PD	FF	FR	TD	YDS	TK	S	А	FF	FR	S	Α
2021	Packers	13	0	0	0	0	0	0	0.0	0.0	0	0	0	0	0	0	0	0	0	0	2	0	2	0	0	0	0
2022	Packers	17	1	30	19	11	0	0	0.0	0.0	0	0	0	0	0	0	0	0	0	0	13	8	5	0	1	0	0
2023	Packers	16	8	82	52	30	5	8	0.5	5.0	3	0	0	0	0	1	0	0	0	0	4	4	0	0	0	0	0
NFL TO	OTALS	46	9	112	71	41	5	8	0.5	5.0	3	0	0	0	0	1	0	0	0	0	19	12	7	0	1	0	0

ISAIA	H MCDU	FFIE'S NFL	L POS	TS	E	45	ON	DEF	EN:	SIVE	STA	TIS	TIC	5													
							T	ACKL	ES.			IN	TERC	EPT	ION	S							<b>S</b> 1			MI	SC
YEAR	TEAM	GP	GS	ΤK	S	Α	TFL	YDS	SK	YDS	QBH	NO	YDS	LG	TD	PD	FF	FR	TD	YDS	TK	S	Α	FF	FR	S	Α
2021	Packers	1	0	0	0	0	0	0	0.0	0.0	0	0	0	0	0	0	0	0	0	0	1	1	0	0	0	0	0
2023	Packers	2	1	4	3	1	0	0	0.0	0.0	0	0	0	0	0	0	0	0	0	0	2	2	0	0	0	0	0
NFL TO	OTALS	3	1	4	3	1	0	0	0.0	0.0	0	0	0	0	0	0	0	0	0	0	3	3	0	0	0	0	0

### SINGLE-GAME HIGHS: DEFENSIVE

12 vs. Dallas Cowboys, Nov 13, 2022 11 at Detroit Lions, Nov 23, 2023

Solo Tackles 7 at Pittsburgh Steelers, Nov 12, 2023

7 at Denver Broncos, Oct 22, 2023

..1 more at 7.

Sacks 0.5 at Minnesota Vikings, Dec 31, 2023

### SINGLE-GAME HIGHS - POSTSEASON: DEFENSIVE

Total Tackles 4 at Dallas Cowboys, Jan 14, 2024 3 at Dallas Cowboys, Jan 14, 2024 Solo Tackles

# 2023 GXG REGULAR SEASON (PACKERS)

			- 1				-,			
DATE OPPONENT	P/S	TK	S	Α	SK	YDS	INT	PD	FF	FR
09/10 at Bears	Р	3	2	1	0.0	0.0	0	0	0	0
09/17 at Falcons	Р	0	0	0	0.0	0.0	0	0	0	0
09/24 Saints	Р	6	5	1	0.0	0.0	0	0	0	0
09/28 Lions	S	7	3	4	0.0	0.0	0	0	0	0
10/09 at Raiders	S	10	6	4	0.0	0.0	0	0	0	0
10/22 at Broncos	S	10	7	3	0.0	0.0	0	0	0	0
10/29 Vikings	Р	0	0	0	0.0	0.0	0	0	0	0
11/05 Rams	S	7	6	1	0.0	0.0	0	0	0	0
11/12 at Steelers	S	10	7	3	0.0	0.0	0	0	0	0
11/19 Chargers	Р	0	0	0	0.0	0.0	0	0	0	0
11/23 at Lions	S	11	5	6	0.0	0.0	0	0	0	0
12/03 Chiefs	Р	0	0	0	0.0	0.0	0	0	0	0
12/11 at Giants	S	7	5	2	0.0	0.0	0	0	0	0
12/17 Buccaneers	Р	0	0	0	0.0	0.0	0	0	0	0
12/24 at Panthers	Р	8	5	3	0.0	0.0	0	0	0	0
12/31 at Vikings	S	3	1	2	0.5	5.0	0	1	0	0
01/07 Bears				IN	ACT	IVE/I	NJUI	RY		
2023 TOTALS	16-8	82	52	30	0.5	5.0	0	1	0	0

### 2023 GXG POSTSEASON (PACKERS)

TOTO ONO : 00 : 0		(- ~	•			,				
DATE OPPONENT	P/S	TK	S	Α	SK	YDS	INT	PD	FF	FR
01/14 at Cowboys	Р	4	3	1	0.0	0.0				0
01/20 at 49ers	S	0	0	0	0.0	0.0				0
2023 TOTALS	2-1	4	3	1	0.0	0.0	0	0	0	0

Passes Defensed Tackles For Loss

1 at Minnesota Vikings, Dec 31, 2023 2 vs. Los Angeles Rams, Nov 05, 2023 1 at Carolina Panthers, Dec 24, 2023

...2 more at 1.

2 vs. Detroit Lions, Sep 28, 2023 2 vs. Detroit Lions, Jan 08, 2023 ...1 more at 2. Special Teams Tackles

Special Teams Tackles 2 at Dallas Cowboys, Jan 14, 2024 1 vs. San Francisco 49ers, Jan 22, 2022

Ht: 5-11 | Wt: 189 | Born: May 18, 1999 | NFL Games Played/Started: 5/1 | Acquired: FA-22 (PS-Sea.)

- Signed by Green Bay to the active roster from the Seattle Seahawks' practice squad on Dec. 27, 2022. Spent the first 16 weeks of last season on Seattle's practice squad.
- Was selected by the Seahawks in the seventh round (No. 229 overall) of the 2022 NFL Draft.
- Appeared in 56 games with 42 starts in five seasons at Rutgers (2017-21), finishing his career ranked No. 3 in school history in games played, No. 6 in receptions (164), tied for No. 8 in 100-yard receiving games (five) and No. 10 in receiving yards (2,011).

2023 SEASON: Appeared in five games with one start, posting 16 receptions for 218 yards (13.6 avg.) and a TD along with three carries for 21 yards (7.0 avg.)...Picked up first downs on 13 of his 16 receptions (81.3 pct.) and had six catches for 90 yards (15.0 avg.) and a TD on third down...Added a tackle on special teams...Was signed to the active roster from the practice squad on Jan. 1, and), and a TD on third down...Added a tackle on special teams...Was signed to the active roster from the practice squad in Weeks 15-17...Was also signed to the active roster rom the practice squad in Weeks 15-17...Was also signed to the active roster rearlier in the season (Nov. 22) before being released and then re-signed to the practice squad...Played in both postseason contests, posting two receptions for 26 yards (13.0 avg.) and a TD...At Detroit (Nov. 23): Made his NFL debut, appearing on two plays on offense and six on special teams...Vs. Tampa Bay (Dec. 17): Played 18 snaps on offense and five on special teams, posting his first NFL reception when he hauled in a 7-yard pass from OB Jordan Love to the Tampa Bay 13 in the third quarter...At Carolina (Dec. 24): Appeared on 25 plays on offense, catching four passes for 44 yards (11.0 avg.) with three of the receptions picking up first downs...At Minnesota (Dec. 31): Made his first NFL start and appeared on a career-high six catches for a career-best and team-leading 105 yards (17.5 avg.). Posted his first NFL touchdown catch when he hauled in a 9-yard pass from Love late in the third quarter. On Green Bay's final series, registered a career-long 37-yard reception from QB Sean Clifford, the sixth time on the night that he picked up a first down on a catch secame the first Packer to post 100-plus receiving yards and a receiving TD in his first NFL start since WR Jarrett Boykin in 2013. Also played one snap on special teams and recorded a tackle on kickoff coverage...Vs. Chicago (Jan. 7): Played 45 of 60 snaps and posted five receptions for 62 yards (12.4 avg.), picking up three first downs. Added two carries for 14 yards (7.0 avg.), including a career-long 12-yard run... At Dallas (NFC Wild Card, Jan. 14): Played 25 of 60 snaps and posted five receptions for 62 yards (12.4 avg.), picking up three first downs. Added two carries for 14 yards (7.0 avg.), including a career-long 12-yard run... At Dallas (NFC Wild Card, Jan. 14): Played 25 of snaps on offense and

BO M	IELTON'S N	IFL REGU	JLAR	-SEASON RECEIVI	NG STATISTIC	S		
						RECEIVING		
DATE	TEAM	GP	GS	NO.	YDS.	AVG.	LG	TD
2023	Packers	5	1	16	218	13.6	37	1
NFL T	OTALS	5	1	16	218	13.6	37	1

BO M	IELTON'S N	IFL POST	SEASO	N RECEIVING STA	TISTICS			
					REC	EIVING		
DATE	TEAM	GP	GS	NO.	YDS.	AVG.	LG	TD
2023	Packers	2	0	2	26	13.0	19t	1
NFL TO	OTALS	2	0	2	26	13.0	19t	1

#### CINCLE CAME HIGHE, BURLING/BECEIVING

SINGLE-GAW	E HIGHS: KOSHING/KECEIVING		
Rush Attempts	2 vs. Chicago Bears, Jan 07, 2024 1 at Carolina Panthers, Dec 24, 2023	Receiving Average	17.5 at Minnesota Vikings, Dec 31, 2023 12.4 vs. Chicago Bears, Jan 07, 2024
Rushing Yards	14 vs. Chicago Bears, Jan 07, 2024	Longest Receptions	37 at Minnesota Vikings, Dec 31, 2023
	7 at Carolina Panthers, Dec 24, 2023		28 at Minnesota Vikings, Dec 31, 2023
Longest Runs	12 vs. Chicago Bears, Jan 07, 2024	Receiving TDs	1 at Minnesota Vikings, Dec 31, 2023
	7 at Carolina Panthers, Dec 24, 2023	All-Purpose Yards	105 at Minnesota Vikings, Dec 31, 2023
Receptions	6 at Minnesota Vikings, Dec 31, 2023		76 vs. Chicago Bears, Jan 07, 2024
	5 vs. Chicago Bears, Jan 07, 2024	Most TDs	1 at Minnesota Vikings, Dec 31, 2023
Receiving Yards	105 at Minnesota Vikings, Dec 31, 2023		
	62 vs. Chicago Bears, Jan 07, 2024		

### SINGLE-GAME HIGHS - POSTSEASON: RECEIVING

Longest Receptions 19t at San Francisco 49ers, Jan 20, 2024 Most TDs 1 at San Francisco 49ers, Jan 20, 2024 7 at Dallas Cowbovs, Jan 14, 2024

## 2023 GXG REGULAR SEASON (PACKERS)

			REC	EIVING		
DATE OPPONENT	P/S	NO.	YDS.	AVG.	LG	TD
09/10 at Bears			PRACTI	CE SQUAD		
09/17 at Falcons			PRACTI	CE SQUAD		
09/24 Saints			PRACTI	CE SQUAD		
09/28 Lions			PRACTI	CE SQUAD		
10/09 at Raiders			PRACTI	CE SQUAD		
10/22 at Broncos			PRACTI	CE SQUAD		
10/29 Vikings			PRACTI	CE SQUAD		
11/05 Rams			PRACTI	CE SQUAD		
11/12 at Steelers			PRACTI	CE SQUAD		
11/19 Chargers			PRACTI	CE SQUAD		
11/23 at Lions	P	0	0	0.0	0	0
12/03 Chiefs			PRACTI	CE SQUAD		
12/11 at Giants			PRACTI	CE SQUAD		
12/17 Buccaneers	P	1	7	7.0	7	0
12/24 at Panthers	P	4	44	11.0	17	0
12/31 at Vikings	S	6	105	17.5	37	1
01/07 Bears	P	5	62	12.4	24	0
2023 TOTALS	5-1	16	218	13.6	37	1

			REU	EIVING		
DATE OPPONENT	P/S	NO.	YDS.	AVG.	LG	TD
01/14 at Cowboys	Р	1	7	7.0	7	0
01/20 at 49ers	P	1	19	19.0	19t	- 1
2023 TOTALS	2-0	2	26	13.0	19t	1

- Played in 34 games with 15 starts over four seasons (2019-22) at Oregon State, recording 47 receptions for 633 yards (13.5 avg.) and two touchdowns
- From 2021-22, ranked No. 2 among Pacific-12 tight ends and No. 8 among tight ends in the Power Five in yards per reception 14.3) according to Stats Pass

Posted 80-plus receiving yards in each of the first two games in 2022 before a knee injury ended his season

Prosted our-plus receiving yards in each of the first two games in 2022 before a knee injury ended his season. Set career highs in 2021 in games played (13), games started (nine), receptions (22) and receiving yards (304). Also blocked a punt and returned it 27 yards for a TD.

Was the highest-drafted tight end out of Oregon State in school history and was the highest-drafted TE by Green Bay since Bubba Franks (first round, No. 14 overall) in 2000.

Earned first-team all-league recognition at both tight end and defensive end and earned Team MVP honors at Bend (Ore.) High School. Also was a first-team all-league selection in lacrosse as a sophomore and junior and was a champion in giant slalom set every expert selections. and super giant slalom alpine ski racing.

2023 SEASON: Appeared in 11 games with nine starts and ranked No. 4 on the team with 34 receptions for 352 yards (10.4 avg.) and a TD...His reception total tied the top mark by a tight end in team history (Bubba Franks, 2000) and his receiving-yardage total ranks No. 3 among rookie TEs behind only Franks (363 in 2000) and Tucker Kraft (355 in 2023)...Ranked No. 3 in the NFL among rookie tight ends in receptions and yards per reception (min. 20 rec.) and No. 4 in receiving yards...Was placed on injured reserve (abdomen) on Nov. 22 and was activated on Jan. 6...Appeared in both postseason games with one start and ranked No. 2 on the team with six catches for 66 yards (11.0 avg.) and a TD...At Chicago (Sept. 10): Started and played 45 snaps, becoming just the fourth rookie tight end to start for the Packers in Week 1 since the 1970 AFL-NFL merger (Josiah Deguara, 2020; Richard Rodgers, 2014; Jackie Harris, 1990). Posted three catches for 50 yards (16.7 avg.), highlighted by a career-long 37-yard reception down to the Chicago 4 early in the fourth quarter. His 50 receiving yards were the most in team history by a tight end in his first NFL game. Also played 11 snaps on special teams... Hatlanta (Sept. 17): Started and played 44 of 50 snaps, hauling in two passes for 25 yards (12.5 avg.). Also appeared on 11 plays on special teams... Vs. New Orleans (Sept. 24): Played 68 of 79 snaps and led the team with a career-high six catches for 49 yards (8.2 avg.), the most receptions by a Packers rookie TE dating back to 1960...Vs. Detroit (Sept. 28): Started and caucht a 1-vard oass, but was limited to iust 14 snaps on the evening at Evatarianing a concussion in the second 28): Started and caught a 1-yard pass, but was limited to just 14 snaps on the evening after sustaining a concussion in the second quarter...At Las Vegas (Oct. 9): Started and played 40 snaps, leading the team with six receptions for 34 yards (5.7 avg.) as he matched his own single-game team mark (since 1960) for the most catches by a rookie TE in a game...At Denver (Oct. 22): Started matched his own single-game team mark (since 1960) for the most catches by a rookie TE in a game... At Derwer (Oct. 22): Started and played 43 of 64 snaps, finishing with a team-high four catches for 30 yards (7.5 avg.). Sustended an ankle injury on his 18-yard catch early in the fourth quarter and did not return... Vs. Minnesota (Oct. 29): Started and played 49 snaps, hauling in two passes for 9 yards (4.5 avg.)... Vs. L.A. Rams (Nov. 5): Started and appeared on 60 of 72 snaps, pacing the team with 51 yards on three receptions (17.0 avg.), highlighted by his first TD catch as a pro when he scored on a 20-yard catch late in the fourth quarter to give Green Bay a 20-3 lead with 3'41 remaining... At Pittsburgh (Nov. 12): Started and played 50 of 68 snaps, posting a career-high 64 receiving yards on two catches (32.0 avg.), the most receiving yards in a game by a Green Bay renow (18.0 avg.), the most receiving yards in a game by a Green Bay renow (18.0 avg.), the most receiving yards in the fourth quarter, becoming the first Green Bay TE with a pair of 25-plus-yard receptions in a game since Jimmy Graham vs. Oakland on 0ct. 20, 2019, Dating back to 2000, became the first Packers rooke TE with a pair of 25-plus-yard catches in a game... Vs. L.A. Chargers (Nov. 19): Started and played 46 snaps, hauling in four passes for 28 yards (7.0 avg.)... Vs. Chicago (Jan. 7): Appeared on nine snaps on offense, posting an 11-yard reception on Green Bay's final drive. The catch gave him 34 for the season as he tied Franks' franchise mark (2000) for the most by a tight end in team history...At Dallas (NFC Wild Card, Jan. 14): Started as the Packers opened with two tight ends, appearing on 15 snaps on offense and three on special teams. Hauled in three passes for 52 yards (17.3 avg.), highlighted by a 38-yard TD grab late in the third quarter that put the Packers up, 41-16. His receiving-yardage total was the top mark posted by a rookie TE in team playoff history dating back to the 1970 AFL-NFL merger... At San Francisco (NFC Divi yards (4.7 avg.)

LUKE	MUSGRA	VE'S NFL	. REGU	JLAR-SEASON F	RECEIVING STA	TISTICS		
						RECEIVING		
DATE	TEAM	GP	GS	NO.	YDS.	AVG.	LG	TD
2023	Packers	11	9	34	352	10.4	37	1
NFL T	OTALS	11	9	34	352	10.4	37	1

LUKE	MUSGRA	VE'S NFL	POST	SEASON RECEIVI	NG STATISTICS			
					RE	CEIVING		
DATE	TEAM	GP	GS	NO.	YDS.	AVG.	LG	TD
2023	Packers	2	1	6	66	11.0	38t	1
NFL T	OTALS	2	1	6	66	11.0	38t	1

### SINGLE-GAME HIGHS: RECEIVING

6 at Las Vegas Raiders, Oct 09, 2023 1 vs. Los Angeles Rams, Nov 05, 2023 Receptions Receiving TDs 6 vs. New Orleans Saints, Sep 24, 2023 64 at Pittsburgh Steelers, Nov 12, 2023 All-Purpose Yards 64 at Pittsburgh Steelers, Nov 12, 2023 51 vs. Los Angeles Rams, Nov 05, 2023 Receiving Yards 51 vs. Los Angeles Rams, Nov 05, 2023 1 vs. Los Angeles Rams, Nov 05, 2023 Most TDs Receiving Average 17.0 vs. Los Angeles Rams, Nov 05, 2023 16.7 at Chicago Bears, Sep 10, 2023

37 at Chicago Bears, Sep 10, 2023 Longest Receptions 36 at Pittsburgh Steelers, Nov 12, 2023

### SINGLE-GAME HIGHS - POSTSEASON: RECEIVING

3 at San Francisco 49ers, Jan 20, 2024 3 at Dallas Cowboys, Jan 14, 2024 Receiving Yards 52 at Dallas Cowboys, Jan 14, 2024

14 at San Francisco 49ers, Jan 20, 2024 Receiving Average

14 at 3an Francisco 49ers, Jan 14, 2024 17.3 at Dallas Cowboys, Jan 14, 2024 4.7 at San Francisco 49ers, Jan 20, 2024 38t at Dallas Cowboys, Jan 14, 2024 8 at Dallas Cowboys, Jan 14, 2024 Longest Receptions

Receiving TDs All-Purpose Yards Most TDs

1 at Dallas Cowboys, Jan 14, 2024 52 at Dallas Cowboys, Jan 14, 2024 14 at San Francisco 49ers, Jan 20, 2024 1 at Dallas Cowboys, Jan 14, 2024

### 2023 GXG REGULAR SEASON (PACKERS)

	RECEIVING							
DATE OPPONENT	P/S	NO.	YDS.	AVG.	LG	TD		
09/10 at Bears	S	3	50	16.7	37	0		
09/17 at Falcons	S	2	25	12.5	17	0		
09/24 Saints	P	6	49	8.2	12	0		
09/28 Lions	S	1	1	1.0	1	0		
10/09 at Raiders	S	6	34	5.7	8	0		
10/22 at Broncos	S	4	30	7.5	18	0		
10/29 Vikings	S	2	9	4.5	7	0		
11/05 Rams	S	3	51	17.0	25	1		
11/12 at Steelers	S	2	64	32.0	36	0		
11/19 Chargers	S	4	28	7.0	11	0		
11/23 at Lions			INJURE	RESERV	E			
12/03 Chiefs			INJURE	RESERV	E			
12/11 at Giants			INJURE	RESERV	E			
12/17 Buccaneers			INJURE	RESERV	E			
12/24 at Panthers			INJURE	RESERV	E			
12/31 at Vikings			INJURE	RESERV	E			
01/07 Bears	Р	1	11	11.0	11	0		
2023 TOTALS	11-9	34	352	10.4	37	1		

			REC	EIVING		
DATE OPPONENT	P/S	NO.	YDS.	AVG.	LG	TD
01/14 at Cowboys	S	3	52	17.3	38t	1
01/20 at 49ers	Р	3	14	4.7	7	0
2023 TOTALS	2-1	6	66	11.0	38t	1

Ht: 6-5 | Wt: 310 | Born: July 16, 1998 | NFL Games Played/Started: 40/40 | Acquired: D2-21

- Started all 17 games at center last season, one of only two offensive linemen (G Jon Runyan) to open every game for the Packers in 2022. Appeared on a team-high 1,047 offensive snaps.
- Was part of a line that helped the Packers rank No. 7 in the NFL in sacks allowed (32) last season, including just 17 in Weeks 7-18, tied for the third fewest in the league over that span.
- Started at C in all six games he appeared in as a rookle in 2021, missing 10 contests due to a knee injury and one due to a
- Joined Corey Linsley (2014) as the only rookies to start at center for the Packers in the season opener since the 1970 AFL-NFL
- Played in 31 games in three years (2018-20) at Ohio State and started his final 21 contests at center for the Buckeyes.

  Was a part of teams that only lost one game each season he played, won three Big Ten titles with an overall record of 23-1, appeared in back-to-back College Football Playoffs for the first time in school history (2019-20), finished in the top three in the final poll by *The Associated Press* all three years and won a Rose Bowl (2018) and a Sugar Bowl (2020). In 2020, was a team captain, was named second-team All-American by Sporting News and first-team All-Big Ten by the
- coaches, and was a Rimington Trophy finalist, an award given to the nation's best center.

2023 SEASON: Started all 17 games at C...Part of a line that allowed 30 sacks on the season, good for No. 3 in the NFL...Helped the offense rank tied for No. 6 in the NFL in giveaways (18) and No. 5 in third-down percentage (47.1)...Helped protect OB Jordan Love as he ranked No. 2 in the NFL in passing TDs (32) and No. 7 in passing yards (4,159) and TD/INT ratio (2.91)...Also started both playoff contests at C as the line did not allow a sack in either game, the first time ever that the Packers played multiple games in a postseason and did not allow a sack...Al Chicago (Sept. 10): Started at C and played all 60 snaps. Part of a line that allowed just one sack of Love on the afternoon as he posted a 123.2 passer rating (15 of 27, 245 yards, there Ds, no INTS)...Al Allands (Sept. 17): Started at C and played all 50 snaps, helping to protect Love as he was sacked just once on the afternoon and as he threw three TD passes for the second straight game...Vs. New Orleans (Sept. 24): Started at C and played all 79 snaps as the line allowed just one sack to a New Orleans defense that had posted seven sacks in the first two games...Vs. Detroit (Sept. 28): Started at C and played all 57 snaps...Alt Las Vegas (Oct. 9): Started at C and played all 58 snaps...Alt Denver (Oct. 22): Started at C and played 60 of 64 snaps, missing the final four snaps of Green Bay's opening drive of the third quarter due to injury and of all 63 snaps. Helping to a sack of Love. Green Bay's first zero-sack game since 2022 at Chicago in Week 13...Vs. Minnesota (Oct. 29): Started at C and played all 68 snaps...Vs. La. Rams (Nov. 5): Started at C and played all 72 snaps, helping to protect Love as he was sacked just once on the afternoon and as he threw for 289 yards and two TDs on 21-of-40 passing...Vs. La. Chargers (Nov. 19): Started at C and played all 64 snaps, helping to protect Love as he threw for a career-liqih 322 yards and two TDs on 27-of-40 passing with no INTs (108.5 rating)....At Detroit (Nov. 23): Started at C and played all 66 snaps allow a sack, the first time in franchise history that the Packers did not give up a sack in back-to-back games in a single postseason. Helped clear the way for Jones to rush for 108 yards on 18 carries (6.0 avg.) as he became only the second player in team history to register back-to-back 100-yard rushing games in the playoffs (RB Dorsey Levens, 1997).

JOSH	MYERS'	NFL REGU	LAR-S	SEASON STATISTICS
DATE	TEAM	GP	GS	
2021	Packers	6	6	
2022	Packers	17	17	
2023	Packers	17	17	
NFL TO	OTALS	40	40	

JOSH	MYERS'	NFL POST	SEASC	ON STATISTICS
DATE	TEAM	GP	GS	
2021	Packers	1	1	
2023	Packers	2	2	
NFL TO	OTALS	3	3	

Ht: 6-5 | Wt: 310 | Born: August 17, 1997 | NFL Games Played/Started: 51/24 | Acquired: D4-21

- Appeared in all 34 games with 22 starts in his first two seasons, starting 21 games at right guard and one at right tackle. Played in all 17 games with six starts last season, opening five contests at RG (Weeks 2-6) and one at RT (Week 1). Appeared in all 17 games with 16 starts at RG in 2021, the most starts by a rookie guard for the Packers since the 1970 AFL-
- NRT. Interger.
  Started in the season opener at New Orleans in 2021, becoming just the third Green Bay rookie to start at RG in Week 1 since the 1970 AFL-NFL merger (William Whitticker, 2005; Tony Moll, 2006).
  Played in 43 games over four seasons at Mississippi, starting the final 22 games in his last two seasons.
  Started all 10 games at RT in 2020 and helped Mississippi reach the Outback Bowl, its first bowl appearance since the 2015

2023 SEASON: Appeared in all 17 games with two starts (at LG), seeing time on offense and special teams...Also appeared in both playoff games...Al Chicago (Sept. 10): Took over at LG for Elgton Jenkins (her befinal series (five snaps) with the Packers leading, 38-20. Also appeared on six plays on special teams...At Atlanta (Sept. 17): Took over at LG for Jenkins (knee) in the second quarter and played the final 32 offensive snaps. Helped protect QB Jordan Love as he was sacked just once on the afternoon and as he threw three TD passes for the second straight game... Vs. New Orleans (Sept. 24): Made his first career start at LG, opening in place of an injured Jenkins (knee) and appearing on all 79 snaps. Was part of a line that allowed just one sack to a New Orleans defense that had posted seven sacks in the first two games... Vs. Detroit (Sept. 28): Started at LG for the scond straight game in place of an injured Jenkins and played all 57 snaps... At Las Vegas (Oct. 9): Appeared on three plays on special teams... At Denver (Oct. 22): Played four snaps on special teams... Vs. Minnesotal (Oct. 29): Appeared on three plays on special teams... Vs. L.A. Chargers (Nov. 19): Played five snaps on special teams... At Detroit (Nov. 23): Appeared on five plays on special teams... Vs. L.A. Chargers (Nov. 19): Played five snaps on special teams... At University (Dec. 3): Appeared on five plays on special teams... Vs. Kansas City (Dec. 3): Appeared on five plays on special teams... Vs. Kansas City (Dec. 3): Appeared on five plays on special teams... At N.Y. Giants (Dec. 11): Played five snaps on special teams... At International Color. (Played five snaps on special teams... At Carolina (Dec. 24): Appeared on special teams... At Carolina (Dec. 24): Appeared on special teams... At Carolina (Dec. 24): Appeared on special teams... At Garolina (Dec. 24): Appeared on special teams... At Garolina (Dec. 24): Appeared on special teams... At Garolina (Dec. 24): Blayed four snaps on special teams... At Garolina (Dec. 24): Blayed four s 2023 SEASON: Appeared in all 17 games with two starts (at LG), seeing time on offense and special teams...Also appeared in both téams, taking over at LG for Jenkins for one series in the fourth quarter with the Packers holding a 48-24 lead... At San Francisco (NFC Divisional, Jan. 20): Appeared on four snaps on special teams.

ROYO	E NEWM	AN'S NFL F	REGUI	LAR-SEASON STATISTICS
DATE	TEAM	GP	GS	
2021	Packers	17	16	
2022	Packers	17	6	
2023	Packers	17	2	
NFL TO	OTALS	51	24	

ROYO	CE NEWMA	N'S NFL I	POSTS	EASON STATISTICS
DATE	TEAM	GP	GS	
2021	Packers	1	0	
2023	Packers	2	0	
NFL TO	OTALS	3	0	

- First name rhymes with Josh and last name is pronounced NY-man.

- Played in all 50 games from 2020-22 with 21st acreer-high 13 starts, opening 11 games at right tackle and 10 at left tackle.

  Appeared in all 17 contests last season with a career-high 13 starts, opening 11 games at RT and two at LT.

  Played in all 17 games with eight starts at LT in 2021 (Weeks 3-5, 12, 14-17), helping the Packers go 8-0 in the games he started as Green Bay averaged 395.3 yards per game and 31.9 points per game in those eight contests.

  Appeared in all 16 regular-season games and both playoff contests in 2020, seeing limited action on offense and special

- Was inactive for three games (Weeks 13-15) as a rookie in 2019 before being placed on injured reserve (elbow) on Dec. 21. Spent the first 11 games of the season on Green Bay's practice squad. Played in 45 games with 32 starts over four seasons at Virginia Tech, lining up as a starter at left tackle for two seasons (2016-17) before moving to right tackle for his senior season in 2018.

2023 SEASON: Appeared in all 17 games with one start, seeing time on offense and special teams...Also played in both postseason contests...At Chicago (Sept. 10): Took over at RT for Zach Tom for the final series (five snaps) with the Packers leading, 38-20. Also appeared on seven plays on special teams...At Atlanta (Sept. 17): Appeared on 12 plays on offense, rotating in at LT on 11 plays for Rasheed Walker as well as one snap at RT for Tom. Also played 10 snaps on special teams...Vs. New Orleans (Sept. 24): Took over at RT for the final three offensive snaps in place of Tom (knee)...Vs. Detroit (Sept. 28): Appeared on nine snaps on special teams...At Las Vegas (Oct. 9): Played on eight snaps on special teams and blocked a 53-yard Daniel Carlson field goal late in the first half, becoming the first NFL offensive lineman to block a field goal since Eagles T King Dunlap did so vs. San Francisco on Oct. 27, 2011. Became the first Green Bay offensive lineman to block a FG since Rich Moran (at Indianapolis on Oct. 27, 1985)...At Denver (Oct. 22): Appeared on four plays on offense, taking over at RT for Tom for the final four snaps of Green Bay's opening drive of the second half when Tom moved over to center in place of an injured Josh Myers. Also played nine snaps on special teams...Vs. Minnesota (Oct. 29): Played 50 of 68 snaps at LT, taking over for Rasheed Walker on the fourth series and playing the remainder of the game before being sidelined for the final series due to a foot injury...Vs. L.A. Rams (Nov. 5): Started at LT and played 35 snaps before sustaining a back injury that sidelined him for the entire second half...At Pittsburgh (Nov. 12): Played five snaps on special teams...Vs. LA. Chargers (Nov. 19): Played 31 snaps on offense, rotating every other series with Walker. Helped to protect Love as he the tremon and as he threw or a career-high 322 yards and two TDs on 27-of-40 passing with no INTS (108.5 rating)...At Detroit (Nov. 23): Appeared on 27 of 56 snaps at LT as he rotated in with Walker, helping t on 27 of 56 snaps at LT as he rotated in with Walker, helping to protect Love as he was not sacked on the afternoon and as he threw on 27 of 56 snaps at LT as he rotated in with Walker, helping to protect Love as he was not sacked on the afternoon and as he threw for 268 yards and three TDs with no INTs on 22-of-32 passing for a 125.5 rating... Vs. Kansas City (Dec. 3): Played eight snaps on offense, rotating in for Walker at LT for the third series of the game. Also appeared on five plays on special teams... At N.Y. Giants (Dec. 11): Rotated in a LT for Walker, appearing on 17 offensive snaps along with seven plays on special teams... Vs. Tampa Bay (Dec. 17): Rotated in at LT for Walker, playing 19 of 60 snaps. Helped to protect Love as he threw for 284 yards and two TDs with no INTs for a 111.5 rating... At Carolina (Dec. 24): Appeared on six snaps on special teams... At Minnesota (Dec. 31): Played eight snaps on offense, taking over at RT for Tom on the final series with the Packers holding a 33-10 lead... Vs. Chicago (Jan. 7): Played 12 snaps at RT in the first half, rotating in for Tom as he dealt with a finger injury... At Dallas (NFC Wild Card, Jan. 14): Played three snaps on offense and seven on special teams, taking over at RT for Tom for one series in the fourth quarter with the Packers holding a 48-24 lead... At San Francisco (NFC Divisional, Jan. 20): Played the final 26 snaps of the game at RT in place of an injured Tom (concussion). Also anneared on four snaps on special teams. (concussion). Also appeared on four snaps on special teams.

YOSH	I NIJMAN'	S NFL RE	GULA
DATE	TEAM	GP	GS
2020	Packers	16	0
2021	Packers	17	8
2022	Packers	17	13
2023	Packers	17	1
NFL TO	OTALS	67	22

YOSH	NIJMAN'	S NFL PO	STSEA	SON STATISTICS
DATE	TEAM	GP	GS	
2020	Packers	2	0	
2021	Packers	1	0	
2023	Packers	2	0	
NFL TO	OTALS	5	0	

Ht: 5-10 | Wt: 200 | Born: June 22, 1997 | NFL Games Played/Started: 74/19 | Acquired: FA-22

First name is pronounced KEY-shawn

First name is pronounced KEY-shawn.
 Is one of only four players to earn first-team All-Pro honors from *The Associated Press* at kick returner in back-to-back years (2022-23), joining Mel Gray (1990-91), Devin Hester (2006-07) and Cordarrelle Patterson (2019-20).
 Ranks No. 2 in team history (min. 50 returns) with an average of 27.55 yards per kickoff return (1,791 yards on 65 returns).
 Finished the season with a league-leading 782 yards on kickoff returns, becoming just the second player in team history to lead the NFL in kickoff return yards in back-to-back seasons (Al Carmichael, 1956-57).
 Became just the third player in team history to post 700-plus yards on kickoff returns in back-to-back seasons (2022-23), joining Steve Odom (1974-75) and Randall Cobb (2011-12).
 In his first year with the Packers in 2022, earned first-team All-Pro honors at kick returner from The Associated Press, becoming the first Packer to earn a spot on the AP All-Pro team at KR since the position was added in 1976.
 Ranked No. 2 in the NFL with an average of 28.83 yards per kickoff returns in 2022, the best single-season mark in franchise history among players with 30-plus kickoff returns.
 Finished the 2022 season with a league-leading 1.009 yards on kickoff returns.

inition and the 2022 season with a league-leading 1,009 yards on kickoff returns, becoming just the third player in team history to lead the NFL in the category (Al Carmichael in 1956 and 1957, Dave Hampton in 1971).

Led the league last season in kickoff returns of 50-plus yards (five) and 30-plus yards (11), the most by a Packer in both

categories dating back to 2000. Spent the first three years of his career (2019-21) with the Oakland/Las Vegas Raiders, appearing in 40 games with two starts.

2023 SEASON: Played in all 17 games with 13 starts and registered a career-high 79 tackles (58 solo), an interception, six passes defensed, three tackles for a loss, a half-sack and a quarterback hit... Ranked No. 2 on the team in solo tackles, No. 3 in total tackles and tied for No. 3 on the team in passes defensed... Also had one carry for 11 yards... Earned first-team All-Pro honors at kick returner from *The Associated Press*... Returned 30 kickoffs for 782 yards (26.1 avg.) and 14 punts for 95 yards (6.8 avg.)... Led the NFL in kickoff return yardage and kickoff return average... Added a tackle on special teams... Appeared in both playoff contests, making one start and recording 16 tackles (10 solo), a sack, a tackle for a loss, a quarterback hit and two passes defensed.. Also returned two kickoffs for 97 yards (48.5 avg.) with a long of 73 yards... At Chicago (Sept. 10): Started and played 57 defensive snaps while recording a career-high seven tackles (six solo) and a tackle for loss when he brought down WR Darnell Mooney for a loss of 4 yards to force a third-and-long that led to a Chicago punt. On special teams, returned two kickoffs for 55 yards (27.5-yard average) and made one tackle. At Altanta (Sept. 11): Started and played 38 spans on defense and player and septement and septement of the proper to the passes defensed... Also Internity Orle Start after Pectreling to tackles (10 solo), a Sack, a tacker for a loss, a quarterfack fill and two passes detensed. Assay while recording a career-high seven tackles (six solo) and a tacker for loss when he brought down WR Darnell Mooney for a loss of 4 yards to force a third-and-found by that led to a Ohicago punt. On special teams, returned two kickoffs for 53 yards (27.5-yard average) and to the seven tackles (six solo) and a tacker for loss when he brought down WR Darnell Mooney for a loss of 4 yards to force a third-and-found seven the seven the seven of the seven the seven the seven that th

KEIS	EAN NIXO	N'S NFL	REGU	LA	<b>R-S</b>	EΑ	<b>SO1</b>	I DE	FEI	VISIV	E ST	AT	ISTI	cs	i												
							TA	CKLE	S			IN	TERC	EPT	TION	IS							ST			MI	SC
YEAR	TEAM	GP	GS	TK	S	Α	TFL	YDS	SK	YDS	QBH	NO	YDS	LG	TD	PD	FF	FR	TD	YDS	TK	S	Α	FF	FR	S	Α
2019	Raiders	14	0	3	3	0	0	0	0.0	0.0	0	0	0	0	0	1	0	0	0	0	9	9	0	0	0	0	0
2020	Raiders	15	1	9	6	3	0	0	0.0	0.0	1	0	0	0	0	0	0	0	0	0	5	3	2	0	0	0	0
2021	Raiders	11	1	8	6	2	0	0	0.0	0.0	1	0	0	0	0	0	0	0	0	0	4	1	3	0	0	0	0
2022	Packers	17	4	17	14	3	1	2	0.0	0.0	0	1	1	1	0	2	1	0	0	0	6	4	2	0	0	0	0
2023	Packers	17	13	79	58	21	3	8	0.5	4.0	1	1	2	2	0	6	0	0	0	0	1	1	0	0	2	0	0
NFL T	DTALS	74	19	116	87	29	4	10	0.5	4.0	3	2	3	2	0	9	1	0	0	0	25	18	7	0	2	0	0

KEISI	EAN NIXO	N'S NFL P	OSTS	EΑ	SC	N D	EFEN	ISI\	/E S	ΓΑΤΙ	STI	CS														
						T	ACKL	ES			IN	TERC	EPT	TION	S							ST			MI	SC
YEAR	TEAM	GP	GS T	K	S	TFL	YDS	SK	YDS	QBH	NO	YDS	LG	TD	PD	FF	FR	TD	YDS	TK	S	Α	FF	FR	S	Α
2021	Raiders	1	0	0	0	0 (	0	0.0	0.0	0	0	0	0	0	0	0	0	0	0	2	0	2	0	0	0	0
2023	Packers	2	1 1	6 1	10	1	6	1.0	6.0	1	0	0	0	0	2	0	0	0	0	0	0	0	0	0	0	0
NFL TO	OTALS	3	1 1	6 1	10	1	6	1.0	6.0	1	0	0	0	0	2	0	0	0	0	2	0	2	0	0	0	0

KEIS	EAN NIXO	N'S NFL REC	GULAR-SE	EASON R	ETURN S	STATIS	TICS					
			KICKOFF	RETURNS					PUNT RETU	JRNS		
DATE	TEAM	RET.	YDS.	AVG.	LG	TD	NO.	FC	YDS.	AVG.	LG	TD
2019	Raiders	3	63	21.0	26	0	0	0	0	0.0	0	0
2020	Raiders	3	21	7.0	18	0	0	0	0	0.0	0	0
2021	Raiders	0	0	0.0	0	0	0	0	0	0.0	0	0
2022	Packers	35	1,009	28.8	105t	1	11	0	140	12.7	24	0
2023	Packers	30	782	26.1	51	0	14	1	95	6.8	34	0
NFL TO	DTALS	71	1,875	26.4	105t	1	25	1	235	9.4	34	0

KEIS	EAN NIXON	'S NFL POS	TSEASO	N RETUR	N STAT	TISTIC	s					
			KICKOFF	RETURNS					PUNT RETL	IRNS		
DATE	TEAM	RET.	YDS.	AVG.	LG	TD	NO.	FC	YDS.	AVG.	LG	TD
2021	Raiders	0	0	0.0	0	0	0	0	0	0.0	0	0
2023	Packers	2	97	48.5	73	0	0	0	0	0.0	0	0
NFL TO	OTALS	2	97	48.5	73	0	0	0	0	0.0	0	0

SINGLE-GAM	E HIGHS: DEFENSIVE		
Total Tackles	11 at Minnesota Vikings, Dec 31, 2023 7 at Carolina Panthers, Dec 24, 2023 2 more at 7.	Forced Fumbles Tackles For Loss	1 at Tampa Bay Buccaneers, Sep 25, 2022 1 at Minnesota Vikings, Dec 31, 2023 1 vs. Los Angeles Chargers, Nov 19, 2023
Solo Tackles	7 at Minnesota Vikings, Dec 31, 2023 6 at Carolina Panthers, Dec 24, 2023 2 more at 6.	Interceptions	2 more at 1. 1 vs. Kansas City Chiefs, Dec 03, 2023 1 at Chicago Bears, Dec 04, 2022
Sacks Passes Defensed	0.5 at Minnesota Vikings, Dec 31, 2023 2 vs. Minnesota Vikings, Oct 29, 2023 1 at Minnesota Vikings, Dec 31, 2023	Special Teams Fumble Recoveries	1 at New York Giants, Dec 11, 2023 1 vs. Los Angeles Chargers, Nov 19, 2023

## ...6 more at 1. SINGLE-GAME HIGHS - POSTSEASON: DEFENSIVE

Total Tackles	11 at Dallas Cowboys, Jan 14, 2024	Passes Defensed	2 at Dallas Cowboys, Jan 14, 2024
	5 at San Francisco 49ers, Jan 20, 2024	Tackles For Loss	1 at Dallas Cowboys, Jan 14, 2024
Solo Tackles	7 at Dallas Cowboys, Jan 14, 2024	Special Teams Tackles	2 at Cincinnati Bengals, Jan 15, 2022
	2 at Can Eranaigna 40ara Jan 20, 2024		

3 at San Francisco 49ers, Jan 20, 2024 1.0 at Dallas Cowboys, Jan 14, 2024 Sacks

SINGLE-GAME H	IGHS: SPECIAL TEAMS		
Kickoff Returns	5 at Pittsburgh Steelers, Nov 12, 2023 5 vs. Detroit Lions, Sep 28, 2023 3 more at 5.	Punt Returns	4 vs. Detroit Lions, Jan 08, 2023 2 at Carolina Panthers, Dec 24, 2023 5 more at 2.
Kickoff Return Yards	172 at Philadelphia Eagles, Nov 27, 2022 139 at Pittsburgh Steelers, Nov 12, 2023	Punt Return Average Kickoff Return Average	9.5 vs. Detroit Lions, Jan 08, 2023 34.4 at Philadelphia Eagles, Nov 27, 2022
Longest Kickoff Return	105t vs. Minnesota Vikings, Jan 01, 2023 93 at Miami Dolphins. Dec 25, 2022	Special Teams Tackles	27.8 at Pittsburgh Steelers, Nov 12, 2023 3 at Los Angeles Chargers, Dec 22, 2019
Punt Return Yards	38 vs. Detroit Lions, Jan 08, 2023 37 vs. Tennessee Titans, Nov 17, 2022	Special realits fackles	2 at Washington Commanders, Oct 23, 2022 3 more at 2.
Longest Punt Return	34 vs. Detroit Lions, Sep 28, 2023 24 vs. Tennessee Titans, Nov 17, 2022		

## SINGLE-GAME HIGHS - POSTSEASON: SPECIAL TEAMS

All-Purpose Yards	97 at San Francisco 49ers, Jan 20, 2024	Longest Kickoff Return	73 at San Francisco 49ers, Jan 20, 2024
Kickoff Returns	2 at San Francisco 49ers, Jan 20, 2024		24 at San Francisco 49ers, Jan 20, 2024
Kickoff Return Yards	97 at San Francisco 49ers, Jan 20, 2024	Special Teams Tackles	2 at Cincinnati Bengals, Jan 15, 2022

# 2023 GXG REGULAR SEASON (PACKERS)

DATE OPPONENT	P/S	TK	S	Α	SK	YDS	INT	PD	FF	FR
09/10 at Bears	S	7	6	1	0.0	0.0	0	0	0	0
09/17 at Falcons	S	2	0	2	0.0	0.0	0	0	0	0
09/24 Saints	Р	3	3	0	0.0	0.0	0	1	0	0
09/28 Lions	Р	2	1	1	0.0	0.0	0	0	0	0
10/09 at Raiders	S	6	5	1	0.0	0.0	0	0	0	0
10/22 at Broncos	S	2	1	1	0.0	0.0	0	0	0	0
10/29 Vikings	S	5	4	1	0.0	0.0	0	2	0	0
11/05 Rams	S	5	5	0	0.0	0.0	0	0	0	0
11/12 at Steelers	S	4	2	2	0.0	0.0	0	1	0	0
11/19 Chargers	S	7	6	1	0.0	0.0	0	0	0	0
11/23 at Lions	Р	4	3	1	0.0	0.0	0	0	0	0
12/03 Chiefs	S	5	3	2	0.0	0.0	1	1	0	0
12/11 at Giants	S	4	3	1	0.0	0.0	0	0	0	0
12/17 Buccaneers	S	1	0	1	0.0	0.0	0	0	0	0
12/24 at Panthers	S	7	6	1	0.0	0.0	0	0	0	0
12/31 at Vikings	S	11	7	4	0.5	4.0	0	1	0	0
01/07 Bears	Р	4	3	1	0.0	0.0	0	0	0	0
2023 TOTALS	17-13	79	58	21	0.5	4.0	1	6	0	0

# 2023 GXG POSTSEASON (PACKERS)

DATE OPPONENT	P/S	TK	S	Α	SK	YDS	INT	PD	FF	FR
01/14 at Cowboys	S	11	7	4	1.0	6.0	0	2	0	0
01/20 at 49ers	P	5	3	2	0.0	0.0	0	0	0	0
2023 TOTALS	2-1	16	10	6	1.0	6.0	0	2	0	0

# 2023 GXG REGULAR SEASON (PACKERS)

2023	XIZZ3 GXG REGULAR SEASON (PACKERS)  KICKOFF RETURNS  PUNT RETURNS														
				KICKOFF	RETUR	NS			P	UNT RE	TURNS				
DATE	OPPONENT	P/S	RET	YDS	AVG	LG	TD	NO	FC	YDS	AVG	LG	TD	W/L	SCORE
09/10	at Bears	S	2	55	27.5	28	0	0	0	0	0.0	0	0	W	38-20
09/17	at Falcons	S	2	55	27.5	30	0	0	0	0	0.0	0	0	L	24-25
09/24	Saints	Р	1	24	24.0	24	0	1	0	0	0.0	0	0	W	18-17
09/28	Lions	Р	5	116	23.2	26	0	1	0	34	34.0	34	0	L	20-34
10/09	at Raiders	S	0	0	0.0	0	0	1	0	2	2.0	2	0	L	13-17
10/22	at Broncos	S	0	0	0.0	0	0	2	0	17	8.5	15	0	L	17-19
10/29	Vikings	S	3	62	20.7	25	0	1	0	6	6.0	6	0	L	10-24
11/05	Rams	S	1	51	51.0	51	0	1	0	15	15.0	15	0	W	20-3
11/12	at Steelers	S	5	139	27.8	49	0	1	0	12	12.0	12	0	L	19-23
11/19	Chargers	S	2	60	30.0	30	0	2	0	2	1.0	1	0	W	23-20
11/23	at Lions	Р	0	0	0.0	0	0	0	1	0	0.0	0	0	W	29-22
12/03	Chiefs	S	2	60	30.0	35	0	1	0	1	1.0	1	0	W	27-19
12/11	at Giants	S	1	25	25.0	25	0	1	0	0	0.0	0	0	L	22-24
12/17	Buccaneers	S	2	28	14.0	20	0	0	0	0	0.0	0	0	L	20-34
12/24	at Panthers	S	2	63	31.5	38	0	2	0	6	3.0	9	0	W	33-30
12/31	at Vikings	S	1	23	23.0	23	0	0	0	0	0.0	0	0	W	33-10
01/07	Bears	Р	1	21	21.0	21	0	0	0	0	0.0	0	0	W	17-9
2023 T	OTALS	17-13	30	782	26.1	51	0	14	1	95	6.8	34	0	9-8	

## 2023 GXG POSTSEASON (PACKERS)

ZUZJ UNU FUJIULA	TOOIS ILV	OILLING	,											
			KICKOFF	RETUR	NS			P	UNT RET	URNS				
DATE OPPONENT	P/S	RET	YDS	AVG	LG	TD	NO	FC	YDS	AVG	LG	TD	W/L	SCORE
01/14 at Cowboys	S	0	0	0.0	0	0	0	0	0	0.0	0	0	W	48-32
01/20 at 49ers	Р	2	97	48.5	73	0	0	0	0	0.0	0	0	L	21-24
2023 TOTALS	2-1	2	97	48.5	73	0	0	0	0	0.0	0	0	1-1	

56

Ht: 6-3 | Wt: 245 | Born: April 12, 1995 | NFL Games Played/Started: 67/0 | Acquired: UFA (LAR)-23

Last name is pronounced OR-zick.

- Appeared in 50 regular-season games during his first three seasons in the league, handling snapping duties for all 34 contests for the Los Angeles Rams in 2021-122 and all 16 games for the Jacksonville Jaguars in 2019.

  Helped Rams K Matt Gay connect on 60 of 64 field goals in 2021-222, a 93.8 percentage that ranked No. 2 in the NFL over that >>
- \*\* Handled snapping duties for the Rams for all four of their postseason contests in 2021 as the team captured a world title with a win over the Cincinnati Bengals in Super Bowl LVI.
- As a rookie with Jackson/lile in 2019, helped K Josh Lambo set a single-season team record for field goals made (33) and P Logan Cooke lead the NFL with a franchise-record net punting average 14-5 yards. Played in 46 games with elight starts during his five seasons at Azusa Pacific (2013-15, 2017-18), seeing time at tight end and
- long snapper.

2023 SEASON: Played in all 17 games and both postseason contests, handling snapping duties for all punts and placements...At Chicago (Sept. 10): Appeared on 11 special teams snaps in his Packers debut, handling snapping duties for all punts and placements...At Atlanta (Sept. 17): Appeared on eight special teams snaps, handling snapping duties for all punts and placements...Vs. New Orleans (Sept. 24): Appeared on six special teams snaps, handling snapping duties for all punts and placements...Vs. Detroit (Sept. 28): Appeared on seven special teams snaps, handling snapping duties for all punts and placements...At Las Vegas (Oct. 9): Appeared on seven special teams snaps, handling snapping duties for all punts and placements...Vs. L. A. Rams (Nov. 5): Appeared on seven special teams snaps, handling snapping duties for all punts and placements...Vs. L. A. Rams (Nov. 5): Appeared on nine special teams snaps, handling snapping duties for all punts and placements...Vs. L. A. Chargers (Nov. 19): Logged nine special teams snaps, handling snapping duties for all punts and placements...Vs. L. A. Chargers (Nov. 19): Logged nine special teams snaps, handling snapping duties for all punts and placements...Vs. L. A. Chargers (Nov. 19): Logged nine special teams snaps, handling snapping duties for all punts and placements...Vs. L. A. Chargers (Nov. 19): Played six snaps on special teams, handling snapping duties for all punts and placements...Vs. L. A. Chargers (Nov. 19): Played six snaps on special teams, handling snapping duties for all punts and placements...Vs. L. A. Chargers (Nov. 19): Played six snaps on special teams, handling snapping duties for all punts and placements...Vs. L. Angeacements...Vs. Langeacements...Vs. L. Angeacements...Vs. L. Angeacements...Vs. placements...At Carolina (Dec. 24): Logged nine snaps on special teams, handling snapping duties for all punts and placements...At Minnesota (Dec. 31): Played eight snaps on special teams, handling snapping duties for all punts and placements...Vs. Chicago (Jan. 7): Appeared on four snaps on special teams, handling snapping duties for all placements...At Daltas (NFC Wild Card. Jan. 14): Logged 10 snaps on special teams, handling snapping duties for all punts and placements...At San Francisco (NFC Divisional, 14): Logged 10 snaps on special teams, handling snapping duties for all punts and placements...At San Francisco (NFC Divisional, 14): Logged 10 snaps on special teams, handling snapping duties for all punts and placements...At San Francisco (NFC Divisional, 14): Logged 10 snaps on special teams, handling snapping duties for all punts and placements...At San Francisco (NFC Divisional, 14): Logged 10 snaps on special teams, handling snapping duties for all punts and placements...At San Francisco (NFC Divisional, 14): Logged 10 snaps on special teams, handling snapping duties for all punts and placements...At San Francisco (NFC Divisional, 14): Logged 10 snaps on special teams, handling snapping duties for all punts and placements...At San Francisco (NFC Divisional, 14): Logged 10 snaps on special teams, handling snapping duties for all punts and placements...At San Francisco (NFC Divisional, 14): Logged 10 snaps on special teams, handling snapping duties for all punts and placements...At San Francisco (NFC Divisional, 14): Logged 10 snaps on special teams, handling snapping duties for all punts and placements...At San Francisco (NFC Divisional, 14): Logged 10 snaps on special teams, handling snapping duties for all punts and placements...At San Francisco (NFC Divisional, 14): Logged 10 snaps on special teams, handling snapping duties for all punts and placements...At San Francisco (NFC Divisional, 14): Logged 10 snaps on special teams, handling snapping duties for all punts and placements...At San Francisco ( Jan. 20): Played five snaps on special teams, handling snapping duties for all punts and placements.

MATT	ORZECH'	'S NFL REGUI	LAR-SEASON STATISTICS	
DATE	TEAM	GP		
2019	Jaguars	16		
2021	Rams	17		
2022	Rams	17		
2023	Packers	17		
NFL TO	TALS	67		

MATI	ORZECH	'S NFL POSTS	EASON STATISTICS
DATE	TEAM	GP	
2021	Rams	4	
2023	Packers	2	
NFL TO	TALS	6	

- Was signed by the Packers as a free agent on May 12, 2023.

  Appeared in 31 games with 19 starts for the Houston Texans in 2019-22, recording 141 tackles (92 solo), a sack, an terception, five passes defensed and a fumble recovery
- Started all 17 games for the Texans in 2022 and registered career highs with 125 tackles (84 solo), a sack, four passes defensed and a QB hit
- Among defensive backs, ranked No. 2 in the NFL in tackles last season behind only Texans S Jalen Pitre (147)
- Played in seven contests with two starts for Houston in 2021, posting his first career INT when he picked off Chargers QB Justin Herbert in Week 16.
- Entered the league with the Arizona Cardinals as an undrafted free agent in April 2018 and spent his entire rookie season with the Cardinals on injured reserve.
- Appeared in 43 games with 33 starts at Missouri Western (2014-17), finishing his career with 259 tackles (155 solo), 2½ sacks, seven INTs, 23 passes defensed, four forced fumbles and two fumble recoveries.

2023 SEASON: Played in all 17 games with 11 starts and recorded 74 tackles (51 solo), three passes defensed, a sack, two tackles for 2023 SEASON: Played in all 17 games with 11 starts and recorded 74 tackles (51 solo), three passes defensed, a sack, two tackles for a loss, a quarterback hit, a forced fumble recovery for a touchdown. ..Ranked No. 5 on the team in total tackles and tied for No. 3 in solo tackles....Ranked No. 2 on the team with a career-high 10 special teams tackles...Started both postseason contests, recording seven tackles (four solo) ...At Chicago (Sept. 10): Appeared on 14 snaps on defense and 20 on special teams, recording two tackles (both solo) on defense and one on special teams in his Packers debut...At Altalta (Sept. 17): Played 17 special teams snaps and led the team with two tackles...Vs. New Orleans (Sept. 24): Appeared on 18 special teams snaps...Vs. Detroit (Sept. 28): Played 21 special teams snaps and two defensive snaps...At Las Vegas (Oct. 9): Stepped in for an injured Darnell Savage in the second half, playing 31 snaps on defense and recording a solo tackle and a tackle for a loss. Dropped RB Josh Jacobs for a loss of a yard on a first-down play of a drive that resulted in a missed field goal by the Raiders. Also logged 16 snaps and an assisted tackle on special teams...At Denver (Oct. 22): Replaced an injured Savage, who left in the second quarter with a calf injury. Played 32 snaps on defense and recorded a solo tackle. Also played a team-high 17 special teams snaps...Vs. Minnesota (Oct. 29): Made first start of the season in place of injured S Darnell Savage, playing all 72 snaps on defense and nine on special teams. Recorded three tackles (two solo) on defense. On special teams, recovered a blocked field goal by D. Karl Brooks in the fourth quarter and returned it 23 yards...Vs. LA. Rams (Nov. 5): Started and played every snap (58) on defense, eccording a season-high eight tackles (four solo), a yards... Vś. L.A. Rams (Nov. 5): Started and played every snap (58) on defense, recording a season-high eight tackles (four solo), a sack, a quarterback hit and a forced fumble. His first career forced fumble came on a sack of QB Brett Rypien as he knocked the ball out and LB De'Vondre Campbell recovered it and returned it 3 yards to give the Packers the ball at the Rams' 41. Also played eight snaps on special teams and recorded a tackle...At Pittsburgh (Nov. 12): Started and played all 65 snaps on defense, matching his snaps on special teams and recorded a tackle...At Pritsburgh (Nov. 12): Started and played all 65 snaps on defense, matching his season high with eight tackles (seven solo) and a pass defensed. His pass defensed occurred on third-and-long and forced Pittsburgh to punt late in the second quarter. Also saw action on 11 special teams plays...Vs. L.A. Chargers (Nov. 19): Started and played every snap (65) on defense, recording a team-high eight tackles (four solo) as he matched his season high. Also played 10 special teams snaps...At Detroit (Nov. 23): Started and played all 84 snaps on defense, recording a season-high 12 tackles (eight solo), a tackle for a loss and a fumble recovery for a touchdown. Scored his first career touchdown when LB Rashan Gary sacked OB Jared Goff, forcing a fumble that he recovered and returned 27 yards for a touchdown in the first quarter. Tackled WR Amon-Ra St. Brown for a loss of 2 yards on third-and-5, which led to the Lions going for it on fourth-and-7 and Detroit did not convert, turning the ball over on downs in the fourth quarter. Also longed 13 snaps on special teams. Vs. Karsas City (Ner. 3): Was one of four players to play every. downs in the fourth quarter. Also logged 13 snaps on special teams...Vs. Kansas City (Dec. 3): Was one of four players to play every snap (67) on defense, recording five tackles (all solo). Also logged 11 snaps on special teams...At N.Y. Giants (Dec. 11): Started and snap (67) on defense, recording five tackles (all solo). Also logged 11 snaps on special teams...At N.Y. Glants (Dec. 11): Started and played all 56 snaps, one of only two defensive players to do so for Green Bay, and registered two tackles (both solo)...Vs. Tampa Bay (Dec. 17): Started and played all 62 snaps on defense, recording a team-high 11 tackles (six solo). Also added a tackle on special teams...At Carolina (Dec. 24): Started and played all 66 defensive snaps, recording six tackles (four solo) and a pass defensed. Forced an incompletion on a pass intended for TE Stephen Sullivan on the Panthers' final drive of the first half that resulted in a punt two plays later. Also added a tackle on special teams...At Minnesota (Dec. 31): Started and played all 53 snaps on defense, recording two tackles (both solo) and a pass defensed. Broke up a pass intended for TE Johnny Mundt on the Vikings' first drive of the second half. On special teams, played 12 snaps and tied for the team high with two tackles, both on kickoff coverage...Vs. Chicago (Jan. 7): Started and played all 48 snaps on defense, recording five tackles (three solo). Also played nine snaps on special teams, making one tackle on kickoff coverage...Vs. At Dallas (NFC Wild Card, Jan. 14): Started and played 89 snaps on defense, recording four tackles (three solo). Also appeared on 18 special teams snaps...At San Francisco (NFC Divisional, Jan. 20): Started and played all 64 snaps on defense, recording three tackles (one solo). Also logged 12 snaps on special teams.

JONA	THAN O	WENS' NFL	REC	<b>JUL</b>	AR-	SE	ASO	N D	EFE	NSI	VE S	TA	TIST	ICS	5											
							TAC	CKLE	S			IN	TERC	EPT	101	IS						8	Т		MI	SC
YEAR	TEAM	GP	GS	TK	S	Α	TFL	YDS	SK	YDS	QBH	NO	YDS	LG	TD	PD	FF	FR	TD	YDS	ΤK	SA	FF	FR	S	Α
2019	Texans	1	0	0	0	0	0	0	0.0	0.0	0	0	0	0	0	0	0	0	0	0	0	0 0	0	0	0	0
2020	Texans	6	0	0	0	0	0	0	0.0	0.0	0	0	0	0	0	0	0	0	0	0	0	0 0	0	0	0	0
2021	Texans	7	2	16	8	8	0	0	0.0	0.0	0	1	7	7	0	1	0	1	0	6	2	2 0	0	0	0	0
2022	Texans	17	17	125	84	41	0	0	1.0	0.0	1	0	0	0	0	4	0	0	0	0	0	0 0	0	0	0	0
2023	Packers	17	11	74	51	23	2	2	1.0	11.0	1	0	0	0	0	3	1	1	1	27	10	7 3	0	0	0	0
NFL TO	OTALS	48	30	215	143	72	2	2	2.0	11.0	2	1	7	7	0	8	1	2	1	33	12	9 3	0	0	0	0

JONA	JONATHAN OWENS' NFL POSTSEASON DEFENSIVE STATISTICS																										
	TACKLES INTERCEPTIONS  AR TEAM GP GS TK S A TFL YDS   SK YDS OBH NO YDS LG TD PD FF FR TD YDS TK S															ST			MI	SC							
YEAR	TEAM	GP	GS	TK	S	Α	TFL	YDS	SK	YDS	QBH	NO	YDS	LG	TD	PD	FF	FR	TD	YDS	ΤK	S	Α	FF	FR	S	Α
2023	Packers	2	2	7	4	3	0	0	0.0	0.0	0	0	0	0	0	0	0	0	0	0	0	0	0	0	0	0	0
NFL TO	OTALS	2	2	7	4	3	0	0	0.0	0.0	0	0	0	0	0	0	0	0	0	0	0	0	0	0	0	0	0

### SINGLE-GAME HIGHS: DEFENSIVE

15 vs. Indianapolis Colts, Sep 11, 2022

12 at Detroit Lions, Nov 23, 2023

...1 more at 12.

Solo Tackles 11 vs. Indianapolis Colts, Sep 11, 2022 10 at New York Giants, Nov 13, 2022

1.0 vs. Los Angeles Rams, Nov 05, 2023 Sacke 1.0 at Tennessee Titans, Dec 24, 2022

2 at Dallas Cowboys, Dec 11, 2022 Passes Defensed 1 at Minnesota Vikings, Dec 31, 2023

...5 more at 1.

Forced Fumbles 1 vs. Los Angeles Rams, Nov 05, 2023 Fumble Recoveries 1 at Detroit Lions, Nov 23, 2023

1 vs. Los Angeles Chargers, Dec 26, 2021

### SINGLE-GAME HIGHS - POSTSEASON: DEFENSIVE

Total Tackles 4 at Dallas Cowboys, Jan 14, 2024 3 at San Francisco 49ers, Jan 20, 2024

2023 GXG REGULAR SEASON (PACKERS) TK S A SK YDS INT PD FF FR 09/10 at Bears P 0.0 0 2 2 0.0 0 0 09/17 at Falcons 0 0 0 0.0 0.0 ō ō 09/24 Saints P n n 0.0.0 0.0 0 0 0 0 ő P ñ 09/28 Linns Λ Λ 0.0 0.0 n Λ P 10/09 at Raiders 1 0.0 0.0 0 0 n 0 10/22 at Broncos Р 0.0 0.0 0 0 10/29 Vikings S 3 2 1 0.0 0.0 0 11/05 Rams 4 1.0 11.0 0 0 S 8 4 11/12 at Steelers 7 Λ S 8 1 0 0 0.0 Λ Λ 11/19 Chargers S 8 4 4 0.0 0.0 n 0 n 0 11/23 at Lions S 12 8 4 0.0 0.0 0 0 1 12/03 Chiefs S 5 0.0 0.0 0 0 0 2 0.0 0.0 0 0 12/11 at Giants S 12/17 Buccaneers Š 11 6 5 0.0 0.0 0 0 0 2 0 0 12/24 at Panthers S 6 4 0.0 n n n 2 0 0.0 12/31 at Vikings S 2 0.0 Λ 0 Λ

2023 GXG POSTSEASON (PACKERS)

S

17-11

01/07 Bears

2023 TOTALS

DATE OPPONENT TK S A SK YDS INT PD FF FR 01/14 at Cowboys 4 3 1 0.0 0.0 3 1 2 0.0 0.0 S 0 0 0 Λ 0 0 0 01/20 at 49ers S n 2023 TOTALS 2-2 7 4 3 0.0 0.0 0

5 3 2 0.0 0.0

74 51 23 1.0 11.0

n 0 0 0

0 3 Tackles For Loss 1 at Detroit Lions, Nov 23, 2023 1 at Las Vegas Raiders, Oct 09, 2023

Interceptions 1 vs. Los Angeles Chargers, Dec 26, 2021 Interception Return Yards 7 vs. Los Angeles Chargers, Dec 26, 2021 Special Teams Tackles 2 at Minnesota Vikings, Dec 31, 2023

2 at Atlanta Falcons, Sep 17, 2023 27 at Detroit Lions, Nov 23, 2023 Longest Opp Fumble Return 6 vs. Los Angeles Chargers, Dec 26, 2021

Solo Tackles 3 at Dallas Cowboys, Jan 14, 2024

1 at San Francisco 49ers, Jan 20, 2024



#### AT A GLANCE

Played three seasons at Michigan State (2020-22), finishing his career ranked No. 6 in school history in receptions (147) and tied for No. 7 in TD catches (18).

Earned second-team All-Big Ten honors from the coaches as a receiver and third-team recognition as a kick/punt returner from the media in 2022.

Earned first-team All-America honors from the American Football Coaches Association as a junior in 2021 as an all-purpose player after leading the Big Ten in punt return TDs (two) and ranking No. 2 in the conference in all-purpose vards (128.8 you).

player after leading the Big Ten in punt return TDs (two) and ranking No. 2 in the conference in all-purpose yards (128.8 ypg).

Posted 10 TD catches, two TDs on punt returns and a rushing TD in 2021, the only FBS player with 10-plus receiving TDs, multiple TDs on purpose travers and a rushing TD in the came case or size 2000.

multiple TDs on punt returns and a rushing TD in the same season since 2000.

Took home Freshman All-America honors in 2018 at Western Michigan after registering 56 receptions for 797 yards (14.2 avg.) and eight TDs.

avg.) and eight 10s.
avg.) and eight 10s.
avg.) and 44 games with 43 starts during his collegiate career, catching 203 passes for 2,866 yards (14.1 avg.) and 26 TDs while adding 581 yards and three TDs on punt returns (14.9 avg.) and 841 kickoff return yards (20.0 avg.).
Selected by the Packers in the second round (No. 50 overall) of the 2023 NFL Draft, becoming the highest-drafted wide receiver from Michigan State since Devin Thomas (second round. No. 34 overall) was selected by Washington in 2008.

2023 SEASON: Played in 16 games with 13 starts and ranked No. 1 on the team with 64 catches for a team-high 793 yards (11.3 avg.) and eight TDs (tied for No. 1 on the team)...His 64 receptions rank No. 1 in franchise history by a rookie and his eight receiving TDs rank No. 3 behind only Billy Howton (13 in 1952) and Max McGee (nine in 1954)...His 10 total TDs on the season rank No. 3 in franchise history among rookies behind only Howton (13 in 1952) and RB Eddie Lacy (11 in 2013)...Became the first Green Bay rookie to lead the team in catches and receiving yards since WR Sterling Sharpe in 1988...Became the first rookie in team history to post 60-plus receptions, 750-plus receiving yards and eight-plus receiving 150 in a season. Ranked No. 3 in the NFL among rookies in TD catches, No. 6 in receiving yards and in receptions...Had 10 receptions of 30-plus yards, tied for No. 1 among rookies in the category (Rams WR Puka Nacua)...His 10 are tied for the fifth most by an NFL rookie since 2000 and are the most by a Green Bay rookie since 2000...Also rushed for 119 yards and two TDs on 11 carries (10.8 avg.)... Was one of only three players in the league this season (Cowboys WR Ceebee Lamb, Raiders WR Jakobi Myers) to post eight-plus receiving TDs and multiple rushing TDs and was just the hird rooke in NFL history to post 100-plus rushing yards, multiple rushing TDs, 60-plus receiving TDs and multiple rushing TDs and was just the hird Mrst. Hamong rookies in TDs from scrimmage (10)... Played in both postseason contests with one start and caught four passes for 35 yards (8.8 avg.)...At Chicago (Sept. 10): Started in his NFL debut, appearing on 32 offensive snaps and posting two receptions for 48 yards (24.0 avg.) along with three punt returns for 54 yards (18.0 avg.). Registered a 30-yard catch and a 35-yard to the season of 2023 SEASON: Played in 16 games with 13 starts and ranked No. 1 on the team with 64 catches for a team-high 793 yards (11.3 4-yard TD grab midway through the fourth quarter that deflected off of WR Romeo Doubs and gave Green Bay a 17-16 lead...Vs. Minnesota (Oct. 29): Started and played 53 of 68 snaps, pacing the team with 83 receiving yards on four catches (20.8 avg.)...Vs. L.A. Rams (Nov. 5): Started and played 28 snaps on offense, posting three receptions for 19 yards (6.3 avg.) and a 21-yard run early in the second quarter...At Pittsburgh (Nov. 12): Played 35 snaps and led the team with 84 receiving yards and a TD on five receptions (16.8 avg.). Made a leaping grab in the end zone for a 35-yard TD catch in the second quarter and posted a 46-yard reception down the left sideline with under a minute remaining in the game to the Pittsburgh 35...Vs. L.A. Chargers (Nov. 19): Started and played 50 of 72 snaps, leading the team with 46 rushing yards on three carries (13. avg.), highlighted by the first rushing TD of his career, a career-long 32-yarder for a score on the first play of the second quarter. Also caught four passes for 46 yards (11.5 avg.). Joined Don Hutson (Oct. 22, 1944), Lofton (Sept. 20, 1982) and Christian Watson (Dec. 4, 2022) as the only rookie WRs in team history to register 45-plus rushing yards and 45-plus receiving yards in a gen...At Detroit (Nov. 23): Started and played 41 of 56 snaps, hauling in four passes for 34 yards (8.5 avg.), highlighted by a 10-yard TD catch on Green Bay's opening drive...Vs. Kansas City (Dec. 3): Started and played 30 of 64 snaps, catching four passes for 16 yards (4.0 avg.)...At N.Y. Giants (Dec. 11): Started and played 47 of 68 snaps, posting a career-high eight receptions for 27 yards (3.4 avg.), tied for the second-most catches in a game by a Green Bay rookie behind only McGee's nine at the L.A. Rams on Dec. 12, 1954. Added 38 rushing yards on four carries (9.5 avg.), highlighted by a 20-yard TD run with just over a minuture remaining in the first quarter...Vs. Tampa Bay (Dec. 17): Played 25 of 60 snaps, tying for the team lead with six catches for 52 yards (8.7 avg.) and a TD. Ca Minnesota (Oct. 29): Started and played 53 of 68 snaps, pacing the team with 83 receiving yards on four catches (20.8 avg.)... Vs.

JAYD	JAYDEN REED'S NFL REGULAR-SEASON RUSHING/RECEIVING STATISTICS														
	RECEIVING RUSHING														
DATE	TEAM	GP	GS	NO.	YDS.	AVG.	LG	TD	NO.	YDS.	AVG.	LG	TD		
2023	Packers	16	13	64	793	12.4	59	8	11	119	10.8	32t	2		
NFL TO	OTALS	16	13	64	793	12.4	59	8	11	119	10.8	32t	2		

JAYE	EN REED'	S NFL PO	STSE	ASON R	JSHING/	RECEIVI	NG ST	ATISTI	CS				
					REC	EIVING				RU	SHING		
DATE	TEAM	GP	GS	NO.	YDS.	AVG.	LG	TD	NO.	YDS.	AVG.	LG	TD
2023	Packers	2	1	4	35	8.8	27	0	1	9	9.0	9	0
NFL T	OTALS	2	1	4	35	8.8	27	0	1	9	9.0	9	0

JAYE	EN REED'S	<b>NFL REGULAR-SEAS</b>	ON RETURN	STATISTICS			
				PUNT RETURNS	3		
DATE	TEAM	NO.	FC	YDS.	AVG.	LG	TD
2023	Packers	11	14	94	8.5	35	0
NFL T	OTALS	11	14	94	8.5	35	0

JAYD	EN REED'S	NFL POSTSEAS	ON RETURN	STATISTICS			
				PUNT RE	TURNS		
DATE	TEAM	NO.	FC	YDS.	AVG.	LG	TD
2023	Packers	2	4	16	8.0	12	0
NFL TO	OTALS	2	4	16	8.0	12	0

### SINGLE-GAME HIGHS: RUSHING/RECEIVING

SINGLE-GAME	HIGHS: KOSHING/KECEIVING		
Rush Attempts	4 at New York Giants, Dec 11, 2023	Receiving TDs	2 at Minnesota Vikings, Dec 31, 2023
	3 vs. Los Angeles Chargers, Nov 19, 2023		2 at Atlanta Falcons, Sep 17, 2023
Rushing Yards	46 vs. Los Angeles Chargers, Nov 19, 2023	All-Purpose Yards	112 vs. Chicago Bears, Jan 07, 2024
	38 at New York Giants, Dec 11, 2023		100 at Chicago Bears, Sep 10, 2023
Longest Runs	32t vs. Los Angeles Chargers, Nov 19, 2023	Fair Catches	2 vs. Chicago Bears, Jan 07, 2024
	21 vs. Los Angeles Rams, Nov 05, 2023		2 vs. Los Angeles Rams, Nov 05, 2023
Rushing TDs	1 at New York Giants, Dec 11, 2023		1 more at 2.
	1 vs. Los Angeles Chargers, Nov 19, 2023	Punt Return Yards	54 at Chicago Bears, Sep 10, 2023
Receptions	8 at New York Giants, Dec 11, 2023		22 vs. Los Angeles Rams, Nov 05, 2023
	6 at Minnesota Vikings, Dec 31, 2023	Longest Punt Return	35 at Chicago Bears, Sep 10, 2023
	1 more at 6.		22 vs. Los Angeles Rams, Nov 05, 2023
Receiving Yards	112 vs. Chicago Bears, Jan 07, 2024	Punt Returns	3 at Chicago Bears, Sep 10, 2023
	89 at Minnesota Vikings, Dec 31, 2023		2 at New York Giants, Dec 11, 2023
Receiving Average	28.0 vs. Chicago Bears, Jan 07, 2024		1 more at 2.
	21.0 vs. New Orleans Saints, Sep 24, 2023	Most TDs	2 at Minnesota Vikings, Dec 31, 2023
Longest Receptions	59 vs. Chicago Bears, Jan 07, 2024		2 at Atlanta Falcons, Sep 17, 2023
	46 at Pittsburgh Steelers, Nov 12, 2023		

## SINGLE-GAME HIGHS - POSTSEASON: RUSHING/RECEIVING 9 at San Francisco 49ers, Jan 20, 2024

Receptions	4 at San Francisco 49ers, Jan 20, 2024	Fair Catches	2 at San Francisco 49ers, Jan 20, 2024
Receiving Yards	35 at San Francisco 49ers, Jan 20, 2024		2 at Dallas Cowboys, Jan 14, 2024
Receiving Average	8.8 at San Francisco 49ers, Jan 20, 2024	Punt Return Yards	16 at San Francisco 49ers, Jan 20, 2024
Longest Receptions	27 at San Francisco 49ers, Jan 20, 2024	Longest Punt Return	12 at San Francisco 49ers, Jan 20, 2024
	6 at San Francisco 49ers, Jan 20, 2024		4 at San Francisco 49ers, Jan 20, 2024
		Punt Returns	2 at San Francisco 49ers, Jan 20, 2024

All-Purpose Yards 60 at San Francisco 49ers, Jan 20, 2024

### 2023 GXG REGULAR SEASON (PACKERS)

Longest Runs

	OXO REGGEAR		,	REC	EIVING				RU	SHING		
DATE	OPPONENT	P/S	NO.	YDS.	AVG.	LG	TD	NO.	YDS.	AVG.	LG	TD
09/10	at Bears	S	2	48	24.0	30	0	1	-2	-2.0	-2	0
09/17	at Falcons	P	4	37	9.3	10t	2	0	0	0.0	0	0
09/24	Saints	S	3	63	21.0	30	0	0	0	0.0	0	0
09/28	Lions	S	3	55	18.3	44	0	0	0	0.0	0	0
10/09	at Raiders	S	1	7	7.0	7	0	0	0	0.0	0	0
10/22	at Broncos	S	3	21	7.0	12	1	0	0	0.0	0	0
10/29	Vikings	S	4	83	20.8	34	0	0	0	0.0	0	0
11/05	Rams	S	3	19	6.3	11	0	1	21	21.0	21	0
11/12	at Steelers	P	5	84	16.8	46	1	0	0	0.0	0	0
11/19	Chargers	S	4	46	11.5	19	0	3	46	15.3	32t	1
11/23	at Lions	S	4	34	8.5	14	1	2	16	8.0	15	0
12/03	Chiefs	S	4	16	4.0	9	0	0	0	0.0	0	0
12/11	at Giants	S	8	27	3.4	8	0	4	38	9.5	20	1
12/17	Buccaneers	P	6	52	8.7	20	1	0	0	0.0	0	0
12/24	at Panthers					IN.	ACTIVE/IN	JURY				
12/31	at Vikings	S	6	89	14.8	33t	2	0	0	0.0	0	0
01/07	Bears	S	4	112	28.0	59	0	0	0	0.0	0	0
2023 TOT	ALS	16-13	64	793	12.4	59	8	11	119	10.8	32t	2

		`		REC	EIVING				RUS	SHING		
DATE	OPPONENT	P/S	NO.	YDS.	AVG.	LG	TD	NO.	YDS.	AVG.	LG	TD

01/14	at Cowboys	P	0	0	0.0	0	0	0	0	0.0	0	0
01/20	at 49ers	S	4	35	8.8	27	0	1	9	9.0	9	0
2023 TOT	ALS	2-1	4	35	8.8	27	0	1	9	9.0	9	0

2023 GXG REGULAR SEASON (PACKERS)

			PUNT RETURNS							
DATE	OPPONENT	P/S	NO	FC	YDS	AVG	LG	TD	W/L	SCORE
09/10	at Bears	S	3	0	54	18.0	35	0	W	38-20
09/17	at Falcons	Р	0	1	0	0.0	0	0	L	24-25
09/24	Saints	S	2	0	4	2.0	2	0	W	18-17
09/28	Lions	S	1	1	0	0.0	0	0	L	20-34
10/09	at Raiders	S	0	2	0	0.0	0	0	L	13-17
10/22	at Broncos	S	0	1	0	0.0	0	0	L	17-19
10/29	Vikings	S	0	1	0	0.0	0	0	L	10-24
11/05	Rams	S	1	2	22	22.0	22	0	W	20-3
11/12	at Steelers	Р	1	1	0	0.0	0	0	L	19-23
11/19	Chargers	S	1	0	7	7.0	7	0	W	23-20
11/23	at Lions	S	0	1	0	0.0	0	0	W	29-22
12/03	Chiefs	S	0	0	0	0.0	0	0	W	27-19
12/11	at Giants	S	2	1	7	3.5	7	0	L	22-24
12/17	Buccaneers	Р	0	0	0	0.0	0	0	L	20-34
12/24	at Panthers				INACTIVE	/INJURY			W	33-30
12/31	at Vikings	S	0	1	0	0.0	0	0	W	33-10
01/07	Bears	S	0	2	0	0.0	0	0	W	17-9
2023 T	OTALS	16-13	11	14	94	8.5	35	0	9-8	

		The state of the s		PUNT RE	TURNS				
DATE OPPONENT	P/S	NO	FC	YDS	AVG	LG	TD	W/L	SCORE
01/14 at Cowboys	Р	0	2	0	0.0	0	0	W	48-32
01/20 at 49ers	s	2	2	16	8.0	12	0	L	21-24
2023 TOTALS	2-1	2	4	16	8.0	12	0	1-1	

Ht: 6-5 | Wt: 321 | Born: September 13, 2000 | NFL Games Played/Started: 13/0 | Acquired: D3-22

- Appeared in one contest for the Packers as a rookie in 2022, playing one snap on special teams at Detroit (Nov. 6) in his NFL debut. Dressed, but did not play in five contests (Week 1, Weeks 7-8, 11-12) and was inactive (healthy scratch) for five games
- Selected by the Packers in the third round (No. 92 overall) of the 2022 NFL Draft, becoming the first UCLA offensive lineman to
- Selected by the Fackers in the filled found (0.0.92 overagin) of the 2022 NFL Draft, becoming the first OCLA offensive lineral be drafted by Green Bay since C Mike Flanagan (third round) in 1996. Started all 31 games he appeared in at left tackle during his three years at UCLA. Started all 12 games at LT and earned first-team All-Pac-12 honors as a junior in 2021 from the league's coaches and Phil Steele's College Football and second-team recognition from The Associated Press and Pro Football Focus. Part of a line that paved the way for the Bruins to average over 200 yards per game on the ground for the second straight season (215.1).

2023 SEASON: Played in 12 contests, seeing action on offense and special teams... Was active for four other contests, but did not see any action, and was inactive for one game... Appeared in both postseason contests as the line did not allow a sack in either game... At any action, and was inactive for one game. Appeared in both postseason contests as the line did not allow a sack in either game. At Chicago (Sept. 10): Inactive (healthy scratch). At Atlanta (Sept. 17): Was active, but did not play. ..Vs. New Orleans (Sept. 24): Was active, but did not play. ..Vs. Derbroit (Sept. 28): Made his season debut, appearing on one play on special teams. ..Vs. Minnesota (Oct. 29): Played three snaps on special teams. ..Vs. Minnesota (Oct. 29): Played three snaps on special teams. ..Vs. L.A. Rams (Nov. 5): Saw the first action of his career on offense, appearing on 15 snaps. Played seven snaps at RG in place of Jon Runyan (was being evaluated for an injury) and then appeared on the final eight snaps at LG in place of Elgton Jenkins with the Packers holding a 20-3 lead. ..At Pittsburgh (Nov. 12): Was active, but did not see any action. ..Vs. L.A. Chargers (Nov. 19): Played six snaps on offense, taking over at RG for Runyan for series in the first half, one that was capped off with WR Jayden Reed's 32-yard TD run on the first play of the second quarter. ..At Detroit (Nov. 23): Rotated in at RG for Runyan for the second straight game, appearing on 13 plays. ..Vs. Kansas City (Dec. 3): Played one series at RG (seven snaps), taking over for Runyan early in the fourth quarter. ..At N.Y. Glants (Dec. 11): Rotated in at RG for Runyan for the first half, appearing on 12 snaps. ..Vs. Tampa Bay (Dec. 17): Split time with Runyan at RG, appearing on 29 of 60 snaps. Helged to protect OB Jordan Love as he threw for 284 yards and two TDs with no INTS (109): rating). ...At Minnesota (Dec. 31): Appeared on 39 snaps on offense, rotating in with Runyan at RG (35 snaps) while also seeing four snaps of for for Eldon Jankins at LG in the fourth quarter. Part of a contracting in the fourth quarter. Part of a contracting in with Runyan at RG (35 snaps) while also seeing four snaps of for for Eldon Jankins at LG in the fourth quarter. Part of a he threw for 219 yards and two TDs with no INTs (109.1 rating)... At Minnesota (Dec. 31): Appeared on 39 snaps on offense, rotating in with Runyan at RG (35 snaps) while also seeing four snaps of work for Elgton Jenkins at LG in the fourth quarter. Part of a line that did not allow a sack on the evening as the Packers posted season highs for first downs (28), total yards (470) and time of possession (37:32)... Vs. Chicago (Jan. 7): Rotated with Runyan at RG, appearing on 29 of 60 snaps as the offense featured a 300-yard passer (Love, 316), a 100-yard rusher (Jones, 111) and a 100-yard receiver (Jayden Reed, 112) for the first time since at Cincinnati on Oct. 10, 2021. Helped Jones become the first Packer since RB Ahman Green in 2006 to register three consecutive 100-yard rushing games... At Dallas (NFC Wild Card, Jan. 14): Played 26 snaps on offense, rotating in for Runyan at RG and also playing LG for Jenkins for the final seven snaps of the game with the Packers holding a big lead. Part of a line that protected Love as he completed 16 of 21 passes for 272 yards and three TDs for a 157.2 rating, tying the top mark in NFL postseason history for passer rating by a OB in his first playoff start. Helped the Packers tie a franchise playoff record with 48 points as they became the first team in NFL postseason history to register 48-plus points, 400-plus total yards, no turnovers and no sacks allowed... At San Francisco (NFC Divisional, Jan. 20): Played 20 snaps at RG as he rotated with Runyan. Part of a line that did not allow a sack, the first time in franchise history that the Packers did not give up a sack in back-to-back games in a single postseason. Helped clear the way for Jones to rush for 108 yards on 18 carries (6.0 avg.) as he became only the second player in team history to register back-to-back 100-yard rushing games in the playoffs (RB Dorsey Levens, 1997).

SEAN	I RHYAN'S	NFL REG	ULAR-	SEASON STATISTICS
DATE	TEAM	GP	GS	
2022	Packers	1	0	
2023	Packers	12	0	
NFL TO	OTALS	13	0	

SEAN	SEAN RHYAN'S NFL POSTSEASON STATISTICS								
DATE	TEAM	GP	GS						
2023	Packers	2	0						
NFL TO	OTALS	2	0						

Ht: 6-0 | Wt: 193 | Born: April 26, 1998 | NFL Games Played/Started: 37/5 | Acquired: FA-23 (PS-Car.)

Third-year player out of Central Arkansas

Originally selected in the fourth round (No. 130 overall) of the 2021 NFL Draft by the Los Angeles Rams

In two seasons with the Rams (2021-22), he played in 28 games with five starts, recording 15 tackles (12 solo), an interception and four passes defensed. Also registered four tackles and two fumble recoveries on special teams.

After being released by the Rams following 2023 training camp, spent time on the practice squads of the Seattle Seahawks and

the Panthers

2023 SEASON: Played in nine games on special teams and recorded four tackles (tied for No. 4 on the team)... Was inactive for two contests...Appeared in both playoff contests...Was signed to the active roster from the Carolina Panthers' practice squad on Oct. 25...Vs. Minnesota (Oct. 29): Inactive (healthy scratch)...Vs. L.A. Rams (Nov. 5): Appeared on five snaps on special teams...At Pittsburgh (Nov. 12): Played 15 special teams snaps, making one tackle...Vs. L.A. Chargers (Nov. 19): Logged 11 snaps on special Pittsburgh (Nov. 12): Played 15 special teams snaps, making one tackle...vs. L.A. Chargers (Nov. 19): Logged 11 snaps on special teams, recording one tackle... At Defroit (Nov. 23): Appeared on 16 special teams snaps, helping down a punt on the Detroit 3 as he tipped the ball to S Zayne Anderson before it entered the end zone in the third quarter...vs. Kansas City (Dec. 3): Logged 14 snaps on special teams... At N.Y. Giants (Dec. 11): Appeared on 17 snaps on special teams... Vs. Tampa Bay (Dec. 17): Logged 15 snaps on special teams... At Carolina (Dec. 24): Inactive (neck)... At Minnesota (Dec. 31): Played 12 snaps on special teams, recording one tackle on punt coverage... Vs. Chicago (Jan. 7): Logged nine special teams snaps, recording one tackle on kickoff coverage... At Dallas (NFC Wild Card, Jan. 14): Played five snaps on defense and 16 on special teams... At San Francisco (NFC Divisional, Jan. 20). Logged 14 corose a receivil teams. 20): Logged 14 snaps on special teams.

#### **ROBERT ROCHELL'S NFL REGULAR-SEASON DEFENSIVE STATISTICS** YDS SK YDS QBH NO YDS LG TD PD YFAR TFAM S A TFL FF FR TD YDS TK S A FF 14 11 3 0.0 0.0 0 0 0 0 2021 Rams 11 5 0 0 1 1 1 0 4 0 0 0 0 0 0 1 0 0 0 0 0 0 0 0 0 0 0 4 4 0 0 0 1 0 0 0 2022 Rams 17 1 2023 Packers 9 0 ol ol ol 0 0.0 0.0 ol 0 ol 0 0 0 0 0 0 0 4 4 0 0 0 0 n 37 5 15 12 3 0.0 0.0 0 1 1 0 4 0 0 0 8 8 0 0 2 0 **NFL TOTALS** 0 1

ROBE	RT ROCK	HELL'S NE	L PO	ST	SE.	AS	SON	DE	EN	SIVE	ST	ATI	STIC	S													
							ī	ACKL	.ES			IN	TERO	EPT	TION	S							ST			MIS	SC
YEAR	TEAM	GP	GS	TK	S	Α	TFL	YDS	SK	YDS	QBH	NO	YDS	LG	TD	PD	FF	FR	TD	YDS	TK	S	Α	FF	FR	S	Α
2023	Packers	2	0	0	0	0	0	0	0.0	0.0	0	0	0	0	0	0	0	0	0	0	0	0	0	0	0	0	0
NFL TO	OTALS	2	0	0	0	0	0	0	0.0	0.0	0	0	0	0	0	0	0	0	0	0	0	0	0	0	0	0	0

Interceptions

Intercention Return Yards

### SINGLE-GAME HIGHS: DEFENSIVE

Total Tackles 5 at New York Giants, Oct 17, 2021 2 vs. Tennessee Titans, Nov 07, 2021

2 more at 2

Solo Tackles 4 at New York Giants, Oct 17, 2021 2 vs. Tennessee Titans, Nov 07, 2021

..1 more at 2

Passes Defensed 1 vs. Detroit Lions, Oct 24, 2021

1 at New York Giants, Oct 17, 2021

2 more at 1

## 2023 GYG REGIII AR SEASON (PACKERS)

ZUZJ UNU NEGU	LAIL OLA	JOH (FACKLING)
DATE OPPONENT	P/S	TK S A SK YDS INT PD FF FR
09/10 at Bears		NOT ON ROSTER
09/17 at Falcons		NOT ON ROSTER
09/24 Saints		NOT ON ROSTER
09/28 Lions		NOT ON ROSTER
10/09 at Raiders		NOT ON ROSTER
10/22 at Broncos		NOT ON ROSTER
10/29 Vikings		INACTIVE
11/05 Rams	Р	0 0 0 0.0 0.0 0 0 0 0
11/12 at Steelers	Р	0 0 0 0.0 0.0 0 0 0 0
11/19 Chargers	Р	0 0 0 0.0 0.0 0 0 0 0
11/23 at Lions	Р	0 0 0 0.0 0.0 0 0 0 0
12/03 Chiefs	Р	0 0 0 0.0 0.0 0 0 0 0
12/11 at Giants	Р	0 0 0 0.0 0.0 0 0 0 0
12/17 Buccaneers	Р	0 0 0 0.0 0.0 0 0 0 0
12/24 at Panthers		INACTIVE/INJURY
12/31 at Vikings	Р	0 0 0 0.0 0.0 0 0 0 0
01/07 Bears	Р	0 0 0 0.0 0.0 0 0 0
2023 TOTALS	9-0	0 0 0 0.0 0.0 0 0 0 0

1 at New York Giants, Oct 17, 2021

1 at New York Giants, Oct 17, 2021

Special Teams Fumble Recoveries 1 at Green Bay Packers, Nov 28, 2021

DATE OPPONENT	P/S	TK	S	Α	SK	YDS	INT	PD	FF	FR	
01/14 at Cowboys	Р	0	0	0	0.0	0.0	0	0	0	0	
01/20 at 49ers	Р	0	0	0	0.0	0.0	0	0	0	0	
2023 TOTALS	2-0	0	0	0	0.0	0.0	0	0	0	0	

Ht: 6-4 | Wt: 307 | Born: August 8, 1997 | NFL Games Played/Started: 67/50 | Acquired: D6a-20

- Started 50 games in 2021-23 (22 at left guard, 28 at right guard), the most among Green Bay offensive linemen over that span. Was penaltized just one time in 2021-22, the fewest penalties among NFL offensive linemen that made 30-plus starts over that
- Started all 17 games last season, opening 11 at RG and six at LG, and was part of a line that helped the Packers rank No. 7 in the NFL in sacks allowed (32)
- Appeared in all 17 games with 16 starts at LG in 2021, one of only two Green Bay offensive linemen (G/T Royce Newman) to start 16-plus games that season
- Played in all 16 contests in 2020, the only Green Bay rookie to appear in every game, seeing time at both guard spots
- Earned first-team All-Big Ten honors from the conference's coaches as both a junior and a senior, also taking home first-team recognition from the media as a senior in 2019.

  Appeared in 32 career games with 25 starts for the Wolverines, opening 24 contests at left tackle and one at right tackle.

2023 SEASON: Started all 17 games at RG...Part of a line that allowed 30 sacks on the season, good for No. 3 in the NFL...Helped the offense rank tied for No. 6 in the NFL in giveaways (18) and No. 5 in third-down percentage (47.1)...Helped protect QB Jordan Love as he ranked No. 2 in the NFL in passing TDs (32) and No. 7 in passing yards (4,159) and TD/INT ratio (2,91)...Also started both playoff contests at RG as the line did not allow a sack in either game, the first time ever that the Packers played multiple games in a postseason and did not allow a sack...At Chicago (Sept. 10): Started at RG and played all 60 snaps. Part of a line that allowed just one sack of Love on the afternoon as he posted a 123.2 passer rating (15 of 27, 245 yards, three TDs, no INTs)...At Atlanta (Sept. 17): Started at RG and played all 50 snaps, helping to protect Love as he was sacked just once on the afternoon and as he threw three TD passes for the second straight game...Vs. New Orleans (Sept. 24): Started at RG and played all 79 snaps as the line allowed just one sack to a New Orleans defense that had posted seven sacks in the first two games...Vs. Detroit (Sept. 28): Started at RG and played all 57 snaps...At Las Vegas (Oct. 9): Started at RG and played all 58 snaps and was part of a line that did not allow a sack of Love, Green Bangs...Vs. Moves 10.2. Started at RG and played all 64 snaps and was part of a line that did not allow a sack of Love, Green Bangs...Vs. Minnesota (Oct. 29): Started at RG and played all 65 snaps, and the TDs snaps, coming out of the game briefly in the second quarter to be evaluated for an injury. Helped clear the way for the Packers' season-high 184 rushing yards on 38 carries (4.8 avg.)...At Pittsburgh (Nov. 12): Started at RG and played all 68 snaps, and two TDs on 21-of-40 or 21-of-40 Packers' season-high 184 rushing yards on 38 carries (4.8 avg.)...At Pittsburgh (Nov. 12): Started at RG and played all 68 snaps, helping to protect Love as he was sacked just once on the afternoon and as he threw for 289 yards and two TDs on 21-of-40 passing...Vs. L.A. Chargers (Nov. 19): Started at RG and played all but one series (66 of 28 snaps), helping to protect Love as he threw for a career-high 322 yards and two TDs on 27-of-40 passing with no INTs (108.5 rating)... At Detroit (Nov. 23): Started and played 43 of 56 snaps at RG, helping to protect Love as he was not sacked on the afternoon and as he threw for 268 yards and three TDs with no INTs on 22-of-32 passing for a 125.5 rating... Vs. Kansas City (Dec. 3): Started at RG and played all but one series (57 of 64 snaps), helping to protect Love as he threw for 267 yards and three TDs with no INTs on 25-of-36 passing for a 118.6 rating... 41 N. Giants (Dec. 11): Started at RG and played all but two series (56 of 68 snaps)... Vs. Tampa Bay (Dec. 17): Started at RG and played 31 of 60 snaps as he rotated with Sean Rhyan. Helped to protect Love as he threw for 284 yards and two TDs with no INTs for a 111.5 rating... At Carolina (Dec. 24): Started at RG and played 33 of 66 snaps as he rotated with Rhyan. Was part of a line that allowed just one sack of Love on the afternoon as he threw for 219 yards and two TDs with no INTs (109.1 rating)... At Minnesota (Dec. 31): Started at RG and played 39 snaps there as he rotated again with Rhyan. Also played C for the final three snaps of the game for an injured Josh Myers. Part of a line that dillowed as ack on the evening as the Packers posted season highs for first downs (28), total yards (470) and time of possession (37.32)... Vs. Chicago (Jan. 7): Started at RG and played 31 of 60 snaps as he rotated with Rhyan. Was part of an offense that featured a 300-yard passer (Love, 316), a 100-yard rusher (Jones, 111) and a 100-yard receiver (Jayden Red, 112) for the first time since at Cinicinnation of Ct. 10, 2021. Hel 100-yard receiver (Jayden Reed, 112) for the first time since at Cincinnati on Oct. 10, 2021. Helped Jones Decome the first Packer since RB Ahman Green in 2006 to register three consecutive 100-yard rushing games. At Dallas (NFC Wild Card, Jan. 14): Started at RG and played 34 of 56 snaps as he rotated with Rhyan. Part of a line that protected Love as he completed 16 of 21 passes for 272 yards and three TDs for a 157.2 rating, tying the top mark in NFL postseason history for passer rating by a QB in his first playoff start. Helped the Packers tie a franchise playoff record with 48 points as they became the first team in NFL postseason history to register 48-plus points, 400-plus total yards, no turnovers and no sacks allowed. At San Francisco (NFC Divisional, Jan. 20): Started at RG and played all 47 of 67 snaps as he rotated with Rhyan. Part of a line that did not allow a sack, the first time in franchise history that the Packers did not give up a sack in back-to-back games in a single postseason. Helped clear the way for Jones to rush for 108 yards on 18 carries (6.0 avg.) as he became only the second player in team history to register back-to-back 100-yard rushing games in the playoffs (RB Dorsey Levens, 1997).

JON	RUNYAN'	S NFL REG	ULAR	-SEASON STATISTICS		
DATE	TEAM	GP	GS			
2020	Packers	16	0			
2021	Packers	17	16			
2022	Packers	17	17			
2023	Packers	17	17			
NFL TO	TALS	67	50			

JON	RUNYAN'	S NFL POS	TSEAS	ON STATISTICS		
DATE	TEAM	GP	GS			
2020	Packers	2	0			
2021	Packers	1	1			
2023	Packers	2	2			
NFL T	OTALS	5	3			

Ht: 5-11 | Wt: 200 | Born: June 27, 2000 | NFL Games Played/Started: 5/0 | Acquired: FA-23

- Signed by Green Bay as an undrafted free agent on May 5, 2023.
- Appeared in 54 games during his collegiate career, playing in all 30 games with 29 starts in three seasons (2020-22) at Northern lowa and appearing in 24 games in two seasons at Minnesota (2018-19).

  Registered 138 tackles (83 solo), 1½ tackles for a loss, nine interceptions, 16 passes defensed, a forced fumble and a fumble
- recovery at Northern Iowa
- Fectively at Notifier Howa.

  Earned third-team FCS All-America honors from *The Associated Press*, second-team All-America recognition from STATS Perform and the American Football Coaches Association, first-team All-Missouri Valley Football Conference recognition and was the first Panther to be named to the watch list for the 2023 Reese's Senior Bowl during his senior campaign.

2023 SEASON: Played in five games, recording two special teams tackles... Was inactive (healthy scratch) for both postseason contests...Was elevated from the practice squad to the active roster for Weeks 11-12 and 16...Was signed to the active roster from the practice squad on Dec. 30...Vs. L.A. Chargers (Nov. 19): Made his Green Bay and NFL debut, playing seven snaps on special teams and one on defense. ...At Detroit (Nov. 23): Appeared on six snaps on special teams and two on defense, recording a tackle on special teams on kickoff coverage...At Carolina (Dec. 24): Logged 13 special teams snaps, recording a tackle on kickoff coverage in the fourth quarter...At Minnesota (Dec. 31): Played 10 snaps on special teams...Vs. Chicago (Jan. 7): Appeared on four special teams snaps...At Dallas (NFC Wild Card, Jan. 14): Inactive (healthy scratch)...At San Francisco (NFC Divisional, Jan. 20): Inactive (healthy scratch).

BENN	IY SAPP I	II'S NFL R	REGU	LA	R-S	SE	AS	ON D	EFI	ENSI	VE S	TA	TIST	ICS	•												
							1	ACKL	.ES			IN	TERC	EPT	ION	IS							<b>S</b> 1			MI	SC
YEAR	TEAM	GP	GS	TK	S	Α	TFL	YDS	SK	YDS	QBH	NO	YDS	LG	TD	PD	FF	FR	TD	YDS	ΤK	S	Α	FF	FR	S	Α
2023	Packers	5	0	0	0	0	0	0	0.0	0.0	0	0	0	0	0	0	0	0	0	0	2	1	1	0	0	0	0
NFL TO	OTALS	5	0	0	0	0	0	0	0.0	0.0	0	0	0	0	0	0	0	0	0	0	2	1	1	0	0	0	0

#### 2022 CVC DECILIAD SEASON (DACKEDS)

2023 GXG REGU	LAR SEA	
DATE OPPONENT	P/S	TK S A SK YDS INT PD FF FR
09/10 at Bears		PRACTICE SQUAD
09/17 at Falcons		PRACTICE SQUAD
09/24 Saints		PRACTICE SQUAD
09/28 Lions		PRACTICE SQUAD
10/09 at Raiders		PRACTICE SQUAD
10/22 at Broncos		PRACTICE SQUAD
10/29 Vikings		PRACTICE SQUAD
11/05 Rams		PRACTICE SQUAD
11/12 at Steelers		PRACTICE SQUAD
11/19 Chargers	Р	0 0 0 0.0 0.0 0 0 0 0
11/23 at Lions	Р	0 0 0 0.0 0.0 0 0 0 0
12/03 Chiefs		PRACTICE SQUAD
12/11 at Giants		PRACTICE SQUAD
12/17 Buccaneers		PRACTICE SQUAD
12/24 at Panthers	Р	0 0 0 0.0 0.0 0 0 0 0
12/31 at Vikings	Р	0 0 0 0.0 0.0 0 0 0 0
01/07 Bears	Р	0 0 0 0.0 0.0 0 0 0 0
2023 TOTALS	5-0	0 0 0 0.0 0.0 0 0 0
2022 CVC BOSTS	EACON	(DACKEDS)

DATE OPPONENT	P/S	TK	S	Α	SK	YDS	INT	PD	FF	FR
01/14 at Cowboys					ı	NACT	IVE			
01/20 at 49ers					- 1	NACT	IVE			
2023 TOTALS		n	n	n	n n	n n	n	N	n	Π

#### AT A GLANCE

- Was one of eight NFL safeties who posted 55-plus tackles, five-plus passes defensed and an interception each season from 2019-22 (Stathead.com).
- Was one of six NFL safeties with five-plus INTs (nine), 30-plus passes defensed (33), multiple fumble recoveries (two) and multiple forced fumbles (two) from 2019-22 (Stathead.com).
- Was tied with CBs Jaire Alexander and Rasul Douglas for the most INTs (nine) on the team from 2019-22.
- » According to stathead.com, played on 3,861 defensive snaps from 2019-22, the second most on the Packers over that span (S Adrian Amos. 4.330).
- Registered multiple INTs in each of his first three seasons in the NFL (2019-21), the only Green Bay safety to do so since 1970
- Earned All-Big Ten honors from media and coaches in each of his final two seasons at Maryland, being named honorable mention in 2017 and second team in 2018.

2023 SEASON: Started all 10 games he appeared in, recording 50 tackles (35 solo), a tackle for a loss and a pass defensed...Posted one tackle on special teams...Started both postseason contests, recording eight tackles (five solo), two passes defensed and an interception returned for a touchdown...Was placed on injured reserve on 0ct. 25 and then was activated on Dec. 2...Was inactive with an injury for two games...At Chicago (Sept. 10): Started and played 66 snaps on defense while leading the team with nine tackles (five solo) and a tackle for a loss (tied career high). Brought down RB D'Onta Forenan for a loss of 7 yards to record a TFL. Played 12 snaps on special teams...At Atlanta (Sept. 17): Was one of five players to play every snap on defense, recording gist tackles (six solo). Also played 11 snaps on special teams...Vs. New Orleans (Sept. 24): One of four players to play every snap on defense, recording six tackles (five solo). Combined with LB Quay Walker for an assisted tackle that went for no gain and forced a third-and-long that helped hold New Orleans to a field goal at the end of the first half. Also appeared on nine special teams snaps, recording five tackles (three solo). Also appeared on 12 special teams snaps...At Las Vegas (Oct. 9): Started and played 36 snaps on defense and four on special teams before he was sidelined after the first drive of the third quarter due to a calf injury suffered in the second quarter. Recorded four tackles (one solo)...At Denvir (Oct. 22): Started and played 30 snaps on defense and force a calf injury suffered in the second quarter sidelined him for the remainder of the game. Recorded a solo tackle on defense...Vs. Kansas City (Dec. 3): Started and played 61 snaps on defense recording four tackles (all solo) and a pass defensed. Broke up a pass intended for Travis Kelce on a first-down play around midfield in the first quarter. Also combined with LB Preston Smith to stop RB Isaiah Pacheco on a two-point conversion attempt that would have tied the game in the thir

DARN	IELL SAV	AGE'S NFL F	REGI	JLA	R-SI	EASC	DN D	EFI	ENSI	VE S	TA	TIST	TIC:	5												
						TA	CKLE	S			IN	TERC	EPT	101	S							<b>S</b> 1			MIS	SC
YEAR	TEAM	GP	GS	ГК	S	TFL	YDS	SK	YDS	QBH	NO	YDS	LG	TD	PD	FF	FR	TD	YDS	TK	S	Α	FF	FR	S	Α
2019	Packers	14	14	61	41 20	) 1	2	0.0	0.0	1	2	37	28	0	7	2	0	0	0	0	0	0	0	0	0	0
2020	Packers	15	15	75	56 19	3	14	1.0	10.0	2	4	13	9	0	12	0	1	0	0	0	0	0	0	0	0	0
2021	Packers	17	17	63	48 1	5 2	1	0.0	0.0	0	2	0	0	0	9	0	0	0	0	0	0	0	0	0	0	0
2022	Packers	16	13	57	42 1	5 2	6	0.0	0.0	0	1	75	75t	1	5	0	1	0	2	1	1	0	0	0	0	0
2023	Packers	10	10	50	35 1	5 1	7	0.0	0.0	0	0	0	0	0	1	0	0	0	0	1	1	0	0	0	0	0
NFL TO	OTALS	72	69 3	06 2	22 8	1 9	30	1.0	10.0	3	9	125	75t	1	34	2	2	0	2	2	2	0	0	0	0	0

DARN	IELL SAV	AGE'S NFL	POS	STS	SE/	۱S	ON	DEF	ENS	IVE	STA	TIS	TIC	5													
							T	ACKL	ES			IN	TERC	EPT	ION	S							ST			MIS	SC
YEAR	TEAM	GP	GS	TK	S	Α	TFL	YDS	SK	YDS	QBH	NO	YDS	LG	TD	PD	FF	FR	TD	YDS	TK	S	Α	FF	FR	S	Α
2019	Packers	2	2	12	9	3	1	4	0.0	0.0	0	0	0	0	0	0	0	0	0	0	0	0	0	0	0	0	0
2020	Packers	2	2	4	3	1	0	0	0.0	0.0	1	0	0	0	0	0	0	0	0	0	0	0	0	0	0	0	0
2021	Packers	1	1	0	0	0	0	0	0.0	0.0	0	0	0	0	0	0	0	0	0	0	0	0	0	0	0	0	0
2023	Packers	2	2	8	5	3	0	0	0.0	0.0	0	1	64	64t	1	2	0	0	0	0	0	0	0	0	0	0	0
NFL TO	DTALS	7	7	24	17	7	1	4	0.0	0.0	1	1	64	64t	1	2	0	0	0	0	0	0	0	0	0	0	0

### SINGLE-GAME HIGHS: DEFENSIVE

**Total Tackles** 11 vs. Detroit Lions, Jan 08, 2023 10 at Chicago Bears, Jan 03, 2021 Solo Tackles 8 at Chicago Bears, Jan 03, 2021

8 at Detroit Lions, Dec 13, 2020 Sacks 1.0 at Detroit Lions, Dec 13, 2020

Passes Defensed 3 vs. Tennessee Titans, Dec 27, 2020 2 vs. Detroit Lions, Jan 08, 2023

...5 more at 2.

Forced Fumbles 1 vs. Washington Redskins, Dec 08, 2019 1 vs. Minnesota Vikings, Sep 15, 2019

Total Tackles 9 at San Francisco 49ers, Jan 19, 2020 4 at San Francisco 49ers, Jan 20, 2024

...1 more at 4.

6 at San Francisco 49ers, Jan 19, 2020 3 at Dallas Cowboys, Jan 14, 2024 Solo Tackles

...1 more at 3.

Passes Defensed 1 at Dallas Cowboys, Jan 14, 2024

### SINGLE-GAME HIGHS - POSTSEASON: DEFENSIVE

Tackles For Loss 1 at San Francisco 49ers, Jan 19, 2020 Interceptions 1 at Dallas Cowboys, Jan 14, 2024 Interception Return Yards 64 at Dallas Cowboys, Jan 14, 2024

1 at Indianapolis Colts, Nov 22, 2020

2 vs. Chicago Bears, Nov 29, 2020 1 vs. Cleveland Browns, Dec 25, 2021

28 at New York Giants, Dec 01, 2019

9 vs. Tennessee Titans, Dec 27, 2020

1 at Chicago Bears, Sep 10, 2023

1 vs. Detroit Lions, Jan 08, 2023

..7 more at 1.

..5 more at 1.

...1 more at 9.

Interception Return Yards

Fumble Recoveries

Tackles For Loss

Interceptions

P/S	TK	S	Α	SK	YDS	INT	PD	FF	FR	
S	9	5	4	0.0	0.0	0	0	0	0	
S	8	6	2	0.0	0.0	0	0	0	0	
S	6	5	1	0.0	0.0	0	0	0	0	
	5	3	2	0.0	0.0	0	0	0	0	
S	4	1	3	0.0	0.0	0	0	0	0	
S	1	1	0	0.0	0.0	0	0	0	0	
			IN.	JURI	ED RI	SER	VE			
			IN.	JURI	ED RI	SER	VE			
			IN.	JURI	ED RI	SER	VE			
			IN.	JURI	ED RI	SER	VE			
			IN.	JURI	ED RI	SER	VE			
S	4	4	0	0.0	0.0	0	1	0	0	
S	7	6	1	0.0	0.0	0	0	0	0	
			IN	ACT	IVE/I	NJUF	RY			
			IN	ACT	IVE/I	NJUF	RY			
S	1	1	0	0.0	0.0	0	0	0	0	
S	5	3	2	0.0	0.0	0	0	0	0	
10-10	50	35	15	0.0	0.0	0	1	0	0	
	S S S S S S S S S S S S S S S S S S S	S 9 8 8 5 5 5 4 5 1 S 4 7 7 S 1 5	S 9 5 8 6 5 S 5 3 S 4 1 1 1 1 S 5 3	S 9 5 4 8 6 2 2 S 6 5 1 S 5 3 2 S 4 1 3 3 S 1 1 0 IN.	S 9 5 4 0.0 S 8 6 2 0.0 S 6 5 1 0.0 S 5 3 2 0.0 S 1 1 0 0.0 S 1 1 1 0 0.0	S 9 5 4 0.0 0.0 S 8 6 2 0.0 0.0 S 6 5 1 0.0 0.0 S 5 3 2 0.0 0.0 S 1 1 0 0.0 0.0 INJURED RI INJURED	S 9 5 4 0.0 0.0 0 S 8 6 2 0.0 0.0 0 S 6 5 1 0.0 0.0 0 S 5 3 2 0.0 0.0 0 S 1 1 0 0.0 0.0 0 S 1 1 1 0 0.0 0.0 0 INJURED RESER INJU	S 9 5 4 0.0 0.0 0 0 0 S 8 6 2 0.0 0.0 0 0 0 S 6 5 1 0.0 0.0 0 0 0 S 5 3 2 0.0 0.0 0 0 S 1 1 0 0.0 0.0 0 0 S 1 0 0.0 0 0 0 S 1 0 0.0 0 0 0 0 S 1 0 0.0 0 0 0 0 1 S 7 6 1 0.0 0.0 0 0 0 1 S 7 6 1 0.0 0.0 0 0 0 S 1 1 0 0.0 0.0 0 0 0 S 1 1 0 0.0 0.0 0 0 0 S 5 3 2 0.0 0.0 0 0 0 0 S 1 5 3 2 0.0 0.0 0 0 0	S 9 5 4 0.0 0.0 0 0 0 0 S 8 6 5 1 0.0 0.0 0 0 0 0 S 6 5 3 2 0.0 0.0 0 0 0 0 S 1 1 0 0.0 0 0 0 0 S 1 1 0 0.0 0 0 0 0 S 1 1 0 0.0 0 0 0 0 S 1 1 0 0.0 0 0 0 0 0 S 1 1 0 0.0 0 0 0 0 S 1 1 0 0.0 0 0 0 0 S 1 1 0 0.0 0 0 0 0 0 S 1 1 0 0.0 0 0 0 0 0 S 1 0 0 0 0 0 0 0 0 0 0 0 0	S 9 5 4 0.0 0.0 0 0 0 0 0 0 S 8 6 2 0.0 0.0 0 0 0 0 0 0 0 S 5 3 2 0.0 0.0 0 0 0 0 0 0 S 5 3 2 0.0 0.0 0 0 0 0 0 0 S 1 1 0 0.0 0 0 0 0 0 0 0 0 0 0 0 0 0 0 0

DATE OPPONENT	P/S	TK S A SK YDS INT PD FF FR
01/14 at Cowboys	S	4 3 1 0.0 0.0 1 1 0 0
01/20 at 49ers	S	4 2 2 0.0 0.0 0 1 0 0
2023 TOTALS	2-2	8 5 3 0.0 0.0 1 2 0 0

Ht: 6-5 | Wt: 250 | Born: May 16, 2000 | NFL Games Played/Started: 17/2 | Acquired: W-23 (Min.)

#### AT A GLANCE

- Was claimed by Green Bay off waivers from the Minnesota Vikings on Aug. 31, 2023. Was originally signed by the Vikings as an undrafted free agent on May 12, 2023.
- Ended his collegiate career ranked in the top five among the school's tight ends in career touchdowns (No. 1, 12), receptions (No. 2, 78) and receiving yards (No. 4, 785).
- After appearing in 11 games over his first two seasons, played in 26 games with 24 starts over his final two years at Baylor.

2023 SEASON: Played in all 17 games with one start, seeing action on offense and special teams, and had four catches for 21 yards (5.3 ayu.) and a TD...Also appeared in both playoff games and posted a 4-yard catch...At Chicago (Sept. 10): Appeared on nine plays on offense in his NFL debut. .At Atlanta (Sept. 17): Played on in five snaps on offense. Vs. New Orleans (Sept. 24): Appeared on three offensive snaps and three snaps on special teams...Vs. Detroit (Sept. 28): Played six snaps on offense and seven on special teams...At Las Vegas (Oct. 9): Appeared on inien snaps on offense and four on special teams. Posted his first reception as a pro, hauling in a 12-yard pass from QB Jordan Love early in the second quarter...At Denver (Oct. 22): Appeared on four plays on offense and six on special teams...Scaught a 2-yard pass early in the fourth quarter to convert a fourth-and-1...Vs. Minnesota (Oct. 29): Played five snaps on offense and nine on special teams...Vs. L.A. Rams (Nov. 5): Played ive snaps on offense and offense and offense and flow on special teams...Vs. L.A. Chargers (Nov. 19): Played 16 snaps on offense and 10 on special teams...Vs. L.A. Chargers (Nov. 19): Played 16 snaps on offense and 10 on special teams...Vs. L.A. Chargers (Nov. 19): Played 16 snaps on offense and 10 on special teams...Vs. L.A. Chargers (Nov. 19): Played 16 snaps on offense and 10 on special teams...Vs. L.A. Chargers (Nov. 19): Played 10 snaps on offense and four on special teams...Vs. Capping off Green Bay's opening drive with a 1-yard scoring grab from Love. Also played five snaps on special teams...At N.Y. Giants (Dec. 11): Appeared on 10 plays on offense and four on special teams...Vs. L.A. Chargers (Nov. 19): Played a career-high 41 snaps on offense and posted with two tight ends, appearing on 20 snaps...At Minnesota (Dec. 31): Played a career-high 41 snaps on offense and posted a 6-yard reception. Also appeared on three plays on special teams...Vs. Chicago (Jan. 7): Appeared on 12 snaps on offense and four on special teams...A

BEN :	BEN SIMS' NFL REGULAR-SEASON RECEIVING STATISTICS													
						RECEIVING								
DATE	TEAM	GP	GS	NO.	YDS.	AVG.	LG	TD						
2023	Packers	17	2	4	21	5.3	12	1						
NFL TO	OTALS	17	2	4	21	5.3	12	1						

BEN:	SIMS' NFL	POSTSE/	ASON	RECEIVING STA	ATISTICS			
						RECEIVING		
DATE	TEAM	GP	GS	NO.	YDS.	AVG.	LG	TD
2023	Packers	2	0	1	4	4.0	4	0
NFL T	OTALS	2	0	1	4	4.0	4	0

### SINGLE-GAME HIGHS: RECEIVING

Longest Receptions 12 at Las Vegas Raiders, Oct 09, 2023 Most TDs 1 vs. Kansas City Chiefs, Dec 03, 2023 6 at Minnesota Vikinos, Dec 31, 2023

### SINGLE-GAME HIGHS - POSTSEASON: RECEIVING

Longest Receptions 4 at San Francisco 49ers, Jan 20, 2024

## 2023 GXG REGULAR SEASON (PACKERS)

		RECEIVING											
DATE OPPONENT	P/S	NO.	YDS.	AVG.	LG	TD							
09/10 at Bears	Р	0	0	0.0	0	0							
09/17 at Falcons	Р	0	0	0.0	0	0							
09/24 Saints	Р	0	0	0.0	0	0							
09/28 Lions	Р	0	0	0.0	0	0							
10/09 at Raiders	Р	1	12	12.0	12	0							
10/22 at Broncos	Р	1	2	2.0	2	0							
10/29 Vikings	Р	0	0	0.0	0	0							
11/05 Rams	Р	0	0	0.0	0	0							
11/12 at Steelers	Р	0	0	0.0	0	0							
11/19 Chargers	Р	0	0	0.0	0	0							
11/23 at Lions	Р	0	0	0.0	0	0							
12/03 Chiefs	Р	1	1	1.0	1t	1							
12/11 at Giants	Р	0	0	0.0	0	0							
12/17 Buccaneers	Р	0	0	0.0	0	0							
12/24 at Panthers	S	0	0	0.0	0	0							
12/31 at Vikings	S	1	6	6.0	6	0							
01/07 Bears	Р	0	0	0.0	0	0							
2023 TOTALS	17-2	4	21	5.3	12	1							

PLAYERS

		RECEIVING										
DATE OPPONENT	P/S	NO.	YDS.	AVG.	LG	TD						
01/14 at Cowboys	Р	0	0	0.0	0	0						
01/20 at 49ers	Р	1	4	4.0	4	0						
2023 TOTALS	2-0	1	4	4.0	4	0						

Was the only defensive player for the Packers to appear in all 51 regular-season games from 2021-23

Joined S Adrian Amos as the only two Packers defenders to play all 35 games (including postseason) from 2021-22. In his first two seasons, has recorded 54 tackles (29 solo), two tackles for a loss, a sack, two QB hits, two passes defensed and a blocked FG. Also appeared in the 2021 Divisional Playoff and registered a tackle for a loss.

Played in 45 games with 14 starts in four seasons at Florida (2017-20), recording 98 tackles (34 solo), 3½ sacks, 10 tackles

Tora loss, nine QB hurries, a pass defensed and a fumble recovery.

Was selected to the 2017 U.S. Army All-American Bowl as an offensive lineman following his senior season at American Heritage School (Plantation, Fla.), where he was coached by former NFL cornerback Patrick Surtain Sr.

2023 SEASON: Started all 17 games and recorded a career-high 49 tackles (22 solo), two tackles for a loss, two quarterback hits and two passes defensed... Also had a tackle on special teams... Started both postseason contests, recording six tackles (four solo)... At Chicago (Sept. 10): Started and played 40 defensive snaps while appearing on eight special teams plays. Recorded an assisted tackle and a pass defensed... At Atlanta (Sept. 17): Started and played 50 snaps on defense and 10 on special teams, tying a career high with four tackles (one solo) on defense and a quarterback hit... Vs. New Orleans (Sept. 24): Started and played 25 snaps on defense and seven on special teams, recording two tackles (one solo) on defense... Vs. Detroit (Sept. 24): Started and played 49 defensive snaps, recording four tackles (two solo). Also appeared on nine special teams plays... At Las Vegas (Dct. 9): Started and appeared on 37 defensive snaps, recording two tackles (one solo). Also saw action on nine special teams snaps... Vs. Minnesota (Dct. 22): Started and played 34 defensive snaps, recording a solo tackle. Also saw action on 10 special teams snaps... Vs. Minnesota (Dct. 29): Started and played 47 snaps on defense, recording career highs in total tackles (nine), solo tackles (four) and tackles for a loss (two). Stopped RB Alexander Mattison for no gain on first down which was followed by two incomplete passes and a missed field goal on fourth down in the first quarter. Later in the first quarter, tackled RB Cam Akers for a loss of two yards on first down, and two plays later Green Bay got the ball back on a forced fumble by LB Preston Smith and fumble recovery by DL Devonte Wyatt. Became the first Green Bay defensive lineman with nine-plus tackles and two-plus TFLs since Ryan Pickett at Detroit on Dec. 12, 2010... Vs. LA. Rams (Nov. 51: Started and played 36 snaps on defense... At two passes defensed...Also had a tackle on special teams...Started both postseason contests, recording six tackles (four solo)...At Rams (Nov. 5): Started and played 36 snaps on defense and eight on special teams, recording a solo tackle on defense...At Pittsburgh (Nov. 12): Started and played of sings on defense, recording eight tackles (four solo – tied career high). Also appeared on 10 special teams plays...Vs. L.A. Chargers (Nov. 19): Started and played 29 snaps on defense, recording a solo tackle. Also logged 10 special teams snaps...At Detroit (Nov. 23): Started and played 51 snaps on defense, recording two tackles (one solo). Also 

T.J. 9	T.J. SLATON'S NFL REGULAR-SEASON DEFENSIVE STATISTICS																									
						TA	CKLE	S			IN	TERC	EPT	101	IS							ST			MIS	SC
YEAR	TEAM	GP (	GS T	K S	Α	TFL	YDS	SK	YDS	QBH	NO	YDS	LG	TD	PD	FF	FR	TD	YDS	TK	S	Α	FF	FR	S	Α
2021	Packers	17	0 2	3 14	9	0	0	1.0	4.5	2	0	0	0	0	0	0	0	0	0	0	0	0	0	0	0	0
2022	Packers	17	2 3	1 15	16	2	0	0.0	0.0	0	0	0	0	0	2	0	0	0	0	0	0	0	0	0	0	0
2023	Packers	17	17 4	9 22	27	2	4	0.0	0.0	2	0	0	0	0	2	0	0	0	0	1	1	0	0	0	0	0
NFL TO	OTALS	51	19 10	3 51	52	4	4	1.0	4.5	4	0	0	0	0	4	0	0	0	0	1	1	0	0	0	0	0

T.J. 8	T.J. SLATON'S NFL POSTSEASON DEFENSIVE STATISTICS																										
							T	ACKL	.ES			IN	TERC	EPT	TION	IS							ST			MI	SC
YEAR	TEAM	GP	GS	ΤK	S	Α	TFL	YDS	SK	YDS	QBH	NO	YDS	LG	TD	PD	FF	FR	TD	YDS	TK	S	Α	FF	FR	S	Α
2021	Packers	1	0	1	1	0	1	2	0.0	0.0	0	0	0	0	0	0	0	0	0	0	0	0	0	0	0	0	0
2023	Packers	2	2	6	4	2	0	0	0.0	0.0	0	0	0	0	0	0	0	0	0	0	0	0	0	0	0	0	0
NFL TO	OTALS	3	2	7	5	2	1	2	0.0	0.0	0	0	0	0	0	0	0	0	0	0	0	0	0	0	0	0	0

SINGLE-GA	AME HIGHS: DEFENSIVE		
<b>Total Tackles</b>	9 vs. Minnesota Vikings, Oct 29, 2023	Passes Defensed	2 vs. Minnesota Vikings, Jan 01, 2023
	8 at Pittsburgh Steelers, Nov 12, 2023		1 vs. Kansas City Chiefs, Dec 03, 2023
Solo Tackles	4 at Pittsburgh Steelers, Nov 12, 2023		1 more at 1.
	4 vs. Minnesota Vikings, Oct 29, 2023	Tackles For Loss	2 vs. Minnesota Vikings, Oct 29, 2023
Sacks	0.5 at Cincinnati Bengals, Oct 10, 2021		1 vs. Minnesota Vikings, Jan 01, 2023
	0.5 at San Francisco 49ers, Sep 26, 2021		1 more at 1.

### SINGLE-GAME HIGHS - POSTSEASON: DEFENSIVE

4 at San Francisco 49ers, Jan 20, 2024 2 at Dallas Cowboys, Jan 14, 2024 3 at San Francisco 49ers, Jan 20, 2024

Solo Tackles

1 at Dallas Cowboys, Jan 14, 2024

...1 more at 1.

2023 GXG REGULAR SEASON (PACKERS)

DATE OPPONENT	P/S	TK	S	Α	SK	YDS	INT	PD	FF	FR	
09/10 at Bears	S	1	0	1	0.0	0.0	0	1	0	0	
09/17 at Falcons	S	4	1	3	0.0	0.0	0	0	0	0	
09/24 Saints	S	2	1	1	0.0	0.0	0	0	0	0	
09/28 Lions	S	4	2	2	0.0	0.0	0	0	0	0	
10/09 at Raiders	S	2	1	1	0.0	0.0	0	0	0	0	
10/22 at Broncos	S	1	1	0	0.0	0.0	0	0	0	0	
10/29 Vikings	S	9	4	5	0.0	0.0	0	0	0	0	
11/05 Rams	S	1	1	0	0.0	0.0	0	0	0	0	
11/12 at Steelers	S	8	4	4	0.0	0.0	0	0	0	0	
11/19 Chargers	S	1	1	0	0.0	0.0	0	0	0	0	
11/23 at Lions	S	2	1	1	0.0	0.0	0	0	0	0	
12/03 Chiefs	S	3	0	3	0.0	0.0	0	1	0	0	
12/11 at Giants	S	2	1	1	0.0	0.0	0	0	0	0	
12/17 Buccaneers	S	5	3	2	0.0	0.0	0	0	0	0	
12/24 at Panthers	S	1	1	0	0.0	0.0	0	0	0	0	
12/31 at Vikings	S	1	0	1	0.0	0.0	0	0	0	0	
01/07 Bears	S	2	0	2	0.0	0.0	0	0	0	0	
2023 TOTALS	17-17	49	22	27	0.0	0.0	0	2	0	0	

# 2023 GXG POSTSEASON (PACKERS)

DATE OPPONENT	P/S	TKSA	SK YDS	INT	PD	FF	FR
01/14 at Cowboys	S	2 1 1 (	0.0 0.0	0	0	0	0
01/20 at 49ers	S	4 3 1 (	0.0 0.0	0	0	0	0
2023 TOTALS	2-2	6 4 2 0	0.0	0	0	0	0

Tackles For Loss 1 vs. San Francisco 49ers, Jan 22, 2022

Ht: 6-5 | Wt: 265 | Born: November 17, 1992 | NFL Games Played/Started: 146/129 | Acquired: UFA [Was.]-19

- With 41.5 sacks as a Packer, is tied with Ezra Johnson for No. 6 on Green Bay's all-time list. DE Aaron Kampman holds the No. 5 spot with 54.0 sacks
- Was one of only two NFL players (T.J. Watt) with 65-plus sacks (66), five-plus interceptions (five) and five-plus forced fumbles (nine) from 2015-23
- Is one of 11 NFL players to post eight-plus sacks (8.0) each of the last three seasons (2021-23) according to Stathead.
- Became the first Packer with eight-plus sacks in three straight seasons (2021-23) since DE Aaron Kampman (2006-08). Has posted eight-plus sacks for the sixth season since 2015, tied for the fifth most in the NFL over that span.
- Is one of two players in the league (Aaron Donald) with 30-plus tackles and four-plus sacks in each of the last nine seasons (2015-23).

- Has posted seven sacks in six seasons since 2015, tied for the seventh most in the NFL over that span. In 2022, posted his fifth season with eight-plus sacks, tied for No. 7 in the NFL since 2015. Was named a Pro Bowl alternate in 2019 in his first season with the Packers after ranking No. 8 in the NFL with a career-best 12 sacks and finishing No. 2 on the team with 29 0B hits and 43 0B pressures.
- Played in 64 games with 50 starts for the Washington Redskins (2015-18), including starts in all 48 games over his final three seasons with the team.
- As a senior at Mississippi State in 2014, earned first-team All-Southeastern Conference honors from the league's coaches and became the first player in conference history to be named SEC Defensive Lineman of the Week for three consecutive weeks.

2023 SEASON: Started all 17 regular-season games and posted 48 tackles (28 solo), 8.0 sacks (No. 2 on the team), 21 OB hits (No. 2 on the team), four tackles for a loss and and a career-high-tying (2015) four passes defensed (tied for No. 7 on the team)...Finished the regular season No. 3 on the team with 44 NextGenStat OB pressures (TruMedia)...Started both postseason contests and led the team in sacks (1.5) and OB hits (three) while also registering three tackles (two solo), a tackle for a loss, a pass defensed and five NextGenStat OB pressures (tied for No. 3 on the team)...At Chicago (Sept. 10): Posted five tackles (four solo) on 35 defensive snaps and registered one pressure (Next Generation Stats). Recorded three tackles for no gain, including stopping TE Cole Kmet and OB Justin Fields on back-to-back plays to force a turnover on downs at the Chicago 40-yard line early in the first quarter... At Atlanta (Sept. 17): Played 58 defensive snaps, recording six tackles (four solo) and a QB hit. Also posted two pressures (Next Generation Stats), including a hit on QB Desmond Ridder, who was then sacked a couple steps later by DL Kenny Clark and LB Rashan Gary for a loss of 2 yards at the Green Bay 15 on third-and-11 late in the third quarter...Vs. New Orleans (Sept. 24): Played on 43 defensive loss of 2 yards at the Green Bay 15 on third-and-11 late in the third quarter...Vs. New Orleans (Sept. 24): Played on 43 defensive snaps and finished with a tackle (assist)...Vs. Detroit (Sept. 28): Played 50 snaps on defense, posting five tackles (four solo, tied for No. 3 on the team) and a OB hit. Three of his four solo tackles were within 2 yards of the line of scrimmage...At Las Vegas (Oct. 9): Played 43 defensive snaps, recording three tackles (two solo), a team-best two OB hits, a tackle for a loss and a pass defensed, and with the Raiders at the Green Bay 40 late in the first quarter, sacked OB Jimmy Garopolo for a loss of 7 yards to force a punt. Late in the second quarter, came of the edge and leaped to knock down a Garoppolo pass on a third-and-8 at the Green Bay 8, forcing a field goal...At Denver (Oct. 22): Played on 42 defensive snaps, posting two tackles (one solo), a OB hit and a sack when he stretched to trip up OB Russell Wilson late in the fourth quarter to force a 52-yard field goal...Vs. Minnesota (Oct. 29): Saw action on 47 defensive snaps, recording five tackles (two solo), two sacks, a tackle for a loss, four OB hits, a pass defensed and a forced fumble. Both sacks came in the fourth quarter and forced a fumble of QB Kirk Cousins on the second sack that was recovered by DL Devonte Wyatt at the Minnesota 15. In the third quarter, tracked TE T.J. Hockenson to the flat to break up a pass at the goal line. Posted at least a full sack in three straight games for the first time since 2018 (Games )-11 with Washington)...Vs. L.A. Rams (Nov. 5). Played 38 defensive appas, recording a tackle (Salo) and a pass defensed on an incompletion on a fourth-and-2 with 236 left in the second sack that was recovered by 12 Played 38 defensive appas, recording a tackle (Salo) and a pass defensed on an incompletion on a fourth-and-2 with 236 left in the second sack that was recovered by 12 Played 34 defensive appas, recording a tackle (Salo) and a pass defensed on an incompletion on a fourth-and-2 with 236 left Posted at least a full sack in three straight games for the first time since 2018 (Games 9-11 with Washington)...\s. L.A. Rams (Nov. 5): Played 38 defensive snaps, recording a tackle (solo) and a pass defensed on an incompletion on a fourth-and-2 with 2:36 left in the game. It marked the third time in his career that he registered a pass defensed in back-to-back games (2018 and 2019)...\text{At Pittsburgh (Nov. 12): Played 46 defensive snaps, registering four tackles (three solo), a tackle for a loss, a QB hit and a sack when he chased down QB Kenny Pickett in the flat in the second quarter...\text{Teamed with ILB Isalah Morifie to stop Pickett for no gain on third-and-1 early in the second quarter...\text{Vs. L.A. Chargers (Nov. 19): Played on 51 defensive snaps and recorded two tackles (one solo) and tied for the team lead with two QB hits. Both passes on his QB hits fell incomplete and both came on second downs...\text{At Detroit (Nov. 23): Saw action on 55 defensive snaps, posting four tackles (all assists), a QB hit and a pass defensed. Also credited with three NextGenStat QB pressures, including on a fourth-and-4 at the Green Bay 35 with just over two minutes left in the second quarter, when he got around T Penei Sewell to hit the arm of QB Jarred Goff on an incomplete pass...\text{Vs. Kansas City (Dec. 3): Played on 42 defensive snaps, recording two tackles (one solo), a QB hit and with the Chiefs facing a third-and-9 at the Green Bay 11 teamed with DL Devonte Wyatt to sack QB Patrick Mahomes for a loss of 5 yards late in the second quarter...\text{At N.Y. Giants (Dec. 11): Saw action on 39 defensive snaps, recording an assisted tackle...\text{At Tampa Bay (Dec. 17): Played on 37 defensive snaps, recording an assisted tackle...\text{At Propa Bay (Dec. 17): Played on 37 defensive snaps and recorded three tackles (now solo), 1.5 scakes, a tackle for a loss, it we NextGenStat QB pressures and tied his season best with four QB hits. Came around the edge and teamed with LB Quay Walker to sack QB Bryce Young f Brooks at the Minnesota 37 late in the second quarter. The Packers scored on the ensuing drive to take a 23-3 lead into halftime... Vs. Brooks at the Minnesota 3/ late in the second quarter. The Packers scored on the ensuing drive to take a 23-3 lead into naritime... vs. Chicago (Jan. 7): Saw action on 36 defensive snaps, registering two tackles (both solo) and three NextGenStat OB pressures. Two of his OB pressures helped force a 3-yard loss on a completion to RB Khalil Herbert and a sack by LB Quay Walker... At Dallas (NFC Wild Card, Jan. 14): Played on 55 defensive snaps, recording a tackle (solo), a pass defensed, a tackle for a loss, a QB hit, two NextGenStat QB pressures and beat T Tyron Smith around the edge to sack QB Dak Prescott in the final minute of the game on a third-and-3 for a loss of 5 yards... At San Francisco (NFC Divisional, Jan. 20): Played 53 of 64 defensive snaps, recording two tackles (one solo), a team leading two QB hits and a half a sack when he teamed with DL Kenny Clark to bring down QB Brock Purdy for a loss of 7 yards on a third-and-6 in the first quarter, forcing a punt. Also posted three NextGenStat QB pressures that all came on third downs

PRES	TON SMITH	i'S NFL I	REGU	JLA	R-S	EAS	ON	DE	ENS	SIVE S	TAT	ΓIS	TIC	5												
							TA	CKLE	S			IN	TERC	EPT	101	S						8	T		MI	SC
YEAR	TEAM	GP	GS	TK	S	Α	TFL	YDS	SK	YDS	QBH	NO	YDS	LG	TD	PD	FF	FR	TD	YDS	TK	SA	FF	FR	S	Α
2015	Redskins	16	2	30	20	10	6	39	8.0	77.0	10	0	0	0	0	4	2	1	0	0	5	4 1	1	0	0	0
2016	Redskins	16	16	38	22	16	8	37	4.5	31.5	12	1	22	22	0	3	0	0	0	0	0	0 0	0	0	0	0
2017	Redskins	16	16	42	31	11	10	48	8.0	40.5	21	2	26	18	0	3	1	1	0	12	0	0 0	0	0	0	0
2018	Redskins	16	16	53	30	23	5	26	4.0	32.5	16	1	3	3	0	3	0	1	1	1	0	0 0	0	0	0	0
2019	Packers	16	16	75	42	33	11	69	12.0	88.0	29	1	5	5	0	3	1	0	0	0	0	0 0	0	0	0	0
2020	Packers	16	13	42	29	13	7	25	4.0	24.0	11	0	0	0	0	3	0	1	1	14	0	0 0	0	0	0	0
2021	Packers	16	16	38	25	13	9	55	9.0	65.0	17	0	0	0	0	2	2	1	0	6	0	0 0	0	0	0	0
2022	Packers	17	17	59	38	21	9	49	8.5	64.0	20	0	0	0	0	1	1	0	0	0	0	0 0	0	0	0	0
2023	Packers	17	17	48	28	20	4	30	8.0	44.0	21	0	0	0	0	4	2	0	0	0	0	0 0	0	0	0	0
NFL TO	DTALS	146	129	425	265	160	69	378	66.0	466.5	157	5	56	22	0	26	9	5	2	33	5	4 1	1	0	0	0

PRES	TON SMIT	H'S NFL PO	DST	SE	AS	10	l DE	FEN	SIV	/E S1	ATI	STI	CS														
							T/	CKLE	S			IN	TERC	EPT	TION	IS							ST		I	MIS	C
YEAR	TEAM	GP	GS	TK	S	Α	TFL	YDS	SK	YDS	QBH	NO	YDS	LG	TD	PD	FF	FR	TD	YDS	TK	S	A F	FF	R	S	Α
2015	Redskins	1	0	3	2	1	1	5	1.0	5.0	1	0	0	0	0	0	0	0	0	0	0	0	0	0	0	0	0
2019	Packers	2	2	7	4	3	1	6	2.0	6.0	3	0	0	0	0	0	0	0	0	0	0	0	0	0	0	0	0
2020	Packers	2	2	6	4	2	0	0	0.0	0.0	2	0	0	0	0	2	0	0	0	0	0	0	0	0	0	0	0
2021	Packers	1	1	9	6	3	0	0	0.0	0.0	0	0	0	0	0	0	0	0	0	0	0	0	0	0	0	0	0
2023	Packers	2	2	3	2	1	1	5	1.5	8.5	3	0	0	0	0	1	0	0	0	0	0	0	0	0	0	0	0
NFL TO	DTALS	8	7	28	18	10	3	16	4.5	19.5	9	0	0	0	0	3	0	0	0	0	0	0	0	0	0	0	0

#### SINGLE-GAME HIGHS: DEFENSIVE

Sacks

Total Tackles 9 vs. Carolina Panthers, Nov 10, 2019 9 at Los Angeles Chargers, Nov 03, 2019 Solo Tackles 7 vs. Carolina Panthers, Nov 10, 2019 6 at Los Angeles Chargers, Nov 03, 2019

...1 more at 6. 3.0 vs. Denver Broncos, Sep 22, 2019

3.0 at Philadelphia Eagles, Dec 26, 2015 Passes Defensed 1 at Detroit Lions, Nov 23, 2023

1 vs. Los Angeles Rams, Nov 05, 2023 ..24 more at 1.

1 at Minnesota Vikings, Dec 31, 2023 Forced Fumbles 1 vs. Minnesota Vikings, Oct 29, 2023

...7 more at 1.

## SINGLE-GAME HIGHS - POSTSEASON: DEFENSIVE

Total Tackles 9 vs. San Francisco 49ers, Jan 22, 2022 4 vs. Seattle Seahawks, Jan 12, 2020 Solo Tackles 6 vs. San Francisco 49ers, Jan 22, 2022 2 vs. Tampa Bay Buccaneers, Jan 24, 2021

...4 more at 2.

Sacks 2.0 vs. Seattle Seahawks, Jan 12, 2020 1.0 at Dallas Cowboys, Jan 14, 2024

...1 more at 1.0.

## 2023 GXG REGULAR SEASON (PACKERS)

DATE OPPONENT	P/S	TK	S	Α	SK	YDS	INT	PD	FF	FR
09/10 at Bears	S	5	4	-1	0.0	0.0	0	0	0	0
09/17 at Falcons	S	6	4	2	0.0	0.0	0	0	0	0
09/24 Saints	S	1	0	1	0.0	0.0	0	0	0	0
09/28 Lions	S	5	4	1	0.0	0.0	0	0	0	0
10/09 at Raiders	S	3	2	1	1.0	7.0	0	1	0	0
10/22 at Broncos	S	2	1	1	1.0	0.0	0	0	0	0
10/29 Vikings	S	5	2	3	2.0	9.0	0	1	1	0
11/05 Rams	S	1	1	0	0.0	0.0	0	1	0	0
11/12 at Steelers	S	4	3	1	1.0	7.0	0	0	0	0
11/19 Chargers	S	2	1	1	0.0	0.0	0	0	0	0
11/23 at Lions	S	4	0	4	0.0	0.0	0	1	0	0
12/03 Chiefs	S	2	1	1	0.5	2.5	0	0	0	0
12/11 at Giants	S	1	0	1	0.0	0.0	0	0	0	0
12/17 Buccaneers	S	1	0	1	0.0	0.0	0	0	0	0
12/24 at Panthers	S	3	2	1		10.5	0	0	0	0
12/31 at Vikings	S	1	1	0	1.0	8.0	0	0	1	0
01/07 Bears	S	2	2	0	0.0	0.0	0	0	0	0
2023 TOTALS	17-17	48	28	20	8.0	44.0	0	4	2	0

2023 GXG POSTSEASON (PACKERS) DATE OPPONENT P/S TK S A SK YDS INT PD FF FR 01/14 at Cowboys 1 1 0 1.0 5.0 2 1 1 0.5 3.5 S 0 1 0 0 0 0 0 0 01/20 at 49ers 0 S

3 2 1 1.5 8.5

0

2-2

1 vs. Los Angeles Rams, Nov 28, 2021 Fumble Recoveries 1 vs. Chicago Bears, Nov 29, 2020

..3 more at 1.

2 vs. Los Angeles Rams, Dec 19, 2022 2 vs. Chicago Bears, Sep 18, 2022 Tackles For Loss

...12 more at 2. 1 vs. Minnesota Vikings, Sep 15, 2019

Interceptions

Interception Return Yards

1 vs. Houston Texans, Nov 18, 2018 .3 more at 1.

22 vs. Minnesota Vikings, Nov 13, 2016 18 vs. Arizona Cardinals, Dec 17, 2017

Passes Defensed 2 vs. Los Angeles Rams, Jan 16, 2021 2 vs. Los Angeles nams, Jan 10, 202 1 at Dallas Cowboys, Jan 14, 2024 1 vs. Seattle Seahawks, Jan 12, 2020 Tackles For Loss

...1 more at 1.

Safeties 1 vs. Green Bay Packers, Jan 10, 2016

2023 TOTALS

- Started the first nine games of the 2022 season before ankle/knee injuries ended his season.
- 33 Played in 16 games with 14 starts as a rookie and recorded a team-high 14 passes defensed, tied for No. 11 in the NFL and tied for No. 1 among NFL rookies in 2021
- For all NFL defensive backs targeted over 45 times in 2021, ranked No. 4 in the league in lowest completion percentage (49.5) when targeted (Stathead.com)
- Started at CB in all nine regular-season games as a junior at Georgia in 2020, earning first-team All-Southeastern Conference honors from The Associated Press after finishing tied for No. 2 in the conference and tied for No. 8 in the nation with four
- Earned Class 4A honorable mention from the Atlanta Journal-Constitution as a senior at Eastside High School (Covington, Ga.) in 2016 after posting 20 tackles, two INTs and five passes defensed.

2023 SEASON: Appeared in three games, making two starts and recording six tackles (five solo) and a tackle for a loss on defense...Placed on reserve/physically unable to perform on Aug. 29...Activated off of reserve/physically unable to perform on Oct. 21...Placed on injured reserve on Oct. 25...Activated off of injured reserve on Dec. 16...Placed on injured reserve on Dec. 30...At Denver (Oct. 22): Played four special teams snaps before suffering a hamstring injury that sidelined him for the second half of the game...Vs. Tampa Bay (Dec. 17): Made his first start of the season, playing 47 snaps on defense and recording a solo tackle and a tackle for a loss. Stopped WR Deven Thompkins for a loss of a yard on a run on Tampa Bay's first drive of the game...At Carolina (Dec. 24): Played 63 of 66 snaps on defense, recording five tackles (four solo).

#### **ERIC STOKES' NFL REGULAR-SEASON DEFENSIVE STATISTICS** YDS SK YDS QBH NO YDS LG TD PD FF FR YEAR TFAM S A TFL TD YDS TK S A FF FR S 14 55 43 12 0.0 0.0 0 0 0 0 0 2021 Packers 16 0 0 0 0 0 14 0 0 0 0 0 0 0 0 0 0 0 0 0 0 1 1 0 0 0 0 0 9 9 25 20 5 0 0 0.0 0.0 0 2022 Packers 0.0 2023 Packers 3 2 6 5 1 1 0 0.0 0 0 0 0 ol 0 0 0 0 0 0 0 0 0 0 0 0 28 25 86 68 18 0.0 0.0 0 0 0 0 14 0 0 0 0 1 1 0 0 0 0 0 **NFL TOTALS**

ERIC	STOKES	' NFL PO	STSEA	SC	N	D	EFE	NSI\	/E S	TAT	ISTI	cs															
							1	ACKL	.ES			IN	TERO	EPT	TION	S							ST			MIS	SC
YEAR	TEAM	GP	GS	TK	S	Α	TFL	YDS	SK	YDS	QBH	NO	YDS	LG	TD	PD	FF	FR	TD	YDS	TK	S	Α	FF	FR	S	Α
2021	Packers	1	1	4	3	1	0	0	0.0	0.0	0	0	0	0	0	0	0	0	0	0	0	0	0	0	0	0	0
NFL TO	OTALS	1	1	4	3	1	0	0	0.0	0.0	0	0	0	0	0	0	0	0	0	0	0	0	0	0	0	0	0

2 vs. Los Angeles Rams, Nov 28, 2021

2 vs. Pittsburgh Steelers, Oct 03, 2021

### SINGLE-GAME HIGHS: DEFENSIVE

8 vs. Pittsburgh Steelers, Oct 03, 2021 Total Tackles Passes Defensed 7 at Baltimore Ravens, Dec 19, 2021 Solo Tackles 8 vs. Pittsburgh Steelers, Oct 03, 2021

1 more at 2 7 at Baltimore Ravens, Dec 19, 2021 Interceptions 1 vs. Pittsburgh Steelers, Oct 03, 2021

2023 GXG REGULAR SEASON (PACKERS)

DATE OPPONENT	P/S	TK S A SK YDS INT PD FF FR
09/10 at Bears		RESERVE/PUP
09/17 at Falcons		RESERVE/PUP
09/24 Saints		RESERVE/PUP
09/28 Lions		RESERVE/PUP
10/09 at Raiders		RESERVE/PUP
10/22 at Broncos	Р	0 0 0 0.0 0.0 0 0 0 0
10/29 Vikings		INJURED RESERVE
11/05 Rams		INJURED RESERVE
11/12 at Steelers		INJURED RESERVE
11/19 Chargers		INJURED RESERVE
11/23 at Lions		INJURED RESERVE
12/03 Chiefs		INJURED RESERVE
12/11 at Giants		INJURED RESERVE
12/17 Buccaneers	S	1 1 0 0.0 0.0 0 0 0 0
12/24 at Panthers	S	5 4 1 0.0 0.0 0 0 0 0
12/31 at Vikings		INJURED RESERVE
01/07 Bears		INJURED RESERVE
2023 TOTALS	3-2	6 5 1 0.0 0.0 0 0 0 0

DATE OPPONENT	P/S	TK S A SK YDS INT PD FF FR
01/14 at Cowboys		INJURED RESERVE
01/20 at 49ers		INJURED RESERVE
2023 TOTALS		

#### AT A GLANCE

- » Appeared in 14 games last season, rushing for 31 yards on 10 carries (3.1 avg.) along with a 17-yard reception and two tackles on special teams.
- Played in nine contests in 2021, rushing for 89 yards and a TD on 23 carries (3.9 avg.) with two receptions for 3 yards (1.5 avg.)
- Saw his most significant action as a pro in the 2021 regular-season finale at Detroit, posting a career-high 11 carries for a
- career-best 53 yards (4.8 avg.) and a TD.

  Posted a career-high 1,122 yards and a career-best 16 TDs on 208 carries (5.4 avg.) as a junior at Memphis in 2018. Was tied for No. 9 in the country in rushing TDs and tied for No. 7 with 18 total TDs.

2023 SEASON: Appeared in 11 games, seeing time on offense and special teams...Rushed for 141 yards on 32 carries (4.4 avg.) along with 11 receptions for 49 yards (4.5 avg.)...Added three tackles on special teams...Was a gameday elevation from the practice squad for the first three games and then was signed to the active roster on Oct. 9...Was released by the Packers on Oct. 10 and then was re-signed by Green Bay off of New England's practice squad on Nov. 20...Appeared in both playoff games and rushed for 6 yards on three carries (2.0 avg.)...At Chicago (Sept. 10): Appeared on seven plays on offense, posting five carries for 22 yards (4.4 avg.), and nine plays on special teams...At Atlanta (Sept. 17): Played 11 snaps on offense and 11 on special teams and had a 1-yard run...Vs. New Orleans (Sept. 24): Appeared on 31 plays on offense and carried the ball three times for 6 yards (2.0 avg.). Also played eight snaps on special teams...At Las Vegas (Oct. 9): Played 21 snaps on offense and three on special teams, rushing twice for 2 yards (1.0 avg.) and posting two receptions for 5 yards (2.5 avg.)...At Detroit (Nov. 23): Appeared on 27 offensive snaps and rushed for 11 yards on three carries (3.7 avg.) while adding a 4-yard reception. Also played 14 snaps on special teams and registered a tackle...Vs. Kansas City (Dec. 3): Played 20 snaps on offense, carrying the ball twice for 29 yards (14.5 avg.), highlighted by his career-long 24-yard run to the Kansas City 32 late in the first half...At N.Y. Giants (Dec. 11): Played a season-high 32 snaps on offense, rushing for a season-high 30 yards on four carries (7.5 avg.) while adding two receptions for 22 yards (11.0 avg.)...Vs. Tampa Bay (Dec. 17): Appeared on 26 offensive snaps, carrying the ball twice for 6 yards with two catches for -4 yards. Also played nine snaps on special teams... Att Carolina (Dec. 24): Appeared on 20 plays on offense and 16 on special teams... carrying the ball three times for 4 yards (1.3 avg.) with a tackle on special teams... Att Minnesota (D

PATR	RICK TAYL	OR'S NFL	REGU	ILAR-SE	ASON R	USHING/	RECEI	VING	STATIST	ICS			
					RU	SHING				REC	EIVING		
DATE	TEAM	GP	GS	NO.	YDS.	AVG.	LG	TD	NO.	YDS.	AVG.	LG	TD
2021	Packers	9	0	23	89	3.9	12	1	2	3	1.5	3	0
2022	Packers	14	0	10	31	3.1	6	0	1	17	17.0	17	0
2023	Packers	11	0	32	141	4.4	24	0	11	49	4.5	16	0
NFL TO	OTALS	34	0	65	261	4.0	24	1	14	69	4.9	17	0

PATR	ICK TAYLO	DR'S NFL	. POST	<b>TSEASO!</b>	N RUSHI	NG/RECE	IVING	STATI	STICS				
					RU	SHING				REC	EIVING		
DATE	TEAM	GP	GS	NO.	YDS.	AVG.	LG	TD	NO.	YDS.	AVG.	LG	TD
2021	Packers	1	0	0	0	0.0	0	0	0	0	0.0	0	0
2023	Packers	2	0	3	6	2.0	3	0	0	0	0.0	0	0
NFL TO	OTALS	3	0	3	6	2.0	3	0	0	0	0.0	0	0

#### SINGLE-GAME HIGHS: RUSHING/RECEIVING

SHIGEL-GAM	L IIIGIIG. KOSIIING/KLOLIVING		
Rush Attempts	11 at Detroit Lions, Jan 09, 2022	Receiving Average	7.7 vs. New Orleans Saints, Sep 24, 2023
	8 at Minnesota Vikings, Dec 31, 2023	Longest Receptions	17 at Miami Dolphins, Dec 25, 2022
Rushing Yards	53 at Detroit Lions, Jan 09, 2022		16 at New York Giants, Dec 11, 2023
	30 at Minnesota Vikings, Dec 31, 2023	All-Purpose Yards	56 at Detroit Lions, Jan 09, 2022
	1 more at 30.		52 at New York Giants, Dec 11, 2023
Rushing Average	4.8 at Detroit Lions, Jan 09, 2022	Special Teams Tackles	1 at Detroit Lions, Nov 23, 2023
	3.8 at Minnesota Vikings, Dec 31, 2023		1 at Buffalo Bills, Oct 30, 2022
Longest Runs	24 vs. Kansas City Chiefs, Dec 03, 2023		1 more at 1.
	14 at New York Giants, Dec 11, 2023	Most TDs	1 at Detroit Lions, Jan 09, 2022
Rushing TDs	1 at Detroit Lions, Jan 09, 2022	Miscellaneous Tackles	1 at Detroit Lions, Jan 09, 2022
Receptions	3 vs. New Orleans Saints, Sep 24, 2023		
	2 vs. Tampa Bay Buccaneers, Dec 17, 2023		
	3 more at 2.		
Receiving Yards	23 vs. New Orleans Saints, Sep 24, 2023		
	22 at New York Giants, Dec 11, 2023		

### SINGLE-GAME HIGHS - POSTSEASON: RUSHING/RECEIVING

Rush Attempts	3 at Dallas Cowboys, Jan 14, 2024	Longest Runs	3 at Dallas Cowboys, Jan 14, 2024
Rushing Yards	6 at Dallas Cowboys, Jan 14, 2024		2 at Dallas Cowboys, Jan 14, 2024
		All-Purpose Yards	6 at Dallas Cowboys, Jan 14, 2024

#### 2023 GXG REGULAR SEASON (PACKERS)

				RII	SHING				REC	EIVING		
DATE	OPPONENT	P/S	NO.	YDS.	AVG.	LG	TD	NO.	YDS.	AVG.	LG	TD
09/10	at Bears	P	5	22	4.4	10	0	0	0	0.0	0	0
09/17	at Falcons	P	1	1	1.0	1	0	0	0	0.0	0	0
09/24	Saints	P	3	6	2.0	4	0	3	23	7.7	12	0
09/28	Lions					PF	RACTICE S	QUAD				
10/09	at Raiders	P	2	2	1.0	5	0	2	5	2.5	3	0
10/22	at Broncos					N	OT ON RO	STER				
10/29	Vikings					N	STER					
11/05	Rams					N	OT ON RO	STER				
11/12	at Steelers					N	OT ON RO	STER				
11/19	Chargers					N	OT ON RO	STER				
11/23	at Lions	P	3	11	3.7	5	0	1	4	4.0	4	0
12/03	Chiefs	P	2	29	14.5	24	0	0	0	0.0	0	0
12/11	at Giants	P	4	30	7.5	14	0	2	22	11.0	16	0
12/17	Buccaneers	P	1	6	6.0	6	0	2	-4	-2.0	-1	0
12/24	at Panthers	P	3	4	1.3	2	0	1	-1	-1.0	-1	0
12/31	at Vikings	P	8	30	3.8	10	0	0	0	0.0	0	0
01/07	Bears	P	0	0	0.0	0	0	0	0	0.0	0	0
2023 TOT	TALS	11-0	32	141	4.4	24	n	11	49	4.5	16	n

				RU	SHING				REC	EIVING		
DATE	OPPONENT	P/S	NO.	YDS.	AVG.	LG	TD	NO.	YDS.	AVG.	LG	TD
01/14	at Cowboys	P	3	6	2.0	3	0	0	0	0.0	0	0
01/20	at 49ers	P	0	0	0.0	0	0	0	0	0.0	0	0
2023 TOT	ALS	2-0	3	6	2.0	3	0	0	0	0.0	0	0

- » Last name is pronounced tuh-NOO-tuh.

- Last name is pronounced tun-NUO-tun.
   Appeared in three games for the Packers as a rookie in 2022, seeing limited action on offense and special teams. Was active but did not dress in three contests and was inactive for five games (healthy scratch).
   Drafted by the Buffalo Bills with the third of their three picks in the sixth round (No. 209 overall) of the 2022 NFL Draft.
   Played in 34 games with 26 starts at Virginia Tech (2019-21), opening 15 games at RT and 11 at LT.
   Started 12 games as a junior in 2021, opening 11 at LT and one at RT as he earned All-Atlantic Coast Conference honorable pacifies. mention.

2023 SEASON: Placed on injured reserve (ankle) on Aug. 31.

LUKE	TENUTA'	S NFL RE	GULAF	R-SEASON STATISTICS
DATE	TEAM	GP	GS	
DATE	TEAM	uP	სა	
2022	Packers	3	0	
NFL TO	OTALS	3	0	

DATE OPPONENT P/S	
01/14 at Cowboys	INJURED RESERVE
01/20 at 49ers	INJURED RESERVE
2023 TOTALS 0-0	

Ht: 6-4 | Wt: 304 | Born: March 26, 1999 | NFL Games Played/Started: 26/22 | Acquired: D4b-22

- Played in nine games with five starts as a rookie last season, opening four contests at left tackle and one at left guard. Was part of a line that gave up a total of seven sacks in the five games he started in 2022. Made his first NFL start at Washington in Week 7, opening at LT in place of an injured David Bakhtiari, becoming the first Green Bay rookie to start a game at LT since Bakhtiari in 2013.
- Appeared in 48 games with 37 starts (23 at left tackle, 14 at center) over the course of four seasons at Wake Forest (2018-21),
- including all 36 games over the last three seasons. Played on 3,107 snaps over the last three seasons. Played on 3,107 snaps over the course of his collegiate career and gave up just two sacks. Played on 3,407 snaps over the course of his collegiate career and gave up just two sacks. Played on 3,407 snaps over the course of his collegiate career and gave up just two sacks. Played on 3,407 snaps over the course of his collegiate career and gave up just two sacks. Played on 3,407 snaps over the course of his collegiate career and gave up just two sacks. Played on 3,407 snaps over the course of his collegiate career and gave up just two sacks. Played on 3,407 snaps over the course of his collegiate career and gave up just two sacks.

2023 SEASON: Started all 17 games at RT...Part of a line that allowed 30 sacks on the season, good for No. 3 in the NFL...Helped the offense rank tied for No. 6 in the NFL in giveaways (18) and No. 5 in third-down percentage (47.1)...Helped protect OB Jordan Love as he ranked No. 2 in the NFL in passing TDs (32) and No. 7 in passing yards (4,159) and TD/INT ratio (2.91)...Also started both playoff contests at RT as the line did not allow a sack. in either game, the first time ever that the Packers played multiple games in a postseason and did not allow a sack. At Chicago (Sept. 10): Started at RT and played 55 of 60 snaps, coming out of the game for the final series with the Packers leading, 38-20. Part of a line that allowed just one sack of OB Jordan Love on the afternoon as he posted a 123.2 passer rating (15 of 27, 245 yards, three TDs, no INTS)... At Atlanta (Sept. 17): Started at RT and played 49 of 50 snaps, helping to protect Love as he was sacked just once on the afternoon and as he threw three TD passes for the second straight game...Vs. New Orleans (Sept. 24): Started at RT and played 76 of 79 snaps as the line allowed just one sack to a New Orleans defense that had posted seven sacks in the first two games. Did not play the final three snaps (kneel-downs) after sustaining a knee injury...Vs. Detroit (Sept. 28): Started at RT and played all 67 snaps...At Las Vegas (Oct. 9): Started at RT and played all 68 snaps and rate in that did not allow a sack of Love, Green Bay's first zero-sack game since 2022 at Chicago in Week 13. Moved over to center in place of an injured Josh Myers for the final four snaps of the Packers' opening drive of the second half before moving back to RT the next series...Vs. Minnesota (Oct. 29): Started at RT and played all 68 snaps, helping to core the way for the Packers' season-high 184 rushing yards on 38 carries (4.8 avg.)...At Pittsburgh (Nov. 12): Started at RT and played all 68 snaps, helping to ordect Love as he was sacked just once on the afternoon and as he threw for 2 Chargers (Nov. 19): Started at RT and played all 72 snaps, helping to protect Love as he threw for a career-high 322 yards and two Tbs on 27-of-40 passing with no INTs (108.5 rating)... At Detroit (Nov. 23): Started at RT and played all 56 snaps, protecting Love as he was not sacked on the afternoon and as he threw for 268 yards and three Tbs with no INTs on 22-of-32 passing for a career-best 125.5 rating... Vs. Kansas City (Dec. 3): Started at RT and played all 64 snaps, helping to protect Love as he threw for 267 yards and 125.5 rating... Vs. Kansas City (Dec. 3): Started at RT and pláyed all 64 snaps, helping to protect Love as he threw for 267 yards and three TDs with no INTs on 25-of-36 passing for a 118.6 rating...At N.Y. Giants (Dec. 11): Started at RT and played all 68 snaps...Vs. Tampa Bay (Dec. 17): Started at RT and played all 60 snaps, helping to protect Love as he threw for 284 yards and two TDs with no INTs for a 111.5 rating...At Carolina (Dec. 24): Started at RT and played all 66 snaps, part of a line that allowed just one sack of Love on the afternoon as he threw for 219 yards and two TDs with no INTs (109.1 rating)...At Minnesota (Dec. 31): Started at RT and played 66 of 74 snaps, sitting out the final series (coach's decision) with the Packers holding a 33-10 lead. Part of a line that did not allow a sack on the evening as the Packers posted season highs for first downs (28), total yards (470) and time of possession (37:32)...Vs. Chicago (Jan. 7): Started at RT and played 48 of 60 snaps, missing some time in the first half due to a finger injury. Part of an offense that featured a 300-yard passer (Love, 316), a 100-yard rusher (Aaron Jones, 111) and a 100-yard receiver (Jayden Reed, 112) for the first time since at Cincinnati on Oct. 10, 2021. Helped Jones become the first Packer since RB Ahman Green in 2006 to register three consecutive 100-yard rushing games...At Dallas (NFC Wild Card, Jan. 14): Started at RT and played 53 of 56 snaps, coming out for one series in the fourth quarter (coach's decision) with the Packers holding a big lead. Part of a line that protected Love as he completed 16 of 21 passes for 272 yards and three TDs for a 157.2 rating, tying the top mark in NFL postseason history for passer rating by a QB in his first playoff start. Helped the Packers tie a francford with 48 points as they protected Love as ne completed to of 21 passes for 2/2 yards and three IDS for a 157.2 rating, tying the top mark in NFL postseason history for passer rating by a OB in his first playoff start. Helped the Packers tie a franche playoff record with 48 points as they became the first team in NFL postseason history to register 48-plus points, 400-plus total yards, no turnovers and no sacks allowed.. At San Francisco (NFC Divisional, Jan. 20): Started at RT and played the first 41 snaps before leaving the game with a concussion. Part of a line that did not allow a sack, the first time in franchise history that the Packers did not give up a sack in back-to-back games in a single postseason. Helped clear the way for Jones to rush for 108 yards on 18 carries (6.0 avg.) as he became only the second player in team history to register back-to-back 100-yard rushing games in the playoffs (RB Dorsey Levens, 1997).

ZACH	I TOM'S N	IFL REGUL	AR-SE	ASON STATISTICS
DATE	TEAM	GP	GS	
2022	Packers	9	5	
2023	Packers	17	17	
NFL TO	OTALS	26	22	

ZACH	I TOM'S N	FL POSTS	EASOI
DATE	TEAM	GP	GS
2023	Packers	2	2
NFL TO	OTALS	2	2

- Name is pronounced suh-MORE-ee too-ray.
- Appeared in 11 games with two starts as a rookie in 2022 and posted five catches for 82 yards (16.4 avg.) and a TD.
- 33 Posted his first NFL touchdown in Week 8 at Buffalo, hauling in a 37-vard TD pass from QB Aaron Rodgers in the fourth
- As a senior at Nebraska in 2021, led the Big Ten in yards per reception (19.5 avg), the second-best single-season mark (min. 40 rec.) in school history, and matched the single-season school record with five 100-yard receiving games.

  As a junior at Montana in 2019, ranked No. 2 in the FCS with a school-record 1,495 receiving yards and 13 TDs on a school-record 1,495 receiving yards and 13 TDs on a school-record 1,495 receiving yards and 13 TDs on a school-record 1,495 receiving yards and 13 TDs on a school-record 1,495 receiving yards and 13 TDs on a school-record 1,495 receiving yards and 13 TDs on a school-record 1,495 receiving yards and 13 TDs on a school-record 1,495 receiving yards and 13 TDs on a school-record 1,495 receiving yards and 13 TDs on a school-record 1,495 receiving yards and 13 TDs on a school-record 1,495 receiving yards and 13 TDs on a school-record 1,495 receiving yards and 13 TDs on a school-record 1,495 receiving yards and 13 TDs on a school-record 1,495 receiving yards and 13 TDs on a school-record 1,495 receiving yards and 13 TDs on a school-record 1,495 receiving yards and 13 TDs on a school-record 1,495 receiving yards and 13 TDs on a school-record 1,495 receiving yards and 13 TDs on a school-record 1,495 receiving yards and 13 TDs on a school-record 1,495 receiving yards and 13 TDs on a school-record 1,495 receiving yards and 13 TDs on a school-record 1,495 receiving yards and 13 TDs on a school-record 1,495 receiving yards and 13 TDs on a school-record 1,495 receiving yards and 13 TDs on a school-record 1,495 receiving yards and 13 TDs on a school-record 1,495 receiving yards and 13 TDs on a school-record 1,495 receiving yards and 13 TDs on a school-record 1,495 receiving yards and 13 TDs on a school-record 1,495 receiving yards and 13 TDs on a school-record 1,495 receiving yards and 13 TDs on a school-record 1,495 receiving yards and 13 TDs on a school-record 1,495 receiving yards and 14 TDs on a school-record 1,495 receiving yards and 14 TDs on a school-record 1,495 receiving yar
- record 87 receptions (17.2 avg.)
- Set a single-game school record with 303 receiving yards vs. Southeast Louisiana in 2019, also topping the mark set by Marshall WR Randy Moss (288 yards vs. Delaware in 1996) for the most receiving yards in an FCS playoff game.

2023 SEASON: Appeared in 11 games and posted eight receptions for 78 yards (9.8 avg.)...Was inactive for five contests (healthy scratch)...Was placed on injured reserve (knee) on Jan. 1...At Chicago (Sept. 10): Played 21 snaps and caught two passes for 18 yards (9.0 avg.), including a 16-yard grab over the middle in the second quarter on third-and-6 to pick up a first down...At Atlanta (Sept. 17): Appeared on 23 offensive plays and recorded a 6-yard reception...Vs. New Orleans (Sept. 24): Played on 33 offensive snaps and caught a two-point conversion pass from QB Jordan Love midway through the fourth quarter to cut the Saints' lead to 17-11...Vs. Detroit (Sept. 28): Appeared on 11 snaps on offense and posted a 35-yard reception to the Detroit 19 late in the fourth quarter. At Las Vegas (Oct. 9): Appeared on 11 snaps on offense. At Denver (Oct. 22): Played seven snaps on offense and posted a 3-yard reception...Vs. Minnesota (Oct. 29): Appeared on four plays on offense...Vs. L.A. Rams (Nov. 5): Inactive (healthy scratch)...At Pittsburgh (Nov. 12): Inactive (healthy scratch)...Vs. L.A. Chargers (Nov. 19): Inactive (healthy scratch)...At Detroit (Nov. 23): Played three snaps on offense...Vs. Kansas City (Dec. 3): Inactive (healthy scratch)...At N.Y. Giants (Dec. 17): Inactive (healthy scratch)...At Carolina (Dec. 24): Appeared on seven plays on offense...At Minnesota (Dec. 31): Played nine snaps on offense and one on special teams, posting one catch for a loss of 6 yards. Left the game in the fourth quarter (knee). teams, posting one catch for a loss of 6 yards. Left the game in the fourth quarter (knee).

SAMO	DRI TOURI	E'S NFL R	EGULA	R-SEASON RECEIV	ING STATISTIC	cs		
					REG	CEIVING		
DATE	TEAM	GP	GS	NO.	YDS.	AVG.	LG	TD
2022	Packers	11	2	5	82	16.4	37t	1
2023	Packers	11	0	8	78	9.8	35	0
NFL TO	OTALS	22	2	13	160	12.3	37t	1

Receiving TDs

Most TDs

All-Purpose Yards

1 at Buffalo Bills, Oct 30, 2022

37 at Buffalo Bills, Oct 30, 2022

1 at Buffalo Bills, Oct 30, 2022

35 vs. Detroit Lions, Sep 28, 2023

### SINGLE-GAME HIGHS: RECEIVING

Receptions 2 at New York Giants, Dec 11, 2023

2 at Chicago Bears, Sep 10, 2023

...1 more at 2.

Receiving Yards 37 at Buffalo Bills, Oct 30, 2022 35 vs. Detroit Lions, Sep 28, 2023

Longest Receptions 37t at Buffalo Bills, Oct 30, 2022 35 vs. Detroit Lions, Sep 28, 2023

2023 GXG REGULAR SEASON (PACKERS)

			REC	EIVING												
DATE OPPONENT	P/S	NO.	YDS.	AVG.	LG	TD										
09/10 at Bears	Р	2	18	9.0	16	0										
09/17 at Falcons	P	1	6	6.0	6	0										
09/24 Saints	P	0	0	0.0	0	0										
09/28 Lions	P	1	35	35.0	35	0										
10/09 at Raiders	P	0	0	0.0	0	0										
10/22 at Broncos	P	1	3	3.0	3	0										
10/29 Vikings	P	0	0	0.0	0	0										
11/05 Rams			INA	CTIVE												
11/12 at Steelers			INA	CTIVE												
11/19 Chargers			INA	CTIVE												
11/23 at Lions	P	0	0	0.0	0	0										
12/03 Chiefs			INA	CTIVE												
12/11 at Giants	P	2	22	11.0	16	0										
12/17 Buccaneers			INA	CTIVE												
12/24 at Panthers	P	0	0	0.0	0	0										
12/31 at Vikings			INJURE	RESERV	E											
01/07 Bears			INJURE	RESERV	E											
2023 TOTALS	10-0	7	84	12.0	35	0										

			REC	EIVING											
DATE OPPONENT	P/S	NO.	YDS.	AVG.	LG	TD									
01/14 at Cowboys INJURED RESERVE															
01/20 at 49ers															
2023 TOTALS	0-0	0	0	0.0	0	0									

Ht: 6-0 | Wt: 189 | Born: September 9, 2001 | NFL Games Played/Started: 17/12 | Acquired: D7a-23

- Played in 35 career games with 25 straight starts to finish his career at Kentucky (2020-22)
- Posted 119 career tackles (87 solo), three tackles for a loss, two sacks, 16 passes defensed, an interception, a forced fumble and a fumble recovery
- In 2022, led the Wildcats and ranked No. 9 in the Southeastern Conference in passes defensed with 11
- Ranked No. 4 on the team in 2021 with a career-best 61 tackles and was tied for No. 9 among SEC defensive backs with 46
- Lettered four years in football at Archbishop Moeller High School in Cincinnati, Ohio, and earned first-team All-Southwest Ohio honors as a senior from area coaches. Also lettered three years in basketball and helped Moeller win a state championship in

2023 SEASON: Played in all 17 games with 12 starts and recorded 42 tackles (32 solo), nine passes defensed and a fumble recovery...Led the team in passes defensed and was ranked No. 7 in the NFL among rookies...Added two special teams tackles...Started both postseason contests, recording 12 tackles (nine solo)...At Chicago (Sept. 10): Saw action on 20 defensive snaps and 11 special teams snaps while recording two tackles (both solo) on defense ins NFL debut...At Atlanta (Sept. 17): Appeared on seven special teams snaps and two defensive snaps...Vs. New Orleans (Sept. 24): Made his first career start in place of injured CB Jaire Alexander (back), playing 32 snaps on defense and nine on special teams before a bicep injury in the second quarter sidelined him for the second half...Vs. Detroit (Sept. 28): Started and played 26 snaps on defense and seven on special teams, recording a solo tackle on defense...At Las Vegas (Oct. 9): Appeared on 11 special teams snaps...At Denver (Oct. 22): Started in place of an injured Alexander and was one of four players to play every defensive snap (S). Recorded a career-high eight tackles (career-high seven solo) and appeared on three special teams plays as well...Vs. Minnesota (Oct. 29): Appeared on nine special teams plays, recording two tackles. His first special teams tackle pinned Minnesota at its own 25...Vs. L.A. Rams (Nov. 5): Started and played every snap (58) on defense, recording two tackles (both solo) and a career-high three passes defensed. Broke up a passe intended for WR Tutu Atwell on third-and-long that forced the Rams to punt in the second quarter. Also defended a pair of passes intended for WR Puka Nacua on two different drives resulted in punts for SA nologoged three special intended for WR Puka Nacua on two different drives and both drives resulted in punts for Los Angeles. Also logged three special teams snaps. Became the first Packers rookie with three passes defensed in a game since Alexander had five at the L.A. Rams on Oct. 128, 2018. At Pittsburgh (Nov. 12): Started and played all 65 enaps on defense, recording two tackles (one solo). Also logged six special teams snaps. . Vs. L.A. Chargers (Nov. 19): Started and played all 65 snaps on defense, recording four tackles (three solo) and three passes defensed (tied career high). Became the first Green Bay rookie to register two games with three-plus passes defensed since CB Casey Hayward (2012). Broke up a pass intended for WR Keenan Allen on third-and-4 on the Chargers' first defensed since CB Casey Hayward (2012). Broke up a pass intended for WR Keenan Allen on third-and-4 on the Chargers' first possession of the game. On the Chargers' next possession, broke up another third-down pass to Allen to hold Los Angeles to a field goal. His third and final pass defensed occurred on third-and-5 when a pass intended for WR Quentin Johnston fell incomplete, forcing the Chargers to punt in the second quarter. Also logged seven special teams snaps... At Defroit (Nov. 23): Started and played all 84 snaps on defense, recording four tackles (all solo). Also saw action on three special teams plays... Vs. Kansas City (Dec. 3): Started and played all 67 snaps on defense, recording two tackles (both assisted) and a pass defensed. Broke up a deep pass intended for WR Marquez Valdes-Scantling on the Chiefs' final drive with 50 seconds left in the game... At N.Y. Glants (Dec. 11): Started and played 55 of 56 snaps, posting four tackles (all solo) and his first career fumble recovery. With the Packers trailing, 21-16, late in the fourth quarter, scooped up a RB Saquon Barkley fumble at the Green Bay 14 and returned it 50 yards to the Glants' 36 to help set up the go-ahead score. The 50-yard fumble return was the third longest by an NFL player this season and was the longest ever by a Packers rookie defensive back... Vs. Tampa Bay (Dec. 17): Started and played all 62 snaps on defense, recording five tackles (four solo) and a pass defensed. Broke up a pass intended for WR Mike Evans on Tampa Bay's second drive of the second half. Also logged six snaps on special teams...At Carolina (Dec. 24): Logged three snaps on defense and two on special teams...At Minnesota (Dec. 31): Started and played all 63 snaps on defense, recording four tackles (one solo). Also logged three snaps on defense, recording eight tackles (six solo), Also saw action on eight special teams plays...At San Francisco (NFC Divisional, Jan. 20): Started and played 62 snaps on defense, recording four tackles at eam-high 90 snaps on defense, re

CARE	CARRINGTON VALENTINE'S NFL REGULAR-SEASON DEFENSIVE STATISTICS																								
						T/	ACKLE	S			IN	TERO	EPT	TION	S						S	Т		MIS	SC
YEAR	TEAM	GP	GS T	K S	Α	TFL	YDS	SK	YDS	QBH	NO	YDS	LG	TD	PD	FF	FR	TD	YDS	TK	SA	FF	FR	S	Α
2023	Packers	17	12 4	2 32	10	0	0	0.0	0.0	0	0	0	0	0	9	0	1	0	50	2	1 1	0	0	0	0
NFL T	OTALS	17	12 4	2 32	10	0	0	0.0	0.0	0	0	0	0	0	9	0	1	0	50	2	1 1	0	0	0	0

CARE	CARRINGTON VALENTINE'S NFL POSTSEASON DEFENSIVE STATISTICS																									
	TACKLES INTERCEPTIONS ST M Year team															MIS	SC									
YEAR	TEAM	GP	GS T	K	S	A TF	LYDS	SK	YDS	QBH	NO	YDS	LG	TD	PD	FF	FR	TD	YDS	TK	S	Α	FF	FR	S	Α
2023	Packers	2	2 1	2	9	3	0 0	0.0	0.0	0	0	0	0	0	0	0	0	0	0	0	0	0	0	0	0	0
NFL TO	DTALS	2	2 1	2	9	3	0 0	0.0	0.0	0	0	0	0	0	0	0	0	0	0	0	0	0	0	0	0	0

### SINGLE-GAME HIGHS: DEFENSIVE

8 at Denver Broncos, Oct 22, 2023. Total Tackles 5 vs. Tampa Bay Buccaneers, Dec 17, 2023 7 at Denver Broncos, Oct 22, 2023 Solo Tackles

4 vs. Tampa Bay Buccaneers, Dec 17, 2023 .2 more at 4.

Passes Defensed

3 vs. Los Angeles Chargers, Nov 19, 2023 3 vs. Los Angeles Rams, Nov 05, 2023

Fumble Recoveries 1 at New York Giants Dec 11 2023 Special Teams Tackles 2 vs. Minnesota Vikings, Oct 29, 2023

## SINGLE-GAME HIGHS - POSTSEASON: DEFENSIVE

Total Tackles 8 at Dallas Cowboys, Jan 14, 2024 4 at San Francisco 49ers, Jan 20, 2024

Solo Tackles 6 at Dallas Cowboys, Jan 14, 2024 3 at San Francisco 49ers, Jan 20, 2024

## 2023 GXG REGULAR SEASON (PACKERS)

DATE OPPONENT P/S TK S A SK YDS INT PD FF FR													
DATE OPPONENT	P/S	TK	S	Α	SK	YDS	INT	PD	FF	FR			
09/10 at Bears	Р	2	2	0	0.0	0.0	0	0	0	0			
09/17 at Falcons	Р	0	0	0	0.0	0.0	0	0	0	0			
09/24 Saints	S	0	0	0	0.0	0.0	0	0	0	0			
09/28 Lions	S	1	1	0	0.0	0.0	0	0	0	0			
10/09 at Raiders	Р	0	0	0	0.0	0.0	0	0	0	0			
10/22 at Broncos	S	8	7	1	0.0	0.0	0	0	0	0			
10/29 Vikings	Р	0	0	0	0.0	0.0	0	0	0	0			
11/05 Rams	S	2	2	0	0.0	0.0	0	3	0	0			
11/12 at Steelers	S	2	1	1	0.0	0.0	0	0	0	0			
11/19 Chargers	S	4	3	1	0.0	0.0	0	3	0	0			
11/23 at Lions	S	4	4	0	0.0	0.0	0	0	0	0			
12/03 Chiefs	S	2	0	2	0.0	0.0	0	1	0	0			
12/11 at Giants	S	4	4	0	0.0	0.0	0	0	0	1			
12/17 Buccaneers	S	5	4	1	0.0	0.0	0	1	0	0			
12/24 at Panthers	Р	0	0	0	0.0	0.0	0	0	0	0			
12/31 at Vikings	S	4	1	3	0.0	0.0	0	0	0	0			
01/07 Bears	S	4	3	1	0.0	0.0	0	1	0	0			
2023 TOTALS	17-12	42	32	10	0.0	0.0	0	9	0	1			

DATE OPPONENT	P/S	TK	S	Α	SK	YDS	INT	PD	FF	FR
01/14 at Cowboys	S	8	6	2	0.0	0.0	0	0	0	0
01/20 at 49ers	S	4	3	1	0.0	0.0	0	0	0	0
2023 TOTALS	2-2	12	9	3	0.0	0.0	0	0	0	0

#### AT A CLANCE

Earned second-team All-Big Ten honors from the conference's coaches and media as a redshirt sophomore in 2022, playing both end and tackle and recording 38 tackles (17 solo), a team-high 11 tackles for a loss and 6% cacks (find for team lead).

both end and tackle and recording 38 tackles (17 solo), a team-high 11 tackles for a loss and 6½ sacks (tied for team lead).

Was part of an lowa defense that ranked No. 2 in the country in 2022 in points allowed (13.3 ppg), No. 6 in passing defense (169 5 you) and No. 12 in rushing defense (101 3 you).

(169.5 ypg) and No. 12 in rushing defense (101.3 ypg).

Earned Freshman All-America recognition from the Football Writers Association of America and the Maxwell Football Club in 2021 after finishing with 33 tackles (17 solo), 8½ tackles for a loss and seven sacks.

Selected by the Packers in the first round (No. 13 overall) of the 2023 NFL Draft, a pick obtained from the N.Y. Jets as part of the QB Aaron Rodgers trade.

Became the first defensive player from the University of Iowa to be selected by the Packers in the first round. Was the highest-drafted defensive player out of Iowa since DB Tom Knight was selected by the Arizona Cardinals with the No. 9 overall pick in 1007.

Earned first-team all-state honors from the Champaign News Gazette as a senior in 2019 at Barrington (III.) High School after posting 67 tackles, eight tackles for a loss, 17 QB pressures, five sacks, a forced fumble and a blocked punt.

2023 SEASON: Played in all 17 games, recording 32 tackles (24 solo), eight tackles for a loss (tied for No. 2 on the team), a pass defensed, four sacks and 10 quarterback hits (No. 5 on the team)... Appeared in both postseason contests, recording five tackles (four solo), a sack, a tackle for a loss and a quarterback hit... Alt Chicago (Sept. 10): Played 35 snaps on defense and 11 on special teams, posting two tackles (both solo) and a sack in his NFL debut. Recorded his first career sack when he brought down OB Justin Fields for a loss of 7 yards to force a third-and-long and help hold Chicago to a field goal... At Atlanta (Sept. 17): Played 18 snaps on defense and six on special teams before an elbow injury in the fourth quarter ended his Qx. Recorded two tackles (one solo) on defense, including a tackle for a loss... Vs. New Orleans (Sept. 24): Played 12 defensive snaps, recording a solo tackle... Vs. Detroit (Sept. 28): Played 37 defensive snaps, recording a solo tackle when he stopped RB Jahmyr Gibbs for no gain to bring up third-and-short... At Las Vegas (Oct. 9): Played 26 defensive snaps, recording two tackles (one solo). Also appeared on two special teams plays... At Denver (Oct. 22): Logged 16 snaps on defense and seven on special teams... Vs. Minnesota (Oct. 29): Appeared on 26 defensive snaps, recording his first career pass defensed. Also played seven special teams... Vs. Minnesota (Oct. 29): Appeared on 26 defensive snaps, recording two tackles (one solo) and a tackle for a loss of 5 yards on first down and tackling Henderson again to force third-and-long for the Rams. Also saw action on seven special teams plays... At Pritsburgh (Nov. 12): Played 19 snaps on defense, recording a career-high three tackles (two solo) and a tackle for a loss. Tackled RB Jaylen Warren for a loss of 1 yard on the first play of the second quarter. Also logged 10 special teams snaps... Vs. L.A. Chargers (Nov. 19): Logged 12 snaps on defense, recording three tackles (all solo), a tackle for a loss and two quarterback hit

LUK/	LUKAS VAN NESS' NFL REGULAR-SEASON DEFENSIVE STATISTICS																										
	TACKLES INTERCEPTIONS S														ST			MIS	SC								
YEAR	TEAM	GP	GS T	K	S	Α	TFL	YDS	SK	YDS	QBH	NO	YDS	LG	TD	PD	FF	FR	TD	YDS	TK	S	Α	FF	FR	S	Α
2023	Packers	17	0 3	32	24	8	8	40	4.0	31.0	10	0	0	0	0	1	0	0	0	0	0	0	0	0	0	0	0
NFL T	OTALS	17	0 3	32	24	8	8	40	4.0	31.0	10	0	0	0	0	1	0	0	0	0	0	0	0	0	0	0	0

LUKA	S VAN N	ESS' NFL P	OST	SE	AS	ON I	EFE	NSI	VE S	TAT	IST	ICS													
						Ī	TACKL	ES.			IN	TERC	EPT	ION	S						S	Т		MI	SC
YEAR	TEAM	GP	GS	TK	S	TFL	YDS	SK	YDS	QBH	NO	YDS	LG	TD	PD	FF	FR	TD YE	ST	K	A	FF	FR	S	Α
2023	Packers	2	0	5	4	1 1	5	1.0	5.0	1	0	0	0	0	0	0	0	0	0	0 0	0	0	0	0	0
NFL TO	DTALS	2	0	5	4	1 1	5	1.0	5.0	1	0	0	0	0	0	0	0	0	0	0 0	0	0	0	0	0

### SINGLE-GAME HIGHS: DEFENSIVE

Total Tackles 4 vs. Tampa Bay Buccaneers, Dec 17, 2023

3 at Detroit Lions, Nov 23, 2023

...1 more at 3.

Solo Tackles 3 vs. Tampa Bay Buccaneers, Dec 17, 2023

3 at Detroit Lions, Nov 23, 2023 Sacks

1.0 vs. Chicago Bears, Jan 07, 2024 1.0 vs. Tampa Bay Buccaneers, Dec 17, 2023

...2 more at 1.0.

Total Tackles

3 at Dallas Cowboys, Jan 14, 2024 2 at San Francisco 49ers, Jan 20, 2024 2 at San Francisco 49ers, Jan 20, 2024

2 at Dallas Cowboys, Jan 14, 2024

## SINGLE-GAME HIGHS - POSTSEASON: DEFENSIVE

1.0 at Dallas Cowboys, Jan 14, 2024 Sacks Tackles For Loss 1 at Dallas Cowboys, Jan 14, 2024

...6 more at 1.

1 vs. Minnesota Vikings, Oct 29, 2023

1 vs. Chicago Bears, Jan 07, 2024 1 vs. Tampa Bay Buccaneers, Dec 17, 2023

Passes Defensed

Tackles For Loss

## 2023 GXG REGULAR SEASON (PACKERS)

DATE OPPONENT	P/S	TK	SA	SK	YDS	INT	PD	FF	FR
09/10 at Bears	Р	2	2 0	1.0	7.0	0	0	0	0
09/17 at Falcons	Р	2	1 1	0.0	0.0	0	0	0	0
09/24 Saints	Р	1	1 0	0.0	0.0	0	0	0	0
09/28 Lions	Р	1	1 0	0.0	0.0	0	0	0	0
10/09 at Raiders	Р	2	1 1	0.0	0.0	0	0	0	0
10/22 at Broncos	Р	0	0 0	0.0	0.0	0	0	0	0
10/29 Vikings	Р	0	0 0	0.0	0.0	0	1	0	0
11/05 Rams	Р	2	2 0	0.0	0.0	0	0	0	0
11/12 at Steelers	Р	3	2 1	0.0	0.0	0	0	0	0
11/19 Chargers	Р	2	2 0	0.0	0.0	0	0	0	0
11/23 at Lions	Р	3	3 0	0.0	0.0	0	0	0	0
12/03 Chiefs	Р	2	2 0	1.0	9.0	0	0	0	0
12/11 at Giants	Р	2	1 1	0.0	0.0	0	0	0	0
12/17 Buccaneers	Р	4	3 1	1.0	9.0	0	0	0	0
12/24 at Panthers	Р	2	0 2	0.0	0.0	0	0	0	0
12/31 at Vikings	Р	2	1 1	0.0	0.0	0	0	0	0
01/07 Bears	Р	2	20	1.0	6.0	0	0	0	0
2023 TOTALS	17-0	32	24 8	4.0	31.0	0	- 1	0	0

DATE OPPONENT	P/S	TK S A SK YDS INT PD FF	FR
01/14 at Cowboys	Р	3 2 1 1.0 5.0 0 0 0	0
01/20 at 49ers	P	2 2 0 0.0 0.0 0 0 0	0
2023 TOTALS	2-0	5 4 1 1.0 5.0 0 0 0	0

#### AT A GLANC

- According to Stathead, is one of three Packers since the merger (1970) with 100-plus tackles in both of his first two NFL seasons (Nick Barnett, 2003-04; A.J. Hawk, 2006-07).
  Led the Packers and ranked No. 2 among NFL rookies with 119 total tackles in 2022, the fifth most by a Green Bay rookie since
- 1975 (Johnnie Gray, 123 in 1975 / Nick Barnett, 134 in 2003 / A.J. Hawk, 155 in 2006 / Rich Wingo, 166 in 1979). Led the team, ranked No. 2 among rookies and was tied for No. 6 in the NFL in 2022 with three forced fumbles. It was the
- most by a Green Bay rookie (per the Elias Sports Bureau) since RB Basil Mitchell in 1999 (three).
  Earned All-Rookie team honors from the Pro Football Writers of America, the first Green Bay inside LB to be selected to the
- Earlied All-Rookie teall hollots from the FTD rootball writers of Allottee, the first natural state of the team since Hawk in 2006. Started at LB in all 15 games as a senior in 2021, tying for No. 3 on the team with a career-high 67 tackles (39 solo) while adding 5½ tackles for a loss, 1½ sacks and 25 0B pressures. Was part of a Georgia defense that ranked No. 1 in the country in 2021 in points allowed (10.2 ppg), the top mark posted since Alabama (8.2 ppg) in 2011, and helped the Bulldogs win their first national championship since 1980.
- Earned Class 3A first-team all-state honors from the Atlanta Journal-Constitution as a senior at Crisp County High School (Cordele, Ga.) in 2017 after posting 76 tackles, 10 tackles for a loss and five passes defensed.

2023 SEASON: Started all 14 regular-season contests he played in, recording a team-high 118 tackles (59 solo), an interception, seven tackles for a loss (tied for No. 4 on the team), 2.5 sacks, five QB hits and three passes defensed...Missed Weeks 9-10 with a groin injury...Missed Week 14 due to a shoulder injury...Started both postseason contests, leading the team with 20 tackles (nine solo) and a tackle for a loss...At Chicago (Sept. 10): Played 49 snaps on defense and six on special teams before leaving the game with a concussion in the fourth quarter. Finished with four tackles (three solo), a tackle for a loss, a pass defensed and his first career interception when he picked off QB Justin Fields over the middle and brook tackles on the 37-yard return to post his first career touchdown and put the Packers up, 38-14, in the fourth quarter...At Atlanta (Sept. 17): One of five Packers to play all 82 defensive snaps, finishing with 17 tackles (eight solo), a QB hit and a pass defensed. Also posted four pressures (Next Generation Stats), two of which came on incompletions...Vs. New Orleans (Sept. 24): One of four Packers to play all 61 defensive snaps and tied for the team lead with seven tackles (three solo), including a stop for 1 yard and one for no gain...Vs. Detroit (Sept. 28): Posted career bests with 19 tackles and 10 solo tackles, including a tackle for a loss when he took down RB Jahmyr Gibbs for a loss of yards on a pass to the flat mildway through the third quarter. Nine of his tackles came within 3 vards of the nef or serimmane...At Lax Veas (Oct. the flat midway through the third quarter. Nine of his tackles came within 3 yards of the line of scrimmage...At Las Vegas (Oct. 9): Played 17 defensive snaps and registered four tackles (three solo) and a tackle for a loss before a knee injury ended his night in the second quarter...At Denver (Oct. 22): One of four Packers to play all 59 defensive snaps, posting five tackles (four solo) and two the second quarter...At Denver (Oct. 22): One of four Packers to play all 59 defensive snaps, posting five tackles (four solo) and two tackles for a loss. Took RB Javonte Williams down for a loss of a yard in the first quarter, forcing a third-and-11, and teamed with DL Colby Wooden to take down FB Michael Burton for a loss of 2 yards on a second-and-1 in the third-quarter. Two of his three other tackles were within 2 yards of the line of scrimmage...Vs. Minnesota (Oct. 29): One of five players to see action on all 72 defensive snaps, finishing No. 2 on the team with 10 tackles (seven solo) and a pass defensed. Made four stops within 2 yards of the line of scrimmage...Vs. L.A. Rams (Nov. 5): Inactive (groin), the first game he has missed in his NFL career due to injury...At Pittsburgh (Nov. 12): Inactive (groin)...Vs. L.A. Chargers (Nov. 19): Was one of five Packers to play all 65 defensive snaps and tied for No. 2 on the team with seven tackles (two solo)...At Detroit (Nov. 23): One of five Packers to play all 67 defensive snaps and posted a game-high 13 tackles (five solo)...Vs. Kansas City (Dec. 3): One of four Packers to play all 67 defensive snaps and posted a game-high 13 tackles (four solo). Tied for the third-most tackles he has registered in a single game...At N.Y. Giants (Dec. 11): Inactive (shoulder)...Vs. Tampa Bay (Dec. 17): Saw action on 51 defensive snaps, recording five tackles (one solo), a QB hit and half a sack when he beat R6 Nash Jensen and teamed with L8 Preston Smith to sack QB Bryce Young for a loss of 1 yards on a second-and-1 on the game's first drive...At Minnesota (Dec. 31): One of five Packers to play all 53 defensive snaps, recording six tackles (two solo), asack, a tackle for a loss and two QB hits. Sacked QB Jaren Hall for a loss of 10 yards on a second-and-6 with just over two minutes to play in the second quarter and hit QB Nick Mullens on a fourth-and-4 pass that fell incomplete in the end cone...Vs. Chicago (Jan. play in the second quarter and hit OB Nick Mullens on a fourth-and-4 pass that fell incomplete in the end zone...Vs. Chicago (Jan. 7): One of three Packers to play all 48 defensive snaps, leading the team with nine tackles (six solo), a tackle for a loss, a OB hit, two NextGenStat QB pressures and sacked Fields for a loss of 3 yards on a third-and-7 near midfield with just under six minutes to play in the third quarter...At Dallas (NFC Wild Card, Jan. 14): Logged 67 defensive snaps and tied for the team lead with 11 tackles (four solo). Along with CB Keisean Nixon (11 total, seven solo), recorded the most tackles by a Packer in a playoff game since LB Jake Ryan (12 total, nine solo) in the 2016 NFC Wild Card Playoff win over the N.Y. Giants...At San Francisco (NFC Divisional, Jan. 20): Led linebackers with 58 of 63 defensive snaps played and finished with a tackle for a loss and a team-best nine tackles (five solo)

QUA	Y WALKE	R'S NFL RI	GUL	AR-	SEA	SO	N D	EFE	NSI	VE S	TAT	TIST	rics														
							TAC	KLES				IN	TERC	EPT	101	IS							ST			MIS	SC
YEAR	TEAM	GP	GS	TK	S	Α	TFL	YDS	SK	YDS	QBH	NO	YDS	LG	TD	PD	FF	FR	TD	YDS	ΤK	S	A	FF	FR	S	Α
2022	Packers	17	16	119	73	46	5	8	1.5	13.5	4	0	0	0	0	7	3	1	0	63	2	2	0	0	0	0	0
2023	Packers	14	14	118	59	59	7	20	2.5	16.5	5	1	37	37t	1	3	0	0	0	0	0	0	0	0	0	0	0
NFL T	DTALS	31	30	237	132	105	12	28	4.0	30.0	9	1	37	37t	1	10	3	1	0	63	2	2	0	0	0	0	0

QUAY	/ WALKE	R'S NFL PO	STS	EΑ	S	N	DEI	ENS	SIVE	ST	ATIS	TIC	S														
							T	ACKL	ES			IN	TERC	EPT	ION	S							ST			MIS	SC
YEAR	TEAM	GP	GS	TK	S	Α	TFL	YDS	SK	YDS	QBH	NO	YDS	LG	TD	PD	FF	FR	TD	YDS	TK	S	Α	FF	FR	S	Α
2023	Packers	2	2	20	9	11	1	0	0.0	0.0	0	0	0	0	0	0	0	0	0	0	0	0	0	0	0	0	0
NFL TO	OTALS	2	2	20	9	11	1	0	0.0	0.0	0	0	0	0	0	0	0	0	0	0	0	0	0	0	0	0	0

### SINGLE-GAME HIGHS: DEFENSIVE

19 vs. Detroit Lions, Sep 28, 2023 17 at Atlanta Falcons, Sep 17, 2023 Solo Tackles 10 vs. Detroit Lions, Sep 28, 2023

8 at Atlanta Falcons, Sep 17, 2023 Sacks 1.0 vs. Chicago Bears, Jan 07, 2024

1.0 at Minnesota Vikings, Dec 31, 2023 ...1 more at 1.0.

1 at Atlanta Falcons, Sep 17, 2023 ...6 more at 1.

Passes Defensed

Forced Fumbles 1 vs. Los Angeles Rams, Dec 19, 2022

1 at Buffalo Bills, Oct 30, 2022

2 vs. Los Angeles Rams, Dec 19, 2022

...1 more at 1.

9 at San Francisco 49ers, Jan 20, 2024 Solo Tackles 5 at San Francisco 49ers, Jan 20, 2024

4 at Dallas Cowboys, Jan 14, 2024 2023 GXG REGULAR SEASON (PACKERS)

DATE OPPONENT

PIS TK S A SK VISUAT PRIFE FR

### SINGLE-GAME HIGHS - POSTSEASON: DEFENSIVE

Total Tackles 11 at Dallas Cowboys, Jan 14, 2024 Tackles For Loss

DATE OF FOREIGE	1/0	111	U	A OK	1 00	1141				
09/10 at Bears	S	4	1	3 0.0	0.0	1	1	0	0	
09/17 at Falcons	S	17	8	9 0.0	0.0	0	1	0	0	
09/24 Saints	S	7	3	4 0.0	0.0	0	0	0	0	
09/28 Lions	S	19	10	9 0.0	0.0	0	0	0	0	
10/09 at Raiders	S	4	3	1 0.0	0.0	0	0	0	0	
10/22 at Broncos	S	5	4	1 0.0	0.0	0	0	0	0	
10/29 Vikings	S	10	7	3 0.0	0.0	0	1	0	0	
11/05 Rams				INACT	VE/IN	JUR'	Υ			
11/12 at Steelers				INACT	VE/IN	JUR'	Υ			
11/19 Chargers	S	7	2	5 0.0	0.0	0	0	0	0	
11/23 at Lions	S	6	5	1 0 0	0.0	0	0	0	0	

13 4 9 0.0 0.0 0 0 0 0 12/03 Chiefs Š 12/11 at Giants INACTIVE/INJURY 12/17 Buccaneers 6 3 3 0.0 0.0 0 0 0 0 5 1 4 0.5 3.5 6 2 4 1.0 10.0 12/24 at Panthers Š 0 0 0 0 12/31 at Vikings 0 0 0 0 S 01/07 Bears 9 6 3 1.0 3.0 0 0 0 0 S 14-14 118 59 59 2.5 16.5 2023 TOTALS 1 3 0 0

2023 GXG POSTSEASON (PACKERS)

DATE OPPONENT	P/S	TK S	Α :	SK YDS	INT	PD	FF	FR
01/14 at Cowboys	S	11 4	7 (	0.0	0	0	0	0
01/20 at 49ers	S	9 5	4 (	0.0	0	0	0	0
2023 TOTALS	2-2	20 9	11 0	0.0	0	0	0	0

1 at San Francisco 49ers, Jan 20, 2024

1 at Philadelphia Eagles, Nov 27, 2022

2 at Denver Broncos, Oct 22, 2023

1 vs. Chicago Bears, Jan 07, 2024

1 at Chicago Bears, Sep 10, 2023

37 at Chicago Bears, Sep 10, 2023 1 vs. Tennessee Titans, Nov 17, 2022

1 vs. New England Patriots, Oct 02, 2022

...9 more at 1.

Fumble Recoveries

Interception Return Yards Special Teams Tackles

Tackles For Loss

Interceptions

Ht: 6-6 | Wt: 324 | Born: February 13, 2000 | NFL Games Played/Started: 18/15 | Acquired: D7c-22

- Appeared in one game for the Packers as a rookie in 2022, playing four snaps on special teams at Miami (Dec. 25) in his NFL debut. Was active for six other games (Weeks 1-2, 7-8, 13, 15), but did not see any action.

  Selected by the Packers with the third of four picks in the seventh round (No. 249 overall) of the 2022 NFL Draft, becoming the
- first offensive lineman drafted by Green Bay out of Penn State since G Marco Rivera in 1996
- Played in 36 games over four seasons at Penn State, starting the final 32 contests at left tackle.

  Was voted a team captain and started all 10 games he played in at LT as a senior in 2021, earning third-team All-Big Ten recognition from the media and honorable mention from the coaches.

2023 SEASON: Appeared in all 17 games with 15 starts at LT...Part of a line that allowed 30 sacks on the season, good for No. 3 in the NFL...Helped the offense rank tied for No. 6 in the NFL in giveaways (18) and No. 5 in third-down percentage (47.1)...Helped protect QB Jordan Love as he ranked No. 2 in the NFL in passing TDs (32) and No. 7 in passing yards (4,159) and TD/INT ratio (2.91). Also started both playoff contests at LT as the line did not allow a sack in either game, the first time ever that the Packers played multiple games in a postseason and did not allow a sack. At Chicago (Sept. 10): Appeared on seven offensive snaps, coming into the game as an extra lineman on two plays and then taking over at LT for David Bakhtiari for the final series (five snaps) with the Packers leading, 38-20. Also appeared on six plays on special teams... At Atlanta (Sept. 17): Made his first NFL start, opening at LT in place of an injured Bakhtiari (knee) and playing 45 of 50 snaps. Played 39 snaps at LT and six as an extra lineman, helping to protect OB Jordan Love as he was sacked just once on the afternoon and as he threw three TD passes for the second straight game. VS. New Orleans (Sept. 24): Started at LT and played all 52 snaps sacked just once on the afternoon and as he threw three TD passes for the second straight game. VS. New Orleans (Sept. 24): Started at LT and played all 53 snaps... At Denver (Oct. 22): Started at LT and played all 57 snaps... At Las Vegas (Oct. 9): Started at LT and played all 58 snaps... At Denver (Oct. 22): Started at LT and played all 57 snaps... At Las Vegas (In othe slow) a sack of Love, Green Bay's first zero-sack game since at Chicago last season in Week 13...Vs. Minnesota (Oct. 29): Started at LT and played 18 snaps (the first three series of the game, the final series)...Vs. L.A. Rams (Nov. 5): Took over at LT for an injured Yosh Nijman for the entire second half, appearing on the final 37 snaps and helping to clear the way for the Packers' season-high 184 rushing yards on 38 carries (4.8 avg.)...At Pittsburgh (Nov. 12): Started at LT and played all 68 snaps, helping to protect Love as he was sacked just once on the afternoon and as he threw for 289 yards and two TDs on 21-of-40 passing...Vs. L.A. Chargers (Nov. 19): Started at LT and played all 41 of 72 snaps, rotating every other series with Nijman. Helped to protect Love as he threw for a career-high 322 (2.91)...Also started both playoff contests at LT as the line did not allow a sack in either game, the first time ever that the Packers threw for a career-high 322 yards and two TDs on 27-of-40 passing with no INTs (108.5 rating)...At Detroit (Nov. 23): Started at LT and played 29 of 56 snaps as he rotated with Nijman for the second straight game. Helped to protect Love as he was not sacked on the afternoon and as he threw for 268 yards and three TDs with no INTs on 22-of-32 passing for a career-best 125.5 rating...Vs. Kansas City (Dec. 3): Started at LT and played all but one series (56 of 64 snaps), helping to protect Love as he threw for 267 yards and three TDs with no INTs on 25-of-36 passing for a 118.6 rating...At N. Y. Giants (Dec. 11): Started at LT and played 51 of 68 snaps with Nijman rotating in at LT...Vs. Tampa Bay (Dec. 17): Started at LT and played 41 of 60 snaps as Nijman rotated in for him. Helped to protect Love as he threw for 284 yards and two TDs with no INTs for all 11.5 rating...At Carolina (Dec. 24): Started at LT and played 41 of 60 snaps as Nijman rotated in for him. Helped to protect Love as he threw for 284 yards and two TDs with no INTs (109.1 rating)...At Minnesota (Dec. 31): Started at LT and played all 66 snaps, part of a line that allowed ujust one sack of Love on the afternoon as he threw for 219 yards and two TDs with no INTs (109.1 rating)...At Minnesota (Dec. 31): Started at LT and played all 74 snaps, part of a line that did not allow a sack on the evening as the Packers posted season highs for first downs (28), total yards (470) and time of possession (37:32)...Vs. Chicago (Jan. 7): Started at LT and played all 60 snaps as the offense featured a 300-yard passer (Love, 316), a 100-yard rusher (Aaron Jones, 111) and a 100-yard receiver (Jayden Reed, 112) for the first time since at Cincinnation Oct. 10, 2021. Helped Jones become the first Packer since RB Ahman Green in 2006 to register three TDs for a 157.2 rating, Ving the top mark in NFL postseason history to passer rating, Ving the top mark in NFL postseason history or passer rating. Ving the top mark in NFL postseason history to passer sand in soft or a played all 67 snaps as the line did not allow a sack, the first time in franchise history that the Packers did not give up a sack in back-to-back games in a single postseason. Helped clear the way for Jones to rush for 108 yards on 18 carries (6.0 avg.) as he became only the second player in team history to register back-to-back 100-yard rushing games in the playoffs (RB Dorsey Levens, 1997).

RASH	IEED WAL	KER'S NFI	L REG	ULAR-SEASON STATISTICS
DATE	TEAM	GP	GS	
2022	Packers	1	0	
2023	Packers	17	15	
NFL TO	OTALS	18	15	

RASH	EED WALK	ER'S NF	L POST	SEASON STATISTICS
DATE	TEAM	GP	GS	
2023	Packers	2	2	
NFL TO	TALS	2	2	

Ht: 6-4 | Wt: 208 | Born: May 12, 1999 | NFL Games Played/Started: 23/20 | Acquired: D2-22

- Posted 12 TD catches in 2022-23, the fifth most in team history by a player in his first two NFL seasons behind only Billy Howton (17), Greg Jennings (15), Don Hutson (14) and Sterling Sharpe (13).

  Averaged 14.97 yards per catch in his first two seasons (2022-23), the top mark among Packers with 65-plus catches in their
- first two seasons since Jennings in 2006 (15.84 avg. on 98 receptions)
- Led the team with seven TD catches in 2022, the third most in team history by a rookie to that point behind only Howton (13 in 1952) and Max McGee (nine in 1954).
- Became only the third player in franchise history to that point to post seven-plus receiving TDs and multiple rushing TDs in a season, joining Johnny "Blood" McNally (1931) and Hutson (1941). Joined Steelers WR Chase Claypool (2020) as the only rookie WRs in NFL history to accomplish that feat at that point.

  Posted eight TDs from scrimmage in Weeks 10-13 in 2022, tied for the most over a four-game span by a rookie WR in league history (Vikings WR Randy Moss, 1998).

- Instory (Vikings wit Haildy Moss, 1996). Finished his career at North Dakota State ranked No. 2 in school history (min. 50 rec.) in yards per reception (20.4 avg.) and yards per kickoff return (26.4 avg.), No. 8 in receiving yards (2,140) and No. 10 in receptions (105). Earned first-team All-America recognition at kickoff returner as a junior in 2020 from *The Associated Press* after averaging 33.8 yards on 10 kickoff returns. Was the only FCS player to register two kickoff return TDs (100, 94 yards) in 2020 as he tied the NDSU single-season and career records.

2023 SEASON: Started all nine games he played in and posted 28 receptions for 422 yards (15.1 avg.) and five TDs (No. 3 on the team)...Was inactive for the first three games and the final five games (hamstring)...Appeared in both playoff contests, posting two receptions for 20 yards (10.0 avg.)...At Chicago (Sept. 10): Inactive (hamstring)...At Atlanta (Sept. 17): Inactive (hamstring)...Vs. New Orleans (Sept. 24): Inactive (hamstring)...Vs. New Orleans (Sept. 24): Inactive (hamstring)...Vs. 125 yards (12.5 avg.), including a 1-yard TD grab midway through the third quarter...At Las Vegas (Oct. 9): Started and played 49 of 58 snaps, finishing with a team-high 91 yards on three receptions (30.3 avg.), highlighted by a career-long 77-yard catch down to the Las Vegas 6 midway through the third quarter...At Denver (Oct. 22): Started and played 56 of 68 snaps, hauling in three passes for 33 yards (11.0 avg.)...Vs. Minnesota (Oct. 29): Started and played 56 of 68 snaps, hauling in three passes for 33 yards (11.0 avg.)...Vs. L.A. Rams (Nov. 5): Started and played 56 of 72 snaps, making a leaping 37-yard reception on third down to the Los Angeles 23 that set up a touchdown two plays later...At Pittsburgh (Nov. 12): Started and played 51 of 68 snaps, hauling in two passes for 23 yards (11.5 avg.)...Vs. L.A. Ramsers (Nov. 19): Started and played 56 of 72 snaps, posting two receptions for 25 yards (11.5 avg.)...Vs. L.A. Patargers (Nov. 19): Started and played 56 of 67 25 snaps, posting two receptions for 25 areas passes for 25 yards (11.5 avg.)...Vs. L.A. Patargers (Nov. 19): Started and played 56 of 67 25 snaps, posting two receptions for 25 areas passes for 25 yards (11.5 avg.)...Vs. L.A. Patargers (Nov. 19): Started and played 56 of 67 25 snaps, posting two receptions for 25 areas passes for 25 avgrads (11.5 avg.)...Vs. L.A. Patargers (Nov. 19): Started and played 56 of 67 25 snaps, posting two receptions for 25 areas passes for 25 avgrads (11.5 avg.)...Vs. L.A. Patargers (Nov. 19): Started and played 56 of 67 25 snaps, Los Angélés 23 that set up a fouchdo'wn two plays later. At Pittsburgh (Nov. 12). Startét and played 51 of 68 snaps, hauling in two passes for 23 yards (11.5 avg.)...Vs. L.A. Chargers (Nov. 19): Started and appeared on 56 of 72 snaps, posting two receptions for 21 yards (10.5 avg.), highlighted by an 11-yard TD catch in the back of the end zone late in the third quarter that gave Green Bay a 16-13 lead...At Detroit (Nov. 23): Started and played 49 of 56 snaps, pacing the team with a season-high five receptions for a season-best 94 yards (18.8 avg.) and a TD (16-yarder in the third quarter). Caught four passes for 78 yards (19.5 avg.) in the first quarter alone, the most by a Packer in a first quarter since WR Allen Lazard registered 80 yards on two catches at the N.Y. Glants on Dec. 1, 2019...Vs. Kansas City (Dec. 3): Started and played 47 of 64 snaps, posting a career-high seven receptions for 71 yards (10.1 avg.) and two TDs before sustaining a hamstring injury on a 10-yard reception wits over three minutes remaining in the game. Caught a 9-yard TD pass from QB Jordan Love early in the second quarter and added another score on a 12-yard catch with 5:23 remaining in the third quarter...At N.Y. Glants (Dec. 11): Inactive (hamstring)... At Carolina (Dec. 24): Inactive (hamstring)... At Carolina (Dec. 24): Inactive (hamstring)... St. Dicago (Jan. 7): Inactive (hamstring)... At Dallas (NFC Wild Card, Jan. 14): Played 23 snaps on offense and posted a 9-yard catch...At San Francisco (NFC Divisional, Jan. 20): Appeared on 37 snaps on offense and recorded an 11-yard reception.

CHRI	STIAN WA	TSON'S N	IFL RE	EGULAR	-SEASON	RUSHIN	IG/REC	EIVIN	G STATI	STICS			
					REC	EIVING				RU	SHING		
DATE	TEAM	GP	GS	NO.	YDS.	AVG.	LG	TD	NO.	YDS.	AVG.	LG	TD
2022	Packers	14	11	41	611	14.9	63t	7	7	80	11.4	46t	2
2023	Packers	9	9	28	422	15.1	77	5	4	11	2.8	13	0
NEL TO	TALS.	23	20	69	1 033	15.0	77	12	11	91	8.3	46t	2

CHRI	STIAN WA	TSON'S N	IFL PO	STSEA!	SON RUS	HING/RI	ECEIVII	NG ST	ATISTIC	S			
					REC	EIVING				RUS	SHING		
DATE	TEAM	GP	GS	NO.	YDS.	AVG.	LG	TD	NO.	YDS.	AVG.	LG	TD
2023	Packers	2	0	2	20	10.0	11	0	0	0	0.0	0	0
NFL TO	OTALS	2	0	2	20	10.0	11	0	0	0	0.0	0	0

CHRI	STIAN WAT	SON'S NFL REGULAI	R-SEASON RETUI	RN STATISTICS		
			K	CKOFF RETURNS		
DATE	TEAM	RET.	YDS.	AVG.	LG	TD
2022	Packers	2	35	17.5	18	0
2023	Packers	0	0	0.0	0	0
NFL TO	OTALS	2	35	17.5	18	0

### SINGLE-GAME HIGHS: RUSHING/RECEIVING

2 vs. Kansas City Chiefs, Dec 03, 2023 2 vs. Detroit Lions, Jan 08, 2023

**Rushing Yards** 46 at Chicago Bears, Dec 04, 2022

15 vs. Kansas City Chiefs, Dec 03, 2023

...1 more at 15.
46t at Chicago Bears, Dec 04, 2022
15t vs. New England Patriots, Oct 02, 2022 Longest Runs 7 vs. Kansas City Chiefs, Dec 03, 2023 Receptions

6 at Miami Dolphins, Dec 25, 2022 Receiving Yards 110 at Philadelphia Eagles, Nov 27, 2022

107 vs. Dallas Cowboys, Nov 13, 2022

Receiving Average Longest Receptions Receiving TDs

All-Purpose Yards

30.3 at Las Vegas Raiders, Oct 09, 2023 27.5 at Philadelphia Eagles, Nov 27, 2022 77 at Las Vegas Raiders, Oct 09, 2023 63t at Philadelphia Eagles, Nov 27, 2022 3 vs. Dallas Cowboys, Nov 13, 2022 2 vs. Kansas City Chiefs, Dec 03, 2023 ...1 more at 2.

116 vs. Detroit Lions, Jan 08, 2023 110 at Philadelphia Eagles, Nov 27, 2022

## SINGLE-GAME HIGHS - POSTSEASON: RECEIVING

Longest Receptions 11 at San Francisco 49ers, Jan 20, 2024 9 at Dallas Cowboys, Jan 14, 2024

## 2023 GXG REGULAR SEASON (PACKERS)

				REC	EIVING				RU	SHING		
DATE	OPPONENT	P/S	NO.	YDS.	AVG.	LG	TD	NO.	YDS.	AVG.	LG	TD
09/10	at Bears					INA	ACTIVÉ/IN	JURY				
09/17	at Falcons					INA	ACTIVE/IN	JURY				
09/24	Saints					INA	ACTIVE/IN	JURY				
09/28	Lions	S	2	25	12.5	24	1	0	0	0.0	0	0
10/09	at Raiders	S	3	91	30.3	77	0	1	-5	-5.0	-5	0
10/22	at Broncos	S	3	27	9.0	23	0	0	0	0.0	0	0
10/29	Vikings	S	3	33	11.0	17	0	0	0	0.0	0	0
11/05	Rams	S	1	37	37.0	37	0	0	0	0.0	0	0
11/12	at Steelers	S	2	23	11.5	14	0	0	0	0.0	0	0
11/19	Chargers	S	2	21	10.5	11t	1	1	1	1.0	1	0
11/23	at Lions	S	5	94	18.8	53	1	0	0	0.0	0	0
12/03	Chiefs	S	7	71	10.1	19	2	2	15	7.5	13	0
12/11	at Giants					INA	ACTIVÉ/IN	JURY				
12/17	Buccaneers					INA	ACTIVE/IN	JURY				
12/24	at Panthers					INA	ACTIVE/IN	JURY				
12/31	at Vikings					INA	ACTIVE/IN	JURY				
01/07	Bears					INA	ACTIVE/IN	JURY				
2023 TOT	ALS	9-9	28	422	15.1	77	5	4	11	2.8	13	0

## 2023 GYG DOSTSEASON (DACKEDS)

				REC	EIVING				RUS	HING		
DATE	OPPONENT	P/S	NO.	YDS.	AVG.	LG	TD	NO.	YDS.	AVG.	LG	TD
01/14	at Cowboys	P	1	9	9.0	9	0	0	0	0.0	0	0
01/20	at 49ers	P	1	11	11.0	11	0	0	0	0.0	0	0
2023 TO	TALS	2-0	2	20	10.0	11	0	0	0	0.0	0	0

Ht; 6-3 | Wt; 240 | Born; May 24, 1998 | NFL Games Played/Started; 57/0 | Acquired; FA-23

#### AT A GLANCE

- Originally signed by the Baltimore Ravens as an undrafted free agent in 2020.
- In three seasons, played in 43 regular-season games and three postseason contests for the Ravens. Posted five tackles (four solo) on defense and 16 tackles on special teams during the regular season and two tackles on special teams during the nostseason.
- » In 2021, was tied for No. 2 on the team with a career-best nine special teams tackles and helped Baltimore's unit rank No. 1 in Football Outsiders' DVOA rating.

2023 SEASON: Appeared in 12 games on special teams, recording four tackles (tied for No. 4 on the team)...Played in both postseason contests on special teams, recording a tackle...Was signed to the active roster from the practice squad on Sept. 28...Vs. Detroit (Sept. 28): Played 20 snaps on special teams in his Green Bay debut...At Las Vegas (Oct. 9): Appeared on 15 special teams snaps...At Denver (Oct. 22): Logged 13 snaps on special teams...Vs. Minnesota (Oct. 29): Played 10 special teams snaps...Vs. L.A. Rams (Nov. 5): Appeared on 13 special teams plays...At Pittsburgh (Nov. 12): Played 18 special teams snaps, recording two tackles (tied career high). Made tackles on back-to-back kickoff returns in the third quarter, taking down RB Anthony McFarland Jzr. with the help of LB Eric Wilson on the first and tackling McFarland again with the help of S Zayne Anderson on the second...Vs. L.A. Chargers (Mov. 19): Logged 14 snaps on special teams...At Sangs of Leams...At Sangs of Sangs on special teams...Vs. Rampa Bay (Dec. 17): Appeared on 15 special teams...At Ninesota (Dec. 31): Played 14 snaps on special teams...At Ninesota (Dec. 31): Played 16 snaps on special teams...At Minnesota (Dec. 31): Played 18 snaps on special teams...At Minnesota (Dec. 31): Played 18 snaps on special teams...At Minnesota (Dec. 31): Played 18 snaps on special teams...At Minnesota (Dec. 31): Played 18 snaps on special teams...At Nangs 
KRIS	TIAN WE	LCH'S NFL R	EGl	IJL	AF	R-SEA	IOS	l DE	FEN	ISIVI	E S	ΓΑΤΙ	ST	ICS												
						1	ACKL	ES.			IN	TERC	EPT	ION	S							ST			MI	SC
YEAR	TEAM	GP (	GS 1	ΓK	S	A TFL	YDS	SK	YDS	QBH	NO	YDS	LG	TD	PD	FF	FR	TD	YDS	ΤK	S	Α	FF	FR	S	Α
2020	Ravens	10	0	0	0	0 0	0	0.0	0.0	0	0	0	0	0	0	0	0	0	0	5	3	2	0	0	0	0
2021	Ravens	16	0	4	0	4 0	0	0.0	0.0	0	0	0	0	0	0	0	0	0	0	9	3	6	0	0	0	0
2022	Ravens	17	0	1	1	0 0	0	0.0	0.0	0	0	0	0	0	0	0	0	0	0	2	2	0	0	0	0	0
2023	Packers	14	0	0	0	0 0	0	0.0	0.0	0	0	0	0	0	0	0	0	0	0	6	4	2	0	0	0	0
NFL TO	OTALS	57	0	5	1	4 0	0	0.0	0.0	0	0	0	0	0	0	0	0	0	0	22	12	10	0	0	0	0

KRIS	TIAN WE	LCH'S NFL	POS	TS	E/	۱S	ON	DEF	ENS	IVE	STA	TIS	TICS	•													
							T	ACKL	ES.			IN	TERC	EPT	ION	S							ST			MI	SC
YEAR	TEAM	GP	GS	ΤK	S	Α	TFL	YDS	SK	YDS	QBH	NO	YDS	LG	TD	PD	FF	FR	TD	YDS	TK	S	Α	FF	FR	S	Α
2020	Ravens	2	0	0	0	0	0	0	0.0	0.0	0	0	0	0	0	0	0	0	0	0	1	0	1	0	0	0	0
2022	Ravens	1	0	0	0	0	0	0	0.0	0.0	0	0	0	0	0	0	0	0	0	0	1	1	0	0	0	0	0
2023	Packers	2	0	0	0	0	0	0	0.0	0.0	0	0	0	0	0	0	0	0	0	0	1	1	0	0	0	0	0
NFL TO	OTALS	5	0	0	0	0	0	0	0.0	0.0	0	0	0	0	0	0	0	0	0	0	3	2	1	0	0	0	0

## SINGLE-GAME HIGHS: DEFENSIVE

Total Tackles 2 at Cleveland Browns, Dec 12, 2021 1 vs. Green Bay Packers, Dec 19, 2021 ...1 more at 1

Special Teams Tackles

2 at Pittsburgh Steelers, Nov 12, 2023 2 at Cleveland Browns, Dec 12, 2021

...1 more at 2.

## SINGLE-GAME HIGHS - POSTSEASON: DEFENSIVE

Special Teams Tackles 1 at Buffalo Bills, Jan 16, 2021

## 2023 GXG REGULAR SEASON (PACKERS)

2023 GAG REGU	LAK SEA	SUN (PACKERS)
DATE OPPONENT	P/S	TK S A SK YDS INT PD FF FR
09/10 at Bears		PRACTICE SQUAD
09/17 at Falcons		PRACTICE SQUAD
09/24 Saints		PRACTICE SQUAD
09/28 Lions	Р	0 0 0 0.0 0.0 0 0 0 0
10/09 at Raiders	Р	0 0 0 0.0 0.0 0 0 0 0
10/22 at Broncos	P	0 0 0 0.0 0.0 0 0 0 0
10/29 Vikings	P	0 0 0 0.0 0.0 0 0 0 0
11/05 Rams	Р	0 0 0 0.0 0.0 0 0 0 0
11/12 at Steelers	Р	0 0 0 0.0 0.0 0 0 0 0
11/19 Chargers	P	0 0 0 0.0 0.0 0 0 0 0
11/23 at Lions	Р	0 0 0 0.0 0.0 0 0 0 0
12/03 Chiefs	Р	0 0 0 0.0 0.0 0 0 0 0
12/11 at Giants	Р	0 0 0 0.0 0.0 0 0 0 0
12/17 Buccaneers	P	0 0 0 0.0 0.0 0 0 0 0
12/24 at Panthers	P	0 0 0 0.0 0.0 0 0 0 0
12/31 at Vikings	P	0 0 0 0.0 0.0 0 0 0 0
01/07 Bears	Р	0 0 0 0.0 0.0 0 0 0 0
2023 TOTALS	14-0	0 0 0 0.0 0.0 0 0 0

#### 2023 TOTALS 14-0 | 0 0 0 0.0 ( 2023 GXG POSTSEASON (PACKERS)

DATE OPPONENT	P/S	TK	S	Α	SK	YDS	INT	PD	FF	FR
01/14 at Cowboys	Р	0	0	0	0.0	0.0	0	0	0	0
01/20 at 49ers	P	0	0	0	0.0	0.0	0	0	0	0
2023 TOTALS	2-0	0	0	0	0.0	0.0	0	0	0	0

92

Became the first Irish-born player to play in the NFL since 1985 (K Neil O'Donoghue)

- Entered the NFL as an undrafted free agent with the New Orleans Saints in May 2022 before being released by the Saints in late
- Played for the D.C. Defenders in 2023, earning All-XFL honors after ranking No. 3 in the league in both punting average (45.6) and punts inside the 20
- Finished his career at UC Davis (2017-21) ranked No. 1 in school history in punting average (44.0) and punts inside the 20

2023 SEASON: Played in all 17 games, punting 57 times for 2,634 yards (46.2-yard gross average, 39.7-yard net average) with 18 punts inside the 20... Posted 22 punts of 50-plus yards on the season, which was tied for the most by a Green Bay punter since JK Scott (22) in 2019... His average of 46.2 yards per punt was the second-best single-season mark in team history behind only Corey Bojorquez in 2021 (46.5 avg)... Had a long of 68 yards... Appeared in both playoff games, punting four times for 154 yards (38-5yard gross average) with three punts inside the 20... At Chicago (Sept. 10): Made his NFL debut and became the first Irish-born player to play in the NFL since 1985 (K Neil O'Donoghue). Punted five times for 249 yards (48.5-yard gross average, 38.5-yard net average), placing one inside the 20. His longest punt went for 68 yards, which was the longest by a player in his NFL debut since Seahawks P Michael Dickson posted a 69-yarder at Denver on Sept. 9, 2018... At Atlanta (Sept. 17): Punted four times for 199 yards, averaging 49.8 yards (38.3-yard net average) with a long of 59 yards... Vs. New Orleans (Sept. 24): Punted four times for 153 yards (38.3-yard average), landing two punts inside the 20 and recording a long of 45 yards... Vs. Detroit (Sept. 28): Punted five times for 259 yards, averaging a career-high 51.8 yards (career-best 46.4-yard net average), recording a long of 57 yards... At Las Vegas (Oct. 9): Punted four times for 184 yards, averaging 46.0 yards (44.5-yard net average), recording a long of 59 yards... At Read (oct. 29): Punted five times for 184 yards, averaging 46.0 yards (44.5-yard net average), recording a long of 59 yards... At Read (oct. 29): Punted flour times for 207 yards, yards and tied his career high by placing two punts inside the 20... Vs. Minnesota (Oct. 29): Punted flour times for 207 yards, yards and ted his career high by placing two punts inside the 20... Vs. Minnesota (Oct. 29): Punted flour times for 207 yards, yards and tied his career high by placing two punts insid three punts of 55-plus yards (59, 55, 55), the most in a game by a Packer since P Corey Bojorquez had three at Kansas City on Nov. 7, 2021... Ye, L.A. Rams (Nov. 5): Punted four times for 174 yards, averaging 43.5 yards (34.3-yard net average) and placing one punt inside the 20. Had a long of 52 yards... At Pittsburgh (Nov. 12): Logged four punts for 179 yards, averaging 44.8 yards (39.8-yard net average). Posted a long of 53 yards and landed one inside the 20... Vs. L.A. Chargers (Nov. 19): Punted four times for 193 yards, averaging 48.3 yards (41.8-yard net average). Recorded a long of 61 yards and tied a career high with two punts inside the 20... At Detroit (Nov. 23): Punted four times for 152 yards, averaging 38.0 yards (38.0-yard net average) and landing a career-high four punts inside the 20. Became the first punter in team since (since 1976) to have four-plus punts in a game and place all of them isold the 20... Throe of the four-plus had been value included inside the 10. four punts inside the 20. Became the first punter in team since (since 1976) to have four-plus punts in a game and place all of them inside the 20. Three of his four punts landed inside the 10, making him the first Green Bay punter to place three punts inside the 10-yard line in a game since Tim Masthay (10/23/11)...Vs. Kansas City (Dec. 3): Punted twice for 76 yards (38.0-yard gross/net average) with a long of 40 yards. Placed both punts inside the 20, giving him six straight punts place inside the 20-yard line. He has placed multiple punts inside the 20 in three straight games, the longest streak by a Green Bay punter since JK Scott in 2019 (five straight, Weeks 13-17)...At N.Y. Giants (Dec. 11): Punted three times on the night (39.7-yard gross and net average) with one inside the 20...Vs. Tampa Bay (Dec. 17): Punted twice for 94 yards, averaging 47.0 yards (40.5-yard net average). Posted a long of 54 yards...At Minnesota (Dec. 31): Punted twice for 99 yards, averaging 49.5 yards (47.5-yard net average) with a long of 54 yards...At Minnesota (Dec. 31): Punted twice for 99 yards, averaging 49.5 yards (47.5-yard net average) with a long of 54 yards...At Minnesota (Dec. 31): Punted twice for 99 yards, averaging 49.5 yards (47.5-yard net average) with a long of 54 yards...At Minnesota (Dec. 31): Punted twice for 99 yards, averaging 49.5 yards (47.5-yard net average) with a long of 54 yards...Vs. Chicago (Jan. 7): Appeared on four special teams snaps as the holder, helping K Anders Carlson connect on one field goal and two extra points. Green Bay did not attempt a punt all game... At Dallas (NFC Wild Card, Jan. 14): Punted three times for 113 yards (37.7-yard gross/net average) with a long of 40 yards. Placed all three punts inside the 20, tied for the second most by a Packer in a playoff game since 2000 behind only Tim Masthay (five at Chicago, Jan. 23, 2011)...At San Francisco (NFC Divisional, Jan. 20): Punted once for 42 yards (42.0-yard gross/net average), pinning San Francisco at its own 25 to begin the 49ers first drive of the fourth quarter.

DANI	EL WHELA	N'S NF	L REGU	LAR-SEA	SON PU	NTING S	STATIS	TICS					
						OPP.		NET					
DATE	TEAM	GP	NO.	YDS.	AVG.	RET.	YDS.	YDS.	AVG.	TB	IN20	LG	BK
2023	Packers	17	57	2,634	46.2	23	270	2,264	39.7	5	18	68	0
NFL T	OTALS	17	57	2,634	46.2	23	270	2,264	39.7	5	18	68	0

DANI	EL WHELA	N'S NF	L POSTS	SEASON	PUNTIN	G STATI	ISTICS						
DATE	TEAM	GP	NO.	YDS.	AVG.	OPP. Ret.	YDS.	NET YDS.	AVG.	ТВ	IN20	LG	ВК
2023	Packers	2	4	155	38.8	0	0	155	38.8	0	3	42	0
NFL T	OTALS	2	4	155	38.8	0	0	155	38.8	0	3	42	0

#### SINGLE-GAME HIGHS: PUNTER

5 vs. Detroit Lions, Sep 28, 2023 **Net Punting Avg** 47.5 at Minnesota Vikings, Dec 31, 2023 5 at Chicago Bears, Sep 10, 2023 47.3 at Carolina Panthers, Dec 24, 2023 259 vs. Detroit Lions, Sep 28, 2023 249 at Chicago Bears, Sep 10, 2023 51.8 vs. Minnesota Vikings, Oct 29, 2023 Gross Punting Yards Longest Punts 68 at Chicago Bears, Sep 10, 2023 61 vs. Los Angeles Chargers, Nov 19, 2023 Gross Punting Ava Inside the 20 4 at Detroit Lions, Nov 23, 2023 51.8 vs. Detroit Lions, Sep 28, 2023 232 vs. Detroit Lions, Sep 28, 2023 2 vs. Kansas City Chiefs, Dec 03, 2023 **Net Punting Yards** 3 more at 2 193 at Chicago Bears, Sep 10, 2023

## SINGLE-GAME HIGHS - POSTSEASON: PUNTER

 Punts
 3 at Dallas Cowboys, Jan 14, 2024
 Lon

 Gross Punting Yards
 113 at Dallas Cowboys, Jan 14, 2024
 Insi

 Net Punting Yards
 113 at Dallas Cowboys, Jan 14, 2024
 Insi

Longest Punts Inside the 20 40 at Dallas Cowboys, Jan 14, 2024 3 at Dallas Cowboys, Jan 14, 2024

## 2023 GXG REGULAR SEASON (PACKERS)

						OPP.		NET					
DATE	OPPONENT		NO.	YDS.	AVG.	RET.	YDS.	YDS.	AVG	TB	IN20	LG	BK
09/10	at Bears	Р	5	249	49.8	2	16	193	38.6	2	1	68	0
09/17	at Falcons	Р	4	199	49.8	2	20	159	39.8	1	0	59	0
09/24	Saints	Р	4	153	38.3	1	76	77	19.3	0	2	45	0
09/28	Lions	Р	5	259	51.8	3	27	232	46.4	0	0	57	0
10/09	at Raiders	Р	4	184	46.0	1	6	178	44.5	0	1	54	0
10/22	at Broncos	Р	3	155	51.7	1	11	124	41.3	1	2	59	0
10/29	Vikings	Р	4	207	51.8	3	34	173	43.3	0	0	59	0
11/05	Rams	Р	4	174	43.5	3	37	137	34.3	0	1	52	0
11/12	at Steelers	Р	4	179	44.8	2	20	159	39.8	0	1	53	0
11/19	Chargers	Р	4	193	48.3	1	6	167	41.8	1	2	61	0
11/23	at Lions	Р	4	152	38.0	0	0	152	38.0	0	4	46	0
12/03	Chiefs	Р	2	76	38.0	0	0	76	38.0	0	2	40	0
12/11	at Giants	Р	3	119	39.7	1	0	119	39.7	0	1	48	0
12/17	Buccaneers	Р	2	94	47.0	1	13	81	40.5	0	1	51	0
12/24	at Panthers	Р	3	142	47.3	0	0	142	47.3	0	0	54	0
12/31	at Vikings	Р	2	99	49.5	2	4	95	47.5	0	0	54	0
01/07	Bears	Р	0	0	0.0	0	0	0	0.0	0	0	0	0
2023 T	OTALS	17	57	2,634	46.2	23	270	2,264	39.7	5	18	68	0

DATE OPPONENT		NO.	YDS.	AVG.	OPP. Ret.	YDS.	NET YDS.	AVG	ТВ	IN20	LG	ВК
01/14 at Cowboys	Р	3	113	37.7	0	0	113	37.7	0	3	40	0
01/20 at 49ers	Р	1	42	42.0	0	0	42	42.0	0	0	42	0
2023 TOTALS	2	4	155	38.8	0	0	155	38.8	0	3	42	0

Set the University of Virginia single-season school record for receiving yards with 1,203 yards on 57 catches (21.1 avg.) in

2021, surpassing WR Herman Moore's mark of 1,190 yards in 1990.

His average of 21.1 yards per reception in 2021 led the Atlantic Coast Conference and ranked No. 5 in the country

- Registered six 100-yard receiving games in 2021, tving WR Germane Crowell (1997) for the most in a season in school
- Appeared in 30 games with 19 starts in three seasons (2019, 2021-22) with the Cavaliers, finishing his career with 90 receptions for 1,694 yards (18.8 avg.) and 12 TDs.

- Posted 34 career receptions of 20-plus yards, the most by a Cavalier since 2000.
  Selected by the Packers with the second of two choices in the fifth round (No. 159 overall), the first WR drafted by Green Bay out of the University of Virginia in franchise history.
  Earned second-team all-district honors as a senior at Plaquemine (La.) High School, where he played WR and QB.

2023 SEASON: Played in 15 games with six starts and ranked No. 3 on the team with 39 receptions for 581 yards (14.9 avg.) and four TDs...Ranked No. 2 in the league in yards per reception among rookies...Posted a team-high 18 explosive receptions (16-plus yards), the most by a Packers rookie dating back to 2000 and tiled for No. 4 among NFL rookies this season...Of his 39 receptions, 18 went for 16-plus yards, a 46.2 percentage that ranked No. 4 in the NFL among players with two-plus catches a game...Dating back to 2000, his 46.2 mark was the top percentage posted by any Packer with 30-plus receptions...Of his 39 catches, 29 went for first downs (team-high 74.4 pct.), No. 1 among rookies and No. 9 in the NFL among all players (min. two-plus catches per game)...Was inactive for two contests due to injury...Started both postseason contests and posted two receptions for 25 yards (12.5 avg.), and a TD...At Chicago (Sept. 10): Appeared on 37 snaps on offense in his NFL debut...At Atlanta (Sept. 17): Made his first NFL start and appeared on 25 snaps, finishing with a pair of receptions for 40 yards (20.0 avg.) and a TD. Posted his first career TD receptions with 10:31 remaining in the third quarter, catching a pass from QB Jordan Love over the middle near the Atlanta 15 and then taking it the rest of the way for the 32-yard score. Also drew a 44-yard ness-interference penalty no CB A. I Terrell on the opening play from 10:31 remaining in the third quarter, catching a pass from UB Jordan Love over the middle near the Atlanta 15 and then taking it the rest of the way for the 32-yard score. Also drew a 44-yard pass-interference penalty on CB A.J. Terrell on the opening play from scrimmage... Vs. New Orleans (Sept. 24): Started and played 52 snaps, hauling in four passes for 45 yards (11.3 avg.). Also drew a 45-yard pass-interference penalty on CB Alontae Taylor midway through the fourth quarter that gave Green Bay the ball at the New Orleans 35... Vs. Detroit (Sept. 28): Appeared on 33 snaps on offense...At Las Vegas (Oct. 9): Played 13 snaps on offensive and posted a 10-yard reception...At Denver (Oct. 22): Appeared on 14 plays on offense and hauled in a 17-yard reception. Also completed his first pass in the NFL when he found RB Aaron Jones for a 14-yard gain to the Denver 17 early in the third quarter, completed his first pass in the NFL when he found 'RB' Aaron Jones for a 14-yard gain to the Denver 17 early in the third quarter, becoming the first Green Bay WR to complete a pass since Randall Cobb connected on a 10-yard pass to QB Brett Hundley at Detroit on Dec. 31, 2017. Became the first non-quarter/back to complete a pass for the Packers as a rookie since RB Willard Harrell vs. Chicago on Nov. 30, 1975... Vs. Minnesota (Oct. 29): Played 23 snaps and caught two passes for 28 yards (14.0 avg.)... Vs. L.A. Rams (Nov. 5): Appeared on 23 plays and posted four catches for 49 yards (12.3 avg.)... At Pittsburgh (Nov. 12): Played 30 snaps and posted 51 yards receiving on three receptions (17.0 avg.), highlighted by a 32-yard grab down the middle in the fourth quarter to the Pittsburgh 15... Vs. L.A. Chargers (Nov. 19): Played 24 snaps and led the team with 91 receiving yards on just three catches (30.3 avg.), becoming the first Green Bay rookie in the last 45 esasons to post three receptions of 25-plus yards (32, 29, 27). The career-long 35-yarder over the middle came on the Packers' game-winning TD drive late in the fourth quarter, giving Green Bay the ball at the Chargers' 26... At Detroit (Nov. 23): Inactive (knee/concussion)... Vs. Kansas City (Dec. 3): Appeared on 25 snaps and caught three passes for 43 yards (14.3 avg.), highlighted by a 27-yard grab to the Kansas City 27 early in the second quarter. It marked his third straight game with a reception of 25-plus yards, the first Green Bay rookie to do so since Marquez Valdes-Scantling in 2013...At N.Y. Giants (Dec. 11): Started and played 43 of 68 snaps, posting two receptions for 20 yards (14.0 avg.), bighlighted by a snaps, posting two receptions for 20 yards (14.0 avg.), bighlighted by a snaps, posting two receptions for 20 yards (14.0 avg.), bighlighted by a snaps, posting two receptions for 20 yards (14.0 avg.), bighlighted by a snaps, posting two receptions for 20 yards (14.0 avg.), bighlighted by a snaps, posting two receptions for 20 yards (14.0 avg. in 2018...At N.Y. Giānts (Dec. 11): Started and played 43 of 68 snaps, posting two receptions for 20 yards (10.0 avg.) before departing the game in the fourth quarter due to an ankle injury. -Vs. Tampa Bay (Dec. 17): Started and played 47 of 60 snaps, tying for the team lead with a career-high six catches for a career-best 97 yards (16.2 avg.). Posted four explosive catches (16-plus yards) with receptions of 22, 21, 20 and 19 yards as he became the only Green Bay rookle to register four explosive catches in a game since 2000...At Carolina (Dec. 24): Started and played 26 snaps, hauling in two passes for 29 yards (14.5 avg.), highlighted by a 21-yard TD grab with 49 seconds remaining in the first half. Sustained a chest injury on the play and did not return...At Minnesota (Dec. 31): Inactive (chest/ankle)...Vs. Chicago (Jan. 7): Started and played 43 of 60 snaps, matching his career high with a team-best six catches for 61 yards (10.2 avg.) and a career-high two TDs. Posted a 10-yard TD reception midway through the second quarter and added a 12-yard scoring grab with 9:47 remaining in the third quarter...At Dallas (NFC Wild Card, Jan. 14): Started and played 31 snaps, posting two catches for 25 yards (12.5 avg.). With 3:23 remaining in the thirst half. In the first half. equiph ta 20-yard TD pass over the middle from Love to give the Packers a 20-0 lead...At San Francisco (NFC Divisional, Jan. 20): Started and played 27 snaps.

DON	FAYVION W	ICKS' NI	FL REC	GULAR-SEASON REC	CEIVING STATI	STICS		
					REC	EIVING		
DATE	TEAM	GP	GS	NO.	YDS.	AVG.	LG	TD
2023	Packers	15	6	39	581	14.9	35	4
NFI T	OTALS	15	6	39	581	14.9	35	4

DON	FAYVION W	/ICKS' NI	FL PO	STSEASON RECEI	VING STATISTIC	\$		
					REC	EIVING		
DATE	TEAM	GP	GS	NO.	YDS.	AVG.	LG	TD
2023	Packers	2	2	2	25	12.5	20t	1
NFL T	OTALS	2	2	2	25	12.5	20t	1

### SINGLE-GAME HIGHS: RUSHING/RECEIVING

Longest Runs 1 at Denver Broncos, Oct 22, 2023 Receptions 6 vs. Chicago Bears, Jan 07, 2024 6 vs. Tampa Bay Buccaneers, Dec 17, 2023

**Receiving Yards** 97 vs. Tampa Bay Buccaneers, Dec 17, 2023 91 vs. Los Angeles Chargers, Nov 19, 2023 Receiving Average

30.3 vs. Los Angeles Chargers, Nov 19, 2023 17.0 at Pittsburgh Steelers, Nov 12, 2023

Longest Receptions 35 vs. Los Angeles Chargers, Nov 19, 2023 32 at Pittsburgh Steelers, Nov 12, 2023 ...1 more at 32.

2 vs. Chicago Bears, Jan 07, 2024 Receiving TDs 1 at Carolina Panthers, Dec 24, 2023

.1 more at 1.

97 vs. Tampa Bay Buccaneers, Dec 17, 2023 All-Purpose Yards 91 vs. Los Angeles Chargers, Nov 19, 2023

2 vs. Chicago Bears, Jan 07, 2024 1 at Carolina Panthers, Dec 24, 2023

...1 more at 1.

### SINGLE-GAME HIGHS - POSTSEASON: RECEIVING

2 at Dallas Cowboys, Jan 14, 2024 Receiving Yards 25 at Dallas Cowboys, Jan 14, 2024 Longest Receptions 20t at Dallas Cowboys, Jan 14, 2024 5 at Dallas Cowboys, Jan 14, 2024

2023 GXG REGULAR SEASON (PACKERS)

			REU	EIVING		
DATE OPPONENT	P/S	NO.	YDS.	AVG.	LG	TD
09/10 at Bears	Р	0	0	0.0	0	0
09/17 at Falcons	S	2	40	20.0	32t	1
09/24 Saints	S	4	45	11.3	18	0
09/28 Lions	P	0	0	0.0	0	0
10/09 at Raiders	P	1	10	10.0	10	0
10/22 at Broncos	P	1	17	17.0	17	0
10/29 Vikings	P	2	28	14.0	17	0
11/05 Rams	P	4	49	12.3	18	0
11/12 at Steelers	P	3	51	17.0	32	0
11/19 Chargers	P	3	91	30.3	35	0
11/23 at Lions			INACTIV	/E/INJURY	′	
12/03 Chiefs	P	3	43	14.3	27	0
12/11 at Giants	S	2	20	10.0	19	0
12/17 Buccaneers	S	6	97	16.2	22	0
12/24 at Panthers	S	2	29	14.5	21t	1
12/31 at Vikings			INACTIV	/E/INJURY	′	
01/07 Bears	S	6	61	10.2	19	2
2023 TOTALS	15-6	39	581	14.9	35	4

## 2023 GXG POSTSEASON (PACKERS)

			REC	EIVING		
DATE OPPONENT	P/S	NO.	YDS.	AVG.	LG	TD
01/14 at Cowboys	S	2	25	12.5	20t	- 1
01/20 at 49ers	S	0	0	0.0	0	0
2023 TOTALS	2-2	2	25	12.5	20t	1

Receiving TDs All-Purpose Yards Most TDs

Most TDs

1 at Dallas Cowboys, Jan 14, 2024 25 at Dallas Cowboys, Jan 14, 2024 1 at Dallas Cowboys, Jan 14, 2024

Ht: 5-10 | Wt: 226 | Born: May 8, 1999 | NFL Games Played/Started: 7/0 | Acquired: FA-23

- Signed by the Packers as a free agent on May 22, 2023. Signed with the Denver Broncos as an undrafted free agent on May 12, 2023, and was released on May 15
- Started all 17 games he appeared in at Fort Valley State (2021-22), rushing for 2,206 yards and 24 TDs on 356 carries (6.2 avg.) along with 35 receptions for 330 yards (9.4 avg.) and two TDs after beginning his career at Johnson C. Smith University
- Started all 10 games in 2022, leading the Wildoats with 1,371 rushing yards and 17 TDs on 209 carries (6.6 avg.) on his way to earning second-team Division II All-America honors from the American Football Coaches Association.

  Was named the Southern Intercollegiate Athletic Conference Player of the Year and the conference's Offensive Player of the
- Year and earned first-team All-SIAC honors.

2023 SEASON: Played in seven games and posted 85 rushing yards on 14 carries (6.1 avg.)...Also had four receptions for 23 yards (5.8 avg.)...Was active for three other games, but did not see any action, and was inactive for one contest...Was placed on injured reserve (shoulder) on Nov. 22 and was activated on Jan. 6...Appeared in both postseason contests and posted 36 rushing yards on 12 carries (3.0 avg.) along with an 11-yard reception...At Chicago (Sept. 10): Inactive (healthy scratch)...At Atlanta (Sept. 17): Made his NFL debut, carrying the ball three times for 5 yards (1.7 avg.)...Vs. New Orleans (Sept. 24): Rushed for 6 yards on two carries (3.0 avg.) and posted a 6-yard reception, the first catch of his NFL career...Vs. Detroit (Sept. 28): Was active, but did not see any action...At Las Vegas (Oct. 9): Appeared on one play on offense...At Denver (Oct. 22): Appeared on five plays on offense, carrying the ball two times for 19 yards (9.5 avg.), including a 14-yard run on the final play of the first half. Also posted two receptions for 8 yards (4.0 avg.)...Ws. Minnesota (Oct. 29): Was active, but did not see any carrier...Ws. 12. A. Rams (Nov. 5): Posted a career-high four carries for a career-best 43 yards (10.8 avg.), highlighted by a career-long 31-yard run late in the fourth quarter down to the Rams' 13, the longest run by a rookie RB for the Packers since Aaron Jones' 46-yarder vs. New Orleans on Oct. 22, 2017...At Pittsburgh (Nov. 12): Appeared on three plays on offense...Vs. L.A. Chargers (Nov. 19): Rushed for 12 yards on three carries (4.0 avg.) and added a 9-yard reception, but sustained a shoulder injury on his 9-yard run late in the second quarter and did not returm...Vs. Chicago (Jan. 7): Was active, but did not play...At Dallas (NFC Wild Carl. Jan. 14): Played 15 snaps on offense, carrying the ball eight times for 20 yards (2.5 avg.)...At San Francisco (NFC Divisional, Jan. 20): Appeared on five snaps on offense, carrying the ball four times for 16 yards (4.0 avg.) along with an 11-yard catch. (5.8 avg.)...Was active for three other games, but did not see any action, and was inactive for one contest...Was placed on injured

EMAN	NUEL WILS	ON'S NF	L REGI	ULAR-SI	EASON R	USHING	/RECE	VING:	STATIST	rics					
	RUSHING RECEIVING														
DATE	TEAM	GP	GS	NO.	YDS.	AVG.	LG	TD	NO.	YDS.	AVG.	LG	TD		
2023	Packers	7	0	14	85	6.1	31	0	4	23	5.8	9	0		
NEI TO	DATE TEAM GP GS NO. YDS. AVG. LG									23	5.8	q	n		

EMAN	NUEL WILS	ON'S NF	L POS	TSEASO	N RUSH	ING/REC	EIVING	STAT	ISTICS				
					RU	SHING				REC	EIVING		
DATE	TEAM	GP	GS	NO.	YDS.	AVG.	LG	TD	NO.	YDS.	AVG.	LG	TD
2023	Packers	2	0	12	36	3.0	8	0	1	11	11.0	11	0
NFL TO	OTALS	2	0	12	36	3.0	8	0	1	11	11.0	11	0

## SINGLE-GAME HIGHS: RUSHING/RECEIVING

4 vs. Los Angeles Rams, Nov 05. 2023 9 vs. Los Angeles Chargers, Nov 19, 2023 **Rush Attempts** Receiving Yards 8 at Denver Broncos, Oct 22, 2023 3 vs. Los Angeles Chargers, Nov 19, 2023 ...1 more at 3. Longest Receptions 9 vs. Los Angeles Chargers, Nov 19, 2023 Rushing Yards 43 vs. Los Angeles Rams, Nov 05, 2023 6 vs. New Orleans Saints, Sep 24, 2023 19 at Denver Broncos, Oct 22, 2023 43 vs. Los Angeles Rams, Nov 05, 2023 All-Purpose Yards

Longest Runs 31 vs. Los Angeles Rams, Nov 05, 2023 27 at Denver Broncos, Oct 22, 2023 14 at Denver Broncos, Oct 22, 2023 Receptions

2 at Denver Broncos, Oct 22, 2023 1 vs. Los Angeles Chargers, Nov 19, 2023

...1 more at 1.

## SINGLE-GAME HIGHS - POSTSEASON: RUSHING/RECEIVING

**Rush Attemnts** 8 at Dallas Cowboys, Jan 14, 2024 8 at San Francisco 49ers Jan 20, 2024 Lonnest Runs 7 at Dallas Cowboys, Jan 14, 2024 20 at Dallas Cowboys, Jan 14, 2024 16 at San Francisco 49ers, Jan 20, 2024 Rushing Yards 11 at San Francisco 49ers. Jan 20. 2024 **Longest Receptions** Rushing Average 2.5 at Dallas Cowboys, Jan 14, 2024 All-Purpose Yards 27 at San Francisco 49ers, Jan 20, 2024 20 at Dallas Cowboys, Jan 14, 2024

### 2023 GXG REGULAR SEASON (PACKERS)

				RU	SHING				REC	EIVING		
DATE	OPPONENT	P/S	NO.	YDS.	AVG.	LG	TD	NO.	YDS.	AVG.	LG	TD
09/10	at Bears						INACTIV	E				
09/17	at Falcons	P	3	5	1.7	7	0	0	0	0.0	0	0
09/24	Saints	P	2	6	3.0	4	0	1	6	6.0	6	0
09/28	Lions					- 1	DID NOT P	LAY				
10/09	at Raiders	P	0	0	0.0	0	0	0	0	0.0	0	0
10/22	at Broncos	P	2	19	9.5	14	0	2	8	4.0	4	0
10/29	Vikings					- 1	DID NOT P	LAY				

2023 TOT	ALS	7-0	14	85	6.1	31	ol	4	23	5.8	9	0				
01/07	Bears					[	DID NOT PL	AY								
12/31	at Vikings					INJ	URED RES	ERVE								
12/24	at Panthers					INJ	URED RES	ERVE								
12/17	Buccaneers					INJ	URED RES	ERVE								
12/11	at Giants					INJ	URED RES	ERVE								
12/03	Chiefs	INJURED RESERVE INJURED RESERVE INJURED RESERVE														
11/23	at Lions		INJURED RESERVE INJURED RESERVE													
11/19	Chargers	P	3	12	4.0	5	0	1	9	9.0	9	0				
11/12	at Steelers	P	0	0	0.0	0	0	0	0	0.0	0	0				
11/05	Rams	P	4	43	10.8	31	0	0	0	0.0	0	0				

				RU	SHING				REC	EIVING		
DATE	OPPONENT	P/S	NO.	YDS.	AVG.	LG	TD	NO.	YDS.	AVG.	LG	TD
01/14	at Cowboys	P	8	20	2.5	7	0	0	0	0.0	0	0
01/20	at 49ers	P	4	16	4.0	8	0	1	11	11.0	11	0
2023 TOT	ALS	2-0	12	36	3.0	8	0	1	11	11.0	11	0

Ht: 6-1 | Wt: 230 | Born: September 26, 1994 | NFL Games Played/Started: 108/27 | Acquired: FA-22 (PS-NO)

Was signed by Green Bay off the New Orleans Saints' practice squad on Oct. 4, 2022, and went on to tie for the team lead last season with a career-high 13 tackles on special teams in 13 games played. In his first six seasons in the NFL, appeared in 91 regular-season games with 27 starts for the Minnesota Vikings (2017-20), Philadelphia Eagles (2021), Houston Texans (2021) and Packers (2022), recording 258 tackles (138 solo), nine sacks, four nterceptions, nine passes defensed, two forced fumbles and three fumble recoveries

Posted 39 special teams tackles from 2017-22, good for No. 11 in the NFL among linebackers over that span According to TruMedia, was one of only four players in the NFL to post 250-plus tackles on defense and 35-plus tackles on

special teams from 2017-22. Started a career-high 15 games for the Vikings in 2020 and posted career bests in tackles (121), sacks (three) and INTs (three), the only player in the NFL to register 100-plus tackles, three-plus sacks and three-plus INTs in 2020. Played in 38 games with 24 starts in his three seasons at the University of Cincinnati, earning first-team All-American Athletic Conference honors as a senior and recording 265 tackles (129 solo), 14½ tackles for loss, three sacks, four passes defensed, three forced fumbles and seven fumble recoveries during his career.

2023 SEASON: Played in all 17 games, recording 20 tackles (nine solo) and a QB hit on defense ...Led the team with 11 special teams tackles...Appeared in both postseason contests, recording five tackles (four solo) on defense and a tackle and a fumble recovery on special teams...At Chicago (Sept. 10): Played 10 snaps on defense and 19 on special teams. Recorded two tackles on defense (both assisted) and one tackle on special teams that pinned Chicago at its 11-yard line on a kickoff...At Atlanta (Sept. 17): Played 18 special teams snaps...Vs. New Orleans (Sept. 24): Played 19 special teams snaps and eight defensive snaps, recording one solo tackle on defense...Vs. Detroit (Sept. 28): Appeared on 10 defensive snaps and 21 special teams snaps, recording three tackles (two solo) on defense and two tackles on special teams...At Las Vegas (Oct. 9): Played 43 snaps on defense, replacing injured LB Quay Walker (knee), who got hurt in the second quarter. Recorded seven tackles (three solo) and a quarterback hit. The QB hit came on a third-and-loop nay that resulted in an incomplete pass and forced Las Vegas to nut. Also looped 20 spans on special teams third-and-long play that resulted in an incomplete pass and forced Las Vegas to punt. Also logged 20 snaps on special teams, recording an assisted tackle...At Denver (Oct. 22): Appeared on eight defensive plays and 15 special teams plays, recording an assisted tackle on defense...Vs. Minnesota (Oct. 29): Saw action on 13 special teams snaps, recording a tackle that pinned Minnesota at its own 25...Vs. L.A. Rams (Nov. 5): Played four snaps on defense, recording a solo tackle. Also logged a team-high 17 snaps on special teams and made a tackle...At Pittsburgh (Nov. 12): Played a team-high 24 snaps on special teams, recording a 17 snaps on special teams and made a tackle...Al Pittsburgh (Nov. 12): Played a team-high 24 snaps on special teams, recording a tackle when he helped LB Kristian Welch stop RB Anthony McFarland Jr. at the Pittsburgh 22 on a kickoff return in the third quarter...Vs. L.A. Chargers (Nov. 19): Logged 16 snaps on special teams, at Detroit (Nov. 23): Played 16 snaps on special teams, recording one tackle on kickoff return coverage...Vs. Kansas City (Dec. 3): Logged 14 special teams snaps...At N.Y. Giants (Dec. 11): Played one snap on defense and a team-high 22 snaps on special teams. On a fourth-and-1 in the second quarter, stopped RB Saquon Barkley for no gain at the Giants' 49 to force a turnover on downs...Vs. Tampa Bay (Dec. 17): Appeared on a team-high 21 snaps on special teams, recording a tackle on kickoff coverage...At Minnesota (Dec. 24): Played 37 snaps on defense, eplacing LB Isalah McDuffie (concussion) after he got hurt in the second quarter. Recorded four tackles (one solo) on defense. Also logged 17 snaps on special teams and tied for the team high with two tackles, both on kickoff coverage...Vs. Chicago (Jan. 7): Logged 12 snaps on special teams...At Dallas (NFC Willa Card, Jan. 14): Played 20 snaps on defense, recording five tackles (four solo). Also appeared on 19 special teams snaps, making one tackle on kickoff coverage...At San Francisco (NFC Divisional, Jan. 20): Played one snap on defense and a team-high 19 on special teams, recording a fumble recovery on special teams. Recovered CB Keisean Nixon's fumble at the end of his 73-yard kickoff return in the third quarter to help set up Green Bay on the San Francisco 20 and score four plays later.

ERIC	WILSON'	S NFL REGU	JLA	R-S	EAS	ON	DE	FEN	SIV	E S1	TATI	STI	ICS														
							TAC	KLES				IN.	TERC	EPT	101	IS							ST			MIS	SC
YEAR	TEAM	GP	GS	TK	S	Α	TFL	YDS	SK	YDS	QBH	NO	YDS	LG	TD	PD	FF	R	TD	YDS	ΤK	S	Α	FF	FR	S	Α
2017	Vikings	16	0	0	0	0	0	0	0.0	0.0	0	0	0	0	0	0	0	0	0	0	8	5	3	1	0	0	0
2018	Vikings	16	4	32	23	9	4	18	2.0	13.0	5	0	0	0	0	0	0	0	0	0	10	8	2	0	0	0	0
2019	Vikings	16	6	57	32	25	6	28	3.0	24.0	5	0	0	0	0	0	0	0	0	0	5	4	1	0	1	0	0
2020	Vikings	16	15	121	62	59	8	36	3.0	14.5	9	3	23	16	0	8	1	2	0	7	1	0	1	0	0	0	0
2021	Eagles	7	2	43	18	25	1	3	0.0	0.0	1	1	7	7	0	1	0	0	0	0	0	0	0	0	0	0	0
2021	Texans	7	0	1	1	0	0	0	0.0	0.0	0	0	0	0	0	0	0	0	0	0	2	1	1	0	0	0	0
2021	TOTAL	14	2	44	19	25	1	3	0.0	0.0	1	1	7	7	0	1	0	0	0	0	2	1	1	0	0	0	0
2022	Packers	13	0	4	2	2	1	2	1.0	2.0	0	0	0	0	0	0	0	0	0	0	13	7	6	0	0	0	0
2023	Packers	17	0	20	9	11	0	0	0.0	0.0	1	0	0	0	0	0	0	0	0	0	11	7	4	0	0	0	0
NFL T	OTALS	108	27	278	147	131	20	87	9.0	53.5	21	4	30	16	0	9	1	2	0	7	50	32	18	1	1	0	0

ERIC	WILSON'S	NFL POS	TSE/	AS	ON	D	EFE	NSI	VE S	TAT	ISTI	ICS															
							T/	ACKL	ES			IN	TERC	EPT	ION	S							ST			MI	SC
YEAR	TEAM	GP	GS	TK	S	Α	TFL	YDS	SK	YDS	QBH	NO	YDS	LG	TD	PD	FF	FR	TD	YDS	ΤK	S	Α	FF	FR	S	Α
2017	Vikings	2	0	0	0	0	0	0	0.0	0.0	0	0	0	0	0	0	0	0	0	0	1	0	1	0	0	0	0
2019	Vikings	2	2	13	9	4	0	0	0.0	0.0	1	0	0	0	0	0	0	0	0	0	0	0	0	0	0	0	0
2023	Packers	2	0	5	4	1	0	0	0.0	0.0	0	0	0	0	0	0	0	0	0	0	1	1	0	0	1	0	0
NFL TO	OTALS	6	2	18	13	5	0	0	0.0	0.0	1	0	0	0	0	0	0	0	0	0	2	1	1	0	1	0	0

### SINGLE-GAME HIGHS: DEFENSIVE

13 vs. Detroit Lions, Nov 08, 2020

12 vs. Chicago Bears, Dec 29, 2019

Solo Tackles 8 vs. Detroit Lions, Nov 08, 2020 7 vs. Chicago Bears, Dec 29, 2019

.1 more at 7.

Sacks

2.0 vs. Oakland Raiders, Sep 22, 2019 1.0 at Buffalo Bills, Oct 30, 2022

...5 more at 1.0.

Passes Defensed 2 at New Orleans Saints, Dec 25, 2020 1 vs. Kansas City Chiefs, Oct 03, 2021

...6 more at 1.

Forced Fumbles 1 vs. Green Bay Packers, Sep 13, 2020 **Fumble Recoveries** 1 at Green Bay Packers, Nov 01, 2020

1 vs. Atlanta Falcons, Oct 18, 2020 3 at Detroit Lions, Dec 23, 2018 Tackles For Loss

2 at Detroit Lions, Jan 03, 2021

...3 more at 2. SINGLE-GAME HIGHS - POSTSEASON: DEFENSIVE

Total Tackles 10 at San Francisco 49ers, Jan 11, 2020 5 at Dallas Cowbovs, Jan 14, 2024

7 at San Francisco 49ers, Jan 11, 2020 Solo Tackles 4 at Dallas Cowboys, Jan 14, 2024

## 2023 GXG REGULAR SEASON (PACKERS)

DATE OPPONENT	P/S	TK S	A SK	YDS	INT	PD	FF	FR
09/10 at Bears	Р	2 0	2 0.0	0.0	0	0	0	0
09/17 at Falcons	Р	0 0	0.0	0.0	0	0	0	0
09/24 Saints	Р	1.1	0.0	0.0	0	0	0	0
09/28 Lions	Р	3 2	1 0.0	0.0	0	0	0	0
10/09 at Raiders	Р	7 3	4 0.0	0.0	0	0	0	0
10/22 at Broncos	Р	1 0	1 0.0	0.0	0	0	0	0
10/29 Vikings	Р	0 0	0.0	0.0	0	0	0	0
11/05 Rams	Р	1.1	0.0	0.0	0	0	0	0
11/12 at Steelers	Р	0 0	0.0	0.0	0	0	0	0
11/19 Chargers	Р	0 0	0.0	0.0	0	0	0	0
11/23 at Lions	Р	0 0	0.0	0.0	0	0	0	0
12/03 Chiefs	Р	0 0	0.0	0.0	0	0	0	0
12/11 at Giants	Р	1.1	0.0	0.0	0	0	0	0
12/17 Buccaneers	Р	0 0	0.0	0.0	0	0	0	0
12/24 at Panthers	Р	0 0	0.0	0.0	0	0	0	0
12/31 at Vikings	Р	4 1	3 0.0	0.0	0	0	0	0
01/07 Bears	Р	0 0	0.0	0.0	0	0	0	0
2023 TOTALS	17-0	20 9	11 0.0	0.0	0	0	0	0

### 2023 GXG POSTSEASON (PACKERS)

DATE OPPONENT	P/S	TK S	A SK	YDS	INT	PD	FF	FR
01/14 at Cowboys	Р	5 4	1 0.0	0.0	0	0	0	0
01/20 at 49ers	Р	0 0	0.0	0.0	0	0	0	0
2023 TOTALS	2-0	5 4	1 0.0	0.0	0	0	0	0

Interceptions 1 vs. Kansas City Chiefs, Oct 03, 2021

1 vs. Detroit Lions, Nov 08, 2020

...2 more at 1.

Interception Return Yards 16 vs. Detroit Lions, Nov 08, 2020

7 vs. Kansas City Chiefs, Oct 03, 2021

...1 more at 7. 3 at Detroit Lions, Nov 06, 2022 Special Teams Tackles

2 at Minnesota Vikings, Dec 31, 2023

...8 more at 2.

Special Teams Forced Fumbles

Longest Opp Fumble Return

1 vs. Cincinnati Bengals, Dec 17, 2017 Special Teams Fumble Recoveries 1 vs. Denver Broncos, Nov 17, 2019 4 at Green Bay Packers, Nov 01, 2020

3 vs. Atlanta Falcons, Oct 18, 2020

1 vs. New Orleans Saints, Jan 14, 2018 Special Teams Tackles

Ht: 6-4 | Wt: 273 | Born: December 21, 2000 | NFL Games Played/Started: 17/0 | Acquired: D4-23

- Appeared in 40 games with 36 starts in four seasons with the Tigers, finishing his career with 152 tackles (91 solo), 30 tackles for a loss, 15 sacks, 23 QB hurries, six passes defensed, three forced fumbles and three fumble recoveries. Earned third-team All-Southeastern Conference honors from *Phil Steele's College Football* as a senior in 2022 after recording
- career highs in sacks (six), tackles for a loss (11½) and OB hits (10).
  Started all 13 games as a junior in 2021 and earned All-SEC honorable mention from Pro Football Focus after posting a career-
- high 61 tackles (34 solo) along with five sacks and 8½ tackles for a loss.

  Was named to the SEC All-Freshman team in 2020, finishing the season with 42 tackles (19 solo) and a team-high 9½ tackles for a loss (No. 3 in the conference).
- Selected by the Packers in the fourth round (No. 116 overall) of the 2023 NFL Draft, the fifth defensive lineman to be drafted by
- Green Bay out of Auburn in team history.

  Earned first-team all-state honors at Archer High School (Lawrenceville, Ga.), where he helped the Tigers advance to the Class 7A state semifinals

2023 SEASON: Played in all 17 games and registered 17 tackles (10 solo), a half-sack, a tackle for a loss and two quarterback 2023 SEASUN: Played in all 1/ games and registered 1/ fackles (10 solo), a half-sack, a tackle for a loss and two quarterback hits... Appeared in both postseason contests, recording three tackles (one solo) and a quarterback hit on defense and added a blocked field goal on special teams... At Chicago (Sept. 10): Played 36 snaps on defense and recorded a solo tackle in his NFL debut... At Allanta (Sept. 17): Played 36 defensive snaps... Vs. Devo (Treans (Sept. 24): Played 10 defensive snaps... Vs. Detroit (Sept. 28): Played 19 anaps on defense, recording a career-high four tackles (two solo), his first career tackle for a loss and his first career quarterback hit. Tackled RB David Montgomery for a loss of 2 yards, forcing third-and-long and a timeout by Detroit in the fourth quarter... At Las Vegas (Oct. 9): Appeared on 16 defensive snaps, recording an assisted tackle when he helped LB De Vondre Campbell take down RB Alexander Mattison for no gain in the fourth quarter. Also appeared on one special teams play. Vs. 1.8 Rams (Nov. 5): Played 15. Spans on defense and three on special teams play. one special teams play...Vs. L.A. Rams (Nov. 5): Played 15 snaps on defense and three on special teams, recording a tackle on defense. His lone tackle of the game came on fourth-and-2 when he stopped RB Royce Freeman for no gain and forced a turnover on downs by the Rams in the fourth quarter...At Pittsburgh (Nov. 12): Played 10 snaps on defense and five on special teams...Vs. L.A. Chargers (Nov. 19): Logged five snaps on defense and four on special teams...Ws. LA. Chargers (Nov. 19): Logged five snaps on defense and two on special teams...Vs. Chargers (Nov. 19): Logged five snaps on defense and two on special teams...Vs. Chargers (Nov. 19): Logged five snaps on defense and two on special teams...Vs. Chargers (Nov. 19): Logged five snaps on defense and three on special teams...At N.Y. Chargers (Nov. 19): Logged five snaps on defense and three on special teams...At N.Y. Chargers (Nov. 19): Logged five snaps on defense and three on special teams...At N.Y. Chargers (Nov. 19): Logged five snaps on defense and three on special teams...At N.Y. Chargers (Nov. 19): Logged five snaps on defense and three on special teams...At N.Y. Chargers (Nov. 19): Logged five snaps on defense and three on special teams...At N.Y. Chargers (Nov. 19): Logged five snaps on defense and three on special teams...At N.Y. Chargers (Nov. 19): Logged five snaps on defense and three on special teams...At N.Y. Chargers (Nov. 19): Logged five snaps on defense and three on special teams...At N.Y. Chargers (Nov. 19): Logged five snaps on defense and three on special teams...At N.Y. Chargers (Nov. 19): Logged five snaps on defense and three on special teams...At N.Y. Chargers (Nov. 19): Logged five snaps on defense and three on special teams...At N.Y. Chargers (Nov. 19): Logged five snaps on defense and three on special teams...At N.Y. Chargers (Nov. 19): Logged five snaps on defense and three on special teams...At N.Y. Chargers (Nov. 19): Logged five snaps on defense and three on special teams...At N.Y. Chargers (Nov. 19): Logged five snaps on defense and three on special teams (Nov. 19): Logged five snaps on defense and three on special teams (Nov. 19): Logged five snaps (Nov. 19): L (Dec. 11): Played on seven snaps on défense, recording two tackles (both solo). Also appeared on nine plays on special teams...Vs. Tampa Bay (Dec. 17): Appeared on 15 defensive snaps, recording a tackle (solo). Also saw action on six special teams plays...At Tampa Bay (Dec. 17): Appeared on 15 defensive snaps, recording à tackle (solo). Also saw action on six special teams plays... At Carolina (Dec. 24): Logged eight snaps on defense and four on special teams, recording an assisted tackle on defense... At Minnesota (Dec. 31): Played 10 snaps on defense, recording an assisted tackle, a half-sack and a quarterback hit. Split his first career sack with LB Isaiah McDuffie when they took down OB Jaren Hall for a loss of 10 yards in the second quarter to help hold the Vikings to a field goal two plays later. Also played five snaps on special teams...Vs. Chicago... Vs. Contago Ain. 7): Logged nine snaps on defense, recording a solo tackle when he stopped RB Khalil Herbert for no gain on second-and-7 on the final play of the third quarter. Also played five snaps on special teams... At Dallas (NFC Wild Card, Jan. 14): Played 34 snaps on defense, recording three tackles (one solo). Also played five snaps on special teams... At San Francisco (NFC Divisional, Jan. 20): Logged eight snaps on defense, recording a quarterback hit on an incomplete pass by OB Brock Purdy intended for RB Christian McCaffrey late in the third quarter. Played nine snaps on special teams and blocked a 48-yard field-goal attempt by K Jake Moody at the end of the first half, the first blocked field goal by a Packer in the postseason since DL Datone Jones vs. Dallas on Jan. 11, 2015.

COLE	Y WOOD	EN'S NFL F	REGU	ILA	\R-	SE	AS	ON E	EFI	ENSI	VE S	ТА	TIST	IC:	5												
							T	ACKL	ES			IN	TERC	EPT	TION	S							ST	_	-	VIIS	C
YEAR	TEAM	GP	GS	TK	S	Α	TFL	YDS	SK	YDS	QBH	NO	YDS	LG	TD	PD	FF	FR	TD	YDS	TK	S	Α	FF F	R	S	Ā
2023	Packers	17	0	17	10	7	1	2	0.5	5.0	2	0	0	0	0	0	0	0	0	0	0	0	0	0	0	0 (	0
NFL T	OTALS	17	0	17	10	7	1	2	0.5	5.0	2	0	0	0	0	0	0	0	0	0	0	0	0	0	0	0	0

COLE	Y WOOD	EN'S NFL P	OST	SE	A	80	N D	EFE	NSI	VE S	TAT	IST	ICS													
							Ţ	ACKL	ES.			IN	ITERC	EPT	101	IS						S	T		MI	SC
YEAR	TEAM	GP	GS	TK	S	Α	TFL	YDS	SK	YDS	QBH	NO	YDS	LG	TD	PD	FF	FR 1	D YD	ST	K	S	FF	FR	S	Α
2023	Packers	2	0	3	1	2	0	0	0.0	0.0	1	0	0	0	0	0	0	0	0	0	0	0 0	0	0	0	0
NFL TO	OTALS	2	0	3	1	2	0	0	0.0	0.0	1	0	0	0	0	0	0	0	0	0	0	0 0	0	0	0	0

Tackles For Loss

## SINGLE-GAME HIGHS: DEFENSIVE

Total Tackles 4 vs. Detroit Lions, Sep 28, 2023 3 at Denver Broncos, Oct 22, 2023 Solo Tackles 2 at New York Giants, Dec 11, 2023

2 at Denver Broncos, Oct 22, 2023

..1 more at 2

SINGLE-GAME HIGHS - POSTSEASON: DEFENSIVE

Total Tackles 3 at Dallas Cowboys, Jan 14, 2024

PLAYERS

1 vs. Detroit Lions, Sep 28, 2023

## 2023 GXG REGULAR SEASON (PACKERS)

DATE OPPONENT	P/S	TK	S	Α	SK	YDS	INT	PD	FF	FR
09/10 at Bears	Р	1	1	0	0.0	0.0	0	0	0	0
09/17 at Falcons	P	0	0	0	0.0	0.0	0	0	0	0
09/24 Saints	Р	0	0	0	0.0	0.0	0	0	0	0
09/28 Lions	Р	4	2	2	0.0	0.0	0	0	0	0
10/09 at Raiders	Р	1	0	1	0.0	0.0	0	0	0	0
10/22 at Broncos	P	3	2	1	0.0	0.0	0	0	0	0
10/29 Vikings	Р	1	0	1	0.0	0.0	0	0	0	0
11/05 Rams	Р	1	1	0	0.0	0.0	0	0	0	0
11/12 at Steelers	Р	0	0	0	0.0	0.0	0	0	0	0
11/19 Chargers	Р	0	0	0	0.0	0.0	0	0	0	0
11/23 at Lions	Р	0	0	0	0.0	0.0	0	0	0	0
12/03 Chiefs	Р	0	0	0	0.0	0.0	0	0	0	0
12/11 at Giants	Р	2	2	0	0.0	0.0	0	0	0	0
12/17 Buccaneers	Р	1	1	0	0.0	0.0	0	0	0	0
12/24 at Panthers	Р	1	0	1	0.0	0.0	0	0	0	0
12/31 at Vikings	Р	1	0	1	0.5	5.0	0	0	0	0
01/07 Bears	Р	1	1	0	0.0	0.0	0	0	0	0
2023 TOTALS	17-0	17	10	7	0.5	5.0	0	0	0	0
2023 GXG POSTS	SEASON	(PA	CK	Œ	RS	)				

DATE OPPONENT	P/S	TK	S	Α	SK	YDS	INT	PD	FF	FR	
01/14 at Cowboys	Р	3	1	2	0.0	0.0	0	0	0	0	
01/20 at 49ers	Р	0	0	0	0.0	0.0	0	0	0	0	
2023 TOTALS	2-0	3	1	2	0.0	0.0	0	0	0	0	

AT A CLANCE

- Appeared in 16 games as a rookie and recorded 15 tackles (eight solo), 1½ sacks, three QB hits, a pass defensed and a forced fumble
- Was one of two rookie defensive linemen (Dallas DE Sam Williams) to record at least one sack, one forced fumble and three QB hits in 2022 (Stathead.com).
- Earned second-team All-America honors from The Associated Press, first-team All-SEC recognition from the coaches and second-team AP All-SEC honors in 2021.
- Was part of a Georgia defense that ranked No. 1 in the country in 2021 in points allowed (10.2 ppg) and helped the Bulldogs win their first national championship since 1980
- win their first national championship since 1980.

  Attended Towers High School (Decatur, Ga.) and earned Class 3A all-state honors as a senior in 2016 from the *Atlanta Journal-Constitution* and the Georgia Sportswriters Association.

2023 SEASON: Played in all 17 games with five starts and recorded a career-high 36 tackles (18 solo), 5.5 sacks, six tackles for a loss, 11 quarterback hits and a fumble recovery... Tied for No. 4 on the team in tackles for a loss... Ranked No. 4 on the team in sacks and quarterback hits....Appeared in both postseason contests with one start and recorded two tackles (both solo)...At Chicago (Sept. 10): Played 30 defensive snaps while recording three tackles (two solo), 1.5 sacks (career high) and two tackles for a loss (career high). Sacked GB Justin Fields for an 11-yard loss on first down that led to a three-and-out by Chicago. Split another sack with DL Kenny Clark, who forced a fumble by Fields on the play that was recovered by CB Rasul Douglas. Collected his second TFL when he brought down Fields for a 1-yard loss on a first-down rush in the fourth quarter... At Allante, 69pt. 17): Played 48 snaps on defense, recording three tackles (all assisted)...Vs. New Orleans (Sept. 24): Started and played 27 snaps on defense, recording two tackles (one solo)...Vs. Detroit (Sept. 28): Started and played 44 defensive snaps, recording a career-high four tackles (career-high) and a quarterback hit. Sacked GB Jared Goff for a loss of 10 yards on third-and-long to force the Lions to punt in the fourth quarter. Also tackled RB David Montgomery for a loss of 4 yards on a second-and-goal play... At Las Vegas (Oct. 9): Appeared on 33 defensive snaps, recording an assisted tackle. Teamed up with DL Kenny Clark on third-and-long to stop RB Ameer Abdullah short of the first down and Las Vegas missed the field goal on fourth down. Also saw action on one special teams play... At Denver (Oct. 22): Played 10 defensive plays and recorded two tackles (one solo) before a knee injury suffered in the second quarter sidelined him for the remainder of the game. On third-and-long, held RB Jaleel McLaughlin to a 1-yard gain on a pass from QB Russell Wilson to force fourth down and hold Denver to a field goal on its first drive of the gene in

DEVO	NTE WY	ATT'S NFL R	EGUI	LAF	R-SI	EAS	ON I	DEF	ENS	IVE S	STA	TIST	ГІС	S												
						T/	ACKLI	S			IN	TERC	EP1	TION	IS							ST			MI	SC
YEAR	TEAM	GP	GS TK	S	Α	TFL	YDS	SK	YDS	QBH	NO	YDS	LG	TD	PD	FF	FR	TD	YDS	ΤK	S	Α	FF	FR	S	Α
2022	Packers	16	0 15	8	7	0	0	1.5	6.5	3	0	0	0	0	1	1	0	0	0	0	0	0	0	0	0	0
2023	Packers	17	5 36	18	18	6	37	5.5	35.5	11	0	0	0	0	0	0	1	0	0	0	0	0	0	0	0	0
NFL TO	OTALS	33	5 51	26	25	6	37	7.0	42.0	14	0	0	0	0	1	1	1	0	0	0	0	0	0	0	0	0

DEVO	NTE WY	ATT'S NFL	POS	TS	ΕÆ	S	ON	DEF	ENS	IVE	STA	TIS	TICS														
							T	ACKL	ES.			IN	TERC	EPT	101	S							ST			MI	SC
YEAR	TEAM	GP	GS	TK	S	Α	TFL	YDS	SK	YDS	QBH	NO	YDS	LG	TD	PD	FF	FR	TD	YDS	TK	S	Α	FF	FR	S	Α
2023	Packers	2	1	2	2	0	0	0	0.0	0.0	0	0	0	0	0	0	0	0	0	0	0	0	0	0	0	0	0
NFL TO	OTALS	2	1	2	2	0	0	0	0.0	0.0	0	0	0	0	0	0	0	0	0	0	0	0	0	0	0	0	0

### SINGLE-GAME HIGHS: DEFENSIVE

Total Tackles 4 at New York Giants, Dec 11, 2023 4 vs. Detroit Lions, Sep 28, 2023 Solo Tackles

4 at New York Giants, Dec 11, 2023 3 vs. Tampa Bay Buccaneers, Dec 17, 2023

Sacks

3 vs. Tarripa Bay buccarreers, Dec 17 ...1 more at 3. 1.5 at Chicago Bears, Sep 10, 2023 1.0 vs. Chicago Bears, Jan 07, 2024 ...3 more at 1.0.

Passes Defensed 1 at Detroit Lions, Nov 06, 2022

## SINGLE-GAME HIGHS - POSTSEASON: DEFENSIVE

1 at Dallas Cowboys, Jan 14, 2024 Solo Tackles

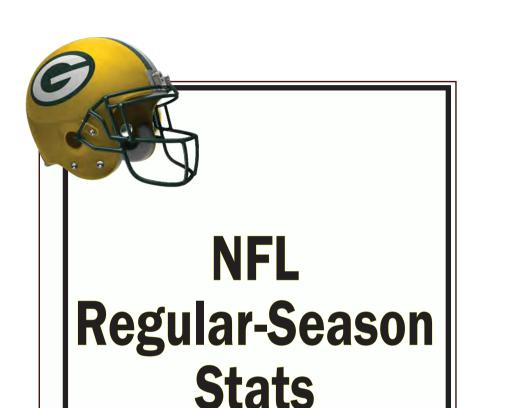
## 2023 GXG REGULAR SEASON (PACKERS)

DATE OPPONENT	P/S	TK	S	Α	SK	YDS	INT	PD	FF	FR
09/10 at Bears	Р	3	2	1	1.5	11.0	0	0	0	0
09/17 at Falcons	P	3	0	3	0.0	0.0	0	0	0	0
09/24 Saints	S	2	1	1	0.0	0.0	0	0	0	0
09/28 Lions	S	4	3	1	1.0	10.0	0	0	0	0
10/09 at Raiders	Р	1	0	1	0.0	0.0	0	0	0	0
10/22 at Broncos	Р	2	1	1	0.0	0.0	0	0	0	0
10/29 Vikings	Р	1	1	0	0.0	0.0	0	0	0	1
11/05 Rams	Р	2	0	2	0.0	0.0	0	0	0	0
11/12 at Steelers	Р	2	0	2	0.0	0.0	0	0	0	0
11/19 Chargers	Р	1	1	0	0.0	0.0	0	0	0	0
11/23 at Lions	S	1	1	0	0.0	0.0	0	0	0	0
12/03 Chiefs	Р	1	0	1	0.5	2.5	0	0	0	0
12/11 at Giants	Р	4	4	0	0.0	0.0	0	0	0	0
12/17 Buccaneers	Р	3	3	0	1.0	0.0	0	0	0	0
12/24 at Panthers	S	3	0	3	0.0	0.0	0	0	0	0
12/31 at Vikings	Р	2	0	2	0.5	4.0	0	0	0	0
01/07 Bears	S	1	1	0	1.0	8.0	0	0	0	0
2023 TOTALS	17-5	36	18	18	5.5	35.5	0	0	0	1

### 2023 GXG POSTSEASON (PACKERS)

DATE OPPONENT	P/S	TK	S	Α	SK	YDS	INT	PD	FF	FR
01/14 at Cowboys	Р	1	1	0	0.0	0.0	0	0	0	0
01/20 at 49ers	S	1	1	0	0.0	0.0	0	0	0	0
2023 TOTALS	2-1	2	2	0	0.0	0.0	0	0	0	0

1 at Dallas Cowboys, Jan 14, 2024





# **2023 REGULAR-SEASON LEAGUE STATISTICS**

AFC .	/ TAKEAWAYS, GIVEAW	AYS						
		TA	KEAW	AYS	G:	EVEAV	WAYS	Net
Rank	Team	Int :	Fum	Total	Int	Fum	Total	Diff
1)	Baltimore	18	13	31	7	12	19	= +12
2)	Pittsburgh	16	11	27	9	7	16	= +11
3t)	Cincinnati	17	9	26	14		16	= +10
3t)	Houston	14	10	24	8	6	14	= +10
5)	Denver	11	15	26	9	13	22	= +4
6t)	Buffalo	18	12	30	18	10	28	= +2
6t)	Indianapolis	15	9	24	10	12	22	= +2
6t)	Miami	15	12	27	15	10	25	= +2
9)	L.A. Chargers	9	12	21	8	13	21	= 0
10)	Las Vegas	13	9	22	18	6	24	= -2
11)	Jacksonville	16	11	27	14	16	30	= -3
12t)	N.Y. Jets	17	10	27	15	18	33	= -6
12t)	Tennessee	6	8	14	11	9	20	= -6
14)	Cleveland	18	10	28	23	14	37	= -9
15t)	Kansas City	8	9	17	17	11	28	= -11
15t)	New England	10	8	18	21	8	29	= -11
	Totals	221	168	389	217	167	384	= +5

## NFC / TAKEAWAYS, GIVEAWAYS

MIC ,	IMCEANAID, GIVEAN	110							
		TAI	KEAW	IAYS	G:	IVEA	NAYS	1	Net
Rank	Team	Int I	Fum	Total	Int	Fum	Total	1	Diff
1)	N.Y. Giants	18	13	31	12	7	19	=	+12
2)	New Orleans	18	11	. 29	11	7	18	=	+11
3t)	Dallas	17	9	26	10	6	16	=	+10
3t)	San Francisco	22	6	28	12	6	18	=	+10
5)	Tampa Bay	13	13	26	10	8	18	=	+8
6)	Chicago	22	6	28	15	10	25	=	+3
7)	Seattle	11	8	19	12	5	17	=	+2
8t)	Detroit	16	7	23	12	11	23	=	0
8t)	Green Bay	7	11	. 18	11	7	18	=	0
10)	Arizona	11	6		12	6	18	=	-1
11)	L.A. Rams	10	5		13	5	18	=	-3
12)	Carolina	8	3		10	10	20	=	-9
13)	Philadelphia	9	9		16	12	28	=	-10
14t)	Atlanta	8	8	16	17	11	28	=	-12
14t)	Minnesota	11	11		19	15	34	=	-12
16)	Washington	8	10	18	21	11	32	=	-14
	Totals	209	136	345	213	137	350	=	-5

NFL ,	/ TAKEAWAYS, GIVEAW	AYS							
		TAI	KEAW	AYS	G:	IVEA	WAYS	1	let
	Team			Total			Total		oiff
1t)	Baltimore	18	13		7	12	19		+12
1t)	N.Y. Giants	18	13	31	12	7	19	=	+12
3t)	Pittsburgh	16	11		9	7	16		+11
3t)	New Orleans	18	11		11	7	18		+11
5t)	Cincinnati	17	9		14	2	16		+10
5t)	Houston	14	10		8	6	14		+10
5t)	Dallas	17	9		10	6	16		+10
5t)	San Francisco	22	6		12	6	18	=	+10
9)	Tampa Bay	13	13		10	8	18	=	+8
10)	Denver	11	15		9	13	22	=	+4
11)	Chicago	22	6		15	10	25	=	+3
	Buffalo	18	12		18	10	28	=	+2
	Indianapolis	15	9		10	12	22	=	+2
	Miami	15	12		15	10	25	=	+2
	Seattle	11	8		12	5	17	=	+2
	L.A. Chargers	9	12		8	13	21	=	0
	Detroit	16	7		12	11	23	=	0
	Green Bay	7	11		11	7	18	=	0
19)	Arizona	11	6		12	6	18	=	-1
20)	Las Vegas	13	9		18	6	24	=	-2
	Jacksonville	16	11		14	16	30	=	-3
	L.A. Rams	10	5		13	5	18	=	-3
	N.Y. Jets	17	10		15	18	33	=	-6
23t)	Tennessee	6	8		11	9	20	=	-6
	Cleveland	18	10		23	14	37	=	-9
	Carolina	8	3		10	10	20	=	-9
27)	Philadelphia	9	9		16	12	28		-10
	Kansas City	8	9		17	11	28		-11
	New England	10	8		21	8	29		-11
	Atlanta	8	8		17	11	28		-12
	Minnesota	11	11		19	15	34		-12
32)	Washington	8	10		21	11	32		-14
	Totals	430	304	734	430	304	734	=	0

#### AFC / SINGLE-GAME HIGHS / PLAYERS

```
Most Points-- 24, Achane, Miami vs. Denv., 9/24, (4 td, 0 fg, 0 xp, 0 2pt)
Most Points-- 24, Mostert, Miami vs. Denv., 9/24, (4 td, 0 fg, 0 xp, 0 2pt)
Passing Yards- 470, Stroud, Hou. vs. T.B., 11/5, (30-42, 470, 5 td, 0 int).

Longest Pass- 86, Rudolph, Pitt. vs. Cin., 12/23, (to Pickens, George, td)
Passing Touchdowns-- 5, Stroud, Hou. vs. T.B., 11/5, (30-42, 470, 5 td, 0 int)
Passing Touchdowns-- 5, Jackson, Balt. vs. Miami, 12/31, (18-21, 321, 5 td, 0 int)
Rushing Yards-- 203, Achane, Miami vs. Denv., 9/24, (18-203, 2 td)
Rushing Attempts-- 37, Bre. Hall, NY-J at N.E., 1/7, (37-178, 1 td)
Longest Rush-- 83, Bre. Hall, NY-J vs. Buff., 9/11 (OT)
Longest Rush-- 76, Achane, Miami vs. NY-G, 10/8, td
Receptions- 18, K. Allen, LA-C at Minn., 9/24, (18-215, 0 td)
Recelving Yards- 265, Cooper, Clev. at Hou., 12/24, (11-265, 2 td)
Kickoff Return Yards- 174, Pierce, Hou. vs. Clev., 12/24, (5-174, 1 td)
Kickoff Returns -- 5, (3 times in Non-Overtime Games)
Longest Kickoff Return-- 99, Mims, Denv. at Miami, 9/24, td
Punt Return Yards-- 104, D. Davis, LA-C at NY-J, 11/6, (3-104, 4 fc, 1 td)
Punt Returns - 6. (3 times in Non-Overtime Games)
Longest Punt Return - 96. Harty, Buff. at Miami, 1/7, td
Interceptions - 3, Whitehead, NY-J vs. Buff., 9/11 (07), (3-0, 0 td)
Interceptions -- 2, (11 times in Non-Overtime Games)
Longest Interception Return -- 99, Holland, Miami at NY-J, 11/24, td
Sacks-- 6.0, Mack, LA-C vs. L.V., 10/1
Sorimmage Yards-- 265, Cooper, Clev. at Hou., 12/24, (Rush 0-0, Rec 11-265)
Longest Punt-- 83, A. Cole, L.V. vs. Minn., 12/10
Longest Punt-- 83, Scott, LA-C vs. Denv., 12/10
Punts-- 11, Morstead, NY-J at NY-G, 10/29 (OT), (11-529,
Punts-- 10, Robbins, Cin. at Clev., 9/10, (10-409, 40.9)
Field Goals Made-- 6, Tucker, Balt. at Tenn., 10/15, (6-6, 41 lg)
Field Goals Made-- 6, Butker, K.C. vs. Cin., 12/31, (6-6, 54 lg)
Longest Field Goal-- 60, Butker, K.C. vs. Denv., 10/12
```

#### NFC / SINGLE-GAME HIGHS / PLAYERS

```
Most Points-- 24, McCaffrey, S.F. vs. Ariz., 10/1, (4 td, 0 fg, 0 xp, 0 2pt) Passing Yards-- 411, Mullens, Minn. vs. Det., 12/24, (22-36, 411, 2 td, 4 int) Longest Pass-- 92, Prescott, Dal. vs. Det., 12/30, (to Lamb, CeeDee, td) Passing Touchdowns-- 5, Goff, Det. vs. Denv., 12/16, (24-34, 278, 5 td, 0 int) Rushing Ards-- 175, Swift, Phil. vs. Minn., 9/14, (28-175, 1 td) Rushing Attempts-- 36, S. Barkley, NY-G vs. NY-J, 10/29 (OT), (36-128, 0 td) Rushing Attempts-- 32, Montgomery, Det. at G.B., 9/28, (32-121, 3 td) Longest Rush-- 75, Montgomery, Det. at G.B., 9/28, (32-121, 3 td) Longest Rush-- 75, Montgomery, Det. at LA-C, 11/12, td
Receptions-- 15, Nacua, LA-R vs. S.F., 9/17, (15-147, 0 td)
Recesting Yards-- 230, Moore, Chi. at Wash., 10/5, (8-230, 3 td)
Kickoff Return Yards-- 166, Nwangyu, Minn. vs. G.B., 12/31, (6-166, 0 td)
Kickoff Returns-- 6, Nwangyu, Minn. vs. G.B., 12/31, (6-166, 0 td)
Longest Kickoff Return-- 66, Eskridge, Sea. vs. S.F., 11/23
Punt Returns-- 6, Olszewski, NY-G vs. NY-J, 10/29 (OT), (6-56, 2 fc, 0 td)
Punt Returns-- 6, Olszewski, NY-G vs. LA-R, 12/31, td
Longest Punt Return-- 94, Olszewski, NY-G vs. LA-R, 12/31, td
Longest Punt Return-- 94, Olszewski, NY-G vs. LA-R, 12/31, td
Longest Interception Return-- 102, Pinnock, NY-G at Miami, 10/8, td
Sacks-- 3.0, Morrow, Phil. vs. Wash., 10/1 (OT)
Sacks-- 3.0, Thibodeaux, NY-G vs. NY-J, 10/29 (OT)
Sacks-- 3.0, Thibodeaux, NY-G vs. NS-J, 10/29 (OT)
Sacks-- 3.0, Thibodeaux, NY-G vs. NY-J, 10/29 (
```

AFC .	/ LEADING SCORERS, NONKICKER	s					
Rank	Player, Team	TD R	lush	Rec	Ret	X2	Pts
1)	Mostert, Mia. (RB)	21	18		0	0	126
2)	J. Allen, Buf. (QB)	15	15	0	0	0	90
3)	Edwards, Bal. (RB)	13	13	0	0	1	80
4)	T. Hill, Mia. (WR)	13	0	13	0	0	78
5)	Etienne, Jac. (RB)	12	11		0	2	76
6)	Mixon, Cin. (RB)	12	9	3	0	1	74
7)	Henry, Ten. (RB)	12	12	0	0	0	72
8) 9t)	*Achane, Mia. (RB)	11 10	2	8	0	0	66 60
9t)	Meyers, L.V. (WR) Sutton, Den. (WR)	10	0	10	0	0	60
	J. Ford, Cle. (RB)	9	4	5	0	1	56
11+)	Bre Hall NV-J (RR)	9	5	4	0	1	56
13t)	Bre. Hall, NY-J (RB) Hunt, Cle. (RB)	9	9	0	0	0	54
13t)	Pacheco, K.C. (RB)	9	7	2	0	0	54
	N. Collins, Hou. (WR)	8	0	8	0	1	50
	Diggs, Buf. (WR)	8	0	8	0	1	50
	Ridley, Jac. (WR)	8	0	8	0	1	50
18t)	Adams, L.V. (WR)	8	0	8	0	0	48
18t)	Harris, Pit. (RB)	8	8	0	0	0	48
18t)	Taylor, Ind. (RB)	8	7	1	0	0	48
21t)	Davis, Buf. (WR)	7	0	7	0	1	44
21t)	Moss, Ind. (RB)	7	5	2	0	1	44
23t)	K. Allen, LA-C (WR)	7	0	7	0	0	42
23t)	Chase, Cin. (WR) *Dell, Hou. (WR)	7	0	7	0	0	42
23t)	*Dell, Hou. (WR)	7	0	7	0	0	42
23t)	Hopkins, Ten. (WR)	7	0	7	0	0	42
	*Rice, K.C. (WR)	7	0	7	0	0	42
28)	*Flowers, Bal. (WR)	6	1	5	0	1	38
	Andrews, Bal. (TE)	6	0	6	0	0	36
	Cook, Buf. (RB)	6	2	4	0	0	36
	Ekeler, LA-C (RB)	6 6	5 0	1	0	0	36
	Henry, N.E. (TE)	6	6	0	0	0	36 36
291)	Jacobs, L.V. (RB) Njoku, Cle. (TE)	6	0	6	0	0	36
250)	T Williams Don (DD)	5	3	2	0	2	34
36)	J. Williams, Den. (RB) Cooper, Cle. (WR) Elliott, N.E. (RB)	5	0	5	0	1	32
37t.)	Elliott. N.E. (RB)	5	3	2	0	0	30
37t.)	Higgins, Cin. (WR)	5	0	5	0	0	30
37t)	Higgins, Cin. (WR) Jackson, Bal. (QB)	5	5	0	0	ō	30
37t)	D. Johnson, Pit. (WR)	5	0	5	0	0	30
37t)	Kelce, K.C. (TE)	5	0	5	0	0	30
37t)	Likely, Bal. (TE)	5	0	5	0	0	30
	McKinnon, K.C. (RB)	5	1	4	0	0	30
	Pickens, Pit. (WR)	5	0	5	0	0	30
37t)	Schultz, Hou. (TE)	5	0	5	0	0	30
AFC ,	/ LEADING SCORERS, KICKERS						
Rank	Player, Team	PAT		FG	Pct	Long	Pts
1)	Tucker, Bal.	51/5	2 32	/37	.865	50	147
2)	Butker, K.C.	38/3	88 33	/35	.943	60	137
3)	Gay, Ind.	35/3	6 33	/41	.805	57	134
4)	J. Sanders, Mia.		9 24		.857	57	130
5)	Dicker, LA-C	35/3	35 31	/33	.939	55	128
6)	McManus, Jac.	35/3	35 30	/37	.811	56	125
7)	Hopkins, Cle.	24/2	26 33	/36	.917	58	123
8)	Bass, Buf.	49/5	0 24	/29	.828		121
9)	Zuerlein, NY-J			/38		55	120
10)	Lutz, Den.			/34		52	119
	McPherson, Cin.	40/4	10 26	/31	.839 .967		118
	Folk, Ten.	28/3	SU 29	/ 30		53	115
	Boswell, Pit.	27/2	8 29	/31	.935	57	114
14)	Carlson, L.V.	32/3	2 26	/ 30	.867	54	110
15)	Fairbairn, Hou. Patterson, DetCle.	21/2	22 27	/28	.964	54	102
16)	*Briand N F	91/9	22 27 14 16 25 16	/ 1g	.889	52 56	89 72
17) 18)	*Ryland, N.E.	10/1	1 C	/ 45	.640	45	28
19)	Ammendola, Hou. Seibert, NY-J-N.ONY-J	10/1	.1 6	/ 1 1	.667	34	28 4
20)	Ogunbowale, Hou.	0/	0 1	/ 1 1	.000	29	3
20,		٠,	- 1				,

NFC ,	/ LEADING SCORERS, NONKICKER Player, Team McCaffrey, S.F. (RB)	RS					
Rank	Player, Team McCaffrey, S.F. (RB)	TD I	Rush	Rec	Ret	X2	Pts
1)	McCaffrey, S.F. (RB)	21	14	7	0		
2)	K. Williams, LA-R (RB)	15	12	3	0	1	92
3)	Hurts, Phi. (QB)	15	14 12 15	0	0		90
4)	Hurts, Phi. (QB) Lamb, Dal. (WR)	14	14 12 15 2 13 0 5 10 0 6	12	0	1	86
5)	Montgomery, Det. (RB) Evans, T.B. (WR) Samuel, S.F. (WR) *Gibbs, Det. (RB)	13	13	0	0	1	80
6)	Evans T B (WR)	13	0	13	0	0	78
7)	Samuel S.F. (WR)	12	5	7	0	0	72
8)	*Gibbs Det (RB)	11	10	1	0	0	66
9)	*LaPorta, Det. (TE)	10	-0	1.0	0	2	64
	S. Barkley, NY-G (RB)	10	6	10	0	1	62
100)	thend on (ND)	10	0 6 <b>2</b> 0 0	8	0		62
12+1	*Reed, G.B. (WR)  *Addison, Min. (WR)  St. Brown, Det. (WR)  Robinson, Was. (RB)	10	_	10	0		60
126)	Ch Desert Dat (MD)	10	0	10	0		60
121	D. BIOWII, Dec. (WK)	9	5	4	0		56
14)	RODINSON, Was. (RB)	9	7		0		54
151)	Conner, Ariz (RB) Moore, Chi. (WR)	9		2			54
15t)	Moore, Cni. (WK)						
	Walker, Sea. (RB)	9	8	1	0	0	54
	R. White, T.B. (RB)	9	6	3	0	0	54
19)	Cooks, Dal. (WR) Doubs, G.B. (WR)	8	0	8	0	1	50
20t)	Doubs, G.B. (WR)	8	0	8	0	0	48
20t)	Metcalf, Sea. (WR)	8	0	8	0	0	48
20t)	*Robinson, Atl. (RB) Aiyuk, S.F. (WR)	8 8 8 7	4	4	0	0	48
23t)	Aiyuk, S.F. (WR)	7	0	7	0	0	42
23t)	A. Brown, Phi. (WR)	7	0	7	0	0	42
23t)	A. Brown, Phi. (WR) Kamara, N.O. (RB)	6	5	8 8 8 4 7 7 1	0 0 0 0 0	3	42
23t)	D. Smith, Phi. (WR)	7	0	7	0	0	42
27)	Dobbs, Ariz-Min. (QB)	6	6	0	0	2	40
28)	Pollard, Dal. (RB)	6	6	0	0	1	38
29t)	Hill, N.O. (QB)	6	4	2	0 0 0 0 0	0	36
29±)	Kittle, S.F. (TE)	6	0	6	0	0	36
29±)	Kmet, Chi. (TE)	6	0	6	0	0	36
29+1	*Nacua TA-P (WP)	6	0	6	0	0	36
20+1	Shaheed N O (WD)	6	0	5	1	0	36
20+1	Crift Dhi (DD)	6	-	1	0		36
250)	*Nacua, LA-R (WR) Shaheed, N.O. (WR) Swift, Phi. (RB) Lockett, Sea. (WR)		0		0	2	34
35)	Allgeier, Atl. (RB)	5	4	1	0	2	32
301)	Aligerer, Atl. (RB)	5	4	1	0	1	32
	Howell, Was. (QB)	5	5	0	U	1	
36E)	Kupp, LA-R (WR)	5	0	5	U	1	32
36t)	Olave, N.O. (WR)	5	0	5	0	1	32
40t)	Bland, Dal. (DB) Chark, Car. (WR) Ferguson, Dal. (TE) Foreman, Chi. (RB) Hockenson, Min. (TE)	5	0	0	5	0	30
40t)	Chark, Car. (WR)	5	0	5	0	0	30
40t)	Ferguson, Dal. (TE)	5	0	5	0	0	30
40t)	Foreman, Chi. (RB)	5	4	1	0	Ω	30
40t)	Hockenson, Min. (TE)	- 5				-	
			U	5	0	0	30
4Ut)	Hubbard, Car. (RB)	5	5	0	0	0	30
4Ut)	Jefferson, Min. (WR)	5	5	0	0		30 30
40t) 40t) 40t)	Jefferson, Min. (WR) McLaurin, Was. (WR)	5 5 5	5 0 0	0 5 4	0 0 0 1	0	30
40t) 40t) 40t) 40t)	Jefferson, Min. (WR) McLaurin, Was. (WR) J. Reynolds, Det. (WR)	5 5 5	5 0 0	5 0 5 4 5	0 0 0 1 0	0	30 30
40t) 40t) 40t) 40t)	Jefferson, Min. (WR) McLaurin, Was. (WR) J. Reynolds, Det. (WR)	5 5 5 5	5 0 0 0 5	5 0 5 4 5	0 0 0 1 0	0	30 30 30
40t) 40t) 40t) 40t) 40t)	Jefferson, Min. (WR) McLaurin, Was. (WR) J. Reynolds, Det. (WR) Ridder, Atl. (QB)	55555555555555555	0 0 4 0 0 0 5 0 0 6 6 4 4 0 0 0 0 5 0 0 4 5 5 0 0 0 0 5 5 1 1	5 1 0 5 5 0 5 5 1 5 0 5 4 4 5 0 4	0 0 0 1 0 0	0	30 30 30 30
40t) 40t) 40t) 40t) 40t) 40t)	Jefferson, Min. (WR) McLaurin, Was. (WR) J. Reynolds, Det. (WR) Ridder, Atl. (QB) Samuel, Was. (WR)	5 5 5 5 5 5 5 5	5 0 0 0 5 1	5 0 5 4 5 0 4 <b>5</b>	0 0 1 0 0 0	0	30 30 30 30 30
40t) 40t) 40t) 40t) 40t) 40t)	Jefferson, Min. (WR) McLaurin, Was. (WR) J. Reynolds, Det. (WR) Ridder, Atl. (QB)	5	1	4	0	0 0 0	30 30 30 30 30 30
40t) 40t) 40t) 40t) 40t) 40t) 40t)	Jefferson, Min. (WR) McLaurin, Was. (WR) J. Reynolds, Det. (WR) Ridder, Atl. (QB) Samuel, Was. (WR)	5 <b>5</b>	0	4 5	0	0 0 0 0 0	30 30 30 30 30 30 30
40t) 40t) 40t) 40t) 40t) 40t) MFC	Jefferson, Min. (WR) McLaurin, Was. (WR) J. Reynolds, Det. (WR) Ridder, Atl. (QB) Samuel, Was. (WR) Watson, G.B. (WR) LEADING SCORERS, KICKERS Player, Team	5 <b>5</b> PA'	1 0	4 5 FG	0 0	0 0 0 0 0	30 30 30 30 30 30 30
40t) 40t) 40t) 40t) 40t) 40t) MFC	Jefferson, Min. (WR) McLaurin, Was. (WR) J. Reynolds, Det. (WR) Ridder, Atl. (QB) Samuel, Was. (WR) Watson, G.B. (WR) LEADING SCORERS, KICKERS Player, Team	5 <b>5</b> PA'	1 0	4 5 FG	0 0	0 0 0 0 0	30 30 30 30 30 30 30
40t) 40t) 40t) 40t) 40t) 40t) MFC	Jefferson, Min. (WR) McLaurin, Was. (WR) J. Reynolds, Det. (WR) Ridder, Atl. (QB) Samuel, Was. (WR) Watson, G.B. (WR) LEADING SCORERS, KICKERS Player, Team	5 <b>5</b> PA'	1 0	4 5 FG	0 0	0 0 0 0 0	30 30 30 30 30 30 30
40t) 40t) 40t) 40t) 40t) 40t) NFC Rank 1) 2)	Jefferson, Min. (WR) McLaurin, Was. (WR) J. Reynolds, Det. (WR) Ridder, Atl. (QB) Samuel, Was. (WR) Watson, G.B. (WR)  / LEADING SCORERS, KICKERS Player, Team Aubrey, Dal. Myers, Sea. Santos, Chi.	5 <b>5</b> PA'	1 0	4 5 FG	0 0	0 0 0 0 0	30 30 30 30 30 30 30
40t) 40t) 40t) 40t) 40t) 40t) MFC Rank 1) 2) 3)	Jefferson, Min. (WR) McLaurin, Was. (WR) J. Reynolds, Det. (WR) Ridder, Atl. (QB) Samuel, Was. (WR) Watson, G.B. (WR)  / LEADING SCORERS, KICKERS Player, Team Aubrey, Dal. Myers, Sea. Santos, Chi.	5 <b>5</b> PA'	1 0	4 5 FG	0 0	0 0 0 0 0	30 30 30 30 30 30 30
40t) 40t) 40t) 40t) 40t) 40t) 40t) NFC Rank 1) 2) 3) 4)	Jefferson, Min. (WR) McLaurin, Was. (WR) J. Reynolds, Det. (WR) Ridder, Atl. (QB) Samuel, Was. (WR) Watson, G.B. (WR)  / LEADING SCORERS, KICKERS Player, Team Aubrey, Dal. Myers, Sea. Santos, Chi.	5 <b>5</b> PA'	1 0	4 5 FG	0 0	0 0 0 0 0	30 30 30 30 30 30 30
40t) 40t) 40t) 40t) 40t) 40t) MFC Rank 1) 2) 3) 4) 5) 6t)	Jefferson, Min. (WR) McLaurin, Was. (WR) J. Reynolds, Det. (WR) Ridder, Atl. (QB) Samuel, Was. (WR) Watson, G.B. (WR) LEADING SCORERS, KICKERS Player, Team Aubrey, Dal. Myers, Sea. Santos, Chi. Elliott, Phi. *Grupe, N.O.	5 <b>5</b> PA'	1 0	4 5 FG	0 0	0 0 0 0 0	30 30 30 30 30 30 30
40t) 40t) 40t) 40t) 40t) 40t) NFC Rank 1) 2) 3) 4) 5) 6t)	Jefferson, Min. (WR) McLaurin, Was. (WR) J. Reynolds, Det. (WR) Ridder, Atl. (QB) Samuel, Was. (WR) Watson, G.B. (WR)  / LEADING SCORERS, KICKERS Player, Team Aubrey, Dal. Myers, Sea. Santos, Chi. Elliott, Phi. *Grupe, N.O. Koo, Atl.	5 <b>5</b> PA'	1 0	4 5 FG	0 0	0 0 0 0 0	30 30 30 30 30 30 30
40t) 40t) 40t) 40t) 40t) 40t) NFC Rank 1) 2) 3) 4) 5) 6t)	Jefferson, Min. (WR) McLaurin, Was. (WR) J. Reynolds, Det. (WR) Ridder, Atl. (QB) Samuel, Was. (WR) Watson, G.B. (WR)  / LEADING SCORERS, KICKERS Player, Team Aubrey, Dal. Myers, Sea. Santos, Chi. Elliott, Phi. *Grupe, N.O. Koo, Atl.	5 <b>5</b> PA'	1 0	4 5 FG	0 0	0 0 0 0 0	30 30 30 30 30 30 30
40t) 40t) 40t) 40t) 40t) 40t) <b>NFC</b> Rank 1) 2) 3) 4) 5) 6t) 6t) 8)	Jefferson, Min. (WR) McLaurin, Was. (WR) J. Reynolds, Det. (WR) Ridder, Atl. (QB) Samuel, Was. (WR) Watson, G.B. (WR)  / LEADING SCORERS, KICKERS Player, Team Aubrey, Dal. Myers, Sea. Santos, Chi. Elliott, Phi. *Grupe, N.O. Koo, Atl. *Moody, S.F. McLaughlin, T.B.	5 <b>5</b> PA'	1 0	4 5 FG	0 0	0 0 0 0 0	30 30 30 30 30 30 30
40t) 40t) 40t) 40t) 40t) 40t) <b>NFC</b> Rank 1) 2) 3) 4) 5) 6t) 8)	Jefferson, Min. (WR) McLaurin, Was. (WR) J. Reynolds, Det. (WR) Ridder, Atl. (OB) Samuel, Was. (WR) Watson, G.B. (WR)  / LEADING SCORERS, KICKERS Player, Team Aubrey, Dal. Myers, Sea. Santos, Chi. Elliott, Phi. *Grupe, N.O. Koo, Atl. *Moody, S.F. McLaughlin, T.B. *Carlson, G.B.	5 <b>5</b> PA'	1 0	4 5 FG	0 0	0 0 0 0 0	30 30 30 30 30 30 30
40t) 40t) 40t) 40t) 40t) 40t) <b>NFC</b> Rank 1) 2) 3) 4) 5) 6t) 6t) 8)	Jefferson, Min. (WR) McLaurin, Was. (WR) J. Reynolds, Det. (WR) Ridder, Atl. (QB) Samuel, Was. (WR) Watson, G.B. (WR)  / LEADING SCORERS, KICKERS Player, Team Aubrey, Dal. Myers, Sea. Santos, Chi. Elliott, Phi. *Grupe, N.O. Koo, Atl. *Moody, S.F. McLaughlin, T.B. *Carlson, G.B. Joseph, Min.	5 <b>5</b> PA'	1 0	4 5 FG	0 0	0 0 0 0 0	30 30 30 30 30 30 30
40t) 40t) 40t) 40t) 40t) 40t) <b>NFC</b> Rank 1) 2) 3) 4) 5) 6t) 6t) 8) 9) 10)	Jefferson, Min. (WR) McLaurin, Was. (WR) J. Reynolds, Det. (WR) Ridder, Atl. (OB) Samuel, Was. (WR) Watson, G.B. (WR)  / LEADING SCORERS, KICKERS Player, Team Aubrey, Dal. Myers, Sea. Santos, Chi. Elliott, Phi. *Grupe, N.O. Koo, Atl. *Moody, S.F. McLaughlin, T.B. *Carlson, G.B. Joseph, Min. Prater, Ariz	5 <b>5</b> PA'	1 0	4 5 FG	0 0	0 0 0 0 0	30 30 30 30 30 30 30
40t) 40t) 40t) 40t) 40t) 40t) <b>NFC</b> Rank 1) 2) 3) 4) 5) 6t) 8) 9) 11) 12)	Jefferson, Min. (WR) McLaurin, Was. (WR) J. Reynolds, Det. (WR) Ridder, Atl. (QB) Samuel, Was. (WR) Watson, G.B. (WR)  LEADING SCORERS, KICKERS Player, Team Aubrey, Dal. Myers, Sea. Santos, Chi. Elliott, Phi. *Grupe, N.O. Koo, Atl. *Moody, S.F. McLaughlin, T.B. *Carlson, G.B. Joseph, Min. Prater, Ariz Pinieiro, Car.	5 <b>5</b> PA'	1 0	4 5 FG	0 0	0 0 0 0 0	30 30 30 30 30 30 30
40t) 40t) 40t) 40t) 40t) 40t) <b>NFC</b> Rank 1) 2) 3) 4) 5) 6t) 6t) 8) 9) 10) 112) 13)	Jefferson, Min. (WR) McLaurin, Was. (WR) J. Reynolds, Det. (WR) Ridder, Atl. (QB) Samuel, Was. (WR) Watson, G.B. (WR) Vatson, G.B. (WR)  / LEADING SCORERS, KICKERS Player, Team Aubrey, Dal. Myers, Sea. Santos, Chi. Elliott, Phi. *Grupe, N.O. Koo, Atl. *Moody, S.F. McLaughlin, T.B. *Carlson, G.B. Joseph, Min. Prater, Ariz Pineiro, Car. Slye, Was.	5 <b>5</b> PA'	1 0	4 5 FG	0 0	0 0 0 0 0	30 30 30 30 30 30 30
40t) 40t) 40t) 40t) 40t) 40t) 40t) 70 80t) 10 10 10 10 11 11 12 13 14 11 12 13 14 11 12 13 14 14 11 11 11 11 11 11 11 11 11 11 11	Jefferson, Min. (WR) McLaurin, Was. (WR) J. Reynolds, Det. (WR) Ridder, Atl. (QB) Samuel, Was. (WR) Watson, G.B. (WR)  LEADING SCORERS, KICKERS Player, Team Aubrey, Dal. Myers, Sea. Santos, Chi. Elliott, Phi. *Grupe, N.O. Koo, Atl. *Moody, S.F. McLaughlin, T.B. *Carlson, G.B. Joseph, Min. Prater, Ariz Plineiro, Car. Slye, Was. Havrisik, CleLA-R	5 <b>5</b> PA'	1 0	4 5 FG	0 0	0 0 0 0 0	30 30 30 30 30 30 30
40t) 40t) 40t) 40t) 40t) 40t) 40t) 40t)	Jefferson, Min. (WR) McLaurin, Was. (WR) J. Reynolds, Det. (WR) Ridder, Atl. (QB) Samuel, Was. (WR) Watson, G.B. (WR)  LEADING SCORERS, KICKERS Player, Team Aubrey, Dal. Myers, Sea. Santos, Chi. Elliott, Phi. *Grupe, N.O. Koo, Atl. *Moody, S.F. McLaughlin, T.B. *Carlson, G.B. Joseph, Min. Prater, Ariz Pineiro, Car. Slye, Was. Havrisik, CleLA-R Maher, LA-R	5 <b>5</b> PA'	1 0	4 5 FG	0 0	0 0 0 0 0	30 30 30 30 30 30 30
40t) 40t) 40t) 40t) 40t) 40t) 40t) 40t)	Jefferson, Min. (WR) McLaurin, Was. (WR) J. Reynolds, Det. (WR) Ridder, Atl. (QB) Samuel, Was. (WR) Watson, G.B. (WR)  LEADING SCORERS, KICKERS Player, Team Aubrey, Dal. Myers, Sea. Santos, Chi. Elliott, Phi. **Grupe, N.O. Koo, Atl. ***Moody, S.F. McLaughlin, T.B. **Carlson, G.B. Joseph, Min. Prater, Ariz Pineiro, Car. Slye, Was. Hayrisik, CleLA-R Maher, LA-R Gano, NY-G	5 5 49/! 33/: 31/: 45/: 40/: 33/: 34/: 32/: 17/: 32/: 19/:	1 0 52 36 33 35 33 35 46 30 40 30 28 32 21 33 29 39 27 38 24 22 25 35 19 22 15 15 17	4 5 FG /38 /42 /38 /32 /37 /25 /31 /33 /30 /33 /29 /24 /20 /23 /17	0 0 Pct .947 .833 .921 .938 .811 .865 .840 .935 .818 .848 .862 .792 .750 .739	0 0 0 0 0 55 55 61 57 53 54 62 56 61 52	30 30 30 30 30 30 30 30 30 20 157 138 136 135 123 123 123 120 115 108 89 64 64 44 44
40t) 40t) 40t) 40t) 40t) 40t) 40t) 40t)	Jefferson, Min. (WR) McLaurin, Was. (WR) J. Reynolds, Det. (WR) Ridder, Atl. (QB) Samuel, Was. (WR) Watson, G.B. (WR)  LEADING SCORERS, KICKERS Player, Team Aubrey, Dal. Myers, Sea. Santos, Chi. Elliott, Phi. **Grupe, N.O. Koo, Atl. ***Moody, S.F. McLaughlin, T.B. **Carlson, G.B. Joseph, Min. Prater, Ariz Pineiro, Car. Slye, Was. Hayrisik, CleLA-R Maher, LA-R Gano, NY-G	5 5 49/! 33/: 31/: 45/: 40/: 33/: 34/: 32/: 17/: 32/: 19/:	1 0 52 36 33 35 33 35 46 30 40 30 28 32 21 33 29 39 27 38 24 22 25 35 19 22 15 15 17	4 5 FG /38 /42 /38 /32 /37 /25 /31 /33 /30 /33 /29 /24 /20 /23 /17	0 0 Pct .947 .833 .921 .938 .811 .865 .840 .935 .818 .848 .862 .792 .750 .739	0 0 0 0 0 55 55 61 57 53 54 62 56 61 52	30 30 30 30 30 30 30 30 30 157 138 136 135 123 123 123 120 115 108 92 89 64 41
40t) 40t) 40t) 40t) 40t) 40t) 40t) 40t)	Jefferson, Min. (WR) McLaurin, Was. (WR) J. Reynolds, Det. (WR) Ridder, Atl. (QB) Samuel, Was. (WR) Watson, G.B. (WR)  LEADING SCORERS, KICKERS Player, Team Aubrey, Dal. Myers, Sea. Santos, Chi. Elliott, Phi. **Grupe, N.O. Koo, Atl. ***Moody, S.F. McLaughlin, T.B. **Carlson, G.B. Joseph, Min. Prater, Ariz Pineiro, Car. Slye, Was. Hayrisik, CleLA-R Maher, LA-R Gano, NY-G	5 5 49/! 33/: 31/: 45/: 40/: 33/: 34/: 32/: 17/: 32/: 19/:	1 0 52 36 33 35 34 30 40 30 28 32 46 30 29 39 27 38 24 20 25 35 19 22 15 15 17	4 5 FG /38 /42 /38 /32 /37 /25 /31 /33 /30 /33 /29 /24 /20 /23 /17	0 0 Pct .947 .833 .921 .938 .811 .865 .840 .935 .818 .848 .862 .792 .750 .739	0 0 0 0 0 55 55 61 57 53 54 62 56 61 52	30 30 30 30 30 30 30 30 30 157 138 136 135 123 123 123 120 115 108 92 89 64 41
40t) 40t) 40t) 40t) 40t) 40t) 40t) 40t)	Jefferson, Min. (WR) McLaurin, Was. (WR) J. Reynolds, Det. (WR) Ridder, Atl. (QB) Samuel, Was. (WR) Watson, G.B. (WR)  LEADING SCORERS, KICKERS Player, Team Aubrey, Dal. Myers, Sea. Santos, Chi. Elliott, Phi. **Grupe, N.O. Koo, Atl. ***Moody, S.F. McLaughlin, T.B. **Carlson, G.B. Joseph, Min. Prater, Ariz Pineiro, Car. Slye, Was. Hayrisik, CleLA-R Maher, LA-R Gano, NY-G	5 5 49/! 33/: 31/: 45/: 40/: 33/: 34/: 32/: 17/: 32/: 19/:	1 0 52 36 33 35 34 30 40 30 28 32 46 30 29 39 27 38 24 20 25 35 19 22 15 15 17	4 5 FG /38 /42 /38 /32 /37 /25 /31 /33 /30 /33 /29 /24 /20 /23 /17	0 0 Pct .947 .833 .921 .938 .811 .865 .840 .935 .818 .848 .862 .792 .750 .739	0 0 0 0 0 55 55 61 57 53 54 62 56 61 52	30 30 30 30 30 30 30 30 30 157 138 136 135 123 123 123 120 115 108 92 89 64 41
40t) 40t) 40t) 40t) 40t) 40t) 40t) MFC Rank 1) 2) 3) 4) 5) 6t) 6t) 8) 9) 11) 12) 13) 14t) 17t) 17t) 17t) 1919	Jefferson, Min. (WR) McLaurin, Was. (WR) J. Reynolds, Det. (WR) Ridder, Atl. (QB) Samuel, Was. (WR) Watson, G.B. (WR)  LEADING SCORERS, KICKERS Player, Team Aubrey, Dal. Myers, Sea. Santos, Chi. Elliott, Phi. *Grupe, N.O. Koo, Atl. *Moody, S.F. McLaughlin, T.B. *Carlson, G.B. Joseph, Min. Prater, Ariz Pineiro, Car. Slye, Mas. Havrisik, CleLA-R Maher, LA-R Gano, NY-G Badgley, Det. Bullock, NY-G Crosby, LA-R-NY-G Gillan, NY-G	5 5 49/! 33/: 31/: 45/: 40/: 33/: 34/: 32/: 17/: 32/: 19/:	1 0 52 36 33 35 34 30 40 30 28 32 46 30 29 39 27 38 24 20 25 35 19 22 15 15 17	4 5 FG /38 /42 /38 /32 /37 /25 /31 /33 /30 /33 /29 /24 /20 /23 /17	0 0 Pct .947 .833 .921 .938 .811 .865 .840 .935 .818 .848 .862 .792 .750 .739	0 0 0 0 0 55 55 61 57 53 54 62 56 61 52	30 30 30 30 30 30 30 30 30 157 138 136 123 123 120 106 92 864 44 41 25 25 21 3
40t) 40t) 40t) 40t) 40t) 40t) 40t) MFC Rank 1) 2) 3) 4) 5) 6t) 6t) 8) 9) 11) 12) 13) 14t) 17t) 17t) 17t) 1919	Jefferson, Min. (WR) McLaurin, Was. (WR) J. Reynolds, Det. (WR) Ridder, Atl. (QB) Samuel, Was. (WR) Watson, G.B. (WR)  LEADING SCORERS, KICKERS Player, Team Aubrey, Dal. Myers, Sea. Santos, Chi. Elliott, Phi. *Grupe, N.O. Koo, Atl. *Moody, S.F. McLaughlin, T.B. *Carlson, G.B. Joseph, Min. Prater, Ariz Pineiro, Car. Slye, Was. Havrisik, CleLA-R Maher, LA-R	5 5 49/! 33/: 31/: 45/: 40/: 33/: 34/: 32/: 17/: 32/: 19/:	1 0 52 3633 3533 35346 30040 30040 30040 30040 30040 30040 30040 30040 30040 30040 30040 30040 30040 30040 30040 30040 30040 30040 30040 30040 30040 30040 30040 30040 30040 30040 30040 30040 30040 30040 30040 30040 30040 30040 30040 30040 30040 30040 30040 30040 30040 30040 30040 30040 30040 30040 30040 30040 30040 30040 30040 30040 30040 30040 30040 30040 30040 30040 30040 30040 30040 30040 30040 30040 30040 30040 30040 30040 30040 30040 30040 30040 30040 30040 30040 30040 30040 30040 30040 30040 30040 30040 30040 30040 30040 30040 30040 30040 30040 30040 30040 30040 30040 30040 30040 30040 30040 30040 30040 30040 30040 30040 30040 30040 30040 30040 30040 30040 30040 30040 30040 30040 30040 30040 30040 30040 30040 30040 30040 30040 30040 30040 30040 30040 30040 30040 30040 30040 30040 30040 30040 30040 30040 30040 30040 30040 30040 30040 30040 30040 30040 30040 30040 30040 30040 30040 30040 30040 30040 30040 30040 30040 30040 30040 30040 30040 30040 30040 30040 30040 30040 30040 30040 30040 30040 30040 30040 30040 30040 30040 30040 30040 30040 30040 30040 30040 30040 30040 30040 30040 30040 30040 30040 30040 30040 30040 30040 30040 30040 30040 30040 30040 30040 30040 30040 30040 30040 30040 30040 30040 30040 30040 30040 30040 30040 30040 30040 30040 30040 30040 30040 30040 30040 30040 30040 30040 30040 30040 30040 30040 30040 30040 30040 30040 30040 30040 30040 30040 30040 30040 30040 30040 30040 30040 30040 30040 30040 30040 30040 30040 30040 30040 30040 30040 30040 30040 30040 30040 30040 30040 30040 30040 30040 30040 30040 30040 30040 30040 30040 30040 30040 30040 30040 30040 30040 30040 30040 30040 30040 30040 30040 30040 30040 30040 30040 30040 30040 30040 30040 30040 30040 30040 30040 30040 30040 30040 30040 30040 30040 30040 30040 30040 30040 30040 30040 30040 30040 30040 30040 30040 30040 30040 30040 30040 30040 30040 30040 30040 30040 30040 30040 30040 30040 30040 30040 3004000 30040 30040 30040 30040 30040 30040 30040 30040 30040 30040 30040 30040 30040 30040 30040 30040 30040 30040 30040 30040 30040	4 5 FG /38 /42 /38 /32 /37 /25 /31 /33 /30 /33 /29 /24 /20 /23 /17	0 0 Pct .947 .833 .921 .938 .811 .865 .840 .935 .818 .848 .862 .792 .750 .739	0 0 0 0 0 55 55 61 57 53 54 62 56 61 52	30 30 30 30 30 30 30 30 30 157 138 136 135 123 123 123 120 115 108 92 89 64 41

AFC / LEADING PASSERS			Pct		Avg	ſ	Pct			Pct	Rating
Player, Team	Att	Comp C	omp	Yds	Gair	TD		Long	Int	Int	Points
Jackson, Bal.	457	307 6			8.05			80	7		102.7
Tagovailoa, Mia.	560	388 6			8.26			78t	14		101.1
*Stroud, Hou.	499	319 6						75t	5		100.8
Browning, Cin.	243	171 7			7.97			80t	7	2.9	
R. Wilson, Den.	447	297 6			6.87			60t	8	1.8	98.0
Herbert, LA-C	456	297 6			6.87		4.4		. 7	1.5	93.2
Mahomes, K.C.	597	401 6			7.01		4.5		14	2.3	
J. Allen, Buf.	579	385 6			7.44			81t	18	3.1	92.2
Burrow, Cin.	365	244 6			6.33			64t	6	1.6	91.0
Lawrence, Jac.	564	370 6			7.12			65t	14	2.5	
Minshew, Ind. *Levis, Ten.	490 255	305 6 149 5			6.74			75t	4	1.8	
*O'Connell, L.V.	343	213 6			7.09		3.5	61t	7	2.0	84.2 83.9
Pickett, Pit.	324	201 6						72t	4	1.2	81.4
Tannehill, Ten.	230	149 6			7.03		1.7		7	3.0	78.5
Z. Wilson, NY-J	368	221 6			6.17			68t	7	1.9	
Mac Jones, N.E.	345	224 6						58t	12	3.5	77.0
AFC / FOURTH-QUARTER PAS Rank Player, Team	At			o% Ya	ards	YPA	TD	TD%	Int	Int%	Rating
<ol> <li>J. Allen, Buf.</li> </ol>	11				878	7.77	7	6.2	3		104.5
<ol><li>R. Wilson, Den.</li></ol>	14	3 88	61.	.5 1	1045	7.31	11	7.7	2	1.4	103.6
<ol><li>*Stroud, Hou.</li></ol>	12	1 75	62.	.0 1	1038	8.58	8	6.6	3	2.5	101.2
4) Herbert, LA-C	10	8 70	64.	. 8	808	7.48	7	6.5	2	1.9	101.2
<ol><li>Browning, Cin.</li></ol>	5			. 8	376	7.09	3	5.7	1		100.8
<ol><li>Flacco, Cle.</li></ol>	4					7.98	3	7.1	1	2.4	98.8
<ol><li>Pickett, Pit.</li></ol>	6					8.16	2	2.9		1.4	96.5
<ol><li>Jackson, Bal.</li></ol>	7				509	6.97	4	5.5	2	2.7	92.8
9) Mac Jones, N.E.	10				654	6.41	5	4.9		2.0	
10) Stick, LA-C	6				430	6.62	2	3.1	1		83.5
11) *Levis, Ten.		3 44			572	6.89	4	4.8	2	2.4	
12) Tagovailoa, Mia.	9				520	5.42	4	4.2	3	3.1	75.9
13) Lawrence, Jac.	12	9 73 5 39			719	5.57	5	3.9	3	2.3	75.7
14) Tannehill, Ten. 15) Minshew, Ind.	11				402 746	7.31	1	1.8	3	5.5 2.6	75.0 74.9
	8				583	6.55	3	3.4	3	3.4	74.3
16) Burrow, Cin. 17) Mahomes, K.C.	14				770	5.38	4	2.8	3	2.1	71.7
18) Z. Wilson, NY-J	10				727	6.86	2	1.9	5	4.7	67.6
19) *O'Connell, L.V.	11				640	5.82	4	3.6	5	4.5	66.5
20) Trubisky, Pit.	5				296	5.69	1	1.9		5.8	62.7
21) Siemian, NY-J		1 40			299	4.21	0	0.0	1	1.4	
22) Zappe, N.E.		9 34			289	4.19	0	0.0	4	5.8	36.4
23) P. Walker, Cle.		8 20			197	4.10	0	0.0	3	6.3	27.9
AFC / THIRD-DOWN PASSING	T.EADE	R.S.									
Rank Player, Team	At	t Comp				YPA			Int		Rating
<ol> <li>Mahomes, K.C.</li> </ol>	14				1120	7.62		10.2	3		112.6
<ol><li>R. Wilson, Den.</li></ol>	10				775	7.38	9	8.6	2		108.2
<ol><li>Jackson, Bal.</li></ol>	11				794	7.15		9.0	2		102.5
<ol> <li>Tagovailoa, Mia.</li> </ol>	15				1442	9.18		8.3			102.5
5) *Stroud, Hou.	15				1238	7.99	9	5.8	1		101.0
6) Burrow, Cin.	9				550	6.11	5	5.6	1	1.1	97.9
7) *O'Connell, L.V.	9				579	6.03	4	4.2	0	0.0	90.6
8) Lawrence, Jac.	13				895	6.49	9	6.5	6	4.3	
9) Herbert, LA-C	12				865	7.15	8	6.6	4	3.3	
10) Minshew, Ind.	12				934	7.72	3	2.5	3	2.5	81.8
11) Z. Wilson, NY-J	9				547	5.70	2	2.1		1.0	
12) Pickett, Pit.	11					7.49	1	0.9		1.8	
13) J. Allen, Buf.	13				859	6.46	7	5.3	7	5.3	
14) Mac Jones, N.E.	9	4 50	53.	. 2	561	5.97	1	1.1	3	3.2	61.5

## AFC / LEADING RUSHERS

Rank	Player, Team	Att	Yards	Avg	Long	TD	
1)	Henry, Ten.	280	1167	4.2	69	12	
2)	Cook, Buf.	237	1122	4.7	42	2	
3)	Harris, Pit.	255	1035	4.1	25	8	
4)	Mixon, Cin.	257	1034	4.0	44	9	
5)	Mostert, Mia.	209	1012	4.8	49	18	
6)	Etienne, Jac.	267	1008	3.8	62t	11	
7)	Bre. Hall, NY-J	223	994	4.5	83	5	
8)	Pacheco, K.C.	205	935	4.6	48t	7	
9)	Singletary, Hou.	216	898	4.2	24	4	
10)	Jackson, Bal. (QB)	148	821	5.5	30	5	
11)	J. Ford, Cle.	204	813	4.0	69t	4	
12)	Edwards, Bal.	198	810	4.1	42	13	
13)	Jacobs, L.V.	233	805	3.5	63t	6	
14)	*Achane, Mia.	103	800	7.8	76t	8	
15)	Moss, Ind.	183	794	4.3	56t	5	
16)	Warren, Pit.	149	784	5.3	74t	4	
17)	J. Williams, Den.	217	774	3.6	21	3	
18)	Taylor, Ind.	169	741	4.4	49t	7	
19)	Elliott, N.E.	184	642	3.5	17	3	
20)	Ekeler, LA-C	179	628	3.5	55	5	

## AFC / THIRD-AND-ONE RUSHING LEADERS

Rank	Player, Team	Att	FD	Pct
1t)	Elliott, N.E.	4	4	100.0
1t)	Henry, Ten.	4	4	100.0
1t)	McKinnon, K.C.	4	4	100.0
4)	J. Allen, Buf.	17	16	94.1
5)	R. Wilson, Den.	15	13	86.7
6t)	Stevenson, N.E.	7	6	85.7
6t)	*Stroud, Hou.	7	6	85.7
8t)	Browning, Cin.	6	5	83.3
8t)	Harris, Pit.	6	5	83.3
10t)	*Bigsby, Jac.	5	4	80.0
10t)	Mostert, Mia.	5	4	80.0

## AFC / MOST YARDS FROM SCRIMMAGE

			m . 1		_	1		-		
			Total				3		eivii	
Rank		Yards	Att+Rec				Avg	Yards	Rec	Avg
1)	T. Hill, Mia. (WR)	1814		14.5		6	2.5		119	15.1
2)	Bre. Hall, NY-J (RB)	1585	299	5.3	994	223	4.5	591	76	7.8
3)	Cook, Buf. (RB)	1567	281	5.6	1122	237	4.7	445	44	10.1
4)	Etienne, Jac. (RB)	1484	325	4.6	1008	267	3.8	476	58	8.2
5)	Mixon, Cin. (RB)	1410	309	4.6	1034	257	4.0	376	52	7.2
6)	Henry, Ten. (RB)	1381	308	4.5	1167	280	4.2	214	28	7.6
7)	N. Collins, Hou. (WR)	1304	81	16.1	7	1	7.0	1297	80	16.2
8)	Cooper, Cle. (WR)	1250	72	17.4		0		1250	72	17.4
9)	K. Allen, LA-C (WR)	1249	110	11.4	6	2	3.0	1243	108	11.5
10)	Chase, Cin. (WR)	1210	103	11.7	-6	3	-2.0	1216	100	12.2
11)	Harris, Pit. (RB)	1205	284	4.2	1035	255	4.1	170	29	5.9
12)	Diggs, Buf. (WR)	1188	108	11.0	5	1	5.0	1183	107	11.1
13)	Mostert, Mia. (RB)	1187	234	5.1	1012	209	4.8	175	25	7.0
14)	Pacheco, K.C. (RB)	1179	249	4.7	935	205	4.6	244	44	5.5
15)	Pickens, Pit. (WR)	1158	66	17.5	18	3	6.0	1140	63	18.1
16)	Warren, Pit. (RB)	1154	210	5.5	784	149	5.3	370	61	6.1
17)	Pittman, Ind. (WR)	1152	109	10.6	0	0		1152	109	10.6
18)	Adams, L.V. (WR)	1144	103	11.1	0	0		1144	103	11.1
19)	J. Ford, Cle. (RB)	1132	248	4.6	813	204	4.0	319	44	7.3
20)	Jacobs, L.V. (RB)	1101	270	4.1	805	233	3.5	296	37	8.0

	/ LEADERS IN RECEPTIONS					
	Player, Team			Avg		
	T. Hill, Mia.			15.1		
2)	Engram, Jac. (TE)	114		8.4		
3)	Pittman, Ind.	109	1152	10.6	75t	4
4)	K. Allen, LA-C			11.5		
5)	Diggs, Bur.	107	1183	11.1	55T	8
7)	Chago Cin	100		12.2		
8)	G Wilson NY-T			11.0		
9)	Engram, Jac. (TE) Pittman, Ind. K. Allen, LA-C Diggs, Buf. Adams, L.V. Chase, Cin. G. Wilson, NY-J Kelce, K.C. (TE) Njoku, Cle. (TE) N. Collins, Hou. **Pice K.C.	93	984	106	53	5
10)	Nioku, Cle. (TE)	81	882	10.6	43	6
11)	N. Collins, Hou.		1297	16.2	75t	8
12)	*Rice, K.C.	79		11.9		
	*Flowers, Bal.	77	858	11.1	75t	5
14t)	Ridley, Jac.	76	1016	13.4	59t	8
14t)	Bre. Hall, NY-J (RB)	76		7.8		
16)	Hopkins, Ten.	75		14.1		7
	*Kincaid, Buf. (TE)	73		9.2		
	Cooper, Cle.			17.4		
	Waddle, Mia.			14.1		
20)	Meyers, L.V.	71	807	11.4	33t	8
	RECEIVING YARDAGE LEADERS					
kank	Player, Team			Avg 1		
	T. Hill, Mia. N. Collins, Hou.	1297		15.1 16.2		8
2)	Cooper Cle	1250		17.4		5
4)	K Allen LA-C			11.5		7
5)	Chase, Cin.			12.2		
6)	N. Collins, Hou. Cooper, Cle. K. Allen, LA-C Chase, Cin. Diggs, Buf. Pittman, Ind. Adams, L.V. Pickens, Pit. Hopkins, Ten. G. Wilson, NY-J Pidley, La	1183	107	11.1	55t	8
7)	Pittman, Ind.			10.6		
8)	Adams, L.V.	1144	103	11.1	46t	8
9)	Pickens, Pit.	1140	63	18.1	86t	5
10)	Hopkins, Ten.	1057	75	14.1 11.0	61t	7
11)	G. Wilson, NY-J					
12)	Ridley, Jac. Waddle, Mia. Kelce, K.C. (TE)	1016	76	13.4	59t	8
13)	Waddle, Mia.	1014	72	14.1 10.6	60t	4
14)	Kelce, K.C. (TE)	984	93	10.6	53	5
15)	Engram, Jac. (TE) *Rice, K.C.	963	114	8.4 11.9	34	4
16)	*Rice, R.C.	938	/9	10.9	67	7
18)	Njoku, Cle. (TE) *Flowers, Bal.	002	77	11.1	75+	0
	Meyers, L.V.	807	71	11.4	33+	8
	Kirk, Jac.			13.8		
AFC .	/ THIRD-DOWN RECEIVING LEAD	ERS				
Rank	Player, Team	Rec Y	ards	Avg 1	Long '	TD
1t)	T. Hill, Mia.	31	597	19.3	78t	7
1t)	N. Collins, Hou.	31	545	17.6	59	4
3)	Njoku, Cle. (TE)	28	314	11.2	43	2
4)	N. Collins, Hou. Njoku, Cle. (TE) K. Allen, LA-C Engram, Jac. (TE) Conklin, NY-J (TE)	27	321	11.2 11.9 7.8 10.9	28	3
5)	Engram, Jac. (TE)	26	204	7.8	22	1
6t)	Conklin, NY-J (TE)	24	261	10.9	37	0
6t)	Warren, Pit. (RB) Meyers, L.V.	24	176	7.3	30	0
		23	254	11.0	33	3
0E)	Diggs, Buf. *Spears, Ten. (RB)	23	234	10.2	3U 40	1
	'Spears, Ten. (RB) Chase, Cin.	23	233	7.3 11.0 10.2 10.1 12.8	48 76t	2
	Adams, L.V.	22	263	12.0	33	2
	Addits, L.V.	22		10.1		

10.1 17.9 59t

18 333

11.6 39t 0 0 2

11t) Pittman, Ind. 14) \*Downs, Ind.

15t) Schultz, Hou. (TE) 15t) Ridley, Jac.

15t) G. Wilson, NY-J 18t) D. Johnson, Pit. 18t) Waddle, Mia. 18t) \*Rice, K.C. 18t) Boyd, Cin. 18t) Okonkwo, Ten. (TE) 18t) Bonchwo, Ten. (TE)

71t

21t

17.9 11.5 10.9 9.9 18.5 18.1

10.5 7.1 5.2

### AFC / LEADERS IN FIRST DOWNS

AFC ,	/ LEADERS IN FIRST DOWNS			
Rank	Player, Team	Rush	Rec	Tot
1)	T. Hill, Mia. (WR)	2	83	85
2)	Etienne, Jac. (RB)	53	23	76
3)	Mixon, Cin. (RB)	59	14	73
4)	Henry, Ten. (RB)	63	7	70
5)	Cook, Buf. (RB)	53	16	69
6)	Bre. Hall, NY-J (RB)	40	28	68
7t)	Mostert, Mia. (RB)	59	6	65
7t)	Pacheco, K.C. (RB)	53	12	65
9)	Chase, Cin. (WR)	0	63	63
10t)	Adams, L.V. (WR)	0	59	59
10t)	Diggs, Buf. (WR)	1	58	59
10t)	Harris, Pit. (RB)	50	9	59
13t)	J. Allen, Buf. (QB)	57	0	57
13t)	K. Allen, LA-C (WR)	1	56	57
15t)	Ekeler, LA-C (RB)	34	21	55
15t)	Warren, Pit. (RB)	36	19	55
17)	Edwards, Bal. (RB)	49	5	54
18t)	N. Collins, Hou. (WR)	0	53	53
18t)	Moss, Ind. (RB)	43	10	53
18t)	Pittman, Ind. (WR)	0	53	53

AFC	/ LEADING PUNTERS													
										0pp	Ret	In	Net	
Rank	Player, Team	No	Yards	Lg	Avg	TB	Blk	Dwn	OB	Ret	Yds	20	Avg	
1)	Stonehouse, Ten.	53	2812	74	53.1	10	1	6	8	22	243	28	43.9	
2)	A. Cole, L.V.	75	3783	83	50.4	6	0	3	15	31	283	34	45.1	
3)	Bojorquez, Cle.	87	4294	73	49.4	9	0	7	12	43	420	31	42.5	
4)	Morstead, NY-J	99	4831	62	48.8	8	0	7	8	48	535	36	41.8	
5)	Sanchez, Ind.	68	3281	69	48.3	0	1	10	7	38	360	21	42.3	
6)	Stout, Bal.	66	3158	67	47.8	5	1	4	8	32	433	28	39.2	
7)	Johnston, Hou.	66	3145	74	47.7	3	0	9	3	26	183	30	44.0	
8)	Cooke, Jac.	61	2893	65	47.4	4	0	5	8	22	143	29	43.8	
9)	Townsend, K.C.	59	2776	68	47.1	5	0	10	4	20	207	20	41.8	
10)	*Baringer, N.E.	98	4598	79	46.9	8	0	8	14	44	439	38	40.8	
11)	Scott, LA-C	75	3475	83	46.3	4	0	8	4	28	221	30	42.3	
12)	Dixon, Den.	79	3659	68	46.3	6	0	8	7	31	195	27	42.3	
13)	Martin, Buf.	51	2334	70	45.8	3	0	7	5	19	237	24	39.9	
14)	Bailey, Mia.	53	2424	66	45.7	3	0	8	6	17	207	20	40.7	
15)	*Robbins, Cin.	76	3369	62	44.3	5	0	8	8	29	203	20	40.3	
16)	Warrin Dit	78	3410	63	43 8	6	0	1.1	1.0	25	242	3.0	30 2	

AFC ,	AFC / PUNT RETURN LEADERS											
Rank	Player, Team	Ret	FC	Yards	Avg	Long	TD					
1)	*D. Davis, LA-C	24	29	385	16.0	87t	1					
2)	Duvernay, Bal.	23	20	290	12.6	70	0					
3)	Harty, Buf.	26	25	323	12.4	96t	1					
4)	*C. Jones, Cin.	23	11	248	10.8	81t	1					
5)	Berrios, Mia.	23	24	235	10.2	19	0					
6)	James, K.C.	20	8	200	10.0	27	0					
7t)	Carter, L.V.	24	18	232	9.7	32	0					
7t)	*Gipson, NY-J	33	30	319	9.7	65t	1					
9)	Proche, Cle.	22	27	197	9.0	21	0					
10)	McKenzie, Ind.	23	16	204	8.9	32	0					
11)	Austin, Pit.	29	12	249	8.6	34	0					
12)	*Garror, Ten.	21	5	159	7.6	15	0					

## AFC / KICKOFF RETURN LEADERS

Rank	Player,	Team	Ret	Yards	Avg	Long	TD
1)	*Ginson	NY-T	22	511	23 2	3.4	Ω

## AFC / LEADERS IN INTERCEPTIONS

Rank	Player, Team	Int	Yards	Avg	Long	TD	
1)	Stone, Bal.	7	101	14.4	36	0	
2t)	Douglas, G.BBuf.	5	56	11.2	40t	1	
2t)	Stingley, Hou.	5	17	3.4	14	0	
4t)	Dari. Williams, Jac.	4	72	18.0	61t		
4t)	Cisco, Jac.	4	68	17.0	29	0	
4t)	Taylor-Britt, Cin.	4	65	16.3	30	1	
4t)	L. Wilson, Cin.	4	42	10.5	26	0	
4t)	Blackmon, Ind.	4	39	9.8	25	0	
4t)	St. Nelson, Hou.	4	33	8.3	33	0	
4t)	Emerson, Cle.	4	25	6.3	14	0	
4t)	Hamilton, Bal.	4	25	6.3	18t	1	
4t)	Whitehead, NY-J	4	6	1.5	6	0	
13t)	Moore, Ind.	3	115	38.3	66t	2	
13t)	Davis, NY-J	3	66	22.0	51	0	
13t)	Spillane, L.V.	3	53	17.7	25	0	
13t)	Ramsey, Mia.	3	52	17.3	49	0	
13t)	Adams, NY-J	3	50	16.7	45	0	
13t)	Moehrig, L.V.	3		13.7	25	0	
13t)	Simmons, Den.	3	39	13.0	33	0	
13t)	Bernard, Buf.	3	2	0.7	2	0	

AFC .	/ LEADERS IN SACKS	
Rank	Player, Team	Sack
1)	Watt, Pit. (LB)	19.0
2t)	Allen, Jac. (LB)	17.5
2t)	Hendrickson, Cin. (DE)	17.5
4)	Mack, LA-C (LB)	17.0
	Crosby, L.V. (DE)	14.5
6)	Garrett, Cle. (DE)	14.0
	Madubuike, Bal. (DT)	13.0
8)	Greenard, Hou. (DE)	12.5
9)	Autry, Ten. (DT)	11.5
	Chubb, Mia. (LB)	11.0
11t)	Floyd, Buf. (DE)	10.5
11t)	Ch. Jones, K.C. (DE)	10.5
11t)	Karlaftis, K.C. (DE)	10.5
11t)	Landry, Ten. (LB)	10.5
15t)	Huff, NY-J (DE)	10.0
15t)	Sieler, Mia. (DE)	10.0
15t)	Walker, Jac. (LB)	10.0
18t)	Clowney, Bal. (LB)	9.5
18t)	Ebukam, Ind. (DE)	9.5
18t)	Oliver, Buf. (DT)	9.5
21t)	Van Noy, Bal. (LB)	9.0
21t)	Wilkins, Mia. (DT)	9.0
23t)	Barmore, N.E. (DT)	8.5
23t)	Cooper, Den. (LB)	8.5
23t)	Paye, Ind. (DE)	8.5
	Bonitto, Den. (LB)	8.0
26t)	Buckner, Ind. (DT)	8.0
26t)	Koonce, L.V. (DE)	8.0
	Odeyingbo, Ind. (DE)	8.0
30)	J. Johnson, NY-J (LB)	7.5

NFC	/	LEADING	PASSERS

			Pct		Avg	Pct	Pct	Rating
Player, Team	Att	Comp	Comp	Yds	Gain TD	TD Long Int	Int	Points
Purdy, S.F.	444	308	69.4	4280	9.64 31	7.0 76t 11	2.5	113.0
Prescott, Dal.	590	410	69.5	4516	7.65 36	6.1 92t 9	1.5	105.9
Cousins, Min.	311	216	69.5	2331	7.50 18	5.8 62t 5	1.6	103.8
Goff, Det.	605	407	67.3	4575	7.56 30	5.0 70t 12	2.0	97.9
Carr, N.O.	548	375	68.4	3878	7.08 25	4.6 58t 8	1.5	97.7
Love, G.B.	579	372	64.2	4159	7.18 32	5.5 77 11	1.9	96.1
Mayfield, T.B.	566	364	64.3	4044	7.14 28	4.9 75t 10	1.8	94.6
Stafford, LA-R	521	326	62.6	3965	7.61 24	4.6 80 11	2.1	92.5
G. Smith, Sea.	499	323	64.7	3624	7.26 20	4.0 73t 9	1.8	92.1
Murray, Ariz	268	176	65.7	1799	6.71 10	3.7 48t 5	1.9	89.4
Hurts, Phi.	538	352	65.4	3858	7.17 23	4.3 63t 15	2.8	89.1
Fields, Chi.	370	227	61.4	2562	6.92 16	4.3 58 9	2.4	86.3
Ridder, Atl.	388	249	64.2	2836	7.31 12	3.1 71t 12	3.1	83.4
Dobbs, Ariz-Min.	417	262	62.8	2464	5.91 13	3.1 69 10	2.4	79.5
Howell, Was.	612	388	63.4	3946	6.45 21	3.4 51t 21	3.4	78.9
*Young, Car.	527	315	59.8	2877	5.46 11	2.1 48 10	1.9	73.7

MFC ,	FOURIH-QUARIER	PASSING DEA	SABUE
Rank	Player, Team	Att	Comp
1)	Purdy, S.F.	91	61
2)	Carr, N.O.	122	84
21	M 3	0.2	65

Kank	Player, Team	Att	Comp	Comp∗	Yaras	YPA	.LD	TD%	ınt	ınt∻	kating
1)	Purdy, S.F.	91	61	67.0	938	10.31	10	11.0	3	3.3	123.8
2)	Carr, N.O.	122	84	68.9	850	6.97	8	6.6	1	0.8	106.9
3)	Murray, Ariz	92	65	70.7	651	7.08	5	5.4	1	1.1	104.0
4)	*DeVito, NY-G	59	41	69.5	367	6.22	3	5.1	0	0.0	102.9
5)	Goff, Det.	162	117	72.2	1284	7.93	7	4.3	3	1.9	102.0
6)	G. Smith, Sea.	132	86	65.2	849	6.43	8	6.1	1	0.8	100.2
7)	Mayfield, T.B.	170	109	64.1	1275	7.50	9	5.3	3	1.8	97.1
8)	Prescott, Dal.	133	90	67.7	966	7.26	8	6.0	4	3.0	96.3
9)	Cousins, Min.	87	54	62.1	529	6.08	5	5.7	1	1.1	93.5
10)	Ridder, Atl.	105	69	65.7	987	9.40	3	2.9	4	3.8	89.7
11)	D. Jones, NY-G	43	32	74.4	271	6.30	2	4.7	2	4.7	86.5
12)	Hurts, Phi.	122	72	59.0	902	7.39	7	5.7	5	4.1	84.1
13)	Stafford, LA-R	125	67	53.6	795	6.36	5	4.0	2	1.6	79.9
14)	*Young, Car.	180	113	62.8	1038	5.77	5	2.8	5	2.8	76.1
15)	Taylor, NY-G	74	44	59.5	452	6.11	1	1.4	1	1.4	76.0
16)	Love, G.B.	173	94	54.3	1190	6.88	7	4.0	6	3.5	75.1
17)	Dobbs, Ariz-Min.	143	82	57.3	819	5.73	5	3.5	4	2.8	73.7
18)	Howell, Was.	168	100	59.5	1018	6.06	7	4.2	8	4.8	71.0
19)	Mullens, Min.	61	36	59.0	438	7.18	3	4.9	4	6.6	70.3
20)	Fields, Chi.	92	47	51.1	552	6.00	3	3.3	6	6.5	53.4
21)	*Bagent, Chi.	41	23	56 1	190	4 63	Ω	0.0	4	9 8	28 6

## NFC / THIRD-DOWN PASSING LEADERS

Rank	Player, Team	Att	Comp	Comp%	Yards	YPA	TD	TD%	Int	Int%	Rating
1)	Prescott, Dal.	145	100	69.0	1409	9.72	11	7.6	3	2.1	116.7
2)	Cousins, Min.	84	55	65.5	726	8.64	6	7.1	1	1.2	111.5
3)	Stafford, LA-R	132	82	62.1	1039	7.87	11	8.3	1	0.8	111.3
4)	Purdy, S.F.	106	64	60.4	934	8.81	6	5.7	2	1.9	100.1
5)	Goff, Det.	147	98	66.7	1058	7.20	9	6.1	3	2.0	99.5
6)	Love, G.B.	162	97	59.9	1093	6.75	14	8.6	4	2.5	98.6
7)	Mayfield, T.B.	168	107	63.7	1317	7.84	9	5.4	3	1.8	98.2
8)	Hurts, Phi.	126	85	67.5	1082	8.59	6	4.8	4	3.2	96.7
9)	Dobbs, Ariz-Min.	116	71	61.2	738	6.36	5	4.3	1	0.9	90.4
10)	Carr, N.O.	155	91	58.7	1078	6.95	8	5.2	5	3.2	83.7
11)	Fields, Chi.	108	64	59.3	696	6.44	8	7.4	5	4.6	83.7
12)	*Young, Car.	142	83	58.5	822	5.79	4	2.8	1	0.7	81.4
13)	Howell, Was.	140	82	58.6	1005	7.18	5	3.6	6	4.3	74.9
14)	Ridder, Atl.	105	62	59.0	815	7.76	2	1.9	4	3.8	74.1
15)	G. Smith. Sea.	137	78	56.9	861	6.28	5	3.6	5	3.6	72.7

NFC	/ LEADING RUSHERS					
Rank	Player, Team	Att	Yards	Avg	Long	TD
1)	McCaffrey, S.F.	272	1459	5.4	72	14
2)	K. Williams, LA-R	228	1144	5.0	56	12
3)	Swift, Phi.		1049			
4)	Conner, Ariz	208	1040	5.0	44	7
5)	Montgomery, Det.	219	1015	4.6	75t	13
6)	Pollard, Dal.	252	1005	4.0	31	6
7)	R. White, T.B.	272	990	3.6	38	6
8)	*Robinson, Atl.	214	976	4.6	38	4
9)	S. Barkley, NY-G	247	962	3.9	36	6
10)	*Gibbs, Det.	182	945	5.2	36	10
11)	Walker, Sea.	219	905	4.1	45	8
12)	Hubbard, Car.	238	902	3.8	22	5
13)	Robinson, Was.	178	733	4.1	29	5
14)	Mattison, Min.	180	700	3.9	21	0
15)	Kamara, N.O.	180	694	3.9	17	5
16)	Allgeier, Atl.	186	683	3.7	31t	4
17)	Fields, Chi. (QB)	124	657	5.3	39	4
18)	A. Jones, G.B.	142	656	4.6	39	2
19)	Dillon, G.B.	178	613	3.4	40	2
20)	Herbert, Chi.	132	611	4.6	38	2

Rank	Player, Team	Att	FD	Pct
1t)	K. Williams, LA-R	12	12	100.0
1t)	*Charbonnet, Sea.	6	6	100.0
1t)	Prescott, Dal.	5	5	100.0
1t)	*Luepke, Dal.	4	4	100.0
5)	McCaffrey, S.F.	11	10	90.5
6)	Hurts, Phi.	17	15	88.3
7)	Love, G.B.	6	5	83.
8t)	Montgomery, Det.	10	8	80.0
8t)	Fields, Chi.	5	4	80.0
8t)	Walker, Sea.	5	4	80.0
11t)	A. Jones, G.B.	8	6	75.0
11t)	Williams, N.O.	8	6	75.0

NFC	/ MOST YARDS FROM SCRIMMAGE		Total		Dec	- 1a d		Rece		
D1-	Player, Team	372-	Att+Rec							
1)	McCaffrey, S.F. (RB)	2023			1459					8.4
2)	Lamb, Dal. (WR)	1862		12.5		14	8.1			13.0
3)	*Nacua, LA-R (WR)	1575	117	13.5	89	12	7.4	1486	105	14.2
4t)	St. Brown, Det. (WR)	1539	123	12.5	24	4	6.0	1515	119	12.7
4t)	R. White, T.B. (RB)	1539	336	4.6	990	272	3.6	549	64	8.6
6)	*Robinson, Atl. (RB)	1463	272	5.4	976	214	4.6	487	58	8.4
7)	A. Brown, Phi. (WR)	1456	106	13.7	0	0		1456	106	13.7
8)	Moore, Chi. (WR)	1385	100	13.9	21	4	5.3	1364	96	14.2
9)	K. Williams, LA-R (RB)	1350	260	5.2	1144	228	5.0	206	32	6.4
10)	Aiyuk, S.F. (WR)	1342	75	17.9	0	0		1342	75	17.9
11)	Pollard, Dal. (RB)	1316	307	4.3	1005	252	4.0	311	55	5.7
12)	Swift, Phi. (RB)	1263	268	4.7	1049	229	4.6	214	39	5.5
13)	*Gibbs, Det. (RB)	1261	234	5.4	945	182	5.2	316	52	6.1
14)	Evans, T.B. (WR)	1255	79	15.9	0	0		1255	79	15.9
15)	S. Barkley, NY-G (RB)	1242	288	4.3	962	247	3.9	280	41	6.8
16)	Conner, Ariz (RB)	1205	235	5.1	1040	208	5.0	165	27	6.1
17)	Walker, Sea. (RB)	1164	248	4.7	905	219	4.1	259	29	8.9
18)	Kamara, N.O. (RB)	1160	255	4.5	694	180	3.9	466	75	6.2
19)	Hubbard, Car. (RB)	1135	277	4.1	902	238	3.8	233	39	6.0
201	Montgomery Det (RR)	1132	235	4 8	1015	219	4 6	117	16	7 3

	/ LEADERS IN RECEPTIONS					
	Player, Team	Rec 1				
	Lamb, Dal.	135	1749	13.0	92t	12
	St. Brown, Det.			12.7		
3)	A. Brown, Phi.	106	1456	13.7	59t	7
4)	*Nacua, IA-R Thielen, Car. Moore, Chi. Hockenson, Min. (TE) Olave, N.O. *LaPorta, Det. (TE)	105	1486	14.2 9.8 14.2 10.1 12.9	80	4
5)	Thielen, Car.	103	1014	9.8	32	4
6)	Moore, Chi.	96	1364	14.2	58	8
7)	Hockenson, Min. (TE)	95	960	10.1	29	
8)	Olave. N.O.	87	1123	12.9	51	
9)	*LaPorta Det (TE)	86	889	10.3	48	10
10)	Godwin, T.B.	83	1024	12.3	47+	?
	D. Smith, Phi.			13.2		
11+1	McBride, Ariz (TE)	01	1000	10.2	20	
12+1	Propa T B	81 79 79	1255	10.2 15.9 12.7 11.3	75+	- 15
131)	Evans, T.B.	7.5	1000	10.5	10	. 1.
13t)	McLaurin, Was. Lockett, Sea.	79	1002	12.7	48	- 4
13t)	Lockett, Sea.	79	894	11.3	37	
16t)	Aiyuk, S.F.	75	1342	17.9	76t	7
	Kamara, N.O. (RB)	75	466	6.2 9.8 10.7	25	1
18)	Kmet, Chi. (TE)	73	719	9.8	53	6
19)	Ferguson, Dal. (TE)	71	761	10.7	40	
20)	*Addison, Min.	70	911	13.0	62t	10
21)	D. London, Atl.	69	905	13.1	45	- 2
221	Jefferson, Min.	68	1074	15.8	52t	
23)	McCaffrey, S.F. (RB)	67	564	8.4	41 t	
24)	McCaffrey, S.F. (RB) Metcalf, Sea. Kittle, S.F. (TE)	66	1114	10.7 13.0 13.1 15.8 8.4 16.9 15.7 <b>12.4</b> 8.6	73+	. ,
25)	Kittle C F (TF)	65	1020	15 7	66+	
26+1	*Reed, G.B.	64	793	12 4	59	
	R. White, T.B. (RB)	64	E 40	0 6	42+	
200,	R. WIIICE, I.B. (RB)	04	343	0.0	450	
	/ RECEIVING YARDAGE LEADER	RS .				
Rank	Player, Team	Yards 1749 1515 1486	Rec	Avg I	Long	TD.
Τ)	Lamb, Dal.	1749	135	13.0	92t	12
2)	St. Brown, Det.	1515	119	12.7	70t	10
3)	St. Brown, Det. *Nacua, LA-R	1486	105	14.2	80	6
4)	A. Brown, Phi.	1456	106	13.7	59t	7
5)	Moore, Chi. Aiyuk, S.F.	1364	96	14.2	58	8
6)	Aiyuk, S.F.	1342	75	17.9	76t	7
7)	Evans, T.B. Olave, N.O. Metcalf, Sea. Jefferson, Min. D. Smith, Phi.	1255				
8)	Olave, N.O.	1123	87	12.9	51	5
9)	Metcalf, Sea.	1114	66	16.9	73t	8
10)	Jefferson Min	1074	68	12.9 16.9 15.8 13.2 12.3	52t	5
11)	D Smith Dhi	1066	81	13 2	63±	7
12)	Godwin, T.B.	1024	83	12 3	47±	2
12)	Vi++lo C P (TP)	1024	65	15.7	66+	-
13)	Kittle, S.F. (TE)	1020	100	15.7	901	0
	Thielen, Car.	1014	103	9.8	32	4
15)	McLaurin, Was.	1002	/9	12./	48	4
16)	Hockenson, Min. (TE)	960	95	10.1	29	. 5
17)	*Addison, Min. D. London, Atl.	911	70	13.0	62t	10
18)	D. London, Atl.	905	69	13.1	45	2
19)		894	79	9.8 12.7 10.1 13.0 13.1 11.3	37	5
1)				14 0	5.4+	7
20)	Samuel, S.F.	892	60	14.5	346	
20)		892	60	14.5	340	
20) <b>NFC</b> Rank	/ THIRD-DOWN RECEIVING LE	ADERS Rec Ya	ards	Avg 1	Long	TD
NFC Rank	/ THIRD-DOWN RECEIVING LEA Player, Team Lamb, Dal.	ADERS Rec Ya	ards 627	Avg 1	Long 92t	TD
NFC Rank	/ THIRD-DOWN RECEIVING LE	ADERS Rec Ya 36 33	ards 627 531	Avg 117.4	Long 92t 58	TD
NFC Rank	/ THIRD-DOWN RECEIVING LE	ADERS Rec Ya 36 33	ards 627 531	Avg 117.4	Long 92t 58	TD
NFC Rank	/ THIRD-DOWN RECEIVING LE	ADERS Rec Ya 36 33	ards 627 531	Avg 117.4	Long 92t 58	TD
NFC Rank	/ THIRD-DOWN RECEIVING LE	ADERS Rec Ya 36 33	ards 627 531	Avg 117.4	Long 92t 58	TD
NFC Rank	/ THIRD-DOWN RECEIVING LE	Rec Ya 36 33 32 30 30	ards 627 531 445 437 323	Avg 1 17.4 16.1 13.9 14.6 10.8	Long 92t 58 42 38 25	TD
NFC Rank  1) 2) 3) 4t) 4t) 6t)	/ THIRD-DOWN RECEIVING LEST Player, Team Lamb, Dal. Moore, Chi. Godwin, T.B. A. Brown, Phi. Thielen, Car. Hockenson, Min. (TE)	Rec Ya 36 33 32 30 30 29	ards 627 531 445 437 323 324	Avg 1 17.4 16.1 13.9 14.6 10.8 11.2	Long 92t 58 42 38 25 29	TD 5
NFC Rank  1) 2) 3) 4t) 4t) 6t)	/ THIRD-DOWN RECEIVING LED Player, Team Lamb, Dal. Moore, Chi. Godwin, T.B. A. Brown, Phi. Thielen, Car. Hockenson, Min. (TE) St. Brown, Det.	ADERS  Rec Ya 36 33 32 30 30 29 29	ards 627 531 445 437 323 324 320	Avg 1 17.4 16.1 13.9 14.6 10.8 11.2	Long 92t 58 42 38 25 29	TD 5
NFC Rank  1) 2) 3) 4t) 4t) 6t) 6t) 8)	/ THIRD-DOWN RECEIVING LET Player, Team Lamb, Dal. Moore, Chi. Godwin, T.B. A. Brown, Phi. Thielen, Car. Hookenson, Min. (TE) St. Brown, Det. *Nacua, LA-R	ADERS  Rec Ya 36 33 32 30 30 29 29 28	ards 627 531 445 437 323 324 320 467	Avg 1 17.4 16.1 13.9 14.6 10.8 11.2 11.0	Long 92t 58 42 38 25 29 33	TD 5
NFC Rank 1) 2) 3) 4t) 4t) 6t) 6t) 8)	/ THIRD-DOWN RECEIVING LED Player, Team Lamb, Dal. Moore, Chi. Godwin, T.B. A. Brown, Phi. Thielen, Car. Hockenson, Min. (TE) St. Brown, Det. *Nacua, LA-R *LaPorta, Det. (TE)	ADERS  Rec Ya 36 33 32 30 30 29 29 28 26	ards 627 531 445 437 323 324 320 467 256	Avg 1 17.4 16.1 13.9 14.6 10.8 11.2 11.0 16.7 9.8	Long 92t 58 42 38 25 29 33 80 35	TD 5
NFC Rank 1) 2) 3) 4t) 4t) 6t) 6t) 8)	/ THIRD-DOWN RECEIVING LEST Player, Team Lamb, Dal. Moore, Chi Godwin, T.B. A. Brown, Phi. Thielen, Car. Hockenson, Min. (TE) St. Brown, Det. *Nacua, LA-R *LaPorta, Det. (TE) Olave N O	ADERS  Rec Ye 36 33 32 30 30 29 29 28 28 26 25	ards 627 531 445 437 323 324 320 467 256 360	Avg 117.4 16.1 13.9 14.6 10.8 11.2 11.0 16.7 9.8 14.4	Long 92t 58 42 38 25 29 33 80 35 45	TD 5
NFC Rank 1) 2) 3) 4t) 4t) 6t) 6t) 8)	/ THIRD-DOWN RECEIVING LEST Player, Team Lamb, Dal. Moore, Chi. Godwin, T.B. A. Brown, Phi. Thielen, Car. Hockenson, Min. (TE) St. Brown, Det. *Nacua, LA-R *LaPorta, Det. (TE) Olave N O	ADERS  Rec Ye 36 33 32 30 30 29 29 28 28 26 25	ards 627 531 445 437 323 324 320 467 256 360	Avg 117.4 16.1 13.9 14.6 10.8 11.2 11.0 16.7 9.8 14.4	Long 92t 58 42 38 25 29 33 80 35 45	TD 5
NFC Rank 1) 2) 3) 4t) 4t) 6t) 6t) 8)	/ THIRD-DOWN RECEIVING LEST Player, Team Lamb, Dal. Moore, Chi. Godwin, T.B. A. Brown, Phi. Thielen, Car. Hockenson, Min. (TE) St. Brown, Det. *Nacua, LA-R *LaPorta, Det. (TE) Olave N O	ADERS  Rec Ye 36 33 32 30 30 29 29 28 28 26 25	ards 627 531 445 437 323 324 320 467 256 360	Avg 1 17.4 16.1 13.9 14.6 10.8 11.2 11.0 16.7 9.8 14.4 12.4	Long 92t 58 42 38 25 29 33 80 35 45 34	TD 5
NFC Rank 1) 2) 3) 4t) 4t) 6t) 6t) 8)	/ THIRD-DOWN RECEIVING LEST Player, Team Lamb, Dal. Moore, Chi. Godwin, T.B. A. Brown, Phi. Thielen, Car. Hockenson, Min. (TE) St. Brown, Det. *Nacua, LA-R *LaPorta, Det. (TE) Olave N O	ADERS  Rec Ye 36 33 32 30 30 29 29 28 28 26 25	ards 627 531 445 437 323 324 320 467 256 360	Avg 1 17.4 16.1 13.9 14.6 10.8 11.2 11.0 16.7 9.8 14.4 17.3	Long 92t 58 42 38 25 29 33 80 35 45 34 43	TD 5 5 6 6 6 6 6 6 6 6 6 6 6 6 6 6 6 6 6
20)  NFC Rank 1) 2) 3) 4t) 4t) 6t) 6t) 8)	/ THIRD-DOWN RECEIVING LEST Player, Team Lamb, Dal. Moore, Chi. Godwin, T.B. A. Brown, Phi. Thielen, Car. Hockenson, Min. (TE) St. Brown, Det. *Nacua, LA-R *LaPorta, Det. (TE) Olave N O	ADERS  Rec Ya 36 33 32 30 29 29 28 26 25 24 23 21	ards 627 531 445 437 323 324 320 467 256 360 298 398 239	Avg 1 17.4 16.1 13.9 14.6 10.8 11.2 11.0 16.7 9.8 14.4 17.3	Long 92t 58 42 38 25 29 33 80 35 45 34 43	TD 5 5 6 6 6 6 6 6 6 6 6 6 6 6 6 6 6 6 6
NFC Rank  1) 2) 3) 4t) 4t) 6t) 6t) 8) 9) 11) 12) 13)	/ THIRD-DOWN RECEIVING LED Player, Team Lamb, Dal. Moore, Chi. Godwin, T.B. A. Brown, Phi. Thielen, Car. Hockenson, Min. (TE) St. Brown, Det. *Nacua, LA-R *LaPorta, Det. (TE) Olave, N.O. *Smith-Njigba, Sea. Evans, T.B. Lockett, Sea. *Addison, Min.	ADERS  Rec Ya 36 33 32 30 30 29 29 28 26 25 24 23 21 20	ards 627 531 445 437 323 324 320 467 256 360 298 398 239 378	Avg 1 17.4 16.1 13.9 14.6 10.8 11.2 11.0 16.7 9.8 14.4 17.3 11.4 18.9	Long 92t 58 42 38 25 29 33 80 35 45 34 43 37 62t	TD 5 5 6 6 6 6 6 6 6 6 6 6 6 6 6 6 6 6 6
20)  NFC Rank 1) 2) 3) 4t) 6t) 6t) 8) 9) 10) 11) 12) 13) 14) 15t)	/ THIRD-DOWN RECEIVING LET Player, Team Lamb, Dal. Moore, Chi Godwin, T.B. A. Brown, Phi. Thielen, Car. Hockenson, Min. (TE) St. Brown, Det. *Nacua, LA-R *LaPorta, Det. (TE) Olave, N.O. *Smith-Njigba, Sea. Evans, T.B. Lockett, Sea. *Addison, Min. D. London, Atl.	ADERS  Rec Y: 366 33 32 30 29 29 28 26 25 24 23 21 20 19	ards 627 531 445 437 323 324 320 467 256 360 298 298 239 378 257	Avg 1 17.4 16.1 13.9 14.6 10.8 11.2 11.0 16.7 9.8 14.4 17.3 11.4 18.9 13.5	Long 92t 58 42 38 25 29 33 80 35 45 34 43 37 62t 29	TD 5 5 6 6 6 6 6 6 6 6 6 6 6 6 6 6 6 6 6
20)  NFC Rank 1) 2) 3) 4t) 6t) 6t) 8) 9) 10) 11) 12) 13) 15t)	/ THIRD-DOWN RECEIVING LED Player, Team Lamb, Dal. Moore, Chi. Godwin, T.B. A. Brown, Phi. Thielen, Car. Hockenson, Min. (TE) St. Brown, Det. *Nacua, LA-R *LaPorta, Det. (TE) Olave, N.O. *Smith-Njigba, Sea. Evans, T.B. Lockett, Sea. *Addison, Min. D. London, Atl. D. Smith, Phi.	ADERS Rec Ye 36 33 32 30 30 29 28 26 25 24 23 21 20 19	ards 627 531 445 437 323 324 320 467 256 360 298 398 239 378 257 255	Avg 1 17.4 16.1 13.9 14.6 10.8 11.2 11.0 16.7 9.8 14.4 17.3 11.4 18.9 13.5 13.4	Long 92t 58 42 38 25 29 33 80 35 45 34 43 37 62t 29	TD 5 5 6 6 6 6 6 6 6 6 6 6 6 6 6 6 6 6 6
20)  NFC  Rank 1) 2) 3) 4t) 6t) 6t) 8) 9) 11) 11) 12) 13) 14) 15t) 17t)	/ THIRD-DOWN RECEIVING LET Player, Team Lamb, Dal. Moore, Chi Godwin, T.B. A. Brown, Phi. Thielen, Car. Hockenson, Min. (TE) St. Brown, Det. *Nacua, LA-R *LaPorta, Det. (TE) Olave, N.O. *Smith-Njigba, Sea. Evans, T.B. Lockett, Sea. *Addison, Min. D. London, Atl. D. Smith, Phi. Aiyuk, S.F.	ADERS Rec Ye 36 33 32 30 30 29 28 26 25 24 23 21 20 19	ards 627 531 445 437 323 324 320 467 256 360 298 398 239 378 257 255	Avg 1 17.4 16.1 13.9 14.6 10.8 11.2 11.0 16.7 9.8 14.4 17.3 11.4 18.9 13.5 13.4	Long 92t 58 42 38 25 29 33 80 35 45 34 43 37 62t 29	TD 5 5 6 6 6 6 6 6 6 6 6 6 6 6 6 6 6 6 6
20)  NFC .  Rank 1) 2) 3) 4t) 4t) 6t) 6t) 11) 12) 11) 15t) 15t) 17t)	/ THIRD-DOWN RECEIVING LED Player, Team Lamb, Dal. Moore, Chi. Godwin, T.B. A. Brown, Phi. Thielen, Car. Hockenson, Min. (TE) St. Brown, Det. *Nacua, LA-R *LaPorta, Det. (TE) Olave, N.O. *Smith-Njigba, Sea. Evans, T.B. Lockett, Sea. *Addison, Min. D. London, Atl. D. Smith, Phi. Aiyuk, S.F. Evernson, Dal. (TE)	ADERS Rec Ye 36 33 32 30 30 29 28 26 25 24 23 21 20 19 18 18	ards 627 531 445 323 324 320 467 256 360 298 239 378 257 255 267	Avg 1 17.4 16.1 13.9 14.6 10.8 11.2 11.0 16.7 9.8 14.4 17.3 11.4 18.9 13.5 13.4	Long 92t 58 42 38 25 29 33 80 35 45 37 62t 29 63t 25	TD 5 5 6 6 6 6 6 6 6 6 6 6 6 6 6 6 6 6 6
20)  NFC .  Rank 1) 2) 3) 4t) 4t) 6t) 6t) 11) 12) 11) 15t) 15t) 17t)	/ THIRD-DOWN RECEIVING LED Player, Team Lamb, Dal. Moore, Chi. Godwin, T.B. A. Brown, Phi. Thielen, Car. Hockenson, Min. (TE) St. Brown, Det. *Nacua, LA-R *LaPorta, Det. (TE) Olave, N.O. *Smith-Njigba, Sea. Evans, T.B. Lockett, Sea. *Addison, Min. D. London, Atl. D. Smith, Phi. Aiyuk, S.F. Evernson, Dal. (TE)	ADERS Rec Ye 36 33 32 30 30 29 28 26 25 24 23 21 20 19 18 18	ards 627 531 445 323 324 320 467 256 360 298 239 378 257 255 267	Avg 1 17.4 16.1 13.9 14.6 10.8 11.2 11.0 16.7 9.8 14.4 17.3 11.4 18.9 13.5 13.4	Long 92t 58 42 38 25 29 33 80 35 45 37 62t 29 63t 25	TD 5 5 6 6 6 6 6 6 6 6 6 6 6 6 6 6 6 6 6
20)  NFC Rank 12) 23) 4t) 4t) 66t) 8) 9) 11) 12) 113) 15t) 17t) 17t)	/ THIRD-DOWN RECEIVING LED Player, Team Lamb, Dal. Moore, Chi. Godwin, T.B. A. Brown, Phi. Thielen, Car. Hockenson, Min. (TE) St. Brown, Det. *Nacua, LA-R *LaPorta, Det. (TE) Olave, N.O. *Smith-Njigba, Sea. Evans, T.B. Lockett, Sea. *Addison, Min. D. London, Atl. D. Smith, Phi. Aiyuk, S.F. Ferguson, Dal. (TE) *Reed, G.B. Kupp, LA-R	ADERS Rec Ye 36 33 32 30 30 29 28 26 25 24 23 21 20 19 18 18	ards 627 531 445 323 324 320 467 256 360 298 239 378 257 255 267	Avg 1 17.4 16.1 13.9 14.6 10.8 11.2 11.0 16.7 9.8 14.4 17.3 11.4 18.9 13.5 13.4	Long 92t 58 42 38 25 29 33 80 35 45 37 62t 29 63t 25	TD 5 5 6 6 6 6 6 6 6 6 6 6 6 6 6 6 6 6 6
20)  NFC Rank 12) 33) 4t) 4t) 6t) 8) 90) 11) 112) 113) 15t) 17t) 17t) 17tt)	/ THIRD-DOWN RECEIVING LET Player, Team Lamb, Dal. Moore, Chi Godwin, T.B. A. Brown, Phi. Thielen, Car. Hockenson, Min. (TE) St. Brown, Det. *Nacua, LA-R *LaPorta, Det. (TE) Olave, N.O. *Smith-Njigba, Sea. Evans, T.B. Lockett, Sea. *Addison, Min. D. London, Atl. D. Smith, Phi. Aiyuk, S.F.	ADERS Rec Ye 36 33 32 30 30 29 28 26 25 24 23 21 20 19 18 18	ards 627 531 445 323 324 320 467 256 360 298 239 378 257 255 267	Avg 1 17.4 16.1 13.9 14.6 10.8 11.2 11.0 16.7 9.8 14.4 17.3 11.4 18.9 13.5 13.4	Long 92t 58 42 38 25 29 33 80 35 45 37 62t 29 63t 25	TD 5 5 6 6 6 6 6 6 6 6 6 6 6 6 6 6 6 6 6

Rank	Player, Team	Rush	Rec	Tot
1)	McCaffrey, S.F. (RB)	83	31	114
2)	Lamb, Dal. (WR)	6	80	86
3)	St. Brown, Det. (WR)	2	75	77
4)	*Robinson, Atl. (RB)	50	24	74
5)	*Nacua, LA-R (WR)	5	68	73
5)	K. Williams, LA-R (RB)	62	9	7:
7)	A. Brown, Phi. (WR)	0	70	70
B)	R. White, T.B. (RB)	46	23	69
9t)	Conner, Ariz (RB)	57	11	68
9t)	Hubbard, Car. (RB)	59	9	68
9t)	Hurts, Phi. (QB)	68	0	68
9t)	Pollard, Dal. (RB)	56	12	68
13)	S. Barkley, NY-G (RB)	51	16	6
14)	Montgomery, Det. (RB)	59	7	66
15t)	Kamara, N.O. (RB)	42	23	6
15t)	Moore, Chi. (WR)	1	64	6
17)	*Gibbs, Det. (RB)	42	20	62
18t)	Aiyuk, S.F. (WR)	0	61	61
18t)	Robinson, Was. (RB)	46	15	61
	Swift, Phi. (RB)	50	8	58

NFC	/ LEADING PUNTERS												
										Opp	Ret	In	Net
Rank	: Player, Team	No	Yards	Lg	Avg	TB	Blk	Dwn	OB	Ret	Yds	20	Avg
1)	Anger, Dal.	44	2262	63	51.4	2	0	3	2	24	247	17	44.9
2)	Gillikin, Ariz	51	2580	77	50.6	2	0	9	2	29	318	11	43.6
3)	Camarda, T.B.	77	3854	74	50.1	9	0	9	11	38	455	26	41.8
4)	Dickson, Sea.	66	3303	73	50.0	8	0	9	3	34	232	25	44.1
5)	Mann, Phi.	44	2190	63	49.8	1	0	9	2	27	237	15	43.9
6)	*E. Evans, LA-R	63	3101	72	49.2	7	1	5	7	32	495	20	38.5
7)	Wright, Min.	59	2873	68	48.7	7	0	2	7	27	260	16	41.9
8)	Wishnowsky, S.F.	52	2480	67	47.7	2	0	11	4	22	220	26	42.7
9)	Pinion, Atl.	75	3523	66	47.0	3	0	5	12	31	353	27	41.5
10)	Hekker, Car.	82	3838	69	46.8	5	0	14	6	31	210	25	43.0
11)	Fox, Det.	57	2646	70	46.4	5	0	8	3	21	168	26	41.7
12)	Whelan, G.B.	57	2634	68	46.2	5	0	5	2	23	270	18	39.7
13)	Gill, Chi.	67	3088	76	46.1	8	0	10	6	30	381	18	38.0
14)	Way, Was.	73	3361	66	46.0	2	2	11	1	34	271	30	40.7
15)	Gillan, NY-G	95	4372	74	46.0	4	0	9	7	39	270	35	42.3
16)	*Hedley, N.O.	75	3224	62	43.0	4	0	8	10	29	163	31	39.7

NFC ,	/ PUNT RETURN LEADERS						
Rank	Player, Team	Ret	FC	Yards	Avg	Long	TD
1)	Covey, Phi.	29	18	417	14.4	54	0
2)	Shaheed, N.O.	25	23	339	13.6	76t	1
3)	Olszewski, PitNY-G	24	8	281	11.7	94t	1
4)	Raymond, Det.	29	23	331	11.4	42	0
5)	Dallas, Sea.	25	16	265	10.6	32	0
6)	Dortch, Ariz	29	8	275	9.5	49	0
7)	Thompkins, T.B.	25	18	234	9.4	51	0
8)	Smith-Marsette, Car.	37	20	322	8.7	79t	1
9)	McCloud, S.F.	24	9	203	8.5	19	0
10)	T. Taylor, Chi.	23	21	188	8.2	31	0
11)	Alford, Atl.	20	7	160	8.0	23	0
12)	Crowder, Was.	35	14	278	7.9	61	0
13)	Powell, Min.	37	14	289	7.8	25	0
14)	Trammell, LA-R	25	19	183	7.3	29	0

# NFC / KICKOFF RETURN LEADERS Rank Player, Team 1) Nixon, G.B.

Ret Yards Avg Long TD 30 782 26.1 51 0

## NFC / LEADERS IN INTERCEPTIONS

Rank	Player, Team	Int	Yards	Avg	Long	TD	
1)	Bland, Dal.	9	209	23.2	63t	5	
2)	Bates, Atl.	6	95	15.8	92t	1	
3)	Ward, S.F.	5	91	18.2	66t	1	
4t)	Mathieu, N.O.	4	122	30.5	74	1	
4t)	J. Johnson, Chi.	4	65	16.3	39t	1	
4t)	Warner, S.F.	4	63	15.8	32	0	
4t)	Edmunds, Chi.	4	61	15.3	45t	1	
4t)	Thompson, Ariz	4	49	12.3	35	0	
4t)	*Stevenson, Chi.	4	46	11.5	34	0	
4t)	K. Joseph, Det.	4	37	9.3	22	0	
4t)	Adebo, N.O.	4	32	8.0	27	0	
4t)	Love, Sea.	4	7	1.8	7	0	
13t)	*Branch, Det.	3	63	21.0	50t	1	
13t)	Murphy, Min.	3	59	19.7	37	0	
13t)	Lenoir, S.F.	3		16.3	28	0	
13t)	Hufanga, S.F.	3	48	16.0	28	0	
13t)	Jacobs, Det.	3	45	15.0	20	0	
13t)	Fuller, LA-R	3	39	13.0	21	0	
13t)	Winfield, T.B.	3	28	9.3	28	0	
13t)	McKinney, NY-G	3	22	7.3	18	0	
13t)	Blankenship, Phi.	3	17	5.7	17	0	
13t)	Witherspoon, LA-R	3	17	5.7	17	0	
13t)	Edwards, Chi.	3	4	1.3	2	0	

## NFC / LEADERS IN SACKS

NFC ,	LEADERS IN SACKS	
Rank	Player, Team	Sacks
1)	Hunter, Min. (LB)	16.5
2)	Parsons, Dal. (LB)	14.0
3)	Sweat, WasChi. (DE)	12.5
4t)	Hutchinson, Det. (DE)	11.5
4t)	Thibodeaux, NY-G (LB)	11.5
6)	Reddick, Phi. (LB)	11.0
7)	Bosa, S.F. (DE)	10.5
8t)	Gary, G.B. (LB)	9.0
8t)	Mafe, Sea. (LB)	9.0
8t)	*Turner, LA-R (DT)	9.0
11)	Granderson, N.O. (DE)	8.5
12t)	Burns, Car. (LB)	8.0
12t)	Donald, LA-R (DL)	8.0
12t)	Smith, G.B. (LB)	8.0
12t)	Wonnum, Min. (LB)	8.0
12t)	*Young, LA-R (LB)	8.0
17t)	Armstrong, Dal. (DE)	7.5
17t)	Clark, G.B. (DT)	7.5
17t)	*Diaby, T.B. (LB)	7.5
17t)	Young, WasS.F. (DE)	7.5

	m . 1 .		<b>a</b> 1 .		***			
OFFENSE GAMES (Won-Lost)	Balt. 13-4	Dal. 12-5	Clev. 11-6	Hou. 10-7	<b>Miami</b> 11-6	K.C. 11-6	Pitt. 10-7	Buff. 11-6
FIRST DOWNS	359	385	325	329	360	350	287	381
Rushing	144	113	121	84	113	107	115	158
Passing	180	229	173	215	223	216	153	199
Penalty	35	43	31	30	24	27	19	24
YDS GAINED (tot)	6296	6317	5710	5820	6822	5972	5173	6366
Avg per Game	370.4	371.6	335.9	342.4	401.3	351.3	304.3	374.5
RUSHING (net)	2661	1920	2017	1647	2308	1784	2010	2212
Avg per Game	156.5	112.9	118.6	96.9	135.8	104.9	118.2	130.1
Rushes	541	468	518	444	456	417	487	512
Yards per Rush	4.9	4.1	3.9	3.7	5.1	4.3	4.1	4.3
PASSING (net)	3635	4397	3693	4173	4514	4188	3163	4154
Avg per Game	213.8	258.6	217.2	245.5	265.5	246.4	186.1	244.4
Passes Att.	494	614	624	592	566	635	506	579
Completed	328	428	355	372	393	421	323	385
Pct Completed	66.4	69.7	56.9	62.8	69.4	66.3	63.8	66.5
Yards Gained	3881	4660	4011	4578	4698	4383	3421	4306
Sacked	41	40	45	47	31	28	36	24
Yards Lost	246	263	318	405	184	195	258	152
Had intercepted	7	10	23	8	15	17	9	18
Yards Opp Ret	89	138	438	138	297	200	168	83
Opp TDs on Int	1	0	4	1	3	2	0	0
PUNTS	67	44	90	80	53	59	89	51
Avg Yards	47.1	51.4	49.4	46.7	45.7	47.1	44.0	45.8
PUNT RETURNS	29	18	41	30	27	41	30	31
Avg Return	14.4	5.4	8.4	9.7	9.8	9.3	8.6	11.6
Returned for TD	1	0	0	0	0	0	0	1
KICKOFF RETURNS	13	18	11	23	18	12	24	17
Avg Return	24.5	21.8	23.7	26.7	24.5	20.1	23.5	20.5
Returned for TD PENALTIES	102	115	115	114	97	96	86	106
Yards Penalized	955	964	897	937	767	845	753	883
FUMBLES BY	23	13	27	17	24	20	21	20
Fumbles Lost	12	6	14	6	10	11	7	10
Opp Fumbles	25	19	21	19	19	23	26	21
Opp Fum Lost	13	9	10	10	12	9	11	12
POSS. TIME (avg)		31:48	32:19	29:28	30:10	30:28	29:39	31:46
TOUCHDOWNS	55	57	42	40	61	39	31	54
Rushing	26	14	15	10	27	9	16	22
Passing	27	36	24	27	30	28	13	29
Returns	2	7	3	3	4	2	2	3
EXTRA-PT KICKS	51/52	49/52	30/33	31/33	58/59	38/38	27/28	49/50
2-PT CONVERSIONS	2/2	4/5	6/9	2/7	0/2	0/1	1/3	3/4
FIELD GOALS/FGA	32/37	36/38	34/37	34/38	24/28	33/35	29/31	24/29
POINTS SCORED	483	509	396	377	496	371	304	451
DEFENSE	Balt.	Dal.	Clev.	Hou.	Miami	K.C.	Pitt.	Buff.
POINTS ALLOWED	280	315	362	353	391	294	324	311
OPP FIRST DOWNS	306	311	253	332	321	300	311	313
Rushing	96	108	87	110	109	107	95	96
Passing	175	166	136	185	186	169	186	183
Penalty	35	37	30	37	26	24	30	34
OPP YARDS GAINED	5123	5095	4593	5622	5411	4926	5816	5222
Avg per Game	301.4	299.7	270.2	330.7	318.3	289.8	342.1	307.2
OPP RUSHING(net)	1860	1910 112.4	1793 105.5	1643 96.6	1650 97.1	1925 113.2	1956 115.1	1880 110.6
Avg per Game Rushes	109.4 415	459	420	468	433	432	454	409
Yards per Rush	4.5	4.2	4.3	3.5	3.8	4.5	4.3	4.6
OPP PASSING(net)	3263	3185	2800	3979	3761	3001	3860	3342
Avg per Game	191.9	187.4	164.7	234.1	221.2	176.5	227.1	196.6
Passes Att.	634	509	535	565	568	556	573	552
Completed	384	308	307	382	380	340	348	363
Pct Completed	60.6	60.5	57.4	67.6	66.9	61.2	60.7	65.8
Sacked	60	46	49	46	56	57	47	54
Yards Lost	454	296	349	355	371	351	304	334
INTERCEPTED BY	18	17	18	14	15	8	16	18
Yards Returned	258	249	135	63	270	69	184	148
Returned for TD	1	5	2	0	4	0	1	2
OPP PUNT RETURNS	32	24	45	29	17	20	29	19
Avg return	13.5	10.3	10.0	6.6	12.2	10.4	9.3	12.5
OPP KICKOFF RET	20	8	30	26	15	11	18	29
Avg return		24.8	21.2	21.9	30.5	28.3	26.4	22.4
OPP TOUCHDOWNS	23.0							
	26	36	44	37	48	32	32	34
Rushing	26 6	36 14	44 15	37 19	48 15	32 10	32 9	34 14
Rushing Passing	26 6 18	36 14 21	44 15 23	37 19 17	48 15 27	32 10 19	32 9 23	34 14 18
Rushing	26 6	36 14	44 15	37 19	48 15	32 10	32 9	34 14

OFFENSE								
OFFENSE	G.B.	LA-R	Det.	Phil.	T.B.	Cin.	Denv.	Ind.
GAMES (Won-Lost)	9-8	10-7	12-5	11-6	9-8	9-8	8-9	9-8
FIRST DOWNS	338	351	375	377	300	329	301	324
Rushing	101	110	124	149	79	90	116	113
Passing	211	206	228	197	188	208	154	178
Penalty	26	35	23	31	33	31	31	33
YDS GAINED (tot)	5873	6108	6712	6024	5321	5422	5072	5725
Avg per Game	345.5	359.3	394.8	354.4	313.0	318.9	298.4	336.8
RUSHING (net)	1905	2045	2311	2190	1509	1527	1810	2059
Avg per Game	112.1	120.3	135.9	128.8	88.8	89.8	106.5	121.1
Rushes	441	477	500	510	439	383	451	479
Yards per Rush	4.3	4.3	4.6	4.3	3.4	4.0	4.0	4.3
PASSING (net)	3968	4063	4401	3834	3812	3895	3262	3666
Avg per Game	233.4	239.0	258.9	225.5	224.2	229.1	191.9	215.6
Passes Att.	581	583	606	563	568	615	513	574
Completed	374	361	408	369	364	420	337	355
Pct Completed	64.4	61.9	67.3	65.5	64.1	68.3	65.7	61.8
Yards Gained	4210	4300	4606	4067	4044	4257	3566	3882
Sacked	30	34	31	39	40	50	52	41
Yards Lost	242	237	205	233	232	362	304	216
Had intercepted	11	13	12	16	10	14	9	10
Yards Opp Ret	202	115	166	187	28	129	23	101
Opp TDs on Int	0	1	2	2	0	1	0	0
PUNTS	57	64	57	52	77	76	79	69
Avg Yards	46.2	48.5	46.4	48.8	50.1	44.3	46.3	47.6
PUNT RETURNS	26	28	29	29	25	34	20	29
Ava Return	26 7.3	7.3	11.4	14.4	9.4	10.2	16.3	9.2
Returned for TD	0	0	0	0	9.4	10.2	16.3	0
KICKOFF RETURNS	31	9	19	13	16	17	16	9
	25.3	16.1	22.2	19.5	20.4	22.8	24.9	22.2
Avg Return Returned for TD	0	0	0	19.5	0	0	1	0
	105	89	97	95	100	76	99	95
PENALTIES Yards Penalized	856	720	843	785	751	614	749	685
FUMBLES BY							21	
Fumbles Lost	23	11	18	22 12	21	10	13	21 12
	15	14	16	22	26	18	32	23
Opp Fumbles		5		9			15	9
Opp Fum Lost	11		7		13	9		
POSS. TIME (avg) TOUCHDOWNS	29:43 44	30:36 44	31:14 58	30:44	29:25 37	30:30 41	29:31	28:53
	10	18	27	22	8	12	30	19
Rushing	32	26	30	24	28	27	28	18
Passing Returns	2	0	1	3	1	2 /	20	5
EXTRA-PT KICKS		32/37	48/52	45/46	33/33	40/40	29/31	35/36
	34/39	4/6					4/7	
2-PT CONVERSIONS	2/5				2/4	1/1	4//	4/5
			3/6	1/2	00/01			
FIELD GOALS/FGA	27/33	32/43	19/21	30/32	29/31	26/31	30/34	33/41
POINTS SCORED					29/31 348			33/41 396
POINTS SCORED	27/33 383	32/43 404	19/21 461	30/32 433	348	26/31 366	30/34 357	396
POINTS SCORED  DEFENSE	27/33 383 G.B.	32/43 404 LA-R	19/21 461 Det.	30/32 433 Phil.	348 T.B.	26/31 366 Cin.	30/34 357 <b>Denv.</b>	396 Ind.
POINTS SCORED  DEFENSE POINTS ALLOWED	27/33 383 G.B. 350	32/43 404 <b>LA-R</b> 377	19/21 461 <b>Det.</b> 395	30/32 433 Phil. 428	348 T.B. 325	26/31 366 Cin. 384	30/34 357 <b>Denv.</b> 413	396 Ind. 415
POINTS SCORED  DEFENSE POINTS ALLOWED OPP FIRST DOWNS	27/33 383 G.B. 350 340	32/43 404 <b>LA-R</b> 377 329	19/21 461 <b>Det.</b> 395 339	30/32 433 Phil. 428 364	348 T.B. 325 337	26/31 366 Cin. 384 351	30/34 357 <b>Denv.</b> 413 349	396 Ind. 415 346
POINTS SCORED  DEFENSE POINTS ALLOWED OPP FIRST DOWNS Rushing	27/33 383 G.B. 350 340 120	32/43 404 <b>LA-R</b> 377 329 108	19/21 461 <b>Det.</b> 395 339 91	30/32 433 Phil. 428 364 111	348 T.B. 325 337 101	26/31 366 Cin. 384 351 127	30/34 357 <b>Denv.</b> 413 349 119	396 Ind. 415 346 123
POINTS SCORED  DEFENSE POINTS ALLOWED OPP FIRST DOWNS Rushing Passing	27/33 383 G.B. 350 340 120 189	32/43 404 <b>LA-R</b> 377 329 108 193	19/21 461 <b>Det.</b> 395 339 91 209	30/32 433 Phil. 428 364 111 222	348 T.B. 325 337 101 213	26/31 366 Cin. 384 351 127 201	30/34 357 <b>Denv.</b> 413 349 119 201	396 Ind. 415 346 123 192
POINTS SCORED  DEFENSE POINTS ALLOWED OPP FIRST DOWNS Rushing Passing Penalty	27/33 383 G.B. 350 340 120 189 31	32/43 404 <b>LA-R</b> 377 329 108 193 28	19/21 461 <b>Det.</b> 395 339 91 209 39	30/32 433 Phil. 428 364 111 222 31	348 T.B. 325 337 101 213 23	26/31 366 Cin. 384 351 127 201 23	30/34 357 <b>Denv.</b> 413 349 119 201 29	396  Ind. 415 346 123 192 31
POINTS SCORED  DEFENSE POINTS ALLOWED OPP FIRST DOWNS Rushing Passing Penalty OPP YARDS GAINED	27/33 383 G.B. 350 340 120 189 31 5696	32/43 404 <b>LA-R</b> 377 329 108 193 28 5744	19/21 461 <b>Det.</b> 395 339 91 209 39 5714	30/32 433 Phil. 428 364 111 222 31 6054	348 T.B. 325 337 101 213 23 5852	26/31 366 Cin. 384 351 127 201 23 6368	30/34 357 <b>Denv.</b> 413 349 119 201 29 6303	396  Ind. 415 346 123 192 31 5947
POINTS SCORED  DEFENSE POINTS ALLOWED OPP FIRST DOWNS Rushing Passing Penalty OPP YARDS GAINED Avg per Game	27/33 383 G.B. 350 340 120 189 31 5696 335.1	32/43 404 <b>LA-R</b> 377 329 108 193 28 5744 337.9	19/21 461 <b>Det.</b> 395 339 91 209 39 5714 336.1	30/32 433 Phil. 428 364 111 222 31 6054 356.1	348  T.B. 325 337 101 213 23 5852 344.2	26/31 366 Cin. 384 351 127 201 23 6368 374.6	30/34 357 <b>Denv.</b> 413 349 119 201 29 6303 370.8	396  Ind. 415 346 123 192 31 5947 349.8
POINTS SCORED  DEFENSE POINTS ALLOWED OPP FIRST DOWNS Rushing Passing Penalty OPP YARDS GAINED AV9 per Game OPP RUSHING(net)	27/33 383 G.B. 350 340 120 189 31 5696 335.1 2181	32/43 404 <b>LA-R</b> 377 329 108 193 28 5744 337.9 1816	19/21 461 <b>Det.</b> 395 339 91 209 39 5714 336.1 1509	30/32 433 Phil. 428 364 111 222 31 6054 356.1 1758	348  T.B. 325 337 101 213 23 5852 344.2 1620	26/31 366 Cin. 384 351 127 201 23 6368 374.6 2145	30/34 357 <b>Denv.</b> 413 349 119 201 29 6303 370.8 2331	396  Ind. 415 346 123 192 31 5947 349.8 2105
POINTS SCORED  DEFENSE POINTS ALLOWED OPP FIRST DOWNS Rushing Passing Penalty OPP YARDS GAINED AVg per Game OPP RUSHING(net) Avg per Game	27/33 383 G.B. 350 340 120 189 31 5696 335.1 2181 128.3	32/43 404 LA-R 377 329 108 193 28 5744 337.9 1816 106.8	19/21 461 <b>Det.</b> 395 339 91 209 39 5714 336.1 1509 88.8	30/32 433 Phil. 428 364 111 222 31 6054 356.1 1758 103.4	348  T.B. 325 337 101 213 23 5852 344.2 1620 95.3	26/31 366 Cin. 384 351 127 201 23 6368 374.6 2145 126.2	30/34 357 <b>Denv.</b> 413 349 119 201 29 6303 370.8 2331 137.1	396  Ind. 415 346 123 192 31 5947 349.8 2105 123.8
POINTS SCORED  DEFENSE POINTS ALLOWED OPP FIRST DOWNS Rushing Passing Penalty OPP YARDS GAINED AVg per Game OPP RUSHING(net) Avg per Game Rushes	27/33 383 G.B. 350 340 120 189 31 5696 335.1 2181 128.3 493	32/43 404 <b>LA-R</b> 377 329 108 193 28 5744 337.9 1816 106.8 433	19/21 461 <b>Det.</b> 395 339 91 209 39 5714 336.1 1509 88.8 408	30/32 433 Phil. 428 364 111 222 31 6054 356.1 1758 103.4 410	348  T.B. 325 337 101 213 23 5852 344.2 1620 95.3	26/31 366 Cin. 384 351 127 201 23 6368 374.6 2145 126.2 456	30/34 357 <b>Denv.</b> 413 349 119 201 29 6303 370.8 2331 137.1	396  Ind. 415 346 123 192 31 5947 349.8 2105 123.8 518
POINTS SCORED  DEFENSE POINTS ALLOWED OPP FIRST DOWNS Rushing Passing Penalty OPP YARDS GAINED AVG per Game OPP RUSHING(net) AVG per Game Rushes Yards per Rush	27/33 383 G.B. 350 340 120 189 31 5696 335.1 2181 128.3 493	32/43 404 <b>LA-R</b> 377 329 108 193 28 5744 337.9 1816 106.8 433 4.2	19/21 461 <b>Det.</b> 395 339 91 209 39 5714 336.1 1509 88.8 408	30/32 433 Phil. 428 364 111 222 31 6054 356.1 1758 103.4 410	348  T.B. 325 337 101 213 23 5852 344.2 1620 95.3 422 3.8	26/31 366 Cin. 384 351 127 201 23 6368 374.6 2145 126.2 456 4.7	30/34 357 <b>Denv.</b> 413 349 119 201 29 6303 370.8 2331 137.1 469 5.0	396  Ind. 415 346 123 192 31 5947 349.8 2105 123.8 518 4.1
POINTS SCORED  DEFENSE POINTS ALLOWED OPP FIRST DOWNS Rushing Passing Penalty OPP YARDS GAINED Avg per Game OPP RUSHING(net) Avg per Game Rushes Yards per Rush OPP PASSING(net)	27/33 383 G.B. 350 340 120 189 31 5696 335.1 2181 128.3 4.93 4.4	32/43 404 <b>LA-R</b> 377 329 108 193 28 5744 337.9 1816 106.8 433 4.2	19/21 461 <b>Det.</b> 395 339 91 209 39 5714 336.1 1509 88.8 408 3.7 4205	30/32 433 Phil. 428 364 111 222 31 6054 356.1 1758 103.4 410 4.3	348  T.B. 325 337 101 213 23 5852 344.2 1620 95.3 422 3.8 4232	26/31 366 Cin. 384 351 127 201 23 6368 374.6 2145 126.2 456 4.7 4223	30/34 357 <b>Denv.</b> 413 349 119 201 29 6303 370.8 2331 137.1 469 5.0 3972	396  Ind. 415 346 123 192 31 5947 349.8 2105 123.8 518 4.1 3842
POINTS SCORED  DEFENSE POINTS ALLOWED OPP FIRST DOWNS Rushing Passing Penalty OPP YARDS GAINED AVG per Game OPP RUSHING(net) AVG per Game Rushes Yards per Rush OPP PASSING(net) AVG per Game	27/33 383 G.B. 350 340 120 189 31 5696 335.1 2181 128.3 493 4.4 3515 206.8	32/43 404 LA-R 377 329 108 193 28 5744 337.9 1816 106.8 433 4.2 3928 231.1	19/21 461 <b>Det.</b> 395 339 91 209 39 5714 336.1 1509 88.8 408 3.7 4205 247.4	30/32 433 Phil. 428 364 111 222 31 6054 356.1 1758 103.4 410 4.3 4296 252.7	348  T.B. 325 337 101 213 23 5852 344.2 1620 95.3 422 3.8 4232 248.9	26/31 366 Cin. 384 351 127 201 23 6368 374.6 2145 126.2 456 4.7 4223 248.4	30/34 357 <b>Denv.</b> 413 349 119 201 29 6303 370.8 2331 137.1 469 5.0 3972 2333.6	396  Ind. 415 346 123 192 31 5947 349.8 2105 123.8 518 4.1 3842 226.0
POINTS SCORED  DEFENSE POINTS ALLOWED OPP FIRST DOWNS Rushing Passing Penalty OPP YARDS GAINED Avg per Game OPP RUSHING(net) Avg per Game Rushes Yards per Rush OPP PASSING(net) Avg per Game Passes Att.	27/33 383 G.B. 350 340 120 189 31 5696 335.1 2181 128.3 4.4 3515 206.8 523	32/43 404 <b>LA-R</b> 377 329 108 193 28 5744 337.9 1816 106.8 4.2 3928 231.1 604	19/21 461 <b>Det.</b> 395 339 91 209 39 5714 336.1 1509 88.8 408 3.7 4205 247.4 588	30/32 433 Phil. 428 364 111 222 31 6054 356.1 1758 103.4 410 4.3 4296 252.7 652	348  T.B. 325 337 101 213 23 5852 344.2 1620 95.3 422 3.8 4232 248.9 611	26/31 366 Cin. 384 351 127 201 23 6368 374.6 2145 126.2 456 4.7 4223 248.4 555	30/34 357 Denv. 413 349 201 29 6303 370.8 2331 137.1 469 5.0 3972 233.6 572	396  Ind. 415 346 123 192 31 5947 349.8 2105 123.8 4.1 3842 226.0 568
POINTS SCORED  DEFENSE POINTS ALLOWED OPP FIRST DOWNS Rushing Passing Penalty OPP YARDS GAINED AV9 per Game OPP RUSHING(net) AV9 per Game Rushes Yards per Rush OPP PASSING(net) AV9 per Game Passes Att. Completed	27/33 383 G.B. 350 120 120 189 31 5696 335.1 2181 128.3 493 4.4 3515 206.8 523 342	32/43 404 <b>LA-R</b> 377 329 108 193 28 5744 337.9 1816 106.8 433 4.2 3928 231.1 604 367	19/21 461 <b>Det.</b> 335 339 91 209 8714 336.1 1509 88.8 408 3.7 4205 247.4 588	30/32 433 Phil. 428 364 111 222 31 6054 356.1 1758 103.4 410 4.3 4296 252.7 652 425	348  T.B. 325 337 101 213 23 5852 344.2 1620 95.3 422 3.8 4232 248.9 611 404	26/31 366 Cin. 384 351 127 201 23 6368 374.6 2145 126.2 456 4.7 4223 248.4 555 364	30/34 357 Denv. 413 349 119 201 29 6303 370.8 2331 137.1 469 5.0 3972 233.6 572 382	396  Ind. 415 346 123 31 5947 349.8 2105 123.8 518 4.1 3842 226.0 568 370
POINTS SCORED  DEFENSE POINTS ALLOWED OPP FIRST DOWNS Rushing Passing Penalty OPP YARDS GAINED Avg per Game OPP RUSHING(net) Avg per Game Rushes Yards per Rush OPP PASSING(net) Avg per Game Passes Att. Completed Pct Completed	27/33 383 G.B. 350 340 120 189 31 5696 335.1 2181 128.3 4.4 3515 206.8 523 342 65.4	32/43 404 LA-R 377 329 108 193 28 5744 337.9 1816 433 4.2 3928 231.1 604 367 60.8	19/21 461 <b>Det.</b> 395 339 91 209 5714 336.1 1509 88.8 408 3.7 4205 247.4 588 371 63.1	30/32 433 Phil. 428 364 111 222 31 6054 356.1 1758 103.4 410 4.3 4296 252.7 6652 425 665.2	348  T.B. 325 337 101 213 23 5852 344.2 1620 95.3 422 3.8 4232 248.9 611 404 666.1	26/31 366 Cin. 384 351 127 201 23 6368 374.6 2145 126.2 456 4.7 4223 248.4 555 364 65.6	30/34 357 Denv. 413 349 201 29 6303 370.8 2331 1469 5.0 3972 233.6 572 382 66.8	396  Ind. 415 346 123 192 31 5947 349.8 2105 123.8 518 4.1 3842 226.0 568 370 65.1
POINTS SCORED  DEFENSE POINTS ALLOWED OPP FIRST DOWNS Rushing Passing Penalty OPP YARDS GAINED Avg per Game OPP RUSHING(net) Avg per Game Rushes Yards per Rush OPP PASSING(net) Avg per Game Passes Att. Completed Pct Completed Sacked	27/33 383 G.B. 350 340 120 189 31 5696 335.1 2181 128.3 4.4 3515 206.8 523 342 65.4	32/43 404 LA-R 377 329 108 193 28 5744 337.9 1816 106.8 4.2 3928 231.1 604 367 60.8 41	19/21 461 <b>Det.</b> 395 339 91 209 39 5714 336.1 1509 88.8 408 3.7 4205 247.4 588 371 63.1	30/32 433 Phil. 428 364 111 222 31 6054 356.1 1758 103.4 410 4.3 4296 252.7 652 425 65.2 43	348  T.B. 325 337 101 213 23 5852 1620 95.3 44.2 1620 95.3 422 3.8 4232 248.9 611 404 66.1	26/31 366 Cin. 384 351 127 201 23 6368 374.6 2145 126.2 456 4.7 4223 248.4 555 364 65.6	30/34 357 Denv. 413 349 119 201 6303 370.8 2331 137.1 469 5.0 3972 233.6 572 238.2 66.8	396  Ind. 415 346 123 192 31 5947 349.8 2105 123.8 518 4.1 3842 226.0 65.1 51
POINTS SCORED  DEFENSE POINTS ALLOWED OPP FIRST DOWNS Rushing Passing Penalty OPP YARDS GAINED Avg per Game OPP RUSHING(net) Avg per Game Rushes Yards per Rush OPP PASSING(net) Avg per Game Passes Att. Completed Pct Completed	27/33 383 G.B. 350 340 120 189 31 5696 335.1 2181 128.3 4.4 3515 206.8 523 342 65.4	32/43 404 LA-R 377 329 108 193 28 5744 337.9 1816 106.8 433 4.2 3928 231.1 604 367 60.8	19/21 461 <b>Det.</b> 395 339 91 209 5714 336.1 1509 88.8 408 3.7 4205 247.4 588 371 63.1	30/32 433 Phil. 428 364 111 222 31 6054 356.1 1758 103.4 410 4.3 4296 252.7 6652 425 665.2	348  T.B. 325 337 101 213 23 5852 344.2 1620 95.3 422 3.8 4232 248.9 611 404 666.1	26/31 366 Cin. 384 351 127 201 23 6368 374.6 2145 126.2 456 4.7 4223 248.4 555 364 65.6	30/34 357 Denv. 413 349 201 29 6303 370.8 2331 1469 5.0 3972 233.6 572 382 66.8	396  Ind. 415 346 123 192 31 5947 349.8 2105 123.8 518 4.1 3842 226.0 568 370 65.1
POINTS SCORED  DEFENSE POINTS ALLOWED OPP FIRST DOWNS Rushing Passing Penalty OPP YARDS GAINED Avg per Game OPP RUSHING(net) Avg per Game Rushes Yards per Rush OPP PASSING(net) Avg per Game Passes Att. Completed Pct Completed Sacked Yards Lost INTERCEPTED BY	27/33 383 G.B. 350 340 120 189 31 5696 335.1 2181 128.3 4.4 3515 206.8 523 342 65.4 45 288 7	32/43 404 LA-R 377 329 108 193 28 5744 337.9 1816 106.8 433 4.2 23928 231.1 604 367 60.8 41 267 10	19/21 461 <b>Det.</b> 395 339 91 209 39 5714 336.1 1509 88.8 408 3.7 4205 247.4 588 371 63.1 41 357	30/32 433 Phil. 428 364 1111 222 31 6054 356.1 1758 103.4 410 4.3 4296 252.7 652 425 65.2 43 255 9	348  T.B. 325 337 101 213 5852 344.2 1620 95.3 422 248.9 611 404 66.1 48 336	26/31 366  Cin. 384 351 127 201 23 6368 374.6 2145 126.2 456 4.7 4223 248.4 65.6 44 257 17	30/34 357 Denv. 413 349 119 201 29 6303 370.8 2331 137.1 469 5.0 3972 233.6 572 233.6 66.8 42 330 11	396  Ind. 415 346 123 1992 31 5947 349.8 2105 123.8 518 4.1 3842 226.0 568 370 65.1 51 315
POINTS SCORED  DEFENSE POINTS ALLOWED OPP FIRST DOWNS Rushing Passing Penalty OPP YARDS GAINED AVG PER GAME OPP RUSHING(net) AVG PER GAME Rushes Yards PER GAME PASSING(net) AVG PER GAME PASSES Att. Completed PCC Completed Sacked Yards Lost INTERCEPTED BY Yards Returned	27/33 383 G.B., 350 340 120 189 31 5696 335.1 2181 1283 4.4 3515 206.8 523 342 65.4 45 288	32/43 404 LA-R 377 329 108 193 28 5744 337.9 1816 106.8 433 4.2 3928 231.1 604 367 60.8 41 267	19/21 461 <b>Det.</b> 395 339 91 209 39 5714 1509 88.8 408 247.4 588 371 63.1 41 357	30/32 433 Phil. 428 364 111 222 31 6054 1758 103.4 410 4.3 4296 65.2 425 65.2 43 255	348  T.B. 325 337 101 213 25852 344.2 1620 95.3 4222 248.9 611 404 66.1 48 336	26/31 366  Cin. 384 351 127 201 23 6368 374.6 2145 126.2 456 4.7 4223 248.4 5555 364 44 257	30/34 357 Denv. 413 349 119 201 29 6303 370.8 2331 137.1 469 5.0 3972 233.6 572 382 66.8 42 330	396  Ind. 415 346 123 192 31 5947 349.8 2105 123.8 518 4.1 3842 226.0 558 370 65.1 51 315 15 256
POINTS SCORED  DEFENSE POINTS ALLOWED OPP FIRST DOWNS Rushing Passing Penalty OPP YARDS GAINED AV9 per Game OPP RUSHING(net) AV9 per Game Rushes Yards per Rush OPP PASSING(net) AV9 per Game Passes Att. Completed Pct Completed Sacked Yards Lost INTERCEPTED BY Yards Returned Returned for TD	27/33 383 G.B. 350 340 120 189 31 5696 335.1 2181 128.3 493 4.4 3515 206.8 523 342 65.4 45 288 7 68	32/43 404 LA-R 377 329 108 193 28 5744 337.9 1816 106.8 433 4.2 23928 231.1 604 367 60.8 41 267 100 0	19/21 461 Det. 395 339 91 209 39 5714 336.1 1509 88.8 408 3.7 4205 247.4 588 371 63.1 41 357 16	30/32 433 Phil. 428 364 111 6054 356.1 1758 103.4 410 4.3 4296 252.7 652 425 65.2 43 255 9	348  T.B. 325 337 101 213 5852 344.2 1620 95.3 422 3.8 4232 248.9 611 48 336 13 93	26/31 366 Cin	30/34 357 Denv. 413 349 119 201 29 6303 370.8 2331 137.1 469 5.0 3972 233.6 572 382 66.8 42 330 11 85	396  Ind. 415 346 123 1992 31 5947 349.8 2105 123.8 518 4.1 3842 226.0 568 370 65.1 51 315
POINTS SCORED  DEFENSE POINTS ALLOWED OPP FIRST DOWNS Rushing Passing Penalty OPP YARDS GAINED AVG PET GAME OPP RUSHING(net) AVG PET GAME Rushes Yards per Rush OPP PASSING(net) AVG PET GAME PASSES Att. Completed PCT Completed Sacked Yards Lost INTERCEPTED BY Yards Returned Returned for TD OPP PUNT RETURNS	27/33 383 383 350 340 120 189 31 5696 335.1 2181 128.3 4.4 3515 206.8 523 342 65.4 45 288 7 68 1 23	32/43 404 LA-R 377 329 108 193 28 5744 337.9 1816 106.8 42 3928 231.1 604 367 60.8 41 267 100 0 32	19/21 461 Det. 395 339 91 209 39 5714 336.1 1509 88.8 40.8 3.7 4205 247.4 588 371 63.1 41 357 16 209 1 209 1 209 209 209 209 209 209 209 209	30/32 433 Phil. 428 364 111 222 31 6054 336.1 1758 103.4 410 4.3 4296 252.7 652 425 65.2 425 9207 23 23 23	348  T.B. 325 337 101 213 35852 344.2 1620 95.3 422 248.9 611 404 66.1 48 336 13 93 1 38	26/31 366 Cin. 384 351 127 201 23 6368 374.6 2145 126.2 456 4.7 4223 248.4 555 364 4257 17 17 17 17 18 18 18 18 18 18 18 18 18 18 18 18 18	30/34 357 Denv. 413 349 119 201 29 6303 370.8 2331 137.1 469 5.0 3972 233.6 572 382 66.8 42 330 11 85 0	396  Ind. 415 346 123 192 31 5947 349.8 2105 123.8 518 4.1 3842 226.0 5568 370 65.1 51 315 256 3 38
POINTS SCORED  DEFENSE POINTS ALLOWED OPP FIRST DOWNS Rushing Passing Penalty OPP YARDS GAINED AV9 per Game OPP RUSHING(net) AV9 per Game Rushes Yards per Rush OPP PASSING(net) AV9 per Game Passes Att. Completed Pat Completed Sacked Yards Lost INTERCEPTED BY Yards Returned Returned for TD OPP PUNT RETURNS AV9 return	27/33 383 383 383 350 340 120 189 31 128.3 493 4.4 3515 206.8 523 342 65.4 45 288 7 68 1	32/43 404 LA-R 377 329 108 193 28 5744 337.9 1816 106.8 433 4.2 23928 231.1 604 367 60.8 41 267 100 0	19/21 461 Det. 395 339 91 209 39 5714 336.1 1509 88.8 408 3.7 4205 247.4 588 371 63.1 41 357 16 209 1	30/32 433 Phil. 428 364 111 222 31 1054 356.1 1758 103.4 410 4.3 4296 252.7 652 425 65.2 425 9 207 2	348  T.B. 325 337 101 213 23 544.2 1620 95.3 422 3.8 4232 248.9 611 404 66.1 48 336 13 93 1 38 12.0	26/31 366 Cin. 384 351 127 201 23 6368 374.6 2145 126.2 456 4.7 4223 248.4 555 364 65.6 44 257 17 152 17	30/34 357 Denv. 413 349 119 201 29 6303 370.8 2331 137.1 469 5.0 3972 233.6 572 382 66.8 42 330 11 85 0	396  Ind. 415 346 123 192 31 5947 349.8 2105 123.8 518 4.1 3842 226.0 568 370 65.1 51 315 15 256 3
POINTS SCORED  DEFENSE POINTS ALLOWED OPP FIRST DOWNS Rushing Passing Penalty OPP YARDS GAINED AV9 per Game OPP RUSHING(net) AV9 per Game Rushes Yards per Rush OPP PASSING(net) AV9 per Game Passes Att. Completed Pct Completed Sacked Yards Lost INTERCEPTED BY Yards Returned Returned for TD OPP FUNT RETURNS AV9 return OPP KICKOFF RET	27/33 383 383 350 340 120 189 31 5696 335.1 2181 128.3 4.4 3515 206.8 523 342 65.4 45 288 7 68 1 23 11.7	32/43 404 LA-R 377 329 108 193 28 5744 337.9 1816 106.8 4.2 3928 231.1 604 367 60.8 41 267 10 00 0 32 15.5	19/21 461 Det. 395 339 91 209 39 5714 336.1 1509 88.8 408 3.7 4205 247.4 588 371 63.1 41 357 16 209 18 209 21 8.0 27	30/32 433 Phil. 428 364 111 222 31 6054 356.1 1758 103.4 410 4.3 4296 65.2 425 9 207 2 23 8.7 17	348  T.B. 325 337 1001 213 23 5852 1620 95.3 422 344.2 1620 95.3 4222 48.9 611 404 66.1 48 336 13 93 11.0 26	26/31 366 Cin. 384 351 127 201 23 6368 374.6 2145 126.2 456 4.7 4223 364 65.6 44 257 17 152 129 7.0 13	30/34 357 Denv. 413 349 119 201 29 6303 370.8 2331 137.1 469 5.0 3972 233.6 572 362 66.8 42 330 11 85 0 31 63 85	396  Ind. 415 346 123 192 31 5947 349.8 2105 123.8 4.1 3842 226.0 65.1 51 315 256 3 38 9.5
POINTS SCORED  DEFENSE POINTS ALLOWED OPP FIRST DOWNS Rushing Passing Penalty OPP YARDS GAINED AVG per Game OPP RUSHING(net) AVG per Game Rushes Yards per Rush OPP PASSING(net) AVG per Game Passes Att. Completed Passes Att. Completed Sacked Yards Lost INTERCEPTED BY Yards Returned Returned for TD OPP PUNT RETURNS AVG return OPP KICKOFF RET AVG return	27/33 383 383 350 340 120 129 1281 1283 4.4 3515 206.8 523 342 65.4 45 288 7 68 1 23 11.7 40 23.8	32/43 404 LA-R 377 329 108 193 28 5744 337.9 1816 106.8 433 4.2 3928 231.1 604 367 600.8 41 267 10 10 00 32 15.5 11	19/21 461 Det. 395 339 91 209 3714 336.1 1509 88.8 408 3.7 4205 247.4 588 371 63.1 41 357 16 209 1 21 22 27 20 27 20 27 20 27 20 27 20 27 20 27 20 20 20 20 20 20 20 20 20 20	30/32 433 Phil. 428 364 111 222 31 6054 356.1 1758 103.4 410 252.7 652 425 65.2 43 255 9 207 22 32 8.7 17 28.9	348  T.B. 325 337 101 213 23 5852 95.3 422 3.8 4232 248.9 611 404 66.1 48 336 13 93 1 38 12.0 26 18.9	26/31 366 Cin. 384 351 127 201 22 3388 374.6 2145 126.2 456 44.7 4223 248.4 555 364 455 17 10 11 29 7.0 13 17 10 11 11 11 11 11 11 11 11 11	30/34 357 Denv. 413 349 119 201 29 6303 370.8 2331 137.1 469 5.0 3972 2233.6 572 382 66.8 42 330 11 85 0 31 63 63 83 83 83 83 83 83 83 83 83 8	396  Ind. 415 346 123 3192 31 5947 349.8 2105 123.8 518 4.1 3842 226.0 65.1 51 315 256 3 3 8 9.5 15 15 256 15 15 256 3 3 8 9.5
POINTS SCORED  DEFENSE POINTS ALLOWED OPP FIRST DOWNS Rushing Passing Penalty OPP YARDS GAINED Avg per Game OPP RUSHING(net) Avg per Game Rushes Yards per Rush OPP PASSING(net) Avg per Game Passes Att. Completed Pct Completed Sacked Yards Lost INTERCEPTED BY Yards Returned Returned for TD OPP PUNT RETURNS Avg return OPP KICKOFF RET Avg return	27/33 383 383 383 350 340 120 189 31 5696 335.1 2181 128.3 4.4 3515 206.8 523 342 65.4 45 288 7 68 1 1 23 11.7 40 23.8 37	32/43 404 LA-R 377 329 108 193 28 5744 337.9 1816 106.8 4.2 3928 231.1 604 367 60.8 41 267 10 0 0 32 15.5 11 26.9	19/21 461 Det. 395 339 91 209 39 5714 336.1 1509 88.8 408 3.7 4205 247.4 588 371 63.1 41 357 16 209 1 21 8.0 27 20.9 46 20.9 46 20.9 47 20.9 48 20.9 48 20.9 48 20.9 48 20.9 48 20.9 48 20.9 48 20.9 48 20.9 48 20.9 48 20.9 48 20.9 48 20.9 48 20.9 48 20.9 48 20.9 48 20.9 48 20.9 48 20.9 48 20.9 48 20.9 48 20.9 48 20.9 48 20.9 48 20.9 48 20.9 48 20.9 48 20.9 48 20.9 48 20.9 48 20.9 48 20.9 48 20.9 48 20.9 48 48 20.9 48 48 48 48 48 48 48 48 48 48	30/32 433 Phil. 428 364 111 222 31 6054 356.1 1758 103.4 410 4.3 4296 6252.7 652 425 65.2 43 255 9 207 2 32 8.7 17 28 9	348  T.B. 325 337 101 213 23 344.2 1620 95.3 422 248.9 611 404 66.1 48 336 13 93 1 1 38 12.0 26 18.9 34	26/31 366 Cin. 384 351 127 201 23 6368 374.6 2145 126.2 456 4.7 4223 248.4 555 364 65.6 44 257 17 152 1 29 7.0 13 17 17 17 17 17 17 17 17 17 17	30/34 357 Denv. 413 349 119 201 29 6303 370.8 2331 137.1 469 5.0 3972 233.6 572 233.6 572 382 66.8 42 330 11 85 0 31 63 85 63 85 63 85 63 85 64 65 66 66 67 67 67 67 67 67 67 67	396  Ind. 415 346 123 192 31 5947 349.8 2105 123.8 518 4.1 3842 226.0 558 370 65.1 51 315 256 3 38 9.5 15 26.1
POINTS SCORED  DEFENSE POINTS ALLOWED OPP FIRST DOWNS Rushing Pensling Pensling OPP YARDS GAINED AVG PET Game OPP RUSHING(net) AVG PET Game Rushes Yards PET Game PASSING(net) AVG PET Game PASSING(net) AVG PET Game PASSES Att. Completed Pct Completed Sacked Yards Lost INTERCEPTED BY Yards Returned Returned for TD OPP PUNT RETURNS AVG return OPP KICKOFF RET AVG return OPP TOUCHDOWNS Rushing	27/33 383 383 383 350 340 120 189 31 5696 335.1 2181 128.3 4.4 3515 206.8 523 342 65.4 45 288 7 68 1 23 11.7 40 23.8 37 15.7	32/43 404 LA-R 377 329 108 193 28 5744 337.9 1816 106.8 4.2 3928 231.1 604 367 100 0 0 32 15.5 11 26.9 41 14	19/21 461 Det. 395 339 91 209 39 5714 336.1 1509 88.8 408 3.7 4205 247.4 588 371 63.1 41 21 20 20 20 40 40 40 40 40 40 40 40 40 4	30/32 433 Phil. 428 364 111 222 31 6054 336.1 1758 103.4 4.3 4296 252.7 652 425 65.2 425 65.2 425 7 207 2 2 32 8.7 7 7 7 8.7 17 8.7 17 8.7 17 17 17 17 17 17 17 17 17 17 17 17 17	348  T.B. 325 337 101 213 23 5852 344.2 1620 95.3 422 32.8 4232 248.9 611 404 66.1 48 336 13 93 1 38 12.0 26 18.9 34	26/31 366 Cin. 384 351 127 201 23 6368 374.6 2145 126.2 4.7 4223 428.4 555 364 44 455 152 129 7.0 13 13 14 15 15 16 16 16 16 16 16 16 16 16 16	30/34 357 Denv. 413 349 119 201 29 6303 370.8 2331 137.1 469 5.0 3972 233.6 572 382 66.8 42 330 11 85 0 31 63 8 63 8 15 16 16 16 16 16 16 16 16 16 16	396  Ind. 415 346 123 31 5947 349.8 2105 123.8 518 4.1 3842 226.0 568 370 65.1 51 315 256 26 3 3 8 9.5 15 14 44 22
POINTS SCORED  DEFENSE POINTS ALLOWED OPP FIRST DOWNS Rushing Passing Penalty OPP YARDS GAINED Avg per Game OPP RUSHING(net) Avg per Game Rushes Yards per Rush OPP PASSING(net) Avg per Game Passes Att. Completed Pct Completed Sacked Yards Lost INTERCEPTED BY Yards Returned Returned for TD OPP PUNT RETURNS Avg return OPP KICKOFF RET Avg return	27/33 383 383 383 350 340 120 189 31 5696 335.1 2181 128.3 4.4 3515 206.8 523 342 65.4 45 288 7 68 1 1 23 11.7 40 23.8 37	32/43 404 LA-R 377 329 108 193 28 5744 337.9 1816 106.8 4.2 3928 231.1 604 367 60.8 41 267 10 0 0 32 15.5 11 26.9	19/21 461 Det. 395 339 91 209 39 5714 336.1 1509 88.8 408 3.7 4205 247.4 588 371 63.1 41 357 16 209 1 21 8.0 27 20.9 46 20.9 46 20.9 47 20.9 48 20.9 48 20.9 48 20.9 48 20.9 48 20.9 48 20.9 48 20.9 48 20.9 48 20.9 48 20.9 48 20.9 48 20.9 48 20.9 48 20.9 48 20.9 48 20.9 48 20.9 48 20.9 48 20.9 48 20.9 48 20.9 48 20.9 48 20.9 48 20.9 48 20.9 48 20.9 48 20.9 48 20.9 48 20.9 48 20.9 48 20.9 48 20.9 48 20.9 48 48 20.9 48 48 48 48 48 48 48 48 48 48	30/32 433 Phil. 428 364 111 222 31 6054 356.1 1758 103.4 410 4.3 4296 6252.7 652 425 65.2 43 255 9 207 2 32 8.7 17 28 9	348  T.B. 325 337 101 213 23 344.2 1620 95.3 422 248.9 611 404 66.1 48 336 13 93 1 1 38 12.0 26 18.9 34	26/31 366 Cin. 384 351 127 201 23 6368 374.6 2145 126.2 456 4.7 4223 248.4 555 364 65.6 44 257 17 152 1 29 7.0 13 17 17 17 17 17 17 17 17 17 17	30/34 357 Denv. 413 349 119 201 29 6303 370.8 2331 137.1 469 5.0 3972 233.6 572 233.6 572 382 66.8 42 330 11 85 0 31 63 85 63 85 63 85 63 85 64 65 66 66 67 67 67 67 67 67 67 67	396  Ind. 415 346 123 192 31 5947 349.8 2105 123.8 518 4.1 3842 226.0 558 370 65.1 51 315 256 3 38 9.5 15 26.1

OFFENSE	Jax	L.V.	LA-C	N.E.	NY-J	Tenn.	Ariz.	Atl.
GAMES (Won-Lost)	9-8	8-9	5-12	4-13	7-10	6-11	4-13	7-10
FIRST DOWNS	336	292	319	261	260	298	330	326
Rushing	98	83	89	93	77	103	127	121
Passing	199	182	204	153	156	158	173	181
Penalty	39	27	26	15	27	37	30	24
YDS GAINED (tot)	5772 339.5	4922 289.5	5599 329.4	4696 276.2	4566 268.6	4913 289.0	5509	5683 334.3
Avg per Game RUSHING (net)	1646	289.5 1542	1642	1627	1647	1846	324.1 2365	2159
Avg per Game	96.8	90.7	96.6	95.7	96.9	108.6	139.1	127.0
Rushes	453	413	431	415	388	444	471	522
Yards per Rush	3.6	3.7	3.8	3.9	4.2	4.2	5.0	4.1
PASSING (net)	4126	3380	3957	3069	2919	3067	3144	3524
Avg per Game	242.7	198.8	232.8	180.5	171.7	180.4	184.9	207.3
Passes Att.	620	557	632	557	601	494	555	530
Completed	412	348	409	351	356	304	355	327
Pct Completed Yards Gained	66.5 4377	62.5 3666	64.7 4312	63.0 3392	59.2 3373	61.5 3512	64.0 3430	61.7 3775
Sacked	41	40	4312	48	64	64	42	40
Yards Lost	251	286	355	323	454	445	286	251
Had intercepted	14	18	8	21	15	11	12	17
Yards Opp Ret	114	88	49	435	308	101	219	240
Opp TDs on Int	0	1	1	4	2	1	3	1
PUNTS	61	75	75	98	99	80	64	75
Avg Yards	47.4	50.4	46.3	46.9	48.8	50.1	49.6	47.0
PUNT RETURNS	29	25	24	33	33	42	31	33
Avg Return Returned for TD	10.2	10.0	16.0 1	6.3	9.7 1	7.9 0	9.2	7.2 0
KICKOFF RETURNS	29	11	18	18	24	18	18	14
Avg Return	23.7	23.8	21.7	26.2	22.6	20.7	21.2	16.9
Returned for TD	0	0	0	1	0	0	0	0
PENALTIES	83	75	79	89	124	110	101	84
Yards Penalized	644	629	725	676	945	882	859	743
FUMBLES BY	28	14	25	19	32	19	21	24
Fumbles Lost	16	6	13	8	18	9	6	11
Opp Fumbles	18 11	17 9	23 12	24	31 10	19 8	9 6	24
Opp Fum Lost POSS. TIME (avg)		28:34	28:48	28:03	29:01	29:14	29:18	29:09
TOUCHDOWNS	41	36	36	27	22	31	36	32
Rushing	17	11	11	9	7	16	17	14
Passing	22	20	24	16	11	14	18	17
Returns	2	5	1	2	4	1	1	1
EXTRA-PT KICKS	35/35	32/32	35/35	24/25	16/17	28/30	22/23	27/28
2-PT CONVERSIONS	3/6	2/4	1/1	0/2	3/4	1/1	4/13	2/4
FIELD GOALS/FGA	30/37 377	26/30	31/33 346	16/25 236	36/39	29/30 305	28/33	32/37
POINTS SCORED	3//	332	346	236	268	305	330	321
DEFENSE	Jax	L.V.	LA-C	N.E.	NY-J	Tenn.	Ariz.	Atl.
POINTS ALLOWED	371	331	398	366	355	367	455	373
OPP FIRST DOWNS	314	330	344	305	298	334	369	320
Rushing	99	117	110	100	111	103	141	105
Passing	198	187	203	181	150	189	198	183
Penalty OPP YARDS GAINED	17 5828	26 5625	31 6170	24 5127	37 4969	42 5697	30 6047	32 5458
Avg per Game	342.8	330.9	362.9	301.6	292.3	335.1	355.7	321.1
OPP RUSHING(net)	1752	2015	1924	1584	2108	1831	2434	2009
Avg per Game	103.1	118.5	113.2	93.2	124.0	107.7	143.2	118.2
Rushes	421	479	467	480	517	480	521	499
Yards per Rush	4.2	4.2	4.1	3.3	4.1	3.8	4.7	4.0
OPP PASSING(net)	4076	3610	4246	3543	2861	3866	3613	3449
Avg per Game	239.8 617	212.4 564	249.8 598	208.4 575	168.3	227.4 571	212.5 506	202.9 549
Passes Att. Completed	404	376	389	370	522 313	387	347	340
Pct Completed	65.5	66.7	65.1	64.3	60.0	67.8	68.6	61.9
Sacked	40	46	48	36	48	45	33	42
Yards Lost	279	290	334	248	321	315	233	258
INTERCEPTED BY	16	13	9	10	17	6	11	8
Yards Returned	264	268	31	96	212	86	98	124
Returned for TD	2	3	0	0	2	1	0	1
OPP PUNT RETURNS	22	31	28	44	48	29	36	31
Avg return OPP KICKOFF RET	6.5 14	9.1 28	7.9 11	10.0	11.1	11.3 35	10.2	11.4
Avg return	25.4	28	19.4	20.6	15.4	23.3	22.2	23.7
OPP TOUCHDOWNS	44	37	47	38	36	33	54	36
Rushing	15	15	18	14	14	10	19	11
Passing	27	21	26	19	19	20	32	24
Returns	2	1	3	5	3	3	3	1

OFFENSE	Car. 2-15	Chi. 7-10	Minn. 7-10	N.O. 9-8	<b>NY-G</b> 6-11	S.F. 12-5	Sea. 9-8	Wash. 4-13
GAMES (Won-Lost) FIRST DOWNS	2-15	322	340	337	267	383	317	321
Rushing	111	137	79	112	97	147	93	99
Passing	150	169	220	199	141	207	189	190
Penalty	36	16	41	26	29	29	35	32
YDS GAINED (tot)	4510	5495	5912	5732	4760	6773	5490	5317
Avg per Game	265.3	323.2	347.8	337.2	280.0	398.4	322.9	312.8
RUSHING (net)	1769	2399	1553	1742	1874	2389	1580	1592
Avg per Game	104.1	141.1	91.4	102.5	110.2	140.5	92.9	93.6
Rushes	445	534	393	480	454	499	382	359
Yards per Rush	4.0	4.5	4.0	3.6	4.1	4.8	4.1	4.4
PASSING (net)	2741 161.2	3096 182.1	4359 256.4	3990 234.7	2886 169.8	4384 257.9	3910 230.0	3725 219.1
Avg per Game Passes Att.	586	513	631	606	518	491	575	636
Completed	350	321	424	406	338	336	371	407
Pct Completed	59.7	62.6	67.2	67.0	65.3	68.4	64.5	64.0
Yards Gained	3245	3421	4700	4225	3351	4577	4167	4174
Sacked	65	50	47	35	85	34	38	65
Yards Lost	504	325	341	235	465	193	257	449
Had intercepted	10	15	19	11	12	12	12	21
Yards Opp Ret	192	137	244	181	233	111	39	252
Opp TDs on Int	3	2	1	2	2 95	1	0	4
PUNTS Avg Yards	82 46.8	67 46.1	60 48.1	75 43.0	95 46.0	52 47.7	66 50.0	75 44.8
PUNT RETURNS	37	23	37	32	35	34	25	35
Ava Return	8.7	8.2	7.8	12.3	8.9	8.0	10.6	7.9
Returned for TD	1	0	0	1	1	0	0	0
KICKOFF RETURNS	24	23	19	22	13	20	26	24
Avg Return	26.5	23.6	25.1	21.2	19.2	21.9	26.2	25.0
Returned for TD	0	0	0	0	0	0	0	0
PENALTIES	103	99	89	96	89	101	111	87
Yards Penalized	845	853	670	846	711	933	954	701
FUMBLES BY	24 10	24	26	13	24	16	8	20 11
Fumbles Lost	10	10 19	15 25	16	26	6 16	17	16
Opp Fumbles Opp Fum Lost	3	6	11	11	13	6	8	10
POSS. TIME (avg)		31:58	29:04	31:10	29:27	31:08	26:47	29:28
TOUCHDOWNS	23	37	39	44	29	61	37	39
Rushing	7	16	7	13	10	27	11	14
Passing	13	19	30	28	15	33	23	24
Returns	3	2	2	3	4	1	3	1
EXTRA-PT KICKS	17/20	31/33	36/38	40/40	24/25	60/61	33/33	32/35
2-PT CONVERSIONS	3/3	1/4	1/1	4/4	1/4	0/0	2/3	3/4
FIELD GOALS/FGA	25/30	35/38	24/30	30/37	22/31	21/25	35/42	19/24
POINTS SCORED	236	360	344	402	266	491	364	329
DEFENSE	Car.	Chi.	Minn.	N.O.	NY-G	S.F.	Sea.	Wash.
POINTS ALLOWED	416	379	362	327	407	298	402	518
OPP FIRST DOWNS	311	307	328	300	352	319	380	364
Rushing	122	88	104	100	134	97	143	121
Passing	162	196	208	167	191	190	202	218
Penalty	27	23	16	33	27	32	35	25
OPP YARDS GAINED	4997	5511	5664	5562	6149	5167	6313	6612
Avg per Game OPP RUSHING(net)	293.9	324.2 1468	333.2 1678	327.2	361.7 2251	303.9 1525	371.4 2352	388.9 2155
Avg per Game	122.4	86.4	98.7	119.9	132.4	89.7	138.4	126.8
Rushes	508	388	446	462	475	369	515	480
Yards per Rush	4.1	3.8	3.8	4.4	4.7	4.1	4.6	4.5
OPP PASSING(net)	2916	4043	3986	3524	3898	3642	3961	4457
Avg per Game	171.5	237.8	234.5	207.3	229.3	214.2	233.0	262.2
Passes Att.	481	617	606	558	582	621	585	598
Completed	309	410	426	333	371	410	390	396
Pct Completed	64.2	66.5	70.3	59.7	63.7	66.0	66.7	66.2
Sacked	27	30	43	34	34	48	47	39
Yards Lost INTERCEPTED BY	193 8	202	302 11	244	259 18	307 22	298 11	170 8
Yards Returned	203	245	112	185	404	309	177	85
Returned for TD	203	243	0	1	3	1	3	0.5
OPP PUNT RETURNS	31	30	28	29	39	22	34	34
Avg return	6.8	12.7	9.9	5.6	6.9	10.0	6.8	8.0
OPP KICKOFF RET	20	15	17	12	16	32	22	5
Avg return	23.9	24.7	23.8	18.8	23.6	23.3	22.2	27.8
OPP TOUCHDOWNS	49	44	38	34	48	31	45	59
Rushing	25	8	14	10	24	10	24	15
Passing	19	31	23	22	21	20	21	39
Returns	5	5	1	2	3	1	0	5

## TEAM RANKINGS American Football Conference

	MIIIGT T	Jan P	occba.	LI COII.	rer em	-6	
	Of:	Eense		De	fense		
	Total	Rush	Pass	Total	Rush	Pass	
Balt.	3	*1	10	4	7	4	
Buff.	2	3	4	6	8	5	
Cin.	10	16	7	16	15	15	
Cleve.	8	5	8	*1	5	*1	
Denver	12	8	12	15	16	12	
Hou.	5	10T	3	8	2	13	
Ind.	7	4	9	13	13	9	
Jax	6	12	5	12	4	14	
K.C.	4	9	2	2	10	3	
L.V.	13	15	11	9	12	7	
L.AC	9	13	6	14	9	16	
Miami	*1	2	*1	7	3	8	
N.E.	15	14	14	5	1	6	
Jets	16	10T	16	3	14	2	
Pitt.	11	6	13	11	11	10	

## Tenn. 14 7 15 10 6 11 National Football Conference

	Of:	Eense		De	fense	
	Total	Rush	Pass	Total	Rush	Pass
Ariz.	10	3	13	12	16	6
Atl.	9	6	12	4	9	3
Car.	16	11	16	1	11	1
Chi.	11	1	14	5	*1	12
Dallas	3	8	2	2	8	2
Det.	2	4	1	9	2	13
G.B.	7	9	7	8	13	4
Rams	4	7	5	10	7	9
Minn.	6	15	4	7	5	11
N.O.	8	12	6	6	10	5
Giants	15	10	15	14	14	8
Phil.	5	5	9	13	6	15
S.F.	1	2	3	3	3	7
Sea.	12	14	8	15	15	10
T.B.	13	16	10	11	4	14
Wash.	14	13	11	16	12	16
	Nat:	ional	Footl	oall L	eague	
	Of	Eense		De:	fense	

		tense			tense	
7	<b>rotal</b>	Rush	Pass	Total		Pass
Ariz.	19	4	26	25	32	13
Atl.	17	9	22	11	20	8
Balt.	6	*1	21	6	14	6
Buff.	4	7	8	9	15	7
Car.	32	20	32	4	23	3
Chi.	20	2	27	12	*1	25
Cin.	22	31	15	31	26	28
Cleve.	16	12	19	*1	11	*1
Dallas	5	14	3	5	16	5
Denver	26	18	24	29	30	22
Det.	3	5	2	19	2	27
G.B.	11	15	12	17	28	9
Hou.	12	22T	7	14	6	23
Ind.	15	10	20	24	24	16
Jax	13	24	9	22	9	26
K.C.	9	19	6	2	18	4
L.V.	27	30	23	15	21	12
L.AC	18	25	13	28	17	30
Rams	7	11	10	20	12	20
Miami	*1	6	*1	10	7	15
Minn.	10	29	5	16	8	24
N.E.	30	26	28	7	4	11
N.O.	14	21	11	13	22	10
Giants	29	16	31	27	29	19
Jets	31	22T	30	3	25	2
Phil.	8	8	16	26	10	31
Pitt.	25	13	25	21	19	17
S.F.	2	3	4	8	3	14
Sea.	21	28	14	30	31	21
T.B.	23	32	17	23	5	29
Tenn.	28	17	29	18	13	18
Wash.	24	27	18	32	27	32
T		ed for				
*	= Le	ague 1	Leade	r		

2) Buffalo	AFC	/ TOTAL OFFENSE						
2) Buffalo	Rank	Team	Total	Rushing	Passing	Total	Rushing	Passing
3) Baltimore 6296 2661 3635 370.4 156.5 213.8 4 1 Kansas City 5972 1784 4188 351.3 104.9 246.4 5 1 Houston 5820 1647 4173 342.4 96.9 246.5 6 1 Jacksonville 5772 1646 4126 339.5 96.8 242.7 7 Indianapolis 5725 2059 3666 333.5 96.8 242.7 7 Indianapolis 5725 2059 3666 333.5 96.8 242.7 8 1 Jacksonville 5710 2017 3693 335.9 118.6 2217.2 9 1 Jacksonville 5710 2017 3693 335.9 118.6 2217.2 9 1 Jacksonville 5710 2017 3693 335.9 118.6 2217.2 9 1 Jacksonville 5422 1527 3895 318.9 89.8 229.1 110 Pittsburgh 5173 2010 3163 304.3 118.2 186.1 12 Denver 5072 1810 3262 298.4 106.5 191.9 12 Jacksonville 5072 1810 3262 298.4 106.5 191.9 13 Las Vegas 4922 1542 3380 289.5 90.7 198.8 14 Tennessee 4913 1846 3067 289.0 108.6 180.4 15) New England 4696 1627 3069 276.2 95.7 180.5 164.7 2919 268.6 96.9 171.7   AFC / TOTAL DEFENSE Rank Team Total Rushing Passing Total Rushing Passing 1 Cleveland 4593 1793 2800 270.2 105.5 164.7 2 1 Jackson 240.2 1 Jackson 250.2 1 Jackson 250.2 1 Jackson 260.2 2 Jackson 260.2 2 Jackson 260.2 1 Jackson 260.2 2 Jackson 260.2 2 Jackson 260.2 2 Jackson 260.2 1 Jackson 260.2 2 Jackson 26	1)	Miami	6822	2308	4514	401.3	135.8	265.5
Assas City   5972   1784   4188   351.3   104.9   246.4	2)	Buffalo	6366	2212	4154	374.5	130.1	244.4
5) Houston 5820 1647 4173 342.4 96.9 245.5 6   6) Jacksonville 5772 1646 4126 339.5 96.8 242.7 7   7) Indianapolis 5725 2059 3666 336.8 121.1 215.6   8) Cleveland 5710 2017 3693 335.9 118.6 217.2   9) L.A. Chargers 5599 1642 3957 329.4 96.6 232.8   10) Cincinnati 5422 1527 3895 318.9 89.8 229.1   11) Pittsburgh 5173 2010 3163 304.3 118.2 186.1   12) Denver 5072 1810 3262 298.4 106.5 191.9   13) Las Vegas 4922 1542 3380 289.5 90.7 198.8   14) Tennessee 4913 1846 3067 289.0 108.6 180.4   15) New England 4656 1627 3069 276.2 95.7 180.5   16) N.Y. Jets 4566 1647 2919 268.6 96.9 171.7    AFC / TOTAL DEFENSE Rank Team Total Rushing Passing Total Rushing Passing 1   10 Cleveland 4593 1793 2800 270.2 105.5 164.7   2) Kansas City 4926 1925 3001 289.8 113.2 176.5   3) N.Y. Jets 4969 2108 2861 292.3 124.0 168.3   4) Baltimore 5123 1860 3263 301.4 109.4 191.9   5) New England 5127 1584 3543 301.6 93.2 208.4   4) Baltimore 5123 1860 3263 301.4 109.4 191.9   5) New England 5127 1584 3543 301.6 93.2 208.4   4) Baltimore 5123 1860 3363 330.7 2 110.6 196.6   10 Buffalo 5222 1880 3342 307.2 110.6 196.6   10 Buffalo 5221 643 3979 330.7 9 6.6 234.1   11) Pittsburgh 5816 1956 3860 342.1 115.1 227.1   11) Pittsburgh 5816 1956 3860 342.1 115.1 227.1   12) Jacksonville 5828 1752 4076 342.8 103.1 239.8   13) Indianapolis 5947 2105 3842 349.8 123.8 226.0   14) L.A. Chargers 6170 1924 4246 362.9 113.2 249.8   15) Denver 6303 2331 33972 370.8 137.1 233.6   150 5000 5000 5000 5000 5000 5000 500	3)	Baltimore	6296	2661	3635	370.4	156.5	213.8
6) Jacksonville 5772 1646 4126 339.5 96.8 242.7  7) Indianapolis 5725 2059 3666 336.8 121.1 215.6  8) Cleveland 5710 2017 3693 335.9 118.6 217.2  9) L.A. Chargers 5599 1642 3957 329.4 96.6 232.8  10) Cincinnati 5422 1527 3895 318.9 89.8 229.1  11) Pittsburgh 5173 2010 3163 304.3 118.2 186.1  12) Denver 5072 1810 3262 298.4 106.5 191.9  13) Las Vegas 4922 1542 3380 289.5 90.7 198.8  14) Tennessee 4913 1846 3067 289.0 108.6 180.4  15) New England 4696 1627 3069 276.2 95.7 180.5  16) N.Y. Jets 4566 1647 2919 268.6 96.9 171.7   AFC / TOTAL DEFENSE  Rank Team Total Rushing Passing Total Rushing Passing 1) Cleveland 4593 1793 2800 270.2 105.5 164.7  2) Kansas City 4926 1925 3001 289.8 113.2 176.5  3) N.Y. Jets 4969 2108 2861 292.3 124.0 168.3  4) Baltimore 5123 1860 3263 301.4 109.4 191.9  5) New England 5127 1584 3543 301.6 93.2 208.4  6) Buffalo 5222 1880 3342 307.2 110.6 196.6  7) Miami 5411 1650 3761 318.3 97.1 221.2  8) Houston 5622 1643 3979 330.7 96.6 234.1  10) Tennessee 5697 1831 3866 336.3 11.1 15.1 227.1  11) Pittsburgh 5816 1956 3860 342.1 115.1 227.1  12) Jacksonville 5828 1752 4076 342.8 103.1 229.8  13) Indianapolis 5947 2105 3842 349.8 123.8 2260.  14) L.A. Chargers 6170 1924 4246 362.9 113.2 238.8  15) Dever 6303 2331 3972 370.8 1371 233.6  150 Dever 6303 2331 3972 370.8 1371 233.6  151 Dever 6303 2331 3972 370.8 1371 233.6  151 Dever 6303 2331 3972 370.8 1371 233.6  151 Dever 6303 2331 2331 2372 270.8 1371 233.6  151 Dever 6303 2331 2332 2300 2331 242.8 103.2 230.8  151 Dever 6303 2331 3372 370.8 1371 233.6  151 Dever 6303 2331 2331 2372 270.8 2371 233.6  151 Dever 6303 2331 2332 2300 2331 2332 2300 2331 2332 2300 2331	4)	Kansas City	5972	1784	4188		104.9	246.4
7) Indianapolis 5725 2059 3666 336.8 121.1 215.6 8 8 Cleveland 5710 2017 3693 335.9 118.6 217.2 9   9) L.A. Chargers 5599 1642 3957 329.4 96.6 232.8 10) Cincinnati 5422 1527 3895 318.9 89.8 229.1 11   11 Pittsburgh 5173 2010 3163 304.3 118.2 186.1   12) Denver 5072 1810 3262 298.4 106.5 191.9   13) Las Vegas 4922 1542 3380 289.5 90.7 198.8   14) Tennessee 4913 1846 3067 289.5 90.7 198.8   15) New England 4696 1627 3069 276.2 95.7 180.5   16) N.Y. Jets 4566 1647 2919 268.6 96.9 171.7    AFC / TOTAL DEFENSE Rank Team Total Rushing Passing Total Rushing Passing 1) Cleveland 4593 1793 2800 270.2 105.5 164.7   2) Kansas City 4926 1925 3001 289.8 113.2 176.5   3) N.Y. Jets 4969 2108 2861 292.3 124.0 168.3   4) Baltimore 5123 1860 3263 301.4 109.4 191.9   5) New England 5127 1584 3543 301.6 93.2 208.4   6) Buffalo 5222 1880 3342 307.2 110.6 196.6   10 Huntin 5411 1650 3761 318.3 97.1 221.2   10 Tennessee 5697 1831 3866 342.1 115.1 227.1   11) Pittsburgh 5816 1995 3802 342.8 103.2 270.1 239.8   13) Indianapolis 5947 2105 3842 349.8 123.8 226.   249.8 10 Las Vegas 5625 2015 3610 330.9 118.5 212.4   11) Pittsburgh 5816 1996 3860 342.1 115.1 227.1   12) Lac Konards 5947 2105 3842 349.8 123.8 226.   14) L.A. Chargers 6170 1924 4246 362.9 113.2 239.8   14) L.A. Chargers 6303 2331 3972 310.8 317.2 231.6   15) Denver 6303 2331 3972 370.8 137.1 233.6   150 Denver 6303 2331 3972 370.8 137.1 233.6   180 231 2331 2338 2238.8   180 233 2331 3792 370.8 137.1 233.6   180 231 2339 2231 234.8   180 232 233 233 234 239.8   180 232 234 249.8   180 232 234 249.8   180 232 234 249.8   180 232 234 249.8   180 232 234 249.8   180 232 234 249.8   180 232 234 249.8   180 232 234 249.8   180 232 234 249.8   180 232 234 249.8   180 232 234 249.8   180 232 234 249.8   180 232 234 249.8   180 232 234 249.8   180 232 234 249.8   180 232 234 249.8   180 232 234 249.8   180 232 234 249.8   180 232 234 249.8   180 232 234 249.8   180 232 234 2446 362.9 113.2 234.8   180 232 234 249.8   180 232 234 2446 362.9 113.2 234.8   180 232 234 249.8   180 232	5)	Houston	5820	1647	4173	342.4	96.9	245.5
8) Cleveland 5710 2017 3693 335.9 118.6 217.2 9 1. LA. Chargers 5599 1642 3957 329.4 96.6 232.8 10) Cincinnati 5422 1527 3895 318.9 89.8 229.1 11) Pittsburgh 5173 2010 3163 304.3 118.2 186.1 12) Denver 5072 1810 3262 298.4 106.5 191.9 131 Las Vegas 4922 1542 3380 289.5 90.7 198.8 14) Tennessee 4913 1846 3067 289.0 108.6 180.4 15) New England 4696 1627 3069 276.2 95.7 180.5 16) N.Y. Jets 4566 1647 2919 268.6 96.9 171.7 AFC / TOTAL DEFENSE Rank Team Total Rushing Passing Total Rushing Passing 10 Cleveland 4593 1793 2800 270.2 105.5 164.7 2919 268.6 132.2 176.5 301 289.8 113.2 176.5 301 289.8 113.2 176.5 301 289.8 113.2 176.5 301 289.8 113.2 176.5 301 289.8 113.2 176.5 301 289.8 113.2 176.5 301 289.8 113.2 176.5 301 289.8 113.2 176.5 301 289.8 113.2 176.5 301 289.8 113.2 176.5 301 289.8 113.2 176.5 301 289.8 113.2 176.5 301 289.8 113.2 176.5 301 289.8 113.2 176.5 301 289.8 113.2 176.5 301 289.8 113.2 176.5 301 289.8 113.2 176.5 301 289.8 113.2 176.5 301 289.8 113.2 176.5 301 289.8 113.2 176.5 301 289.8 113.2 176.5 301 289.8 113.2 176.5 301 289.8 113.2 176.5 301 289.8 113.2 176.5 301 289.8 113.2 176.5 301 289.8 113.2 176.5 301 289.8 113.2 176.5 301 289.8 113.2 176.5 301 289.8 113.2 176.5 301 289.8 301.4 109.4 191.9 301 289.8 301.4 109.4 191.9 301 289.8 301.4 109.4 191.9 301 289.8 301.4 109.4 191.9 301 289.8 301.4 109.4 191.9 301 289.8 301.4 109.4 191.9 301 289.8 301.4 109.4 191.9 301 289.8 301.4 109.4 191.9 301 289.8 301.4 109.4 191.9 301 289.8 301.4 109.4 191.9 301 289.8 301.4 109.4 191.9 301 289.8 301 289.8 301.4 301.6 180.8 301.4 109.4 191.9 301 289.8 301 301.4 109.4 191.9 301 289.8 301 301.4 109.4 191.9 301 289.8 301 301.4 109.4 191.9 301 289.8 301 301.4 109.4 191.9 301 289.8 301 301.4 109.4 191.9 301 289.8 301 301.4 109.4 191.9 301 289.8 301 301.4 109.4 191.9 301 289.8 301 301.4 109.4 191.9 301 289.8 301 301.4 109.4 191.9 301 289.8 301 301.4 109.4 301.8 301.4 109.4 301.8 301.4 109.4 301.8 301.4 109.4 301.8 301.4 109.4 301.8 301.4 109.4 301.8 301.4 109.4 301.8 301.4 109.4 301.8 301.4 109.4 301.8 301.4 109.4 301	6)	Jacksonville		1646	4126	339.5		242.7
9) L.A. Chargers 5599 1642 3957 329.4 96.6 232.8 10) Cincinnati 5422 1527 3895 318.9 89.8 229.1 11) Pittsburgh 5173 2010 3163 304.3 118.2 186.1 12) Denver 5072 1810 3262 298.4 106.5 191.9 131 Las Vegas 4922 1542 3380 289.5 90.7 198.8 14) Tennessee 4913 1846 3067 289.0 108.6 180.4 15) New England 4696 1627 3069 276.2 95.7 180.5 160. N.Y. Jets 4566 1647 2919 268.6 96.9 171.7 AFC / TOTAL DEFENSE Rank Team 70tal Rushing Passing 70tal Rushing Passing 10 Cleveland 4593 1793 2800 270.2 105.5 164.7 2) Kansas City 4926 1925 3001 289.8 113.2 176.5 31 N.Y. Jets 4969 2108 2861 292.3 124.0 168.3 18.3 N.Y. Jets 4969 2108 2861 292.3 124.0 168.3 18.3 N.Y. Jets 4969 2108 2861 292.3 124.0 168.3 18.3 N.Y. Jets 4969 2108 301.2 89.8 113.2 176.5 164.7 16.5 New England 5127 1584 3543 301.6 93.2 208.4 16.8 Unified 5222 1880 3342 307.2 110.6 196.6 16.8 Unified 5222 1880 3342 307.2 110.6 196.6 196.6 18.1 19.1 19.1 19.1 19.1 19.1 19.1 19.1	7)	Indianapolis	5725					215.6
100   Cincinnati   5422   1527   3895   318.9   89.8   229.1     111   Pittsburgh   5173   2010   3163   304.3   118.2   186.1     121   Denver   5072   1810   3262   298.4   106.5   191.9     131   Las Vegas   4922   1542   3380   289.5   90.7   198.8     141   Tennessee   4913   1846   3067   289.0   108.6   180.4     151   New England   4696   1627   3069   276.2   95.7   180.5     150   New England   4696   1627   3069   276.2   95.7   180.5     151   New England   4696   1627   3069   276.2   95.7   180.5     152   New England   4593   1793   2890   270.2   105.5     153   Total Rushing Passing   Total Rushing Passing   1 Cleveland   4593   1793   2800   270.2   105.5   164.7     121   Cleveland   4593   1793   2800   270.2   105.5   164.7     122   Kansas City   4926   1925   3001   289.8   113.2   176.5     133   N.Y. Jets   4969   2108   2861   292.3   124.0   168.3     143   Baltimore   5123   1860   3263   301.4   109.4   191.9     51   New England   5127   1584   3543   301.6   93.2   208.4     150   New England   5127   1584   3342   301.2   106.5   164.7     151   Miami   5411   1650   3761   318.3   97.1   221.2     152   Sansas City   1650   3663   330.9   118.5   212.4     153   Houston   5622   1643   3979   330.7   96.6   234.1     154   Distribution   5828   1752   4076   342.8   103.1   239.8     151   Talianapolis   5947   2105   3842   349.8   123.8   226.0     154   Dever   6303   2331   3972   370.8   137.1   233.6     155   Denver   6303   2331   3972   370.8   137.1   233.6     233   2331   2332   2333   23333   23333   23333   23334   23334     234   234   234   234   234   234   234   234     235   Denver   6303   2331   3972   370.8   137.1   233.6     235   235   235   235   235   235   235   235     235   235   235   235   235   235   235   235   235     235   235   235   235   235   235   235   235   235     237   237   237   237   237   237   237   237   237   237   237   237   237   237   237   237   237   237   237   237   237   237   237   237   237   237   237   237   237	8)	Cleveland	5710	2017	3693	335.9	118.6	217.2
11) Pittsburgh   5173   2010   3163   304.3   118.2   186.1   12)   Denver   5072   1810   3262   298.4   106.5   191.9   13)   Las Vegas   4922   1542   3380   289.5   90.7   198.8   14)   Tennessee   4913   1846   3067   289.0   108.6   180.4   165   New England   4696   1627   3069   276.2   95.7   180.5   160.   N.Y. Jets   4566   1647   2919   268.6   96.9   171.7   170.4   170.4   170.4   170.4   170.4   170.4   170.4   170.4   170.4   170.4   170.4   170.4   170.4   170.4   170.4   170.4   170.4   170.4   170.4   170.4   170.4   170.4   170.4   170.4   170.4   170.4   170.4   170.4   170.4   170.4   170.4   170.4   170.4   170.4   170.4   170.4   170.4   170.4   170.4   170.4   170.4   170.4   170.4   170.4   170.4   170.4   170.4   170.4   170.4   170.4   170.4   170.4   170.4   170.4   170.4   170.4   170.4   170.4   170.4   170.4   170.4   170.4   170.4   170.4   170.4   170.4   170.4   170.4   170.4   170.4   170.4   170.4   170.4   170.4   170.4   170.4   170.4   170.4   170.4   170.4   170.4   170.4   170.4   170.4   170.4   170.4   170.4   170.4   170.4   170.4   170.4   170.4   170.4   170.4   170.4   170.4   170.4   170.4   170.4   170.4   170.4   170.4   170.4   170.4   170.4   170.4   170.4   170.4   170.4   170.4   170.4   170.4   170.4   170.4   170.4   170.4   170.4   170.4   170.4   170.4   170.4   170.4   170.4   170.4   170.4   170.4   170.4   170.4   170.4   170.4   170.4   170.4   170.4   170.4   170.4   170.4   170.4   170.4   170.4   170.4   170.4   170.4   170.4   170.4   170.4   170.4   170.4   170.4   170.4   170.4   170.4   170.4   170.4   170.4   170.4   170.4   170.4   170.4   170.4   170.4   170.4   170.4   170.4   170.4   170.4   170.4   170.4   170.4   170.4   170.4   170.4   170.4   170.4   170.4   170.4   170.4   170.4   170.4   170.4   170.4   170.4   170.4   170.4   170.4   170.4   170.4   170.4   170.4   170.4   170.4   170.4   170.4   170.4   170.4   170.4   170.4   170.4   170.4   170.4   170.4   170.4   170.4   170.4   170.4   170.4   170.4   170.4   170.4   170.4	9)	L.A. Chargers	5599	1642	3957	329.4	96.6	232.8
12  Denver   5072   1810   3262   298.4   106.5   191.9     31  Las Vegas   4922   1542   3380   289.5   90.7   198.8     41  Temmessee   4913   1846   3067   289.0   108.6   180.4     45  New England   4696   1627   3069   276.2   95.7   180.5     50  N.Y. Jets   4566   1647   2919   268.6   96.9   171.7     AFC / TOTAL DEFENSE   Total Rushing Passing   Total Rushing Passing   10   Cleveland   4593   1793   2800   270.2   105.5   164.7     21  Kansas City   4926   1925   3001   289.8   113.2   176.5     32  N.Y. Jets   4969   2108   2861   292.3   124.0   168.3     41  Baltimore   5123   1860   3263   301.4   109.4   191.9     50  New England   5127   1584   3543   301.6   93.2   208.4     60  Buffalo   5222   1880   3342   307.2   110.6   196.6     60  Buffalo   5222   1880   3342   307.2   110.6   196.6     70  Miami   5411   1650   3761   318.3   97.1   221.2     81  Houston   5622   1643   3979   330.7   96.6   234.1     91  Las Vegas   5625   2015   3610   330.9   118.5   212.4     91  Tempssee   56697   1831   3866   342.1   115.1   227.1     120  Jacksonville   5828   1752   4076   342.8   103.1   239.8     131  Indianapolis   5947   2105   3842   349.8   123.8   226.0     140  L.A. Chargers   6170   1924   4246   362.9   113.2   249.8     150  Denver   6303   2331   3972   307.8   1371   233.6     50  Part   400   240   4246   362.9   113.2   249.8     50  Part   6303   2331   3972   307.8   1371   233.6     50  Part   6303   2331   3072   3078   3078   3078   3078   3078   3078   3078   3078   3078   3078   3078   3078   3078   3078   3078   3078   3078   3078   3078   3078   3078   3078   3078   3078   3078	10)	Cincinnati	5422	1527	3895	318.9	89.8	229.1
13  Las Vegas   4922   1542   3380   289.5   90.7   198.8     14  Tennessee   4913   1846   3067   289.0   108.6   180.4     15  New England   4696   1627   3069   276.2   95.7   180.5     16  N.Y. Jets   4566   1647   2919   268.6   96.9   171.7     AFC / TOTAL DEFENSE   Rank Team   Total Rushing Passing   Total Rushing Passing     1) Cleveland   4593   1793   2800   270.2   105.5   164.7     2) Kansas City   4926   1925   3001   289.8   113.2   176.5     3) N.Y. Jets   4969   2108   2861   29.2   124.0   168.3     4) Baltimore   5123   1860   3263   301.4   109.4   191.9     5) New England   5127   1584   3543   301.6   93.2   208.4     6) Buffalo   5222   1880   3342   307.2   110.6   196.6     7) Miami   5411   1650   3761   318.3   97.1   221.2     8) Houston   5622   1643   3979   330.7   96.6   234.1     9) Las Vegas   5625   2015   3610   330.9   118.5   212.4     10) Tennessee   5697   1831   3866   335.1   107.7   227.4     11) Pittsburgh   5816   1956   3860   342.1   115.1   227.1     12) Jacksonville   5828   1752   4076   442.8   103.1   239.8     13) Indianapolis   5947   2105   3842   349.8   123.8   226.0     14) L.A. Chargers   6170   1924   4246   362.9   113.2   249.8     150 Denver   6303   2331   3972   307.8   1371   233.6     231   237.8   237.8   237.8   1371   233.6     231   237.8   237.8   237.8   1371   233.6     231   233.6   233.9   233.9   237.8   137.1   233.6     231   233.6   233.9   233.9   237.8   137.1   233.6     240   L.A. Chargers   6170   1924   4246   362.9   113.2   249.8     240   240   240   240   240   240   240   240   240   240   240   240   240   240   240   240   240   240   240   240   240   240   240   240   240   240   240   240   240   240   240   240   240   240   240   240   240   240   240   240   240   240   240   240   240   240   240   240   240   240   240   240   240   240   240   240   240   240   240   240   240   240   240   240   240   240   240   240   240   240   240   240   240   240   240   240   240   240   240   240   240   240   240   2	11)	Pittsburgh		2010	3163			186.1
14) Tennessee         4913         1846         3067         289.0         108.6         180.4           15) New England         4696         1627         3069         276.2         95.7         180.5           16) N.Y. Jets         4566         1647         2919         268.6         96.9         171.7           AFC / TOTAL DEFENSE           Rank Team         Total Rushing Passing         Total Rushing Passing         Total Rushing Passing         179.2         105.5         164.7         19.5         164.7         19.5         164.7         19.5         164.7         19.5         164.7         19.5         164.7         19.6         19.6         96.9         171.7         27.6         29.2         19.2         19.2         19.2         19.2         19.2         19.2         19.2         19.2         105.5         164.7         19.5         164.7         19.2         19.2         19.2         19.2         19.2         19.2         19.2         19.2         19.2         19.2         19.2         19.2         19.2         19.2         19.2         19.2         19.2         19.2         19.2         19.2         19.2         19.2         19.2         19.2         19.2         19.2	12)	Denver	5072	1810	3262	298.4	106.5	191.9
15)         New England         4696         1627         3069         276.2         95.7         180.5           16)         N.Y. Jets         4566         1647         2919         268.6         96.9         171.7           AFC / TOTAL DEFENSE         Total Rushing Passing         Total Rushing Passing         Total Rushing Passing         10.2         105.5         164.7         168.3         179.3         2800         270.2         105.5         164.7         168.3         30.1         280.8         113.2         176.5         164.7         176.5         30.1         289.8         113.2         176.5         164.7         31.8         174.0         168.3         30.1         280.8         113.2         176.5         36.0         30.1         189.8         113.2         176.5         31.8         189.8         113.2         176.5         36.0         30.1         189.8         113.2         176.5         36.0         30.1         199.8         113.2         176.5         36.0         30.1         199.4         191.9         191.9         99.2         188.0         301.4         199.4         191.9         191.9         99.2         188.0         302.4         307.2         110.6         196.6         204.1	13)	Las Vegas	4922	1542	3380	289.5	90.7	198.8
AFC / TOTAL DEFENSE         4566         1647         2919         268.6         96.9         171.7           AFC / TOTAL DEFENSE         Total Rushing Passing         164.7         205.5         164.7         206.9         164.7         209.3         210.6         410.9         19.6         42.4         191.9         29.8         191.9         191.9         22.3         22.0         8.8         191.9 <td>14)</td> <td>Tennessee</td> <td>4913</td> <td>1846</td> <td>3067</td> <td></td> <td>108.6</td> <td>180.4</td>	14)	Tennessee	4913	1846	3067		108.6	180.4
APC / TOTAL DEFENSE Rank Team	15)							
Rank         Team         Total         Rushing Passing         Total Rushing Passing         Total Rushing Passing         Total Rushing Passing         Total Rushing Passing         Total Rushing Passing         Total Rushing Passing         164.7         20.2         105.5         164.7         20.2         105.5         164.7         20.2         105.5         164.7         20.2         105.5         164.7         20.2         20.2         20.2         20.2         20.2         20.2         20.2         20.2         20.2         20.2         20.2         20.2         20.2         20.2         20.2         20.2         20.2         20.2         20.2         20.2         20.2         20.2         20.2         20.2         20.2         20.2         20.2         20.2         20.2         20.2         20.2         20.2         20.2         20.2         20.2         20.2         20.2         20.2         20.2         20.2         20.2         20.2         20.2         20.2         20.2         20.2         20.2         20.2         20.2         20.2         20.2         20.2         20.2         20.2         20.2         20.2         20.2         20.2         20.2         20.2         20.2         20.2         20.2         20.2 <td>16)</td> <td>N.Y. Jets</td> <td>4566</td> <td>1647</td> <td>2919</td> <td>268.6</td> <td>96.9</td> <td>171.7</td>	16)	N.Y. Jets	4566	1647	2919	268.6	96.9	171.7
1) Cleveland 4593 1793 2800 270.2 105.5 164.7 2 1 1 1 1 1 1 1 1 1 1 1 1 1 1 1 1 1 1	AFC	/ TOTAL DEFENSE						
21   22   3001   289.8   113.2   176.5     31   N.Y. Jets   4926   1925   3001   289.8   113.2   176.5     40   8altimore   5123   1860   3263   301.4   109.4   191.9     51   New England   5127   1584   3543   301.6   93.2   208.4     60   8uffalo   5222   1880   3342   307.2   110.6   196.6     70   Miami   5411   1650   3761   318.3   97.1   221.2     81   Houston   5622   1643   3979   330.7   96.6   234.1     91   Las Vegas   5625   2015   3610   330.7   96.6   234.1     101   Tennessee   5697   1831   3860   335.1   1077   227.4     11   Pittsburgh   5816   1956   3860   342.1   115.1   227.1     12   Jacksonville   5828   1752   4076   342.8   103.1   239.8     13   Indianapolis   5947   2105   3842   349.8   123.8   226.0     14   L.A. Chargers   6170   1924   4246   362.9   113.2   249.8     5   Denver   6303   2331   3972   3978   1371   233.6	Rank	Team	Total	Rushing	Passing	Total	Rushing	Passing
3) N.Y. Jets 4969 2108 2861 292.3 124.0 168.3 (4) Baltimore 5123 1860 3263 301.4 109.4 191.9 (5) New England 5127 1584 3543 301.6 93.2 208.4 (6) Buffalo 5222 1880 3342 307.2 110.6 196.6 (7) Miami 5411 1650 3761 318.3 97.1 221.2 (8) Houston 5622 1643 3979 330.7 96.6 234.1 (9) Las Vegas 5625 2015 3610 330.9 118.5 212.4 (10) Tennessee 5697 1831 3866 335.1 107.7 227.4 (11) Pittsburgh 5816 1956 3860 342.1 115.1 227.1 (12) Jacksonville 5828 1752 4076 342.8 103.1 239.8 (13) Indianapolis 5947 2105 3842 349.8 123.8 226.0 (14) L.A. Chargers 6170 1924 4246 362.9 113.2 249.8 (15) Denver 6303 2331 3972 3970.8 137.1 233.6	1)	Cleveland	4593	1793	2800	270.2	105.5	164.7
4)         Baltimore         5123         1860         3263         301.4         109.4         191.9           5)         New England         5127         1584         3543         301.6         93.2         208.4           6)         Buffalo         5222         1880         3342         307.2         110.6         196.6           7)         Miami         5411         1650         3761         318.3         97.1         221.2           8)         Houston         5622         1643         3979         330.7         96.6         234.1           9)         Las Vegas         5625         2015         3610         330.9         118.5         212.4           10)         Tennessee         5697         1831         3866         335.1         107.7         227.4           11)         Pittsburgh         5816         1956         3860         342.1         115.1         227.1           12)         Jacksonville         5828         1752         4076         342.8         103.1         239.8           13)         Indianapolis         5947         2105         3842         349.8         123.8         226.0           14)	2)	Kansas City	4926	1925	3001			176.5
5)         New England         5127         1584         3543         301.6         93.2         208.4           6)         Buffalo         5222         1880         3342         307.2         110.6         196.6         196.6         196.6         196.6         3761         318.3         97.1         221.2         221.5         8         199.2         188.0         349.1         185.2         124.2         4         3879         330.7         96.6         234.1         185.2         122.4         4         185.2         121.2         4         4         185.2         121.2         4         185.2         121.2         4         185.2         121.4         4         185.2         121.4         4         185.2         121.4         4         185.2         121.4         4         185.2         121.4         4         185.2         121.4         185.2         121.4         4         185.2         121.4         185.2         121.4         185.2         121.4         185.2         121.4         185.2         121.4         185.2         121.4         185.2         121.4         185.2         121.4         185.2         121.4         185.2         121.4         185.2         121.4	3)	N.Y. Jets	4969	2108	2861		124.0	168.3
6) Buffalo 5222 1880 3342 307.2 110.6 196.6 7) Miami 5411 1650 3761 318.3 97.1 221.2 8) Houston 5622 1643 3979 330.7 96.6 234.1 9) Las Vegas 5625 2015 3610 330.9 118.5 212.4 10) Tennessee 5697 1831 3866 335.1 107.7 227.4 11) Pittsburgh 5816 1956 3860 342.1 115.1 227.1 12) Jacksonville 5828 1752 4076 342.8 103.1 239.8 13) Indianapolis 5947 2105 3842 349.8 123.8 226.0 14) L.A. Chargers 6170 1924 4246 362.9 113.2 249.8 15) Denver 6303 2331 3972 370.8 137.1 233.6	4)	Baltimore	5123	1860	3263			
7) Miami 5411 1650 3761 318.3 97.1 221.2 8) Houston 5622 1643 3979 330.7 96.6 234.1 9) Las Vegas 5625 2015 3610 330.9 118.5 212.4 10) Tennessee 5697 1831 3866 335.1 107.7 227.4 11) Pittsburgh 5816 1956 3860 342.1 115.1 227.1 12) Jacksonville 5828 1752 4076 342.8 103.1 239.8 13) Indianapolis 5947 2105 3842 349.8 123.8 226.0 14) L.A. Chargers 6170 1924 4246 362.9 113.2 249.8 15) Denver 6303 2331 3972 370.8 137.1 233.6	5)	New England	5127	1584	3543	301.6	93.2	208.4
8) Houston 5622 1643 3979 330.7 96.6 234.1 9) Las Vegas 5625 2015 3610 330.9 118.5 212.4 10) Tennessee 5697 1831 3866 335.1 107.7 227.4 11) Pittsburgh 5816 1956 3860 342.1 115.1 227.1 12) Jacksonville 5828 1752 4076 342.8 103.1 239.8 13) Indianapolis 5947 2105 3842 349.8 123.8 226.0 14) L.A. Chargers 6170 1924 4246 362.9 113.2 249.8 15) Denver 6303 2331 3972 370.8 137.1 233.6	6)	Buffalo	5222	1880	3342	307.2	110.6	196.6
9) Las Vegas 5625 2015 3610 330.9 118.5 212.4 101 Tennessee 5697 1831 3866 335.1 107.7 227.4 11) Pittsburgh 5816 1956 3860 342.1 115.1 227.1 12) Jacksonville 5828 1752 4076 342.8 103.1 239.8 13] Indianapolis 5947 2105 3842 349.8 123.8 226.0 14) L.A. Chargers 6170 1924 4246 362.9 113.2 249.8 15) Denver 6303 2331 3972 370.8 137.1 233.6	7)	Miami						221.2
10) Tennessee     5697     1831     3866     335.1     107.7     227.4       11) Pittsburgh     5816     1956     3860     342.1     115.1     227.1       12) Jacksonville     5828     1752     4076     342.8     103.1     239.8       13) Indianapolis     5947     2105     3842     349.8     123.8     226.0       14) L.A. Chargers     6170     1924     4246     362.9     113.2     249.8       15) Denver     6303     2331     3972     370.8     137.1     233.6	8)	Houston	5622	1643	3979	330.7	96.6	234.1
11) Pittsburgh     5816     1956     3860     342.1     115.1     227.1       12) Jacksonville     5828     1752     4076     342.8     103.1     239.8       13) Indianapolis     5947     2105     3842     349.8     123.8     226.0       14) L.A. Chargers     6170     1924     4246     362.9     113.2     249.8       15) Denver     6303     2331     3972     370.8     137.1     233.6	9)	Las Vegas	5625	2015	3610	330.9	118.5	212.4
12)     Jacksonville     5828     1752     4076     342.8     103.1     239.8       13)     Indianapolis     5947     2105     3842     349.8     123.8     226.0       14)     L.A. Chargers     6170     1924     4246     362.9     113.2     249.8       15)     Denver     6303     2331     3972     370.8     137.1     233.6	10)	Tennessee	5697	1831	3866			227.4
13)     Indianapolis     5947     2105     3842     349.8     123.8     226.0       14)     L.A. Chargers     6170     1924     4246     362.9     113.2     249.8       15)     Denver     6303     2331     3972     370.8     137.1     233.6	11)	Pittsburgh	5816		3860			227.1
14) L.A. Chargers 6170 1924 4246 362.9 113.2 249.8 15) Denver 6303 2331 3972 370.8 137.1 233.6	12)	Jacksonville	5828	1752	4076			239.8
15) Denver 6303 2331 3972 370.8 137.1 233.6	13)							226.0
	14)							249.8
16) Cincinnati 6368 2145 4223 374.6 126.2 248.4	15)							233.6
	16)	Cincinnati	6368	2145	4223	374.6	126.2	248.4

## AFC / OFFENSE/TEAMS: FIRST DOWNS, THIRD DOWNS, FOURTH DOWNS

		F	IRST I	DOWNS		TH	IRD DO	WNS	FOU	RTH D	OWNS
Rank	Team	Total	Rush	Pass	Pen	Made	Att	Pct	Made	Att	Pct
1)	Buffalo	381	158	199	24	109	219	49.8	9	16	56.3
2)	Miami	360	113	223	24	85	202	42.1	11	25	44.0
3)	Baltimore	359	144	180	35	87	207	42.0	8	14	57.1
4)	Kansas City	350	107	216	27	96	220	43.6	10	20	50.0
5)	Jacksonville	336	98	199	39	87	228	38.2	13	29	44.8
6t)	Cincinnati	329	90	208	31	82	218	37.6	9	20	45.0
6t)	Houston	329	84	215	30	88	232	37.9	8	21	38.1
8)	Cleveland	325	121	173	31	80	253	31.6	18	32	56.3
9)	Indianapolis	324	113	178	33	82	232	35.3	16	32	50.0
10)	L.A. Chargers	319	89	204	26	91	237	38.4	15	32	46.9
11)	Denver	301	116	154	31	81	220	36.8	13	20	65.0
12)	Tennessee	298	103	158	37	71	212	33.5	11	20	55.0
13)	Las Vegas	292	83	182	27	77	216	35.6	14	23	60.9
14)	Pittsburgh	287	115	153	19	85	232	36.6	9	19	47.4
15)	New England	261	93	153	15	67	222	30.2	9	25	36.0
16)	N.Y. Jets	260	77	156	27	61	235	26.0	17	29	58.6
	Totals	5111	1704	2951	456	1329	3585	37.1	190	377	50.4

## AFC / DEFENSE/OPPONENTS: FIRST DOWNS, THIRD DOWNS, FOURTH DOWNS

		F	IRST I	DOWNS		TH	IRD DO	WNS	FOU	RTH D	OWNS
Rank	Team	Total	Rush	Pass	Pen	Made	Att	Pct	Made	Att	Pct
1)	Cleveland	253	87	136	30	67	230	29.1	6	15	40.0
2)	N.Y. Jets	298	111	150	37	90	242	37.2	7	16	43.8
3)	Kansas City	300	107	169	24	83	224	37.1	13	28	46.4
4)	New England	305	100	181	24	86	237	36.3	10	19	52.6
5)	Baltimore	306	96	175	35	91	250	36.4	13	32	40.6
6)	Pittsburgh	311	95	186	30	91	233	39.1	8	18	44.4
7)	Buffalo	313	96	183	34	83	215	38.6	10	19	52.6
8)	Jacksonville	314	99	198	17	84	230	36.5	21	41	51.2
9)	Miami	321	109	186	26	84	216	38.9	14	30	46.7
10)	Las Vegas	330	117	187	26	94	227	41.4	14	26	53.8
11)	Houston	332	110	185	37	81	227	35.7	16	29	55.2
12)	Tennessee	334	103	189	42	89	231	38.5	12	21	57.1
13)	L.A. Chargers	344	110	203	31	89	232	38.4	19	32	59.4
14)	Indianapolis	346	123	192	31	89	240	37.1	17	26	65.4
15)	Denver	349	119	201	29	67	202	33.2	16	34	47.1
16)	Cincinnati	351	127	201	23	87	213	40.8	7	15	46.7
	Totals	5107	1709	2922	476	1355	3649	37.1	203	401	50.6

Rank         Total         Rushing         Passing         Total Rushing         Passing           1)         San Francisco         6773         2389         4384         398.4         140.5           2)         Detroit         6712         2311         4401         394.8         135.9           3)         Dallas         6317         1920         4397         371.6         112.9           4)         L.A. Rams         6108         2045         4063         359.3         120.3           5)         Philadelphia         6024         2190         3834         354.4         128.8           6)         Minnesota         5912         1553         4359         347.8         91.4           7)         Green Bay         5873         1905         3968         345.5         112.1           8)         New Orleans         5732         1742         3990         337.2         102.5           10)         Arizona         5509         2365         3144         324.1         139.1           11)         Chicago         5495         2399         3096         323.2         141.1           12)         Seattle         5490         1580	ssing 257.9 258.9 258.6 239.0 225.5 256.4 233.4 234.7 207.3 184.9 182.1
2) Detroit 6712 2311 4401 394.8 135.9 3 1 2013	258.9 258.6 239.0 225.5 256.4 <b>233.4</b> 234.7 207.3 184.9
3) Dallas 6317 1920 4397 371.6 112.9 4 10.2   4) L.A. Rams 6108 2045 4063 359.3 120.3   5) Philadelphia 6024 2190 3834 354.4 128.8   6) Minnesota 5912 1553 4359 347.8 91.4   7) Green Bay 5873 1905 3968 345.5 112.1   8) New Orleans 5732 1742 3990 337.2 102.5   9) Atlanta 5683 2159 3524 334.3 127.0   10) Arizona 5509 2365 3144 324.1 139.1   11) Chicago 5495 2399 3096 323.2 141.1   12) Seattle 5490 1580 3912 313.0 88.8	258.6 239.0 225.5 256.4 <b>233.4</b> 234.7 207.3 184.9
4)         L. A. Rams         6108         2045         4063         359.3         120.3           5)         Philadelphia         6024         2190         3834         354.4         128.8           6)         Minnesota         5912         1553         4359         347.8         91.4           7)         Green Bay         5873         1905         3968         345.5         112.1           8)         New Orleans         5732         1742         3990         337.2         102.5           9)         Atlanta         5683         2159         3524         334.3         127.0           10)         Arizona         5509         2365         3144         324.1         139.1           11)         Chicago         5495         2399         3096         323.2         141.1           122         Seattle         5490         1580         3910         322.9         92.9           31         Tampa Bay         5321         1509         3812         313.0         88.8	239.0 225.5 256.4 <b>233.4</b> 234.7 207.3 184.9
5)         Philadelphia         6024         2190         3834         354.4         128.8           6)         Minnesota         5912         1553         4359         347.8         91.4           7)         Green Bay         5873         1905         3968         345.5         112.1           8)         New Orleans         5732         1742         3990         337.2         102.5           9)         Atlanta         5683         2159         3524         334.3         127.0           10)         Arizona         5509         2365         3144         324.1         139.1           11)         Chicago         5495         2399         3096         323.2         141.1           12)         Seattle         5490         1580         3910         322.9         92.9           13)         Tampa Bay         5321         1509         3812         313.0         88.8	225.5 256.4 <b>233.4</b> 234.7 207.3 184.9
6) Minnesota 5912 1553 4359 347.8 91.4 7   70 Green Bay 5873 1905 3968 345.5 112.1   8) New Orleans 5732 1742 3990 337.2 102.5   9) Atlanta 5683 2159 3524 334.3 127.0   10) Arizona 5509 2365 3144 324.1 139.1   11) Chicago 5495 2399 3096 323.2 141.1   12) Seattle 5490 1580 3910 322.9 92.9   130 Tampa Bay 5321 1509 3812 313.0 88.8	256.4 233.4 234.7 207.3 184.9
7) Green Bay 5873 1905 3968 345.5 112.1 8 New Orleans 5732 1742 3990 337.2 102.5 9) Atlanta 5683 2159 3524 334.3 127.0 10) Arizona 5509 2365 3144 324.1 139.1 11) Chicago 5495 2399 3096 322.2 141.1 12) Seattle 5490 1580 3910 322.9 92.9 131 Tampa Bay 5321 1509 3812 313.0 88.8	233.4 234.7 207.3 184.9
8) New Orleans 5732 1742 3990 337.2 102.5 9) Atlanta 5683 2159 3524 334.3 127.0 10) Arizona 5509 2365 3144 324.1 139.1 11) Chicago 5495 2399 3096 323.2 141.1 12) Seattle 5490 1580 3910 322.9 92.9 13) Tampa Bay 5321 1509 3812 313.0 88.8	234.7 207.3 184.9
9) Atlanta 5683 2159 3524 334.3 127.0 10) Arizona 5509 2365 3144 324.1 139.1 11) Chicago 5495 2399 3096 323.2 141.1 12) Seattle 5490 1580 3910 322.9 92.9 313 Tampa Bay 5321 1509 3812 313.0 88.8	207.3 184.9
10) Arizona     5509     2365     3144     324.1     139.1       11) Chicago     5495     2399     3096     323.2     141.1       12) Seattle     5490     1580     3910     322.9     92.9       13) Тащра Вау     5321     1509     3812     313.0     88.8	184.9
11)     Chicago     5495     2399     3096     323.2     141.1       12)     Seattle     5490     1580     3910     322.9     92.9       13)     Tampa Bay     5321     1509     3812     313.0     88.8	
12) Seattle 5490 1580 3910 322.9 92.9 13) Tampa Bay 5321 1509 3812 313.0 88.8	182.1
13) Tampa Bay 5321 1509 3812 313.0 88.8	
	230.0
14) Washington 5317 1592 3725 312.8 93.6	224.2
	219.1
15) N.Y. Giants 4760 1874 2886 280.0 110.2	169.8
16) Carolina 4510 1769 2741 265.3 104.1	161.2
NFC / TOTAL DEFENSE	
Rank Team Total Rushing Passing Total Rushing Pa	ssing
1) Carolina 4997 2081 2916 293.9 122.4	171.5
2) Dallas 5095 1910 3185 299.7 112.4	187.4
3) San Francisco 5167 1525 3642 303.9 89.7	214.2
4) Atlanta 5458 2009 3449 321.1 118.2	202.9
5) Chicago 5511 1468 4043 324.2 86.4	237.8
6) New Orleans 5562 2038 3524 327.2 119.9	207.3
7) Minnesota 5664 1678 3986 333.2 98.7	234.5
8) Green Bay 5696 2181 3515 335.1 128.3	206.8
9) Detroit 5714 1509 4205 336.1 88.8	247.4
10) L.A. Rams 5744 1816 3928 337.9 106.8	231.1
11) Tampa Bay 5852 1620 4232 344.2 95.3	248.9
12) Arizona 6047 2434 3613 355.7 143.2	212.5
	252.7
13) Philadelphia 6054 1758 4296 356.1 103.4	229.3
14) N.Y. Giants 6149 2251 3898 361.7 132.4	
	233.0

NFC / OFFENSE/TEAMS: FIRST DOWNS, THIRD DOWNS, FOURTH DOWNS

		F	IRST 1	DOWNS		TH	IRD DO	WNS	FOU	RTH D	OWNS
Rank	Team	Total	Rush	Pass	Pen	Made	Att	Pct	Made	Att	Pct
1)	Dallas	385	113	229	43	111	230	48.3	13	23	56.5
2)	San Francisco	383	147	207	29	85	179	47.5	7	13	53.8
3)	Philadelphia	377	149	197	31	108	225	48.0	19	26	73.1
4)	Detroit	375	124	228	23	93	224	41.5	21	40	52.5
5)	L.A. Rams	351	110	206	35	95	226	42.0	13	21	61.9
6)	Minnesota	340	79	220	41	85	223	38.1	17	29	58.6
7)	Green Bay	338	101	211	26	105	223	47.1	12	24	50.0
8)	New Orleans	337	112	199	26	91	235	38.7	9	19	47.4
9)	Arizona	330	127	173	30	88	225	39.1	15	34	44.1
10)	Atlanta	326	121	181	24	90	225	40.0	8	19	42.1
11)	Chicago	322	137	169	16	98	238	41.2	13	26	50.0
12)	Washington	321	99	190	32	77	216	35.6	16	29	55.2
13)	Seattle	317	93	189	35	75	207	36.2	6	16	37.5
14)	Tampa Bay	300	79	188	33	98	236	41.5	12	18	66.7
15)	Carolina	297	111	150	36	85	249	34.1	23	48	47.9
16)	N.Y. Giants	267	97	141	29	75	248	30.2	18	37	48.6
	Totals	5366	1799	3078	489	1459	3609	40.4	222	422	52.6

## NFC / DEFENSE/OPPONENTS: FIRST DOWNS, THIRD DOWNS, FOURTH DOWNS

		F	DOWNS		TH	IRD DO	WNS	FOURTH DOWNS			
Rank	Team	Total	Rush	Pass	Pen	Made	Att	Pct	Made	Att	Pct
1)	New Orleans	300	100	167	33	78	226	34.5	11	26	42.3
2)	Chicago	307	88	196	23	98	222	44.1	10	23	43.5
3t)	Carolina	311	122	162	27	84	221	38.0	7	10	70.0
3t)	Dallas	311	108	166	37	79	211	37.4	19	37	51.4
5)	San Francisco	319	97	190	32	88	215	40.9	14	28	50.0
6)	Atlanta	320	105	183	32	77	228	33.8	11	23	47.8
7)	Minnesota	328	104	208	16	96	232	41.4	18	25	72.0
8)	L.A. Rams	329	108	193	28	88	228	38.6	16	30	53.3
9)	Tampa Bay	337	101	213	23	92	225	40.9	12	25	48.0
10)	Detroit	339	91	209	39	75	202	37.1	15	26	57.7
11)	Green Bay	340	120	189	31	92	224	41.1	14	30	46.7
12)	N.Y. Giants	352	134	191	27	80	216	37.0	10	19	52.6
13t)	Philadelphia	364	111	222	31	108	233	46.4	19	34	55.9
13t)	Washington	364	121	218	25	94	226	41.6	13	21	61.9
15)	Arizona	369	141	198	30	97	205	47.3	7	15	46.7
16)	Seattle	380	143	202	35	107	231	46.3	13	26	50.0
	Totals	5370	1794	3107	469	1433	3545	40.4	209	398	52.5

## AFC / TEAM/OFFENSE INSIDE THE 20

Rank	Team	Poss	Pts	TD	TD%	FG	Score	Score%
1)	Miami	58	299	38	65.5	12	50	86.2
2)	Buffalo	65	336	41	63.1	16	57	87.7
3)	Baltimore	68	364	42	61.8	23	65	95.6
4)	Cincinnati	52	256	31	59.6	13	44	84.6
5)	New England	36	171	21	58.3	9	30	83.3
6)	L.A. Chargers	47	232	27	57.4	14	41	87.2
7)	Cleveland	50	248	28	56.0	17	45	90.0
8)	Houston	53	257	29	54.7	19	48	90.6
9)	Kansas City	61	284	33	54.1	18	51	83.6
10)	Denver	58	278	30	51.7	23	53	91.4
11)	Jacksonville	52	220	26	50.0	13	39	75.0
12)	Indianapolis	57	255	28	49.1	20	48	84.2
13)	Las Vegas	47	209	23	48.9	16	39	83.0
14)	Tennessee	48	220	23	47.9	20	43	89.6
15)	Pittsburgh	42	191	20	47.6	17	37	88.1
16)	N.Y. Jets	37	145	12	32.4	20	32	86.5

## AFC / OPPONENTS/DEFENSE INSIDE THE 20

Rank	Team	Poss	Pts	TD	TD%	FG	Score	Score%
1)	Tennessee	61	259	23	37.7	33	56	91.8
2)	Baltimore	49	199	20	40.8	20	40	81.6
3)	Pittsburgh	50	213	23	46.0	16	39	78.0
4)	New England	52	227	24	46.2	19	43	82.7
5)	N.Y. Jets	49	228	24	49.0	20	44	89.8
6)	Kansas City	50	222	25	50.0	15	40	80.0
7)	Cincinnati	60	268	31	51.7	17	48	80.0
8)	Houston	54	242	28	51.9	15	43	79.6
9)	L.A. Chargers	51	231	27	52.9	15	42	82.4
10t)	Indianapolis	52	256	29	55.8	19	48	92.3
10t)	Jacksonville	52	248	29	55.8	15	44	84.6
12)	Buffalo	48	223	27	56.3	13	40	83.3
13)	Denver	59	290	34	57.6	18	52	88.1
14)	Las Vegas	48	244	30	62.5	12	42	87.5
15)	Miami	54	280	35	64.8	11	46	85.2
16)	Cleveland	42	237	30	71.4	9	39	92.9

## NFC / TEAM/OFFENSE INSIDE THE 20

Rank	Team	Poss	Pts	TD	TD%	FG	Score	Score%
1)	San Francisco	67	359	45	67.2	15	60	89.6
2)	Detroit	64	326	41	64.1	14	55	85.9
3)	L.A. Rams	55	300	35	63.6	19	54	98.2
4)	Washington	49	247	31	63.3	10	41	83.7
5)	Arizona	43	222	27	62.8	12	39	90.7
6)	Philadelphia	60	297	36	60.0	16	52	86.7
7)	Chicago	49	247	28	57.1	18	46	93.9
8)	Dallas	71	341	40	56.3	20	60	84.5
9)	New Orleans	60	281	32	53.3	18	50	83.3
10)	Green Bay	64	288	33	51.6	20	53	82.8
11)	Carolina	36	165	18	50.0	13	31	86.1
12)	Seattle	54	245	26	48.1	21	47	87.0
13)	Minnesota	51	219	24	47.1	17	41	80.4
14)	Atlanta	47	204	22	46.8	17	39	83.0
15)	Tampa Bay	48	211	22	45.8	19	41	85.4
16)	N.Y. Giants	43	173	19	44.2	14	33	76.7

## NFC / OPPONENTS/DEFENSE INSIDE THE 20

Rank	Team	Poss	Pts	TD	TD%	FG	Score	Score%
1)	Tampa Bay	54	227	23	42.6	22	45	83.3
2)	Atlanta	53	240	24	45.3	24	48	90.6
3)	Green Bay	57	263	29	50.9	21	50	87.7
4)	New Orleans	47	219	24	51.1	17	41	87.2
5)	Minnesota	50	242	27	54.0	18	45	90.0
6)	L.A. Rams	48	232	26	54.2	17	43	89.6
7)	San Francisco	44	204	24	54.5	13	37	84.1
8)	Dallas	48	225	27	56.3	13	40	83.3
9)	Washington	60	291	34	56.7	18	52	86.7
10)	Arizona	71	354	43	60.6	18	61	85.9
11)	Seattle	56	290	34	60.7	17	51	91.1
12)	N.Y. Giants	59	295	36	61.0	15	51	86.4
13)	Carolina	57	299	36	63.2	16	52	91.2
14)	Detroit	53	287	35	66.0	15	50	94.3
15)	Philadelphia	59	310	39	66.1	12	51	86.4
16)	Chicago	45	245	31	68.9	10	41	91.1

n	/ FIRST-DOWN PLAYS	BY TEAMS	D1	35
		Yds/Play 6.53	Plays	Yard
1)	Miami	6.53	485	316
2)	Baltimore	5.94	493	292
3)	Buffalo	5.83		293
4)	Baltimore Buffalo Denver Tennessee Cincinnati Houston Kansas City Jacksonville N.Y. Jets New England Pittsburgh	5.69	503 444	292 293 252
5)	Tennessee		443	251
6)	Cincinnati	5.45	468	254
7)	Hougton	5.43	471	255
0)	V Cit	5.42	402	261
0)	Kansas City	5.42	483	201
9)	Jacksonville	5.14 5.13	485 448	249 230
10)	N.Y. Jets	5.13	448	
11)	New England	5.08	430	218
12)	Pittsburgh	5.04	444	223
13)	Indianapolis	5.01	468	234
14)	L.A. Chargers	4.94	469	231
15)	Cleveland	4.87	501	244
16)	L.A. Chargers Cleveland Las Vegas	4.87	501 434	244 211
,	TOTAL	5.39	7469	4022
AFC	/ FIRST-DOWN PLAYS	BY OPPONENTS		
Rank	Team	Yds/Play	Plays	Yard
1)	N.Y. Jets Cleveland Baltimore New England Pittsburgh Tennessee	Yds/Play 4.27 4.45 4.75 4.77 5.13	461	196
2)	Cleveland	4 45	433	192
3)	Baltimore	4.75	469	222
4)	National and	4.75	467	222
4)	New England	4.//		222
5)	Pittsburgh	5.13 5.20	462	237
6)	Tennessee		469	243
7)	Tennessee Las Vegas Miami Kansas City Indianapolis Houston	5.20 5.21 5.21	473 458 445	245
8)	Miami	5.21	458	238 232
9)	Kansas City	5.21	445	232
10)	Indianapolis	5.34	497	265
11)	Houston	5.38	473	254
12)	Jacksonville	5.62	463	260
12)	Jacksonville Buffalo	5.68	450	255
14)	Donicar	5.68 5.75	483	277
	Denver	5.75	403	2//
15) 16)	L.A. Chargers	6.32	483	305
T0)	Cincinnati TOTAL	6.63 <b>5.32</b>	483 483 490 <b>7475</b>	3974
Rank	/ FIRST-DOWN PLAYS Team San Francisco	Yds/Play 6.98 6.61	Plays	Yard
2)	San Francisco Detroit	6.61	499	329
3)	Green Bay Seattle L.A. Rams Arizona Atlanta	6.00	454	272
4)	Conttle	5.87	<b>454</b> 451	264
Z)	I A Dama	E 0.0	485	282
o)	L.A. Rallis	5.30	466	202
6)	Arizona	5.30	466	
7)				
	Acianca	5.27	482	254
8)	Dallas	5.26	482 496	260
9)	Dallas Minnesota	5.27 5.26 5.12	482 496 467	260 239
9) 10)	Dallas Minnesota Philadelphia	5.27 5.26 5.12 5.10	482 496 467 495	260 239 252
9) 10)	Dallas Minnesota Philadelphia	5.27 5.26 5.12 5.10 5.08	496 467 495 471	260 239 252
9) 10)	Dallas Minnesota Philadelphia	5.27 5.26 5.12 5.10 5.08 5.01	482 496 467 495 471 484	260 239 252 239 242
9) 10)	Dallas Minnesota Philadelphia	5.27 5.26 5.12 5.10 5.08 5.01	482 496 467 495 471 484	260 239 252 239 242
9) 10) 11) 12) 13)	Dallas Minnesota Philadelphia Chicago New Orleans Tampa Bay Washington	5.27 5.26 5.12 5.10 5.08 5.01	482 496 467 495 471 484	260 239 252 239 242
9) 10) 11) 12) 13)	Dallas Minnesota Philadelphia Chicago New Orleans Tampa Bay Washington	5.27 5.26 5.12 5.10 5.08 5.01 4.93 4.84	482 496 467 495 471 484 444 465	260 239 252 239 242 218 225
9) 10) 11) 12) 13) 14)	Dallas Minnesota Philadelphia Chicago New Orleans Tampa Bay Washington N.Y. Giants	5.27 5.12 5.10 5.08 5.01 4.93 4.84 4.83	482 496 467 495 471 484 444 465 433	260 239 252 239 242 218 225 209
9) 10) 11) 12) 13) 14)	Dallas Minnesota Philadelphia Chicago New Orleans Tampa Bay Washington N.Y. Giants Carolina	5.27 5.12 5.10 5.08 5.01 4.93 4.84 4.83 4.45	482 496 467 495 471 484 444 465 433	260 239 252 239 242 218 225 209
9) 10) 11) 12) 13) 14) 15)	Dallas Minnesota Philadelphia Chicago New Orleans Tampa Bay Washington N.Y. Giants Carolina TOTAL	5.26 5.12 5.10 5.08 5.01 4.93 4.84 4.83 4.45 5.42	482 496 467 495 471 484 444 465 433 447 <b>7533</b>	
9) 10) 11) 12) 13) 14) 15) 16)	Dallas Minnesota Philadelphia Chicago New Orleans Tampa Bay Washington N.Y. Giants Carolina TOTAL / FIRST-DOWN PLAYS	5.26 5.12 5.10 5.08 5.01 4.93 4.84 4.83 4.45 5.42	482 496 467 495 471 484 444 465 433 447 <b>7533</b>	260 239 252 239 242 218 225 209 198 4081
9) 10) 11) 12) 13) 14) 15) 16) NFC Rank	Dallas Minnesota Philadelphia Chicago New Orleans Tampa Bay Washington N.Y. Giants Carolina TOTAL  / FIRST-DOWN PLAYS Team	5.26 5.12 5.10 5.08 5.01 4.93 4.84 4.83 4.45 5.42 BY OPPONENTS Yds/Play	482 496 467 495 471 484 444 465 433 447 <b>7533</b>	260 239 252 239 242 218 225 209 198 4081
9) 10) 11) 12) 13) 14) 15) 16) NFC Rank 1)	Dallas Minnesota Philadelphia Chicago New Orleans Tampa Bay Washington N.Y. Giants Carolina TOTAL / FIRST-DOWN PLAYS Team Atlanta	5.27 5.26 5.12 5.10 5.08 5.01 4.93 4.84 4.83 4.45 5.42 BY OPPONENTS Yds/Play 4.82 5.06	482 496 467 495 471 484 444 465 433 447 <b>7533</b>	260 239 252 239 242 218 225 209 198 4081
9) 10) 11) 12) 13) 14) 15) 16)  NFC Rank 1) 2)	Dallas Minnesota Philadelphia Chicago New Orleans Tampa Bay Washington N.Y. Giants Carolina TOTAL / FIRST-DOWN PLAYS Team Atlanta San Francisco	5.27 5.26 5.12 5.10 5.08 5.01 4.93 4.84 4.83 4.45 5.42 BY OPPONENTS Yds/Play 4.82 5.06	482 496 467 495 471 484 444 465 433 447 <b>7533</b> Plays 472 458	260 239 252 239 242 218 225 209 198 <b>4081</b> <b>Yard</b> 227 231
9) 10) 11) 12) 13) 14) 15) 16)  NFC Rank 1) 2) 3)	Dallas Minnesota Philadelphia Chicago New Orleans Tampa Bay Washington N.Y. Giants Carolina TOTAL / FIRST-DOWN PLAYS Team Atlanta San Francisco Philadelphia	5.26 5.12 5.10 5.08 5.01 4.93 4.84 4.83 5.42 BY OPPONENTS Yds/Play 4.82 5.06	482 496 467 495 471 484 444 465 433 447 <b>7533</b> <b>Plays</b> 472 458 476	260 239 252 239 242 218 225 209 198 4081 Yard 227 231 248
9) 10) 11) 12) 13) 14) 15) 16)  NFC Rank 1) 2) 3) 4)	Dallas Minnesota Philadelphia Chicago New Orleans Tampa Bay Washington N.Y. Giants Carolina TOTAL / FIRST-DOWN PLAYS Team Atlanta San Francisco Philadelphia Dallas	5.26 5.12 5.10 5.08 5.01 4.93 4.84 4.83 5.42 BY OPPONENTS Yds/Play 4.82 5.06	482 496 467 495 471 484 444 465 433 447 <b>7533</b> <b>Plays</b> 472 458 476 446	260 239 252 239 242 218 225 209 198 4081 Yard 227 231 248 237
9) 10) 11) 12) 13) 14) 15) 16)  NFC Rank 1) 2) 3) 4) 5)	Dallas Minnesota Philadelphia Chicago New Orleans Tampa Bay Washington N.Y. Giants Carolina TOTAL  / FIRST-DOWN PLAYS Team Atlanta San Francisco Philadelphia Dallas Chicago	5.26 5.12 5.10 5.08 5.01 4.93 4.84 4.83 5.42 BY OPPONENTS Yds/Play 4.82 5.06	482 496 467 495 471 484 444 465 433 447 <b>7533</b> <b>Plays</b> 472 458 476 446	260 239 252 239 242 218 225 209 198 4081 Yard 227 231 248 237
9) 10) 11) 12) 13) 14) 15) 16)  NFC Rank 1) 2) 3) 4) 5)	Dallas Minnesota Philadelphia Chicago New Orleans Tampa Bay Washington N.Y. Giants Carolina TOTAL / FIRST-DOWN PLAYS Team Atlanta San Francisco Philadelphia Dallas Chicago Carolina	5.26 5.12 5.10 5.08 5.01 4.93 4.84 4.83 4.45 5.42 BY OPPONENTS Yds/Play 4.82 5.06 5.21 5.32 5.32 5.32	482 496 467 495 471 484 444 465 433 447 <b>7533</b> <b>Plays</b> 472 458 476 446 445	260 239 252 239 242 218 225 209 198 4081 Yard 227 231 248 237 236 236
9) 10) 11) 12) 13) 14) 15) 16)  NFC Rank 1) 2) 3) 4) 5) 6) 7)	Dallas Minnesota Philadelphia Chicago New Orleans Tampa Bay Washington N.Y. Giants Carolina TOTAL  / FIRST-DOWN PLAYS Team Atlanta San Francisco Philadelphia Dallas Chicago Carolina Seattle	5.26 5.12 5.10 5.08 5.01 4.93 4.84 4.83 4.45 5.42 BY OPPONENTS Yds/Play 4.82 5.06 5.21 5.32 5.32 5.34 5.35	482 496 467 495 471 484 444 465 433 447 <b>7533</b> <b>Plays</b> 472 458 476 446 445 443 509	260 239 252 239 242 218 225 209 198 4081 Yard 227 231 248 237 236 236 272
9) 10) 11) 12) 13) 14) 15) 16)  NFC Rank 1) 2) 3) 4) 5) 6) 7)	Dallas Minnesota Philadelphia Chicago New Orleans Tampa Bay Washington N.Y. Giants Carolina TOTAL / FIRST-DOWN PLAYS Team Atlanta San Francisco Philadelphia Dallas Chicago Carolina	5.26 5.12 5.10 5.08 5.01 4.93 4.84 4.83 4.45 5.42 BY OPPONENTS Yds/Play 4.82 5.06 5.21 5.32 5.32 5.32	482 496 467 495 471 484 444 465 433 447 <b>7533</b> <b>Plays</b> 472 458 476 446 445	260 239 252 239 242 218 225 209 198 4081 Yard 227 231 248 237 236 272 243
9) 10) 11) 12) 13) 14) 15) 16)  NFC Rank 12) 3) 4) 5) 6) 7) 8)	Dallas Minnesota Philadelphia Chicago New Orleans Tampa Bay Washington N.Y. Giants Carolina TOTAL  / FIRST-DOWN PLAYS Team Atlanta San Francisco Philadelphia Dallas Chicago Carolina Seattle	5.26 5.12 5.10 5.08 5.01 4.93 4.84 4.83 4.45 5.42 BY OPPONENTS Yds/Play 4.82 5.06 5.21 5.32 5.32 5.34 5.35	482 496 467 495 471 484 444 465 433 447 <b>7533</b> <b>Plays</b> 472 458 476 446 445 443 509	260 239 252 239 242 218 225 209 198 4081 227 231 248 237 236 272 243
9) 10) 11) 12) 13) 14) 15) NFC Rank 1) 2) 5) 6) 7) 8) 9)	Dallas Minnesota Philadelphia Chicago New Orleans Tampa Bay Washington N.Y. Giants Carolina TOTAL  / FIRST-DOWN PLAYS Team Atlanta San Francisco Philadelphia Dallas Chicago Carolina Seattle New Orleans Minnesota	5.26 5.12 5.10 5.08 5.01 4.93 4.84 4.83 4.45 5.42 BY OPPONENTS Yds/Play 4.82 5.06 5.21 5.32 5.32 5.34 5.35 5.36 5.36	482 496 467 495 471 484 444 465 433 447 <b>7533</b> <b>Plays</b> 472 458 476 446 445 443 509 454 474	260 239 252 239 242 218 225 209 198 4081 Yard 227 236 236 272 243 255 256
9) 10) 11) 12) 13) 14) 15) NFC Rank 1) 2) 5) 6) 7) 8) 9)	Dallas Minnesota Philadelphia Chicago New Orleans Tampa Bay Washington N.Y. Giants Carolina TOTAL  / FIRST-DOWN PLAYS Team Atlanta San Francisco Philadelphia Dallas Chicago Carolina Seattle New Orleans Minnesota	5.26 5.12 5.10 5.08 5.01 4.93 4.84 4.83 4.45 5.42 BY OPPONENTS Yds/Play 4.82 5.06 5.21 5.32 5.34 5.35 5.36 5.39 5.40	482 496 467 495 471 484 444 465 433 447 <b>7533</b> <b>Plays</b> 472 458 476 445 445 445 445 445 447 509 454 475	260 239 252 239 242 218 225 209 198 4081 Yard 227 236 236 272 243 255 256
9) 10) 11) 12) 12) 14) 15) 16)  NFC Rank 1) 2) 3) 4) 5) 6) 7) 8) 9) 11)	Dallas Minnesota Philadelphia Chicago New Orleans Tampa Bay Washington N.Y. Giants Carolina TOTAL  / FIRST-DOWN PLAYS Team Atlanta San Francisco Philadelphia Dallas Chicago Carolina Seattle New Orleans Minnesota Tampa Bay L.A. Rams	5.26 5.12 5.10 5.08 5.01 4.93 4.84 4.83 4.45 5.42 BY OPPONENTS Yds/Play 4.82 5.06 5.21 5.32 5.32 5.32 5.32 5.34 5.35 5.40 5.40 5.40 6.50 6.50 6.50 6.50 6.50 6.50 6.50 6.50 6.50 6.50 6.50 6.50 6.50 6.50 6.50 6.50 6.50 6.50 6.50 6.50 6.50 6.50 6.50 6.50 6.50 6.50 6.50 6.50 6.50 6.50 6.50 6.50 6.50 6.50 6.50 6.50 6.50 6.50 6.50 6.50 6.50 6.50 6.50 6.50 6.50 6.50 6.50 6.50 6.50 6.50 6.50 6.50 6.50 6.50 6.50 6.50 6.50 6.50 6.50 6.50 6.50 6.50 6.50 6.50 6.50 6.50 6.50 6.50 6.50 6.50 6.50 6.50 6.50 6.50 6.50 6.50 6.50 6.50 6.50 6.50 6.50 6.50 6.50 6.50 6.50 6.50 6.50 6.50 6.50 6.50 6.50 6.50 6.50 6.50 6.50 6.50 6.50 6.50 6.50 6.50 6.50 6.50 6.50 6.50 6.50 6.50 6.50 6.50 6.50 6.50 6.50 6.50 6.50 6.50 6.50 6.50 6.50 6.50 6.50 6.50 6.50 6.50 6.50 6.50 6.50 6.50 6.50 6.50 6.50 6.50 6.50 6.50 6.50 6.50 6.50 6.50 6.50 6.50 6.50 6.50 6.50 6.50 6.50 6.50 6.50 6.50 6.50 6.50 6.50 6.50 6.50 6.50 6.50 6.50 6.50 6.50 6.50 6.50 6.50 6.50 6.50 6.50 6.50 6.50 6.50 6.50 6.50 6.50 6.50 6.50 6.50 6.50 6.50 6.50 6.50 6.50 6.50 6.50 6.50 6.50 6.50 6.50 6.50 6.50 6.50 6.50 6.50 6.50 6.50 6.50 6.50 6.50 6.50 6.50 6.50 6.50 6.50 6.50 6.50 6.50 6.50 6.50 6.50 6.50 6.50 6.50 6.50 6.50 6.50 6.50 6.50 6.50 6.50 6.50 6.50 6.50 6.50 6.50 6.50 6.50 6.50 6.50 6.50 6.50 6.50 6.50 6.50 6.50 6.50 6.50 6.50 6.50 6.50 6.50 6.50 6.50 6.50 6.50 6.50 6.50 6.50 6.50 6.50 6.50 6.50 6.50 6.50 6.50 6.50 6.50 6.50 6.50 6.50 6.50 6.50 6.50 6.50 6.50 6.50 6.50 6.50 6.50 6.50 6.50 6.50 6.50 6.50 6.50 6.50 6.50 6.50 6.50 6.50 6.50 6.50 6.50 6.50 6.50 6.50 6.50 6.50 6.50 6.50 6.50 6.50 6.50 6.50 6.50 6.50 6.50 6.50 6.50 6.50 6.50 6.50 6.50 6.50 6.50 6.50 6.50 6.50 6.50 6.50 6.50 6.50 6.50 6.50 6.50 6.50 6.50 6.50 6.50 6.50 6.50 6.50	482 496 467 495 471 484 444 465 433 447 7533 Plays 472 458 476 446 445 443 509 454 474 474 474 474 475	260 239 252 239 242 218 225 209 198 4081 Yard 227 231 248 237 236 272 243 255 252 252
9) 10) 11) 12) 12) 14) 15) 16)  NFC Rank 12) 3) 4) 5) 6) 7) 8) 9) 10) 11)	Dallas Minnesota Philadelphia Chicago New Orleans Tampa Bay Washington N.Y. Giants Carolina TOTAL  / FIRST-DOWN PLAYS Team Atlanta San Francisco Philadelphia Dallas Chicago Carolina Seattle New Orleans Minnesota Tampa Bay L.A. Rams Detroit	5.26 5.12 5.10 5.08 5.01 4.93 4.84 4.83 4.45 5.42 BY OPPONENTS Yds/Play 4.82 5.06 5.21 5.32 5.34 5.35 5.36 5.39 5.45 5.45 5.45 5.46 5.39 5.46 5.39 5.46 5.39 5.46 5.39 5.46 5.30 5.31 5.32 5.34 5.35 5.36 5.36 5.37 5.36 5.37 5.36 5.37 5.36 5.37 5.36 5.37 5.36 5.37 5.36 5.37 5.36 5.37 5.36 5.37 5.36 5.37 5.36 5.37 5.36 5.37 5.36 5.37 5.36 5.37 5.36 5.37 5.36 5.37 5.36 5.37 5.36 5.37 5.36 5.37 5.36 5.37 5.36 5.37 5.36 5.37 5.36 5.37 5.36 5.37 5.36 5.37 5.36 5.37 5.36 5.37 5.36 5.37 5.36 5.37 5.36 5.37 5.36 5.37 5.36 5.37 5.38 5.38 5.39 5.39 5.30 5.30 5.30 5.30 5.30 5.30 5.30 5.30 5.30 5.30 5.30 5.30 5.30 5.30 5.30 5.30 5.30 5.30 5.30 5.30 5.30 5.30 5.30 5.30 5.30 5.30 5.30 5.30 5.30 5.30 5.30 5.30 5.30 5.30 5.30 5.30 5.30 5.30 5.30 5.30 5.30 5.30 5.30 5.30 5.30 5.30 5.30 5.30 5.30 5.30 5.30 5.30 5.30 5.30 5.30 5.30 5.30 5.30 5.30 5.30 5.30 5.30 5.30 5.30 5.30 5.30 5.30 5.30 5.30 5.30 5.30 5.30 5.30 5.30 5.30 5.30 5.30 5.30 5.30 5.30 5.30 5.30 5.30 5.30 5.30 5.30 5.30 5.30 5.30 5.30 5.30 5.30 5.30 5.30 5.30 5.30 5.30 5.30 5.30 5.30 5.30 5.30 5.30 5.30 5.30 5.30 5.30 5.30 5.30 5.30 5.30 5.30 5.30 5.30 5.30 5.30 5.30 5.30 5.30 5.30 5.30 5.30 5.30 5.30 5.30 5.30 5.30 5.30 5.30 5.30 5.30 5.30 5.30 5.30 5.30 5.30 5.30 5.30 5.30 5.30 5.30 5.30 5.30 5.30 5.30 5.30 5.30 5.30 5.30 5.30 5.30 5.30 5.30 5.30 5.30 5.30 5.30 5.30 5.30 5.30 5.30 5.30 5.30 5.30 5.30 5.30 5.30 5.30 5.30 5.30 5.30 5.30 5.30 5.30 5.30 5.30 5.30 5.30 5.30 5.30 5.30 5.30 5.30 5.30 5.30 5.30 5.30 5.30 5.30 5.30 5.30 5.30 5.30 5.30 5.30 5.30 5.30 5.30 5.30 5.30 5.30 5.30 5.30 5.30 5.30 5.30 5.30 5.30 5.30 5.30 5.30 5.30 5.30 5.30 5.30 5.30 5.30 5.30 5.30 5.30 5.30 5.30 5.30 5.30 5.30 5.30 5.30 5.30 5.30 5.30 5.30 5.30 5.30	482 496 467 495 471 484 444 465 433 447 <b>7533</b> <b>Plays</b> 472 458 476 445 445 445 445 447 474 475 467	260 239 252 239 242 218 225 209 198 4081 Yard 231 248 237 236 272 243 255 256 252 260
9) 10) 11) 11) 12) 13) 14) 15) 16)  NFC Rank 1) 2) 3) 4) 5) 6) 7) 8) 9) 111) 112)	Dallas Minnesota Philadelphia Chicago New Orleans Tampa Bay Washington N.Y. Giants Carolina TOTAL / FIRST-DOWN PLAYS Team Atlanta San Francisco Philadelphia Dallas Chicago Carolina Seattle New Orleans Minnesota Tampa Bay L.A. Rams Detroit Green Bay	5.26 5.12 5.10 5.08 5.01 4.93 4.84 4.83 4.45 5.42 BY OPPONENTS Yds/Play 4.82 5.06 5.21 5.32 5.32 5.34 5.35 5.36 5.39 5.40 5.40 5.40 5.40 5.41 5.42	482 496 467 495 471 484 444 465 433 447 <b>7533</b> <b>Plays</b> 472 458 476 445 445 445 445 447 445 447 447 463 469	260 239 252 239 242 218 225 209 198 4081 Yard 227 231 248 237 236 272 243 255 252 252 252 262 272
9) 10) 11) 11) 12) 13) 14) 15) 16)  NFC Rank 1) 2) 3) 4) 5) 6) 7) 8) 9) 11) 11) 112)	Dallas Minnesota Philadelphia Chicago New Orleans Tampa Bay Washington N.Y. Giants Carolina TOTAL  / FIRST-DOWN PLAYS Team Atlanta San Francisco Philadelphia Dallas Chicago Carolina Seattle New Orleans Minnesota Tampa Bay L.A. Rams Detroit Green Bay Washington	5.26 5.12 5.10 5.08 5.01 4.93 4.84 4.83 4.45 5.42  BY OPPONENTS Yds/Play 4.82 5.06 5.21 5.32 5.34 5.35 5.36 5.39 5.40 5.45 5.58 5.81	482 496 467 495 471 484 444 465 433 447 <b>7533</b> <b>Plays</b> 472 458 476 445 443 509 454 475 467 467 469 469	260 239 252 239 242 2118 4081 227 231 248 237 236 272 224 325 256 252 260 272 272
9) 10) 112) 113) 114) 115) NFC Rank 1) 23) 4) 5) 6) 77) 111) 112) 113)	Dallas Minnesota Philadelphia Chicago New Orleans Tampa Bay Washington N.Y. Giants Carolina TOTAL  / FIRST-DOWN PLAYS Team Atlanta San Francisco Philadelphia Dallas Chicago Carolina Seattle New Orleans Minnesota Tampa Bay L.A. Rams Detroit Green Bay Washington Arizona	5.26 5.12 5.10 5.08 5.01 4.93 4.84 4.83 4.45 5.42  BY OPPONENTS Yds/Play 4.82 5.06 5.21 5.32 5.34 5.35 5.36 5.39 5.40 5.45 5.58 5.81	482 496 467 495 471 484 444 465 433 447 <b>7533</b> <b>Plays</b> 472 458 476 445 443 509 454 475 467 467 469 469	260 239 252 239 242 2118 4081 227 231 248 237 236 272 224 325 256 252 260 272 272
9) 10) 112) 113) 114) 115) NFC Rank 1) 23) 4) 5) 6) 77) 111) 112) 113)	Dallas Minnesota Philadelphia Chicago New Orleans Tampa Bay Washington N.Y. Giants Carolina TOTAL  / FIRST-DOWN PLAYS Team Atlanta San Francisco Philadelphia Dallas Chicago Carolina Seattle New Orleans Minnesota Tampa Bay L.A. Rams Detroit Green Bay Washington	5.26 5.12 5.10 5.08 5.01 4.93 4.84 4.83 4.45 5.42 BY OPPONENTS Yds/Play 4.82 5.06 5.21 5.32 5.32 5.34 5.35 5.36 5.39 5.40 5.40 5.40 5.40 5.41 5.42	482 496 467 495 471 484 444 465 433 447 <b>7533</b> <b>Plays</b> 472 458 476 445 443 509 454 475 467 467 469 469	260 239 252 239 242 218 225 209 198 4081  Yard 227 231 248 237 236 272 243 255 256 252 260 272 272 28

ŢB							.,	. 4	. 4	. 4		. 4		.,	. 4	.,	
	23	20	32	32											17		
SEA	21	11	28	16	14	11	13	0	23	23	31	00	4	2	٣	17	21t
SF	7	П	m	4	4	Н	20	12							10		19
PHI	8	12	œ	11	16	12	24	13	4	m	Н	3£	29	0	S	7	S
NYG	29	30	16	18	31	30	19	32	30	30	20	19	30	26	12	30	31
8	14	19	21	31	11	16	10	9	12	15	22t	വ	24	32	27	σ	25t
MIN	10	10	29	24	2	10	26	13	10	18	et	27	9	11	21	22	28
LAR	7	7													31		30
g	11	œ	15	σ	12	σ	7	4	7	ß	16t	53	ß	24	78	12	24
DET	m	r	Ŋ	2	7	٣	12	m	2	11	15	_	19	21	19	2	11
DAL	Ŋ	9	14	20	m	9	4	œ	П	7	0	32	21	Н	7	Н	7
CHI	20	24	7	9	27	25	25	26	20	12	16t	23	14	25	32	18	σ
CAR	32	32	20	23	32	32	Ŋ	30	27	27	21	20	7	19	7	31t	21t
ATL	17	15	σ	17	22	17	28	20	17	13	29	30	31	17	20	26	15t
ARI	19							21					23	9	σ		18
	9	, P	9	9.4	5	ę,	'n	PP	Ħ	ΕĘ	Ŧ	P.V.	P.V.	ΑV	ΑV	GH	
	ryds/G	ryds	RYds/G	RshAvg	PsYd/G	PasAvg	%HdInt	Sac/PP	1D/Gm	30	40	PR 2	Ĕ	GPntAv	NPntAv	Pts/Gm	FG%
TEN	28 1	26													8		П
H	52				25												
д	$^{\circ}$	2	Н	$\vdash$		2		Н	2	ä	$^{\circ}$	2	$\vdash$	m	3	28	
NYJ P		•													18 30		
	31	•	22t	14	30	31	21	29	32	32	et	14	17	œ	18	29	8
LYN	31	29 31	22t	25 14	28 30	29 31	32 21	25 29	31 32	31 32	32 6t	31 14	3 17	18 8		31t 29	8
NE NYJ B	1 30 31	2 29 31	6 26 22t	1 25 14	1 28 30	2 29 31	22 32 21	5 25 29	6 31 32	7 31 32	28 32 6t	12 31 14	10 3 17	28 18 8	22 18	2 31t 29	17 32 8
MIA NE NYJ I	18 1 30 31 ;	2 29 31	25 6 26 22t	27 1 25 14	13 1 28 30	19 2 29 31	1 22 32 21	11 5 25 29	22 6 31 32	16 7 31 32	24 28 32 6t	2 12 31 14	22 10 3 17	22 28 18 8	23 22 18	21 2 31t 29	4 17 32 8
LAC MIA NE NYJ I	27 18 1 30 31 ;	27 21 2 29 31 ;	30 25 6 26 22t	28 27 1 25 14	23 13 1 28 30	23 19 2 29 31	29 1 22 32 21	17 11 5 25 29	28 22 6 31 32	24t 16 7 31 32	5 24 28 32 6t	11 2 12 31 14	11 22 10 3 17	2 22 28 18 8	15 23 22 18	23 21 2 31t 29	4 17 32 8
LV LAC MIA NE NYJ B	9 27 18 1 30 31 ;	27 21 2 29 31 ;	24 19 30 25 6 26 22t	30 13 28 27 1 25 14	9 6 23 13 1 28 30	15 13 23 19 2 29 31	17 23 29 1 22 32 21	10 2 17 11 5 25 29	13 9 28 22 6 31 32	17 6 24t 16 7 31 32	26 16t 5 24 28 32 6t	9 16 11 2 12 31 14	13 28 11 22 10 3 17	14 16 2 22 28 18 8	4 16 1 15 23 22 18	13t 15 23 21 2 31t 29	25t 3 14 4 17 32 8
KC LV LAC MIA NE NYJ B	9 27 18 1 30 31 ;	16 9 27 21 2 29 31 ;	24 19 30 25 6 26 22t	30 13 28 27 1 25 14	9 6 23 13 1 28 30	15 13 23 19 2 29 31	17 23 29 1 22 32 21	10 2 17 11 5 25 29	13 9 28 22 6 31 32	17 6 24t 16 7 31 32	26 16t 5 24 28 32 6t	9 16 11 2 12 31 14	13 28 11 22 10 3 17	14 16 2 22 28 18 8	16 1 15 23 22 18	13t 15 23 21 2 31t 29	25t 3 14 4 17 32 8
JAX KC LV LAC MIA NE NYJ I	13 9 27 18 1 30 31 ;	14 16 9 27 21 2 29 31 ;	24 19 30 25 6 26 22t	10 30 13 28 27 1 25 14	20 9 6 23 13 1 28 30	18 15 13 23 19 2 29 31	6 17 23 29 1 22 32 21	10 2 17 11 5 25 29	19 13 9 28 22 6 31 32	26 17 6 24t 16 7 31 32	16t 26 16t 5 24 28 32 6t	18 9 16 11 2 12 31 14	18 13 28 11 22 10 3 17	14 16 2 22 28 18 8	13 4 16 1 15 23 22 18	13t 15 23 21 2 31t 29	25t 3 14 4 17 32 8
IND JAX KC LV LAC MIA NE NYJ I	15 13 9 27 18 1 30 31 ;	13 14 16 9 27 21 2 29 31 ;	22t 10 24 19 30 25 6 26 22t	29 10 30 13 28 27 1 25 14	7 20 9 6 23 13 1 28 30	8 18 15 13 23 19 2 29 31	2 6 17 23 29 1 22 32 21	16 10 2 17 11 5 25 29	15t 19 13 9 28 22 6 31 32	19 26 17 6 24t 16 7 31 32	30 16t 26 16t 5 24 28 32 6t	13 18 9 16 11 2 12 31 14	1 18 13 28 11 22 10 3 17	20 13 14 16 2 22 28 18 8	13 4 16 1 15 23 22 18	13t 10t 13t 15 23 21 2 31t 29	12 27 25t 3 14 4 17 32 8
HOU IND JAX KC LV LAC MIA NE NYJ I	16 26 12 15 13 9 27 18 1 30 31 ;	28 25 13 14 16 9 27 21 2 29 31 ;	12 18 22t 10 24 19 30 25 6 26 22t	26 21 29 10 30 13 28 27 1 25 14	19 24 7 20 9 6 23 13 1 28 30	24 22 8 18 15 13 23 19 2 29 31	31 7 2 6 17 23 29 1 22 32 21	18 27 22 16 10 2 17 11 5 25 29	18 24 15t 19 13 9 28 22 6 31 32	29 21 19 26 17 6 24t 16 7 31 32	10t 3 30 16t 26 16t 5 24 28 32 6t	22 1 13 18 9 16 11 2 12 31 14	12 8 1 18 13 28 11 22 10 3 17	7 23 20 13 14 16 2 22 28 18 8	11 14 6 13 4 16 1 15 23 22 18	10t 19 13t 10t 13t 15 23 21 2 31t 29	10 13 12 27 25t 3 14 4 17 32 8
DEN HOU IND JAX KC LV LAC MIA NE NYJ I	16 26 12 15 13 9 27 18 1 30 31 ;	28 25 13 14 16 9 27 21 2 29 31 ;	12 18 22t 10 24 19 30 25 6 26 22t	26 21 29 10 30 13 28 27 1 25 14	19 24 7 20 9 6 23 13 1 28 30	24 22 8 18 15 13 23 19 2 29 31	31 7 2 6 17 23 29 1 22 32 21	18 27 22 16 10 2 17 11 5 25 29	18 24 15t 19 13 9 28 22 6 31 32	29 21 19 26 17 6 24t 16 7 31 32	10t 3 30 16t 26 16t 5 24 28 32 6t	22 1 13 18 9 16 11 2 12 31 14	12 8 1 18 13 28 11 22 10 3 17	7 23 20 13 14 16 2 22 28 18 8	14 6 13 4 16 1 15 23 22 18	10t 19 13t 10t 13t 15 23 21 2 31t 29	10 13 12 27 25t 3 14 4 17 32 8
CLE DEN HOU IND JAX KC LV LAC MIA NE NYJ B	22 16 26 12 15 13 9 27 18 1 30 31 ;	17 28 25 13 14 16 9 27 21 2 29 31 ;	31 12 18 22t 10 24 19 30 25 6 26 22t	22 26 21 29 10 30 13 28 27 1 25 14	15 19 24 7 20 9 6 23 13 1 28 30	20 24 22 8 18 15 13 23 19 2 29 31	18 31 7 2 6 17 23 29 1 22 32 21	23 18 27 22 16 10 2 17 11 5 25 29	15t 18 24 15t 19 13 9 28 22 6 31 32	20 29 21 19 26 17 6 24t 16 7 31 32	25 10t 3 30 16t 26 16t 5 24 28 32 6t	10 22 1 13 18 9 16 11 2 12 31 14	16 12 8 1 18 13 28 11 22 10 3 17	30 7 23 20 13 14 16 2 22 28 18 8	11 14 6 13 4 16 1 15 23 22 18	16 10t 19 13t 10t 13t 15 23 21 2 31t 29	10 13 12 27 25t 3 14 4 17 32 8
CIN CLE DEN HOU IND JAX KC LV LAC MIA NE NYJ B	4 22 16 26 12 15 13 9 27 18 1 30 31 3	5 17 28 25 13 14 16 9 27 21 2 29 31 ;	7 31 12 18 22t 10 24 19 30 25 6 26 22t	8 22 26 21 29 10 30 13 28 27 1 25 14	8 15 19 24 7 20 9 6 23 13 1 28 30	4 20 24 22 8 18 15 13 23 19 2 29 31	27 18 31 7 2 6 17 23 29 1 22 32 21	1 23 18 27 22 16 10 2 17 11 5 25 29	3 15t 18 24 15t 19 13 9 28 22 6 31 32	1 20 29 21 19 26 17 6 24t 16 7 31 32	10t 25 10t 3 30 16t 26 16t 5 24 28 32 6t	6 10 22 1 13 18 9 16 11 2 12 31 14	26 16 12 8 1 18 13 28 11 22 10 3 17	27 30 7 23 20 13 14 16 2 22 28 18 8	25 11 14 6 13 4 16 1 15 23 22 18	6 16 10t 19 13t 10t 13t 15 23 21 2 31t 29	20 10 13 12 27 25t 3 14 4 17 32 8

Opponent/Defense Rank (Within League)

WAS	32	31	27	26	32	31	31	25t	29t	28	29	10	59	20	11	32	26
•										23							
SEA	30	25	31	27	21	22	21	13	32	30	15t	9	12	22	26	25	σ
SF	80	7	m	14	14	Ŋ	7	18	13	24	15t	18t	17	31	30	٣	22
PHI	26	24	10	20	31	16	59	24	29t	31	25	12	31	16	П	30	23
NYG	27	28	29	31	19	24	8	30	28	σ	19t	7	18	29	29	26	3
S S	13	17	22	22	10	12	7	59	3£	4	ĸ	Н	٣	7	7	œ	15t
MIN	16	13	œ	4	24	15	22	21	16	26	32	16	21	24	10	13t	24t
LAR	20									18							4
gg	17	20	78	23	σ	17	30	σ	23	25	8£	56	20	œ	22	10	7£
DET	19	26	7	3	27	29	12	22	22	12	27	11	7	27	24	23	19
DAL	Ŋ	0	16	15	2	7	4	7	8 4	14	18	21	24	Ŋ	27	2	13t
CHI	12	18	П	Ŋ	25	21	П	32	7	59	4	30	23	10	16	20	2
CAR	4	9	23	12	٣	œ	24	31	8¢	15	31	2	22	21	15	59	31
										3							
										32						31	
	ō	д	RYds/G												tAv	GH	
	g	S	Ø	4	ত	4	브	$\rightarrow$	$\boldsymbol{\sigma}$	м	м	Æ		T,			96
	ryds,	ž	ž	Ssh	S	as	ЯĠ	ag	é	ĕ				PP		ts	FG%
S		TYds/	_	RshAvg	PSYd/G	PasAvg	%HdInt		10		40	PR	Ä	GPn	MPn		
	18 7	14	13	7	18	23	32	16	20	17	26 4D	24 PR	16 KR	11 GPn	12 NPn	16	32
PIT.	21 18 7	23 14 :	19 13 1	21 7	17 18	20 23	11 32	10 16	8t 20	21 17	6 26 4D	14 24 PR	27 16 KR	7 11 GPn	3 12 NPn	6 16 1	18 32
NYJ PIT	3 21 18 7	1 23 14 :	25 19 13 1	11 21 7	2 17 18	4 20 23	6 11 32	5 10 16	2 8t 20	13 21 17	5 6 26 4D	23 14 24 PR	1 27 16 KR	1 7 11 GPn	7 3 12 NPn	12 6 16 1	20 18 32
NE NYJ PIT	7 3 21 18 7	4 1 23 14	4 25 19 13 1	1 11 21 7	11 2 17 18	9 4 20 23	23 6 11 32	28 5 10 16	5 2 8t 20	6 13 21 17	19t 5 6 26 4D	17 23 14 24 PR	6 1 27 16 KR	14t 1 7 11 GPn	25 7 3 12 NPn	15 12 6 16 1	7t 20 18 32
MIA NE NYJ PIT	10 7 3 21 18 7	10 4 1 23 14 3	7 4 25 19 13 1	6 1 11 21 7	15 11 2 17 18	13 9 4 20 23	13t 23 6 11 32	2 28 5 10 16	15 5 2 8t 20	20 6 13 21 17	8t 19t 5 6 26 4D	28 17 23 14 24 PR	32 6 1 27 16 KR	30 14t 1 7 11 GPm	31 25 7 3 12 NPn	22 15 12 6 16 1	15t 7t 20 18 32
LAC MIA NE NYJ PIT	28 10 7 3 21 18 7	27 10 4 1 23 14 3	17 7 4 25 19 13 1	13 6 1 11 21 7	30 15 11 2 17 18	28 13 9 4 20 23	26 13t 23 6 11 32	14 2 28 5 10 16	24 15 5 2 8t 20	16 20 6 13 21 17	28 8t 19t 5 6 26 4D	9 28 17 23 14 24 PR	5 32 6 1 27 16 KR	25 30 14t 1 7 11 GPm	13 31 25 7 3 12 NPn	24 22 15 12 6 16 1	24t 15t 7t 20 18 32
LV LAC MIA NE NYJ PIT	15 28 10 7 3 21 18 7	12 27 10 4 1 23 14 3	21 17 7 4 25 19 13 1	18 13 6 1 11 21 7	12 30 15 11 2 17 18	11 28 13 9 4 20 23	17 26 13t 23 6 11 32	11 14 2 28 5 10 16	18 24 15 5 2 8t 20	27 16 20 6 13 21 17	23 28 8t 19t 5 6 26 4D	13 9 28 17 23 14 24 PR	14 5 32 6 1 27 16 KR	19 25 30 14t 1 7 11 GPm	28 13 31 25 7 3 12 NPn	9 24 22 15 12 6 16 1	10t 24t 15t 7t 20 18 32
K KC LV LAC MIA NE NYJ PIT	2 15 28 10 7 3 21 18 1	5 12 27 10 4 1 23 14 3	18 21 17 7 4 25 19 13 1	24 18 13 6 1 11 21 7	4 12 30 15 11 2 17 18	3 11 28 13 9 4 20 23	28 17 26 13t 23 6 11 32	1 11 14 2 28 5 10 16	3t 18 24 15 5 2 8t 20	10 27 16 20 6 13 21 17	7 23 28 8t 19t 5 6 26 4D	22 13 9 28 17 23 14 24 PR	30 14 5 32 6 1 27 16 KR	3 19 25 30 14t 1 7 11 GPm	9 28 13 31 25 7 3 12 NPn	2 9 24 22 15 12 6 16 1	13t 10t 24t 15t 7t 20 18 32
JAX KC LV LAC MIA NE NYJ PIT	22 2 15 28 10 7 3 21 18 1	21 5 12 27 10 4 1 23 14 ;	9 18 21 17 7 4 25 19 13 1	16 24 18 13 6 1 11 21 7 ;	26 4 12 30 15 11 2 17 18	18 3 11 28 13 9 4 20 23	15 28 17 26 13t 23 6 11 32	27 1 11 14 2 28 5 10 16	12 3t 18 24 15 5 2 8t 20	8 10 27 16 20 6 13 21 17	17 7 23 28 8t 19t 5 6 26 4D	3 22 13 9 28 17 23 14 24 PR	25 30 14 5 32 6 1 27 16 KR	13 3 19 25 30 14t 1 7 11 GPm	18 9 28 13 31 25 7 3 12 NPn	17 2 9 24 22 15 12 6 16 1	6 13t 10t 24t 15t 7t 20 18 32
IND JAX KC LV LAC MIA NE NYJ PIT	24 22 2 15 28 10 7 3 21 18 1	16 21 5 12 27 10 4 1 23 14 ?	24 9 18 21 17 7 4 25 19 13 1	10 16 24 18 13 6 1 11 21 7 ;	16 26 4 12 30 15 11 2 17 18	19 18 3 11 28 13 9 4 20 23	13t 15 28 17 26 13t 23 6 11 32	8 27 1 11 14 2 28 5 10 16	25 12 3t 18 24 15 5 2 8t 20	11 8 10 27 16 20 6 13 21 17	30 17 7 23 28 8t 19t 5 6 26 4D	15 3 22 13 9 28 17 23 14 24 PR	26 25 30 14 5 32 6 1 27 16 KR	4 13 3 19 25 30 14t 1 7 11 GPm	6 18 9 28 13 31 25 7 3 12 NPn	28 17 2 9 24 22 15 12 6 16 1	21 6 13t 10t 24t 15t 7t 20 18 32
HOU IND JAX KC LV LAC MIA NE NYJ PIT	14 24 22 2 15 28 10 7 3 21 18 7	15 16 21 5 12 27 10 4 1 23 14 ?	6 24 9 18 21 17 7 4 25 19 13 1	2 10 16 24 18 13 6 1 11 21 7 ;	23 16 26 4 12 30 15 11 2 17 18	27 19 18 3 11 28 13 9 4 20 23	16 13t 15 28 17 26 13t 23 6 11 32	12 8 27 1 11 14 2 28 5 10 16	19 25 12 3t 18 24 15 5 2 8t 20	5 11 8 10 27 16 20 6 13 21 17	24 30 17 7 23 28 8t 19t 5 6 26 4D	4 15 3 22 13 9 28 17 23 14 24 PR	10 26 25 30 14 5 32 6 1 27 16 KR	17 4 13 3 19 25 30 14t 1 7 11 GPm	17 6 18 9 28 13 31 25 7 3 12 NPn	11 28 17 2 9 24 22 15 12 6 16 1	10t 21 6 13t 10t 24t 15t 7t 20 18 32
DEN HOU IND JAX KC LV LAC MIA NE NYJ PIT	29 14 24 22 2 15 28 10 7 3 21 18 7	30 15 16 21 5 12 27 10 4 1 23 14 ?	30 6 24 9 18 21 17 7 4 25 19 13 1	32 2 10 16 24 18 13 6 1 11 21 7	22 23 16 26 4 12 30 15 11 2 17 18	26 27 19 18 3 11 28 13 9 4 20 23	20 16 13t 15 28 17 26 13t 23 6 11 32	20 12 8 27 1 11 14 2 28 5 10 16	26 19 25 12 3t 18 24 15 5 2 8t 20	2 5 11 8 10 27 16 20 6 13 21 17	12 24 30 17 7 23 28 8t 19t 5 6 26 4D	. 2 4 15 3 22 13 9 28 17 23 14 24 PR	9 10 26 25 30 14 5 32 6 1 27 16 KR	32 17 4 13 3 19 25 30 14t 1 7 11 GPm	8 17 6 18 9 28 13 31 25 7 3 12 NPn	27 11 28 17 2 9 24 22 15 12 6 16 1	15t 10t 21 6 13t 10t 24t 15t 7t 20 18 32
CLE DEN HOU IND JAX KC LV LAC MIA NE NYJ PIT	1 29 14 24 22 2 15 28 10 7 3 21 18 7	2 30 15 16 21 5 12 27 10 4 1 23 14 3	11 30 6 24 9 18 21 17 7 4 25 19 13 1	19 32 2 10 16 24 18 13 6 1 11 21 7 ;	1 22 23 16 26 4 12 30 15 11 2 17 18	2 26 27 19 18 3 11 28 13 9 4 20 23	3 20 16 13t 15 28 17 26 13t 23 6 11 32	6 20 12 8 27 1 11 14 2 28 5 10 16	1 26 19 25 12 3t 18 24 15 5 2 8t 20	1 2 5 11 8 10 27 16 20 6 13 21 17	1 12 24 30 17 7 23 28 8t 19t 5 6 26 4D	18t 2 4 15 3 22 13 9 28 17 23 14 24 PR	8 9 10 26 25 30 14 5 32 6 1 27 16 KR	18 32 17 4 13 3 19 25 30 14t 1 7 11 GPm	21 8 17 6 18 9 28 13 31 25 7 3 12 NPn	13t 27 11 28 17 2 9 24 22 15 12 6 16 1	1 15t 10t 21 6 13t 10t 24t 15t 7t 20 18 32
CIN CLE DEN HOU IND JAX KC LV LAC MIA NE NYJ PIT	31 1 29 14 24 22 2 15 28 10 7 3 21 18 7	32 2 30 15 16 21 5 12 27 10 4 1 23 14 3	26 11 30 6 24 9 18 21 17 7 4 25 19 13 1	30 19 32 2 10 16 24 18 13 6 1 11 21 7 ;	28 1 22 23 16 26 4 12 30 15 11 2 17 18	32 2 26 27 19 18 3 11 28 13 9 4 20 23	9 3 20 16 13t 15 28 17 26 13t 23 6 11 32	15 6 20 12 8 27 1 11 14 2 28 5 10 16	27 1 26 19 25 12 3t 18 24 15 5 2 8t 20	22 1 2 5 11 8 10 27 16 20 6 13 21 17	8t 1 12 24 30 17 7 23 28 8t 19t 5 6 26 4D	8 18t 2 4 15 3 22 13 9 28 17 23 14 24 PR	2 8 9 10 26 25 30 14 5 32 6 1 27 16 KR	9 18 32 17 4 13 3 19 25 30 14t 1 7 11 GPm	5 21 8 17 6 18 9 28 13 31 25 7 3 12 NPn	21 13t 27 11 28 17 2 9 24 22 15 12 6 16 1	27t 1 15t 10t 21 6 13t 10t 24t 15t 7t 20 18 32
BUF CIN CLE DEN HOU IND JAX KC LV LAC MIA NE NYJ PIT	9 31 1 29 14 24 22 2 15 28 10 7 3 21 18 7	11 32 2 30 15 16 21 5 12 27 10 4 1 23 14 ?	15 26 11 30 6 24 9 18 21 17 7 4 25 19 13 1	28 30 19 32 2 10 16 24 18 13 6 1 11 21 7 ;	7 28 1 22 23 16 26 4 12 30 15 11 2 17 18	6 32 2 26 27 19 18 3 11 28 13 9 4 20 23	5 9 3 20 16 13t 15 28 17 26 13t 23 6 11 32	3 15 6 20 12 8 27 1 11 14 2 28 5 10 16	11 27 1 26 19 25 12 3t 18 24 15 5 2 8t 20	19 22 1 2 5 11 8 10 27 16 20 6 13 21 17	19t 8t 1 12 24 30 17 7 23 28 8t 19t 5 6 26 4D	29 8 18t 2 4 15 3 22 13 9 28 17 23 14 24 PR	13 2 8 9 10 26 25 30 14 5 32 6 1 27 16 KR	26 9 18 32 17 4 13 3 19 25 30 14t 1 7 11 GPm	20 5 21 8 17 6 18 9 28 13 31 25 7 3 12 NPn	4 21 13t 27 11 28 17 2 9 24 22 15 12 6 16 1	29 27t 1 15t 10t 21 6 13t 10t 24t 15t 7t 20 18 32
BUF CIN CLE DEN HOU IND JAX KC LV LAC MIA NE NYJ PIT	9 31 1 29 14 24 22 2 15 28 10 7 3 21 18 7	11 32 2 30 15 16 21 5 12 27 10 4 1 23 14 ?	15 26 11 30 6 24 9 18 21 17 7 4 25 19 13 1	28 30 19 32 2 10 16 24 18 13 6 1 11 21 7 ;	7 28 1 22 23 16 26 4 12 30 15 11 2 17 18	6 32 2 26 27 19 18 3 11 28 13 9 4 20 23	5 9 3 20 16 13t 15 28 17 26 13t 23 6 11 32	3 15 6 20 12 8 27 1 11 14 2 28 5 10 16	11 27 1 26 19 25 12 3t 18 24 15 5 2 8t 20	22 1 2 5 11 8 10 27 16 20 6 13 21 17	19t 8t 1 12 24 30 17 7 23 28 8t 19t 5 6 26 4D	29 8 18t 2 4 15 3 22 13 9 28 17 23 14 24 PR	13 2 8 9 10 26 25 30 14 5 32 6 1 27 16 KR	26 9 18 32 17 4 13 3 19 25 30 14t 1 7 11 GPm	20 5 21 8 17 6 18 9 28 13 31 25 7 3 12 NPn	4 21 13t 27 11 28 17 2 9 24 22 15 12 6 16 1	29 27t 1 15t 10t 21 6 13t 10t 24t 15t 7t 20 18 32



## AMERICAN FOOTBALL CONFERENCE

AFC East	w	L	т	Pct.	PF	PA	Home	Road	AFC	NFC	DIV
y-Buffalo Bills	11	6	0	.647	451	311	7-2	4-4	7-5	4-1	4-2
x-Miami Dolphins	11	6	0	.647	496	391	7-2	4-4	7-5	4-1	4-2
New York Jets	7	10	0	.412	268	355	4-5	3-5	4-8	3-2	2-4
New England Patriots	4	13	0	.235	236	366	1-8	3-5	4-8	0-5	2-4
AFC North	W	L	Т	Pct.	PF	PA	Home	Road	AFC	NFC	DIV
*yz-Baltimore Ravens	13	4	0	.765	483	280	6-3	7-1	8-4	5-0	3-3
x-Cleveland Browns	11	6	0	.647	396	362	8-1	3-5	8-4	3-2	3-3
x-Pittsburgh Steelers	10	7	0	.588	304	324	5-4	5-3	7-5	3-2	5-1
Cincinnati Bengals	9	8	0	.529	366	384	6-3	3-5	4-8	5-0	1-5
AFC South	w	L	Т	Pct.	PF	PA	Home	Road	AFC	NFC	DIV
y-Houston Texans	10	7	0	.588	377	353	6-3	4-4	7-5	3-2	4-2
Jacksonville Jaguars	9	8	0	.529	377	371	4-5	5-3	6-6	3-2	4-2
Indianapolis Colts	9	8	0	.529	396	415	4-5	5-3	7-5	2-3	3-3
Tennessee Titans	6	11	0	.353	305	367	5-4	1-7	4-8	2-3	1-5
AFC West	w	L	Т	Pct.	PF	PA	Home	Road	AFC	NFC	DIV
y-Kansas City Chiefs	11	6	0	.647	371	294	5-4	6-2	9-3	2-3	4-2
Las Vegas Raiders	8	9	0	.471	332	331	6-3	2-6	6-6	2-3	4-2
Denver Broncos	8	9	0	.471	357	413	5-4	3-5	5-7	3-2	3-3
Los Angeles Chargers	5	12	0	.294	346	398	2-7	3-5	3-9	2-3	1-5

## NATIONAL FOOTBALL CONFERENCE

NFC East	w	L	т	Pct.	PF	PA	Home	Road	NFC	AFC	DIV
y-Dallas Cowboys	12	5	0	.706	509	315	8-0	4-5	9-3	3-2	5-1
x-Philadelphia Eagles	11	6	0	.647	433	428	6-2	5-4	7-5	4-1	4-2
New York Giants	6	11	0	.353	266	407	4-4	2-7	5-7	1-4	3-3
Washington Commanders	4	13	0	.235	329	518	1-7	3-6	2-10	2-3	0-6
NFC North	w	L	т	Pct.	PF	PA	Home	Road	NFC	AFC	DIV
y-Detroit Lions	12	5	0	.706	461	395	6-2	6-3	8-4	4-1	4-2
x-Green Bay Packers	9	8	0	.529	383	350	5-3	4-5	7-5	2-3	4-2
Minnesota Vikings	7	10	0	.412	344	362	2-6	5-4	6-6	1-4	2-4
Chicago Bears	7	10	0	.412	360	379	5-3	2-7	6-6	1-4	2-4
NFC South	w	L	т	Pct.	PF	PA	Home	Road	NFC	AFC	DIV
y-Tampa Bay Buccaneers	9	8	0	.529	348	325	4-4	5-4	7-5	2-3	4-2
New Orleans Saints	9	8	0	.529	402	327	5-3	4-5	6-6	3-2	4-2
Atlanta Falcons	7	10	0	.412	321	373	5-3	2-7	4-8	3-2	3-3
Carolina Panthers	2	15	0	.118	236	416	2-6	0-9	1-11	1-4	1-5
NFC West	w	L	Т	Pct.	PF	PA	Home	Road	NFC	AFC	DIV
*yz-San Francisco 49ers	12	5	0	.706	491	298	5-3	7-2	10-2	2-3	5-1
x-Los Angeles Rams	10	7	0	.588	404	377	5-3	5-4	8-4	2-3	5-1
Seattle Seahawks	9	8	0	.529	364	402	5-3	4-5	7-5	2-3	2-4
Arizona Cardinals	4	13	0	.235	330	455	2-6	2-7	3-9	1-4	0-6

x - clinched playoff berth y - clinched division title z - clinched first-round bye \* - clinched home-field advantage

## **2023 NFL PLAYOFFS**

**AFC** 

NFC

Wild Card Playoffs
HOUSTON 45, Cleveland 14
KANSAS CITY 26, Miami 7
BUFFALO 31, Pittsburgh 17

<u>Divisional Playoffs</u>
BALTIMORE 34, Houston 10
Kansas City 27, BUFFALO 24

Wild Card Playoffs Green Bay 48, DALLAS 32 DETROIT 24, L.A. Rams 23 TAMPA BAY 32, Philadelphia 9 <u>Divisional Playoffs</u>
SAN FRANCISCO 24, Green Bay 21
DETROIT 31, Tampa Bay 23

Conference Championship
Kansas City 17, BALTIMORE 10

Conference Championship
SAN FRANCISCO 34, Detroit 31

Super Bowl LVIII

Kansas City vs. San Francisco Allegiant Stadium; Las Vegas