WEEKLY MEDIA INFORMATION PACKET GREEN BAY PACKERS VS. ATLANTA FALCONS 7:15 PM CT | MONDAY, OCTOBER 5, 2020 | LAMBEAU FIELD



Packers Communications • Lambeau Field Atrium • 1265 Lombardi Avenue • Green Bay, WI 54304 920/569-7500 • 920/569-7201 fax

Jason Wahlers, Sarah Quick, Tom Fanning, Nathan LoCascio

#### VOL. XXII; NO. 6

GREEN BAY (3-0) VS. ATLANTA (0-3) Monday ● Oct. 5 ● 7:15 p.m. CDT Lambeau Field

#### PACKERS AND FALCONS MEET ON MNF

The Green Bay Packers return to Lambeau Field to face the Atlanta Falcons on *Monday Night Football*.

It is the second MNF meeting between the Packers and Falcons in Green Bay (2014).



- The Packers enter Week 4 on an eight-game regular-season winning streak, the longest current streak in the NFC and Green Bay's longest winning streak since 2014-15 (eight games). It is tied for the ninth-longest regular-season winning streak in franchise history.
- The Packers have started 3-0 in back-to-back seasons for the first time since 1965-66.
- According to the Elias Sports Bureau, the Packers are the first team in NFL history with 35-plus points and zero turnovers in each of their first three games of a season. It is also the first time in franchise history that the Packers did not commit a turnover in the first three games of a season.
- The 2020 Packers and the 2013 Denver Broncos are the only teams to have 120-plus points and 1,375-plus yards through the first three games of a season (the Elias Sports Bureau).
- In his last 11 starts in the month of October, QB Aaron Rodgers has completed 257 of 392 passes (65.6 pct.) for 3,219 yards and 26 TDs with just one INT for a 112.0 passer rating.

#### **GREEN BAY ON MONDAY NIGHT FOOTBALL**

- It is the 28th consecutive season (1993-2020) that Green Bay is appearing on MNF, the second-longest streak in the NFL behind the Denver Broncos (29, 1992-2020).
- The Packers are 33-32-1 in the regular season on MNF.
- Green Bay has won six of its last seven games on MNF.
   The Packers' .857 winning percentage (6-1) on MNF since 2014 is No. 2 in the NFL over that span (Pittsburgh, 9-0, 1.000) with Atlanta ranking No. 3 (5-1, .833).
- It is the seventh time in the last eight seasons the Packers have played at Lambeau Field on MNF.
- Green Bay has won seven of its last nine home games on MNF.
- The Packers have scored 23-plus points in six of the last seven MNF games they have played (23, 23, 33, 17, 27, 38, 43), recording a win in each of those six contests.
- Two of the last three MNF games for the Packers have been decided by three points or less (13, 1, 3).
- Rodgers threw for 300-plus yards and a passer rating of 100-plus in four consecutive MNF games (2015-18). According to The Elias Sports Bureau, that was the longest streak in MNF history. In those four games (Packers were 4-0), Rodgers completed 103 of 156 passes (66.0 percent) for 1,398 yards (349.5 per game), 12 TDs and no INTs for a 120.1 passer rating.
- Overall, Rodgers has played in 17 Monday games, recording a passer rating of 98.1 that ranks No. 3 among active players (min. 200 pass att.)

#### WITH THE CALL

ESPN will broadcast the game to a national audience. Play-by-play man Steve Levy joins mapped analysts Louis Riddick and Brian Griese in the booth with Lisa Salters reporting from the sidelines.

**REGULAR-SEASON WEEK 4** 

- Milwaukee's WTMJ (620 AM), airing Green Bay games since November 1929, heads up the Packers Radio Network that is made up of 50 stations in four states. Wayne Larrivee (play-by-play), two-time Packers Pro Bowler Larry McCarren (analyst) and three-time Packers Pro Bowler and two-time All-Pro John Kuhn (sideline) will call the action. McCarren first joined the team's broadcasts in 1995 and enters his 25th season calling Packers games. After originally being paired together in 1999, McCarren and Larrivee enter their 22nd season of broadcasts together. They surpassed Jim Irwin and Max McGee for the most regular-season and postseason games broadcast for the Packers with 313 at the 2018 season opener against Chicago.
- The broadcast is also available on Sirius Satellite Radio (WTMJ feed), WTMJ.com via desktop computer and on numerous devices through NFL Game Pass.
- Westwood One Sports will air the game on radio across the country. Kevin Harlan (play-by-play) and Kurt Warner (analyst) will call the action with Jim Gray hosting the pregame and halftime shows.

REGULAR SEASON			
Date	Opponent	Time (CT)	TV/Att.
Sun., Sept. 13	at Minnesota Vikings	W, 43-34	0
Sun., Sept. 20	DETROIT LIONS	W, 42-21	0
Sun., Sept. 27	at New Orleans Saints	W, 37-30	748
Mon., Oct. 5	ATLANTA FALCONS	7:15 p.m.	ESPN
Sun., Oct. 11	BYE		
Sun., Oct. 18	at Tampa Bay Buccaneers	*3:25 p.m.	FOX
Sun., Oct. 25	at Houston Texans	*12 p.m.	FOX
Sun., Nov. 1	MINNESOTA VIKINGS	*12 p.m.	FOX
Thu., Nov. 5	at San Francisco 49ers	7:20 p.m.	FOX/NFLN
Sun., Nov. 15	JACKSONVILLE JAGUARS	*12 p.m.	FOX
Sun., Nov. 22	at Indianapolis Colts	*12 p.m.	FOX
Sun., Nov. 29	CHICAGO BEARS	*7:20 p.m.	NBC
Sun., Dec. 6	PHILADELPHIA EAGLES	*3:25 p.m.	CBS
Sun., Dec. 13	at Detroit Lions	*12 p.m.	FOX
Dec. 19/Dec. 20	CAROLINA PANTHERS	TBD	TBD
Sun., Dec. 27	TENNESSEE TITANS	*7:15 p.m.	NBC
Sun., Jan. 3	at Chicago Bears	*12 p.m.	FOX
* Chart time and based and may shift due to NEL flowible ask aduling			

-Start time and broadcast may shift due to NFL flexible scheduling

#### **NFL POSTSEASON DATES**

Jan. 9-10	AFC and NFC Wild Card Playoffs
Jan. 16-17	AFC and NFC Divisional Playoffs
Jan. 24	AFC and NFC Championship Games
Jan. 31	Pro Bowl, Allegiant Stadium, Las Vegas
Jan. 24 Jan. 31 Feb. 7	Super Bowl LV, Raymond James Stadium, Tampa Bay



# THE DOPE SHEET

### HEAD COACH MATT LAFLEUR

#### LAFLEUR LEADS THE PACK

Green Bay Packers Head Coach **Matt LaFleur** (la-flew-er) enters his second season looking to build off the success he guided the team to in Year 1.

- LaFleur is the first Packer head coach to start both of his first two seasons 3-0.
- ► LaFleur has led Green Bay to a 16-3 record in his first 19 regular-season games. The NFL record for the most wins by a head coach in his first 20 regular-season games is George Seifert with 18, followed by Paul Brown, Guy Chamberlin and Dick Rauch with 17.
- LaFleur joined Phil Bengston (1968-69) as the only head coaches in franchise history to win the season opener in their first two seasons.
- LaFleur led the biggest one-year win improvement in franchise history last season:

Seasons	Win Improvement
1. 2018 (6) to 2019 (13	) +7
2t. 1928 (6) to 1929 (12)	+6
2t. 1958 (1) to 1959 (7)	+6
2t. 1971 (4) to 1972 (10)	+6
2t. 1988 (4) to 1989 (10)	+6

► LaFleur (13-3) finished with the most NFL wins by a Packer head coach in their first season:

Head Coach, 1st Season <b>1. Matt LaFleur, 2019</b> 2t. Mike Holmgren, 1992 2t. Mike Sherman, 2000	Regular-Season <u>Record</u> 13-3 9-7 9-7
4t. Forrest Gregg, 1984	8-8
4t. Mike McCarthy, 2006 4t. Ray Rhodes, 1999 7. Vince Lombardi, 1959	8-8 8-8 7-5

- LaFleur joined Jim Caldwell and Steve Mariucci as the only head coaches with 13-plus wins to go undefeated in their division in their first season.
- LaFleur tied for the third-most wins by an NFL head coach in their first season:

Regular-Season	
Head Coach, First Season Record	
1t. Jim Caldwell, IND, 2009	14-2
1t. George Seifert, SF, 1989	14-2
3t. Matt LaFleur, GB, 2019	13-3
3t. Jim Harbaugh, SF, 2011	13-3
3t. Steve Mariucci, SF, 1997	13-3

LaFleur led Green Bay to seven home wins, the most by a Packers head coach in his first season:

Head Coach, First Season	Home Record
1. Matt LaFleur, 2019	7-1
2t. Mike Holmgren, 1992	6-2
2t. Mike Sherman, 2000	6-2
4t. Forrest Gregg, 1984	5-3
4t. Ray Rhodes, 1999	5-3
6. Vince Lombardi, 1959	4-2

► LaFleur became the first coach in franchise history to lead his team to a division title in his first season.

- ► LaFleur guided Green Bay to a 6-0 record in the NFC North. Dating back to 1967, it was just the second time (6-0 in 2011) that Green Bay had gone undefeated in division games.
- Dating back to 2002 when the NFC North was formed, the Packers are the only team to go undefeated in the division in a single regular season (2019, 2011).
- While LaFleur was the first Packer head coach to lead his team to the postseason in his first year, he was the fourth consecutive head coach to win his first postseason game. The other three head coaches to win their first playoff game led Green Bay to the postseason in their second seasons (Mike McCarthy, Mike Sherman and Mike Holmgren).
- Dating back to 1970, LaFleur joined McCarthy as the only head coaches in franchise history to lead their teams to the NFC Championship Game in their first appearance in the postseason.
- ► LaFleur became the first head coach to reach a conference championship in his first season since Jim Harbaugh led San Francisco to the NFC Championship Game in 2011.
- LaFleur is the first head coach in franchise history to win seven of his first eight NFL games and the first to win his first three road NFL contests.
- LaFleur is the 19th NFL head coach and the first since Jim Harbaugh in 2011 to win at least seven of his first eight games (Elias Sports Bureau).
- He joined Vince Lombardi (3-0) as the only head coaches in franchise history to win their first three NFL games.
- It was the first time since 2015 and just the third time (2011) in the last 12 seasons that Green Bay has started 3-0.
- According to the Elias Sports Bureau, LaFleur joined John Harbaugh (2008) and Don Coryell (1973) as the only head coaches since the merger (1970) to win each of their first two games, both against divisional opponents.
- With a win at Chicago in Week 1 of 2019, LaFleur became the sixth head coach in franchise history to win his first game, joining Curly Lambeau, Vince Lombardi, Phil Bengston, Forrest Gregg and Ray Rhodes. He joins Lombardi as the only Packers head coaches to beat the Bears in their first game.
- LaFleur became only the second coach to make his headcoaching debut in the NFL's prime-time kickoff game (since 2002), joining Jim Zorn, who made his debut with Washington in a losing effort against the New York Giants (16-7) in 2008.
- LaFleur is in his 11th season in the NFL in 2019, having served as an offensive coordinator for two seasons (Los Angeles Rams, 2017; Tennessee Titans, 2018), a quarterbacks coach for six seasons (Washington Redskins, 2010-13; Atlanta Falcons, 2015-16) and an offensive assistant for two seasons (Houston Texans, 2008-09).
- During his first 10 seasons in the NFL, LaFleur was a part of offensive staffs that helped their teams rank in the top 10 in the league in total yards seven times (2008-09, 2012-13, 2015-17).



Two years after he co-founded the Packers with Curly Lambeau, George Calhoun began writing a piece called The Dope Sheet, which served as the official press release from 1921-24.

#### THE FIRST MONTH

Green Bay has been one of the most successful teams in the league early in the season.

- The Packers finished September with a 3-0 record, marking their first undefeated September since 2015 (3-0).
- From 2008-20, the Packers finished the month of September with a record at or above .500 in 12 of 13 seasons, including each of the last seven:

Season	September Record	Winning Pct.
2020	3-0	1.000
2019	3-1	.750
2018	2-1-1	.625
2017	3-1	.750
2016	2-1	.667
2015	3-0	1.000
2014	2-2	.500
2013	1-2	.333
2012	2-2	.500
2011	3-0	1.000
2010	2-1	.667
2009	2-1	.667
2008	2-2	.500

Since 2008, the Packers have the most September wins in the NFC and are tied for the second most in the NFL:

<u>Team</u>	Septemb	er Wins (Since	2008)
1. New Engla	and	32	
2t. Green E	Bay	30	
2t. Baltimore	)	29	
4t. Dallas		27	
4t. Kansas C	ity	27	
6t. Buffalo	-	26	
6t. Denver		26	

Dating back to 1991, the Packers' 40.7 points per game this September ranks No. 3 in the NFL:

<u>Team</u>	Points Scored in Sept.
1. Denver, 2013	44.8
2. Arizona, 2015	i 42.0
3. Green Bay	2020 40.7
4t. New Orleans	, 2009 40.0
4t. St. Louis, 20	00 40.0
6. New England	2015 39.7

- In 2015, QB Aaron Rodgers recorded a passer rating of 135.4 in the month of September. Dating back to 1948, it ranks No. 8 among NFL quarterbacks in the month of September (min. 40 pass attempts).
- According to Stathead.com, Rodgers (120.9 in 2011, 135.4 in 2015 and 121.1 in 2020) and Kansas City QB Len Dawson (133.8 in 192, 120.5 in 1964 and 120.0 in 1966) are the only players (min. 40 att. per September) to record a passer rating of 120.0-plus in three different Septembers since 1950.
- Rodgers has registered 23 September games with a passer rating of 100-plus since 2008, tied for No. 2 in the NFL over that span:

Sept. Games With 100-Plus Season Passer Rating (Since 2008)		
<u>Season</u>	Passer Rati	ng (Since 2008)
1. Philip Rivers,	SD/LAC/IND	24
2t. Aaron Rodgers, GB 23		
2t. Drew Brees,	NO	23
4. Matt Ryan, A	TL	22
5. Tom Brady, N	IE/TB	20

- Rodgers recorded a passer rating of 100-plus in the month of September six times from 2011-20.
- Since 1948, Rodgers is one of two quarterbacks in the NFL with a passer rating of 100-plus in the month of September (min. 500 att.) according to Sportradar:

Quarterback Passe	er Rating in Sept.
1. Aaron Rodgers, GB	103.5
2. Russell Wilson, SEA	101.3
3. Philip Rivers, SD/LAC/IND	99.2
4. Peyton Manning, IND/DEN	98.6
5. Matt Ryan, ATL	98.5

Dating back to 1948, Rodgers ranks in the top 10 in passing touchdowns thrown in the month of September (Sportradar):

Pa	assing TDs	5
Quarterback	in Sept.	<u>GP</u>
1. Brett Favre, GB/NYJ/MIN	136	69
2. Peyton Manning, IND/DEN	120	56
3. Tom Brady, NE/TB	117	60
4. Drew Brees, SD/NO	110	62
5. Dan Marino, MIA	103	57
6. Aaron Rodgers, GB	96	45
7. Philip Rivers, SD/LAC/IND	92	51
8. Matt Ryan, ATL	87	45
9t. John Elway, DEN	80	62
9t. Eli Manning, NYG	80	50

Below are Rodgers' touchdown, interception and passerrating numbers for each season he has been a starter in the month of September:

			Passer
Season	Passing TDs	Ints	Rating
2020	9	0	121.1
2019	6	1	95.4
2018	7	1	97.4
2017	10	3	100.7
2016	7	1	98.6
2015	10	0	135.4
2014	9	1	109.1
2013	8	3	105.1
2012	7	3	95.7
2011	8	1	120.9
2010	5	3	93.3
2009	4	0	97.2
2008	6	3	91.4

- Dating back to 2019, WR Davante Adams has recorded the sixth-most receiving yards (570) in the NFL in the month of September.
- RB Aaron Jones is tied for No. 1 in the NFL with four rushing TDs this season. Dating back to 2019, he is tied for No. 2 in rushing TDs in September in the league:

	Foucdowns In
Septembe	<u>r (Since 2019)</u>
MIN	9
es, GB	8
CLE	8
Caffrey, CAR	8
6	6
	Septembe MIN es, GB CLE Caffrey, CAR

# THE DOPE SHEET

### **OWNING OCTOBER**

- Green Bay has started October with a win two times in the last three years. In 2019, the Packers finished 4-0 in the month.
- ► The Packers were one of five teams to win four games in the month of October in 2019.
- ► Green Bay had a plus-36 point differential in October 2019, ranking No. 5 in the NFL.
- Dating back to 2008, the Packers (31-12, .721) hold the second-best record in the NFC and the thirdbest mark in the league in the month of October:

Team O	ctober (Since 2008)	Pct.
<ol> <li>New England</li> </ol>	42-8	.840
2. New Orleans	35-11	.761
3. Green Bay	32-12	.727
4. Pittsburgh	33-13	.717
5. Houston	27-20	.574

► From 2008-19, Green Bay recorded at least a .500 record in the month of October 10 times.

Season	October Record
2019	4-0
2018	1-2
2017	1-2
2016	2-2
2015	3-0
2014	3-1
2013	4-0
2012	3-1
2011	4-0
2010	3-2
2009	2-1
2008	2-1

- Green Bay has an .818 winning percentage (18-4) at home in October since 2008, No. 2 in the NFC and No. 3 in the NFL.
- The Packers have a .636 winning percentage (14-8) on the road in October since 2008, No. 1 in the NFC and No. 3 in the NFL. Green Bay is one of five teams to have a winning road record in the month of October since 2008.
- The Packers ranked No. 2 in the NFL in October in points per game in 2019:

Player	October PPG (2019)
1. Houston	33.5
2. Green Bay	32.5
3. New England	32.0
4. Minnesota	31.8
5. Carolina	28.0

- The Packers also ranked No. 4 in yards per play (6.47) and No. 6 in yards per game (409.3) during October 2019.
- Dating back to 2008, QB Aaron Rodgers leads the NFL (min. 500 pass attempts) in passer rating (108.9) and passing touchdowns (97) in the month of October, while ranking No. 4 in passing yards (12,222).
- In his last 11 starts in the month of October, Rodgers has completed 257 of 392 passes (65.6 pct.) for 3,219 yards and 26 TDs with just one INT for a 112.0 passer rating.

- In October 2019, Rodgers completed 94 of 137 passes (68.6 percent) for 1,255 yards (313.8 per game) with 10 TDs and one INT for a 118.7 passer rating, the fourthhighest passer rating in an October of his career (129.4 in 2011, 123.9 in 2009 and 121.5 in 2012).
- Rodgers ranked in the top five in the NFL in passer rating last October (min. 50 pass att.):

<u>Player</u>	October Pa	sser Rating (2019	)
1. Kirk Cou	usins, MIN	137.1	
2. Aaron	Rodgers, GB	118.7	
3. Derek Ca	ırr, OAK	113.5	
4. Russell \	Vilson, SEA	112.0	
5. Deshaun	Watson, HOU	110.6	

- For the month of October )2019), Rodgers was tied for No. 1 in the NFL in TD passes (10) and ranked No. 2 in yards/attempt (9.2) and No. 3 in passing yards (1,255).
- Rodgers led the NFL in October 2019 with 21 completions of 20-plus yards and was tied for No. 1 with five completions of 40-plus yards.
- RB Aaron Jones ranked No. 2 in the league with 551 yards from scrimmage last October:

<u>Player</u> Scrii	Yards From mmage (Oct. 2019)
1. Dalvin Cook, MIN	592
2. Aaron Jones, GB	551
3. Leonard Fournette, JA	X 536
4. Stefon Diggs, MIN	515
5. Michael Thomas, NO	505

- Jones was the only player in the league in October 2019 with 250-plus rushing yards and 250-plus receiving yards, and he became the first Packer to have 250-plus rushing yards and 250-plus receiving yards in a calendar month since the 1970 merger.
- Jones led all NFL running backs in receiving yards in October 2019:

Running Back	Rec. Yards (Oct. 2019)
1. Aaron Jones, GI	3 280
2. Austin Ekeler, LAC	237
<ol><li>James White, NE</li></ol>	226
4. Miles Sanders, PHI	190
5. Dalvin Cook, MIN	179

Jones led the league with seven total TDs in October 2019:

Running Back	October TDs (2019)
1. Aaron Jones, GB	7
2t. Tevin Coleman, SF	6
2t. Christian McCaffrey, 0	CAR 6
4. Chase Edmonds, ARI	5

- It was the most TDs by a Packer in the month of October since RB Terdell Middleton (eight in 1978) and the most in a calendar month since RB Ahman Green had seven in December 2000.
- Jones averaged 7.2 yards per touch in the month of October (2019), No. 1 among running backs with 35-plus touches.

#### **OFFENSIVE OUTBURST TO OPEN SEASON**

DOPE SH

The Packers opened the season with three victories fueled by excellent offensive performances.

- Green Bay has registered 35-plus points and zero turnovers in each of the first three games. Dating back to 1970, it is just the third time a team has recorded a streak of three games with 35-plus points and no turnovers (New England Patriots in 2010 and 2012).
- The 2020 Packers and the 2013 Denver Broncos are the only teams to have 120-plus points and 1,375-plus yards through the first three games of a season (the Elias Sports Bureau).
- Green Bay joined the 1991 Buffalo Bills (87 points, 1,119 yards) as the only teams in NFL history to register 85-plus points and 1,000-plus total yards in the first two games of the season (per the Elias Sports Bureau).
- ▶ It is the first time since 1919 that the Packers scored 40-plus points in both of their first two games.
- While the Packers have scored 40-plus points in two games this season, only one other team has reached the 40-point mark in a game (Dallas Cowboys, 40 vs. Atlanta in Week 2).
- Dating back to 1940, Green Bay is tied for the sixth most 40-plus point games it has recorded in a single season. In 2011, the Packers registered the most with six (profootball-reference.com).
- The Packers lead the NFL in points per game this season:

Team	Points Per Game
1. Green Bay	40.7
2. Seattle	37.0
3. Buffalo	31.0
4. Baltimore	30.3
5. Atlanta	30.2

- This season was the first time in team history (since 1940) that the Packers have rushed for 400-plus yards (417) and averaged 6-plus yards per carry (6.22) in the first two games of the season. The last NFL team to do it was the 2008 Atlanta Falcons (423 yards, 6.04 avg.).
- The Packers rushed for 259 yards and two TDs on 35 carries (7.4 avg.) in the Week 2 win over Detroit, the most rushing yards by Green Bay in a game since Dec. 28, 2003, vs. Denver (262 yards on 34 carries).
- Week 2 marked Green Bay's first game with 250-plus rushing yards and 40-plus points since Dec. 11, 1994, vs. Chicago (257 yards rushing and 40 points).
- Despite dealing with injuries, the Packers' offensive line only allowed two sacks in the first three games. That is tied for the third-fewest sacks allowed in the first three games of the season in team history (1971 - 2 / 1974 and 2003 - 1).
- Green Bay is tied for the fewest sacks allowed in the NFL and ranks No. 2 in sacks per pass attempt this season:

Team1t. Green Bay1t. Kansas City3t. Indianapolis3t. New Orleans3t. Tennessee6t. Cleveland6t. L.A. Rams	Sacks Allowed 2 3 3 3 4 4 4
Team	<b>Sacks Per Pass Att.</b>
1. Kansas City	1.65%
<b>2. Green Bay</b>	<b>1.89%</b>
3. New Orleans	2.86%

Green Bay ranks at the top or near the top of the NFL in the following offensive categories this season:

	sive categories this season:
Team	Total Yards Per Play
1. Green Bay	6.86
2. L.A. Rams	6.58
3. Buffalo	6.57
Team	Total Yards Per Game
1. Dallas	490.7
2. Green Bay	459.7
3. L.A. Rams	449.7
Team	Rushing Yards Per Game
1. New England	178.0
2. Green Bay	171.7
3. L.A. Rams	170.3
Team	Rushing Yards Per Play
1. Minnesota	6.03
2. Baltimore	5.67
3. Green Bay	5.54
<u>Team</u>	Avg. Time of Possession
1. Green Bay	35.54
2. Indianapolis	33:59
3. San Francisco	33:30
Team	Passing Yards Per Game
1. Dallas	383.3
2. Buffalo	330.3
3. Atlanta	309.3
<ol> <li>Kansas City</li> </ol>	292.3
5. Seattle	289.7
6. Green Bay	288.0
_	
<u>Team</u>	First Downs Per Game
1. Dallas	28.0
2. New England	27.7
3t. Green Bay	27.0
3t. L.A. Rams	
01. 2.71. 1141115	27.0
	Two-Minute
Team	Two-Minute Offense (Points Scored)
<u>Team</u> 1. Dallas	Two-Minute Offense (Points Scored) 30
Team 1. Dallas 2. Las Vegas	Two-Minute Offense (Points Scored) 30 23
<u>Team</u> 1. Dallas 2. Las Vegas <b>3t. Green Bay</b>	Two-Minute Offense (Points Scored) 30 23 21
Team 1. Dallas 2. Las Vegas	Two-Minute Offense (Points Scored) 30 23
Team 1. Dallas 2. Las Vegas 3t. Green Bay 3t. Detroit	Two-Minute Offense (Points Scored) 30 23 21 21 21
Team 1. Dallas 2. Las Vegas 3t. Green Bay 3t. Detroit Team	Two-Minute Offense (Points Scored) 30 23 21 21 30-Plus-Yard Completions
Team         1. Dallas         2. Las Vegas         3t. Green Bay         3t. Detroit             Team         1t. Green Bay	Two-Minute Offense (Points Scored) 30 23 21 21 30-Plus-Yard Completions 8
Team         1. Dallas         2. Las Vegas         3t. Green Bay         3t. Detroit             Team         1t. Green Bay         1t. Dallas	Two-Minute Offense (Points Scored) 30 23 21 21 30-Plus-Yard Completions 8 8
Team         1. Dallas         2. Las Vegas         3t. Green Bay         3t. Detroit         Team         1t. Green Bay         1t. Dallas         3t. Buffalo	Two-Minute Offense (Points Scored) 30 23 21 21 30-Plus-Yard Completions 8 8 8 6
Team         1. Dallas         2. Las Vegas         3t. Green Bay         3t. Detroit         Team         1t. Green Bay         1t. Dallas         3t. Buffalo         3t. Seattle	Two-Minute Offense (Points Scored) 30 23 21 21 30-Plus-Yard Completions 8 8 6 6 6
Team         1. Dallas         2. Las Vegas         3t. Green Bay         3t. Detroit         Team         1t. Green Bay         1t. Dallas         3t. Buffalo	Two-Minute Offense (Points Scored) 30 23 21 21 30-Plus-Yard Completions 8 8 8 6
Team         1. Dallas         2. Las Vegas         3t. Green Bay         3t. Detroit         Team         1t. Green Bay         1t. Dallas         3t. Buffalo         3t. Seattle	Two-Minute           Offense (Points Scored)           30           23           21           21           30           8           6           6           6           6           6
Team         1. Dallas         2. Las Vegas         3t. Green Bay         3t. Detroit         Team         1t. Green Bay         1t. Dallas         3t. Buffalo         3t. Seattle         3t. Tampa Bay	Two-Minute Offense (Points Scored) 30 23 21 21 30-Plus-Yard Completions 8 8 6 6 6
Team         1. Dallas         2. Las Vegas         3t. Green Bay         3t. Detroit         Team         1t. Green Bay         1t. Dallas         3t. Buffalo         3t. Seattle         3t. Tampa Bay         Team	Two-Minute Offense (Points Scored) 30 23 21 21 30-Plus-Yard Completions 8 8 8 6 6 6 6 6 6
Team         1. Dallas         2. Las Vegas         3t. Green Bay         3t. Detroit         Team         1t. Green Bay         1t. Bulfalo         3t. Buffalo         3t. Seattle         3t. Tampa Bay         Team         1. Seattle	Two-Minute Offense (Points Scored) 30 23 21 21 30-Plus-Yard Completions 8 8 6 6 6 6 6 6 5 15
Team         1. Dallas         2. Las Vegas         3t. Green Bay         3t. Detroit         Team         1t. Green Bay         1t. Ballas         3t. Buffalo         3t. Tampa Bay         Team         1. Seattle         3t. Buffalo         3t. Buffalo         3t. Buffalo         3t. Buffalo	Two-Minute Offense (Points Scored) 30 23 21 21 30-Plus-Yard Completions 8 8 6 6 6 6 6 6 0 15 13 12
Team         1. Dallas         2. Las Vegas         3t. Green Bay         3t. Detroit         Team         1t. Green Bay         1t. Buffalo         3t. Seattle         3t. Tampa Bay         Team         1. Seattle         3. Tampa Bay         Team         1. Seattle         3. Buffalo         Team         1. Seattle         3. Buffalo         Team         1. Seattle         3. Buffalo	Two-Minute Offense (Points Scored) 30 23 21 21 30-Plus-Yard Completions 8 8 6 6 6 6 6 6 0 ffensive Touchdowns 15 13 12 20-Plus-Yard Touchdowns
Team         1. Dallas         2. Las Vegas         3t. Green Bay         3t. Detroit         Team         1t. Green Bay         1t. Dallas         3t. Buffalo         3t. Seattle         3t. Careen Bay         1. Seattle         2. Green Bay         3. Buffalo         Team         1. Seattle         2. Green Bay         3. Buffalo         Team         1. Seattle         2. Green Bay         3. Buffalo	Two-Minute Offense (Points Scored) 30 23 21 21 30-Plus-Yard Completions 8 8 8 6 6 6 6 6 0 0ffensive Touchdowns 15 13 12 20-Plus-Yard Touchdowns 6
Team         1. Dallas         2. Las Vegas         3t. Green Bay         3t. Detroit         Team         1t. Green Bay         3t. Buffalo         3t. Seattle         3t. Seattle         2. Green Bay         3. Buffalo         Team         1. Seattle         2. Green Bay         3. Buffalo         Team	Two-Minute Offense (Points Scored) 30 23 21 21           30           23           21           30           21           30           21           30           21           30           30           23           21           30-Plus-Yard Completions           8           6           6           15           13           12           20-Plus-Yard Touchdowns           6           4
Team         1. Dallas         2. Las Vegas         3t. Green Bay         3t. Detroit         Team         1t. Green Bay         3t. Buffalo         3t. Seattle         3t. Tampa Bay         Team         1. Seattle         2. Green Bay         3. Buffalo         Team         1. Seattle         2. Green Bay         3. Buffalo         Zeam         1. Seattle         2. Green Bay         3. Buffalo         Zeam         1. Seattle         2t. Kansas City	Two-Minute           Offense (Points Scored)           30           23           21           30-Plus-Yard Completions           8           6           6           15           13           12           20-Plus-Yard Touchdowns           6           4
Team         1. Dallas         2. Las Vegas         3t. Green Bay         3t. Detroit         Team         1t. Green Bay         1t. Ballas         3t. Buffalo         3t. Tampa Bay         Team         1. Seattle         2. Green Bay         3. Buffalo         3. Buffalo         1. Seattle         2. Green Bay         3. Buffalo         2t. Kansas City	Two-Minute Offense (Points Scored) 30 23 21 21           30           23           21           30           21           30           21           30           21           30           30           23           21           30-Plus-Yard Completions           8           6           6           15           13           12           20-Plus-Yard Touchdowns           6           4
Team         1. Dallas         2. Las Vegas         3t. Green Bay         3t. Detroit         Team         1t. Green Bay         3t. Buffalo         3t. Seattle         2. Green Bay         3. Buffalo         Team         1. Seattle         2. Green Bay         3. Buffalo         Team         1. Seattle         2t. Chicago         2t. Kansas City         4t. Green Bay	Two-Minute Offense (Points Scored) 30 23 21 21           30-Plus-Yard Completions           8           8           6           6           0           20-Plus-Yard Touchdowns           15           13           12           20-Plus-Yard Touchdowns           6           4           4           5
Team         1. Dallas         2. Las Vegas         3t. Green Bay         3t. Detroit         Team         1t. Green Bay         3t. Buffalo         3t. Buffalo         3t. Tampa Bay         Team         1. Seattle         3. Buffalo         3. Buffalo         3. Buffalo         1. Seattle         2. Green Bay         3. Buffalo         2t. Kansas City         4t. Green Bay         Team	Two-Minute           Offense (Points Scored)           30           23           21           30-Plus-Yard Completions           8           6           6           6           0           15           13           12           20-Plus-Yard Touchdowns           6           4           4           four other teams 3           3 & Out %
Team         1. Dallas         2. Las Vegas         3t. Green Bay         3t. Detroit         Team         1t. Green Bay         3t. Buffalo         3t. Seattle         3t. Tampa Bay         Team         1. Seattle         2. Green Bay         3. Buffalo         Team         1. Seattle         2. Green Bay         3. Buffalo         Team         1. Seattle         2t. Kansas City         4t. Green Bay         1. Indianapolis	Two-Minute Offense (Points Scored) 30 23 21 21           30-Plus-Yard Completions           8           6           6           6           6           15           13           12           20-Plus-Yard Touchdowns           6           4           4           4           4           (our other teams 3)
Team         1. Dallas         2. Las Vegas         3t. Green Bay         3t. Detroit         Team         1t. Green Bay         3t. Buffalo         3t. Buffalo         3t. Tampa Bay         Team         1. Seattle         3. Buffalo         3. Buffalo         3. Buffalo         1. Seattle         2. Green Bay         3. Buffalo         2t. Kansas City         4t. Green Bay         Team	Two-Minute           Offense (Points Scored)           30           23           21           30-Plus-Yard Completions           8           6           6           6           0           15           13           12           20-Plus-Yard Touchdowns           6           4           4           four other teams 3           3 & Out %

### PACKERS AND THE BYE

The Green Bay Packers are one game away from the bye week and with a 3-0 record heading into Week 4, have secured a winning record at the bye for the seventh straight season (8-2 in 2019, 3-2-1 in 2018, 4-3 in 2017, 2-1 in 2016, 6-0 in 2015, 5-3 in 2014, 6-3 in 2012, 7-0 in 2011, 6-3 in 2010, 4-3 in 2008, 5-1 in 2007

- It is the third Week 5 bye (1995, 2009) for the Packers.
- ► It is the second time in three years (2018) that Green Bay has a Monday Night Football contest going into its bye.
- It is also the sixth straight season the Packers will play at home heading into their bye week.
- The Packers have won the game heading into the bye week in four of the last five years.
- Since 2007, the Packers have won the game going into the bye and coming out of the bye five times (2016, 2012, 2011, 2010, 2007)
- Green Bay will face an NFC opponent (Tampa Bay) for the 10th time after the bye since 2006.
- Dating back to 2000. This will be the 12th time that Green Bay will play a road game in the week following the bye. The Packers have won six of the contests. Of the previous 11 games, eight have been decided by single digits, including two overtime contests.
- The Packers have won six of the previous nine matchups against NFC teams in the week after the bye.
- In games immediately following its bye week, Green Bay has won 16 of its last 24 (.667), including wins in seven of the last 11.
- Since 2009, Green Bay is 63-40-1 (.597) overall after the bye, including a 5-1 record last season.

#### COMEBACK TIMES THREE

In Week 2, Green Bay rallied from 14-3 to beat the Detroit Lions 42-21, marking the third straight game the Packers overcame a double-digit deficit to beat the Lions.

- Green Bay became the fourth team in NFL history to defeat an opponent in three consecutive games, having trailed by 10-plus points in each of those contests (per the Elias Sports Bureau):
  - DET vs. CLE (11/22/09 11/12/17)
     CAR vs. IND (12/3/95 10/12/03)

  - SEA vs. OAK (12/22/96 12/14/97)

### **ON THE ROAD AGAIN**

Green Bay has performed well on the road over the years and this season has been no different.

- The Packers opened with two road wins to stretch their regular-season road winning streak to five, the team's longest since 2011 and tied for third-longest since the NFL/AFL merger.
- Dating back to 2019, the Packers rank No. 5 in the NFL with a road winning percentage of .800 (8-2) and their eight wins are tied for the third most in the league.
- Green Bay was 6-2 (.750) on the road during the 2019 regular season, marking just the **fourth time since 1978** (7-1 in 2011 / 6-2 in 2007 and 2004), when the NFL went to a 16-game schedule, that Green Bay won six-plus road games in the regular season (pro-footballreference.com).
- Since 2000, Green Bay is one of only six NFL teams to have a regular-season road record above .500:

<u>Team</u>	W-L Record	Pct.
<ol> <li>New England</li> </ol>	107-54-0	.665
2. Philadelphia	93-67-1	.581
<ol><li>Pittsburgh</li></ol>	93-67-1	.581
4. New Orleans	90-71-0	.559
5. Indianapolis	88-73-0	.547
6. Green Bay	85-77-0	.525
7t. Denver	77-84-0	.478
7t. N.Y. Giants	77-84-0	.478
9. Dallas	77-85-0	.475
10. Seattle	75-85-1	.469

### GOOD START FOR THE WR GROUP

The Packers' group of wide receivers is highlighted by Pro Bowler Davante Adams, but is more than a one-man show.

- WRs Allen Lazard and Marguez Valdes-Scantling have had a strong start to the season and helped fill the void for Adams missing time due to injury (Second half
- of Week 2 and all of Week 3). In Week 1, Adams hauled in 14 receptions for 156 yards (11.1 avg.) and two TDs, tying Don Hutson (1942) for the most receptions in a single game in franchise history. Adams is the only player in Packer history to record three or more games with 13-plus receptions:
  - 14 rec.: Davante Adams, at Min., 9/13/20 (156 yds.)
  - 14 rec.: Don Hutson, at NYG, 11/22/42 (134 vds.)
  - 13 rec.: Don Hutson, vs. CleR, 10/18/42 (209 vds.)
  - 13 rec.: Davante Adams, vs. CHI, 10/20/16 (132 vds.)
  - 13 rec.: Davante Adams, at MIN, 12/23/19 (116 yds.)
- Along with Adams, Lazard (four rec. for 63 vds, and a TD) and Valdes-Scantling (four rec. for 96 vds. and a TD) also contributed in Week 1. It was just the second time that Green Bay's wide receivers combined for 20-plus receptions (22), 300-plus receiving yards (337) and four-plus receiving TDs (four) in the same game since the merger (vs. Denver, Oct. 2, 2011, 20 rec. for 337 vds. and four TDs).
- Lazard and Valdes-Scantling have combined for eight receptions for 247 yards (30.9 avg.) on third down this season.
- Lazard ranks No. 1 in the league in third-down receiving yards with 152 and Valdes-Scantling ranks No. 5 in the NFL with 95 vards.
- As a position group, the Packers' wide receivers rank in the top 10 among NFL wide-receiver groups this season in a few categories (Sportradar):

<u>Team</u> F	Third-Down am Receiving Yards Per Game	
1. Green Bay	90.0	
2. L.A. Chargers	66.7	
3. Buffalo	61.0	
<ol> <li>Pittsburgh</li> </ol>	60.3	
5. Atlanta	59.0	
Team	Third-Down Receptions Resulting in First Down	

leam	Resulting in First Down
1. Atlanta	14
2. Buffalo	13
3. Jacksonville	12
4t. Green Bay,	five others 10

Team           1. Minnesota           2. Green Bay           3. Las Vegas           4. Seattle           5. Dallas	Yards Per Reception 17.3 <b>16.1</b> 15.0 14.9 14.8
Team1. Dallas2. Buffalo3. Atlanta4. Seattle5. Arizona6. Carolina7. Green Bay	Rec. Yds. Per Game           295.7           280.3           264.7           228.3           218.7           211.3           203.7
Team 1. Seattle 2. Pittsburgh 3t. Green Bay,	TD Receptions 9 6 five others 5

### THE DOPE ON THIS WEEK'S **OPPONENT:**

Packers vs. Falcons:

E DOPE SHE



16-14 All-time, Postseason:

2-2 All-time, at Home:

11-4 (6-3 at Lambeau Field)

Streaks: Green Bay has won three consecutive home contests against Atlanta dating back to the 2013 season

Last meeting, regular season: Dec. 9, 2018, Lambeau Field, Packers won, 34-20

### **COACHES CAPSULES**

Matt LaFleur: 16-3-0, .842; (1-1 postseason); 2nd NFL season Dan Quinn: 43-40, .518 (3-2 postseason); 6th NFL season Head to Head: 0-0

vs. Opponent: LaFleur 0-0 vs. Falcons; Quinn 2-1 vs. Packers (1-0 postseason)

MATT LaFLEUR...In his second season as the Packers' 15th head coach.

- In his 12th season in the NFL, having previously served as an offensive coordinator for two seasons (Los Angeles Rams, 2017; Tennessee Titans, 2018), à quarterbacks coach for six seasons (Washington Redskins, 2010-13; Atlanta Falcons, 2015-16), and an offensive assistant for two seasons (Houston Texans, 2008-09).
- In his first season leading the Packers in 2019, became the first coach in club history to lead the team to the playoffs in his debut season. Also led the largest oneyear win improvement in team history (plus-seven wins).
- Became only the fifth coach in NFL history to win 13-plus regular-season games in his first season as a head coach (Jim Caldwell, George Seifert, Jim Harbaugh, Steve Mariucci).
- ▶ Guided the Titans' offense in 2018 to a No. 7 league ranking in rushing (126.4 ypg) as Tennessee registered 11 games with 100-plus rushing yards, tied for No. 2 in the NFL.
- ▶ Helped the Rams lead the league in scoring with an average of 29.9 points per game in 2017, more than doubling their average from 2016 (14.0 ppg).
- Tutored QB Matt Ryan, who led the league in passer rating (117.1) in 2016 on his way to being named NFL Most Valuable Player by The Associated Press, and QB Robert Griffin III, who became the first QB in Washington franchise history to win AP Offensive Rookie of the Year in 2012.

DAN QUINN...Is in his sixth season as the Falcons' 16th head coach.

- Quinn's .518 regular-season winning percentage (43-40) ranks third in franchise history among head coaches with at least four seasons.
- Guided the Falcons to a 10-6 record in 2017, marking the third time that the club has posted back-to-back seasons of 10-plus wins.
- Led Atlanta to the franchise's second NFC championship in 2016 en route to an appearance in Super Bowl LI.
- Coached a high-powered offense in 2016 with the Falcons, finishing second in the NFL in passing touchdowns and total yards per game.
- Coordinated a Seattle defense that led the league in yards allowed per game, passing yards allowed per game and points allowed per game for two consecutive seasons (2013-14).

#### THE PACKERS-FALCONS SERIES

- Green Bay averaged 34.4 points while winning the first five games of the series, with the first coming in 1966 en route to becoming the first Super Bowl champions.
- In February 1992, Atlanta traded QB Brett Favre to Green Bay after drafting him in the second round (33rd overall) of the 1991 NFL Draft. Favre would go on to go 4-3 against the Falcons while with the Packers, including a 37-20 win in the 1995 NFC Wild Card.

### NOTABLE CONNECTIONS

Green Bay head coach Matt LaFleur served as Atlanta's quarterbacks coach for two seasons (2015-16)...Falcons defensive coordinator Raheem Morris and offensive line coach Chris Morgan coached alongside LaFleur for the Washington Football Team between 2011-13...Falcons G Justin McCrav spent two seasons with the Packers from 2017-18...Packers tight ends coach Justin Outten served on the Falcons' coaching staff from 2016-18...Falcons secondary/defensive pass game coordinator Joe Whitt Jr. held multiple positions on the Packers' coaching staff from 2008-18...Falcons senior defensive assistant Bob Sutton coached under Packers defensive coordinator Mike Pettine when Pettine held the same position for the Jets from 2009-12...Falcons tight ends coach Ben Steele played two seasons as a TE for the Packers from 2004-05...Packers QB Aaron Rodgers and Falcons defensive line coach/run game coordinator Tosh Lupoi were teammates at the University of California...Packers defensive backs coach Jerry Grav held the same position for the Seahawks in 2010 when Falcons head coach Dan Quinn coached the team's defensive line... Green Bay LB Preston Smith is from Stone Mountain. Ga. ... Packers CB Chandon Sullivan is from Winder, Ga., and played collegiately at Georgia State...Green Bay DL Montravius Adams is from Vienna. Ga. ... Packers LB Za'Darius Smith and Falcons DE Marlon Davidson both attended Greenville High School in Alabama...Packers G Jon Runvan and Falcons WR Olamide Zaccheaus plaved together at St. Joseph's Prep in Philadelphia...Packers WR Marquez Valdes-Scantling and Falcons DE Dante Fowler Jr. were teammates at Lakewood High School in St. Petersburg, Fla. ... Falcons RB Todd Gurley was coached by LaFleur (2017) and Packers running backs coach Ben Sirmans (2015) while plaving for the Rams...Packers TE Marcedes Lewis played alongside Fowler in Jacksonville from 2016-17, when Packers offensive coordinator Nathaniel Hackett was on the coaching staff...Lewis was also coached by Falcons offensive coordinator Dirk Koetter when Koetter was the Jaguars' offensive coordinator from 2007-11...Packers senior analyst coach Butch Barry was on the Buccaneers' coaching staff when Koetter was the team's offensive coordinator (2015) and head coach (2016-18)... Koetter served as the University of Missouri's offensive coordinator when Packers special teams coordinator Shawn Mennenga was on the roster in 1992...Falcons LB LaRoy Reynolds and Packers S Adrian Amos played together with the Bears in 2015...Sirmans was a coach at Boston College during Falcons QB Matt Ryan's senior season in 2007... Packers inside linebackers coach Kirk Olivadotti coached at the University of Georgia from 2011-13...Packers collegiate scouting coordinator Danny Mock worked in various roles for the Falcons from 1980-96.

#### LAST MEETING, REGULAR SEASON

Dec. 9, 2018, Lambeau Field, Packers won, 34-20

- QB Aaron Rodgers threw two touchdowns and set an NFL record by throwing his 359th consecutive pass without an interception.
- Green Bay recorded its first win under interim head coach Joe Philbin, snapping a three-game losing streak.

#### HOME SWEET HOME

DOPE SH

Green Bay has a long tradition of playing well at Lambeau Field, and it has continued this seson.

- Green Bay has won eight straight home openers (2013-20), further extending the longest streak in team history. Since 2007, the Packers are 13-1 in their first game of the season at Lambeau Field.
- Green Bay has 234 victories at Lambeau Field, the most home wins by any franchise at one stadium in NFL history.
- Dating back to 2018, the Packers are 13-3-1 at home during the regular season, a .794 winning percentage that is No. 2 in the NFL over that span. Green Bay's three losses are the second fewest at home in the NFL since 2018.
- Last season Green Bay finished with a 7-1 record at home, registering a .875 winning percentage that tied for No. 1 in the NFL:

Team Record At Home (2019) Pct.		
1t. Green Bay	7-1	.875
1t. Baltimore	7-1	.875
3t. Four teams	6-2	.750

- The Packers' 7-1 record at home in 2019 was their best since finishing 8-0 in 2014.
- The victory over Oakland in Week 7 (2019) was the 15th in the last 18 games the Packers have played against an AFC team at Lambeau Field.
- Green Bay has finished with a record of .500 or better at home for each season from 2007-19:

<u>Season</u>	Home Record
2020	1-0
2019	7-1
2018	5-2-1
2017	4-4
2016	6-2
2015	5-3
2014	8-0
2013	4-3-1
2012	7-1
2011	8-0
2010	7-1
2009	6-2
2008	4-4
2007	7-1

Since 2007, Green Bay ranks No. 2 in the NFL at home during the regular season:

Record At	
Home (Since 2007)	Pct.
92-14	.868
79-24-2	.762
77-29	.726
77-29	.726
72-34	.679
71-35	.670
70-36	.660
70-36	.660
	Home (Since 2007) 92-14 79-24-2 77-29 77-29 72-34 71-35 70-36

Since the start of 2014, Green Bay ranks in the top five in winning percentage at home during the regular season:

Record At		
Team	Home (Since 2014)	Pct.
1. New England	42-8	.840
2. Kansas City	37-12	.755
3. Green Bay	36-12-1	.745
4. Pittsburgh	36-14	.720

Green Bay finished with a plus-49 point differential at home during the 2019 regular season, the highest by the Packers since 2016 (plus-60). Green Bay ranked No. 6 in the NFL in point differential at home last season. This season, Green Bay ranks No. 3 in the league:

	Point Differential
<u>Team</u>	<u>At Home (2020)</u>
<ol> <li>Indianapolis</li> </ol>	+46
<ol><li>New England</li></ol>	+26
3. Green Bay	+21
<ol><li>Cleveland</li></ol>	+19
5. Baltimore	+18
6t. Kansas City/Tam	pa Bay +14

- Green Bay has given up one sack at home this season. The Packers were tied for No. 5 in the NFL in sacks allowed at home (12) last season.
- QB Aaron Rodgers has started 87 home games during the regular season for Green Bay, with the Packers holding a 69-17-1 record in those contests. He has completed 1,941 of 2,947 passes (65.9 pct.) for 23,553 yards (270.7 per game), 197 touchdowns, 35 interceptions and a passer rating of 107.6.
- Rodgers ranks No. 1 in the NFL since 1970 in passer rating at home as a starter (min. 500 pass att.), according to Sportradar:

	Passer Rating	
Player	At Home (Since 1970)	
1. Aaron Rodgers, G	BB 107.6	
2. Deshaun Watson, H	DU 106.1	
3. Patrick Mahomes, K	C 105.5	
4. Russell Wilson, SEA	104.6	
5. Drew Brees, SD/NO	104.1	

- Rodgers had a passer rating of 101.6 at home last season, No. 9 in the NFL (min. 150 pass att., Sportradar).
- Rodgers has led Green Bay to a 18-3-1 record in his last 22 starts at home, recording a passer rating of 100-plus in 11 of those games, including the first perfect passer rating (158.3) of his career in a Week 7 win over Oakland last season.
- RB Aaron Jones ranked No. 1 in the NFL in rushing TDs (10) at home last season and tied for No. 1 in the league in total TDs (11) at home in 2019.
- Jones has played in 20 home games in his career and has scored 22 touchdowns (20 rushing and two receiving).
- Jones is tied for the NFL lead in rushing TDs at home since 2017:

	Rushing TDs		
Player	At Hon	ne (Since	2017)
1t. Aaron Jone		20	
1t. Todd Gurley,	LAR/ATL	20	
3. Derrick Henry	, TEN	18	
4. Christian McC	affrey, CAR	17	
5. Mark Ingram,	NO/BAL	15	

# THE DOPE SHEET

#### **DIVISION DOMINANCE**

- Green Bay started off the 2020 season with continued success in the NFC North, defeating the Minnesota Vikings in Week 1 and the Detroit Lions in Week 2.
- Green Bay's eight-game divisional winning streak is tied for the second longest for the franchise since the league went to a divisional format in 1967:

	Divisional
<u>Seasons</u>	Winning Streak
1. 2010-12	12
2t. 2019-20	8
2t. 1996-97	8
2t. 2001-02	8
5. 1997-98	7

- In 2019, the Packers clinched their 24th division title and first since 2016.
- Matt LaFleur was the first head coach in team history to lead the Packers to a division title in his first season.
- It was the sixth division title Green Bay has won with Aaron Rodgers as the starting quarterback.
- LaFleur is one of four head coaches to debut in the Super Bowl era to win his first eight divisional games with a team. All coaches listed below were in their first career head-coaching positions (via the Elias Sports Bureau):

	Divisional Wins In a Row To Start					
Head Coach	Head Coaching Career					
1. Steve Mariucci, S	F, 1997-98 12					
2. Chan Gailey, DAL,	, 1998-99 10					
3. Raymond Berry, N	NE, 1984-85 9					
4. Matt LaFleur, C	GB, 2019-20 8					
5t. Jim Haslett, NO,	2000 7					
5t. Barry Switzer, DA	AL, 1994 7					

Dating back to 1995, the Packers have the secondmost division titles in the NFL:

Team	Division Titles (Since 1995)
1. New England	*19
2. Green Bay	*13
3. Pittsburgh	12
4. Indianapolis	10
5t. Philadelphia	*9
5t. Seattle	9
7t. Dallas	8
7t. Denver	8
7t. Kansas City	*8
*2019 Division (	Champion

- The Packers finished with a 6-0 division record in 2019 for just the second time (2011) since 1967.
- Green Bay joined Kansas City (6-0) as the only teams to be undefeated in division games during the 2019 regular season.
- From 2011-19, the Packers were one of four NFL teams (Denver, Indianapolis, Kansas City) to go undefeated in division games in two seasons.
- Green Bay allowed the third-fewest points in division games in the NFL in 2019 (84). Dating back to 2002 when the NFC North was formed, 2019 marked the third time that the Packers gave up less than 100 points to division opponents in a single season (83 in 2010 and 90 in 2006):

	Points Allowed In
Season	Division Games (2002-19)
1.2010	83
2. 2019	84
3. 2006	90

The Packers scored 43 points at Minnesota in Week 1 and 42 points versus Detroit in Week 2 this season. Dating back to 2002, it was the sixth-most points and tied for the seventh-most points Green Bay has scored in a division game:

Point Scored In A										
Year/Opp. NFC North	Game (Since 2002)									
1. 2014 vs. Chicago	55									
2. 2008 at Detroit	48									
3t. 2011 vs. Detroit	45									
3t. 2011 vs. Minnesota	45									
5. 2013 at Minnesota	44									
6. 2020 at Minnesota	43									
7t. 2020 vs. Detroit	42									
7t. 2014 vs. Minnesota	42									
9. 2002 vs. Detroit	40									

RB Aaron Jones registered five rushing TDs against NFC North opponents last year, the most by a Packer since Ahman Green in 2003 (six) and tied for No. 1 in the NFL in 2019. Jones has three rushing TDs in two NFC North games this season and his eight since the start of last season rank No. 1:

Diavar	Rushing TDs Against									
Player 1. Aaron Jo	NFC North Teams (2019-20)									
2. Dalvin Coo		7								
3t. Ezekiel Elli	ott, DAL	4								
3t. Josh Jaco	bs, OAK	4								
3t. Jordan Ho	ward, PHI	4								

LB Za'Darius Smith recorded a sack in each of the two division games this season. Smith ranks No. 1 in sacks against NFC North opponents since 2019:

	Sacks Against									
Player	Player NFC North Teams (2019-20)									
1. Za'Darius	1. Za'Darius Smith, GB									
2. Danielle Hun	2. Danielle Hunter, MIN 6.0									
3. Kenny Cla	4.5									
4t. Preston S	4.0									
4t. Matthew loa	4.0									
4t. Trey Flowers	s, DET	4.0								

- Dating back to 2019, the Packers have 24 sacks against NFC North teams, seven more than any other team against the division over that time span.
- In 2019, Green Bay swept the regular-season series with Minnesota for the the seventh time in the last 18 years (since 2002). With a win this season in Week 1, the Packers have beaten the Vikings three straight times for the first time since 2014-15.
- The Packers swept the 2019 regular-season series with the Bears for the 15th time in the last 26 years (since 1994) and the seventh time in the last 11 seasons.
- Green Bay gave up a total of 16 points in two games to the Bears in 2019. Dating back to 1940, that was the seventh-fewest points the Packers allowed to Chicago in a single regular season and the fewest since giving up nine in two games in 1994 (according to pro-footballreference.com).
- The 42 points that the Packers allowed to the Vikings and Bears last season were the fewest in a season by Green Bay since 1994 (32).

# THE DOPE SHEET (

	NFL Regular- Offense	Season Rank <u>Defense</u>
at Minnesota Vikings (0-3)	22	30
Detroit Lions (1-2)	19	28
at New Orleans Saints (1-2)	18	10
Atlanta Falcons (0-3)	7	31
at Tampa Bay Buccaneers	(2-1) 25	4
at Houston Texans (0-3)	28	23
at San Francisco 49ers (2-1)	14	3
Jacksonville Jaguars (1-2)	21	16
at Indianapolis Colts (2-1)	12	1
Chicago Bears (3-0)	17	15
Philadelphia Eagles (0-3)	24	5
Carolina Panthers (1-2)	16	22
Tennessee Titans (3-0)	11	29

### A LOOK AT THE SCHEDULE

The Green Bay Packers' 2020 NFL regular-season schedule is highlighted by five prime-time contests (subject to flexible scheduling) on the original schedule for the seventh straight year (2014-20).

- The Packers opened the season at the Minnesota Vikings for the first time in team history, marking the third straight year that Green Bay will face a divisional foe in Week 1, which last happened in 1996-98 when the Packers were in the NFC Central. The previous time the two teams met in Week 1 was in 2008 on Monday Night Football at Lambeau Field.
- ► For the third consecutive year, Green Bay opened the season with two NFC North games as they hosted the Detroit Lions in Week 2. It was the earliest the Lions have visited Green Bay since 2003 (Week 2).
- In Week 3, Green Bay traveled to New Orleans to face the Saints in a Sunday night contest, marking the third straight prime-time meeting at the Saints (2008 on MNF, 2014 on SNF). The winning team had scored 34-plus points in seven of the previous nine matchups and that continued this season as Green Bay won 37-30.
- The Packers will have another night game in Week 4, this time against the Atlanta Falcons, marking the second time in three years (2018) that Green Bay has a MNF contest going into its bye.
- After the third Week 5 bye (1995, 2009) for the Packers, they will play their only set of back-to-back road games, the fewest in a season for Green Bay since 2013 (zero).
- The Packers make their first trip to Tampa since a 20-3 win in 2014 to take on the Buccaneers in Week 6 and then head to Houston to face the Texans in Week 7. It is

### 2020 SCHEDULE NOTES

the fifth matchup between the Packers and Texans, with Green Bay holding a 3-1 lead, including a 2-0 mark in Houston.

- Green Bay returns home and to an NFC North opponent in Week 8 when it hosts the Vikings, marking the first time since 2009 that Minnesota and Green Bay will square off twice by Week 8.
- The Packers then face a long trip on a short turnaround, traveling west to take on the San Francisco 49ers on a Thursday night in Week 9. It is the first-ever Thursday meeting between the teams.
- The Packers next take on two AFC South teams, hosting the Jacksonville Jaguars in Week 10 and visiting the Indianapolis Colts in Week 11. The Packers are 4-2 all-time against the Jaguars, including wins in both of the last two matchups (2012 in Green Bay and 2016 in Jacksonville), while Green Bay is looking for its first regular-season win in Indinapolis, having lost the previous four games at the Colts.
- Green Bay will then return to Lambeau Field, finishing the regular season with four of its last six games at home for the first time since 1977.
- The matchup against Chicago in Week 12 on a Sunday night at Lambeau Field marks the 15th consecutive regular season that the Packers and Bears have squared off in primetime. It also will be the third and final home game in November, the most for Green Bay in the month of November since 2014.
- The Packers stay at home to face the Philadelphia Eagles in Week 13. It is the Eagles' first visit to Lambeau Field in the month of December. In the last six meetings in Green Bay, four have been decided by seven points or less.
- In Week 14, Green Bay goes to Detroit to face the Lions. The Packers swept the season series last season for the ninth time in the last 16 years.
- Week 15 brings a game against the Carolina Panthers that will take place on either Saturday or Sunday. The date and time will be determined at least four weeks in advance of the game. Five of the last six matchups between the teams have been decided by eight points or less, including a 24-16 victory by Green Bay last season at Lambeau Field. The Packers have a 5-2 mark at home vs. Carolina, scoring 30-plus points in five of those games.
- Green Bay's last regular-season home game is slated for a Sunday night versus the Tennessee Titans in Week 16, the second-ever prime-time game against the Titans (MNF in 2004). It is one of two prime-time contests in 2020 for Green Bay against teams that played in the conference championship games last season (San Francisco).
- For the fourth time in the last five years, Green Bay will end the regular season on the road, traveling to Chicago to take on the Bears. It is the first time since 2013 that the Packers will close out the regular season at Chicago and marks only the second regular-season meeting between the teams at Soldier Field in the month of January (2004 season).

### CONSECUTIVE SELLOUT STREAK ON PAUSE

Due to health and safety concerns, the Packers made the decision to not have fans at the first two home games of the 2020 season and did not sell tickets, which puts a pause to the franchise's sellout streak at 350 regular-season games (not including replacement games).

- ► The league's longest-tenured stadium, Lambeau Field is hosting its 64th season of football in 2020. For the victory over Seattle in the Divisional round of the 2019 playoffs, 78,998 Packers fans filled Lambeau Field for the second-highest paid attendance in stadium history (79,704 in the Divisional round of the 2014 playoffs versus Dallas).
- Across American professional sports, only Boston's Fenway Park (1912) and Chicago's Wrigley Field (1914) have longer tenures.

### **BREAKING DOWN THE ROSTER**

The Packers enter Week 4 of the 2020 season with a 53-man roster that is composed of 25 offensive players. 25 defensive players and three specialists.

- ▶ Of the 53 players on Green Bay's roster, 30 of them (56.6 percent) were draft picks of the Packers. Green Bay has seven players that were drafted in the first round, including six that were selected by the Packers.
- ► Green Bay has 13 players on the roster that began their careers as undrafted free agents.
- Nearly 40 percent of the players (21 of 53, 39.6 percent) on Green Bay's roster entered the league as a sixthround or seventh-round pick or as an undrafted player.
- ▶ Of the 53 players on the roster, 47 of them (88.7 percent) are 28 years old or younger (as of September 30, 2020) and 23 players (43.4 percent) are 24 years old or younger.
- ▶ Of the 53 players on the roster, 17 of them (32.1 percent) played collegiately outside of the "Power Five" conferences (ACC, Big 10, Big 12, Pac-12 and SEC).

### PRONUNCIATION GUIDE

### **PLAYERS**

PLATERS	
Montravius Adams	mon-TRAY-vee-us
Jaire Alexander	ji-air
Adrian Amos	AY-miss
David Bakhtiari	bock-tee-R-ee
Reggie Begelton	BEG-ul-tin
Damarea Crockett	duh-mar-ee-ay
Josiah Deguara	duh-gwa-rah
Kabion Ento	kay-be-on N-toe
	FUN-chess
	tee-puh nah-lee-eye
	kuh-DARR HOLE-man
Elgton Jenkins	EL-ton
	KEE-KEE
	luh-ZARD
John Lovett	love-it
Kamal Martin	kuh-MALL
	.(rhymes with Josh) NY-man
	PREV-ih-lahn
	zuh-DARE-ee-us
	eck-wah-nihm-ee-ous
	step-uh-nack
	JAYCE
	CHAN-din
Marquez Valdes-Scantling	Imar-KWEZ

### VIA DAATE

GREEN BAY'S ROSTER									
BY AGE (as of Septe	BY AGE (as of September 30, 2020)								
21-24	23 players								
25-28	24 players								
29-32	3 players								
33-plus	3 players								
BY EXPERIENCE									
B-1	10 players								
2-3	22 players								
4-5	9 players								
6-9	9 players								
10-plus	3 players								
BY DRAFT ROUND									
1st	7 players								
2nd/3rd	13 players								
4th/5th	12 players								
6th/7th	8 players								
Undrafted	13 players								
BY COLLEGIATE CO	NFERENCE								
SEC	11 players								
Big 10	10 players								
Pac-12	7 players								
NCAA Division I FCS	6 players								
ACC	5 players								
Big 12	3 players								
American	3 players								
Mountain West	3 players								
FBS Independents	1 player								
Conference USA	1 player								
MAC	1 player								
NCAA Division II	1 player								

#### COACHES

Sun Belt

1 player

### **ROSTER/ALPHABETICAL**

NO.	NAME	POS	нт	WT	AGE	EXP	COLLEGE	HOMETOWN	HOW ACQ.
17	Adams, Davante	WR	6-1	215	27	7	Fresno State	Palo Alto, Calif.	D2-14
90	Adams, Montravius	DL	6-4	304	25	4	Auburn	Vienna, Ga.	D3-17
23 31	Alexander, Jaire Amos, Adrian	CB S	5-10 6-0	196 214	23 27	3 6	Louisville Penn State	Charlotte, N.C. Baltimore, Md.	D1-18 UFA-19 (CHI)
69	Bakhtiari, David	T	6-4	310	29	8	Colorado	San Mateo, Calif.	D4a-13
51	Barnes, Krys	LB	6-2	229	22	R	UCLA	Bakersfield, Calif.	FA-20
8	Boyle, Tim	QB	6-4	232	25	3	Eastern Kentucky	Middletown, Conn. Collierville, Tenn.	FA-18
43 42	Bradley, Hunter Burks, Oren	LS LB		241 233	26 25	3 3	Mississippi State Vanderbilt	Lorton, Va.	D7b-18 D3-18
97	Clark, Kenny	DL	6-3	314	24	5	UCLA	Rialto, Calif.	D1-16
2	Crosby, Mason	K	6-1		36	14	Colorado	Georgetown, Texas	D6c-07
81 28	Deguara, Josiah Dillon, AJ	TE RB	6-2	238 247	23 22	R R	Cincinnati Boston College	Folsom, Calif. Groton, Mass.	D3-20 D2-20
32	Ervin, Tyler	RB	5-10		26	5	San Jose State	Colton, Calif.	W (JAX)-19
53	Garvin, Jonathan	LB		257	21	R	Miami	Lake Worth, Fla.	D7b-20
52 24	Gary, Rashan Greene, Raven	LB S	6-5 5-11	277	22 25	2 3	Michigan James Madison	Paramus, N.J. Virginia Beach, Va.	D1a-19 FA-18
29	Hollman, Ka'dar	CB	6-0	196	26	2	Toledo	Burlington, N.J.	D6a-19
37	Jackson, Josh	CB	6-0	196	24	3	Iowa	Corinth, Texas	D2-18
74	Jenkins, Elgton	G	6-5	311	24	2	Mississippi State Texas-El Paso	Clarksdale, Miss.	D2-19 D5b-17
33 96	Jones, Aaron Keke, Kingsley	RB DL		208 288	25 24	4	Texas A&M	El Paso, Texas Richmond, Texas	D50-17 D5-19
20	King, Kevin	CB	6-3	200	25	4	Washington	Oakland, Calif.	D2a-17
58	Kirksey, Christian	LB		235	28	7	lowa	St. Louis, Mo.	FA-20
95 13	Lancaster, Tyler Lazard, Allen	DL WR		313 227	25 24	3 2	Northwestern Iowa State	Plainfield, III. Urbandale, Iowa	FA-18 FA-18 (PS-Jax.)
89	Lewis, Marcedes	TE	6-6	267	36	15	UCLA	Long Beach, Calif.	FA-18
63	Linsley, Corey	С	6-3	301	29	7	Ohio State	Boardman, Ohio	D5a-14
10 45	Love, Jordan Lovett, John	QB TE	6-4 6-2	219 234	21 24	R 2	Utah State Princeton	Bakersfield, Calif. Hyattsville, Md.	D1-20 W (KC)-20
45 94	Lowry, Dean	DL	6-6	296	24	5	Northwestern	Rockford, III.	D4b-16
35	Nickerson, Parry	CB	5-10	182	25	3	Tulane	Harvey, La.	FA-20
73 62	Nijman, Yosh	T G	6-7 6-3	314 313	24 27	1	Virginia Tech	Maplewood, N.J.	FA-19
62 56	Patrick, Lucas Ramsey, Randy	LB	6-3	238	27	4	Duke Arkansas	Brentwood, Tenn. Fort Lauderdale, Fla.	FA-16 FA-19
25	Redmond, Will	S	5-11	186	26	5	Mississippi State	Memphis, Tenn.	FA-18
12	Rodgers, Aaron	QB		225	36	16	California	Chico, Calif.	D1-05
76 26	Runyan, Jon Savage, Darnell	G S	6-4 5-11	307 198	23 23	R 2	Michigan Maryland	Philadelphia, Pa. Bear, Del.	D6a-20 D1b-19
6	Scott, JK	P		208	24	3	Alabama	Denver, Colo.	D5b-18
36	Scott, Vernon	S	6-2	202	23	R	TCU	Arlington, Texas	D7a-20
82 91	Shepherd, Darrius Smith, Preston	WR LB	5-11 6-5		24 27	2 6	North Dakota State Mississippi State	Blue Springs, Mo. Stone Mountain, Ga.	FA-19 UFA-19 (WAS)
55	Smith, Za'Darius	LB	6-4	272	28	6	Kentucky	Greenville, Ala.	UFA-19 (WA3)
87	Sternberger, Jace	TE	6-4	251	24	2	Texas A&M	Kingfisher, Okla.	D3-19
39 44	Sullivan, Chandon Summers, Ty	CB LB	5-11 6-1	189 241	24 24	3 2	Georgia State TCU	Winder, Ga. San Antonio, Texas	FA-19 D7-19
86	Taylor, Malik	WR	6-1	220	24	1	Ferris State	Montrose, Mich.	FA-19
85	Tonyan, Robert	TE	6-5	237	26	3	Indiana State	McHenry, III.	FA-17
77 83	Turner, Billy Valdes Scaptling, Marguez	G/T WR	6-5 6-4	310 206	28 25	7 3	North Dakota State	Arden Hills, Minn.	UFA-19 (DEN)
03 71	Valdes-Scantling, Marquez Wagner, Rick	T	6-6	315	25 30	8	South Florida Wisconsin	St. Petersburg, Fla. West Allis, Wis.	D5c-18 FA-20
30	Williams, Jamaal	RB		213	25	4	Brigham Young	Fontana, Calif.	D4b-17
Practice 84	e Squad (15) Begelton, Reggie	WR	6-0	200	27	1	Lamar	Beaumont, Texas	FA-20
64 41	Black, Henry	S	6-0	200	23	R	Baylor	Shreveport, La.	FA-20
16	Foster, Robert	WR	6-2	196	26	3	Alabama	Monaca, PA	FA-20
50	Galeai, Tipa	LB	6-5	229	23	R	Utah State	Euless, Texas	FA-20
80 67	Griffin-Stewart, Nakia Hanson, Jake	TE C	6-5 6-4	252 296	23 23	R R	Pittsburgh Oregon	Tenafly, N.J. Eureka, Calif.	FA-20 D6b-20
59	Harris, De'Jon	LB	6-0	231	22	R	Arkansas	Marrero, La.	FA-20
68	Johnson, Zack	G	6-6	301	23	R	North Dakota State	Spring Lake Park, Minn.	FA-20
78 99	Pope, Ryan Previlon, Willington	T DL	6-7 6-5	320 287	23 23	1 R	San Diego State Rutgers	Lakewood, Calif. Orange, N.J.	FA-20 FA-20
46	Samuels, Stanford	CB	6-1	187	21	R	Florida State	Pembroke Pines, Fla.	FA-20
18	Scott, Caleb	WR	6-2	203	24	1	Vanderbilt	Suwanee, Ga.	FA-20
98 22	Scott, Delontae Williams, Dexter	DL RB	6-5 5-11	246	23 23	R 2	SMU Notre Dame	Irving, Texas Winter Garden, Fla.	FA-20 D6b-19
93	Winn, Billy	DL	6-4	305	31	7	Boise State	Las Vegas, Nev.	FA-20
Reserve 40	e/PUP (1) Bolton, Curtis	LB	6-0	228	24	2	Oklahoma	Murrieta, Calif.	FA-19
Reserve	e/NFIN (2)								
72 27	Stepaniak, Simon Taylor, Patrick	G RB		316 217	23 22	R R	Indiana Memphis	Hamilton, Ohio Humble, Texas	D6c-20 FA-20
		nD	0-2	211	22	n	mempris	וימוווטוס, וסגמא	FA-2U
48	Reserve (4) Ento, Kabion	СВ	6-1	187	24	1	Colorado	Pine Bluff, Ark.	FA-19
54	Martin, Kamal	LB	6-3	240	22	R	Minnesota	Burnsville, Minn.	D5-20
19 65	St. Brown, Equanimeous Taylor, Lane	WR G	6-5 6-3	214 324	24 30	3 8	Notre Dame Oklahoma State	Anaheim, Calif. Arlington, Texas	D6-18 FA-13
	e/Opt-Out (1)								
11	Funchess, Devin	WR	6-4	225	26	6	Michigan	Farmington Hills, Mich.	UFA-20 (IND)

### **ROSTER/NUMERICAL**

NO.	NAME	POS	HT.	WT.	AGE	EXP	COLLEGE	HOMETOWN	HOW ACQ.
2	Mason Crosby	К		207	36	14	Colorado	Georgetown, Texas	D6c-07
6	JK Scott	Р	6-6	208	24	3	Alabama	Denver, Colo.	D5b-18
8	Tim Boyle	QB	6-4	232	25	3	Eastern Kentucky	Middletown, Conn.	FA-18
10 12	Jordan Love	QB	6-4		21	R 16	Utah State	Bakersfield, Calif.	D1-20
12	Aaron Rodgers Allen Lazard	QB WR	6-2 6-5	225 227	36 24	2	California Iowa State	Chico, Calif. Urbandale, Iowa	D1-05 FA-18 (PS-Jax.)
17	Davante Adams	WR	6-1		27	7	Fresno State	Palo Alto, Calif.	D2-14
20	Kevin King	CB		200	25	4	Washington	Oakland, Calif.	D2a-17
23	Jaire Alexander	CB	5-10		23	3	Louisville	Charlotte, N.C.	D1-18
24 25	Raven Greene	S S	5-11		25 26	3 5	James Madison	Virginia Beach, Va.	FA-18
25 26	Will Redmond Darnell Savage	S		186 198	20	5 2	Mississippi State Maryland	Memphis, Tenn. Bear, Del.	FA-18 D1b-19
28	AJ Dillon	RB	6-0		22	Ř	Boston College	Groton, Mass.	D10-10 D2-20
29	Ka'dar Hollman	CB		196	26	2	Toledo	Burlington, N.J.	D6a-19
30	Jamaal Williams	RB	6-0		25	4	Brigham Young	Fontana, Calif.	D4b-17
31	Adrian Amos	S	6-0 5-10		27	6	Penn State	Baltimore, Md.	UFA-19 (CHI)
32 33	Tyler Ervin Aaron Jones	RB RB	5-10		26 25	5 4	San Jose State Texas-El Paso	Colton, Calif. El Paso, Texas	W (JAX)-19 D5b-17
35	Parry Nickerson	CB	5-10		25	3	Tulane	Harvey, La.	FA-20
36	Vernon Scott	S		202	23	R	TCU	Arlington, Texas	D7a-20
37	Josh Jackson	CB		196	24	3	Iowa	Corinth, Texas	D2-18
39	Chandon Sullivan	CB	5-11		24	3	Georgia State	Winder, Ga.	FA-19
42 43	Oren Burks Hunter Bradley	LB LS		233 241	25 26	3 3	Vanderbilt Mississippi State	Lorton, Va. Collierville, Tenn.	D3-18 D7b-18
44	Ty Summers	LB		241	24	2	TCU	San Antonio, Texas	D75-10
45	John Lovett	TE	6-2	234	24	2	Princeton	Hyattsville, Md.	W (KC)-20
51	Krys Barnes	LB		229	22	R	UCLA	Bakersfield, Calif.	FA-20
52	Rashan Gary	LB	6-5 6-4	277	22	2	Michigan	Paramus, N.J.	D1a-19
53 55	Jonathan Garvin Za'Darius Smith	LB LB	6-4		21 28	R 6	Miami Kentucky	Lake Worth, Fla. Greenville, Ala.	D7b-20 UFA-19 (BAL)
56	Randy Ramsey	LB	6-3		25	1	Arkansas	Fort Lauderdale, Fla.	FA-19
58	Christian Kirksey	LB	6-2		28	7	Iowa	St. Louis, Mo.	FA-20
62	Lucas Patrick	G	6-3	313	27	4	Duke	Brentwood, Tenn.	FA-16
63	Corey Linsley	C	6-3	301	29	7	Ohio State	Boardman, Ohio	D5a-14
69 71	David Bakhtiari Rick Wagner	T T	6-4 6-6	310 315	29 30	8 8	Colorado Wisconsin	San Mateo, Calif. West Allis, Wis.	D4a-13 FA-20
73	Yosh Nijman	Ť	6-7	314	24	1	Virginia Tech	Maplewood, N.J.	FA-19
74	Elgton Jenkins	Ġ	6-5	311	24	2	Mississippi State	Clarksdale, Miss.	D2-19
76	Jon Runyan	G	6-4	307	23	R	Michigan	Philadelphia, Pa.	D6a-20
77	Billy Turner	G/T	6-5	310	28	7	North Dakota State	Arden Hills, Minn.	UFA-19 (DEN)
81 82	Josiah Deguara Darrius Shepherd	TE WR	6-2 5-11		23 24	R 2	Cincinnati North Dakota State	Folsom, Calif.	D3-20 FA-19
83	Marquez Valdes-Scantling		6-4		24	2	South Florida	Blue Springs, Mo. St. Petersburg, Fla.	D5c-18
85	Robert Tonyan	TE	6-5		26	3	Indiana State	McHenry, III.	FA-17
86	Malik Taylor	WR	6-1		24	1	Ferris State	Montrose, Mich.	FA-19
87	Jace Sternberger	TE	6-4	251	24	2	Texas A&M	Kingfisher, Okla.	D3-19
89 90	Marcedes Lewis Montravius Adams	TE DL	6-6 6-4	267 304	36 25	15 4	UCLA Auburn	Long Beach, Calif.	FA-18 D3-17
90 91	Preston Smith	LB	6-5	265	25	6	Mississippi State	Vienna, Ga. Stone Mountain, Ga.	UFA-19 (WAS)
94	Dean Lowry	DL	6-6	296	26	5	Northwestern	Rockford, III.	D4b-16
95	Tyler Lancaster	DL	6-3	313	25	3	Northwestern	Plainfield, III.	FA-18
96 97	Kingsley Keke Kenny Clark	DL DL		288 314	24 24	2 5	Texas A&M UCLA	Richmond, Texas	D5-19 D1-16
		DL	0-3	314	24	J	OULA	Rialto, Calif.	D1-10
Practic 16	e Squad (15) Robert Foster	WR	6-2	196	26	3	Alabama	Monaca, PA	FA-20
18	Caleb Scott	WR	6-2	203	20	1	Vanderbilt	Suwanee, Ga.	FA-20
22	Dexter Williams	RB	5-11	212	23	2	Notre Dame	Winter Garden, Fla.	D6b-19
41	Henry Black	S		204	23	R	Baylor	Shreveport, La.	FA-20
46	Stanford Samuels	CB	6-1	187	21	R	Florida State	Pembroke Pines, Fla.	FA-20
50 59	Tipa Galeai De'Jon Harris	LB LB		229 231	23 22	R R	Utah State Arkansas	Euless, Texas Marrero, La.	FA-20 FA-20
67	Jake Hanson	C	6-4		23	R	Oregon	Eureka, Calif.	D6b-20
68	Zack Johnson	G	6-6	301	23	R	North Dakota State	Spring Lake Park, Minn.	FA-20
78	Ryan Pope	Т	6-7	320	23	1	San Diego State	Lakewood, Calif.	FA-20
80	Nakia Griffin-Stewart	TE	6-5	252	23	R	Pittsburgh	Tenafly, N.J.	FA-20
84 93	Reggie Begelton Billy Winn	WR DL	6-0 6-4	200 305	27 31	1 7	Lamar Boise State	Beaumont, Texas Las Vegas, Nev.	FA-20 FA-20
93 98	Delontae Scott	DL	6-4 6-5	246	23	Ŕ	SMU	Irving, Texas	FA-20 FA-20
99	Willington Previlon	DL		287	23	R	Rutgers	Orange, N.J.	FA-20
Reserv 40	e/PUP (1) Curtis Bolton	LB	6-0	228	24	2	Oklahoma	Murrieta, Calif.	FA-19
Reserv	e/NFIN (2)								
27	Patrick Taylor	RB		217	22	R	Memphis	Humble, Texas	FA-20
72	Simon Stepaniak	G	6-4	316	23	R	Indiana	Hamilton, Ohio	D6c-20
	Reserve (4)	14/15	0.5	04.7			Nature Date:	Anabaim Octif	D0.40
19 48	Equanimeous St. Brown Kabion Ento	WR CB	6-5 6-1	214 187	24 24	3 1	Notre Dame Colorado	Anaheim, Calif. Pine Bluff. Ark.	D6-18 FA-19
48 54	Kamal Martin	CB LB	6-3		24 22	R	Minnesota	Burnsville, Minn.	D5-20
65	Lane Taylor	G	6-3	324	30	8	Oklahoma State	Arlington, Texas	FA-13
Reserv 11	e/Opt-Out (1) Devin Funchess	WR	6-4	225	26	6	Michigan	Farmington Hills, Mich.	UFA-20 (IND)

### **ROSTER/POSITIONAL**

QUARTERBACKS (3)	
8 Boyle, Tim QB 12 Rodgers, Aaron QB	10 Love, Jordan QB
RUNNING BACKS (4)	
28 Dillon, AJ RB 32 Ervin, Tyler RB	30 Williams, Jamaal RB 33 Jones, Aaron RB
WIDE RECEIVERS (5)	
13 Lazard, Allen WR 82 Shepherd, Darrius WR 86 Taylor, Malik WR	17 Adams, Davante WR 83 Valdes-Scantling, Marquez WR
TIGHT ENDS (5)	
45 Lovett, John	81 Deguara, Josiah TE 87 Sternberger, Jace TE
OFFENSIVE LINE (8)	
62 Patrick, Lucas	63 Linsley, Corey C 71 Wagner, Rick T 74 Jenkins, Elgton G 77 Turner, Billy G/T
LINEBACKERS (9)	
42 Burks, Oren         LB           51 Barnes, Krys         LB           53 Garvin, Jonathan         LB           56 Ramsey, Randy         LB           91 Smith, Preston         LB	44 Summers, Ty LB 52 Gary, Rashan LB 55 Smith, Za'Darius LB 58 Kirksey, Christian LB
DEFENSIVE BACKS (11)	
20 King, Kevin         CB           24 Greene, Raven         S           26 Savage, Darnell         S           31 Amos, Adrian         S           36 Scott, Vernon         S           39 Sullivan, Chandon         CB	23 Alexander, Jaire
DEFENSIVE LINE (5)	
90 Adams, Montravius DL 95 Lancaster, Tyler DL 97 Clark, Kenny DL	94 Lowry, Dean DL 96 Keke, Kingsley DL
SPECIALISTS (3)	
2 Crosby, Mason	6 Scott, JK P

### **ROSTER/HOW BUILT**

YEAR	DRAFTEES (30)	FREE AGENTS (12)	<b>COLLEGE FREE AGENTS (8)</b>	TRADES/WAIVERS (2)	PRACTICE SQUAD (1)
2005	QB A. Rodgers (1)				
2007	K M. Crosby (6c)				
2013	T D. Bakhtiari (4a)				
2014	WR D. Adams (2) C C. Linsley (5a)				
2016	DL K. Clark (1) DL D. Lowry (4b)		G L. Patrick (FA-16)		
2017	CB K. King (2a) DL M. Adams (3) RB J. Williams (4b) RB A. Jones (5b)	TE R. Tonyan (FA-17)			
2018	CB J. Alexander (1) CB J. Jackson (2) LB O. Burks (3) P J. Scott (5b) WR M. Valdes-Scantling (5c) LS H. Bradley (7b)	TE M. Lewis (FA-18) S W. Redmond (FA-18)	QB T. Boyle (FA-18) S R. Greene (FA-18) DL T. Lancaster (FA-18)		WR A. Lazard (FA-18 PS- Jax.)
2019	LB R. Gary (1a) S D. Savage (1b) G E. Jenkins (2) TE J. Sternberger (3) DL K. Keke (5) CB K. Hollman (6a) LB T. Summers (7)	S A. Amos (UFA-19 CHI) LB P. Smith (UFA-19 WAS) LB Z. Smith (UFA-19 BAL) CB C. Sullivan (FA-19) WR M. Taylor (FA-19) G/T B. Turner (UFA-19 DEN)	T Y. Nijman (FA-19) LB R. Ramsey (FA-19) WR D. Shepherd (FA-19)	RB T. Ervin (W JAX -19)	
2020	OB J. Love (1) RB A. Dillon (2) TE J. Deguara (3) G J. Runyan (6a) S V. Scott (7a) LB J. Garvin (7b)	LB C. Kirksey (FA-20) CB P. Nickerson (FA-20) T R. Wagner (FA-20)	LB K. Barnes (FA-20)	TE J. Lovett (W KC -20)	

### **DEPTH CHART**

Unofficial, Sept. 30, 2020

WR:	17	Davante Adams
LT:	69	David Bakhtiari
LG:	74	Elgton Jenkins
C:	63	Corey Linsley
RG:	62	Lucas Patrick
RT:	77	Billy Turner
TE:	89	Marcedes Lewis
TE:	85	Robert Tonyan
WR:	13	Allen Lazard
QB:	12	Aaron Rodgers
RB:	33	Aaron Jones

C	OFFENSE		
83	Marquez Valdes-Scantling	86	Malik Taylor
73	Yosh Nijman		
<u>76</u>	<u>Jon Runyan</u>		
62	Lucas Patrick		
<u>76</u>	<u>Jon Runyan</u>		
71	Rick Wagner		
87	Jace Sternberger	45	John Lovett
<u>81</u>	<u>Josiah Deguara</u>		
82	Darrius Shepherd		
8	Tim Boyle	<u>10</u>	Jordan Love
30	Jamaal Williams	32	Tyler Ervin
		<u>28</u>	AJ Dillon

### DEFENSE

DE:	94	Dean Lowry	90	Montravius Adams		
NT:	97	Kenny Clark	90	Montravius Adams		
DE:	95	Tyler Lancaster	96	Kingsley Keke		
OLB:	91	Preston Smith	56	Randy Ramsey	<u>53</u>	<u>Jonathan Garvin</u>
ILB:	58	Christian Kirksey	<u>51</u>	<u>Krys Barnes</u>	42	Oren Burks
					44	Ty Summers
OLB:	55	Za'Darius Smith	52	Rashan Gary		
CB:	23	Jaire Alexander	29	Ka'dar Hollman		
CB:	20	Kevin King	35	Parry Nickerson		
CB:	39	Chandon Sullivan	37	Josh Jackson		
S:	31	Adrian Amos	25	Will Redmond	<u>36</u>	Vernon Scott
S:	26	Darnell Savage	24	Raven Greene		

### SPECIAL TEAMS

K:	2	Mason Crosby
P:	6	JK Scott
H:	6	JK Scott
PR:	32	Tyler Ervin
KR:	32	Tyler Ervin
LS:	43	Hunter Bradley

## Rookies are underlined ##

Josh Jackson 37

39 Chandon Sullivan

### **COACH LOCATIONS AT LAMBEAU FIELD**

- ► Coaches' Box: Butch Barry (senior analyst), Luke Butkus (assistant offensive line), Wendel Davis (defensive quality control), Ryan Downard (assistant defensive backs), Nathaniel Hackett (offensive coordinator), Kevin Koger (offensive quality control), Connor Lewis (offensive quality control), Christian Parker (defensive quality control) and Rayna Stewart (special teams quality control).
- ► Sideline: Maurice Drayton (assistant special teams), Luke Getsy (quarterbacks/passing game coordinator), Jerry Gray (defensive backs), Ruvell Martin (coaching assistant - minority fellowship), Shawn Mennenga (special teams coordinator), Jerry Montgomery (defensive line), Kirk Olivadotti (inside linebackers), Justin Outten (tight ends), Mike Pettine (defensive coordinator), Ben Sirmans (running backs), Mike Smith (outside linebackers), Adam Stenavich (offensive line) and Jason Vrable (wide receivers). \*Locations may vary in away stadiums

### **GAME-BY-GAME STARTERS**

	2020 REGULAR SEASON OFFENSE											
DATE	OPPONENT	WR	TE	LT	LG	C	RG	RT	TE	WR	QB	RB
9/13	at Minnesota	D. Adams	M. Lewis	D. Bakhtiari	L. Patrick	C. Linsley	L. Taylor	E. Jenkins	J. Deguara	A. Lazard	A. Rodgers	A. Jones
9/20	Detroit	D. Adams	M. Lewis	D. Bakhtiari	E. Jenkins	C. Linsley	L. Patrick	R. Wagner	R. Tonyan	A. Lazard	A. Rodgers	A. Jones
9/27	at New Orleans	M. Valdes-Scantling	M. Lewis	D. Bakhtiari	E. Jenkins	C. Linsley	L. Patrick	B. Turner	R. Tonyan	A. Lazard	A. Rodgers	A. Jones
10/5	Atlanta											
10/18	at Tampa Bay					-			-		-	
10/25	at Houston											
11/1	Minnesota										-	
11/5	at San Francisco											
11/15	Jacksonville											
11/22	at Indianapolis											
11/29	Chicago											
12/6	Philadelphia											
12/13	at Detroit											
12/20	Carolina											
12/27	Tennessee											
1/3	at Chicago											

	2020 REGULAR SEASON													
	DEFENSE													
DATE	OPPONENT	DE	NT	DE	OLB	OLB	ILB	ILB	OLB	CB	CB	CB	S	S
9/13	at Minnesota	D. Lowry	K. Clark	K. Keke		P. Smith	C. Kirksey	K. Barnes	Z. Smith	J. Alexander	K. King		A. Amos	D. Savage
9/20	Detroit	D. Lowry	T. Lancaster	K. Keke		P. Smith	C. Kirksey		Z. Smith	J. Alexander	K. King	C. Sullivan	A. Amos	D. Savage
9/27	at New Orleans	D. Lowry	T. Lancaster		R. Gary	P. Smith	C. Kirksey	K. Barnes	Z. Smith	J. Alexander	K. King		A. Amos	D. Savage
10/5	Atlanta													
10/18	at Tampa Bay													
10/25	at Houston													
11/1	Minnesota													
11/5	at San Francisco													
11/15	Jacksonville													
11/22	at Indianapolis													
11/29	Chicago													
12/6	Philadelphia													
12/13	at Detroit													
12/20	Carolina													
12/27	Tennessee													
1/3	at Chicago													
Rookies u	inderlined.													

### PLAYER PARTICIPATION

					2020 BE	GULAR SE	ASON G	REEN BA	Y PACKE	RS PI AVE		CIPATIO	N							
	@ MIN	DET	@ NO	ATL	@ TB	@ HOU	MIN	@ SF	JAX	@ IND	CHI	PHI	@ DET	CAR	TEN	@ CHI				
PLAYERS	9/13	9/20	9/27	10/5	10/18	10/25	11/1	11/5	11/15	11/22	11/29	12/6	12/13	12/20	12/27	1/3	GP	GS	DNP	IN
Adams, Davante	WR	WR	GXGI	-	-	-	-	-	-	-	-	-	-	-	-	-	2	2	0	1
Adams, Montravius	GXGI	Р	Р	-	-	-	-	-	-	-	•	-	-	-	•	-	2	0	0	1
Alexander, Jaire	CB	CB	CB	-	-	-	-	-	-	-	-	-	-	-	-	-	3	3	0	0
Amos, Adrian	S	S	S	-	-	-	-	-	-	-	•	-	-	-	-	-	3	3	0	0
Bakhtiari, David	LT	LT	LT	-	-	-	-	-	-	-	-	-	-	-	-	-	3	3	0	0
Barnes, Krys	ILB	Р	ILB	-	-	-	-	-	-	-	-	-	-	-	-	-	3	2	0	0
Begelton, Reggie	PS	PS	PS	-	-	-	-	-	-	-	•	-	-	-	•	-	0	0	0	0
Black, Henry	PS	PS	PS	-	-	-	-	-	-	-	-	-	-	-	-	-	0	0	0	0
Bolton, Curtis	R/PUP	R/PUP	R/PUP	-	-	-	-	-	-	-	•	-	-	-	•	-	0	0	0	0
Boyle, Tim	Р	Р	X	-	-	-	-	-	-	-	-	-	-	-	-	-	2	0	1	0
Bradley, Hunter	Р	Р	Р	-	-	-	-	-	-	-	•	-	-	-	•	-	3	0	0	0
Burks, Oren	Р	Р	Р	-	-	-	-	-	-	-	•	-	-	-	•	-	3	0	0	0
Clark, Kenny	NT	GXGI	GXGI	-	-	-	-	-	-	-	-	-	-	-	-	-	1	1	0	2
Crosby, Mason	Р	Р	Р	-	-	-	-	-	-	-	•	-	-	-	•	-	3	0	0	0
Deguara, Josiah	TE	GXGI	GXGI	-	-	-	-	-	-	-	-	-	-	-	-	-	1	1	0	2
Dillon, AJ	Р	Р	Р	-	-	-	-	-	-	-	-	-	-	-	-	-	3	0	0	0
Ento, Kabion	IR	IR	IR	-	-	-	-	-	-	-	•	-	-	-	-	-	0	0	0	0
Ervin, Tyler	Р	Р	Р	-	-	-	-	-	-	-		-	-	-	-	-	3	0	0	0
Galeai, Tipa	Р	PS	PS	-	-	-	-	-	-	-	-	-	-	-	-	-	1	0	0	0
Garvin, Jonathan	Р	Р	Р	-	-	-	-	-	-	-	-	-	-	-	-	-	3	0	0	0
Gary, Rashan	Р	Р	OLB	-	-	-	-	-	-	-	-	-	-	-	-	-	3	1	0	0
Greene, Raven	GXGI	Р	Р	-	-	-	-	-	-	-	-	-	-	-	-	-	2	0	0	1
Griffin-Stewart, N.	^	^	PS	-	-	-	-	-	-	•	•	-	•	-	•	•	0	0	0	0
Hanson, Jake	PS	PS	PS	-	-	-	-	-	-	•	•	•	•	-	•	-	0	0	0	0
Harris, De'Jon	PS	PS	PS	-	-	-	-	-	-	•	•	-	•	-	•	•	0	0	0	0
Hollman, Ka'dar	Р	Р	Р	-	-	-	-	-	-	•	•	•	•	-	•	•	3	0	0	0
Jackson, Josh	Р	Р	Р	-	-	-	-	-	-	•	•	•	•	-	-	•	3	0	0	0
Jenkins, Elgton	RT	LG	LG	-	-	-	-	-	-	-	-	-	-	-	-	-	3	3	0	0
Johnson, Zack	PS	PS	PS	-	-	-	-	-	-	-	-	-	-	-	-	-	0	0	0	0
Jones, Aaron	RB	RB	RB	-	-	-	-	-	-	-	-		-	-	-	-	3	3	0	0
Keke, Kingsley	DE	DE	Р	-	-	-	-	-	-	-	•	-	-	-	•	-	3	2	0	0
King, Kevin	CB	CB	CB	-	-	-	-	-	-	-	-	-	-	-	-	-	3	3	0	0
Kirksey, Christian	ILB	ILB	ILB	-	-	-	-	-	-	-	•	-	-	-	-	-	3	3	0	0
Lancaster, Tyler	Р	NT	NT	-	-	-	-	-	-	-	-		-	-	-	-	3	2	0	0
Lazard, Allen	WR	WR	WR	-	-	-	-	-	-	-	-		-	-	-	-	3	3	0	0
Lewis, Marcedes	TE	TE	TE	-	-	-	-	-	-	-		-	-	-		-	3	3	0	0
Linsley, Corey	C	C	C	-	-	-	-	-	-	-	•		-		•	-	3	3	0	0
Love, Jordan	N	N	N	-	-	-	-	-	-	-	-		-	-	-	-	0	0	0	3
Lovett, John	Р	Р	Р	-	-	-	-	-	-	-		-	-	-	-	-	3	0	0	0
Lowry, Dean	DE	DE	DE	-	-	-	-	-	-	-		-	-	-		-	3	3	0	0
Martin, Kamal	IR	IR	IR	-	-	-	-	-	-	-	-	-	-	-	-	-	0	0	0	0
Nickerson, Parry	N	N	N	-	-	-	-	-	-	-	-	-	-	-	-	-	0	0	0	3
Nijman, Yosh	Р	Р	Р	-	-	-	-	-	-	-	•		-	-	•	-	3	0	0	0
Patrick, Lucas	LG	RG	RG	-	-	-	-	-	-	-	-		-	-	-	-	3	3	0	0
Pope, Ryan	^	PS	PS		-	-			-				-	-	-	•	0	0	0	0
Previlon, Willington	PS	X	PS	-	-	-	-	-	-	-	-		-	-	-	-	0	0	1	0
Ramsey, Randy	GXGI	GXGI	GXGI	-	-	-	-	-	-					-		-	0	0	0	3
Redmond, Will	P	P	P	-	-	-	-	-	-			-		-		-	3	0	0	0
Rodgers, Aaron	QB	QB	QB	-	-	-	-	-	-	•	•	•	•	-	•		3	3	0	0
Runyan, Jon	P	P	P	-	-	-	-	-	-			-		-		-	3	0	0	0
Samuels, Stanford	PS	PS	PS	-	-	-	-	-	-	•				-		•	0	0	0	0
Savage, Darnell	S	S	S	-	-	-	-	-	-				-	-			3	3	0	0
Scott, Delontae	PS	PS	PS	-	-	-	-	-	-	•			•	-		•	0	0	0	0
Scott, JK	P	P	P	-	-	-	-	-	-				-	-			3	0	0	0
Scott, Vernon	P	P	P	-	-	-	-	-	-	•	•		•	-	-		6	0	0	0
Shepherd, Darrius	PS	PS	P	-	-	-	-	-	-					-	-	-	1	0	0	0
Smith, Preston	OLB	OLB	OLB	-	-	-		-	-					-		•	3	3	0	0
Smith, Za'Darius	OLB	OLB	OLB	-	-	-	-	-	-	-	-	-	-	-	-	-	3	3	0	0
St. Brown, E.	GXGI	IR	IR	-	-	-		-	-					-			0	0	0	1
Stepaniak, Simon	R/NFIN	R/NFIN	R/NFIN	-	-	-	-	-	-					-			0	0	0	0
Sternberger, Jace	P	P	P	-	-	-		-	-			•					3	0	0	0
Sullivan, Chandon	P	CB	P	-	-	-	-	-	-					-			3	1	0	0
Summers, Tv	P	P	P	-	-	-		-	-			-		-	-		3	0	0	0
Taylor, Lane	RG	GXGI	IR I	-	-	-	-	-	-	-	-	-	-	-	-	-	1	1	0	1
Taylor, Malik	P	P	Р	-	-	-	-	-	-			-		-	-		3	0	0	0
Taylor, Patrick	R/NFIN	R/NFIN	R/NFIN	-	-	-	-	-	-	-	-	-	-	-	-	-	0	0	0	0
Tonyan, Robert	P	TE	TE	-	-	-	-	-	-		-	-	-	-		-	3	2	0	0
Turner, Billy	GXGI	X	BT	-	-	-	-	-	-					-			1	1	1	1
Valdes-Scantling, M.	P	P	WR		-	-											3	1	0	0
Wagner, Rick	P	RT	P	-	-	-	-	-	-	-	-	-	-	-			3	1	0	0
Wagner, Hick Williams, Dexter	PS	PS	PS		-	-											0	0	0	0
	PS	PS	P5			-								-			3	0	0	0
Williams, Jamaal Winn, Billy	F 	PS	P			-			-								3	0	0	0
Winn, Billy		13	r -	-	-	-	-	-	-			-	-			-	1	U	U	U
LEGEND:																				

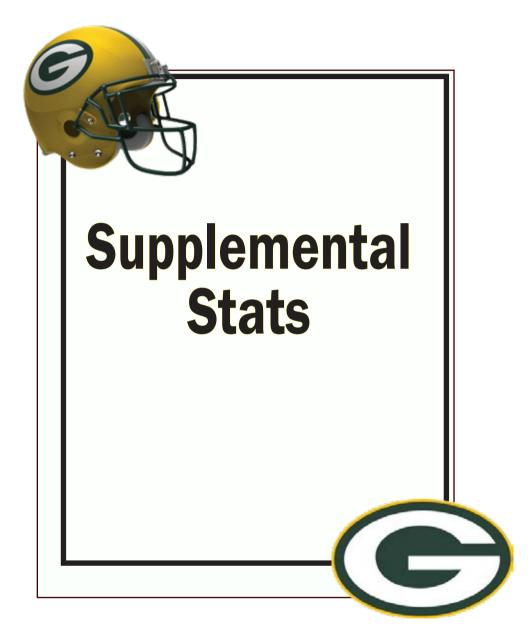
#### LEGEND:

CAPS=Starter, GXGI=Game Inactive/Injury, P=Player was a substitution, N=On Inactive List, X=Did Not Play (Non-injury), IR=Injured Reserve, NOT=Not on Roster, PS=Practice Squad, R/PUP=Reserve/PUP, R/NFIN=Reserve/NFIN, ^=With Other Team

# WEEKLY INACTIVES

9/13	at	Minnesota:	M. Adams, R. Greene, J. Love, P. Nickerson, R. Ramsey, E. St. Brown, B. Turner
9/20		Detroit:	K. Clark, J. Deguara, J. Love, P. Nickerson, R. Ramsey, L. Taylor
9/27	at	New Orleans:	D. Adams, K. Clark, J. Deguara, J. Love, P. Nickerson, R. Ramsey
10/5		Atlanta:	
10/18	at	Tampa Bay:	
10/25	at	Houston:	
11/1		Minnesota:	
11/5	at	San Francisco:	
11/15		Jacksonville:	
11/22	at	Indianapolis:	
11/29		Chicago:	
12/6		Philadelphia:	
12/13	at	Detroit:	
12/19 or 12/20		Carolina:	
12/27		Tennessee:	
1/3/21	at	Chicago:	
SEASON TO	DTALS:	D. Adams, (1), M.	Adams (1), K. Clark (2), J. Deguara (2), R. Greene (1), J. Love (3), P. Nickerson (3),

R. Ramsey (3), E. St. Brown (1), L. Taylor (1), B. Turner (1)



### TEAM STATS

### GREEN BAY PACKERS / REGULAR SEASON WEEK 3 / THROUGH SUNDAY, SEPTEMBER 27, 2020

MATT LAFLEUR (3 GAMES)

sota
rlear

at New Orleans

GB         GPP.           FIRST DOWNS         81         65           Rushing         26         23           Passing         44         36           Penalty         11         6           Third Down-Efficiency         50.%         48.3%           Fourth Down-Made/Att         3.5         1/3           Fourth Down-Made/Att         3.5         1/3           Fourth Down-Made/Att         3.5         1/3           Fourth Down-Efficiency         60.0%         33.3%           Total NET YARDS         1.086         3.3           Arg. Per Game         459.7         382.0           Total Plays         2.01         165           Arg. Per Game         171.7         115.0           Total Plays         2.93         63           Arg. Per Game         2.87         7.91           Total Plays         2.93         63           Arg. Per Game         17.1         115.0           Total Plays         2.93         63           Arg. Per Game         2.87         7.91           Adsensynch         6.5         5.5           NET VARDS PASSING         8.64         741	2020 TEAM STATISTICS								
Rushing         26         23           Passing         44         36           Penalty         11         6           Third Down-Made/Att         17/34         14/29           Third Down-Made/Att         30         43.36           Fourth Down-Made/Att         305         1/3           Fourth Down-Made/Att         305         1/3           Fourth Down-Made/Att         305         1/3           Fourth Down-Made/Att         305         1/3           Fourth Down-Efficiency         60.0%         33.3%           Total NET YARDS         1,379         1,086           Arg. Per Game         459.7         362.0           Total Plays         2.01         165           Arg. Per Game         171.7         115.0           Total Rushes         93         63           Arg. Per Game         282.0         247.0           Sacked/Yards Lost         223         8/50           Gross Vards         8/7         791           Attempts/Completion         67.0%         72.3%           PUNT SAVERAGE         5/41.2         10/46.6           PUNT RETURA/AGE         3/2.0         1/14.0           KICKOFF RETURA/AG		GB	OPP.						
Passing         44         36           Penalty         11         6           Third Down-Made/Att         177.4         14/29           Third Down-Made/Att         177.4         14/29           Third Down-Efficiency         50.0%         48.3%           Fourth Down-Made/Att         37.5         17.3           Fourth Down-Efficiency         60.0%         33.3%           TOTAL VET YARDS         1.79         1.066           Arg, Per Game         459.7         362.0           Total Plays         6.9         6.6           NET YARDS RUSHING         515         835           Arg, Per Game         71.1         115.0           Arg, Per Game         280.0         247.0           Total Rushes         93         6.3           Avg, Per Game         280.0         247.0           Total Rushes         288.0         247.0           Sacked/Yards Lost         2/23         8/50           Gross Yards         864         771           Put. of Completion         67.0%         72.3%           Had Intercepted         0         2           PUNT RETURIN/AVG.         5/16.4         628.2           PUNT RETURI									
Penalty         11         6           Third Down-Made/Att         17/34         14/29           Third Down-Made/Att         305         1/3           Fourth Down-Made/Att         3/5         1/3           Fourth Down-Made/Att         3/5         1/3           Fourth Down-Made/Att         3/5         1/3           Fourth Down-Made/Att         3/5         1/3           Fourth Down-Efficiency         60.0%         33.3%           Total NET YARDS         1.086         3/61           Avg. Per Game         459.7         382.0           Total Plays         2.01         165           Avg. Per Game         171.7         115.0           Total Rushes         93         63           Avg. Per Game         280.0         247.0           Sacked/Yards Lost         2223         8/50           Gross Vards         887         791           Attempts/Completion         67.0%         72.3%           Hat Intercepted         0         2           VITS/AVERAGE         5/41.2         10/46.6           Net Punting Average         34.4         46.0           VITS/AVERAGE         5/41.4         6/23.2 <td< td=""><td></td><td></td><td></td></td<>									
Third Down-Made/Att         17/34         14/29           Third Down-Made/Att         30.9%         48.3%           Fourth Down-Made/Att         30.5         1/3           Fourth Down-Efficiency         60.0%         33.3%           TOTAL NET YARDS         1/37         1.06           Arg, Per Game         45.9.7         362.0           Total Net YARDS         201         165           Arg, Per Game         51.5         345           Arg, Per Game         171.7         115.0           Total Rust Names         93         63           Arg, Per Game         71.7         15.0           Total Rust Names         93         63           Arg, Per Game         202.3         850           Gross Yards         887         791           Attempts/Completions         166.71         94/68.           Put. of Completion         67.0%         72.3%           Put. Houting Average         34.4         450           PUNT RETURN/AVG.         21.5         00.0			36						
Third Down-Made/Att         50.0%         48.3%           Fourth Down-Made/Att         3/5         1/3           Fourth Down-Made/Att         3/5         1/3           Fourth Down-Made/Att         6/0.9         33.3%           TOTAL NETY ARDS         6/0.9         33.3%           Total Plays         201         165           Avg. Per Game         165         345           Avg. Per Game         171.7         115.0           Total Plays         3         63           Avg. Per Game         171.7         115.0           Total Plays         3         63           Avg. Per Game         280.0         247.0           Sacked/Yards Lost         2223         8/50           Gross Vards         887         791           Attempts/Completions         106/71         9/468           Pett of Completion         67.0%         72.3%           Had Intercepted         0         2           PUNTS/AVERAGE         5/41.2         10/46.6           NETQURIN/AVG.         3/13         20/173           FUNTS/AVERAGE         5/14.2         10/46.6           INTERCEPTION NETURN/AVG.         2/15         0/0.0									
Fourth Down-Made/Att         3/5         1/3           Fourth Down-Efficiency         60.0%         33.3%           TOTAL NET YADS         1,37         1,06           Arg, Per Game         459.7         1,66           Arg, Per Game         459.7         1,66           Arg, Per Game         115.5         345           Arg, Per Game         171.7         115.0           Total Rust Nathe         53         55           Naty, Per Game         171.7         115.0           Total Rusthes         33         63           Arg, Per Game         201         66           Net YARDS RUSHING         55         5           Net YARDS PASSING         64         741           Arg, Per Game         223         8/50           Gross Vards         8/7         791           Attempts/Completions         106/71         9/468           Put. of Completion         67.0%         72.3%           PUNTS/ACTUR/AGE         3/2.0         1/14.0           NIFECCEPTION RETURN/AGE         3/2.0         1/14.0           NIFECCEPTION RETURN/AGE         5/16.4         6/28.2           NIFECCEPTION RETURN/AGE         16/13         20/71 <td></td> <td></td> <td></td>									
Fourth Down Efficiency         60.0%         33.3%           TOTAL NET YARDS         1,379         1.066           Avg. Per Game         459.7         362.01           Total Plays         201         165           Avg. Per Bay         6.9         6.6           NET YARDS RUSHING         515         345           Avg. Per Game         171.7         115.0           Total Plays         9         6.5           Avg. Per Game         171.7         115.0           Total Rushes         93         63           Avg. Per Game         222.3         8/50           Gross Vards         887         791           Attempts/Completions         106/71         9/468           Pet of Completion         67.0%         72.3%           Had Intercepted         0         2           PUNTS/AVERAGE         5/41.2         10/46.6           NET RUBN/AVG.         5/16.4         6/28.2           INTEACEPTION RETURN/AVG.         5/16.4         6/28.2           PUNT RETURN/AVG.         5/16.4         6/28.2           INTERCEPTION RETURN/AVG.         5/16.4         6/28.2           INTERCEPTION RETURN/AVG.         5/16.4         6/28.2									
TOTAL NET VARDS         1,379         1,086           Avg. Per Game         459.7         362.0           Total Plays         201         165           Avg. Per Rush         5.1         345           Avg. Per Game         17.7         115.0           Total Rushes         93         63           Avg. Per Game         17.7         115.0           Total Rushes         93         63           Avg. Per Game         280.0         247.0           Sacked/Yards Lost         222.3         8/50           Gross Vards         887         791           Attempts/Completion         667.0%         72.3%           Had Intercepted         0         2           PUNT S/AVERAGE         541.2         1046.6           Net Punting Average         34.4         46.0           Net Punting Average         34.4         40.0           NECOFF FetrueNAVG.         271.5         00.0.0           PENALTES/YARDS <td></td> <td></td> <td></td>									
Avg, Per Game         459.7         362.0           Total Plays         201         165           Avg, Per Play         6.9         6.5           NET YARDS RUSHING         515         345           Avg, Per Game         17.1.7         115.0           Total Rushes         9.3         63           Avg, Per Rush         5.5         5.5           NET YARDS PASSING         864         741           Avg, Per Game         28.0         247.0           Sacked/Yards Lost         2/23         8/50           Gross Yards         867         791           Attempts/Completions         166.7         9/48.6           Put. of Completion         67.0%         72.3%           Had Intercepted         0         2           PUNT RAVERAGE         5/16.4         6/28.2           NIFRECEPTION RAVG.         27.3         8/00           PUNT RETURNAVG.         27.3         9/01.7           PUNT RETURNAVG.         2/1.5         0/0.2           PUNT RETURNAVG.         2/1.6         0/17.3           PUNT RETURNAVG.         2/1.6         0/17.3           PUNT RETURNAVG.         2/1.6         0/17.3           PUNT R									
Total Plays         201         165           Arg, Per Play         6.9         6.6           NET YARDS RUSHING         515         345           Arg, Per Game         171.7         115.0           Total Plushes         93         63           Arg, Per Game         165.5         5.5           NET YARDS PASSING         66         741           Arg, Per Game         280.0         247.0           Sacked/Yards Lost         2223         8/50           Gross Vards         887         791           Attempts/Completions         106/71         9/4/68           Pet of Completion         67.0%         72.3%           Had Intercepted         0         2           PUNTS/AVERAGE         5/41.2         10/46.6           RUKCOFF RETURN/AVG.         2/1.5         00.0           PENALTIES/YARDS         16/133         20/173           INTERCEPTION RETURN/AVG.         2/1.5         00.0           Rubing         4         3           Peshall LOST         1/0         3/1           TOUCHOWWS         1         0           Rubing         4         3           Passing         9         7 <td></td> <td></td> <td></td>									
Avg. Per Play         6.9         6.6           NET YARDS RUSHING         515         345           Avg. Per Game         171.7         115.0           Total Rushes         93         63           Avg. Per Game         55         5.5           NET YARDS PASSING         864         741           Avg. Per Game         28.0         247.0           Sacked/Yards Lost         22.3         870           Gross Yards         867         791           Attempts/Completions         106/71         94/68           Pot. of Completion         67.0%         72.3%           Had Intercepted         0         2           PUNTS/AVERAGE         5/16.4         4/26.2           NITERCEPTION RETURN/AVG.         3/2.0         1/14.0           NITERCEPTION RETURN/AVG.         2/1.5         0/0.0           PENALTIES/YARDS         16/13         20/173           PUNDES/BALL LOST         1/0         3/1           TOUCHDOWNS         14         10           Rushing         4         3           Passing         9         7           Returns         10/1         2/13           POINT CONVERSION/ATTEMPTS         <									
NET VARDS RUSHING         515         345           Avg. Per Game         171.7         115.0           Total Rushes         33         63           Avg. Per Kush         5.5         5.5           NET VARDS RUSSING         864         741           Avg. Per Game         288.0         247.0           Sacked/Yards Lost         2/23         8/50           Gross Yards         887         791           Attempts/Completions         106/71         9/468           Pet of Completion         67.0%         72.3%           Had Intercepted         0         2           PUNT SAVERAGE         5/41.2         10/46.6           NET VARDS MARK         3/2.0         11/14.0           KICKOFF RETURAVAG.         5/16.4         6/28.2           PUNT RETURAVAG.         5/16.4         6/28.2           INTERCEPTION RETURAVAG.         5/16.4         6/28.2           INTERCEPTION RETURAVAG.         5/16.4         6/28.2           PUNT BEVGANTS         100         3/1           FUMBLES/BALL LOST         1/0         3/1           PASING         4         3           PASING         1         0           Rubing <td></td> <td></td> <td></td>									
Avg. Per Game         171.7         115.0           Total Rushes         33         63           MCM 2 Per Rush         5.5         5.5           NET YARDS PASSING         664         741           Avg. Per Game         280.0         247.0           Sacked/Yards Lost         223         8/50           Gross Vards         87         791           Attempts/Completions         106/71         94/63           Pct. of Completion         67.0%         72.3%           PUNTS/ACTINEARC         32.0         114.0           KICKOFF RETURN/AG         5/16.4         628.2           NIFERCEPTION RETURN/AGS         5/16.4         628.2           PINT IBACH ILBS/T         1/0         3/17.3           PUNTINGLESALL LOST         1/0         3/17.3           PUNDELSSALL LOST         1/0         3/1           TABESING         4         30           Passing         9         7           Returns         1         0           EXTRA POINTS/ATTEMPTS         13/13         7/7           TWO POINT CONVERSION/ATTE.         1/1         3/3									
Total Rushes         93         63           Arg, Per Rush         5.5         55           NET YARDS PASSING         864         741           Arg, Per Game         288.0         247.0           Scaked/Yards Lost         223         8/50           Gross Yards         887         791           Attempts/Dompletions         106/71         94/68           Pet. of Completion         67.0%         72.3%           Had Intercepted         0         2           PUNT RETURN/NG.         32.0         1/14.0           KtKOEFF RETURN/NG.         5/6.4         628.3           VINT RETURN/NG.         5/1.6         628.2           INTERCEPTION RETURN/NG.         5/1.6         628.2           PUNT RETURN/NG.         5/1.6         628.2           INTERCEPTION RETURN/NG.         5/1.6         628.2           PUNT BELS/BALL LOST         1/0         3/1           FUMBLES/BALL LOST         1/0         3/1           Passing         9         7           Returns         1         0           EXTRA POINTS/ATTEMPTS         13/13         7/7           TWO POINT CONVERSION/ATT.         1/1         3/3 <t< td=""><td></td><td></td><td></td></t<>									
Avg. Per Rush         5.5         5.5           NET YARDS PASSING         864         741           Avg. Per Game         28.0         24.0           Sacked/Yards Lost         22.23         8/50           Gross Vards         887         791           Attempts/Completions         106/71         9/4/68           Pet of Completion         67.0%         72.3%           Had Intercepted         0         2           NottS/AVERAGE         5/41.2         10/46.6           PUNTS/AVERAGE         3/2.0         1/14.0           KICKOFF RETURNAVG.         2/1.5         00.0           PENALTIES/YARDS         16/133         20/173           PUMBLES/RALL LOST         1/0         3/1           TOUCHDOWNS         1         0           Rushing         4         30           Passing         9         77           Returns         1         0           EVERTA POINTS/ATTEMPTS         3/3         7/7           TWO POINT CONVERSION/ATT.         1/1         3/3									
NET YARDS PASSING         864         741           Avg. Per Game         288.0         247.0           Sacked/Yards Lost         223         8/50           Gross Yards         887         791           Attempts/Completions         166.7         9/46           Pct. of Completion         67.0%         72.3%           Had Intercepted         0         2           PUNTS/AVERAGE         5/41.2         10/46.6           PUNT RETURN/AVG.         3/2.0         1/14.0           KICKOFF RETURN/AVG.         2/13.5         0/0.0           PUNT RETURN/AVG.         2/13.6         6/26.2           NITRECEPTION RETURN/AVG.         2/13.6         0           PUND CSALL LOST         1/0         3/1           TOUCHDOWNS         16/13         20/173           Pushing         4         30           Returns         1         0           Returns         1         0           EXTRA POINTS/ATTEMPTS         13/3         7/7           TWO POINT CONVERSION/ATTEMPTS         7/7         4/5			63						
Avg. Per Game         288.0         247.0           Sacked/Yards Lost         223         8/50           Gross Vards         8/87         791           Attempts/Completions         106/71         9/4/68           Pet of Completion         67.0%         72.3%           Had Intercepted         0         2           PUNTS/AVERAGE         5/41.2         10/46.6           PUNT S/AVERAGE         3/2.0         1/14.0           KICKOFF FIETURIA/UG.         5/16.4         6/28.2           INTERCEPTION NETURIA/VG.         2/1.5         0/0.0           PENALTIES/YARDS         16/133         20/173           TOUCHDOWMS         14         10           Rushing         4         3           Passing         9         7           Returns         1         0           EXTRA POINTS/ATTEMPTS         13/13         7/7           TWO POINT CONVERSION/ATT.         1/1         3/3									
Sacked/Yards Lost         2/23         8/50           Gross Yards         8/7         791           Attempts/Completions         106/71         94/68           Pct. of Completion         67.0%         72.3%           Hatd Intercepted         0         2           PUNTS/AVERAGE         5/41.2         10/46.6           Net Punting Average         38.4         460           PUNT RETURN/AVG.         3/2.0         1/14.0           INTERCEPTION RETURN/AVG.         2/1.5         0/0.0           PENALIDSYT         1/0         3/1           TOUCHDOWNS         14         10           Rushing         4         30           Passing         9         7           Returns         1         0           EXTRA POINTS/ATTEMPTS         13/13         7/7           TWO POINT CONVERSION/ATT.         1/1         3/3									
Gross Yards         887         791           Attempts/Completions         106/71         94/68           Pet. of Completion         67.0%         72.3%           Had Intercepted         0         2           PUNTS/AVERAGE         5/41.2         1046.6           PUNT RETURN/NG.         32.0         1/14.0           KtkOCFF RETURN/NG.         5/16.4         628.2           INTERCEPTION RETURN/NG.         5/16.4         628.2           PENALTIES/YARDS         16/13.3         20/17.3           FUMBLES/BALL LOST         1/0         3/1           TOUCHDOWNS         1         0           Rushing         4         3           Passing         9         7           Returns         1         0           EXTRA POINTS/ATTEMPTS         13/13         7/7           TWO POINT CONVERSION/ATT.         1/1         33									
Attempts/Completions         106/71         94/63           Pct. of Completion         67.0%         72.3%           PUNT Sch Intercepted         0         2           PUNT Sch Intercepted         38.4         46.0           Net Punting Average         38.4         46.0           PUNT RETURN/AG.         37.0         1/14.0           KICKOFF RETURN/AG.         5/16.4         6/28.2           INTERCEPTION RETURN/AG.         2/1.5         0/0.0           PENALIDSY         1/0         3/1           TOUCHDOWNS         14         10           Rushing         4         30           Passing         9         7           Returns         1         0           EXTRA POINTS/ATTEMPTS         13/13         7/7           TWO POINT CONVERSION/ATT.         1/1         3/3	Sacked/Yards Lost	2/23	8/50						
Pet. of Completion         67.0%         72.3%           Had Intercepted         0         2           PUNTS/AVERAGE         5/12.         1046.           Net Punting Average         38.4         46.0           PUNT RETURN/AVG.         3/2.0         1/14.0           KICKOFF RETURN/AVG.         5/16.4         6/26.3           PUNT RETURN/AVG.         2/1.5         0/0.0           PENALTIES/YARDS         16/133         20/173           FUMBLES/GALL LOST         1/0         3/1           TOUCHOWNS         14         10           Rushing         4         3           Passing         9         7           Returns         1         0           EXTRA POINTS/ATTEMPTS         13/13         7/7           TWO POINT CONVERSION/ATT.         1/1         3/3									
Had Intercepted         0         2           PUNTS/AVERAGE         5/41.2         10/46.6           Net Punting Average         38.4         46.0           PUNT STURN/AVG.         3/2.0         11/4.0           KICKOFF RETURN/AVG.         5/16.4         628.2           INTERCEPTION NETURN/AVG.         2/1.5         0/0.0           PENALTIES/YARDS         16/133         20/173           FUMBLES/RALL LOST         1/0         3/1           TOUCHDOWNS         14         10           Rushing         4         3           Passing         9         7           Returns         1         0           EXTRA POINTS/ATTEMPTS         13/13         7/7           TWO POINT CONVERSION/ATT.         1/1         3/3	Attempts/Completions	106/71	94/68						
PUNTS/AVERAGE         5/41.2         10/46.5           Net Punting Average         38.4         46.0           NUTR FCTURN/AVG.         3/2.0         1/14.0           KICKOFF RETURN/AVG.         5/16.4         6/28.2           INTERCEPTION RETURN/AVG.         2/1.5         0/0.0           PENALTIES//ARDDS         16/03.3         20/17.3           FUMBLES/BALL LOST         1/0         3/1           TOUCHOWNS         14         10           Rushing         4         3           Passing         9         7           Returns         1         0           EVTRA POINTS/ATTEMPTS         13/13         7/7           TWO POINT CONVERSION/ATT.         1/1         3/3           FILE LOG GALS/ATTEMPTS         7/7         4/5	Pct. of Completion	67.0%	72.3%						
Net Punting Average         38.4         46.0           PUNT RETURN/NG.         3/2.0         1/14.0           KICKOFF RETURN/NG.         5/16.4         6/28.2           INTERCEPTION RETURN/NG.         2/1.5         0/0.0           PENALTIES/NARDS         16/133         20/173           FUMBLES/BALL LOST         1/0         3/1           TOUCHDOWNS         14         10           Rushing         4         3           Passing         9         7           Returns         1         0           EXTRA POINTS/ATTEMPTS         13/13         7/7           TWO POINT CONVERSION/ATT.         1/1         3/3           FILD GOALS/ATTEMPTS         7/7         4/5									
PUNT RETURN/AVG.         3/2.0         1/14.0           KICKOFF RETURN/AVG.         5/16.4         6/28.2           INTERCEPTION RETURN/AVG.         2/1.5         0/0.0           PENALTES/YARDS         16/133         20/173           TOUCHDOWNS         14         10           Rushing         4         3           Passing         9         7           Returns         1         0           EXTRA POINTS/ATTEMPTS         13/13         7/7           TWO POINT CONVERSION/ATT.         1/1         3/3           FIELD GOALS/ATTEMPTS         7/7         4/5		-,							
KICKOFF RETURN/AVG.         5/16.4         6/28.2           INTERCEPTION RETURN/AVG.         2/1.5         0/0.0           PENALTES/YADS         16/33         20/173           FUMBLES/RALL LOST         1/0         3/1           TOUCHDOWNS         14         10           Passing         9         7           Returns         1         0           EXTRA POINTS/ATTEMPTS         13/13         7/7           TWO POINT CONVERSION/ATT.         1/1         3/3           FILD GOALS/ATTEMPTS         7/7         4/5									
INTERCEPTION RETURN/AVG.         2/1.5         00.0           PENALTIES/YARDS         16/133         20/173           PUNDLES/RALL LOST         1/0         3/1           TOUCHDOWNS         14         10           Rushing         4         3           Passing         9         7           Returns         1         0           EXTRA POINTS/ATTEMPTS         13/13         7/7           TWO POINT CONVERSION/ATT.         1/1         3/3           FIELD GOALS/ATTEMPTS         7/7         4/5		3/2.0							
PENALTIES/YARDS         16/133         20/173           FUMBLES/BALL LOST         1/0         3/1           TOUCHOWNS         1/4         10           Rushing         4         3           Passing         9         7           Returns         1         0           EXTRA POINTS/ATTEMPTS         13/13         7/7           TWO POINT CONVERSION/ATT.         1/1         3/3           FIELD GOALS/ATTEMPTS         7/7         4/5									
FUMBLES/BALL LOST         1/0         3/1           TOUCHDOWNS         14         10           Rushing         4         3           Passing         9         7           Returns         1         0           EXTRA POINTS/ATTEMPTS         13/13         7/7           TWO POINT CONVERSION/ATT.         1/1         3/3           FIELD GOALS/ATTEMPTS         7/7         4/5									
TOUCHDOWNS         14         10           Rushing         4         3           Passing         9         7           Returns         1         0           EXTRA POINTS/ATTEMPTS         13/13         7/7           YWO POINT CONVERSION/ATT.         1/1         3/3           FIELD GOALS/ATTEMPTS         7/7         4/5									
Rushing         4         3           Passing         9         7           Returns         1         0           EXTRA POINTS/ATTEMPTS         13/13         7/7           TWO POINT CONVERSION/ATT.         1/1         3/3           FIELD GOALS/ATTEMPTS         7/7         4/5	FUMBLES/BALL LOST	1/0	3/1						
Passing         9         7           Returns         10           EXTRA POINTS,ATTEMPTS         13/13         7/7           TWO POINT CONVERSION/ATT.         1/1         3/3           FIELD GOALS/ATTEMPTS         7/7         4/5			10						
Returns         1         0           EXTRA POINTS/ATTEMPTS         13/13         7/7           Yub POINT CONVERSION/ATT.         1/1         3/3           FIELD GOALS/ATTEMPTS         7/7         4/5			-						
EXTRA POINTS/ATTEMPTS         13/13         7/7           TWO POINT CONVERSION/ATT.         1/1         3/3           FIELD GOALS/ATTEMPTS         7/7         4/5									
TWO POINT CONVERSION/ATT.         1/1         3/3           FIELD GOALS/ATTEMPTS         7/7         4/5			-						
FIELD GOALS/ATTEMPTS 7/7 4/5									
AVG. TIME OF POSSESSION 35:54 24:06		7/7							
	AVG. TIME OF POSSESSION	35:54	24:06						

SCORE BY PERIODS		<b>U</b> 1		12	U3	<b>U</b> 4		UI	PIS
TEAM		9	4	43	38	32		0	122
OPPONENTS		28		13	10	34		0	85
SCORING	TD	RU	PA	RT	K-PAT	FG	2PT	S	PTS
M. Crosby	0	0	0	0	13/13	7/7	0	0	34
A. Jones	5	4	1	0	0/0	0/0	0	0	30
D. Adams	2	0	2	0	0/0	0/0	0	0	12
A. Lazard	2	0	2	0	0/0	0/0	0	0	12
R. Tonyan	2	0	2	0	0/0	0/0	0	0	12
M. Lewis	1	0	1	0	0/0	0/0	0	0	6
C. Sullivan	1	0	0	1	0/0	0/0	0	0	6
M. Valdes-Scantling	1	0	1	0	0/0	0/0	0	0	6
J. Alexander	0	0	0	0	0/0	0/0	0	1	2
J. Williams	0	0	0	0	0/0	0/0	1	0	2
TEAM	14	4	9	1	13/13	7/7	1	1	122
OPPONENTS	10	3	7	0	7/7	4/5	3	0	85

<u>MBER 27, 2020</u>								
RUSHING	NO.		DS	AVG		LONG		TD
A. Jones	50		03	6.1		75t		4
J. Williams	21		8	4.7		18		0
T. Ervin	4		3	10.8		21		0
A. Dillon	7 5		1 6	4.4 5.2		12 13		0
A. Rodgers A. Lazard	2		7	0.2 8.5		19		0
A. Lazaro T. Boyle	4		3	0.0 -0.8		0		0
TEAM	93		15	5.5		75t		4
OPPONENTS	63		45	5.5		49		4
RECEIVING	TAR	NO.	YDS	A	VG	LONG		TD
D. Adams	20	17	192	1	1.3	40		2
A. Lazard	17	13	254	1	9.5	72		2
A. Jones	18	10	95	9	9.5	30		1
M. Valdes-Scantling	17	8	165		0.6	45t		1
R. Tonyan	8	7	75		0.7	16		2
J. Williams	5	5	24		4.8	15		0
T. Ervin	4	4	18		4.5	6		0
J. Sternberger	5	3	36		2.0	23		0
M. Lewis	3	2	22		1.0	18t		1
J. Deguara	2	1	12		2.0	12		0
A. Rodgers	1	1	-6 0		6.0 ).0	-6 0		0
D. Shepherd TEAM	101	71	887		2.5	72		0
OPPONENTS	90	68	791		2.5 1.6	72 52t		9
			-		1.0			
INTERCEPTIONS	NO.		DS	AVG		LONG		TD
C. Sullivan	1		7 4	7.0 -4.0		7t -4		1
J. Alexander TEAM	2		3	-4.0		-4 7t		0
FUMBLES	-		-	-				
	FUM 1		LST 0	FF 0		REC 0		TD
A. Jones TEAM	1		0	0		0		0
	4		1	0		0		0
OPPONENTS	4			U		U		
PUNTING								В
	NO.	YDS	AVG	NET	TB	IN	LG	
J. Scott	5	206	41.2	38.4	0	4	54	0
J. Scott TEAM	5 5	206 206	41.2 41.2	38.4 38.4	0	4	54 54	0
J. Scott TEAM OPPONENTS	5 5 10	206 206 466	41.2 41.2 46.6	38.4 38.4 46.0	0 0 0	4 4 3	54 54 67	0
J. Scott TEAM OPPONENTS PUNT RETURNS	5 5 10 RET	206 206 466 FC	41.2 41.2 46.6 YDS	38.4 38.4 46.0	0 0 0 VG	4 4 3 LONG	54 54 67	0 0 TD
J. Scott TEAM OPPONENTS PUNT RETURNS J. Jackson	5 5 10 <u>RET</u> 1	206 206 466 FC 0	41.2 41.2 46.6 YDS 6	38.4 38.4 46.0 A	0 0 0 VG 5.0	4 4 3 LONG 6	54 54 67	0 0 <b>TD</b> 0
J. Scott TEAM OPPONENTS PUNT RETURNS J. Jackson T. Ervin	5 5 10 <u>RET</u> 1 2	206 206 466 FC 0 6	41.2 41.2 46.6 YDS 6 0	38.4 38.4 46.0 A	0 0 0 VG 5.0 1.0	4 4 3 LONG 6 0	54 54 67	0 0 TD 0 0
J. Scott TEAM OPPONENTS PUNT RETURNS J. Jackson T. Ervin TEAM	5 5 10 RET 1 2 3	206 206 466 FC 0 6 6	41.2 41.2 46.6 YDS 6 0 6	38.4 38.4 46.0 A 6 0 2	0 0 0 VG 5.0 1.0	4 4 3 LONG 6 0 6	54 54 67	0 0 TD 0 0
J. Scott TEAM OPPONENTS PUNT RETURNS J. Jackson T. Ervin TEAM OPPONENTS	5 5 10 <u>RET</u> 1 2 3 1	206 206 466 FC 0 6 6 0	41.2 41.2 46.6 YDS 6 0 6 14	38.4 38.4 46.0 A 6 0 2 1	0 0 0 VG 5.0 1.0	4 4 3 LONG 6 0 6 14	54 54 67	0 0 TD 0 0 0
J. Scott TEAM OPPONENTS J. Jackson T. Ervin TEAM OPPONENTS KICKOFF RETURNS	5 5 10 <u>RET</u> 1 2 3 1 NO.	206 206 466 FC 0 6 6 6 0 7	41.2 41.2 46.6 YDS 6 0 6 0 6 14	38.4 38.4 46.0 A 6 0 2 1 4 AVG	0 0 0 VG 5.0 1.0	4 4 3 LONG 6 0 6 14 LONG	54 54 67	0 0 TD 0 0 0 0 TD
J. Scott TEAM OPPONENTS PUNT RETURNS J. Jackson T. Ervin TEAM OPPONENTS KICKOFF RETURNS T. Ervin	5 5 10 <u>RET</u> 1 2 3 1 1 <u>NO.</u> 5	206 206 466 FC 0 6 6 6 0 7 1 8	41.2 41.2 46.6 YDS 6 0 6 14 DS 2	38.4 38.4 46.0 A 6 0 2 1 4 AVG 16.4	0 0 0 VG 5.0 1.0	4 4 3 <b>LONG</b> 6 0 6 14 <b>LONG</b> 19	54 54 67	0 0 0 0 0 0 0 0 0 0 0 0
J. Scott TEAM OPPONENTS PUNT RETURNS J. Jackson T. Ervin TEAM OPPONENTS KICKOFF RETURNS T. Ervin TEAM	5 5 10 <b>RET</b> 1 2 3 1 1 <b>NO.</b> 5 5	206 206 466 0 6 6 0 ¥1 8 8 8	41.2 41.2 46.6 YDS 6 0 6 14 0 S 2 2 2	38.4 38.4 46.0 A 6 0 2 1 4 AVG 16.4 16.4	0 0 0 VG 5.0 1.0	4 4 3 <b>LONG</b> 6 0 6 14 14 19 19	54 54 67	0 0 0 0 0 0 0 0 0 0 0 0
J. Scott TEAM OPPONENTS PUNT RETURNS J. Jackson T. Ervin TEAM OPPONENTS KICKOFF RETURNS T. Ervin TEAM OPPONENTS	5 5 10 <b>RET</b> 1 2 3 1 <b>NO.</b> 5 5 6	206 206 466 0 6 6 6 0 7 1 8 8 8 8	41.2 41.2 46.6 708 6 0 6 14 05 22 22 59	38.4 38.4 46.0 A 6 0 2 1 <sup>4</sup> AVG 16.4 16.4 28.2	0 0 0 VG 5.0 1.0	4 4 3 6 0 6 14 14 19 19 38	54 54 67	0 0 0 0 0 0 0 0 0 0 0 0 0
J. Scott TEAM OPPONENTS PUNT RETURNS J. Jackson T. Ervin TEAM OPPONENTS KICKOFF RETURNS T. Ervin TEAM OPPONENTS FIELD GOALS	5 5 10 RET 1 2 3 1 2 3 1 NO. 5 5 6 4 1-19	206 206 466 0 6 6 6 0 YI 8 8 8 8 11 20	41.2 41.2 46.6 708 6 0 6 14 05 22 22 59 -29	38.4 38.4 46.0 A 6 0 2 1 4 AVG 16.4 16.4 16.4 28.2 30-39	0 0 0 VG 5.0 1.0	4 4 3 <b>LONG</b> 6 0 6 14 19 19 19 38 40-49	54 54 67	0 0 TD 0 0 0 0 0 0 0 0 0 0 0 0 0 0 0
J. Scott TEAM OPPONENTS PUNT RETURNS J. Jackson T. Ervin TEAM OPPONENTS KICKOFF RETURNS T. Ervin TEAM OPPONENTS FIELD GOALS M. Crosby	5 5 10 RET 1 2 3 1 2 3 1 NO. 5 5 6 4 1-19 0/0	206 206 466 0 6 6 0 ¥ 1 8 8 8 8 1 1 20 0 0	41.2 41.2 46.6 YDS 6 0 6 14 DS 22 22 59 -29 /0	38.4 38.4 46.0 A 6 0 2 1 4 AVG 16.4 16.4 16.4 28.2 30-39 3/3	0 0 0 VG 5.0 1.0	4 4 3 LONG 6 0 6 14 19 19 38 40-49 3/3	54 54 67	0 0 TD 0 0 0 0 0 0 0 0 0 0 0 0 0 0 0 0 0
J. Scott TEAM OPPONENTS PUNT RETURNS J. Jackson T. Ervin TEAM OPPONENTS KICKOFF RETURNS T. Ervin TEAM OPPONENTS FIELD GOALS	5 5 10 RET 1 2 3 1 2 3 1 NO. 5 5 6 4 1-19	206 206 466 6 6 6 0 YI 8 8 8 8 11 20 0 0	41.2 41.2 46.6 708 6 0 6 14 05 22 22 59 -29	38.4 38.4 46.0 A 6 0 2 1 4 AVG 16.4 16.4 16.4 28.2 30-39	0 0 0 VG 5.0 1.0	4 4 3 <b>LONG</b> 6 0 6 14 19 19 19 38 40-49	54 54 67	0 0 TD 0 0 0 0 TD 0 0 0 0 50+

M. Crosby: (31G, 43G) (43G, 35G) (52G, 33G, 49G) OPP: (35G) (57WR) (45G, 35G, 34G)

#### 2-Pt Conv: J. Williams 1, TM 1-1, OPP 3-3

PASSING	ATT	CMP	YDS	CMP%	YDS/ATT	TD	TD%	INT	INT%	LONG	SACK/	LOST	RATING
A. Rodgers	106	71	887	67.0	8.4	9	8.5	0	0.0	72	2/	23	121.1
TEAM	106	71	887	67.0	8.4	9	8.5	0	0.0	72	2/	23	121.1
OPPONENTS	94	68	791	72.3	8.4	7	7.4	2	2.1	52t	8/	50	113.4

### **DEFENSIVE STATS**

#### 2020 REGULAR SEASON GREEN BAY PACKERS DEFENSIVE STATS (THROUGH WEEK 3)

			(111)	поовп	WEER J					
PLAYER	SOLO	ASST.	TOTAL	TFL	SACKS/YDS.	PR	FR	FF	INT./YDS.	PD
C. Kirksey	19	8	27	0	0.0/0.0	0	0	0	0/0	0
K. Barnes	8	9	17	2	0.0/0.0	0	0	0	0/0	0
D. Savage	10	6	16	0	0.0/0.0	0	0	0	0/0	0
K. King	10	3	13	0	0.0/0.0	0	0	0	0/0	0
J. Alexander	10	2	12	2	1.0/4.0	1	0	0	1/-4	2
A. Amos	7	3	10	0	0.0/0.0	0	0	0	0/0	0
T. Summers	6	3	9	0	0.0/0.0	0	0	0	0/0	0
Z. Smith	6	2	8	2	2.0/17.0	3	1	1	0/0	0
R. Gary	3	4	7	1	1.5/12.5	4	0	0	0/0	0
W. Redmond	5	1	6	0	0.0/0.0	1	0	0	0/0	1
P. Smith	3	3	6	0	0.5/2.5	1	0	0	0/0	0
C. Sullivan	4	1	5	0	0.0/0.0	0	0	0	1/7	2
K. Keke	4	0	4	1	2.0/13.0	2	0	1	0/0	1
R. Greene	2	1	3	0	0.0/0.0	0	0	0	0/0	0
O. Burks	2	0	2	0	0.0/0.0	0	0	0	0/0	0
V. Scott	2	0	2	1	1.0/1.0	1	0	0	0/0	0
K. Clark	1	1	2	0	0.0/0.0	0	0	0	0/0	0
D. Lowry	1	1	2	0	0.0/0.0	0	0	0	0/0	0
M. Adams	0	2	2	0	0.0/0.0	0	0	0	0/0	0
T. Lancaster	0	2	2	0	0.0/0.0	0	0	0	0/0	0
J. Garvin	1	0	1	0	0.0/0.0	0	0	0	0/0	0
J. Jackson	0	0	0	0	0.0/0.0	0	0	0	0/0	1
B. Winn	0	0	0	0	0.0/0.0	0	0	0	0/0	1
TOTALS	104	52	156	9	8.0/50.0	13	1	2	2/3	8
			DEF	ENSIVE	SCORES					

INT (1) (8:37) M.Stafford pass short left intended for D.Amendola INTERCEPTED by C.Sullivan at DET 7. C.Sullivan for 7 yards. vs. DET (09/20/20)

#### FR (0)

Safety (1) (11:43) K.Cousins sacked in End Zone for -4 yards, SAFETY (J.Alexander). @ MIN (09/13/20) SPECIAL TEAMS BIG PLAYS

FR (0)

Regular Season defensive and special teams statistics are based on press box statistics.

### SPECIAL TEAMS STATS

	2020	REGUI	AR SEASO	IN SPECIAL TEAI	NS STATS			
PLAYER	TACKLES	SOLO	ASSISTS	FOR FUMBLES	FUMBLE REC	BLKD FG	<b>BLKD PAT</b>	<b>BLKD PUNT</b>
Krys Barnes	2	2	0	0	0	0	0	0
Oren Burks	2	2	0	1	0	0	0	0
Will Redmond	2	1	1	0	0	0	0	0
Vernon Scott	2	2	0	0	0	0	0	0
Ka'dar Hollman	1	0	1	0	0	0	0	0
2020 TOTALS	9	7	2	1	0	0	0	0
OPPONENTS	10	6	4	0	1	0	0	0

### **OPPONENT STATS**

#### ATLANTA FALCONS / REGULAR SEASON WEEK 3 / THROUGH SUNDAY, SEPTEMBER 27, 2020

WON 0, LOST 3					QUINN (3 GAN Winstoi	IES) / KEVI I (3 games
09/13 09/20 09/27	L (	25-38 39-40 26-30	Seatti at Da Chica	las		21,708
03/21				5.		
		2020 1	EAM STAT	STICS	ATL	OPP.
FIRST DOWNS					72	79
Rush	nina				15	23
Pass					51	49
Pena					6	7
		n-Made/Att			19/44	14/37
		n Efficiencv			43.2%	37.8%
Four	th Dov	wn-Made/At	t		2/6	2/5
Four	th Do	wn Efficienc	v		33.3%	40.0%
TOTAL NET YARDS					1,257	1,390
Avg.	Per G	ame			419.0	463.3
Total	I Plays	6			214	217
Avg.	Per P	lay			5.9	6.4
NET YARDS RUSHI	NG				329	339
Avg.	Per G	ame			109.7	113.0
Total	l Rush	ies			80	76
Avg.	Per R	ush			4.1	4.5
NET YARDS PASSI					928	1,051
	Per G				309.3	350.3
		rds Lost			5/33	6/37
	is Yarı				961	1,088
		Completions			129/80	135/94
		mpletion			62.0%	69.6%
	Interc	epted			2	2
PUNTS/AVERAGE					12/40.9	9/49.9
		g Average			38.9	45.4
PUNT RETURN/AVG					4/10.0	3/8.0
KICKOFF RETURN/					5/17.6	
INTERCEPTION RET		AVG.			2/11.5	2/0.5
PENALTIES/YARDS					21/198	23/201
FUMBLES/BALL LO	51				1/1	7/3
TOUCHDOWNS					10	14
Rush Pass					3	5 9
Pass Retu					0	9
EXTRA POINTS/ATT					6/8	12/12
TWO POINT CONVE					0/8 0/2	0/2
FIELD GOALS/ATTE					8/9	4/5
AVG. TIME OF POS					29:28	30:32
SCORE BY PERIOD	\$	01	02	03	04	OT P1
TEAM	•	29	28	10	23	
OPPONENTS		29 17	28 17	28	23 46	0 10

K-PAT

6/8 8/9

0/0 0/0 0/0

0/0

6/8 8/9

12/12 4/5

RUSHING	NO.	YDS		AVG		LONG		TD
T. Gurley II	49	197		4.0		16		2
B. Hill	15	84		5.6		35t		1
I. Smith	6	24		4.0		9		0
M. Ryan	6	14		2.3		5		0
C. Ridlev	2	6		3.0		7		0
K. Smith	1	2		2.0		2		0
S. Neasman	1	2		2.0		2		0
TEAM	80	329	1	4.1		35t		3
OPPONENTS	76	339		4.5		45		5
RECEIVING	TAR	NO.	YDS		AVG	LON	3	TD
C. Ridlev	35	21	349	1	16.6	63		4
R. Gage	24	17	186	1	10.9	24		1
J. Jones	16	11	181	1	16.5	44		0
H. Hurst	16	9	111	1	12.3	42t		2
O. Zaccheaus	7	5	51		10.2	13		ō
B. Hill	7	5	41		8.2	22		Ō
B. Powell	4	3	27		9.0	13		ő
L. Stocker	2	1	6		6.0	6		ő
K. Smith	3	2	4		2.0	3		0
T. Gurley II	7	3	3		1.0	2		0
I. Smith	5	3	2		0.7	2		0
TEAM	126	80	961		12.0	63		7
OPPONENTS	120	94	1,088		12.0	58		9
	-							-
INTERCEPTIONS B. Wreh-Wilson	NO. 1	YDS 23		AVG 23.0		LONG 23		<b>TD</b> 0
	1	23		23.0		23		
D. Dennard	2							0
TEAM	2	23		11.5		23		0
OPPONENTS	2	1		0.5		1		0
FUMBLES	FUM	L	ST	FF		REC		TD
FUMBLES S. Neasman	FUM 1	L	ST I	FF 0		REC 0		TD 0
FUMBLES S. Neasman TEAM	FUM 1 1	LS	ST I	<b>FF</b> 0 <b>0</b>		<b>REC</b> 0 0		TD O O
FUMBLES S. Neasman	FUM 1	L	ST I	FF 0		REC 0		TD 0
FUMBLES S. Neasman TEAM OPPONENTS PUNTING	FUM 1 1 7 NO.	LS 1 S YDS /	ST I I B AVG	FF 0 0 0 NET	ТВ	REC 0 0 3 IN	LG	TD 0 0 0 0 8
FUMBLES S. Neasman TEAM OPPONENTS	FUM 1 1 7 NO. 12	LS 1 1 1 1 1 1 1 1 1 1 1 1 1 1 1 1 1 1 1	ST I I S AVG I0.9 3	FF 0 0 0 0 NET 38.9	0	REC 0 0 3 1N 3	55	0 0 0
FUMBLES S. Neasman TEAM OPPONENTS PUNTING	FUM 1 1 7 NO. 12 12	LS 1 1 3 <b>YDS</b> 491 491 491	ST I I S AVG I0.9 3	FF 0 0 0 NET		REC 0 0 3 1N 3 3	55 55	TD 0 0 0 0 8
FUMBLES S. Neasman TEAM OPPONENTS PUNTING S. Hofrichter	FUM 1 1 7 NO. 12	LS 1 1 3 <b>YDS</b> 4 491 4 491 4	ST 1 1 3 1 10.9 10.9 10.9	FF 0 0 0 0 NET 38.9	0	REC 0 0 3 1N 3	55	TD 0 0 0 0 8 0
FUMBLES S. Neasman TEAM OPPONENTS PUNTING S. Hofrichter TEAM	FUM 1 1 7 NO. 12 12	LS 1 1 3 <b>YDS</b> 4 491 4 491 4	ST 1 1 3 1 10.9 10.9 10.9	FF 0 0 0 0 NET 38.9 38.9 38.9	0	REC 0 0 3 1N 3 3	55 55 64	TD 0 0 0 0 0 8 0 0
FUMBLES S. Neasman TEAM OPPONENTS PUNTING S. Hofrichter TEAM OPPONENTS	FUM 1 1 7 NO. 12 12 12 9	VDS // 491 4 449 4	ST 1 3 10.9 10.9 10.9 19.9	FF 0 0 0 0 NET 38.9 38.9 38.9 45.4	0 0 0	REC 0 0 3 1N 3 3 3 3	55 55 64	TD 0 0 0 0 0 0 0 0
FUMBLES S. Neasman TEAM OPPONENTS PUNTING S. Hofrichter TEAM OPPONENTS PUNT RETURNS	FUM 1 1 7 NO. 12 12 12 9 RET	VDS // 491 // 449 // FC	ST 1 1 3 10.9 10.9 10.9 10.9 19.9 4	FF 0 0 0 0 NET 38.9 38.9 38.9 45.4	0 0 0 VG	REC 0 0 3 1N 3 3 3 3 1 0 0 0 0 3 10 0 0 0 3 10 0 0 0	55 55 64	TD 0 0 0 0 0 0 0 0 0 0 0 0 0
FUMBLES S. Neasman TEAM OPPONENTS PUNTING S. Hofrichter TEAM OPPONENTS PUNT RETURNS B. Powell	FUM 1 1 7 NO. 12 12 12 9 <b>RET</b> 4	491 4 491 4 491 4 491 4 491 4 491 4	ST I I I I I I I I I I I I I I I I I I I	FF 0 0 0 0 NET 38.9 38.9 38.9 45.4 45.4	0 0 0 VG 0.0	REC 0 0 3 1N 3 3 3 3 10000 14	55 55 64	TD 0 0 0 0 0 0 0 0 0 0 0 0 0 0 0 0 0
FUMBLES S. Neasman TEAM OPPONENTS PUNTING S. Hofrichter TEAM OPPONENTS PUNT RETURNS B. Powell TEAM OPPONENTS	FUM 1 1 7 NO. 12 12 9 RET 4 4 3	LS           1	ST 1 10.9 10.9 19.9 40 40 40 40 24	FF 0 0 0 NET 38.9 38.9 45.4 1 1 1 1 1 8	0 0 0 0 0 0.0 0.0 0.0 8.0	REC 0 3 1N 3 3 3 3 10 14 14 14 15	55 55 64	TD 0 0 0 0 0 0 0 0 0 0 0 0 0 0 0 0 0 0 0
FUMBLES S. Neasman TEAM OPPONENTS PUNTING S. Hofrichter TEAM OPPONENTS PUNT RETURNS B. Powell TEAM OPPONENTS KICKOFF RETURNS	FUM 1 1 7 NO. 12 12 9 RET 4 4 4 3 NO.	LS           1           1           491           491           4491           4491           4491           4491           4491           4491           4491           4491           7           YDS           YDS	ST I I S S S S S S S S S S S S S	FF 0 0 0 NET 38.9 38.9 45.4 A 1 1 1 1 8 8 8 8 9 4 5.4	0 0 0 0 0 0.0 0.0 0.0 8.0	REC 0 0 3 1N 3 3 3 3 3 14 14 14 15 LONG	55 55 64	TD 0 0 0 0 0 0 0 0 0 0 0 0 0 0 0 0 0 0 0
FUMBLES S. Neasman TEAM OPPONENTS PUNTING S. Hotrichter TEAM OPPONENTS PUNT RETURNS B. POwell TEAM OPPONENTS KICKOFF RETURNS B. Powell B. Powell	FUM 1 1 7 NO. 12 12 9 RET 4 4 3 NO. 5	LS           1           3           491           491           491           449           449           449           4           7           YDS           88	ST I I S S S S S S S S S S S S S	FF 0 0 0 NET 38.9 15.4 11 11 8 8 AVG 17.6	0 0 0 0 0 0.0 0.0 0.0 8.0	REC 0 0 3 1N 3 3 3 3 3 4 14 14 14 15 LONG 25	55 55 64	TD 0 0 0 0 0 0 0 0 0 0 0 0 0 0 0 0 0 0 0
FUMBLES S. Neasman TEAM OPPONENTS PUNTING S. Hofrichter TEAM OPPONENTS PUNT RETURNS B. Powell TEAM OPPONENTS KICKOFF RETURNS	FUM 1 1 7 NO. 12 12 9 RET 4 4 4 3 NO.	LS           1           1           491           491           4491           4491           4491           4491           4491           4491           4491           4491           7           YDS           YDS	ST 1 1 1 1 1 3 1 1 1 3 1 1 1 1 3 1 1 1 3 1 1 1 1 3 1 1 1 3 1 1 1 3 1 1 1 3 1 1 1 3 1 1 1 3 1 1 1 3 1 1 1 3 1 1 1 1 1 1 1 1 1 1 1 1 1	FF 0 0 0 NET 38.9 38.9 45.4 A 1 1 1 1 8 8 AVG	0 0 0 0 0 0.0 0.0 0.0 8.0	REC 0 0 3 1N 3 3 3 3 3 14 14 14 15 LONG	55 55 64	TD 0 0 0 0 0 0 0 0 0 0 0 0 0 0 0 0 0 0 0
FUMBLES S. Neasman TEAM OPPONENTS PUNTING S. Hofrichter TEAM OPPONENTS B. Powell TEAM OPPONENTS KICKOFF RETURNS B. Powell TEAM OPPONENTS	FUM 1 1 7 NO. 12 12 9 RET 4 4 3 NO. 5 5 5 10	LS 1 1 1 2 2 2 2 2 2 4 9 4 4 9 4 4 4 4 9 4 4 4 9 4 4 9 4 4 9 4 4 9 4 4 9 4 4 9 4 4 9 4 4 9 4 4 9 4 4 9 4 4 9 4 4 9 4 4 9 4 4 9 4 4 9 4 4 9 4 4 9 4 4 4 4 9 4 4 4 9 4 4 4 4 4 4 4 4 4 4 4 4 4	ST I I I S VG I I S I I S I I S I S I I S I I S S I S S I S I S S I S S S S S S S S S S S S S	FF 0 0 0 88.9 38.9 45.4 1 1 1 1 8 8 4 5.4 1 1 1 8 8 17.6 17.6 17.6 24.0	0 0 0 0 0 0.0 0.0 0.0 8.0	REC 0 3 3 3 3 3 3 3 3 3 3 3 3 3 3 3 3 3 3	55 55 64	TD 0 0 0 0 0 0 0 0 0 0 0 0 0 0 0 0 0 0 0
FUMBLES S. Neasman TEAM OPPONENTS PUNTING S. Hofrichter TEAM OPPONENTS PUNT RETURNS B. Powell TEAM B. Powell TEAM B. Powell TEAM DOPPONENTS FIELD GOALS	FUM 1 1 7 NO. 12 12 9 RET 4 4 3 NO. 5 5 5 10	LS           1           1           1           1           1           1           2           YDS           491           491           491           491           491           491           4           4           4           4           4           4           4           4           7           YDS           88           88           240           20-2	ST I I I S VG I I S I I S I I S I S I I S I I S S I S S I S I S S I S S S S S S S S S S S S S	FF 0 0 0 NET 38.9 38.9 45.4 11 11 8 4 7.6 17.6 17.6 17.6 17.6 30-39	0 0 0 0 0 0.0 0.0 0.0 8.0	REC 0 0 3 IN 3 3 3 LONC 14 14 14 15 LONG 25 25 40 40-49	55 55 64	TD 0 0 0 0 0 0 0 0 0 0 0 0 0
FUMBLES S. Neasman TEAM OPPONENTS PUNTING S. Hoffichter TEAM OPPONENTS PUNT RETURNS B. Powell TEAM OPPONENTS KICKOFF RETURNS B. Powell TEAM OPPONENTS FIELD GOALS Y. Koo	FUM 1 1 7 NO. 12 12 9 RET 4 4 3 RET 4 3 NO. 5 5 5 5 10 1-19 0/0	YDS 4 491 4 491 4 491 4 449 4 FC 4 4 4 7 YDS 88 88 88 88 88 88 88 88 88 88 88 88 88	ST I I I S VG I I S I I S I I S I S I I S I I S S I S S I S I S S I S S S S S S S S S S S S S	FF 0 0 0 NET 38.9 38.9 38.9 45.4 11 11 8 8 4 7 6 17.6 17.6 24.0 8 0-39 2/2	0 0 0 0 0 0.0 0.0 0.0 8.0	REC 0 3 3 3 3 3 10 14 14 14 15 25 25 25 40 40-49 4/5	55 55 64	TD 0 0 0 0 0 0 0 0 0 0 0 0 0 0 0 0 0 0 0
FUMBLES S. Neasman TEAM OPPONENTS PUNTING S. Hofrichter TEAM OPPONENTS PUNT RETURNS B. Poweil TEAM OPPONENTS KECKOFF RETURNS B. Poweil TEAM OPPONENTS FIELD COALS Y. Koo TEAM	FUND 1 1 7 NO. 12 12 9 RET 4 4 4 3 NO. 5 5 10 1-19 0/0 0/0	LS           1           1           3           YDS           491           491           449           449           4           4           7           YDS           88           88           240           20-2           2/2           2/2	ST I I I S VG I I S I I S I I S I S I I S I I S S I S S I S I S S I S S S S S S S S S S S S S	FF 0 0 0 NET 338.9 388.9 388.9 388.9 388.9 45.4 11 8 4 11 7.6 17.6 24.0 2/2 2/2 2/2	0 0 0 0 0 0.0 0.0 0.0 8.0	REC           0           0           3           3           3           3           3           14           14           15           LONG           25           40           4/5           4/5	55 55 64	TD 0 0 0 0 0 0 0 0 0 0 0 0 0 0 0 0 0 0 0
FUMBLES S. Neasman TEAM OPPONENTS PUNTING S. Hoffichter TEAM OPPONENTS PUNT RETURNS B. Powell TEAM OPPONENTS KICKOFF RETURNS B. Powell TEAM OPPONENTS FIELD GOALS Y. Koo	Function           1           1           7           NO.           12           9           RET           4           3           NO.           5           5           10           12           9           RET           4           3           NO.           5           5           10           0/0           0/0           0/0           0/0	LS YDS 4 491 4 491 4 491 4 4 4 4 4 7 YDS 88 88 88 240 20-2 2/2 2/2 2/2 0/0	ST 1 1 1 3 3 3 10.9 10	FF 0 0 0 NET 38.9 38.9 38.9 38.9 45.4 11 8 4 11 8 4 17.6 17.6 17.6 24.0 2/2 2/2 2/2 2/2 2/2	0 0 0 0.0 0.0 0.0 0.0	REC 0 3 3 3 3 3 10 14 14 14 15 25 25 25 40 40-49 4/5	55 55 64	TD 0 0 0 0 0 0 0 0 0 0 0 0 0 0 0 0 0 0 0

G) (29G, 36G, 48) OPP: (42G) (33G, 46G) (46WL, 35G)

#### 2-Pt Conv: TM 0-2, OPP 0-2

**TD** 0 4 RU 0 0 2 0 PA RT

2 2

1

1

10 3 7 0

14 5 9 0

4 0 0 0/0 0/0

0

2 ō 0/0

1 Ó ō

0 0/0 0/0 0

0

1

SCORING

Y. Koo

C. Ridley

T. Gurley T. Gurley II H. Hurst R. Gage B. Hill

OPPONENTS

TEAM

PASSING	ATT	CMP	YDS	CMP%	YDS/ATT	TD	TD%	INT	INT%	LONG	SACK/	LOST	RATING
M. Ryan	128	80	961	62.5	7.5	7	5.5	2	1.6	63	5/	33	97.2
R. Gage	1	0	0	0.0	0.0	0	0.0	0	0.0	0	0/	0	39.6
TEAM	129	80	961	62.0	7.4	7	5.4	2	1.6	63	5/	33	96.4
OPPONENTS	135	94	1,088	69.6	8.1	9	6.7	2	1.5	58	6/	37	109.7

PTS

6

90

**2PT** 0 **S** 0

0 0 0

0 0

0 108

FG

0/0

### **OFFENSE - TEAM STATS - GAME-BY-GAME**

				2020	REGULA	R SEASO		ERS GAN	AE-BY-G		ENSE						
	09/13	09/20	09/27	10/05	10/18	10/25	11/01	11/05	11/15	11/22	11/29	12/06	12/13	12/20	12/27	01/03	
	@		@		@	@		@		@			@			@	
	MIN	DET	NO	ATL	TB	HOU	MIN	SF	JAX	IND	CHI	PHI	DET	CAR	TEN	CHI	Totals
FIRST DOWNS																	
Total	31	26	24														81
Rushing	11	9 13	6														26
Passing	17 3	13	14 4														44 11
Penalty	3	4	4														
THIRD DOWNS	11	12	11														34
Attempts Converted	6	6	5														17
Percentage	54.5%	50.0%	45.5%														50.0%
FOURTH DOWNS																	
Attempts	2	1	2														5
Converted	1	1	1														3
Percentage	50.0%	100.0%	50.0%														60.0%
TOT. OFFENSE																	
Net Yards	522	488	369														1,379
Plays	76	66	59														201
Avg./Play	6.9	7.4	6.3														6.9
RUSHING																	
Net Yards	158	259	98														515
Rush. Att.	32	35	26														93
Avg./Att.	4.9	7.4	3.8														5.5
PASSING																	
Net Yards	364	229 30	271 32														864 106
Attempts	44	30 18	32 21														106 71
Completions	32 0	0	0														1
Intercepted Gross Yards	364	240	283														887
Sacked	0.0	1.0	1.0														2.0
Yards Lost	0	11	12														23
ADVANCES																	-
Rushes	32	35	26														93
Completions	32	18	21														71
Totals	64	53	47														164
Total Drives	10	10	11														31
PENALTIES																	
Number	6	8	2														16
Yards	63	60	10														133
FUMBLES																	
Number	1	0	0														1
Lost	0	0	0														0
PUNTING																	
Net Yards	40	128	38														206
Punts	1	3	1														5
Net Avg.	40.0 40.0	42.7 42.7	24.0 38.0														40.0 41.2
Gross Avg.	40.0	42.7	38.0														41.2
SCORING Points	43	42	37														122
Q1	43	42	37														9
02	19	14	10														9 43
02	7	17	14														38
Q4	14	8	10														32
от	0	0	0														0
TD Rushing	1	2	1														4
TD Passing	4	2	3														9
TD KO Returns	0	0	0														0
TD Punt Returns	0	0	0														0
TD Sp. Teams	0	0	0														0
TD Def. Returns	0	1	0														1
FG Attempts	2 2	2 2	3 3														7
FG Made	2	2	3 0														1
Safety 2-Pt Attempts	0	1	0														1
2-Pt Attempts 2-Pt Made	0	1	0														1
TOP	41:16	34:46	31:40														35:54

### **DEFENSE - TEAM STATS - GAME-BY-GAME**

				2020	PECIII /	R SEAS			AE-RV-C		ENCE						
	09/13	09/20	09/27	10/05	10/18	10/25	11/01	11/05	11/15	11/22	11/29	12/06	12/13	12/20	12/27	01/03	
	@		@		@	@		@		@			@			@	
	MIN	DET	NO	ATL	TB	HOU	MIN	SF	JAX	IND	CHI	PHI	DET	CAR	TEN	CHI	Totals
FIRST DOWNS																	
Total	25	19	21														65
Rushing	10 12	8 10	5 14														23 36
Passing Penalty	3	1	2														6
THIRD DOWNS	0		2														
Attempts	6	12	11														29
Converted	3	6	5														14
Percentage	50.0%	50.0%	45.5%														48.3%
FOURTH DOWNS																	
Attempts	1	1	1														3
Converted	0	0	1														1
Percentage	0.0%	0.0%	100.0%														33.3%
TOT. OFFENSE																	
Net Yards	382	307	397														1,086
Plays	49	58	58														165
Avg./Play	7.8	5.3	6.8														6.6
RUSHING	104		100														945
Net Yards	134 22	89 21	122 20														345 63
Rush. Att.	6.1	4.2	20 6.1														63 5.5
Avg./Att.	0.1	4.2	0.1														0.0
PASSING Net Yards	248	218	275														741
Attempts	240	33	36														94
Completions	19	20	29														68
Intercepted	1	1	0														2
Gross Yards	259	244	288														791
Sacked	2.0	4.0	2.0														8.0
Yards Lost	11	26	13														50
ADVANCES																	
Rushes	22	21	20														63
Completions	19	20	29														68
Totals Total Drives	41 10	41 11	49 11														131 32
	10	- 11															32
PENALTIES Number	5	7	8														20
Yards	20	70	83														173
FUMBLES	20		00														
Number	0	0	3														3
Lost	0	0	1														1
PUNTING																	
Net Yards	80	271	115														466
Punts	2	5	3														10
Net Avg.	40.0	53.0	38.3														45.2
Gross Avg.	40.0	54.2	38.3														46.6
SCORING																	
Points	34	21	30														85
01	7 3	14 0	7 10														28 13
Q2 Q3	3	0	10														13 10
Q4	24	7	3														34
OT	0	0	0														0
TD Rushing	2	1	0 0														3
TD Passing	2	2	3														7
TD KO Returns	0	0	0														0
TD Punt Returns	0	0	0														0
TD Sp. Teams	0	0	0														0
TD Def. Returns	0	0	0														0
FG Attempts	1	1 0	3														5
FG Made	1	0	3 0														4 0
Safety 2-Pt Attempts	3	0	0														U 3
2-Pt Attempts 2-Pt Made	3	0	0														3
TOP	18:44	25:14	28:20														24:06
101		20.11	20.20														2

### SACKS / QB HITS / PASSES DEFENSED

### **2020 REGULAR SEASON**

				QUARTERBACK SACKS
DATE	OPPONENT	SACKS	YARDS	PLAYERS
09/13	at Minnesota	2.0	11	Jaire Alexander 1.0-4.0, Za'Darius Smith 1.0-7.0
09/20	Detroit	4.0	26	Rashan Gary 1.5-12.5, Vernon Scott 1.0-1.0, Za'Darius Smith 1.0-10.0, Preston Smith 0.5-2.5
09/27	at New Orleans	2.0	13	Kingsley Keke 2.0-13.0
10/05	Atlanta			**
10/18	at Tampa Bay			
10/25	at Houston			
11/01	Minnesota			
11/05	at San Francisco			
11/15	Jacksonville			
11/22	at Indianapolis			
11/29	Chicago			**
12/06	Philadelphia			
12/13	at Detroit			
12/20	Carolina			
12/27	Tennessee			**
01/03	at Chicago			
TOTAL	S	8.0	50	KINGSLEY KEKE 2.0-13.0, ZA'DARIUS SMITH 2.0-17.0, RASHAN GARY 1.5-12.5, VERNON SCOTT 1.0-1.0, Jaire Alexander 1.0-4.0, preston smith 0.5-2.5

			QUARTERBACK HITS
DATE	OPPONENT	QBH	PLAYERS
09/13	at Minnesota	4	Rashan Gary 2, Jaire Alexander 1, Za'Darius Smith 1
09/20	Detroit	7	Rashan Gary 2, Za'Darius Smith 2, Will Redmond 1, Vernon Scott 1, Preston Smith 1
09/27	at New Orleans	2	Kingsley Keke 2
10/05	Atlanta		
10/18	at Tampa Bay		
10/25	at Houston		
11/01	Minnesota		
11/05	at San Francisco		
11/15	Jacksonville		
11/22	at Indianapolis		
11/29	Chicago		
12/06	Philadelphia		
12/13	at Detroit		
12/20	Carolina		
12/27	Tennessee		
01/03	at Chicago		
TOTAL	S	13	RASHAN GARY 4, ZA'DARIUS SMITH 3, KINGSLEY KEKE 2, JAIRE ALEXANDER 1, WILL REDMOND 1, PRESTON Smith 1, vernon scott 1

	PASSES DEFENSED										
DATE	OPPONENT	PD	PLAYERS								
09/13	at Minnesota	1	Jaire Alexander 1								
09/20	Detroit	4	Chandon Sullivan 2, Josh Jackson 1, Will Redmond 1								
09/27	at New Orleans	3	Jaire Alexander 1, Kingsley Keke 1, Billy Winn 1								
10/05	Atlanta										
10/18	at Tampa Bay										
10/25	at Houston										
11/01	Minnesota		••								
11/05	at San Francisco										
11/15	Jacksonville										
11/22	at Indianapolis		••								
11/29	Chicago										
12/06	Philadelphia										
12/13	at Detroit		••								
12/20	Carolina										
12/27	Tennessee		••								
01/03	at Chicago										
TOTAL	S	8	JAIRE ALEXANDER 2, CHANDON SULLIVAN 2, JOSH JACKSON 1, WILL REDMOND 1, KINGSLEY KEKE 1, BILLY Winn 1								

### INTERCEPTIONS

INTERCEPTIONS		(AS OF SEP 30, 2020, 3:30 PM CDT)	2020 : REGULAR SEASON
PACKERS INTERCEPTIONS			
PLAYERS	TIMES	WHERE/WHEN	
Jaire Alexander	1	1 at Minnesota - (9/13)	
Chandon Sullivan	1	1 Detroit - (9/20)	
2020 TOTALS	2		

FUMBLES											
(AS OF SEP 30, 2020, 3:30 PM CDT) 2020 : REGULAR SEAS											
PLAYER	FUMBLES	LOST	OWN RECOVERED	OWN REC YARDS	FUMBLED GAMES						
Aaron Jones	1	0	0	0	0 - at Minnesota (9/13);						
2020 TOTALS	1	0	0	0	-						

## INDIVIDUAL GXG STATS: PUNTING

	2020 REGULAR SEASON INDIVIDUAL GAME-BY-GAME STATS															
PUNTI	NG:		<u>JK SCOTT</u>													
DATE	OPP.	NO.	YDS	AVG	ТВ	IN 20	LG	NET	BLK							
09/13	at Minnesota	1	40	40.0	0	1	40	40.0	0							
09/20	Detroit	3	128	42.7	0	3	54	42.7	0							
09/27	at New Orleans	1	38	38.0	0	0	38	24.0	0							
10/05	Atlanta															
10/18	at Tampa Bay															
10/25	at Houston															
11/01	Minnesota															
11/05	at San Francisco															
11/15	Jacksonville															
11/22	at Indianapolis															
11/29	Chicago															
12/06	Philadelphia															
12/13	at Detroit															
12/20	Carolina															
12/27	Tennessee															
01/03	at Chicago															
TOTAL	S	5	206	41.2	0	4	54	38.4	0							

### INDIVIDUAL GXG STATS: FIELD GOALS

	2020 REGULAR SEASON INDIVIDUAL GAME-BY-GAME STATS													
FIELD	GOALS:					MASON	CROSBY							
DATE	OPP.	0-19	20-29	30-39	40-49	50+	TOTAL	FGM	FGA	PCT	LG			
09/13	at Minnesota	0/0	0/0	1/1	1/1	0/0	2/2	2	2	100.0%	43			
09/20	Detroit	0/0	0/0	1/1	1/1	0/0	2/2	2	2	100.0%	43			
09/27	at New Orleans	0/0	0/0	1/1	1/1	1/1	3/3	3	3	100.0%	52			
10/05	Atlanta													
10/18	at Tampa Bay													
10/25	at Houston													
11/01	Minnesota													
11/05	at San Francisco													
11/15	Jacksonville													
11/22	at Indianapolis													
11/29	Chicago													
12/06	Philadelphia													
12/13	at Detroit													
12/20	Carolina													
12/27	Tennessee													
01/03	at Chicago													
TOTAL	S	0/0	0/0	3/3	3/3	1/1	7/7	7	7	100.0%	52			

### INDIVIDUAL GXG STATS: KICKOFF RETURNS

2020 REGULAR SEASON INDIVIDUAL GAME-BY-GAME STATS														
KICKOFF RETURN	IS:	TYLER ERVIN												
DATE OPP.	NO.	YDS	AVG	LG	FC	TD								
09/13 at Minnes	ota 1	18	18.0	18	0	0								
09/20 Detroit	2	34	17.0	19	0	0								
09/27 at New Or	leans 2	30	15.0	17	0	0								
10/05 Atlanta														
10/18 at Tampa	Bay													
10/25 at Housto	n													
11/01 Minnesota	1													
11/05 at San Fra	ncisco													
11/15 Jacksonvi	lle													
11/22 at Indiana	polis													
11/29 Chicago														
12/06 Philadelph	nia													
12/13 at Detroit														
12/20 Carolina														
12/27 Tennesse	9													
01/03 at Chicago	)													
TOTALS	5	82	16.4	19	0	0								

### INDIVIDUAL GXG STATS: PUNT RETURNS

	2020 REGULAR SEASON INDIVIDUAL GAME-BY-GAME STATS													
PUNT R	ETURNS:	TYLER ERVIN							JOSH JACKSON					
DATE	OPP.	NO.	YDS	AVG	LG	FC	TD	NO.	YDS	AVG	LG	FC	TD	
09/13	at Minnesota	1	0	0.0		1	0	0	0	0.0		0	0	
09/20	Detroit	1	0	0.0		2	0	1	6	6.0	6	0	0	
09/27	at New Orleans	0	0	0.0		3	0	0	0	0.0		0	0	
10/05	Atlanta													
10/18	at Tampa Bay													
10/25	at Houston													
11/01	Minnesota													
11/05	at San Francisco													
11/15	Jacksonville													
11/22	at Indianapolis													
11/29	Chicago													
12/06	Philadelphia													
12/13	at Detroit													
12/20	Carolina													
12/27	Tennessee													
01/03	at Chicago													
TOTALS		2	0	0.0	0	6	0	1	6	6.0	6	0	0	

### **SCORING DRIVES**

### PACKERS 2020 REGULAR SEASON SCORING DRIVES

			DRIVE				FIRST			
DATE	OPPONENT	ACQUIRED	START	PLAYS	YARDS	G Q TIME	DOWNS	SCORING PLAY	GB	OPP
09/13	at Minnesota	Kickoff	GB 25	13	63	Q1 7:33	5	M. Crosby: 31-yard FG	3	0
		Kickoff	GB 44	8	31	Q2 3:31	3	M. Crosby: 43-yard FG	8	7
		Punt	GB 40	11	60	Q2 5:25	4	D. Adams: 24-yard pass from A. Rodgers	15	
		Interception		2	45	Q2 0:11	1	M. Valdes-Scantling: 45-yard pass from A. Rodge		
		Downs	GB 39	8	61	Q3 4:11	3	D. Adams: 1-yard pass from A. Rodgers		10
		Kickoff	GB 25	7	75	Q4 3:51	3	A. Lazard: 4-yard pass from A. Rodgers		18
		Kickoff	GB 25	8	75	Q4 4:36	5	A. Jones: 5-yard run		26
09/20	Detroit	Kickoff	GB 25	12	50	Q1 4:51	3	M. Crosby: 43-yard FG	3	7
		Kickoff	GB 25	9	75	Q1 4:55	5	Q2: A. Jones: 7-yard pass from A. Rodgers		14
		Punt	GB 38	4	62	Q2 0:46	4	R. Tonyan: 11-yard pass from A. Rodgers		14
		Kickoff	GB 25	1	75	Q3 0:12	1	A. Jones: 75-yard run		14
		Punt	GB 14	12	69	Q3 6:01	4	M. Crosby: 35-yard FG		14
		Kickoff	GB 26	7	74	Q4 5:01	3	A. Jones: 14-yard run		21
09/27	at New Orleans	Punt	GB 31	10	35	Q1 5:38	3	M. Crosby: 52-yard FG	3	0
		Kickoff	GB 25	12	60	Q1 5:55	4	Q2: M. Crosby: 33-yard FG	6	7
		Punt	50 yard line		50	Q2 1:27	2	A. Lazard: 5-yard pass from A. Rodgers	13	
		Kickoff	GB 25	7	75	Q3 2:02	2	A. Jones: 1-yard run		17
		Kickoff	GB 25	6	75	Q3 3:38	4 2	M. Lewis: 18-yard pass from A. Rodgers		20 27
		Fumble	GB 43	7 7	26 64	Q4 3:32	5	M. Crosby: 49-yard FG		27
40/05	A41	Punt	GB 36	· ·	04	Q4 4:36		R. Tonyan: 1-yard pass from A. Rodgers		
	Atlanta									
	at Tampa Bay									
	at Houston									
	Minnesota									
	at San Francisco									
11/15	Jacksonville									
11/22	at Indianapolis									
11/29	Chicago									
12/06	Philadelphia									
12/13	at Detroit									
12/20	Carolina									
12/27	Tennessee									
01/03	at Chicago									
	AVG			7.7	60.0	3:53.60	3.3			
	TOTALS			154	1,200	77:52	66			

# **DRIVE CHARTS - OPENING DRIVES**

	2020 REGULAR SEASON																
	PACKERS										OPPONENT						
	FIRST HALF					SECOND HALF				FIRST HALF				SECOND HALF			
DATE	OPPONENT	PLAYS	YDS	TIME	RESULT	PLAYS	YDS	TIME	RESULT	PLAYS	YDS	TIME	RESULT	PLAYS	YDS	TIME	RESULT
09/13	at Minnesota	13	63	7:33	FG	7	32	4:32	Punt	8	75	4:03	TD	6	26	3:03	Punt
09/20	Detroit	12	50	4:51	FG	1	75	0:12	TD	8	75	4:27	TD	3	4	1:39	Punt
09/27	at New Orleans	10	35	5:38	FG	7	75	2:02	TD	3	9	1:52	Punt	12	58	7:03	FG
10/05	Atlanta																
10/18	at Tampa Bay																
10/25	at Houston																
11/01	Minnesota																
11/05	at San Francisco																
11/15	Jacksonville																
11/22	at Indianapolis																
11/29	Chicago																
12/06	Philadelphia																
12/13	at Detroit																
12/20	Carolina																
12/27	Tennessee																
01/03	at Chicago																

# DRIVE EFFICIENCY - GAME-BY-GAME

			LULU	, ILLUULA	II OLAOON	(THROUG								
DATE	TEAMS	DRIVES	3/0UT	TD	FGA	FGM	PNT	DWN	TRN	SAF	CLK	POINTS	PTS/DRV	EFF
9/13	Green Bay	10	1	5	2	2	1	1	0	1	1	41	4.10	0.700
	at Minnesota	10	2	4	1	1	2	1	1	0	0	34	3.40	0.600
9/20	Green Bay	10	1	4	2	2	3	0	0	0	1	35	3.50	0.600
	Detroit	11	5	3	1	0	5	1	1	0	0	21	1.91	0.273
9/27	Green Bay	11	1	4	3	3	1	1	0	0	1	37	3.36	0.636
	at New Orleans	11	4	3	3	3	3	0	1	0	0	30	2.73	0.545
10/5	Green Bay													
	Atlanta													
10/18	Green Bay													
	at Tampa Bay													
10/25	Green Bay													
	at Houston													
11/1	Green Bay													
	Minnesota													
11/5	Green Bay													
	at San Francisco													
11/15	Green Bay													
	Jacksonville													
11/22	Green Bay													
	at Indianapolis													
11/29	Green Bay													
	Chicago													
12/6	Green Bay													
	Philadelphia													
12/13	Green Bay													
	at Detroit													
12/20	Green Bay													
	Carolina													
12/27	Green Bay													
	Tennessee													
1/3	Green Bay													
	at Chicago													
TOTALS	PACKERS	31	3	13	7	7	5	2	0	1	3	113	3.65	0.645
	OPPONENTS	32	11	10	5	4	10	2	3	0	0	85	2.66	0.469

© 2020 GREEN BAY PACKERS

# YARDS GAINED BY DOWN

				PACK	ERS	2020	REG	ULA	R SE/	SON	YAR	DS G	AINE	D BY	DOW	/N									
							PAC	KERS	S										OPPO	NEN	Т				
		18	T DO	WN	2N	D DO	WN	3F	RD DC			'H DC		15	ST DO			ID DO			D D O	WN	41	'H D(	OWN
Date	Opponent	Att	Yds	Avg	Att	Yds	Avg	Att	Yds	Avg	Att	Yds	Avg	Att	Yds	Avg	Att	Yds	Avg	Att	Yds	Avg	Att	Yds	Avg
09/13	at Minnesota	35	215	6.1	28	189	6.8	11	116	10.5	2	2	1.0	28	314	11.2	14	44	3.1	6	24	4.0	1	0	0.0
09/20	Detroit	31	235	7.6	22	151	6.9	12	92	7.7	1	10	10.0	26	158	6.1	19	105	5.5	12	44	3.7	1	0	0.0
09/27	at New Orleans	29	211	7.3	17	31	1.8	11	126	11.5	2	1	0.5	26	211	8.1	20	101	5.1	11	66	6.0	1	19	19.0
10/05	Atlanta																								
10/18	at Tampa Bay																								
10/25	at Houston																								
11/01	Minnesota																								
11/05	at San Francisco																								
11/15	Jacksonville																								
11/22	at Indianapolis																								
11/29	Chicago																								
12/06	Philadelphia																								
12/13	at Detroit																								
12/20	Carolina																								
12/27	Tennessee																								
01/03	at Chicago																								
	TOTALS	95	661	7.0	67	371	5.5	34	334	9.8	5	13	2.6	80	683	8.5	53	250	4.7	29	134	4.6	3	19	6.3

# THIRD-DOWN EFFICIENCY

PACKERS 2020 REGULAR SEASON THIRD DOWN EFFICIENCY												
						KERS						
Date	Opponent	3rd & 1	3rd & 2	3rd & 3	3rd & 4	3rd & 5	3rd & 6	3rd & 7	3rd & 8	3rd & 9	3rd & 10+	Total
09/13	at Minnesota	1/2	0/0	0/0	0/1	2/2	1/2	2/2	0/0	0/0	0/2	6/11
09/20	Detroit	0/0	1/1	1/2	1/2	0/0	1/2	0/1	1/1	0/0	1/3	6/12
09/27	at New Orleans	1/2	2/2	0/0	0/0	0/2	0/0	0/1	0/1	0/0	2/3	5/11
12/31	Atlanta											
12/31	at Tampa Bay											
12/31	at Houston											
12/31	Minnesota											
12/31	at San Francisco											
12/31	Jacksonville											
12/31	at Indianapolis											
12/31	Chicago											
12/31	Philadelphia											
12/31	at Detroit											
12/31	Carolina											
12/31	Tennessee											
12/31	at Chicago											
	TOTALS	2/4	3/3	1/2	1/3	2/4	2/4	2/4	1/2	0 / 0	3/8	17 / 34
		50.0%	100.0%	50.0%	33.3%	50.0%	50.0%	50.0%	50.0%	0.0%	37.5%	50.0%
		3RD &	1-3:6/9=	66.7%	3RD &	4-6: 5 / 11 =	: 45.5%	3R	D & 7-10+:	6 / 14 = 42	.9%	

#### OPPONENT 2020 REGULAR SEASON THIRD DOWN EFFICIENCY

						ONENT						
Date	Opponent	3rd & 1	3rd & 2	3rd & 3	3rd & 4	3rd & 5	3rd & 6	3rd & 7	3rd & 8	3rd & 9	3rd & 10+	Total
09/13	at Minnesota	2/2	0/0	0/0	0/0	0/0	0/0	0/0	1/3	0/0	0/1	3/6
09/20	Detroit	3/4	1/1	0/0	1/1	0/0	0/1	0/0	0/0	0/0	1/5	6/12
09/27	at New Orleans	1/1	1/1	0/1	0/1	1/2	1/1	0/0	0/0	0/1	1/3	5/11
12/31	Atlanta											
12/31	at Tampa Bay											
12/31	at Houston											
12/31	Minnesota											
12/31	at San Francisco											
12/31	Jacksonville											
12/31	at Indianapolis											
12/31	Chicago											
12/31	Philadelphia											
12/31	at Detroit											
12/31	Carolina											
12/31	Tennessee											
12/31	at Chicago											
	TOTALS	6/7	2/2	0/1	1/2	1/2	1/2	0/0	1/3	0/1	2/9	14 / 29
		85.7%	100.0%	0.0%	50.0%	50.0%	50.0%	0.0%	33.3%	0.0%	22.2%	48.3%
		3RD &	1-3: 8 / 10 =	: 80.0%	3RD &	4-6:3/6=	50.0%	3R	D & 7-10+:	3 / 13 = 23	.1%	

# FOURTH-DOWN EFFICIENCY

				2020 RE	GULAR SE	ASON FOUP	RTH DOWN	<b>EFFICIEN</b>	CY				
				PAC							NENT		
Date	Opponent	4th & 1	4th & 2	4th & 3	4th & 4	4th & 5+	Total	4th & 1	4th & 2	4th & 3	4th & 4	4th & 5+	Total
09/13	at Minnesota	1/2	0/0	0/0	0/0	0/0	1/2	0/0	0/0	0/1	0/0	0/0	0/1
09/20	Detroit	0/0	0/0	0/0	0/0	1/1	1/1	0/0	0/0	0/0	0/0	0/1	0/1
09/27	at New Orleans	1/2	0/0	0/0	0/0	0/0	1/2	1/1	0/0	0/0	0/0	0/0	1/1
10/05	Atlanta												
10/18	at Tampa Bay												
10/25	at Houston												
11/01	Minnesota												
11/05	at San Francisco												
11/15	Jacksonville												
11/22	at Indianapolis												
11/29	Chicago												
12/06	Philadelphia												
12/13	at Detroit												
12/20	Carolina												
12/27	Tennessee												
01/03	at Chicago												
	TOTALS	2/4	0 / 0	0/0	0/0	1/1	3/5	1/1	0/0	0/1	0/0	0/1	1/3
		50.0%	0.0%	0.0%	0.0%	100.0%	60.0%	100.0%	0.0%	0.0%	0.0%	0.0%	33.3%

		INSIDE THE 20	
		INSIDE THE 20	<u>,</u>
DATE	OPPONENT	OFFENSE	DEFENSE
09/13	at Minnesota	FG - 31 yards Downs FG - 43 yards TD - Pass TD - Pass TD - Pass	TD - Run FG - 35 yards TD - Run TD - Pass
09/20	Detroit	TD - Pass TD - Pass Punt FG - 35 yards TD - Run	TD - Run TD - Pass
09/27	at New Orleans	FG - 33 yards TD - Pass TD - Run TD - Pass TD - Pass	TD - Pass TD - Pass FG - 35 yards FG - 34 yards
10/05	Atlanta		
10/18	at Tampa Bay		
10/25	at Houston		
11/01	Minnesota		
11/05	at San Francisco		
11/15	Jacksonville		
11/22	at Indianapolis		
11/29	Chicago		
12/06	Philadelphia		
12/13	at Detroit		
12/20	Carolina		
12/27	Tennessee		
01/03	at Chicago		

	OFFENSE	DEEENSE
	-	
Inside the 20	16	10
Scores	14	10
Touchdowns	10	7
Field Goals	4	3
Total Points in 20	83	60
Fumbles	0	0
Interceptions	0	0
Missed Field Goals	0	0
Lost on Downs	1	0
End of Half/Game	0	0
TDs Outside	3	3
Red Zone Percentage	80	50

		GOAL-TO-GO SITUA	TIONS
DATE	OPPONENT	OFFENSE	DEFENSE
09/13	at Minnesota	Field Goal - 31 yards Lost on Downs TD - Pass TD - Run TD - Run	TD - Run TD - Run
09/20	Detroit	NONE	TD - Run TD - Pass
09/27	at New Orleans	TD - Pass TD - Run TD - Pass	NONE
10/05	Atlanta		
10/18	at Tampa Bay		
10/25	at Houston		
11/01	Minnesota		
11/05	at San Francisco		
11/15	Jacksonville		
11/22	at Indianapolis		
11/29	Chicago		
12/06	Philadelphia		
12/13	at Detroit		
12/20	Carolina		
12/27	Tennessee		
01/03	at Chicago		

	OFFENSE	DEFENSE
Goal-To-Go Situations	8	4
Scores	7	4
Touchdowns	6	4
Field Goals	1	0
Total Points	45	29
Fumbles	0	0
Interceptions	0	0
Missed Field Goals	0	0
Lost on Downs	1	0
End of Half/Game	0	0
Goal to Go Percentage	100	0

# **BIG PLAYS OF 20+ YARDS**

2020 REGI	ULAR SEASON -	BIG P	LAYS OF 20+ YARDS										
DATE	OPPONENT	QTR	PACKERS PLAYER	RUN	PASS	DOWN	RESULT	QTR	OPP. PLAYER	RUN	PASS	DOWN	RESULT
09/13	at Minnesota	2	Aaron Rodgers -> Davante Adams		24T	2-9-MIN 24	TD	1	Kirk Cousins -> Adam Thielen		25	2-3-MIN 32	TD
		2	Aaron Rodgers -> Marquez Valdes-Scantling		45T	2-10-MIN 45	TD	2	Alexander Mattison run	21		1-10-MIN 25	FG
		3	Aaron Rodgers -> Marquez Valdes-Scantling		39	3-5-MIN 41	TD	2	Kirk Cousins -> Kyle Rudolph		22	1-10-MIN 46	FG
		4	Tyler Ervin run	21		2-2-GB 33	TD	3	Kirk Cousins -> Bisi Johnson		29	1-10-MIN 23	TD
		4	Aaron Rodgers -> Allen Lazard		38	3-7-MIN 43	TD	4	Kirk Cousins -> Adam Thielen		37T	1-10-GB 37	TD
		4	Aaron Rodgers -> Davante Adams		40	1-20-GB 37	TD	4	Kirk Cousins -> Bisi Johnson		22	1-10-GB 25	TD
09/20	Detroit	2	Aaron Rodgers -> Aaron Jones		22	2-5-GB 39	TD	1	Matthew Stafford -> T.J. Hockenson		29	2-5-DET 30	TD
		3	Aaron Jones run	75T		1-10-GB 25	TD	1	Adrian Peterson run	25		2-9-GB 34	TD
		3	Aaron Rodgers -> Aaron Jones		30	2-15-GB 34	Punt	4	Matthew Stafford -> Marvin Hall		24T	1-10-GB 24	TD
		3	Aaron Rodgers -> Allen Lazard		25	3-2-GB 33	FG	4	Matthew Stafford -> Quintez Cephus		36	1-10-DET 10	Downs
		4	Aaron Rodgers -> Marquez Valdes-Scantling		41	3-4-GB 32	TD						
09/27	at New Orleans	2	Aaron Rodgers -> Allen Lazard		48	1-10-50	TD	1	Alvin Kamara run	49		1-10-NO 33	TD
		3	Aaron Rodgers -> Allen Lazard		72	3-10-GB 25	TD	2	Drew Brees -> Alvin Kamara		21	3-15-NO 20	FG
		4	Aaron Rodgers -> Jace Sternberger		23	1-10-GB 36	TD	3	Drew Brees -> Alvin Kamara		52T	1-10-NO 48	TD
10/05	Atlanta												
10/18	at Tampa Bay												
10/25	at Houston												
11/01	Minnesota		-										
11/05	at San												
	Francisco												
11/15	Jacksonville												
11/22	at Indianapolis												
11/29	Chicago												
12/06	Philadelphia												
12/13	at Detroit												
12/20	Carolina		-						-				
12/27	Tennessee												
01/03	at Chicago												
TOTALS			14 - 543 (38.8), 3 TDS (2 RUNS, 1	TD, 12	PASSE	S, 2 TDS)			13 - 392 (30.2), 3 TDS (3 RUNS, 0	TDS, 10	PASSE	S, 3 TDS)	

# BIG PLAYS: RUSH 10+, RECEPTIONS 20+, RETURNS 30+

DATE OPPONENT         GAM           09/13 at Minnesota         19           15         21           12         12           09/20 Detroit         12           11         13           75t         18	Allen Lazard Aaron Jones Tyler Ervin Tyler Ervin Aaron Jones Jamaal Williams I Aaron Jones Jamaal Williams	0TR 1 3 4 4 1 2 3 2	Downs Punt TD TD FG Punt TD	24t	PLAYER Davante Adams Marquez Valdes-Scantling Marquez Valdes-Scantling Allen Lazard Davante Adams Aaron Jones Aaron Jones	0TR 2 2 3 4 4 4 2 2	RESULT TD TD TD TD TD TD TD	GAIN	PLAYER	QTR	RESULT
15 21 12 09/20 Detroit 12 11 13 75t	Aaron Jones Tyler Ervin Tyler Ervin Aaron Jones Jamaal Williams Jamaal Williams I Aaron Jones Jamaal Williams	3 4 4 1 2 2 3	Punt TD TD FG Punt TD	45t 39 38 40 22 30	Marquez Valdes-Scantling Marquez Valdes-Scantling Allen Lazard Davante Adams Aaron Jones	2 3 4 4 2	TD TD TD TD TD TD				
09/20 Detroit 12 09/20 Tetroit 12 13 75t	Tyler Ervin Tyler Ervin Aaron Jones Jamaal Williams Jamaal Williams t Aaron Jones Jamaal Williams	4 4 1 2 2 3	TD TD FG Punt TD	39 38 40 22 30	Marquez Valdes-Scantling Allen Lazard Davante Adams Aaron Jones	3 4 4 2	TD TD TD TD TD				
09/20 Detroit 12 11 13 75t	Tyler Ervin Aaron Jones Jamaal Williams Jamaal Williams t Aaron Jones Jamaal Williams	4 1 2 2 3	TD FG Punt TD	38 40 22 30	Allen Lazard Davante Adams Aaron Jones	4 4 2	TD TD TD TD				
09/20 Detroit 12 11 13 75t	Aaron Jones Jamaal Williams Jamaal Williams t Aaron Jones Jamaal Williams	1 2 2 3	FG Punt TD	40 22 30	Davante Adams Aaron Jones	4	TD TD				
11 13 75t	Jamaal Williams Jamaal Williams t Aaron Jones Jamaal Williams	2 2 3	Punt TD	22 30	Aaron Jones	2	TD				
11 13 75t	Jamaal Williams Jamaal Williams t Aaron Jones Jamaal Williams	2 2 3	Punt TD	30							
13 75t	Jamaal Williams t Aaron Jones Jamaal Williams	2 3	TD		Aaron Jones	0					
75t	Aaron Jones Jamaal Williams	3		05		3	Punt				
	Jamaal Williams			20	Allen Lazard	3	FG				
18			TD	41	Marquez Valdes-Scantling	4	TD				
	Aaron Jones	3	Punt								
11	1741 011 00/163	3	FG								
14t	Aaron Jones	4	TD								
12	AJ Dillon	4	Game								
09/27 at New Orleans 13	Aaron Rodgers	1	FG	48	Allen Lazard	2	TD				
13	Aaron Jones	2	Punt	72	Allen Lazard	3	TD				
19	Aaron Jones	4	TD	23	Jace Sternberger	4	TD				
10/05 Atlanta											
10/18 at Tampa Bay											
10/25 at Houston											
11/01 Minnesota											
11/05 at San Francisco											
11/15 Jacksonville											
11/22 at Indianapolis											
11/29 Chicago											
12/06 Philadelphia											
12/13 at Detroit											
12/20 Carolina											
12/27 Tennessee											
01/03 at Chicago											

- result within the same drive

# **BIG-YARDAGE GAMES**

2020 REGULAR SEASON BIG YAR 100-YARD PASS RECEIV PLAYER Davante Adams Allen Lazard		<b>YDS.</b> 156	AVG. 11.1	LG	TD
PLAYER Davante Adams	<b>REC.</b> 14	156			TD
Davante Adams	14	156			TD
			11.1	40	
Allen Lazard	6			40	2
	0	146	24.3	72	1
100-YARD RUSHERS	3				
PLAYER	ATT.	YDS.	AVG.	LG	TD
Aaron Jones	18	168	9.3	75T	2
300-YARD PASSERS	1				
PLAYER	REC.	YDS.	COMP.	LG	TD
	44	364	32	45T	4
	300-YARD PASSERS	300-YARD PASSERS PLAYER REC.	300-YARD PASSERS PLAYER REC. YDS.	300-YARD PASSERS Player rec. yds. comp.	300-YARD PASSERS Player rec. yds. comp. Lg

		2020 OPPONENTS BIG YARDAGE	GAMES				
		100-YARD PASS RECEIVER	IS				
DATE	OPPONENT	PLAYER	REC.	YDS.	AVG.	LG	TD
9/13	at Minnesota	Adam Thielen	6	110	18.3	37T	2
9/27	at New Orleans	Alvin Kamara	13	139	10.7	52T	2

# **COMPLETIONS BY DISTANCE**

	2020 REGULAR SEASON								
Date	Opponent	Quarterback	Loss	0-9	10-19	20-29	30-39	40-49	50+
09/13	at Minnesota	Rodgers	2	18 (2)	7	1 (1)	2	2 (1)	
09/20	Detroit	Rodgers	1	5 (1)	7 (1)	3	1	1	
09/27	at New Orleans	Rodgers		12 (2)	6 (1)	1		1	1
10/05	Atlanta								
10/18	at Tampa Bay								
10/25	at Houston								
11/01	Minnesota								
11/05	at San Francisco								
11/15	Jacksonville								
11/22	at Indianapolis								
11/29	Chicago								
12/06	Philadelphia								
12/13	at Detroit								
12/20	Carolina								
12/27	Tennessee								
01/03	at Chicago								
	PLAYER TOTALS	Rodgers	3	35 (5)	20 (2)	5 (1)	3	4 (1)	1
		TEAM TOTALS	3	35 (5)	20 (2)	5 (1)	3	4 (1)	1

# WEEKLY INDIVIDUAL STATISTICAL LEADERS

				2020 REGULA	AR S	EASON GF	REEN	I BAY PACK	ERS	WEEK-BY-W	EEK	LEADERS (THROUGH WE	EK 3)					
		SCORING		PASSING YAR	DS	CARRIE	s	RUSHIN YARDS	-	RECEPTIO	NS	RECEIVING YARDS	TACKLES	3	SOLO TACK	LES	SACKS	
DATE	OPPONENT	PLAYER	10.	PLAYER N	10.	PLAYER	NO.	PLAYER	NO.	PLAYER	NO.	PLAYER NO.	PLAYER	NO.	PLAYER	NO.	PLAYER	NO.
09/13	at Minnesota	D. Adams	12	A. Rodgers 3	364	A. Jones	16	A. Jones	66	D. Adams	14	D. Adams 156	C. Kirksey	12	C. Kirksey	6	J. Alexander Z. Smith	1.0
09/20	Detroit	A. Jones	18	A. Rodgers 2	240	A. Jones	18	A. Jones	168	A. Jones	4	A. Jones 68	C. Kirksey	12	C. Kirksey	10	R. Gary	1.5
09/27	at New Orleans	M. Crosby	13	A. Rodgers 2	283	A. Jones	16	A. Jones	69	A. Lazard	6	A. Lazard 146	T. Summers	9	T. Summers	6	K. Keke	2.0
10/05	Atlanta								_									
10/18	at Tampa Bay																	
10/25	at Houston																	
11/01	Minnesota																	
11/05	at San Francisco																	
11/15	Jacksonville																	
11/22	at Indianapolis																	
11/29	Chicago																	
12/06	Philadelphia																	
12/13	at Detroit																	
12/20	Carolina																	
12/27	Tennessee																	
01/03	at Chicago																	
	UDING TIES)	D. ADAMS A. JONES M. CROSBY	1	A. RODGERS	3	A. JONES	3	A. JONES		A. JONES D. Adams A. Lazard		A. JONES 1 D. ADAMS A. LAZARD	C. KIRKSEY	2	C. KIRKSEY	2	J. ALEXANDER Z. Smith R. Gary K. Keke	1

								OPF	PON	ENTS							
				PASSIN				RUSHING				RECEIVING					٦
		SCORING		YARDS		CARRIES	_	YARDS		RECEPTION	-	YARDS		TACKLES	SOLO TACKLES	SACKS	
DATE	OPPONENT	PLAYER N	10.	PLAYER	NO.	PLAYER	NO.	PLAYER	NO.	PLAYER N	0.	PLAYER	NO.	PLAYER NO.	PLAYER NO.	PLAYER N	D.
09/13	at Minnesota	D. Cook	16	K. Cousins	259	D. Cook		D. Cook A. Mattison	50	A. Thielen	6	A. Thielen	110		E. Kendricks 7 H. Hill		
09/20		K. Johnson M. Jones Jr. M. Hall	6	M. Stafford	244	K. Johnson	8	A. Peterson	41	D. Swift	5	T. Hockenson	62	J. Okudah 7	J. Okudah 7	J. Collins Sr. 1.	.0
09/27		A. Kamara W. Lutz	12	D. Brees	288	L. Murray		L. Murray A. Kamara	58	A. Kamara 1	13	A. Kamara	139	M. Jenkins 9	M. Jenkins 7	D. Davis 1.	.0
10/05	Atlanta																
10/18	at Tampa Bay																
10/25	at Houston																
11/01	Minnesota																
11/05	at San Francisco																٦
11/15	Jacksonville																
11/22	at Indianapolis																
11/29	Chicago																
12/06	Philadelphia																
12/13	at Detroit																
12/20	Carolina																
12/27	Tennessee																
01/03	at Chicago																

# TURNOVER CHART

		2020 REGULAR SEASON - DEFENSIVE TAKEAWAYS				
DATE	OPPONENT	TAKEAWAY	QTR.	SCORE	YD-LINE	RESULT
09/13	at Minnesota	J. Alexander INT (K. Cousins)	2	15-7	MIN-41	TD
09/20	Detroit	C. Sullivan INT (M. Stafford)	3	34-21	DET-7	TD
09/27	at New Orleans	Z. Smith FR (Z. Smith FF)	4	27-27	GB-43	FG
10/05	Atlanta	••				
10/18	at Tampa Bay					
10/25	at Houston					
11/01	Minnesota					
11/05	at San Francisco					
11/15	Jacksonville					
11/22	at Indianapolis					
11/29	Chicago					
12/06	Philadelphia					
12/13	at Detroit	**				
12/20	Carolina					
12/27	Tennessee					
01/03	at Chicago					

			2020 REGULAR SEASO	N - OFFENSIVE GIVEAWAYS				
DATE	OPPONENT	GIVEAWAY			QTR.	SCORE	YD-LINE	RESULT
9/13	at Minnesota	None						
9/20	Detroit	None						
9/27	at New Orleans	None						
10/05	Atlanta							
10/18	at Tampa Bay							
10/25	at Houston							
11/01	Minnesota							
11/05	at San Francisco							
11/15	Jacksonville							
11/22	at Indianapolis							
11/29	Chicago							
12/06	Philadelphia							
12/13	at Detroit							
12/20	Carolina							
12/27	Tennessee							
01/03	at Chicago							

	2020 REGULAR SEASON - TURNOVERS								
Offense:	0 Giveaways 0 Points (0 TD, 0 FG)	Ratio							
Defense:	3 Takeaways 17 Points (2 TD, 1 FG)	+3 (3 takes, 0 gives)							
Special Teams:	0 Giveaways 0 Points (0 TD, 0 FG)	Points Off Turnovers Ratio							
	0 Takeaways 0 Points (0 TD, 0 FG)	+17 (17 scored, 0 allowed)							

# TAKEAWAY/GIVEAWAY CHART

		GB +/-	GB	POINTS OFF	GB	POINTS OFF	POINTS OFF
DATE	OPPONENT	RATIO	TAKES	TAKES	GIVES	GIVES	TO RATIO
09/13	at Minnesota	+1	1 (0 FUM, 1 INT)	7	0 (0 FUM, 0 INT)	0	+7
09/20	Detroit	+1	1 (0 FUM, 1 INT)	7	0 (0 FUM, 0 INT)	0	+7
09/27	at New Orleans	+1	1 (1 FUM, 0 INT)	3	0 (0 FUM, 0 INT)	0	+3
10/05	Atlanta						
10/18	at Tampa Bay						
10/25	at Houston						
11/01	Minnesota						
11/05	at San Francisco						
11/15	Jacksonville						
11/22	at Indianapolis						
11/29	Chicago						
12/06	Philadelphia						
12/13	at Detroit						
12/20	Carolina						
12/27	Tennessee						
01/03	at Chicago						
	TOTALS	+3	3 (1 FUM, 2 INT)	0	0 (0 FUM, 0 INT)	0	0

# TEAM RECORD WHEN...

	2020			2020	
	SEASON	FROM 1992		SEASON	FROM 199
CATEGORY	W-L-T	W-L-T	CATEGORY	W-L-T	W-L-T
PACKERS AT LAMBEAU FIELD	1-0	169-54-2	ON SUNDAY NIGHT	1-0	28-15
PACKERS ON THE ROAD	2-0	114-112	ON THURSDAY NIGHT	0-0	12-10
PACKERS ON GRASS	1-0	231-99-2	ON MONDAY NIGHT	0-0	27-22
PACKERS ON ARTIFICIAL TURF	2-0	52-67	ON SATURDAY	0-0	4-1
PACKERS IN DOMES	0-0	40-42			
PACKERS OUTDOORS	0-0	240-124-2	KICKOFF AT 12:00 CDT	2-0	154-83-2
			KICKOFF AT 3:00/3:05/3:15/3:35 CDT	0-0	57-35
PACKERS SCORE FIRST	2-0	187-62-2			
OPPONENT SCORES FIRST	1-0	94-104	VS. NFC	3-0	216-121-2
			VS. NFC NORTH OVERALL	2-0	126-62-2
PACKERS LEAD AFTER 1ST QUARTER	0-0	160-43-1	VS. NFC NORTH AT HOME	1-0	73-20-2
PACKERS TRAIL AFTER 1ST QUARTER	3-0	54-80	VS. NFC NORTH ON THE ROAD	1-0	53-42
PACKERS LEAD AT HALFTIME	2-0	217-41-2	VS. AFC	0-0	67-45
PACKERS TRAIL AT HALFTIME	1-0	53-107-1			
SCORE TIED AT HALFTIME	0-0	13-17	OPPONENTS HAVE 100-YARD RUSHER	0-0	50-54-1
PACKERS LEAD AFTER 3RD QUARTER	2-0	237-28-2	WITH A 300-YARD PASSER	1-0	79-39
PACKERS TRAIL AFTER 3RD QUARTER	0-0	31-130-1	VERSUS A 100-YARD RECEIVER	2-0	89-64-2
GAME GOES TO OVERTIME	0-0	10-8-2	VERSUS A 300-YARD PASSER	0-0	46-32-2
			WITH A 100-YARD RECEIVER	2-0	50-39
PACKERS HAVE 100-YARD RUSHER	1-0	79-20-1	OPPONENTS HAVE 1 100-YARD RECEIVER	2-0	34-45
PACKERS HAVE 300 NET PASSING YARDS	1-0	79-39			
PACKERS HAVE 1 100-YARD RECEIVER	2-0	132-57			

# TRANSACTIONS BY DATE

		. PLAYER	TRANSACTION	9/5	Т	Cody Conway	Released
/6	WR	Reggie Begelton	Signed to a reserve/future contract	9/5	RB	Damarea Crockett	Released
/6	FB	Elijah Wellman	Signed to a reserve/future contract	9/5	LB	Tipa Galeai	Released
/15	CB	DaShaun Amos	Signed to a reserve/future contract	9/5 9/5	C	Jake Hanson Treyvon Hester	Released Waived/injured
/18	S	Raven Greene	Activated from injured reserve; designated for return	9/5	G	Zack Johnson	Released
/21	TE	Evan Baylis	Signed	9/5	WR	Jake Kumerow	Beleased
/21	Т	Cody Conway	Signed	9/5	T	John Leglue	Released
/21	RB	Damarea Crockett	Signed	9/5	T/G	Alex Light	Released
/21	CB	Kabion Ento	Signed	9/5	FB	John Lovett	Released
/21	TE	James Looney	Signed	9/5	DL	Willington Previlon	Released
/21 /21	LB	Randy Ramsey Darrius Shepherd	Signed Signed	9/5 9/5	LB CB	Greg Roberts	Released
/21	WR	Malik Taylor	Signed	9/5 9/5	LB	Stanford Samuels Delontae Scott	Released
/21	OB	Manny Wilkins	Signed	9/5	WR	Darrius Shepherd	Released
/21	LB	Tim Williams	Signed	9/5	G	Simon Stepaniak	Placed on reserve/non-football injury
/24	К	Mason Crosby	Signed contract extension	9/5	CB	Will Sunderland	Waived/injured
/12	TE	Jimmy Graham	Released	9/5	RB	Patrick Taylor	Placed on reserve/non-football injury
/17	LB	Christian Kirksey	Signed	9/5	WR	Malik Turner	Released
/17		Rick Wagner	Signed	9/5	RB	Dexter Williams	Released
/27 /30	S RB	Will Redmond Tyler Ervin	Signed Reviewed	9/5	LB	Tim Williams	Released
/30	WR	Devin Funchess	Re-signed Signed	9/6 9/6	CB	Treyvon Hester Will Sunderland	Reverted to injured reserve Reverted to injured reserve
/21	LB	Jamal Davis	Claimed off waivers from MIA	9/6	LB	Krvs Barnes	Signed to practice squad
/21	DL	Gerald Willis	Claimed off waivers from MIA	9/6	WR	Reggie Begelton	Signed to practice squad
/27		Manny Wilkins	Released	9/6	S	Henry Black	Signed to practice squad
/29		Krys Barnes	Signed	9/6	RB	Damarea Crockett	Signed to practice squad
/29		Henry Black	Signed	9/6	LB	Tipa Galeai	Signed to practice squad
/29	T	Travis Bruffy	Signed	9/6	C	Jake Hanson	Signed to practice squad
/29 /29	CB	Marc-Antoine Dequoy	Signed	9/6 9/6	G T/G	Zack Johnson	Signed to practice squad
/29	LB S	Tipa Galeai Frankie Griffin	Signed Signed	9/6	TE	Alex Light John Lovett	Signed to practice squad Signed to practice squad
/29	FB	Jordan Jones	Signed	9/6	DL	Willington Previlon	Signed to practice squad
/29	QB	Jalen Morton	Signed	9/6	LB	Greg Roberts	Signed to practice squad
/29	DL	Willington Previlon	Signed	9/6	CB	Stanford Samuels	Signed to practice squad
/29	CB	Stanford Samuels	Signed	9/6	DL	Delontae Scott	Signed to practice squad
/29	LB	Delontae Scott	Signed	9/6	WR	Darrius Shepherd	Signed to practice squad
/29	CB	Will Sunderland	Signed	9/7	CB	Kabion Ento	Placed on injured reserve
/29	RB	Patrick Taylor	Agreed to terms	9/7	LB	Kamal Martin	Placed on injured reserve
/1 /1	G	Zack Johnson	Signed	9/7	CB	Parry Nickerson	Signed
/1 /1	WR DL	Darrell Stewart Treyvon Hester	Signed Signed	9/9 9/9	WR LB	Robert Foster De'Jon Harris	Signed to practice squad Signed to practice squad
/26	LB	Jonathan Garvin	Signed	9/9	CB	Will Sunderland	Released from injured reserve; injury
/1	G	Simon Stepaniak	Signed	5/5	00	Will Gundenand	settlement
/1	S	Vernon Scott	Signed	9/10	DL	Treyvon Hester	Released from injured reserve; injury
/5	G	Jon Runyan	Signed	0/4.0	0.0	Demons On clust	settlement
/1	QB	Jordan Love	Signed	9/10 9/10	RB T/G	Damarea Crockett Alex Light	Released from practice squad
/1	RB	AJ Dillon	Signed	9/10	DL	Daylon Mack	Released from practice squad Signed to practice squad
/9	LB	Kamal Martin	Signed	9/10		Dexter Williams	Signed to practice squad
/10	C	Jake Hanson	Signed	9/12	LB	Krys Barnes	Signed to active roster
/24 /27	TE DL	Josiah Deguara Gerald Willis	Signed Released	9/12		Tipa Galeai	Elevated from practice squad to active
/28	WR	Devin Funchess	Reserve/Opt-Out			-	roster for gameday
/31	FB	Jordan Jones	Released	9/12	TE	John Lovett	Elevated from practice squad to active roster for gameday
/31	G	Cole Madison	Released	9/14	LB	Tipa Galeai	Reverted to practice squad
/3	QB	Jalen Morton	Released	9/14	TE	John Lovett	Reverted to practice squad
/3	FB	Elijah Wellman	Released	9/16	DL	Daylon Mack	Released from practice squad
/5	FB	John Lovett	Claimed off waivers from KC	9/16	T	Ryan Pope	Signed to practice squad
/10	LB	Jamal Davis	Released	9/16	DL	Billy Winn	Signed to practice squad
/12	S	Frankie Griffin	Released	9/19	TE	John Lovett	Elevated from practice squad to active
/12	WR	Malik Turner	Signed	0/40	D	Willington Deviller	roster for gameday
/15 /15		Travis Fulgham	Claimed off waivers from DET	9/19	DL	Willington Previlon	Elevated from practice squad to active roster for gameday
/15	DL CB	Kenny Clark Marc-Antoine Dequoy	Signed contract extension Released	9/19	WR	Equanimeous St. Brown	Placed on injured reserve
/15	TE	James Looney	Released	9/21	TE	John Lovett	Reverted to practice squad
	WR	Darrell Stewart	Released	9/21	DL	Willington Previlon	Reverted to practice squad
/19	T	Travis Bruffy	Released	9/22	LB	Greg Roberts	Released from practice squad
	WR	Travis Fulgham	Released	9/22	G	Lane Taylor	Placed on injured reserve
/5	CB	DaShaun Amos	Released	9/23	TE	Nakia Griffin-Stewart	Signed to practice squad
/5	LB	Krys Barnes	Released	9/26	TE	John Lovett	Signed to active roster
/5	TE	Evan Baylis	Released	9/26	WR	Darrius Shepherd	Signed to active roster
/5	WR	Reggie Begelton	Released	9/26	DL	Billy Winn	Elevated from practice squad to active roster for gameday
/5	S	Henry Black Curtis Bolton	Released Placed on reserve/physically unable to	9/28	DL	Billy Winn	Reverted to practice squad
5	LB						

### TRANSACTIONS BY PLAYER

Amos. DaShaun - CB 1/15/20 Signed to reserve/future contract 9/5/20 Released Barnes, Krvs - LB 4/29/20 Sianed 9/5/20 Released 9/6/20 Signed to practice squad Signed to active roster 9/12/20 Baylis, Evan - TE 1/21/20 Signed 9/5/20 Released Begelton, Reggie - WR 1/6/20 Signed to reserve/future contract 9/5/20 Released 9/6/20 Signed to practice squad Black, Henry -S 4/29/20 Signed 9/5/20 Released 9/6/20 Signed to practice squad Bolton, Curtis IR 9/5/20 Placed on reserve/physically unable to perform Bruffy, Travis -4/29/20 Sianed 8/19/20 Released Clark, Kenny - DL 8/15/20 Signed contract extension Conway, Cody т 1/21/20 Signed 9/5/20 Released Crockett, Damarea - RB 1/21/20 Signed 9/5/20 Released 9/6/20 Signed to practice squad 9/10/20 Released from practice squad Crosby, Mason - K 2/24/20 Signed contract extension Davis II, Jamal - LB Claimed off waivers from MIA 4/21/20 8/10/20 Released Deguara, Josiah - TE 7/21/20 Signed Dequoy, Marc-Antoine - CB 4/29/20 Signed 8/15/20 Released Dillon. AJ - RB 7/1/20 Signed Ento. Kabion - CB 1/21/20 Signed 9/7/20 Placed on injured reserve Ervin, Tyler - RB 3/30/20 Re-signed Foster, Robert - WR 9/9/20 Signed to practice squad Fulgham, Travis - WR Claimed off waivers from DET 8/15/20 8/19/20 Released Funchess, Devin - WR 4/2/20 Sianed 7/28/20 Placed on reserve/opt-out Galeai. Tipa -I R 4/29/20 Signed 9/5/20 Released 9/6/20 Signed to practice squad 9/12/20 Elevated from practice squad to active roster for gameday 9/14/20 Reverted to practice squad Garvin. Jonathan - LB 5/26/20 Signed Graham, Jimmy - TE Released 3/12/20 Greene, Raven - S 1/18/20 Activated from injured reserve; designated for return Griffin, Frankie - S 4/29/20 Signed 8/12/20 Released Griffin-Stewart, Nakia - TE 9/23/20 Signed to practice squad

Hanson, Jake -7/10/20 Signed 9/5/20 Released 9/6/20 Signed to practice squad Harris. De'Jon - LB 9/9/20 Signed to practice squad Hester. Trevvon - DL 5/1/20 Signed 9/5/20 Waived/injured 9/6/20 Reverted to injured reserve 9/10/20 Released from injured reserve; injury settlement Johnson Zack - G 5/1/20 Signed 9/5/20 Released 9/6/20 Signed to practice squad Jones, Jordan - FR 4/29/20 Signed 7/31/20 Released Kirksev. Christian - LB 3/17/20 Signed Kumerow, Jake - WR Released 9/5/20 Leglue, John - T 9/5/20 Released Light, Alex - T/G 9/5/20 Released 9/6/20 Signed to practice squad 9/10/20 Released from practice squad Looney, James - TE 1/21/20 Sianed Released 8/15/20 Love, Jordan -ΩR 7/1/20 Signed Lovett. John - TE 8/5/20 Claimed off waivers from KC 9/5/20 Released 9/6/20 Signed to practice squad Elevated from practice squad 9/12/20 to active roster for gameday 0/1//20 Reverted to practice squad 9/19/20 Elevated from practice squad to active roster for gameday 9/21/20 Reverted to practice squad 9/26/20 Signed to active roster Mack, Daylon -٦Ū 9/10/20 Signed to practice squad 9/16/20 Released from practice squad Madison. Cole - G 7/31/20 Released Martin, Kamal - LB 7/9/20 Signed 9/7/20 Placed on injured reserve Morton, Jalen -OB 4/29/20 Signed 8/3/20 Released Nickerson, Parry - CB 9/7/20 Signed Pope, Ryan - T 9/16/20 Signed to practice squad Previlon, Willington - DL 4/29/20 Signed 9/5/20 Released 9/6/20 Signed to practice squad 9/19/20 Elevated from practice squad to active roster for gameday 9/21/20 Reverted to practice squad Ramsey, Randy - LB 1/21/20 Signed Redmond, Will - S 3/27/20 Signed Roberts, Greg - LB 9/5/20 Released Signed to practice squad 9/6/20 9/22/20 Released from practice squad Runvan. Jon - G 6/5/20 Signed Samuels. Stanford - CB 4/29/20 Signed 9/5/20 Released 9/6/20 Signed to practice squad

Scott. Delontae - DL 4/29/20 Sianed 9/5/20 Released 9/6/20 Signed to practice squad Scott. Vernon - S 6/1/20 Signed Shepherd, Darrius - WR Signed 1/21/20 9/5/20 Released 9/6/20 Signed to practice squad 9/26/20 Signed to active roster St. Brown, Equanimeous - WR 9/19/20 Placed on injured reserve Stepaniak, Simon - G 6/1/20 Signed 9/5/20 Placed on reserve/nonfootball iniurv Stewart, Darrell - WR 5/1/20 Sianed 8/15/20 Released Sunderland, Will - CB 4/29/20 Signed 9/5/20 Waived/injured 9/6/20 Reverted to injured reserve 9/9/20 Released from injured reserve: injury settlement Taylor, Lane - G 9/22/20 Placed on injured reserve Tavlor. Malik - WR 1/21/20 Signed Taylor, Patrick - RB 4/29/20 Agreed to terms Placed on reserve/non-9/5/20 football iniurv Turner Malik -WR 8/12/20 Signed 9/5/20 Released Wagner, Rick - T 3/17/20 Signed Wellman. Elijah - FB 1/6/20 Signed to reserve/future contract 8/3/2020 Released Wilkins, Manny - QB 1/21/20 Signed 4/27/20 Released Williams Dexter - BB 9/5/20 Released 9/10/20 Signed to practice squad Williams. Tim - LB 1/21/20 Signed 9/5/20 Released Willis. Gerald - DL 4/21/20 Claimed off waivers from MIA 7/27/20 Released Winn, Billy - DL 9/16/20 Signed to practice squad 9/26/20 Elevated from practice squad to active roster for gameday 9/28/20 Reverted to practice squad

# THE LAST TIME

### **BY OPPONENT**

	RUSHING	
* Never Has Happened *	300 YARDS RUSHING	* Never Has Happened *
218 yards, Ahman Green vs. Denver, 12/28/03	200 YARDS RUSHING	210 yards, Adrian Peterson vs. Minnesota, 12/02/12
168 yards, Aaron Jones vs. Detroit, 09/20/20	100 YARDS RUSHING	108 yards, Christian McCaffrey vs. Carolina, 11/10/19
106 yards/106 yards, Ryan Grant/DeShawn Wynn vs. Detroit, 12/28/08	TWO 100-YARD RUSHERS	* Never Has Happened *
* Never Has Happened *	FIVE TOUCHDOWNS RUSHING	* Never Has Happened *
4 tds, Aaron Jones: (3, 5, 1, 18) @ Dallas, 10/06/19	FOUR TOUCHDOWNS RUSHING	4 tds, DeAngelo Williams: (1, 1, 1, 1) vs. Carolina, 11/30/08
3 tds, Aaron Jones: (5, 1, 13) vs. Carolina, 11/10/19	THREE TOUCHDOWNS RUSHING	3 tds, Rob Kelley: (10, 1, 4) @ Washington, 11/20/16
2 tds, Aaron Jones: (75, 14) vs. Detroit, 09/20/20	TWO TOUCHDOWNS RUSHING	2 tds, Dalvin Cook: (1, 3) @ Minnesota, 09/13/20
Brandon Jackson: (6, 4)/Ryan Grant: (3, 56) vs. Seattle 12/27/09	TWO PLAYERS WITH TWO TD RUSHING	* Never Has Happened *
	RECEIVING	
132 yards/104/103 yards, Davante Adams/Jimmy Graham/Marquez Valdes-Scantling vs. San Francisco, 10/15/18	TWO 100-YARD RECEIVERS	125 yards/118 yards, Allen Robinson II/Anthony Miller vs. Chicago, 12/15/19
209 yards, Jordy Nelson vs. N.Y. Jets, 09/14/14	200 YARDS RECEIVING	226 yards, Amari Cooper @ Dallas, 10/06/19
146 yards, Allen Lazard @ New Orleans, 09/27/20	100 YARDS RECEIVING	139 yards, Alvin Kamara @ New Orleans, 09/27/20
* Never Has Happened *	FIVE TOUCHDOWN RECEPTIONS	* Never Has Happened *
* Never Has Happened *	FOUR TOUCHDOWN RECEPTIONS	* Never Has Happened *
3 tds, Randall Cobb: (3, 4, 4) vs. Kansas City, 09/28/15	THREE TOUCHDOWN RECEPTIONS	3 tds, Vincent Jackson: (23, 5, 29) @ San Diego, 11/06/11
2 tds, Davante Adams: (24, 1) @ Minnesota, 09/13/20	TWO TOUCHDOWN RECEPTIONS	2 tds, Alvin Kamara: (11, 52) @ New Orleans, 09/27/20
Jordy Nelson: (3, 11)/Randall Cobb: (22, 3) @ Chicago, 09/28/14	TWO PLAYERS WITH TWO TD RECEPTIONS	* Never Has Happened *
	PASSING	
* Never Has Happened *	500 YARDS PASSING	503 yards, Philip Rivers vs. San Diego, 10/18/15
44 att., Aaron Rodgers @ Minnesota, 09/13/20	40+ PASS ATTEMPTS	53 att., Mitchell Trubisky vs. Chicago, 12/15/19
55 att., Aaron Rodgers @ Detroit, 12/29/19	50+ PASS ATTEMPTS	53 att., Mitchell Trubisky vs. Chicago, 12/15/19
429 yards, Aaron Rodgers vs. Oakland, 10/20/19	400 YARDS PASSING	463 yards, Dak Prescott @ Dallas, 10/06/19
364 yards, Aaron Rodgers @ Minnesota, 09/13/20	300 YARDS PASSING	334 yards, Mitchell Trubisky vs. Chicago, 12/15/19
* Never Has Happened *	SEVEN TOUCHDOWN PASSES	* Never Has Happened *
6 tds, Aaron Rodgers: (1, 4, 73, 40, 56, 18) vs. Chicago, 11/09/14	SIX TOUCHDOWN PASSES	* Never Has Happened *
5 tds, Aaron Rodgers: (21, 2, 37, 3, 74) vs. Oakland, 10/20/19	FIVE TOUCHDOWN PASSES	5 tds, Matthew Stafford: (8, 13, 2, 5, 12) vs. Detroit, 01/01/12
4 tds, Aaron Rodgers: (24, 45, 1, 4) @ Minnesota, 09/13/20	FOUR TOUCHDOWN PASSES	4 tds, Kirk Cousins: (14, 3, 75, 22) vs. Minnesota, 09/16/18
* Never Has Happened *	FOUR OR MORE INTERCEPTION GAME	* Never Has Happened *
3 tds, Aaron Rodgers: (5, 18, 1) @ New Orleans, 09/27/20	THREE TOUCHDOWN PASSES	3 tds, Drew Brees: (11, 10, 52) @ New Orleans, 09/27/20
* Never Has Happened *	THREE INTERCEPTION GAME	* Never Has Happened *
2 int, Ha Ha Clinton-Dix @ Chicago, 12/18/16	TWO INTERCEPTION GAME	2 int, Harrison Smith vs. Minnesota, 12/23/17
4 ints, Brett Favre vs. Chicago, 12/25/05	FOUR INTERCEPTIONS THROWN	4 ints, Nick Foles vs. St. Louis, 10/11/15
3 ints, Aaron Rodgers @ Carolina, 12/17/17	THREE INTERCEPTIONS THROWN	3 ints, Daniel Jones @ N.Y. Giants, 12/01/19
2 ints, Brett Hundley @ Detroit, 12/31/17	TWO INTERCEPTIONS THROWN	2 ints, Mitchell Trubisky vs. Chicago, 12/15/19
	COMBINED YARDS	
100 yards/323 yards, Aaron Jones/Aaron Rodgers @ Detroit, 12/29/19	100-YARD RUSHER AND 300-YARD PASSER	108 yards/307 yards, Christian McCaffrey/Kyle Allen vs. Carolina, 11/10/19
156 yards/364 yards, Davante Adams/Aaron Rodgers @ Minnesota, 09/13/20	100-YARD RECEIVER AND 300-YARD PASSER	125/118 yards/334 yards, Allen Robinson II/Anthony Miller/Mitchell Trubisky vs. Chicago, 12/15/19
154 yards/116 yards, Aaron Jones/Davante Adams @ Minnesota, 12/23/19	100-YARD RUSHER AND 100-YARD RECEIVER	108 yards/120 yards, Christian McCaffrey/DJ Moore vs. Carolina, 11/10/19
120 yards/315 yards/113 yards, Eddie Lacy/Aaron Rodgers Jordy Nelson @ Baltimore, 10/13/13	100-YARD RUSHER, 300-YARD PASSER, 100-YARD RECEIVER	108 yards/307 yards/120 yards, Christian McCaffrey/Kyle Allen DJ Moore vs. Carolina, 11/10/19

**BY PACKERS** 

# THE LAST TIME

#### DEFENSE

7 yards, Chandon Sullivan: (8:37) 9-M.Stafford pass short left intended for 80-D.Amendola INTERCEPTED by 39-C.Sullivan at DET 7, 39-C.Sullivan for 7 yards, TOUCHDOWN. vs. Detroit, 09/20/20	INTERCEPTED PASS RETURNED FOR A Touchdown	27 yards, Khalil Mack: (:50) (Shotgun) 9-D Kizer pass short middle intended for 88-T.Montgomery INTERCEPTED by 52- K.Mack [95-R.Robertson-Harris] at 68 27: 52-K.Mack for 27 yards, TOUCHDOWN. vs. Chicago, 09/09/18
62 yards, Dean Lowry: (4:31) 66-LWester reported in as eligible. 3-J.Winston sacked at 68 38 for -8 yards (97-KClark). FUMBLES (97-KClark) (97-KClark), RECOVERE Db (8:8-94- D.Lowry at 68 38. 94-D.Lowry for 62 yards, TOUCHDOWN. VS. Tampa Bay, 12/03/17	FUMBLE RETURNED FOR A TOUCHDOWN	15 yards, Desmond Trufant: (14:17) (Shotgun) 12- ARodgers saked at GB 21 for -9 yards (44-V Beasley), FUMBLES (44-V Beasley), FAV4-V Beasley, FACOVERED 91.71-21-0.Trufant at GB 15.21-0. Trufant for 15 yards, TOUCHEODWN. The Replay Official reviewed the backward pass ruling, and the play was Upheld. The ruling on the field stands. @ Atlanta, 09/17/17
Jaire Alexander: (11:43) 8-K.Cousins sacked in End Zone for -4 yards, SAFETY (23-J.Alexander). @ Minnesota, 09/13/20	SAFETY SCORED	Mark Barron: (2:54) 33-A.Jones up the middle tackled in End Zone for -1 yards, SAFETY (26-M.Barron). @ L.A. Rams, 10/28/18
Green Bay 22, Buffalo 0 VS. Buffalo, 09/30/18	SHUTOUT	Detroit 31, Green Bay 0 vs. Detroit, 12/30/18
4.0 sk, Kabeer Gbaja-Biamila @ Chicago, 01/02/05	FOUR SACK GAME	4.0 sk, Chris Clemons @ Seattle, 09/24/12
3.5 sk, Za'Darius Smith @ Minnesota, 12/23/19	THREE SACK GAME	3.0 sk, Ezekiel Ansah @ Detroit, 12/31/17
2.0 sk, Kingsley Keke @ New Orleans, 09/27/20	TWO SACK GAME SPECIAL TEAMS	2.0 sk, Arik Armstead @ San Francisco, 11/24/19
108 yards, Randall Cobb: 6-T.Morstead kicks 73 yards from N0 35 to GB -8. 18-R.Cobb for 108 yards, TOUCHDOWN. VS. New Orleans, 09/08/11	KICKOFF RETURNED FOR A TOUCHDOWN	99 yards, Andre Roberts: 2-M.Crosby kicks 64 yards from GB 35 to NYJ 1. 19-A.Roberts for 99 yards, TOUCHDOWN. @ N.Y. Jets, 12/23/18
55 yards, Micah Hyde: (5:04) 6-S.Martin punts 45 yards to GB 45, Center-48-D.Muhlbach. 33-M.Hyde for 55 yards, TOUCHDOWN. vs. Detroit, 12/28/14	PUNT RETURNED FOR A TOUCHDOWN	75 yards, Marcus Thigpen: (2:27) 8-T.Masthay punts 31 yards to BUF 25, Center-61-B.Goode. 11-M.Thigpen for 75 yards, TOUCHDOWN. @ Buffalo, 12/14/14
* Never Has Happened *	BLOCKED FIELD GOAL RETURNED FOR A TOUCHDOWN	Lamar King: (8:10) 8-R.Longwell 50 yard field goal is BLOCKED (92-LKing), Center-60-R.Davis, Holder-11-M.Hasselbeck, RECOVERED by SEA2-4S-Spring as ISSA 93 2-4S-Spring afor 61 yards, TOUCHDOWN, PENALTY on G8-11-M.Hasselbeck, Unsportsmanlike Conduct, 15 yards, enforced between downs. vs. Seattle, 11/01/99
Geronimo Allison: (7:33) 6-M.Wile punt is BLOCKED by 81- G.Alison, Center-47-K.McDermott, RECOVERED by GB-37- J.Jackson at MIN -1. TOUCHDOWN. VS. Minnesota, 09/16/18	BLOCKED PUNT RETURNED FOR A TOUCHDOWN	Bryan Braman: (5:35) 8-T.Masthay punt is BLOCKED by 50- B.Braman, Center-61-B.Goode, RECOVERED by H5T-11-D Posey at GB 0. TOUCHDOWN. @ Houston, 10/14/12
52 yards, Mason Crosby: (7:36) 2-M.Crosby 52 yard field goal is GOOD, Center-43-H.Bradley, Holder-6-J.Scott. @ New Orleans, 09/27/20	MADE FIELD GOAL OF 50 YARDS OR LONGER	56 yards, Matt Prater: (11:13) 5-M.Prater 56 yard field goal is GOOD, Center-48-D.Muhlbach, Holder-6-S.Martin. @ Detroit, 12/29/19
38 yards, Mason Crosby: (6:50) 2-M.Crosby 38 yard field goal is BLOCKED (91-A.Robinson), Center-54-D.Hart, Holder-8- J.Vogel. vs. Detroit, 11/06/17	BLOCKED FIELD GOAL	50 yards, Greg Zuerlein: (4:19) 4-6.Zuerlein 50 yard field goal is BLOCKED (95-D.Jones), Center-44-J.McQuaide, Holder-6- J.Hekker. vs. St. Louis, 10/11/15
JK SCOT: (13:20) 51-K-Fackrell reported in as eligible. 6-J.Scott punt is BLOCKED by 38-B Bolden, Center-43-H.Bradley, RECOVERED by MIA-88-L Carror ot 68 28. 88-L Carror to 168 28 for no gain (44-A.Morrison). VS. Miami, 11/11/18	BLOCKED PUNT	Matt Wile: (7:33) 6-M.Wile punt is BLOCKED by 81-G.Allison, Center-47-K.McDermott, RECOVERED by GB-37-J.Jackson at MIN -1. TOUCHDOWN. vs. Minnesota, 09/16/18
Mason Crosby: 2-M.Crosby extra point is No Good, Wide Right, Center-43-H.Bradley, Holder-6-J.Scott. @ Minnesota, 12/23/19	MISSED POINT AFTER TOUCHDOWN ATTEMPT	Dustin Hopkins: 3-D.Hopkins extra point is No Good, Wide Right, Center-57-N.Sundberg, Holder-5-T.Way. VS. Washington, 12/08/19
Dan Bailey: 5-D.Bailey extra point is Blocked (28-T.Brown), Center-58-A.Cutting, Holder-2-B.Colquitt. vs. Minnesola, 09/15/19	POINT AFTER TOUCHDOWN ATTEMPT BLOCKED	Mason Crosby: 2-M.Crosby extra point is Blocked (77- R.Hageman), Center-61-B.Goode, Holder-8-T.Masthay. VS. Atlanta, 12/08/14
Jermaine Whitehead: 2-M.Crosby kicks onside 14 yards from GB 35 to GB 49. RECOVERED by GB-35-J.Whitehead. @ Detroit, 12/31/17	SUCCESSFUL ONSIDE KICK	Jayron Kearse: 2-K.Forbath kicks onside 12 yards from MIN 35 to MIN 47. RECOVERED by MIN-27-J.Kearse. vs. Minnesota, 12/24/16
5 fg, Mason Crosby: (37, 40, 31, 48, 36) vs. Minnesota, 09/16/18	FIVE FIELD GOALS	5 fg, Matt Prater: (26, 22, 41, 51, 54) vs. Detroit, 10/14/19
4 fg, Mason Crosby: (29, 39, 51, 27) vs. San Francisco, 10/15/18	FOUR FIELD GOALS	4 fg, Michael Badgley: (29, 40, 34, 43) @ L.A. Chargers, 11/03/19
3 fg, Mason Crosby: (52, 33, 49) @ New Orleans, 09/27/20	THREE FIELD GOALS	3 fg, Wil Lutz: (45, 35, 34) @ New Orleans, 09/27/20
	TEAM/MISCELLANEOUS	
522 yards, Green Bay 522, Minnesota 382 @ Minnesota, 09/13/20	500 TOTAL YARDS OF OFFENSE	563 yards, Dallas 563, Green Bay 335 @ Dallas, 10/06/19
488 yards, Green Bay 488, Detroit 307 vs. Detroit, 09/20/20	400 TOTAL YARDS OF OFFENSE	415 yards, Chicago 415, Green Bay 292 vs. Chicago, 12/15/19

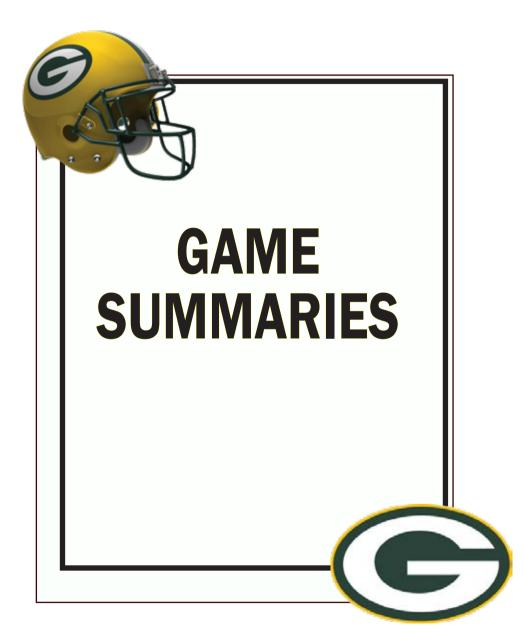
### THE LAST TIME

ST: (2:04) L.Taylor and J.Tretter reported in as eligible. E.Lacy right tackle for 1 yard, TOUCHDOWN.ST: (3:38) (Shotgun) A.Rodgers pass short right to D.Adams for 6 yards, TOUCHDOWN.ST: (10:45) (No Hudde, Shotgun) A.Rodgers pass deep right to J.Nelson for 27 yards, TOUCHDOWN.ST: (14:52) (Shotgun) A.Rodgers pass short left to E.Lacy for 32 yards, TOUCHDOWN.DEF: (10:49) (No Huddle, Shotgun) M.Sanchez TUMBLES (Aborde) at GB 39, RECOVERED by GB-CHayward at PHI 49, CHayward for 49 yards, TOUCHDOWN.DEF: (6:07) (No Huddle, Shotmun M. Sanchez assoch right interder for E.Cela Huddle, Shotgun) M.Sanchez pass short right intended for B.Celek INTERCEPTED by J.Peppers at GB 48. J.Peppers for 52 yards, TOUCHDOWN. PENALTY on PHI-M.Sanchez, Low Block, 15 yards, IOUCHUOWN, PENALI Y on PHI-M.Sanchez, Low Block, Io yard enforced between downs.OFF (2:18) D.Jones punts 50 yards to GB 25, Center-J.Dorenbos. M.Hyde for 75 yards, TOUCHDOWN. PENALTY on GB, Unsportsmanike Conduct, 15 yards, enforced between downs. vs. Philadelphia, 11/16/14

ST: (11:44) (Shotgun) J.Freeman pass short left to K.Winslow for 7 yards, TOUCHDOWN.ST: (4:20) (Shotgun) J.Freeman pass short right to S.Stroughter for 7 yards, TOUCHDOWN.ST: (8:52) (Shotgun) J.Freeman pass short right to D.Ward for 6 yards, TOUCHDOWN.DEF: (5:2) (Shotgun) A.Rodgers pass deep left intended for D.Driver INTERCEPTIE Dy T.Jackson at G8 35. T.Jackson for 35 yards, TOUCHDOWN.DFF: (12:09) (Pmt formation) J.Agnions punt is BLOCKED by 6.Haskeys, Center-B.Goode, RECOVERED by T-B-R.Barber at G8 31. R. Barber for 31 yards E TURYLINDW. (M. TANDR BAY) 11/0/8/09. yards, TOUCHDOWN. @ Tampa Bay, 11/08/09

TOUCHDOWN ON OFFENSE, DEFENSE AND SPECIAL TEAMS

Jamaal Williams: two-Point Conversion Attempt. 3o- J.Williams rushes up the middle. ATTEMPT SUCCEEDS. vs. Detroit, 09/20/20	MADE TWO-POINT CONVERSION	Dalvin Cook/Dalvin Cook/Kirk Cousins: TWO-POINT CONVERSION ATTEMPT. 33-0. Cook rushes up the middle. ATTEMPT SUCCEOS (Pars formation) TWO-POINT CONVERSION ATTEMPT. 33-0. Cook rushes up the middle. ATTEMPT SUCCEOS: TWO-POINT CONVERSION ATTEMPT. 8- KCousins pass to 19-A. Thielen is complete. ATTEMPT SUCCEOS PENALTY on 68-02-KKing. Defense Holding. 5 yards, enforced between downs. @ Minnesota, 09/13/20
Aaron Rodgers: TWO-POINT CONVERSION ATTEMPT. 12- A.Rodgers pass to 83-M.Valdes-Scantling is incomplete. ATTEMPT FAILS. @ Detroit, 10/07/18	FAILED TWO-POINT CONVERSION	Dwayne Haskins Jr.: TWO-POINT CONVERSION ATTEMPT. 7-D.Haskins rushes left tackle. ATTEMPT FAILS. VS. Washington, 12/08/19
Green Bay 53, Philadelphia 20 vs. Philadelphia, 11/16/14	50 POINTS	New Orleans 51, Green Bay 29 @ New Orleans, 11/24/08
Green Bay 42, Detroit 21 VS. Detroit, 09/20/20	40 POINTS	Washington 42, Green Bay 24 @ Washington, 11/20/16
Green Bay 44, N.Y. Jets 38 @ N.Y. Jets, 12/23/18	OVERTIME WIN	Miami 23, Green Bay 20 vs. Miami, 10/17/10
Miami 23, Green Bay 20 VS. Miami, 10/17/10	OVERTIME LOSS	Green Bay 44, N.Y. Jets 38 @ N.Y. Jets, 12/23/18
Minnesota 26, Green Bay 26 vs. Minnesota, 11/24/13	OVERTIME TIE	Minnesota 26, Green Bay 26 vs. Minnesota, 11/24/13



### GAME SUMMARIES



#### WEEK 1 Green Bay Packers 43, Minnesota Vikings 34



3

7

19 3

7 0

24



Green Bay Packers Minnesota Vikings

Mi	nne	sota Viki	ngs Sta	rtei	'S
OFFEN	E		DEFENSE		
WR	81	B. Johnson	LE	95	I. Odenigbo
LT	71	R. Reiff	NT	93	S. Stephen
LG	78	D. Dozier	DT	94	J. Johnson
С	56	G. Bradbury	DE	90	J. Holmes
RG	65	P. Elflein	SLB	55	A. Barr
RT	75	B. O'Neill	MLB	54	E. Kendricks
TE	82	K. Rudolph	WLB	50	E. Wilson
WR	19	A. Thielen	CB	27	C. Dantzler
QB	8	K. Cousins	CB	21	M. Hughes
RB	33	D. Cook	S	22	H. Smith
FB	30	C. Ham	FS	41	A. Harris

OFFICIALS: Referee: Bill Vinovich (52), Umpire: Tony Michalek (115), Down Judge: Mike Carr (63), Line Judge: Jeff Seeman (45), Field Judge: David Meslow (118), Side Judge: Don Willard (58), Back Judge: Perry Pagnahli (46), Replay Official: Mark Butterworth, Replay Assistant: Joe Wollan

#### **Scoring Drives**

TEAM	QTR	TIME	SCORING PLAY	GB	MIN
Packers	1	07:27	M.Crosby 31 yd. Field Goal (13-63, 7:33)	3	0
Vikings	1	03:24	D.Cook 1 yd. run (D.Bailey kick) (8-75, 4:03)	3	7
Packers	2	11:39	K.Cousins sacked in end zone by J.Alexander for a Safety	5	7
Packers	2	08:08	M.Crosby 43 yd. Field Goal (8-31, 3:31)	8	7
Packers	2	00:39	D.Adams 24 yd. pass from A.Rodgers (M.Crosby kick) (11-60, 5:25)	15	7
Packers	2	00:14	M.Valdes-Scantling 45 yd. pass from A.Rodgers (M.Crosby kick) (2-45, 0:11)	22	7
Vikings	2	00:00	D.Bailey 35 yd. Field Goal (3-58, 0:14)	22	10
Packers	3	00:09	D.Adams 1 yd. pass from A.Rodgers (M.Crosby kick) (8-61, 4:11)	29	10
Vikings	4	13:53	A.Thielen 37 yd. pass from K.Cousins (D.Cook run) (4-77, 1:16)	29	18
Packers	4	10:02	A.Lazard 4 yd. pass from A.Rodgers (M.Crosby kick) (7-75, 3:51)	36	18
Vikings	4	07:55	D.Cook 3 yd. run (D.Cook run) (7-65, 2:07)	36	26
Packers	4	03:19	A.Jones 5 yd. run (M.Crosby kick) (8-75, 4:36)	43	26
Vikings	4	01:21	A.Thielen 19 yd. pass from K.Cousins (K.Cousins-A.Thielen pass) (9-75, 1:58)	43	34

#### **Green Bay Packers**

PASSING	ATT	CP	YDS	SK/YE	) TD	LG	INT	RTG
Aaron Rodgers	44	32	364	0/0	) 4	45	0	127.5
TOTAL	44	32	364	0/0	) 4	45	0	127.5
RUSHING		١TT	Y	DS	AVG		LG	TD
Aaron Jones		16		66	4.1		15	1
Tyler Ervin		3		38	12.7		21	0
Jamaal Williams		7		21	3.0		5	0
Allen Lazard		1		19	19.0		19	0
AJ Dillon		2		14	7.0		8	0
Aaron Rodgers		1		2	2.0		2	0
Tim Boyle		2		-2	-1.0		-1	0
TOTAL		32	1	58	4.9		21	1
RECEIVING	1	10	YD	S	AVG		LG	TD
Davante Adams		14	15	i6	11.1		40	2
Marquez Valdes-Scantling		4	9	16	24.0		45t	1
Allen Lazard		4	6	i3	15.8		38	1
Jamaal Williams		4	2	1	5.3		15	0
Aaron Jones		4	1	0	2.5		6	0
Josiah Deguara		1	1	2	12.0		12	0
Tyler Ervin		1		6	6.0		6	0
TOTAL		32	36	i4	11.4		45T	4
TOP DEFENSE	TO	Т	SOLO	AST	S	CK	YDS	INT
Christian Kirksey	1	2	6	6	6	0.0	0.0	0
Krys Barnes		6	4	2	0	0.0	0.0	0
Darnell Savage		5	3	2	0	0.0	0.0	0
FIELD GOALS	I	GA/	FGM	PE	RCEN	Т	RESULTS	
Mason Crosby			2-2		100.	0	(	31, 43)
TOTAL			2-2		100.	0		

MINNEAPOLIS (AP) — Aaron Rodgers took full advantage of the young cornerbacks and the empty building in Minnesota, passing for 364 yards and four touchdowns to lead the Packers past the Vikings, 43-34. Davante Adams thrived all over the field with a franchise-record-lying 14 catches for 156 yards and two touchdowns. Marquez Valdes-Scantling and Allen Lazard each reached the end zone, too, as Green Bay had its way with a new-look Minnesota defense. Aaron Jones rushed for 66 yards and a touchdown for the Packers, who posted their highest score against the Vikings since a 44-31 victory at the Metrodome on Oct. 27, 2013. This was the most points Minnesota has allowed since coach Mike Zimmer was hired in 2014. Dalvin Cook rushed 12 times for 50 yards, two touchdowns and two two-point conversions. Adam Thielen caught six passes for 110 yards, two scores and another two-pointer, but Cousins underthrew him in the final minute of the first half, when Jaire Alexander, who also recorded a safety on an untouched cornerback blitz in the second guarter, made a bobbling interception.

Minnesota V	Vikings							
PASSING	ATT	CP	YDS	SK/YD	TD	LG	INT	RTG
Kirk Coucine	25	10	250	2/11	2	27	1	119.6

Kirk Cousins	25	19	259	2/11	2	37	1	118.6
TOTAL	25	19	259	2/11	2	37	1	118.6
RUSHING	A	TT	Y	DS	AVG		LG	TD
Dalvin Cook		12	1	50	4.2		12	2
Alexander Mattison		6	1	50	8.3		21	0
Kirk Cousins		4	;	34	8.5		16	0
TOTAL	1	22	1	34	6.1		21	2

RECEIVING	NO	YDS	A	VG	LG	TD
Adam Thielen	6	110	1	8.3	37t	2
Alexander Mattison	4	30		7.5	9	0
Bisi Johnson	3	56	1	8.7	29	0
Kyle Rudolph	2	28	1	4.0	22	0
Justin Jefferson	2	26	1	3.0	17	0
Irv Smith Jr.	1	11	1	1.0	11	0
Dalvin Cook	1	-2	-	2.0	-2	0
TOTAL	19	259	13	3.6	37T	2
TOP DEFENSE	TOT	SOLO	AST	SCK	YDS	INT
Eric Kendricks	11	7	4	0.0	0.0	0
Anthony Harris	8	5	3	0.0	0.0	0
Holton Hill	7	7	0	0.0	0.0	0
FIELD GOALS	FG/	/FGM	PER	CENT	RES	ULTS
Dan Bailey		1-1		100.0		(35)

1-1

100.0

Packers	Vikings
31	25
6/11/55%	3/6/50%
1/2/50%	0/1/0%
522	382
76	49
6.9	7.8
32/158	22/134
364	248
44/32	25/19
0	1
0/0	2/11
1/40.0	2/40.0
6/63	5/20
1/0	0/0
41:16	18:44
	6/11/55% 1/2/50% 522 76 6.9 32/158 364 44/32 0 0/0 1/40.0 6/63 1/0

TOTAL

### GAME SUMMARIES



#### WEEK 2 Detroit Lions 21, Green Bay Packers 42 0 🕞 Lambeau Field 💿 Sep 20, 2020



17

Detroit Lions 14 Green Bay Packers 14 . 3 ----\_ .

De	tro	it Lions Sta	arters			Gr	een	Bay Pack	cers St	arte	rs
OFFEN	SE		DEFE	NSE		OFFEN	SE		DEFE	NSE	
WR	11	M. Jones Jr.	DE	90	T. Flowers	WR	17	D. Adams	DE	94	D. Lowry
WR	17	M. Hall	DT	71	D. Shelton	TE	89	M. Lewis	NT	95	T. Lancaster
LT	68	T. Decker	DT	93	D. Hand	LT	69	D. Bakhtiari	DE	96	K. Keke
LG	76	O. Aboushi	LB	58	J. Collins Sr.	LG	74	E. Jenkins	OLB	91	P. Smith
С	77	F. Ragnow	LB	40	J. Davis	С	63	C. Linsley	ILB	58	C. Kirksey
RG	73	J. Jackson	LB	52	C. Jones	RG	62	L. Patrick	OLB	55	Z. Smith
RT	65	T. Crosby	LB	51	J. Tavai	RT	71	R. Wagner	CB	23	J. Alexander
TE	88	T. Hockenson	CB	24	A. Oruwariye	TE	85	R. Tonyan	CB	20	K. King
TE	83	J. James	CB	30	J. Okudah	WR	13	A. Lazard	CB	39	C. Sullivan
QB	9	M. Stafford	S	26	D. Harmon	QB	12	A. Rodgers	S	31	A. Amos
RB	33	K. Johnson	S	25	W. Harris	RB	33	A. Jones	S	26	D. Savage

OFFICIALS: Referee: Clete Blakaman (34). Umpire: Fred Bryan (11), Down Judge: Mark Hither (28), Line Judge: Torn Stephan (68), Field Judge: Joe Blubaugh (57), Side Judge: Michael Banks (72), Back Judge: Socht Heverson (33). Beolar Official: Michael Chase. Realay Assistant: Ben Crowell

#### **Scoring Drives**

TEAM	QTR	TIME	SCORING PLAY	DET	GB
Lions	1	10:33	K.Johnson 1 yd. run (M.Prater kick) (8-75, 4:27)	7	0
Packers	1	05:42	M.Crosby 43 yd. Field Goal (12-50, 4:51)	7	3
Lions	1	00:04	M.Jones 4 yd. pass from M.Stafford (M.Prater kick) (13-75, 5:38)	14	3
Packers	2	10:09	A.Jones 7 yd. pass from A.Rodgers (M.Crosby kick) (9-75, 4:55)	14	10
Packers	2	00:14	R.Tonyan 11 yd. pass from A.Rodgers (M.Crosby kick) (4-62, 0:46)	14	17
Packers	3	14:48	A.Jones 75 yd. run (M.Crosby kick) (1-75, 0:12)	14	24
Packers	3	08:32	C.Sullivan 7 yd. interception return (M.Crosby kick)	14	31
Packers	3	01:32	M.Crosby 35 yd. Field Goal (12-69, 6:01)	14	34
Lions	4	13:00	M.Hall 24 vd. pass from M.Stafford (M.Prater kick) (8-75, 3:32)	21	34
Packers	4	07:59	A.Jones 14 yd. run (J.Williams run) (7-74, 5:01)	21	42

#### **Detroit Lions**

Detroit LIVIIS								
PASSING	ATT	CP	YDS	SK/YD	TD	LG	INT	RTG
Matthew Stafford	33	20	244	4/26	2	36	1	91.0
TOTAL	33	20	244	4/26	2	36	1	91.0
RUSHING	F	TT	YE	)S	AVG		LG	TD
Adrian Peterson		7		41	5.9		25	0
Kerryon Johnson		8	1	32	4.0		8	1
D'Andre Swift		5		12	2.4		5	0
Matthew Stafford		1		4	4.0		4	0
TOTAL		21	1	89	4.2		25	1
RECEIVING		10	YD		AVG		LG	TD
RECEIVING D'Andre Swift	P	5			4VG 2.0		LG 17	0
T.J. Hockenson		5 4	6	-	5.5		29	-
Marvin Jones Jr.		4	2		5.8		29	0
							-	1
Quintez Cephus		3	5		8.0		36	
Danny Amendola		2	2		0.5		13	0
Marvin Hall		1	2		24.0		24t	1
Jamal Agnew		1		0	0.0		0	0
TOTAL	;	20	24	4 1	2.2		36	2
TOP DEFENSE	TO	T :	SOLO	AST	SC	К	YDS	INT
Jeff Okudah		7	7	0	0.	0	0.0	0
Jahlani Tavai		6	3	3	0.	0	0.0	0
Danny Shelton	1	5	2	3	0.	0	0.0	C
FIELD GOALS	F	GA/I	FGM	PER	CENT	ſ	RES	SULTS
Matt Prater			1-0		0.0	)		57WF
TOTAL			1-0		0.0	)		

GREEN BAY, Wis. (AP) -- Aaron Jones rushed for a career-high 168 yards and scored three touchdowns, including a 75-yard breakaway, as the Green Bay Packers rallied from an early 11-point deficit to beat the Detroit Lions, Bay Packers railed from an early 1-point denot to beat the Detroit Lions, 42-21, on Stunday, Jones also had a team-high 68 yards receiving on four catches as the Packers (2-0) won their home opener for an eighth consecutive year and improved to 8-0 against NFC North foes during coach Matt LaFleur's tenure. Jones had a 14-yard touchdown run to go along with his 75-yarder. Rodgers was 18 of 30 for 240 yards with touchdown passes to Jones and Robert Tonyan. After winning, 43-34, at Minnesota last week, the Packers are the eighth team in the Super Bowl era to score at least 40 points in each of their first two games. The last two teams to accomplish that feat -- New Orleans in 2009 and Denver on 2013 -- went on to reach the Super Bowl. Green Bay took the lead for good, 17-14, on Rodgers' 11-yard pass to Tonyan with 14 seconds left in the second quarter. Jones then raced through a hole on the right side and scored on the Packers' first play from scrimmage in the second half. Jones' 75-yard burst was the longest touchdown run by a Packer since Ahman Green had a 90-yarder against Dallas in 2004. The Packers extended the lead to 31-14 later in the third quarter when Rashan Gary pressured Matthew Stafford into throwing an interception that Chandon Sullivan returned for a 7-yard touchdown.

<b>Green Bay Pacl</b>	cers							
PASSING	ATT	CP	YDS	SK/YD	TD	LG	INT	RTG
Aaron Rodgers	30	18	240	1/11	2	41	0	107.6
TOTAL	30	18	240	1/11	2	41	0	107.6
RUSHING	1	١TT	YI	)S	AVG		LG	TD
Aaron Jones		18	1	68	9.3		75t	2
Jamaal Williams		8	1	63	7.9		18	0
AJ Dillon		5		17	3.4		12	0
Aaron Rodgers		2		12	6.0		8	0
Tim Boyle		2		-1	-0.5		0	0
TOTAL		35	2	59	7.4		75T	2
RECEIVING	1	NO	YE	)S	AVG		LG	TD
Aaron Jones		4	(	68	17.0		30	1
Marquez Valdes-Scantling		3	(	64	21.3		41	0
Allen Lazard		3	4	45	15.0		25	0
Davante Adams		3	:	36	12.0		17	0
Robert Tonyan		2	:	25	12.5		14	1
Marcedes Lewis		1		4	4.0		4	0
Tyler Ervin		1		4	4.0		4	0
Aaron Rodgers		1		-6	-6.0		-6	0
TOTAL		18	24	40	13.3		41	2
TOP DEFENSE	TO	Т	SOLO	AST	SI	CK	YDS	INT
Christian Kirksey	1	2	10	2	0	0.0	0.0	0
Darnell Savage		4	2	2	C	0.0	0.0	0
Jaire Alexander		4	3	1	C	0.0	0.0	0
FIELD GOALS	1	FGA/	FGM	PE	RCEN	т	RE	SULTS
Mason Crosby			2-2		100.	0	(	43, 35)
TOTAL			2-2		100.	0		

<b>Team Statistics</b>	Lions	Packers
First Downs	19	26
3rd Down Eff. (Made/Att/Pct)	6/12/50%	6/12/50%
4th Down Eff. (Made/Att/Pct)	0/1/0%	1/1/100%
Total Net Yards	307	488
Total Plays	58	66
Yards Per Play	5.3	7.4
Rushes/Net Yards	21/89	35/259
Net Passing	218	229
Pass Attempts/Completions	33/20	30/18
Had Intercepted	1	0
Sacked/Yards Lost	4/26	1/11
Punts/Average	5/54.2	3/42.7
Penalties/Yards	7/70	8/60
Fumbles/Lost	0/0	0/0
Possession Time	25:14	34:46

### **GAME SUMMARIES**



WEEK 3

Green Bay Packers 37, New Orleans Saints 30 0 Mercedes-Benz Superdome Sep 27, 2020

3

10

10

14

10

10

3



Green Bay Packers ...... New Orleans Saints ......

Ne	€W (	Orleans S	eans Saints Starters Green Bay Packers Starters								5
OFFE	ISE		DEFE	ISE		OFFEN	SE		DEFENS	SE	
WR	10	T. Smith	DE	91	T. Hendrickson	WR	83	M. Valdes-Scantling	DE	94	D. Lowry
G	75	A. Peat	DE	94	C. Jordan	TE	89	M. Lewis	NT	95	T. Lancaster
С	62	N. Easton	DT	90	M. Brown	LT	69	D. Bakhtiari	OLB	52	R. Gary
C	78	E. McCoy	DT	98	S. Rankins	LG	74	E. Jenkins	OLB	91	P. Smith
TE	89	J. Hill	LB	47	A. Anzalone	C	63	C. Linsley	ILB	58	C. Kirksey
Т	71	R. Ramczyk	LB	56	D. Davis	RG	62	L. Patrick	ILB	51	K. Barnes
Т	72	T. Armstead	CB	20	J. Jenkins	RT	77	B. Turner	OLB	55	Z. Smith
QB	7	T. Hill	CB	23	M. Lattimore	TE	85	R. Tonyan	CB	23	J. Alexander
QB	9	D. Brees	S	27	M. Jenkins	WR	13	A. Lazard	CB	20	K. King
RB	28	L. Murray	S	43	M. Williams	QB	12	A. Rodgers	S	31	A. Amos
						RB	33	A. Jones	S	26	D. Savage

Scorin	ng Driv	ves			
TEAM	QTR	TIME	SCORING PLAY	GB	NO
Packers	1	07:30	M.Crosby 52 yd. Field Goal (10-35, 5:38)	3	0
Saints	1	05:07	A.Kamara 11 yd. pass from D.Brees (W.Lutz kick) (4-77, 2:23)	3	7
Packers	2	14:12	M.Crosby 33 yd. Field Goal (12-60, 5:55)	6	7
Packers	2	10:32	A.Lazard 5 yd. pass from A.Rodgers (M.Crosby kick) (3-50, 1:27)	13	7
Saints	2	04:28	W.Lutz 45 yd. Field Goal (11-49, 6:04)	13	10
Saints	2	00:06	E.Sanders 10 yd. pass from D.Brees (W.Lutz kick) (11-61, 2:34)	13	17
Packers	3	12:58	A.Jones 1 yd. run (M.Crosby kick) (7-75, 2:02)	20	17
Saints	3	05:55	W.Lutz 35 yd. Field Goal (12-58, 7:03)	20	20
Packers	3	02:17	M.Lewis 18 yd. pass from A.Rodgers (M.Crosby kick) (6-75, 3:38)	27	20
Saints	3	00:33	A.Kamara 52 yd. pass from D.Brees (W.Lutz kick) (3-75, 1:44)	27	27
Packers	4	08:47	M.Crosby 49 yd. Field Goal (7-26, 3:32)	30	27
Packers	4	02:00	R.Tonyan 1 yd. pass from A.Rodgers (M.Crosby kick) (7-64, 4:36)	37	27
Saints	4	00:32	W.Lutz 34 yd. Field Goal (9-59, 1:28)	37	30

#### **Green Bay Packers**

PASSING	ATT	CP	YDS	SK/YD	TD	LG	INT	RTG
Aaron Rodgers	32	21	283	1/12	3	72	0	124.9
TOTAL	32	21	283	1/12	3	72	0	124.9
RUSHING	1	ATT	YI	DS	AVG		LG	TD
Aaron Jones		16		69	4.3		19	1
Jamaal Williams		6		14	2.3		6	0
Aaron Rodgers		2		12	6.0		13	0
Tyler Ervin		1		5	5.0		5	0
Allen Lazard		1		-2	-2.0		-2	0
TOTAL		26		98	3.8		19	1
RECEIVING	1	00	YD	S	AVG		LG	TD
Allen Lazard		6	14	16	24.3		72	1
Robert Tonyan		5	5	50	10.0		16	1
Jace Sternberger		3	3	36	12.0		23	0
Aaron Jones		2	1	17	8.5		12	0
Tyler Ervin		2		8	4.0		5	0
Marcedes Lewis		1	1	8	18.0		18t	1
Marquez Valdes-Scantling		1		5	5.0		5	0
Jamaal Williams		1		3	3.0		3	0
TOTAL		21	28	33	13.5		72	3
TOP DEFENSE	TO	т	SOLO	AST	S	CK	YDS	INT
Ty Summers		9	6	3	0	0.0	0.0	0
Krys Barnes		8	3	5	0	0.0	0.0	0
Darnell Savage		7	5	2	C	0.0	0.0	0
FIELD GOALS	F	GA/F	GM	PER	CENT		RE	SULTS
Mason Crosby TOTAL			3-3		00.0		(52,	33, 49)
TUTAL			3-3	1	00.0			

NEW ORLEANS (AP) — Aaron Rodgers passed for 283 yards and three fouchdowns, and the Packers scored 10 points in the final nine minutes to pull out a 37-30 victory over the New Orleans Saints on Sunday night. With receiver Davante Adams unable to play because of a harnstring injury. Rodgers nonetheless found ways to attack New Orleans (1-2) with a variety of passes, short and Iong. Allen Lazard caught six passes for 146 yards for Green Bay (3-0), including gains of 48 and 72 yards on throws deep downfield that each set up touchdowns. Saints running back Advin Kamara built on a sensational start to the season, gaining 197 yards from scrimmage and scoring twice on short passes from Drew Brees, with shifty, tackleslipping runs after the catch. The game fautured a quick sequence of defensive highlights while the game was tied at 27 early in the fourth quarter. Just two plays after Malcolm Jende-option Land-1, Za'Daruis Smith stripped Taysom Hill on a read-option run and recovered the fumble to give Green Bay possession again near midfield. The Packers parlayed the turnover into a go-ahead, 49-yard field goal by Mason Crosby with 8-47 to play.

#### New Orleans Saints

PASSING	ATT	CP	YDS	SK/YD	TD	LG	INT	RTG
Drew Brees	36	29	288	2/13	3	52	0	127.8
TOTAL	36	29	288	2/13	3	52	0	127.8
RUSHING	1	ATT	Y	DS	AVG		LG	TD
Latavius Murray		12		58	4.8		10	0
Alvin Kamara		6		58	9.7		49	0
Taysom Hill		2		6	3.0		8	0
TOTAL		20	1	22	6.1		49	0

YDS 139 56 42 21 17 5	10 14 10 10 10	VG 0.7 4.0 0.5 0.5 8.5	LG 52t 18 19 13 10	TD 2 1 0 0
56 42 21 17	14 10 10 8	1.0 ).5 ).5	18 19 13	1 0 0
42 21 17	10 10	).5 ).5	19 13	0
21 17	10	0.5	13	0
17	8			
		3.5	10	
5				0
		2.5	3	0
7	7	7.0	7	0
1	1	1.0	1	0
288	9	1.9	52T	3
SOLO	AST	SCK	YDS	INT
7	2	0.0	0.0	0
6	1	0.0	0.0	0
6	1	1.0	12.0	0
GM	PERCE	INT	RES	ULTS
	7 1 288 SOLO 7 6 6	7 1 1 288 9 SOLO AST 7 2 6 1 6 1	7         7.0           1         1.0           288         9.9           SOLO         AST         SCK           7         2         0.0           6         1         0.0           6         1         1.0	7         7.0         7           1         1.0         1           288         9.9         52T           SOLO         AST         SCK         YDS           7         2         0.0         0.0           6         1         0.0         1.0           6         1         1.0         12.0

TILLD GOALO	i un/i um	LIIOLIII	ILCOLIO
Wil Lutz	3-3	100.0	(45, 35, 34)
TOTAL	3-3	100.0	

Team Statistics	Packers	Saints
First Downs	24	21
3rd Down Eff. (Made/Att/Pct)	5/11/45%	5/11/45%
4th Down Eff. (Made/Att/Pct)	1/2/50%	1/1/100%
Total Net Yards	369	397
Total Plays	59	58
Yards Per Play	6.3	6.8
Rushes/Net Yards	26/98	20/122
Net Passing	271	275
Pass Attempts/Completions	32/21	36/29
Had Intercepted	0	0
Sacked/Yards Lost	1/12	2/13
Punts/Average	1/38.0	3/38.3
Penalties/Yards	2/10	8/83
Fumbles/Lost	0/0	3/1
Possession Time	31:40	28:20

### **National Football League Game Summary**

NFL Copyright © 2020 by The National Football League. All rights reserved. This summary and play-by-play is for the express purpose of assisting media in their coverage of the game; any other use of this material is prohibited without the written permission of the National Football League.

		020		Gr	een Bay Packers at Mercedes-Benz Sup					St		e: 7:22 F	
					Game Day	Weather —							
	ather: Partly osed Stadiur	-	UBU Speed Series	-S5				-	° F (30.0° C) Humie Outdoor Weather:	-			
					Off	icials ———							
	Referee: Ro	ogers, Bra	d (126)		Umpire: Slau	ghter, Tab (110	))		Down Judge: Phi	lips,	Jerod	(6)	
Lin	e Judge: Co	leman IV	Walt (65)		Field Judge: Jone	es, Nathan (42)			Side Judge: Ha	I, Eu	gene (*	103)	
Bac	k Judge: M	eyer, Greg	(78)		Replay Official: Ame	s, Roddy (0)							
					Lir	neups							
		Gr	een Bay Packers					Ne	w Orleans Saints				
	Offen				Defense			Offense			Defe	ense	
WR	83 M.Vald	es-Scantli	ng DE	94	D.Lowry	WR	10	T.Smith	RDI	9	1 T.He	ndrickso	ı
LT	69 D.Bakh		NT		T.Lancaster	LT		T.Armstead	D		0 M.Br		
LG	74 E.Jenki	ins	OLB	52	R.Gary	LG	75	A.Peat	D	- 9	B S.Rai	nkins	
С	63 C.Linsle	еу	OLB	91	P.Smith	С	78	E.McCoy	LDI	9	4 C.Jor	dan	
RG	62 L.Patrio	-	ILB		C.Kirksey	RG		N.Easton	WIL	. 5	6 D.Da	vis	
	77 B.Turn				K.Barnes	RT		R.Ramczyk	MLE		7 A.An		
	89 M.Lewi				Z.Smith	TE		T.Hill	NE			rdner-Jol	nnson
	85 R.Tony				J.Alexander	RB		L.Murray	LCE		0 J.Jen		
WR	13 A.Laza		CB		K.King	QB		D.Brees	S		7 M.Jei		
	12 A.Rodo				A.Amos	FB		M.Burton	FS		3 M.Wi		
	33 A.Jone				D.Savage	TE		J.Hill	RCE			ttimore	
					5								
		cott, S 24			nond, RB 28 A.Dillon,				– <b>Substitutions</b> — R/RS 11 D.Harris, V				
CB 29 K.H J.Jackson T.Summe 76 J.Runy	Ioliman, RB , CB 39 C.Su rs, TE 45 J.L	cott, S 24 30 J.Willia Illivan, LB .ovett, LB D.Shepher	R.Greene, S 25 W. Ims, RB 32 T.Ervin, 42 O.Burks, LS 43 53 J.Garvin, T 71 F d, WR 86 M.Taylor	, S 36 H.Br R.Wa	5 V.Scott, CB 37	B.Fowler, W P.Williams, I C/G 51 C.Ru OL 73 E.Gre	R 17 DB 3 iiz, Ll enide	E.Sanders, CE 4 J.Hardee, RE 52 C.Roberts ge, TE 82 A.Tr		24   8 J. B 5	D.Wash Gray, L 5 K.Ellis	ington, ( S 49 Z.W ss, OL 68	CB 26 lood, D.Kelly
CB 29 K.H J.Jackson T.Summe 76 J.Runy	Ioliman, RB , CB 39 C.Su rs, TE 45 J.L (an, WR 82 I	cott, S 24 30 J.Willia Illivan, LB .ovett, LB D.Shepher	R.Greene, S 25 W. Ims, RB 32 T.Ervin, 42 O.Burks, LS 43 53 J.Garvin, T 71 F d, WR 86 M.Taylor	, S 36 H.Br R.Wa	5 V.Scott, CB 37 adley, LB 44 gner, T 73 Y.Nijman, G	B.Fowler, W P.Williams, I C/G 51 C.Ru OL 73 E.Gre	R 17 DB 3 iiz, Ll enide	E.Sanders, CE 4 J.Hardee, RE B 52 C.Roberts ge, TE 82 A.Tr L 97 M.Roach,	R/RS 11 D.Harris, V 3 21 P.Robinson, RE 3 41 A.Kamara, DB 4 son, LB 53 Z.Baun, autman, TE 87 J.Co	24   8 J. B 5	D.Wash Gray, L 5 K.Ellis	ington, ( S 49 Z.W ss, OL 68	CB 26 lood, D.Kelly
CB 29 K.H J.Jackson T.Summe 76 J.Runy M.Adams,	Hollman, RB , CB 39 C.Su rs, TE 45 J.L (an, WR 82 I , DT 93 B.Wi	cott, S 24 30 J.Willia Illivan, LB .ovett, LB D.Shepher	R.Greene, S 25 W. ms, RB 32 T.Ervin, 42 O.Burks, LS 43 53 J.Garvin, T 71 F d, WR 86 M.Taylor K.Keke	, S 36 H.Br R.Wa	5 V.Scott, CB 37 adley, LB 44 gner, T 73 Y.Nijman, G	B.Fowler, W P.Williams, I C/G 51 C.Ru OL 73 E.Gre	R 17 DB 3 iiz, Li enid n, D	E.Sanders, CE 4 J.Hardee, RE B 52 C.Roberts ge, TE 82 A.Tr L 97 M.Roach,	R/RS 11 D.Harris, V 3 21 P.Robinson, RE 3 41 A.Kamara, DB son, LB 53 Z.Baun, autman, TE 87 J.Co DT 99 S.Tuttle	24   8 J. B 5	D.Wash Gray, L 5 K.Ellis	ington, ( S 49 Z.W ss, OL 68	CB 26 lood, D.Kelly
CB 29 K.H J.Jackson T.Summe 76 J.Runy M.Adams,	Hollman, RB , CB 39 C.Su rs, TE 45 J.L (an, WR 82 I , DT 93 B.Wi	cott, S 24 30 J.Willia Illivan, LB .ovett, LB D.Shepher	R.Greene, S 25 W. ms, RB 32 T.Ervin, 42 O.Burks, LS 43 53 J.Garvin, T 71 F d, WR 86 M.Taylor K.Keke <b>Did Not Play</b> —	, S 36 H.Br R.Wa	5 V.Scott, CB 37 adley, LB 44 gner, T 73 Y.Nijman, G	B.Fowler, W P.Williams, I C/G 51 C.Ru OL 73 E.Gre C.Granderso	R 17 DB 3 iiz, Li enid n, D	E.Sanders, CE 4 J.Hardee, RE B 52 C.Roberts ge, TE 82 A.Tr L 97 M.Roach,	R/RS 11 D.Harris, V 3 21 P.Robinson, RE 3 41 A.Kamara, DB 5 41 A.Kamara, DB 5 41 A.Kamara, DB 5 41 A.Kamara, DB 5 40 S.Baura, Sangara 5 40 S.Tuttle 5 40 S.Tuttle	24   8 J. B 5	D.Wash Gray, L 5 K.Ellis	ington, ( S 49 Z.W ss, OL 68	CB 26 lood, D.Kelly
CB 29 K.H J.Jackson T.Summe 76 J.Runy M.Adams, QB 8 T.Bo QB 8 T.Bo	Hollman, RB , CB 39 C.Su rs, TE 45 J.L (an, WR 82 I , DT 93 B.Wi oyle	cott, S 24 30 J.Willia Illivan, LB ovett, LB D.Shepher inn, DL 96	R.Greene, S 25 W. ms, RB 32 T.Ervin, 42 O.Burks, LS 43 53 J.Garvin, T 71 F d, WR 86 M.Taylor K.Keke Did Not Play — Not Active —	, S 36 H.Br R.Wa ; TE	5 V.Scott, CB 37 adley, LB 44 gner, T 73 Y.Nijman, G 87 J.Sternberger, DL 90 56 R.Ramsey, TE 81	B.Fowler, W P.Williams, I C/G 51 C.Ru OL 73 E.Gre C.Granderso OB 2 J.Wins WR 13 M.Th DT 93 D.On	R 17 DB 3- iiz, Li enide in, D ton ton	E.Sanders, CE 4 J.Hardee, RE B 52 C.Roberts ge, TE 82 A.Tr L 97 M.Roach,	R/RS 11 D.Harris, V 3 21 P.Robinson, RE 3 41 A.Kamara, DB son, LB 53 Z.Baun, autman, TE 87 J.Co DT 99 S.Tuttle	24   8 J. B 5! ok, [	D.Wash Gray, L 5 K.Ellis DE 95 N	hington, ( S 49 Z.W ss, OL 68 A.Hunt, E	CB 26 /ood, D.Kelly DE 96
CB 29 K.H J.Jackson T.Summe 76 J.Runy M.Adams, QB 8 T.Bo QB 8 T.Bo	Hollman, RB , CB 39 C.Su rs, TE 45 J.L (an, WR 82 I , DT 93 B.Wi oyle	cott, S 24 30 J.Willia Illivan, LB ovett, LB D.Shepher inn, DL 96	R.Greene, S 25 W. ms, RB 32 T.Ervin, 42 O.Burks, IS 43 53 J.Garvin, T 71 F d, WR 86 M.Taylor K.Keke Did Not Play — Not Active — CB 35 P.Nickerson	, S 36 H.Br R.Wa ; TE	5 V.Scott, CB 37 adley, LB 44 gner, T 73 Y.Nijman, G 87 J.Sternberger, DL 90 56 R.Ramsey, TE 81 Field Goals (m	B.Fowler, W P.Williams, I C/G 51 C.Ru OL 73 E.Gre C.Granderso QB 2 J.Wins WR 13 M.Th DT 93 D.On ade () & miss	R 17 DB 3- iiz, Li enide in, D ton ton	E.Sanders, CE 4 J.Hardee, RE B 52 C.Roberts ge, TE 82 A.Tr L 97 M.Roach,	R/RS 11 D.Harris, V 3 21 P.Robinson, RE 41 A.Kamara, DB. son, LB 53 Z.Baun, autman, TE 87 J.CC DT 99 S.Tuttle – <b>Did Not Play</b> — – <b>Not Active</b> — rearinger, LB 42 C.H	24    8 J. B 5! ok, [	D.Wash Gray, L 5 K.Ellis DE 95 N	hington, ( S 49 Z.W ss, OL 68 A.Hunt, E	CB 26 /ood, D.Kelly DE 96
CB 29 K.H J.Jackson T.Summe 76 J.Runy M.Adams, QB 8 T.Bo QB 8 T.Bo QB 10 J.L J.Deguara	Hollman, RB , CB 39 C.Su rs, TE 45 J.L (an, WR 82 I , DT 93 B.Wi oyle	cott, S 24 30 J.Willia Illivan, LB ovett, LB D.Shepher inn, DL 96	R.Greene, S 25 W. ms, RB 32 T.Ervin, 42 O.Burks, LS 43 53 J.Garvin, T 71 F d, WR 86 M.Taylor K.Keke Did Not Play — Not Active —	, S 36 H.Br R.Wa ; TE	5 V.Scott, CB 37 adley, LB 44 gner, T 73 Y.Nijman, G 87 J.Sternberger, DL 90 56 R.Ramsey, TE 81 Field Goals (m	B.Fowler, W P.Williams, I C/G 51 C.Ru OL 73 E.Gre C.Granderso OB 2 J.Wins WR 13 M.Th DT 93 D.On ade () & miss W.Lutz	R 17 DB 3- iiz, Li enide in, D ton ton	E.Sanders, CE 4 J.Hardee, RB 52 C.Roberts ge, TE 82 A.Tr L 97 M.Roach, s, DB 36 D.Sw ata	R/RS 11 D.Harris, V 3 21 P.Robinson, RE 3 41 A.Kamara, DB son, LB 53 Z.Baun, autman, TE 87 J.CC DT 99 S.Tuttle - <b>Did Not Play</b> - <b>Not Active</b> earinger, LB 42 C.H (45) (35)	24    8 J. B 5! ok, [	D.Wash Gray, L 5 K.Ellis DE 95 M	nington, ( S 49 Z.W ss, OL 68 A.Hunt, E 92 M.Dav	2B 26 food, D.Kelly DE 96
CB 29 K.F. J.Jackson T.Summe 76 J.Runy M.Adams, QB 8 T.Bc QB 10 J.L J.Deguara M.Crosby	Hollman, RB , CB 39 C.SJ rs, TE 45 J van, WR 82 I , DT 93 B.Wi oyle ove, WR 17 a, DL 97 K.Cl	cott, S 24 30 J.Willia Illivan, LB ovett, LB D.Shepher inn, DL 96 D.Adams, lark	R.Greene, S 25 W. ms, RB 32 T.Ervin, 42 O.Burks, IS 43 53 J.Garvin, T 71 F d, WR 86 M.Taylor K.Keke Did Not Play — Not Active — CB 35 P.Nickerson (52) (33)	, S 36 H.Br R.Wa ; TE	5 V.Scott, CB 37 adley, LB 44 gner, T 73 Y.Nijman, G 87 J.Sternberger, DL 90 56 R.Ramsey, TE 81 Field Goals (m	B. Fowler, W P. Williams, I C/G 51 C. Ru OL 73 E.Gre C. Granderso OB 2 J. Wins WR 13 M. Th DT 93 D.On ade () & miss W.Lutz 1	R 17 DB 3- iiz, Li enide in, D ton ton	E.Sanders, CE 4 J.Hardee, RB 52 C.Roberts ge, TE 82 A.Tr L 97 M.Roach, s, DB 36 D.Sw tta	R/RS 11 D.Harris, V 3 21 P.Robinson, RR 3 41 A.Kamara, DB son, LB 53 Z.Baun, autman, TE 87 J.CC DT 99 S.Tuttle - <b>Did Not Play</b> — - <b>Not Active</b> — - eearinger, LB 42 C.H (45) (35) <b>3 4</b>	24    8 J. B 5! ok, [	D.Wash Gray, L 5 K.Ellis DE 95 M	nington, ( S 49 Z.W ss, OL 68 A.Hunt, E 92 M.Dav 92 M.Dav	CB 26 Yood, D.Kelly DE 96 Yenport,
CB 29 K.F. J.Jackson T.Summe 76 J.Runy M.Adams, QB 8 T.Bc QB 10 J.L J.Deguara M.Crosby VISITOR:	Ioliman, RB , CB 39 C.Su rs, TE 45 J.L , DT 93 B.Wi ove, WR 17 a, DL 97 K.Cl Gr	cott, S 24 30 J.Willia Illivan, LB .ovett, LB D.Shepher inn, DL 96 D.Adams, lark	R.Greene, S 25 W. ms, RB 32 T.Ervin, 42 O.Burks, LS 43 53 J.Garvin, T 71 F d, WR 86 M.Taylor K.Keke <b>Did Not Play</b> — <b>Not Active</b> — CB 35 P.Nickerson (52) (33) Packers	, S 36 H.Br R.Wa ; TE	5 V.Scott, CB 37 adley, LB 44 gner, T 73 Y.Nijman, G 87 J.Sternberger, DL 90 56 R.Ramsey, TE 81 Field Goals (m	B. Fowler, W P. Williams, I C/G 51 C. Ru OL 73 E.Gre C. Granderso OB 2 J. Wins WR 13 M. Th DT 93 D.On ade () & miss W.Lutz 1 3	R 17 DB 3- iiz, Li enide in, D ton ton	E.Sanders, CE 4 J.Hardee, RE B 52 C.Roberts ge, TE 82 A.Tr L 97 M.Roach, s, DB 36 D.Sw ata	R/RS 11 D.Harris, V 3 21 P.Robinson, RE 3 41 A.Kamara, DB 50 n, LB 53 Z.Baun, autman, TE 87 J.Cc DT 99 S.Tutle - <b>Did Not Play</b> — - <b>Not Active</b> — rearinger, LB 42 C.F (45) (35) <b>3 4</b> 14 10	24    8 J. B 5! ok, [	D.Wash Gray, L 5 K.Ellis DE 95 M	nington, ( S 49 Z.W ss, OL 68 <i>A</i> .Hunt, E 92 M.Dav 92 M.Dav	CB 26 Yood, D.Kelly DE 96 Yenport Total 37
CB 29 K.H J.Jackson T.Summe 76 J.Runy M.Adams, QB 8 T.Bo QB 10 J.L	Ioliman, RB , CB 39 C.Su rs, TE 45 J.L , DT 93 B.Wi ove, WR 17 a, DL 97 K.Cl Gr	cott, S 24 30 J.Willia Illivan, LB ovett, LB D.Shepher inn, DL 96 D.Adams, lark	R.Greene, S 25 W. ms, RB 32 T.Ervin, 42 O.Burks, LS 43 53 J.Garvin, T 71 F d, WR 86 M.Taylor K.Keke <b>Did Not Play</b> — <b>Not Active</b> — CB 35 P.Nickerson (52) (33) Packers	, S 36 H.Br R.Wa ; TE	5 V.Scott, CB 37 adley, LB 44 gner, T 37 Y.Nijman, G 87 J.Sternberger, DL 90 56 R.Ramsey, TE 81 Field Goals (m. )	B. Fowler, W P. Williams, I C/G 51 C. Ru OL 73 E.Gre C. Granderso OB 2 J. Wins WR 13 M. Th DT 93 D.On ade () & miss W.Lutz 1 3 7	R 17 DB 3- iiz, Li enide in, D ton ton	E.Sanders, CE 4 J.Hardee, RB 52 C.Roberts ge, TE 82 A.Tr L 97 M.Roach, s, DB 36 D.Sw tta	R/RS 11 D.Harris, V 3 21 P.Robinson, RR 3 41 A.Kamara, DB son, LB 53 Z.Baun, autman, TE 87 J.CC DT 99 S.Tuttle - <b>Did Not Play</b> — - <b>Not Active</b> — - eearinger, LB 42 C.H (45) (35) <b>3 4</b>	24    8 J. B 5! ok, [	D.Wash Gray, L 5 K.Ellis DE 95 M	nington, ( S 49 Z.W ss, OL 68 A.Hunt, E 92 M.Dav 92 M.Dav	2B 26 /ood, D.Kelly DE 96 //
CB 29 K.F. J.Jackson T. Summe 76 J.Runy M.Adams, QB 8 T.Bu QB 10 J.L J.Deguara M.Crosby VISITOR: HOME:	Ioliman, RB , CB 39 C.Su rs, TE 45 J.J. rs, TE 45 J.J. avan, WR 82 D , DT 93 B.Wi ove, WR 17 a, DL 97 K.Ci Gr Gr	cott, S 24 30 J.William, LB J.Shepher nn, DL 96 D.Adams, lark	R.Greene, S 25 W. ms, RB 32 T.Ervin, 42 O.Burks, LS 43 53 J.Garvin, T 71 F d, WR 86 M.Taylor K.Keke Did Not Play — Not Active — CB 35 P.Nickerson (52) (33) Packers s Saints	, S 36 H.Br R.Wa ;, TE n, LB	5 V.Scott, CB 37 adley, LB 44 gner, T 37 V.Nijman, G 87 J.Sternberger, DL 90 56 R.Ramsey, TE 81 Field Goals (m. ) Scori	B. Fowler, W P. Williams, I C/G 51 C. Ru OL 73 E.Gre C. Granderso OB 2 J. Wins WR 13 M. Th DT 93 D.On ade () & miss W.Lutz 1 3 7 ng Plays	R 17 DB 3- iiz, Li enide in, D ton ton	E.Sanders, CE 4 J.Hardee, RE B 52 C.Roberts ge, TE 82 A.Tr L 97 M.Roach, s, DB 36 D.Sw ata	R/RS 11 D.Harris, V 3 21 P.Robinson, RE 3 41 A.Kamara, DB 50 n, LB 53 Z.Baun, autman, TE 87 J.Cc DT 99 S.Tutle - <b>Did Not Play</b> — - <b>Not Active</b> — rearinger, LB 42 C.F (45) (35) <b>3 4</b> 14 10	24    8 J. B 5! ok, [	D.Wash Gray, L 5 K.Ellis DE 95 M en, DE 9 c	hington, ( S 49 Z.W ss, OL 68 A.Hunt, E 92 M.Dav 92 M.Dav	CB 26 (ood, D.Kelly DE 96 renport <b>Total</b> 37 30
CB 29 K.F. J.Jackson T.Summe 76 J.Runy M.Adams, QB 8 T.Bc QB 10 J.L J.Deguara M.Crosby VISITOR: HOME:	Ioliman, RB , CB 39 C.Su rs, TE 45 J.J. rs, TE 45 J.J. avan, WR 82 D ove, WR 17 a, DL 97 K.Cl Gr Gr Qtr	cott, S 24 30 J.Williada Illivan, LB J.Shepher Inn, DL 96 D.Adams, lark Teen Bay F ew Orlean: Time	R.Greene, S 25 W. ms, RB 32 T.Ervin, 42 O.Burks, LS 43 53 J.Garvin, T 71 F d, WR 86 M.Taylor K.Keke Did Not Play — Not Active — CB 35 P.Nickerson (52) (33) Packers s Saints	, S 36 H.Br R.Wa r, TE ) (49 ) (49	5 V.Scott, CB 37 adley, LB 44 gner, T 37 Y.Nijman, G 87 J.Sternberger, DL 90 56 R.Ramsey, TE 81 Field Goals (m ) Field Goals (m ) Scori ctra Point) (Drive Info	B. Fowler, W P. Williams, I C/G 51 C. Ru OL 73 E.Gre C. Granderso OB 2 J. Wins WR 13 M. Th DT 93 D.On ade () & miss W.Lutz 1 3 7 ng Plays	R 17 DB 3- iiz, Li enide in, D ton ton	E.Sanders, CE 4 J.Hardee, RE B 52 C.Roberts ge, TE 82 A.Tr L 97 M.Roach, s, DB 36 D.Sw ata	R/RS 11 D.Harris, V 3 21 P.Robinson, RE 3 41 A.Kamara, DB 50 n, LB 53 Z.Baun, autman, TE 87 J.Cc DT 99 S.Tutle - <b>Did Not Play</b> — - <b>Not Active</b> — rearinger, LB 42 C.F (45) (35) <b>3 4</b> 14 10	24    8 J. B 5! ok, [	D.Wash Gray, L 5 K.Ellis DE 95 M en, DE 9 c	hington, ( S 49 Z.W ss, OL 68 A.Hunt, E 92 M.Dav 92 M.Dav 0 0 Visitor	DE 26 food, D.Kelly FE 96 renport Total 37 30
CB 29 K.F. J.Jackson T. Summe 76 J.Runy M.Adams, DB 8 T.Bo DB 10 J.L J.Deguara M.Crosby //ISITOR: HOME: eam ackers	toliman, RB , CB 39 C.Su rs, TE 45.1.1 an, WR 82 L , DT 93 B.Wi oyle ove, WR 17 a, DL 97 K.Ci Gr Ne Qtr 1	cott, S 24 30 J.Williada Illivan, LB J.Shepher Inn, DL 96 D.Adams, ark reen Bay F ew Orlean: <b>Time</b> 7:30	R.Greene, S 25 W. ms, RB 32 T.Ervin, 42 O.Burks, IS 43 53 J.Garvin, T 71 F d, WR 86 M.Taylor K.Keke Did Not Play — Not Active — CB 35 P.Nickerson (52) (33) Packers s Saints Play Descriptior M.Crosby 52 yd. F	, S 36 H.Br R.Wa r, TE ) (49 ) (49	5 V.Scott, CB 37 adley, LB 44 greer, T 7 Y.Nijman, G 87 J.Sternberger, DL 90 56 R.Ramsey, TE 81 Field Goals (m ) Scori ttra Point) (Drive Info Goal (10-35, 5:38)	B. Fowler, W P. Williams, I C/G 51 C. Ru OL 73 E.Gre C. Granderso OB 2 J. Wins WR 13 M. Th DT 93 D.On; ade () & miss W.Lutz 1 3 7 ng Plays D)	R 17 DB 3 liz, Ll enide n, D ton ooma yema ed) -	E.Sanders, CE 4 J.Hardee, RE B 52 C.Roberts ge, TE 82 A.Tr L 97 M.Roach, s, DB 36 D.Sw ata	R/RS 11 D.Harris, V 3 21 P.Robinson, RE 3 41 A.Kamara, DB 50 n, LB 53 Z.Baun, autman, TE 87 J.Cc DT 99 S.Tutle - <b>Did Not Play</b> — - <b>Not Active</b> — rearinger, LB 42 C.F (45) (35) <b>3 4</b> 14 10	24    8 J. B 5! ok, [	D.Wash Gray, L 5 K.Ellis DE 95 M en, DE 9 c	inington, ( S 49 2.W ss, OL 68 Л.Hunt, E 92 M.Dav 92 M.Dav 0 0 0 Visitor 3	28 26 food, D.Kelly Fe 96 renport Total 37 30
CB 29 K.F I.Jackson T.Summe 76 J.Runy M.Adams, DB 8 T.Bc DB 10 J.L J.Deguara M.Crosby VISITOR: HOME: eam ackers aints	Ioliman, RB , CB 39 C.Su rs, TE 45 J.J. aran, WR 82 D Joyle ove, WR 17 a, DL 97 K.Cl Gr Gr Qtr 1 1	cott, S 24 30 J.William, LB covett, LB J.Shepher D.Adams, ark Time 7:30 5:07	R.Greene, S 25 W. ms, RB 32 T.Ervin, 42 O.Burks, IS 43 53 J.Garvin, T 71 F d, WR 86 M.Taylor K.Keke Did Not Play — Not Active — CB 35 P.Nickerson (52) (33) Packers s Saints Play Description M.Crosby 52 yd. F A.Kamara 11 yd. p	, S 36 H.Br R.Wa , TE , TE , LB ) (49 ) (49	5 V.Scott, CB 37 adley, LB 44 gner, T 73 Y.Nijman, G 87 J.Sternberger, DL 90 56 R.Ramsey, TE 81 Field Goals (m ) Scori tra Point) (Drive Info Goal (10-35, 5:38) from D.Brees (W.Lutz ki	B. Fowler, W P. Williams, I C/G 51 C. Ru OL 73 E.Gre C. Granderso OB 2 J. Wins WR 13 M. Th DT 93 D.On; ade () & miss W.Lutz 1 3 7 ng Plays D)	R 17 DB 3 liz, Ll enide n, D ton ooma yema ed) -	E.Sanders, CE 4 J.Hardee, RE B 52 C.Roberts ge, TE 82 A.Tr L 97 M.Roach, s, DB 36 D.Sw ata	R/RS 11 D.Harris, V 3 21 P.Robinson, RE 3 41 A.Kamara, DB 50 n, LB 53 Z.Baun, autman, TE 87 J.Cc DT 99 S.Tutle - <b>Did Not Play</b> — - <b>Not Active</b> — rearinger, LB 42 C.F (45) (35) <b>3 4</b> 14 10	24    8 J. B 5! ok, [	D.Wash Gray, L 5 K.Ellis DE 95 M en, DE 9 c	hington, ( S 49 Z.W ss, OL 68 Л.Hunt, E 92 M.Dav 92 M.Dav 0 0 Visitor 3 3	28 26 food, D.Kelly renport Total 37 30 Hom
CB 29 K.F. J.2ackson T.Summe 76 J.Runy M.Adams, CB 8 T.Bc CB 10 J.L J.Deguara M.Crosby VISITOR: HOME: eam ackers aints ackers	Ioliman, RB , CB 39 C.Su rs, TE 45 J.J. rs, TE 45 J.J. rs, TE 45 J.J. syle ove, WR 17 a, DL 97 K.Cl Gr Gr Qtr 1 1 2	cott, S 24 30 J.William, LB B.ovett, LB J.Shepher Inn, DL 96 D.Adams, lark Time Feen Bay F ew Orlean: Time 7:30 5:07 14:12	R.Greene, S 25 W. ms, RB 32 T.Ervin, 42 O.Burks, IS 43 53 J.Garvin, T 71 F d, WR 86 M.Taylor K.Keke Did Not Play — Not Active — CB 35 P.Nickerson (52) (33) Packers s Saints Play Description M.Crosby 52 yd. F A.Kamara 11 yd. j M.Crosby 33 yd. F	, S 36 H.Br R.Wa , TE , TE , LB ) (49 ) (49	5 V.Scott, CB 37 adley, LB 44 gner, T 73 Y.Nijman, G 87 J.Sternberger, DL 90 56 R.Ramsey, TE 81 Field Goals (m ) Field Goals (m ) Scori ttra Point) (Drive Info Goal (10-35, 5:38) from D.Brees (W.Lutz ki Goal (12-60, 5:55)	B. Fowler, W P. Williams, I C/G 51 C. Ru OL 73 E.Gre C. Granderso OB 2 J. Wins WR 13 M.Th DT 93 D.On ade () & miss W.Lutz 1 3 7 ng Plays 	R 17 DB 3- iiz, Li enid n, D ton ton ed) -	E.Sanders, CE 4 J.Hardee, RE B 52 C.Roberts ge, TE 82 A.Tr L 97 M.Roach, s, DB 36 D.Sw ata	R/RS 11 D.Harris, V 3 21 P.Robinson, RE 3 41 A.Kamara, DB 50 n, LB 53 Z.Baun, autman, TE 87 J.Cc DT 99 S.Tutle - <b>Did Not Play</b> — - <b>Not Active</b> — rearinger, LB 42 C.F (45) (35) <b>3 4</b> 14 10	24    8 J. B 5! ok, [	D.Wash Gray, L 5 K.Ellis DE 95 M en, DE 9 c	inington, ( S 49 2.W ss, OL 68 Л.Hunt, E 92 M.Dav 92 M.Dav 0 0 Visitor 3 3 6	28 26 food, D.Kelly renport Total 37 30 Hom
CB 29 K.F. L.Jackson F. Summe 76 J.Runy M.Adams, DB 8 T.Bo DB 10 J.L L.Deguara M.Crosby VISITOR: 40ME: eam ackers aints ackers ackers	Ioliman, RB , CB 39 C.Su rs, TE 45 J.J. aran, WR 82 D ove, WR 17 a, DL 97 K.Ci Gr Qtr 1 1 2 2 2	cott, S 24 30 J.Willia Ilivan, LB ovett, LB D.Shepher Inn, DL 96 D.Adams, lark reen Bay F ew Orlean: <b>Time</b> 7:30 5:07 14:12 10:32	R.Greene, S 25 W. ms, RB 32 T.Ervin, 42 O.Burks, IS 43 53 J.Garvin, T 71 F d, WR 86 M.Taylor K.Keke Did Not Play — CB 35 P.Nickerson (52) (33) Packers s Saints Play Description M.Crosby 52 yd. F A.Kamara 11 yd. F M.Crosby 33 yd. F	, S 36 H.Br R.Wa R.Wa , TE ) (49 ) (49)	5 V.Scott, CB 37 adley, LB 44 gner, T 37 V.Nijman, G 87 J.Sternberger, DL 90 56 R.Ramsey, TE 81 Field Goals (m.) 	B. Fowler, W P. Williams, I C/G 51 C. Ru OL 73 E.Gre C. Granderso OB 2 J. Wins WR 13 M.Th DT 93 D.On ade () & miss W.Lutz 1 3 7 ng Plays 	R 17 DB 3- iiz, Li enid n, D ton ton ed) -	E.Sanders, CE 4 J.Hardee, RE B 52 C.Roberts ge, TE 82 A.Tr L 97 M.Roach, s, DB 36 D.Sw ata	R/RS 11 D.Harris, V 3 21 P.Robinson, RE 3 41 A.Kamara, DB 50 n, LB 53 Z.Baun, autman, TE 87 J.Cc DT 99 S.Tutle - <b>Did Not Play</b> — - <b>Not Active</b> — rearinger, LB 42 C.F (45) (35) <b>3 4</b> 14 10	24    8 J. B 5! ok, [	D.Wash Gray, L 5 K.Ellis DE 95 M en, DE 9 c	ington, (, S 49 Z, W, S, OL 68 S, S 49 Z, W, S, OL 68 S,	28 26 food, D.Kell E 96 renport Total 37 30 Hom
DB 29 (K. S. Summer 6 J. Runy, M. Adams, DB 10 J.L. D. Deguara M. Crosby JISITOR: doME: doME: doME: doMe: doMe: domes down ackers ackers ackers aints	Ioliman, RB , CB 39 C.Su rs, TE 45 J.J. an, WR 82 L D 73 B.Wi ove, WR 17 a, DL 97 K.Ci Gr Ne Qtr 1 1 2 2 2 2	cott, S 24 30 J.Willia Illivan, LB ovett, LB D.Shepher Inn, DL 96 D.Adams, ark reen Bay F ew Orlean Time 7:30 5:07 14:12 10:32 4:28	R.Greene, S 25 W. ms, RB 32 T.Ervin, 42 O.Burks, IS 43 53 J.Garvin, T 71 F d, WR 86 M.Taylor K.Keke Did Not Play — CB 35 P.Nickerson (52) (33) Packers s Saints Play Description M.Crosby 52 yd. F A.Kamara 11 yd. J M.Crosby 33 yd. F A.Lazard 5 yd. Fiel	, S 36 H.Br R.Wa R.Wa T, TE ) (49 ) (49) (49) (49) (49) (49) (49) (49) (49	5 V.Scott, CB 37 adley, LB 44 gner, T 73 Y.Nijman, G 87 J.Sternberger, DL 90 56 R.Ramsey, TE 81 Field Goals (m ) Field Goals (m ) Scori ctra Point) (Drive Info Goal (10-35, 5:38) from D.Brees (W.Lutz ki Goal (12-60, 5:55) m A.Rodgers (M.Crosby ial (11-49, 6:04)	B. Fowler, W P. Williams, I C/G 51 C. Ru OL 73 E.Gre C. Granderso OB 2 J. Wins WR 13 M.Th DT 93 D.On; ade () & miss W.Lutz 1 3 7 ng Plays 	R 17 DB 3- iiz, Li enide in, D ton ton ed) - 27)	E.Sanders, CE 4 J.Hardee, RE B 52 C.Roberts ge, TE 82 A.Tr L 97 M.Roach, s, DB 36 D.Sw ata	R/RS 11 D.Harris, V 3 21 P.Robinson, RE 3 41 A.Kamara, DB 50 n, LB 53 Z.Baun, autman, TE 87 J.Cc DT 99 S.Tutle - <b>Did Not Play</b> — - <b>Not Active</b> — rearinger, LB 42 C.F (45) (35) <b>3 4</b> 14 10	24    8 J. B 5! ok, [	D.Wash Gray, L 5 K.Ellis DE 95 M en, DE 9 c	inington, K. S. 49 Z. M. S. 49 Z. M. S. 49 Z. M. 92 M.Dav 92 M.Dav 0 0 0 Visitor 3 3 6 13 13	28 26 (sod, D.Kell E 96 renport Total 37 30 Hom
DB 29 (K. S. Summe J. Jackson 76 J. Runy 208 8 T. Bd 208 8 T. Bd 208 10 J. L. Deguara 208 10 J. L. Deguara 208 10 J. L. Deguara 208 10 J. L. Steven 208 10 J. Steven 208 10 J. S	Ioliman, RB , CB 39 C.Su rs, TE 45 J.J. aan, WR 82 D oyle ove, WR 17 a, DL 97 K.Cl Gr Qtr 1 1 2 2 2 2 2	cott, S 24 30 J.Willia Millivan, LB J.Shepher Inn, DL 96 D.Adams, ark Time 7:30 5:07 14:12 10:32 4:28 0:06	R.Greene, S 25 W. ms, RB 32 T.Ervin, 42 O.Burks, IS 43 53 J.Garvin, T 71 F d, WR 86 M.Taylor K.Keke Did Not Play — CB 35 P.Nickerson (52) (33 Packers s Saints Play Description M.Crosby 52 yd. F A.Kamara 11 yd. F M.Crosby 33 yd. F A.Lazard 5 yd. Fiel E.Sanders 10 yd. J	, S 36 H.Br R.Wa R.Wa , TE ) (49 ) (49) ) (49)	5 V.Scott, CB 37 adley, LB 44 gmcr, T 73 Y.Nijman, G 87 J.Sternberger, DL 90 56 R.Ramsey, TE 81 Field Goals (m.) Field Goals (m.) Scori ttra Point) (Drive Info Goal (10-35, 5:38) from D.Brees (W.Lutz ki Goal (12-60, 5:55) om A.Rodgers (M.Crosby ai (11-49, 6:04) from D.Brees (W.Lutz k	B. Fowler, W P. Williams, I C/G 51 C. Ru OL 73 E.Gre C. Granderso QB 2 J.Wins WR 13 M.Th DT 93 D.On ade () & miss W.Lutz 1 3 7 ng Plays 	R 17 DB 3- iiz, Li enide in, D ton ton ed) - 27)	E.Sanders, CE 4 J.Hardee, RE B 52 C.Roberts ge, TE 82 A.Tr L 97 M.Roach, s, DB 36 D.Sw ata	R/RS 11 D.Harris, V 3 21 P.Robinson, RE 3 41 A.Kamara, DB 50 n, LB 53 Z.Baun, autman, TE 87 J.Cc DT 99 S.Tutle - <b>Did Not Play</b> — - <b>Not Active</b> — rearinger, LB 42 C.F (45) (35) <b>3 4</b> 14 10	24    8 J. B 5! ok, [	D.Wash Gray, L 5 K.Ellis DE 95 M en, DE 9 c	sington, K S 49 Z M S 49 Z M M Hunt, L 92 M.Dav 92 M.Dav 92 M.Dav 92 M.Dav 92 M.Dav 92 M.Dav 93 3 6 13 13 13	28 26 (sod, D.Keliy Fenport Total 37 30 Hom
DE 28 (A. F. Summe J. J.ackson 76 J.Runy M.Adams, 208 8 T.B.C 208 8 T.B.C 208 8 T.B.C 208 10 J.L. J.Deguara 208 10 J.L. J.Deguara 208 10 J.L. J.Deguara 208 10 J.L. J.Crosby VISITOR: 400 Kers ackers aints ackers ackers ackers aints ackers	Ioliman, RB , CB 39 C.Su rs, TE 45 J.J. ran, WR 82 D ayle ove, WR 17 a, DL 97 K.Cl Gr Qtr 1 1 2 2 2 2 3	cott, S 24 30 J.William, LB sovett, LB J.Shepher Inn, DL 96 D.Adams, lark Time 7:30 5:07 14:12 10:32 4:28 0:06 12:58	R.Greene, S 25 W. ms, RB 32 T.Ervin, 42 O.Burks, IS 43 53 J.Garvin, T 71 F d, WR 86 M.Taylor K.Keke Did Not Play — CB 35 P.Nickerson (52) (33) Packers s Saints Play Description M.Crosby 52 yd. F A.Lazard 5 yd. pa W.Lutz 45 yd. Fiel E.Sanders 10 yd. J A.Jones 1 yd. run	, S 36 H.Br R.Wa , TE , TE , TE , LB ) (49 ) (49) ) (	5 V.Scott, CB 37 adley, LB 44 gmcr, T 3Y.Nijman, G 87 J.Sternberger, DL 90 56 R.Ramsey, TE 81 	B. Fowler, W P. Williams, I C/G 51 C. Ru OL 73 E.Gre C. Granderso QB 2 J.Wins WR 13 M.Th DT 93 D.On ade () & miss W.Lutz 1 3 7 ng Plays 	R 17 DB 3- iiz, Li enide in, D ton ton ed) - 27)	E.Sanders, CE 4 J.Hardee, RE B 52 C.Roberts ge, TE 82 A.Tr L 97 M.Roach, s, DB 36 D.Sw ata	R/RS 11 D.Harris, V 3 21 P.Robinson, RE 3 41 A.Kamara, DB 50 n, LB 53 Z.Baun, autman, TE 87 J.Cc DT 99 S.Tutle - <b>Did Not Play</b> — - <b>Not Active</b> — rearinger, LB 42 C.F (45) (35) <b>3 4</b> 14 10	24    8 J. B 5! ok, [	D.Wash Gray, L 5 K.Ellis DE 95 M en, DE 9 c	iningtion, K S 49 Z M, S 49 Z M, M, Hunt, E 92 M.Dav 92 M.Dav 92 M.Dav 92 M.Dav 93 M.Dav 93 M.Dav 94 M.Dav 95 M.Dav 95 M.Dav 96 M.Dav 97 M.Dav 97 M.Dav 97 M.Dav 98 M.Dav 98 M.Dav 99 M.Dav 99 M.Dav 99 M.Dav 99 M.Dav 90 M	28 26 (sod, D. Keliy Fenport Total 37 30 Hom 1 1 1
CB 29 K.F. J.Jackson T.Summe 76 J.Runy M.Adams, QB 8 T.Bc QB 10 J.L J.Deguara M.Crosby VISITOR:	Ioliman, RB , CB 39 C.Su rs, TE 45 J.J. aan, WR 82 D oyle ove, WR 17 a, DL 97 K.Cl Gr Qtr 1 1 2 2 2 2 2	cott, S 24 30 J.William, LB 30 J.William, LB 20 Shepher inn, DL 96 D.Adams, lark reen Bay F ew Orlean: <b>Time</b> 7:30 5:07 14:12 10:32 4:28 0:06 12:55	R.Greene, S 25 W. ms, RB 32 T.Ervin, 42 O.Burks, IS 43 53 J.Garvin, T 71 F d, WR 86 M.Taylor K.Keke Did Not Play — CB 35 P.Nickerson (52) (33) Packers s Saints Play Description M.Crosby 52 yd. F A.Lazard 5 yd. pa: W.Lutz 45 yd. Fiel E.Sanders 10 yd. run W.Lutz 35 yd. Fiel	, S 36 H.Br R.Wa , TE , TE , TE , LB ) (49 ) (49)) (49) )	5 V.Scott, CB 37 adley, LB 44 gmcr, T 3Y.Nijman, G 87 J.Sternberger, DL 90 56 R.Ramsey, TE 81 	B. Fowler, W P. Williams, I C/G 51 C. Ru OL 73 E.Gre C. Granderso OB 2 J. Wins WR 13 M.Th DT 93 D.On ade () & miss W.Lutz 1 3 7 mg Plays >) ick) (4-77, 2:23 y kick) (3-50, 1: ick) (11-61, 2:3	R 17 DB 3. iiz, Ll enide n, D ton ooma ooma ed) - 27) 44)	E.Sanders, CE 4 J.Hardee, RE B 52 C.Roberts ge, TE 82 A.Tr L 97 M.Roach, s, DB 36 D.Sw ata	R/RS 11 D.Harris, V 3 21 P.Robinson, RE 3 41 A.Kamara, DB 50 n, LB 53 Z.Baun, autman, TE 87 J.Cc DT 99 S.Tutle - <b>Did Not Play</b> — - <b>Not Active</b> — rearinger, LB 42 C.F (45) (35) <b>3 4</b> 14 10	24    8 J. B 5! ok, [	D.Wash Gray, L 5 K.Ellis DE 95 M en, DE 9 c	sington, K S 49 Z M S 49 Z M M Hunt, L 92 M.Dav 92 M.Dav 92 M.Dav 92 M.Dav 92 M.Dav 92 M.Dav 93 3 6 13 13 13	28 26 (sod, D.Kell) D.Kell renport <b>Tota</b> 37 30 <b>Hom</b>

### **National Football League Game Summary**

NFL Copyright © 2020 by The National Football League. All rights reserved. This summary and play-by-play is for the express purpose of assisting media in their coverage of the game; any other use of this material is prohibited without the written permission of the National Football League.

Saints	3	0:33	A.Kamara 52 yd. pass from D.Brees (W.Lutz kick) (3-75, 1:44)	27	27
Packers	4	8:47	M.Crosby 49 yd. Field Goal (7-26, 3:32)	30	27
Packers	4	2:00	R.Tonyan 1 yd. pass from A.Rodgers (M.Crosby kick) (7-64, 4:36)	37	27
Saints	4	0:32	W.Lutz 34 yd. Field Goal (9-59, 1:28)	37	30
Paid Attendan	ce: 748			Time:	3:11

### **Final Individual Statistics**

	Gree	en Bay	/ Pac	kers								New	/ Orle	ans S	aints				
RUSHING			ATT	YDS	AVG	ì	LG	TD	RUSH	ING				ATT	YDS	AVG	i	LG	TD
A.Jones			16	69	4.3	5	19	1	L.Murray					12	58	4.8	3	10	0
J.Williams			6	14	2.3	1	6	0	A.Kamara					6	58	9.7		49	0
A.Rodgers			2	12	6.0	)	13	0	T.Hill					2	6	3.0	)	8	0
T.Ervin			1	5	5.0	)	5	0											
A.Lazard			1	-2	-2.0	)	-2	0											
Total			26	98	3.8	3	19	1	Total					20	122	6.1		49	0
PASSING	ATT	СМР	YDS	SK/YD	TD	LG	IN	RT	PASS	ING		ATT	СМР	YDS	SK/YD	TD	LG	[N	RT
A.Rodgers	32	21	283	1/12	3	72	0	124.9	D.Bree	s		36	29	288	2/13	3	52	0	127.8
Total	32	21	283	1/12	3	72	0	124.9	Total			36	29	288	2/13	3	52	0	127.8
PASS RECEIVING		TAR	REC	YDS	AVG	ì	LG	TD	PASS	RECE	IVING		TAR	REC	YDS	AVG	i	LG	TD
A.Lazard		8	6	146	24.3	5	72	1	A.Kam	ara			14	13	139	10.7		52	2
R.Tonyan		5	5	50	10.0	)	16	1	E.Sand	lers			5	4	56	14.0	)	18	1
J.Sternberger		3	3	36	12.0	)	23	0	T.Smit	h			6	4	42	10.5	;	19	0
A.Jones		4	2	17	8.5	;	12	0	J.Cook				3	2	21	10.5	i	13	0
T.Ervin		2	2	8	4.0	)	5	0	A.Trau	tman			2	2	17	8.5	i	10	0
M.Lewis		2	1	18	18.0	)	18	1	D.Harris			3	2	5	2.5	i	3	0	
M.Valdes-Scantling		4	1	5	5.0	)	5	0	L.Murray			1	1	7	7.0	)	7	0	
J.Williams		1	1	3	3.0	)	3	0	T.Hill				1	1	1	1.0	)	1	0
D.Shepherd		1	0	0	0.0	)	0	0											
Total		30	21	283	13.5	;	72	3	Total				35	29	288	9.9	)	52	3
INTERCEPTIONS			NO	YDS	AVG	ì	LG	TD	INTE	CEPT	TIONS			NO	YDS	AVG	i	LG	TD
Total			0	0	0	)	0	0	Total					0	0	C	)	0	0
PUNTING	NO	YDS	AVG	NET	тв	. 1	N20	LG	PUNT	ING		NO	YDS	AVG	NET	TB	IN	20	LG
J.Scott	1	38	38.0	24.0	0	)	0	38	T.Mors	tead		3	115	38.3	38.3	C	)	0	46
Total	1	38	38.0	24.0	0	)	0	38	Total			3	115	38.3	38.3	C	)	0	46
PUNT RETURNS		NO	YDS	AVG	FC		LG	TD	PUNT	RETU	JRNS		NO	YDS	AVG	FC	:	LG	TD
T.Ervin		0	0	0.0	3	;	0	0	D.Harr	is			1	14	14.0	C	)	14	0
Total		0	0	0.0	3	5	0	0	Total				1	14	14.0	C	)	14	0
KICKOFF RETURNS		NO	YDS	AVG	FC		LG	TD	кіск	OFF R	ETURNS		NO	YDS	AVG	FC	:	LG	TD
T.Ervin		2	30	15.0	0	)	17	0	D.Harr	is			3	78	26.0	C	)	30	0
[OUT OF BOUNDS]		1	0	0.0	0	)	0	0	[TOUC	HBAC	K]		5	0	0.0	C	)	0	0
[TOUCHBACK]		4	0	0.0	0	)	0	0											
Total		2	30	15.0	0	)	17	0	Total				3	78	26.0	C	)	30	0
Green Bay P	ackers																		
FUMBLES				FUM	LO	ST	01	WN-REC	YDS	TD	FORCED	OPF	-REC	YDS	TD	OUT	-BDS	_	
Z.Smith				C	)	0		0	-	0	1		1	0	0		C	)	
O.Burks				C	)	0		0	0	0	1		0	0	0		C	)	
K.Keke				C		0		0		0	1		0	0	0		C		
Total				C	)	0		0	0	0	3		1	0	0		C	)	

New Orleans Saints FUMBLES	FUM	LOST	OWN-REC	YDS	TD	FORCED	OPP-REC	YDS	тр	OUT-BDS
				-				-		
D.Brees	1	0	0	0	0	0	0	0	0	0
D.Harris	1	0	0	0	0	0	0	0	0	0
T.Hill	1	1	0	0	0	0	0	0	0	0
J.Gray	0	0	1	0	0	0	0	0	0	0
A.Peat	0	0	1	0	0	0	0	0	0	0
Total	3	1	2	0	0	0	0	0	0	0

### **Final Team Statistics**

	Visitor Packers	Home Saints
TOTAL FIRST DOWNS	24	21
By Rushing	6	5
By Passing	14	14
By Penalty	4	2
THIRD DOWN EFFICIENCY	5-11-45%	5-11-45%
FOURTH DOWN EFFICIENCY	1-2-50%	1-1-100%
TOTAL NET YARDS	369	397
Total Offensive Plays (inc. times thrown passing)	59	58
Average gain per offensive play	6.3	6.8
NET YARDS RUSHING	98	122
Total Rushing Plays	26	20
Average gain per rushing play	3.8	6.1
Tackles for a loss-number and yards	2-5	1-2
NET YARDS PASSING	271	275
Times thrown - yards lost attempting to pass	1-12	2-13
Gross yards passing	283	288
PASS ATTEMPTS-COMPLETIONS-HAD INTERCEPTED	32-21-0	36-29-0
Avg gain per pass play (inc.# thrown passing)	8.2	7.2
KICKOFFS Number-In End Zone-Touchbacks	8-8-5	7-4-4
PUNTS Number and Average	1-38.0	3-38.3
Had Blocked	0	0
FGs - PATs Had Blocked	0-0	0-0
Net Punting Average	24.0	38.3
TOTAL RETURN YARDAGE (Not Including Kickoffs)	0	14
No. and Yards Punt Returns	0-0	1-14
No. and Yards Kickoff Returns	2-30	3-78
No. and Yards Interception Returns	0-0	0-0
PENALTIES Number and Yards	2-10	8-83
FUMBLES Number and Lost	0-0	3-1
TOUCHDOWNS	4	3
Rushing	1	0
Passing	3	3
EXTRA POINTS Made-Attempts	4-4	3-3
Kicking Made-Attempts	4-4	3-3
FIELD GOALS Made-Attempts	3-3	3-3
RED ZONE EFFICIENCY	4-5-80%	2-4-50%
GOAL TO GO EFFICIENCY	3-3-100%	0-0-0%
SAFETIES	0	0
FINAL SCORE	37	30
TIME OF POSSESSION	31:40	28:20

### **Ball Possession And Drive Chart**

#### Green Bay Packers

#	Time Recd	Time Lost		How Ball Obtained	Drive Began	# Play	Yds Gain	Yds Pen	Net Yds	1st Down	Last Scrm	How Given Up
1	13:08	7:30	5:38	Punt	GB 31	10	30	5	35	3	NO 34	Field Goal
2	5:07	14:12	5:55	Kickoff	GB 25	12	45	15	60	4	* NO 15	Field Goal
3	11:59	10:32	1:27	Punt	50	3	50	0	50	2	* NO 5	Touchdown
4	4:28	2:40	1:48	Kickoff	GB 22	4	15	0	15	1	GB 37	Punt
5	0:06	0:00	0:06	Kickoff		0	0	0	0	0		End of Half
6	15:00	12:58	2:02	Kickoff	GB 25	7	75	0	75	2	* NO 1	Touchdown
7	5:55	2:17	3:38	Kickoff	GB 25	6	56	19	75	4	* NO 18	Touchdown
8	0:33	13:07	2:26	Kickoff	GB 25	5	23	0	23	1	GB 48	Downs
9	12:19	8:47	3:32	Fumble	GB 43	7	26	0	26	2	NO 31	Field Goal
10	6:36	2:00	4:36	Punt	GB 36	7	50	14	64	5	* NO 1	Touchdown
11	0:32	0:00	0:32	Kickoff	NO 43	1	-1	0	-1	0	NO 43	End of Game

#### (339) Average GB 34

#### New Orleans Saints

#	Time Recd	Time Lost		How Ball Obtained	Drive Began	# Play	Yds Gain	Yds Pen	Net Yds	1st Down	Last Scrm	How Given Up
1	15:00	13:08	1:52	Kickoff	NO 25	3	9	0	9	0	NO 34	Punt
2	7:30	5:07	2:23	Kickoff	NO 23	4	77	0	77	3	* GB 11	Touchdown
3	14:12	11:59	2:13	Kickoff	NO 25	3	-6	0	-6	0	NO 19	Punt
4	10:32	4:28	6:04	Kickoff	NO 25	11	59	-10	49	3	GB 26	Field Goal
5	2:40	0:06	2:34	Punt	NO 39	11	56	5	61	5	* GB 10	Touchdown
6	12:58	5:55	7:03	Kickoff	NO 25	12	63	-5	58	4	* GB 17	Field Goal
7	2:17	0:33	1:44	Kickoff	NO 25	3	70	5	75	3	NO 48	Touchdown
8	13:07	12:19	0:48	Downs	GB 48	2	5	0	5	0	GB 41	Fumble
9	8:47	6:36	2:11	Kickoff	NO 25	3	5	0	5	0	NO 30	Punt
10	2:00	0:32	1:28	Kickoff	NO 25	9	59	0	59	3	* GB 16	Field Goal

(289) Average NO 29

\* inside opponent's 20

Time of	Possession by Quarter	1st	2nd	3rd	4th	от	Total
Visitor	Green Bay Packers	10:45	4:09	6:13	10:33		31:40
Home	New Orleans Saints	4:15	10:51	8:47	4:27		28:20
Kickoff I	Drive NoStart Average	Packers: 5	5 - GB 24		Saints: 8	- NO 25	

66

Green Bay Packers vs New Orleans Saints
9/27/2020 at Mercedes-Benz Superdome

### **Final Defensive Statistics**

Green Bay Packers			R	egular	Defens	ive Pl	ays					S	pecial	Team	s			Misc		
	TKL	AST	сомв	SK	/ YDS	TFL	Q	IN	PD	FF	FR	TKL	AST	FF	FR	BL	TKL	AST	FF	FR
T.Summers	6	3	9	0	0	0	0	0	0	0	0	0	0	0	0	0	0	0	0	0
K.Barnes	3	5	8	0	0	0	0	0	0	0	0	1	0	0	0	0	0	0	0	0
D.Savage	5	2	7	0	0	0	0	0	0	0	0	0	0	0	0	0	0	0	0	0
A.Amos	4	1	5	0	0	0	0	0	0	0	0	0	0	0	0	0	0	0	0	0
K.King	3	1	4	0	0	0	0	0	0	0	0	0	0	0	0	0	0	0	0	0
J.Alexander	3	0	3	0	0	1	0	0	1	0	0	0	0	0	0	0	0	0	0	0
C.Kirksey	3	0	3	0	0	0	0	0	0	0	0	0	0	0	0	0	0	0	0	0
W.Redmond	2	1	3	0	0	0	0	0	0	0	0	1	0	0	0	0	0	0	0	0
P.Smith	1	2	3	0	0	0	0	0	0	0	0	0	0	0	0	0	0	0	0	0
K.Keke	2	0	2	2	13	1	2	0	1	1	0	0	0	0	0	0	0	0	0	0
O.Burks	2	0	2	0	0	0	0	0	0	0	0	2	0	1	0	0	0	0	0	0
C.Sullivan	2	0	2	0	0	0	0	0	0	0	0	0	0	0	0	0	0	0	0	0
Z.Smith	1	1	2	0	0	0	0	0	0	1	1	0	0	0	0	0	0	0	0	0
T.Lancaster	0	2	2	0	0	0	0	0	0	0	0	0	0	0	0	0	0	0	0	0
J.Garvin	1	0	1	0	0	0	0	0	0	0	0	0	0	0	0	0	0	0	0	0
R.Gary	0	1	1	0	0	0	0	0	0	0	0	0	0	0	0	0	0	0	0	0
M.Adams	0	1	1	0	0	0	0	0	0	0	0	0	0	0	0	0	0	0	0	0
R.Greene	0	1	1	0	0	0	0	0	0	0	0	0	0	0	0	0	0	0	0	0
B.Winn	0	0	0	0	0	0	0	0	1	0	0	0	0	0	0	0	0	0	0	0
V.Scott	0	0	0	0	0	0	0	0	0	0	0	1	0	0	0	0	0	0	0	0
Total	38	21	59	2	13	2	2	0	3	2	1	5	0	1	0	0	0	0	0	0

TKL = Tackle AST = Assist COMB = Combined QH=QB Hit IN = Interception PD =	Pass Defense FF = Forced Fumble FR = Fumble Recovery
--	--

New Orleans Saints			R	egular	Defens	ive Pla	ays					5	Special	Team	s			Misc		
	TKL	AST	СОМВ	SK	/ YDS	TFL	QH	IN	PD	FF	FR	TKL	AST	FF	FR	BL	TKL	AST	FF	FR
M.Jenkins	7	2	9	0	0	1	1	0	0	0	0	0	0	0	0	0	0	0	0	0
D.Davis	6	1	7	1	12	1	1	0	0	0	0	0	0	0	0	0	0	0	0	0
C.Gardner-Johnson	6	1	7	0	0	0	0	0	0	0	0	0	0	0	0	0	0	0	0	0
M.Lattimore	6	0	6	0	0	0	0	0	0	0	0	0	0	0	0	0	0	0	0	0
J.Jenkins	4	2	6	0	0	1	0	0	0	0	0	0	0	0	0	0	0	0	0	0
C.Jordan	1	3	4	0	0	0	0	0	0	0	0	0	0	0	0	0	0	0	0	0
A.Anzalone	3	0	3	0	0	0	0	0	0	0	0	0	0	0	0	0	0	0	0	0
M.Williams	1	1	2	0	0	0	0	0	0	0	0	0	0	0	0	0	0	0	0	0
M.Brown	0	2	2	0	0	0	0	0	0	0	0	0	0	0	0	0	0	0	0	0
T.Hendrickson	1	0	1	0	0	0	1	0	0	0	0	0	0	0	0	0	0	0	0	0
P.Williams	1	0	1	0	0	0	0	0	0	0	0	0	1	0	0	0	0	0	0	0
S.Rankins	1	0	1	0	0	0	0	0	0	0	0	0	0	0	0	0	0	0	0	0
M.Roach	0	1	1	0	0	0	0	0	0	0	0	0	0	0	0	0	0	0	0	0
C.Granderson	0	0	0	0	0	0	0	0	1	0	0	0	0	0	0	0	0	0	0	0
J.Hardee	0	0	0	0	0	0	0	0	0	0	0	1	1	0	0	0	0	0	0	0
J.Gray	0	0	0	0	0	0	0	0	0	0	0	0	0	0	1	0	0	0	0	0
T.Hill	0	0	0	0	0	0	0	0	0	0	0	0	0	0	0	0	1	0	0	0
A.Peat	0	0	0	0	0	0	0	0	0	0	0	0	0	0	0	0	0	0	0	1
Total	37	13	50	1	12	3	3	0	1	0	0	1	2	0	1	0	1	0	0	1

### **First Half Summary**

				inst man Sammar	7		
		Р	ERIOD SCORES	Т	IME OF POSSESSION		
Packers			3 10 = 13	Packers	14:54		
Saints			7 10 = 17	Saints	15:06		
				Scoring Plays			
Team	Qtr	Time	Play Description (Extra	Point) (Drive Info)		Visitor	Home
Packers	1	7:30	M.Crosby 52 yd. Field Goal	(10-35, 5:38)		3	0
Saints	1	5:07	A.Kamara 11 yd. pass from	D.Brees (W.Lutz kick) (4-77, 2:23)		3	7
Packers	2	14:12	M.Crosby 33 yd. Field Goal	(12-60, 5:55)		6	7
Packers	2	10:32	A.Lazard 5 yd. pass from A	Rodgers (M.Crosby kick) (3-50, 1:27)		13	7
Saints	2	4:28	W.Lutz 45 yd. Field Goal (1	1-49, 6:04)		13	10
Saints	2	0:06	E.Sanders 10 yd. pass from	D.Brees (W.Lutz kick) (11-61, 2:34)		13	17
					Green Bay Packers	New Orleans	Saints
TOTAL FIR	ST DOWN	IS			10		11
First D	owns Rus	hing-Pas	sing-by Penalty		3 - 6 - 1	4	- 6 - 1
THIRD DOV	VN EFFIC	IENCY			3-6-50%	3-6	6-50%
TOTAL NE	T YARDS				140		195
Total	Offensive I	Plays			27		31
NET YARD	S RUSHIN	IG			46		104
NET YARD	S PASSIN	G			94		91
Gross	Yards Pas	ssing			106		104
Times	thrown-ya	ards lost a	attempting to pass		1-12		2-13
Pass Attern	pts-Com	pletions-	Had Intercepted		14 - 9 - 0	17 -	14 - 0
Punts-Num	ber and A	verage			1 - 38	2	- 40.5
Penalties-N	lumber ar	nd Yards			1 - 5		4 - 45
Fumbles-N	umber an	d Lost			0 - 0		2 - 0
Red Zone E	fficiency				1-2-50%	2-2-	100%
Average Dr	ive Start				GB 32	1	NO 27

	Gr	een Ba	/ Pack	ers											Nev	v Orle	ans S	Sain	ts				
RUSHING			ATT	YDS	AVG	3	LG	٦	TD	R	USH	ING					A	тт	YDS	A	٧G	LG	TD
A.Jones			7	28	4.0	C	13		0	A.	.Kama	ara						4	56	1	4.0	49	0
A.Rodgers			1	13	13.0	D	13		0	L.	Murra	ay						8	48		6.0	10	0
J.Williams			3	7	2.	3	6		0														
A.Lazard			1	-2	-2.0	C	-2		0														
Total			12	46	3.	В	13		0	Т	otal							12	104	1	3.7	49	0
PASSING	ATT	СМР	YDS	SK/YD	TD	LG	IN	I	RT	P	ASSI	NG			ATT	CMF	Y	DS	SK/YD	TD	LG	IN	RT
A.Rodgers	14	9	106	1/12	1	48	0	111	0.1	D	Bree	s			17	14	1	04	2/13	2	2 21	0	131.4
Total	14	9	106	1/12	1	48	0	111	0.1	Т	otal				17	14	1	04	2/13	2	2 21	0	131.4
PASS RECEIVING		TAR	REC	YDS	AVG	3	LG	1	TD	P	ASS	RECE	IVING	G		TAF	R	EC	YDS	A	VG	LG	TD
A.Lazard		5	4	67	16.	В	48		1	A	.Kama	ara					1	7	61	1	8.7	21	1
R.Tonyan		2	2	19	9.	5	10		0	Τ.	.Smith	n				:	3	2	14		7.0	7	0
A.Jones		3	2	17	8.	5	12		0	E.	Sand	ers					1	1	10	10	0.0	10	1
T.Ervin		1	1	3	3.0	C	3		0	J.	Cook					2	2	1	8	1	8.0	8	0
M.Valdes-Scantling		2	0	0	0.0	D	0		0	Α.	.Traut	tman					I	1	7		7.0	7	0
D.Shepherd		1	0	0	0.0	D	0		0	D	.Harri	s				1	2	1	3	:	3.0	3	0
										Τ.	.Hill						I	1	1		1.0	1	0
Total		14	9	106	11.	В	48		1	Т	otal					17	7	14	104		7.4	21	2
Green Bay Packers				Regu	lar D	efen	sive	Play	ys					Sp	ecial	Team	s				Misc		
	TK	L AS	г сог	ив з	5K /	YDS	5 TF	LO	ĮΣ	N	PD	FF	FR	TKL	AS	TF	F FI	R	BL T	KL	AST	FF	FR
D.Savage		3	1	4	0	(	C	0	0	0	0	0	0	0		0	0	0	0	0	0	0	0
J.Alexander		3	0	3	0	(	C	1	0	0	0	0	0	0		0	0	0	0	0	0	0	0
A.Amos		3	0	3	0	(	C	0	0	0	0	0	0	0		0	0	0	0	0	0	0	0
C.Kirksey		3	0	3	0	(	C	0	0	0	0	0	0	0		0	0	0	0	0	0	0	0
Total		12	1	13	0	0	ו	1	0	0	0	0	0	0		0	0	0	0	0	0	0	0

### **First Half Summary**

New Orleans Saints			R	egular	Defens	ive Pla	ays					S	pecial	Team	IS			Misc		
	TKL	AST	СОМВ	SK	/ YDS	TFL	QH	IN	PD	FF	FR	TKL	AST	FF	FR	BL	TKL	AST	FF	FR
C.Gardner-Johnson	5	0	5	0	0	0	0	0	0	0	0	0	0	0	0	0	0	0	0	0
D.Davis	4	0	4	1	12	1	1	0	0	0	0	0	0	0	0	0	0	0	0	0
M.Jenkins	3	0	3	0	0	1	0	0	0	0	0	0	0	0	0	0	0	0	0	0
M.Lattimore	3	0	3	0	0	0	0	0	0	0	0	0	0	0	0	0	0	0	0	0
Total	15	0	15	1	12	2	1	0	0	0	0	0	0	0	0	0	0	0	0	0

69

	G	reen Bay P	ackers vs	New O	rleans	Saints at M	erced	les-Benz Superdome	
Play By Play			F	irst	Qu	arter			9/27/2020
	ss and elects to defer. NO elects t	o Receive, a	and GB el	ects to d	efend t	he north goa	ıl.		
M.Crosby kicks 66	yards from GB 35 to NO -1. D.H	arris to NO	25 for 26	yards (W	.Redn	iond).			
New Orleans Saint	s at 15:00, (1st play from scrim	mage 14:55	)						
1-10-NO 25	(14:55) L.Murray right tackle	to NO 29 fe	or 4 yards	(C.Kirk	sey).				
2-6-NO 29	(14:22) A.Kamara left guard t	to NO 31 fo	r 2 yards (	D.Savag	ge).				
3-4-NO 31	(13:51) (Shotgun) D.Brees pa	ss short righ	it to D.Ha	rris to N	O 34 fe	or 3 yards (J	.Alexa	ander). Pass 3, YAC 0	
4-1-NO 34	(13:16) T.Morstead punts 35	yards to GB	31, Cente	r-Z.Wo	od, fair	catch by T.I	Ervin.		
Green Bay Packers	s at 13:08								
1-10-GB 31	(13:08) A.Jones left guard to	GB 35 for 4	yards (C.	Gardner	-Johns	on).			
2-6-GB 35	(12:35) A.Rodgers pass short	left to A.La	zard to Gl	3 44 for	9 yard	s (C.Gardner	r-Johr	nson). Pass 0, YAC 8	P1
1-10-GB 44	(11:51) A.Jones left end push	ed ob at GB	46 for 2 y	ards (D	.Davis)				
2-8-GB 46	(11:19) (No Huddle) A.Jones	right tackle	to GB 47	for 1 ya	rd (C.J	ordan).			
3-7-GB 47	(10:45) (Shotgun) PENALTY	on NO-C.Jo	rdan, Nei	tral Zon	ne Infra	ction, 5 yard	ds, enj	forced at GB 47 - No Play.	
3-2-NO 48	(10:21) (Shotgun) A.Rodgers	pass short l	eft to A.L	azard pu	shed of	b at NO 43 f	or 5 y	vards (C.Gardner-Johnson). Pass 0, YAC 5	P2
1-10-NO 43	(9:45) A.Rodgers pass short le	eft to A.Jon	es pushed	ob at NO	O 31 fo	r 12 yards (1	M.Jen	akins). Pass -1, YAC 13	P3
1-10-NO 31	(9:01) (Shotgun) A.Rodgers p	ass incomp	lete short	right to A	A.Laza	rd (C.Grand	erson)	).	
2-10-NO 31	(8:57) (Shotgun) A.Rodgers s	acked at NO	0 43 for -1	2 yards	(D.Dav	vis).			
3-22-NO 43	(8:15) (Shotgun) A.Rodgers p	ass short rig	ght to R.T	onyan to	NO 34	for 9 yards	(C.G	ardner-Johnson). Pass 1, YAC 8	
4-13-NO 34	(7:36) M.Crosby 52 yard fie	ld goal is G	00D, Ce	nter-H.	Bradle	y, Holder-J	.Scot	t.	
	GB	3 NO 0, 1	0 plays, 3	5 yards,	, 1 pen	alty, 5:38 d	rive,	7:30 elapsed	
M.Crosby kicks 68 for no gain (V.Scott		arris to NO	19 for 22	yards (O	.Burks	). FUMBLE	S (O.	Burks), recovered by NO-J.Gray at NO 23. J.C	iray to NO 23
	). s at 7:30, (1st play from scrimn	nage 7:23)							
1-10-NO 23	(7:23) (Shotgun) L.Murray le	ft tackle to l	NO 33 for	10 yard	s (C.Ki	rksey).			R1
1-10-NO 33	(6:47) (Shotgun) A.Kamara le	eft tackle to	GB 18 for	49 yard	ls (A.A	mos).			R2
1-10-GB 18	(5:57) L.Murray right guard to	o GB 11 for	7 yards (l	K.Barnes	s; Z.Sn	iith).			
2-3-GB 11	(5:15) (Shotgun) D.Brees pa	ss short mi	ddle to A	Kamar	a for 1	1 yards, TO	UCH	IDOWN. Pass 5, YAC 6	P3
	W.Lutz extra point is GOOD,	Center-Z.W	/ood, Hol	der-T.M	orstead	L			
		GB 3 NO	) 7, 4 pla	ys, 77 y	ards, 1	2:23 drive,	9:53	elapsed	
W.Lutz kicks 65 yar	rds from NO 35 to end zone, Tou	chback.							
Green Bay Packers	s at 5:07								
1-10-GB 25	(5:07) A.Rodgers pass short le	eft to R.Ton	yan to GE	35 for	10 yard	s (D.Davis)	[T.He	endrickson]. Pass 9, YAC 1	P4
1-10-GB 35	(4:27) A.Rodgers pass short le	eft to A.Jone	es pushed	ob at GI	B 40 fo	r 5 yards (A	.Anza	alone). Pass -4, YAC 9	
2-5-GB 40	(3:52) A.Jones left guard to G	B 44 for 4 y	ards (A.A	nzalone	e).				
3-1-GB 44	(3:13) (Shotgun) J.Williams r	ight guard to	o GB 48 f	or 4 yard	is (M.I	attimore).			R5
1-10-GB 48	(2:34) (Shotgun) J.Williams le	eft end to N	O 46 for 6	yards (l	M.Jenk	ins).			
	PENALTY on NO-M.Jenkins,	Horse Colle	ar Tackle,	15 yard	s, enfo	rced at NO 4	<i>16</i> .		X6
1-10-NO 31	(2:05) A.Lazard left end to No	O 33 for -2	yards (J.Je	nkins).					
2-12-NO 33	(1:24) (Shotgun) A.Rodgers p	ass incomp	lete deep 1	niddle to	o D.Sh	epherd.			
3-12-NO 33	(1:18) (Shotgun) A.Rodgers s	crambles up	the midd	le to NC	0 20 for	13 yards (J.	Jenki	ins).	R7
1-10-NO 20	(:33) (Shotgun) A.Rodgers pa	iss short righ	nt to T.Erv	in to NO	O 17 fo	r 3 yards (C.	.Gardı	ner-Johnson).	
END OF QUARTE	ER Score	Time Poss	First R P	Downs X	т	Effi 3 Down	cienci 4	ies 4 Down	

Green Bay Packers	3	10:45	2	4	1	7	3/4
New Orleans Saints	7	4:15	2	1	0	3	0/1

0/0

0/0

	Green Bay Packers vs New Orleans Saints at Mercedes-Benz Superdome	
Play By Play Green Bay Packers	continued.	9/27/2020
2-7-NO 17	(15:00) A.Jones right guard to NO 15 for 2 yards (M.Brown; M.Roach). NO-C.Granderson was injured during the play. His return is Probable.	
3-5-NO 15	(14:23) (Shotgun) A.Rodgers pass incomplete short left to A.Jones.	
4-5-NO 15	(14:17) M.Crosby 33 yard field goal is GOOD, Center-H.Bradley, Holder-J.Scott.	
	GB 6 NO 7, 12 plays, 60 yards, 1 penalty, 5:55 drive, 0:48 elapsed	
M.Crosby kicks 65	yards from GB 35 to end zone, Touchback.	1
New Orleans Sain	ts at 14:12	
1-10-NO 25	(14:12) T.Hill at quarterback. (Shotgun) A.Kamara left guard to NO 27 for 2 yards (R.Gary; P.Smith).	
2-8-NO 27	(13:32) (Shotgun) D.Brees pass short right to A.Kamara to NO 25 for -2 yards (J.Alexander). Pass -5, YAC 3	
3-10-NO 25	(12:50) (Shotgun) D.Brees sacked at NO 17 for -8 yards (K.Keke). FUMBLES (K.Keke) [K.Keke], recovered by NO-A.Peat at NO 19.	
4-16-NO 19	(12:07) T.Morstead punts 46 yards to GB 35, Center-Z.Wood, fair catch by T.Ervin.	
	PENALTY on NO-J.Gray, Unsportsmanlike Conduct, 15 yards, enforced at GB 35.	
Green Bay Packer		
1-10-50	(11:59) A.Rodgers pass deep left to A.Lazard to NO 2 for 48 yards (M.Lattimore). Pass 42, YAC 6	P8
<u>1-2-NO 2</u>	(11:20) J.Williams left guard to NO 5 for -3 yards (M.Jenkins).	
2-5-NO 5	(10:36) A.Rodgers pass short right to A.Lazard for 5 yards, TOUCHDOWN. Pass 5, YAC 0	P9
	M.Crosby extra point is GOOD, Center-H.Bradley, Holder-J.Scott.	
	GB 13 NO 7, 3 plays, 50 yards, 1:27 drive, 4:28 elapsed	
M Crosby kicks 65	yards from GB 35 to end zone, Touchback.	
New Orleans Sain	·	
1-10-NO 25	(10:32) L.Murray left guard to NO 27 for 2 yards (P.Smith).	
2-8-NO 27	(10.5.2) Estimative for guard to 10.27 for 2 yards (1.5.1111). (9:55) (Shotgun) D.Brees pass short right to A.Kamara pushed ob at NO 33 for 6 yards (C.Kirksey).	
2-8-100 27	(9.55) (Sholgun) D.Brees pass short right to A.Kannara pushed of at NO 55 101 6 yards (C.Kinsey). PENALTY on NO-T.Hill, Offensive Pass Interference, 10 yards, enforced at NO 27 - No Play.	
2-18-NO 17	(9:27) (Shotgun) A.Kamara left guard to NO 20 for 3 yards (M.Adams; T.Lancaster).	
2-18-NO 17 3-15-NO 20		P4
	(8:50) (Shotgun) D.Brees pass short left to A.Kamara to NO 41 for 21 yards (D.Savage). Pass 1, YAC 20	P4
<u>1-10-NO 41</u>	(8:09) D.Kelly reported in as eligible. L.Murray right tackle to 50 for 9 yards (D.Savage).	R5
2-1-50	(7:34) (Shotgun) L.Murray right end to GB 46 for 4 yards (C.Kirksey, K.Barnes).	KS
<u>1-10-GB 46</u>	(6:57) L.Murray right tackle to GB 38 for 8 yards (J.Alexander). GB-C.Kirksey was injured during the play. His return is Probable.	DC
2-2-GB 38	(6:30) L.Murray left tackle to GB 34 for 4 yards (T.Summers; K.Barnes).	R6
1-10-GB 34	(5:56) (Shotgun) D.Brees pass incomplete short right to T.Smith (B.Winn).	
2-10-GB 34	(5:53) (Shotgun) D.Brees pass short middle to A.Trautman to GB 27 for 7 yards (T.Summers). Pass 5, YAC 2	
3-3-GB 27	(5:16) (Shotgun) D.Brees pass short left to T.Hill to GB 26 for 1 yard (A.Amos). Pass 0, YAC 1	
4-2-GB 26	(4:34) W.Lutz 45 yard field goal is GOOD, Center-Z.Wood, Holder-T.Morstead.	
	GB 13 NO 10, 11 plays, 49 yards, 6:04 drive, 10:32 elapsed	
-	rds from NO 35 to GB 9. T.Ervin to GB 22 for 13 yards (J.Hardee).	
	s at 4:28, (1st play from scrimmage 4:24)	
1-10-GB 22	(4:24) (Shotgun) A.Jones left end pushed ob at GB 35 for 13 yards (M.Lattimore).	R10
1-10-GB 35	(3:42) (Shotgun) A.Rodgers pass incomplete deep right to M.Valdes-Scantling.	
2-10-GB 35	(3:36) (Shotgun) A.Jones left end pushed ob at GB 37 for 2 yards (D.Davis).	
3-8-GB 37	(2:55) (Shotgun) A.Rodgers pass incomplete deep right to M.Valdes-Scantling.	
4-8-GB 37	(2:51) J.Scott punts 38 yards to NO 25, Center-H.Bradley. D.Harris to NO 39 for 14 yards (O.Burks).	
New Orleans Sain	ts at 2:40	
1-10-NO 39	(2:40) D.Brees sacked at NO 32 for -7 yards (K.Keke).	
2-17-NO 32	(2:02) (Shotgun) D.Brees pass short left to A.Kamara to NO 35 for 3 yards (T.Summers).	
	PENALTY on GB-Z.Smith, Defensive Holding, 5 yards, enforced at NO 32 - No Play.	X7
Two-Minute Warni	ing	
1-10-NO 37	(1:57) (Shotgun) D.Brees pass short right to J.Cook to NO 45 for 8 yards (A.Amos). Pass 8, YAC 0	
2-2-NO 45	(1:33) (No Huddle, Shotgun) D.Brees pass short left to T.Smith to GB 48 for 7 yards (K.King). Pass 6, YAC 1	P8
1-10-GB 48	(1:12) (No Huddle, Shotgun) D.Brees pass incomplete short middle to D.Harris (K.Keke).	
2-10-GB 48	(1:09) (Shotgun) D.Brees pass short right to A.Kamara to GB 44 for 4 yards (T.Summers). Pass 0, YAC 4	

Green Bay Packers vs New Orleans Saints at Mercedes-B	enz Superdome
---	---------------

	Timeout #1 by NO at 00:57.	
3-6-GB 44	(:57) (Shotgun) D.Brees pass short middle to T.Smith to GB 37 for 7 yards (O.Burks). Pass 4, YAC 3	
1-10-GB 37	(:35) (No Huddle, Shotgun) D.Brees pass short middle to A.Kamara ran ob at GB 30 for 7 yards (W.Redmond). Pass 2, YAC 5	
2-3-GB 30	(:28) (Shotgun) D.Brees pass short left to A.Kamara to GB 18 for 12 yards (D.Savage; K.King). Pass 3, YAC 9	P
	Timeout #2 by NO at 00:20.	
<u>1-10-GB 18</u>	(:20) (Shotgun) D.Brees pass short middle to A.Kamara to GB 10 for 8 yards (J.Garvin). NO-A.Peat was injured during the play. His return is Doubtful. Pass 3, YAC 5 Timeout #3 by NO at 00:12.	
2-2-GB 10	(:12) (Shotgun) D.Brees pass incomplete short left to J.Cook.	
3-2-GB 10	(:09) (Shotgun) D.Brees pass short left to E.Sanders for 10 yards, TOUCHDOWN. Pass 10, YAC 0	Р
	W.Lutz extra point is GOOD, Center-Z.Wood, Holder-T.Morstead.	
	GB 13 NO 17, 11 plays, 61 yards, 1 penalty, 2:34 drive, 14:54 elapsed	
W.Lutz kicks 53 ya	ards from NO 35 to GB 12. T.Ervin to GB 29 for 17 yards (J.Hardee; P.Williams).	

END OF QUARTER	ND OF QUARTER		First Downs				Efficiencies		
	Score	Poss	R	Р	х	Т	3 Down	4 Down	
Green Bay Packers	13	4:09	1	2	0	3	0/2	0/0	
New Orleans Saints	17	10:51	2	5	1	8	3/5	0/0	

**Third Quarter** 

Plav	Rν	Plav	

GB elects to Receive, and NO elects to defend the South goal.

W.Lutz kicks 65 yards from NO 35 to end zone, Touchback.

#### Green Bay Packers at 15:00

Green Bay Packers	at 15:00				
1-10-GB 25	(15:00) A.Rodgers pass incomplete deep right to M.Valdes-Scantling.				
2-10-GB 25	(14:54) A.Rodgers pass incomplete short middle to A.Lazard.				
3-10-GB 25	(14:50) (Shotgun) A.Rodgers pass deep right to A.Lazard to NO 3 for 72 yards (P.Williams). Pass 43, YAC 29	P11			
1-3-NO 3	(13:59) (Shotgun) A.Rodgers pass incomplete short left to A.Jones.				
2-3-NO 3	(13:54) (Shotgun) A.Jones left guard to NO 1 for 2 yards (M.Williams; J.Jenkins).				
3-1-NO 1	(13:08) A.Rodgers pass incomplete short right to M.Lewis.				
4-1-NO 1	(13:01) (Shotgun) A.Jones right guard for 1 yard, TOUCHDOWN.	R12			
	M.Crosby extra point is GOOD, Center-H.Bradley, Holder-J.Scott.				
GB 20 NO 17, 7 plays, 75 yards, 2:02 drive, 2:02 elapsed					

M.Crosby kicks 65 yards from GB 35 to end zone, Touchback.

#### New Orleans Saints at 12:58

New Orleans Saints	at 12:58	
1-10-NO 25	(12:58) L.Murray right guard to NO 28 for 3 yards (T.Lancaster; K.Barnes).	
2-7-NO 28	(12:24) A.Kamara right guard to NO 30 for 2 yards (A.Amos).	
3-5-NO 30	(11:45) (Shotgun) D.Brees pass short left to E.Sanders pushed ob at NO 40 for 10 yards (K.King). Pass 8, YAC 2	P12
1-10-NO 40	(11:10) D.Brees pass short right to J.Cook to GB 47 for 13 yards (D.Savage). Pass 13, YAC 0	P13
1-10-GB 47	(10:27) T.Hill at quarterback. (Shotgun) D.Kelly reported in as eligible. T.Hill scrambles left guard to GB 39 for 8 yards (T.Summers).	
2-2-GB 39	(9:48) L.Murray right guard to GB 38 for 1 yard (T.Summers).	
3-1-GB 38	(9:07) L.Murray left guard to GB 33 for 5 yards (K.Barnes).	R14
1-10-GB 33	(8:27) (Shotgun) D.Brees pass short right to A.Kamara ran ob at GB 19 for 14 yards (T.Summers). Pass -3, YAC 17	P15
1-10-GB 19	(7:49) L.Murray left guard to GB 18 for 1 yard (K.Barnes).	
2-9-GB 18	(7:04) (Shotgun) D.Brees pass incomplete short middle to T.Smith.	
3-9-GB 18	(6:59) (Shotgun) D.Brees pass short right to A.Kamara to GB 12 for 6 yards (T.Summers; R.Greene). Pass -5, YAC 11	
4-3-GB 12	(6:07) (Run formation) PENALTY on NO-T.Armstead, False Start, 5 yards, enforced at GB 12 - No Play.	
4-8-GB 17	(5:59) W.Lutz 35 yard field goal is GOOD, Center-Z.Wood, Holder-T.Morstead.	
	GB 20 NO 20, 12 plays, 58 yards, 7:03 drive, 9:05 elapsed	

W.Lutz kicks 65 yards from NO 35 to end zone, Touchback.

Green Bay Packers at 5:55

GB 27 NO 20, 6 plays, 75 yards, 1 penalty, 3:38 drive, 12:43 elapsed						
	M.Crosby extra point is GOOD, Center-H.Bradley, Holder-J.Scott.					
3-2-NO 18	(2:26) A.Rodgers pass short left to M.Lewis for 18 yards, TOUCHDOWN. Pass 15, YAC 3		P16			
2-5-NO 21	(3:09) A.Jones right end to NO 18 for 3 yards (J.Jenkins).					
1-10-NO 26	(3:51) (Shotgun) T.Ervin left tackle to NO 21 for 5 yards (S.Rankins).					
	PENALTY on NO-M.Williams, Defensive Pass Interference, 19 yards, enforced at NO 45 - No Play.		X15			
1-10-NO 45	(3:57) A.Rodgers pass incomplete deep left to T.Ervin.					
2-5-GB 46	(4:40) A.Jones left guard to NO 45 for 9 yards (M.Lattimore).		R14			
1-10-GB 41	(5:15) A.Rodgers pass short right to M.Valdes-Scantling pushed ob at GB 46 for 5 yards (J.Jenkins). Pass 4, YAC 1					
1-10-GB 25	(5:55) (Shotgun) A.Rodgers pass short right to R.Tonyan pushed ob at GB 41 for 16 yards (D.Davis). Pass -1, YAC 17		P13			
Green Bay Packers	at 5:55					

M.Crosby kicks 70 yards from GB 35 to NO -5. D.Harris to NO 25 for 30 yards (K.Barnes).

New	Orleans Saints	at 2:17, (1st play from scrimmage 2:13)					
1-	-10-NO 25	(2:13) D.Brees pass incomplete short right.					
		PENALTY on GB-K.King, Defensive Holding, 5 yards, enforced at NO 25 - No Play.	X16				
<u>1</u> .	-10-NO 30	(2:04) (Shotgun) A.Kamara right guard to NO 30 for no gain (D.Savage; T.Summers).					
		Timeout #1 by NO at 01:25.					
2-	-10-NO 30	(1:25) D.Kelly reported in as eligible. D.Brees pass deep left to E.Sanders to NO 48 for 18 yards (K.King). Pass 18, YAC 0	P17				
<u>1</u> -	-10-NO 48	(:50) D.Brees pass short left to A.Kamara for 52 yards, TOUCHDOWN. Pass -4, YAC 56	P18				
		W.Lutz extra point is GOOD, Center-Z.Wood, Holder-T.Morstead.					
	GB 27 NO 27, 3 plays, 75 yards, 1 penalty, 1:44 drive, 14:27 elapsed						

9/27/2020

W.Lutz kicks 65 yards from NO 35 to end zone, Touchback.

#### Green Bay Packers at 0:33

 1-10-GB 25
 (:33) A.Rodgers pass short left to R.Tonyan to GB 39 for 14 yards (C.Gardner-Johnson; M.Jenkins). Pass 2, YAC 12

 END OF QUARTER
 Ime
 First Downs
 Efficiencies

	Score	Poss	R	Р	х	т	3 Down	4 Down
Green Bay Packers	27	6:13	2	4	1	7	2/3	1/1
New Orleans Saints	27	8:47	1	5	1	7	2/3	0/0

P17

Green Bay Packers vs New Orleans Saints at Mercedes-Benz Superdome

Play By Play	Fourth Quarter	9/27/202
Green Bay Packers c	-	
1-10-GB 39	(15:00) (Shotgun) A.Rodgers pass short right to T.Ervin to GB 44 for 5 yards (M.Jenkins). Pass 0, YAC 5	
2-5-GB 44	(14:16) (Shotgun) A.Rodgers pass incomplete short right.	
3-5-GB 44	(14:11) (Shotgun) J.Williams right end to GB 48 for 4 yards (D.Davis).	
4-1-GB 48	(13:12) A Jones right guard to GB 49 for 1 yard (M.Lattimore, M.Jenkins). New Orleans challenged the first down ruling, and the play was REVERSED. A Jones right guard to GB 48 for no gain (M.Lattimore, M.Jenkins).	
New Orleans Saints 1-10-GB 48	(13:07) (Shotgun) D.Brees pass short middle to L.Murray to GB 41 for 7 yards (P.Smith; K.Barnes). Pass 3, YAC 4	
2-3-GB 41	(12:23) (Sintegui) Direct pass short induct to Librarity to CD 41 to 7 yards (Librarity, Cabines), 148-5	
Green Bay Packers		
1-10-GB 43	(12:19) (Shotgun) A.Rodgers pass short left to A.Lazard to 50 for 7 yards (M.Jenkins). Pass 5, YAC 2	
2-3-50	(11:41) (Shotgun) A.Rodgers pass short right to J.Williams to NO 47 for 3 yards (A.Anzalone). Pass 0, YAC 3	P18
1-10-NO 47	(10:55) A.Rodgers pass short right to J.Sternberger pushed ob at NO 35 for 12 yards (M.Jenkins). Pass -2, YAC 14	P19
1-10-NO 35	(10:16) (Shotgun) J.Williams right guard to NO 32 for 3 yards (T.Hendrickson).	
2-7-NO 32	(9:33) (Shotgun) A.Rodgers pass incomplete [M.Jenkins].	
3-7-NO 32	(9:29) (Shotgun) A.Rodgers pass short right to J.Sternberger to NO 31 for 1 yard (J.Jenkins; C.Jordan). Pass 0, YAC 1	
4-6-NO 31	(8:52) M.Crosby 49 yard field goal is GOOD, Center-H.Bradley, Holder-J.Scott.	
	GB 30 NO 27, 7 plays, 26 yards, 3:32 drive, 6:13 elapsed	
M.Crosby kicks 65 y	ards from GB 35 to end zone, Touchback.	
New Orleans Saints	at 8:47	
1-10-NO 25	(8:47) (Shotgun) D.Brees pass short right to A.Kamara to NO 28 for 3 yards (K.Barnes). Pass 2, YAC 1	
2-7-NO 28	(8:10) (Shotgun) D.Brees pass short right to D.Harris to NO 30 for 2 yards (T.Summers). Pass 2, YAC 0	
3-5-NO 30	(7:30) (Shotgun) D.Brees pass short left to A.Kamara to NO 30 for no gain (C.Sullivan). Pass -4, YAC 4	
4-5-NO 30	(6:43) T.Morstead punts 34 yards to GB 36, Center-Z.Wood, fair catch by T.Ervin.	
Green Bay Packers	at 6:36	
1-10-GB 36	(6:36) (Shotgun) A.Rodgers pass deep left to J.Sternberger pushed ob at NO 41 for 23 yards (M.Lattimore). Pass 20, YAC 3	P20
1-10-NO 41	(5:59) (Shotgun) A.Jones left tackle pushed ob at NO 22 for 19 yards (M.Williams).	R21
1-10-NO 22	(5:17) (Shotgun) A.Jones right tackle to NO 17 for 5 yards (C.Gardner-Johnson).	
2-5-NO 17	(4:34) (Shotgun) A.Jones right guard to NO 15 for 2 yards (M.Jenkins).	
3-3-NO 15	(3:49) (Shotgun) A.Rodgers pass incomplete short right to A.Lazard.	
	Penalty on NO-D.Davis, Defensive Offside, declined.	X22
1-1-NO 1	PENALTY on NO-J.Jenkins, Defensive Pass Interference, 14 yards, enforced at NO 15 - No Play. (3:42) (Shoteun) J Williams right guard to NO 1 for no gain (C Iordan: D Davis)	
<u>1-1-NO 1</u> 2-1-NO 1	(3:42) (Shotgun) J.Williams right guard to NO 1 for no gain (C.Jordan; D.Davis).	
<u>1-1-NO 1</u> 2-1-NO 1	<ul><li>(3:42) (Shotgun) J.Williams right guard to NO 1 for no gain (C.Jordan; D.Davis).</li><li>(2:56) (Shotgun) A.Rodgers pass incomplete short left to M.Valdes-Scantling (J.Jenkins).</li></ul>	¥23
2-1-NO 1	<ul> <li>(3:42) (Shotgun) J.Williams right guard to NO 1 for no gain (C.Jordan; D.Davis).</li> <li>(2:56) (Shotgun) A.Rodgers pass incomplete short left to M.Valdes-Scantling (J.Jenkins).</li> <li>PENALTY on NO-J.Jenkins, Defensive Pass Interference, 0 yards, enforced at NO 1 - No Play.</li> </ul>	X23
	<ul><li>(3:42) (Shotgun) J.Williams right guard to NO 1 for no gain (C.Jordan; D.Davis).</li><li>(2:56) (Shotgun) A.Rodgers pass incomplete short left to M.Valdes-Scantling (J.Jenkins).</li></ul>	
2-1-NO 1 <u>1-1-NO 1</u>	<ul> <li>(3:42) (Shotgun) J.Williams right guard to NO 1 for no gain (C.Jordan; D.Davis).</li> <li>(2:56) (Shotgun) A.Rodgers pass incomplete short left to M.Valdes-Scantling (J.Jenkins).</li> <li>PENALTY on NO-J.Jenkins, Defensive Pass Interference, 0 yards, enforced at NO 1 - No Play.</li> <li>(2:52) A.Jones left guard to NO 1 for no gain (C.Jordan; M.Brown).</li> <li>Green Bay challenged the short of the goal line ruling, and the play was Upheld. The ruling on the field stands. (Timeout #1.)</li> </ul>	
2-1-NO 1 <u>1-1-NO 1</u>	<ul> <li>(3:42) (Shotgun) J.Williams right guard to NO 1 for no gain (C.Jordan; D.Davis).</li> <li>(2:56) (Shotgun) A.Rodgers pass incomplete short left to M.Valdes-Scantling (J.Jenkins).</li> <li>PENALTY on NO-J.Jenkins, Defensive Pass Interference, 0 yards, enforced at NO 1 - No Play.</li> <li>(2:52) A.Jones left guard to NO 1 for no gain (C.Jordan; M.Brown).</li> <li>Green Bay challenged the short of the goal line ruling, and the play was Upheld. The ruling on the field stands. (Timeout #1.)</li> <li>(2:04) A.Rodgers pass short right to R.Tonyan for 1 yard, TOUCHDOWN. Pass 1, YAC 0</li> <li>M.Crosby extra point is GOOD, Center-H.Bradley, Holder-J.Scott.</li> </ul>	X23 P24

1-10-NO 25 (2:00) (Shotgun) D.Brees pass incomplete short right to E.Sanders (J.Alexander). 2-10-NO 25 (1:56) (Shotgun) D.Brees pass deep middle to E.Sanders to NO 43 for 18 yards (W.Redmond). Pass 18, YAC 0 1-10-NO 43 (1:34) (No Huddle, Shotgun) D.Brees pass short left to A.Kamara to NO 46 for 3 yards (O.Burks). Pass 0, YAC 3 2-7-NO 46 (1:17) (No Huddle, Shotgun) D.Brees pass short right to A.Trautman to GB 44 for 10 yards (C.Sullivan). Pass 9, YAC 1 1-10-GB 44 (1:06) (No Huddle) D.Brees spiked the ball to stop the clock. 2-10-GB 44 (1:05) (Shotgun) D.Brees pass incomplete short right to A.Kamara. 3-10-GB 44 (1:02) (Shotgun) D.Brees pass short left to T.Smith to GB 35 for 9 yards (A.Amos; W.Redmond). Pass 7, YAC 2

4-1-GB 35 (:41) (No Huddle, Shotgun) D.Brees pass short middle to T.Smith to GB 16 for 19 yards (D.Savage). Pass 15, YAC 4 P21

P19

P20

Green Bay Packers vs New Orleans Saints at Mercedes-Benz Superdome

	Timeout #2 by NO at 00:35.
1-10-GB 16	(:35) W.Lutz 34 yard field goal is GOOD, Center-Z.Wood, Holder-T.Morstead.
	Timeout #2 by GB at 00:32.

GB 37 NO 30, 9 plays, 59 yards, 1:28 drive, 14:28 elapsed
V.Lutz kicks onside 8 yards from NO 35 to NO 43, out of bounds. Kickoff out of bounds; ball was spotted at the 43.

### Green Bay Packers at 0:32

u

1-10-NO 43 (:32) A.Rodgers kneels to NO 44 for -1 yards.

END OF QUARTER		Time	F	irst D	owns		Efficiencies		
	Score	Poss	R	Р	х	Т	3 Down	4 Down	
Green Bay Packers	37	10:33	1	4	2	7	0/2	0/1	
New Orleans Saints	30	4:27	0	3	0	3	0/2	1/1	

# **Miscellaneous Statistics Report**

### Green Bay Packers vs New Orleans Saints 9/27/2020 at Mercedes-Benz Superdome

### Ten Longest Plays for Green Bay Packers

Yards	Qtr	Play Start	Play Description
72	3	3-10-GB 25	(14:50) (Shotgun) A.Rodgers pass deep right to A.Lazard to NO 3 for 72 yards (P.Williams). Pass 43, YAC 29
48	2	1-10-50	(11:59) A.Rodgers pass deep left to A.Lazard to NO 2 for 48 yards (M.Lattimore). Pass 42, YAC 6
23	4	1-10-GB 36	(6:36) (Shotgun) A.Rodgers pass deep left to J.Sternberger pushed ob at NO 41 for 23 yards (M.Lattimore). Pass 20, YAC 3
21	1	1-10-GB 48	(2:34) (Shotgun) J.Williams left end to NO 46 for 6 yards (M.Jenkins). PENALTY on NO-M.Jenkins, Horse Collar Tackle, 15 yards, enforced at NO 46.
19	4	1-10-NO 41	(5:59) (Shotgun) A.Jones left tackle pushed ob at NO 22 for 19 yards (M.Williams).
18	3	3-2-NO 18	(2:26) A.Rodgers pass short left to M.Lewis for 18 yards, TOUCHDOWN. Pass 15, YAC 3
16	3	1-10-GB 25	(5:55) (Shotgun) A.Rodgers pass short right to R.Tonyan pushed ob at GB 41 for 16 yards (D.Davis). Pass -1, YAC 17
14	3	1-10-GB 25	(:33) A.Rodgers pass short left to R.Tonyan to GB 39 for 14 yards (C.Gardner-Johnson; M.Jenkins). Pass 2, YAC 12
13	1	3-12-NO 33	(1:18) (Shotgun) A.Rodgers scrambles up the middle to NO 20 for 13 yards (J.Jenkins).
13	2	1-10-GB 22	(4:24) (Shotgun) A.Jones left end pushed ob at GB 35 for 13 yards (M.Lattimore).

### Ten Longest Plays for New Orleans Saints

Yards	Qtr	Play Start	Play Description
52	3	1-10-NO 48	(:50) D.Brees pass short left to A.Kamara for 52 yards, TOUCHDOWN. Pass -4, YAC 56
49	1	1-10-NO 33	(6:47) (Shotgun) A.Kamara left tackle to GB 18 for 49 yards (A.Amos).
21	2	3-15-NO 20	(8:50) (Shotgun) D.Brees pass short left to A.Kamara to NO 41 for 21 yards (D.Savage). Pass 1, YAC 20
19	4	4-1-GB 35	(:41) (No Huddle, Shotgun) D.Brees pass short middle to T.Smith to GB 16 for 19 yards (D.Savage). Pass 15, YAC 4
18	3	2-10-NO 30	(1:25) D.Kelly reported in as eligible. D.Brees pass deep left to E.Sanders to NO 48 for 18 yards (K.King). Pass 18, YAC 0
18	4	2-10-NO 25	(1:56) (Shotgun) D.Brees pass deep middle to E.Sanders to NO 43 for 18 yards (W.Redmond). Pass 18, YAC 0
14	3	1-10-GB 33	(8:27) (Shotgun) D.Brees pass short right to A.Kamara ran ob at GB 19 for 14 yards (T.Summers). Pass -3, YAC 17
13	3	1-10-NO 40	(11:10) D.Brees pass short right to J.Cook to GB 47 for 13 yards (D.Savage). Pass 13, YAC 0
12	2	2-3-GB 30	(:28) (Shotgun) D.Brees pass short left to A.Kamara to GB 18 for 12 yards (D.Savage; K.King). Pass 3, YAC 9
11	1	2-3-GB 11	(5:15) (Shotgun) D.Brees pass short middle to A.Kamara for 11 yards, TOUCHDOWN. Pass 5, YAC 6

Touchdown	Scoring Information				0	ffense	Def	ense	Special	Teams					
VISITOR	Green Bay Packers					4		0		0					
HOME	New Orleans Saints					3		0		0					
Player Scor	ing Information														
Club Playe	er	TD	Rush TD	Rec KO TD	O TD	Punt In TD	nt TD	Fum TD	Misc TD	FG	ХР	2Pt Rush	2Pt Rec	Sfty	Points
GB M.Cro	sby	0	0	0	0	0	0	0	0	3	4	0	0	0	13
GB A.Jon	es	0	1	0	0	0	0	0	0	0	0	0	0	0	6
GB A.Laz	ard	0	0	1	0	0	0	0	0	0	0	0	0	0	6
GB R.Ton	iyan	0	0	1	0	0	0	0	0	0	0	0	0	0	6
GB M.Lev	vis	0	0	1	0	0	0	0	0	0	0	0	0	0	6
NO A.Kan	nara	0	0	2	0	0	0	0	0	0	0	0	0	0	12
NO W.Lut	z	0	0	0	0	0	0	0	0	3	3	0	0	0	12

NO E.Sanders	0	0	1 0	0	0	0	0	0	0	0	0	0	
Possession Detail	First H	alf		Seco	nd Ha	alf				Game	•		
	Visitor	Home		Visito	r	Home			Visi	tor	Home		
Largest Lead	6	4		10	С	0				10	4		
Drives Leading	1	1		:	2	0				3	1		
Time of Possession Leading	1:48	2:13		5:0	3	0:00			6	:56	2:13		
Largest Deficit	-4	-6		(	C	-10				-4	-10		
Drives Trailing	3	3			1	4				4	7		
Time of Possession Trailing	7:28	11:01		2:02	2	12:26			9	:30	23:27		
Times Score Tied Up		0				2					2		
Lead Changes		4				3					7		

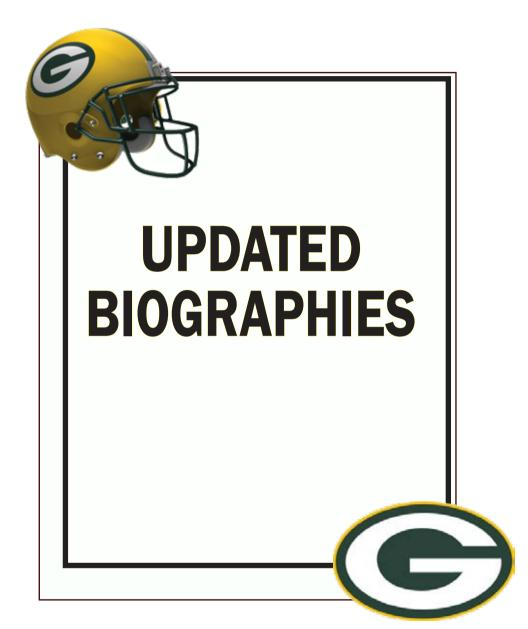
## **Playtime Percentage**

Percent of playtime per player on offense, defense and special teams

Green Bay Packers New Orleans Saints

	Green Bay Packe						New	New Orleans Saints							
		Offense	Defense	Special	Teams	1		Off	ense	Defe	nse	Special	Teams		
E Jenkins	G	62 100%		7	22%	R Ramczyk	Т	61	100%			6	19%		
L Patrick	G	62 100%		7	22%	E McCoy	С	61	100%			3	9%		
B Turner	Т	62 100%				T Armstead	Т	61	100%			1	3%		
C Linsley	С	62 100%				T Smith	WR	61	100%						
A Rodgers	QB	62 100%				D Brees	QB	59	97%						
D Bakhtiari	Т	62 100%				C Ruiz	G	51	84%			6	19%		
A Lazard	WR	59 95%		1	3%	E Sanders	WR	48	79%						
M Valdes-Scantling	WR	57 92%				A Kamara	RB	41	67%						
A Jones	RB	44 71%				N Easton	G	40	66%			6	19%		
R Tonyan	TE	39 63%		2	6%	A Trautman	TE	32	52%			9	28%		
T Ervin	RB	23 37%		10	31%	A Peat	G	31	51%			2	6%		
D Shepherd	WR	23 37%				D Harris	WR	22	36%			9	28%		
J Sternberger	TE	20 32%		8	25%	L Murray	RB	21	34%						
M Lewis	TE	20 32%				J Cook	TE	21	34%						
J Williams	RB	19 31%		9	28%	J Hill	TE	20	33%			6	19%		
M Taylor	WR	4 6%		15	47%	T Hill	QB	13	21%			5	16%		
J Lovett	QB	2 3%		15	47%	B Fowler	WR	11	18%			15	47%		
D Savage	SS		61 100%		31%	M Burton	FB	11	18%			11	34%		
A Amos	FS		61 100%		16%	D Kelly	G	4	7%			6	19%		
K King	CB		61 100%		6%	M Callaway	WR	2	3%			8	25%		
J Alexander	CB		61 100%		6%	M Jenkins	SS			62 1	00%	7	22%		
P Smith	LB		58 95%		6%	M Williams	FS			62 1	00%	1	3%		
Z Smith	LB		56 92%		22%	M Lattimore	CB			62 1	00%				
T Summers	LB		44 72%		59%	D Davis	LB			62 1	00%				
C Sullivan	CB		44 72%		38%	J Jenkins	CB			61	98%				
W Redmond	SS DE		32 52% 32 52%		75% 22%	C Gardner-Johnson	SS			60	97%	7	22%		
D Lowry T Lancaster	NT		29 48%		41%	A Anzalone	LB			54	87%	10	31%		
K Keke	DE		29 48%		41% 22%	C Jordan	DE			48	77%	7	22%		
R Gary	LB		18 30%		6%	T Hendrickson	DE			41	66%	7	22%		
K Barnes	LB		17 28%		50%	M Brown	DT			37	60%	7	22%		
C Kirksey	LB		17 28%		6%	S Rankins	DT			37	60%				
J Garvin	LB		16 26%		3%	M Roach	DT			30	48%	7	22%		
O Burks	LB		13 21%		75%	S Tuttle	DT			21	34%				
M Adams	DE		11 18%	5 13	41%	C Granderson	DE			18	29%	7	22%		
R Greene	FS		6 10%	12	38%	M Hunt	DT			17	27%	7	22%		
B Winn	DE		6 10%	5		P Williams	FS			8	13%	7	22%		
J Jackson	СВ			16	50%	K Elliss	LB			2	3%	19	59%		
V Scott	FS			15	47%	C Robertson	LB					26	81%		
M Crosby	к			15	47%	J Hardee	СВ					26	81%		
K Hollman	СВ			9	28%	P Robinson	CB					23	72%		
J Scott	Р			8	25%	D Washington	RB					19	59%		
H Bradley	LS			8	25%	J Gray	SS					19	59%		
Y Nijman	Т			7	22%	Z Baun	LB					15	47%		
R Wagner	G			7	22%	W Lutz	К					13	41%		

J Runyan	G	7	22%	T Morstead	Р	10	31%
A Dillon	RB	6	19%	Z Wood	LS	9	28%
				E Greenidge	т	6	19%





Ht: 6-1 | Wt: 215 | Born: December 24, 1992 | NFL Games Played/Started: 88/81 | Acquired: D2-14

### AT A GLANCE ...

- » Leads the NFL in receiving TDs (42) and games with at least one TD catch (33) since 2016.
- » Was named to his third consecutive Pro Bowl last season, becoming the first Green Bay WR to be honored for three straight years since Sterling Sharpe (1992-94).
- » Ranked No. 5 in the NFL in receiving yards per game (83.1) in '19, joining Falcons WR Julio Jones and Buccaneers WR Mike Evans as the only players in the league to finish in the top five in the category in both 2018 and 2019.
- » Led the team with a career-high 111 receptions in 2018, the second most in team history behind only Sharpe's 112 in 1993, for a career-hest 1,386 vards (12,5 avg.) and a career-high 13 TDs
- career-best 1,386 yards (12.5 avg.) and a career-high 13 TDs. \* Was the only player in the NFL with 70-plus receptions and 10-plus TD catches each season from 2016-18. Joined Sharpe (1982-94) as the only players in team history to accomplish the feat in three straight seasons.
- » Is one of only three players in team history (WR Don Hutson, 1941-43; Sharpe, 1992-94) to register 10-plus TD catches in three straight seasons (2016-18).
- » Has posted 10 games in his career with 10-plus catches, the most in franchise history (Sharpe and WR Donald Driver, seven each).
- Registered 431 receptions from 2014-19, the second most in franchise history by a player in his first six NFL seasons behind only Sharpe (501).

2020 SEASON: Has started both games he has played in and leads the team with 17 receptions for 192 yards (11.3 avg.) and two TDs (tied for team lead)... Posted 17 catches in Weeks 1-2, tied for the second most through two games in franchise history (Jordy Neison, 18 in 2014)...At Minmesota (Sept. 13): Started and played 70 of 78 snaps, matching Don Hutson's single-game franchise record (Nov. 22, 1942) for receptions with 14 catches for 156 yards (11.1 avg.) and two TDs. Became just the fourth NFL player in the last 10 seasons (Will Fuller, Antonio Brown, Wes Welker) to post 14-plus receptions for 150-plus yards (11.4 avg.) and a TD in the first half alone, matching his career high for receptions in a half (nine in the first half alone, matching his career high for receptions in a half (nine in the first half at Minnesota in 2019). Further extended his franchise record with his 10th game of 10-plus yards that in the first half zone, two. Became the first player in franchise annals to record three consecutive 100-yard games against Minnesota. His first TD came on a 24-yard grab late in the first half, tapping his feet in bounds on the sideline in front of S Anthony Harris...Vs. Detroit (Sept. 20): Started, but was limited to just 38 snaps after departing the game receptions for 36 yards (12.0 avg.)...At New Orleans (Sept. 27): Inactive (Amstring).

#### **REGULAR SEASON COMPARISON: RECEIVING - ATLANTA FALCONS**

DATE OPP	W/L	GP/GS	REC	YDS.	AVG.	TD	LG	TGTS	YAC
12/8/14 GB vs. ATL	W	S	1	6	6.0	0	6	4	2
10/30/16 GB @ ATL	L	S	12	74	6.2	0	22	14	58
9/17/17 GB @ ATL	L	S	8	99	12.4	1	33t	10	47
12/9/18 GB vs. ATL	W	S	7	81	11.6	1	22	11	15
TOTALS	2/2	4/4	28	260	9.3	2	33T	39	122

#### **POSTSEASON COMPARISON: RECEIVING - ATLANTA FALCONS**

DATE OPP	W/L GP/GS	REC	YDS.	AVG.	TD	LG	TGTS	YAC
1/22/17 GB @ ATL	LS	3	16	5.3	1	8	3	4
TOTALS	0/1 1/1	3	16	5.3	1	8	3	4

#### DAVANTE ADAMS' NFL REGULAR SEASON RECEIVING STATISTICS

						RECEIVING		
DATE	TEAM	GP	GS	NO.	YDS.	AVG.	LG	TD
2014	Packers	16	11	38	446	11.7	45	3
2015	Packers	13	12	50	483	9.7	40	1
2016	Packers	16	15	75	997	13.3	66t	12
2017	Packers	14	14	74	885	12.0	55t	10
2018	Packers	15	15	111	1,386	12.5	57	13
2019	Packers	12	12	83	997	12.0	58	5
2020	Packers	2	2	17	192	11.3	40	2
NFL T	DTALS	88	81	448	5,386	12.0	66t	46

### DAVANTE ADAMS' NFL POSTSEASON RECEIVING STATISTICS

						RECEIVING		
DATE	TEAM	GP	GS	NO.	YDS.	AVG.	LG	TD
2014	Packers	2	2	8	124	15.5	46t	1
2015	Packers	1	0	4	48	12.0	20	1
2016	Packers	3	3	16	217	13.6	32	2
2019	Packers	2	2	17	298	17.5	65	2
NFL T	DTALS	8	7	45	687	15.3	65	6

### SINGLE-GAME HIGHS: RUSHING/RECEIVING

Receptions	14 at Minnesota Vikings, Sep 13, 2020 13 at Minnesota Vikings, Dec 23, 2019	All-purpose yards	180 vs. Philadelphia Eagles, Sep 26, 2019 166 at Seattle Seahawks, Nov 15, 2018
	1 more at 13.	Miscellaneous Tackles	1 vs. Minnesota Vikings, Sep 15, 2019
Receiving Yards	180 vs. Philadelphia Eagles, Sep 26, 2019		1 vs. Buffalo Bills, Sep 30, 2018
	166 at Seattle Seahawks, Nov 15, 2018		4 more at 1.
Longest Receptions	66t vs. Seattle Seahawks, Dec 11, 2016	Most TDs	2 at Minnesota Vikings, Sep 13, 2020
• •	58 vs. Philadelphia Eagles, Sep 26, 2019		2 at New York Giants, Dec 01, 2019
Receiving TDs	2 at Minnesota Vikings, Sep 13, 2020		7 more at 2.
•	2 at New York Giants, Dec 01, 2019		
	7 more at 2.		

### **100-YARD RECEIVING GAMES (17): REGULAR SEASON**

DATE	TEAM	NO.	YDS.	AVG.	LG	TD
11/30/14	PATRIOTS	6	121	20.2	45	0
10/20/16	BEARS	13	132	10.2	24	2
11/13/16	at Titans	6	156	26.0	46	0
11/28/16	at Eagles	5	113	22.6	50	2
12/11/16	SEAHAWKS	4	104	26.0	66t	1
11/19/17	RAVENS	8	126	15.8	33	0
10/07/18	at Lions	9	140	15.6	30	1
10/15/18	49ERS	10	132	13.2	38	2
10/28/18	at Rams	5	133	26.6	48	0
11/15/18	at Seahawks	10	166	16.6	57	0
12/16/18	at Bears	8	119	14.9	28	0
09/15/19	VIKINGS	7	106	15.1	39	0
09/26/19	EAGLES	10	180	18.0	58	0
11/10/19	PANTHERS	7	118	16.9	38	0
12/15/19	BEARS	7	103	14.7	34	1
12/23/19	at Vikings	13	116	8.9	18	0
09/13/20	at Vikings	14	156	11.1	40	2
100-YAI	RD RECEIVING	GAMES (4): PO	OSTSEASON			
DATE	TEAM	NO.	YDS.	AVG.	LG	TD
01/11/15	COWBOYS	7	117	16.7	46t	1
01/08/17	GIANTS	8	125	15.6	31	1

### 2020 GAME-BY-GAME REGULAR SEASON STATISTICS (PACKERS)

8

9

				REC	EIVING				RUS	SHING				
DATE	OPPONENT	P/S	NO.	YDS.	AVG.	LG	TD	NO.	YDS.	AVG.	LG	TD	W/L	SCORE
09/13	at Vikings	S	14	156	11.1	40	2	0	0	0.0	0	0	W	43-34
09/20	Lions	S	3	36	12.0	17	0	0	0	0.0	0	0	W	42-21
09/27	at Saints					GAME	INACTI	VE/INJUF	Y				W	37-30
2020 T	OTALS	2-2	17	192	11.3	40	2	0	0	0.0	0	0	3-0	

160

138

20.0

15.3

40t

65

2

0

#### 2019 GAME-BY-GAME POSTSEASON STATISTICS (PACKERS)

				REC	EIVING				
DATE	OPPONENT	P/S	NO.	YDS.	AVG.	LG	TD	W/L	SCORE
01/12	Seahawks	S	8	160	20.0	40t	2	W	28-23
01/19	at 49ers	S	9	138	15.3	65	0	L	20-37
2019 T	OTALS	2-2	17	298	17.5	65	2	1-1	

01/12/20 SEAHAWKS

01/19/20 at 49ers

				KICKOFF	RETURI	VS			P	UNT RET	URNS				
DATE	OPPONENT	P/S	RET	YDS	AVG	LG	TD	NO	FC	YDS	AVG	LG	TD	W/L	SCORE
09/13	at Vikings	S	0	0	0.0	0	0	0	0	0	0.0	0	0	W	43-34
09/20	Lions	S	0	0	0.0	0	0	0	0	0	0.0	0	0	W	42-21
09/27	at Saints					GAN	/IE INA	CTIVE/II	JURY					W	37-30
2020 T	OTALS	2-2	0	0	0.0	0	0	0	0	0	0.0	0	0	3-0	



Ht: 6-4 | Wt: 304 | Born: July 24, 1995 | NFL Games Played/Started: 39/3 | Acquired: D3-17

### AT A GLANCE ...

- » Has played in 32 regular-season games with three starts over the past three seasons (2018-20) while appearing in both 2019 postseason contests.
- » Played in all 16 games with one start in 2018, posting 26 tackles (17 solo), 1½ sacks, six tackles for a loss, a forced fumble and three quarterback pressures.
- » Earned first-team Åll-Southeastern Conference honors from The Associated Press as a senior in 2016 after recording 44 tackles (26 solo), 8% tackles for a loss, 4% sacks, a forced fumble, two fumble recoveries (one for a TD) and an interception.
- Was named second-team All-America by AP, the American Football Coaches Association and CBS Sports in 2016. Also was a semifinalist for the Rotary Lombardi Award.
- » Earned third-team All-SEC honors from AP as a junior in 2015 after posting 44 tackles (16 solo), three tackles for a loss, two sacks and two forced fumbles.
- » As a senior at Dooly County High (Vienna, Ga.), registered 127 tackles, 34 tackles for a loss and seven sacks as he helped lead his team to the Class A state title game.

2020 SEASON: Has played in two games, recording one assisted tackle...Was inactive (toe) for one contest...Al Minnesola (Sept. 13): Inactive (toe)...Vs. Detroit (Sept. 20): Made his first game appearance of the season, recording one assisted tackle while playing 12 snaps on defense and eight snaps on special teams...At New Orleans (Sept. 27): Appeared on 11 defensive snaps and 13 special teams snaps, recording one assisted tackle due to defense.

#### **REGULAR SEASON COMPARISON: DEFENSIVE - ATLANTA FALCONS**

								TAC	KLES		1	MISC	
DATE OPP	W/L GP/GS	TOT	SOLO	ASST	SACK	YDS.	INT	TFL	PD	QBH	TD	FF	FR
12/9/18 GB vs. ATL	W P	1	1	0	0.0	0	0	0	0	0	0	0	0
TOTALS	1/0 1/0	1	1	0	0.0	0	0	0	0	0	0	0	0

### MONTRAVIUS ADAMS' NFL REGULAR SEASON DEFENSIVE STATISTICS

						_	TA	CKLE	S	_	-	IN	TERC	EPT	10N	S	0.	. FU	MB			ST			MI	SC
DATE	TEAM	GP	GS	TK	S	A	TFL	YDS	SK	YDS	QBH	NO	YDS	LG	TD	PD	FF	FR	YDS	TK	S	A	FF	FR	S	A
2017	Packers	7	0	5	1	4	0	0	0.0	0.0	1	0	0	0	0	0	0	0	0	0	0	0	0	0	0	0
2018	Packers	16	1	26	17	9	6	3	1.5	3.5	0	0	0	0	0	0	1	0	0	0	0	0	0	0	0	0
2019	Packers	14	2	19	14	5	0	0	0.0	0.0	2	0	0	0	0	3	0	1	0	0	0	0	0	0	0	0
2020	Packers	2	0	2	0	2	0	0	0.0	0.0	0	0	0	0	0	0	0	0	0	0	0	0	0	0	0	0
NFL T	DTALS	39	3	52	32	20	6	3	1.5	3.5	3	0	0	0	0	3	1	1	0	0	0	0	0	0	0	0

#### MONTRAVIUS ADAMS' NFL POSTSEASON DEFENSIVE STATISTICS

								ACKL					TERC			•		•••	MB			<b>S</b> 1			MI	SC
DATE	TEAM	GP	GS	TK	S	A	TFL	YDS	SK	YDS	QBH	NO	YDS	LG	TD	PD	FF	FR	YDS	TK	S	A	FF	FR	S	Α
2019	Packers	2	0	0	0	0	0	0	0.0	0.0	1	0	0	0	0	0	0	0	0	0	0	0	0	0	0	0
NFL T	DTALS	2	0	0	0	0	0	0	0.0	0.0	1	0	0	0	0	0	0	0	0	0	0	0	0	0	0	0

### SINGLE-GAME HIGHS: DEFENSIVE

Total Tackles	7 vs. Detroit Lions, Dec 30, 2018
	5 at Los Angeles Chargers, Nov 03, 2019
Sacks	1.0 vs. Miami Dolphins, Nov 11, 2018
	0.5 at Chicago Bears, Dec 16, 2018
Passes Defensed	1 vs. Carolina Panthers, Nov 10, 2019
	1 at Kansas City Chiefs, Oct 27, 2019
	1 more at 1.

Forced Fumbles Fumble Recoveries Tackles For Loss 1 at Chicago Bears, Dec 16, 2018 1 vs. Carolina Panthers, Nov 10, 2019 2 at New York Jets, Dec 23, 2018 2 at Chicago Bears, Dec 16, 2018

					T	ACK	LES			INT	ERCI	PT	ION	S	0.	FUME	3	<b>S</b> 1	Ĩ		MIS	C		
DATE	OPPONENT	P/S	TK	S A	SK	YDS	TFL	YDS	QBH	NO	YDS	LG	TD I	PD	FF I	FR YD	S	TK S A	FF F	R	S	A	W/L	SCORE
09/13	at Vikings								G/	AME	INAC	TIV	E/IN	IJÜ	RY								W	43-34
09/20	Lions	Р	1	01	0.0	0.0	0	0	0	0	0	0	0	0	0	0	0	000	0	0	0	0	W	42-21
09/27	at Saints	Р	1	01	0.0	0.0	0	0	0	0	0	0	0	0	0	0	0	000	0	0	0	0	W	37-30
2020 T	OTALS	2-0	2	02	0.0	0.0	0	0	0	0	0	0	0	0	0	0	0	000	0	0	0	0	3-0	



Ht: 5-10 | Wt: 196 | Born: February 9, 1997 | NFL Games Played/Started: 32/30 | Acquired: D1-18

### AT A GLANCE ...

- » One of 10 players in the NFL with a sack and an interception so far in the 2020 season.
- » Named a Pro Bowl alternate after starting all 16 games and leading the team with a career-high 23 passes defensed in 2019. Also started both postseason contests and ranked No. 2 on the team with 13 tackles (10 solo).
- >> Was named to the PFWA's All-Rookie team after leading Green Bay with 15 passes defensed in 2018. Became just the second Packers CB to be honored since 1974 (CB Casey Hayward, 2012).
   >> Appeared in 13 games with 11 starts as a rookie and ranked No. 2
- » Appeared in 13 games with 11 starts as a rookie and ranked No. 2 on the team with 76 tackles (61 solo) while adding a half-sack, three tackles for a loss, an interception and a QB pressure.
- » In Week 8 at the Los Angeles Rams, finished with five passes defensed, the most by a Green Bay defender during the 2018 season.
- Earned second-team All-Atlantic Coast Conference recognition as a sophomore in 2016 after posting a team-high five interceptions (tied for No. 11 in the country) along with a career-best 39 tackles (31 solo) and 14 passes defensed.
- » Posted a 9.9-yard average on 44 punt returns during his collegiate career, highlighted by a 10.5-yard average on 20 returns as a sophomore in 2016 that included a 69-yard touchdown return vs. Florida State (Sept. 17).

2020 SEASON: Started all three games and is tied for the team lead in tackles for a loss (two) and tied for No. 2 on the team in solo tackles (10) while also being tied for No. 5 in the NFL with one interception...At Minnesota (Sept. 13): Posted five tackles (four solo, lied for No. 2 on the team), a tackle for a loss, a OB hit, a pass defensed, an interception and a sack for a safety. With Minnesota on their own 4-yard line early in the second quarter, bitzed off the left side and went untouched to sack OB Kirk Cousins for a safety. Became the first Packers DB with a safety since Doug Hart in the 1971 season opener at the New York Giants. According to Sportradar, Alexander and Hart (1971) are the only Packers to register an interception and asfety in the same game, dating back to 1948. With :34 seconds left in the first half, picked off Cousins on a deep pass down the right side intended for WR Adam Thielen, giving GB the ball at the MIN 41-yard line. Two plays later, the Packers scored on a 45-yard pass from OB Aaron Rodgers to WR Marquez Valdes-Scantling to take a 22-7 lead. Became the fifth NFL player to record a sack, interception and a safety in a single game since 2000, joining Rocky Boiman (Week 4, 2003), Calais Campbell (Week 5, 2016), James Harrison (Week 4, 2003), Calais Campbell (Week 5, 2016), James Harrison (Week 11, 2008) and Adalius Thomas (Week 2, 2006)..../ Detroit (Sept. 20): Finished tied for No. 2 on the team with four tackles (three solo)....At New Orleans (Sept. 27): Played all 61 defensive snaps, recording three solo tackles, a tackle for a loss and a pass defensed. Early in the second quarter, tackled RA Alvin Kamara for a loss of 2 yards to force a third-and-10 the Saints didn't convert, forcing a punt.

#### **REGULAR SEASON COMPARISON: DEFENSIVE - ATLANTA FALCONS**

									TACI	KLES		I	/IISC	
DATE OPP	W/L	GP/GS	TOT	SOLO	ASST	SACK	YDS.	INT	TFL	PD	QBH	TD	FF	FR
12/9/18 GB vs. ATL	W	S	12	10	2	0.0	0	0	1	1	0	0	0	0
TOTALS	1/0	1/1	12	10	2	0.0	0	0	1	1	0	0	0	0

#### JAIRE ALEXANDER'S NFL REGULAR SEASON DEFENSIVE STATISTICS

							TAC	KLES	}			IN	TERC	EPT	10N	S	0.	FU	MB			ST			MI	SC
DATE	TEAM	GP	GS	TK	S	Α	TFL	YDS	SK	YDS	QBH	NO	YDS	LG	TD	PD	FF	FR	YDS	TK	S	Α	FF	FR	S	Α
2018	Packers	13	11	76	61	15	3	27	0.5	3.0	1	1	27	27	0	15	0	0	0	2	2	0	0	2	0	0
2019	Packers	16	16	63	41	22	2	4	0.0	0.0	0	2	37	37	0	23	1	1	0	0	0	0	0	0	0	0
2020	Packers	3	3	12	10	2	2	6	1.0	4.0	1	1	-4	0	0	2	0	0	0	0	0	0	0	0	0	0
NFL T	OTALS	32	30	151	112	39	7	37	1.5	7.0	2	4	60	37	0	40	1	1	0	2	2	0	0	2	0	0

#### JAIRE ALEXANDER'S NFL POSTSEASON DEFENSIVE STATISTICS

					T	ACKLE	S			IN	TERC	EPT	ION	S	0.	FU	MB			ST			MI	SC
DATE TEAM	GP G	S TK	S	Α	TFL	YDS	SK	YDS	QBH	NO	YDS	LG	TD	PD	FF	FR	YDS	ΤK	S	Α	FF	FR	S	Α
2019 Packers	2	2 13	10	3	0	0	0.0	0.0	0	0	0	0	0	1	0	0	0	0	0	0	0	0	0	0
NFL TOTALS	2	2 13	10	3	0	0	0.0	0.0	0	0	0	0	0	1	0	0	0	0	0	0	0	0	0	0

#### SINGLE-GAME HIGHS: DEFENSIVE

Total Tackles	12 vs. Atlanta Falcons, Dec 09, 2018
	10 vs. Minnesota Vikings, Sep 16, 2018
Sacks	1.0 at Minnesota Vikings, Sep 13, 2020
	0.5 vs. Minnesota Vikings, Sep 16, 2018
Passes Defensed	5 at Los Angeles Rams, Oct 28, 2018
	4 vs. Minnesota Vikings, Sep 15, 2019
Forced Fumbles	1 vs. Denver Broncos, Sep 22, 2019
Fumble Recoveries	1 vs. Denver Broncos, Sep 22, 2019
Tackles For Loss	1 at New Orleans Saints, Sep 27, 2020
	1 at Minnesota Vikings, Sep 13, 2020
	5 more at 1.

#### Interceptions

Interception Return Yards Safeties

Special Teams Tackles

Special Teams Fumble Recoveries 2 vs. Atlanta Falcons, Dec 09, 2018

1 at Minnesota Vikings, Sep 13, 2020 1 vs. Chicago Bears, Dec 15, 2019 ...2 more at 1. 37 at Dallas Cowboys, Oct 06, 2019 27 vs. Buffalo Bilks, Sep 30, 2018 1 at Minnesota Vikings, Sep 13, 2020 1 at Washington, Sep 23, 2018 1 vs. Minnesota Vikings, Sep 16, 2018 2 vs. Atlanta Falcons, Dec 79, 2018

					T	ACKI	.ES			IN	TERC	EPT	ION	S	0.	FU	MB		ST		MIS	C		
DATE	OPPONENT	P/S	TK	S	A SK	YDS	TFL	YDS	QBH	NO	YDS	LG	TD	PD	FF	FR	YDS	TK S	A FI	FR	S	Α	W/L	SCORE
09/13	at Vikings	S	5	4	1 1.0	4.0	1	4	1	1	-4	-4	0	1	0	0	0	00	0 (	) ()	0	0	W	43-34
09/20	Lions	S	4	3	1 0.0	0.0	0	0	0	0	0	0	0	0	0	0	0	00	0 (	) ()	0	0	W	42-21
09/27	at Saints	S	3	3	0.0	0.0	1	2	0	0	0	0	0	1	0	0	0	00	0 0	) ()	0	0	W	37-30
2020 T	OTALS	3-3	12	10 :	2 1.0	4.0	2	6	1	1	-4	-4	0	2	0	0	0	0 0	0 (	) ()	0	0	3-0	



e

Ht: 6-0 | Wt: 214 | Born: April 29, 1993 | NFL Games Played/Started: 79/75 | Acquired: UFA-19 (CHI)

### AT A GLANCE ...

- » Named an alternate for the Pro Bowl after starting all 16 games and finishing No. 3 on the team with 87 tackles (64 solo) in his first season with the Packers. Also started both postseason contests.
- » Played in 60 games with 56 starts for the Chicago Bears over four seasons (2015-18), recording 305 tackles (244 solo), 17 passes defensed, three interceptions, three forced fumbles, three fumble recoveries, 13 tackles for a loss, two sacks and seven tackles on special teams.
- » Started all 16 games for a Chicago defense that finished No. 1 in the NFL in 2018 in points allowed per game (17.7), yards per play (4.78), takeaways (36) and interceptions (27). Set career highs in passes defensed (eight) and interceptions (two).
- » Appeared in one postseason contest for the Bears, recording six tackles (five solo), two passes defensed and an interception.
   » Named to PFWA's All-Rookie team in 2015 after he became the first
- » Named to PFWA's All-Rookie team in 2015 after he became the first Bears rookie to lead the team in tackles (based on coaches' review) since LB Brian Urlacher in 2000.
- In 49 career games (38 starts) at Penn State, the three-time All-Big Ten honorable mention safety notched 149 tackles, seven interceptions, 19 pass breakups, three sacks and nine tackles for a loss.

2020 SEASON: Started all three games and has tallied 10 tackles (seven solo)...At Minnesota (Sept. 13): Posted two tackles (one solo) and joined LB Christian Kirksey as the only Packers to play all 52 defensive snaps...Vs. Detroit (Sept. 20): Saw action on 54 of a possible 59 defensive snaps and recorded two tackles (one solo)...At New Orleans (Sept. 27): Played all 61 snaps and finished No. 4 on the team with five tackles (four solo)

### ADRIAN AMOS' NFL REGULAR SEASON DEFENSIVE STATISTICS

_				-								_			_	_	_			_		_				_
							<u></u>	KLE	<u>s</u>				TERC	EPT	ION	S	0.	<u> </u>	MB			ST			MI	SC .
DATE	TEAM	GP	GS	TK	S	Α	TFL	YDS	SK	YDS	QBH	NO	YDS	LG	TD	PD	FF	FR	YDS	ΤK	S	А	FF	FR	S	Α
2015	Bears	16	16	108	78	30	2	8	1.0	7.0	1	0	0	0	0	2	0	0	0	0	0	0	0	0	0	0
2016	Bears	15	14	60	50	10	3	8	0.0	0.0	0	0	0	0	0	5	1	1	21	3	3	0	0	0	0	0
2017	Bears	13	10	66	59	7	6	11	0.0	0.0	0	1	90	90t	1	3	2	1	4	2	2	0	0	0	0	0
2018	Bears	16	16	71	57	14	2	4	1.0	2.0	1	2	27	26	0	9	0	1	15	1	1	0	0	0	0	0
2019	Packers	16	16	87	64	23	6	8	1.0	4.0	1	2	12	9	0	8	0	0	0	3	3	0	0	0	0	0
2020	Packers	3	3	10	7	3	0	0	0.0	0.0	0	0	0	0	0	0	0	0	0	0	0	0	0	0	0	0
NFL TO	DTALS	79	75	402	315	87	19	39	3.0	13.0	3	5	129	90t	1	27	3	3	40	9	9	0	0	0	0	0

### ADRIAN AMOS' NFL POSTSEASON DEFENSIVE STATISTICS

_							_				_							_					_	_		
								ACKL	<u>ES</u>				TERC	EPI	IUN	S .	0.					81			MI	SC
DATE	TEAM	GP	GS	TK	S	A	TFL	YDS	SK	YDS	QBH	NO	YDS	LG	TD	PD	FF	FR	YDS	TK	S	А	FF	FR	S	Α
2018	Bears	1	1	6	5	1	0	0	0.0	0.0	0	1	0	0	0	2	0	0	0	0	0	0	0	0	0	0
2019	Packers	2	2	6	3	3	0	0	0.0	0.0	0	0	0	0	0	1	0	0	0	0	0	0	0	0	0	0
NFL T	OTALS	3	3	12	8	4	0	0	0.0	0.0	0	1	0	0	0	3	0	0	0	0	0	0	0	0	0	0

#### SINGLE-GAME HIGHS: DEFENSIVE

Total Tackles	11 at Minnesota Vikings, Dec 31, 2017 11 vs. Detroit Lions, Oct 02, 2016 1 more at 11.	Tackles For Loss	2 vs. Minnesota Vikings, Sep 15, 2019 2 at Minnesota Vikings, Dec 31, 2017 1 more at 2.
Sacks	1.0 vs. Washington, Dec 08, 2019 1.0 at Buffalo Bills, Nov 04, 2018 1 more at 1.0.	Interceptions	1 vs. Washington, Dec 08, 2019 1 at Chicago Bears, Sep 05, 2019 3 more at 1.
Passes Defensed	3 at Buffalo Bills, Nov 04, 2018 2 vs. Washington, Dec 08, 2019 2 more at 2	Interception Return Yards Special Teams Tackles	90 at Baltimore Ravens, Oct 15, 2017 26 vs. Minnesota Vikings, Nov 18, 2018 2 at Chicago Bears, Sep 05, 2019
Forced Fumbles	1 at Philadelphia Eagles, Nov 26, 2017 1 at New Orleans Saints, Oct 29, 2017 1 more at 1.		1 vs. Minnesota Vikings, Sep 15, 2019 6 more at 1.
Fumble Recoveries	1 vs. Detroit Lions, Nov 11, 2018 1 at New Orleans Saints, Oct 29, 2017 1 more at 1.		

					T	ACKI	LES			INT	FERC	EPT	ION	S	0.	FU	MB		8	Т		MIS	C		
DATE	OPPONENT	P/S	TK :	S A	SK	YDS	TFL	YDS	QBH	NO	YDS	LG	TD	PD	FF	FR	YDS	TK	S F	\ FF	FR	S	A	W/L	SCORE
09/13	at Vikings	S	3	21	0.0	0.0	0	0	0	0	0	0	0	0	0	0	0	0	0 0	) (	0	0	0	W	43-34
09/20	Lions	S	2	11	0.0	0.0	0	0	0	0	0	0	0	0	0	0	0	0	0 0	) (	0	0	0	W	42-21
09/27	at Saints	S	5	41	0.0	0.0	0	0	0	0	0	0	0	0	0	0	0	0	0 0	) (	0	0	0	W	37-30
2020 T	OTALS	3-3	10	73	0.0	0.0	0	0	0	0	0	0	0	0	0	0	0	0	0 0	) ()	0	0	0	3-0	



 $\mathbf{C}$ 

Ht: 6-4 | Wt: 310 | Born: September 30, 1991 | NFL Games Played/Started: 109/109 | Acquired: D4a-13

### AT A GLANCE ...

- » Last name is pronounced bock-tee-R-ee.
- » Earned second-team All-Pro honors from *The Associated Press* in 2019, joining Chiefs T Mitchell Schwartz as the only tackles in the league to earn *AP* All-Pro honors each of the last four seasons.
- » Became just the second Green Bay tackle in team history (Forrest Gregg, 1962-67) to earn AP All-Pro recognition in four-plus consecutive seasons.
- Was selected to his second career Pro Bowl last season (also 2016), his first as an original selection.
   Earned first-team AP All-Pro honors in 2018, the first Packers
- Earned first-team AP All-Pro honors in 2018, the first Packers offensive tackle to earn first-team recognition since Gregg in 1967.
   Has started all 109 regular-season games he has appeared in at LT
- a stated in the regular season games in the support of the action of the state of t
- In 2013, became the first rooke to start every game at L1 for Green Bay since the league went to a 16-game schedule in 1978.
   Earned second-team All-Pacific-12 honors from the conference's
- Earned second-team All-Pacific-12 nonors from the conterence's coaches each of his last two seasons (sophomore and junior) at Colorado.

**2020 SEASON:** Has started all three games at LT and has helped the Packers rank No. 1 in the NFL in scoring (40.7 ppg), yards per play (6.86 avg.), time of possession (35:54) and giveaways

(zero), tied for No. 1 in sacks allowed (two), No. 2 in total offense (459.7 ypg) and rushing offense (171.7 ypg), and No. 3 in yards per carry (5.54 avg)...Part of a line that has allowed just two sacks on the season, tied for the third fewest in franchise history in the first three games (one in 1974 and 2003)...**At Minnesota** (Sept. 3): Started at LT and played all 78 snaps, helping the Packers register their first zero-sack game against the Vikings since Oct. 24, 2010, and their first game in franchise history with 40-plus points, 500-plus yards, 30-plus first downs and no turnovers. Blocked for OB Aaron Rodgers as he connected on 32 of 44 passes for 364 yards and four TDs with no INTs for a 127.5 rating...**Vs. Detroit (Sept. 20**): Started at LT and played 68 of 73 snaps, resting the final series with the Packers leading, 42-21. Helped clear holes for RB Aaron Jones' career-high 168 rushing yards and two TDs on 18 carries (9.3 avg.) as Jones finished with a career-best 236 yards from scrimmage, the third most in a game in franchise history. Part of an offense that racked up 259 yards rushing on 35 attempts (7.4 avg.), the top yardage total by Green Bay since Dec. 28, 2003, vs. Denver (262 yards on 34 carries). Also was part of a line that allowed just one sack of Rodgers on the afternoon...**At New Orleans (Sept. 27)**: Started at LT and played all 62 snaps as the line allowed just one sack or no the evening as the Packers became the first term in NFL history to score 35-plus points with no turnovers in each of the first three games of the season. Protected Rodgers as he connected on 21 of 32 passes for 283 yards and three TDs for a 124.9 rating.

### DAVID BAKHTIARI'S NFL REGULAR SEASON STATISTICS

DATE	TEAM	GP	GS
2013	Packers	16	16
2014	Packers	16	16
2015	Packers	14	14
2016	Packers	16	16
2017	Packers	12	12
2018	Packers	16	16
2019	Packers	16	16
2020	Packers	3	3
NFL TO	TALS	109	109

### DAVID BAKHTIARI'S NFL POSTSEASON STATISTICS

DATE	TEAM	GP	GS
2013	Packers	1	1
2014	Packers	2	2
2015	Packers	1	1
2016	Packers	3	3
2019	Packers	2	2
NFL TO	DTALS	9	9



Ht: 6-2 | Wt: 229 | Born: April 2, 1998 | NFL Games Played/Started: 3/2 | Acquired: FA-20

### AT A GLANCE ...

- » Leads all undrafted rookies with 17 total tackles (eight solo) and two tackles for a loss through Week 3 of the 2020 season.
- » Became the first undrafted rookie LB to start a Week 1 contest for the Packers since the 1970 NFL/AFL merger, doing so at Minnesota (Sept. 13, 2020).
- » Played in 43 games with 31 starts in his four seasons at UCLA, recording 212 tackles (139 solo), 21 tackles for a loss, five sacks, a forced fumble, two interceptions and 15 passes defensed.
- » Started all 11 games he played in as a senior in 2019 and recorded 74 tackles (49 solo), 10 tackles for a loss (matched his career high), a career-best four sacks, a forced fumble, an INT and a career-high eight passes defensed.
- » Was presented the Kenneth S. Washington Most Outstanding Senior Award at UCLA's team banquet following the 2019 season.
- Settended Liberty High School in Bakersfield, Calift, where he was a tearmate of Packers 0B Jordan Love. Was named to the PrepStar Dream Team and was selected to the Tacoma News-Tribune's Western 100 as a senior.

2020 SEASON: Has appeared in all three games with two starts and currently leads all NFL undrafted rookies with 17 total tackles (eight solo) and two tackles for a loss (league stats)...At Minnesota (Sept. 13): Started and appeared on 15 snaps on defense and eight snaps on special teams, becoming the first undrafted rookie LB to start a Week 1 contest for the Packers since the 1970 NFL/AFL merger. Finished the game with six tackles (four solo) and two tackles for a loss while also notching one special teams tackle. Midway through the third quarter, corralled RB Dalvin Cook for a 2-yard loss on a screen pass...Vs. Detroit (Sept. 20). Played on 15 snaps on defense, finishing with three tackles (one solo). Also played 11 snaps on special teams...At New Orleans (Sept. 27): Started and finished with eight tackles (three solo) on 17 defensive snaps and one special teams tackle on 16 special teams pas.

### KRYS BARNES' NFL REGULAR SEASON DEFENSIVE STATISTICS

							Т	ACKL	ES			IN	TERC	EPT	ION	S	0	. FU	MB			ST	i		MI	SC
DATE	TEAM	GP	GS	ΤK	S	A	TFL	YDS	SK	YDS	QBH	NO	YDS	LG	TD	PD	FF	FR	YDS	TK	S	Α	FF	FR	S	Α
2020	Packers	3	2	17	8	9	2	3	0.0	0.0	0	0	0	0	0	0	0	0	0	2	2	0	0	0	0	0
NFL T	DTALS	3	2	17	8	9	2	3	0.0	0.0	0	0	0	0	0	0	0	0	0	2	2	0	0	0	0	0

#### SINGLE-GAME HIGHS: DEFENSIVE

Total Tackles	8 at New Orleans Saints, Sep 27, 2020
	6 at Minnesota Vikings, Sep 13, 2020
Tackles For Loss	2 at Minnesota Vikings, Sep 13, 2020

Special Teams Tackles 1 at 1 at

1 at New Orleans Saints, Sep 27, 2020 1 at Minnesota Vikings, Sep 13, 2020

				TACKLES							TERC	EPT	ION	S	0.	FU	MB	ST				MI	SC		
DATE	OPPONENT	P/S	TK	S A	SK	YDS	TFL	YDS	QBH	NO	YDS	LG	TD	PD	FF	FR	YDS	TK	S	A FF	FR	S	A	W/L	SCORE
09/13	at Vikings	S	6	42(	0.0	0.0	2	3	0	0	0	0	0	0	0	0	0	1	1	0 0	0 0	0	0	W	43-34
09/20	Lions	Р	3	12(	0.0	0.0	0	0	0	0	0	0	0	0	0	0	0	0	0	0 0	0	0	0	W	42-21
09/27	at Saints	S	8	350	0.0	0.0	0	0	0	0	0	0	0	0	0	0	0	1	1	0 0	0	0	0	W	37-30
2020 T	OTALS	3-2	17	890	0.0	0.0	2	3	0	0	0	0	0	0	0	0	0	2	2	0 0	0	0	0	3-0	



Ht: 6-4 | Wt: 232 | Born: October 3, 1994 | NFL Games Played/Started: 5/0 | Acquired: FA-18

### AT A GLANCE ...

- » Saw action in three games in 2019, completing 3 of 4 passing attempts (75.0 pct.) for 15 yards and an 80.2 passer rating. Was active but did not play in the other 13 contests.
- » Spent his rookie season in 2018 on the Packers' active roster. Was listed as a gameday inactive for every game with the exception of Week 2 vs. Minnesota (Sept. 16) when he was active but did not play.
- » Signed by Green Bay as an undrafted free agent on May 4, 2018. Started 19 of 36 games played over four seasons at Eastern Kentucky (2017) and Connecticut (2013-15), finishing his career with 3,371 yards and 12 TDs on 334-of-602 passing (55.4 pct.) with 26 interceptions.

2020 SEASON: Has played in two games, taking over at QB for the final series in Weeks 1-2...At Minnesota (Sept. 13): Took over at QB for the final two snaps of the game (kneel-downs) as the Packers ran out the clock...Vs. Detroit (Sept. 20): Came in at QB for the final series with the Packers leading, 42-21. Handed the ball off to RB AJ Dillon three times and then had two kneeldowns to run out the clock...At New Orleans (Sept. 27): Served as the No. 2 QB, but did not see any action.

DATE	TEAM	GP	GS	ATT.	CMP.	PCT.	YDS	AVG.	TD	INT.	LG	SK	LST	RATE
2019	Packers	3	0	4	3	75.0	15	3.8	0	0	7	0	0	80.2
2020	Packers	2	0	0	0	0.0	0	0.0	0	0	0	0	0	0.0
TOTAL	S	5	0	4	3	75.0	15	3.8	0	0	7	0	0	80.2

ТІМ	BOYLE'S	NFL RE	GULAF	R SEASON RUSHING STATISTI	cs	
DATE	TEAM	NO.	YDS.	AVG.	LG	TD
2019	Packers	5	-7	-1.4	0	0
2020	Packers	4	-3	-0.8	0	0
TOTAL	.S	9	-10	-1.1	0	0

### TIM BOYLE'S NFL REGULAR SEASON PASSING/RUSHING STATISTICS

								PASS	ING							RUSHING						
DATE	TEAM	GP	GS	ATT.	CMP.	PCT.	YDS	AVG.	TD	INT.	LG	SK	LST	RATE	NO.	YDS.	AVG.	LG	TD			
2019	Packers	3	0	4	3	75.0	15	3.8	0	0	7	0	0	80.2	5	-7	-1.4	0	0			
2020	Packers	2	0	0	0	0.0	0	0.0	0	0	0	0	0	0.0	4	-3	-0.8	0	0			
TOTAL	.S	5	0	4	3	75.0	15	3.8	0	0	7	0	0	80.2	9	-10	-1.1	0	0			

#### SINGLE-GAME HIGHS: QUARTERBACK

Pass Attempts	4 at San Francisco 49ers, Nov 24, 2019
Pass Completions	3 at San Francisco 49ers, Nov 24, 2019
Yards Passing	15 at San Francisco 49ers, Nov 24, 2019

Long Passes	
Rush Attempts	

7 at San Francisco 49ers, Nov 24, 2019 5 at San Francisco 49ers, Nov 24, 2019 3 vs. Oakland Raiders, Oct 20, 2019 2 vs. Detroit Lions, Sep 20, 2020 ...2 more at 2.

				PASSING												NG			
DATE	OPPONENT	P/S	ATT	CMP	YDS	PCT	Y/A	Y/C	TD	INT	LG	SK/YD	RATE	ATT	YDS	LG	TD	W/L	SCORE
09/13	at Vikings	Р	0	0	0	0.0	0.0	0.0	0	0	0	0/0	0.0	2	-2	-1	0	W	43-34
09/20	Lions	Р	0	0	0	0.0	0.0	0.0	0	0	0	0/0	0.0	2	-1	0	0	W	42-21
09/27	at Saints			DID NOT PLAY (NON-INJURY)														W	37-30
2020 T	2020 TOTALS 2-0			0	0	0.0	0.0	0.0	0	0	0	0/0	0.0	4	-3	0	0	3-0	



Ht: 6-3 | Wt: 241 | Born: May 21, 1994 | NFL Games Played/Started: 35/0 | Acquired: D7b-18

### AT A GLANCE ...

- » Has handled snapping duties in all 35 regular-season games in his first three season (2018-20) while also appearing in two 2019 playoff games.
- » Snapped for K Mason Crosby as he tied the single-season franchise record in 2019 for field-goal percentage (22 of 24, 91.67).
- » As a rookie in 2018, handled snapping duties in all 16 games and had one tackle on special teams.
- Played in 41 career games for Mississippi State, serving as the primary long snapper since Week 2 of the 2015 season. The Bulldogs went to a bowl game all six seasons he was at MSU.
- » Participated in the 2018 East-West Shrine Game.
- » Entered college as a tight end, but suffered two knee injuries in his first two years and moved to long snapper.

**2020 SEASON:** Has handled snapping duties in all three games...At Minnesota (Sept. 13): Handled snapping duties for K Mason Crosby's two field goals (31, 43) and five extra points along with P JK Scott's lone punt (40 yards, gross and net)...Vs. Detroit (Sept. 20): Snapped for Scott as he placed all three of his punts inside the 20 (42.7-yard gross and net average). Also snapped for Crosby's two field goals/four extra points...At New Orleans (Sept. 27): Snapped as Crosby kitced three field goals and four extra points and Scott punted once.

### HUNTER BRADLEY'S NFL REGULAR SEASON STATISTICS

DATE	TEAM	GP
2018	Packers	16
2019	Packers	16
2020	Packers	3
NFL TO	DTALS	35

### HUNTER BRADLEY'S NFL POSTSEASON STATISTICS

DATE	TEAM	GP
2019	Packers	2
NFL TO	TALS	2



Ht: 6-3 | Wt: 233 | Born: March 21, 1995 | NFL Games Played/Started: 29/4 | Acquired: D3-18

### AT A GLANCE ...

- » Has played in 29 games with four stats in his first three seasons (2018-20) while also appearing in two 2019 playoff games. Has posted 15 tackles on special teams since entering the league, the most on the Packers over that span.
- » Was tied for the team lead for special teams tackles in both the 2019 regular season (nine) and postseason (three) and ranked No. 2 on the team with 10 tackles on special teams as a rookie in 2018.
- 201 of legitial sealing (hin/) and possibility (and hin/) and possibilit
- » Was named to the Butkus Award watch list in 2017 and went on to post career highs in tackles (82), solo tackles (45) and tackles for a loss (seven) in his first season at inside linebacker.
- » Was a candidate for the Senior CLASS Award in 2017, a finalist for the Wooden Citizenship Cup in 2017 and a member of the Alfstate-AFCA Good Works Team in 2016, which honored 12 Division I-A football players from across the country for their commitment to community service. Also served as president of the Vanderbilt Student-Athlete Advisory Committee in 2016-17.
- » Attended South County High School (Lorton, Va.), where he earned first-team all-state honors and was named the district Defensive Player of the Year as a senior after posting 123 tackles, 17 tackles for a loss, 3½ sacks, six forced fumbles and three interceptions.

2020 SEASON: Has appeared in all three games, totaling two tackles (both solo), two special teams tackles and one forced fumble...At Minnesota (Sept. 13): Appeared on three defensive snaps and 18 plays on special teams...V. Betroit (Sept. 20): Appeared on 23 plays on special teams...V. Bw Orleans (Sept. 27): Played 13 snaps on defense and 24 snaps on special teams, recording two solo tackles, two special teams tackles and the first quarter, punched the ball out from Saints KR Deonte Harris at the NO 23, a tumble that was recovered by New Orleans.

#### **OREN BURKS' NFL REGULAR SEASON DEFENSIVE STATISTICS**

																	0	FII				_	MISC			
					TACKLES							INTERCEPTIONS					<u>U</u> .	. FU	<u>ST</u>					INIISC		
DATE	TEAM	GP	GS	TK	S	А	TFL	YDS	SK	YDS	QBH	NO	YDS	LG	TD	PD	FF	FR	YDS	ΤK	S	A	FF	FR	S	Α
2018	Packers	14	4	16	13	3	0	0	0.0	0.0	0	0	0	0	0	0	0	0	0	8	6	2	0	0	0	0
2019	Packers	12	0	8	4	4	0	0	0.0	0.0	0	0	0	0	0	0	0	0	0	5	4	1	0	0	0	0
2020	Packers	3	0	2	2	0	0	0	0.0	0.0	0	0	0	0	0	0	0	0	0	2	2	0	1	0	0	0
NFL T	OTALS	29	4	26	19	7	0	0	0.0	0.0	0	0	0	0	0	0	0	0	0	15	12	3	1	0	0	0

#### **OREN BURKS' NFL POSTSEASON DEFENSIVE STATISTICS**

				-								-				_	_					_				_
								ACKL					TERC		1011	•			MB			<u>S1</u>			MI	SC
DATE	TEAM	GF	GS	ΤK	S	A	TFL	YDS	SK	YDS	QBH	NO	YDS	LG	TD	PD	FF	FR	YDS	ТК	S	Α	FF	FR	S	Α
2019	Packers	2	. 0	3	0	3	0	0	0.0	0.0	0	0	0	0	0	0	0	0	0	3	2	1	0	0	0	0
NFL T	OTALS	2	0	3	0	3	0	0	0.0	0.0	0	0	0	0	0	0	0	0	0	3	2	1	0	0	0	0

### SINGLE-GAME HIGHS: DEFENSIVE

Total Tackles	4 at Detroit Lions, Oct 07, 2018 3 vs. Oakland Raiders, Oct 20, 2019 2 more at 3.
Special Teams Tackles	2 at New Orleans Saints, Sep 27, 2020 2 at New York Giants, Dec 01, 2019 2 more at 2.

Special Teams Forced Fumbles 1 at New Orleans Saints, Sep 27, 2020

	-	-				ACK				-	TERC			-		- /	MB		S	Т		MIS	C		
DATE	OPPONENT	P/S	TK :	S A	SK	YDS	TFL	YDS	QBH	NO	YDS	LG	TD	PD	FF	FR	YDS	TK	S A	FF	FR	S	A	W/L	SCORE
09/13	at Vikings	Р	0	00	0.0	0.0	0	0	0	0	0	0	0	0	0	0	0	0	00	0	0	0	0	W	43-34
09/20	Lions	Р	0	0 0	0.0	0.0	0	0	0	0	0	0	0	0	0	0	0	0	0 0	0	0	0	0	W	42-21
09/27	at Saints	Р	2	20	0.0	0.0	0	0	0	0	0	0	0	0	0	0	0	2	20	1	0	0	0	W	37-30
2020 T	OTALS	3-0	2	2 0	0.0	0.0	0	0	0	0	0	0	0	0	0	0	0	2	2 0	1	0	0	0	3-0	



Ht: 6-3 | Wt

Ht: 6-3 | Wt: 314 | Born: October 4, 1995 | NFL Games Played/Started: 61/47 | Acquired: D1-16

### AT A GLANCE ...

- Earned his first trip to the Pro Bowl (injury replacement for Rams DT Aaron Donald) after a 2019 season where he started all 16 games, ranked No. 2 on the team with a career-high 89 tackles (52 solo) and tied his career high with six sacks.
- Named a Pro Bowl alternate in 2018 after recording a career-high six sacks (No. 2 on the team) and finishing No. 3 on the team with 73 tackles (36 solo) despite missing three games.
   In 2017, started all 15 games he appeared in, leading the Green Bay
- » In 2017, started all 15 games he appeared in, leading the Green Bay defensive line in tackles (78) and ranking No. 2 in both sacks (4½) and solo tackles (39).
- » Played in all 16 games with two starts as a rookie (2016) and became the youngest player to appear in a season opener for the Packers since Arnie Herber (20 years old) in 1930.
- » Played in all 39 games in his three seasons at UCLA with 29 starts, opening the final 29 games of his career for the Bruins. Finished with 164 tackles (96 solo), seven sacks and 20½ tackles for a loss.
- » Earned third-team All-America honors from The Associated Press and first-team All-Pacific-12 recognition from the coaches and media as a junior in 2015.
- » Was named the CIF Eastern Division Defensive Player of the Year as a senior in 2012 at Wilmer Amina Carter High School in Rialto, Calif., where he posted 71 tackles, 11 sacks, five forced fumbles and a fumble recovery.

2020 SEASON: Suffered a groin injury in the season opener and missed Weeks 2-3...At Minnesota (Sept. 13): Recorded two tackles (one solo) in 15 defensive snaps before suffering a groin injury that ended his day late in the second quarter...Vs. Detroit (Sept. 20): Inactive (groin)...At New Orleans (Sept. 27): Inactive (groin).

### **REGULAR SEASON COMPARISON: DEFENSIVE - ATLANTA FALCONS**

									TACI	(LES		Ν	<b>AISC</b>	
DATE OPP	W/L	GP/GS	TOT	SOLO	ASST	SACK	YDS.	INT	TFL	PD	QBH	TD	FF	FR
10/30/16 GB @ ATL	L	Р	1	0	1	0.0	0	0	0	0	0	0	0	0
9/17/17 GB @ ATL	L	S	3	2	1	0.0	0	0	0	0	0	0	0	0
12/9/18 GB vs. ATL	W	S	0	0	1	0.0	0	0	0	0	0	0	0	0
TOTALS	1/2	3/2	4	2	3	0.0	0	0	0	0	0	0	0	0

### **POSTSEASON COMPARISON: DEFENSIVE - ATLANTA FALCONS**

									TAC	KLES		I	AISC	
DATE OPP	W/L	GP/GS	TOT	SOLO	ASST	SACK	YDS.	INT	TFL	PD	QBH	TD	FF	FR
1/22/17 GB @ ATL	L	Р	3	2	1	0.0	0	0	0	0	0	0	0	0
TOTALS	0/1	1/0	3	2	1	0.0	0	0	0	0	0	0	0	0

### KENNY CLARK'S NFL REGULAR SEASON DEFENSIVE STATISTICS

							ТЛ	CKLE	\$			IN	TERC	EDT	101	\$	0.	EU	MB			Т		M	ISC
DATE	TEAM	GP	GS	TK	S	A		YDS	SK	YDS	QBH	NO	YDS	LG	TD	PD		FR	YDS	TK	_	_	F		S A
2016	Packers	16	2	33	14	19	1	1	0.0	0.0	2	0	0	0	0	2	0	2	2	0	0	) (	0	0 (	0 0
2017	Packers	15	15	78	39	39	6	24	4.5	26.5	6	0	0	0	0	1	2	0	0	0	0	) (	D	0 0	0 0
2018	Packers	13	13	73	46	27	11	48	6.0	43.0	9	0	0	0	0	3	1	2	0	0	0	) (	0	0 0	0 0
2019	Packers	16	16	89	52	37	11	34	6.0	36.5	28	0	0	0	0	0	1	0	0	0	0	) (	D	0 0	0 0
2020	Packers	1	1	2	1	1	0	0	0.0	0.0	0	0	0	0	0	0	0	0	0	0	0	) (	D	0 0	0 0
NFL T	DTALS	61	47 2	275	152	123	29	107	16.5	106.0	45	0	0	0	0	6	4	4	2	0	0	ו ונ	D	0 1	0 0

### KENNY CLARK'S NFL POSTSEASON DEFENSIVE STATISTICS

							T/	ACKLE	S			IN	TERC	EPT	ION	S	0.	FU	MB			ST	ī		MI	SC
DATE	TEAM	GP	GS	TK	S	Α	TFL	YDS	SK	YDS	QBH	NO	YDS	LG	TD	PD	FF	FR	YDS	ТΚ	S	Α	FF	FR	S	Α
2016	Packers	3	0	9	5	4	1	2	0.0	0.0	0	0	0	0	0	0	0	0	0	0	0	0	0	0	0	0
2019	Packers	2	2	7	5	2	1	2	1.0	2.0	3	0	0	0	0	0	0	0	0	0	0	0	0	0	0	0
NFL T	OTALS	5	2	16	10	6	2	4	1.0	2.0	3	0	0	0	0	0	0	0	0	0	0	0	0	0	0	0

### SINGLE-GAME HIGHS: DEFENSIVE

Total Tackles	10 at Washington, Sep 23, 2018 10 at Minnesota Vikings, Oct 15, 2017	Forced Fumbles	1 vs. Minnesota Vikings, Sep 15, 2019 1 vs. Buffalo Bills, Sep 30, 2018
Sacks	2.0 vs. Chicago Bears, Dec 15, 2019		2 more at 1.
	2.0 at Los Angeles Rams, Oct 28, 2018 1 more at 2.0.	Fumble Recoveries	1 vs. Buffalo Bills, Sep 30, 2018 1 vs. Chicago Bears, Sep 09, 2018
Passes Defensed	1 vs. Arizona Cardinals, Dec 02, 2018 1 at Washington, Sep 23, 2018 4 more at 1.	Tackles For Loss	2 more at 1. 4 at Los Angeles Rams, Oct 28, 2018 3 vs. Chicago Bears, Dec 15, 2019

		T	ACKLES			IN	TERC	EPT	IONS		. Fu	MB		S	Т		MIS	SC		
DATE OPPONENT	P/S	TK S A SK	YDS TF	L YDS QI	BH	NO	YDS	LG	td Pi	FF	FR	YDS	TK	S A	FF	FR	S	A	W/L	SCORE
09/13 at Vikings	S	2 1 1 0.0	0.0	0 0	0	0	0	0	0 (	0 0	0	0	0	00	0	0	0	0	W	43-34
09/20 Lions					G	AME	INAC	CTIV	E/INJ	JRY									W	42-21
09/27 at Saints					G	AME	INAC	CTIV	'E/INJ	JRY									W	37-30
2020 TOTALS	1-1	2110.0	0.0	0 0	0	0	0	0	0 (	0	0	0	0	0 0	0	0	0	0	3-0	

# MASON CROSR KICKER COLORADO Fourteenth NFL Season | Fourteenth Packer

Ht: 6-1 | Wt: 207 | Born: September 3, 1984 | NFL Games Played/Started: 211/0 | Acquired: D6c-07

### AT A GLANCE ...

- » With 1,609 career points, ranks No. 1 on the all-time franchise scoring list, having surpassed K Ryan Longwell (1,054) in 2015 With 13 points in Week 3 at New Orleans, moved past Hall of Famer Lou Groza (1,608 career points) into No. 20 in NFL history in scoring.
- » Is the all-time franchise leader in field goals (336), 50-yard field goals (36) and extra points (601).
- » Has not missed a game in his career, playing in 211 straight contests in the regular season, the second-longest streak in franchise history (QB Brett Favre, 255).
- » Has kicked the seven longest field goals in franchise history (58yarder in 2011, two 57-yarders in 2013, 56-yarders in 2010, 2011 and 2015, 55-yarder in 2014).
- Tied a single-season franchise record for FG percentage when he connected on 22 of 24 field goals in 2019 (91.67 percent), matching K Jan Stenerud's mark set in 1981 (22 of 24).
- Registered a franchise-record 10 straight 100-point seasons (2007-16), one of only three players in NFL history to register 100plus points in 10-plus consecutive seasons (Jason Elam, 16, 1993-2008; Adam Vinatieri, 13, 1996-2008).
- » Set a club record with 23 consecutive field goals made (2010-11), topping K Chris Jacke's mark of 17 straight in 1993.
- b) Sithe only player in franchise history to record five F6s in a game three times in his career (Week 5 vs. Detroit in 2013, Week 11 at Minnesota in 2015, Week 2 vs. Minnesota in 2018).
   v) Hold's the NFL postseason record for most consecutive F6s made
- with 23 straight from 2010-16.
- Has scored 143 points during his career in the postseason, No. 1 in team history and No. 5 in NFL playoff annals.

**2020 SEASON:** Has played in all three games and has converted all seven field-goal attempts and all 13 extra points...Has recorded touchbacks on 18 of 24 kickoffs...Through Week 3, leads all NFL kickers with 34 points scored, and trails only RB Alvin Kamara (36 points scored) for the lead among all NFL players...Has recorded at least 10 points in four consecutive regular-season games dating back to Week 17 of the 2019 season, the longest such streak of his career...**Ait Minnesota** (Sant 13): Consected on both of his field-goal attempts (31, 42). (Sept. 13): Connected on both of his field-goal attempts (31, 43) and all five of his extra-point tries. His 11 points tied Detroit K Matt Prater for first among all NFL kickers in Week 1. Posted Watt Frater for inst aniong an NFL sciences in week 1, Posteu touchbacks on six of his eight kickoffs...Vs. Detroit (Sept. 20): Was true on two field-goal attempts (43, 35) and four extra points while recording touchbacks on seven of eight kickoffs...At New Orleans (Sept. 27): Converted all three field-goal attempts (52, 33, 49) and all four extra-point attempts to go along with five touchbacks on eight kickoffs. Became the first player in franchise history to score 10-plus points in each of the first three games of the season.

### **REGULAR SEASON COMPARISON: KICKING - ATLANTA FALCONS**

DATE OPP	W/L	GP/GS	FGA	FGM	PCT	LONG	XPA	XPM	PTS	1-19	20-29	30-39	40-49	50+	KO	TB
10/5/08 GB vs. ATL	L	Р	2	1	50%	50	3	3	6	0-0	0-0	0-0	0-0	1-1	5	1
11/28/10 GB @ ATL	L	Р	1	1	100%	22	2	2	5	0-0	1-1	0-0	0-0	0-0	4	1
10/9/11 GB@ATL	W	Р	4	4	100%	56	1	1	13	0-0	0-0	0-0	0-0	1-1	7	6
12/8/13 GB vs. ATL	W	Р	3	3	100%	40	1	1	10	0-0	1-1	0-0	0-0	0-0	6	0
12/8/14 GB vs. ATL	W	Р	3	3	100%	53	5	4	13	0-0	0-0	1-1	0-0	0-0	9	1
10/30/16 GB @ ATL	L	Р	1	1	100%	29	3	3	6	0-0	1-1	0-0	0-0	0-0	5	4
9/17/17 GB@ATL	L	Р	1	1	100%	28	2	2	5	0-0	1-1	0-0	0-0	0-0	5	3
12/9/18 GB vs. ATL	W	Р	2	2	100%	50	4	4	10	0-0	0-0	0-0	0-0	1-1	6	1
TOTALS	4/4	8/0	17	16	94.1%	56	21	20	68	0-0	4-4	1-1	0-0	3-3	47	17

#### **POSTSEASON COMPARISON: KICKING - ATLANTA FALCONS**

DATE OPP	W/L	GP/GS	FGA	FGM	PCT	LONG	XPA	XPM	PTS	1-19	20-29	30-39	40-49	50+	KO	TB
1/15/11 GB @ ATL	W	Р	3	2	66.7%	43	6	6	12	0-0	0-0	0-0	1-1	0-0	8	0
1/22/17 GB @ ATL	L	Р	1	0	0%	0	1	1	1	0-0	0-0	0-0	0-1	0-0	4	1
TOTALS	1/1	2/0	4	2	50%	43	7	7	13	0-0	0-0	0-0	1-2	0-0	12	1

### MASON CROSBY'S NFL REGULAR SEASON KICKING STATISTICS

DATE	TEAM	GP	FGM	FGA	PCT.	LG	ХР	XPA	PCT.	BLK	PTS
2007	Packers	16	31	39	79.5	53	48	48	100.0	1	141
2008	Packers	16	27	34	79.4	53	46	46	100.0	2	127
2009	Packers	16	27	36	75.0	52	48	49	98.0	0	129
2010	Packers	16	22	28	78.6	56	46	46	100.0	2	112
2011	Packers	16	24	28	85.7	58	68	69	98.6	0	140
2012	Packers	16	21	33	63.6	54	50	50	100.0	0	113
2013	Packers	16	33	37	89.2	57	42	42	100.0	0	141
2014	Packers	16	27	33	81.8	55	53	55	96.4	3	134
2015	Packers	16	24	28	85.7	56	36	36	100.0	1	108
2016	Packers	16	26	30	86.7	53	44	47	93.6	1	122
2017	Packers	16	15	19	78.9	50	33	35	94.3	1	78
2018	Packers	16	30	37	81.1	53	34	36	94.4	0	124
2019	Packers	16	22	24	91.7	54	40	41	97.6	0	106
2020	Packers	3	7	7	100.0	52	13	13	100.0	0	34
NFL T	DTALS	211	336	413	81.4	58	601	613	98.0	11	1,609

### MASON CROSBY'S NFL POSTSEASON KICKING STATISTICS

DATE	TEAM	GP	FGM	FGA	PCT.	LG	XP	XPA	PCT.	BLK	PTS
2007	Packers	2	2	2	100.0	37	8	8	100.0	0	14
2009	Packers	1	1	2	50.0	20	6	6	100.0	0	9
2010	Packers	4	3	4	75.0	43	16	16	100.0	0	25
2011	Packers	1	2	2	100.0	47	2	2	100.0	0	8
2012	Packers	2	2	2	100.0	31	7	7	100.0	0	13
2013	Packers	1	2	2	100.0	34	2	2	100.0	0	8
2014	Packers	2	7	7	100.0	48	3	3	100.0	0	24
2015	Packers	2	4	4	100.0	43	5	5	100.0	0	17
2016	Packers	3	3	4	75.0	56	10	10	100.0	0	19
2019	Packers	2	0	0	0.0	0	6	6	100.0	0	6
NFL TO	DTALS	20	26	29	89.7	56	65	65	100.0	0	143

MAS	ON CROS	BY'S NFL	REGUL	AR SEAS	SON FIE	LD-GOAL	ACCURA	CY STAT	ISTICS		
DATE	TEAM	1-19	PCT.	20-29	PCT.	30-39	PCT.	40-49	PCT.	50+	PCT.
2007	Packers	1-1	100.0	8-8	100.0	10-11	90.9	9-14	64.3	3-5	60.0
2008	Packers	1-1	100.0	8-8	100.0	10-13	76.9	5-6	83.3	3-6	50.0
2009	Packers	1-1	100.0	13-13	100.0	7-9	77.8	4-7	57.1	2-6	33.3
2010	Packers	1-1	100.0	7-8	87.5	4-5	80.0	8-10	80.0	2-4	50.0
2011	Packers	1-1	100.0	4-5	80.0	14-14	100.0	3-5	60.0	2-3	66.7
2012	Packers	0-0	0.0	5-5	100.0	5-7	71.4	9-12	75.0	2-9	22.2
2013	Packers	1-1	100.0	13-13	100.0	8-8	100.0	6-8	75.0	5-7	71.4
2014	Packers	0-0	0.0	7-7	100.0	11-12	91.7	5-7	71.4	4-7	57.1
2015	Packers	1-1	100.0	7-7	100.0	4-4	100.0	8-11	72.7	4-5	80.0
2016	Packers	1-1	100.0	6-6	100.0	13-15	86.7	5-6	83.3	1-2	50.0
2017	Packers	0-0	0.0	8-8	100.0	2-4	50.0	4-4	100.0	1-3	33.3
2018	Packers	0-0	0.0	4-4	100.0	10-11	90.9	11-15	73.3	5-7	71.4
2019	Packers	1-1	100.0	2-2	100.0	11-11	100.0	7-8	87.5	1-2	50.0
2020	Packers	0-0	0.0	0-0	0.0	3-3	100.0	3-3	100.0	1-1	100.0
NFL T	DTALS	9-9	100.0	92-94	97.9	112-127	88.2	87-116	75.0	36-67	53.7

### MASON CROSBY'S NFL POSTSEASON FIELD-GOAL ACCURACY STATISTICS

DATE	TEAM	1-19	PCT.	20-29	PCT.	30-39	PCT.	40-49	PCT.	50+	PCT.
2007	Packers	0-0	0.0	0-0	0.0	2-2	100.0	0-0	0.0	0-0	0.0
2009	Packers	0-0	0.0	1-1	100.0	0-0	0.0	0-0	0.0	0-1	0.0
2010	Packers	0-0	0.0	1-1	100.0	1-1	100.0	1-1	100.0	0-1	0.0
2011	Packers	0-0	0.0	0-0	0.0	1-1	100.0	1-1	100.0	0-0	0.0
2012	Packers	0-0	0.0	1-1	100.0	1-1	100.0	0-0	0.0	0-0	0.0
2013	Packers	0-0	0.0	1-1	100.0	1-1	100.0	0-0	0.0	0-0	0.0
2014	Packers	2-2	100.0	0-0	0.0	1-1	100.0	4-4	100.0	0-0	0.0
2015	Packers	0-0	0.0	2-2	100.0	1-1	100.0	1-1	100.0	0-0	0.0
2016	Packers	0-0	0.0	0-0	0.0	1-1	100.0	0-1	0.0	2-2	100.0
2019	Packers	0-0	0.0	0-0	0.0	0-0	0.0	0-0	0.0	0-0	0.0
NFL TO	DTALS	2-2	100.0	6-6	100.0	9-9	100.0	7-8	87.5	2-4	50.0

#### SINGLE-GAME HIGHS: KICKER

Field Goals Made	5 vs. Minnesota Vikings, Sep 16, 2018 5 at Minnesota Vikings, Nov 22, 2015 1 more at 5.	PAT Attempts	7 vs. Chicago Bears, Nov 09, 2014 7 vs. Tennessee Titans, Dec 23, 2012 1 more at 7.
Field Goal Attempts	6 vs. Minnesota Vikings, Sep 16, 2018 5 at Detroit Lions, Oct 07, 2018 5 more at 5.	Points	17 vs. Minnesota Vikings, Sep 16, 2018 16 at Minnesota Vikings, Nov 22, 2015 2 more at 16.
Longest Field Goals Made	58 at Minnesota Vikings, Oct 23, 2011 57 at Dallas Cowboys, Dec 15, 2013 1 more at 57.	Special Teams Tackles	2 at Dallas Cowboys, Nov 29, 2007 1 at Dallas Cowboys, Oct 06, 2019 23 more at 1.
PATs Made	7 vs. Chicago Bears, Nov 09, 2014 7 vs. Tennessee Titans, Dec 23, 2012 1 more at 7.		

				FIELD GO	ALS		EXTRA POINTS						
DATE	OPPONENT		FGM	FGA	PCT	LG	ХР	XPA	PCT	BLK	PTS	W/L	SCORE
09/13	at Vikings	Р	2	2	100.0	43	5	5	100.0	0	11	W	43-34
09/20	Lions	Р	2	2	100.0	43	4	4	100.0	0	10	W	42-21
09/27	at Saints	Р	3	3	100.0	52	4	4	100.0	0	13	W	37-30
2020 T	OTALS	3	7	7	100.0	52	13	13	100.0	0	34	3-0	



Ht: 6-2 | Wt: 238 | Born: February 14, 1997 | NFL Games Played/Started: 1/1 | Acquired: D3-20

### AT A GLANCE ...

- » Last name is pronounced duh-gwa-rah.
- Posted 1,117 receiving yards at the University of Cincinnati, joining Brent Celek (1,135 yards) as the only tight ends in school history to post 1,000-plus receiving yards.
- » Registered 92 career receptions, the most in school history by a tight end, with 77 of those catches coming in his final two seasons.
- » Earned first-team All-American Athletic Conference honors as a senior in 2019 after leading the Bearcats with 39 receptions for 504 yards (12.9 avg.) and seven TDs.
- His 504 receiving yards in 2019 were the second most in a season by a TE in school annals, trailing only Travis Kelce's 722 yards in 2012
- Selected by the Packers in the third round (No. 94 overall) of the 2020 NFL Draft, the highest-drafted player out of the University of Cincinnati since Kelce was picked No. 61 overall by Kansas City in 2013
- Posted 240 catches for 3,274 yards (13.6 avg.) and 42 TDs at Folsom (Calif.) High School, including 114 receptions for 1,671 yards (14.7 avg.) and 24 TDs as a senior as he earned all-state honors from MaxPrens.

#### **CAREER HIGHLIGHTS**

- Selected by the Packers in the third round (No. 94 overall) of the 2020 NFL Draft, becoming the highest-drafted player from the University of Cincinnati since Chiefs TE Travis Kelce in 2013 (No. 61 overall).
- Became just the fifth player from the University of Cincinnati to be drafted by Green Bay, joining Brandon Underwood (2009), Jay Bachman (1967), Ron Kostelnik (1961) and Fred Redeker (1947).
- Posted 1,117 receiving yards at the University of Cincinnati, joining Brent Celek (1,135 yards) as the only tight ends in

school history to post 1,000-plus receiving yards.

- » Registered 92 career receptions, the most in school history by a tight end, with 77 of those catches coming in his final two seasons.
- two seasons. Appeared in 46 games with 27 starts during his four seasons with the Bearcats and posted 12 TD receptions. Earned first-team All-American Athletic Conference honors as a senior in 2019 after leading the Bearcats with 39 receptions for 504 yards (12.9 avg.) and seven TDs. His 504 receiving yards in 2019 were the second most in a season by a TE in school annals, trailing only Kelce's 722 werds in 2012 33
- vards in 2012.
- As a junior in 2018, earned second-team All-AAC recognition after ranking No. 2 on the Bearcats with 38 catches for 468 vards (12.3 avg.) and five TDs.
- Posted 240 catches for 3,274 yards (13.6 avg.) and 42 TDs at Folsom (Calif.) High School, including 114 receptions for 1,671 yards (14.7 avg.) and 24 TDs as a senior as he earned all-state honors from MaxPreps.
- Helped his high school post a 30-1 record over his final two seasons, including a CIF Division I state title as a senior in 2014
- Earned his bachelor's degree and master's degree in sports administration.

2020 SEASON: Has played in one game and has one reception for 12 yards...At Minnesota (Sept. 13): Started and played 24 snaps in his NFL debut as the Packers opened the game with two tight ends. Became just the second rookie Green Bay TE since the 1970 AFL-NFL merger to start in the season opener (Richard Rodgers, 2014). Helped spring WR Allen Lazard for a 19-yard run late in the first quarter, taking out CB Mike Hughes and S Anthony Harris with a block. Posted his first career catch midway through the second quarter when he hauled in a 12-yarder from QB Aaron Rodgers...Vs. Detroit (Sept. 20): Inactive (ankle/shin)...At New Orleans (Sept. 27): Inactive (ankle).

### JOSIAH DEGUARA'S NFL REGULAR SEASON RUSHING/RECEIVING STATISTICS

					RUS	SHING							
DATE	TEAM	GP	GS	NO.	YDS.	AVG.	LG	TD	NO.	YDS.	AVG.	LG	TD
2020	Packers	1	1	1	12	12.0	12	0	0	0	0.0	0	0
NFL T	FL TOTALS 1 1			1	12	12.0	12	0	0	0	0.0	0	0

### JOSIAH DEGUARA'S NFL REGULAR SEASON RETURN STATISTICS

			KICKOFF	RETURNS	8				PUNT RET	JRNS		
DATE TEAM RET. YDS. AVG. LG TD							NO.	FC	YDS.	AVG.	LG	TD
2020	Packers	0	0	0.0	0	0	0	0	0	0.0	0	0
NFL TO	OTALS	0	0	0.0	0	0	0	0	0	0.0	0	0

#### SINGLE-GAME HIGHS: RUSHING/RECEIVING

Receptions	1 at Minnesota Vikings, Sep 13, 2020	Longest Receptions	12 at Minnesota Vikings, Sep 13, 2020
Receiving Yards	12 at Minnesota Vikings, Sep 13, 2020	All-purpose yards	12 at Minnesota Vikings, Sep 13, 2020

				RECEIVING					RUSHING					
DATE	OPPONENT	P/S	NO.	YDS.	AVG.	LG	TD	NO.	YDS.	AVG.	LG	TD	W/L	SCORE
09/13	at Vikings	S	1	1 12 12.0 12 0 0 0.0 0 0									W	43-34
09/20	Lions			GAME INACTIVE/INJURY									W	42-21
09/27	at Saints			GAME INACTIVE/INJURY								W	37-30	
2020 T	OTALS	1-1	1	12	12.0	12	0	0	0	0.0	0	0	3-0	

			l	KICKOFF RETURNS				PUNT RETURNS							
DATE	OPPONENT	P/S	RET	YDS	AVG	LG	TD	NO	FC	YDS	AVG	LG	TD	W/L	SCORE
09/13	at Vikings	S	0	0	0.0	0	0	0	0	0	0.0	0	0	W	43-34
09/20	Lions			GAME					ACTIVE/INJURY						42-21
09/27	at Saints	at Saints GAME					/IE INAC	CTIVE/II	JURY					W	37-30
2020 T	2020 TOTALS 1-1		0	0	0.0	0	0	0	0	0	0.0	0	0	3-0	



Ht: 6-0 | Wt: 247 | Born: May 2, 1998 | NFL Games Played/Started: 3/0 | Acquired: D2-20

### AT A GLANCE ...

- » Was a three-time All-ACC first-team selection and finished his career as Boston College's all-time leader in rushing yards (4.238). rushing touchdowns (38) and all-purpose vards (4.618).
- Registered 14 career 150-yard rushing games, the most by any ACC player over the last 20 seasons (Lamar Jackson, 13; Dalvin Cook. 12).
- » His four career 200-yard rushing games rank No. 4 in ACC history, while his 20 career 100-yard rushing games are tied for No. 7 in ACC annals and No. 2 in BC history. » Was one of only two FBS players (Wisconsin RB Jonathan Taylor)
- to finish in the top 15 in the country in rushing yards per game each of the last three seasons (2017-19).
- Posted 1,000-plus yards rushing in each of his three seasons with the Eagles, becoming the first player in school history to register 1.000-plus vards in each of his first three seasons.
- » Earned third-team All-America recognition from The Associated Press in 2019 after setting career highs in rushing attempts (318) and rushing yards (1,685), and tying his career best with 14 rushing TDs
- Attended Lawrence Academy in Groton, Mass., where he was named the 2015 NEPSAC Class B co-Player of the Year after leading his team to the ISL and Wayne Sanborn titles.

#### CAREER HIGHLIGHTS

- Selected by the Packers in the second round (No. 62 overall) of the 2020 NFL Draft, becoming the 16th Boston College player drafted by the Packers and the first since NT B.J. Raji was selected with the No. 9 overall pick in the 2009 NFL Draft
- Became the first Boston College running back to be taken in the first two rounds of the draft since William Green was selected in the first round (No. 16 overall) in the 2002 NFL Draft by the Cleveland Browns.
- Was a three-time All-ACC first-team selection and finished his career as Boston College's all-time leader in rushing yards (4,238), rushing touchdowns (38) and all-purpose vards (4,618)
- Was one of only two FBS players (Wisconsin RB Jonathan

Taylor) to finish in the top 15 in the country in rushing yards

- per game each of the last three seasons (2017-19). Posted 1,000-plus yards rushing in each of his three seasons with the Eagles, becoming the first player in school history to register 1,000-plus yards in each of his first three 33 รคลรก์กร
- Registered 14 career 150-yard rushing games, the most by any ACC player over the last 20 seasons (Lamar Jackson, 13; 33
- Daivin Cook, 12). Despite playing just three seasons, Linished his career ranked No. 4 in ACC history in rushing yards. Posted the fourth-best (1,685 yards in 2019) and the fifth-
- best (1,589 in 2017) single-season rushing totals in school history.
- As a junior in 2019, set career highs in rushing attempts (318) and rushing yards (1,685), and tied his career best with 14 rushing TDs on his way to earning third-team All-America honors from The Associated Press and first-team All-ACC recognition.
- Rushed for 1,108 yards and 10 TDs on 227 carries (4.9 avg as a sophomore in 2018 as he earned first-team All-ACC honors
- Posted 1,589 rushing yards as a true freshman in 2017, the most by a freshman in school history and the second most by a freshman in ACC annals, on his way to being named the ACC Rookie of the Year and the ACC Offensive Rookie of the Year.
- Was named an FWAA Freshman All-American, the first Eagle to be named to the FWAA team since LB Luke Kuechly in 2009. Also earned a spot on the ESPN.com Freshman All-American team.
- » Majored in communications.

2020 SEASON: Has appeared in all three games and has 31 rushing yards on seven carries (4.4 avg.)...At Minnesota (Sept. 13): Carried the ball two times for 14 yards (7.0 avg.) in his NFL debut, appearing on five plays. First NFL carry came in the second quarter as he picked up 6 yards...Vs. Detroit (Sept. 20): Had 17 rushing yards on five carries (3.4 avg.), including a career-long 12-yard run on Green Bay's final possession...At New Orleans (Sept. 27): Appeared on six plays on special teams.

### AJ DILLON'S NFL REGULAR SEASON RUSHING/RECEIVING STATISTICS

						REC	EIVING						
DATE	TEAM	GP	GS	NO.	YDS.	AVG.	LG	TD	NO.	YDS.	AVG.	LG	TD
2020	Packers	3	0	7	31	4.4	12	0	0	0	0.0	0	0
NFL T	FL TOTALS 3 0			7	31	4.4	12	0	0	0	0.0	0	0

#### AJ DILLON'S NFL REGULAR SEASON RETURN STATISTICS

			KICKOFF	RETURNS					PUNT RETI	JRNS		
DATE	TEAM	RET.	YDS.	AVG.	LG	TD	NO.	FC	YDS.	AVG.	LG	TD
2020	Packers	0	0	0.0	0	0	0	0	0	0.0	0	0
NFL T	NFL TOTALS 0			0.0	0	0	0	0	0	0.0	0	0

#### SINGLE-GAME HIGHS: RUSHING/RECEIVING

Rush Attempts	5 vs. Detroit Lions, Sep 20, 2020	Longest Runs	12 vs. Detroit Lions, Sep 20, 2020
	2 at Minnesota Vikings, Sep 13, 2020		8 at Minnesota Vikings, Sep 13, 2020
Rushing Yards	17 vs. Detroit Lions, Sep 20, 2020	All-purpose yards	17 vs. Detroit Lions, Sep 20, 2020
	14 at Minnesota Vikings, Sep 13, 2020		14 at Minnesota Vikings, Sep 13, 2020

				RU	SHING				REC	EIVING				
DATE	OPPONENT	P/S	NO.	YDS.	AVG.	LG	TD	NO.	YDS.	AVG.	LG	TD	W/L	SCORE
09/13	at Vikings	Р	2	14	7.0	8	0	0	0	0.0	0	0	W	43-34
09/20	Lions	Р	5	17	3.4	12	0	0	0	0.0	0	0	W	42-21
09/27	at Saints	Р	0	0	0.0	0	0	0	0	0.0	0	0	W	37-30
2020 T	OTALS	3-0	7	31	4.4	12	0	0	0	0.0	0	0	3-0	



Ht: 5-10 | Wt: 192 | Born: October 7, 1993 | NFL Games Played/Started: 38/0 | Acquired: W (JAX)-19

### AT A GLANCE ...

- » Appeared in the final four regular-season games and both postseason contests for the Packers last season after being claimed off waivers from Jacksonville on Dec. 3.
- » Had four punt returns for 51 yards (12.8 avg.) vs. Washington (Dec. 8) in his Green Bay debut, the first time a Packer had four punt returns of 10-plus yards in a game since WR Derrick Mayes posted four at Minnesota on Dec. 1, 1997.
- Before joining the Packers, played in 31 regular-season games with the Houston Texans (2016-18) and the Jacksonville Jaguars (2019).
- » Appeared in 12 games as a rookie for Houston in 2016, finishing No. 3 in the AFC and No. 8 in the NFL with an average of 9.7 yards on punt returns (27 returns for 261 yards).
- » Finished his San Jose State career ranked No. 1 in school history in all-purpose yards (6,146), kickoff return yards (2,374) and kickoff return TDs (three) and No. 2 in rushing yards (2,803).
- » As a senior in 2015, ranked No. 11 in the country with a schoolrecord 1,601 rushing yards and No. 2 in the nation with a schoolrecord 2,637 all-purpose yards.

2020 SEASON: Has appeared in all three games and has 43 rushing yards on four carries (10.8 avg.) and four receptions for 18 yards (4.5 avg.). Has returned two punts for 0 yards with six fair catches and five kickoffs for 82 yards (16.4 avg.)...At Minnesota (Sept. 13): Posted a career-high 38 rushing yards on just three carries (12.7 avg.), highlighted by a career-long 21-yard run early the fourth quarter to the Minnesota 46. Also had a 6-yard reception, a kickoff returns for 18 yards and a punt return for zero yards...Vs. Detroit (Sept. 20): Recorded a 4-yard catch and two kickoff returns for 34 yards (17.0 avg.) before departing the game in the fourth quarter (concussion evaluation)...At New Orleans (Sept. 27): Had a 5-yard carry, two receptions for 8 yards (4.0 avg.) and two kickoff returns for 30 yards (15.0 avg.).

### TYLER ERVIN'S NFL REGULAR SEASON RUSHING/RECEIVING STATISTICS

					RU	SHING				REC	EIVING		
DATE	TEAM	GP	GS	NO.	YDS.	AVG.	LG	TD	NO.	YDS.	AVG.	LG	TD
2016	Texans	12	0	1	3	3.0	3	0	3	18	6.0	9	0
2017	Texans	4	0	4	12	3.0	6	0	8	38	4.8	7	0
2018	Texans	9	0	0	0	0.0	0	0	3	35	11.7	19	0
2019	Jaguars	6	0	0	0	0.0	0	0	0	0	0.0	0	0
2019	Packers	4	0	1	10	10.0	10	0	2	11	5.5	6	0
2019	TOTAL	10	0	1	10	10.0	10	0	2	11	5.5	6	0
2020	Packers	3	0	4	43	10.8	21	0	4	18	4.5	6	0
NFL T	OTALS	38	0	10	68	6.8	21	0	20	120	6.0	19	0

### TYLER ERVIN'S NFL POSTSEASON RUSHING/RECEIVING STATISTICS

					RUS	SHING				REC	EIVING		
DATE	TEAM	GP	GS	NO.	YDS.	AVG.	LG	TD	NO.	YDS.	AVG.	LG	TD
2016	Texans	2	0	0	0	0.0	0	0	0	0	0.0	0	0
2019	Packers	2	0	2	25	12.5	18	0	1	7	7.0	7	0
NFL T	NFL TOTALS 4		0	2	25	12.5	18	0	1	7	7.0	7	0

#### TYLER ERVIN'S NFL REGULAR SEASON RETURN STATISTICS

			KICKOFI	F RETURNS	S				PUNT RET	URNS		
DATE	TEAM	RET.	YDS.	AVG.	LG	TD	NO.	FC	YDS.	AVG.	LG	TD
2016	Texans	14	263	18.8	33	0	27	23	261	9.7	57	0
2017	Texans	5	93	18.6	24	0	8	4	60	7.5	21	0
2018	Texans	10	253	25.3	36	0	21	7	175	8.3	27	0
2019	Jaguars	5	107	21.4	25	0	5	0	9	1.8	6	0
2019	Packers	6	160	26.7	45	0	11	10	106	9.6	18	0
2019	TOTAL	11	267	24.3	45	0	16	10	115	7.2	18	0
2020	Packers	5	82	16.4	19	0	2	6	0	0.0	0	0
NFL T	DTALS	45	958	21.3	45	0	74	50	611	8.3	57	0

			KICKOFI	F RETURNS					PUNT RETI	JRNS		
DATE	TEAM	RET.	YDS.	AVG.	LG	TD	NO.	FC	YDS.	AVG.	LG	TD
2016	Texans	1	14	14.0	14	0	4	2	23	5.8	16	0
2019	Packers	3	41	13.7	23	0	1	3	6	6.0	6	0
NFL T	IFL TOTALS 4		55	13.8	23	0	5	5	29	5.8	16	0

### SINGLE-GAME HIGHS: RUSHING/RECEIVING

Rush Attempts	3 at Minnesota Vikings, Sep 13, 2020	Kickoff Return Yards	156 at New England Patriots, Sep 09, 2018
	3 vs. Jacksonville Jaguars, Sep 10, 2017		89 at Detroit Lions, Dec 29, 2019
Rushing Yards	38 at Minnesota Vikings, Sep 13, 2020	Longest Kickoff Return	45 vs. Chicago Bears, Dec 15, 2019
	10 at Detroit Lions, Dec 29, 2019		36 at New England Patriots, Sep 09, 2018
Longest Runs	21 at Minnesota Vikings, Sep 13, 2020	Fair Catches	5 at New England Patriots, Sep 22, 2016
	12 at Minnesota Vikings, Sep 13, 2020		4 at Minnesota Vikings, Dec 23, 2019
Receptions	4 vs. Jacksonville Jaguars, Sep 10, 2017		2 more at 4.
	3 at Cincinnati Bengals, Sep 14, 2017	Punt Return Yards	57 at Jacksonville Jaguars, Nov 13, 2016
Receiving Yards	19 at Jacksonville Jaguars, Oct 21, 2018		51 vs. Washington, Dec 08, 2019
	18 vs. Jacksonville Jaguars, Sep 10, 2017	Longest Punt Return	57 at Jacksonville Jaguars, Nov 13, 2016
Longest Receptions	19 at Jacksonville Jaguars, Oct 21, 2018		27 vs. New York Giants, Sep 23, 2018
	12 at New England Patriots, Sep 09, 2018	Punt Returns	4 at Minnesota Vikings, Dec 23, 2019
All-purpose yards	188 at New England Patriots, Sep 09, 2018		4 vs. Washington, Dec 08, 2019
	121 at Detroit Lions, Dec 29, 2019		4 more at 4.
Kickoff Returns	5 at New England Patriots, Sep 09, 2018	Special Teams Tackles	1 at New England Patriots, Sep 24, 2017
	4 at Detroit Lions, Dec 29, 2019		1 at Jacksonville Jaguars, Nov 13, 2016
			2 more at 1

...3 more at 1. Miscellaneous Tackles 1 at Minnesota Vikings, Dec 23, 2019

### 2020 GAME-BY-GAME REGULAR SEASON STATISTICS (PACKERS)

				RU	SHING				REC	EIVING				
DATE	OPPONENT	P/S	NO.	YDS.	AVG.	LG	TD	NO.	YDS.	AVG.	LG	TD	W/L	SCORE
09/13	at Vikings	Р	3	38	12.7	21	0	1	6	6.0	6	0	W	43-34
09/20	Lions	Р	0	0	0.0	0	0	1	4	4.0	4	0	W	42-21
09/27	at Saints	Р	1	5	5.0	5	0	2	8	4.0	5	0	W	37-30
2020 T	OTALS	3-0	4	43	10.8	21	0	4	18	4.5	6	0	3-0	

			KICKOFI	F RETUR	NS			P	UNT RET	URNS				
DATE OPPONE	NT P/S	RET	YDS	AVG	LG	TD	NO	FC	YDS	AVG	LG	TD	W/L	SCORE
09/13 at Viking	s P	1	18	18.0	18	0	1	1	0	0.0	0	0	W	43-34
09/20 Lions	Р	2	34	17.0	19	0	1	2	0	0.0	0	0	W	42-21
09/27 at Saints	Р	2	30	15.0	17	0	0	3	0	0.0	0	0	W	37-30
2020 TOTALS	3-0	5	82	16.4	19	0	2	6	0	0.0	0	0	3-0	



Ht: 6-4 | Wt: 257 | Born: July 28, 1999 | NFL Games Played/Started: 3/0 | Acquired: D7b-20

### AT A GLANCE ...

- » Was drafted by the Packers with the second of two selections in the seventh round (No. 242 overall), a pick obtained from Baltimore in 2018 in exchange for RB Ty Montgomery
- Appeared in 38 games with 24 starts at defensive end during his three seasons at Miami, recording 106 tackles (46 solo), 29 tackles for a loss, 121/2 sacks, four fumble recoveries, four forced fumbles and five passes defensed.
- » Played in 12 games with 11 starts as a junior in 2019 and posted 37 tackles (21 solo), nine tackles for a loss, five sacks and two forced fumbles.
- » Started all 13 games as a sophomore in 2018 and registered a career-high 60 tackles (20 solo), a career-best 17 tackles for a loss and a career-high 51/2 sacks.
- » Ranked No. 4 in the Atlantic Coast Conference and No. 2 on the team with the 17 tackles for a loss in 2018.
- » As a senior at Lake Worth (Fla.) Community High School, posted a school-record 18 sacks, 97 tackles and 59 tackles for a loss.
- Became just the second defensive player from the University of Miami (Fla.) to be drafted by the Packers, joining LB Bob McDougal (ninth round, 1947).

#### CAREER HIGHLIGHTS

Was drafted by the Packers with the second of two selections in the seventh round (No. 242 overall), a pick obtained from Baltimore in 2018 in exchange for RB Ty Montgomery.

- Became just the second defensive player from the University 22 of Miami (Fla.) to be drafted by the Packers, joining LB Bob McDougal (ninth round, 1947). Appeared in 38 games with 24 starts at defensive end during
- Appeared in 36 games with 24 starts at detensive end during his three seasons at Miami, recording 106 tackles (46 solo), 29 tackles for a loss, 12½ sacks, four fumble recoveries, four forced fumbles and five passes defensed. Played in 12 games with 11 starts as a junior in 2019 and posted 37 tackles (21 solo), nine tackles for a loss, five sacks and two forced fumbles.
- Started all 13 games as a sophomore in 2018 and registered a career-high 60 tackles (20 solo), a career-best 17 tackles for a loss and a career-high 5½ sacks
- Ranked No. 4 in the Atlantic Coast Conference and No. 2 on the team with the 17 tackles for a loss in 2018.
- Saw action in all 13 games for the Hurricanes as a true freshman in 2017, posting nine tackles (five solo), three tackles for a loss and two sacks.
- As a senior at Lake Worth (Fla.) Community High School, posted a school-record 18 sacks, 97 tackles and 59 tackles for a loss
- 33 Maiored in religious studies.

2020 SEASON: Has played in all three contests ... At Minnesota (Sept. 13): Played in first NFL game, seeing action on defense (six snaps) and special teams (two snaps)...Vs. Detroit (Sept. 20): Saw action for two snaps on defense ... At New Orleans (Sept. 27): Due to injuries, saw increased action on defense, playing in 16 snaps while also seeing action on one play on special teams. Recorded first career solo tackle on defense.

### JONATHAN GARVIN'S NFL REGULAR SEASON DEFENSIVE STATISTICS

							T	ACKL	ES			IN	ITERC	EPT	ION	S	0	. FU	MB			ST			MI	SC
DATE	TEAM	GP	GS	ΤK	S	A	TFL	YDS	SK	YDS	QBH	NO	YDS	LG	TD	PD	FF	FR	YDS	ΤK	S	A	FF	FR	S	Α
2020	Packers	3	0	1	1	0	0	0	0.0	0.0	0	0	0	0	0	0	0	0	0	0	0	0	0	0	0	0
NFL TO	DTALS	3	0	1	1	0	0	0	0.0	0.0	0	0	0	0	0	0	0	0	0	0	0	0	0	0	0	0

#### SINGLE-GAME HIGHS: DEFENSIVE

Total Tackles 1 at New Orleans Saints, Sep 27, 2020

			TACK	LES			INT	TERC	EPT	IONS	S	0.	FUMB		S	T		MIS	C		
DATE OPPONEN	r P/S	TK S A SI	( YDS	TFL	YDS	QBH	NO	YDS	LG	TD F	PD	FF I	FR YDS	Т	KSA	FF	FR	S	Α	W/L	SCORE
09/13 at Vikings		0000.																			
09/20 Lions	Р	0000.	0.0	0	0	0	0	0	0	0	0	0	0 0		000	0	0	0	0	W	42-21
09/27 at Saints	Р	1100.	0.0	0	0	0	0	0	0	0	0	0	0 0		000	0	0	0	0	W	37-30
2020 TOTALS	3-0	1100.	0.0	0	0	0	0	0	0	0	0	0	0 0		000	0	0	0	0	3-0	



Ht: 6-5 | Wt: 277 | Born: December 3, 1997 | NFL Games Played/Started: 19/1 | Acquired: D1a-19

### AT A GLANCE ...

- » Leads the team with four pressures in 2020 and ranks No. 3 on the team with 1.5 sacks.
- » Played in all 16 games as a rookie and finished No. 5 on the team with 19 QB pressures. Also registered 30 tackles (14 solo), two sacks, three tackles for a loss, a fumble recovery and seven QB hits.
- » Appeared in both 2019 playoff contests and registered two tackles (both assisted) and a QB pressure.
- between the second s
- » Was part of Michigan defenses that ranked in the top five in the country in total defense in all three of his seasons with the Wolverines (No. 2 in 2018, No. 3 in 2017, No. 1 in 2016).
- Was named the 2015 All-USA Defensive Player of the Year by USA Today following his senior season at Paramus Catholic (N.J.) High School and was rated as the top prospect in the nation by Rivals.com, Scout.com and ESPN.

2020 SEASON: Has seen action in both games, registering six tackles (three solo), a team-best four pressures, 1.5 sacks (No. 2 on the team) and a tackle for a loss. Att Minnesota (Sept. 13): Posted two tackles (one solo) and two QB hits while playing 32 snaps on defense and one on special teams. Hit QB Kirk Cousins late in the second quarter and with just under 10 minutes to go in the fourth quarter, with both plays resulting in incompletions...Vs. Detroit (Sept. 20): Played 33 snaps on defense and one on special teams, recording four tackles (two solo), a team-high 1.5 sacks, a tackle for a loss and was tied for the team lead with two QB hits. In the third quarter, pressured QB Matt Stafford on a play that resulted in an interception returned 7 yards for a TD. Sacked Stafford in the fourth quarter to force a third-and-30 the Lions did not convert and Detroit punted on fourth down. With just over three minutes to play in the game, split a sack of Stafford with LB Preston Smith to force a fourth-and-16 the Lions did not convert...At New Orleans (Sept. 27): Suffered an ankle injury during the game that limited him to 18 snaps on defense and two on special teams, recording noe tackle on defense.

### **RASHAN GARY'S NFL REGULAR SEASON DEFENSIVE STATISTICS**

							T/	CKLE	S			IN	TERC	EPT	ION	S	0	. FU	MB			ST			MI	SC
DATE	TEAM	GP	GS	TK	S	Α	TFL	YDS	SK	YDS	QBH	NO	YDS	LG	TD	PD	FF	FR	YDS	ΤК	S	Α	FF	FR	S	Α
2019	Packers	16	0	30	14	16	3	16	2.0	13.0	7	0	0	0	0	0	0	1	0	0	0	0	0	0	0	0
2020	Packers	3	1	7	3	4	1	10	1.5	12.5	4	0	0	0	0	0	0	0	0	0	0	0	0	0	0	0
NFL T	OTALS	19	1	37	17	20	4	26	3.5	25.5	11	0	0	0	0	0	0	1	0	0	0	0	0	0	0	0

#### **RASHAN GARY'S NFL POSTSEASON DEFENSIVE STATISTICS**

					T	ACKL	ES			IN	TERC	EPT	ION	S	0	. FU	MB			ST			MI	SC
DATE TEAM	GP (	GS TK	S	Α	TFL	YDS	SK	YDS	QBH	NO	YDS	LG	TD	PD	FF	FR	YDS	ΤK	S	Α	FF	FR	S	Α
2019 Packers	2	0 2	2 0	2	0	0	0.0	0.0	0	0	0	0	0	0	0	0	0	0	0	0	0	0	0	0
NFL TOTALS	2	0 2	2 0	2	0	0	0.0	0.0	0	0	0	0	0	0	0	0	0	0	0	0	0	0	0	0

### SINGLE-GAME HIGHS: DEFENSIVE

Total Tackles	6 vs. Denver Broncos, Sep 22, 2019 4 vs. Detroit Lions, Sep 20, 2020 2 more at 4.
Sacks	1.5 vs. Detroit Lions, Sep 20, 2020 1.0 vs. Chicago Bears, Dec 15, 2019 1 more at 1.0.

Fumble Recoveries Tackles For Loss 1 vs. Denver Broncos, Sep 22, 2019 1 vs. Detroit Lions, Sep 20, 2020 1 vs. Chicago Bears, Dec 15, 2019 ...2 more at 1.

					T	ACKI	.ES			INT	TERC	EPT	ION	S	0.	FUN	MB		<b>S</b>	Γ		MIS	C		
DATE	OPPONENT	P/S	TK S	S A	SK	YDS	TFL	YDS	QBH	NO	YDS	LG	TD	PD	FF	FR \	YDS	TK	S A	FF	FR	S	Α	W/L	SCORE
09/13	at Vikings																							W	43-34
09/20	Lions	Р	4 2	22	1.5	12.5	1	10	2	0	0	0	0	0	0	0	0	0	0 0	0	0	0	0	W	42-21
09/27	at Saints	S	1 (	01	0.0	0.0	0	0	0	0	0	0	0	0	0	0	0	0	0 0	0	0	0	0	W	37-30
2020 T	OTALS	3-1	7 3	34	1.5	12.5	1	10	4	0	0	0	0	0	0	0	0	0	0 0	0	0	0	0	3-0	



Ht: 5-11 | Wt: 197 | Born: February 2, 1995 | NFL Games Played/Started: 12/1 | Acquired: FA-18

### AT A GLANCE ...

- » Played in two games with one start last season and posted seven tackles (four solo) and a pass defensed before being placed on injured reserve (ankle) on Sept. 16, 2019. Was activated from injured reserve on Jan. 18, 2020, but was inactive for the NFC Championship Game.
- Played in eight games as a rookie before being placed on injured reserve (ankle) on Dec. 8, 2018. Registered three tackles (two solo), a sack and a pass defensed on defense as well as contributing on special tacms with five tackles, a forced fumble and a 26-yard carry on a fake punt.
- » Started 39 of 58 games played in five years for James Madison, amassing 292 tackles (161 solo) and five tackles for a loss. Posted 34 passes defensed as well as 14 interceptions for 258 return yards, both school records.
- » Was a first-team All-Colonial Athletic Association honoree as a fifth-year senior in 2017 after posting 82 tackles (44 solo), five interceptions, 12 passes defensed, a forced fumble and a fumble recovery.
- » Attended First Colonial (Virginia Beach, Va.) High School, where he lettered at RB, WR, CB and S for one season. Intercepted five passes on defense and had 900 yards of total offense and five TDs as a WR in his lone varsity season, earning first-team All-Beach District honors.

2020 SEASON: Has played in two games and has posted three tackles (two solo)...Was inactive for one contest (quadricep)...8t Minnesota (Sept. 13): Inactive (quadricep)...8t. Detroit (Sept. 20): Played on 21 snaps on defense and four snaps on special teams in his season debut, making two tackles (both solo) on defense...Al New Orleans (Sept. 27): Saw action on six plays on defense and 12 plays on special teams, making one assisted tackle on defense.

### **RAVEN GREENE'S NFL REGULAR SEASON DEFENSIVE STATISTICS**

							T	ACKL	ES			IN	TERC	EPT	ION	S	0.	. FU	MB			ST			MI	SC
DATE	TEAM	GP	GS	TK	S	A	TFL	YDS	SK	YDS	QBH	NO	YDS	LG	TD	PD	FF	FR	YDS	TK	S	Α	FF	FR	S	Α
2018	Packers	8	0	3	2	1	1	12	1.0	12.0	1	0	0	0	0	1	0	0	0	2	2	0	1	0	0	0
2019	Packers	2	1	7	4	3	0	0	0.0	0.0	0	0	0	0	0	1	0	0	0	0	0	0	0	0	0	0
2020	Packers	2	0	3	2	1	0	0	0.0	0.0	0	0	0	0	0	0	0	0	0	0	0	0	0	0	0	0
NFL T	DTALS	12	1	13	8	5	1	12	1.0	12.0	1	0	0	0	0	2	0	0	0	2	2	0	1	0	0	0

#### SINGLE-GAME HIGHS: DEFENSIVE

Total Tackles	6 at Chicago Bears, Sep 05, 2019 2 vs. Detroit Lions, Sep 20, 2020	Tackles For Loss Special Teams Tackles	1 vs. Miami Dolphins, Nov 11, 2018 1 at Seattle Seahawks, Nov 15, 2018
Sacks	1 more at 2. 1.0 vs. Miami Dolphins, Nov 11, 2018	Special Teams Forced Fumbles	1 vs. San Francisco 49ers, Oct 15, 2018 1 vs. San Francisco 49ers, Oct 15, 2018
Passes Defensed	1 at Chicago Bears, Sep 05, 2019 1 vs. Miami Dolphins, Nov 11, 2018		

			TA	CKLES			INT	ERCE	PTI	ONS	0.	FUMB		ST		MIS	SC		
DATE OPPO	NENT P/S	TK S A	SK Y	DS TF	L YDS	QBH	NO Y	'DS I	.G T	id Pd	FF	FR YDS	TK S	A F	F FR	S	Α	W/L	SCORE
09/13 at Vik	ings					-				E/INJU								W	43-34
09/20 Lions	Р	220	0.0	0.0	0 0	0	0	0	0	0 0	0	0 0	00	0	0 0	0	0	W	42-21
09/27 at Sa	nts P	101	0.0	0.0	) O	0	0	0	0	0 0	0	0 0	00	0	0 0	0	0	W	37-30
2020 TOTALS	2-0	321	0.0 0	0.0	0 0	0	0	0	0	0 0	0	0 0	0 0	0	0 0	0	0	3-0	



Ht: 6-0 | Wt: 196 | Born: September 18, 1994 | NFL Games Played/Started: 7/0 | Acquired: D6a-19

### AT A GLANCE ...

- » Appeared in four games as a rookie in 2019, seeing time on special teams and defense.
- » Played in 42 games with 35 starts at the University of Toledo, totaling 114 tackles (85 solo), two interceptions, 29 passes defensed, a forced fumble and a fumble recovery.
- » As a senior in 2018, started all 13 games and set career highs in tackles (43), solo tackles (33) and passes defensed (13, tied for No. 1 in the Mid-American Conference).
- » Began his collegiate career as a walk-on, earning a scholarship after the 2016 season. Was awarded the team's Binder Memorial Award as the team's top walk-on in 2016, and was UT's 2018 nominee for the Burksworth Trophy, awarded annually to the best player in the nation who began his career as a walk-on.
- » Earned all-county and all-conference honors in his junior and senior seasons at Burlington Township (N.J.) High School.

2020 SEASON: Has played in all three games and has registered one special teams tackle...At Minnesota (Sept. 13): Appeared on 10 plays on special teams, notching the first assisted special teams tackle of his NFL career on kickoff coverage at the end of the third quarter...Vs. Detroit (Sept. 20): Played on five plays on defense and 12 on special teams...At New Orleans (Sept. 27): Saw action on nine snaps on special teams.

### KA'DAR HOLLMAN'S NFL REGULAR SEASON DEFENSIVE STATISTICS

				_	_	_	Т	ACKL	ES			IN	ITERC	EPT	ION	<mark>\$</mark>	0	. FU	MB		_	<b>S</b> 1	ī		MI	SC
DATE	TEAM	GP (	GS T	K	S	A	TFL	YDS	SK	YDS	QBH	NO	YDS	LG	TD	PD	FF	FR	YDS	TK	S	Α	FF	FR	S	Α
2019	Packers	4	0	0	0	0	0	0	0.0	0.0	0	0	0	0	0	0	0	0	0	0	0	0	0	0	0	0
2020	Packers	3	0	0	0	0	0	0	0.0	0.0	0	0	0	0	0	0	0	0	0	1	0	1	0	0	0	0
NFL T	OTALS	7	0	0	0	0	0	0	0.0	0.0	0	0	0	0	0	0	0	0	0	1	0	1	0	0	0	0

#### SINGLE-GAME HIGHS: DEFENSIVE

Special Teams Tackles

1 at Minnesota Vikings, Sep 13, 2020

		1	ACK	LES			INT	FERCI	EPTI	IONS	3	0.	FUMB			ST		MIS	SC		
DATE OPPONENT	P/S	TK S A SK	YDS	TFL	YDS	QBH	NO	YDS	LG	TD F	D	FF	FR YDS	Т	KS	A FI	FR	S	Α	W/L	SCORE
09/13 at Vikings		0000.0																			
09/20 Lions	Р	0 0 0 0.0	0.0	0	0	0	0	0	0	0	0	0	0 0		00	0 0	) ()	0	0	W	42-21
09/27 at Saints		0 0 0 0.0																			
2020 TOTALS	3-0	0000.0	0.0	0	0	0	0	0	0	0	0	0	0 0		1 0	1 (	) ()	0	0	3-0	





Ht: 6-0 | Wt: 196 | Born: April 3, 1996 | NFL Games Played/Started: 33/10 | Acquired: D2-18

### AT A GLANCE ...

- » Played in 14 regular-season games in 2019, posting four tackles (two solo) on defense and six tackles on special teams while also appearing in the NFC Championship Game and registering a tackle on special teams.
- » Played in all 16 games with 10 starts as a rookie in 2018 and posted 59 tackles (37 solo), a tackle for a loss, a 08 pressure and 13 passes defensed (No. 2 on the team). Added three tackles on special teams and a recovery of a blocked punt for a TD.
- » Named a permanent team captain on defense for lowa in 2017 and was a consensus first-team All-American as well as first-team All-Big Ten by the league's coaches and media.
- » Set career highs as a junior in 2017 in games started (13), tackles (48), solo tackles (34), passes defensed (26, No. 1 in the nation), interception return yards (168, No. 2 in the nation) and forced fumbles (one), while his career-best eight interceptions led the nation and tied the single-season school record.
  » Along with football, lettered four times in basketball and three times
- » Along with football, lettered four times in basketball and three times in track and field at Lake Dallas High School in Corinth, Texas.

2020 SEASON: Played in all three games, seeing time on defense and special teams...Al Minnesota (Sept. 13): Saw action on two plays on defense and 14 plays on special teams, but did not record a statistic...Vs. Detroit (Sept. 20): Played five snaps on defense and 19 on special teams, recording one pass defensed and returning one punt for 6 yards. It was his third career punt return and first since 2018...Al New Orleans (Sept. 27): Saw action on 16 snaps on special teams.

### **REGULAR SEASON COMPARISON: DEFENSIVE - ATLANTA FALCONS**

								TAC	KLES		I	<b>AISC</b>	
DATE OPP	W/L GP	GS TOT	SOLO	ASST	SACK	YDS.	INT	TFL	PD	QBH	TD	FF	FR
12/9/18 GB vs. ATL	W	S 3	2	1	0.0	0	0	0	2	0	0	0	0
TOTALS	1/0 1	/1 3	2	1	0.0	0	0	0	2	0	0	0	0

### JOSH JACKSON'S NFL REGULAR SEASON DEFENSIVE STATISTICS

			_						0				TEDA	EDT	101	•	•		MD	_						
							16	CKLE	<u>ə</u>				TERU	EPI	IUN	3	<u>U</u> .	. FU	MB		_	ST			IVII	36
DATE	TEAM	GP	GS	ГК	S	Α	TFL	YDS	SK	YDS	QBH	NO	YDS	LG	TD	PD	FF	FR	YDS	ΤK	S	А	FF	FR	S	Α
2018	Packers	16	10	59	37	22	1	1	0.0	0.0	0	0	0	0	0	13	0	0	0	4	4	0	0	1	0	0
2019	Packers	14	0	4	2	2	0	0	0.0	0.0	0	0	0	0	0	0	0	0	0	5	5	0	0	0	0	0
2020	Packers	3	0	0	0	0	0	0	0.0	0.0	0	0	0	0	0	1	0	0	0	0	0	0	0	0	0	0
NFL TO	OTALS	33	10	63	39	24	1	1	0.0	0.0	0	0	0	0	0	14	0	0	0	9	9	0	0	1	0	0

#### JOSH JACKSON'S NFL POSTSEASON DEFENSIVE STATISTICS

							T	ACKL	ES			IN	TERC	EPT	ION	<mark>\$</mark>	0.	. FU	MB			ST			MI	SC
DATE	TEAM	GP	GS	TK	S	Α	TFL	YDS	SK	YDS	QBH	NO	YDS	LG	TD	PD	FF	FR	YDS	TK	S	Α	FF	FR	S	Α
2019	Packers	1	0	0	0	0	0	0	0.0	0.0	0	0	0	0	0	0	0	0	0	1	1	0	0	0	0	0
NFL TO	DTALS	1	0	0	0	0	0	0	0.0	0.0	0	0	0	0	0	0	0	0	0	1	1	0	0	0	0	0

#### SINGLE-GAME HIGHS: DEFENSIVE

Total Tackles	9 at Minnesota Vikings, Nov 25, 2018 7 vs. Buffalo Bills, Sep 30, 2018
Passes Defensed	2 vs. Atlanta Falcons, Dec 09, 2018 2 at New England Patriots, Nov 04, 2018 2 more at 2.
Tackles For Loss	1 vs. Chicago Bears, Sep 09, 2018

Special Teams Tackles 2 a 1 a ...1

2 at San Francisco 49ers, Nov 24, 2019 1 at Minnesota Vikings, Dec 23, 2019 ...6 more at 1.

Special Teams Fumble Recoveries 1 at Chicago Bears, Dec 16, 2018

2020 CAME BY CAME BECHI AD SEASON STATISTICS (DACKEDS)

2020 GAME-BI-GAME REGULAR SEASON STATISTICS (PACKERS)																									
			TACKLES					INTERCEPTIONS					O. FUMB			ST				MISC					
DATE	OPPONENT	P/S	TK	s a	SK	YDS	TFL	YDS	QBH	NO	YDS	LG	TD	PD	FF	FR ۱	(DS	ТΚ	S A	FF	FR	S	A	W/L	SCORE
09/13	at Vikings	Р	0	0 0	0.0	0.0	0	0																W	43-34
09/20	Lions	Р	0	0 0	0.0	0.0	0	0																W	42-21
09/27	at Saints	Р	0	0 0	0.0	0.0	0	0	0	0	0	0	0	0	0	0	0	0	0 0	0	0	0	0	W	37-30
2020 T	OTALS	3-0	0	0 0	0.0	0.0	0	0	0	0	0	0	0	1	0	0	0	0	0 0	0	0	0	0	3-0	





Ht: 6-5 | Wt: 311 | Born: December 26, 1995 | NFL Games Played/Started: 19/17 | Acquired: D2-19

# AT A GLANCE ...

- » Played in all 16 games and started the final 14 contests of the season at left guard as a rookie in 2019, taking over for injured G Lane Taylor in Week 3.
- » Was named to the PFWA All-Rookie team, only the second Packers guard to be selected since 1974 (Daryn Colledge, 2006).
- » Heped clear the way for RB Aaron Jones, who posted a career-high 1,084 rushing yards and a career-best 16 rushing TDs, which was tied for the NFL lead in 2019 and was the second most in team history behind only FB Jim Taylor (19 in 1962).
- » Selected by the Packers in the second round (No. 44 overall) of the 2019 NFL Draft, becoming just the second Mississippi State offensive lineman since 2000 to be selected in the first two rounds of the draft (Packers T) Derek Sherrod, first round, 2011).
- Played in 49 career contests with 34 starts at Mississippi State, opening games at four different positions on the offensive line (26
- at C, five at LT, two at LG, one at RT). » Earned first-team All-America honors from The Athletic as a senior and was the recipient of the Kent Hull Trophy, awarded annually to
  - and was the recipient of the Kent Hull Trophy, awarded annually to the top offensive lineman in the state of Mississippi.

**2020 SEASON:** Has started all three games, opening two at LG and one at RT...Has helped the Packers rank No. 1 in the NFL in scoring (40.7 ppg), yards per play (6.86 avg.), time of possession (35:54) and giveaways (zero), tied for No. 1 in sacks allowed

(two), No. 2 in total offense (459.7 ypg) and rushing offense (171.7 ypg), and No. 3 in yards per carry (5.54 avg.)...Part of a line that has allowed just two sacks on the season, tied for the third fewest in tranchise history in the first three games (one in 1974 and 2003)... At Minnesola (Sept. 13): Started at RT for the first time in his career, appearing on the first 32 snaps of the game there before moving back to LG after an injury to Lucas Patrick (shoulder). Played the final 46 snaps of the game at LG, helping the Packers register their first zero-sack game against the Vikings since Oct. 24, 2010, and their first game in franchise history with 40-plus points, 500-plus yards, 30-plus first downs and no turnovers. Blocked for OB Aaron Rodgers as he connected on 32 of 44 passes for 364 yards and four TDs with no INTs for a 127.5 rating...Vs. Detroit (Sept. 20): Started at LG and played all total bus career-beigt 28 yards from scrimmage, the third most in a game in franchise history. Part of an offense that racked up 259 yards rushing on 35 attempts (7.4 avg.), the top yardage total by Green Bay since Dec. 28, 2003, vs. Denver (262 yards on 34 carries). Also was part of a line that allowed just one sack of Rodgers on the afternon...A. New Orleans (Sept. 27): Started at LG and played all 62 snaps as the line allowed just one sack or 16 evening as the Packers became the first team in NFL history to score 35-plus points with no turnovers in each of the first three games of the season. Protected Rodgers as he connected on 21 of 32 passes for 283 yards and three TDs for a 124.9 rating.

## ELGTON JENKINS' NFL REGULAR SEASON STATISTICS

DATE	TEAM	GP	GS
2019	Packers	16	14
2020	Packers	3	3
NFL TO	2 IAT	19	17

DATE	TEAM	GP	GS
2019	Packers	2	2
NFL TO	DTALS	2	2



 $\bigcirc$ 

Ht: 5-9 | Wt: 208 | Born: December 2, 1994 | NFL Games Played/Started: 43/31 | Acquired: D5b-17

# AT A GLANCE ...

- » Has scored 24 total TDs since 2019, No. 1 in the league
- » Was tied for the INFL lead in rushing TDs (16) in 2019, the second most in team history behind only FB Jim Taylor (19 in 1962), and was tied for the league lead with 19 total TDs, which tied for the second most in franchise annals behind only RB Ahman Green (20 in 2003).
- » Including playoffs, posted a team-record 23 TDs last season, topping Green's single-season franchise high of 22 TDs in 2003.
- Rushed for 28 TDs from 2017-19, the most ever by a Packer in his first three seasons in the NFL.
- » Is one of only five RBs in league history to post 2,000-plus rushing yards and 25-plus rushing TDs with an average of 5-plus yards per carry in their first three seasons (Paul Lowe, Gale Sayers, Jim Brown, Larry Johnson).
- » Is one of only two active NFL running backs (Browns RB Nick Chubb) with 500-plus career rushing attempts and an average of 5plus yards per carry (5.13 average on 500 attempts).
- » Ranked No. 1 in the league in yards per carry (5.47) in 2018, the first Packer to lead the league in the category since the NFL went to a 16-game schedule in 1978.
- » His average of 5.47 yards per carry in 2018 was the second-best single-season mark in franchise history among Packers with 100plus carries behind only RB Gerry Ellis (5.49 in 1985).
- » Finished his career at Texas-El Paso ranked No. 1 in school history in rushing yards (4,114) and 100-yard rushing games (17), No. 2 in rushing touchdowns (33) and all-purpose yards (4,760), and No. 3 in rushing attempts (658) and points (240).

**2020 SEASON:** Has started all three games and has posted 303 rushing yards and four TDs on 50 carries (6.1 avg.)...Ranks No. 2 in the league in rushing yards and tied for No. 1 in rushing TDs...Among players with 30-plus rushing attempts, ranks No. 2

in the league in yards per carry...Also has 10 receptions for 95 yards (9.5 arg.) and a TD, giving him five total TDs on the season (No. 2 in NFL)...Ranks No. 2 in the league in yards from scrimmage with 398...Among RBs with 15-plus touches per game, ranks No. 2 in the NFL in yards per touch (6.6 avg.)...His 303 rushing yards are the most by a Packer in the first three games of the season since Ahman Green had 314 in 2004, and his 398 yards from scrimmage are the most since Green recorded 451 in 2001...At Minnesota (Sept. 13): Posted 66 rushing yards and a TD on 16 carries (4.1 avg.) along with 319 remaining in the game, giving him at least one rushing TD in each of his last four games against Minnesota as the matched the longest streak against the Vikings in team history (Paul Hornung, Elijah Pits, Eddie Lacy)...Vs. Detroit (Sept. 20): Finished with a career-high 168 yards and a two TDs on 18 carries (9.3 avg.) and added 68 yards and a two TDs on 18 carries (9.3 avg.) and added 68 yards and a Yards rom scrimmage, in the second half, took it up the middle for a 75-yard TD run that was the longest by a Packer since Green's play from scrimmage in the second half, took it up the middle for a 75-yard TD run that was the longest by a Packer since Green's player in team history to post 150-plus yards and areceiving TD run sc. Dallas on Oct. 24, 2004. Recare the first player in team history to post 150-plus rushing yards, two-plus may first franco Harris, 179? Friest Holmes, 2002; Chris Johnson, 2009)...At New Orleans (Sept. 27): Led the team with 69 rushing TD in ach of the first three games, the first Green Bay RB to do since Brent Fullwood in 1989. Added two receptions for 17 yards (8.5 avg.).

#### **REGULAR SEASON COMPARISON: RECEIVING - ATLANTA FALCONS**

DATE OPP	W/L GP/GS	REC	YDS.	AVG.	TD	LG	TGTS	YAC
12/9/18 GB vs. ATL	W P	3	28	9.3	0	15	3	31
TOTALS	1/0 1/0	3	28	9.3	0	15	3	31

#### **REGULAR SEASON COMPARISON: RUSHING - ATLANTA FALCONS**

DATE OPP	W/L GP/GS	CAR	YDS.	AVG.	TD	LG
12/9/18 GB vs. ATL	W P	17	78	4.6	1	29t
TOTALS	1/0 1/0	17	78	4.6	1	29T

#### AARON JONES' NFL REGULAR SEASON RUSHING/RECEIVING STATISTICS

					RUS	SHING			RECEIVING					
DATE	TEAM	GP	GS	NO.	YDS.	AVG.	LG	TD	NO.	YDS.	AVG.	LG	TD	
2017	Packers	12	4	81	448	5.5	46t	4	9	22	2.4	9	0	
2018	Packers	12	8	133	728	5.5	67	8	26	206	7.9	24t	1	
2019	Packers	16	16	236	1,084	4.6	56t	16	49	474	9.7	67t	3	
2020	Packers	3	3	50	303	6.1	75t	4	10	95	9.5	30	1	
NFL TO	DTALS	43	31	500	2,563	5.1	75t	32	94	797	8.5	67t	5	

### AARON JONES' NFL POSTSEASON RUSHING/RECEIVING STATISTICS

							RECI	EIVING					
DATE	TEAM	GP	GS	NO.	YDS.	AVG.	LG	TD	NO.	YDS.	AVG.	LG	TD
2019	Packers	2	2	33	118	3.6	23	3	6	31	5.2	9t	1
NFL TOTALS 2 2				33	118	3.6	23	3	6	31	5.2	9t	1

# AARON JONES' NFL REGULAR SEASON RETURN STATISTICS

			KICKOFI	F RETURNS	3		PUNT RETURNS					
DATE	TEAM	RET.	YDS.	AVG.	LG	TD	NO.	FC	YDS.	AVG.	LG	TD
2017	Packers	0	0	0.0	0	0	0	0	0	0.0	0	0
2018	Packers	0	0	0.0	0	0	0	0	0	0.0	0	0
2019	Packers	0	0	0.0	0	0	0	0	0	0.0	0	0
2020	Packers	0	0	0.0	0	0	0	0	0	0.0	0	0
NFL T	OTALS	0	0	0.0	0	0	0	0	0	0.0	0	0

# AARON JONES' NFL POSTSEASON RETURN STATISTICS

			KICKOFF	RETURNS		PUNT RETURNS						
DATE	TEAM	RET.	YDS.	AVG.	LG	TD	NO.	FC	YDS.	AVG.	LG	TD
2019	Packers	0	0	0.0	0	0	0	0	0	0.0	0	0
NFL T	OTALS	0	0	0.0	0	0	0	0	0	0.0	0	0

### SINGLE-GAME HIGHS: RUSHING/RECEIVING

Rush Attempts	25 at Detroit Lions, Dec 29, 2019 23 at Minnesota Vikings, Dec 23, 2019	Longest Receptions	67t at Kansas City Chiefs, Oct 27, 2019 50 at Kansas City Chiefs, Oct 27, 2019
	1 more at 23.	Receiving TDs	2 at Kansas City Chiefs, Oct 27, 2019
Rushing Yards	168 vs. Detroit Lions, Sep 20, 2020		1 vs. Detroit Lions, Sep 20, 2020
	154 at Minnesota Vikings, Dec 23, 2019		2 more at 1.
Longest Runs	75t vs. Detroit Lions, Sep 20, 2020	All-purpose yards	236 vs. Detroit Lions, Sep 20, 2020
	67 vs. Miami Dolphins, Nov 11, 2018		226 at Kansas City Chiefs, Oct 27, 2019
Rushing TDs	4 at Dallas Cowboys, Oct 06, 2019	Miscellaneous Tackles	1 at Minnesota Vikings, Dec 23, 2019
	3 vs. Carolina Panthers, Nov 10, 2019	Most TDs	4 at Dallas Cowboys, Oct 06, 2019
Receptions	7 at Kansas City Chiefs, Oct 27, 2019		3 vs. Detroit Lions, Sep 20, 2020
	7 at Dallas Cowboys, Oct 06, 2019		1 more at 3.
Receiving Yards	159 at Kansas City Chiefs, Oct 27, 2019		
	75 at Dallas Cowboys, Oct 06, 2019		

## **100-YARD RECEIVING GAMES (1): REGULAR SEASON**

DATE	TEAM	NO.	YDS.	AVG.	LG	TD
10/27/19	at Chiefs	7	159	22.7	67t	2
100-YAI	RD RUSHING GA	MES (9): REGULAR	SEASON			
DATE	TEAM	ATT.	YDS.	AVG.	LG	TD
10/08/17	at Cowboys	19	125	6.6	22	1
10/22/17	SAINTS	17	131	7.7	46t	1
11/11/18	DOLPHINS	15	145	9.7	67	2
09/15/19	VIKINGS	23	116	5.0	15	1
10/06/19	at Cowboys	19	107	5.6	18t	4
12/08/19	WASHINGTON	16	134	8.4	42	1
12/23/19	at Vikings	23	154	6.7	56t	2
12/29/19	at Lions	25	100	4.0	14	0
09/20/20	LIONS	18	168	9.3	75t	2

			RUSHING					RECEIVING					
DATE OPPONENT	P/S	NO.	YDS.	AVG.	LG	TD	NO.	YDS.	AVG.	LG	TD	W/L	SCORE
09/13 at Vikings	S	16	66	4.1	15	1	4	10	2.5	6	0	W	43-34
09/20 Lions	S	18	168	9.3	75t	2	4	68	17.0	30	1	W	42-21
09/27 at Saints	S	16	69	4.3	19	1	2	17	8.5	12	0	W	37-30
2020 TOTALS 3-3		50	303	6.1	75t	4	10	95	9.5	30	1	3-0	



Ht: 6-3 | Wt: 288 | Born: September 26, 1996 | NFL Games Played/Started: 17/2 | Acquired: D5-19

### AT A GLANCE ...

- » Last name is pronounced kee-kee.
- » Played in 14 games as a rookie and posted 11 tackles (seven solo) and a QB pressure. Also saw action in both playoff contests and recorded three tackles (all solo), including a tackle for a loss.
- » Moved into the starting lineup early in his sophomore campaign and went on to start the final 35 games of his career. Did not miss a game at Texas A&M, appearing in all 52 contests from 2015-18.
- Started all 13 games for the Aggies as a senior in 2018 and led the team with a career-high seven sacks. Ranked No. 2 on the team with a career-best 11 tackles for a loss.
- » Earned all-state honors as a senior at George Ranch High School in Richmond, Texas, after recording 60 tackles, 10 tackles for a loss and five sacks.

2020 SEASON: Has played in all three games with two starts,

recording four tackles (all solo), two sacks, one tackle for a loss, two quarterback hits, one forced fumble and one pass defensed...At Minnesota (Sept. 13): Made his first NFL start, appearing on 29 snaps on defense and three snaps on special teams...Vs. Detroit (Sept. 20): Started and played on 35 defensive snaps and three special teams snaps, making two tackles (both solo). Late in the first quarter, shed T Tyrell Crosby's block to drop RB Adrian Peterson for no gain. Stood up 6 Oday Aboushi early in the third quarter to again stop Peterson for no gain...At New Orleans (Sept. 27): Played on 28 snaps on defense and seven on special teams, recording two tackles (both solo), one tackle for a loss, one pass defensed, one forced fumble and a team-leading two sacks. Early in the second quarter, ran a stunt with LB Rashan Gary to beat G Andrus Peat and strip-sack OB Drew Brees, the first sack and first forced fumble of his NFL career. Late in the second quarter, got past Peat for a second time to drop Brees for a 7-yard sack on first down. Four plays later, got a hand up to deflect a pass from Brees over the middle and record the first pass defensed of his career.

#### **KINGSLEY KEKE'S NFL REGULAR SEASON DEFENSIVE STATISTICS**

							T/	ACKL	ES			IN	TERC	EPT	ION	S	0.	FU	MB			\$T			MI	SC
DATE	TEAM	GP	GS	TK	S	Α	TFL	YDS	SK	YDS	QBH	NO	YDS	LG	TD	PD	FF	FR	YDS	ΤK	S	A	FF	FR	S	Α
2019	Packers	14	0	11	7	4	0	0	0.0	0.0	1	0	0	0	0	0	0	0	0	0	0	0	0	0	0	0
2020	Packers	3	2	4	4	0	1	7	2.0	13.0	2	0	0	0	0	1	1	0	0	0	0	0	0	0	0	0
NFL T	DTALS	17	2	15	11	4	1	7	2.0	13.0	3	0	0	0	0	1	1	0	0	0	0	0	0	0	0	0

#### **KINGSLEY KEKE'S NFL POSTSEASON DEFENSIVE STATISTICS**

							ACKL					TERC		1010	•			MB			<b>S</b> 1			MI	SC
DATE TEAM	GP 0	is 1	ΓK	S	A	TFL	YDS	SK	YDS	QBH	NO	YDS	LG	TD	PD	FF	FR	YDS	ΤK	S	A	FF	FR	S	Α
2019 Packers	2	0	3	3	0	1	1	0.0	0.0	0	0	0	0	0	0	0	0	0	0	0	0	0	0	0	0
NFL TOTALS	2	0	3	3	0	1	1	0.0	0.0	0	0	0	0	0	0	0	0	0	0	0	0	0	0	0	0

#### SINGLE-GAME HIGHS: DEFENSIVE

Total Tackles	4 at Los Angeles Chargers, Nov 03, 2019
	2 at New Orleans Saints, Sep 27, 2020
	2 more at 2.
Sacks	2.0 at New Orleans Saints, Sep 27, 2020
Passes Defensed	1 at New Orleans Saints, Sep 27, 2020

#### Forced Fumbles Tackles For Loss

1 at New Orleans Saints, Sep 27, 2020 1 at New Orleans Saints, Sep 27, 2020

		1	<b>FACKI</b>	.ES			INT	FERC	EPTI	ION	S	0.1	FUMB		<b>S</b> 1	Г		MIS	C		
DATE OPPONENT	P/S	TK S A SK	YDS	TFL	YDS	QBH	NO	YDS	LG	TD F	PD	FF F	R YDS	TK	S A	FF	FR	S	Α	W/L	SCORE
09/13 at Vikings	S	0000.0	0.0	0	0	0	0	0	0	0	0	0	0 0	0	00	0	0	0	0	W	43-34
09/20 Lions	S	2200.0	0.0	0	0	0	0	0	0	0	0	0	0 0	0	00	0	0	0	0	W	42-21
09/27 at Saints		2 2 0 2.0																			
2020 TOTALS	3-2	4402.0	13.0	1	7	2	0	0	0	0	1	1	0 0	0	0 0	0	0	0	0	3-0	



 $\bigcirc$ 

Ht: 6-3 | Wt: 200 | Born: May 5, 1995 | NFL Games Played/Started: 33/28 | Acquired: D2a-12

# AT A GLANCE ...

- » Appeared in 15 games with 14 starts in 2019 and posted career highs across the board with 59 tackles (45 solo), a sack, a teamleading five interceptions (tied for No. 4 in the NFL) and 18 passes defensed (No. 2 on the team).
- In 2018, started all six games he appeared in during a season shortened by groin and hamstring injuries. Recorded 22 tackles (16 solo), a tackle for a loss, an interception, a fumble recovery and a pass defensed.
- » Appeared in nine games with five starts as a rookie in 2017, registering 31 tackles (23 solo), a tackle for a loss and eight passes defensed before being placed on injured reserve (shoulder) on Dec. 6
- » Played in all 48 games with 35 starts in his four seasons at Washington and registered 165 tackles (107 solo), 8½ tackles for a loss, six interceptions, 28 passes defensed, two forced fumbles and two fumble recoveries. Earned honorable mention All-Pacific-12 recognition as a junior and senior.
- » Started all 14 games at cornerback as a senior in 2016 as he helped the Huskies to their first conference title since 2000 and their first College Football Playoff berth.
- » Won the Tyee Sports Council Community Service Award at the team's postseason banquet and was an honorable mention Academic All-Pac-12 selection in 2016.

2020 SEASON: Started all three games and is tied for No. 2 on the team in solo tackles (10)...At Minnesota (Sept. 13): Tied for No. 2 on the team with four solo tackles as part of a five-tackle performance and played in 51 of 52 defensive snaps, the third most on the defense and a game high for the secondary...Vs. Detroit (Sept. 20): Played 53 snaps and tied for No. 2 on the team with four tackles (three solo)...At New Orleans (Sept. 27): Saw action on all 61 defensive snaps, registering four tackles (three solo).

## **REGULAR SEASON COMPARISON: DEFENSIVE - ATLANTA FALCONS**

									TAC	KLES		I	<b>AISC</b>	
DATE OPP	W/L	GP/GS	TOT	SOLO	ASST	SACK	YDS.	INT	TFL	PD	QBH	TD	FF	FR
9/17/17 GB @ ATL	L	Р	3	2	1	0.0	0	0	0	2	0	0	0	0
TOTALS	0/1	1/0	3	2	1	0.0	0	0	0	2	0	0	0	0

## KEVIN KING'S NFL REGULAR SEASON DEFENSIVE STATISTICS

							TA	CKLE	•				TEDA	EDT	ION	•	•		MB			ST				
								UNLE	<u> </u>				IENU	CPI	IUN	<u>ه</u>	υ.	<u>ru</u>	IVID			<u>٥</u> ١			IVII	56
DATE	TEAM	GP	GS	TK	S	Α	TFL	YDS	SK	YDS	QBH	NO	YDS	LG	TD	PD	FF	FR	YDS	ТΚ	S	А	FF	FR	S	Α
2017	Packers	9	5	31	23	8	1	4	0.0	0.0	0	0	0	0	0	8	0	0	0	1	1	0	0	0	0	0
2018	Packers	6	6	22	16	6	1	2	0.0	0.0	0	1	0	0	0	3	0	1	0	1	1	0	0	0	0	0
2019	Packers	15	14	59	45	14	4	4	1.0	2.0	0	5	54	39	0	17	1	0	0	0	0	0	0	0	0	0
2020	Packers	3	3	13	10	3	0	0	0.0	0.0	0	0	0	0	0	0	0	0	0	0	0	0	0	0	0	0
NFL TO	DTALS	33	28	125	94	31	6	10	1.0	2.0	0	6	54	39	0	28	1	1	0	2	2	0	0	0	0	0

### **KEVIN KING'S NFL POSTSEASON DEFENSIVE STATISTICS**

					_	_	Т	ACKL	ES			IN	TERC	EPT	ION	S	0.	. FU	MB		_	ST			MI	SC
DATE	TEAM	GP	GS	TK	S	A	TFL	YDS	SK	YDS	QBH	NO	YDS	LG	TD	PD	FF	FR	YDS	ΤK	S	Α	FF	FR	S	Α
2019	Packers	2	2	7	5	2	0	0	0.0	0.0	0	0	0	0	0	3	0	0	0	0	0	0	0	0	0	0
NFL TO	DTALS	2	2	7	5	2	0	0	0.0	0.0	0	0	0	0	0	3	0	0	0	0	0	0	0	0	0	0

### SINGLE-GAME HIGHS: DEFENSIVE

Total Tackles	8 vs. Denver Broncos, Sep 22, 2019	Tackles For Loss	1 at Minnesota Vikings, Dec 23, 2019
	8 at Detroit Lions, Oct 07, 2018		1 vs. Carolina Panthers, Nov 10, 2019
Sacks	1.0 at Chicago Bears, Sep 05, 2019		4 more at 1.
Passes Defensed	4 vs. Philadelphia Eagles, Sep 26, 2019	Interceptions	1 at Minnesota Vikings, Dec 23, 2019
	3 vs. Carolina Panthers, Nov 10, 2019		1 at New York Giants, Dec 01, 2019
Forced Fumbles	1 at Dallas Cowboys, Oct 06, 2019		4 more at 1.
Fumble Recoveries	1 vs. San Francisco 49ers, Oct 15, 2018	Interception Return Yards	39 at Minnesota Vikings, Dec 23, 2019
			15 at Dallas Cowboys, Oct 06, 2019
		Special Teams Tackles	1 vs. San Francisco 49ers, Oct 15, 2018
			1 vs. Chicago Bears, Sep 28, 2017

					T	ACKL	.ES			INT	FERC	EPT	ION	S	0.	FU	MB		ST		M	ISC		
DATE O	PPONENT	P/S	TK	S A	SK	YDS	TFL	YDS	QBH	NO	YDS	LG	TD	PD	FF	FR	YDS	TK S	A	F FF	3	A	W/L	SCORE
09/13 at	t Vikings	S	5	4 1	0.0	0.0	0	0	0	0	0	0	0	0	0	0	0	0 0	0	0 (	) (	0	W	43-34
09/20 L	ions	S	4	3 1	0.0	0.0	0	0	0	0	0	0	0	0	0	0	0	0 0	0	0 (	) (	0	W	42-21
09/27 at	t Saints	S	4	3 1	0.0	0.0	0	0	0	0	0	0	0	0	0	0	0	0 0	0	0 (	) (	0	W	37-30
2020 TOT	TALS	3-3	13	10 3	8 0.0	0.0	0	0	0	0	0	0	0	0	0	0	0	0 0	0	0 (	) (	0	3-0	



 $\mathbf{e}$ 

Ht: 6-2 | Wt: 235 | Born: August 31, 1992 | NFL Games Played/Started: 76/57 | Acguired: FA-20

# AT A GLANCE ...

- Played in 73 games with 54 starts for the Cleveland Browns over six seasons (2014-19) and registered 463 tackles (288 solo), 11½ sacks, two interceptions, 17 passes defensed, four forced fumbles and three fumble recoveries.
- » Voted a Browns defensive captain by teammates for three consecutive seasons (2017-19).
- Registered the most solo tackles (171) and the second-most tackles (281) in the NFL from 2016-17 (Seattle LB Bobby Wagner, 300), according to Sportradar.
- According to Sportradar, was the only player in the NFL to rank in the top five in the league in tackles in both 2016 and 2017.
   Started 38 consecutive games from the beginning of his
- Started 38 consecutive games from the beginning of his sophomore year to the end of his senior season at the University of Iowa and was named defensive captain for each of his final two seasons.

2020 SEASON: Has started all three games and currently leads the Packers with 27 tackles (19 solo)...At Minnesota (Sept. 13): Logged his first start in a Green Bay uniform, leading the Packers with 12 tackles (six solo) while appearing on all 52 defensive plays. Also appeared on three plays on special teams...Vs. Detroit (Sept. 20): Started and played all 59 defensive snaps and five snaps on special teams, finishing with a team-high 12 tackles (10 solo). Marked his third career game with at least 10 solo tackles and first since notching 10 solo tackles at Pittsburgh (Jan. 1, 2017)...At New Orleans (Sept. 27): Started and played on 17 defensive snaps, recording three tackles (all solo) before exiting with a shoulder injury sustained midway through the second quarter. Also played two snaps on special teams.

### **REGULAR SEASON COMPARISON: DEFENSIVE - ATLANTA FALCONS**

									TAC	KLES		Ν	AISC	
DATE OPP	W/L	GP/GS	TOT	SOLO	ASST	SACK	YDS.	INT	TFL	PD	QBH	TD	FF	FR
11/23/14 CLV @ ATL	W	S	5	4	1	0.0	0	0	0	0	0	0	0	0
TOTALS	1/0	1/1	5	4	1	0.0	0	0	0	0	0	0	0	0

### CHRISTIAN KIRKSEY'S NFL REGULAR SEASON DEFENSIVE STATISTICS

							TAC	KLES	5			IN	TERC	EPT	ION	S	0.	FU	MB			ST			MIS	SC
DATE	TEAM	GP	GS	TK	S	Α	TFL	YDS	SK	YDS	QBH	NO	YDS	LG	TD	PD	FF	FR	YDS	TK	S	A	FF	FR	S	Α
2014	Browns	16	8	75	41	34	5	15	2.0	7.0	4	0	0	0	0	2	1	0	0	6	6	0	0	0	0	0
2015	Browns	16	5	53	34	19	5	20	3.5	13.0	5	0	0	0	0	1	1	1	0	10	6	4	0	0	0	0
2016	Browns	16	16	143	93	50	11	36	2.5	16.0	7	0	0	0	0	3	0	0	0	5	3	2	0	0	0	0
2017	Browns	16	16	138	86	52	6	19	3.5	13.5	6	0	0	0	0	5	2	1	0	0	0	0	0	0	0	0
2018	Browns	7	7	43	29	14	1	3	0.0	0.0	0	2	17	13	0	5	0	1	8	0	0	0	0	0	0	0
2019	Browns	2	2	11	6	5	2	3	0.0	0.0	0	0	0	0	0	0	0	0	0	0	0	0	0	0	0	0
2020	Packers	3	3	27	19	8	0	0	0.0	0.0	0	0	0	0	0	0	0	0	0	0	0	0	0	0	0	0
NFL TO	OTALS	76	57	490	308	182	30	96	11.5	49.5	22	2	17	13	0	16	4	3	8	21	15	6	0	0	0	0

### SINGLE-GAME HIGHS: DEFENSIVE

...1 more at 1.

Total Tackles	17 vs. Tennessee Titans, Oct 22, 2017 16 vs. New England Patriots, Oct 09, 2016	Tackles For Loss	3 at Pittsburgh Steelers, Jan 01, 2017 2 vs. Tennessee Titans, Sep 08, 2019
Sacks	1.0 vs. Jacksonville Jaguars, Nov 19, 2017		1 more at 2.
	1.0 at Detroit Lions, Nov 12, 2017	Interceptions	1 at Tampa Bay Buccaneers, Oct 21, 2018
	8 more at 1.0.		1 vs. Los Angeles Chargers, Oct 14, 2018
Passes Defensed	2 vs. Los Angeles Chargers, Oct 14, 2018	Interception Return Yards	13 at Tampa Bay Buccaneers, Oct 21, 2018
	1 at Pittsburgh Steelers, Oct 28, 2018		4 vs. Los Angeles Chargers, Oct 14, 2018
	13 more at 1.	Special Teams Tackles	3 vs. Oakland Raiders, Sep 27, 2015
Forced Fumbles	1 vs. Jacksonville Jaguars, Nov 19, 2017		2 vs. Baltimore Ravens, Nov 30, 2015
	1 vs. Tennessee Titans, Oct 22, 2017		2 more at 2.
	2 more at 1.		
Fumble Recoveries	1 at Tampa Bay Buccaneers, Oct 21, 2018		

### 2020 GAME-BY-GAME REGULAR SEASON STATISTICS (PACKERS)

1 at Indianapolis Colts, Sep 24, 2017

					T/	ACKL	.ES			INT	TERC	EPT	ION	S	0.	FUN	1B	S	Т		MIS	C		
DATE OPPONENT	P/S	TK		s a	SK	YDS	TFL	YDS	QBH	NO	YDS	LG	TD	PD	FF I	FR Y	'DS	TK S A	FF	FR	S	A	W/L	SCORE
09/13 at Vikings	S	12	(	66	0.0	0.0	0	0	0	0	0	0	0	0	0	0	0	000	0	0	0	0	W	43-34
09/20 Lions	S	12	1	02	0.0	0.0	0	0	0	0	0	0	0	0	0	0	0	000	0	0	0	0	W	42-21
09/27 at Saints	S	3	;	30	0.0	0.0	0	0	0	0	0	0	0	0	0	0	0	000	0	0	0	0	W	37-30
2020 TOTALS	3-3	27	1	98	0.0	0.0	0	0	0	0	0	0	0	0	0	0	0	000	0	0	0	0	3-0	



Ht: 6-3 | Wt: 313 | Born: November 4, 1994 | NFL Games Played/Started: 31/17 | Acquired: FA-18

# AT A GLANCE ...

- » Appeared in all 16 games with 10 starts in 2019 and registered 36 tackles (19 solo), 1½ sacks, a forced fumble, a fumble recovery, a QB hit and three QB pressures. Also started both postseason contests and led the defensive line with seven tackles (four solo).
- » Started his rookis season on Green Bay's practice squad before being signed to the active roster on Oct. 6. Played in the final 12 games in 2018 with his five starts coming in the final six weeks of the season, posting 33 tackles (21 solo), a tackle for a loss, four OB pressures and two QB hits.
- » Played in 40 games over four seasons at Northwestern, starting the final 39 contests for the Wildcats. Racked up 101 tackles (46 solo), 18½ tackles for a loss, 3½ sacks, three passes defensed and two forced fumbles.
- » Started all 13 games at DT as a senior, serving as a captain and earning honorable mention All-Big Ten recognition as he helped the Wildcats rank No. 9 in the NCAA in run defense (107.7 ypg).

2020 SEASON: Has played in all three games with two starts, recording two tackles (both assisted)...At Winnesota (Sept. 13): Played 23 snaps on defense and 10 snaps on special teams...Vs. Detroit (Sept. 20): Made his first start of the season, seeing action on 33 plays on defense and 11 plays on special teams...At New Orleans (Sept. 27): Started and recorded two tackles (both assisted) while appearing on 29 defensive snaps and 13 snaps on special teams.

### **REGULAR SEASON COMPARISON: DEFENSIVE - ATLANTA FALCONS**

								TAC	KLES		Ν	/IISC	
DATE OPP	W/L GP	/GS TOT	SOLO	ASST	SACK	YDS.	INT	TFL	PD	QBH	TD	FF	FR
12/9/18 GB vs. ATL	W	P 3	3	0	0.0	0	0	1	0	0	0	0	0
TOTALS	1/0 1	/0 3	3	0	0.0	0	0	1	0	0	0	0	0

#### TYLER LANCASTER'S NFL REGULAR SEASON DEFENSIVE STATISTICS

			_												_				_						
						T/	CKLE	S			IN	ITERC	EPT	10N	S	0.	. FU	MB			ST			MI	SC
DATE	TEAM	GP	GS T	K	S	A TFL	YDS	SK	YDS	QBH	NO	YDS	LG	TD	PD	FF	FR	YDS	TK	S	Α	FF	FR	S	Α
2018	Packers	12	5 3	3 2	1 1	2 2	4	0.0	0.0	2	0	0	0	0	0	0	0	0	0	0	0	0	0	0	0
2019	Packers	16	10 3	6 1	91	7 4	9	1.5	9.0	1	0	0	0	0	0	1	1	0	0	0	0	0	0	0	0
2020	Packers	3	2	2	0	2 0	0	0.0	0.0	0	0	0	0	0	0	0	0	0	0	0	0	0	0	0	0
NFL TO	OTALS	31	17 7	14	03	1 6	13	1.5	9.0	3	0	0	0	0	0	1	1	0	0	0	0	0	0	0	0

### TYLER LANCASTER'S NFL POSTSEASON DEFENSIVE STATISTICS

							ACKL					TERC						MB			ST			MI	SC
DATE TEAM	GP	GS	ΤK	S	A	TFL	YDS	SK	YDS	QBH	NO	YDS	LG	TD	PD	FF	FR	YDS	ΤK	S	Α	FF	FR	S	Α
2019 Packers	2	2	7	4	3	0	0	0.0	0.0	0	0	0	0	0	0	0	0								
NFL TOTALS	2	2	7	4	3	0	0	0.0	0.0	0	0	0	0	0	0	0	0	0	0	0	0	0	0	0	0

#### SINGLE-GAME HIGHS: DEFENSIVE

Total Tackles	10 at Chicago Bears, Dec 16, 2018
	8 vs. Denver Broncos, Sep 22, 2019
Sacks	1.0 vs. Carolina Panthers, Nov 10, 2019
	0.5 at Los Angeles Chargers, Nov 03, 2019
Forced Fumbles	1 at Kansas City Chiefs, Oct 27, 2019

Fumble Recoveries Tackles For Loss

1 at Kansas City Chiefs, Oct 27, 2019 1 vs. Washington, Dec 08, 2019 1 vs. Carolina Panthers, Nov 10, 2019 4 more at 1

					1	ACK	LES			IN.	TERC	EPT	ION	S	0.	FU	MB		S	T		MIS	C		
DATE	OPPONENT	P/S	TK	S A	SK	YDS	TFL	YDS	QBH	NO	YDS	LG	TD	PD	FF	FR	YDS	TK	S A	\ FF	FR	S	Α	W/L	SCORE
09/13	at Vikings	Р	0	00	0.0	0.0	0	0	0	0	0	0	0	0	0	0	0	0	0 0	) (	0 (	0	0	W	43-34
09/20	Lions	S	0	0 0	0.0	0.0	0	0	0	0	0	0	0	0	0	0	0	0	0 0	) (	0	0	0	W	42-21
09/27	at Saints	S	2	02	0.0	0.0	0	0	0	0	0	0	0	0	0	0	0	0	0 0	) (	0	0	0	W	37-30
2020 T(	OTALS	3-2	2	0 2	0.0	0.0	0	0	0	0	0	0	0	0	0	0	0	0	0 0	) (	0	0	0	3-0	



Ht: 6-5 | Wt: 227 | Born: December 11, 1995 | NFL Games Played/Started: 20/6 | Acquired: FA-18 (PS-Jax.)

# AT A GLANCE ...

- » Played in all 16 games with three starts in 2019 and caught 35 passes for 477 yards (13.6 avg.) and three TDs, with all of his receptions coming in the final 11 contests.
- » Ranked No. 2 on the team in receiving yards and was tied for No. 3 on the team with seven tackles on special teams last season. Desident to the seven tackles on special teams of the seven is a seven in a
- » Registered the first 100-yard receiving game of his career in a victory at the N.Y. Giants in Week 13, pacing the team with a career-high 103 yards and a TD on three receptions (34.3 avg.).
- » Entered the NFL as an undrafted free agent with the Jacksonville Jaguars in May 2018, spending the first 15 weeks of that season on Jacksonville's practice squad before being signed to Green Bay's active roster on Dec. 18, 2018.
- » Appeared in 48 games with 45 starts at Iowa State and finished his career as the school's all-time leader in receptions (241), receiving yards (3,360) and 100-yard receiving games (12).
- » Became the only player in school history to post 40-plus-receptions and 500-plus receiving yards in four consecutive seasons (2014-17).

**2020 SEASON:** Has started all three games and has registered 13 receptions for a team-high 254 yards (19.5 avg.) and two TDS...Among players with 10-plus catches on the season, ranks

No. 4 in the league in yards per catch...Ranks No. 1 in the NFL in third-down receiving yards with 152 yards on five catches (30.4 way.), with all five receiptions picking up first downs...Also has two carries for 17 yards (8.5 avg.)...Al Minnesota (Sept. 13): Started and played 88 of 78 snaps. hauling in four passes for 63 yards (15.8 avg.) and a TD. Early in the fourth quarter, caught a pass down the middle for 38 yards down to the Minnesota 5 on Hird-and-7. Two plays later, caught a 4-yard TD pass from OB Aaron Rodgers with CB Mike Hughes in tight coverage. Added a 19-yard pickup on an end-around run late in the first quarter down to the Minnesota 25...Vs. Detroit (Sept. 20): Started and played 61 of 73 snaps, posting three receptions for 45 yards 90 of 23 snaps, posting career-high is ir receptions for a careerbest 146 yards (24.3 avg.) and a TD. His 146 receiving yards were the more by a Packer that entered the league eas an undrafted player in the Common Draft Era (since 1966). Early in the second quarter, scored on a 5-yard TD reception. On the opening drive of the third quarter on quarter on graver clong 48-yard catch. Two plays later, scored on 24-yard to play a 25-yard catch to the Ning sater s3, getting past CB P.J. Williams to make the catch near the 30 before taking it down to the 3.

### ALLEN LAZARD'S NFL REGULAR SEASON RECEIVING STATISTICS

					REC	EIVING		
DATE	TEAM	GP	GS	NO.	YDS.	AVG.	LG	TD
2018	Packers	1	0	1	7	7.0	7	0
2019	Packers	16	3	35	477	13.6	43	3
2020	Packers	3	3	13	254	19.5	72	2
NFL TO	DTALS	20	6	49	738	15.1	72	5

### ALLEN LAZARD'S NFL POSTSEASON RECEIVING STATISTICS

						RECEIVING		
DATE	TEAM	GP	GS	NO.	YDS.	AVG.	LG	TD
2019	Packers	2	2	3	36	12.0	19	0
NFL T	OTALS	2	2	3	36	12.0	19	0

#### SINGLE-GAME HIGHS: RUSHING/RECEIVING

Rush Attempts	1 at New Orleans Saints, Sep 27, 2020	Longest Receptions	72 at New Orleans Saints, Sep 27, 2020
	1 at Minnesota Vikings, Sep 13, 2020 1 more at 1.	Receiving TDs	48 at New Orleans Saints, Sep 27, 2020 1 at New Orleans Saints, Sep 27, 2020
Rushing Yards	21 at San Francisco 49ers, Nov 24, 2019 19 at Minnesota Vikings, Sep 13, 2020		1 at Minnesota Vikings, Sep 13, 2020 3 more at 1.
Longest Runs	21 at San Francisco 49ers, Nov 24, 2019 19 at Minnesota Vikings, Sep 13, 2020	All-purpose yards	144 at New Orleans Saints, Sep 27, 2020 103 at New York Giants, Dec 01, 2019
Receptions	6 at New Orleans Saints, Sep 27, 2020 5 at Minnesota Vikings, Dec 23, 2019 1 more at 5.	Special Teams Tackles	2 at New York Giants, Dec 01, 2019 1 vs. Carolina Panthers, Nov 10, 2019 3 more at 1.
Receiving Yards	146 at New Orleans Saints, Sep 27, 2020 103 at New York Giants, Dec 01, 2019	Most TDs	1 at New Orleans Saints, Sep 27, 2020 1 at Minnesota Vikings, Sep 13, 2020 3 more at 1.

#### 100-YARD RECEIVING GAMES (2): REGULAR SEASON

DATE	TEAM	NO.	YDS.	AVG.	LG	TD
12/01/19	at Giants	3	103	34.3	43	1
09/27/20	at Saints	6	146	24.3	72	1

				REC	EIVING				RU	SHING				
DATE	OPPONENT	P/S	NO.	YDS.	AVG.	LG	TD	NO.	YDS.	AVG.	LG	TD	W/L	SCORE
09/13	at Vikings	S	4	63	15.8	38	1	1	19	19.0	19	0	W	43-34
09/20	Lions	S	3	45	15.0	25	0	0	0	0.0	0	0	W	42-21
09/27	at Saints	S	6	146	24.3	72	1	1	-2	-2.0	-2	0	W	37-30
2020 T	OTALS	3-3	13	254	19.5	72	2	2	17	8.5	19	0	3-0	



Ht; 6-6 | Wt; 267 | Born: May 19, 1984 | NFL Games Played/Started: 205/175 | Acquired: FA-18

# AT A GLANCE ...

- » Is one of only nine tight ends in NFL history to play in 200-plus regular-season games and post 350-plus receptions.
- » Has played in 205 games since entering the NFL in 2006, the second most among tight ends over that span behind only Raiders TE Jason Witten (211).
- Appeared in 170 contests for the Jacksonville Jaguars during his 12 seasons with the team (2006-17), the third most in franchise history. Played in either 15 or 16 regular-season games in nine of his seasons in Jacksonville.
- Finished his career with the Jaguars ranked No. 3 in team history in receiving yards (4,502) and receptions (375) and No. 2 in receiving TDs (33), tops among tight ends in all three categories.
- » Was named to the Pro Bowl in 2010, the first tight end in team history to be honored, after posting career highs in receptions (58), receiving yards (700) and receiving TDs (10).
- » Ranked Ño. 1 among NFL tight ends with an average of 16.2 yards per catch in 2009, the top mark by an NFL tight end (min. 32 rec.) since Jaguars TE Ernest Wilford registered a 16.6-yard average in 2005.
- » Helped block for the top four single-season rushing-yardage totals in franchise history (2006-07, 2010, 2017). In 2017, helped the Jaguars lead the league in rushing (141.4 ypg) for the first time in franchise history.
- » Won the Mackey Award in 2005, given to the nation's top tight end, after catching 59 passes for 741 yards (12.6 avg.) and 10 Tbs as a senior at UCLA. Is the only tight end in school history to be selected in the first round of the NFL Draft.

2020 SEASON: Has started all three games and has two catches for 22 yards (11.0 avg.) and a TD...Has helped clear holes for a rushing attack that ranks No. 2 in the NFL in yards per game (171.7) and yards per carry (5.54)...At Minnesota (Sept. 13): Started and played 32 snaps, helping clear holes for the Packers to rush for 158 yards on 32 carries (4.9 avg.)...Vs. Detroil (Sept. 20): Started and played 33 snaps, helping the Packers rack up 259 rushing yards on 35 carries (7.4 avg.), the top yardage total for Green Bay since Dec. 28, 2003, vs. Denver (262 yards on 34 carries). Added a 4-yard reception...At New Orleans (Sept. 27): Started and played 20 snaps, hauling in an 18-yard TD pass late in the third quarter, his longest receiving TD since a 30-yarder vs. Baltimore on Sept. 24, 2017, when he was with the Jaguars. Scored on a wheel route, making a leaping grab over S Malcolm Jenkins for the TD.

### **REGULAR SEASON COMPARISON: RECEIVING - ATLANTA FALCONS**

DATE (	OPP	W/L	GP/GS	REC	YDS.	AVG.	TD	LG	TGTS	YAC
9/16/07	JAX vs. ATL	W	S	2	39	19.5	0	25	0	0
12/15/11	JAX @ ATL	L	S	3	30	10.0	0	22	5	16
12/20/15	JAX vs. ATL	L	S	1	26	26.0	0	26	3	9
TOTALS		1/2	3/3	6	95	15.8	0	26	8	25

#### MARCEDES LEWIS' NFL REGULAR SEASON RUSHING/RECEIVING STATISTICS

					REC	EIVING				RUS	SHING		
DATE	TEAM	GP	GS	NO.	YDS.	AVG.	LG	TD	NO.	YDS.	AVG.	LG	TD
2006	Jaguars	15	3	13	126	9.7	31	1	0	0	0.0	0	0
2007	Jaguars	16	16	37	391	10.6	25	2	0	0	0.0	0	0
2008	Jaguars	16	16	41	489	11.9	30t	2	0	0	0.0	0	0
2009	Jaguars	15	15	32	518	16.2	47	2	0	0	0.0	0	0
2010	Jaguars	16	16	58	700	12.1	42t	10	0	0	0.0	0	0
2011	Jaguars	15	15	39	460	11.8	62	0	0	0	0.0	0	0
2012	Jaguars	16	15	52	540	10.4	26	4	0	0	0.0	0	0
2013	Jaguars	11	11	25	359	14.4	41	4	0	0	0.0	0	0
2014	Jaguars	8	8	18	206	11.4	63t	2	0	0	0.0	0	0
2015	Jaguars	16	16	16	226	14.1	45	0	0	0	0.0	0	0
2016	Jaguars	10	10	20	169	8.5	37	1	0	0	0.0	0	0
2017	Jaguars	16	16	24	318	13.3	37	5	0	0	0.0	0	0
2018	Packers	16	4	3	39	13.0	30	0	0	0	0.0	0	0
2019	Packers	16	11	15	156	10.4	25	1	0	0	0.0	0	0
2020	Packers	3	3	2	22	11.0	18t	1	0	0	0.0	0	0
NFL T	DTALS	205	175	395	4,719	11.9	63t	35	0	0	0.0	0	0

# MARCEDES LEWIS' NFL POSTSEASON RUSHING/RECEIVING STATISTICS

					DEO					DUI			
					REU	EIVING			RU	SHING			
DATE	TEAM	GP	GS	NO.	YDS.	AVG.	LG	TD	NO.	YDS.	AVG.	LG	TD
2007	Jaguars	2	2	6	90	15.0	34	0	0	0	0.0	0	0
2017	Jaguars	3	3	4	21	5.3	16	1	0	0	0.0	0	0
2019	Packers	2	2	2	14	7.0	11	0	0	0	0.0	0	0
NFL TO	DTALS	TALS 7 7 12 125 10.4 34							0	0	0.0	0	0

# MARCEDES LEWIS' NFL REGULAR SEASON RETURN STATISTICS

			KICKOF	F RETURNS	S				PUNT RET	URNS		
DATE	TEAM	RET.	YDS.	AVG.	LG	TD	NO.	FC	YDS.	AVG.	LG	TD
2006	Jaguars	0	0	0.0	0	0	0	0	0	0.0	0	0
2007	Jaguars	0	0	0.0	0	0	0	0	0	0.0	0	0
2008	Jaguars	0	0	0.0	0	0	0	0	0	0.0	0	0
2009	Jaguars	0	0	0.0	0	0	0	0	0	0.0	0	0
2010	Jaguars	0	0	0.0	0	0	0	0	0	0.0	0	0
2011	Jaguars	0	0	0.0	0	0	0	0	0	0.0	0	0
2012	Jaguars	0	0	0.0	0	0	0	0	0	0.0	0	0
2013	Jaguars	0	0	0.0	0	0	0	0	0	0.0	0	0
2014	Jaguars	0	0	0.0	0	0	0	0	0	0.0	0	0
2015	Jaguars	0	0	0.0	0	0	0	0	0	0.0	0	0
2016	Jaguars	0	0	0.0	0	0	0	0	0	0.0	0	0
2017	Jaguars	0	0	0.0	0	0	0	0	0	0.0	0	0
2018	Packers	0	0	0.0	0	0	0	0	0	0.0	0	0
2019	Packers	0	0	0.0	0	0	0	0	0	0.0	0	0
2020	Packers	0	0	0.0	0	0	0	0	0	0.0	0	0
NFL T	DTALS	0	0	0.0	0	0	0	0	0	0.0	0	0

# MARCEDES LEWIS' NFL POSTSEASON RETURN STATISTICS

			KICKOFF	RETURNS					PUNT RETU	JRNS		
DATE	TEAM	RET.	YDS.	AVG.	LG	TD	NO.	FC	YDS.	AVG.	LG	TD
2007	Jaguars	0	0	0.0	0	0	0	0	0	0.0	0	0
2017	Jaguars	0	0	0.0	0	0	0	0	0	0.0	0	0
2019	Packers	0	0	0.0	0	0	0	0	0	0.0	0	0
NFL TO	DTALS	0	0	0.0	0	0	0	0	0	0.0	0	0

### SINGLE-GAME HIGHS: RUSHING/RECEIVING

Receptions	7 at Tennessee Titans, Dec 30, 2012 7 at Cleveland Browns, Nov 20, 2011	All-purpose yards	103 at Tennessee Titans, Dec 30, 2012 77 vs. Tampa Bay Buccaneers, Dec 11, 2011
Receiving Yards	103 at Tennessee Titans, Dec 30, 2012	Miscellaneous Tackles	1 vs. Philadelphia Eagles, Sep 26, 2019
	77 vs. Tampa Bay Buccaneers, Dec 11, 2011		1 vs. Tennessee Titans, Dec 22, 2013
Longest Receptions	63t at Washington, Sep 14, 2014		10 more at 1.
	62 vs. Tampa Bay Buccaneers, Dec 11, 2011	Most TDs	3 vs. Baltimore Ravens, Sep 24, 2017
Receiving TDs	3 vs. Baltimore Ravens, Sep 24, 2017		2 at Houston Texans, Nov 18, 2012
	2 at Houston Texans, Nov 18, 2012		3 more at 2.
	3 more at 2.		

#### **100-YARD RECEIVING GAMES (1): REGULAR SEASON**

DATE	TEAM	NO.	YDS.	AVG.	LG	TD
12/30/12	at Titans	7	103	14.7	25	0

				REC	EIVING				RUS	SHING				
DATE	OPPONENT	P/S	NO.	YDS.	AVG.	LG	TD	NO.	YDS.	AVG.	LG	TD	W/L	SCORE
09/13	at Vikings	S	0	0	0.0	0	0	0	0	0.0	0	0	W	43-34
09/20	Lions	S	1	4	4.0	4	0	0	0	0.0	0	0	W	42-21
09/27	at Saints	S	1	18	18.0	18t	1	0	0	0.0	0	0	W	37-30
2020 T	OTALS	3-3	2	22	11.0	18t	1	0	0	0.0	0	0	3-0	



 $\mathbf{C}$ 

Ht: 6-3 | Wt: 301 | Born: July 27, 1991 | NFL Games Played/Started: 89/89 | Acquired: D5a-14

# AT A GLANCE ...

- » Has started at center in all 88 contests he has played in since entering the league in 2014. Currently has a streak of 59 consecutive regular-season games started.
- » Has helped the offense average 4.49 yards per carry since entering the NFL in 2014, which ranks No. 4 in the league over that span.
- » Was the only player on offense to play every snap for the Packers in 2018, the third time in his career that he played 100 percent of the offensive snaps in a season (2014, 2017).
- Started all 16 games in 2018 and was named a Pro Bowl alternate for the first time in his career as he helped the Packers rank No. 2 in the NFL in yards per carry (5.01) and giveaways (15) and No. 1 in rushing first-down percentage (29.4).
- Started every game in 2014, becoming the first rookie center to open every game for the Packers since the league went to a 16game schedule in 1978.
- Was named to the PFWA's All-Rookie team in 2014, the first Green Bay center to be honored since its inception in 1974.
- » Became the first Green Bay rookie to start at center in the season opener since the 1970 AFL-NFL merger.
- » Was named first-team All-Big Ten by both the coaches and the media as a senior in 2013, helping Ohio State rank No. 5 in the nation in rushing (308.6 yards per game). Was part of a Buckeyes team that won 24 consecutive games from 2012-13.

2020 SEASON: Has started all three games at C and has helped

the Packers rank No. 1 in the NFL in scoring (40.7 ppg), yards per play (6.86 avg.), time of possession (35:54) and giveaways (zero), tied for No. 1 in sacks allowed (two), No. 2 in total offense (459.7 ypg) and rushing offense (171.7 ypg), and No. 3 in yards per carry (5.54 avg.)...Part of a line that has allowed just two sacks on the season, tied for the third fewest in franchise history in the first three games (one in 1974 and 2003)...**At Minnesota** (Sept. 13): Started at C and played all 78 snaps, helping the Packers register their first zero-sack game against the Vikings since Oct. 24, 2010, and their first game in franchise history with 40-plus points, 500-plus yards, 30-plus first downs and no turnovers. Blocked for QB Aaron Rodgers as he connected on 32 of 44 passes for 364 yards and four Tbs with no INTs for a 127.5 rating...**Vs. Detroit (Sept. 20**): Started at C and played 65 of 73 snaps, missing the final eight plays due to injury (hand). Helped clear holes for RB Aaron Jones career-high 168 rushing yards and two TDs on 18 carries (9.3 avg.) as Jones finished with a career-best 236 yards from scrimmage, the third most in a game in franchise history. Part of an offense that racked up 259 yards valsing on 35 attempts (7.4 avg.), the top yardage total by Green Bay since Dec. 28, 2003, vs. Denver (262 yards on 34 carries). Also was part of a line that allowed just one sack of Rodgers on the atternon...**At New Urelans** (Sept. 27): Started at C and played all 62 snaps as the line allowed just one sack on the evening as the Packers became the first team in NFL history to score 35-plus points with no turnovers in each of the first three games of the season. Protected Rodgers as he connected no 21 of 32 passes for 283 yards and three TDs for a 124.9 rating.

### COREY LINSLEY'S NFL REGULAR SEASON STATISTICS

DATE	TEAM	GP	GS
2014	Packers	16	16
2015	Packers	13	13
2016	Packers	9	9
2017	Packers	16	16
2018	Packers	16	16
2019	Packers	16	16
2020	Packers	3	3
NFL TO	DTALS	89	89

#### COREY LINSLEY'S NFL POSTSEASON STATISTICS

DATE	TEAM	GP	GS
2014	Packers	2	2
2015	Packers	2	2
2016	Packers	3	3
2019	Packers	2	2
NFL TO	DTALS	9	9



Ht: 6-4 | Wt: 219 | Born: November 2, 1998 | Acquired: D1-20

# AT A GLANCE ...

- » Finished his career at Utah State ranked No. 2 in school history in passing yards (8,600), completions (689) and attempts (1,125), tied for No. 2 in TD passes (60), and No. 3 in completion percentage (61.2) despite playing just three seasons.
- » Set school career records for total offense (9,003 yards), 300-yard passing games (12) and completions of 80-plus yards (four)
- » Earned honorable mention All-Mountain West recognition as a junior in 2019 after setting a single-season school record with 293 completions and posting 3,402 passing yards, the second most in a season in school history.
- As a sophomore in 2018, set Utah State single-season records for TD passes (32), passing yards (3,567) and 300-yard passing games (seven)
- Became just the fifth Utah State player in school history to be selected in the first round of the NFL draft, joining Bill Munson (L.A. Rams, 1964, No. 7 overall) as the only QBs in school history to be picked in the first round.
- Became the ninth QB in franchise history and the fourth since the 1970 AFL-NFL merger to be selected in the first round by the Packers
- Was named the California Interscholastic Foundation (CIF) Division 1 Valley League Offensive Player of the Year by the Bakersfield Californian and earned all-area co-MVP honors as a senior in 2015 at Liberty High School in Bakersfield, Calif.

### CAREER HIGHLIGHTS

- Selected by the Packers in the first round (No. 26 overall) of the 2020 NFL Draft, a pick obtained from the Miami Dolphins in exchange for Green Bay's first-round pick (No. 30 overall) and its fourth-round selection (No. 136). Became just the fifth Utah State player in school history to be selected in the first round of the NFL draft, joining Bill Munson (L.A. Rams, 1964, No. 7 overall) as the only QBs in »

- school history to be picked in the first round. Became the ninth QB in franchise history and the fourth 33 since the 1970 AFL-NFL merger to be selected in the first round by the Packers.
- Tound by une rackers. Joined Utah's Alex Smith (No. 1 overall by San Francisco in 2005) and Wyoming's Josh Allen (No. 7 overall by Buffalo in 2018) as the only QBs in Mountain West Conference history to be selected in the first round. 33
- Thished his career at Utah State ranked No. 2 in school history in passing yards (8,600), completions (689) and attempts (1,125), tied for No. 2 in TD passes (60) and No. 3 in completion percentage (61.2) despite playing just three seasons
- Set school career records for total offense (9,003 yards). 300-yard passing games (12) and completions of 80-plus yards (four).
- Earned honorable mention All-Mountain West recognition as a junior in 2019 after setting a single-season school record with 293 completions and posting 3.402 passing yards, the second most in a season in school history. As a sophomore in 2018, set Utah State single-season records for TD passes (32), passing yards (3.567) and 300-yard pascing name (seven).
- Appeared in 12 games and started the final six contests of the season as a redshirt freshman, setting a single-season school record for passing yards (1,631) by a freshman. Was named the California Interscholastic Foundation (CIF)
- Division 1 Valley League Offensive Player of the Year by the Bakersfield Californian and earned all-area co-MVP honors as a senior in 2015 at Liberty High School in Bakersfield. Calif
- As a senior at Liberty High, threw for 2,148 yards and 24 » TDs while rushing for 806 yards and eight TDs as he led the Lions to their first-ever Central Section Division I title.
- 33 Earned his degree in human movement science.

2020 SEASON: Has been inactive (third QB) for all three games.

							PA	SSIN	IG					l I	RUSHI	NG			
DATE	OPPONENT	P/S	ATT	CMP	YDS	PCT	Y/A	Y/C	TD	INT	LG	SK/YD	RATE	ATT	YDS	LG	TD	W/L	SCORE
09/13	at Vikings								IN	IACTI	VE							W	43-34
09/20	Lions								IN	IACTI	VE							W	42-21
09/27	at Saints							0	N IN	ACTIN	/E LI	ST						W	37-30
2020 T	OTALS	0-0	0	0	0	0.0	0.0	0.0	0	0	0	0/0	0.0	0	0	0	0	3-0	



C

Ht: 6-2 | Wt: 234 | Born: April 25, 1996 | NFL Games Played/Started: 3/0 | Acquired: W (KC)-20

# AT A GLANCE ...

- » Was claimed off waivers from the Kansas City Chiefs on Aug. 5, 2020.
- » Originally signed with the Chiefs as an undrafted free agent in May 2019 and spent his entire rookie season with Kansas City on injured reserve.
- » Played quarterback in college, completing 208 of 313 passes (66.5 pct.) for 2,509 yards and 31 touchdowns with just five interceptions. Added 1,589 rushing yards and 42 TDs on 282 attempts (5.6 avg.) and 42 TDs and also recorded 51 receptions for 553 yards (10.8 avg.) and two TDs.
- » In 2018, became Princeton's first two-time first-team All-American since Keith Elias (1992-93) after leading the Tigers to their first perfect season since 1964.

2020 SEASON: Has played in all three games, seeing time on offense and special teams... Was elevated from the practice squad the day before the Week 1-2 contests and then was signed to the 53-man roster on Sept. 26...At Minnesota (Sept. 13): Made his NFL debut, appearing on one play on offense and 14 on special teams...Vs. Detroit (Sept. 20): Appeared on 11 plays on offense and seven on special teams...At New Orleans (Sept. 27): Played two snaps on offense on d15 on special teams.

### JOHN LOVETT'S NFL REGULAR SEASON RUSHING/RECEIVING STATISTICS

					REC	EIVING				RUS	SHING		
DATE	TEAM	GP	GS	NO.	YDS.	AVG.	LG	TD	NO.	YDS.	AVG.	LG	TD
2020	Packers	3	0	0	0	0.0	0	0	0	0	0.0	0	0
NFL T	IFL TOTALS 3 0 0 0.0 0							0	0	0	0.0	0	0

			REC	EIVING				RUS	SHING				
DATE OPPONENT	P/S	NO.	YDS.	AVG.	LG	TD	NO.	YDS.	AVG.	LG	TD	W/L	SCORE
09/13 at Vikings	Р	0	0	0.0	0	0	0	0	0.0	0	0	W	43-34
09/20 Lions	Р	0	0	0.0	0	0	0	0	0.0	0	0	W	42-21
09/27 at Saints	Р	0	0	0.0	0	0	0	0	0.0	0	0	W	37-30
2020 TOTALS	3-0	0	0	0.0	0	0	0	0	0.0	0	0	3-0	



 $\bigcirc$ 

Ht: 6-6 | Wt: 296 | Born: June 9, 1994 | NFL Games Played/Started: 66/38 | Acquired: D4b-16

# AT A GLANCE ...

- » Has only missed one game in his first five seasons.
- » Started all 16 games for the first time in his career in 2019 and recorded a career-high 62 tackles (33 solo), his first career interception, and also started both playoff games.
- » Saw action in all 16 contests and made eight starts in 2018, setting career highs in solo tackles (39), sacks (three) and passes defensed (four) while also registering the first forced fumble of his career.
- » Played in all 16 games with 11 starts in 2017 and registered 34 tackles (22 solo), two sacks, seven tackles for a loss, a fumble recovery for a touchdown, two passes defensed, eight quarterback hits and six QB pressures.
- » Saw action in 15 games as a rookie in 2016 and registered 14 tackles (eight solo), two sacks, three tackles for a loss, nine OB pressures and three QB hits. Also appeared in all three postseason contests and recorded two tackles (one solo) and a QB pressure.
- » Played in 48 games with 33 starts for Northwestern and registered 134 tackles (83 solo), 31½ tackles for a loss, 12½ sacks, three interceptions (one returned for a TD), 21 passes defensed, three fumble recoveries and three forced fumbles.

2020 SEASON: Started all three contests, recording three tackles (two solo)...At Minnesota (Sept. 13): Saw action on 39 detensive snaps while also appearing on eight plays on special teams...Vs. Detroit (Sept. 20): Played 44 snaps and registered two tackles (one solo) while also playing 11 snaps on special teams...At New Orleans (Sept. 27): Saw action on 32 defensive snaps, leading the defensive line for the third straight week, and recorded one solo tackle while also appearing on seven special teams plays.

### **REGULAR SEASON COMPARISON: DEFENSIVE - ATLANTA FALCONS**

									TAC	KLES		I	<b>AISC</b>	
DATE OPP	W/L	GP/GS	TOT	SOLO	ASST	SACK	YDS.	INT	TFL	PD	QBH	TD	FF	FR
9/17/17 GB @ ATL	L	Р	3	0	3	0.0	0	0	0	0	0	0	0	0
12/9/18 GB vs. ATL	W	S	3	3	0	0.0	0	0	0	0	1	0	0	0
TOTALS	1/1	2/1	6	3	3	0.0	0	0	0	0	1	0	0	0

#### **POSTSEASON COMPARISON: DEFENSIVE - ATLANTA FALCONS**

									TAC	KLES		I	MISC	
DATE OPP	W/L	GP/GS	TOT	SOLO	ASST	SACK	YDS.	INT	TFL	PD	QBH	TD	FF	FR
1/22/17 GB @ ATL	L	Р	1	1	0	0.0	0	0	0	0	0	0	0	0
TOTALS	0/1	1/0	1	1	0	0.0	0	0	0	0	0	0	0	0

### DEAN LOWRY'S NFL REGULAR SEASON DEFENSIVE STATISTICS

												_				_				_						
							TAC	CKLES	3			IN	TERC	EPT	ION	S	0.	. FU	MB			ST			MI	SC
DATE	TEAM	GP	GS	TK	S	Α	TFL	YDS	SK	YDS	QBH	NO	YDS	LG	TD	PD	FF	FR	YDS	TK	S	Α	FF	FR	S	Α
2016	Packers	15	0	14	8	6	3	20	2.0	19.0	2	0	0	0	0	1	0	0	0	0	0	0	0	0	0	0
2017	Packers	16	11	34	22	12	5	28	2.0	21.0	5	0	0	0	0	2	0	1	62	0	0	0	0	0	0	0
2018	Packers	16	8	57	39	18	6	27	3.0	23.0	4	0	0	0	0	4	1	1	0	0	0	0	0	0	0	0
2019	Packers	16	16	62	33	29	5	2	0.0	0.0	9	1	7	7	0	2	0	1	0	0	0	0	0	0	0	0
2020	Packers	3	3	2	1	1	0	0	0.0	0.0	0	0	0	0	0	0	0	0	0	0	0	0	0	0	0	0
NFL TO	DTALS	66	38	169	103	66	19	77	7.0	63.0	20	1	7	7	0	9	1	3	62	0	0	0	0	0	0	0

### DEAN LOWRY'S NFL POSTSEASON DEFENSIVE STATISTICS

							T	ACKL	ES			IN	TERC	EPT	ION	S	0.	FU	MB			<b>S</b> 1	1		MI	SC
DATE	TEAM	GP	GS	TK	S	A	TFL	YDS	SK	YDS	QBH	NO	YDS	LG	TD	PD	FF	FR	YDS	ΤK	S	А	FF	FR	S	Α
2016	Packers	3	0	2	1	1	0	0	0.0	0.0	0	0	0	0	0	0	0	0	0	0	0	0	0	0	0	0
2019	Packers	2	2	5	2	3	0	0	0.0	0.0	0	0	0	0	0	0	0	0	0	0	0	0	0	0	0	0
NFL T	DTALS	5	2	7	3	4	0	0	0.0	0.0	0	0	0	0	0	0	0	0	0	0	0	0	0	0	0	0

# SINGLE-GAME HIGHS: DEFENSIVE

Total Tackles	9 vs. Denver Broncos, Sep 22, 2019
0	7 at Minnesota Vikings, Dec 23, 2019
Sacks	1.0 vs. Arizona Cardinals, Dec 02, 2018
	1.0 at Minnesota Vikings, Nov 25, 2018
	4 more at 1.0.
Passes Defensed	2 vs. Detroit Lions, Dec 30, 2018
	1 at Minnesota Vikings, Dec 23, 2019
	6 more at 1.
Forced Fumbles	1 at Chicago Bears, Dec 16, 2018

Fumble Recoveries	1 vs. Minnesota Vikings, Sep 15, 2019 1 at Chicago Bears, Dec 16, 2018 1 more at 1.
Tackles For Loss	3 vs. Denver Broncos, Sep 22, 2019 2 at Minnesota Vikings, Nov 25, 2018 1 more at 2.
Interceptions	1 vs. Chicago Bears, Dec 15, 2019
Interception Return Yards	7 vs. Chicago Bears, Dec 15, 2019

		1	ACKL	ES.			INT	TERC	EPT	ION	S	0.	FUI	MB		S	Т		MIS	C		
DATE OPPONENT	P/S	TK S A SK	YDS	TFL	YDS	QBH	NO	YDS	LG	TD	PD	FF	FR	YDS	TK	S A	\ FF	FR	S	Α	W/L	SCORE
09/13 at Vikings	S	0 0 0 0.0	0.0	0																		43-34
09/20 Lions	S	2 1 1 0.0	0.0	0	0	0	0	0	0	0	0	0	0	0	0	0 0	) (	0	0	0	W	42-21
09/27 at Saints	S	0000.0	0.0	0	0	0	0	0	0	0	0	0	0	0	0	0 0	) (	0 (	0	0	W	37-30
2020 TOTALS	3-3	2110.0	0.0	0	0	0	0	0	0	0	0	0	0	0	0	0 0	) (	0	0	0	3-0	



Ht: 5-10 | Wt: 182 | Born: October 11, 1994 | NFL Games Played/Started: 20/3 | Acquired: FA-20

# AT A GLANCE ...

- » A third-year player out of Tulane University, was originally drafted by the New York Jets in the sixth round (No. 179 overall) of the 2018 NFL Draft.
- » Was traded on Aug. 31, 2019, to the Seattle Seahawks.
- » Spent part of last season on the practice squads of the Seahawks and Jacksonville Jaguars before being promoted to the Jaguars' active roster, where he went on to play in four games with one start
- » As a rookie, played in 16 games with two starts for the Jets. recording 19 tackles (16 solo) and a pass defensed.

2020 SEASON: Signed with Green Bay on Sept. 7 and was inactive for the first three games...At Minnesota (Sept. 13): Inactive (healthy scratch)...Vs. Detroit (Sept. 20): Inactive (healthy scratch)...At New Orleans (Sept. 27): Inactive (healthy scratch).

### PARRY NICKERSON'S NFL REGULAR SEASON DEFENSIVE STATISTICS

							T/	ACKLI	ES			IN	TERC	EPT	ION	8	0.	FU	MB			ST			MI	SC
DATE	TEAM	GP	GS	TK	S	A	TFL	YDS	SK	YDS	QBH	NO	YDS	LG	TD	PD	FF	FR	YDS	TK	S	A	FF	FR	S	Α
2018	Jets	16	2	19	16	3	1	7	0.0	0.0	0	0	0	0	0	1	0	0	0	2	2	0	0	0	0	0
2019	Jaguars	4	1	3	2	1	0	0	0.0	0.0	0	0	0	0	0	0	0	0	0	3	2	1	0	0	0	0
NFL TO	DTALS	20	3	22	18	4	1	7	0.0	0.0	0	0	0	0	0	1	0	0	0	5	4	1	0	0	0	0

## SINGLE-GAME HIGHS: DEFENSIVE

Total Tackles 6 vs. Minnesota Vikings, Oct 21, 2018 Passes Defensed

6 vs. Denver Broncos, Oct 07, 2018 1 vs. Indianapolis Colts, Oct 14, 2018 Tackles For Loss Special Teams Tackles

1 vs. Minnesota Vikings, Oct 21, 2018 2 at Atlanta Falcons, Dec 22, 2019 1 at Oakland Raiders, Dec 15, 2019 ...2 more at 1.

				TAC	KLES			IN	TERCI	PTI	DNS	0.	FUMB		ST		MIS	C		
DATE	OPPONENT	P/S	TK S A	SK YD	S TFL	. YDS	QBH	NO	YDS	LG T	d Pd	FF F	R YDS	TK S	S A F	F FR	S	Α	W/L	SCORE
09/13	at Vikings								INA	CTIV	E								W	43-34
09/20	Lions								INA	CTIV	E								W	42-21
09/27	at Saints								INA	CTIV	E								W	37-30
2020 T	OTALS		000	0.0 0.	0 0	0 0	0	0	0	0	0 0	0	0 0	0 (	) ()	0 0	0	0	3-0	



Ht: 6-7 | Wt: 314 | Born: January 2, 1996 | NFL Games Played/Started: 3/0 | Acquired: FA-19

## AT A GLANCE ...

- » Was inactive for three games for the Packers in 2019 before being placed on injured reserve (elbow) on Dec. 21. Was signed to the active roster from the practice squad on Nov. 26, 2019 after spending the first 11 weeks of the season on the practice squad.
- » Signed by Green Bay as an undrafted free agent on May 3, 2019.
   » Played in 45 games with 32 starts over four seasons (2015-18) at
- Virginia Tech, lining up as a starter at left tackle for two seasons (2016-17) before moving to right tackle for his senior season.

2020 SEASON: Has appeared in all three games, seeing limited action on offense and special teams...At Minnesota (Sept. 13): Made his NFL debut, appearing on seven plays on special teams (field goals and extra points)...Vs. Detroit (Sept. 20): Saw his first NFL action from scrimmage, taking over at LT for David Bakhtiari for the final five plays of the game with the Packers leading, 42-21. Also appeared on six plays on special teams...At New Orleans (Sept. 27): Played seven snaps on special teams.

### YOSH NIJMAN'S NFL REGULAR SEASON STATISTICS

DATE	TEAM	GP	GS
2020	Packers	3	0
NFL TO	TALS	3	0





Ht: 6-3 | Wt: 313 | Born: July 30, 1993 | NFL Games Played/Started: 43/9 | Acquired: FA-16

# AT A GLANCE ...

- » Matched his career-high with 14 games played last season, seeing significant time at center in relief of an injured Corey Linsley in Week 5 at Dallas (55 snaps) and in Week 17 at Detroit (68 snaps).
- » Made a career-best four starts in 2018, opening two games at left guard and two at right guard.
- Played in 12 games with two starts in 2017, opening at LG in Week 4 vs. Chicago and at RG in Week 17 at Detroit.
   Spent the entire 2016 season on Green Bay's practice squad. Was
- » Spent the entire 2016 season on Green Bay's practice squad. Was originally signed by the Packers as an undrafted free agent on June 1, 2016, after participating in Green Bay's rookie orientation camp that May on a tryout basis.
- » Appeared in 44 career games with 26 starts at Duke, closing out his career with 21 consecutive starts at LG.
- » Earned honorable mention All-Atlantic Coast Conference recognition from the Atlantic Coast Sports Media Association and the conference's coaches as a senior in 2015 after helping pave the way for an offense that averaged 192.9 rushing yards per game.

**2020 SEASON:** Has started all three games, opening two at RG and one at LG...Has helped the Packers rank No. 1 in the NFL in scoring (40.7 ppg), yards per play (6.86 avg.), time of possession

(35:54) and giveaways (zero), tied for No. 1 in sacks allowed (two), No. 2 in total offense (459.7 ypg) and rushing offense (171.7 ypg), and No. 3 in yards per carry (5.54 avg)... Part of a line that has allowed just two sacks on the season, tied for the third fewest in franchise history in the first three games (one in 1974 and 2003)... At Minnesota (Sept. 13): Started at LG, appearing on the first 32 snaps of the game before departing in the second quarter due to a shoulder injury, and did not return. Helped the offense rack up 271 total yards in the first half...Vs. Detroit (Sept. 20): Started at RG and played all 73 snaps with the first 65 snaps at RG and the final eight at C in place of an injured Corey Linsley (hand). Helped clear holes for RB Aaron Jones' career-high 168 rushing yards and two TDs on 18 carries (9.3 avg.) as Jones finished with a career-best 236 yards from scrimmage, the third most in a game in franchise history. Part of an offense that racked up 259 yards rushing on 35 attempts (7.4 avg.), the top yardage total by Green Bay since Dec. 28, 2003, vs. Denver (262 yards on 34 carries). Also was part of a line that allowed just one sack of Rodgers on the afternoon...At New the first team in NFL history to score 35-plus points with no turnovers in each of the first three games of the season. Protected Rodgers as he connected on 21 of 32 passes for 283 yards and three TDs for a 124.9 rating.

### LUCAS PATRICK'S NFL REGULAR SEASON STATISTICS

DATE TEAM	GP	GS
2017 Packers	12	2
2018 Packers	14	4
2019 Packers	14	0
2020 Packers	3	3
NFL TOTALS		

LUCA	AS PATRIC	CK'S NFL	. POS	TSEASON STATISTICS
DATE	TEAM	GP	GS	
2019	Packers	2	0	
NFL TO	DTALS	2	0	



 $\bigcirc$ 

Ht: 6-3 | Wt: 238 | Born: September 7, 1995 | Acquired: FA-19

2020 SEASON: Inactive for Weeks 1-3 (groin).

# AT A GLANCE ...

- » Spent the entire 2019 season on the Packers' practice squad after originally signing with Green Bay as an undrafted free agent on May 3, 2019.
- » Played in 41 games with 22 starts over four seasons at Arkansas (2014, 2016-18), seeing action at linebacker and at defensive end. Totaled 105 tackles (54 solo), 18½ tackles for a loss, 7½ sacks, 16 QB hurries, four forced fumbles, two fumble recoveries and two passes defensed.
- » Attended Dillard High School in Fort Lauderdale, Fla., where he registered 83 tackles, 34 tackles for a loss, 25 sacks and four forced fumbles as a senior in 2013. Saw time at cornerback, safety, LB and DE for the Panthers.
- » His cousin, Darius Butler, played defensive back in the NFL for nine seasons with the New England Patriots (2009-10), Carolina Panthers (2011) and Indianapolis Colts (2012-17).

				TACK	LES			INT	ERCE	PTI	DNS	0.1	UMB		ST		MI	SC		
DATE	OPPONENT	P/S	TK S A	SK YDS	TFL	YDS	QBH	NO Y	YDS I	lg t	d pd	FF F	R YDS	TK	S A I	FF FF	R S	Α	W/L	SCORE
09/13	at Vikings						G	AME	INAC	TIVE	/INJL	JRY							W	43-34
09/20	Lions						G	AME	INAC	TIVE	/INJL	JRY							W	42-21
09/27	at Saints						G	AME	INAC	TIVE	/INJL	JRY							W	37-30
2020 T	OTALS		000	0.0 0.0	0 (	0	0	0	0	0	0 0	0	0 0	0	0 0	0	0 0	0	3-0	



Ht: 5-11 | Wt: 186 | Born: December 28, 1993 | NFL Games Played/Started: 21/4 | Acquired: FA-18

# AT A GLANCE ...

- » Set career highs in 2019 in games played (13), starts (four), total tackles (30), solo tackles (23) and passes defensed (one). Also tied for the team lead with a career-best nine tackles on special teams.
- » After being released by the Kansas City Chiefs following the 2018 training camp, spent Weeks 2-9 on the Packers' practice squad before being elevated to Green Bay's active roster, where he would go on to play in five games before being placed on injured reserve (shoulder) on Dec. 22, 2018.
  » Spent his entire rookie season (knee) and the first eight games of
- » Spent his entire rookie season (knee) and the first eight games of his second season (ankle) on injured reserve. After being released by the San Francisco 49ers on Oct. 31, 2017, was signed to the Kansas City Chief's practice squad on Nov. 9, 2017, where he would finish the season.
- » Was selected by the San Francisco 49ers in the third round of the 2016 NFL Draft with the No. 68 overall pick.
- Played in 27 games with seven starts in three seasons (2013-15) at Mississippi State, totaling 99 tackles (69 solo), 5½ tackles for a loss, five INTs and 13 passes defensed. Missed the second half of his senior season with a knee injury.

2020 SEASON: Has played in all three games, logging six tackles (five solo), one quarterback hit, one pass defensed and two special teams tackles...At Minnesota (Sept. 13): Appeared on 24 plays on defense and 18 plays on special teams, logging two tackles (both solo) on defense. Also posted one assisted special teams tackle...Vs. Detroit (Sept. 20): Played on 12 snaps on defense and 23 snaps on special teams, finishing with one solo tackle, one quarterback hit and one pass defensed...At New Orleans (Sept. 27): Played on 32 snaps on defense and 24 snaps on special teams, logging three tackles (two solo) and one special teams tackle.

### WILL REDMOND'S NFL REGULAR SEASON DEFENSIVE STATISTICS

							T/	ACKLI	ES			IN	TERC	EPT	ION	<mark>\$</mark>	0.	FU	MB			ST			MI	SC
DATE	TEAM	GP	GS	ΤK	S	Α	TFL	YDS	SK	YDS	QBH	NO	YDS	LG	TD	PD	FF	FR	YDS	ΤK	S	Α	FF	FR	S	Α
2018	Packers	5	0	0	0	0	0	0	0.0	0.0	0	0	0	0	0	0	0	0	0	1	1	0	0	0	0	0
2019	Packers	13	4	30	23	7	1	2	0.0	0.0	0	0	0	0	0	1	0	0	0	8	6	2	0	0	0	0
2020	Packers	3	0	6	5	1	0	0	0.0	0.0	1	0	0	0	0	1	0	0	0	2	1	1	0	0	0	0
NFL T	OTALS	21	4	36	28	8	1	2	0.0	0.0	1	0	0	0	0	2	0	0	0	11	8	3	0	0	0	0

#### WILL REDMOND'S NFL POSTSEASON DEFENSIVE STATISTICS

					_	Т	ACKL	ES			IN	ITERC	EPT	ION	S	0	. FU	MB			ST			MI	SC
DATE TEAM	GP	GS	TK	S	A	TFL	YDS	SK	YDS	QBH	NO	YDS	LG	TD	PD	FF	FR	YDS	ΤK	S	Α	FF	FR	S	Α
2019 Packers	2	0	1	1	0	0	0	0.0	0.0	0	0	0	0	0	0	0	0	0	1	1	0	0	0	0	0
NFL TOTALS	2	0	1	1	0	0	0	0.0	0.0	0	0	0	0	0	0	0	0	0	1	1	0	0	0	0	0

#### SINGLE-GAME HIGHS: DEFENSIVE

Total Tackles	8 vs. Oakland Raiders, Oct 20, 2019
	8 vs. Philadelphia Eagles, Sep 26, 2019
Passes Defensed	1 vs. Detroit Lions, Sep 20, 2020
	1 vs. Detroit Lions, Oct 14, 2019

Tackles For Loss Special Teams Tackles 1 at Dallas Cowboys, Oct 06, 2019 3 at Los Angeles Chargers, Nov 03, 2019 3 at Dallas Cowboys, Oct 06, 2019

		T	ACKI	LES			INT	TERC	EPT	IONS	8	0.	FUMB			ST		MI	SC		
DATE OPPONENT	P/S	TK S A SK	YDS	TFL	YDS	QBH	NO	YDS	LG	TD F	PD	FF	FR YD	S 1	K S	A F	F FR	S	A	W/L	SCORE
09/13 at Vikings	Р	2200.0	0.0	0	0	0	0	0	0	0	0	0	0	0	10	1	0 0	0	0	W	43-34
09/20 Lions	Р	1 1 0 0.0	0.0	0	0	1	0	0	0	0	1	0	0	0	00	0	0 0	0	0	W	42-21
09/27 at Saints	Р	3 2 1 0.0	0.0	0	0	0	0	0	0	0	0	0	0	0	11	0	0 0	0	0	W	37-30
2020 TOTALS	3-0	6510.0	0.0	0	0	1	0	0	0	0	1	0	0	0	21	1	0 0	0	0	3-0	



 $(\mathbf{C})$ 

Ht: 6-2 | Wt: 225 | Born: December 2, 1983 | NFL Games Played/Started: 184/177 | Acquired: D1-05

# AT A GLANCE ...

- » Ranks No. 1 in NFL history (min. 1,500 attempts) in career passer rating (103.0), interception percentage (1.36) and TD/INT ratio (4.44, 373/84).
- » Has been selected to the Pro Bowl in eight of the last 11 seasons (2009, 2011-12, 2014-16, 2018-19).
- Set an NEL single-season record in 2018 with his interception percentage of 0.34 (two INTs on 597 attempts), besting the previous mark held by Chiefs QB Damon Huard (0.41 in 2006). Also set a league record in 2018 for consecutive passing attempts without an INT (402).
- » Has posted eight seasons (2009, 2011-12, 2014-16, 2018-19) with 500-plus passing attempts and fewer than 10 INTs, the most in NFL history ahead of Patriots QB Tom Brady (six) and Falcons QB Matt Ryan (three).
- Has been named the NFL's Most Valuable Player by *The Associated Press* twice in his career (2011, 2014), one of only eight players in league history to win the award multiple times.
- » Is one of only three QBs in NFL history with 40,000-plus passing yards and 3,000-plus rushing yards (Fran Tarkenton, John Elway).
- In 177 career regular-season starts (since 2008), has posted 61 games with 300-plus passing yards (No. 5 in the NFL over that span), 110 without an interception (No. 1, min. 15 attempts) and 95 with a 100-plus passer rating (No. 2).
- So win's 100-pixple basis rating (no. 2). In the franchise record books, holds seven of the top eight singleseason marks for passer rating (2009-14, 2016), stor of the top six for passing 105 (2011-12, 2014, 2016) six of the top seven for completion percentage (2010-14, 2016) and five of the top seven for passing varids (2009, 2011), 2014, 2016), 2018).
- » In 2011, set an NFL single-season record with a 122.5 passer rating and set franchise records for TD passes (45), passing yards (4,643), completion percentage (68.3), yards per attempt (9.25) and 300-yard games (eight, matched in 2014).

2020 SEASON: Has started all three games and has completed 71 of 106 passes (67.0 pct.) for 887 yards and nine TDs with no

INTs (121.1 rating)...Ranks tied for No. 3 in the NFL in passing TDs, No. 6 in passing yards and No. 3 in passer rating...Is the first OB in tranchise history to register 875-plus passing yards, nine-plus passing TDs and zero INTs in the first three games of the season, and is just the fourth NFL quarterback to accomplish that feat (Peyton Manning, twice; Tom Brady; Patrick Mahomes, twice)...Has completed five passes of 40-plus yards on the season, the fort No. 3 in the NFL...At Minnesota (Sept. 13): Completed 32 of 44 passes (72.7 pct.) for 364 yards and four TDs with no INTs in a game (vs. Washington; Sept. 15, 2013). Became only the second time in his career that the posted 30-plus completions, 350-plus passing yards, four-plus TDs and no INTs in a game (vs. Washington; Sept. 15, 2013). Became only the second NFL quarterback to hit those marks in a season opener since the 1970 AFL-NFL merger (Andrew Luck, 2016). Connected on four passes of 337 yards and four TDs to WBs Davante Adams, Allen Lazard and Marquez Valdes-Scantling, just the second time since the NFL merger that the Packers have had a WR corps register 20-plus catches for 300-plus yards and four-plus TDs in a game (s. Denverget at 1970 AFL-NFL merger that the Packers have had a WR corps register 20-plus catches for 300-plus yards and four-plus TDs in a single game (s. Denverget 13, 00-plus yards and four-plus TDs in a single game (s. Denverget 14, 20-plus, 25-yarder to Lazard)... **Al New Orleans (Sept. 27**): Posted a 124.9 passer rating, completing 21 of 32 passes (65.6 pct.) for 283 yards and threo TD passes to 15Fs since Nov. 15, 2015

#### **REGULAR SEASON COMPARISON: PASSING - ATLANTA FALCONS**

DATE OPP	W/L	GP/GS	C	ATT	YDS.	AVG.	TD	LG	INT	SK	SKYD	RTG
10/5/08 GB vs. ATL	L	S	25	37	313	8.5	3	44	1	2	9	109.4
11/28/10 GB @ ATL	L	S	26	35	344	9.8	1	35	0	1	3	114.5
10/9/11 GB @ ATL	W	S	26	39	396	10.2	2	70	0	4	27	117.0
12/8/14 GB vs. ATL	W	S	24	36	327	9.1	3	60	0	1	4	123.3
10/30/16 GB @ ATL	L	S	28	38	246	6.5	4	58	0	3	23	125.5
9/17/17 GB @ ATL	L	S	33	50	343	6.9	2	33	1	3	35	90.7
12/9/18 GB vs. ATL	W	S	21	32	196	6.1	2	24	0	4	34	103.1
TOTALS	3/4	7/7	183	267	2,165	8.1	17	70	2	18	135	

#### **POSTSEASON COMPARISON: PASSING - ATLANTA FALCONS**

DATE OPP	W/L G	AP/GS	C	ATT	YDS.	AVG.	TD	LG	INT	SK	SKYD	RTG
1/15/11 GB @ ATL	W	S	31	36	366	10.2	3	34	0	2	20	136.8
1/22/17 GB @ ATL	L	S	27	45	287	6.4	3	34	1	2	19	91.6
TOTALS	1/1	2/2	58	81	653	8.1	6	34	1	4	39	

# AARON RODGERS' NFL REGULAR SEASON PASSING STATISTICS

														_
DATE	TEAM	GP	GS	ATT.	CMP.	PCT.	YDS	AVG.	TD	INT.	LG	SK	LST	RATE
2005	Packers	3	0	16	9	56.3	65	4.1	0	1	16	3	28	39.8
2006	Packers	2	0	15	6	40.0	46	3.1	0	0	16	3	18	48.2
2007	Packers	2	0	28	20	71.4	218	7.8	1	0	43	3	24	106.0
2008	Packers	16	16	536	341	63.6	4,038	7.5	28	13	71t	34	231	93.8
2009	Packers	16	16	541	350	64.7	4,434	8.2	30	7	83t	50	306	103.2
2010	Packers	15	15	475	312	65.7	3,922	8.3	28	11	86t	31	193	101.2
2011	Packers	15	15	502	343	68.3	4,643	9.2	45	6	93t	36	219	122.5
2012	Packers	16	16	552	371	67.2	4,295	7.8	39	8	73	51	293	108.0
2013	Packers	9	9	290	193	66.6	2,536	8.7	17	6	83t	21	117	104.9
2014	Packers	16	16	520	341	65.6	4,381	8.4	38	5	80t	28	174	112.2
2015	Packers	16	16	572	347	60.7	3,821	6.7	31	8	65t	46	314	92.7
2016	Packers	16	16	610	401	65.7	4,428	7.3	40	7	66t	35	246	104.2
2017	Packers	7	7	238	154	64.7	1,675	7.0	16	6	72	22	168	97.2
2018	Packers	16	16	597	372	62.3	4,442	7.4	25	2	75t	49	353	97.6
2019	Packers	16	16	569	353	62.0	4,002	7.0	26	4	74t	36	284	95.4
2020	Packers	3	3	106	71	67.0	887	8.4	9	0	72	2	23	121.1
TOTAL	.S	184	177	6,167	3,984	64.6	47,833	7.8	373	84	93t	450	2,991	102.7

AARON RODGERS' NFL POSTSEASON PASSING STATISTICS

DATE	TEAM	GP	GS	ATT.	CMP.	PCT.	YDS	AVG.	TD	INT.	LG	SK	LST	RATE
2007	Packers	1	0	0	0	0.0	0	0.0	0	0	0	0	0	0.0
2009	Packers	1	1	42	28	66.7	423	10.1	4	1	44	5	19	121.4
2010	Packers	4	4	132	90	68.2	1,094	8.3	9	2	38	8	53	109.8
2011	Packers	1	1	46	26	56.5	264	5.7	2	1	21	4	23	78.5
2012	Packers	2	2	72	49	68.1	531	7.4	3	1	44	4	33	97.6
2013	Packers	1	1	26	17	65.4	177	6.8	1	0	26	4	20	97.8
2014	Packers	2	2	69	43	62.3	494	7.2	4	2	46t	3	26	91.1
2015	Packers	2	2	80	45	56.3	471	5.9	4	1	60	2	15	84.9
2016	Packers	3	3	128	80	62.5	1,004	7.8	9	2	42t	10	79	103.8
2019	Packers	2	2	66	47	71.2	569	8.6	4	2	65	5	38	104.9
TOTAL	.S	19	18	661	425	64.3	5,027	7.6	40	12	65	45	306	100.0

AAR	ON RODG	ERS' NI	FL REG	ULAR SEASON RUSHING STATISTI	cs	
DATE	TEAM	NO.	YDS.	AVG.	LG	TD
2005	Packers	2	7	3.5	8	0
2006	Packers	2	11	5.5	6	0
2007	Packers	7	29	4.1	13	0
2008	Packers	56	207	3.7	21	4
2009	Packers	58	316	5.4	35	5
2010	Packers	64	356	5.6	27	4
2011	Packers	60	257	4.3	25	3
2012	Packers	54	259	4.8	27t	2
2013	Packers	30	120	4.0	18	0
2014	Packers	43	269	6.3	19	2
2015	Packers	58	344	5.9	18	1
2016	Packers	67	369	5.5	23	4
2017	Packers	24	126	5.3	18	0
2018	Packers	43	269	6.3	23	2
2019	Packers	46	183	4.0	17	1
2020	Packers	5	26	5.2	13	0
TOTAL	.S	619	3,148	5.1	35	28

# AARON RODGERS' NFL POSTSEASON RUSHING STATISTICS

DATE	TEAM	NO.	YDS.	AVG.	LG	TD
2007	Packers	0	0	0.0	0	0
2009	Packers	3	13	4.3	13	1
2010	Packers	14	54	3.9	25	2
2011	Packers	7	66	9.4	16	0
2012	Packers	5	40	8.0	17	0
2013	Packers	2	11	5.5	9	0
2014	Packers	4	8	2.0	12	0
2015	Packers	3	20	6.7	19	0
2016	Packers	8	62	7.8	28	0
2019	Packers	6	14	2.3	14	0
TOTAL	.S	52	288	5.5	28	3

### SINGLE-GAME HIGHS: QUARTERBACK

Pass Attempts	61 vs. Detroit Lions, Nov 15, 2015 56 vs. Chicago Bears, Oct 20, 2016	Passer Rating	158.3 vs. Oakland Raiders, Oct 20, 2019 155.4 at Cleveland Browns, Oct 25, 2009
Pass Completions	39 vs. Chicago Bears, Oct 20, 2016 37 at New York Jets, Dec 23, 2018	Rush Attempts	12 at Atlanta Falcons, Nov 28, 2010 10 at Detroit Lions, Jan 01, 2017
Yards Passing	480 vs. Washington, Sep 15, 2013 442 at New York Jets, Dec 23, 2018	Rushing Yards	60 at Atlanta Falcons, Oct 30, 2016 57 at Indianapolis Colts, Oct 07, 2012
TD Passes	1 more at 442. 6 vs. Chicago Bears, Nov 09, 2014	Longest Runs	35 vs. Minnesota Vikings, Nov 01, 2009 27t vs. Detroit Lions, Dec 09, 2012
Long Passes	6 at Houston Texans, Oct 14, 2012 93t vs. St. Louis Rams, Oct 16, 2011 86t vs. Miami Dolphins, Oct 17, 2010	Rushing TDs	1 more at 27. 2 at New York Jets, Dec 23, 2018 2 vs. Denver Broncos. Oct 02, 2011
Completion Percentage	86.4 vs. Carolina Panthers, Oct 19, 2014 82.8 at Minnesota Vikings, Oct 27, 2013		· · · · · · · · · · · · · · · · · · ·

#### SINGLE-GAME HIGHS - POSTSEASON: QUARTERBACK

Pass Attempts	46 vs. New York Giants, Jan 15, 2012	Passer Rating	136.8 at Atlanta Falcons, Jan 15, 2011
	45 at Atlanta Falcons, Jan 22, 2017		125.4 vs. Dallas Cowboys, Jan 11, 2015
Pass Completions	31 at San Francisco 49ers, Jan 19, 2020	Rush Attempts	7 vs. New York Giants, Jan 15, 2012
	31 at Atlanta Falcons, Jan 15, 2011		7 at Chicago Bears, Jan 23, 2011
Yards Passing	423 at Arizona Cardinals, Jan 10, 2010	Rushing Yards	66 vs. New York Giants, Jan 15, 2012
	366 at Atlanta Falcons, Jan 15, 2011		46 at Atlanta Falcons, Jan 22, 2017
TD Passes	4 vs. New York Giants, Jan 08, 2017	Longest Runs	28 at Atlanta Falcons, Jan 22, 2017
	4 at Arizona Cardinals, Jan 10, 2010		25 at Chicago Bears, Jan 23, 2011
Long Passes	65 at San Francisco 49ers, Jan 19, 2020	Rushing TDs	1 at Chicago Bears, Jan 23, 2011
	60 at Arizona Cardinals, Jan 16, 2016		1 at Atlanta Falcons, Jan 15, 2011
Completion Percentage	86.1 at Atlanta Falcons, Jan 15, 2011		1 more at 1.
	79.5 at San Francisco 49ers, Jan 19, 2020		

## **300-YARD PASSING GAMES (61): REGULAR SEASON**

300-TAI	KD PASSING G	AWES (61): REGULAR	SEASUN			
DATE	TEAM	NO.	YDS.	AVG.	LG	TD
09/14/08	at Lions	24	328	13.7	62	3
10/05/08	FALCONS	25	313	12.5	44t	3
11/02/08	at Titans	22	314	14.3	52	1
12/28/08	LIONS	21	308	14.7	71t	3
10/05/09	at Vikings	26	384	14.8	62t	2
10/18/09	LIONS	29	358	12.3	47t	2
11/22/09	49ERS	32	344	10.8	64t	2
11/26/09	at Lions	28	348	12.4	68	3
12/20/09	at Steelers	26	383	14.7	83t	3
09/27/10	at Bears	34	316	9.3	28	1
10/17/10	DOLPHINS	18	313	17.4	86t	1
11/21/10	at Vikings	22	301	13.7	47	4
11/28/10	at Falcons	26	344	13.2	35	1
12/26/10	GIANTS	25	404	16.2	80t	4
09/08/11	SAINTS	27	312	11.6	36	3
09/18/11	at Panthers	19	308	16.2	84t	2
10/02/11	BRONCOS	29	408	14.1	61	4
10/09/11	at Falcons	26	396	15.2	70t	2
10/16/11	RAMS	18	316	17.6	93t	3
10/23/11	at Vikings	24	335	14.0	79t	3
11/24/11	at Lions	22	307	14.0	65t	2
12/04/11	at Giants	28	369	13.2	33	4
09/09/12	49ERS	30	303	10.1	49	4
		30				4
09/30/12 10/14/12	SAINTS		319	10.3	20	
	at Texans	24	338	14.1	48t	6
10/21/12	at Rams TITANS	30	342	11.4	52	3
12/23/12		27	342	12.7	34	3
12/30/12	at Vikings	28	365	13.0	73	4
09/08/13	at 49ers	21	333	15.9	38	3
09/15/13	WASHINGTON	34	480	14.1	57	4
10/13/13	at Ravens	17	315	18.5	64t	1
12/29/13	at Bears	25	318	12.7	48t	2
09/14/14	JETS	25	346	13.8	80t	3
09/28/14	at Bears	22	302	13.7	46	4
10/26/14	at Saints	28	418	14.9	70t	1
11/09/14	BEARS	18	315	17.5	73t	6
11/16/14	EAGLES	22	341	15.5	64	3
11/30/14	PATRIOTS	24	368	15.3	45t	2
12/08/14	FALCONS	24	327	13.6	60t	3
12/21/14	at Buccaneers	31	318	10.3	30	1
09/28/15	CHIEFS	24	333	13.9	52	5
11/08/15	at Panthers	25	369	14.8	53t	4
11/15/15	LIONS	35	333	9.5	32	2
10/20/16	BEARS	39	326	8.4	25	3
11/13/16	at Titans	31	371	12.0	46	2
11/20/16	at Washington	26	351	13.5	47	3
11/28/16	at Eagles	30	313	10.4	50	2
12/24/16	VIKINGS	28	347	12.4	48	4
01/01/17	at Lions	27	300	11.1	39	4
09/10/17	SEAHAWKS	28	311	11.1	32t	1
09/17/17	at Falcons	33	343	10.4	33t	2
09/24/17	BENGALS	28	313	11.2	72	3
10/07/18	at Lions	32	442	13.8	54	3
10/15/18	49ERS	25	425	17.0	60	2

11/15/18	at Seahawks	21	332	15.8	57	2
12/23/18	at Jets	37	442	11.9	49t	2
09/26/19	EAGLES	34	422	12.4	58	2
10/20/19	RAIDERS	25	429	17.2	74t	5
10/27/19	at Chiefs	23	305	13.3	67t	3
12/29/19	at Lions	27	323	12.0	33	2
09/13/20	at Vikings	32	364	11.4	45t	4

### **300-YARD PASSING GAMES (7): POSTSEASON**

		· · /				
DATE	TEAM	NO.	YDS.	AVG.	LG	TD
01/10/10	at Cardinals	28	423	15.1	44	4
01/15/11	at Falcons	31	366	11.8	34	3
02/06/11	STEELERS	24	304	12.7	38	3
01/11/15	COWBOYS	24	316	13.2	46t	3
01/08/17	GIANTS	25	362	14.5	42t	4
01/15/17	at Cowboys	28	355	12.7	35	2
01/19/20	at 49ers	31	326	10.5	65	2

							P	ASSIN	G					F	RUSHI	NG			
DATE	OPPONENT	P/S	ATT	CMP	YDS	PCT	Y/A	Y/C	TD	INT	LG	SK/YD	RATE	ATT	YDS	LG	TD	W/L	SCORE
09/13	at Vikings	S	44	32	364	72.7	8.3	11.4	4	0	45t	0/0	127.5	1	2	2	0	W	43-34
09/20	Lions	S	30	18	240	60.0	8.0	13.3	2	0	41	1/11	107.6	2	12	8	0	W	42-21
09/27	at Saints	S	32	21	283	65.6	8.8	13.5	3	0	72	1/12	124.9	2	12	13	0	W	37-30
2020 T	OTALS	3-3	106	71	887	67.0	8.4	12.5	9	0	72	2/23	121.1	5	26	13	0	3-0	



Ht: 6-4 | Wt: 307 | Born: August 8, 1997 | NFL Games Played/Started: 3/0 | Acquired: D6a-20

# AT A GLANCE ...

- » Earned first-team All-Big Ten honors from the conference's coaches as both a junior and a senior, also taking home first-team recognition from the media as a senior in 2019.
- » Was a two-time recipient (2018-19) of the Hugh R. Radar Award as the University of Michigan's top offensive lineman and was named to the watch list for the Outland Trophy in 2019.
- » Appeared in 32 career games with 25 starts for the Wolverines, opening 24 contests at left tackle and one at right tackle.
- Was drafted by the Packers with the first of three choices in the sixth round (No. 182 overall), the first of three choices in the sixth round (No. 182 overall), the first of Michigan since G Joe O'Donnell in 1963 (third round, No. 40 overall).
- » Attended St. Joseph's Preparatory School in Philadelphia, Pa., where he helped the Hawks win two straight PIAA Class AAAA state titles.
- » Father, Jon, was an All-Big Ten selection at Michigan in 1995 and went on to play 14 seasons in the NFL as an offensive tackle with the Houston Oilers/Tennessee Titans (1996-99), Philadelphia Eagles (2000-08) and San Diego Chargers (2009).

#### **CAREER HIGHLIGHTS**

- Selected by the Packers with the first of three choices in the sixth round (No. 192 overall), a pick that was acquired from the Las Vegas Raiders in 2019 for WR Trevor Davis.
- Became the first offensive lineman selected by the Packers out of the University of Michigan since G Joe O'Donnell in 1963 (third round, No. 40 overall).
- » Appeared in 32 career games with 25 starts for the Wolverines, opening 24 contests at left tackle and one at

#### right tackle.

- » Earned first-team All-Big Ten honors from the conference's coaches as both a junior and a senior, also taking home firstteam recognition from the media as a senior in 2019.
- team recognition from the media as a senior in 2019.
   Was a two-time recipient (2018-19) of the Hugh R. Radar Award as the University of Michigan's top offensive lineman and was named to the watch list for the Outland Trophy in 2019.
- » Started in a bowl game in each of his final three seasons with the Wolverines.
- Helped protect QB Shea Patterson in 2019 as he threw for 3,061 yards and 23 TDs on the season, the second-most passing yards in a season in school history.
- » As a junior in 2018, earned second-team All-Big Ten recognition from the media.
- Appeared in eight games with one start as a sophomore in 2017 after sitting out his redshirt freshman season in 2016 due to iniury.
- due to injury. » Attended St. Joseph's Preparatory School in Philadelphia, Pa., where he helped the Hawks win two straight PIAA Class AAAA state titles.
- » Earned his degree in sociology.

2020 SEASON: Has played in all three games, seeing time on offense and special teams...At Minnesota (Sept. 13): Made his NFL debut, entering the game at RG early in the fourth quarter in place of an injured Lane Taylor (knee) and appearing on the final 15 snaps of the game at RG with starter Lucas Patrick moving to C in place of an injured Corey Linsley (hand). Also appeared on six plays on special teams...At New Orleans (Sept. 27): Played seven snaps on special teams...At New Orleans (Sept. 27): Played seven snaps on special teams...At New Orleans (Sept. 27): Played seven snaps on special teams...At New Orleans (Sept. 27): Played seven snaps on special teams...

JON	RUNYAN	'S NFL RE	EGUL/	AR SEASON STATISTICS
DATE	TEAM	GP	GS	
2020	Packers	3	0	
NFL TO	TALS	3	0	



Ht: 5-11 | Wt: 198 | Born: July 30, 1997 | NFL Games Played/Started: 17/17 | Acquired: D1b-19

# AT A GLANCE ...

- » Earned PFWA All-Rookie team honors in 2019 after starting all 14 games he appeared in and recording 61 tackles (41 solo), a tackle for a loss, a team-high two forced fumbles, two interceptions (tied for No. 2 on the team), seven passes defensed, a OB hit and two OB pressures.
- » Was the only NFL rookie to register multiple INTs and multiple forced fumbles in 2019 (according to Sportradar).
- » Became the first rookie safety to start for the Packers in Week 1 since Morgan Burnett in 2010.
- » Earned All-Big Ten honors from media and coaches in each of his final two seasons at Maryland, being named honorable mention in 2017 and second team in 2018.
- » Started all 36 games over his final three seasons with the Terrapins.
- Became the first defensive player from Maryland to be chosen in the first round since LB Shawne Merriman was picked No. 12 overall by the San Diego Chargers in 2005.

2020 SEASON: Started all three contests and is tied for No. 2 on the team with 10 solo tackles...At Minnesota (Sept. 13): Started the season opener for the second straight year and played in 46 defensive snaps and five on special teams, finishing tied for No. 3 on the team with five tackles (three solo)...Vs. Detroit (Sept. 20): Played in 54 of the 59 defensive snaps, posting four tackles (two solo)...At New Orleans (Sept. 27): Saw action on all 61 snaps and finished with seven tackles, including ranking No. 2 on the team with five solo tackles.

### DARNELL SAVAGE'S NFL REGULAR SEASON DEFENSIVE STATISTICS

				TACKLES					IN	TERC	EPT	ION	S	0.	FU	MB			ST	ſ		MI	SC		
DATE	TEAM	GP G	S TK	S	Α	TFL	YDS	SK	YDS	QBH	NO	YDS	LG	TD	PD	FF	FR	YDS	ΤK	S	Α	FF	FR	S	Α
2019	Packers	14 1	4 61	41	20	1	2	0.0	0.0	1	2	37	28	0	7	2	0	0	0	0	0	0	0	0	0
2020	Packers	3	3 16	10	6	0	0	0.0	0.0	0	0	0	0	0	0	0	0	0	0	0	0	0	0	0	0
NFL T	OTALS	17 1	7 77	51	26	1	2	0.0	0.0	1	2	37	28	0	7	2	0	0	0	0	0	0	0	0	0

### DARNELL SAVAGE'S NFL POSTSEASON DEFENSIVE STATISTICS

					TACKLES						ITERC						MB			ST			MI	SC		
DATE	TEAM	GP (	GS 1	ΓK	S	A	TFL	YDS	SK	YDS	QBH	NO	YDS	LG	TD	PD	FF	FR	YDS	TK	S	Α	FF	FR	S	Α
2019	Packers	2	2	12	9	3	1	4	0.0	0.0	0	0	0	0	0	0	0	0	0	0	0	0	0	0	0	0
NFL TO	TALS	2	2 1	12	9	3	1	4	0.0	0.0	0	0	0	0	0	0	0	0	0	0	0	0	0	0	0	0

#### SINGLE-GAME HIGHS: DEFENSIVE

Total Tackles	7 at New Orleans Saints, Sep 27, 2020 7 vs. Carolina Panthers, Nov 10, 2019 2 more at 7.
Passes Defensed	2 vs. Minnesota Vikings, Sep 15, 2019 1 vs. Chicago Bears, Dec 15, 2019 4 more at 1.
Forced Fumbles	1 vs. Washington, Dec 08, 2019 1 vs. Minnesota Vikings, Sep 15, 2019

Tackles For Loss Interceptions

Interception Return Yards

1 at Detroit Lions, Dec 29, 2019 1 at New York Giants, Dec 01, 2019 1 vs. Denver Broncos, Sep 22, 2019 28 at New York Giants, Dec 01, 2019 9 vs. Chicago Bears, Dec 15, 2019

									IN	TERC	EPT	ION	S	0.	FUME	3	8	T		MIS	SC			
DATE	OPPONENT	P/S	TK	S	A SK	YDS	TFL	YDS	QBH	NO	YDS	LG	TD	PD	FF I	FR YD	S	TK S A	\ FF	FR	S	A	W/L	SCORE
09/13	at Vikings																							43-34
09/20	Lions	S	4	2	2 0.0	0.0	0	0	0	0	0	0	0	0	0	0	0	000	) (	0	0	0	W	42-21
09/27	at Saints	S									0			-										37-30
2020 T	OTALS	3-3	16	10	6 0.0	0.0	0	0	0	0	0	0	0	0	0	0	0	000	) (	0	0	0	3-0	





Ht: 6-6 | Wt: 208 | Born: October 30, 1995 | NFL Games Played/Started: 35/0 | Acquired: D5b-18

# AT A GLANCE ...

- » Was tied for No. 9 in the NFL last season with 29 punts placed inside the 20, the most by a Packer since P Tim Masthay posted 30 in 2012.
- » Averaged 44.7 yards per punt as a rookie in 2018, the third-best single-season mark (min. 35 punts) in team history behind only Masthay (45.6 in 2011) and Craig Hentrich (45.0 in 1997).
- » Became the first punter in team history to register a punt of 58-plus yards in each of his first three NFL games and was the first NFL punter to do so since Redskins P Tress Way in 2014.
- » Holds University of Alabama records for career punting yards (11,074), attempts (243) and average yards per punt (45.6).
- (11,074), attempts (243) and average yards per punt (45.6).
   » Selected to an All-America team in three of his four seasons at Alabama, earning first-team honors in 2014 and second-team recognition in 2016 and 2017.
- » Ranked No. 3 in the nation and No. 2 in the SEC with an average of 47.2 yards per punt as a junior in 2016.
- » Was one of four punters chosen in the 2018 NFL Draft, marking the most selected in one draft since four were picked in 1999. Became the first punter drafted out of Alabama since the N.Y. Giants selected Bryne Diehl in 1995 in the seventh round (No. 225 overall).

2020 SEASON: Has appeared in all three games and has posted a 41.2-yard gross average and a 38.4-yard net average on five punts, with four punts inside the 20...At Minnesota (Sept. 13): Punted one time for 40 yards, a third-quarter kick that was downed at the Minnesota 19...Vs. Detroit (Sept. 20): Placed all three of his punts inside the 20 while posting a 42.7-yard gross and net average...At New Orleans (Sept. 27): Recorded one punt late in the second quarter, a kick that traveled 38 yards and was returned 14 yards.

### **REGULAR SEASON COMPARISON: PUNTING - ATLANTA FALCONS**

DATE OPP	W/L GP/GS	NO.	YDS.	AVG.	TB	120	LG
12/9/18 GB vs. ATL	W P	4	169	42.3	0	0	57
TOTALS	1/0 1/0	4	169	42.3	0	0	57

JK S	COTT'S I	NFL R	REGULA	R SEASO	ON PUN	TING ST	FATIST	ICS					
						OPP.		NET					
DATE	TEAM	GP	NO.	YDS.	AVG.	RET.	YDS.	YDS.	AVG.	TB	IN20	LG	BK
2018	Packers	16	71	3,176	44.7	20	206	2,790	38.8	9	19	67	1
2019	Packers	16	77	3,386	44.0	26	233	3,073	39.9	4	29	66	0
2020	Packers	3	5	206	41.2	1	14	192	38.4	0	4	54	0
NFL T	DTALS	35	153	6,768	44.2	47	453	6,055	39.3	13	52	67	1

# JK SCOTT'S NFL POSTSEASON PUNTING STATISTICS

DATE	TEAM	GP	NO.	YDS.	AVG.	OPP. Ret.	YDS.	NET YDS.	AVG.	тв	IN20	LG	вк
2019	Packers	2	8	345	43.1	2	36	309	38.6	0	2	62	0
NFL T	OTALS	2	8	345	43.1	2	36	309	38.6	0	2	62	0

### SINGLE-GAME HIGHS: PUNTER

Punts	9 at Chicago Bears, Sep 05, 2019	Longest Punts	67 at Seattle Seahawks, Nov 15, 2018
	8 vs. Minnesota Vikings, Sep 15, 2019		66 vs. Denver Broncos, Sep 22, 2019
Gross Punting Yards	428 at Chicago Bears, Sep 05, 2019	Inside the 20	5 at Chicago Bears, Sep 05, 2019
	381 vs. Minnesota Vikings, Sep 15, 2019		3 vs. Detroit Lions, Sep 20, 2020
Gross Punting Avg	55.3 vs. Oakland Raiders, Oct 20, 2019		2 more at 3.
	53.0 vs. Denver Broncos, Sep 22, 2019	Pass Attempts	1 at Washington, Sep 23, 2018
Net Punting Yards	392 at Chicago Bears, Sep 05, 2019	Special Teams Tackles	1 at New York Jets, Dec 23, 2018
	336 vs. Minnesota Vikings, Sep 15, 2019		1 at Chicago Bears, Dec 16, 2018
Net Punting Avg	51.7 vs. Detroit Lions, Oct 14, 2019		
	47.3 vs. Denver Broncos, Sep 22, 2019		

						OPP.		NET							
DATE	OPPONENT		NO.	YDS.	AVG.	RET.	YDS.	YDS.	AVG	TB	IN20	LG	BK	W/L	SCORE
09/13	at Vikings	Р	1	40	40.0	0	0	40	40.0	0	1	40	0	W	43-34
09/20	Lions	Р	3	128	42.7	0	0	128	42.7	0	3	54	0	W	42-21
09/27	at Saints	Р	1	38	38.0	1	14	24	24.0	0	0	38	0	W	37-30
2020 T	OTALS	3	5	206	41.2	1	14	192	38.4	0	4	54	0	3-0	



Ht: 6-2 | Wt: 202 | Born: September 11, 1997 | NFL Games Played/Started: 6/0 | Acquired: D7a-20

# AT A GLANCE ...

- » Saw action in 46 games with 12 starts in four seasons at TCU and posted 88 tackles (58 solo), two tackles for a loss, a sack, two interceptions, a fumble recovery, two forced fumbles and 12 passes defensed
- » As a senior in 2019, started all 10 games he played in and ranked No. 4 on the team with 44 tackles (29 solo) and No. 3 with eight passes defensed.
- » Registered a 98-yard interception return for a touchdown at Oklahoma in 2019, 1 yard shy of the school record.
- Played in 11 games with two starts as a junior and totaled 38 tackles (25 solo), an INT and four passes defensed as part of a defense that led the Big 12 in total defense (338.2 ypg) for the second consecutive season.
- » Appeared in 25 games as a freshman and sophomore, contributing primarily on special teams.
- » Selected by the Packers in the seventh round (No. 236 overall) of the 2020 NFL Draft, marking the 19th player from TCU drafted by Green Bay and the second consecutive year that the Packers drafted a Horned Frogs player in the seventh round (LB Ty Summers, No. 226 overall).

#### CAREER HIGHLIGHTS

» Selected by the Packers in the seventh round (No. 236 overall) of the 2020 NFL Draft, marking the 19th player from

- TCU drafted by Green Bay and the second consecutive year that the Packers drafted a player from the school in the seventh round (LB Ty Summers, No. 226 overall). Prior to the last two years, the last time Green Bay drafted a Horned Frog defender was in 1986 (LB Gary Spann, 10th round, No. 263 overall). Saw action in 46 games with 12 starts in four seasons at TCU and posted 88 tackles (58 solo), two tackles for a loss, a sack, two interceptions, a fumble recovery, two forced fumbles and 12 passes fumbles and 12 passes defensed.
- As a senior, started all 10 games he played in and ranked No. 4 on the team with 44 tackles (29 solo) and No. 3 with seven passes defensed.
- Registered a 98-yard interception return for a touchdown at Oklahoma in 2019, 1 yard shy of the school record.
- Played in 11 games with two starts as a junior and totaled 38 tackles (25 solo), an interception and four passes defensed as part of a defense that led the Big 12 in total defense
- (338.2 yo) for the second consecutive season. Appeared in 25 games as a freshman and sophomore, contributing mostly on special teams. Earned first-team all-district honors and all-state honorable
- 33 mention as a junior and as a senior at Summit High School in Arlington, Texas.
- Maiored in communications

2020 SEASON: at Minnesota (Sept. 13): Played in first NFL game, seeing action on defense (three snaps) and special teams (six snaps).

27 2020

#### VERNON SCOTT'S NFL REGULAR SEASON DEFENSIVE STATISTICS

					TACKLESSATFLYDSSKYDSQBH20111.01.01							IN	ITERC	EPT	ION	<mark>\$</mark>	0	. FU	MB			ST			MI	SC
DATE	TEAM	GP	GS	ΤK	S	A	TFL	YDS	SK	YDS	QBH	NO	YDS	LG	TD	PD	FF	FR								
2020	Packers	6	0	2	2	0	1	1	1.0	1.0	1	0	0	0	0	0	0	0	0	2	2	0	0	0	0	0
NFL TO	DTALS	6	0	2	2	0	1	1	1.0	1.0	1	0	0	0	0	0	0	0	0	2	2	0	0	0	0	0

### SINGLE-GAME HIGHS: DEFENSIVE

Total Tackles         2 vs. Detroit Lions, Sep 20, 2020           Sacks         1.0 vs. Detroit Lions, Sep 20, 2020	Tackles For Loss Special Teams Tackles	1 vs. Detroit Lions, Sep 20, 2020 1 at New Orleans Saints, Sep 27, 2 1 vs. Detroit Lions, Sep 20, 2020
---	---	--

		T	ACKI	LES			INT	TERC	EPT	ION	S	0.	FUN	IB		ST		MIS	C		
DATE OPPONENT	P/S	TK S A SK	YDS	TFL	YDS	QBH	NO	YDS	LG	TD I	PD	FF	FR Y	DS	TK S	a ff	FR	S	Α	W/L	SCORE
09/13 at Vikings	Р	0 0 0 0.0	0.0	0	0	0	0	0	0	0	0	0	0	0	00	0 0	0	0	0	W	43-34
09/20 Lions	Р	2 2 0 1.0	1.0	1	1	1	0	0	0	0	0	0	0	0	11	0 0	0	0	0	W	42-21
09/27 at Saints	Р	0 0 0 0.0	0.0	0	0	0	0	0	0	0	0	0	0	0	11	0 0	0	0	0	W	37-30
2020 TOTALS	3-0	2201.0	1.0	1	1	1	0	0	0	0	0	0	0	0	22	0 0	0	0	0	3-0	



Ht: 5-11 | Wt: 186 | Born: November 1, 1995 | NFL Games Played/Started: 7/0 | Acquired: FA-19

# AT A GLANCE ...

Saw action in six games as a rookie in 2019, primarily on special teams. Had nine kickoff returns for 147 yards (16.3 avg.). Originally signed by Green Bay as an undrafted free agent in May 2019.

Played in 57 games with 36 starts over four seasons at North Dakota State, helping the Bison compile a 54-4 record (.915) from 2015-18 and capture three NCAA Division I national titles (2015, 2017-18). Finished his career ranked No. 2 in NDSU annals with 188 receptions and 2.841 receiving yards (15.1 avg.) and was No. 6 with 20

and 2,841 receiving yards (15.1 avg.) and was No. 6 with 20 receiving TDs.

2020 SEASON: Has appeared in one game...Was signed to the active roster from the practice squad on Sept. 26...At New Orleans (Sept. 27): Made his season debut, appearing on 23 plays on offense.

#### DARRIUS SHEPHERD'S NFL REGULAR SEASON RUSHING/RECEIVING STATISTICS

					REC	EIVING				RUS	SHING		
DATE	TEAM	GP	GS	NO.	YDS.	AVG.	LG	TD	NO.	YDS.	AVG.	LG	TD
2019	Packers	6	0	1	1	1.0	1	0	0	0	0.0	0	0
2020	Packers	1	0	0	0	0.0	0	0	0	0	0.0	0	0
NFL T	OTALS	7	0	1	1	1.0	1	0	0	0	0.0	0	0

### DARRIUS SHEPHERD'S NFL REGULAR SEASON RETURN STATISTICS

			KICKOFF	RETURNS	;				PUNT RETI	JRNS		
DATE	TEAM	RET.	YDS.	AVG.	LG	TD	NO.	FC	YDS.	AVG.	LG	TD
2019	Packers	9	147	16.3	21	0	2	11	-9	-4.5	0	0
2020	Packers	0	0	0.0	0	0	0	0	0	0.0	0	0
NFL T	OTALS	9	147	16.3	21	0	2	11	-9	-4.5	0	0

#### SINGLE-GAME HIGHS: RUSHING/RECEIVING

Receptions Receiving Yards	1 vs. Detroit Lions, Oct 14, 2019	Kickoff Return Yards	87 vs. Detroit Lions, Oct 14, 2019
Longest Receptions	1 vs. Detroit Lions, Oct 14, 2019 1 vs. Detroit Lions, Oct 14, 2019	Longest Kickoff Return	60 vs. Oakland Raiders, Oct 20, 2019 21 vs. Detroit Lions, Oct 14, 2019
All-purpose yards	79 vs. Detroit Lions, Oct 14, 2019 60 vs. Oakland Raiders, Oct 20, 2019		20 vs. Oakland Raiders, Oct 20, 2019 1 more at 20.
Kickoff Returns	5 vs. Detroit Lions, Oct 14, 2019 4 vs. Oakland Raiders, Oct 20, 2019	Fair Catches	3 vs. Philadelphia Eagles, Sep 26, 2019 2 at Kansas City Chiefs, Oct 27, 2019 2 more at 2.
		Punt Returns	1 vs. Detroit Lions, Oct 14, 2019 1 vs. Philadelphia Eagles, Sep 26, 2019
		Miscellaneous Tackles	1 vs. Philadelphia Eagles, Sep 26, 2019

			REC	EIVING				RU	SHING							
DATE OPPONENT	P/S	NO.	YDS.	AVG.	LG	TD	NO.	YDS.	AVG.	LG	TD	W/L	SCORE			
09/13 at Vikings					PR/	ACTICE	SQUAD					W	43-34			
09/20 Lions			PRACTICE SQUAD W PRACTICE SQUAD W													
09/27 at Saints	Р	0	0	0.0	0	0	0	0	0.0	0	0	W	37-30			
2020 TOTALS	1-0	0	0	0.0	0	0	0	0	0.0	0	0	3-0				





Ht: 6-5 | Wt: 265 | Born: November 17, 1992 | NFL Games Played/Started: 83/69 | Acquired: UFA-19 (WAS)

# AT A GLANCE ...

- » Was named a Pro Bowl alternate in 2019 in his first season with the Packers after ranking No. 8 in the NFL with a career-best 12 sacks and finishing No. 2 on the team with 29 QB hits and 43 QB pressures.
- In 2019, he joined LB Za'Darius Smith (13½) as the only duo in NFL history with 12-plus sacks each in their first season as teammates.
- Was the only player in the NFL with 25-plus sacks (36.5), five-plus INTs (five) and five-plus forced fumbles (five) from 2015-19.
- » Has never missed a game in his NFL career, appearing in all 81 regular-season contests since 2015.
- Played in 64 games with 50 starts for the Washington Redskins (2015-18), including starts in all 48 games over his final three seasons with the team.
- Played collegiately at Mississippi State from 2011-14. As a senior, earned first-team All-SEC honors from the league's coaches and became the first player in conference history to be named SEC Defensive Lineman of the Week for three consecutive weeks.

2020 SEASON: Started all three games, recording six tackles (three solo), a half-sack, and a QB pressure...Al Minnesota (Sept. 13): Played on 43 defensive snaps but did not record a statistic. Extended streak of never missing an NFL game in his career with his 81 regular-season games played since 2015, tied with Kansas City LB Damien Wilson and New Orleans LB Damario Davis for the most among NFL linebackers...Vs. Detroit (Sept. 20): Played 55 of the possible 59 defensive snaps and recorded three tackles (two solo), a half-sack and a QB hit. With just over three minutes to play in the game, split a sack of QB Matt Stafford with LB Rashan Gary to force a fourth-and-16 the Lions did not convert...At New Orleans (Sept. 27): Saw action on 58 defensive snaps (most for a Green Bay DL or LB) and two special teams plays and tallied three tackles (two solo).

### **REGULAR SEASON COMPARISON: DEFENSIVE - ATLANTA FALCONS**

									TAC	KLES		Ν	<b>AISC</b>	
DATE OPP	W/L	GP/GS	TOT	SOLO	ASST	SACK	YDS.	INT	TFL	PD	QBH	TD	FF	FR
10/11/15 WAS @ ATL	L	Р	2	2	0	0.0	0	0	0	0	0	0	0	0
11/4/18 WAS vs. ATL	L	S	1	1	0	0.0	0	0	0	0	0	0	0	0
TOTALS	0/2	2/1	3	3	0	0.0	0	0	0	0	0	0	0	0

### PRESTON SMITH'S NFL REGULAR SEASON DEFENSIVE STATISTICS

		_					-	0111	-0	_	_		TERO									_		1	
								CKL	-8			IN	TERC	EP I	IUN	S	<u> </u>	FU	<u>MR</u>		_ `	T		M	ISC
DATE	TEAM	GP	GS	TK	S	Α	TFL	YDS	SK	YDS	QBH	NO	YDS	LG	TD	PD	FF	FR	YDS	TK	S /	\ FI	FF	S	Α
2015	Washington	16	2	30	20	10	6	39	8.0	77.0	10	0	0	0	0	4	2	1	0	5	4	ı ·	1 (	0 0	0
2016	Washington	16	16	38	22	16	8	37	4.5	31.5	12	1	22	22	0	3	0	0	0	0	0	) (	ן מ	0 0	0
2017	Washington	16	16	42	31	11	10	48	8.0	40.5	21	2	26	18	0	3	1	1	12	0	0	) (	) (	0 0	0
2018	Washington	16	16	53	30	23	5	26	4.0	32.5	16	1	3	3	0	3	0	1	1	0	0	) (	ן מ	0 0	0
2019	Packers	16	16	75	42	33	11	69	12.0	88.0	29	1	5	5	0	3	1	0	0	0	0	) (	) (	0 0	0
2020	Packers	3	3	6	3	3	0	0	0.5	2.5	1	0	0	0	0	0	0	0	0	0	0	) (	) (	0 0	0
NFL T	DTALS	83	69	244	148	96	40	219	37.0	272.0	89	5	56	22	0	16	4	3	13	5	4	1	1	0 0	0

#### PRESTON SMITH'S NFL POSTSEASON DEFENSIVE STATISTICS

					TACKLES									INTERCEPTIONS							_	MISC				
DATE	TEAM	GP	GS	ΤK	S	A	TFL	YDS	SK	YDS	QBH	NO	YDS	LG	TD	PD	FF	FR	YDS	ΤK	S	Α	FF	FR	S	Α
2015	Washington	1	0	3	2	1	1	5	1.0	5.0	1	0	0	0	0	0	0	0	0	0	0	0	0	0	0	0
2019	Packers	2	2	7	4	3	1	6	2.0	6.0	3	0	0	0	0	0	0	0	0	0	0	0	0	0	0	0
NFL T	OTALS	3	2	10	6	4	2	11	3.0	11.0	4	0	0	0	0	0	0	0	0	0	0	0	0	0	0	0

### SINGLE-GAME HIGHS: DEFENSIVE

Total Tackles	9 vs. Carolina Panthers, Nov 10, 2019	Tackles For Loss	2 vs. Carolina Panthers, Nov 10, 2019
Sacks	9 at Los Angeles Chargers, Nov 03, 2019 3.0 vs. Denver Broncos, Sep 22, 2019		2 vs. Detroit Lions, Oct 14, 2019 7 more at 2.
SACKS	3.0 at Philadelphia Eagles, Dec 26, 2015	Interceptions	1 vs. Minnesota Vikings, Sep 15, 2019
Passes Defensed	1 at Detroit Lions, Dec 29, 2019		1 vs. Houston Texans, Nov 18, 2018
	1 vs. Minnesota Vikings, Sep 15, 2019		3 more at 1.
Freed Freeblac	14 more at 1.	Interception Return Yards	22 vs. Minnesota Vikings, Nov 13, 2016
Forced Fumbles	1 vs. Denver Broncos, Sep 22, 2019	On a sint Taxana Taxidaa	18 vs. Arizona Cardinals, Dec 17, 2017
	1 vs. Denver Broncos, Dec 24, 2017	Special Teams Tackles	1 at Dallas Cowboys, Jan 03, 2016 1 vs. New York Giants. Nov 29, 2015
Fumble Recoveries	1 vs. Dallas Cowboys, Oct 21, 2018		3 more at 1.
	1 vs. Arizona Cardinals, Dec 17, 2017	Special Teams Forced Fumbles	1 vs. Miami Dolphins, Sep 13, 2015
	1 more at 1.		

					T	ACKI	LES			INT	FERC	EPT	ION	S	0.	FUI	MB		S	T		MIS	C		
DATE	OPPONENT	P/S	TK S	S A	SK	YDS	TFL	YDS	QBH	NO	YDS	LG	TD	PD	FF	FR	YDS	TK	S A	FF	FR	S	A	W/L	SCORE
09/13	at Vikings	S	0 0	0 0	0.0	0.0	0	0	0	0	0	0	0	0	0	0	0	0	0 0	0	0	0	0	W	43-34
09/20	Lions	S	32	21	0.5	2.5	0	0	1	0	0	0	0	0	0	0	0	0	0 0	0	0	0	0	W	42-21
09/27	at Saints	S	3 1	12	0.0	0.0	0	0	0	0	0	0	0	0	0	0	0	0	0 0	0	0	0	0	W	37-30
2020 T	OTALS	3-3	63	33	0.5	2.5	0	0	1	0	0	0	0	0	0	0	0	0	0 0	0	0	0	0	3-0	



Ht: 6-4 | Wt: 272 | Born: September 8, 1992 | NFL Games Played/Started: 77/35 | Acquired: UFA-19 (BAL

# AT A GLANCE ....

- » First name is pronounced zuh-DAIR-ee-us.
- Tied for the team lead with two sacks in 2020. Registered a sack in each of the first two games for the first time in his career
- Made his first career Pro Bowl in his first season with the Packers, an injury replacement for Chicago Bears LB Khalil Mack.
- » Posted the most sacks in franchise history by a player in his first Season with the Packers, with his 13% sacks ranking No. 6 in the NFL in 2019 and tying for No. 5 for a single season in team history.
   » Spent the first four seasons of his career in Baltimore, (2015-18),
- helping the Ravens rank in the top five in the league in overall defense (No. 3, 319.4 ypg), run defense (No. 2, 96.8 ypg) and scoring defense (No. 5, 20.5 ppg) over that span.
   Of his 18½ sacks during his time in Baltimore, 12½ of them came
- on third down, the most on the Ravens from 2015-18
- Appeared in all 16 games with eight starts in 2018 and posted 45 tackles (26 solo) and a team-leading 81/2 sacks for a Baltimore defense that finished No. 1 in the NFL in overall defense (292.9
- ypg) and No. 2 in scoring defense (17.9 ppg). According to Sportradar, ranked No. 3 among NFL linebackers with 25 QB hits and was tied for No. 6 in total pressures (sacks/hurries/knockdowns) with 35 in 2018.
- Started all 24 games in his two seasons at Kentucky, recording 120 tackles (50 solo), 14 tackles for a loss, 101/2 sacks, three passes defensed and two fumble recoveries

2020 SEASON: Started all three contests and leads the team with two sacks while also recording eight tackles (six solo), two tackles for a loss (tied for the team lead) and three QB pressures (No. 2 on the team)...Marks the first time in his career he has registered a sack in each of the first two games of the season...At Minnesota (Sept. 13): Started and saw action on 43 snaps on defense, recording two tackles (both solo), a sack, a tackle for a loss and a QB hit. It marked the fourth year in a row he recorded a sack in the season opener. Is one of three players (CHI DT Akiem Hicks and ARI LB Chandler Jones) to register a sack in Week 1 in each of the last four seasons (2017-20). Midway through the first guarter, sacked QB Kirk Cousins on third-and-eight for a loss of 7 gards, forcing a punt. The Packers ensuing drive started on the GB 40-yard line and resulted in a TD to take an eight-point lead ... Vs. Detroit (Sept. 20): Played the second-most snaps (56) for a loss and two QB hits. Took down QB Matt Stafford on second-and-six in the second quarter to force a third-and-16 from the Detroit 1-yard line, and then on third down, tackled RB Adrian Peterson after a 4-yard gain to force a punt. The Packers' ensuing drive resulted in a TD and put Green Bay up, 17-14...At New Orleans (Sept. 27): Played on 56 defensive snaps and seven on special teams, recording two tackles (one solo) and forcing and recovering a fumble of QB Taysom Hill at the GB 43-yard line early in the fourth quarter. The ensuing drive finished off with a field goal to give the Packers a 30-27 lead with just under nine minutes to play.

### **REGULAR SEASON COMPARISON: DEFENSIVE - ATLANTA FALCONS**

									TAC	<b>(LES</b>		I	MISC	
DATE OPP	W/L	GP/GS	TOT	SOLO	ASST	SACK	YDS.	INT	TFL	PD	QBH	TD	FF	FR
12/2/18 BLT @ ATL	W	S	1	1	0	1.0	11	0	1	0	2	0	0	0
TOTALS	1/0	1/1	1	1	0	1.0	11	0	1	0	2	0	0	0

### ZA'DARIUS SMITH'S NFL REGULAR SEASON DEFENSIVE STATISTICS

							тл	CKL				IN	TERC	EDT	10N	\$	0	FU	MR			т			MIS	
DATE	TEAM	GP	GS	TK	S	Δ	TFL	YDS	SK	ZUX	OBH	MO	VIIS	IG		PN	55	_	YDS	ТК		F	E		S	Δ
2015	Ravens	15	0	30	20	10	7	28	5.5	24.5	7	0	0	0	0	1	0	0	0		00	-	0		0	0
2015	Ravens	13	4	20		10	4	16						0	0	4	1	0	0				0			
2010	Ravens	13	4	20			4							0	0	4	4	0	0				0	-	0	-
2017	Ravens	14	4	45	26		10	56				0		0	0	2	4	0	0				0	-	0	-
2018	Packers	16	0 16	45 78		34	19	126		112.5		0		0	0	2	1	0	0				0	-	0	-
2019	Packers	3	3	/0		34	2	120	2.0					0	0	0	4	1	0				0	-	o	-
			-	-	-	2	_							-			-	4	-			-		-		
NFL TO	JIALS	77	35	205	121	84	45	209	34.0	246.0	106	0	0	0	0	5	5	1	0	U	0	וי	0	0	0	U

### ZA'DARIUS SMITH'S NFL POSTSEASON DEFENSIVE STATISTICS

_												_													_	
					TACKLES							INTERCEPTIONS						. FU	MB			MISC				
DATE	TEAM	GP	GS	ТΚ	S	A	TFL	YDS	SK	YDS	QBH	NO	YDS	LG	TD	PD	FF	FR	YDS	TK	S	A	FF	FR	S	Α
2018	Ravens	1	1	1	1	0	0	0	0.0	0.0	0	0	0	0	0	0	0	0	0	0	0	0	0	0	0	0
2019	Packers	2	2	9	5	4	1	4	2.0	4.0	3	0	0	0	0	0	0	0	0	0	0	0	0	0	0	0
NFL T	OTALS	3	3	10	6	4	1	4	2.0	4.0	3	0	0	0	0	0	0	0	0	0	0	0	0	0	0	0

### SINGLE-GAME HIGHS: DEFENSIVE

Total Tackles	10 at Los Angeles Chargers, Nov 03, 2019
	8 at Minnesota Vikings, Dec 23, 2019
Sacks	3.5 at Minnesota Vikings, Dec 23, 2019
	3.0 at Tennessee Titans, Oct 14, 2018
Passes Defensed	1 vs. Cincinnati Bengals, Nov 18, 2018
	1 vs. Pittsburgh Steelers, Nov 04, 2018 3 more at 1.

Forced Fumbles

Fumble Recoveries Tackles For Loss

1 at New Orleans Saints, Sep 27, 2020 1 vs. Washington, Dec 08, 2019 .3 more at 1

1 at New Orleans Saints, Sep 27, 2020 5 at Minnesota Vikings, Dec 23, 2019

3 at Tennessee Titans, Oct 14, 2018

					T	ACKI	.ES			INT	TERC	EPT	ION	S	0.	FU	MB		S	T		MIS	C		
DATE	OPPONENT	P/S	TK	S A	SK	YDS	TFL	YDS	QBH	NO	YDS	LG	TD	PD	FF	FR	YDS	TK	S A	FF	FR	S	A	W/L	SCORE
09/13	at Vikings	S	2	20	1.0	7.0	1	7	1	0	0	0	0	0	0	0	0	0	00	0	0	0	0	W	43-34
09/20	Lions	S	4	31	1.0	10.0	1	10	2	0	0	0	0	0	0	0	0	0	0 0	0	0	0	0	W	42-21
09/27	at Saints	S	2	11	0.0	0.0	0	0	0	0	0	0	0	0	1	1	0	0	0 0	0	0	0	0	W	37-30
2020 T	OTALS	3-3	8	62	2.0	17.0	2	17	3	0	0	0	0	0	1	1	0	0	0 0	0	0	0	0	3-0	



 $\bigcirc$ 

Ht: 6-4 | Wt: 251 | Born: June 26, 1996 | NFL Games Played/Started: 9/1 | Acquired: D3-19

# AT A GLANCE ...

- » Appeared in six games with one start during the regular season in 2019 after spending the first eight games of the season on injured reserve (ankle).
- » Played in both playoff contests with one start and caught a 9-yard TD pass in the NFC Championship Game at San Francisco, becoming just the second rookie tight end in team history (Richard Rodgers) to catch a TD pass in the postseason.
- Selected by the Packers in the bidsetsorial of the 2019 NFL Draft, becoming the highest-drafted tight end by Green Bay since Bubba Franks in 2000 (No. 14 overall).
- » Earned first-team All-America honors from *The Associated Press* in 2018 after setting Texas A&M records for a tight end with 10 receiving TDs and 832 receiving yards.
- » Finished No. 1 in the country among tight ends in receiving TDs and ranked No. 2 in receiving yards (832) and yards per catch (17.3 avg.) in 2018.

2020 SEASON: Has played in all three games, seeing action on offense and special teams, and has three receptions for 36 yards (12.0 avg)...At Minnesota (Sept. 13): Appeared on 12 snaps on offense and 13 on special teams...Vs. Detroit (Sept. 20): Played 16 snaps on offense and 13 on special teams...At New Orleans (Sept. 27): Played 20 snaps and posted the first catches of his career in the regular season, hauling in three passes for 36 yards (12.0 avg.). His first grab came early in the fourth quarter as he made a catch in the flat and took it took the sideline for a 12-yard pickup. Later in the quarter, made a back-shoulder catch for a career-long 23-yard gain to the New Orleans 31 on a scoring drive that would put Green Bay ahead, 37-27.

## JACE STERNBERGER'S NFL REGULAR SEASON RUSHING/RECEIVING STATISTICS

					REC	EIVING				RUS	SHING		
DATE	TEAM	GP	GS	NO.	YDS.	AVG.	LG	TD	NO.	YDS.	AVG.	LG	TD
2019	Packers	6	1	0	0	0.0	0	0	0	0	0.0	0	0
2020	Packers	3	0	3	36	12.0	23	0	0	0	0.0	0	0
NFL T	OTALS	9	1	3	36	12.0	23	0	0	0	0.0	0	0

### JACE STERNBERGER'S NFL POSTSEASON RUSHING/RECEIVING STATISTICS

					REC	EIVING				RUS	SHING		
DATE	TEAM	GP	GS	NO.	YDS.	AVG.	LG	TD	NO.	YDS.	AVG.	LG	TD
2019	Packers	2	1	3	15	5.0	8t	1	0	0	0.0	0	0
NFL TO	OTALS	2	1	3	15	5.0	8t	1	0	0	0.0	0	0

#### SINGLE-GAME HIGHS: RUSHING/RECEIVING

 Receptions
 3 at Ne

 Receiving Yards
 36 at N

 Longest Receptions
 23 at N

 12 at N

3 at New Orleans Saints, Sep 27, 2020 36 at New Orleans Saints, Sep 27, 2020 23 at New Orleans Saints, Sep 27, 2020 12 at New Orleans Saints, Sep 27, 2020 All-purpose yards Special Teams Tackles 36 at New Orleans Saints, Sep 27, 2020 1 vs. Carolina Panthers, Nov 10, 2019

			REC	EIVING				RUS	SHING				
DATE OPPONENT	P/S	NO.	YDS.	AVG.	LG	TD	NO.	YDS.	AVG.	LG	TD	W/L	SCORE
09/13 at Vikings	Р	0	0	0.0	0	0	0	0	0.0	0	0	W	43-34
09/20 Lions	Р	0	0	0.0	0	0	0	0	0.0	0	0	W	42-21
09/27 at Saints	Р	3	36	12.0	23	0	0	0	0.0	0	0	W	37-30
2020 TOTALS	3-0	3	36	12.0	23	0	0	0	0.0	0	0	3-0	



Ht: 5-11 | Wt: 189 | Born: August 7, 1996 | NFL Games Played/Started: 24/2 | Acquired: FA-19

# AT A GLANCE ...

- » Played in all 16 regular-season games for the Packers in 2019, seeing time on defense and special teams, and started one of two playoff games he appeared in.
- In his first season with Green Bay, posted 26 tackles (17 solo), an interception, a forced fumble, a QB hit and eight passes defensed on defense while returning three kickoffs for 48 yards (16.0 avg.) and adding two tackles on special teams.
- Originally entered the NFL as an undrafted free agent with Philadelphia in 2018 and spent the first seven weeks of the 2018 season on the Eagles' practice squad before being promoted to the active roster on Oct. 26, where he would appear in five games with one start.
- » Played in every game for Georgia State from 2014-17, a schoolrecord 49 games, with 44 starts, and earned All-Sun Belt recognition in each of his last three seasons.

2020 SEASON: Has appeared in all three games with one start and has recorded five tackles (three solo), two passes defensed and one interception, which he returned 7 yards for a score...At Minnesota (Sept. 13): Played 36 snaps on defense and 11 snaps on special teams... Posted three tackles (two solo) on defense...Vs. Detroit (Sept. 20): Made the second start of his career and first in a Packer uniform, appearing on 43 defensive snaps and 13 snaps on special teams. Registered one solo tackle, two passes defensed and returned an interception for his first career touchdown, intercepting OB Matthew Stafford's pass intended for WR Danny Amendola at the Detroit 7 and returning it for the score. Became the first Packer with a pick-six since GB Bashaud Breeland vs. Atlanta on Dec. 9, 2018... At New Orleans (Sept. 27): Recorded two tackles (both solo) while playing on 44 and-4 play midway through the fourth quarter, sniffed out a screen pass to drop RB Alvin Kamara for no gain and force a punt.

### CHANDON SULLIVAN'S NFL REGULAR SEASON DEFENSIVE STATISTICS

							TA	CKLE	S			IN	TERC	EPT	ION	S	0.	. FU	MB			ST			MI	SC
DATE	TEAM	GP	GS	TK	S	A	TFL	YDS	SK	YDS	QBH	NO	YDS	LG	TD	PD	FF	FR	YDS	ΤK	S	Α	FF	FR	S	Α
2018	Eagles	5	1	11	7	4	0	0	0.0	0.0	0	0	0	0	0	1	0	0	0	0	0	0	0	0	0	0
2019	Packers	16	0	26	17	9	0	0	0.0	0.0	1	1	7	7	0	8	1	0	0	2	1	1	0	0	0	0
2020	Packers	3	1	5	4	1	0	0	0.0	0.0	0	1	7	7t	1	2	0	0	0	0	0	0	0	0	0	0
NFL TO	DTALS	24	2	42	28	14	0	0	0.0	0.0	1	2	14	7t	1	11	1	0	0	2	1	1	0	0	0	0

#### CHANDON SULLIVAN'S NFL POSTSEASON DEFENSIVE STATISTICS

						_	Т	ACKL	ES			IN	TERC	EPT	ION	<mark>\$</mark>	0.	. FU	MB		_	ST			MI	SC
DATE	TEAM	GP	GS	TK	S	A	TFL	YDS	SK	YDS	QBH	NO	YDS	LG	TD	PD	FF	FR	YDS	TK	S	Α	FF	FR	S	Α
2019	Packers	2	1	1	1	0	0	0	0.0	0.0	0	0	0	0	0	0	0	0	0	0	0	0	0	0	0	0
NFL T	DTALS	2	1	1	1	0	0	0	0.0	0.0	0	0	0	0	0	0	0	0	0	0	0	0	0	0	0	0

#### SINGLE-GAME HIGHS: DEFENSIVE

Total Tackles	6 at New Orleans Saints, Nov 18, 2018 4 at San Francisco 49ers, Nov 24, 2019 2 more at 4.
Passes Defensed	2 vs. Detroit Lions, Sep 20, 2020
	2 at Detroit Lions, Dec 29, 2019
Forced Fumbles	1 vs. Chicago Bears, Dec 15, 2019

#### Interceptions

Interception Return Yards	
Special Teams Tackles	

1 vs. Detroit Lions, Sep 20, 2020 1 at Dallas Cowboys, Oct 06, 2019 7 vs. Detroit Lions, Sep 20, 2020 7 at Dallas Cowboys, Oct 06, 2019 1 at New York Giants, Dec 01, 2019 1 vs. Carolina Panthers, Nov 10, 2019

			TAC	KLES			IN	TERC	EPT	ION	S	0.	FUM	IB		\$1	Γ		MIS	C		
DATE OPPONEN	IT P/S	TK S A	SK YD	S TFL	YDS	QBH	NO	YDS	LG	TD	PD	FF	FR Y	DS	TK S	S A	FF	FR	S	A	W/L	SCORE
09/13 at Vikings	Р	2110	0.0	0 0	) ()	0	0	0	0	0	0	0	0	0	0 (	) ()	0	0	0	0	W	43-34
09/20 Lions	S	1100	0.0	0 0	) ()	0	1	7	7	1	2	0	0	0	0 (	0 0	0	0	0	0	W	42-21
09/27 at Saints	Р	2200	0.0 0	0 0	) ()	0	0	0	0	0	0	0	0	0	0 (	0 0	0	0	0	0	W	37-30
2020 TOTALS	3-1	5410	0.0	0 0	) ()	0	1	7	7t	1	2	0	0	0	0 (	) ()	0	0	0	0	3-0	



 $\bigcirc$ 

Ht: 6-1 | Wt: 241 | Born: December 31, 1995 | NFL Games Played/Started: 19/0 | Acquired: D7-19

# AT A GLANCE ...

- » Played in all 16 regular-season games on special teams as a rookie and registered seven tackles (tied for No. 3 on the team). Also appeared in both playoff contests on special teams and posted two tackles.
- » Joined LB Rashan Gary and G Elgton Jenkins as the only Green Bay rookies to play all 16 games and both postseason contests in 2019.
   » Played in 51 games with 32 starts for TCU (2014-18) and recorded
- Prayed in 51 games with 22 stars to 1 rot (2014-15) and Petolode 319 tackles (168 solo), the second most by a Horned Frog in the first 18 seasons of the tenure of head coach Gary Patterson.
   Tallied 14 games with 10-plus tackles from 2015-18, ranking No. 3
- Tallied 14 games with 10-plus tackles from 2015-18, ranking No. 3 in the Big 12 over that time span (Kansas LB Joe Dineen, 22 and TCU LB Travin Howard, 17), according to sports-reference.com.
- » Was a dual-threat quarterback and a safety at Reagan High School in San Antonio, Texas, earning unanimous All-District 26-5A honors as a senior.

2020 SEASON: Has played in all three games, recording nine tackles (six solo)...At Minnesota (Sept. 13): Appeared on a team-high 19 snaps on special teams...Vs. Detroit (Sept. 20): Appeared on 23 snaps on special teams...At New Orleans (Sept. 27): Stepped in for injured LB Christian Kirksey to record a teamleading nine tackles (six solo) while playing 44 defensive snaps, the first defensive action of his career. With 6:30 remaining in the second quarter, combined with LB Krys Barnes to bring down RB Latavius Murray, the first tackle of his NFL career. Midway through the fourth quarter, made a shoestring tackle of WR Deonte Harris on a crossing route to negate a big gain. Also played 19 snaps on special teams.

## TY SUMMERS' NFL REGULAR SEASON DEFENSIVE STATISTICS

						_	Т	ACKL	ES			IN	TERC	EPT	ION	S	0.	FU	MB			ST			MI	SC
DATE	TEAM	GP	GS	TK	S	A	TFL	YDS	SK	YDS	QBH	NO	YDS	LG	TD	PD	FF	FR	YDS	TK	S	Α	FF	FR	S	Α
2019	Packers	16	0	0	0	0	0	0	0.0	0.0	0	0	0	0	0	0	0	0	0	4	2	2	0	0	0	0
2020	Packers	3	0	9	6	3	0	0	0.0	0.0	0	0	0	0	0	0	0	0	0	0	0	0	0	0	0	0
NFL T	OTALS	19	0	9	6	3	0	0	0.0	0.0	0	0	0	0	0	0	0	0	0	4	2	2	0	0	0	0

#### TY SUMMERS' NFL POSTSEASON DEFENSIVE STATISTICS

								ACKL					ITERC						MB			ST			MI	SC
DATE	TEAM	GP	GS	ТΚ	S	A	TFL	YDS	SK	YDS	QBH	NO	YDS	LG	TD	PD	FF	FR								
2019	Packers	2	0	0	0	0	0	0	0.0	0.0	0	0	0	0	0	0	0	0	0	2	0	2	0	0	0	0
NFL TO	TALS	2	0	0	0	0	0	0	0.0	0.0	0	0	0	0	0	0	0	0	0	2	0	2	0	0	0	0

#### SINGLE-GAME HIGHS: DEFENSIVE

Total Tackles

9 at New Orleans Saints, Sep 27, 2020

Special Teams Tackles

1 vs. Chicago Bears, Dec 15, 2019 1 vs. Denver Broncos, Sep 22, 2019 ...2 more at 1.

					T	ACK	LES			INT	FERC	EPT	ION	S	0.	FUI	MB		S	T		MIS	C		
DATE	OPPONENT	P/S	TK	S A	SK	YDS	TFL	YDS	QBH	NO	YDS	LG	TD	PD	FF	FR	YDS	ΤK	s a	FF	FR	S	Α	W/L	SCORE
09/13	at Vikings	Р	0	00	0.0	0.0	0	0	0	0	0	0	0	0	0	0	0	0	0 0	0	0	0	0	W	43-34
09/20	Lions	Р	0	00	0.0	0.0	0	0	0	0	0	0	0	0	0	0	0	0	0 0	0	0	0	0	W	42-21
09/27	at Saints	Р	9	63	0.0	0.0	0	0	0	0	0	0	0	0	0	0	0	0	0 0	0	0	0	0	W	37-30
2020 T	OTALS	3-0	9	631	D.O	0.0	0	0	0	0	0	0	0	0	0	0	0	0	0 0	0	0	0	0	3-0	



Ht: 6-1 | Wt: 220 | Born: December 21, 1995 | NFL Games Played/Started: 3/0 | Acquired: FA-19

# AT A GLANCE ...

- » Spent the entire 2019 season on the Packers' practice squad. Originally signed by Green Bay on July 7, 2019.
   » Entered the NFL as an undrafted free agent with the Tampa Bay
- Entered the NFL as an undrafted free agent with the Tampa Bay Buccaneers on May 10, 2019.
- » Played in 45 games with 30 starts at Ferris State (2015-18) and posted 121 receptions for 2,091 yards (17.3 avg.) and 12 TDs, finishing his career ranked No. 7 in school history in receiving yards.

**2020 SEASON:** Has appeared in all three games, seeing time on offense and special teams...**At Minnesota (Sept. 13):** Made his NFL debut, appearing on one play on offense and 14 on special teams...**Vs. Detroit (Sept. 20):** Appeared on 15 plays on offense and 15 on special teams...**At New Orleans (Sept. 27):** Played four snaps on offense and 15 on special teams.

### MALIK TAYLOR'S NFL REGULAR SEASON RUSHING/RECEIVING STATISTICS

					REC	EIVING				RUS	SHING		
DATE	TEAM	GP	P GS NO. YDS. AVG. LG TD							YDS.	AVG.	LG	TD
2020	Packers	3	0	0	0	0.0	0	0	0	0	0.0	0	0
NFL T	OTALS	LS 3 0 0 0.0 0 0						0	0	0	0.0	0	0

#### 2020 GAME-BY-GAME REGULAR SEASON STATISTICS (PACKERS)

			REC	EIVING			RUSHING						
DATE OPPONEN	IT P/S	NO.	YDS.	AVG.	LG	TD	NO.	YDS.	AVG.	LG	TD	W/L	SCORE
09/13 at Vikings	Р	0	0	0.0	0	0	0	0	0.0	0	0	W	43-34
09/20 Lions	Р	0	0	0.0	0	0	0	0	0.0	0	0	W	42-21
09/27 at Saints	Р	0	0	0.0	0	0	0	0	0.0	0	0	W	37-30
2020 TOTALS	3-0	0	0	0.0	0	0	0	0	0.0	0	0	3-0	

				KICKOFF	RETURI	NS		PUNT RETURNS							
DATE	OPPONENT	P/S	RET	YDS	AVG	LG	TD	NO	FC	YDS	AVG	LG	TD	W/L	SCORE
09/13	at Vikings	Р	0	0	0.0	0	0	0	0	0	0.0	0	0	W	43-34
09/20	Lions	Р	0	0	0.0	0	0	0	0	0	0.0	0	0	W	42-21
09/27	at Saints	Р	0	0	0.0	0	0	0	0	0	0.0	0	0	W	37-30
2020 T	OTALS	3-0	0	0	0.0	0	0	0	0	0	0.0	0	0	3-0	



 $\bigcirc$ 

Ht: 6-5 | Wt: 237 | Born: April 30, 1994 | NFL Games Played/Started: 30/4 | Acquired: FA-17

# AT A GLANCE ...

- » Appeared in 11 games with one start in 2019 and posted 10 receptions for 100 yards (10.0 avg.) and a TD.
- Caught a 54-yard TD pass from QB Aaron Rodgers at Seattle in 2018, becoming the first Packer to post a TD catch of 50-plus yards on his first career reception since WR Jessie Clark (75-yard TD catch) vs. Tampa Bay on Oct. 2, 1983.
- » Joined the Packers in Décember 2017 and spent the final four weeks that season on Green Bay's practice squad. Originally entered the NFL with the Detroit Lions in May 2017 as an undrafted free agent.
- » Played WR for his final three seasons at Indiana State, where he finished as the school's leader in career TD receptions (20), singleseason TD receptions (10, 2016) and most consecutive games with a reception (21, 2015-16).
- » Earned second-team All-Missouri Valley Football Conference honors as a senior in 2016 after leading the team in receptions (56), receiving yards (699) and receiving TDs (10).

**2020 SEASON:** Has played in all three games with two starts and has posted seven receptions for 75 yards (10.7 ay.) and two TDs...**At Minnesota (Sept. 13):** Played 48 snaps on offense and 10 on special teams, helping clear holes for the Packers to rush for 158 yards on 32 carries (4.9 ay.). **VS. Detroit (Sept. 20):** Started and played 44 snaps, posting two receptions for 25 yards (12.5 ay.), highlighted by an 11-yard TD reception with 14 seconds remaining in the first half. Also helped the Packers rack up 259 rushing yards on 35 carries (7.4 ay.), the top yardage total for Green Bay since Dec. 28, 2003, vs. Denver (262 yards on 34 carries)...**At New Orleans (Sept. 27):** Started and played 14 snaps, hosting a career-high five receptions for 50 yards (10.0 ay.) and a TD, his second straight game with a TD catch. His TD catch came with just over two minutes remaining in the game, a 1-yard grab in the flat that put Green Bay up, 37-27. Registered a career-best four receiving first downs, including catches of 10, 14 and 16 yards.

## ROBERT TONYAN'S NFL REGULAR SEASON RUSHING/RECEIVING STATISTICS

					REC	EIVING				RUS	HING		
DATE	TEAM	GP	GS	NO.	YDS.	AVG.	LG	TD	NO.	YDS.	AVG.	LG	TD
2018	Packers	16	1	4	77	19.3	54t	1	0	0	0.0	0	0
2019	Packers	11	1	10	100	10.0	28	1	0	0	0.0	0	0
2020	Packers	3	2	7	75	10.7	16	2	0	0	0.0	0	0
NFL T	DTALS	30	4	21	252	12.0	54t	4	0	0	0.0	0	0

### ROBERT TONYAN'S NFL POSTSEASON RUSHING/RECEIVING STATISTICS

					REC	EIVING				RUS	SHING		
DATE	TEAM	GP	GS NO. YDS. AVG. LG TD							YDS.	AVG.	LG	TD
2019	Packers	2	0	0	0	0.0	0	0	0	0	0.0	0	0
NFL T	DTALS	2	2 0 0 0 0.0 0 0						0	0	0.0	0	0

## SINGLE-GAME HIGHS: RUSHING/RECEIVING

Receptions	5 at New Orleans Saints, Sep 27, 2020 2 vs. Detroit Lions, Sep 20, 2020 2 more at 2.
Receiving Yards	54 at Seattle Seahawks, Nov 15, 2018 50 at New Orleans Saints, Sep 27, 2020
Longest Receptions	54t at Seattle Seahawks, Nov 15, 2018 28 at Chicago Bears, Sep 05, 2019
Receiving TDs	1 at New Orleans Saints, Sep 27, 2020 1 vs. Detroit Lions, Sep 20, 2020 2 more at 1.

All-purpose yards

Special Teams Tackles Most TDs 54 at Seattle Seahawks, Nov 15, 2018 50 at New Orleans Saints, Sep 27, 2020 1 at Chicago Bears, Dec 16, 2018 1 at New Orleans Saints, Sep 27, 2020 1 vs. Detroit Lions, Sep 20, 2020 ...2 more at 1.

			REC	EIVING			RUSHING						l .
DATE OPPONENT	P/S	NO.	YDS.	AVG.	LG	TD	NO.	YDS.	AVG.	LG	TD	W/L	SCORE
09/13 at Vikings	Р	0	0	0.0	0	0	0	0	0.0	0	0	W	43-34
09/20 Lions	S	2	25	12.5	14	1	0	0	0.0	0	0	W	42-21
09/27 at Saints	S	5	50	10.0	16	1	0	0	0.0	0	0	W	37-30
2020 TOTALS	3-2	7	75	10.7	16	2	0	0	0.0	0	0	3-0	



Ht: 6-5 | Wt: 310 | Born: October 17, 1991 | NFL Games Played/Started: 57/42 | Acquired: UFA-19 (DEN)

# AT A GLANCE ...

- » Has played in 56 games with 41 starts during his career and has started games at four different positions (28 at right guard, eight at left guard, four at right tackle, one at left tackle).
- » Started a career-high 16 games for Green Bay last season, opening every game at RG in his first season with the Packers. Appeared on 99.8 percent of the offensive snaps, the highest percentage on the team in 2019.
- a Appeared in 20 games with 11 starts for Denver from 2016-18, including 16 games played with 11 starts for the Broncos in 2018. Helped block for RB Phills Lindsay in 2018, who ranked No. 3 in the league in yards per carry (5.40), the third-best average among a carry (5.40). running backs in franchise history behind only Clinton Portis (5.52 in 2002, 5.49 in 2003).
- Played in 20 games with 14 starts for the Miami Dolphins from 2014-16, including a 2015 campaign that saw him start 12 games (all at RG).
- Was selected by the Dolphins in the third round (No. 67 overall) of the 2014 NFL Draft, the highest-drafted offensive lineman out of North Dakota State.

2020 SEASON: Has started one game, dressed but did not play in one game and was inactive for another...At Minnesota (Sept. 13): Inactive (knee), snapping a streak of 32 consecutive games played...Vs. Detroit (Sept. 20): Was active, but did not see any played...vs. Detroit (Sept. Zu): Was active, but did not see any action (knee)...At New Orleans (Sept. Zr): Made his season debut, opening at RT and playing all 62 snaps. Was part of a line that allowed just one sack on the evening as the Packers became the first team in NFL history to score 35-plus points with no turnovers in each of the first three games of the season. Protected OB Aaron Rodgers as he connected on 21 of 32 passes for 283 yards and three TDs for a 124.9 rating.

## **BILLY TURNER'S NFL REGULAR SEASON STATISTICS**

DATE	TEAM	GP	GS
2014	Dolphins	2	0
2015	Dolphins	13	12
2016	Dolphins	5	2
2016	Broncos	3	0
2016	TOTAL	8	2
2017	Broncos	1	0
2018	Broncos	16	11
2019	Packers	16	16
2020	Packers	1	1
NFL T	DTALS	57	42

## **BILLY TURNER'S NFL POSTSEASON STATISTICS**

DATE	TEAM	GP	GS
2019	Packers	2	2
NFL TO	DTALS	2	2



Ht: 6-4 | Wt: 206 | Born: October 10, 1994 | NFL Games Played/Started: 35/21 | Acquired: D5c-18

## AT A GLANCE ...

- » First name is pronounced mar-KWEZ.
- » Has averaged 16.6 yards per catch since entering the league in 2018, No. 3 in the NFL over that span among players with 70-plus receptions.
- Has 11 receptions of 40-plus yards since 2018, tied for No. 3 in the NFL over that span.
- » Is one of only four players in franchise history (WRs Billy Howton, Boyd Dowler and James Lotton) to register 25-plus receptions and an average of 15-plus yards per catch in both of his first two NFL seasons.
- » Caught 26 passes for 452 yards and two TDs last season, an average of 17.4 yards per catch that ranked No. 8 in the NFL (min. 25 rec.).
- » Posted 38 catches for 581 yards and two TDs in 2018, an average of 15.3 yards per catch that was the top mark posted by a Green Bay rookie (min. 25 rec.) since Lofton (17.8 in 1978).
- Registered two 100-yard receiving games in 2018, tied for No. 2 in franchise history among rookies behind only Howton (six in 1952).
   Posted an average of 17.3 yards per catch on his 75 career
- Posted an average of 17.3 yards per catch on his 75 career receptions at South Florida, the top mark in school history (min. 70 receptions).

2020 SEASON: Has played in all three games with one start and ranks No. 3 on the team with 165 receiving yards and a TD on eight catches (20.6 avg.)...Among players with eight-plus receptions, ranks No. 3 in the NFL in yards per catch...Has three receptions of 35-plus yards on the season, tied for No. 2 in the league...Ranks No. 5 in the NFL in third-down receiving yards with 95 yards on three catches (31.7 avg.)...At Minnesota (Sept. 13): Played 42 snaps and hauled in four passes for 96 yards (24.0 avg.) and a TD, his fourth career game with 95-plus yards receiving on four or fever catches, the most in the NFL since 2018. Scored on a 45-yard TD catch with 14 seconds remaining in the first half, beating CB Cameron Dantzler down the right sideline before hauling in the pass inside the 5 and taking it in for the score. On a third-and-5 late in the third quarter, got behind CB Mike Hughes to make a 39-yard grab to the Minnesota 2...Vs. Detroit (Sept. 20): Appeared on 46 plays and caught three passes for 64 yards (21.3 avg.), highlighted by a 41-yard grab down the right sideline early in the fourth quarter with CB Jeff Okudah in coverage...At New Orleans (Sept. 27): Started and played 57 snaps, postion a 5-yard reception.

#### **REGULAR SEASON COMPARISON: RECEIVING - ATLANTA FALCONS**

DATE OPP	W/L GP/GS	REC	YDS.	AVG.	TD	LG	TGTS	YAC
12/9/18 GB vs. ATL	W P	2	19	9.5	0	14	2	15
TOTALS	1/0 1/0	2	19	9.5	0	14	2	15

#### MARQUEZ VALDES-SCANTLING'S NFL REGULAR SEASON RUSHING/RECEIVING STATISTICS

					REC	EIVING				RUS	SHING		
DATE	TEAM	GP	GS	NO.	YDS.	AVG.	LG	TD	NO.	YDS.	AVG.	LG	TD
2018	Packers	16	10	38	581	15.3	60	2	2	29	14.5	21	0
2019	Packers	16	10	26	452	17.4	74t	2	2	9	4.5	9	0
2020	Packers	3	1	8	165	20.6	45t	1	0	0	0.0	0	0
NFL T	DTALS	35	21	72	1,198	16.6	74t	5	4	38	9.5	21	0

#### MARQUEZ VALDES-SCANTLING'S NFL POSTSEASON RUSHING/RECEIVING STATISTICS

				REC	EIVING		RUSHING					
DATE TEAM	GP	GS	NO.	YDS.	AVG.	LG	TD	NO.	YDS.	AVG.	LG	TD
2019 Packe	rs 2	0	1	8	8.0	8	0	0	0	0.0	0	0
NFL TOTALS	2	0	1	8	8.0	8	0	0	0	0.0	0	0

#### SINGLE-GAME HIGHS: RUSHING/RECEIVING

Rush Attempts	2 vs. Arizona Cardinals, Dec 02, 2018
	1 vs. Detroit Lions, Oct 14, 2019
	1 more at 1.
Rushing Yards	29 vs. Arizona Cardinals, Dec 02, 2018
	9 vs. Detroit Lions, Oct 14, 2019
Longest Runs	21 vs. Arizona Cardinals, Dec 02, 2018
	9 vs. Detroit Lions, Oct 14, 2019
Receptions	7 at Detroit Lions, Oct 07, 2018
	6 vs. Denver Broncos, Sep 22, 2019
	1 more at 6.
Receiving Yards	133 vs. Oakland Raiders, Oct 20, 2019
	103 vs. San Francisco 49ers, Oct 15, 2018
Longest Receptions	74t vs. Oakland Raiders, Oct 20, 2019
	60 vs. San Francisco 49ers, Oct 15, 2018
Receiving TDs	1 at Minnesota Vikings, Sep 13, 2020
	1 vs. Oakland Raiders, Oct 20, 2019
	3 more at 1.

#### All-purpose yards

Kickoff Returns Kickoff Return Yards Longest Kickoff Return Special Teams Tackles Miscellaneous Tackles Most TDs 133 vs. Oakland Raiders, Oct 20, 2019 103 vs. San Francisco 49ers, Oct 15, 2018 1 vs. Chicago Bears, Sep 09, 2018 21 vs. Chicago Bears, Sep 09, 2018 21 vs. Chicago Bears, Sep 09, 2018 2 at Washington, Sep 23, 2018 1 vs. Detroit Lions, Oct 14, 2019 1 at Minnesota Vikings, Sep 13, 2020 1 vs. Oakland Raiders, Oct 20, 2019 ...3 more at 1.

# **100-YARD RECEIVING GAMES (3): REGULAR SEASON**

DATE	TEAM	NO.	YDS.	AVG.	LG	TD
10/15/18	49ERS	3	103	34.3	60	0
11/04/18	at Patriots	3	101	33.7	51	0
10/20/19	RAIDERS	2	133	66.5	74t	1

# 2020 GAME-BY-GAME REGULAR SEASON STATISTICS (PACKERS)

			REC	EIVING			RUSHING						
DATE OPPONENT	P/S	NO.	YDS.	AVG.	LG	TD	NO.	YDS.	AVG.	LG	TD	W/L	SCORE
09/13 at Vikings	Р	4	96	24.0	45t	1	0	0	0.0	0	0	W	43-34
09/20 Lions	Р	3	64	21.3	41	0	0	0	0.0	0	0	W	42-21
09/27 at Saints	S	1	5	5.0	5	0	0	0	0.0	0	0	W	37-30
2020 TOTALS	3-1	8	165	20.6	45t	1	0	0	0.0	0	0	3-0	

				KICKOFF	RETURI	NS		PUNT RETURNS							
DATE	OPPONENT	P/S	RET	YDS	AVG	LG	TD	NO	FC	YDS	AVG	LG	TD	W/L	SCORE
09/13	at Vikings	Р	0	0	0.0	0	0	0	0	0	0.0	0	0	W	43-34
09/20	Lions	Р	0	0	0.0	0	0	0	0	0	0.0	0	0	W	42-21
09/27	at Saints	S	0	0	0.0	0	0	0	0	0	0.0	0	0	W	37-30
2020 T	2020 TOTALS 3-1		0	0	0.0	0	0	0	0	0	0.0	0	0	3-0	



 $\mathbf{C}$ 

Ht: 6-6 | Wt: 315 | Born: October 21, 1989 | NFL Games Played/Started: 105/88 | Acquired: FA-20

# AT A GLANCE ...

- » Was signed by the Green Bay Packers as a free agent on March 17, 2020.
- » Appeared in 102 games with 87 starts during his first seven years in the NFL, playing for the Baltimore Ravens for four seasons (2013-16) and the Detroit Lions for three seasons (2017-19).
- » Started all 40 games he appeared in at right tackle for the Lions over the last three seasons.
- » During his three seasons (2014-16) as a starter with the Ravens, helped Baltimore rank No. 3 in the league over that span in sacks allowed (76).
- » Entered the league as a fifth-round pick (No. 168 overall) with the Ravens in 2013.
- A native of West Allis, Wis., he appeared in 51 games with 37 starts at the University of Wisconsin, where he earned first-team All-Big Ten recognition and second-team All-America honors as a senior in 2012.
- In his three seasons as a starter for the Badgers (2010-12), was a part of offenses that ranked in the top 15 in the nation in rushing all three years and in the top 10 in scoring in two of three seasons (2010-11).

2020 SEASON: Has appeared in all three games with one start at

RT...Has helped the Packers rank No. 1 in the NFL in scoring (40.7 ppg), yards per play (6.86 avg.), time of possession (35:54) and giveaways (zero), tied for No. 1 in sacks allowed (two), No. 2 in total offense (459.7 ypg) and rushing offense (171.7 ypg), and No. 3 in yards per carry (5.54 avg.)...Part of a line that has allowed just two sacks on the season, tied for the third fewest in franchise history in the first three games (one in 1974 and 2003)... At Minnesota (Sept. 13): Played the final 46 snaps of the game at RT, taking over for Elgton Jenkins in the second quarter after Jenkins moved back to LG in place of an injured Lucas Patrick (shoulder). Helped the Packers register their first zero-sack game against the Vikings since Oct. 24, 2010, and their first game in franchise history with 40-plus points, 500-plus yards, 30-plus first downs and no turnovers. Blocked for OB Aaron Rodgers as he connected on 32 of 44 passes for 364 yards and four TDs with no INTs for a 127.5 rating...Vs. Detroit (Sept. 20): Made his first start in a Green Bay uniform, opening at RT and appearing on all 73 snaps. Helped clear holes for RB Aaron Jones' career-high 168 rushing yards and two TDs on 18 carrise (9.3 avg.) as Jones finished with a career-best 236 yards from scrimmage, the third most in a game in franchise history. Part of a noffense that racked up 259 yards rushing on 35 actings). Also was part of a line that allowed just one sack of Rodgers on the afternoon...At New Orleans (Sept. 27): Appeared on seven plays on special teams.

### RICK WAGNER'S NFL REGULAR SEASON STATISTICS

DATE	TEAM	GP	GS
2013	Ravens	16	2
2014	Ravens	15	15
2015	Ravens	16	16
2016	Ravens	15	14
2017	Lions	13	13
2018	Lions	15	15
2019	Lions	12	12
2020	Packers	3	1
NFL TO	DTALS	105	88



Ht: 6-0 | Wt: 213 | Born: April 3, 1995 | NFL Games Played/Started: 49/17 | Acquired: D4b-17

# AT A GLANCE ...

- » Is the only player in team history to register 400-plus rushing yards and 200-plus receiving yards in each of his first three seasons in the NFL (2017-19).
- » Was tied for No. 2 in the NFL among running backs with five receiving TDs last season, tied for the second most in team history in a season among RBs behind only Johnny (Blood) McNally (10 in 1931).
- Posted a TD reception in four consecutive games in 2019 (Weeks 6-9), tying Ahman Green for the longest single-season streak by a Green Bay RB in team history.
- » Rushed for a team-high 556 yards in 2017, the fourth most by a Green Bay rookie in team history, and four TDs on 153 carries (3.6 avg.).
- » After moving into the starting lineup in Week 11 as a rookie, posted 672 yards from scrimmage over that span (No. 11 in the NFL) and 455 rushing yards (No. 10). Registered 100-plus yards from scrimmane in four of the final six names
- scrimmage in four of the final six games. • Finished his career at Brigham Young as the school's all-time leader in rushing yards (3,901), rushing attempts (726) and 100yard rushing games (16).

2020 SEASON: Has played in all three games and has rushed for 98 yards on 21 carries (4.7 arg.) with five receptions for 24 yards (4.8 arg.)..At Minnesota (Sept. 13): Rushed for 21 yards on seven carries (3.0 arg.) and added four receptions for 21 yards (5.3 arg.). Caught a swing pass from OB Aaron Rodgers early in the first quarter, making LB Eric Wilson miss in the flat before taking it for a 15-yard gain..Vs. Detroit (Sept. 20): Posted 63 rushing yards on just eight carries (7.9 arg.), the most rushing yards by a Green Bay RB on eight or fewer carries since DeShawn Wynn (7-106, vs. Detroit in 2008). Had a season-long 18-yard run early in the third quarter...At New Orleans (Sept. 27): Rushed for 14 yards on six carries (2.3 arg.) and had a 3-yard reception.

#### **REGULAR SEASON COMPARISON: RECEIVING - ATLANTA FALCONS**

DATE OPP	W/L	GP/GS	REC	YDS.	AVG.	TD	LG	TGTS	YAC
9/17/17 GB @ ATL	L	Р	1	5	5.0	0	5	1	9
12/9/18 GB vs. ATL	W	S	0	0	0	0	0	1	0
TOTALS	1/1	2/1	1	5	5.0	0	5	2	9

#### JAMAAL WILLIAMS' NFL REGULAR SEASON RUSHING/RECEIVING STATISTICS

_													_
					RUS	SHING				REC	EIVING		
DATE	TEAM	GP	GS	NO.	YDS.	AVG.	LG	TD	NO.	YDS.	AVG.	LG	TD
2017	Packers	16	7	153	556	3.6	25	4	25	262	10.5	54t	2
2018	Packers	16	8	121	464	3.8	20	3	27	210	7.8	26	0
2019	Packers	14	2	107	460	4.3	45	1	39	253	6.5	17	5
2020	Packers	3	0	21	98	4.7	18	0	5	24	4.8	15	0
NFL T	DTALS	49	17	402	1,578	3.9	45	8	96	749	7.8	54t	7

JAM	JAMAAL WILLIAMS' NFL POSTSEASON RUSHING/RECEIVING STATISTICS													
						REC	EIVING							
DATE	TEAM	GP	GS	NO.	YDS.	AVG.	LG	TD	NO.	YDS.	AVG.	LG	TD	
2019	Packers	2	0	4	9	2.3	4	0	3	10	3.3	9	0	
NFL TO	FL TOTALS 2 0 4 9 2.3 4 (								3	10	3.3	9	0	

#### SINGLE-GAME HIGHS: RUSHING/RECEIVING

Rush Attempts	22 at Detroit Lions, Dec 31, 2017 21 vs. Tampa Bay Buccaneers. Dec 03, 2017	All-purpose yards	156 at New York Jets, Dec 23, 2018 145 vs. Detroit Lions. Oct 14, 2019
	1 more at 21.	Kickoff Returns	3 vs. Arizona Cardinals, Dec 02, 2018
Rushing Yards	113 vs. Tampa Bay Buccaneers, Dec 03, 2017 104 vs. Detroit Lions, Oct 14, 2019		1 vs. Detroit Lions, Oct 14, 2019 1 more at 1.
Longest Runs	45 vs. Detroit Lions, Oct 14, 2019 25 vs. Tampa Bay Buccaneers, Dec 03, 2017	Kickoff Return Yards	72 vs. Arizona Cardinals, Dec 02, 2018 23 at Minnesota Vikings, Nov 25, 2018
Rushing TDs	1 at Kansas City Chiefs, Oct 27, 2019 1 at New York Jets, Dec 23, 2018	Longest Kickoff Return	30 vs. Arizona Cardinals, Dec 02, 2018 23 at Minnesota Vikings, Nov 25, 2018
	6 more at 1.	Special Teams Tackles	1 vs. Chicago Bears, Dec 15, 2019
Receptions	7 at San Francisco 49ers, Nov 24, 2019 7 at Cleveland Browns, Dec 10, 2017		1 at New York Giants, Dec 01, 2019 5 more at 1.
Receiving Yards	69 at Cleveland Browns, Dec 10, 2017 69 at Pittsburgh Steelers, Nov 26, 2017	Miscellaneous Tackles Most TDs	1 at Carolina Panthers, Dec 17, 2017 2 at Kansas City Chiefs, Oct 27, 2019
Longest Receptions	54t at Pittsburgh Steelers, Nov 26, 2017 30t at Cleveland Browns, Dec 10, 2017		2 at Cleveland Browns, Dec 10, 2017 1 more at 2
Receiving TDs	1 at Los Angeles Chargers, Nov 03, 2019 1 at Kansas City Chiefs, Oct 27, 2019 5 more at 1.		

# **100-YARD RUSHING GAMES (2): REGULAR SEASON**

DATE	TEAM	ATT.	YDS.	AVG.	LG	TD
12/03/17	BUCCANEERS	21	113	5.4	25	1
10/14/19	LIONS	14	104	7.4	45	0

# 2020 GAME-BY-GAME REGULAR SEASON STATISTICS (PACKERS)

				RU	SHING			RECEIVING						
DATE	OPPONENT	P/S	NO.	YDS.	AVG.	LG	TD	NO.	YDS.	AVG.	LG	TD	W/L	SCORE
09/13	at Vikings	Р	7	21	3.0	5	0	4	21	5.3	15	0	W	43-34
09/20	Lions	Р	8	63	7.9	18	0	0	0	0.0	0	0	W	42-21
09/27	at Saints	Р	6	14	2.3	6	0	1	3	3.0	3	0	W	37-30
2020 T	OTALS	3-0	21	98	4.7	18	0	5	24	4.8	15	0	3-0	

				KICKOFF	RETURI	NS		PUNT RETURNS							
DATE OPF	PONENT	P/S	RET	YDS	AVG	LG	TD	NO	FC	YDS	AVG	LG	TD	W/L	SCORE
09/13 at V	'ikings	Р	0	0	0.0	0	0	0	0	0	0.0	0	0	W	43-34
09/20 Lior	ıs	Р	0	0	0.0	0	0	0	0	0	0.0	0	0	W	42-21
09/27 at S	aints	Р	0	0	0.0	0	0	0	0	0	0.0	0	0	W	37-30
2020 TOTALS 3-0		0	0	0.0	0	0	0	0	0	0.0	0	0	3-0		