

WEEKLY MEDIA INFORMATION PACKET

GREEN BAY PACKERS AT PHILADELPHIA EAGLES

WEEK 12 SUNDAY, NOV. 27, 2022 7:20 P.M. CT LINCOLN FINANCIAL FIELD



Packers Communications • Lambeau Field Atrium • 1265 Lombardi Avenue • Green Bay, WI 54304 920/569-7500 • 920/569-7201 fax

Jason Wahlers, Sarah Quick, Tom Fanning, Nate LoCascio

VOL. XXIV; NO. 16

PACKERS AND EAGLES PLAY ON SNF

The Green Bay Packers (4-7) travel to Philadelphia to take on the Eagles (9-1) in a prime-time matchup on Sunday night.



 This is the first time the Packers and Eagles matchup with be on Sunday night.

- The Packers have won six of the last eight meetings against the Eagles (including playoffs), including the last three contests at Philadelphia (2016, 2010 Playoffs, 2010). Prior to the three wins at the Eagles, Philadelphia had beaten Green Bay nine straight times at home (1974-2006).
- The Packers won the last matchup, 30-16, at home in 2020.
- The last time the Packers played at Philadelphia was also a prime-time game, a 27-13 win on Monday Night Football in 2016.
- Green Bay is 16-4 in prime-time games since 2019, an .800 winning percentage that ranks No. 2 in the NFL over that span (Kansas City, 17-4, .810). Of those 20 contests, 10 have been played on Sunday nights with the Packers going 8-2 with an .800 winning percentage that ranks No. 1 in the NFL among teams that have played on Sunday night more than five times since 2019.
- In Week 13, Green Bay plays at division foe Chicago, ending a run of five road trips in seven games, and then will have its bye week before coming back to host the Los Angeles Rams on Monday Night Football on December 19.

AGAINTS THE NFC

- Under Head Coach Matt LaFleur (2019-22), Green Bay is 32-11 against the NFC in the regular season, a .744 winning percentage that leads the NFC (New Orleans Saints are No. 2 at 29-14, .672) and ranks No. 4 in the NFL over that span (Kansas City Chiefs, 15-1, .938 / Baltimore Ravens, 14-3, .824 / Buffalo Bills, 12-4, .750).
- ▶ The Packers' point differential of plus-202 against NFC teams since 2019 ranks No. 4 in the league.
- QB Aaron Rodgers leads the NFL in TD passes (90) against NFC teams (No. 2 is Minnesota QB Kirk Cousins, 81) since 2019.
- Rodgers ranks No. 4 in the NFL (min. 300 pass att.) since 2019 in passer rating (104.5) against NFC teams.
- In his last 18 games against NFC teams, Rodgers has 39 passing TDs and six INTs.
- Dating back to 2020, Rodgers has registered a passer rating of 100-plus in 21 of 31 games played against NFC teams, including a passer rating of 120-plus in 16 contests.
- RB Aaron Jones has played 59 regular-season games against NFC teams and has totaled 48 TDs (37 rushing, 11 receiving). It is the fourth-most TDs against NFC teams since 2017.

WITH THE CALL

The game will air across the country on NBC. Play-by-play man **Mike Tirico** joins analyst **Cris Collinsworth** with **Melissa Stark** reporting from the sidelines.

REGULAR SEASON - WEEK 12

- Westwood One Sports will be broadcasting on radio to a national audience with Ryan Radtke (play-by-play) and Mike Golic (analyst) on the call and Scott Graham hosting pregame and halftime shows.
- All Packers games can be heard on the Packers Radio Network, which is made up of 49 stations in Wisconsin, Michigan, Minnesota, Illinois and South Dakota. This year, the Packers transitioned to a new flagship station in Milwaukee, iHeartRadio Milwaukee's 97.3 The Game WRNW. For a full listing of radio affiliates, go to packers.com/video/radio-network. Wavne Larrivee (play-by-play) and two-time Packers Pro Bowler Larry McCarren (analyst) call the action. McCarren first joined the team's broadcasts in 1995 and enters his 28th season calling Packers games. After originally being paired together in 1999. McCarren and Larrivee enter their 24th season of broadcasts together. They surpassed Jim Irwin and Max McGee for the most regular-season and postseason games broadcast for the Packers with 313 at the 2018 season opener against Chicago.
- The Packers' radio broadcast is also available on a mobile device through the Packers app or packers.com for anyone that lives in the state of Wisconsin. If you live outside the state, you can stream the game broadcast from a desktop computer through packers.com. It is also available via subscription on Sirius Satellite Radio or NFL Plus (nfl.com/plus).
- You can also find the Packers radio broadcast on SiriusXM 81 or 226 and on the SXM App under the "NFL Play-by-Play" tab.

| REGULAR SEASON | | | |
|---|----------------------------------|---------------|---------|
| Date | Opponent | Time (CT) | TV/Att. |
| Sun., Sept. 11 | at Minnesota Vikings | L, 23-7 | 66,959 |
| Sun., Sept. 18 | CHICAGO BEARS | W, 27-10 | 78,350 |
| Sun., Sept. 25 | at Tampa Bay Buccaneers | W, 14-12 | 69,197 |
| Sun., Oct. 2 | NEW ENGLAND PATRIOTS (Gold Pkg.) | W, 27-24 (OT) | 78,317 |
| Sun., Oct. 9 | vs. NEW YORK GIANTS (Tottenham) | L, 22-27 | 61,024 |
| Sun., Oct. 16 | NEW YORK JETS | L, 10-27 | 78,343 |
| Sun., Oct. 23 | at Washington Commanders | L, 21-23 | 60,427 |
| Sun., Oct. 30 | at Buffalo Bills | L, 17-27 | 70,863 |
| Sun., Nov. 6 | at Detroit Lions | L, 9-15 | 63,379 |
| Sun., Nov. 13 | DALLAS COWBOYS | W, 31-28 (OT) | 78,433 |
| Thu., Nov. 17 | TENNESSEE TITANS (Gold Pkg.) | L, 17-27 | 77,506 |
| Sun., Nov. 27 | at Philadelphia Eagles | 7:20 p.m. | NBC |
| Sun., Dec. 4 | at Chicago Bears | *12 p.m. | FOX |
| Sun., Dec. 11 | BYE | | |
| Mon., Dec. 19 | LOS ANGELES RAMS | *7:15 p.m. ES | PN/ABC |
| Sun., Dec. 25 | at Miami Dolphins | 12 p.m. | FOX |
| Sun., Jan. 1 | MINNESOTA VIKINGS | *3:25 p.m. | CBS |
| Sat./Sun., Jan. 7/8 | DETROIT LIONS | TBD | TBD |
| *—Start time and broadcast may shift due to NFL flexible scheduling | | | |

NFL POSTSEASON DATES

| Jan. 14-16 | AFC and NFC Wild Card Playoffs |
|------------|--|
| Jan. 21-22 | AFC and NFC Divisional Playoffs |
| Jan. 29 | AFC and NFC Championship Games |
| Feb. 12 | Super Bowl LVII, State Farm Stadium, Glendale, Ariz. |

THE DOPE SHEET

HEAD COACH MATT LAFLEUR

LAFLEUR LEADS THE PACK

Head Coach Matt LaFleur (la-flew-er) has led the Packers to three straight NFC North titles, is the only coach in franchise history to post 10-plus wins in each of his first three seasons with the team and is the only coach in NFL history to win at least 12 games (13) in each of his first three seasons as an NFL head coach (Elias Sports Bureau).

Dating back to 2019, the Packers have the second-best regular-season record in the NFL:

| | Regular-Season |
|---------------------------|---------------------|
| Team | Record (Since 2019) |
| 1. Kansas City | 46-13 (.780) |
| 2. Green Bay | 43-17 (.717) |
| Buffalo | 41-18 (.695) |
| 4. Baltimore | 40-19 (.678) |
| 5. Tennessee | 39-20 (.661) |

- The Packers are 21-9 in one-score games under LaFleur, a .700 winning percentage that is tied for No. 1 in the NFL since 2019 (Tennessee).
- LaFleur has guided the Packers to a 25-5 record at home (.833) in the regular season, the top home mark in the NFL since 2019 (No. 2 is Kansas City, 21-8, .724).
- LaFleur (23-2) tied Guy Chamberlin (23-1-1) for the most wins in NFL history by a head coach in his first 25 regular-season home games (Elias).
- 2019-21 was the first time Green Bay won seven-plus games in three straight seasons at Lambeau Field since doing it in three straight years from 2010-12.
- LaFleur (39-10, .796, 2019-21) passed George Seifert (38-10, .791, 1989-91) for the most wins by an NFL head coach in his first three seasons in the league (per the Elias Sports Bureau).
- LaFleur's 39 wins from 2019-21 tied for the second most by a coach over any three-season span in league history behind only Mike Ditka's 40 wins with Chicago from 1985-87 (Elias).
- ► LaFleur is the **only head coach in NFL history** to post 13-plus wins in three straight seasons (Elias).
- LaFleur tied Seifert for the third fastest to 40 wins by a head coach in NFL history (51 games) behind only Paul Brown (47) and Chuck Knox (50).
- LaFleur (33) tied for the second-most wins by a head coach in his first 40 regular-season games (Chamberlin, 34; Brown, 33).
- LaFleur reached 30 wins in his first 37 games as a head coach, tied for the third fastest in NFL history (Brown, 37) to reach the 30-win mark (Elias), trailing Seifert (36) and Chamberlin (35).
- LaFleur led Green Bay to a 20-5 record in his first 25 regular-season games, which tied for No. 4 in NFL history for the most wins by a head coach in his first 25 regular-season games (Elias).
- According to Elias, LaFleur was the sixth head coach since 1970 to lead his team to the conference championship game in both of his first two seasons as a head coach (2019-20), joining Jim Harbaugh (2011-12), Rex Ryan (2009-10), Barry Switzer (1994-95), Seifert (1989-90) and Don McCafferty (1970-71).
- LaFleur became just the second NFL head coach since the league went to a divisional format in 1967 to win 13-plus games and a division title in both of his first two seasons (2019-20), joining Seifert (1989-90).
- ► LaFleur (26) posted the second-most wins in NFL history by a coach in his first two seasons (2019-20) behind only Seifert (28 in 1989-90).
- ▶ LaFleur guided the Packers to 26 wins in 2019-20 after the Packers won 13 games in 2017-18. That was

the biggest two-season win improvement by a head coach in franchise history from the two seasons prior to him taking over, eclipsing the previous mark held by Vince Lombardi (15 victories in 1959-60 after the Packers won four games in 1957-58).

LaFleur led the biggest one-year win improvement in franchise history in 2019:

| <u>Seasons</u> | Win Improvement |
|---------------------------------|-----------------|
| 1. 2018 (6) to 2019 (13) | +7 |
| 2t. 1928 (6) to 1929 (12) | +6 |
| 2t. 1958 (1) to 1959 (7) | +6 |
| 2t. 1971 (4) to 1972 (10) | +6 |
| 2t. 1988 (4) to 1989 (10) | +6 |

LaFleur is 16-5 (.762) against the NFC North, giving him the best record in the NFC North/Central (min. 10 games) according to Elias:

| <u>Coach</u> | NFC North/Central Record |
|------------------|--------------------------|
| 1. Matt LaFleur | 16-5 (.762) |
| 2. Mike Ditka | 58-25 (.699) |
| 3. Bud Grant | 80-36-3 (.688) |
| 4. Mike McCarthy | 51-23-2 (.684) |
| 5. Jim Caldwell | 16-8 (.667) |

- The Packers .762 winning percentage in division games is tied for No. 2 in the NFL since 2019 (Kansas City, 18-3, .857).
- LaFleur's winning percentage of .917 (11-1) against division opponents in 2019-20 tied for the second best by a coach in his first two seasons as head coach, dating back to 1970 (Mike Tomlin, 11-1, .917 in 2007-08 / Mariucci, 15-1, .938 in 1997-98).
- Among head coaches who began their career since 1970, LaFleur was the first one to win their first seven road divisional games (Elias).
- ► LaFleur is the **only coach in NFL history** (Elias) to win his first seven games against the Bears (Dennis Green won his first six for Minnesota in 1992-94).
- Under LaFleur, Green Bay is 38-5 when forcing at least one turnover, an .884 winning percentage that ranks No. 1 in the NFL since 2019 (Trumedia):

| | Record When Forcing Atleast |
|-------------------------------|-----------------------------|
| Team | One Turnover (Since 2019) |
| 1. Green Bay | 38-5 (.884) |
| Kansas City | 37-8 (.822) |
| Buffalo | 36-12 (.750) |
| 4. Tennessee | 34-12 (.739) |
| 5. Baltimore | 36-13 (.735) |

- Under LaFleur, the Packers are 23-2 (.920, No. 4 in the NFL) when posting two-plus takeaways in a game and have a plus-44 turnover margin (62/18) in those contests.
- The Packers are 30-2 under LaFleur when they win the takeaway battle. In those wins, Green Bay has turned the ball over a total of 10 times and created 66 turnovers for a turnover differential of plus-56. The Packers have scored 947 points in those wins (31.6 ppg) while allowing 621 points (20.7 ppg),

and have scored 30-plus points in 17 of those games.

Green Bay's 30 games with a positive turnover differential led the NFL from 2019-21 and were the second most in team history over a three-season span (31 in 2009-11).



Two years after he co-founded the Packers with Curly Lambeau, George Calhoun began writing a piece called The Dope Sheet, which served as the official press release from 1921-24.

NOTES AFTER WEEK 11

- WR Christian Watson posted two TD catches (14, 8 yards) in Week 11, becoming the first Green Bay rookie to register multiple TD catches in back-to-back games since WR Max McGee in 1954 (Oct. 30-Nov. 7).
- Watson tied the single-game rookle record against Dallas with the three TD receptions, joining WR James Lofton, WR Billy Howton (Nov. 27, 1952) and McGee (Oct. 30, 1954).
- Watson's five TD catches in Weeks 10-11 matched McGee's mark for the most by a Green Bay rookie over a two-game span.
- Watson posted a team-high 107 yards on four receptions (26.8 avg.) to go with the three TDs in Week 10, becoming the first Green Bay rookie to post 100-plus receiving yards and three receiving TDs since Lofton on Sept. 10, 1978.
- Watson's first TD in Week 10, a 58-yarder in the second quarter, was the longest TD catch by a Green Bay rookie since WR James Jones' 79-yarder at Denver on Oct. 29, 2007.
- Watson (58, 39) became the first Packer with two receiving TDs of 35-plus yards in a game (Week 10) since WR Jordy Nelson (73, 40) vs. Chicago on Oct. 9, 2014.
- Watson is the first WR in team history to have threeplus receiving TDs and at least one rushing TD in his rookie season (Elias Sports Bureau).
- Watson and WR Romeo Doubs are both ranked in the top five among NFL rookies in TD receptions this season (Stathead.com):

| <u>Rookie</u> | Receiving TDs |
|-------------------------|---------------|
| 1. Christian Watson, GI | 35 |
| 2t. Jahan Dotson, WAS | 4 |
| 2t. Drake London, ATL | 4 |
| 4t. Romeo Doubs, GB | 3 |
| 4t. Chris Olave, NO | 3 |
| 4t. Jelani Woods, IND | 3 |

Watson is tied for No. 5 among Packers rookies in TD receptions, according to Stathead.com:

| Packers Rookie | Receiving TDs |
|-------------------------|---------------|
| | Receiving TDS |
| 1. Billy Howton, 1952 | 13 |
| 2. Max McGee, 1954 | 9 |
| 3t. Don Hutson, 1935 | 6 |
| 3t. James Lofton, 1978 | 6 |
| 5t. Christian Watson, G | iB 5 |
| 5t. Carl Elliott, 1951 | 5 |
| 5t. Ray Pelfrey, 1951 | 5 |

- The only other time the Packers have had two rookies with three-plus TD catches was in 1951 (Elliott and Pelfrey each had five)
- Green Bay ranks No. 6 in the NFL in time of possession (31:01).
- The Packers rank No. 8 in the league in rushing yards per play (4.78) this season.
- RB Aaron Jones ranks No. 4 in team history in rushing yards:

| Packers | Rushing Yards |
|---------------------|---------------|
| 1. Ahman Green | 8,322 |
| 2. Jim Taylor | 8,207 |
| 3. John Brockington | 5,024 |
| 4. Aaron Jones | 4,941 |

Jones has three games with with 130-plus rushing yards this season, tied for No. 1 in the NFL:

| Gar | nes With 130-Plus |
|-------------------------|-------------------|
| <u>Player</u> | Rushing Yards |
| 1t. Aaron Jones, GB | 3 |
| 1t. Saquon Barkley, NYG | G 3 |
| 1t. Josh Jacobs, LV | 3 |
| 4t. Four players | 2 |

- Dating back to 1950, the three games of 130-plus rushing yards by Jones are tied for the third most by a Packer in a single regular season, trailing Jim Taylor (four in 1962) and Ahman Green (seven in 2003), according to Stathead.com.
- Jones ranks No. 8 in the NFL this season in rushing yards (778).
- Jones ranks No. 5 among running backs in yards per rush this season (min. 6.25 att. per team game):

| Running Back | Yards Per Rush |
|------------------------------------|----------------|
| 1. Khalil Herbert, CHI | 5.95 |
| 2. Tony Pollard, DAL | 5.94 |
| Breece Hall, NYJ | 5.79 |
| 4. Travis Etienne, JAX | 5.53 |
| 5. Aaron Jones, GB | 5.44 |

Jones is the seventh player in NFL history with 40-plus rushing TDs and 15-plus receiving TDs in his first six NFL seasons:

| Rushing TDs/Receiving TDs | |
|---------------------------|----------------------|
| Player | In First Six Seasons |
| Marcus Allen, LAR | 54/15 |
| Roger Craig, SF | 43/15 |
| Chuck Foreman, MIN | 50/23 |
| Abner Hayes, KC/DEI | N 42/19 |
| Aaron Jones, GB | 43/15 |
| Alvin Kamara, NO | 48/22 |
| Thurman Thomas, Bl | JF 41/16 |

Jones ranks in the top 10 in the NFL in runs of 10-plus yards this season among running backs (Stats Pass):

| Running Back | 10-Plus-Yard Runs |
|--------------------------------------|-------------------|
| 1. Nick Chubb, CLE | 29 |
| 2. Josh Jacobs, LV | 27 |
| Derrick Henry, TEN | 24 |
| 4t. Saquon Barkley, NYG | 23 |
| 4t. Dalvin Cook, MIN | 23 |
| 6. Miles Sanders, PHI | 22 |
| 7. Aaron Jones, GB | 21 |

- Jones is tied for No. 8 among running backs in rushes of 20-plus yards (five) this season (Stats Pass).
- Among running backs, Jones ranks No. 6 in the league with 40 rushing first downs this season (TruMedia).
- Among running backs, Jones ranks No. 4 in the NFL in first downs per rush this season (TruMedia):

| Running Back | First-Downs-Per-Rush Pct. |
|----------------------|---------------------------|
| 1. Josh Jacobs, LV | 31.7 |
| 2. Cordarrelle Patte | son, ATL 29.1 |
| 3. James Conner, AF | 28.1 |
| 4. Aaron Jones, GB | 28.0 |
| 5. Jamaal Williams, | DET 27.7 |

- Jones ranks No. 10 in the league this season with 3.74 yards after contact per rush (TruMedia).
- RB AJ Dillon ranks No. 8 among running backs with a third-down rush-conversion percentage of 70.0 while Jones ranks No. 11 at 63.6 percent (TruMedia).
- P Pat O'Donnell is tied for No. 5 in the NFL in punts landed inside the 20-yard line this season (21).
- O'Donnell is tied for No. 3 in the league in fewest touchbacks this season (one).
- O'Donnell posted a 44.3-yard net average on four punts in Week 11, his second-best net average this season (min. four punts).

THE DOPE SHEET

MORE NOTES AFTER WEEK 11

- QB Aaron Rodgers ranks in the top 10 in the NFL this season in TD passes (19, No. 4), passing yards (2,542, No. 6) and completions (243, No. 6).
- Rodgers is tied for No. 3 in the NFL in completions of 20-plus yards this season (Statspass):

| | Completions Of | | | |
|------------------------|----------------|--|--|--|
| <u>Player</u> | 20-Plus Yards | | | |
| 1. Patrick Mahomes, KO | 47 | | | |
| 2. Jared Goff, DET | 38 | | | |
| 3t. Aaron Rodgers, GB | 37 | | | |
| 3t. Josh Allen, BUF | 37 | | | |
| 5t. Joe Burrow, CIN | 35 | | | |
| 5t. Davis Mills, HOU | 35 | | | |

Rodgers is tied for No. 5 in the NFL in TD passes of 20-plus yards (Stats Pass):

| | Passing TDs Of | | |
|-----------------------|----------------|--|--|
| <u>Player</u> | 20-Plus Yards | | |
| 1. Geno Smith, SEA | 9 | | |
| 2t. Josh Allen, BUF | 8 | | |
| 2t. Joe Burrow, CIN | 8 | | |
| 2t. Derek Carr, LV | 8 | | |
| 5t. Aaron Rodgers, GB | 7 | | |
| 5t. Jalen Hurts, PHI | 7 | | |

Rodgers is tied for No. 1 in the NFL in games with multiple TD passes this season:

| Gam | Games With Multiple | | |
|-------------------------|---------------------|--|--|
| Player | TD Passes | | |
| 1t. Aaron Rodgers, GB | 8 | | |
| 1t. Geno Smith, SEA | 8 | | |
| 1t. Patrick Mahomes, KC | 8 | | |
| 4t. Joe Burrow, CIN | 7 | | |
| 4t. Derek Carr, LV | 7 | | |
| 6. Josh Allen, BUF | 6 | | |

- Dating back to 2020, Rodgers has thrown multiple TD passes in 36 of the 43 regular-season games he has played, No. 1 in the NFL over that span (Patrick Mahomes is No. 2 with 33).
- Rodgers has thrown multiple TD passes in nine of his last 10 home starts. He has thrown 12 TD passes with just one INT in six home games this season.
- Green Bay limited the Tennessee Titans to 88 rushing yards on 32 carries in Week 11, an average of 2.75 yards per carry that was the top mark posted by the Packers in a game (min. 30 att.) since they allowed 64 yards on 33 carries (1.94 avg.) vs. Detroit on Nov. 6, 2017.
- Green Bay is one of two teams to not allow 30-plus points in 11 games this season (Indianapolis). It is the first time since 2010 that the Packers have not allowed 30 points in any of the first 11 games when Green Bay did it in the first 13 games of the season. It is also the longest streak by the Packers in a single season since the 13-game streak in 2010.
- Despite missing almost two games due to injury, CB Jaire Alexander ranks No. 5 in the league in passes defensed this season:

| <u>Player</u> | Passes Defensed |
|--------------------------|-----------------|
| 1. Ahmad Gardner, NYJ | 14 |
| 2. Trevon Diggs, DAL | 13 |
| 3. Patrick Peterson, MIN | 12 |
| 4. James Bradberry, PHI | 11 |
| 5. Jaire Alexander, GB | 10 |

Alexander is tied for No. 8 in the NFL with three interceptions this season.

- CB Rasul Douglas posted his second interception of the season in Week 11, the fourth time in his six seasons in the NFL that he has registered multiple INTs. His seven INTs since 2021 are tied for No. 5 in the league over that span.
- The Green Bay defense is No. 9 in the NFL in interception rate (2.58 pct.) this season.
- The Packers have seven takeaways since Week 7, tied for No. 5 in the NFL over that span.
- The Green Bay defense ranks No. 5 in the NFL in goalto-go efficiency this season:

| Team | Defense - Goal-To-Go Percentage |
|------------------------------|---------------------------------|
| 1. Denver | 50.0 |
| Washingtor | n 52.6 |
| 3. L.A. Rams | 53.3 |
| 4. L.A. Charge | rs 57.1 |
| 5. Green Bay | 60.0 |

- Seven teams (Chicago, Cleveland, Houston, Kansas City, L.A. Rams, New England) have held an opponent to less than 100 net yards passing in a game this season and the Packers, Bears, Patriots and Texans are the only ones to do it twice.
- The Packers rank No. 5 in the NFL in net passing yards allowed per game:

| Team | Net Passir | ng Yards Allowed Per Gam | e |
|------------|------------|--------------------------|---|
| 1. Dallas | | 174.5 | |
| 2. Philade | Iphia | 178.4 | |
| 3. Denver | | 186.8 | |
| 4. New En | igland | 188.3 | |
| 5. Green I | Bay | 192.5 | |

- Dating back to 2021, the Packers have allowed fewer than 300 net passing yards in 25 of 28 games, tied for No. 2 in the NFL over that span (Indianapolis is No. 1 with 26).
- Green Bay's defense ranks in the top 10 in the NFL in a few third-down categories:

| | Opponent Third-And-10- | | | |
|------------------|------------------------------|--|--|--|
| Team | Plus Yards | | | |
| 1. Washington | 5.6 (2-36) | | | |
| 2. Denver | 7.5 (3-40) | | | |
| 3. Pittsburgh | 8.3 (3-36) | | | |
| 4. Dallas | 9.3 (4-43) | | | |
| 5. Green Bay | 9.4 (3-32) | | | |
| Team Defe | ense - Third-Down Percentage | | | |
| 1. Tennessee | 30.15 | | | |
| 2. Baltimore | 32.76 | | | |
| 3. Washington | 32.85 | | | |
| 4. Denver | 34.06 | | | |
| 5. N.Y. Giants | 34.17 | | | |
| 6. Indianapolis | 34.27 | | | |
| 7. Dallas | 34.56 | | | |
| 8. Green Bay | 34.92 | | | |
| | Opponent Third-And- | | | |
| Team | 6-Plus Yards | | | |
| 1. San Francisco | 13.2 (9-68) | | | |
| 2. Denver | 14.3 (10-70) | | | |
| 3. Dallas | 14.5 (9-62) | | | |
| 4. Washington | 16.4 (10-61) | | | |
| 5. Pittsburgh | 16.7 (11-66) | | | |
| 6. Philadelphia | 18.6 (11-59) | | | |
| 7. Indianapolis | 19.4 (14-72) | | | |
| 8. Kansas City | 21.2 (11-52) | | | |
| 9. Green Bay | 21.3 (13-61) | | | |

[▶] LB Preston Smith led the defense with 1.5 sacks in Week 11, his 20th game recording at least one sack since joining the Packers in 2019, the most on the team over that span.

THE DOPE SHEET

THE DOPE ON THIS WEEK'S OPPONENT: Packers at Eagles:



Regular season, all-time: 27-15 Postseason, all-time: 1-2 All-time, at Philadelphia (regular season): 9-9 (2-3 at Lincoln Financial Field) Streaks: Green Bay has won three of the last four meetings. Last meeting, regular season: Dec. 6, 2020, Lambeau Field, Packers won, 30-16

COACHES CAPSULES

Matt LaFleur: 45-20-0, .692; (2-3 postseason); 4th NFL season

Nick Sirianni: 18-10-0, .643; (0-1 postseason); 2nd NFL Season

Head to Head: LaFleur 0-0 vs. Sirianni

vs. Opponent: LaFleur 1-1 vs. Eagles; Sirianni 0-0 vs. Packers

MATT LaFLEUR...In his fourth season as the Packers' 15th head coach.

- In his 14th season in the NFL, having previously served as an offensive coordinator for two seasons (L.A. Rams, 2017; Tennessee, 2018), a quarterbacks coach for six seasons (Washington, 2010-13; Atlanta, 2015-16), and an offensive assistant for two seasons (Houston, 2008-09).
- With a 13-4 record in 2021, led the Packers to a third straight NFC North crown while also earning the No. 1 seed in the NFC for the second consecutive season.
- Became the first coach in NFL history to post 13-plus wins in three straight seasons and his 39 wins from 2019-21 passed George Seifert (38) for the most wins by a head coach in his first three seasons in the league (Elias Sports Bureau). His 39 wins are also tied for the second most by a coach over any three-season span in NFL history, trailing only Mike Ditka's 40 wins with the Chicago Bears 1985-87.
- Guided the Packers to a 22-2 record (.917) in the regular season at Lambeau Field in 2019-21, the top mark in the NFL over that span and the best home winning percentage by a Packers head coach in his first three seasons. His 22 wins at home were also the most in NFL history by a coach in his first three seasons.
- In 2019, became the first coach in club history to lead the team to the playoffs in his debut season. Also led the largest one-year win improvement in team history (plus-seven).

NICK SIRIANNI...In his second season as the Eagles' 24th head coach.

- Led the Eagles to a 9-8 record and a playoff appearance in 2021, becoming the third head coach in franchise history to reach the postseason in their first year as head coach.
- Under his leadership in 2021, the Eagles ranked No. 1 in the league in both rushing yards (franchise-record 2,715) and rushing touchdowns (25). Philadelphia also registered the second-most defensive TDs (five) in the NFL and ranked No. 10 in total defense (328.8 ypg).
- Served as the offensive coordinator for Indianapolis for three seasons (2018-20), helping the Colts rank No. 8 in the NFL in scoring (25.9 pg) and No. 2 in sacks allowed (71) over that span. Also spent five seasons with the Los Angeles/San Diego Chargers (2013-17) and four years with the Kansas City Chiefs (2009-12).

THE PACKERS-EAGLES SERIES

- The Packers swept the first nine contests in the series and won 16 of 17 regular-season meetings from 1933-70.
- En route to winning Super Bowl XLV, Green Bay beat the Eagles in Philadelphia twice, a 27-20 victory in the season opener and a 21-16 win in the NFC Wild Card playoffs.
- The Packers also defeated the Eagles in Week 2 of the 1996 season, 39-13, as part of a 13-3 season that led to a Super Bowl XXXI title.
- Green Bay won the last game between the teams at Lincoln Financial Field, a 27-13 win on Monday Night Football in 2016 that was the start of a season-ending

six-game winning streak for the Packers as they finished with a 10-6 record en route to an NFC title game berth.

 The Eagles handed Hall of Fame head coach Vince Lombardi his only postseason defeat in the 1960 NFL Championship, 17-13.

NOTABLE CONNECTIONS

Packers CB Rasul Douglas, who attended East Orange (N.J.) High School, was drafted by the Eagles in the third round in 2017 and played three seasons (2017-19) for Philadelphia... Packers S Rudy Ford played in 18 games for the Eagles in 2019-20...Packers LB Eric Wilson appeared in seven games for the Eagles in 2021...Packers G Jon Runyan attended St. Joseph's Prep in Philadelphia, and his father, Jon Sr., played nine seasons (2000-08) for the Eagles...Packers T Yosh Nijman was born in Orange, N.J., and attended Columbia High School in Maplewood, N.J. ... Packers S Darnell Savage attended Caravel Academy in Bear, Del. ...Packers S Adrian Amos (2011-14) and T Rasheed Walker (2018-21) both played collegiately at Penn State...Packers running backs coach Ben Sirmans was born in East Orange, N.J. ... Packers inside linebackers coach Kirk Olivadotti was born in Wilmington, Del. ...Packers quarterbacks coach Tom Clements is from McKees Rocks, Pa. ...Packers wide receivers/passing game coordinator Jason Vrable is from South Park, Pa. ... Packers senior analyst John Donovan was born in River Edge, N.J., and was an assistant defensive backs coach for Villanova in 1997...Eagles LB T.J. Edwards played at the University of Wisconsin from 2015-18...Eagles LS Rick Lovato appeared in two games for the Packers during the 2015 season...Packers defensive coordinator Joe Barry and assistant special teams coach Byron Storer coached on the San Diego Chargers' staff in 2013 with Eagles head coach Nick Sirianni and tight ends coach Jason Michael...Barry and Storer also coached on the Chargers' staff with Eagles offensive coordinator Shane Steichen in 2012...Steichen and Packers special teams coordinator were on the San Diego staff together in 2011...Bisaccia and Storer coached on the Raiders' staff with Eagles running backs/assistant head coach Jemal Singleton in 2018...Packers offensive coordinator Adam Stenavich and Eagles special teams coordinator Michael Clay coached on the San Francisco 49ers' staff together from 2017-18...Packers defensive backs/passing game coordinator Jerry Gray and Eagles defensive coordinator Jonathan Gannon coached together in Tennessee from 2012-13 and again in Minnesota from 2014-17...Gray also coached with Eagles linebackers coach Nick Rallis in Minnesota in 2018...Packers offensive line coach Luke Butkus and Eagles wide receivers coach Aaron Moorehead were teammates at Illinois from 1999-2001... Eagles passing game coordinator Kevin Patullo and Vrable were both assistants for the New York Jets from 2015-16... Eagles defensive line coach Tracy Rocker coached the defensive line for South Carolina in 2020 when Packers LB Kingsley Enagbare played for the Gamecocks...Packers head coach Matt LaFleur and Barry were on the Rams' staff in 2017 when Eagles DE Robert Quinn played for Los Angeles and Barry was with the Rams in 2018 when Eagles DL Ndamukong Suh played there...Former college teammates include: Packers LB Quay Walker and DL Devonte Wyatt and Eagles DT Jordan Davis and LB Nakobe Dean (Georgia); Packers G/T Royce Newman and Eagles WR A.J. Brown (Mississippi); Packers LB Preston Smith and Eagles DT Fletcher Cox and CB Darius Slay (Mississippi State); Packers C/G Josh Myers and Eagles RB Trey Sermon (Ohio State); Packers T Rasheed Walker and Eagles RB Miles Sanders (Penn State),

LAST MEETING, REGULAR SEASON

Dec. 6, 2020, Lambeau Field, Packers won, 30-16

- QB Aaron Rodgers completed 25 of 34 passes for 295 yards and three TDs with no INTs (128.9 rating) as he became the fastest to 400 TD passes in NFL history in terms of games (193) and passing attempts (6,462).
- RB Aaron Jones ran for 130 yards on 15 carries (8.7 avg.) and clinched the game with a career-long 77-yard TD run with 2:36 remaining.
- WR Davante Adams caught 10 passes for 121 yards (12.1 avg.) and two TDs, his seventh straight game with a TD catch as he tied WR Don Hutson's franchise record (1941-42, 1943-44).
- The Packers registerd a season-high seven sacks, their most in a game since posting seven vs. Buffalo in Week 4 of 2018.

A LOOK AT THE SCHEDULE

DOPE SH

The Green Bay Packers' 2022 NFL schedule will feature 17 regular-season games and three preseason games. It is highlighted by five prime-time contests (subject to flexible scheduling) on the original schedule for the ninth straight year (2014-22), seven games against 2021 playoff teams and five contests versus division winners from last year.

- With the three-game preseason schedule implemented last season, the Packers will alternate between hosting one and two preseason games each year. This year, the Packers hosted only one preseason game and it was designated as the Packers Give Back Game, with a benefiting charity to be highlighted through the game and surrounding activities.
- The Packers opened the season at the Minnesota Vikings, marking the fourth straight year and the eighth time in the last 10 seasons that Green Bay has started the season on the road. It was also just the second time ever that Green Bay played at Minnesota in Week 1 (2020).
- Week 2 bought a division opponent at home for the fifth consecutive season when the Packers and Chicago Bears faced off. The game was played on Sunday night, marking the second straight year the home opener was in prime time and the 17th consecutive regular season that the Packers and Bears squared off in a prime-time game.
- It was the third time in the last four seasons that Green Bay has opened up with two division opponents (2019-20).
- The Packers went back on the road in Week 3 as they traveled to face the Tampa Bay Buccaneers, marking the third straight year that Green Bay opened the season with two of the first three games on the road.
- Week 4 brought the Packers back to Lambeau Field for a matchup with the New England Patriots. Green Bay won the game, giving them their second straight victory over the Patriots at Lambeau Field (2014).
- For the first time in franchise history, Green Bay traveled to London, where it faced off against the New York Giants in Week 5.
- The Packers returned to the states to host the New York Jets in Week 6. It marked the first time since 2010 that Green Bay played both New York teams in the same season.
- The Packers finish October and start November with three straight road games, marking just the third time this century (2012 and 2016) that Green Bay plays three straight contests on the road. The Packers traveled to play the Washington Commanders in Week 7, then the Buffalo Bills in Week 8 and the Detroit Lions in Week 9. The Week 8 matchup was the first prime-time game between the Packers and Bills.
- Green Bay returned to Lambeau for back-to-back home games in Weeks 10-11, first hosting the Dallas Cowboys and then playing on Thursday night against the Tennessee Titans. It was the first time Green Bay played an AFC opponent in a Thursday night contest.
- Weeks 12 and 13 will be on the road to end a run of a five road trips in seven games.

- The Packers first go east to play the Philadelphia Eagles in the first Sunday night matchup between the two teams and then travel to Chicago to take on the Bears.
- For the first time since 2014, Green Bay enters its bye (Week 14) after a road game. It is the latest bye ever for Green Bay, and it is just the fifth time since 1990 that the Packers have had a bye in Week 10 or later (Week 13 in 2021, Week 11 in 2019, Week 10 in 2012 and 2010).
- ► Green Bay will end the regular season with three of its last four at home for the first time since 2011.
- In Week 15, the Packers host the Los Angeles Rams on Monday Night Football, marking the latest MNF contest ever at Lambeau Field.
- For the second straight year and for the fourth time in franchise history, the Packers will play on Christmas. It will be the first time Green Bay will play on the road on the holiday, as it travels to Florida to face the Miami Dolphins.
- The Packers will finish the regular season the same way they started it, against two division opponents. Green Bay will end the regular season with back-toback NFC North games for the fifth time in the last seven seasons. It is the first time ever that Green Bay will play two regular-season home games in January.
- In Week 17, the Minnesota Vikings come to town and the regular season will end on either Saturday or Sunday with a visit from the Detroit Lions in Week 18.

A closer look at the 2022 opponents:

| | | Last Overall | Last Lambeau Field |
|------------------|------------|----------------------|--------------------|
| Home Games | '21 Record | Meeting/Result | Meeting/Result |
| Bears | 6-11 | 12/12/21, W, 45-30 | 12/12/21, W, 45-30 |
| Patriots | 10-7 | 11/4/18, L, 31-17 | 11/30/14, W, 26-21 |
| New York Jets | 4-13 | 12/23/18, W, 44-380T | 9/14/14, W, 31-24 |
| Cowboys | 12-5 | 10/6/19, W, 34-24 | 10/16/16, L, 30-16 |
| Titans | 12-5 | 12/27/20, W, 40-14 | 12/27/20, W, 40-14 |
| Los Angeles Rams | 12-5 | 11/28/21, W, 36-28 | 11/28/21, W, 36-28 |
| Vikings | 8-9 | 1/2/22, W, 37-10 | 1/2/22, W, 37-10 |
| Lions | 3-13-1 | 1/9/22, L, 37-30 | 9/20/21, W, 35-17 |
| Totals | 67-68-1 | (.496) | |

| | | Last Overall | | |
|----------------------------|------------|--------------------|--|--|
| Road Games | '21 Record | Meeting/Result | | |
| Vikings | 8-9 | 1/2/22, W, 37-10 | | |
| Buccaneers | 13-4 | 1/24/21, L, 31-26 | | |
| New York Giants | 4-13 | 12/1/19, W, 31-13 | | |
| Commanders | 7-10 | 10/24/21, W, 24-10 | | |
| Bills | 11-6 | 9/30/18, W, 22-0 | | |
| Lions | 3-13-1 | 1/9/22, L, 37-30 | | |
| Eagles | 9-8 | 12/6/20, W, 30-16 | | |
| Bears | 6-11 | 12/12/21, W, 45-30 | | |
| Dolphins | 9-8 | 11/11/18, W, 31-12 | | |
| Totals | 70-82-1 | (.461) | | |
| Overall | 137-150-2 | (.478) | | |
| + - NFC Wild Card Playoff | | | | |
| ^ – NFC Divisional Playoff | | | | |
| * – NFC Championship | | | | |

Last Meeting at Site/Result

11/21/21, L, 34-31 10/18/20, L, 38-10 12/1/19, W, 31-13 9/23/18, L, 31-17 12/14/14, L, 21-13 1/9/22, L, 37-30 11/28/16, W, 27-13 10/17/21, W 24-14 10/12/14, W, 27-14

THE DOPE SHEET

CONSECUTIVE-SELLOUT STREAK

Due to health-and-safety concerns, the Packers made the decision to first not have fans at home games and then to sell a limited number tickets to a few home games in 2020 due to the pandemic, which put a pause to the franchise's sellout streak. The Packers were happy to welcome back full crowds for the 2021 season and after Week 11 against the Tennessee Titans in 2022, the sellout streak moved to 362 regular-season games at Lambeau Field (not including replacement games).

- The league's longest-tenured stadium, Lambeau Field is hosting its 66th season of football in 2022. For the victory over Seattle in the Divisional round of the 2019 playoffs, 78,998 Packers fans filled Lambeau Field for the second-highest paid attendance in stadium history (79,704 in the Divisional round of the 2014 playoffs versus Dallas).
- Across American professional sports, only Boston's Fenway Park (1912) and Chicago's Wrigley Field (1914) have longer tenures.

PACKERS IN WEEKLY 2022 TEAM RANKINGS

| | | NFL Offense | | NFL Defense | | | |
|--------------------|------|-------------|------|-------------|----|------|----------|
| After | ~ | | | | | | |
| Week | | Total | Rush | Pass | | Rush | Pass |
| 1 | @MIN | 19 | 15 | 16 | 25 | 21 | 24 |
| 2 | CHI | 11 | 6 | 20 | 10 | 27 | 4 |
| 3 | @TB | 12 | 9 | 19 | 6 | 18 | 7 |
| 4 | NE | 6 | 7 | 16 | 5 | 22 | 3 |
| 5 | NYG | 9 | 11 | 20 | 5 | 21 | 2 |
| 6 | NYJ | 15 | 13 | 17 | 5 | 27 | 1 |
| 7 | @WAS | 20 | 18 | 17t | 8 | 27 | 1 |
| 8 | @BUF | 17 | 15 | 22 | 8 | 29 | 2 |
| 9 | @DET | 14 | 14 | 15 | 6 | 26 | 2 |
| 10 | DAL | 13 | 12 | 16 | 9 | 26 | 3 |
| 11 | TEN | 15 | 14 | 19 | 14 | 24 | 5 |
| GB in 3 | 2021 | 10 | 18 | 8 | 9 | 11 | 10 |
| GB in 3 | 2020 | 5 | 8 | 9 | 9 | 13t | 7 |
| GB in 3 | 2019 | 18 | 15 | 17 | 18 | 23 | 14 |
| GB in 2 | 2018 | 12 | 22 | 9 | 18 | 22 | 12 |
| GB in 2 | 2017 | 26 | 17 | 25 | 22 | 17 | 23 |
| GB in 3 | 2016 | 8 | 20 | 7 | 22 | 8 | 31 |
| GB in 2 | 2015 | 23 | 12 | 25t | 15 | 21 | 6 |
| GB in 2 | 2014 | 6 | 11 | 8 | 15 | 23 | 10 |
| GB in | | 3 | 7 | 6 | 25 | 25 | 24 |
| GB in 3 | 2012 | 13 | 20 | 9 | 11 | 17 | 11 |
| GB in 3 | | 3 | 27 | 3 | 32 | 14 | 32 |
| GB in | | 9 | 24 | 5 | 5 | 18 | 5 |
| GB in 3 | | 6 | 14 | 7 | 2 | 1 | 5 |
| GB in 2 | | 8 | 17 | 8 | 20 | 26 | 12 |
| GB in | | 2 | 21 | 2 | 11 | 14 | 12 |
| GB in 2 | | 9 | 23 | 8 | 12 | 13 | 17 |
| GB in 2 | | 18 | 30 | 7 | 7 | 23 | 1 |
| GB in 3 | | 3 | 10 | ŝ | 25 | 14 | 25 |
| GB in 2 | | 4 | 3 | 16 | 17 | 10 | 23 |
| GB in 3 | | 12 | 12 | 10 | 12 | 21 | 3 |
| GB in 2 | | 6 | 21 | 3 | 12 | 16 | 15 |
| GB in 2 | | 15 | 23 | 8 | 15 | 8 | 19 |
| GB in 3 | | | 23 | | 19 | 22 | |
| GB in : GB in : | | 9 5 | 21 | 7 3 | 4 | 4 | 18 10 |
| - | | - | | | - | | |
| GB in : | | 4 | 12 | 3 | 7 | 20 | 8 |
| GB in : | | 5 | 11 | 5 | 1 | 4 | 1 |
| GB in : | | 7 | 26 | 3 | 14 | 7 | 21 |
| GB in : | | 9 | 19 | 9 | 6 | 3 | 15 |
| GB in : | | 19 | 22 | 18 | 2 | 8 | 7 |
| GB in : | 1992 | 15 | 21 | 9 | 23 | 16 | 23 |
| | | | | | | | |

PLAYERS OF THE WEEK

- WR Christian Watson was named Pepsi NFL Rookie of the Week for Week 10 after recording four receptions for 107 yards (26.8 avg.) and three touchdowns.
- Watson was the fourth Packers wide receiver to win the honor, joining Greg Jennings (Week 3, 2006), James Jones (Week 8, 2007) and Romeo Doubs (Week 3, 2022).
- P Pat O'Donnell was named NFC Special Teams Players of the Week for games played in Week 3. O'Donnell punted seven times with a 48.4-yard average (44.7 net) and placed a career-high five punts inside the 20-yard line in the Packers' win over Tampa Bay.
- This was O'Donnell's first career Special Teams Player of the Week award and he joined Craig Hentrich (Week 11, 1994) and Tim Masthay (Week 8, 2010; Week 13, 2011; Week 2, 2012) as the third Packers punter to earn the honor.
- O'Donnell is the third former University of Miami punter to earn the award, joining Matt Bosher (Week 16, 2014) and Jeff Feagles (Week 13, 1995 and Week 13, 2005).
- Doubs was named Pepsi NFL Rookie of the Week for Week 3. Doubs posted eight receptions on eight targets for 73 yards (9.1 avg.) and his first career TD.
- Doubs was the first player out of the University of Nevada to be named rookie of the week.
- RB Aaron Jones was voted the FedEx Ground NFL Player of the Week for Week 2 via fan vote.
- It was the fifth time Jones won the award, tying Ahman Green for the most Ground awards by a Packer.
- Since 2017, when Jones entered the league, he is tied for fourth-most Ground wins with Alvin Kamara and Joe Mixon. Only Derrick Henry (15), Dalvin Cook (six) and Jonathan Taylor (six) have more in that timeframe.

PRONUNCIATION GUIDE

| PLAYERS | |
|----------------------|---------------------|
| Ramiz Ahmed | ruh-MEEZ ah-med |
| Jaire Alexander | ji-air |
| Adrian Amos | AY-miss |
| David Bakhtiari | bock-tee-R-ee |
| Corey Ballentine | bal-en-tine |
| De'Vondre Campbell | duh-VONN-dray |
| Josiah Deguara | duh-gwa-rah |
| Romeo Doubs | DOBBS |
| Rasul Douglas | rah-sool |
| Kingsley Enagbare | ee-nag-BAR-ee |
| Travis Fulgham | full-gum |
| Tipa Galeai | tee-puh nah-lee-eye |
| La'Darius Hamilton | |
| Shemar Jean-Charles | john charles |
| Elgton Jenkins | EL-ton |
| Dallin Leavitt | DAL-in LEV-it |
| Allen Lazard | |
| Yosh Nijman | |
| Keisean Nixon | |
| Jarran Reed | |
| Kiondre Thomas | |
| Robert Tonyan | |
| Samori Toure | |
| Juwann Winfree | juh-wann |
| | |
| COACHES/FRONT OFFICE | |
| Rich Bisaccia | |
| Tom Clements | |
| Wendel Davis | WEN-del |

| Tom Clements KLEMM-ints |
|----------------------------------|
| Wendel Davis WEN-del |
| Ryan Downard DOWN-erd |
| Brian Gutekunst |
| Matt LaFleur la-flew-er |
| Mark Lovatluh-VOTT |
| Ryan Mahaffeymuh-HAFF-ee |
| Kirk Olivadottiah-luh-vuh-DOT-ee |
| Jason Rebrovichreb-row-vitch |
| Adam StenavichSTEN-uh-vitch |
| |

BRIAN GUTEKUNST INTERVIEWS

 One-on-one interviews with Gutekunst should be arranged through Jason Wahlers (920-569-7210).

MATT LaFLEUR PRESS CONFERENCES

- During the regular season, LaFleur generally will be available in-person to media in the media auditorium on Monday, Wednesday, Thursday, Friday and after games.
- ▶ One-on-one interviews with LaFleur should be arranged through Jason Wahlers (920-569-7210).

PLAYER INTERVIEWS

E DOPE SH

- During the regular season, players on the active roster will be availble in-person to media in the locker room generally on Monday, Wednesday, Thursday, Friday and following games.
- All interviews with players on the practice squad or injured reserve need to be requested and approved through the communications department.
- At the conclusion of all games, players will be made available following the NFL's standard "cooling-off" period.
- Any requests to interview players other than on the aforementioned days should be directed to a member of the Packers' communications department.

ASSISTANT COACH AVAILABILITY

- Coordinators Adam Stenavich (offense), Joe Barry (defense) and Rich Bisaccia (special teams) – will continue to serve as primary spokesmen in their respective areas.
- During the regular season, coordinators will be available in-person to a limited number of media in the media auditorium once a week. Offensive and defensive position coaches generally will be available inperson. Specific availability will be included in our weekly advisory.
- Following games, LaFleur will be the only coach available to the media.
- Position coaches are available for questions on specific players and their position group only. Broader interview topics need to be directed to the respective coordinators.
- No assistant coach should be contacted directly by telephone (at his desk, home or on his cell phone), or by email. All interviews must be arranged through the communications department.
- Sarah Quick (920-569-7213) serves as the primary contact for assistant coaches. In her absence, feel free to contact another member of the communications staff.

PRACTICE ACCESS, PHOTOGRAPHY AND SOCIAL-MEDIA GUIDELINES

- During the regular season, practices will be open to local media who regularly cover the team for designated periods during the beginning of each session. Also as in prior years, photo/video opportunities will be limited to the beginning portions of practice.
- The team reserves the right to limit photography/ video to certain periods for competitive reasons. This restriction applies to both training-camp and regularseason practices.
- During practice periods in which B-roll and still photography are NOT permitted, the media may not utilize camera phones, either. The communications staff will alert the media of the permissible "shooting" periods before and during each practice.
- Video of practice or press conferences by an individual

or media outlet can be posted on social-media sites in compliance with the NFL online-content policy.

- No live-streaming or live broadcast of practice or press conferences or open locker room is permitted by an individual or media outlet at any time on any platform.
- NO entries about specific schemes, personnel groupings or anything that might be related in any way to game planning. If you have ANY questions about this, please ask a member of the Packers' communications staff before posting.
- NO entries regarding "football communications," including specific exchanges between coaches and players that might be overheard. Acknowledgement that the conversation occurred is acceptable, but we ask that the details of the conversation be withheld.
- NO detailed speculation as to the potential nature or severity of an injury. Once again, acknowledging that an injury occurred and providing general details (i.e., "right leg ..." or "left wrist ...") is permitted, but anything beyond that would be purely speculative and possibly inaccurate.
- Media are NOT permitted to photograph or shoot b-roll of injured players rehabbing on the practice field.
- Photographers (video and still) are asked to avoid filming, photographing, printing and/or airing any shots of any injury situation, while the injury occurs, while trainers attend to/treat the injured player, and while the player is leaving the field, either on his own or with aid. This includes minor injuries.

ONLINE-CONTENT POLICY

Accredited Organizations may supplement its traditional media distribution platform (e.g., newspaper, television, radio) with other new media distribution platforms that it controls (e.g., websites, official social media accounts, applications, podcasts), provided that, with respect to such new media distribution platforms: (i) any use of film or video or digital still images is limited to a reasonable amount or number (as applicable), and used only to illustrate or support news and editorial coverage of the Game or Event (as opposed to use in connection with or on commercial products (e.g., apparel, posters, commemorative programs, or other types of souvenir or other merchandise, or sponsored content) purposes; (ii) any use of film or video or digital still images is not used to create Simulated Video of game action; (iii) no video of game action is used (except that, if the Accredited Organization is a television broadcaster. Game or Event highlights may be shown as part of a single, non-archived, online "simulcast" of any regularly scheduled television news programming the Accredited Organization may broadcast, provided it adheres to the limits on such broadcasts set forth below); and (iv) use of non-game audio and video content obtained as a result of credentialed card access (e.g., press conferences, training camp, practice and/or interviews at NFL venues or events): (1) must be limited to 90 seconds maximum per day (180 seconds maximum -- 90 seconds per Member Club -- in two-Member Club markets), (2) may not be posted or streamed "live" or in real time in any form or medium and may not be archived (i.e., made available for on-demand public access for more than 24 hours after posting, etc.), (3) may appear only in an editorial context (i.e., no sponsorship, merchandising or advertising integrated with or around the content, including digital advertising, etc.), and (4) must be accompanied by links back to NFL.com and to the applicable Member Club's web site.

THE DOPE SHEET

INJURY INFORMATION

All injury information will be issued by Head Coach Matt LaFleur. Please do not address injury questions to another coach or staff member.

CELL PHONES

The team does not tolerate cell-phone distractions at practice. Please set all phones to off or vibrate. Phone conversations are strongly discouraged, but if necessary, should be conducted well away from the field.

POOL REPORTER

As assigned by the Professional Football Writers of America (PFWA), the Green Bay pool reporter for the 2022 season is Rob Demovsky of ESPN.com. Pete Dougherty of the Green Bay Press-Gazette is the alternate.

MISCELLANEOUS

- All items brought to practice (cameras, bags, tripods, equipment, etc.) should be stored against the wall, away from the field, for safety reasons.
- Food is not allowed during practice.
- Any equipment not stored should be held at all times; when avoiding oncoming action, it is important that anything in your possession moves as you move.
- No players or coaches may be actively engaged in conversation or interviewed while practice is in progress.

CREDENTIALS

All credential requests may be requested through Sarah Quick, assistant director of communications, via email: quicks@packers.com. Credentials will not be mailed, unless the requesting outlet provides a Federal Express or UPS number, and if scheduled in advance, should be picked up in person at the Packers' corporate offices, located in the Lambeau Field Atrium. Credentials not obtained prior to gameday will be left at Media Will Call on the south side of the stadium near the Invisalign Gate. Media Will Call opens three hours prior to kickoff.

PHOTO CREDENTIALS

Photo credentials will not be issued to freelance photographers unless on a specific assignment from an accredited organization. Credentials are not provided to "grips" due to space limitations.

GAME-CREDENTIAL DEADLINES

- Following are credential application deadlines for the Packers' regular-season games. All written requests should be directed to Sarah Quick via email at quicks@ packers.com.
- ▶ at Philadelphia Eagles Monday, Nov. 21 by 10 a.m.
- at Chicago Bears Monday, Nov. 28 by 10 a.m.
- vs. Los Angeles Rams Wednesday, Dec. 14 by 5 p.m.
- at Miami Dolphins Monday, Dec. 19 by 10 a.m.
- vs. Minnesota Vikings Wednesday, Dec. 28 by 5 p.m.
- vs. Detroit Lions Tuesday, Jan. 3 by 5 p.m.

ROSTER/ALPHABETICAL

| NO. | NAME Abram Johnathan | POS | | WT | DOB | EXP 4 | COLLEGE Mississippi State | HOMETOWN Columbia Mice | HOW ACQ |
|----------|---|-----------|-------------|------------|------------------------|----------|---------------------------------|---|--------------------------|
| 44 23 | Abram, Johnathan Alexander, Jaire | S CB | | 205 196 | 10/25/1996 2/9/1997 | 4 5 | Mississippi State Louisville | Columbia, Miss. Charlotte, N.C. | W-22 (LV) D1-18 |
| 23 31 | Amos, Adrian | S | 6-0 | 214 | 4/29/1993 | 8 | Penn State | Baltimore, Md. | UFA (Chi.)-19 |
| 69 | Bakhtiari, David | Ť | 6-4 | 310 | 9/30/1991 | 10 | Colorado | San Mateo, Calif. | D4a-13 |
| 35 | Ballentine, Corey | CB | 5-11 | | 4/13/1996 | 4 | Washburn | Topeka, Kan. | FA-22 |
| 51 | Barnes, Krys | LB | 6-2 | | 4/2/1998 | 3 | UCLA | Bakersfield, Calif. | FA-20 |
| 59 24 | Campbell, De'Vondre Carpenter, Tarig | LB S | 6-3 6-3 | 232 230 | 7/1/1993 12/28/1998 | 7 R | Minnesota Georgia Tech | Fort Myers, Fla. Ludowici, Ga. | FA-21 D7a-22 |
| 97 | Clark, Kenny | DL | 6-3 | 314 | 10/4/1995 | 7 | UCLA | Rialto, Calif. | D7a=22 D1-16 |
| 18 | Cobb. Randall | WR | | | 8/22/1990 | 12 | Kentucky | Alcoa, Tenn. | T-21 (Hou.) |
| 56 | Coco, Jack | LS | 6-2 | | 10/9/1998 | R | Georgia Tech | Johns Creek, Ga. | FA-22 |
| 2 | Crosby, Mason | K | 6-1 | 207 | 9/3/1984 | 16 | Colorado | Georgetown, Texas | D6c-07 |
| 84 81 | Davis, Tyler | TE TF | 6-4 6-2 | 252 238 | 4/2/1997 2/14/1997 | 3 3 | Georgia Tech Cincinnati | Bellmore, N.Y. | FA-21 (PS-Ind.) D3-20 |
| 28 | Deguara, Josiah Dillon, AJ | RB | 6-2 6-0 | | 2/14/1997 5/2/1998 | 3 | Boston College | Folsom, Calif. Groton, Mass. | D3-20 D2-20 |
| 87 | Doubs, Romeo | WR | | 204 | 4/13/2000 | R | Nevada | Los Angeles, Calif. | D4a-22 |
| 29 | Douglas, Rasul | CB | 6-2 | 209 | 8/29/1994 | 6 | West Virginia | East Orange, N.J. | FA-21 (PS-Ari.) |
| 55 | Enagbare, Kingsley | LB | 6-4 | 258 | 1/18/2000 | R | South Carolina | Atlanta, Ga. | D5-22 |
| 99 | Ford, Jonathan | DL | 6-5 | 338 | 9/29/1998 | R | Miami (Fla.) | Fort Lauderdale, Fla. | D7b-22 |
| 20 53 | Ford, Rudy Garvin, Jonathan | S LB | 6-0 6-4 | 210 257 | 11/1/1994 7/28/1999 | 6 3 | Auburn Miami (Fla.) | New Hope, Ala. Lake Worth, Fla. | FA-22 D7b-20 |
| 22 | Jean-Charles, Shemar | CB | 5-10 | | 6/20/1999 | 2 | Appalachian State | Miramar, Fla. | D70-20 D5b-21 |
| 74 | Jenkins, Elgton | G/T | 6-5 | | 12/26/1995 | 4 | Mississippi State | Clarksdale, Miss. | D2-19 |
| 33 | Jones, Aaron | RB | 5-9 | | 12/2/1994 | 6 | Texas-El Paso | El Paso, Texas | D5b-17 |
| 13 | Lazard, Allen | WR | 6-5 | 227 | 12/11/1995 | 4 | Iowa State | Urbandale, Iowa | FA-18 (PS-Jax.) |
| 6 | Leavitt, Dallin | S | 5-10 | | 8/8/1994 | 4 | Utah State | Portland, Ore. | FA-22 |
| 89 10 | Lewis, Marcedes | TE QB | 6-6 6-4 | 267 219 | 5/19/1984 11/2/1998 | 17 3 | UCLA Utah State | Long Beach, Calif. Bakersfield, Calif. | FA-18 D1-20 |
| 94 | Love, Jordan Lowry, Dean | DL | 6-6 | 219 | 6/9/1996 | 3 7 | Northwestern | Rockford, III. | D1-20 D4b-16 |
| 58 | McDuffie, Isaiah | LB | 6-1 | 227 | 7/21/1999 | 2 | Boston College | Buffalo, N.Y. | D6b-21 |
| 71 | Myers, Josh | C/G | 6-5 | 310 | 7/16/1998 | 2 | Ohio State | Miamisburg, Ohio | D2-21 |
| 70 | Newman, Royce | G/T | 6-5 | 310 | 8/17/1997 | 2 | Mississippi | Nashville, III. | D4-21 |
| 73 | Nijman, Yosh | T | 6-7 | 314 | 1/2/1996 | 3 | Virginia Tech | Maplewood, N.J. | FA-19 |
| 25 16 | Nixon, Keisean O'Donnell, Pat | CB | 5-10 6-4 | | 6/22/1997 2/22/1991 | 4 9 | South Carolina Miami (Fla.) | Compton, Calif. Lake Worth, Fla. | FA-22 UFA (Chi.)-22 |
| 90 | Reed, Jarran | DL | 6-3 | | 12/16/1991 | 9 7 | Alabama | Goldsboro, N.C. | UFA (KC)-22 |
| 75 | Rhyan, Sean | T/G | 6-5 | 321 | 9/15/2000 | Ř | UCLA | San Juan Capistrano, Calif. | D3-22 |
| 12 | Rodgers, Aaron | QB | 6-2 | | 12/2/1983 | 18 | California | Chico, Calif. | D1-05 |
| 76 | Runyan, Jon | G | 6-4 | 307 | 8/8/1997 | 3 | Michigan | Philadelphia, Pa. | D6a-20 |
| 26 93 | Savage, Darnell | S DL | 5-11 6-4 | 198 330 | 7/30/1997 10/3/1997 | 4 2 | Maryland Florida | Bear, Del. Plantation, Fla. | D1b-19 D5a-21 |
| 93 91 | Slaton, T.J. Smith, Preston | LB | 6-4 6-5 | 330 265 | 11/17/1992 | 8 | Mississippi State | Stone Mountain, Ga. | UFA (Was.)-19 |
| 27 | Taylor, Patrick | RB | 6-2 | 217 | 4/29/1998 | 2 | Memphis | Humble, Texas | FA-20 |
| 78 | Tenuta, Luke | Т | 6-8 | 314 | 9/1/1999 | R | Virginia Tech | Crozet, Va. | W-22 (Ind.) |
| 50 | Tom, Zach | 0L | 6-4 | 304 | 3/26/1999 | R | Wake Forest | Baton Rouge, La. | D4b-22 |
| 85 | Tonyan, Robert | TE | 6-5 | 240 | 4/30/1994 | 5 | Indiana State | McHenry, III. | FA-17 |
| 83 7 | Toure, Samori Walker, Quay | WR LB | 6-1 6-4 | 191 241 | 3/24/1998 5/8/2000 | R R | Nebraska Georgia | Portland, Ore. Cordele, Ga. | D7d-22 D1a-22 |
| 63 | Walker, Rasheed | T | 6-6 | 324 | 2/13/2000 | R | Penn State | Waldorf, Md. | D7c-22 |
| 11 | Watkins, Sammy | WR | 6-1 | 211 | 6/14/1993 | 9 | Clemson | Fort Myers, Fla. | UFA (Bal.)-22 |
| 9 | Watson, Christian | WR | 6-4 | 208 | 5/12/1999 | R | North Dakota State | Tampa, Fla. | D2-22 |
| 45 | Wilson, Eric | LB | 6-1 | 230 | 9/26/1994 | 6 | Cincinnati | Redford, Mich. | FA-22 (PS-NO) |
| 95 | Wyatt, Devonte | DL | 6-3 | 304 | 3/31/1998 | R | Georgia | Decatur, Ga. | D1b-22 |
| | Reserve (4) | | | | | _ | | | |
| 40 52 | Galeai, Tipa Gary, Rashan | LB LB | 6-5 6-5 | 229 277 | 2/26/1997 12/3/1997 | 2 4 | Utah State Michigan | Euless, Texas Paramus, N.J. | FA-20 D1a-19 |
| 52 67 | Hanson, Jake | C/G | 6-3 6-4 | 296 | 4/29/1997 | 2 | Oregon | Eureka, Calif. | D1a-19 D6b-20 |
| 21 | Stokes, Eric | CB | 6-0 | 194 | 3/1/1999 | 2 | Georgia | Covington, Ga. | D1-21 |
| Non-Fo | otball Illness (NFI) (1) | | | | | | - | | |
| 72 | Jones, Caleb | Т | 6-9 | 370 | 2/10/1999 | R | Indiana | Indianapolis, Ind. | FA-22 |
| Practic | e Squad (16) | | | | | | - | | |
| 34 | Abernathy, Micah | S | 6-0 | 195 | 2/10/1997 | 1 | Tennessee | Norcross, Ga. | FA-22 |
| 17 | Ahmed, Ramiz | K | 5-11 | | 7/27/1995 | 1 | Nevada | Las Vegas, Nev. | FA-22 |
| 80 | Babicz, Josh | TE | 6-6 | | 4/23/1999 | R | North Dakota State | Barrington, III. | FA-22 |
| 82 19 | Cotton, Jeff Etling, Danny | WR QB | 6-2 6-3 | 206 220 | 4/17/1997 7/22/1994 | 1 1 | Idaho Louisiana State | Tucson, Ariz. Terre Haute, Ind. | FA-22 FA-21 |
| 86 | Fulgham, Travis | WR | | | 9/13/1994 | 3 | Old Dominion | Ashburn, Va. | W-22 (Den.) |
| 38 | Gaines, Innis | S | 6-1 | 202 | 8/29/1998 | 1 | TCU | Beaumont, Texas | FA-21 |
| 39 | Goodson, Tyler | RB | 5-9 | 197 | 11/10/2000 | R | lowa | Suwanee, Ga. | FA-22 |
| 54 | Hamilton, La'Darius | LB | 6-2 | 261 | 1/18/1998 | 2 | North Texas | Corrigan, Texas | FA-21 (PS-TB) |
| 96 | Heflin, Jack | DL | 6-3 | 304 | 3/8/1998 | 2 | lowa | Prophetstown, III. | FA-21 |
| 98 48 | Slayton, Chris | DL I B | 6-4 6-2 | 307 | 8/6/1996 | 1 R | Syracuse Middle Tennessee | Crete, III. Oxford, Miss. | W-21 (SF) |
| 48 43 | Thomas, DQ Thomas, Kiondre | CB | 6-2 | 216 185 | 12/4/1998 2/7/1998 | к 1 | Kansas State | Fort Smith, Ark. | FA-22 FA-22 |
| 57 | Ward, Tim | LB | 6-6 | 255 | 8/11/1997 | 3 | Old Dominion | High Point, N.C. | FA-22 |
| 80 | Westbrook, Dede | WR | 6-0 | 178 | 11/21/1993 | 6 | Oklahoma | Cameron, TX | FA-22 |
| 88 | Winfree, Juwann | WR | 6-1 | 210 | 9/4/1996 | 3 | Colorado | Englewood, N.J. | FA-20 |
| | | | | | | | | | |

ROSTER/NUMERICAL

| 12 Aaron Rodgers 0B 6-2 225 12/2/1983 18 California Chico, Calif. 13 Allen Lazard WR 6-5 227 12/11/195 4 Iowa State Urbandale, Iowa FA 16 Pat O'Donnell P 6-4 220 2/2/1991 9 Miami (Fla.) Lake Worth, Fla. 14 18 Randall Cobb WR 5-10 192 8/2/1990 12 Kentucky Alcoa, Tenn. 20 Rudy Ford S 5-10 104 6/2/01998 2 Appalachian State Miramar, Fla. 23 Jaire Alexander CB 5-10 196 2/9/1997 5 Louisville Charlotte, N.C. 24 Tarig Carpenter S 6-3 200 12/28/1997 4 South Carolina Compton, Calif. 25 Keisean Nixon CB 5-10 200 6/22/1997 4 Maryland Bear, Del. 27 Patrick Taylor RB 6- | HOW ACC D6c-07 FR-22 D1-22 D1-22 D1-22 D1-20 D1-20 D1-20 D1-20 D1-20 D1-20 D1-20 D1-20 D1-20 D1-20 D1-20 D1-20 D1-18 D1-18 D1-20 D1-18 D1-20 D1-18 D1-20 D1-20 D1-18 D1-20 D2-20 |
|--|--|
| 6 Dallin Leavitt S 5-10 195 8/8/1994 4 Utah State Portland, Ore. 7 Quay Walker LB 6-4 241 5/8/2000 R Georgia Cordele, Ga. 9 Christian Watson WR 6-4 208 5//2/1999 R North Dakota State Tampa, Fla. 10 Jordan Love 0B 6-4 219 1//1/1994 9 Utah State Bakersfield, Calif. 11 Sammy Watkins WR 6-5 227 1/2/1/1994 1 California Chrico, Calif. 12 Aaron Rodgers 0B 6-2 222 1/2/1/1995 4 Iowa State Urbandale, Iowa FA 18 Raddl Cobb WR 5-0 210 1/1/1/1994 6 Auburn New Hope, Ala. 22 Shemar Jean-Charles CB 5-0 210 1/2/2/1997 2 Auburn New Hope, Ala. Carotten, Calif. 23 Jaire Alexander CB | FA-22 D1-20 D1-20 D1-20 D1-20 D1-20 D1-20 D1-20 D1-20 D1-20 D1-20 D1-20 FA-22 D10-13 D1-19 FA-22 D10-19 FA-22 D10-19 D2-20 D2-20 D2-20 D2-20 D2-20 D2-20 D2-20 D2-21 D2-22 FA-22 D2-22 D2-21 D2-22 D2-21 D2-22 D2-21 D2-22 D2-21 D2-22 D2-21 D2-22 D2-22 D2-21 D2-22 D2-21 D2-22 D2-21 D2-22 D2-21 D2-22 D2-21 D2-22 D2-21 D2-22 D2-21 D2-22 D2-21 D2-22 D2- |
| 7 Ousy Walker LB 6-4 241 5/8/2000 R Georgia Cordels, Ga. 9 Christian Watson WR 6-4 208 5/1/1998 R North Dakota State Tampa, Fia. 11 Sammy Watkins WR 6-1 211 6/14/1993 9 Clemson Fort Myers, Fia. 12 Aaron Rodgers OB 6-2 225 12/11/1994 4 Iowa State Chrio, Calif. 13 Allen Lazard WR 6-5 221 12/11/1994 4 Iowa State Lake Worth, Fia. Fia. 14 Randall Cobb WR 5-10 192 8/22/1990 12 Kentucky Alcoa, Tern. Maima (Fia.) Lake Worth, Fia. 20 Rudy Ford S 6-0 210 11/1/1994 6 Auburn New Hope, Ala. 21 State and canchartes CB 5-10 196 6/2/1997 4 South Carolina Compton, Calif. 22 Keisean Nixon </td <td>D1-22 D1-20 D1-20 D1-20 D1-05 D1-05 -18 (PS-Jax.) UFA (Chi.)-22 FA-22 D5b-21 D1-18 D7-22 FA-22 D1b-19 FA-20 D2-20 +22 (PS-4r.) UFA (Chi.)-19 D5b-17 FA-22 W-22 (LV) A-22 (PS-4r.) UFA (Chi.)-19 D5b-17 FA-22 W-22 (LV) A-22 (PS-4r.) D4b-22 FA-22 D4b-22 FA-22 D6b-21 FA-21 D6b-21 FA-21 D7-22</td> | D1-22 D1-20 D1-20 D1-20 D1-05 D1-05 -18 (PS-Jax.) UFA (Chi.)-22 FA-22 D5b-21 D1-18 D7-22 FA-22 D1b-19 FA-20 D2-20 +22 (PS-4r.) UFA (Chi.)-19 D5b-17 FA-22 W-22 (LV) A-22 (PS-4r.) UFA (Chi.)-19 D5b-17 FA-22 W-22 (LV) A-22 (PS-4r.) D4b-22 FA-22 D4b-22 FA-22 D6b-21 FA-21 D6b-21 FA-21 D7-22 |
| 9 Christian Watson WR 6-4 208 5/12/199 R North Dakda State Tampa, Fla. 10 Jordan Love 0B 6-4 219 11/2/1998 3 Utah State Bakersfield, Calif. 11 Sammy Watkins WR 6-1 211 6/14/1993 9 Clemson Fort Myers, Fla. 12 Aaron Rodgers 0B 6-2 225 12/11/195 4 California Chico, Calif. 13 Allen Lazard WR 6-5 220 12/11/195 4 Iowa State Urbandale, Iowa FA 14 Randall Cobb WR 5-10 128 6/2/1991 12 Kertucky Alcoa. Tenn. Fa 20 Rudy Ford S 6-0 210 11/1/194 6 Auburn New Hope, Ala. 2 21 Jaire Alexander CB 5-10 128 6/2/1998 2 Appalachian State Miramar, Fla. 2 22 Marian Arbo | 02-22 D1-20 D1-05 D1-05 D1-05 D1-05 D1-05 D1-05 D1-05 PK-22 D5b-21 D1-18 D7-22 D5b-21 D1-18 D7-22 D1b-19 FA-22 D1b-19 FA-22 D2-20 D2 |
| 11 Sammy Watkins WR 6-1 211 6/14/1933 9 Clemson Fort Myers, Fla. 12 Aaron Rodgers 0B 6-2 225 12/2/1983 18 California Chico, Calif. 13 Allen Lazard WR 6-5 227 12/11/1995 4 Iowa State Urbandale, Iowa FA 16 Pat O'Donnell P 6-4 220 2/22/1991 9 Miami (Fla.) Lake Worth, Fla. 1 20 Rudy Ford S 6-0 210 11/1/1994 6 Auburn New Hope, Ala. 21 Jaire Alexander CB 5-10 196 2/9/1997 5 Louisville Charlotte, N.C. 23 Jaire Alexander CB 5-10 196 2/9/1997 5 Louisville Charlotte, N.C. 24 Tariq Carpenter S 6-3 230 12/28/1998 Memphis Humble, Texas 26 Darnell Savage S 5-11 198 | UFA (8a1)-22 D1-05 -18 (PS-Jax.) UFA (Chi.)-22 T-21 (Hou.) D50-21 D1-18 D7-22 D50-21 D1-18 D7-22 D10-19 FA-22 D2-20 A-21 (PS-Arl.) UFA (Chi.)-19 D50-17 FA-22 W-22 (LV) A-22 (PS-N0) D40-22 FA-20 D40-22 FA-22 FA-22 FA- |
| 12 Aaron Rodgers 08 6-2 225 12/2/1983 18 California California Chico, Calif. 13 Allen Lazard WR 6-5 227 12/11/1995 4 Iowa State Urbandale, Iowa FA 16 Pat O'Donnell P 6-4 202 2/2/21991 9 Miami (Fia.) Lake Worth, Fia. FA 18 Randall Cobb WR 5-10 192 8/22/1990 12 Kentucky Alcoa, Fenn. 22 Shemar Jean-Charles CB 5-10 196 2/9/1997 5 Louisville Charlotte, N.C. 23 Jaire Alexander CB 5-10 196 2/9/1997 5 Louisville Charlotte, N.C. 24 Tartig Carpenter S 6-3 230 12/28/1997 4 Maryland Bear, Del. 27 Patrick Taylor RB 6-2 217 4/29/1998 2 Memphis Humble, Texas 29 Rasul Douglas | 01-05 -14 (PS-Jac), UFA (Chi)-22 T-21 (Hou.) FA-22 D5b-21 D1-18 D7-22 TFA-22 D1b-19 FA-22 D2-20 D2-20 D2-20 D2-20 D2-20 D2-21 (PS-Ari,) UFA (Chi,)-17 FA-22 FA-22 D4b-22 FA-22 D4b-22 FA-22 D5-22 FA-22 D5-22 FA-22 D6b-21 FA-21 D7-20 D7- |
| 13 Allen Lazard WR 6-5 227 12/11/1995 4 Iowa State Urbandale, Iowa FA 16 Pat O'Donnell P 6-4 220 2/22/1990 9 Miami (Fla.) Lake Worth, Fla. 1 18 Randall Cobb WR 5-10 192 2/22/1990 12 Kertucky Alcoa, Tenn. 20 Rudy Ford S 6-0 210 11/1/1994 6 Auburn New Hope, Ala. 23 Shemar Jean-Charander CB 5-10 196 2/2/1997 5 Louisville Louisville Ludowici, Ga. 24 Tariq Carpenter S 6-3 220 1/2/2/1993 4 South Carolina Compton, Calif. 26 Bescan Nixon CB 5-10 200 6/2/1993 4 Maryland Bear, Del. Alzen 27 Patrick Taylor RB 6-0 247 5/2/1998 3 Boston College Groton, Mass. Groton, Mass. | -18 (PS-Jax.) UFA (Chi.)-22 FA-22 D5b-21 D5b-21 D5b-21 D5b-21 D5b-22 D5b-21 D5-22 D5b-21 FA-22 D5b-21 FA-22 D5b-17 FA-22 W-22 (LV) A-22 (PS-Arl.) D4b-22 FA-22 D5b-17 FA-22 D4b-22 FA-22 D5b-21 FA-22 D6b-21 FA-21 D7c-22 |
| 16 Pat 0 'Donnell P 6-4 220 2/22/1991 9 Miami (Fla.) Lake Worth, Fla. 20 Rudy Ford S 6-0 210 11/1/1994 6 Auburn New Hope, Ala. 20 Rudy Ford S 6-0 210 11/1/1994 6 Auburn New Hope, Ala. 21 Jaire Alexander CB 5-10 184 6/20/1998 2 Appalachian State Charotte, N.C. 24 Tariq Carpenter S 6-3 230 12/28/1998 R Georgia Tech Ludowici, Ga. 25 Keisean Nixon CB 5-10 200 6/22/1994 4 Maryland Baer, Del. 26 Darnell Savage S 5-11 198 7/30/1997 4 Maryland Baer, Del. 27 Patrick Taylor R 6-0 247 5/2/1998 3 Boston College Groton, Mass. F/ 29 Rasul Douglas CB 6-2 208 | UFA (Chi,)-22 T-21 (Hou,) FA-22 D5b-21 D1-18 D7-22 D1b-21 FA-22 D1b-19 FA-20 D2-20 D2-20 D2-20 D2-20 D4-21 (PS-Ari,) UFA (Chi,)-19 FA-20 D4D-22 FA-22 W-22 (LV) A-22 (PS-N0) D4D-22 FA-22 D4D-22 FA-22 D4D-22 FA-22 D4D-22 D4D-22 FA-22 D4D-22 D4D-22 FA-22 D4D-22 D4D-22 FA-22 D4D-22 D4D-22 FA-22 D4D-22 D4D-22 FA-22 D4D-2 |
| 20 Rudy Ford S 6-0 210 11/1/1994 6 Auburn New Hope, Ala. 22 Shemz Aean-Charles CB 5-10 196 2/9/1997 5 Louisville Charlotte, N.C. 24 Tariq Carpenter S 6-3 230 12/28/1998 R Georgia Tech Louisville Charlotte, N.C. 24 Tariq Carpenter S 6-3 230 12/28/1998 R Georgia Tech Louisville Charlotte, N.C. 24 Darnell Savage S 5-11 198 7/30/1997 4 Maryland Baar, Del. 26 Darnell Savage S 5-11 198 7/30/1997 4 Maryland Baar, Del. 27 Patrick Taylor R Be-2 27 7/29/1998 Beenbrint Humble, Texas 28 A Jolinon R B-5 209 2/2/1994 6 Washburn Topeka, Kan. 31 Adrian Amora S 5-11 205 <td>FA-22 D5b-21 D1-18 D7-22 FA-22 D1b-19 FA-20 D2-20 A-21 (PS-Arl.) UPA (Chi.)-19 D5b-17 FA-22 W-22 (LV) A-22 (PS-N0) D4b-22 FA-20 D5-22 FA-20 D5-22 FA-22 D6b-21 FA-21 D7b-22</td> | FA-22 D5b-21 D1-18 D7-22 FA-22 D1b-19 FA-20 D2-20 A-21 (PS-Arl.) UPA (Chi.)-19 D5b-17 FA-22 W-22 (LV) A-22 (PS-N0) D4b-22 FA-20 D5-22 FA-20 D5-22 FA-22 D6b-21 FA-21 D7b-22 |
| 22 She ^m ar Jean-Charles CB 5-10 184 6/20/198 2 Appalachian State Mirramar, Fla. 23 Jaire Alexander CB 5-10 196 2/9/1997 5 Louisville Charlotte, N.C. 24 Tariq Carpenter S 6-3 230 12/28/1998 R Georgia Tech Ludowici, Ga. 25 Keisean Nixon CB 5-10 200 6/22/1997 4 South Carolina Ompton, Calif. 26 Darnell Savage S 5-11 196 7/20/1997 4 Maryland Bear, Del. 27 Patrick Taylor RB 6-0 217 5/2/1998 3 Boston College Groton, Mass. 28 AJ Dillon RB 6-0 214 4/29/1993 8 Penn State Baltimore, Md. 1 31 Adrian Amos S 6-0 214 4/29/1993 4 Washsburn Topeka, Kan. 1 44 Johnathan Abram S | D5b-21 D1-18 D7-222 FA-22 D1b-19 FA-20 D1b-19 FA-20 D4-21 (PS-Ari.) UFA (Chi)-19 D5b-17 FA-22 W-22 (LV) A-22 (PS-N0) D4b-22 FA-20 D5-22 FA-22 D6b-21 FA-21 D7c-22 |
| 23 Jaire Alexander CB 5-10 196 2/9/1997 5 Louisville Charlotte, N.C. 24 Tariq Carpenter S 6-3 230 1/2/2/1997 4 Georgia Tech Ludowici, Ga. 25 Keissean Nixon CB 5-10 200 6/2/2/1997 4 South Carolina Compton, Calif. 26 Darnell Savage S 5-11 198 7/30/1997 4 Maryland Bear, Del. 27 Patrick Taylor RB 5-2 217 4/2/9/1993 8 Memphis Humble, Texas 28 AJ Dilion RB 6-2 207 8/2/9/1994 6 West Virginia East Orange, N.J. FA 31 Adrian Amos S 6-0 214 4/2/9/1993 8 Penn State Baltimore, Md. 10 33 Adron Jones RB 5-9 208 1/2/1994 6 Texas-El Paso El Paso, Texas 5 30 Sonth Anarin S< | D1-18 D7-22 FA-22 D1b-19 FA-20 D2-20 D2-20 D2-21 (PS-Ari.) UFA (Chi.)-19 D5b-17 FA-22 W-22 (LV) A-22 (PS-N0) D4b-22 FA-20 D7b-20 D7b-20 D7b-20 D7b-22 D6b-21 FA-21 D7-22 |
| 24 Tarig Carpenter S 6-3 230 12/28/198 R Georgia Tech Ludowici, Ga. 25 Keissan Nixon CB 5-10 200 6/22/1997 4 South Carolina Compton. Calif. 26 Darnell Savage S 5-11 198 7/30/1997 4 Maryland Bear, Del. 27 Patrick Taylor RB 6-2 217 4/29/1998 2 Memphis Humble, Texas 28 AJ Dilion RB 6-2 208 8/29/1998 3 Boston College Groton, Mass. 29 Rasul Douglas CB 6-2 209 8/29/1994 6 West Virginia East Orange, N.J. F/4 31 Adrian Amos S<-11 | D7a-22 FA-22 D1b-19 FA-20 D2-20 V-21 (PS-Ari.) UFA (Chi.)-19 D5b-17 FA-22 W-22 (LV) A-22 (PS-N0) D7b-20 D7b-20 D7b-20 D7b-22 FA-20 D7b-22 FA-21 D6b-21 FA-21 D7c-22 |
| 26 Darnell Savage S -11 198 7/30/1997 4 Maryland Bar, Def. 27 Patrick Taylor RB 6-2 217 4/29/1998 2 Memphis Humble, Texas 28 AJ Dillion RB 6-0 247 5/2/1998 3 Boston College Groton, Mass. 29 Rasul Douglas CB 6-2 209 8/29/1994 6 West Virginia East Orange, N.J. F/4 31 Adrian Amos S 6-0 214 4/29/1998 Penn State Baltimore, Md. I 33 Acron Jones RB 5-9 208 1/2/1994 6 Texas-El Paso. El Paso. Texas 44 Johnathan Abram S 5-11 205 10/25/1996 4 Mississippi State Columbia, Miss. F/4 5 Zach from D L 6-4 30/26/1999 Wask Forest Baton Rouge, La. Baton Rouge, La. F/4 5.1 Krys Barnes LB | D1b-19 FA-20 D2-20 J0-21 (PS-Ari.) UFA (Chi.)-19 D5b-17 FA-22 W-22 (LV) A-22 (PS-N0) D4b-22 FA-20 D7b-20 D7b-20 D5-22 FA-22 D6b-21 FA-21 D7c-22 |
| 27 Patrick Taylor RB 6-2 217 4/29/198 2 Memphis Humble, Texas 28 AJ Dillon RB 6-2 217 5/2/1998 3 Boston College Groton, Mass. 29 Rasul Douglas CB 6-2 208 8/29/1994 6 West Virginia East Grange, N.J. F/4 31 Adrian Amos S 6-0 214 4/29/193 8 Penn State Baltimore, Md. 6 33 Aaron Jones R 5-0 208 12/2194 6 Texas-El Paso. Feras-El Paso. Feras-El Paso. Feras-El Paso. Feras. Feras. <td>FA-20 D2-20 UFA (Chi.)-19 D5b-17 FA-22 (LV) A-22 (LV) A-22 (PS-N0) D4b-22 FA-20 D7b-20 D7b-20 D5-22 FA-22 D6b-21 FA-21 D7c-22</td> | FA-20 D2-20 UFA (Chi.)-19 D5b-17 FA-22 (LV) A-22 (LV) A-22 (PS-N0) D4b-22 FA-20 D7b-20 D7b-20 D5-22 FA-22 D6b-21 FA-21 D7c-22 |
| 28 AJ Dilon R 6-0 247 5/2/198 3 Beston College Groton, Mass. 29 Rasul Douglas CB 6-2 209 8/2/1984 6 West Virginia East Orange, N.J. F4 31 Adrian Amos S 6-0 214 4/29/1993 8 Penn State Baltimore, Md. F4 33 Aaron Jones RB 5-9 208 1/2/1994 6 Texas-El Paso. El Paso, Texas 34 Johnathan Abram S 5-11 205 1/0/25/1996 4 Washburn Topkak, Kan. 44 Johnathan Abram S 5-11 205 9/26/1994 6 Cincinnati Redford, Mich. Fi 50 Zach Torn D 6-4 304 3/26/1999 R Washburn Topkak, Kan. Fi 51 Krys Barnes LB 6-2 227 3/2/1999 3 Miami (fa.) Lake Worth, Fla. Lake Worth, Fla. Lake Worth, Fla. <td< td=""><td>D2-20 A-21 (PS-Ari.) UFA (Chi.)-19 D5b-17 FA-22 (LV) A-22 (PS-N0) D4b-22 FA-20 D7b-20 D7b-20 D5-22 FA-22 D6b-21 FA-21 FA-21 D7c-22</td></td<> | D2-20 A-21 (PS-Ari.) UFA (Chi.)-19 D5b-17 FA-22 (LV) A-22 (PS-N0) D4b-22 FA-20 D7b-20 D7b-20 D5-22 FA-22 D6b-21 FA-21 FA-21 D7c-22 |
| 29 Rasul Douglas CB 6-2 209 8/29/1994 6 West Virginia East Orange, N.J. FA 31 Adrian Amos S 6-0 214 4/29/1993 8 Penn State Battimore, Md. 1 31 Adron Jones RB 5-9 208 12/2/1994 6 Texas-El Paso El Paso, Texas 35 Corey Ballentine CB 5-11 196 4/13/1996 4 Washburn Topeka, Kan. 4J Johnathan Abram S 5-11 105 10/25/1994 6 Cincinnati Redford, Mich. FJ 50 Zach Tom 0L 6-4 304 3/26/1999 R Wake Forest Baton Rouge, La. EA 5/2 229 4/2/1994 3 UCLA Batersfield, Califf. 5/4 5/2 5/2 3/2/1999 3 Miani (Fla.) Lake Worth, Fla. 5/2 5/2 5/2 5/2 5/2 5/2 5/2 5/2 5/2 5/2 5 | A-21 (PS-Ari.) UFA (Chi.)-19 D5b-17 FA-22 W-22 (LV) A-22 (PS-NO) D4b-22 FA-20 D7b-20 D7b-20 D5-22 FA-22 D6b-21 FA-21 D7c-22 |
| 33 Aaron Jones RB 5-9 208 12/2/1994 6 Texas-El Paso El Paso, Texas 35 Corey Ballentine CB 5-11 196 4/13/1996 4 Washburn Topeka, Kan. 44 Johnathan Abram S 5-11 205 10/25/1996 4 Washburn Topeka, Kan. 45 Eric Wilson LB 6-1 230 9/26/1999 R Wake Forest Baton Rouge, La. A 51 Krys Barnes LB 6-2 227 4/2/1998 3 UCLA Baton Rouge, La. A 53 Jonathan Garvin LB 6-4 257 7/28/1999 3 Miami (Fla.) Lake Worth, Fla. 54 Jack Coco LS 6-2 248 10/9/1988 R Gorgia Tech Johns Creek, Ga. 58 Isalah McDuffie LB 6-3 227 7/21/1999 2 Boston College Buffalo, N.Y. 59 De'Vondre Campbell LB 6 | D5b-17 FA-22 (LV) A-22 (PS-NO) D4b-22 FA-20 D7b-20 D5-22 FA-22 D6b-21 FA-21 D7c-22 |
| 35 Corey Ballentine CB 5-11 196 4/13/1996 4 Washburn Topeka, Kan. 44 Johnathan Abram S 5-11 205 10/25/1996 4 Mississippi State Columbia, Miss. 45 Eric Wilson LB 6-1 230 9/26/1994 6 Cincinnati Redford, Mich. F. 50 Zach Tom OL 6-4 304 3/26/1999 8 Wake Forest Baton Rouge, La. Fr. 53 Jonathan Garvin LB 6-4 257 7/28/1999 3 Miami (Fla.) Lake Worth, Fla. 54 Jack Coco LS 6-2 224 7/19/1998 R Georgia Tech Johns Creek, Ga. 5 58 Isaiah McDuffie LB 6-1 227 7/21/1999 2 Boston College Buffalo, N.Y. 59 De Vondre Campbell LB 6-3 222 7/17/1999 7 Minessita Fort Myres; Fla. 63 Rasheed Walker< | FA-22 W-22 (LV) A-22 (PS-NO) D4b-22 FA-20 D7b-20 D5-22 FA-22 D6b-21 FA-21 D7c-22 |
| 44 Johnathan Abram S 5-11 205 10/25/1996 4 Mississippi State Columbia, Miss. 45 Eric Wilson LB 6-1 230 9/25/1996 A Mississippi State Columbia, Miss. 45 Eric Wilson LB 6-4 304 9/26/1999 R Wake Forest Baton Rouge, La. Fi 51 Krys Barnes LB 6-2 229 4/2/1989 3 UCLA Baton Rouge, La. Fi 53 Jonathan Garvin LB 6-4 257 7/28/1999 3 Miami (fa.) Lake Worth, Fia. 54 ack Ocoo LS 6-2 278 7/21/1999 R Georgia Tech Johns Greek, Ga. 5 58 Isaiah McDuffie LB 6-3 232 7/1/1939 7 Minnesota Fort Myers, Fia. 69 David Bakhtiari T 6-3 232 2/13/2000 R Penn State Waldorf, Md. 69 David Bakhtiari | W-22 (LV) A-22 (PS-NO) D4b-22 FA-20 D7b-20 D5-22 FA-22 D6b-21 FA-21 D7c-22 |
| 45 Eric Wilson LB 6-1 230 9/26/1994 6 Cincinnati Redford, Mich. Fr. 50 Zach Torn OL 6-4 304 3/26/1999 R Wake Forest Baton Rouge, La. 5 51 Krys Barnes LB 6-2 229 4/2/1998 3 UCLA Batersfield, Calif. 5 53 Jonathan Garvin LB 6-4 257 7/28/1999 3 UCLA Batersfield, Calif. 5 55 Kingsley Enagbare LB 6-4 257 7/28/1999 R Georgia Tech Johns Creek, Ga. 58 Isalah McDuffie LB 6-1 227 7/17/1999 2 Boston College Buffalo, NY. 59 De Vondre Campbell LB 6-3 222 7/17/1999 2 Boston College Buffalo, NY. 63 Rasheed Walker T 6-6 310 9/30/1991 10 Colorado San Mateo, Calif. 70 Royce | A-22 (PS-NO) D4b-22 FA-20 D7b-20 D5-22 FA-22 D6b-21 FA-21 D7c-22 |
| 50 Zach Tom 0L 6-4 304 3/26/1999 R Wake Forest Baton Rouge, La. 51 Krys Barnes LB 6-2 229 4/2/1998 3 UCLA Bakersfield, Calif. 53 Jonathan Garvin LB 6-4 257 7/26/1999 3 UCLA Bakersfield, Calif. 55 Kingsley Enagbare LB 6-4 257 7/26/1999 8 South Carolina Atlanta, Ga. 56 Jack Coco LS 6-2 248 10/1998 R Georgia Tech Johns Creek, Ga. 58 Isaiah McDuffie LB 6-1 227 7/21/1999 2 Boston College Bitrato, N.Y. 59 De Vondre Campbell LB 6-3 222 7/1/1993 7 Minnesota Fort Myers, Fia. 63 Rasheed Walker T 6-6 324 2/32000 R Penn State Waldorf, Md. 69 David Bakhtariari T 6-3 310 <t< td=""><td>D4b-22 FA-20 D7b-20 D5-22 FA-22 D6b-21 FA-21 D7c-22</td></t<> | D4b-22 FA-20 D7b-20 D5-22 FA-22 D6b-21 FA-21 D7c-22 |
| 53 Jonathan Garvin LB 6-4 257 7/28/199 3 Miami (Fla.) Lake Worth, Fla. 55 Kingsley Enagbare LB 6-4 258 1/18/2000 R South Carolina Atlanta, Ga. 56 Jack Coco LS 6-2 248 10/9/1998 R Georgia Tech Johns Creek, Ga. 58 Isaiah McDuffie LB 6-1 227 7/1/1999 2 Boston College Buffalo, N.Y. 59 DeVondre Campbell LB 6-2 224 7/1/1999 7 Minnesota Fort Myres, Fla. 63 Rasheed Walker T 6-6 324 7/1/1999 7 Minnesota Fort Myres, Fla. 69 David Bakhtiari T 6-3 21/17/1997 2 Mississippi Nashville, III. 71 Josh Myres C/G 6-5 310 8/17/1997 2 Mississippi Nashville, III. 71 Josh Myres C/G 6-5 311 12/26/ | D7b-20 D5-22 FA-22 D6b-21 FA-21 D7c-22 |
| 55 Kingsley Enapbare LB 6-4 258 1/18/2000 R South Carolina Atlanta, Ga. 56 Jack Coco LS 6-2 248 10/9/1998 R Georgia Tech Johns Creek, Ga. 58 Isalah McDuffie LB 6-1 227 7/21/1999 2 Boston College Buffalo, N.Y. 59 De'Vondre Campbell LB 6-3 232 7/1/1939 7 Minnesota Fort Myers, Fia. 68 Rashed Walker T 6-6 324 2/3/2000 R Penn State Waldorf, Md. 69 David Bakhtlari T 6-4 310 9/30/1991 10 Colorado San Mateo, Calif. 71 Josh Myers C/G 6-5 310 8/7/1979 2 Nississippi Nashville, III. 73 Yosh Nijman T 6-7 314 7/16/198 2 Ohio State Miamisburg, Ohio 74 Elgton Jenkins GT 6-5 311 2/26/1995< | D5-22 FA-22 D6b-21 FA-21 D7c-22 |
| 56 Jack Coro LS 6-2 248 109/1998 R Georgia Tech Johns Greek, Ga. 58 Isalah McDuffie LB 6-1 227 7/2/1/1999 2 Boston College Burlao, NY. 59 De'Vondre Campbell LB 6-1 227 7/2/1/1993 7 Minnesota Fort Myers, Fla. 63 Rasheed Walker T 6-6 324 2/1/3/2000 R Penn State Waldorf, Md. 69 David Bakhtiari T 6-6 310 9/30/1991 10 Colorado San Mateo, Calif. 70 Royce Newman G/T 6-5 310 9/17/1997 2 Mississippi Nashville, III. 71 Josh Myers C/G 6-5 310 7/7/1998 2 Ohio State Mamisburg, Ohio 73 Yosh Mjiman T 6-7 314 1/2/1996 3 Virginia Tech Maplewood, N.J. 74 Elgton Jenkins G/T 6-5 311 | FA-22 D6b-21 FA-21 D7c-22 |
| 58 Isaiah McDuffie LB 6-1 227 7/2/1/1993 2 Bostin College Buffalo N.Y. 59 DeVondre Campbell LB 6-3 232 7/1/1993 7 Minnesota Fort Myers, Fia. 63 Rasheed Walker T 6-6 324 2/13/2000 R Penn State Waldorf, Md. 69 David Bakhtari T 6-6 324 2/13/2000 R Penn State Waldorf, Md. 70 Royce Newman G/T 6-5 310 8/7/1979 2 Mississippi Nashville, III. 71 Josh Myers C/G 6-5 310 8/7/1979 2 Mississippi Nashville, III. 73 Yosh Nijman T 6-7 314 1/2/1996 3 Virginia Tech Maplewood, N.J. 74 Elgton Jenkins G/T 6-5 311 1/2/2/1995 4 Mississippi State Clarksdale, Miss. 75 Sean Rhyan T/G 6-5 | D6b-21 FA-21 D7c-22 |
| 63 Rasheed Walker T 6-6 324 2/13/2000 R Penn State Walkorf, Md. 69 David Bakhtiari T 6-6 310 9/30/1991 10 Colorado San Mateo, Calif. 70 Royce Newman G/T 6-5 310 9/30/1991 2 Mississippi Nashville, III. 71 Josh Myers C/G 6-5 310 9/17/1997 2 Mississippi Nashville, III. 71 Josh Myers C/G 6-5 310 9/17/1997 2 Ohio State Mamisburg, Ohio 73 Yosh Njiman T 6-7 314 1/2/1995 4 Mississippi State Clarksdale, Miss. 75 Sean Rhyan T/G 6-5 311 1/2/26/1995 4 Mississippi State Clarksdale, Miss. 75 Sean Rhyan T/G 6-5 310 8/15/2000 R UCLA San Juan Capistrano, Calif. 76 Jon Runyan G 6-4 307 | D7c-22 |
| 69 David Bakhtiari T 6-4 310 9/30/1991 10 Colorado San Mateo, Calif. 70 Royce Newman G/T 6-5 310 8/17/1997 2 Mississippi Nashville, III. 71 Josh Myers C/G 6-5 310 7/6/1998 2 Ohio State Miamisburg, Ohio 73 Yosh Nijman T 6-7 314 1/2/1996 3 Virginia Tech Maplewood, N.J. 74 Elgton Jenkins G/T 6-5 311 1/2/26/1995 4 Mississippi State Clarksdale, Miss. 75 Sean Rhyan T/G 6-5 321 9/15/2000 R UCLA San Juan Capistrano, Calif. 76 Jon Runyan G 6-4 30 8/8/1997 3 Michigan Philadelphia, Pa. | |
| 70 Royce Newman G/T 6-5 310 8/17/197 2 Mississippi Nashville, III. 71 Josh Myers C/G 6-5 310 7/16/1996 2 Ohio State Miamisburg, Ohio 73 Yosh Mijman T 6-7 314 12/1996 3 Virginia Tech Maplewood, N.J. 74 Elgton Jenkins G/T 6-5 311 12/26/1995 4 Mississippi State Clarksdale, Miss. 75 Sean Rhyan T/G 6-5 321 9/15/2000 R UCLA San Juan Capistrano, Calif. 76 Jon Runyan G 6-4 307 8/8/1997 Michigan Philadelphia, Pa. | D4a-13 |
| 71 Josh Myers C/G 6-5 310 7/16/1998 2 Ohio State Miamisburg, Ohio 73 Yosh Nijman T 6-7 314 1/2/1996 3 Virginia Tech Maplewood, N.J. 74 Elgton Jenkins G/T 6-5 311 1/2/21995 4 Mississippi State Clarksdale, Miss. 75 Sean Rhyan T/G 6-5 321 9/15/2000 R UCLA San Juan Capistrano, Calif. 76 Jon Runyan G 6-4 307 8/8/1997 3 Michigan Philadelphia, Pa. | D4-21 |
| 73 Yosh Nijman T 6-7 314 1/2/1996 3 Virginia Tech Maplewood, N.J. 74 Elgton Jenkins G/T 6-5 311 1/2/26/1995 4 Mississippi State Clarksdale, Miss. 75 Sean Rhyan T/G 6-5 321 9/15/2000 R UCLA San Juan Capistrano, Calif. 76 Jon Runyan G 6-4 30 8/8/1997 3 Michigan Philadelphia, Pa. | D4-21 |
| 75 Sean Rhyan T/G 6-5 321 9/15/2000 R UCLA San Juan Capistrano, Calif. 76 Jon Runyan G 6-4 307 8/8/1997 3 Michigan Philadelphia, Pa. | FA-19 |
| 76 Jon Runyan G 6-4 307 8/8/1997 3 Michigan Philadelphia, Pa. | D2-19 |
| | D3-22 D6a-20 |
| (O LUNE LEULIA L D-O 314 9/1/1999 D VICODIA LECO LCOZEL VA. | W-22 (Ind.) |
| 81 Josiah Deguara TE 6-2 238 2/14/1997 3 Cincinnati Folsom, Calif. | D3-20 |
| 83 Samori Toure WR 6-1 191 3/24/1998 R Nebraska Portland, Ore. | D7d-22 |
| | -21 (PS-Ind.) |
| 85 Robert Tonyan TE 6-5 240 4/30/1994 5 Indiana State McHenry, III. 87 Romeo Doubs WR 6-2 204 4/13/2000 R Nevada Los Angeles, Calif. | FA-17 D4a-22 |
| 89 Marcedes Lewis TE 6-6 267 5/19/1984 17 UCLA Long Beach, Calif. | FA-18 |
| 90 Jarran Reed DL 6-3 307 12/16/1992 7 Alabama Goldsboro, N.C. | UFA (KC)-22 |
| 91 Preston Smith LB 6-5 265 11/17/1992 8 Mississippi State Stone Mountain, Ga. U 93 T.J. Slaton DL 6-4 330 10/3/1997 2 Florida Plantation. Fla. | FA (Was.)-19 D5a-21 |
| 93 1.3. Station DL 6-4 330 10/3/1997 2 Fiolida Plantation, ria. 94 Dean Lowry DL 6-6 296 6/9/1994 7 Northwestern Rockford, III. | D5a-21 D4b-16 |
| 95 Devonte Wyatt DL 6-3 304 3/31/1998 R Georgia Decatur, Ga. | D1b-22 |
| 97 Kenny Clark DL 6-3 314 10/4/1995 7 UCLĂ Rialto, Calif. | D1-16 |
| 99 Jonathan Ford DL 6-5 338 9/29/1998 R Miami (Fla.) Fort Lauderdale, Fla. | D7b-22 |
| · | |
| Injured Reserve (4) | D4 04 |
| 21 Eric Stokes CB 6-0 194 3/1/1999 2 Georgia Covington, Ga. 40 Tipa Galeai LB 6-5 229 2/26/1997 2 Utah State Euless, Texas | D1-21 FA-20 |
| 52 Rashan Gary LB 6-5 277 12/3/1997 4 Michigan Paramus, N.J. | D1a-19 |
| 67 Jake Hanson C/G 6-4 296 4/29/1997 2 Oregon Eureka, Calif. | D6b-20 |
| | |
| Non-Football Illness (NFI) (1) | |
| 72 Caleb Jones T 6-9 370 2/10/1999 R Indiana Indianapolis, Ind. | FA-22 |
| · · · | |
| Practice Squad (16) 17 Ramiz Ahmed K 5-11 182 7/27/1995 1 Nevada Las Venas, Nev. | FA-22 |
| 17 Hamiz Anmed K 5-11 182 7/2/1995 I Nevada Las Vegas, Nev. 19 Danny Etling QB 6-3 220 7/22/1994 1 Louisiana State Terre Haute, Ind. | FA-22 FA-21 |
| 34 Micah Abernathy S 6-0 195 2/10/1997 1 Tennessee Norcross, Ga. | FA-22 |
| 38 Innis Gaines S 6-1 202 8/29/1998 1 TCU Beaumont, Texas | FA-21 |
| 39 Tyler Goodson RB 5-9 197 11/10/2000 R Iowa Suwanee, Ga. 43 Kiondre Thomas CB 6-0 185 2/7/1998 1 Kansas State Fort Smith, Ark. | FA-22 FA-22 |
| 43 Kiondre Thomas CB 6-0 185 2/7/1998 1 Kansas State Fort Smith, Ark. 48 DQ Thomas LB 6-2 216 12/4/1998 R Middle Tennessee Oxford, Miss. | FA-22 FA-22 |
| 54 La Darius Hamilton LB 6-2 261 1/18/1998 2 North Texas Corrigan, Texas F | A-21 (PS-TB) |
| 57 Tim Ward LB 6-6 255 8/11/1997 3 Old Dominion High Point, N.C. | FA-22 |
| 80 Josh Babicz TE 6-6 255 4/23/1999 R North Dakota State Barrington, III. | FA-22 |
| 80 Dede Westbrook WR 6-0 178 11/21/1993 6 Oklahoma Cameron, TX 82 Jeff Cotton WR 6-2 206 4/17/1997 1 Idaho Tucson, Ariz. | FA-22 FA-22 |
| | FM=22 |
| 86 Travis Fulgham WR 6-2 211 9/13/1995 3 Old Dominion Ashburn, Va. | vv-22 (Den.) |
| 88 Juwann Winfree WR 6-1 210 9/4/1996 3 Colorado Englewood, N.J. | W-22 (Den.) FA-20 |
| | W-22 (Den.) FA-20 FA-21 W-21 (SF) |

| | | | | | | | and the second second | | |
|----------|--------------------------------------|----------|--------------|------------|-----------------|---------|--------------------------------|---------------------------------------|--------------------------------|
| | | | R | 051 | ΓEI | R/F | POSITION | AL | |
| NO. | NAME | POS. | HT. | WT. | AGE | EXP. | COLLEGE | HOMETOWN | HOW ACQ. |
| | | | | | QU | ARTE | RBACKS (2) | | |
| 10 | Jordan Love | QB | 6-4 | 219 | 24 | 3 | Utah State | Bakersfield, Calif. | D1-20 |
| 12 | Aaron Rodgers | QB | 6-2 | 225 | 38 | 18 | California | Chico, Calif. | D1-05 |
| 27 | Patrick Taylor | RB | 6-2 | 217 | 24 | 2 | G BACKS (3) Memphis | Humble, Texas | FA-20 |
| 27 | AJ Dillon | RB | 6-0 | 217 | 24 24 | 2 | Boston College | Groton, Mass. | PA-20 D2-20 |
| 33 | Aaron Jones | RB | 5-9 | 208 | 27 | 6 | Texas-El Paso | El Paso, Texas | D5b-17 |
| | | | | | WID | E RE | CEIVERS (6) | | |
| 9 | Christian Watson | WR | 6-4 | 208 | 23 | R | North Dakota State | Tampa, Fla. | D2-22 |
| 11 | Sammy Watkins | WR WR | 6-1 6-5 | 211 227 | 29 26 | 9 4 | Clemson | Fort Myers, Fla. | UFA (Bal.)-22 |
| 13 18 | Allen Lazard Randall Cobb | WR | 6-5 5-10 | 192 | 26 32 | 4 12 | lowa State Kentucky | Urbandale, Iowa Alcoa, Tenn. | FA-18 (PS-Jax.) T-21 (Hou.) |
| 83 | Samori Toure | WR | 6-1 | 191 | 24 | R | Nebraska | Portland, Ore. | D7d-22 |
| 87 | Romeo Doubs | WR | 6-2 | 204 | 22 | R | Nevada | Los Angeles, Calif. | D4a-22 |
| | | | | | | | ENDS (4) | | |
| 81 | Josiah Deguara | TE | 6-2 | 238 | 25 | 3 | Cincinnati | Folsom, Calif. | D3-20 |
| 84 85 | Tyler Davis Robert Tonyan | TE TE | 6-4 6-5 | 252 240 | 25 28 | 3 5 | Georgia Tech Indiana State | Bellmore, N.Y. McHenry, III. | FA-21 (PS-Ind.) FA-17 |
| 89 | Marcedes Lewis | TE | 6-6 | 240 | 38 | 17 | UCLA | Long Beach, Calif. | FA-17 FA-18 |
| | | | | | OFF | ENSI | VE LINE (10) | J | |
| 50 | Zach Tom | OL | 6-4 | 304 | 23 | R | Wake Forest | Baton Rouge, La. | D4b-22 |
| 63 | Rasheed Walker | T | 6-6 | 324 | 22 | R | Penn State | Waldorf, Md. | D7c-22 |
| 69 70 | David Bakhtiari | T G/T | 6-4 6-5 | 310 310 | 31 25 | 10 2 | Colorado | San Mateo, Calif. | D4a-13 D4-21 |
| 70 71 | Royce Newman Josh Myers | C/G | 6-5 | 310 | 25 24 | 2 | Mississippi Ohio State | Nashville, III. Miamisburg, Ohio | D4-21 D2-21 |
| 73 | Yosh Nijman | T | 6-7 | 314 | 26 | 3 | Virginia Tech | Maplewood, N.J. | FA-19 |
| 74 | Elgton Jenkins | G/T | 6-5 | 311 | 26 | 4 | Mississippi State | Clarksdale, Miss. | D2-19 |
| 75 | Sean Rhyan | T/G | 6-5 | 321 | 22 | R | UCLA | San Juan Capistrano, Calif. | D3-22 |
| 76 78 | Jon Runyan Luke Tenuta | G T | 6-4 6-8 | 307 314 | 25 23 | 3 R | Michigan Virginia Tech | Philadelphia, Pa. Crozet, Va. | D6a-20 W-22 (Ind.) |
| 10 | Luke Tellula | | 00 | 514 | - | | CKERS (8) | 010201, Va. | W-22 (IIIu.) |
| 7 | Quav Walker | LB | 6-4 | 241 | 22 | R | Georgia | Cordele, Ga. | D1a-22 |
| 45 | Eric Wilson | LB | 6-1 | 230 | 28 | 6 | Cincinnati | Redford, Mich. | FA-22 (PS-NO) |
| 51 | Krys Barnes | LB | 6-2 | 229 | 24 | 3 | UCLA | Bakersfield, Calif. | FA-20 |
| 53 55 | Jonathan Garvin Kingsley Enagbare | LB LB | 6-4 6-4 | 257 258 | 23 22 | 3 R | Miami (Fla.) South Carolina | Lake Worth, Fla. Atlanta, Ga. | D7b-20 D5-22 |
| 58 | Isaiah McDuffie | LB | 6-1 | 227 | 23 | 2 | Boston College | Buffalo, N.Y. | D6b-21 |
| 59 | De'Vondre Campbell | LB | 6-3 | 232 | 29 | 7 | Minnesota | Fort Myers, Fla. | FA-21 |
| 91 | Preston Smith | LB | 6-5 | 265 | 30 | 8 | Mississippi State | Stone Mountain, Ga. | UFA (Was.)-19 |
| | | | | | | | E BACKS (11) | | |
| 6 20 | Dallin Leavitt | S S | 5-10 6-0 | 195 210 | 28 28 | 4 6 | Utah State Auburn | Portland, Ore. | FA-22 FA-22 |
| 20 22 | Rudy Ford Shemar Jean-Charles | CB | 5-10 | 184 | 20 24 | 2 | Appalachian State | New Hope, Ala. Miramar, Fla. | D5b-21 |
| 23 | Jaire Alexander | CB | 5-10 | 196 | 25 | 5 | Louisville | Charlotte, N.C. | D1-18 |
| 24 | Tariq Carpenter | S | 6-3 | 230 | 23 | R | Georgia Tech | Ludowici, Ga. | D7a-22 |
| 25 | Keisean Nixon | CB | 5-10 5-11 | 200 198 | 25 25 | 4 4 | South Carolina | Compton, Calif. | FA-22 |
| 26 29 | Darnell Savage Rasul Douglas | S CB | 5-11 6-2 | 209 | 25 28 | 4 | Maryland West Virginia | Bear, Del. East Orange, N.J. | D1b-19 FA-21 (PS-Ari.) |
| 31 | Adrian Amos | S | 6-0 | 214 | 29 | 8 | Penn State | Baltimore, Md. | UFA (Chi.)-19 |
| 35 | Corey Ballentine | CB | 5-11 | 196 | 26 | 4 | Washburn | Topeka, Kan. | FA-22 |
| 44 | Johnathan Abram | S | 5-11 | 205 | 26 | 4 | Mississippi State | Columbia, Miss. | W-22 (LV) |
| | | | | | | | VE LINE (6) | | |
| 90 93 | Jarran Reed T.J. Slaton | DL DL | 6-3 6-4 | 307 330 | 29 25 | 7 2 | Alabama Florida | Goldsboro, N.C. Plantation, Fla. | UFA (KC)-22 D5a-21 |
| 93 94 | Dean Lowry | DL | 6-6 | 296 | 23 | 7 | Northwestern | Plantation, Fla. Rockford, III. | D5a-21 D4b-16 |
| 95 | Devonte Wyatt | DL | 6-3 | 304 | 24 | R | Georgia | Decatur, Ga. | D1b-22 |
| 97 | Kenny Clark | DL | 6-3 | 314 | 27 | 7 | UCLĂ | Rialto, Calif. | D1-16 |
| 99 | Jonathan Ford | DL | 6-5 | 338 | 24 | R | Miami (Fla.) | Fort Lauderdale, Fla. | D7b-22 |
| | Marca Onesi | К | 6-1 | 207 | SI 38 | | LISTS (3) | 0 | DA 15 |
| 2 16 | Mason Crosby Pat O'Donnell | к Р | 6-1 6-4 | 207 | 38 31 | 16 9 | Colorado Miami (Fla.) | Georgetown, Texas Lake Worth, Fla. | D6c-07 UFA (Chi.)-22 |
| 56 | Jack Coco | LS | 6-2 | 248 | 24 | R | Georgia Tech | Johns Creek, Ga. | FA-22 |
| | | | | | | | | | |

OSTER/HOW BUILT **FREE AGENTS (11)** COLLEGE FREE AGENTS (4) TRADES/WAIVERS (3) **PRACTICE SQUAD (5) DRAFTEES (30)** YEAR 2005 QB A. Rodgers (1) 2007 K M. Crosby (6c) 2013 T D. Bakhtiari (4a) 2016 DL K. Clark (1) DL D. Lowry (4b) 2017 RB A. Jones (5b) TE R. Tonyan (FA-17) 2018 CB J. Alexander (1) TE M. Lewis (FA-18) WR A. Lazard (FA-18 PS-Jax.) 2019 S D. Savage (1b) S A. Amos (UFA Chi. -19) T Y. Nijman (FA-19) G/T E. Jenkins (2) LBP, Smith (UFA Was, -19) 2020 QB J. Love (1) LB K. Barnes (FA-20) RB A. Dillon (2) RB P. Taylor (FA-20) TE J. Deguara (3) G J. Runyan (6a) LB J. Garvin (7b) 2021 C/G J. Myers (2) LB D. Campbell (FA-21) WR R. Cobb (T-21 Hou.) TE T. Davis (FA-21 PS-Ind.) G/T R. Newman (4) CB R. Douglas (FA-21 PS-DL T. Slaton (5a) Ari.) CB S. Jean-Charles (5b) LB I. McDuffie (6b) 2022 LB Q. Walker (1a) CB C. Ballentine (FA-22) S R. Ford (FA-22) LS J. Coco (FA-22) S J. Abram (W-22 LV) DL D. Wyatt (1b) S D. Leavitt (FA-22) T L. Tenuta (W-22 Ind.) LB E. Wilson (FA-22 PS-NO) WR C. Watson (2) CB K. Nixon (FA-22) T/G S. Rhyan (3) P P. O'Donnell (UFA Chi. -22) WR R. Doubs (4a) DL J. Reed (UFA KC -22) OL Z. Tom (4b) WR S. Watkins (UFA Bal. -22) LB K. Enagbare (5) S T. Carpenter (7a) DL J. Ford (7b) T R. Walker (7c)

WR S. Toure (7d)

DEPTH CHART

Unofficial, Nov. 22, 2022

OFFENSE

| | | | | OFFEINSE | | |
|------|-----------|--------------------|-----------|---------------------|-----------|------------------|
| WR: | 13 | Allen Lazard | <u>87</u> | Romeo Doubs | | |
| WR: | <u>9</u> | Christian Watson | 11 | Sammy Watkins | | |
| LT: | 69 | David Bakhtiari | <u>50</u> | Zach Tom | <u>78</u> | Luke Tenuta |
| LG: | 74 | Elgton Jenkins | <u>75</u> | <u>Sean Rhyan</u> | | |
| C: | 71 | Josh Myers | <u>50</u> | Zach Tom | | |
| RG: | 76 | Jon Runyan | 70 | Royce Newman | | |
| RT: | 73 | Yosh Nijman | <u>63</u> | Rasheed Walker | <u>78</u> | Luke Tenuta |
| TE: | 89 | Marcedes Lewis | 85 | Robert Tonyan | 81 | Josiah Deguara |
| | | | | | 84 | Tyler Davis |
| WR: | 18 | Randall Cobb | <u>83</u> | Samori Toure | | |
| QB: | 12 | Aaron Rodgers | 10 | Jordan Love | | |
| RB: | 33 | Aaron Jones | 28 | AJ Dillon | 27 | Patrick Taylor |
| | | | | | | |
| | | | | DEFENSE | | |
| DE: | 94 | Dean Lowry | <u>95</u> | Devonte Wyatt | | |
| NT: | 97 | Kenny Clark | 93 | T.J. Slaton | <u>99</u> | Jonathan Ford |
| DE: | 90 | Jarran Reed | <u>95</u> | Devonte Wyatt | | |
| OLB: | 91 | Preston Smith | 53 | Jonathan Garvin | | |
| ILB: | 59 | De'Vondre Campbell | 58 | Isaiah McDuffie | 45 | Eric Wilson |
| ILB: | <u>7</u> | Quay Walker | 51 | Krys Barnes | | |
| OLB: | <u>55</u> | Kingsley Enagbare | 53 | Jonathan Garvin | | |
| CB: | 23 | Jaire Alexander | 25 | Keisean Nixon | 35 | Corey Ballentine |
| CB: | 29 | Rasul Douglas | 22 | Shemar Jean-Charles | | |
| S: | 31 | Adrian Amos | 6 | Dallin Leavitt | <u>24</u> | Tariq Carpenter |
| S: | 26 | Darnell Savage | 20 | Rudy Ford | 44 | Johnathan Abram |
| | | | | | | |
| | | | SP | ECIAL TEAMS | | |
| к: | 2 | Mason Crosby | | | | |
| P: | 16 | Pat O'Donnell | | | | |
| H: | 16 | Pat O'Donnell | | | | |

| H: | 16 | Pat O'Donnell | | |
|-----|-----------|---------------|----|------------------|
| PR: | 18 | Randall Cobb | 25 | Keisean Nixon |
| KR: | 25 | Keisean Nixon | 35 | Corey Ballentine |
| LS: | <u>56</u> | Jack Coco | | |

Rookies are underlined

COACH LOCATIONS AT LAMBEAU FIELD

- Coaches' Box: Ryan Downard (safeties), Ryan Mahaffey (assistant offensive line), Wendel Davis (defensive quality control), John Donovan (senior analyst), Ramsen Golpashin (offensive quality control), Justin Hood (defensive quality control), Connor Lewis (assistant quarterbacks) and Quinshon Odom (coaching assistant minority fellowship).
- Sideline: Joe Barry (defensive coordinator), Rich Bisaccia (special teams coordinator), Adam Stenavich (offensive coordinator), Chris Gizzi (strength & conditioning coordinator), Jerry Gray (defensive backs/ passing game coordinator), Jerry Montgomery (defensive line/running game coordinator), Jason Vrable (wide receivers/passing game coordinator), Luke Butkus (offensive line), Tom Clements (quarterbacks), John Dunn (tight ends), Kirk Olivadotti (inside linebackers), Jason Rebrovich (outside linebackers), Ben Sirmans (running backs), Byron Storer (assistant special teams) and Micheal Spurlock (special teams quality control).

GAME-BY-GAME STARTERS

| | 2022 REGULAR SEASON | | | | | | | | | | | | | |
|-------|---------------------|--------------------------------------|------------------------|-----------|---------------|---------------|----------|-----------|------------|--------------------------------|------------------|------------|------------|------------------------|
| | OFFENSE | | | | | | | | | | | | | |
| DATE | OPPONENT | WR | TE | WR | LT | LG | C | RG | RT | TE | WR | QB | TE | RB |
| 9/11 | at Minnesota | S. Watkins | R. Tonyan | | Y. Nijman | J. Runyan | J. Myers | J. Hanson | R. Newman | M. Lewis | <u>C. Watson</u> | A. Rodgers | | A. Jones |
| 9/18 | Chicago | S. Watkins/ R. Cobb | - | - | Y. Nijman | J. Runyan | J. Myers | R. Newman | E. Jenkins | M. Lewis | A. Lazard | A. Rodgers | - | A. Jones |
| 9/25 | at Tampa Bay | <u>R. Doubs</u> | - | | D. Bakhtiari | J. Runyan | J. Myers | R. Newman | E. Jenkins | M. Lewis/ R. Tonyan | A. Lazard | A. Rodgers | - | A. Jones |
| 10/2 | New England | A. Lazard | - | - | D. Bakhtiari | J. Runyan | J. Myers | R. Newman | E. Jenkins | M. Lewis | R. Doubs | A. Rodgers | | A. Dillon/ A. Jones |
| 10/9 | N.Y. Giants | A. Lazard/ <u>R. Doubs</u> | - | | D. Bakhtiari | J. Runyan | J. Myers | R. Newman | E. Jenkins | M. Lewis/ T. Davis | | A. Rodgers | | A. Jones |
| 10/16 | N.Y. Jets | <u>R. Doubs</u> / A. Lazard | - | - | D. Bakhtiari | J. Runyan | J. Myers | R. Newman | E. Jenkins | M. Lewis | | A. Rodgers | | A. Dillon/ A. Jones |
| 10/23 | at Washington | <u>S. Toure</u> / <u>R. Doubs</u> | - | | <u>Z. Tom</u> | E. Jenkins | J. Myers | J. Runyan | Y. Nijman | M. Lewis | A. Lazard | A. Rodgers | | A. Jones |
| 10/30 | at Buffalo | S. Watkins/ <u>C. Watson</u> | - | - | D. Bakhtiari | <u>Z. Tom</u> | J. Myers | J. Runyan | Y. Nijman | M. Lewis | R. Doubs | A. Rodgers | | A. Jones |
| 11/6 | at Detroit | | M. Lewis | C. Watson | D. Bakhtiari | E. Jenkins | J. Myers | J. Runyan | Y. Nijman | A. Lazard/ <u>R. Doubs</u> | | A. Rodgers | - | A. Jones |
| 11/13 | Dallas | | R. Tonyan/ M. Lewis | | D. Bakhtiari | E. Jenkins | J. Myers | J. Runyan | Y. Nijman | A. Lazard/ <u>C. Watson</u> | | A. Rodgers | | A. Jones |
| 11/17 | Tennessee | | | C. Watson | D. Bakhtiari | E. Jenkins | J. Myers | J. Runyan | Y. Nijman | M. Lewis | A. Lazard | A. Rodgers | J. Deguara | A. Jones |
| 11/27 | at Philadelphia | | | | | | | | | | | | | |
| 12/4 | at Chicago | | | | | | | | | - | | | | |
| 12/19 | L.A. Rams | | | | | | | | | | | | | |
| 12/25 | at Miami | | | | | | | | | - | | | | |
| 1/1 | Minnesota | | | | | | | | | | | | | |
| 1/8 | Detroit | | - | | | | | | | | | | | |
| | | | | | | | | | | | _ | | | |

GAME-BY-GAME STARTERS

| 2022 REGULAR SEASON | | | | | | | | | | | | |
|---------------------|-----------------|----------|----------|----------|----------|-------------------------------|--------------------|-------------------------------------|--------------------|--|--|--|
| | | | | | | DEFENSE | | | | | | |
| DATE | OPPONENT | DE | NT | DE | OLB | ILB | OLB | СВ | S | | | |
| 9/11 | at Minnesota | D. Lowry | K. Clark | J. Reed | P. Smith | D. Campbell/ <u>Q. Walker</u> | R. Gary | J. Alexander/ E. Stokes | A. Amos/ D. Savage | | | |
| 9/18 | Chicago | D. Lowry | K. Clark | | P. Smith | D. Campbell/ <u>Q. Walker</u> | R. Gary | J. Alexander/ E. Stokes/ R. Douglas | A. Amos/ D. Savage | | | |
| 9/25 | at Tampa Bay | D. Lowry | K. Clark | J. Reed | P. Smith | D. Campbell | R. Gary | J. Alexander/ E. Stokes/ R. Douglas | A. Amos/ D. Savage | | | |
| 10/2 | New England | D. Lowry | K. Clark | | P. Smith | D. Campbell/ <u>Q. Walker</u> | R. Gary | R. Douglas/ E. Stokes/ K. Nixon | A. Amos/ D. Savage | | | |
| 10/9 | N.Y. Giants | D. Lowry | K. Clark | J. Reed | P. Smith | D. Campbell/ <u>Q. Walker</u> | R. Gary | J. Alexander/ E. Stokes | A. Amos/ D. Savage | | | |
| 10/16 | N.Y. Jets | D. Lowry | K. Clark | J. Reed | P. Smith | D. Campbell/ <u>Q. Walker</u> | R. Gary | J. Alexander/ E. Stokes | A. Amos/ D. Savage | | | |
| 10/23 | at Washington | D. Lowry | K. Clark | J. Reed | P. Smith | D. Campbell/ <u>Q. Walker</u> | R. Gary | J. Alexander/ E. Stokes | A. Amos/ D. Savage | | | |
| 10/30 | at Buffalo | | K. Clark | D. Lowry | R. Gary | D. Campbell/ <u>Q. Walker</u> | P. Smith | E. Stokes/ R. Douglas/ J. Alexander | A. Amos/ D. Savage | | | |
| 11/6 | at Detroit | D. Lowry | K. Clark | J. Reed | P. Smith | I. McDuffie/ <u>Q. Walker</u> | R. Gary | J. Alexander/ E. Stokes | A. Amos/ D. Savage | | | |
| 11/13 | Dallas | D. Lowry | K. Clark | J. Reed | P. Smith | Q. Walker | K. Enagbare | R. Douglas/ J. Alexander | R. Ford/ A. Amos/ | | | |
| | | | | | | | | | D. Savage | | | |
| 11/17 | Tennessee | D. Lowry | K. Clark | J. Reed | P. Smith | Q. Walker | <u>K. Enagbare</u> | R. Douglas/ J. Alexander | R. Ford/ A. Amos/ | | | |
| | | | | | | | | | D. Savage | | | |
| 11/27 | at Philadelphia | | | | | | | | - | | | |
| 12/4 | at Chicago | | | | | | | | | | | |
| 12/19 | L.A. Rams | | | | | | | | | | | |
| 12/25 | at Miami | | | | | | | | | | | |
| 1/1 | Minnesota | | | | | | | - | | | | |
| 1/8 | Detroit | | | | | | | | | | | |

Rookies underlined.

PLAYER PARTICIPATION

| | | | | 2022 D | | SEASO | N GREEN | | CKEDS I | | DADT | CIDATIO | M | | | | | | | _ | |
|--------------------------|-----------|-----------|-----------|-----------|-----------|-----------|-----------|-----------|------------|----------|----------|---------|-------|-------|-------|-----|-----|----------|--------|-----|----|
| | @ MIN | СНІ | @ TB | NE | NYG | NYJ | @ WAS | @ BUF | @ DET | DAL | TEN | @ PHI | @ CHI | LAR | @ MIA | MIN | DET | | | | |
| PLAYERS | 9/11 | 9/18 | 9/25 | 10/2 | 10/9 | 10/16 | 10/23 | 10/30 | 11/6 | 11/13 | 11/17 | 11/27 | 12/4 | 12/19 | 12/25 | 1/1 | 1/8 | GP | GS | DNP | IN |
| M. Abernathy | Р | PS | PS | PS | - | | - | - | - | - | 1 | 0 | 0 | 0 |
| J. Abram | NOT | Р | Р | - | | - | | - | - | 2 | 0 | 0 | 0 |
| R. Ahmed | PS | Р | PS | - | - | - | - | - | - | 1 | 0 | 0 | 0 |
| J. Alexander | CB | CB | CB | N | CB | CB | CB | CB | CB | CB | CB | - | • | - | - | - | - | 10 | 10 | 0 | 1 |
| A. Amos | S | S | S | S | S | S | S | S | S | S | S | - | - | - | - | - | - | 11 | 11 | 0 | 0 |
| D. Bakhtiari | N | N | LT | LT | LT | LT | N | LT | LT | LT | LT | - | • | - | - | • | - | 8 | 8 | 0 | 3 |
| C. Ballentine | NOT | NOT | NOT | PS | PS | PS | PS | PS | PS | Р | Р | - | - | - | - | - | - | 2 | 0 | 0 | 0 |
| K. Barnes | P | IR | Р | N | Р | • | • | - | • | • | - | 3 | 0 | 0 | 1 |
| S. Beyer | NOT | NOT | NOT | NOT | NOT | NOT | PS | NOT | NOT | NOT | NOT | • | • | - | • | - | - | 0 | 0 | 0 | 0 |
| M. Brown | NOT | PS | NOT | NOT | NOT | • | • | - | • | • | • | 0 | 0 | 0 | 0 |
| D. Campbell | LB | ILB | LB | ILB | ILB | ILB | ILB | ILB | N | N | N | • | • | - | • | - | • | 8 | 8 | 0 | 3 |
| T. Carpenter K. Clark | N DL | N NT | X | P NT | P NT | P NT | P NT | P NT | P NT | P NT | P NT | | • | - | • | - | - | 8 11 | 0 | 1 | 2 |
| R. Cobb | P | WR | P | P | P | P | IR | IR | IR | IR | P | | | - | | | | 7 | 1 | 0 | 0 |
| J. Coco | P | P | P | P | P | P | P | P | P | P | P | | | | | | | 11 | 0 | 0 | 0 |
| M. Crosby | P | P. | P | P | P | P. | P | P | P | P | P | | | | | | | 11 | 0 | 0 | 0 |
| T. Davis | P | P | P | P | TE | P | P | P | P | P | P | | | - | | | | 11 | 1 | 0 | 0 |
| J. Deguara | Р | Р | Р | Р | Р | Р | Р | Р | Р | Р | TE | | • | - | • | | | 11 | 1 | 0 | 0 |
| A. Dillon | Р | Р | Р | RB | Р | RB | Р | Р | Р | Р | Р | - | | - | | - | - | 11 | 2 | 0 | 0 |
| R. Doubs | Р | Р | WR | N | N | - | • | - | • | - | - | 9 | 7 | 0 | 2 |
| R. Douglas | P | CB | CB | CB | Р | Р | Р | CB | Р | CB | CB | - | - | - | - | - | - | 11 | 6 | 0 | 0 |
| K. Enagbare | P | Р | Р | P | Р | Р | Р | Р | Р | OLB | OLB | - | - | - | - | - | - | 11 | 2 | 0 | 0 |
| D. Etling | PS | PS | PS | - | - | - | - | - | - | 0 | 0 | 0 | 0 |
| J. Ford | N | N | N | N | N | N | N | N | N | N | N | - | - | - | - | - | - | 0 | 0 | 0 | 11 |
| R. Ford | P | Р | Р | Р | Р | Р | Р | Р | Р | S | S | - | - | - | - | - | - | 11 | 2 | 0 | 0 |
| T. Fulgham | NOT | PS | NOT | NOT | • | • | - | • | • | - | 0 | 0 | 0 | 0 |
| I. Gaines | NOT | NOT | NOT | NOT | NOT | NOT | PS | Р | PS | PS | PS | • | • | - | • | - | - | 1 | 0 | 0 | 0 |
| T. Galeai | P | P | P | P | P | IR | IR | IR | IR | IR | IR | • | • | - | • | - | • | 5 | 0 | 0 | 0 |
| J. Garvin R. Gary | P | P | P | P | P | P | N | N | P | P | P | • | • | - | • | - | - | 9 9 | 0 9 | 0 | 2 |
| T. Goodson | OLB PS | IR PS | IR PS | | | - | | - | - | 0 | 0 | 0 | 0 |
| L. Hamilton | PS | PS | PS | PS | PS | PS | P | PS | PS | P | P | | | - | | | | 3 | 0 | 0 | 0 |
| J. Hanson | RG | P | P | P | P | P | IR | IR | IR | IR | IR | | | - | | | | 6 | 1 | 0 | 0 |
| J. Heflin | PS | PS | PS | • | • | - | • | | | 0 | 0 | 0 | 0 |
| K. Hill | R/PUP | P | P | NOT | - | | - | | - | - | 2 | 0 | 0 | 0 |
| S. Jean-Charles | N | Р | Р | Р | Р | Р | Р | N | N | N | N | | | - | | • | • | 6 | 0 | 0 | 5 |
| E. Jenkins | N | G | RT | RT | RT | RT | RT | N | LG | LG | LG | - | • | - | • | - | - | 9 | 9 | 0 | 2 |
| A. Jones | RB | RB | RB | - | | - | | - | - | 11 | 11 | 0 | 0 |
| C. Jones | PS | N | N | NFI | NFI | NFI | NFI | NFI | NFI | NFI | NFI | - | • | - | - | - | - | 0 | 0 | 0 | 2 |
| K. Jones | PS | Р | NOT | NOT | NOT | - | • | - | - | - | - | 1 | 0 | 0 | 0 |
| A. Lazard | N | WR | WR | WR | WR | WR | WR | N | WR | WR | WR | - | - | - | - | - | - | 9 | 9 | 0 | 2 |
| D. Leavitt | Р | Р | Р | Р | Р | Р | Р | Р | Р | Р | Р | - | • | - | • | - | - | 11 | 0 | 0 | 0 |
| M. Lewis | TE | TE | TE | - | • | - | - | - | - | 11 | 11 | 0 | 0 |
| J. Love | P | X | X | X | X | P | X | X | X | X | X | • | • | - | • | - | - | 2 | 0 | 9 | 0 |
| D. Lowry | P | P | DL | P | DE | DE | DL | P | DE | P | DE | - | • | - | • | - | • | 11 | 11 | 0 | 0 |
| I. McDuffie | NOT | NOT | P NOT | NOT | P NOT | P NOT | P NOT | NOT | ILB NOT | PS | P NOT | • | • | | | - | - | 11 | 1 | 0 | 0 |
| G. Moore J. Myers | C | C | C | C | C | C | C | C | C | C C | C | | | - | • | - | - | 0 | 0 | 0 | 0 |
| R. Newman | RT | RT | RG | RG | RG | RG | P | P | P | P | P | - | - | - | - | - | - | 11 | 6 | 0 | 0 |
| Y. Nijman | LT | LT | P | P | P | P | LT | RT | RT | RT | RT | | | - | | | | 11 | 7 | 0 | 0 |
| K. Nixon | P | P | P | CB | P | P | P | P | P | P | P | | | - | | | | 11 | 1 | 0 | 0 |
| P. O'Donnell | P | P | P | P | P | P | P | P | P | P | P | - | | - | | | | 11 | 0 | 0 | 0 |
| J. Reed | DL | Р | DE | Р | DE | DE | DE | Р | DE | DE | DE | | | - | | | - | 11 | 8 | 0 | 0 |
| S. Rhyan | X | N | N | N | N | N | Х | Х | Р | Х | х | - | | - | | • | • | 1 | 0 | 5 | 5 |
| Aaron Rodgers | QB | QB | QB | - | | - | • | - | - | 11 | 11 | 0 | 0 |
| Amari Rodgers | Р | Р | Р | Р | Р | Р | Р | Р | Р | Р | NOT | - | - | - | - | - | - | 10 | 0 | 0 | 0 |
| J. Runyan | LG | RG | RG | RG | RG | - | - | - | - | - | - | 11 | 11 | 0 | 0 |
| D. Savage | S | S | S | S | S | S | S | S | S | S | S | - | - | - | - | - | - | 11 | 11 | 0 | 0 |
| T. Slaton | P | Р | Р | Р | Р | Р | Р | Р | Р | Р | Р | - | - | - | - | • | - | 11 | 0 | 0 | 0 |
| C. Slayton | PS | PS | PS | • | • | - | • | - | - | 0 | 0 | 0 | 0 |
| P. Smith | LB | LB | OLB | OLB | OLB | - | • | - | - | - | - | 11 | 11 | 0 | 0 |
| E. Stokes | CB | IR | IR | • | • | - | • | - | - | 9 | 9 | 0 | 0 |
| P. Taylor | PS | P | P | P | P | P | P | P | PS | PS | P | - | • | - | • | - | - | 8 | 0 | 0 | 0 |
| L. Tenuta | NOT | NOT | NOT | NOT | NOT | NOT | N | N | N | N | N | • | • | - | • | - | - | 0 | 0 | 0 | 5 |
| D. Thomas | NOT | NOT | PS | PS | PS | - | | - | • | - | - | 0 | 0 | 0 | 0 |
| K. Thomas | PS P | PS | PS | X | PS | PS | PS | PS | PS P | PS | PS | • | • | - | • | • | • | 0 | 0 | 1 | 0 |
| Z. Tom P. Tonyon | TE | X | X TE | X | X | X | LG P | LG P | P | X TE | X P | - | • | - | • | - | - | 4 | 2 | 7 | 0 |
| R. Tonyan S. Toure | N | N | N | N | N | N | WR | P | P | P | P | • | • | - | • | - | - | 11 5 | 3 | 0 | 6 |
| Q. Walker | ILB | ILB | P | ILB | ILB | ILB | ILB | ILB | ILB | ILB | ILB | - | • | - | • | - | - | э 11 | | 0 | 0 |
| R. Walker | X | X | N | N | N | N | X | X | N | N | N | | | - | | - | - | 0 | 0 | 4 | 7 |
| T. Ward | NOT | NOT | PS | | | - | | - | - | 0 | 0 | 4 | 0 |
| S. Watkins | WR | WR | IR | IR | IR | IR | P | WR | P | P | P | - | | - | | - | - | 7 | 3 | 0 | 0 |
| | | | | | | | | | | | | | | | | | | <u> </u> | ~ | | Ľ |

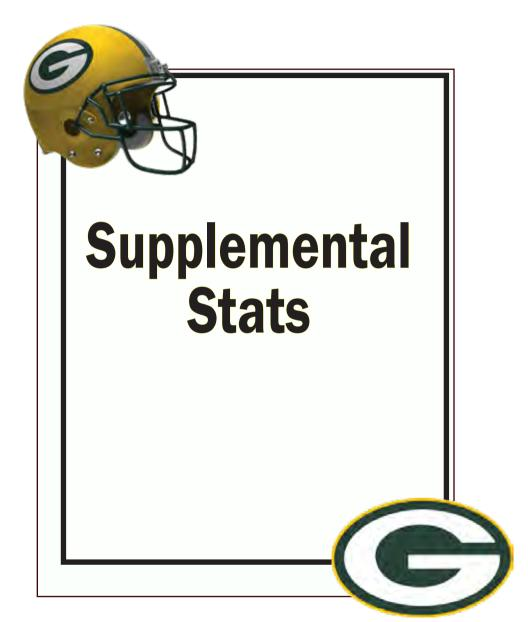
| PLAYER PARTICIPATION | | | | | | | | | | | | | | | | | | | | | |
|----------------------|-----|-----|-----|-----|-----|-----|-----|-----|-----|-----|-----|---|---|---|---|---|---|----|---|---|---|
| C. Watson | WR | P | N | Р | P | N | N | WR | WR | WR | WR | - | - | - | - | - | - | 8 | 5 | 0 | 3 |
| D. Westbrook | NOT | PS | - | - | - | | - | - | 0 | 0 | 0 | 0 |
| R. Wilborn | PS | PS | PS | PS | PS | PS | NOT | NOT | NOT | NOT | NOT | - | - | - | | - | - | 0 | 0 | 0 | 0 |
| E. Wilson | NOT | NOT | NOT | NOT | Р | Р | Р | Р | Р | Р | Р | - | - | - | | - | - | 7 | 0 | 0 | 0 |
| J. Winfree | Р | PS | Р | PS | PS | Р | PS | PS | PS | PS | PS | - | - | - | - | - | - | 3 | 0 | 0 | 0 |
| D. Wyatt | Р | Р | Р | Р | N | Р | Р | Р | Р | Р | Р | - | - | - | - | - | - | 10 | 0 | 0 | 1 |

LEGEND:

CAPS=Starter, P=Player was a substitution, N=On Inactive List, X=Did Not Play (Non-injury), IR=Injured Reserve, R/PUP=Reserve/PUP, NOT=Not on Roster, PS=Practice Squad, NFI=Non-Football Illness (NFI)

| | | | WEEKLY INACTIVES | | | | | | | |
|----------|--------|--|---|--|--|--|--|--|--|--|
| 9/11/22 | at | Minnesota: | D.Bakhtiari, T.Carpenter, J.Ford, S.Jean-Charles, E.Jenkins, | | | | | | | |
| | | | A.Lazard, S.Toure | | | | | | | |
| 9/18/22 | VS. | Chicago: | D.Bakhtiari, T.Carpenter, J.Ford, C.Jones, S.Rhyan, S.Toure | | | | | | | |
| 9/25/22 | at | Tampa Bay: | J.Ford, C.Jones, S.Rhyan, S.Toure, R.Walker, C.Watson | | | | | | | |
| 10/2/22 | VS. | New England: | J.Alexander, J.Ford, S.Rhyan, S.Toure, R.Walker | | | | | | | |
| 10/9/22 | VS. | N.Y. Giants: | J.Ford, S.Rhyan, S.Toure, R.Walker, D.Wyatt | | | | | | | |
| 10/16/22 | vs. | N.Y. Jets: | J.Ford, S.Rhyan, S.Toure, R.Walker, C.Watson | | | | | | | |
| 10/23/22 | at | Washington: | D.Bakhtiari, J.Ford, J.Garvin, L.Tenuta, C.Watson | | | | | | | |
| 10/30/22 | at | Buffalo: | J.Ford, J.Garvin, S.Jean-Charles, E. Jenkins, A.Lazard, L.Tenuta | | | | | | | |
| 11/6/22 | at | Detroit: | D.Campbell, J.Ford, S.Jean-Charles, L.Tenuta, R.Walker | | | | | | | |
| 11/13/22 | vs. | Dallas: | K.Barnes, D.Campbell, R.Doubs, J. Ford, S.Jean-Charles, L.Tenuta, R. | | | | | | | |
| | | | Walker | | | | | | | |
| 11/17/22 | VS. | Tennessee | D.Campbell, R.Doubs, J.Ford, S.Jean-Charles, L.Tenuta, R.Walker | | | | | | | |
| SEASON T | OTALS: | J.Ford (11), R.V | Valker (7), S.Toure (6), S.Jean-Charles (5), S.Rhyan (5), L.Tenuta (5), | | | | | | | |
| | | D.Bakhtiari (3), D.Campbell (3), C.Watson (3), T.Carpenter (2), R.Doubs (2), J.Garvin (2), | | | | | | | | |

E.Jenkins (2), C.Jones (2), A.Lazard (2), J.Alexander (1), D.Wyatt (1)



TEAM STATS

| GREEN BAY PA | CKER | S / REGU | LAR | SEAS |) N V | VEEK 11 | / THF | IOUG | H TH | URSDAY | Y, NOVEMBER 17, 2 | 022 |
|---------------------|----------|------------|--------|----------------|-------|-----------|-------|----------------|------|-------------|-----------------------------|------|
| WON 4, LOST 7 | | | | | | | | | | | RUSHING | |
| 09/11 | L | 7-23 | | at | Min | nesota | | | 66 | ,959 | Aaron Jones | |
| 09/18 | W | 27-10 | | С | hicag | JO | | | 78 | ,350 | AJ Dillon | |
| 09/25 | W | 14-12 | | | | npa Bay | | | | ,197 | Aaron Rodgers | |
| 10/02 | W | 27-24 (0 | T) | | | ngland | | | | ,317 | Christian Watson | n |
| 10/09 | L | 22-27 | | N | .Y. G | iants | | | | ,024 | Romeo Doubs | |
| 10/16 | Ļ | 10-27 | | N | .Y. J | ets | | | 78 | ,343 | Kylin Hill | |
| 10/23 | L | 21-23 | | | | shington | | | 60 | ,427 | TEAM | |
| 10/30 | L | 17-27 | | | Buf | | | | | ,863 | OPPONENTS | |
| 11/06 | L | 9-15 | | | Det | roit | | | | ,379 | RECEIVING | |
| 11/13 | W | 31-28 (0 | T) | | allas | | | | | ,433 | Allen Lazard | |
| 11/17 | L | 17-27 | | T | enne | SSEE | | | 77 | ,506 | Robert Tonyan | |
| | | 202 | 22 TEA | M ST/ | TIST | TICS | | | | | Romeo Doubs | |
| | | | | | | | | GB | 0 | PP. | Aaron Jones | |
| FIRST DOWNS | | | | | | | | 213 | | 210 | Randall Cobb | |
| | ushina | | | | | | | 75 | | 81 | Christian Watson | n |
| | assina | | | | | | | 118 | | 108 | AJ Dillon | |
| | enalty | | | | | | | 20 | | 21 | Sammy Watkins | |
| | | wn-Made/ | Att | | | | 55 | 5/133 | 44/ | 126 | Josiah Deguara | |
| | | wn Efficie | | | | | | 1.4% | | .9% | Samori Toure | |
| | | own-Mad | | | | | | 4/18 | | 5/11 | Amari Rodgers | |
| Fo | ourth D | own Effici | | | | | | 2.2% | 45 | .5% | Tyler Davis | |
| TOTAL NET YARI | DS | | | | | | 3 | 3,794 | 3. | 611 | Juwann Winfree | |
| | vg. Per | | | | | | | 344.9 | | 28.3 | Marcedes Lewis | |
| To | otal Pla | VS | | | | | | 688 | | 657 | David Bakhtiari | |
| | vg. Per | Play | | | | | | 5.5 | | 5.5 | TEAM | |
| NET YARDS RUS | | | | | | | | 1,349 | | 494 | OPPONENTS | |
| | vg. Per | | | | | | | 122.6 | | 35.8 | INTERCEPTIONS | |
| | otal Ru | | | | | | | 282 | | 325 | Jaire Alexander |) |
| A | vg. Per | Rush | | | | | | 4.8 | | 4.6 | Rudy Ford | |
| NET YARDS PAS | | | | | | | | 2,445 | | 117 | Rasul Douglas | |
| | vg. Per | | | | | | | 222.3 | | 92.5 | De'Vondre Camp | nhol |
| | | ards Lost | | | | | | 1/170 | | 122 | TEAM | 1001 |
| | ross Ya | | | | | | | 2,615 | | ,239 | OPPONENTS | |
| At | ttempts | /Completi | ons | | | | | 5/249 | 310/ | | | |
| Po | ct. of C | ompletion | | | | | 6 | 4.7% | 66 | .1% | FUMBLES | |
| | | rcepted | | | | | | | | 8 | Aaron Rodgers | |
| PUNTS/AVERAGE | | | | | | | 42 | /45.1 | 47/4 | | Amari Rodgers | |
| Ne | et Punt | ing Avera | ge | | | | | 39.8 | | 41.9 | Aaron Jones | |
| PUNT RETURN/A | | | | | | | | 5/8.0 | | /9.6 | Romeo Doubs | |
| KICKOFF RETUR | | | | | | | | /20.8 | 31/2 | | Jon Runyan | |
| INTERCEPTION F | | N/AVG. | | | | | | /23.0 7/507 | | /7.0 | Zach Tom | |
| PENALTIES/YARI | | | | | | | 0 | | 03/ | 581 | Randall Cobb | |
| FUMBLES/BALL | LUSI | | | | | | | 21/8 | | 8/3 | Josh Myers | |
| TOUCHDOWNS | | | | | | | | 24 | | 28 | Isaiah McDuffie | |
| | ushing | | | | | | | 4 | | 10 | Elgton Jenkins | |
| | assing | | | | | | | 19 | | 16 | Samori Toure | |
| EXTRA POINTS/A | eturns | | | | | | | 21/22 | | 2 5/26 | AJ Dillon | |
| TWO POINT CON | | | | | | | | 1/22 | 23 | 0/20 1/2 | TEAM | |
| FIELD GOALS/AT | | | | | | | | 11/14 | 10 | 5/18 | OPPONENTS | |
| AVG. TIME OF PO | | | | | | | | 31:00 | | 9:00 | PUNTING | |
| | | 310W | | | | | | | | | Pat O'Donnell | |
| SCORE BY PERIC | DDS | | Q1 | Q | 2 | Q3 | Q4 | | OT | PTS | TEAM | |
| TEAM | | | 33 | 7 | | 44 | 43 | | 6 | 202 | OPPONENTS | |
| OPPONENTS | | | 40 | 8 | 0 | 66 | 57 | | 0 | 243 | | |
| SCORING | | TD | RU | PA | RT | K-PAT | FG | 2PT | S | PTS | PUNT RETURNS |) |
| Mason Crosby | | 0 | 0 | PA 0 | 0 | 21/22 | 11/14 | 0 | 0 | 54 | Amari Rodgers | |
| Christian Watson | | 6 | 1 | 5 | ő | 21/22 | 0/0 | ŏ | ŏ | 36 | Keisean Nixon | |
| Aaron Jones | | 5 | 2 | 3 | ő | 0/0 | 0/0 | 1 | ŏ | 30 | Randall Cobb | |
| Allen Lazard | | 5 | ō | 5 | ő | 0/0 | 0/0 | ò | ŏ | 30 | TEAM | |
| Romeo Doubs | | 3 | ŏ | 3 | ő | 0/0 | 0/0 | ŏ | ŏ | 18 | OPPONENTS | |
| De'Vondre Campi | hell | 1 | ŏ | õ | 1 | 0/0 | 0/0 | ŏ | ŏ | 6 | KICKOFF RETUR | 2NS |
| AJ Dillon | 0011 | i | 1 | ŏ | ò | 0/0 | 0/0 | ŏ | ŏ | 6 | Keisean Nixon | |
| Marcedes Lewis | | i | ò | 1 | ŏ | 0/0 | 0/0 | ŏ | ŏ | 6 | Amari Rodoers | |
| Robert Tonyan | | i | ŏ | -i | ŏ | 0/0 | 0/0 | ŏ | ŏ | 6 | Christian Watso | n |
| Samori Toure | | i | ŏ | -i | ŏ | 0/0 | 0/0 | ŏ | ŏ | 6 | TEAM | - |
| Josiah Deguara | | ò | ŏ | ò | ŏ | 0/0 | 0/0 | ŏ | 1 | 2 | OPPONENTS | |
| | | 24 | 4 | 19 | 1 | 21/22 | | 1 | 1 | | OFF UNLAIS | |
| | | | | | | | | | | | | |
| TEAM OPPONENTS | | 24 | 10 | 16 | 3 | 25/26 | | 1 | 0 | 202 243 | FIELD GOALS Mason Crosby | |

| UVEMBER 17, 2022 | | | | | | | |
|--|---------------------------|-------------------|-------------------|--------------|-------------------|----------|----------------|
| RUSHING | NO. | YDS | AV | | LONG | | TD |
| Aaron Jones | 143 | 778 | 5. | 4 | 36 | | 2 |
| AJ Dillon | 117 | | 4. | | 27 | | 1 |
| Aaron Rodgers | 16 4 | 64 22 | 4. 5. | | 18 15t | | 0 |
| Christian Watson | 4 | 22 | 5. 11 | | 15t 11 | | 1 |
| Romeo Doubs Kylin Hill | 1 | 7 | 7. | | 7 | | 0 |
| TEAM | 282 | | 4. | | 36 | | 4 |
| OPPONENTS | 325 | 1,043 | 4. | | 40 | | 10 |
| RECEIVING | | , . | | | | | |
| Allen Lazard | TAR 66 | NO. 38 | YDS 529 | AVG 13.9 | LON 47 | lG | TD 5 |
| Robert Tonyan | 51 | 41 | 342 | 8.3 | 23 | | 1 |
| Romeo Doubs | 50 | 31 | 314 | 10.1 | 26 | | |
| Aaron Jones | 49 | 40 | 248 | 6.2 | 22 | | 3 3 |
| Randall Cobb | 32 | 24 | 330 | 13.8 | 40 | | 0 |
| Christian Watson | 28 | 18 | 243 | 13.5 | 58 | t | 5 |
| AJ Dillon | 26 | 17 | 109 | 6.4 | 12 | | 0 |
| Sammy Watkins | 22 | 13 | 206 | 15.8 | 55 | | 0 |
| Josiah Deguara | 12 9 | 11 4 | 106 75 | 9.6 | 25 37 | • | 0 |
| Samori Toure | 8 | 4 | 50 | 18.8 12.5 | 22 | L | 1 |
| Amari Rodgers Tyler Davis | 6 | 4 | 26 | 6.5 | 23 | | ő |
| Juwann Winfree | 4 | 1 | 17 | 17.0 | 17 | | ŏ |
| Marcedes Lewis | 3 | 3 | 20 | 6.7 | 19 | | 1 |
| David Bakhtiari | 1 | õ | 0 | 0.0 | 0 | | ó |
| TEAM | 367 | 249 | 2,615 | 10.5 | 58 | t | 19 |
| OPPONENTS | 297 | 205 | 2,239 | 10.9 | 64 | | 16 |
| INTERCEPTIONS | NO | YDS | AV | 0 | LONG | _ | TD |
| Jaire Alexander | 3 | 32 | 10 | 7 | 29 | | 0 |
| Rudy Ford | 2 | 68 | 34 | | 34 | | ŏ |
| Rasul Douglas | 2 | 21 | 10 | | 22 | | ō |
| De'Vondre Campbell | 1 | 63 | 63 | | 63t | | 1 |
| TEAM | 8 | 184 | 23 | | 63t | | 1 |
| OPPONENTS | 8 | 84 | 10 | .5 | 40t | | 2 |
| FUMBLES | FUI | A LST | F | | REC | | TD |
| Aaron Rodgers | 7 | 4 | C | | 0 | | 0 |
| Amari Rodgers | 5 | 2 | C | | 1 | | 0 |
| Aaron Jones | 32 | 1 | C | | 2 | | 0 |
| Romeo Doubs | ő | 1 0 | 0 | | 1 | | 0 |
| Jon Runyan Zach Tom | ő | 0 | 0 | | 1 | | 0 |
| Randall Cobb | 1 | ŏ | č | | -i- | | ŏ |
| Josh Myers | - i | ŏ | č | | ó | | ŏ |
| Isaiah McDuffie | 0 | 0 | Ċ | | 1 | | ō |
| Elgton Jenkins | 0 | 0 | C | | 1 | | Ó |
| Samori Toure | 1 | 0 | C | | 0 | | 0 |
| AJ Dillon | 1 | 0 | C | | 1 | | 0 |
| TEAM | 21 | 8 | 0 | | 10 | | 0 |
| OPPONENTS | 8 | 3 | 0 | | 2 | | 0 |
| PUNTING | NO. | YDS AVG | NET | TB | IN | LG 72 | В |
| Pat O'Donnell | 42 | 1,895 45.1 | 39.8 | 1 | 21 | | 1 |
| TEAM | 42 | 1,895 45.1 | 39.8 | 1 | 21 | 72 | 1 |
| OPPONENTS | 47 | 2,208 47.0 | 41.9 | 2 | 16 | 68 | 0 |
| PUNT RETURNS | RET | FC | YDS | AVG | LON | IG | TD |
| Amari Rodgers | 20 | 15 | 139 | 7.0 | 20 | | 0 |
| Keisean Nixon | 4 | 0 | 56 | 14.0 | 24 | | 0 |
| Randall Cobb | 1 25 | 0 | 5 200 | 5.0 8.0 | 5 24 | | 0 |
| TEAM OPPONENTS | 25 | 13 | 164 | 9.6 | 24 | | 0 |
| | | | | | | | |
| KICKOFF RETURNS | NO | YDS | AV | | LONG | | TD |
| Keisean Nixon | 16 | 343 | 21 | | 33 | | 0 |
| Amari Rodgers | 6 2 | 122 35 | 20 | | 34 18 | | 0 |
| Christian Watson TEAM | 24 | 35 | 17 | | 18 34 | | 0 |
| | | 717 | 20 | | 37 | | 0 |
| | | | 23 | | 51 | | |
| OPPONENTS | 31 | | | | | | |
| OPPONENTS Field Goals | 1-19 | 20-29 | 30- | | 40-49 | | 50+ |
| OPPONENTS FIELD GOALS Mason Crosby | 1-19 0/0 | 4/4 | 4/ | 4 | 3/4 | | 0/2 |
| OPPONENTS FIELD GOALS Mason Crosby TEAM | 1-19 0/0 0/0 | 4/4 4/4 | 4/ 4/ | 4 4 | 3/4 3/4 | | 0/2 0/2 |
| OPPONENTS FIELD GOALS Mason Crosby | 1-19 0/0 0/0 1/1 | 4/4 4/4 4/4 | 4/- 4/- 5/- | 4 4 5 | 3/4 3/4 5/6 | | 0/2 |

Mason Globay (1960, 256) (1960, 1970) (1960, 316) (460, 460) (470, 256) (1960, 55WL) (256) (545H, 256) (396) (396) (1970)

| PASSING | ATT | CMP | YDS | CMP% | YDS/ATT | TD | TD% | INT | INT% | LONG | SACK | LOST | RATING |
|---------------|-----|-----|-------|------|---------|----|-----|-----|------|------|------|------|--------|
| Aaron Rodgers | 376 | 243 | 2,542 | 64.6 | 6.8 | 19 | 5.1 | 7 | 1.9 | 58t | 21 | 170 | 93.2 |
| Jordan Love | 9 | 6 | 73 | 66.7 | 8.1 | 0 | 0.0 | 0 | 0.0 | 25 | 0 | 0 | 91.4 |
| TEAM | 385 | 249 | 2,615 | 64.7 | 6.8 | 19 | 4.9 | 7 | 1.8 | 58t | 21 | 170 | 93.2 |
| OPPONENTS | 310 | 205 | 2,239 | 66.1 | 7.2 | 16 | 5.2 | 8 | 2.6 | 64 | 22 | 122 | 93.7 |

| Returns EXTRA POINTS/ATTEMP TWO POINT CONVERSIO FIELD GOALS/ATTEMPTS AVG. TIME OF POSSESS | N/ATT. | | | | | | 1 21/22 1/2 11/14 31:00 | 1 | 25 |
|---|--------|----------|-----|--------|-----------------|-----------------|-------------------------------------|----------------|----|
| SCORE BY PERIODS | | 01 33 | | 2 6 | Q3 44 | Q4 43 | | 0T 6 | |
| OPPONENTS | | 40 | | ŏ | 66 | 57 | | ŏ | |
| SCORING | TD | RU | PA | RT | K-PAT | FG | 2PT | S | |
| Mason Crosby | 0 | 0 | 0 | 0 | 21/22 | 11/14 | 0 | 0 | |
| Christian Watson | 6 | 1 | 5 | 0 | 0/0 | 0/0 | 0 | 0 | |
| Aaron Jones | 5 5 | 2 | 3 | 0 | 0/0 | 0/0 | 1 | 0 | |
| Allen Lazard | 5 | 0 | 5 | 0 | 0/0 | 0/0 | 0 | 0 | |
| Romeo Doubs | 3 | 0 | 3 | 0 | 0/0 | 0/0 | 0 | 0 | |
| De'Vondre Campbell | 1 | 0 | 0 | 1 | 0/0 | 0/0 | 0 | 0 | |
| AJ Dillon | 1 | 1 | 0 | 0 | 0/0 | 0/0 | 0 | 0 | |
| Marcedes Lewis | 1 | 0 | 1 | 0 | 0/0 | 0/0 | 0 | 0 | |
| Robert Tonvan | 1 | 0 | 1 | 0 | 0/0 | 0/0 | 0 | 0 | |
| Samori Toure | 1 | 0 | 1 | 0 | 0/0 | 0/0 | 0 | 0 | |
| Josiah Deguara | 0 | 0 | 0 | 0 | 0/0 | 0/0 | 0 | 1 | |
| TEAM | 24 | 4 | 19 | 1 | 21/22 | 11/14 | 1 | 1 | |
| OPPONENTS | 29 | 10 | 16 | 3 | 25/26 | 16/18 | 1 | 0 | |
| 2-Pt Conv: Aaron Jones 1 | TM 1-3 | | 1.2 | | | | | | |

247 Conv: Aaron Jones 1, TMI 1-2, OPP 1-2 SACSS: Rashan Gary 6.0, Preston Smith 5.0, Kenny Clark 3.0, Kingsley Enaphare 2.0, Adrian Amor 5.0, Jarran Heart 10, Rashi Doulas 10, Kris Banes 10, Eric Wilson 10, Ouzy Walker 0.5, Dean Lowry 0.5, TMI 220, OPP 210, FUM/LOST: Aaron Roglers 7/4, Amar Rodgers 5.2, Aaron Jones 211, Komeno Doulas 211, Josh Myers 1/0, Samori Toure 1/0, AJ Dillon 1/0, Randall Cobb 1/0, TMI 21/8, OPP 8/3

C 2022 GREEN BAY PACKERS

DEFENSIVE STATS

2022 REGULAR SEASON GREEN BAY PACKERS DEFENSIVE STATS (THROUGH WEEK 11)

| | | | (| THROOG | iH WEEK 11) | | | | | |
|--------------|------|------|------|--------|----------------|-----|----|----|-----------|----|
| PLAYER | TKL. | AST. | COMB | TFL | SACKS/SK. YDS. | QBH | FR | FF | INT./YDS. | PD |
| Q. Walker | 50 | 30 | 80 | 4 | 0.5/4.5 | 3 | 0 | 2 | 0/0 | 3 |
| D. Campbell | 38 | 26 | 64 | 6 | 0.0/0.0 | 1 | 0 | 0 | 1/63 | 2 |
| A. Amos | 39 | 18 | 57 | 4 | 1.0/2.0 | 2 | 0 | 0 | 0/0 | 2 |
| R. Douglas | 39 | 7 | 46 | 3 | 1.0/0.0 | 1 | 0 | 0 | 2/21 | 7 |
| D. Savage | 32 | 9 | 41 | 1 | 0.0/0.0 | 0 | 1 | 0 | 0/0 | 2 |
| K. Clark | 20 | 21 | 41 | 4 | 3.0/15.0 | 6 | 0 | 0 | 0/0 | 0 |
| D. Lowry | 20 | 18 | 38 | 1 | 0.5/3.0 | 4 | 0 | 0 | 0/0 | 1 |
| J. Reed | 23 | 14 | 37 | 4 | 1.0/9.0 | 7 | 1 | 0 | 0/0 | 0 |
| P. Smith | 22 | 14 | 36 | 6 | 5.0/34.5 | 12 | 0 | 0 | 0/0 | 1 |
| J. Alexander | 26 | 9 | 35 | 2 | 0.0/0.0 | 0 | 0 | 0 | 3/31 | 10 |
| R. Gary | 21 | 11 | 32 | 7 | 6.0/45.0 | 12 | 1 | 1 | 0/0 | 1 |
| E. Stokes | 20 | 5 | 25 | 0 | 0.0/0.0 | 0 | 0 | 0 | 0/0 | 0 |
| I. McDuffie | 14 | 8 | 22 | 0 | 0.0/0.0 | 0 | 0 | 0 | 0/0 | 0 |
| R. Ford | 17 | 4 | 21 | 0 | 0.0/0.0 | 0 | 0 | 0 | 2/68 | 2 |
| K. Barnes | 10 | 10 | 20 | 0 | 1.0/0.0 | 1 | 0 | 0 | 0/0 | 0 |
| K. Enagbare | 12 | 5 | 17 | 4 | 2.0/7.0 | 4 | 0 | 0 | 0/0 | 0 |
| T. Slaton | 6 | 9 | 15 | 0 | 0.0/0.0 | 0 | 0 | 0 | 0/0 | 0 |
| K. Nixon | 8 | 2 | 10 | 0 | 0.0/0.0 | 0 | 0 | 1 | 0/0 | 1 |
| D. Wyatt | 4 | 4 | 8 | 0 | 0.0/0.0 | 0 | 0 | 0 | 0/0 | 1 |
| J. Garvin | 0 | 6 | 6 | 0 | 0.0/0.0 | 2 | 0 | 0 | 0/0 | 2 |
| E. Wilson | 2 | 1 | 3 | 1 | 1.0/2.0 | 0 | 0 | 0 | 0/0 | 0 |
| J. Deguara | 1 | 0 | 1 | 1 | 0.0/0.0 | 0 | 0 | 0 | 0/0 | 0 |
| L. Hamilton | 0 | 1 | 1 | 0 | 0.0/0.0 | 0 | 0 | 0 | 0/0 | 0 |
| TOTALS | 424 | 232 | 656 | 48 | 22.0/122.0 | 55 | 3 | 4 | 8/183 | 35 |

DEFENSIVE SCORES

INT (1) (13:42) (Shotgun) T.Heinicke pass short right intended for J.McKissic INTERCEPTED by D.Campbell [R.Gary] at GB 37. D.Campbell for 63 yards. @ WAS (10/23/22)

FR (0)

Safety (1) (:15) (Punt formation) J.Gillan left end ran ob in End Zone for -3 yards, SAFETY

(J.Deguara). Penalty on NYG-J.Pinnock, Offensive Holding, declined. vs. NYG (10/09/22) SPECIAL TEAMS BIG PLAYS

FR (0)

REGULAR SEASON DEFENSIVE AND SPECIAL TEAMS STATISTICS ARE BASED ON PRESS BOX STATISTICS.

DEFENSIVE STATS

SPECIAL TEAMS STATS

| | 2022 REGULAR SEASON SPECIAL TEAMS STATS Aver tackles solo assists for finmers finder fre blkd fre blkd fre | | | | | | | | | | | | | |
|---------------------|---|------|---------|-------------|------------|---------|----------|-----------|--|--|--|--|--|--|
| PLAYER | TACKLES | SOLO | ASSISTS | FOR FUMBLES | FUMBLE REC | BLKD FG | BLKD PAT | BLKD PUNT | | | | | | |
| Dallin Leavitt | 8 | 5 | 3 | 0 | 0 | 0 | 0 | 0 | | | | | | |
| Isaiah McDuffie | 8 | 5 | 3 | 0 | 1 | 0 | 0 | 0 | | | | | | |
| Adrian Amos | 5 | 2 | 3 | 0 | 0 | 0 | 0 | 0 | | | | | | |
| Rasul Douglas | 5 | 4 | 1 | 0 | 0 | 0 | 0 | 0 | | | | | | |
| Keisean Nixon | 5 | 4 | 1 | 0 | 0 | 0 | 0 | 0 | | | | | | |
| Eric Wilson | 5 | 3 | 2 | 0 | 0 | 0 | 0 | 0 | | | | | | |
| Tyler Davis | 4 | 2 | 2 | 0 | 0 | 0 | 0 | 0 | | | | | | |
| Rudy Ford | 4 | 2 | 2 | 0 | 0 | 0 | 0 | 0 | | | | | | |
| Tipa Galeai | 4 | 2 | 2 | 0 | 0 | 0 | 0 | 0 | | | | | | |
| Shemar Jean-Charles | 3 | 2 | 1 | 0 | 0 | 0 | 0 | 0 | | | | | | |
| Johnathan Abram | 2 | 1 | 1 | 0 | 0 | 0 | 0 | 0 | | | | | | |
| Tariq Carpenter | 2 | 1 | 1 | 0 | 0 | 0 | 0 | 0 | | | | | | |
| Patrick Taylor | 2 | 1 | 1 | 0 | 0 | 0 | 0 | 0 | | | | | | |
| Quay Walker | 2 | 2 | 0 | 0 | 0 | 0 | 0 | 0 | | | | | | |
| Ramiz Ahmed | 1 | 0 | 1 | 0 | 0 | 0 | 0 | 0 | | | | | | |
| Corey Ballentine | 1 | 1 | 0 | 1 | 0 | 0 | 0 | 0 | | | | | | |
| Jack Coco | 1 | 0 | 1 | 0 | 0 | 0 | 0 | 0 | | | | | | |
| Eric Stokes | 1 | 1 | 0 | 0 | 0 | 0 | 0 | 0 | | | | | | |
| Amari Rodgers | 0 | 0 | 0 | 0 | 1 | 0 | 0 | 0 | | | | | | |
| 2022 TOTALS | 63 | 38 | 25 | 1 | 2 | 0 | 0 | 0 | | | | | | |
| OPPONENTS | 59 | 41 | 18 | 2 | 2 | 1 | 1 | 1 | | | | | | |

OPPONENT STATS

NAVENDER

DOLLOU OF

| PHILADELPI | HIA EAGLE | <u>S / REGULAF</u> | R SEASON | WEEK 1 | <u>1 / THROU</u> | <u>GH SUND</u> | AY, NOVEMBER 20, 2022 | |
|--------------|--------------------|--------------------|------------|--------|------------------|----------------|-----------------------|-------|
| WON 9, LOST | | | | | | | RUSHING | NO. |
| 09/11 | W | 38-35 | at Detroit | | | 64,537 | M. Sanders | 156 |
| 09/19 | W | 24-7 | Minnesot | | | 69,879 | J. Hurts | 110 |
| 09/25 | W | 24-8 | at Washir | | | 64,426 | K. Gainwell | 30 |
| 10/02 | W | 29-21 | Jacksonv | | | 69,879 | B. Scott | 28 |
| 10/09 | W | 20-17 | at Arizona | 1 | | 63,919 | T. Sermon | 2 |
| 10/16 | W | 26-17 | Dallas | | | 69,879 | Z. Pascal | 1 |
| 10/30 | W | 35-13 | Pittsburg | | | 69,879 | G. Minshew | 1 |
| 11/03 | W | 29-17 | at Housto | n | | 68,831 | Q. Watkins | 1 |
| 11/14 | L | 21-32 | Washingt | | | 69,879 | TEAM | 329 |
| 11/20 | W | 17-16 | at Indiana | ipolis | | 66,241 | OPPONENTS | 263 |
| | | 2022 TEA | M STATIST | ICS | | | RECEIVING | TAR |
| | | | | | PHI | OPP. | A. Brown | 80 |
| FIRST DOWN | - | | | | 224 | 200 | D. Smith | 70 |
| | Rushing | | | | 93 | 71 | D. Goedert | 53 |
| | Passing | | | | 113 | 111 | Q. Watkins | 19 |
| | Penalty | | | | 18 | 18 | M. Sanders | 15 |
| | Third Dow | /n-Made/Att | | | 60/129 | 53/131 | K. Gainwell | 14 |
| | Third Dow | n Efficiency | | | 46.5% | 40.5% | Z. Pascal | 13 |
| | Fourth Do | wn-Made/Att | | | 13/18 | 7/12 | J. Stoll | 8 |
| | | wn Efficiency | | | 72.2% | 58.3% | B. Scott | 3 |
| TOTAL NET Y | ARDS | | | | 3,706 | 3,006 | G. Calcaterra | 1 |
| | Avg. Per 6 | Game | | | 370.6 | 300.6 | N. Togiai | 1 |
| | Total Play | s | | | 647 | 648 | TEAM | 277 |
| | Avg. Per F | Play | | | 5.7 | 4.6 | OPPONENTS | 339 |
| NET YARDS F | | | | | 1,425 | 1,222 | INTERCEPTIONS | NO. |
| | Avg. Per G | | | | 142.5 | 122.2 | C. Gardner-Johnson | 6 |
| | Total Rusl | | | | 329 | 263 | J. Bradberry | 3 |
| | Avg. Per F | Rush | | | 4.3 | 4.6 | D. Slav | 3 |
| NET YARDS P | | | | | 2,281 | 1,784 | A. Maddox | 1 |
| | Avg. Per 0 | | | | 228.1 | 178.4 | TEAM | 13 |
| | Sacked/Ya | | | | 26/149 | 33/242 | OPPONENTS | 4 |
| | Gross Yar | | | | 2,430 | 2,026 | | |
| | | Completions | | | 292/199 | | FUMBLES | FUM |
| | Pct. of Co | | | | 68.2% | 59.7% | J. Hurts | 7 |
| | Had Interd | epted | | | 3 | 13 | D. Goedert | 1 |
| PUNTS/AVER | | | | | 38/45.8 | 40/50.2 | A. Brown | |
| | | ng Average | | | 41.1 | 44.6 | Q. Watkins | 1 |
| PUNT RETUR | | | | | 21/6.9 | 16/7.4 | D. Smith | 1 |
| KICKOFF RET | | | | | 15/17.1 | 13/24.4 | J. Kelce | 1 |
| INTERCEPTIO | | /AVG. | | | 13/9.8 | 3/26.0 | M. Sanders | 0 |
| PENALTIES/Y | | | | | 57/454 | 58/495 | B. Covey | 2 |
| FUMBLES/BA | | | | | 14/6 | 15/8 | TEAM | 14 |
| TOUCHDOWN | | | | | 34 | 21 | OPPONENTS | 15 |
| | Rushing Passing | | | | 18 15 | 9 10 | PUNTING | NO. 1 |
| | Returns | | | | 15 | 2 | A. Siposs | 38 1 |
| EXTRA POINT | | те | | | 30/31 | 19/19 | TEAM | 38 1 |
| TWO POINT C | | | | | 30/31 | 0/1 | OPPONENTS | 40 2 |
| FIELD GOALS | | | | | 9/11 | 12/15 | PUNT RETURNS | RET |
| AVG. TIME OI | | | | | 30:41 | 29:19 | B. Covey | 19 |
| SCORE BY PE | | 01 | 02 | 03 | 04 | OT PI | D. Cmith | 2 |
| TEAM | 1005 | 42 | 136 | 31 | U4 54 | 0 26 | Trans | 21 |
| IEAW | | 42 | 130 | 31 | 04 | 0 20 | OPPONENTS | 16 |

DUU ADELDUUA FACILES / DECUL AD SEASON WEEK 11 / T

| OPPONENTS | | 42 | 5 | 53 | 26 | 55 | | 0 | 183 |
|--------------|----|----|----|----|-------|-------|-----|---|-----|
| SCORING | TD | RU | PA | BT | K-PAT | FG | 2PT | S | PTS |
| J. Hurts | 8 | 8 | 0 | 0 | 0/0 | 0/0 | 1 | 0 | 50 |
| J. Filiott | 0 | 0 | ŏ | 0 | 28/29 | 7/9 | ò | ő | 49 |
| A. Brown | 6 | Ő | 6 | Ő | 0/0 | 0/0 | ŏ | õ | 36 |
| M. Sanders | 6 | 6 | ō | 0 | 0/0 | 0/0 | ŏ | Ö | 36 |
| K. Gainwell | 3 | 3 | ŏ | ŏ | 0/0 | 0/0 | ŏ | ŏ | 18 |
| D. Goedert | 3 | 0 | 3 | Ő | 0/0 | 0/0 | ŏ | õ | 18 |
| D. Smith | 3 | 0 | 3 | Ő | 0/0 | 0/0 | ŏ | õ | 18 |
| 0. Watkins | 2 | ő | 2 | ő | 0/0 | 0/0 | ŏ | õ | 12 |
| C. Dicker | 0 | ō | 0 | ō | 2/2 | 2/2 | ō | 0 | 8 |
| J. Bradberry | 1 | 0 | ō | 1 | 0/0 | 0/0 | ō | 0 | 6 |
| 7. Pascal | 1 | ō | 1 | Ó | 0/0 | 0/0 | ō | ō | 6 |
| B. Scott | 1 | 1 | 0 | 0 | 0/0 | 0/0 | 0 | 0 | 6 |
| TEAM | 34 | 18 | 15 | 1 | 30/31 | 9/11 | 1 | 0 | 263 |
| OPPONENTS | 21 | 9 | 10 | 2 | | 12/15 | 0 | 1 | 183 |
| | | | | | | | | | |

| 2-Pt Conv: M. | Sanders 0. | J. Hurts 1. | TM 1-3. | OPP 0-1 |
|---------------|------------|-------------|---------|----------------|
| | | | | |

2-r Guirk, M. Saldels V, J. Hulls I, Im I-S, OFF 2014, J. Sweat 3.5, F. Cox 3.0, M. Williams 2.0, T. Edwards 2.0, M. Tuipulotu 1.0, C. Gardner-Johnson 1.0, N. Suh 0.5, L. Joseph 0.5, TM 32.0, OPP 26.0 FUM/LOST: J. Hurts 7/2, B. Covey 2(0, D. Smith 1/1, U. Mattini 1/1, D. Gardner 1/1, A. Brown 1/1, J. Kelea 1/0, TM 1/46, OPP 15/8

| 1/1, U. Watkins 1/1, D. Goedert 1/1, A. Brown 1/1, J. Keice 1/0, TM 14/6, OPP 15/8 | | | | | | | | | | | | | | |
|--|-----|-----|-------|------|---------|----|-----|-----|------|------|------|------|--------|--|
| PASSING | ATT | CMP | YDS | CMP% | YDS/ATT | TD | TD% | INT | INT% | LONG | SACK | LOST | RATING | |
| J. Hurts | 290 | 198 | 2,407 | 68.3 | 8.3 | 15 | 5.2 | 3 | 1.0 | 54 | 26 | 149 | 106.5 | |
| G. Minshew | 2 | 1 | 23 | 50.0 | 11.5 | 0 | 0.0 | 0 | 0.0 | 23 | 0 | 0 | 91.7 | |
| TEAM | 292 | 199 | 2,430 | 68.2 | 8.3 | 15 | 5.1 | 3 | 1.0 | 54 | 26 | 149 | 106.4 | |
| OPPONENTS | 352 | 210 | 2,026 | 59.7 | 5.8 | 10 | 2.8 | 13 | 3.7 | 45 | 33 | 242 | 69.9 | |

| TEAM | 32 | 9 · | 1,425 | 4 | 1.3 | 35 | | 18 |
|---------------------------------|--------|----------|-------|--------|----------|-----------|--------|-----|
| OPPONENTS | 26 | 3. | 1,222 | 4 | 4.6 | 50 | | 9 |
| RECEIVING | TAR | NC | | YDS | AVG | LO | NG | TD |
| A. Brown | 80 | 49 | | 785 | 16.0 | 54 | | 6 |
| D. Smith | 70 | 52 | 2 | 559 | 10.8 | 45 | 5 | 3 |
| D. Goedert | 53 | 43 | 3 | 544 | 12.7 | 31 | 1 | 3 |
| 0. Watkins | 19 | 14 | 1 | 224 | 16.0 | 53 | 3t | 2 |
| M. Sanders | 15 | 12 | , | 43 | 3.6 | 16 | 5 | 0 |
| K. Gainwell | 14 | 9 | | 50 | 5.6 | 11 | 1 | ō |
| Z. Pascal | 13 | 11 | | 123 | 11.2 | 34 | 4t | 1 |
| J. Stoll | 8 | 5 | | 56 | 11.2 | 21 | 1 | 0 |
| B. Scott | 3 | 3 | | 6 | 2.0 | 5 | | 0 |
| G. Calcaterra | 1 | 1 | | 40 | 40.0 | 40 | J | 0 |
| N. Togiai | 1 | 0 | | 0 | 0.0 | 0 | | 0 |
| TEAM | 277 | 19 | 9 | 2,430 | 12.2 | 54 | 4 | 15 |
| OPPONENTS | 339 | 21 | 0 | 2,026 | 9.6 | 45 | i | 10 |
| INTERCEPTIONS | NO | | YDS | | VG | LONG | | TD |
| C. Gardner-Johnson | 6 | | 54 | | 9.0 | 25 | | 0 |
| J. Bradberry | 3 | | 54 | | 8.0 | 27t | | 1 |
| D. Slav | 3 | | 17 | | 5.7 | 19 | | Ó |
| A. Maddox | 1 | | 2 | | 2.0 | 2 | | 0 |
| TEAM | 13 | 3 | 127 | | 9.8 | 27t | | 1 |
| OPPONENTS | 4 | | 77 | | 9.3 | 59t | | 1 |
| FUMBLES | FU | 5.0 | LST | | FF | REC | | TD |
| J. Hurts | 7 | IVI | 2 | | 0 | 2 | | 0 |
| D. Goedert | 1 | | 1 | | õ | 0 | | 0 |
| A. Brown | 1 | | 1 | | ō | ō | | 0 |
| Q. Watkins | 1 | | 1 | | 0 | 0 | | Ő |
| D. Smith | 1 | | 1 | | 0 | 0 | | Ő |
| J. Kelce | 1 | | Ó | | ō | 1 | | ŏ |
| M. Sanders | Ó | | 0 | | 0 | 2 | | 0 |
| B. Covey | 2 | | 0 | | 0 | 2 | | 0 |
| TEAM | 14 | 1 | 6 | | 0 | 7 | | 0 |
| OPPONENTS | 15 | 5 | 8 | | 0 | 4 | | 0 |
| PUNTING | NO. | YDS | AVG | NET | TB | IN | LG | В |
| A. Siposs | 38 | 1,742 | 45.8 | 41.1 | 3 | 14 | 59 | 0 |
| TEAM | 38 | 1,742 | 45.8 | 41.1 | 3 | 14 | 59 | 0 |
| OPPONENTS | 40 | 2,009 | 50.2 | 44.6 | 4 | 14 | 67 | 0 |
| PUNT RETURNS | RET | F | : | YDS | AVG | LO | NG | TD |
| B. Covey | 19 | 10 |) | 130 | 6.8 | 15 | 5 | 0 |
| D. Smith | 2 | 0 | | 15 | 7.5 | 12 | 2 | 0 |
| TEAM | 21 | 10 |) | 145 | 6.9 | 15 | i | 0 |
| OPPONENTS | 16 | 1(|) | 119 | 7.4 | 17 | 1 | 0 |
| KICKOFF RETURNS | NO | l. | YDS | F | VG | LONG | | TD |
| B. Covey | 10 |) | 206 | | 0.6 | 26 | | 0 |
| Q. Watkins | 5 | | 51 | 1 | 0.2 | 17 | | 0 |
| TEAM | 15 | | 257 | | 7.1 | 26 | | 0 |
| OPPONENTS | 13 | 3 | 317 | 2 | 4.4 | 63 | | 0 |
| FIELD GOALS | 1-1 | | 20-29 | |)-39 | 40-49 | | 50+ |
| J. Elliott | 0/0 | | 3/3 | | 3/3 | 0/1 | | 1/2 |
| C. Dicker | 0/0 | - | 1/1 | | 0/0 | 1/1 | | 0/0 |
| TEAM | 0/ | | 4/4 | | 3/3 | 1/2 | | 1/2 |
| OPPONENTS | 0/1 | J | 2/2 | | 6/6 | 1/2 | | 3/5 |
| J. Elliott: (23G) (38G, 41B) (3 | 2G) (2 | 28G) (-) | (51G. | 34G) (| -) (54WF | 3) (-) (2 | 2G) C. | |

LONG 35

14

-3

AVG

0.0 0

4.3 35

YDS 757

440 4.0 26t

129 4.3 11

84 3.0 16

19 9.5

-1 -3 -1.0 -3.0 -1

1.425

1 0 TD

6 8

3

1

ò

0

ō

ō

18

OFFENSE - TEAM STATS - GAME-BY-GAME

| | | | 0 | 122 DEC | | EASON | PACK | ERS CA | ME, BY | -GAME O | FEENO | | | | | | | |
|--------------------------|-----------|-----------|-----------|------------|-----------|------------|-----------|-----------|-----------|------------|-----------|-----|-------|-------|-------|-------|-------|-------------|
| | 09/11 | 09/18 | 09/25 | 10/02 | 10/09 | 10/16 | 10/23 | 10/30 | 11/06 | 11/13 | | | 12/04 | 12/19 | 12/25 | 01/01 | 01/08 | |
| | @ | | @ | | | | @ | @ | @ | | | @ | @ | | @ | | | |
| | MIN | CHI | TB | NE | NYG | NYJ | WAS | BUF | DET | DAL | TEN | PHI | CHI | LAR | MIA | MIN | DET | Totals |
| FIRST DOWNS | 01 | 00 | 14 | 0.4 | 00 | 15 | 10 | 01 | 10 | 00 | 15 | | | | | | | 010 |
| Total | 21 8 | 26 13 | 14 3 | 24 10 | 22 5 | 15 3 | 16 2 | 21 12 | 19 6 | 20 9 | 15 4 | | | | | | | 213 75 |
| Rushing | 13 | 10 | 3 11 | 10 | э 15 | 9 | 2 10 | 8 | 0 11 | 8 | 4 11 | | | | | | | 118 |
| Passing Penalty | 0 | 3 | 0 | 2 | 2 | 3 | 4 | 1 | 2 | 3 | 0 | | | | | | | 20 |
| THIRD DOWNS | | | | - | - | | | | - | | | | | | | | | |
| Attempts | 9 | 9 | 15 | 14 | 10 | 16 | 6 | 12 | 15 | 13 | 14 | | | | | | | 133 |
| Converted | 3 | 5 | 6 | 6 | 4 | 4 | 0 | 6 | 8 | 6 | 7 | | | | | | | 55 |
| Percentage | 33.3% | 55.6% | 40.0% | 42.9% | 40.0% | 25.0% | 0.0% | 50.0% | 53.3% | 46.2% | 50.0% | | | | | | | 41.4% |
| FOURTH DOWNS | | | | | | | | | | | | | | | | | | |
| Attempts | 2 | 0 | 0 | 1 | 1 | 4 | 1 | 2 | 4 | 1 | 2 | | | | | | | 18 |
| Converted | 0 | 0 | 0 | 1 | 0 | 1 | 0 | 0 | 1 | 1 | 0 | | | | | | | 4 |
| Percentage | 0.0% | 0 | 0 | 100.0% | 0.0% | 25.0% | 0.0% | 0.0% | 25.0% | 100.0% | 0.0% | | | | | | | 22.2% |
| TOT. OFFENSE | | | | | | | | | | | | | | | | | | |
| Net Yards | 338 | 414 | 315 | 443 | 301 | 278 | 232 | 398 | 389 | 415 | 271 | | | | | | | 3,794 |
| Plays | 61 5.5 | 66 6.3 | 61 5.2 | 71 6.2 | 61 4.9 | 69 4.0 | 47 4.9 | 63 6.3 | 69 5.6 | 61 6.8 | 59 4.6 | | | | | | | 688 5.5 |
| Avg./Play RUSHING | 0.0 | 0.0 | 5.2 | 0.2 | 4.5 | ч.U | 4.5 | 0.0 | 0.0 | 0.0 | 4.0 | | | | | | | 0.0 |
| Net Yards | 111 | 203 | 67 | 199 | 94 | 60 | 38 | 208 | 106 | 207 | 56 | | | | | | | 1.349 |
| Rush. Att. | 18 | 38 | 25 | 35 | 20 | 20 | 12 | 31 | 25 | 39 | 19 | | | | | | | 282 |
| Avg./Att. | 6.2 | 5.3 | 2.7 | 5.7 | 4.7 | 3.0 | 3.2 | 6.7 | 4.2 | 5.3 | 2.9 | | | | | | | 4.8 |
| PASSING | | | | | | | | | | | | | | | | | | |
| Net Yards | 227 | 211 | 248 | 244 | 207 | 218 | 194 | 190 | 283 | 208 | 215 | | | | | | | 2,445 |
| Attempts | 39 | 25 | 35 | 35 | 39 | 45 | 35 | 30 | 43 | 20 | 39 | | | | | | | 385 |
| Completions | 26 | 19 | 27 | 21 | 25 | 28 | 23 | 19 | 23 | 14 | 24 | | | | | | | 249 |
| Intercepted | 1 | 0 | 1 | 1 | 0 | 0 | 0 | 1 | 3 | 0 | 0 | | | | | | | 7 |
| Gross Yards | 260 | 234 | 255 | 251 | 222 | 254 | 194 | 203 | 291 | 224 | 227 | | | | | | | 2,615 |
| Sacked | 4.0 33 | 3.0 23 | 1.0 7 | 1.0 7 | 2.0 15 | 4.0 36 | 0.0 0 | 2.0 13 | 1.0 8 | 2.0 16 | 1.0 12 | | | | | | | 21.0 170 |
| Yards Lost | 00 | 20 | 1 | ' | 15 | 50 | 0 | 10 | 0 | 10 | 12 | | | | | | | 170 |
| ADVANCES Rushes | 18 | 38 | 25 | 35 | 20 | 20 | 12 | 31 | 25 | 39 | 19 | | | | | | | 282 |
| Completions | 26 | 19 | 27 | 21 | 25 | 28 | 23 | 19 | 23 | 14 | 24 | | | | | | | 249 |
| Totals | 44 | 57 | 52 | 56 | 45 | 48 | 35 | 50 | 48 | 53 | 43 | | | | | | | 531 |
| Total Drives | 11 | 9 | 12 | 14 | 9 | 13 | 10 | 9 | 9 | 12 | 10 | | | | | | | 118 |
| PENALTIES | | | | | | | | | | | | | | | | | | |
| Number | 2 | 3 | 8 | 4 | 7 | 7 | 9 | 8 | 8 | 6 | 5 | | | | | | | 67 |
| Yards | 10 | 25 | 65 | 40 | 37 | 42 | 69 | 58 | 81 | 40 | 40 | | | | | | | 507 |
| FUMBLES | | | | | | | | | | | | | | | | | | |
| Number | 1 | 3 | 2 | 2 | 2 | 2 | 3 | 0 | 2 | 3 | 1 | | | | | | | 21 |
| Lost | 1 | 1 | 1 | 1 | 0 | 1 | 1 | 0 | 0 | 2 | 0 | | | | | | | 8 |
| PUNTING | 170 | 100 | 000 | 010 | 104 | | 000 | 00 | 01 | 100 | 100 | | | | | | | 1 005 |
| Yards | 179 4 | 122 2 | 339 7 | 210 5 | 124 3 | 244 6 | 208 5 | 89 2 | 31 1 | 160 4 | 189 4 | | | | | | | 1,895 43 |
| Punts Net Avg. | 443.0 | 2 51.0 | 44.7 | 5 32.2 | 3 41.3 | 30.0 | э 40.0 | 2 36.0 | 31.0 | 4 37.3 | 4 44.3 | | | | | | | 43 39.8 |
| Gross Avg. | 43.0 | 61.0 | 44.7 | 42.0 | 41.3 | 40.7 | 40.0 | 44.5 | 31.0 | 40.0 | 44.3 | | | | | | | 44.1 |
| SCORING | | | | | | | | | | | | | | | | | | |
| Points | 7 | 27 | 14 | 27 | 22 | 10 | 21 | 17 | 9 | 31 | 17 | | | | | | | 202 |
| Q1 | 0 | 3 | 7 | 0 | 10 | 0 | 7 | 0 | 0 | 0 | 6 | | | | | | | 33 |
| Q2 | 0 | 21 | 7 | 7 | 10 | 3 | 7 | 7 | 0 | 14 | 0 | | | | | | | 76 |
| Q3 | 7 | 0 | 0 | 10 | 0 | 7 | 0 | 3 | 6 | 0 | 11 | | | | | | | 44 |
| Q4 | 0 | 3 | 0 | 7 | 2 | 0 | 7 | 7 | 3 | 14 | 0 | | | | | | | 43 |
| OT TD Duching | 0 1 | 0 1 | 0 0 | 3 | 0 0 | 0 0 | 0 0 | 0 | 0 0 | 3 1 | 0 0 | | | | | | | 6 4 |
| TD Rushing TD Passing | 0 | 2 | 2 | 1 2 | 2 | 1 | 2 | 2 | 1 | 3 | 2 | | | | | | | 4 19 |
| TD KO Returns | 0 | 0 | 0 | 0 | 0 | 0 | 0 | 0 | 0 | 0 | 0 | | | | | | | 0 |
| TD Punt Returns | Ő | 0 | Ő | Ő | Ő | Ő | Ő | 0 | Ő | 0 | Ő | | | | | | | ŏ |
| TD Sp. Teams | 0 | 0 | 0 | 0 | 0 | 0 | 0 | 0 | 0 | 0 | 0 | | | | | | | Ō |
| TD Def. Returns | 0 | 0 | 0 | 0 | 0 | 0 | 1 | 0 | 0 | 0 | 0 | | | | | | | 1 |
| FG Attempts | 0 | 2 | 0 | 2 | 2 | 2 | 0 | 2 | 1 | 2 | 1 | | | | | | | 14 |
| FG Made | 0 | 2 | 0 | 2 | 2 | 1 | 0 | 1 | 1 | 1 | 1 | | | | | | | 11 |
| Safety | 0 | 0 | 0 | 0 | 1 | 0 | 0 | 0 | 0 | 0 | 0 | | | | | | | 1 |
| 2-Pt Attempts | 0 | 0 | 0 | 0 | 0 | 0 | 0 | 0 | 1 | 0 | 1 | | | | | | | 2 |
| 2-Pt Made TOP | - | - | - | 0 36:49 | - | 0 31:12 | - | - | - | 0 35:55 | 27:32 | | | | | | | 1 31:48 |
| IUF | 20.07 | 01.10 | 00.20 | 00.43 | 21.43 | 01.12 | 22.00 | 00.40 | 04.42 | 00.00 | 21.52 | | | | | | | 01.40 |

DEFENSE - TEAM STATS - GAME-BY-GAME

| | | | | | | | | | | | | | | 1 | | | | |
|----------------------------|------------|---------|-------------|----------|-----------|-----------|------------|------------|------------|------------|-----------|------------|------------|-------|------------|--------|-------|------------|
| | | | 2022 R | | | _ | | | | | | | | | | | | |
| | 09/11 @ | 09/18 | 09/25 @ | 10/02 | 10/09 | 10/16 | 10/23 @ | 10/30 @ | 11/06 @ | 11/13 | 11/17 | 11/27 @ | 12/04 @ | 12/19 | 12/25 @ | 01/01 | 01/08 | |
| | MIN | СНІ | TB | NE | NYG | NYJ | WAS | BUF | DET | DAL | TEN | | | IΔR | | мім | DET | Totals |
| FIRST DOWNS | IVIIIV | 0111 | 10 | | NIG | NIO | WAU | 001 | DLI | DAL | I LIN | | UIII | LAIT | WIIA | IVIIIN | DLI | Total |
| Total | 19 | 11 | 19 | 17 | 24 | 14 | 22 | 20 | 19 | 24 | 21 | | | | | | | 210 |
| Rushing | 7 | 9 | 1 | 10 | 8 | 9 | 8 | 9 | 5 | 10 | 5 | | | | | | | 81 |
| Passing | 12 | 2 | 15 | 6 | 12 | 4 | 11 | 8 | 10 | 13 | 15 | | | | | | | 108 |
| Penalty | 0 | 0 | 3 | 1 | 4 | 1 | 3 | 3 | 4 | 1 | 1 | | | | | | | 21 |
| THIRD DOWNS | | | | | | | | | | | | | | | | | | |
| Attempts | 13 | 7 | 11 | 11 | 11 | 11 | 16 | 7 | 11 | 15 | 13 | | | | | | | 126 |
| Converted | 4 | 1 | 2 | 3 | 6 | 1 | 7 | 2 | 6 | 5 | 7 | | | | | | | 44 |
| Percentage | 30.8% | 14.3% | 18.2% | 27.3% | 54.5% | 9.1% | 43.8% | 28.6% | 54.5% | 33.3% | 53.8% | | | | | | | 34.9% |
| FOURTH DOWNS | | | | | | • | ~ | | | | | | | | | | | |
| Attempts | 1 | 1 | 1 | 0 | 1 | 0 | 0 0 | 0 | 2 0 | 3 | 2 | | | | | | | 11 |
| Converted | 1 | 0 | 1 100.0% | | 0 0.0% | 0 0 | 0 | 0 | | 2 66.7% | | | | | | | | 5 45.5% |
| Percentage | 100.0% | 0.0% | 100.0% | U | 0.0% | U | U | U | 0.0% | 00.7 % | 50.0% | | | | | | | 40.0% |
| TOT. OFFENSE | 395 | 228 | 285 | 271 | 338 | 278 | 364 | 369 | 254 | 421 | 408 | | | | | | | 3,611 |
| Net Yards | 61 | 41 | 205 59 | 58 | 59 | 53 | 72 | 54 | 57 | 79 | 408 64 | | | | | | | 657 |
| Plays Avg./Play | 6.5 | 5.6 | 59 4.8 | 4.7 | 59 | 53 5.2 | 5.1 | 54 6.8 | 4.5 | 5.3 | 6.4 | | | | | | | 5.5 |
| RUSHING | 0.0 | 0.0 | 1.0 | 1.7 | 0.1 | 0.2 | 0.1 | 0.0 | 1.0 | 0.0 | 0.7 | | | | | | | 0.0 |
| Net Yards | 126 | 180 | 34 | 167 | 125 | 179 | 166 | 153 | 117 | 159 | 88 | | | | | | | 1.494 |
| Rush. Att. | 28 | 27 | 14 | 33 | 31 | 33 | 38 | 27 | 31 | 31 | 32 | | | | | | | 325 |
| Avg./Att. | 4.5 | 6.7 | 2.4 | 5.1 | 4.0 | 5.4 | 4.4 | 5.7 | 3.8 | 5.1 | 2.8 | | | | | | | 4.6 |
| PASSING | | · · | | | | | | | | · · | | | | | | | | |
| Net Yards | 269 | 48 | 251 | 104 | 213 | 99 | 198 | 216 | 137 | 262 | 320 | | | | | | | 2,117 |
| Attempts | 32 | 11 | 42 | 21 | 27 | 18 | 33 | 25 | 26 | 46 | 29 | | | | | | | 310 |
| Completions | 23 | 7 | 31 | 15 | 21 | 10 | 20 | 13 | 14 | 27 | 24 | | | | | | | 205 |
| Intercepted | 0 | 1 | 0 | 0 | 0 | 0 | 1 | 2 | 1 | 2 | 1 | | | | | | | 8 |
| Gross Yards | 277 | 70 | 271 | 136 | 217 | 110 | 201 | 218 | 137 | 265 | 337 | | | | | | | 2,239 |
| Sacked | 1.0 | 3.0 | 3.0 | 4.0 | 1.0 | 2.0 | 1.0 | 2.0 | 0.0 | 2.0 | 3.0 | | | | | | | 22.0 |
| Yards Lost | 8 | 22 | 20 | 32 | 4 | 11 | 3 | 2 | 0 | 3 | 17 | | | | | | | 122 |
| ADVANCES | 00 | 07 | 14 | 22 | 01 | 22 | 20 | 07 | 01 | 01 | 20 | | | | | | | 205 |
| Rushes | 28 23 | 27 7 | 14 31 | 33 15 | 31 21 | 33 10 | 38 20 | 27 13 | 31 14 | 31 27 | 32 24 | | | | | | | 325 205 |
| Completions Totals | 23 51 | 34 | 45 | 48 | 52 | 43 | 58 | 40 | 45 | 58 | 24 56 | | | | | | | 530 |
| Total Drives | 10 | 9 | 12 | 11 | 8 | 12 | 11 | 10 | 9 | 13 | 10 | | | | | | | 115 |
| PENALTIES | | Ŭ | | | , | | | | v | | | | | | | | | |
| Number | 3 | 7 | 6 | 7 | 6 | 7 | 7 | 4 | 7 | 9 | 2 | | | | | | | 65 |
| Yards | 20 | 50 | 40 | 75 | 63 | 79 | 54 | 35 | 62 | 83 | 20 | | | | | | | 581 |
| FUMBLES | | | | - | | - | | | | | | | | - | | | | |
| Number | 0 | 1 | 3 | 1 | 1 | 0 | 0 | 1 | 0 | 1 | 0 | | | | | | | 8 |
| Lost | Ō | Ó | 2 | 1 | Ó | 0 | 0 | 0 | Ō | 0 | 0 | | | | | | | 3 |
| PUNTING | | | | | | | | | | | | | | | | | | |
| Yards | 232 | 198 | 297 | 314 | 100 | 268 | 192 | 73 | 136 | 246 | 152 | | | | | | | 2,208 |
| Punts | 5 | 4 | 6 | 7 | 2 | 6 | 4 | 2 | 3 | 5 | 3 | | | | | | | 47 |
| Net Avg. | 44.0 | 44.5 | 46.0 | 37.6 | 44.5 | 41.0 | 44.0 | 35.0 | 42.0 | 42.8 | 36.7 | | | | | | | 41.9 |
| Gross Avg. | 46.4 | 49.5 | 49.5 | 44.9 | 50.0 | 44.7 | 48.0 | 36.5 | 45.3 | 49.2 | 50.7 | | | | | | | 47.0 |
| SCORING | | 40 | 40 | | 07 | 07 | 0.2 | 07 | | | 07 | | | | | | | |
| Points | 23 | 10 | 12 | 24 | 27 | 27 | 23 | 27 | 15 | 28 | 27 | | | | | | | 243 |
| Q1 | 7 10 | 7 0 | 3 0 | 3 7 | 3 7 | 0 3 | 3 7 | 7 17 | 0 8 | 0 14 | 7 7 | | | | | | | 40 80 |
| Q2 Q3 | 3 | 3 | 3 | 7 | 3 | 3 14 | 10 | 3 | 8 0 | 14 | 6 | | | | | | | 80 66 |
| Q4 | 3 | 0 | 6 | 7 | 14 | 10 | 3 | 0 | 7 | 0 | 7 | | | | | | | 57 |
| OT | ő | ŏ | Ő | Ó | 0 | 0 | 0 | Ő | Ó | ŏ | Ó | | | | | | | 0 |
| TD Rushing | Õ | 1 | Ő | 1 | 3 | 2 | Ő | 1 | Ő | 1 | ĩ | | | | | | | 10 |
| TD Passing | 2 | 0 | 1 | 1 | 0 | 0 | 2 | 2 | 2 | 3 | 3 | | | | | | | 16 |
| TD KO Returns | 0 | 0 | 0 | 0 | 0 | 0 | 0 | 0 | 0 | 0 | 0 | | | | | | | 0 |
| TD Punt Returns | 0 | 0 | 0 | 0 | 0 | 0 | 0 | 0 | 0 | 0 | 0 | | | | | | | 0 |
| TD Sp. Teams | 0 | 0 | 0 | 0 | 0 | 1 | 0 | 0 | 0 | 0 | 0 | | | | | | | 1 |
| TD Def. Returns | 0 | 0 | 0 | 1 | 0 | 0 | 0 | 0 | 0 | 0 | 0 | | | | | | | 1 |
| FG Attempts | 3 | 1 | 2 | 1 | 2 | 3 | 4 | 2 | 0 | 0 | 0 | | | | | | | 18 |
| FG Made | 3 0 | 1 | 2 | 1 | 2 | 2 0 | 3 | 2 | 0 | 0 | 0 | | | | | | | 16 0 |
| Safety | 0 | 0 | 0 | 0 | 0 | 0 | 0 0 | 0 | 0 | 0 | 0 | | | | | | | 2 |
| 2-Pt Attempts 2-Pt Made | 0 | 0 | 0 | 0 | 0 | 0 | 0 | 0 | 1 | 0 | 0 | | | | | | | 1 |
| TOP | 31:23 | 22:45 | | | | | | | | 30:59 | | | | | | | | 29:43 |
| . = / | 2 | | | | | | | | | | | | | | | | | |

SACKS / QB HITS / PASSES DEFENSED

2022 REGULAR SEASON

| | | | | QUARTERBACK SACKS |
|-------|-----------------|-------|-------|---|
| DATE | OPPONENT | SACKS | YARDS | PLAYERS |
| 09/11 | at Minnesota | 1.0 | 8 | Rashan Gary 1.0-8.0 |
| 09/18 | Chicago | 3.0 | 22 | Preston Smith 2.0-15.0, Rashan Gary 1.0-7.0 |
| 09/25 | at Tampa Bay | 3.0 | 20 | Kenny Clark 2.0-14.0, Rashan Gary 1.0-6.0 |
| 10/02 | New England | 4.0 | 32 | Rashan Gary 2.0-17.0, Jarran Reed 1.0-9.0, Dean Lowry 0.5-3.0, Preston Smith 0.5-3.0 |
| 10/09 | N.Y. Giants | 1.0 | 4 | Preston Smith 1.0-4.0 |
| 10/16 | N.Y. Jets | 2.0 | 11 | Kingsley Enagbare 1.0-4.0, Rashan Gary 1.0-7.0 |
| 10/23 | at Washington | 1.0 | 3 | Kingsley Enagbare 1.0-3.0 |
| 10/30 | at Buffalo | 2.0 | 2 | Rasul Douglas 1.0-0.0, Eric Wilson 1.0-2.0 |
| 11/06 | at Detroit | 0.0 | 0 | |
| 11/13 | Dallas | 2.0 | 3 | Adrian Amos 1.0-2.0, Kenny Clark 1.0-1.0 |
| 11/17 | Tennessee | 3.0 | 17 | Preston Smith 1.5-12.5, Krys Barnes 1.0-0.0, Quay Walker 0.5-4.5 |
| 11/27 | at Philadelphia | | | |
| 12/04 | at Chicago | | | |
| 12/19 | L.A. Rams | | | |
| 12/25 | at Miami | | | |
| 01/01 | Minnesota | | | |
| 01/08 | Detroit | | | •• |
| TOTAL | S | 22.0 | 122 | RASHAN GARY 5.0-45.0, PRESTON SMITH 5.0-34.5, KENNY CLARK 3.0-15.0, KINOSLEY ENAGBARE 2.0-7.0, Krys Barnes 1.0-0.0, Rasul Douglas 1.0-0.0, Adrian Amos 1.0-2.0, Eric Wilson 1.0-2.0, Jarran Reed 1.0-9.0, Dean Lowry 0.5-3.0, Quay Walker 0.5-4.5 |

| | | | QUARTERBACK HITS |
|-------|-----------------|-----|--|
| DATE | OPPONENT | QBH | PLAYERS |
| 09/11 | at Minnesota | 8 | Kenny Clark 2, Rashan Gary 2, Dean Lowry 2, Preston Smith 2 |
| 09/18 | Chicago | 5 | Preston Smith 3, Kenny Clark 1, Rashan Gary 1 |
| 09/25 | at Tampa Bay | 4 | Kenny Clark 2, Adrian Amos 1, Rashan Gary 1 |
| 10/02 | New England | 6 | Rashan Gary 2, Jonathan Garvin 1, Dean Lowry 1, Jarran Reed 1, Preston Smith 1 |
| 10/09 | N.Y. Giants | 4 | Preston Smith 3, Adrian Amos 1 |
| 10/16 | N.Y. Jets | 2 | Kingsley Enagbare 1, Rashan Gary 1 |
| 10/23 | at Washington | 9 | Rashan Gary 4, Kingsley Enagbare 2, Quay Walker 2, De'Vondre Campbell 1 |
| 10/30 | at Buffalo | 3 | Jarran Reed 2, Rasul Douglas 1 |
| 11/06 | at Detroit | 3 | Jonathan Garvin 1, Rashan Gary 1, Jarran Reed 1 |
| 11/13 | Dallas | 6 | Jarran Reed 3, Kenny Clark 1, Kingsley Enagbare 1, Preston Smith 1 |
| 11/17 | Tennessee | 5 | Preston Smith 2, Krys Barnes 1, Dean Lowry 1, Quay Walker 1 |
| 11/27 | at Philadelphia | | |
| 12/04 | at Chicago | | |
| 12/19 | L.A. Rams | | |
| 12/25 | at Miami | | |
| 01/01 | Minnesota | | |
| 01/08 | Detroit | | |
| TOTAL | S | 55 | PRESTON SMITH 12, RASHAN GARY 12, JARRAN REED 7, KENNY CLARK 6, DEAN LOWRY 4, KINGSLEY Enagbare 4, Olay Walker 3, Adrian Amos 2, Jonathan Garvin 2, Krys Barnes 1, De'Vondre Campbell 1, Rasul Douglas 1 |

| | | | PASSES DEFENSED |
|-------|-----------------|----|---|
| DATE | OPPONENT | PD | PLAYERS |
| 09/11 | at Minnesota | 1 | Adrian Amos 1 |
| 09/18 | Chicago | 2 | Jaire Alexander 1, Quay Walker 1 |
| 09/25 | at Tampa Bay | 3 | Rasul Douglas 2, De'Vondre Campbell 1 |
| 10/02 | New England | 0 | |
| 10/09 | N.Y. Giants | 1 | Jonathan Garvin 1 |
| 10/16 | N.Y. Jets | 5 | Jaire Alexander 3, Dean Lowry 1, Darnell Savage 1 |
| 10/23 | at Washington | 6 | Rasul Douglas 3, Adrian Amos 1, De'Vondre Campbell 1, Quay Walker 1 |
| 10/30 | at Buffalo | 6 | Jaire Alexander 4, Rasul Douglas 1, Rashan Gary 1 |
| 11/06 | at Detroit | 4 | Jaire Alexander 1, Keisean Nixon 1, Preston Smith 1, Devonte Wyatt 1 |
| 11/13 | Dallas | 6 | Rudy Ford 2, Jaire Alexander 1, Jonathan Garvin 1, Darnell Savage 1, Quay Walker 1 |
| 11/17 | Tennessee | 1 | Rasul Douglas 1 |
| 11/27 | at Philadelphia | | |
| 12/04 | at Chicago | | |
| 12/19 | L.A. Rams | | |
| 12/25 | at Miami | | |
| 01/01 | Minnesota | | |
| 01/08 | Detroit | | |
| TOTAL | | | JAIRE ALEXANDER 10, RASUL DOUGLAS 7, QUAY WALKER 3, ADRIAN AMOS 2, DARNELL SAVAGE 2, Jonathan Garvin 2, De'vondre Campbell 2, Rudy ford 2, Dean Lowry 1, Preston Smith 1, Rashan Gary 1, Keisean Nixon 1, Devonte Wyatt 1 |

INTERCEPTIONS - FUMBLES

| INTERCEPTIONS | | (AS | OF NOV 22, 20 | 22, 12:10 F | PM PST) 2022 : REGULAR SEASON | | | | | | | | |
|-----------------------|-------|---|--------------------------|----------------------|--|--|--|--|--|--|--|--|--|
| PACKERS INTERCEPTIONS | | | | | | | | | | | | | |
| PLAYERS | TIMES | WHERE/WHEN | | | | | | | | | | | |
| Jaire Alexander | 3 | 1 Chicago - (9/1 | 8); 1 at Buffalo - (10/3 | 0); 1 at Detroit - (| (11/6) | | | | | | | | |
| Rasul Douglas | 2 | 2 1 at Buffalo - (10/30); 1 Tennessee - (11/17) | | | | | | | | | | | |
| Rudy Ford | 2 | 2 2 Dallas - (11/13) | | | | | | | | | | | |
| De'Vondre Campbell | 1 | 1 1 at Washington - (10/23) | | | | | | | | | | | |
| 2022 TOTALS | 8 | | | | | | | | | | | | |
| | | (AS | OF NOV 22, 20 | 22, 12:10 F | PM PST) 2022 : REGULAR SEASON | | | | | | | | |
| PLAYER | FUMB | LES LOST | OWN RECOVERED | OWN REC YARDS | FUMBLED GAMES | | | | | | | | |
| AJ Dillon | 1 | 0 | 1 | 0 | 0 - vs Chicago (9/18); 0 - at Detroit (11/6); | | | | | | | | |
| Josh Myers | 1 | 0 | 0 | -13 | 0 - vs Chicago (9/18); | | | | | | | | |
| Aaron Rodgers | 7 | 4 | 0 | 6 | 1 - at Minnesota (9/11); 1 - vs Chicago (9/18); 0 - vs N.Y. Giants (10/9); 1 - vs N.Y. Jets (10/16); 0 - at Washington (10/23); 1 - vs Dallas (11/13); | | | | | | | | |
| Amari Rodgers | 5 | 2 | 1 | 0 | 0 - vs Chicago (9/18); 0 - vs N.Y. Giants (10/9); 1 - at Washington (10/23); 1 - vs Dallas (11/13); | | | | | | | | |
| Aaron Jones | 3 | 1 | 2 | 0 | 1 - at Tampa Bay (9/25); 0 - vs N.Y. Jets (10/16); 0 - vs Dallas (11/13); 0 - vs Tennessee (11/17); | | | | | | | | |
| Samori Toure | 1 | 0 | 0 | 11 | 0 - at Washington (10/23); 0 - at Detroit (11/6); | | | | | | | | |
| Romeo Doubs | 2 | 1 | 1 | 0 | 0 - at Tampa Bay (9/25); 1 - vs New England (10/2); | | | | | | | | |
| Elgton Jenkins | 0 | 0 | 1 | 0 | 0 - vs New England (10/2); | | | | | | | | |
| Randall Cobb | 1 | 0 | 1 | 0 | 0 - vs New England (10/2); 0 - vs Tennessee (11/17); | | | | | | | | |
| Jon Runyan | 0 | 0 | 1 | 0 | 0 - vs N.Y. Giants (10/9); | | | | | | | | |
| Isaiah McDuffie | 0 | 0 | 1 | 0 | 0 - vs N.Y. Giants (10/9); | | | | | | | | |
| Zach Tom | 0 | 0 | 1 | -2 | 0 - at Washington (10/23); | | | | | | | | |
| 2022 TOTALS | 21 | 8 | 10 | 2 | | | | | | | | | |

INDIVIDUAL GXG STATS: PASSING

| | 2022 REGULAR SEASON INDIVIDUAL GAME-BY-GAME STATS | | | | | | | | | | | | | |
|---------|---|-----|---------------------------|-----|-------|------|---------|-----------|-----------|-----|------|-----|-------|-------|
| PASSII | NG: | | | | | | JOF | DAN L | OVE | | | | | |
| DATE | OPP. | ATT | CMP | YDS | CMP% | Y/A | Y/C | TD | TD% | INT | INT% | LG | SK/YD | RATE |
| 09/11 a | at Minnesota | 5 | 4 | 65 | 80.0% | 13.0 | 16.3 | 0 | 0.0% | 0 | 0.0% | 25 | 0/0 | 118.8 |
| 09/18 (| Chicago | | | | | | DID NOT | PLAY (NOI | V-INJURY) | | | | | |
| 09/25 a | at Tampa Bay | | | | | | DID NOT | PLAY (NOI | V-INJURY) | | | | | |
| 10/02 | New England | | | | | | DID NOT | PLAY (NOI | V-INJURY) | | | | | |
| 10/09 I | N.Y. Giants | | | | | | DID NOT | PLAY (NOI | V-INJURY) | | | | | |
| 10/16 | N.Y. Jets | 4 | 2 | 8 | 50.0% | 2.0 | 4.0 | 0 | 0.0% | 0 | 0.0% | 8 | 0/0 | 56.2 |
| 10/23 a | at Washington | | DID NOT PLAY (NON-INJURY) | | | | | | | | | | | |
| 10/30 a | at Buffalo | | | | | | DID NOT | PLAY (NOI | V-INJURY) | | | | | |
| 11/06 a | at Detroit | | | | | | DID NOT | PLAY (NOI | V-INJURY) | | | | | |
| 11/13 | Dallas | | | | | | DID NOT | PLAY (NOI | V-INJURY) | | | | | |
| 11/17 | Tennessee | | | | | | DID NOT | PLAY (NOI | V-INJURY) | | | | | |
| 11/27 a | at Philadelphia | | | | | | | | | | | | | |
| 12/04 a | at Chicago | | | | | | | | | | | | | |
| 12/19 I | L.A. Rams | | | | | | | | | | | | | |
| 12/25 a | at Miami | | | | | | | | | | | | | |
| 01/01 I | Minnesota | | | | | | | | | | | | | |
| 01/08 | Detroit | | | | | | | | | | | | | |
| TOTAL | S | 9 | 6 | 73 | 66.7% | 8.1 | 12.2 | 0 | 0.0% | 0 | 0.0% | 25 | 0/0 | 91.4 |
| CAREE | R TOTALS | 71 | 42 | 484 | 59.2% | 6.8 | 0.0 | 2 | 2.8% | 3 | 4.2% | 62t | 3/23 | 71.6 |

| PASSING: | | | | | | AAF | ION RO | DGERS | | | | | |
|-----------------------|-------|-------|--------|-------|------|------|--------|-------|-----|------|-----|-----------|-------|
| DATE OPP. | ATT | CMP | YDS | CMP% | Y/A | Y/C | TD | TD% | INT | INT% | LG | SK/YD | RATE |
| 09/11 at Minnesota | 34 | 22 | 195 | 64.7% | 5.7 | 8.9 | 0 | 0.0% | 1 | 2.9% | 23 | 4/33 | 67.6 |
| 09/18 Chicago | 25 | 19 | 234 | 76.0% | 9.4 | 12.3 | 2 | 8.0% | 0 | 0.0% | 55 | 3/23 | 131.1 |
| 09/25 at Tampa Bay | 35 | 27 | 255 | 77.1% | 7.3 | 9.4 | 2 | 5.7% | 1 | 2.9% | 40 | 1/7 | 103.9 |
| 10/02 New England | 35 | 21 | 251 | 60.0% | 7.2 | 12.0 | 2 | 5.7% | 1 | 2.9% | 32 | 1/7 | 89.1 |
| 10/09 N.Y. Giants | 39 | 25 | 222 | 64.1% | 5.7 | 8.9 | 2 | 5.1% | 0 | 0.0% | 35 | 2/15 | 96.3 |
| 10/16 N.Y. Jets | 41 | 26 | 246 | 63.4% | 6.0 | 9.5 | 1 | 2.4% | 0 | 0.0% | 35 | 4/36 | 88.1 |
| 10/23 at Washington | 35 | 23 | 194 | 65.7% | 5.5 | 8.4 | 2 | 5.7% | 0 | 0.0% | 28 | 0/0 | 99.0 |
| 10/30 at Buffalo | 30 | 19 | 203 | 63.3% | 6.8 | 10.7 | 2 | 6.7% | 1 | 3.3% | 37t | 2/13 | 91.4 |
| 11/06 at Detroit | 43 | 23 | 291 | 53.5% | 6.8 | 12.7 | 1 | 2.3% | 3 | 7.0% | 47 | 1/8 | 53.5 |
| 11/13 Dallas | 20 | 14 | 224 | 70.0% | 11.2 | 16.0 | 3 | 15.0% | 0 | 0.0% | 58t | 2/16 | 146.7 |
| 11/17 Tennessee | 39 | 24 | 227 | 61.5% | 5.8 | 9.5 | 2 | 5.1% | 0 | 0.0% | 28 | 1/12 | 94.7 |
| 11/27 at Philadelphia | | | | | | | | | | | | | |
| 12/04 at Chicago | | | | | | | | | | | | | |
| 12/19 L.A. Rams | | | | | | | | | | | | | |
| 12/25 at Miami | | | | | | | | | | | | | |
| 01/01 Minnesota | | | | | | | | | | | | | |
| 01/08 Detroit | | | | | | | | | | | | | |
| TOTALS | 376 | 243 | 2,542 | 64.6% | 6.8 | 10.5 | 19 | 5.1% | 7 | 1.9% | 58t | 21/170 | 93.2 |
| CAREER TOTALS | 7,494 | 4,894 | 57,902 | 65.3% | 7.7 | 0.0 | 468 | 6.2% | 100 | 1.3% | 93t | 519/3,508 | 104.0 |

INDIVIDUAL GXG STATS: RUSHING

| | | 2022 | REGU | LAR SI | EASON | INDIV | DUAL | GAME- | BY-GA | ME ST | ATS | | | | | |
|-----------------------|-----|-------|-------|--------|-------|-------|------|------------|-------|-------|-----|-------------|-----------|----|----|--|
| RUSHING: | | AJ | DILLO | DN | | | RON | IEO DO | UBS | | | K) | LIN HI | LL | | |
| DATE OPP. | NO. | YDS | AVG | LG | TD | NO. | YDS | AVG | LG | TD | NO. | YDS | AVG | LG | TD | |
| 09/11 at Minnesota | 10 | 45 | 4.5 | 14 | 1 | 1 | 11 | 11.0 | 11 | 0 | | R | ESERVE/PU | P | - | |
| 09/18 Chicago | 18 | 61 | 3.4 | 11 | 0 | 0 | 0 | 0.0 | | 0 | | R | ESERVE/PU | P | | |
| 09/25 at Tampa Bay | 12 | 32 | 2.7 | 7 | 0 | 0 | 0 | 0.0 | | 0 | | R | ESERVE/PU | P | | |
| 10/02 New England | 17 | 73 | 4.3 | 13 | 0 | 0 | 0 | 0.0 | | 0 | | R | ESERVE/PU | P | | |
| 10/09 N.Y. Giants | 6 | 34 | 5.7 | 11 | 0 | 0 | 0 | 0.0 | | 0 | | RESERVE/PUP | | | | |
| 10/16 N.Y. Jets | | | | | | | | | | | | R | ESERVE/PU | P | | |
| 10/23 at Washington | 4 | 15 | 3.8 | 7 | 0 | 0 | 0 | 0.0 | | 0 | | RESERVE/PUP | | | | |
| 10/30 at Buffalo | 10 | 54 | 5.4 | 27 | 0 | 0 | 0 | 0.0 | | 0 | | R | ESERVE/PU | P | | |
| 11/06 at Detroit | 11 | 34 | 3.1 | 9 | 0 | 0 | 0 | 0.0 | | 0 | 1 | 7 | 7.0 | 7 | 0 | |
| 11/13 Dallas | 13 | 65 | 5.0 | 17 | 0 | | ON | INACTIVE L | .IST | | 0 | 0 | 0.0 | | 0 | |
| 11/17 Tennessee | 6 | 13 | 2.2 | 5 | 0 | | | INACTIVE | | | | NC | T ON ROST | ER | | |
| 11/27 at Philadelphia | | | | | | | | | | | | | | | | |
| 12/04 at Chicago | | | | | | | | | | | | | | | | |
| 12/19 L.A. Rams | | | | | | | | | | | | | | | | |
| 12/25 at Miami | | | | | | | | | | | | | | | | |
| 01/01 Minnesota | | | | | | | | | | | | | | | | |
| 01/08 Detroit | | | | | | | | | | | | | | | | |
| TOTALS | 117 | 467 | 4.0 | 27 | | 1 | 11 | 11.0 | 11 | 0 | 1 | 7 | 7.0 | 7 | 0 | |
| CAREER TOTALS | 350 | 1,512 | 4.3 | 36 | 8 | 1 | 11 | 11.0 | 11 | 0 | 11 | 31 | 2.8 | 8 | 0 | |

| RUSHING: | | AAF | ON JO | NES | | | AARO | N ROD | GERS | | | CHRIS | TIAN W | ATSON | I |
|-----------------------|-----|-------|-------|-----|----|-----|-------|-------|------|----|-----|------------------|--------|-------|----|
| DATE OPP. | NO. | YDS | AVG | LG | TD | NO. | YDS | AVG | LG | TD | NO. | YDS | AVG | LG | TD |
| 09/11 at Minnesota | 5 | 49 | 9.8 | 29 | 0 | 1 | -1 | -1.0 | -1 | 0 | 1 | 7 | 7.0 | 7 | 0 |
| 09/18 Chicago | 15 | 132 | 8.8 | 36 | 1 | 5 | 10 | 2.0 | 7 | 0 | 0 | 0 | 0.0 | | 0 |
| 09/25 at Tampa Bay | 12 | 36 | 3.0 | 10 | 0 | 1 | -1 | -1.0 | -1 | 0 | | ON INACTIVE LIST | | | |
| 10/02 New England | 16 | 110 | 6.9 | 20 | 0 | 1 | 1 | 1.0 | 1 | 0 | 1 | 15 | 15.0 | 15t | 1 |
| 10/09 N.Y. Giants | 13 | 63 | 4.8 | 11 | 0 | 0 | 0 | 0.0 | | 0 | 1 | -3 | -3.0 | -3 | 0 |
| 10/16 N.Y. Jets | 9 | 19 | 2.1 | 7 | 0 | 1 | 0 | 0.0 | | 0 | | ON INACTIVE LIST | | | |
| 10/23 at Washington | 8 | 23 | 2.9 | 8 | 0 | 0 | 0 | 0.0 | | 0 | | ON INACTIVE LIST | | | |
| 10/30 at Buffalo | 20 | 143 | 7.2 | 32 | 0 | 1 | 11 | 11.0 | 11 | 0 | 0 | 0 | 0.0 | | 0 |
| 11/06 at Detroit | 9 | 25 | 2.8 | 9 | 0 | 4 | 40 | 10.0 | 18 | 0 | 0 | 0 | 0.0 | | 0 |
| 11/13 Dallas | 24 | 138 | 5.8 | 30 | 1 | 2 | 4 | 2.0 | 7 | 0 | 0 | 0 | 0.0 | | 0 |
| 11/17 Tennessee | 12 | 40 | 3.3 | 14 | 0 | 0 | 0 | 0.0 | | 0 | 1 | 3 | 3.0 | 3 | 0 |
| 11/27 at Philadelphia | | | | | | | | | | | | | | | |
| 12/04 at Chicago | | | | | | | | | | | | | | | |
| 12/19 L.A. Rams | | | | | | | | | | | | | | | |
| 12/25 at Miami | | | | | | | | | | | | | | | |
| 01/01 Minnesota | | | | | | | | | | | | | | | |
| 01/08 Detroit | | | | | | | | | | | | | | | |
| | | | | 2 | 16 | 64 | 4.0 | 18 | 0 | 4 | 22 | 5.5 | 15t | 1 | |
| CAREER TOTALS | 965 | 4,941 | 5.1 | 77t | 43 | 701 | 3,436 | 4.9 | 35 | 34 | 4 | 22 | 5.5 | 15t | 1 |

INDIVIDUAL GXG STATS: RECEIVING

| | | | 20 | 22 DEC | | CEASON | | | | V CAR | 1E STAT | 0 | | | | |
|-------|-----------------|-----|-------|-----------|-----|--------|-----|-----|--------|-------|---------|-----|-------|--------|-----|----|
| DEOF | WINO. | | | | | SEA2ON | | | | | 15 2141 | 3 | 10.01 | | | |
| | IVING: | | | DALL C | | | | | LER DA | | | | | AH DEG | | |
| | OPP. | NO. | YDS | AVG | LG | TD | NO. | YDS | AVG | LG | TD | NO. | YDS | AVG | LG | TD |
| 09/11 | at Minnesota | 2 | 14 | 7.0 | 8 | 0 | 1 | 3 | 3.0 | 3 | 0 | 2 | 28 | 14.0 | 15 | 0 |
| 09/18 | Chicago | 3 | 37 | 12.3 | 20 | 0 | 0 | 0 | 0.0 | | 0 | 0 | 0 | 0.0 | | 0 |
| 09/25 | at Tampa Bay | 2 | 57 | 28.5 | 40 | 0 | 2 | 26 | 13.0 | 23 | 0 | 0 | 0 | 0.0 | | 0 |
| 10/02 | New England | 3 | 42 | 14.0 | 24 | 0 | 0 | 0 | 0.0 | | 0 | 0 | 0 | 0.0 | | 0 |
| 10/09 | N.Y. Giants | 7 | 99 | 14.1 | 35 | 0 | 1 | -3 | -3.0 | -3 | 0 | 2 | 19 | 9.5 | 12 | 0 |
| 10/16 | N.Y. Jets | 1 | 8 | 8.0 | 8 | 0 | 0 | 0 | 0.0 | | 0 | 1 | 9 | 9.0 | 9 | 0 |
| 10/23 | at Washington | | INJ | URED RESE | RVE | | 0 | 0 | 0.0 | | 0 | 0 | 0 | 0.0 | | 0 |
| 10/30 | at Buffalo | | INJ | URED RESE | RVE | | 0 | 0 | 0.0 | | 0 | 1 | 9 | 9.0 | 9 | 0 |
| 11/06 | at Detroit | | INJ | URED RESE | RVE | | 0 | 0 | 0.0 | | 0 | 5 | 41 | 8.2 | 25 | 0 |
| 11/13 | Dallas | | INJ | URED RESE | RVE | | 0 | 0 | 0.0 | | 0 | 0 | 0 | 0.0 | | 0 |
| 11/17 | Tennessee | 6 | 73 | 12.2 | 28 | 0 | 0 | 0 | 0.0 | | 0 | 0 | 0 | 0.0 | | 0 |
| 11/27 | at Philadelphia | | | | | | | | | | | | | | | |
| 12/04 | at Chicago | | | | | | | | | | | | | | | |
| 12/19 | L.A. Rams | | | | | | | | | | | | | | | |
| 12/25 | at Miami | | | | | | | | | | | | | | | |
| 01/01 | Minnesota | | | | | | | | | | | | | | | |
| 01/08 | Detroit | | | | | | | | | | | | | | | |
| TOTA | LS | 24 | 330 | 13.8 | 40 | 0 | 4 | 26 | 6.5 | 23 | 0 | 11 | 106 | 9.6 | 25 | 0 |
| CARE | ER TOTALS | 615 | 7,498 | 12.2 | 75t | 52 | 8 | 61 | 7.6 | 23 | 0 | 37 | 363 | 9.8 | 62t | 2 |

| RECEIVING: | | A | J DILLO | N | | | RO | NEO DO | UBS | | | AAR | ON JOI | NES | |
|-----------------------|-----|-----|---------|----|----|-----|-----|------------|------|----|-----|-------|--------|-----|----|
| DATE OPP. | NO. | YDS | AVG | LG | TD | NO. | YDS | AVG | LG | TD | NO. | YDS | AVG | LG | TD |
| 09/11 at Minnesota | 5 | 46 | 9.2 | 12 | 0 | 4 | 37 | 9.3 | 23 | 0 | 3 | 27 | 9.0 | 22 | 0 |
| 09/18 Chicago | 1 | 6 | 6.0 | 6 | 0 | 2 | 27 | 13.5 | 20 | 0 | 3 | 38 | 12.7 | 15 | 1 |
| 09/25 at Tampa Bay | 2 | 6 | 3.0 | 7 | 0 | 8 | 73 | 9.1 | 21 | 1 | 3 | 11 | 3.7 | 8 | 0 |
| 10/02 New England | 1 | 11 | 11.0 | 11 | 0 | 5 | 47 | 9.4 | 16 | 1 | 3 | 5 | 1.7 | 4 | 0 |
| 10/09 N.Y. Giants | 0 | 0 | 0.0 | | 0 | 3 | 29 | 9.7 | 22 | 0 | 2 | 17 | 8.5 | 9 | 0 |
| 10/16 N.Y. Jets | 4 | 11 | 2.8 | 7 | 0 | 4 | 21 | 5.3 | 8 | 0 | 3 | 25 | 8.3 | 14 | 0 |
| 10/23 at Washington | 0 | 0 | 0.0 | | 0 | 0 | 0 | 0.0 | | 0 | 9 | 53 | 5.9 | 21t | 2 |
| 10/30 at Buffalo | 1 | 9 | 9.0 | 9 | 0 | 4 | 62 | 15.5 | 26 | 1 | 4 | 14 | 3.5 | 7 | 0 |
| 11/06 at Detroit | 2 | 10 | 5.0 | 7 | 0 | 1 | 18 | 18.0 | 18 | 0 | 2 | 20 | 10.0 | 15 | 0 |
| 11/13 Dallas | 0 | 0 | 0.0 | | 0 | | ON | INACTIVE I | LIST | | 2 | 18 | 9.0 | 11 | 0 |
| 11/17 Tennessee | 1 | 10 | 10.0 | 10 | 0 | | | INACTIVE | | | 6 | 20 | 3.3 | 11 | 0 |
| 11/27 at Philadelphia | | | | | | | | | | | | | | | |
| 12/04 at Chicago | | | | | | | | | | | | | | | |
| 12/19 L.A. Rams | | | | | | | | | | | | | | | |
| 12/25 at Miami | | | | | | | | | | | | | | | |
| 01/01 Minnesota | | | | | | | | | | | | | | | |
| 01/08 Detroit | | | | | | | | | | _ | | | | | |
| TOTALS | 17 | 109 | 6.4 | 12 | 0 | 31 | 314 | 10.1 | 26 | 3 | 40 | 248 | 6.2 | 22 | 3 |
| CAREER TOTALS | 53 | 443 | 8.4 | 50 | 2 | 31 | 314 | 10.1 | 26 | 3 | 223 | 1,696 | 7.6 | 67t | 15 |

| RECEIVII | NG: | | ALL | EN LAZ | ARD | | | MARC | EDES L | EWIS. | | | AMA | RI RODO | GERS | |
|-----------|-------------------------|-----|-------|------------|-----|----|-----|-------|--------|-------|----|--------------|-----|------------|------|----|
| DATE OF | PP. | NO. | YDS | AVG | LG | TD | NO. | YDS | AVG | LG | TD | NO. | YDS | AVG | LG | TD |
| 09/11 at | Minnesota | | ON | INACTIVE L | IST | | 0 | 0 | 0.0 | | 0 | 0 | 0 | 0.0 | | 0 |
| 09/18 Ch | nicago | 2 | 13 | 6.5 | 8 | 1 | 0 | 0 | 0.0 | | 0 | 0 | 0 | 0.0 | | 0 |
| 09/25 at | Tampa Bay | 4 | 45 | 11.3 | 26 | 1 | 0 | 0 | 0.0 | | 0 | 0 | 0 | 0.0 | | 0 |
| 10/02 Ne | ew England | 6 | 116 | 19.3 | 32 | 0 | 0 | 0 | 0.0 | | 0 | 0 | 0 | 0.0 | | 0 |
| 10/09 N.Y | Y. Giants | 4 | 35 | 8.8 | 17 | 1 | 1 | 2 | 2.0 | 2t | 1 | 0 | 0 | 0.0 | | 0 |
| 10/16 N.Y | Y. Jets | 4 | 76 | 19.0 | 35 | 1 | 0 | 0 | 0.0 | | 0 | 1 | 14 | 14.0 | 14 | 0 |
| 10/23 at | Washington | 6 | 55 | 9.2 | 17 | 0 | 0 | 0 | 0.0 | | 0 | 2 | 14 | 7.0 | 11 | 0 |
| 10/30 at | Buffalo | | ON | INACTIVE L | IST | | 0 | 0 | 0.0 | | 0 | 1 22 22.0 22 | | | | 0 |
| 11/06 at | Detroit | 4 | 87 | 21.8 | 47 | 1 | 1 | 19 | 19.0 | 19 | 0 | 0 | 0 | 0.0 | | 0 |
| 11/13 Da | illas | 3 | 45 | 15.0 | 36 | 0 | 1 | -1 | -1.0 | -1 | 0 | 0 | 0 | 0.0 | | 0 |
| 11/17 Ter | nnessee | 5 | 57 | 11.4 | 23 | 0 | 0 | 0 | 0.0 | | 0 | | NC | DT ON ROST | ER | |
| 11/27 at | Philadelphia | | | | | | | | | | | | | | | |
| 12/04 at | Chicago | | | | | | | | | | | | | | | |
| 12/19 L.A | A. Rams | | | | | | | | | | | | | | | |
| 12/25 at | Miami | | | | | | | | | | | | | | | |
| 01/01 Mi | innesota | | | | | | | | | | | | | | | |
| 01/08 De | etroit | | | | | | | | | | | | | | | |
| TOTALS | TOTALS 38 529 13.9 47 5 | | | | | 5 | 3 | 20 | 6.7 | 19 | 1 | 4 | 50 | 12.5 | 22 | 0 |
| CAREER | TOTALS | 147 | 1,977 | 13.4 | 72 | 19 | 429 | 5,038 | 11.7 | 63t | 38 | 8 | 95 | 11.9 | 22 | 0 |

INDIVIDUAL GXG STATS: RECEIVING

| RECEIVING: | | ROBE | RT TOM | NYAN | | | SAN | 10RI TO | URE | | | SAMI | /IY WAT | KINS | |
|-----------------------|-----|-------|--------|------|----|-----|-----|------------|------|----|-----|-------|-----------|------|----|
| DATE OPP. | NO. | YDS | AVG | LG | TD | NO. | YDS | AVG | LG | TD | NO. | YDS | AVG | LG | TD |
| 09/11 at Minnesota | 3 | 36 | 12.0 | 23 | 0 | | ON | INACTIVE L | .IST | | 3 | 18 | 6.0 | 9 | 0 |
| 09/18 Chicago | 2 | 11 | 5.5 | 9 | 0 | | ON | INACTIVE L | .IST | | 3 | 93 | 31.0 | 55 | 0 |
| 09/25 at Tampa Bay | 6 | 37 | 6.2 | 9 | 0 | | ON | INACTIVE I | .IST | | | INJL | IRED RESE | RVE | |
| 10/02 New England | 2 | 22 | 11.0 | 20t | 1 | | ON | INACTIVE I | .IST | | | INJL | IRED RESE | RVE | |
| 10/09 N.Y. Giants | 4 | 23 | 5.8 | 14 | 0 | | ON | INACTIVE I | .IST | | | INJL | IRED RESE | RVE | |
| 10/16 N.Y. Jets | 10 | 90 | 9.0 | 16 | 0 | | ON | INACTIVE L | .IST | | | INJL | IRED RESE | RVE | |
| 10/23 at Washington | 3 | 32 | 10.7 | 21 | 0 | 1 | 4 | 4.0 | 4 | 0 | 2 | 36 | 18.0 | 28 | 0 |
| 10/30 at Buffalo | 5 | 35 | 7.0 | 15 | 0 | 1 | 37 | 37.0 | 37t | 1 | 1 | 3 | 3.0 | 3 | 0 |
| 11/06 at Detroit | 3 | 29 | 9.7 | 17 | 0 | 2 | 34 | 17.0 | 32 | 0 | 1 | 9 | 9.0 | 9 | 0 |
| 11/13 Dallas | 1 | 8 | 8.0 | 8 | 0 | 0 | 0 | 0.0 | | 0 | 3 | 47 | 15.7 | 23 | 0 |
| 11/17 Tennessee | 2 | 19 | 9.5 | 10 | 0 | 0 | 0 | 0.0 | | 0 | 0 | 0 | 0.0 | | 0 |
| 11/27 at Philadelphia | | | | | | | | | | | | | | | |
| 12/04 at Chicago | | | | | | | | | | | | | | | |
| 12/19 L.A. Rams | | | | | | | | | | | | | | | |
| 12/25 at Miami | | | | | | | | | | | | | | | |
| 01/01 Minnesota | | | | | | | | | | | | | | | |
| 01/08 Detroit | | | | | | | | | | | | | | | |
| TOTALS | 41 | 342 | 8.3 | 23 | 1 | 4 | 75 | 18.8 | 37t | 1 | 13 | 206 | 15.8 | 55 | 0 |
| CAREER TOTALS | 125 | 1,309 | 10.5 | 54t | 16 | 4 | 75 | 18.8 | 37t | 1 | 361 | 5,265 | 14.6 | 84 | 34 |

| RECEI | VING: | | CHRIS | TIAN W | ATSON | |
|-------|-----------------|-----|-------|------------|-------|----|
| DATE | OPP. | NO. | YDS | AVG | LG | TD |
| 09/11 | at Minnesota | 2 | 34 | 17.0 | 25 | 0 |
| 09/18 | Chicago | 3 | 9 | 3.0 | 9 | 0 |
| 09/25 | at Tampa Bay | | ON | INACTIVE L | .IST | |
| 10/02 | New England | 1 | 8 | 8.0 | 8 | 0 |
| 10/09 | N.Y. Giants | 1 | 1 | 1.0 | 1 | 0 |
| 10/16 | N.Y. Jets | | ON | INACTIVE L | .IST | |
| 10/23 | at Washington | | ON | INACTIVE L | .IST | |
| 10/30 | at Buffalo | 1 | 12 | 12.0 | 12 | 0 |
| 11/06 | at Detroit | 2 | 24 | 12.0 | 18 | 0 |
| 11/13 | Dallas | 4 | 107 | 26.8 | 58t | 3 |
| 11/17 | Tennessee | 4 | 48 | 12.0 | 18 | 2 |
| 11/27 | at Philadelphia | | | | | |
| 12/04 | at Chicago | | | | | |
| 12/19 | L.A. Rams | | | | | |
| 12/25 | at Miami | | | | | |
| 01/01 | Minnesota | | | | | |
| 01/08 | Detroit | | | | | |
| TOTAL | S | 18 | 243 | 13.5 | 58t | 5 |
| CARE | ER TOTALS | 18 | 243 | 13.5 | 58t | 5 |

INDIVIDUAL GXG STATS: DEFENSIVE

| | | | | | | | | 203 | 22 RI | EGUI | LAR | SEA | SON | INDI | VIDU | AL D | DEFE | NSIVE | GAN | IE-BY | -GAI | ME S | TAT | S | | | | | | | | | | | | | |
|--------|-----------------|-----|----|-----|-----|------|------|--------|-------|------|-----|-----|-----|------|------|------|------|-------|------|-------|------|------|-----|----|----|-----|----|-----|-----|------|------|------|------|----|----|----|----|
| | | | | | | JAIR | E AL | EXAN | DER | | | | | | | | | AD | RIAN | AMO | S | | | | | | | | | KR | IYS | BARN | ES | | | | _ |
| DATE | OPP. | S | A | TK | TFL | TFLY | SK | SKY | INT | FR | FF | PR | PD | 8 | A | ΤK | TFL | TFLY | SK | SKY | INT | FR | FF | PR | PD | S | А | ΤK | TFL | TFLY | SK | SKY | INT | FR | FF | PR | PD |
| 09/11 | at Minnesota | 4 | 1 | 5 | 0 | 0 | 0.0 | 0.0 | 0 | 0 | 0 | 0 | 0 | 2 | 1 | 3 | 0 | 0 | 0.0 | 0.0 | 0 | 0 | 0 | 0 | 1 | 0 | 0 | 0 | 0 | 0 | 0.0 | 0.0 | 0 | 0 | 0 | 0 | 0 |
| 09/18 | Chicago | 2 | 1 | 3 | 1 | 3 | 0.0 | 0.0 | 1 | 0 | 0 | 0 | 1 | 3 | 2 | 5 | 0 | 0 | 0.0 | 0.0 | 0 | 0 | 0 | 0 | 0 | | | | | INJU | RED | RESI | ERVE | - | | | |
| 09/25 | at Tampa Bay | 0 | 0 | 0 | 0 | 0 | 0.0 | 0.0 | 0 | 0 | 0 | 0 | 0 | 1 | 2 | 3 | 1 | 3 | 0.0 | 0.0 | 0 | 0 | 0 | 1 | 0 | | | | | INJU | IRED | RESI | ERVE | | | | |
| 10/02 | New England | | | | | ON I | NAC | TIVE L | IST | | | | | 2 | 0 | 2 | 1 | 2 | 0.0 | 0.0 | 0 | 0 | 0 | 0 | 0 | | | | | INJU | RED | RESI | ERVE | | | | _ |
| 10/09 | N.Y. Giants | 4 | 1 | 5 | 1 | 4 | 0.0 | 0.0 | 0 | 0 | 0 | 0 | 0 | 3 | 0 | 3 | 0 | 0 | 0.0 | 0.0 | 0 | 0 | 0 | 1 | 0 | | | | | INJU | RED | RESI | ERVE | | | | |
| 10/16 | N.Y. Jets | 3 | 0 | 3 | 0 | 0 | 0.0 | 0.0 | 0 | 0 | 0 | 0 | 3 | 4 | 2 | 6 | 1 | 0 | 0.0 | 0.0 | 0 | 0 | 0 | 0 | 0 | | | | | INJU | RED | RESI | ERVE | - | | | _ |
| 10/23 | at Washington | 2 | 1 | 3 | 0 | 0 | 0.0 | 0.0 | 0 | 0 | 0 | 0 | 0 | 4 | 5 | 9 | 0 | 0 | 0.0 | 0.0 | 0 | 0 | 0 | 0 | 1 | | | | | INJU | RED | RESI | ERVE | | | | |
| 10/30 | at Buffalo | 0 | 1 | 1 | 0 | 0 | 0.0 | 0.0 | 1 | 0 | 0 | 0 | 4 | 4 | 1 | 5 | 0 | 0 | 0.0 | 0.0 | 0 | 0 | 0 | 0 | 0 | | | | | INJU | RED | RESI | ERVE | | | | |
| 11/06 | at Detroit | 2 | 0 | 2 | 0 | 0 | 0.0 | 0.0 | 1 | 0 | 0 | 0 | 1 | 3 | 0 | 3 | 0 | 0 | 0.0 | 0.0 | 0 | 0 | 0 | 0 | 0 | 4 | 4 | 8 | 0 | 0 | 0.0 | 0.0 | 0 | 0 | 0 | 0 | 0 |
| 11/13 | Dallas | 7 | 2 | 9 | 0 | 0 | 0.0 | 0.0 | 0 | 0 | 0 | 0 | 1 | 8 | 1 | 9 | 1 | 2 | 1.0 | 2.0 | 0 | 0 | 0 | 0 | 0 | | | | | ONI | NAC | TIVE | LIST | | | | |
| 11/17 | Tennessee | 2 | 2 | 4 | 0 | 0 | 0.0 | 0.0 | 0 | 0 | 0 | 0 | 0 | 5 | 4 | 9 | 0 | 0 | 0.0 | 0.0 | 0 | 0 | 0 | 0 | 0 | 6 | 6 | 12 | 0 | 0 | 1.0 | 0.0 | 0 | 0 | 0 | 1 | 0 |
| 11/27 | at Philadelphia | | | | | | | | | | | | | | | | | | | | | | | | | | | | | | | | | | | | |
| 12/04 | at Chicago | | | | | | | | | | | | | | | | | | | | | | | | | | | | | | | | | | | | |
| 12/19 | L.A. Rams | | | | | | | | | | | | | | | | | | | | | | | | | | | | | | | | | | | | |
| 12/25 | at Miami | | | | | | | | | | | | | | | | | | | | | | | | | | | | | | _ | | | | | | _ |
| 01/01 | Minnesota | | | | | | | | | | | | | | | | | | | | | | | | | | | | | | _ | | | | | | |
| 01/08 | Detroit | | | | | | | | | | | | | | | | | | | | | | | | | | | | | | | | | | | | _ |
| TOTALS | | 26 | 9 | 35 | 2 | 7 | 0.0 | 0.0 | 3 | 0 | 0 | 0 | 10 | 39 | 18 | 57 | 4 | 7 | 1.0 | 2.0 | 0 | 0 | 0 | 2 | 2 | 10 | 10 | 20 | 0 | 0 | 1.0 | 0.0 | 0 | 0 | 0 | 1 | 0 |
| CAREER | TOTALS | 177 | 61 | 238 | 9 | 44 | 1.5 | i 7.0 | 8 | 1 | 2 | 2 | 64 | 487 | 138 | 625 | 27 | 63 | 6.0 | 27.0 | 9 | 4 | 3 | 8 | 44 | 113 | 64 | 177 | 9 | 28 | 3.0 | 13.0 |) () | 1 | 1 | 3 | 4 |

| | | | | | D | E'VOI | NDRE | CAM | PBEL | L | _ | | _ | | | | _ | К | ENNY | CLARI | (| _ | _ | | | | _ | | | JOS | AH I | DEGU | ARA | | | | ٦ |
|--------|-----------------|-----|-----|-----|-----|-------|------|--------|------|----|----|----|----|-----|-----|-----|-----|------|------|-------|-----|----|----|----|----|---|---|----|-----|------|------|------|-----|----|----|----|----|
| DATE | OPP. | S | A | TK | TFL | TFLY | SK | SKY | INT | FR | FF | PR | PD | S | A | TK | TFL | TFLY | SK | SKY | INT | FR | FF | PR | PD | S | А | TK | TFL | TFLY | SK | SKY | INT | FR | FF | PR | PD |
| 09/11 | at Minnesota | 5 | 6 | 11 | 1 | 0 | 0.0 | 0.0 | 0 | 0 | 0 | 0 | 0 | 3 | 1 | 4 | 1 | 0 | 0.0 | 0.0 | 0 | 0 | 0 | 2 | 0 | 0 | 0 | 0 | 0 | 0 | 0.0 | 0.0 | 0 | 0 | 0 | 0 | 0 |
| 09/18 | Chicago | 2 | 2 | 4 | 0 | 0 | 0.0 | 0.0 | 0 | 0 | 0 | 0 | 0 | 0 | 1 | 1 | 0 | 0 | 0.0 | 0.0 | 0 | 0 | 0 | 1 | 0 | 0 | 0 | 0 | 0 | 0 | 0.0 | 0.0 | 0 | 0 | 0 | 0 | 0 |
| 09/25 | at Tampa Bay | 8 | 6 | 14 | 1 | 1 | 0.0 | 0.0 | 0 | 0 | 0 | 0 | 1 | 3 | 1 | 4 | 2 | 14 | 2.0 | 14.0 | 0 | 0 | 0 | 2 | 0 | 0 | 0 | 0 | 0 | 0 | 0.0 | 0.0 | 0 | 0 | 0 | 0 | 0 |
| 10/02 | New England | 6 | 1 | 7 | 0 | 0 | 0.0 | 0.0 | 0 | 0 | 0 | 0 | 0 | 2 | 4 | 6 | 0 | 0 | 0.0 | 0.0 | 0 | 0 | 0 | 0 | 0 | 0 | 0 | 0 | 0 | 0 | 0.0 | 0.0 | 0 | 0 | 0 | 0 | 0 |
| 10/09 | N.Y. Giants | 5 | 0 | 5 | 1 | 1 | 0.0 | 0.0 | 0 | 0 | 0 | 0 | 0 | 2 | 1 | 3 | 0 | 0 | 0.0 | 0.0 | 0 | 0 | 0 | 0 | 0 | 1 | 0 | 1 | 1 | 3 | 0.0 | 0.0 | 0 | 0 | 0 | 0 | 0 |
| 10/16 | N.Y. Jets | 3 | 5 | 8 | 0 | 0 | 0.0 | 0.0 | 0 | 0 | 0 | 0 | 0 | 0 | 3 | 3 | 0 | 0 | 0.0 | 0.0 | 0 | 0 | 0 | 0 | 0 | 0 | 0 | 0 | 0 | 0 | 0.0 | 0.0 | 0 | 0 | 0 | 0 | 0 |
| 10/23 | at Washington | 7 | 5 | 12 | 3 | 5 | 0.0 | 0.0 | 1 | 0 | 0 | 1 | 1 | 1 | 1 | 2 | 0 | 0 | 0.0 | 0.0 | 0 | 0 | 0 | 0 | 0 | 0 | 0 | 0 | 0 | 0 | 0.0 | 0.0 | 0 | 0 | 0 | 0 | 0 |
| 10/30 | at Buffalo | 2 | 1 | 3 | 0 | 0 | 0.0 | 0.0 | 0 | 0 | 0 | 0 | 0 | 1 | 3 | 4 | 0 | 0 | 0.0 | 0.0 | 0 | 0 | 0 | 0 | 0 | 0 | 0 | 0 | 0 | 0 | 0.0 | 0.0 | 0 | 0 | 0 | 0 | 0 |
| 11/06 | at Detroit | | | | | ON | INAC | TIVE L | IST | | | | | 4 | 3 | 7 | 0 | 0 | 0.0 | 0.0 | 0 | 0 | 0 | 0 | 0 | 0 | 0 | 0 | 0 | 0 | 0.0 | 0.0 | 0 | 0 | 0 | 0 | 0 |
| 11/13 | Dallas | | | | | ON | NAC | TIVE L | IST | | | | | 2 | 2 | 4 | 1 | 1 | 1.0 | 1.0 | 0 | 0 | 0 | 1 | 0 | 0 | 0 | 0 | 0 | 0 | 0.0 | 0.0 | 0 | 0 | 0 | 0 | 0 |
| 11/17 | Tennessee | | | | | | INAC | TIVE | | | | | | 2 | 1 | 3 | 0 | 0 | 0.0 | 0.0 | 0 | 0 | 0 | 0 | 0 | 0 | 0 | 0 | 0 | 0 | 0.0 | 0.0 | 0 | 0 | 0 | 0 | 0 |
| 11/27 | at Philadelphia | | | | | | | | | | | | | | | | | | | | | | | | | | | | | | | | | | | | |
| 12/04 | at Chicago | | | | | | | | | | | | | | | | | | | | | | | | | | | | | | | | | | | | |
| 12/19 | L.A. Rams | | | | | | | | | | | | | | | | | | | | | | | | | | | | | | | | | | | | |
| 12/25 | at Miami | | | | | | | | | | | | | | | | | | | | | | | | | | | | | | | | | | | | |
| 01/01 | Minnesota | | | | | | | | | | | | | | | | | | | | | | | | | | | | | | | | | | | | |
| 01/08 | Detroit | | | | | | | | | | | | | | | | | | | | | | | | | | | | | | | | | | | | |
| TOTALS | | 38 | 26 | 64 | 6 | 7 | 0.0 | 0.0 | 1 | 0 | 0 | 1 | 2 | 20 | 21 | 41 | 4 | 15 | 3.0 | 15.0 | 0 | 0 | 0 | 6 | 0 | 1 | 0 | 1 | 1 | 3 | 0.0 | 0.0 | 0 | 0 | 0 | 0 | 0 |
| CAREER | TOTALS | 442 | 229 | 671 | 37 | 131 | 9.5 | 69.5 | 6 | 2 | 8 | 20 | 26 | 226 | 178 | 404 | 42 | 170 | 25.5 | 179.0 | 0 | 5 | 4 | 70 | 6 | 1 | 0 | 1 | 1 | 3 | 0.0 | 0.0 | 0 | 0 | 0 | 0 | 0 |

| | | | | | | RAS | UL C | OUG | AS | | | | | | | | K | INGS | LEY | ENAG | BAR | E | | | | | | | | R | UDY | FORD | ! | | | | ٦ |
|--------|-----------------|-----|----|-----|-----|------|------|-----|-----|----|----|----|----|----|---|----|-----|------|-----|------|-----|----|----|----|----|----|----|----|-----|------|-----|------|-----|----|----|------|----|
| DATE | OPP. | S | A | TK | TFL | TFLY | SK | SKY | INT | FR | FF | PR | PD | S | А | TK | TFL | TFLY | SK | SKY | INT | FR | FF | PR | PD | S | A | ТК | TFL | TFLY | SK | SKY | INT | FR | FF | PR I | PD |
| 09/11 | at Minnesota | 4 | 0 | 4 | 0 | 0 | 0.0 | 0.0 | 0 | 0 | 0 | 0 | 0 | 2 | 0 | 2 | 0 | 0 | 0.0 | 0.0 | 0 | 0 | 0 | 0 | 0 | 0 | 0 | 0 | 0 | 0 | 0.0 | 0.0 | 0 | 0 | 0 | 0 | 0 |
| 09/18 | Chicago | 2 | 0 | 2 | 1 | 4 | 0.0 | 0.0 | 0 | 0 | 0 | 0 | 0 | 0 | 0 | 0 | 0 | 0 | 0.0 | 0.0 | 0 | 0 | 0 | 0 | 0 | 0 | 0 | 0 | 0 | 0 | 0.0 | 0.0 | 0 | 0 | 0 | 0 | 0 |
| 09/25 | at Tampa Bay | 8 | 0 | 8 | 0 | 0 | 0.0 | 0.0 | 0 | 0 | 0 | 0 | 2 | 0 | 0 | 0 | 0 | 0 | 0.0 | 0.0 | 0 | 0 | 0 | 0 | 0 | 0 | 0 | 0 | 0 | 0 | 0.0 | 0.0 | 0 | 0 | 0 | 0 | 0 |
| 10/02 | New England | 2 | 1 | 3 | 1 | 1 | 0.0 | 0.0 | 0 | 0 | 0 | 0 | 0 | 0 | 0 | 0 | 0 | 0 | 0.0 | 0.0 | 0 | 0 | 0 | 0 | 0 | 6 | 1 | 7 | 0 | 0 | 0.0 | 0.0 | 0 | 0 | 0 | 0 | 0 |
| 10/09 | N.Y. Giants | 1 | 0 | 1 | 0 | 0 | 0.0 | 0.0 | 0 | 0 | 0 | 0 | 0 | 1 | 0 | 1 | 0 | 0 | 0.0 | 0.0 | 0 | 0 | 0 | 0 | 0 | 0 | 0 | 0 | 0 | 0 | 0.0 | 0.0 | 0 | 0 | 0 | 0 | 0 |
| 10/16 | N.Y. Jets | 2 | 0 | 2 | 0 | 0 | 0.0 | 0.0 | 0 | 0 | 0 | 0 | 0 | 2 | 0 | 2 | 1 | 4 | 1.0 | 4.0 | 0 | 0 | 0 | 1 | 0 | 2 | 0 | 2 | 0 | 0 | 0.0 | 0.0 | 0 | 0 | 0 | 0 | 0 |
| 10/23 | at Washington | 5 | 5 | 10 | 0 | 0 | 0.0 | 0.0 | 0 | 0 | 0 | 0 | 3 | 1 | 2 | 3 | 1 | 3 | 1.0 | 3.0 | 0 | 0 | 0 | 2 | 0 | 2 | 2 | 4 | 0 | 0 | 0.0 | 0.0 | 0 | 0 | 0 | 0 | 0 |
| 10/30 | at Buffalo | 5 | 0 | 5 | 0 | 0 | 1.0 | 0.0 | 1 | 0 | 0 | 1 | 1 | 2 | 0 | 2 | 2 | 9 | 0.0 | 0.0 | 0 | 0 | 0 | 0 | 0 | 0 | 0 | 0 | 0 | 0 | 0.0 | 0.0 | 0 | 0 | 0 | 0 | 0 |
| 11/06 | at Detroit | 4 | 1 | 5 | 0 | 0 | 0.0 | 0.0 | 0 | 0 | 0 | 0 | 0 | 1 | 0 | 1 | 0 | 0 | 0.0 | 0.0 | 0 | 0 | 0 | 0 | 0 | 0 | 1 | 1 | 0 | 0 | 0.0 | 0.0 | 0 | 0 | 0 | 0 | 0 |
| 11/13 | Dallas | 2 | 0 | 2 | 0 | 0 | 0.0 | 0.0 | 0 | 0 | 0 | 0 | 0 | 3 | 2 | 5 | 0 | 0 | 0.0 | 0.0 | 0 | 0 | 0 | 1 | 0 | 4 | 0 | 4 | 0 | 0 | 0.0 | 0.0 | 2 | 0 | 0 | 0 | 2 |
| 11/17 | Tennessee | 4 | 0 | 4 | 1 | 1 | 0.0 | 0.0 | 1 | 0 | 0 | 0 | 1 | 0 | 1 | 1 | 0 | 0 | 0.0 | 0.0 | 0 | 0 | 0 | 0 | 0 | 3 | 0 | 3 | 0 | 0 | 0.0 | 0.0 | 0 | 0 | 0 | 0 | 0 |
| 11/27 | at Philadelphia | | | | | | | | | | | | | | | | | | | | | | | | | | | | | | | | | | | | |
| 12/04 | at Chicago | | | | | | | | | | | | | | | | | | | | | | | | | | | | | | | | | | | | |
| 12/19 | L.A. Rams | | | | | | | | | | | | | | | | | | | | | | | | | | | | | | | | | | | | |
| 12/25 | at Miami | | | | | | | | | | | | | | | | | | | | | | | | | | | | | | | | | | | | |
| 01/01 | Minnesota | | | | | | | | | | | | | | | | | | | | | | | | | | | | | | | | | | | | |
| 01/08 | Detroit | | | | | | | | | | | | | | | | | | | | | | | | | | | | | | | | | | | | |
| TOTALS | | 39 | 7 | 46 | 3 | 6 | 1.0 | 0.0 | 2 | 0 | 0 | 1 | 7 | 12 | 5 | 17 | 4 | 16 | 2.0 | 7.0 | 0 | 0 | 0 | 4 | 0 | 17 | 4 | 21 | 0 | 0 | 0.0 | 0.0 | 2 | 0 | 0 | 0 | 2 |
| CAREER | TOTALS | 231 | 45 | 276 | 14 | 30 | 1.0 | 0.0 | 12 | 0 | 1 | 2 | 54 | 12 | 5 | 17 | 4 | 16 | 2.0 | 7.0 | 0 | 0 | 0 | 4 | 0 | 60 | 21 | 81 | 2 | 2 | 0.5 | 2.5 | 3 | 0 | 0 | 2 | 5 |

| | | | | | | JON | ATHA | N GAF | RVIN | | | | | | | | | R | ASHAI | GAR | Y | | | | | | | | L | A'DA | ARIL | JS H | IAM | ILTO | N | | - | |
|--------|-----------------|----|----------|----|-----|-----|------|--------|------|---|----------|----|---|----|----------|-----|-----|-----|-------|-----------|-----|---|----|----|----|---|---|----|-----|------|------|------|-----|------|----|----|----|----|
| | | | | | | TFL | | | | | | | | | | | | TFL | | | | | | | | | | | | TFL | | | | | | | | |
| DATE | OPP. | S | <u>A</u> | ТК | TFL | Y | SK | SKY | INT | | <u> </u> | PR | | S | <u>A</u> | TK | TFL | . Y | SK | SKY | INT | | FF | PR | PD | S | A | TK | TFL | | | | | | FR | FF | PR | PD |
| 09/11 | at Minnesota | 0 | 0 | 0 | 0 | 0 | 0.0 | 0.0 | 0 | 0 | 0 | 0 | 0 | 3 | 4 | 7 | 1 | 8 | 1.0 | 8.0 | 0 | 0 | 0 | 2 | 0 | | | | | | | | SQL | | | | | |
| 09/18 | Chicago | 0 | 0 | 0 | 0 | 0 | 0.0 | 0.0 | 0 | 0 | 0 | 0 | 0 | 2 | 0 | 2 | 2 | 12 | 1.0 | 7.0 | 0 | 0 | 0 | 1 | 0 | | | | | PR. | ACT | ICE | saı | JAD | | | | |
| 09/25 | at Tampa Bay | 0 | 0 | 0 | 0 | 0 | 0.0 | 0.0 | 0 | 0 | 0 | 0 | 0 | 2 | 1 | 3 | 1 | 6 | 1.0 | 6.0 | 0 | 0 | 0 | 1 | 0 | | | | | PR. | ACT | ICE | SQL | JAD | | | | |
| 10/02 | New England | 0 | 0 | 0 | 0 | 0 | 0.0 | 0.0 | 0 | 0 | 0 | 1 | 0 | 4 | 3 | 7 | 1 | 8 | 2.0 | 17.0 | 0 | 1 | 1 | 2 | 0 | | | | | PR. | ACT | ICE | SQL | JAD | | | | _ |
| 10/09 | N.Y. Giants | 0 | 0 | 0 | 0 | 0 | 0.0 | 0.0 | 0 | 0 | 0 | 0 | 1 | 3 | 0 | 3 | 0 | 0 | 0.0 | 0.0 | 0 | 0 | 0 | 0 | 0 | | | | | PR. | ACT | ICE | saı | JAD | | | | |
| 10/16 | N.Y. Jets | 0 | 2 | 2 | 0 | 0 | 0.0 | 0.0 | 0 | 0 | 0 | 0 | 0 | 4 | 0 | 4 | 2 | 7 | 1.0 | 7.0 | 0 | 0 | 0 | 1 | 0 | | | | | PR. | ACT | ICE | saı | JAD | | | | |
| 10/23 | at Washington | | | | | ON | İNAC | TIVE L | IST | | | | | 0 | 2 | 2 | 0 | 0 | 0.0 | 0.0 | 0 | 0 | 0 | 4 | 0 | | | | | PR. | ACT | ICE | sau | JAD | | | _ | _ |
| 10/30 | at Buffalo | | | | | ON | INAC | TIVE L | .IST | | | | | 1 | 0 | 1 | 0 | 0 | 0.0 | 0.0 | 0 | 0 | 0 | 0 | 1 | | | | | PR. | ACT | ICE | saı | JAD | | | | |
| 11/06 | at Detroit | 0 | 1 | 1 | 0 | 0 | 0.0 | 0.0 | 0 | 0 | 0 | 1 | 0 | 2 | 1 | 3 | 0 | 0 | 0.0 | 0.0 | 0 | 0 | 0 | 1 | 0 | | | | | PR. | ACT | TICE | SQL | JAD | | | _ | _ |
| 11/13 | Dallas | 0 | 1 | 1 | 0 | 0 | 0.0 | 0.0 | 0 | 0 | 0 | 0 | 1 | | | | | INJ | JRED | RESER | RVE | | | - | | | | | | PR. | ACT | ICE | SQL | JAD | | | | |
| 11/17 | Tennessee | 0 | 2 | 2 | 0 | 0 | 0.0 | 0.0 | 0 | 0 | 0 | 0 | 0 | | | | | INJ | JRED | RESER | RVE | | | | | 0 | 1 | 1 | 0 | 0 | 0. | .0 0 | 0.0 | 0 | 0 | 0 | 0 | 0 |
| 11/27 | at Philadelphia | | | | | | | | | | | | | | | | | | | | | | | | | | | | | | | | | | | | | |
| 12/04 | at Chicago | | | | | | | | | | | | | | | | | | | | | | | | | | | | | | | | | | | | | |
| 12/19 | L.A. Rams | | | | | | | | | | | | | | | | | | | | | | | | | | | | | | | | | | | | _ | _ |
| 12/25 | at Miami | | | | | | | | | | | | | | | | | | | | | | | | | | | | | | | | | | | | | |
| 01/01 | Minnesota | | | | | | | | | | | | | | | | | | | | | | | | | | | | | | | | | | | | | _ |
| 01/08 | Detroit | | | | | | | | | | | | | | | | | | | | | | | | | | | | | | | | | | | | _ | _ |
| TOTALS | | 0 | 6 | 6 | 0 | 0 | 0.0 | 0.0 | 0 | 0 | 0 | 2 | 2 | 21 | 11 | 32 | 7 | 41 | 6.0 | 45.0 | 0 | 1 | 1 | 12 | 1 | 0 | 1 | 1 | 0 | 0 | 0. | .0 0 | 0.0 | 0 | 0 | 0 | 0 | 0 |
| CAREER | TOTALS | 17 | 13 | 30 | 1 | 4 | 1.5 | 7.5 | 0 | 0 | 0 | 7 | 2 | 81 | 63 | 144 | 23 | 136 | 22.5 | 160. 0 | 0 | 4 | 3 | 58 | 2 | 2 | 2 | 4 | 0 | 0 | 0. | .0 0 |).0 | 0 | 0 | 0 | 2 | 0 |

INDIVIDUAL GXG STATS: DEFENSIVE

| | | | _ | _ | | D | EAN I | OWR) | Y | _ | _ | | _ | | _ | | | ISAL | AH N | ICDU | FFIE | _ | | _ | _ | | | | | KE | ISE/ | N NIX | DN | | _ | | |
|--------|-----------------|-----|-----|-------|-----|------|-------|-------|-----|----|----|----|----|----|---|----|-----|------|------|------|------|----|----|----|----|----|---|----|-----|------|------|-------|-----|----|----|------|----|
| DATE | OPP. | S | A | TK | TFL | TFLY | SK | SKY | INT | FR | FF | PR | PD | S | A | TK | TFL | TFLY | SK | SKY | INT | FR | FF | PR | PD | S | A | TK | TFL | TFLY | í SI | (SKY | INT | FR | FF | PR I | PD |
| 09/11 | at Minnesota | 2 | 1 | 3 | 0 | 0 | 0.0 | 0.0 | 0 | 0 | 0 | 2 | 0 | 1 | 0 | 1 | 0 | 0 | 0.0 | 0.0 | 0 | 0 | 0 | 0 | 0 | 1 | 0 | 1 | 0 | 0 | 0. | 0.0 0 | 0 | 0 | 0 | 0 | 0 |
| 09/18 | Chicago | 4 | 1 | 5 | 0 | 0 | 0.0 | 0.0 | 0 | 0 | 0 | 0 | 0 | 0 | 0 | 0 | 0 | 0 | 0.0 | 0.0 | 0 | 0 | 0 | 0 | 0 | 0 | 0 | 0 | 0 | 0 | 0. | 0.0 0 | 0 | 0 | 0 | 0 | 0 |
| 09/25 | at Tampa Bay | 1 | 2 | 3 | 0 | 0 | 0.0 | 0.0 | 0 | 0 | 0 | 0 | 0 | 0 | 0 | 0 | 0 | 0 | 0.0 | 0.0 | 0 | 0 | 0 | 0 | 0 | 5 | 1 | 6 | 0 | 0 | 0. | 0.0 0 | 0 | 0 | 1 | 0 | 0 |
| 10/02 | New England | 2 | 3 | 5 | 0 | 0 | 0.5 | 3.0 | 0 | 0 | 0 | 1 | 0 | 0 | 0 | 0 | 0 | 0 | 0.0 | 0.0 | 0 | 0 | 0 | 0 | 0 | 0 | 0 | 0 | 0 | 0 | 0. | 0.0 0 | 0 | 0 | 0 | 0 | 0 |
| 10/09 | N.Y. Giants | 2 | 1 | 3 | 0 | 0 | 0.0 | 0.0 | 0 | 0 | 0 | 0 | 0 | 0 | 0 | 0 | 0 | 0 | 0.0 | 0.0 | 0 | 0 | 0 | 0 | 0 | 0 | 0 | 0 | 0 | 0 | 0. | 0.0 0 | 0 | 0 | 0 | 0 | 0 |
| 10/16 | N.Y. Jets | 2 | 0 | 2 | 0 | 0 | 0.0 | 0.0 | 0 | 0 | 0 | 0 | 1 | 0 | 0 | 0 | 0 | 0 | 0.0 | 0.0 | 0 | 0 | 0 | 0 | 0 | 0 | 0 | 0 | 0 | 0 | 0. | 0.0 0 | 0 | 0 | 0 | 0 | 0 |
| 10/23 | at Washington | 1 | 3 | 4 | 0 | 0 | 0.0 | 0.0 | 0 | 0 | 0 | 0 | 0 | 0 | 0 | 0 | 0 | 0 | 0.0 | 0.0 | 0 | 0 | 0 | 0 | 0 | 0 | 0 | 0 | 0 | 0 | 0. | 0.0 0 | 0 | 0 | 0 | 0 | 0 |
| 10/30 | at Buffalo | 1 | 1 | 2 | 0 | 0 | 0.0 | 0.0 | 0 | 0 | 0 | 0 | 0 | 3 | 1 | 4 | 0 | 0 | 0.0 | 0.0 | 0 | 0 | 0 | 0 | 0 | 0 | 0 | 0 | 0 | 0 | 0. | 0.0 0 | 0 | 0 | 0 | 0 | 0 |
| 11/06 | at Detroit | 2 | 1 | 3 | 1 | 2 | 0.0 | 0.0 | 0 | 0 | 0 | 0 | 0 | 2 | 2 | 4 | 0 | 0 | 0.0 | 0.0 | 0 | 0 | 0 | 0 | 0 | 1 | 1 | 2 | 0 | 0 | 0. | 0.0 0 | 0 | 0 | 0 | 0 | 1 |
| 11/13 | Dallas | 1 | 3 | 4 | 0 | 0 | 0.0 | 0.0 | 0 | 0 | 0 | 0 | 0 | 7 | 5 | 12 | 0 | 0 | 0.0 | 0.0 | 0 | 0 | 0 | 0 | 0 | 0 | 0 | 0 | 0 | 0 | 0. | 0.0 0 | 0 | 0 | 0 | 0 | 0 |
| 11/17 | Tennessee | 2 | 2 | 4 | 0 | 0 | 0.0 | 0.0 | 0 | 0 | 0 | 1 | 0 | 1 | 0 | 1 | 0 | 0 | 0.0 | 0.0 | 0 | 0 | 0 | 0 | 0 | 1 | 0 | 1 | 0 | 0 | 0. | 0.0 0 | 0 | 0 | 0 | 0 | 0 |
| 11/27 | at Philadelphia | | | | | | | | | | | | | | | | | | | | | | | | | | | | | | | | | | | | |
| 12/04 | at Chicago | | | | | | | | | | | | | | | | | | | | | | | | | | | | | | | | | | | | |
| 12/19 | L.A. Rams | | | | | | | | | | | | | | | | | | | | | | | | | | | | | | | | | | | | |
| 12/25 | at Miami | | | | | | | | | | | | | | | | | | | | | | | | | | | | | | | | | | | | |
| 01/01 | Minnesota | | | | | | | | | | | | | | | | | | | | | | | | | | | | | | | | | | | | |
| 01/08 | Detroit | | | | | | | | | | | | | | | | | | | | | | | | | | | | | | | | | | | | |
| TOTALS | | 20 | 18 | 38 | 1 | 2 | 0.5 | 3.0 | 0 | 0 | 0 | 4 | 1 | 14 | 8 | 22 | 0 | 0 | 0.0 | 0.0 | 0 | 0 | 0 | 0 | 0 | 8 | 2 | 10 | 0 | 0 | 0. | 0 0.0 | 0 | 0 | 1 | 0 | 1 |
| CAREER | TOTALS | 160 | 123 | 8 283 | 27 | 138 | 15.5 | 127.0 | 1 | 4 | 1 | 37 | 16 | 14 | 8 | 22 | 0 | 0 | 0.0 | 0.0 | 0 | 0 | 0 | 0 | 0 | 23 | 7 | 30 | 0 | 0 | 0. | 0 0.0 | 0 | 0 | 1 | 2 | 2 |

| | | | | | | J | ARRA | N REE | D | | | | | | | | | DAR | NELL | SAV | AGE | | | | | | | | | T | .J. S | LATO | N | | | | |
|--------|-----------------|-----|-----|-------|-----|-----|------|-------|-----|----|----|----|----|-----|----|-----|-----|-----|------|------|-----|----|----|----|----|----|----|----|-----|-----|-------|------|-----|----|----|----|---|
| | | | | | | TFL | | | | | | | | | | | | TFL | | | | | | | | | | | | TFL | | | | | | | |
| DATE | OPP. | S | A | TK | TFL | . Y | SK | SKY | INT | FR | FF | PR | PD | 8 | A | TK | TFL | Y | SK | SKY | INT | FR | FF | PR | PD | S | A | TK | TFL | Y | SK | SKY | INT | FR | FF | PR | |
| 09/11 | at Minnesota | 3 | 1 | 4 | 1 | 0 | 0.0 | 0.0 | 0 | 0 | 0 | 0 | 0 | 2 | 0 | 2 | 0 | 0 | 0.0 | 0.0 | 0 | 0 | 0 | 0 | 0 | 0 | 1 | 1 | 0 | 0 | 0.0 | 0.0 | 0 | 0 | 0 | 0 | 0 |
| 09/18 | Chicago | 2 | 1 | 3 | 0 | 0 | 0.0 | 0.0 | 0 | 0 | 0 | 0 | 0 | 6 | 0 | 6 | 0 | 0 | 0.0 | 0.0 | 0 | 0 | 0 | 0 | 0 | 0 | 0 | 0 | 0 | 0 | 0.0 | 0.0 | 0 | 0 | 0 | 0 | 0 |
| 09/25 | at Tampa Bay | 1 | 0 | 1 | 0 | 0 | 0.0 | 0.0 | 0 | 1 | 0 | 0 | 0 | 1 | 0 | 1 | 0 | 0 | 0.0 | 0.0 | 0 | 1 | 0 | 0 | 0 | 0 | 0 | 0 | 0 | 0 | 0.0 | 0.0 | 0 | 0 | 0 | 0 | 0 |
| 10/02 | New England | 4 | 4 | 8 | 1 | 9 | 1.0 | 9.0 | 0 | 0 | 0 | 1 | 0 | 2 | 2 | 4 | 1 | 2 | 0.0 | 0.0 | 0 | 0 | 0 | 0 | 0 | 1 | 0 | 1 | 0 | 0 | 0.0 | 0.0 | 0 | 0 | 0 | 0 | 0 |
| 10/09 | N.Y. Giants | 2 | 1 | 3 | 1 | 0 | 0.0 | 0.0 | 0 | 0 | 0 | 0 | 0 | 3 | 0 | 3 | 0 | 0 | 0.0 | 0.0 | 0 | 0 | 0 | 0 | 0 | 2 | 2 | 4 | 0 | 0 | 0.0 | 0.0 | 0 | 0 | 0 | 0 | 0 |
| 10/16 | N.Y. Jets | 3 | 1 | 4 | 0 | 0 | 0.0 | 0.0 | 0 | 0 | 0 | 0 | 0 | 3 | 0 | 3 | 0 | 0 | 0.0 | 0.0 | 0 | 0 | 0 | 0 | 1 | 0 | 1 | 1 | 0 | 0 | 0.0 | 0.0 | 0 | 0 | 0 | 0 | 0 |
| 10/23 | at Washington | 2 | 1 | 3 | 1 | 1 | 0.0 | 0.0 | 0 | 0 | 0 | 0 | 0 | 0 | 4 | 4 | 0 | 0 | 0.0 | 0.0 | 0 | 0 | 0 | 0 | 0 | 0 | 3 | 3 | 0 | 0 | 0.0 | 0.0 | 0 | 0 | 0 | 0 | 0 |
| 10/30 | at Buffalo | 2 | 1 | 3 | 0 | 0 | 0.0 | 0.0 | 0 | 0 | 0 | 2 | 0 | 4 | 0 | 4 | 0 | 0 | 0.0 | 0.0 | 0 | 0 | 0 | 0 | 0 | 0 | 2 | 2 | 0 | 0 | 0.0 | 0.0 | 0 | 0 | 0 | 0 | 0 |
| 11/06 | at Detroit | 0 | 2 | 2 | 0 | 0 | 0.0 | 0.0 | 0 | 0 | 0 | 1 | 0 | 3 | 1 | 4 | 0 | 0 | 0.0 | 0.0 | 0 | 0 | 0 | 0 | 0 | 1 | 0 | 1 | 0 | 0 | 0.0 | 0.0 | 0 | 0 | 0 | 0 | 0 |
| 11/13 | Dallas | 1 | 1 | 2 | 0 | 0 | 0.0 | 0.0 | 0 | 0 | 0 | 3 | 0 | 6 | 2 | 8 | 0 | 0 | 0.0 | 0.0 | 0 | 0 | 0 | 0 | 1 | 0 | 0 | 0 | 0 | 0 | 0.0 | 0.0 | 0 | 0 | 0 | 0 | 0 |
| 11/17 | Tennessee | 3 | 1 | 4 | 0 | 0 | 0.0 | 0.0 | 0 | 0 | 0 | 0 | 0 | 2 | 0 | 2 | 0 | 0 | 0.0 | 0.0 | 0 | 0 | 0 | 0 | 0 | 2 | 0 | 2 | 0 | 0 | 0.0 | 0.0 | 0 | 0 | 0 | 0 | 0 |
| 11/27 | at Philadelphia | | - | | | | | | - | | | | | | | | - | | - | | | | | - | | | | | - | | - | | - | | _ | | |
| 12/04 | at Chicago | | | | | | | | | | | | | | | | | | | | | | | | | | | | | | | | | | | | |
| 12/19 | L.A. Rams | | | | | | | | | | | | | | | | | | | | | | | | | | | | | | | | | | | | |
| 12/25 | at Miami | | | | | | | | | | | | | | | | | | | | | | | | | | | | | | | | | | | | |
| 01/01 | Minnesota | | | | | | | | | | | | | | | | | | | | | | | | | | | | | | | | | | | | |
| 01/08 | Detroit | | | | | | | | | | | | | | | | | | | | | | | | | | | | | | | | | | | | |
| TOTALS | | 23 | 14 | 37 | 4 | 10 | 1.0 | 9.0 | 0 | 1 | 0 | 7 | 0 | 32 | 9 | 41 | 1 | 2 | 0.0 | 0.0 | 0 | 1 | 0 | 0 | 2 | 6 | 9 | 15 | 0 | 0 | 0.0 | 0.0 | 0 | 0 | 0 | 0 | 0 |
| CAREER | TOTALS | 146 | 128 | 3 274 | 28 | 135 | 25.5 | 164. | 0 | 4 | 5 | 77 | 7 | 177 | 63 | 240 | 7 | 19 | 1.0 | 10.0 | 8 | 2 | 2 | 3 | 30 | 20 | 18 | 38 | 0 | 0 | 1.0 | 4.5 | 0 | 0 | 0 | 2 | 0 |
| | | | | | | | | 0 | | | | | | | | | | | | | | | | | | | | | | | | | | | | | |

| | | | | | _ | PR | ESTO | N SMI1 | TH | | | | | | | | | E | RIC S | TOKE | S | | | _ | | | | | | QL | JAY \ | NALKI | ER | | | | |
|--------|-----------------|-----|-----|-----|-----|----------|------|-----------|-----|----|----|-----|----|----|----|----|-----|----------|-------|------|-----|----|----|----|----|----|----|----|-----|----------|-------|-------|-----|----|----|----|----|
| DATE | OPP. | s | A | тк | TFL | TFL Y | SK | SKY | INT | FR | FF | PR | PD | 8 | A | тк | TFL | TFL Y | sĸ | SKY | INT | FR | FF | PR | PD | s | A | тк | TFL | TFL Y | sĸ | SKY | INT | FR | FF | PR | PD |
| 09/11 | at Minnesota | 2 | 1 | 3 | 0 | 0 | 0.0 | 0.0 | 0 | 0 | 0 | 2 | 0 | 3 | 1 | 4 | 0 | 0 | 0.0 | 0.0 | 0 | 0 | 0 | 0 | 0 | 7 | 1 | 8 | 0 | 0 | 0.0 | 0.0 | 0 | 0 | 0 | 0 | 0 |
| 09/18 | Chicago | 4 | 3 | 7 | 2 | 15 | 2.0 | 15.0 | 0 | 0 | 0 | 3 | 0 | 1 | 1 | 2 | 0 | 0 | 0.0 | 0.0 | 0 | 0 | 0 | 0 | 0 | 3 | 2 | 5 | 0 | 0 | 0.0 | 0.0 | 0 | 0 | 0 | 0 | 1 |
| 09/25 | at Tampa Bay | 0 | 0 | 0 | 0 | 0 | 0.0 | 0.0 | 0 | 0 | 0 | 0 | 0 | 1 | 0 | 1 | 0 | 0 | 0.0 | 0.0 | 0 | 0 | 0 | 0 | 0 | 3 | 2 | 5 | 0 | 0 | 0.0 | 0.0 | 0 | 0 | 1 | 0 | 0 |
| 10/02 | New England | 1 | 2 | 3 | 0 | 0 | 0.5 | 3.0 | 0 | 0 | 0 | 1 | 0 | 5 | 0 | 5 | 0 | 0 | 0.0 | 0.0 | 0 | 0 | 0 | 0 | 0 | 4 | 2 | 6 | 1 | 2 | 0.0 | 0.0 | 0 | 0 | 0 | 0 | 0 |
| 10/09 | N.Y. Giants | 3 | 1 | 4 | 1 | 4 | 1.0 | 4.0 | 0 | 0 | 0 | 3 | 0 | 5 | 1 | 6 | 0 | 0 | 0.0 | 0.0 | 0 | 0 | 0 | 0 | 0 | 5 | 3 | 8 | 0 | 0 | 0.0 | 0.0 | 0 | 0 | 0 | 0 | 0 |
| 10/16 | N.Y. Jets | 2 | 0 | 2 | 0 | 0 | 0.0 | 0.0 | 0 | 0 | 0 | 0 | 0 | 3 | 0 | 3 | 0 | 0 | 0.0 | 0.0 | 0 | 0 | 0 | 0 | 0 | 3 | 3 | 6 | 0 | 0 | 0.0 | 0.0 | 0 | 0 | 0 | 0 | 0 |
| 10/23 | at Washington | 2 | 2 | 4 | 1 | 3 | 0.0 | 0.0 | 0 | 0 | 0 | 0 | 0 | 2 | 1 | 3 | 0 | 0 | 0.0 | 0.0 | 0 | 0 | 0 | 0 | 0 | 6 | 7 | 13 | 0 | 0 | 0.0 | 0.0 | 0 | 0 | 0 | 2 | 1 |
| 10/30 | at Buffalo | 4 | 1 | 5 | 1 | 4 | 0.0 | 0.0 | 0 | 0 | 0 | 0 | 0 | 0 | 0 | 0 | 0 | 0 | 0.0 | 0.0 | 0 | 0 | 0 | 0 | 0 | 4 | 1 | 5 | 0 | 0 | 0.0 | 0.0 | 0 | 0 | 1 | 0 | 0 |
| 11/06 | at Detroit | 0 | 1 | 1 | 0 | 0 | 0.0 | 0.0 | 0 | 0 | 0 | 0 | 1 | 0 | 1 | 1 | 0 | 0 | 0.0 | 0.0 | 0 | 0 | 0 | 0 | 0 | 4 | 1 | 5 | 1 | 2 | 0.0 | 0.0 | 0 | 0 | 0 | 0 | 0 |
| 11/13 | Dallas | 2 | 0 | 2 | 0 | 0 | 0.0 | 0.0 | 0 | 0 | 0 | 1 | 0 | | | | | INJL | İRED | RESI | RVE | | | | | 4 | 4 | 8 | 1 | 2 | 0.0 | 0.0 | 0 | 0 | 0 | 0 | 1 |
| 11/17 | Tennessee | 2 | 3 | 5 | 1 | 8 | 1.5 | 12.5 | 0 | 0 | 0 | 2 | 0 | | | | | INJL | IRED | RESI | RVE | | | | | 7 | 4 | 11 | 1 | 0 | 0.5 | 4.5 | 0 | 0 | 0 | 1 | 0 |
| 11/27 | at Philadelphia | | | | | | - | | - | | | - | | | | | | | | | | | | | | | | | - | | | | | | | | _ |
| 12/04 | at Chicago | | | | | | | | | | | | | | | | | | | | | | | | | | | | | | | | | | | | _ |
| 12/19 | L.A. Rams | | | | | | | | | | | | | | | | | | | | | | | | | | | | | | | | | | | | |
| 12/25 | at Miami | | | | | | | | | | | | | | | | | | | | | | | | | | | | | | | | | | | | |
| 01/01 | Minnesota | | | | | | | | | | | | | | | | | | | | | | | | | | | | | | | | | | | | _ |
| 01/08 | Detroit | | | | | | | | | | | | | | | | | | | | | | | | | | | | | | | | | | | | _ |
| TOTALS | | 22 | 14 | 36 | 6 | 34 | 5.0 | 34.5 | 0 | 0 | 0 | 12 | 1 | 20 | 5 | 25 | 0 | 0 | 0.0 | 0.0 | 0 | 0 | 0 | 0 | 0 | 50 | 30 | 80 | 4 | 6 | 0.5 | 4.5 | 0 | 0 | 2 | 3 | 3 |
| CAREER | TOTALS | 221 | 133 | 354 | 62 | 333 | 54.5 | 393. 0 | 5 | 5 | 6 | 128 | 22 | 63 | 17 | 80 | 0 | 0 | 0.0 | 0.0 | 1 | 0 | 0 | 0 | 14 | 50 | 30 | 80 | 4 | 6 | 0.5 | 4.5 | 0 | 0 | 2 | 3 | 3 |

| | | | | | | EF | N DIS | ILSO | N | | | | | | | | | DEV | ONTE WY | ATT | | | | |
|--------|-----------------|-----|-----|-----|-----|------|-------|------|-----|----|----|----|----|---|---|----|-----|------|---------|------|----|----|----|----|
| DATE | OPP. | S | A | TK | TFL | TFLY | SK | SKY | INT | FR | FF | PR | PD | S | A | TK | TFL | TFLY | SK SKY | INT | FR | FF | PR | PD |
| 09/11 | at Minnesota | | | | | | Sai | ints | | | | | | 0 | 1 | 1 | 0 | 0 | 0.0 0.0 | 0 | 0 | 0 | 0 | 0 |
| 09/18 | Chicago | | | | | | | | | | | | | 0 | 0 | 0 | 0 | 0 | 0.0 0.0 | 0 | 0 | 0 | 0 | 0 |
| 09/25 | at Tampa Bay | | | | | | | | | | | | | 0 | 0 | 0 | 0 | 0 | 0.0 0.0 | 0 | 0 | 0 | 0 | 0 |
| 10/02 | New England | | | | | | | | | | | | | 1 | 0 | 1 | 0 | 0 | 0.0 0.0 | 0 | 0 | 0 | 0 | 0 |
| 10/09 | N.Y. Giants | 0 | 0 | 0 | 0 | 0 | 0.0 | 0.0 | 0 | 0 | 0 | 0 | 0 | | | | | ON I | NACTIVE | LIST | | | | |
| 10/16 | N.Y. Jets | 0 | 0 | 0 | 0 | 0 | 0.0 | 0.0 | 0 | 0 | 0 | 0 | 0 | 0 | 0 | 0 | 0 | 0 | 0.0 0.0 | 0 | 0 | 0 | 0 | 0 |
| 10/23 | at Washington | 0 | 0 | 0 | 0 | 0 | 0.0 | 0.0 | 0 | 0 | 0 | 0 | 0 | 2 | 0 | 2 | 0 | 0 | 0.0 0.0 | 0 | 0 | 0 | 0 | 0 |
| 10/30 | at Buffalo | 2 | 1 | 3 | 1 | 2 | 1.0 | 2.0 | 0 | 0 | 0 | 0 | 0 | 0 | 0 | 0 | 0 | 0 | 0.0 0.0 | 0 | 0 | 0 | 0 | 0 |
| 11/06 | at Detroit | 0 | 0 | 0 | 0 | 0 | 0.0 | 0.0 | 0 | 0 | 0 | 0 | 0 | 0 | 2 | 2 | 0 | 0 | 0.0 0.0 | 0 | 0 | 0 | 0 | 1 |
| 11/13 | Dallas | 0 | 0 | 0 | 0 | 0 | 0.0 | 0.0 | 0 | 0 | 0 | 0 | 0 | 1 | 0 | 1 | 0 | 0 | 0.0 0.0 | 0 | 0 | 0 | 0 | 0 |
| 11/17 | Tennessee | 0 | 0 | 0 | 0 | 0 | 0.0 | 0.0 | 0 | 0 | 0 | 0 | 0 | 0 | 1 | 1 | 0 | 0 | 0.0 0.0 | 0 | 0 | 0 | 0 | 0 |
| 11/27 | at Philadelphia | | | | | | | | | | | | | | | | | | | | | | | |
| 12/04 | at Chicago | | | | | | | | | | | | | | | | | | | | | | | |
| 12/19 | L.A. Rams | | | | | | | | | | | | | | | | | | | | | | | |
| 12/25 | at Miami | | | | | | | | | | | | | | | | | | | | | | | |
| 01/01 | Minnesota | | | | | | | | | | | | | | | | | | | | | | | |
| 01/08 | Detroit | | | | | | | | | | | | | | | | | | | | | | | |
| TOTALS | | 2 | 1 | 3 | 1 | 2 | 1.0 | 2.0 | 0 | 0 | 0 | 0 | 0 | 4 | 4 | 8 | 0 | 0 | 0.0 0.0 | 0 | 0 | 0 | 0 | 1 |
| CAREER | TOTALS | 138 | 119 | 257 | 20 | 87 | 9.0 | 53.5 | 4 | 2 | 1 | 20 | 9 | 4 | 4 | 8 | 0 | 0 | 0.0 0.0 | 0 | 0 | 0 | 0 | 1 |

INDIVIDUAL GXG STATS: PUNTING

| | | | 2022 BEGU | AB SEASON IND | IVIDUAL GAME | -BY-GAME STATS | | | |
|-------|-----------------|-----|------------|---------------|--------------|----------------|----|------|-----|
| PUNTI | NG: | | LULL HEUUL | | | ONNELL | | | |
| DATE | OPP. | NO. | YDS | AVG | TB | IN 20 | LG | NET | BLK |
| 09/11 | at Minnesota | 4 | 179 | 44.8 | 0 | 3 | 53 | 43.0 | 0 |
| 09/18 | Chicago | 2 | 122 | 61.0 | 1 | 1 | 72 | 51.0 | 0 |
| 09/25 | at Tampa Bay | 7 | 339 | 48.4 | 0 | 5 | 63 | 44.7 | 0 |
| 10/02 | New England | 5 | 210 | 42.0 | 0 | 2 | 48 | 32.2 | 0 |
| 10/09 | N.Y. Giants | 3 | 124 | 41.3 | 0 | 1 | 50 | 41.3 | 0 |
| 10/16 | N.Y. Jets | 5 | 244 | 48.8 | 0 | 2 | 62 | 35.0 | 1 |
| 10/23 | at Washington | 5 | 208 | 41.6 | 0 | 2 | 55 | 40.0 | 0 |
| 10/30 | at Buffalo | 2 | 89 | 44.5 | 0 | 0 | 46 | 36.0 | 0 |
| 11/06 | at Detroit | 1 | 31 | 31.0 | 0 | 1 | 31 | 31.0 | 0 |
| 11/13 | Dallas | 4 | 160 | 40.0 | 0 | 3 | 42 | 37.3 | 0 |
| 11/17 | Tennessee | 4 | 189 | 47.3 | 0 | 1 | 55 | 44.3 | 0 |
| 11/27 | at Philadelphia | | | | | | | | |
| 12/04 | at Chicago | | | | | | | | |
| 12/19 | L.A. Rams | | | | | | | | |
| 12/25 | at Miami | | | | | | | | |
| 01/01 | Minnesota | | | | | | | | |
| 01/08 | Detroit | | | | | | | | |
| TOTAL | S | 42 | 1,895 | 45.1 | 1 | 21 | 72 | 39.8 | 1 |

INDIVIDUAL GXG STATS: KICKOFF RETURNS

| | | | | 2 | 022 RE | GULAR | SEASO | N INDI | VIDUAL | GAME- | BY-GA | ME STA | TS | | | | | | |
|-------|-----------------|-----|-----|---------|---------|-------|-------|--------|--------|--------|--------|--------|----|-----|-----|---------|-----------|----|----|
| KICKO | FF RETURNS: | | ļ | KEISEAN | I NIXOI | N | | | A | MARI R | ODGEF | IS | | | CH | RISTIAN | I WATS | ON | |
| DATE | OPP. | NO. | YDS | AVG | LG | FC | TD | NO. | YDS | AVG | LG | FC | TD | NO. | YDS | AVG | LG | FC | TD |
| 09/11 | at Minnesota | 0 | 0 | 0.0 | 0 | 0 | 0 | 1 | 14 | 14.0 | 14 | 0 | 0 | 0 | 0 | 0.0 | 0 | 0 | 0 |
| 09/18 | Chicago | 0 | 0 | 0.0 | 0 | 0 | 0 | 1 | 24 | 24.0 | 24 | 0 | 0 | 0 | 0 | 0.0 | 0 | 0 | 0 |
| 09/25 | at Tampa Bay | 0 | 0 | 0.0 | 0 | 0 | 0 | 0 | 0 | 0.0 | 0 | 0 | 0 | | | ON INAC | TIVE LIST | - | |
| 10/02 | New England | 0 | 0 | 0.0 | 0 | 0 | 0 | 3 | 66 | 22.0 | 34 | 0 | 0 | 0 | 0 | 0.0 | 0 | 0 | 0 |
| 10/09 | N.Y. Giants | 0 | 0 | 0.0 | 0 | 0 | 0 | 1 | 18 | 18.0 | 18 | 0 | 0 | 2 | 35 | 17.5 | 18 | 0 | 0 |
| 10/16 | N.Y. Jets | 1 | 32 | 32.0 | 32 | 0 | 0 | 0 | 0 | 0.0 | 0 | 0 | 0 | | | ON INAC | TIVE LIST | | |
| 10/23 | at Washington | 0 | 0 | 0.0 | 0 | 0 | 0 | 0 | 0 | 0.0 | 0 | 0 | 0 | | | ON INAC | TIVE LIST | | |
| 10/30 | at Buffalo | 4 | 67 | 16.8 | 20 | 0 | 0 | 0 | 0 | 0.0 | 0 | 0 | 0 | 0 | 0 | 0.0 | 0 | 0 | 0 |
| 11/06 | at Detroit | 1 | 33 | 33.0 | 33 | 0 | 0 | 0 | 0 | 0.0 | 0 | 0 | 0 | 0 | 0 | 0.0 | 0 | 0 | 0 |
| 11/13 | Dallas | 5 | 103 | 20.6 | 26 | 0 | 0 | 0 | 0 | 0.0 | 0 | 0 | 0 | 0 | 0 | 0.0 | 0 | 0 | 0 |
| 11/17 | Tennessee | 5 | 108 | 21.6 | 32 | 0 | 0 | | | NOT ON | ROSTER | | | 0 | 0 | 0.0 | 0 | 0 | 0 |
| 11/27 | at Philadelphia | | | | | | | | | | | | | | | | | | |
| 12/04 | at Chicago | | | | | | | | | | | | | | | | | | |
| 12/19 | L.A. Rams | | | | | | | | | | | | | | | | | | |
| 12/25 | at Miami | | | | | | | | | | | | | | | | | | |
| 01/01 | Minnesota | | | | | | | | | | | | | | | | | | |
| 01/08 | Detroit | | | | | | | | | | | | | | | | | | |
| TOTAL | S | 16 | 343 | 21.4 | 33 | 0 | 0 | 6 | 122 | 20.3 | 34 | 0 | 0 | 2 | 35 | 17.5 | 18 | 0 | 0 |

INDIVIDUAL GXG STATS: PUNT RETURNS

| | | | | 20 |)22 RE | GULAR | SEASO | N INDI | VIDUAL | GAME- | BY-GAI | ME STA | TS | | | | | | |
|--------|-----------------|-----|-----|-----------|--------|-------|-------|--------|--------|---------|---------|--------|----|-----|-----|--------|--------|----|----|
| PUNT F | RETURNS: | | F | RANDAL | L COB | B | | | ŀ | (EISEAN | I NIXOI | N | | | A | MARI R | ODGER | S | |
| DATE | OPP. | NO. | YDS | AVG | LG | FC | TD | NO. | YDS | AVG | LG | FC | TD | NO. | YDS | AVG | LG | FC | TD |
| 09/11 | at Minnesota | 0 | 0 | 0.0 | 0 | 0 | 0 | 0 | 0 | 0.0 | 0 | 0 | 0 | 1 | 12 | 12.0 | 12 | 4 | 0 |
| 09/18 | Chicago | 0 | 0 | 0.0 | 0 | 0 | 0 | 0 | 0 | 0.0 | 0 | 0 | 0 | 3 | 20 | 6.7 | 20 | 1 | 0 |
| 09/25 | at Tampa Bay | 0 | 0 | 0.0 | 0 | 0 | 0 | 0 | 0 | 0.0 | 0 | 0 | 0 | 2 | 21 | 10.5 | 14 | 3 | 0 |
| 10/02 | New England | 0 | 0 | 0.0 | 0 | 0 | 0 | 0 | 0 | 0.0 | 0 | 0 | 0 | 2 | 11 | 5.5 | 7 | 2 | 0 |
| 10/09 | N.Y. Giants | 0 | 0 | 0.0 | 0 | 0 | 0 | 0 | 0 | 0.0 | 0 | 0 | 0 | 1 | 11 | 11.0 | 11 | 1 | 0 |
| 10/16 | N.Y. Jets | 0 | 0 | 0.0 | 0 | 0 | 0 | 0 | 0 | 0.0 | 0 | 0 | 0 | 5 | 22 | 4.4 | 8 | 0 | 0 |
| 10/23 | at Washington | | | INJURED I | RESERV | E | | 0 | 0 | 0.0 | 0 | 0 | 0 | 2 | 16 | 8.0 | 16 | 1 | 0 |
| 10/30 | at Buffalo | | | INJURED I | RESERV | E | | 0 | 0 | 0.0 | 0 | 0 | 0 | 1 | 3 | 3.0 | 3 | 1 | 0 |
| 11/06 | at Detroit | | | INJURED I | RESERV | E | | 0 | 0 | 0.0 | 0 | 0 | 0 | 1 | 10 | 10.0 | 10 | 1 | 0 |
| 11/13 | Dallas | | | INJURED I | RESERV | E | | 2 | 19 | 9.5 | 13 | 0 | 0 | 2 | 13 | 6.5 | 11 | 1 | 0 |
| 11/17 | Tennessee | 1 | 5 | 5.0 | 5 | 0 | 0 | 2 | 37 | 18.5 | 24 | 0 | 0 | | | NOT ON | ROSTER | | |
| 11/27 | at Philadelphia | | | | | | | | | | | | | | | | | | |
| 12/04 | at Chicago | | | | | | | | | | | | | | | | | | |
| 12/19 | L.A. Rams | | | | | | | | | | | | | | | | | | |
| 12/25 | at Miami | | | | | | | | | | | | | | | | | | |
| 01/01 | Minnesota | | | | | | | | | | | | | | | | | | |
| 01/08 | Detroit | | | | | | | | | | | | | | | | | | |
| TOTALS | S | 1 | 5 | 5.0 | 5 | 0 | 0 | 4 | 56 | 14.0 | 24 | 0 | 0 | 20 | 139 | 7.0 | 20 | 15 | 0 |

SCORING DRIVES

| | | | | 10 2022 | HEOULA | R SEASON SC | | | | |
|-------|-----------------|--------------|----------------|------------|----------|--------------------|----------------|---|---------|-----|
| DATE | OPPONENT | ACOURED | DRIVE | DIAVE | VADDO | QITIME | FIRST DOWNS | | GB | OPP |
| 09/11 | at Minnesota | ACQUIRED | GB 25 | PLAYS 7 | 75 | Q3 4:30 | 4 | A. Dillon: 2-yard run | ав 7 | 20 |
| | at miniooota | | 00.20 | | | 401100 | | ni biloni z yara ran | | |
| 09/18 | Chicago | Kickoff | GB 25 | 13 | 53 | Q1 6:27 | 4 | M. Crosby: 40-yard FG | 3 | 0 |
| | | Kickoff | GB 25 | 9 | 75 | Q1 4:43 | 5 | Q2: A. Jones: 15-yard run | 10 | 7 |
| | | Punt | GB 46 | 9 | 54 | Q2 5:35 | 4 | A. Jones: 8-yard pass from A. | 17 | 7 |
| | | Punt | GB 33 | 7 | 67 | 02 2:38 | 4 | Rodgers | 24 | 7 |
| | | Downs | GB 1 | 10 | 89 | Q4 5:39 | 3 | A. Lazard: 5-yard pass from A. Rodgers | 27 | 10 |
| | | | | | | | | M. Crosby: 28-yard FG | | |
| 09/25 | at Tampa Bay | Kickoff | GB 25 | 10 | 75 | Q1 6:04 | 4 | R. Doubs: 5-yard pass from A. | 7 | 3 |
| | | Punt | GB 29 | 12 | 71 | Q1 6:49 | 5 | Rodgers | 14 | 3 |
| | | | | | | | | Q2: A. Lazard: 6-yard pass from A. | | |
| | | | | | | | | Rodgers | | |
| 10/02 | New England | Punt | 50 | 6 | 50 | Q1 3:03 | 4 | Q2: C. Watson: 15-yard run | 7 | 3 |
| | | Kickoff | yard | 10 | 81 | Q3 5:40 | 4 | R. Tonyan: 20-yard pass from A. | 14 | 10 |
| | | Kickoff | line | 8 | 59 | Q3 4:47 | 3 | Rodgers | 17 | 17 |
| | | Kickoff | GB 19 | 9 | 75 | Q4 5:00 | 4 | M. Crosby: 38-yard FG | 24 | 24 |
| | | Punt | GB 21 | 12 | 77 | OT 6:47 | 4 | R. Doubs: 13-yard pass from A. | 27 | 24 |
| | | | GB 25 GB 10 | | | | | Rodgers M. Crosby: 31-yard FG | | |
| 10/09 | N.Y. Giants | Kickoff | GB 24 | 9 | 49 | 0112-55 | 2 | | 3 | 0 |
| 10/09 | N.T. GIAIIIS | Punt | GB 24 GB 40 | 9 5 | 49 60 | Q1 3:55 | 2 | M. Crosby: 46-yard FG | 3 10 | 0 |
| | | Kickoff | | 5 13 | 75 | Q1 2:15 Q1 7:44 | 6 | A. Lazard: 4-yard pass from A. Rodgers | 17 | 3 |
| | | Kickoff | GB 25 GB 25 | 8 | 45 | Q2 1:15 | 3 | Q2: M. Lewis: 2-yard pass from A. | 20 | 10 |
| | | Nokon | 00 20 | 0 | 40 | azj1.10 | 0 | Rodgers | 20 | 10 |
| | | | | | | | | M. Crosby: 48-yard FG | | |
| 10/16 | N.Y. Jets | Missed FG | GB 43 | 6 | 46 | Q2 0:31 | 3 | M. Crosby: 29-yard FG | 3 | 3 |
| 10/10 | N.1. 3613 | Kickoff | GB 25 | 6 | 75 | Q3 3:08 | 4 | A. Lazard: 25-yard pass from A. | 10 | 17 |
| | | HUNDI | 40 20 | 0 | | 0010.00 | | Rodgers | | |
| 10/23 | at Washington | Punt | WAS | 7 | 42 | Q1 4:22 | 4 | A. Jones: 4-yard pass from A. | 7 | 0 |
| 10/20 | at washington | Kickoff | 42 | 8 | 75 | Q4 3:14 | 5 | Rodgers | 21 | 23 |
| | | | GB 25 | | | - 1 | | A. Jones: 21-yard pass from A. | | |
| | | | | | | | | Rodgers | | |
| 10/30 | at Buffalo | Kickoff | GB 20 | 12 | 80 | Q2 8:38 | 6 | R. Doubs: 19-yard pass from A. | 7 | 14 |
| | | Kickoff | GB 8 | 8 | 72 | Q3 4:40 | 3 | Rodgers | 10 | 24 |
| | | Interception | GB 5 | 8 | 95 | Q4 3:33 | 4 | M. Crosby: 38-yard FG | 17 | 27 |
| | | | | | | | | S. Toure: 37-yard pass from A. | | |
| | | | | | | | | Rodgers | | |
| 11/06 | at Detroit | Punt | GB 46 | 7 | 54 | Q3 3:22 | 3 | A. Lazard: 20-yard pass from A. | 6 | 8 |
| | | Kickoff | GB 25 | 14 | 68 | Q4 8:15 | 5 | Rodgers | 9 | 15 |
| | | | | | | | | M. Crosby: 25-yard FG | | |
| 11/13 | Dallas | Interception | GB 33 | 3 | 67 | Q2 2:03 | 1 | C. Watson: 58-yard pass from A. | 7 | 7 |
| | | Interception | DAL | 3 | 24 | Q2 0:38 | 2 | Rodgers | 14 | 7 |
| | | Kickoff | 24 | 9 | 76 | Q3 4:24 | 3 | A. Jones: 12-yard run | 21 | 28 |
| | | Punt | GB 24 | 10 | 89 | Q4 6:28 | 5 | Q4: C. Watson: 39-yard pass from A. | 28 | 28 |
| | | Downs | GB 11 | 6 | 55 | OT 3:09 | 2 | Rodgers | 31 | 28 |
| | | | GB 35 | | | | | C. Watson: 7-yard pass from A. | | |
| | | | | | | | | Rodgers | | |
| | | | | | | | | M. Crosby: 28-yard FG | | |
| 11/17 | Tennessee | Punt | GB 22 | 11 | 78 | Q1 7:01 | 5 | C. Watson: 14-yard pass from A. | 6 | 7 |
| | | Kickoff | GB 28 | 13 | 51 | Q3 6:35 | 4 | Rodgers | 9 | 14 |
| | | Kickoff | GB 31 | 7 | 69 | Q3 3:13 | 3 | M. Crosby: 39-yard FG | 17 | 20 |
| | | | | | | | | C. Watson: 8-yard pass from A. | | |
| | | | | | | | | Rodgers | | |
| 11/27 | at Philadelphia | | | | | | | | | |
| 10/04 | at Chicago | | | | | | | | | |
| 12/04 | at Chicago | | | | | | | | | |
| 12/19 | L.A. Rams | | | | | | | | | |
| | | | | | | | | | | |
| 12/25 | at Miami | | | | | | | | | |
| 01/01 | Minnesota | | | | | | | | | |
| 01/08 | Detroit | | | | | | | | | |
| | | | | | | | | | | |
| | AVG | | | 8.7 | 66.1 4 | 1.30 | 3.8 | | | |
| | | | | | | | | | | _ |

DRIVE CHARTS - OPENING DRIVES

| | | | | | | 20 | 22 RI | GULA | R SEAS | ON | | | | | | | |
|-------|---------------|-------|------|--------|---------|-------|-------|--------|--------|-------|------|---------|--------|-------|------|--------|--------|
| | | | | | PAC | (ERS | | | | | | | OPPO | NENT | | | |
| | | | FIRS | T HALF | | | SECO | ND HAL | F | | FIRS | ST HALF | : | | SECO | ND HAL | F |
| DATE | OPPONENT | PLAYS | YDS | TIME | RESULT | PLAYS | YDS | TIME | RESULT | PLAYS | YDS | TIME | RESULT | PLAYS | YDS | TIME | RESULT |
| 09/11 | at Minnesota | 5 | 13 | 1:49 | Punt | 5 | 15 | 2:54 | FUM | 10 | 78 | 5:43 | TD | 4 | -5 | 2:20 | FG |
| 09/18 | Chicago | 13 | 53 | 6:27 | FG | 6 | 55 | 3:47 | FUM | 7 | 71 | 3:56 | TD | 3 | 7 | 2:00 | Punt |
| 09/25 | at Tampa Bay | 10 | 75 | 6:04 | TD | 4 | 7 | 2:14 | Punt | 10 | 48 | 5:55 | FG | 5 | 29 | 1:28 | FUM |
| 10/02 | New England | 2 | 25 | 0:53 | FUM | 10 | 81 | 5:40 | TD | 10 | 56 | 5:15 | FG | 7 | 75 | 4:28 | TD |
| 10/09 | N.Y. Giants | 9 | 49 | 3:55 | FG | 7 | 46 | 4:42 | Punt | 3 | 6 | 1:37 | Punt | 11 | 56 | 7:03 | FG |
| 10/16 | N.Y. Jets | 3 | 1 | 0:57 | Punt | 6 | 11 | 3:34 | Punt | 3 | 9 | 1:35 | Punt | 3 | 1 | 1:05 | Punt |
| 10/23 | at Washington | 5 | 17 | 2:54 | Punt | 5 | 22 | 2:53 | Punt | 3 | 0 | 1:06 | Punt | 5 | 74 | 3:11 | TD |
| 10/30 | at Buffalo | 9 | 34 | 5:15 | Downs | 8 | 72 | 4:40 | FG | 3 | 6 | 0:58 | Punt | 8 | 51 | 4:21 | FG |
| 11/06 | at Detroit | 13 | 88 | 6:32 | INT | 6 | 23 | 3:08 | Punt | 9 | 55 | 4:09 | Downs | 3 | 22 | 1:46 | INT |
| 11/13 | Dallas | 10 | 48 | 4:47 | Miss FG | 6 | 23 | 4:21 | Punt | 3 | 1 | 0:45 | Punt | 3 | 7 | 2:10 | Punt |
| 11/17 | Tennessee | 3 | 4 | 1:29 | Punt | 13 | 51 | 6:35 | FG | 8 | 83 | 4:29 | TD | 6 | 91 | 3:08 | TD |

DRIVE EFFICIENCY - GAME-BY-GAME

| | | | | | | (THROUGI | WEEK 11 | I) | | | | | | |
|--------|-----------------|--------|-------|----|-----|----------|---------|-----|-----|-----|-----|--------|---------|-------|
| DATE | TEAMS | DRIVES | 3/0UT | TD | FGA | FGM | PNT | DWN | TRN | SAF | CLK | POINTS | PTS/DRV | EFF |
| 9/11 | Green Bay | 11 | 3 | 1 | 0 | 0 | 4 | 2 | 2 | 0 | 2 | 7 | 0.64 | 0.091 |
| | at Minnesota | 10 | 2 | 2 | 3 | 3 | 5 | 0 | 0 | 0 | 0 | 23 | 2.30 | 0.500 |
| 9/18 | Green Bay | 9 | 1 | 3 | 2 | 2 | 2 | 0 | 1 | 0 | 1 | 27 | 3.00 | 0.556 |
| | Chicago | 9 | 6 | 1 | 1 | 1 | 4 | 1 | 1 | 0 | 1 | 10 | 1.11 | 0.222 |
| 9/25 | Green Bay | 12 | 7 | 2 | 0 | 0 | 7 | 0 | 2 | 0 | 1 | 14 | 1.17 | 0.167 |
| | at Tampa Bay | 12 | 5 | 1 | 2 | 2 | 6 | 0 | 2 | 0 | 1 | 12 | 1.00 | 0.250 |
| 10/2 | Green Bay | 14 | 5 | 3 | 2 | 2 | 5 | 0 | 2 | 0 | 2 | 27 | 1.93 | 0.357 |
| | New England | 11 | 4 | 2 | 1 | 1 | 7 | 0 | 1 | 0 | 0 | 17 | 1.55 | 0.273 |
| 10/9 | Green Bay | 9 | 3 | 2 | 2 | 2 | 3 | 1 | 0 | 1 | 1 | 20 | 2.22 | 0.444 |
| | N.Y. Giants | 8 | 2 | 3 | 2 | 2 | 2 | 0 | 0 | 0 | 0 | 27 | 3.38 | 0.750 |
| 10/16 | Green Bay | 13 | 5 | 1 | 2 | 1 | 6 | 3 | 1 | 0 | 0 | 10 | 0.77 | 0.154 |
| | N.Y. Jets | 12 | 6 | 2 | 3 | 2 | 6 | 0 | 0 | 0 | 1 | 20 | 1.67 | 0.333 |
| 10/23 | Green Bay | 10 | 3 | 2 | 0 | 0 | 5 | 1 | 0 | 0 | 2 | 14 | 1.40 | 0.200 |
| | at Washington | 11 | 3 | 2 | 4 | 3 | 4 | 0 | 1 | 0 | 0 | 23 | 2.09 | 0.455 |
| 10/30 | Green Bay | 9 | 2 | 2 | 2 | 1 | 2 | 2 | 1 | 0 | 0 | 17 | 1.89 | 0.333 |
| | at Buffalo | 10 | 2 | 3 | 2 | 2 | 2 | 0 | 2 | 0 | 1 | 27 | 2.70 | 0.500 |
| 11/6 | Green Bay | 9 | 2 | 1 | 1 | 1 | 1 | 2 | 3 | 0 | 1 | 9 | 1.00 | 0.222 |
| | at Detroit | 9 | 3 | 2 | 0 | 0 | 3 | 2 | 1 | 0 | 1 | 15 | 1.67 | 0.222 |
| 11/13 | Green Bay | 12 | 3 | 4 | 2 | 1 | 4 | 0 | 1 | 0 | 0 | 31 | 2.58 | 0.417 |
| | Dallas | 13 | 5 | 4 | 0 | 0 | 5 | 1 | 2 | 0 | 1 | 28 | 2.15 | 0.308 |
| 11/17 | Green Bay | 10 | 5 | 2 | 1 | 1 | 4 | 2 | 0 | 0 | 1 | 17 | 1.70 | 0.300 |
| | Tennessee | 10 | 3 | 4 | 0 | 0 | 3 | 1 | 1 | 0 | 1 | 27 | 2.70 | 0.400 |
| 11/27 | Green Bay | | | | | | | | | | | | | |
| | at Philadelphia | | | | | | | | | | | | | |
| 12/4 | Green Bay | | | | | | | | | | | | | |
| | at Chicago | | | | | | | | | | | | | |
| 12/19 | Green Bay | | | | | | | | | | | | | |
| | L.A. Rams | | | | | | | | | | | | | |
| 12/25 | Green Bay | | | | | | | | | | | | | |
| | at Miami | | | | | | | | | | | | | |
| 1/1 | Green Bay | | | | | | | | | | | | | |
| | Minnesota | | | | | | | | | | | | | |
| 1/8 | Green Bay | | | | | | | | | | | | | |
| | Detroit | | | | | | | | | | | | | |
| TOTALS | PACKERS | 118 | 39 | 23 | 14 | 11 | 43 | 13 | 13 | 1 | 11 | 193 | 1.64 | 0.288 |
| | OPPONENTS | 115 | 41 | 26 | 18 | 16 | 47 | 5 | 11 | 0 | 7 | 229 | 1.99 | 0.374 |
| | UPPUNENTS | 115 | 41 | 20 | 10 | 10 | 4/ | Э | | U | 1 | 229 | 1.99 | 0.3 |

2022 REGULAR SEASON GREEN BAY PACKERS DRIVES ENDED BY ...

YARDS GAINED BY DOWN

| | | | | | | | ERS 2 PACKE | | REGU | ILAR S | SEAS | ON Y | ARDS | GAIN | ED BY | DOWI | N | 01 | PPONI | ENT | | | | | |
|-------|---------------------|-----|--------|-----|-----|--------|-------------|-----|------|--------|------|-------|------|------|--------|------|-----|-------|-------|-----|------|-----|-----|-------|------|
| | | 15 | ST DOV | WN | 21 | ID DO\ | NN | 3F | D DO | WN | 41 | TH DO | OWN | 15 | ST DOV | ΝN | 21 | | | | D DO | WN | 4T | 'H DO | אט |
| Date | Opponent | Att | Yds | Avg | Att | Yds | Avg | Att | Yds | Avg | Att | Yds | Avg | Att | Yds | Avg | Att | Yds | Avg | Att | Yds | Avg | Att | Yds | Avg |
| 09/11 | at Minnesota | 30 | 146 | 4.9 | 20 | 173 | 8.7 | 9 | 19 | 2.1 | 2 | 0 | 0.0 | 27 | 232 | 8.6 | 20 | 100 | 5.0 | 13 | 58 | 4.5 | 1 | 5 | 5.0 |
| 09/18 | Chicago | 32 | 163 | 5.1 | 25 | 212 | 8.5 | 9 | 39 | 4.3 | 0 | 0 | 0.0 | 19 | 97 | 5.1 | 14 | 98 | 7.0 | 7 | 61 | 8.7 | 1 | 0 | 0.0 |
| 09/25 | at Tampa Bay | 26 | 132 | 5.1 | 20 | 122 | 6.1 | 15 | 64 | 4.3 | 0 | 0 | 0.0 | 28 | 161 | 5.8 | 19 | 106 | 5.6 | 11 | 14 | 1.3 | 1 | 4 | 4.0 |
| 10/02 | New England | 34 | 201 | 5.9 | 22 | 136 | 6.2 | 14 | 89 | 6.4 | 1 | 17 | 17.0 | 26 | 116 | 4.5 | 21 | 131 | 6.2 | 11 | 24 | 2.2 | 0 | 0 | 0.0 |
| 10/09 | N.Y. Giants | 29 | 141 | 4.9 | 21 | 102 | 4.9 | 10 | 58 | 5.8 | 1 | 0 | 0.0 | 27 | 110 | 4.1 | 20 | 173 | 8.7 | 11 | 58 | 5.3 | 0 | 0 | 0.0 |
| 10/16 | N.Y. Jets | 27 | 151 | 5.6 | 22 | 86 | 3.9 | 16 | 56 | 3.5 | 4 | 3 | 0.8 | 24 | 178 | 7.4 | 18 | 86 | 4.8 | 11 | 14 | 1.3 | 0 | 0 | 0.0 |
| 10/23 | at Washingto n | 24 | 145 | 6.0 | 16 | 71 | 4.4 | 6 | 16 | 2.7 | 1 | 0 | 0.0 | 30 | 145 | 4.8 | 26 | 137 | 5.3 | 16 | 82 | 5.1 | 0 | 0 | 0.0 |
| 10/30 | at Buffalo | 27 | 149 | 5.5 | 22 | 171 | 7.8 | 12 | 79 | 6.6 | 2 | -1 | -0.5 | 25 | 150 | 6.0 | 22 | 185 | 8.4 | 7 | 34 | 4.9 | 0 | 0 | 0.0 |
| 11/06 | at Detroit | 27 | 87 | 3.2 | 23 | 111 | 4.8 | 15 | 159 | 10.6 | 4 | 32 | 8.0 | 25 | 130 | 5.2 | 19 | 64 | 3.4 | 11 | 61 | 5.5 | 2 | 0 | 0.0 |
| 11/13 | Dallas | 26 | 90 | 3.5 | 21 | 189 | 9.0 | 13 | 97 | 7.5 | 1 | 39 | 39.0 | 33 | 163 | 4.9 | 28 | 210 | 7.5 | 15 | 61 | 4.1 | 3 | 2 | 0.7 |
| 11/17 | Tennessee | 23 | 72 | 3.1 | 20 | 106 | 5.3 | 14 | 93 | 6.6 | 2 | 0 | 0.0 | 27 | 162 | 6.0 | 22 | 147 | 6.7 | 13 | 100 | 7.7 | 2 | -1 | -0.5 |
| 11/27 | at Philadelphi a | | | | | | _ | | | - | | | - | | | | | | | | | _ | | | |
| 12/04 | at Chicago | | | | | | | | | | | | | | | | | | | | | | | | |
| 12/19 | L.A. Rams | | | | | | | | | | | | | | | | | | | | | | | | |
| 12/25 | at Miami | | | | | | | | | | | | | | | | | | | | | | | | |
| 01/01 | Minnesota | | | | | | | | | | | | | | | | | | | | | | | | |
| 01/08 | Detroit | | | | | | | | | | | | | | | | | | | | | | | | |
| | TOTALS | 305 | 1,477 | 4.8 | 232 | 1,479 | 6.4 | 133 | 769 | 5.8 | 18 | 90 | 5.0 | 291 | 1,644 | 5.6 | 229 | 1,437 | 6.3 | 126 | 567 | 4.5 | 10 | 10 | 1.0 |

THIRD-DOWN EFFICIENCY

| | | | PAU | LENS 2022 I | | | ID-DOWN E | FFICIENCY | | | | |
|-------|-----------------|----------------------------|---------|--------------------|---------|-------------|-----------|-----------|--------------|--------------|-----------|----------|
| | | | | | | ACKERS | | | | | | |
| Date | Opponent | 3rd & 1 | 3rd & 2 | 3rd & 3 | 3rd & 4 | 3rd & 5 | 3rd & 6 | 3rd & 7 | 3rd & 8 | 3rd & 9 | 3rd & 10+ | Total |
| 09/11 | at Minnesota | 1/2 | 0/0 | 0/0 | 1/1 | 1/1 | 0/0 | 0/4 | 0/1 | 0/0 | 0/0 | 3/9 |
| 09/18 | Chicago | 0/0 | 1/1 | 0/0 | 1/1 | 0/0 | 0/0 | 1/1 | 1/1 | 0/0 | 1/5 | 5/9 |
| 09/25 | at Tampa Bay | 1/1 | 0/2 | 1/2 | 1/2 | 0/3 | 1/1 | 1/2 | 1/1 | 0/0 | 0/1 | 6/15 |
| 10/02 | New England | 1/1 | 1/2 | 2/3 | 0/1 | 0/0 | 1/1 | 0/1 | 0/2 | 0/2 | 1/1 | 6/14 |
| 10/09 | N.Y. Giants | 0/1 | 1/1 | 0/0 | 2/2 | 0/1 | 0/0 | 0/0 | 1/2 | 0/0 | 0/3 | 4/10 |
| 10/16 | N.Y. Jets | 1/3 | 1/2 | 0/1 | 1/2 | 0/1 | 0/0 | 1/1 | 0/2 | 0/2 | 0/2 | 4 / 16 |
| 10/23 | at Washington | 0/0 | 0/1 | 0/0 | 0/1 | 0/0 | 0/0 | 0/0 | 0/0 | 0/0 | 0/4 | 0/6 |
| 10/30 | at Buffalo | 2/2 | 2/2 | 0/0 | 1/1 | 1/1 | 0/0 | 0/2 | 0/0 | 0/0 | 0/4 | 6/12 |
| 11/06 | at Detroit | 2/3 | 0/0 | 0/1 | 1/1 | 1/2 | 0/0 | 1/1 | 0/1 | 0/0 | 3/6 | 8 / 15 |
| 11/13 | Dallas | 2/3 | 3/4 | 1/2 | 0/2 | 0/1 | 0/0 | 0/1 | 0/0 | 0/0 | 0/0 | 6/13 |
| 11/17 | Tennessee | 2/2 | 1/1 | 1/2 | 0/0 | 0/0 | 0/2 | 0/1 | 0/0 | 1/1 | 2/5 | 7/14 |
| 11/27 | at Philadelphia | | | | | | | | | | | |
| 12/04 | at Chicago | | | | | | | | | | | |
| 12/19 | L.A. Rams | | | | | | | | | | | |
| 12/25 | at Miami | | | | | | | | | | | |
| 01/01 | Minnesota | | | | | | | | | | | |
| 01/08 | Detroit | | | | | | | | | | | |
| | TOTALS | 12 / 18 | 10 / 16 | 5/11 | 8/14 | 3 / 10 | 2/4 | 4/14 | 3 / 10 | 1/5 | 7/31 | 55 / 133 |
| | | 66.7% | 62.5% | 45.5% | 57.1% | 30.0% | 50.0% | 28.6% | 30.0% | 20.0% | 22.6% | 41.4% |
| | | 3RD & 1-3: 27 / 45 = 60.0% | | | | -6: 13 / 28 | = 46.4% | 3RI |) & 7-10+: 1 | 15 / 60 = 25 | .0% | |

OPPONENT 2022 REGULAR SEASON THIRD-DOWN EFFICIENCY

| | | | | | | PONENT | | | | | | |
|-------|-----------------|---------|---------------------------|---------|---------|---------------|---------|---------|--------------|-------------|-----------|----------|
| Date | Opponent | 3rd & 1 | 3rd & 2 | 3rd & 3 | 3rd & 4 | 3rd & 5 | 3rd & 6 | 3rd & 7 | 3rd & 8 | 3rd & 9 | 3rd & 10+ | Total |
| 09/11 | at Minnesota | 2/2 | 0/2 | 0/0 | 0/0 | 1/1 | 0/1 | 1/2 | 0/1 | 0/1 | 0/3 | 4 / 13 |
| 09/18 | Chicago | 0/0 | 0/1 | 0/0 | 0/0 | 1/1 | 0/1 | 0/0 | 0/0 | 0/0 | 0/4 | 1/7 |
| 09/25 | at Tampa Bay | 2/3 | 0/0 | 0/0 | 0/0 | 0/1 | 0/0 | 0/1 | 0/0 | 0/1 | 0/5 | 2/11 |
| 10/02 | New England | 1/1 | 0/0 | 2/3 | 0/0 | 0/1 | 0/0 | 0/0 | 0/2 | 0/0 | 0/4 | 3/11 |
| 10/09 | N.Y. Giants | 0/0 | 0/0 | 2/2 | 2/3 | 0/0 | 0/0 | 0/1 | 0/1 | 1/1 | 1/3 | 6/11 |
| 10/16 | N.Y. Jets | 1/3 | 0/1 | 0/0 | 0/0 | 0/0 | 0/3 | 0/0 | 0/0 | 0/1 | 0/3 | 1/11 |
| 10/23 | at Washington | 2/2 | 1/2 | 0/3 | 0/0 | 0/2 | 0/1 | 0/2 | 2/2 | 1/1 | 1/1 | 7/16 |
| 10/30 | at Buffalo | 1/1 | 0/0 | 0/1 | 0/1 | 0/0 | 0/0 | 0/1 | 0/0 | 0/1 | 1/2 | 2/7 |
| 11/06 | at Detroit | 2/3 | 0/0 | 1/2 | 1/1 | 0/0 | 1/1 | 0/0 | 0/1 | 1/1 | 0/2 | 6/11 |
| 11/13 | Dallas | 3/3 | 0/0 | 0/1 | 0/1 | 0/0 | 1/4 | 0/1 | 0/0 | 1/3 | 0/2 | 5/15 |
| 11/17 | Tennessee | 2/3 | 1/1 | 1/1 | 0/0 | 0/1 | 0/0 | 2/3 | 0/0 | 1/1 | 0/3 | 7/13 |
| 11/27 | at Philadelphia | | | | | | | | | | | |
| 12/04 | at Chicago | | | | | | | | | | | |
| 12/19 | L.A. Rams | | | | | | | | | | | |
| 12/25 | at Miami | | | | | | | | | | | |
| 01/01 | Minnesota | | | | | | | | | | | |
| 01/08 | Detroit | | | | | | | | | | | |
| | TOTALS | 16 / 21 | 2/7 | 6 / 13 | 3/6 | 2/7 | 2/11 | 3/11 | 2/7 | 5/11 | 3/32 | 44 / 126 |
| | | 76.2% | 28.6% | 46.2% | 50.0% | 28.6% | 18.2% | 27.3% | 28.6% | 45.5% | 9.4% | 34.9% |
| | | 3RD & 1 | RD & 1-3: 24 / 41 = 58.5% | | | 4-6: 7 / 24 = | 29.2% | 3RI |) & 7-10+: 1 | 3 / 61 = 21 | .3% | |

FOURTH-DOWN EFFICIENCY

| | | | | 2022 R | EGULAR SI | EASON FOU | RTH-DOW | N EFFICIEN | CY | | | | |
|-------|-----------------|---------|---------|---------|-----------|-----------|---------|------------|---------|---------|---------|----------|-------|
| | | | | PAC | | | | | | OPPC | | | |
| Date | Opponent | 4th & 1 | 4th & 2 | 4th & 3 | 4th & 4 | 4th & 5+ | Total | 4th & 1 | 4th & 2 | 4th & 3 | 4th & 4 | 4th & 5+ | Total |
| 09/11 | at Minnesota | 0/2 | 0/0 | 0/0 | 0/0 | 0/0 | 0/2 | 1/1 | 0/0 | 0/0 | 0/0 | 0/0 | 1/1 |
| 09/18 | Chicago | 0/0 | 0/0 | 0/0 | 0/0 | 0/0 | 0/0 | 0/1 | 0/0 | 0/0 | 0/0 | 0/0 | 0/1 |
| 09/25 | at Tampa Bay | 0/0 | 0/0 | 0/0 | 0/0 | 0/0 | 0/0 | 1/1 | 0/0 | 0/0 | 0/0 | 0/0 | 1/1 |
| 10/02 | New England | 1/1 | 0/0 | 0/0 | 0/0 | 0/0 | 1/1 | 0/0 | 0/0 | 0/0 | 0/0 | 0/0 | 0/0 |
| 10/09 | N.Y. Giants | 0/1 | 0/0 | 0/0 | 0/0 | 0/0 | 0/1 | 0/0 | 0/0 | 0/0 | 0/0 | 0/1 | 0/1 |
| 10/16 | N.Y. Jets | 1/1 | 0/1 | 0/1 | 0/0 | 0/1 | 1/4 | 0/0 | 0/0 | 0/0 | 0/0 | 0/0 | 0/0 |
| 10/23 | at Washington | 0/1 | 0/0 | 0/0 | 0/0 | 0/0 | 0/1 | 0/0 | 0/0 | 0/0 | 0/0 | 0/0 | 0/0 |
| 10/30 | at Buffalo | 0/1 | 0/0 | 0/1 | 0/0 | 0/0 | 0/2 | 0/0 | 0/0 | 0/0 | 0/0 | 0/0 | 0/0 |
| 11/06 | at Detroit | 0/1 | 1/1 | 0/1 | 0/0 | 0/1 | 1/4 | 0/1 | 0/0 | 0/1 | 0/0 | 0/0 | 0/2 |
| 11/13 | Dallas | 0/0 | 0/0 | 0/0 | 0/0 | 1/1 | 1/1 | 2/2 | 0/0 | 0/1 | 0/0 | 0/0 | 2/3 |
| 11/17 | Tennessee | 0/1 | 0/0 | 0/1 | 0/0 | 0/0 | 0/2 | 1/2 | 0/0 | 0/0 | 0/0 | 0/0 | 1/2 |
| 11/27 | at Philadelphia | | | | | | | | | | | | |
| 12/04 | at Chicago | | | | | | | | | | | | |
| 12/19 | L.A. Rams | | | | | | | | | | | | |
| 12/25 | at Miami | | | | | | | | | | | | |
| 01/01 | Minnesota | | | | | | | | | | | | |
| 01/08 | Detroit | | | | | | | | | | | | |
| | TOTALS | 2/9 | 1/2 | 0/4 | 0 / 0 | 1/3 | 4 / 18 | 5/8 | 0 / 0 | 0/2 | 0 / 0 | 0/1 | 5/11 |
| | | 22.2% | 50.0% | 0.0% | 0.0% | 33.3% | 22.2% | 62.5% | 0.0% | 0.0% | 0.0% | 0.0% | 45.5% |

| | | INSIDE THE 20 | |
|-------|-----------------|--|---|
| DATE | OPPONENT | OFFENSE | DEFENSE |
| 09/11 | at Minnesota | Downs TD - Run Downs | TD - Pass FG - 28 yards FG - 29 yards |
| 09/18 | Chicago | FG - 40 yards TD - Run TD - Pass TD - Pass FG - 28 yards | TD - Run Downs |
| 09/25 | at Tampa Bay | TD - Pass TD - Pass Fumble | TD - Pass |
| 10/02 | New England | TD - Run TD - Pass TD - Pass FG - 31 yards | FG - 37 yards TD - Run |
| 10/09 | N.Y. Giants | TD - Pass TD - Pass Downs | TD - Run FG - 37 yards TD - Run TD - Run |
| 10/16 | N.Y. Jets | FG - 29 yards | FG - 32 yards FG - 23 yards |
| 10/23 | at Washington | TD - Pass | FG - 22 yards TD - Pass FG - 31 yards FG - 19 yards |
| 10/30 | at Buffalo | TD - Pass FG - 38 yards | TD - Pass TD - Run FG - 38 yards Interception |
| 11/06 | at Detroit | Interception Interception FG - 25 yards Downs | Downs TD - Pass TD - Pass |
| 11/13 | Dallas | TD - Run TD - Pass FG - 28 yards | TD - Pass Interception TD - Pass TD - Run |
| 11/17 | Tennessee | TD - Pass FG - 39 yards TD - Pass | TD - Pass Downs TD - Run TD - Pass TD - Pass End of Game |
| 11/27 | at Philadelphia | | |
| 12/04 | at Chicago | | |
| 12/19 | L.A. Rams | | |
| 12/25 | at Miami | | |
| 01/01 | Minnesota | | |
| 01/08 | Detroit | | |

| | OFFENSE | DEFENSE |
|---------------------|---------|---------|
| Inside the 20 | 32 | 35 |
| Scores | 25 | 29 |
| Touchdowns | 17 | 19 |
| Field Goals | 8 | 10 |
| Total Points in 20 | 143 | 162 |
| Fumbles | 1 | 0 |
| Interceptions | 2 | 2 |
| Missed Field Goals | 0 | 0 |
| Lost on Downs | 4 | 3 |
| End of Half/Game | 0 | 1 |
| TDs Outside | 6 | 7 |
| Red-Zone Percentage | 53.1 | 54.3 |

GOAL-TO-GO SITUATIONS

| DATE | OPPONENT | OFFENSE | DEFENSE |
|-------|-----------------|------------------------------------|--|
| 09/11 | at Minnesota | Lost on Downs | Field Goal - 29 yards |
| 09/18 | Chicago | NONE | Lost on Downs |
| 09/25 | at Tampa Bay | TD - Pass Fumble | TD - Pass |
| 10/02 | New England | NONE | TD - Run |
| 10/09 | N.Y. Giants | TD - Pass | TD - Run TD - Run TD - Run |
| 10/16 | N.Y. Jets | NONE | Field Goal - 23 yards |
| 10/23 | at Washington | TD - Pass | Field Goal - 22 yards Field Goal - 19 yards |
| 10/30 | at Buffalo | NONE | TD - Pass Interception |
| 11/06 | at Detroit | Interception Interception | TD - Pass TD - Pass |
| 11/13 | Dallas | TD - Pass Field Goal - 28 yards | TD - Pass Interception TD - Pass |
| 11/17 | Tennessee | TD - Pass | TD - Run TD - Pass End of Game |
| 11/27 | at Philadelphia | | |
| 12/04 | at Chicago | | |
| 12/19 | L.A. Rams | | |
| 12/25 | at Miami | | |
| 01/01 | Minnesota | | |
| 01/08 | Detroit | | |

| | OFFENSE | DEFENSE |
|--------------------------|---------|---------|
| Goal-To-Go Situations | 10 | 20 |
| Scores | 6 | 16 |
| Touchdowns | 5 | 12 |
| Field Goals | 1 | 4 |
| Total Points | 39 | 95 |
| Fumbles | 1 | 0 |
| Interceptions | 2 | 2 |
| Missed Field Goals | 0 | 0 |
| Missed Field Goals (G2G) | 0 | 0 |
| Lost on Downs | 1 | 1 |
| End of Half/Game | 0 | 1 |
| Goal-to-Go Percentage | 50.0 | 60.0 |

BIG PLAYS OF 20+ YARDS

| OPPONENT at Minnesota | 2 2 2 | PACKERS PLAYER Aaron Rodgers -> Robert Tonyan | HUN | PASS 23 | DOWN | | Q1R | OPP. PLAYER | HUN | PASS | DOWN 3-5-MIN 39 | RESULT |
|--------------------------|---|---|---|---|--|---|--|--|--|--|--|--------------------------------|
| at Minnesota | | | | | | | | | | | | |
| | 2 | | | 23 | 1-10-GB 20 2-7-GB 46 | Downs Downs | 1 | Kirk Cousins -> Justin Jefferson Kirk Cousins -> Justin Jefferson | | 20 22 | 3-5-MIN 39 2-5-GB 36 | TD TD |
| | 3 | Aaron Rodgers -> Aaron Jones Aaron Jones run | 29 | 22 | 2-7-GB 46 2-6-GB 29 | TD | 1 2 | Kirk Cousins -> Justin Jefferson | | 22 64 | 2-5-GB 36 1-10-MIN 23 | FG |
| | 4 | Aaron Jones run Aaron Rodgers -> Romeo Doubs | 29 | 23 | 2-6-68 29 2-19-68 22 | Punt | 2 | Kirk Cousins -> Justin Jetterson | | 54 36t | 1-10-MIN 23 1-10-GB 36 | TD |
| | 4 | Jordan Love -> Christian Watson | | 23 | 2-19-GB 22 2-10-GB 48 | Game | 4 | Kirk Cousins -> Justin Jenerson Kirk Cousins -> Adam Thielen | | 22 | 1-10-GB 36 | FG |
| | | Jordan Love -> Ginstian Watson | | 23 | 2-10-00 40 | Game | 4 | Kirk Cousins -> Justin Jefferson | | 22 | 3-7-MIN 41 | FG |
| | | | | | | | · · | | | | | |
| Chicago | 1 | Aaron Rodgers -> Sammy Watkins | | 24 | 1-10-CHI 38 | TD | 1 | Justin Fields -> Equanimeous St. Brown | | 30 | 2-10-CHI 45 | TD |
| | 2 | Aaron Rodgers -> Romeo Doubs | | 20 | 2-28-CHI 42 | TD | 4 | David Montgomery run | 28 | | 2-20-CHI 25 | Downs |
| | 2 | Aaron Rodgers -> Randall Cobb | | 20 | 2-7-CHI 34 | TD | 4 | Khalil Herbert run | 27 | | 1-10-GB 47 | Downs |
| | | | 36 | | | | | | | | | |
| | | | | | | | | | | | | |
| at Tampa Bay | | | | | | | | | | 2.4 | | FG |
| | | | | | | | 4 | Tom Brady -> Jaelon Darden | | 25 | 1-10-TB 25 | Punt |
| | | | | | | | | | | | | |
| | - | | | | | | | | | | | |
| New England | 1 | | | 24 | | | | | | | | FG |
| | 1 | | 20 | | | | - | | | | | TD |
| | | | | | | | 4 | Bailey Zappe -> Nelson Agholor | | 21 | 2-8-GB 30 | TD |
| | - | | | | | | | | | | | |
| | | | | | | | | | | | | |
| | | | | | | | | | | | | |
| N.Y. Giants | | | | | | | | | | 26 | | FG |
| | | | | | | | | | 40 | | | TD |
| | 2 | Aaron Rodgers -> Randall Cobb | | 20 | 1-10-NYG 49 | FG | 4 | Daniel Jones -> Saquon Barkley | | 41 | 2-10-NYG 40 | TD |
| N.Y. Jets | 1 | Aaron Rodgers -> Allen Lazard | | 35 | 3-7-GB 30 | Miss FG | 3 | Zach Wilson -> Corey Davis | | 41 | 1-10-NYJ 39 | TD |
| | 3 | Aaron Rodgers -> Allen Lazard | | 25t | 1-10-NYJ 25 | TD | 3 | Braxton Berrios run | 20t | | 1-10-GB 20 | TD |
| | | | | | | | 4 | | | | 1-10-GB 34 | TD |
| | | | | | | | 4 | Michael Carter run | | | 1-10-GB 38 | FG |
| at Washington | 4 | Aaron Rodgers -> Aaron Jones | | 21t | 1-10-WAS 21 | TD | 2 | Antonio Gibson run | 20 | | 2-10-WAS 30 | TD |
| | 4 | Aaron Rodgers -> Sammy Watkins | | 28 | 1-10-GB 18 | Game | 2 | Brian Robinson Jr. run | 24 | | 1-10-GB 35 | TD |
| | | | | | | | 3 | Taylor Heinicke -> Terry McLaurin | | 37t | 1-10-GB 37 | TD |
| | | | | | | | 4 | Taylor Heinicke -> Curtis Samuel | | 26 | 3-8-WAS 39 | FG |
| at Buffalo | 3 | Aaron Jones run | 32 | | 1-5-GB 13 | FG | 1 | Devin Singletary run | 30 | | 1-10-GB 47 | TD |
| | 3 | AJ Dillon run | 27 | | 2-10-BUF 44 | FG | 1 | Josh Allen run | 20 | | 3-14-GB 21 | TD |
| | 4 | Aaron Rodgers -> Romeo Doubs | | 26 | 1-10-GB 26 | TD | 2 | Josh Allen -> Stefon Diggs | | 26t | 2-1-GB 26 | TD |
| | 4 | Aaron Rodgers -> Samori Toure | | 37t | 2-10-BUF 37 | TD | 2 | Josh Allen -> Stefon Diggs | | 53 | 1-10-BUF 20 | FG |
| | 4 | Aaron Rodgers -> Amari Rodgers | | 22 | 3-5-GB 41 | Miss FG | 3 | Josh Allen -> Gabe Davis | | 29 | 2-10-BUF 35 | FG |
| | | | | | | | 4 | Josh Allen -> James Cook | | 41 | 2-14-GB 48 | INT |
| at Detroit | 1 | Aaron Rodgers -> Allen Lazard | | 47 | 3-10-DET 48 | INT | 1 | Jared Goff -> D'Andre Swift | | 20 | 1-10-GB 36 | Downs |
| | 2 | Aaron Rodgers -> Josiah Deguara | | 25 | 2-3-GB 19 | Downs | 3 | Jared Goff -> Amon-Ra St. Brown | | 25 | 3-6-GB 41 | TD |
| | 3 | Aaron Rodgers -> Allen Lazard | | 20t | 2-3-DET 20 | TD | | | | | | |
| | 4 | Aaron Rodgers -> Samori Toure | | 32 | 4-2-DET 49 | Downs | | | | | | |
| Dallas | 2 | Aaron Rodgers -> Christian Watson | | 58t | 3-1-GB 42 | TD | 1 | Dak Prescott -> CeeDee Lamb | | 21 | 1-10-DAL 39 | TD |
| | 3 | Aaron Rodgers -> Sammy Watkins | | 23 | 2-22-GB 29 | Punt | 2 | Dak Prescott -> Michael Gallup | | 23 | 3-1-GB 28 | TD |
| | 4 | Aaron Rodgers -> Christian Watson | | 39t | 4-7-DAL 39 | TD | 3 | Dak Prescott -> CeeDee Lamb | | 30 | 2-8-GB 43 | TD |
| | 4 | Aaron Jones run | 30 | | 2-6-DAL 48 | TD | 3 | Dak Prescott -> CeeDee Lamb | | 35t | 1-10-GB 35 | TD |
| | 5 | Aaron Rodgers -> Allen Lazard | | 36 | 3-1-GB 44 | FG | | | | | | |
| Tennessee | 1 | Aaron Rodgers -> Randall Cobb | | 24 | 2-9-GB 36 | TD | 1 | Ryan Tannehill -> Treylon Burks | | 43 | 3-7-TEN 20 | TD |
| | 3 | Aaron Rodgers -> Randall Cobb | | 28 | 2-7-GB 34 | TD | 3 | | | 31 | 2-7-TEN 12 | TD |
| | 3 | Aaron Rodgers -> Allen Lazard | | 23 | 3-3-TEN 31 | TD | 3 | Ryan Tannehill -> Derrick Henry | | 42 | 2-4-TEN 49 | TD |
| | | - | | | | | 3 | Ryan Tannehill -> Robert Woods | | 32 | 2-7-TEN 40 | TD |
| | | | | | | | 4 | Ryan Tannehill -> Treylon Burks | | 51 | 1-10-TEN 44 | Game |
| at Philadelphia | | | | | | | | - | | | | |
| | | - | | | | | - | | | | | |
| | | | | | | | - | | | | | |
| | | | | | | | - | | | | | |
| at Miami | | | | | | | | | | | | |
| Minnesota | | - | | | | | | - | | | | |
| Detroit | | - | | | | | | - | | | | |
| | at Washington at Buffalo at Detroit Dallas Tennessee at Philadelphia at Chicago L.A. Rams at Miami Minnesota | 2 2 3 4 1 5 1 1 3 3 4 5 7 1 2 1 1 2 1 1 2 1 1 2 1 1 2 1 1 2 1 1 2 1 1 2 1 1 2 1 1 2 1 1 2 1 1 2 1 1 2 1 1 2 1 | 4 Azon Rodgers -> Sammy Wakins at Tampa Big 1 Azon Rodgers -> Romes Doubs 2 Azon Rodgers -> Romes Doubs 2 Azon Rodgers -> Romes Doubs 1 Azon Rodgers -> Alen Lazard 1 Azon Rodgers -> Alen Lazard 1 Azon Rodgers -> Romes Doubs 2 Azon Rodgers -> Alen Lazard 1 Azon Rodgers -> Romes Doubs 2 Azon Rodgers -> Romes Doubs 3 Azon Rodgers -> Romes Doubs 1 Azon Rodgers -> Romes Doubs 2 Azon Rodgers -> Romes Doubs 1 Azon Rodgers -> Romes Doubs 2 Azon Rodgers -> Romes Doubs 3 Azon Rodgers -> Romes Doubs 4 Azon Rodgers -> Romes Doubs 5 Azon Rodgers -> Romes Doubs 6 Azon Rodgers -> Alen Lazard 7 Azon Rodgers -> Alen Lazard 8 Azon Rodgers -> Alen Lazard 9 Azon Rodgers -> Alen Lazard 1 Azon Rodgers -> Alen Lazard 2 Azon Rodgers -> Alen Lazard 3 Azon Rodgers -> Alen Lazard 4 Azon Rodgers -> Alen Lazard 5 Azon Rodgers -> Alen Lazard 6 Azon Rodgers -> Alen Lazard 7 <td< td=""><td>4 Arron Rodgers > Sammy Walkins at Tampa Bay 1 Arron Rodgers > Rome Duobs 2 Arron Rodgers > Shandal Cobb 1 Arron Rodgers > Allen Laard 1 Arron Rodgers > Allen Laard 3 Arron Rodgers > Allen Laard 1 Arron Rodgers > Allen Laard 3 Arron Rodgers > Allen Laard 1 Arron Rodgers > Rome Doubs 2 Arron Rodgers > Rome Doubs 1 Arron Rodgers > Allen Laard 3 Arron Rodgers > Allen Laard 4 Arron Rodgers > Saman' Laard 3 Arron Rodgers > Saman' Laard 4 Arron Rodgers > Samon' Doubs 5 Arron Rodgers > Samon' Torron 2 Arron Rodgers > Samon' Torron 3 Arron Rodgers > Samon' Torron 3 Arron Rodgers > Samon' Torron</td><td>4 Aaron Rodgers -> Sammy Walkins 5 at Tampa Bay 1 Aaron Rodgers -> Romeo Doots 21 at Aaron Rodgers -> Romeo Doots 21 Aaron Rodgers -> Romeo Doots 21 Aaron Rodgers -> Romea Doots 21 Aaron Rodgers -> Alent Lazard 24 1 Aaron Rodgers -> Alent Lazard 24 1 Aaron Rodgers -> Alent Lazard 21 2 Aaron Rodgers -> Alent Lazard 21 3 Aaron Rodgers -> Alent Lazard 22 3 Aaron Rodgers -> Romeal Doots 22 1 Aaron Rodgers -> Romeal Doots 22 2 Aaron Rodgers -> Romeal Doots 22 3 Aaron Rodgers -> Romeal Doots 22 3 Aaron Rodgers -> Sammi Walkins 22 4 Aaron Rodgers -> Sammy Walkins 22 4 Aaron Rodgers -> Sammy Walkins 22 4 Aaron Rodgers -> Sammy Walkins 22 4 Aaron Rodgers -> Aaron Andees 21 4 Aaron Rodgers -> Aaron Andees 21<td>4 Aaron Rodgers > Sammy Walkins 55 211-612 at Tampa Buy 1 Aaron Rodgers > Romeo Doots 21 22-6832 a Aaron Rodgers > Allen Lazard 24 1-10-6832 1 Aaron Rodgers > Allen Lazard 24 1-10-6825 1 Aaron Rodgers > Allen Lazard 24 1-10-6825 1 Aaron Rodgers > Allen Lazard 20 2-4-6832 New England 1 Aaron Rodgers > Allen Lazard 20 2-9-6825 3 Aaron Rodgers > Allen Lazard 20 2-9-6825 5 Aaron Rodgers > Allen Lazard 20 2-9-6825 5 Aaron Rodgers > Allen Lazard 20 2-9-6825 6 Aaron Rodgers > Allen Lazard 20 2-9-6825 7 Aaron Rodgers > Allen Lazard 20 2-9-6825 8 Aaron Rodgers > Allen Lazard 20 1-10-W7649 1 Aaron Rodgers > Allen Lazard 21 3-8-6826 1 Aaron Rodgers > Allen Lazard 21 25 2 Aaron Rodgers > Allen Lazard 21 1-10-W7649 1 Aaron Rodgers > Allen Lazard 21 1-10-W7649 1 Aaron Rodgers > Allen Lazard 21 1-10-W7649 1</td><td>4 Arron Rodgers > Sammy Watkins 55 211-063 12 FG at Tampa Bay 1 Arron Rodgers > Romio Doubs 21 22-684 6 TD 2 Arron Rodgers > Romio Doubs 40 1-10-063 8 FUM 2 Arron Rodgers > Romio Doubs 40 1-10-68 25 FUM 1 Arron Rodgers > Allen Lazard 24 2-4-68 22 FUM 1 Arron Rodgers > Allen Lazard 28 2-3-10-83 19 TD 3 Arron Rodgers > Rohati Corba 28 2-3-10-83 19 TD 3 Arron Rodgers > Rohati Corba 22 2-6-684 4 TD 5 Arron Rodgers > Rohati Corba 23 3-4-68 25 Fun 1 Arron Rodgers > Rohati Corba 23 3-4-68 25 Fun 1 Arron Rodgers > Romaio Doubs 20 1-10-W149 FG 1 Arron Rodgers > Allen Lazard 28 1-10-W149 FG 4 Arron Rodgers > Allen Lazard 28 1-10-W149 FG 3</td><td>4Amm Rodgers > Sammy Watkins5521-10-31276at Tanga Bay1Arren Rodgers > Rome Doubs-23-176 297772Amm Rodgers > Randal Cobo-0-01-10-632FUM11Amm Rodgers > Allen Lazard-224-682 2FUM11Amm Rodgers > Allen Lazard-223-166 29FUM11Amm Rodgers > Robet Tonya-223-166 29FUM13Amm Rodgers > Robet Tonya-224-66 24711Amm Rodgers > Robet Tonya-224-66 447012Amm Rodgers > Robet Tonya-224-66 447011Amm Rodgers > Robet Tonya-224-66 447011Amm Rodgers > Robet Tonya-224-66 447011Amm Rodgers > Robet Tonya-224-66 447012Amm Rodgers > Robet Tonya-224-66 447011Amm Rodgers > Robet Tonya-224-66 447012Amm Rodgers > Robet Tonya-21010113Amm Rodgers > Rome Doubs-21010114Amm Rodgers > Rome Doubs-21010114Amm Rodgers > Rome Doubs-21010114Amm Rodgers > Rome Doubs</td><td>4Aron Rodgers > Sammy Walkins552-1.12-676at Tanpa Mage1Aron Rodgers > Romo Douls-212-6.94104Tom Bridys > Breahad Periman2Aron Rodgers > Romo Douls-23-17-22104Tom Bridys > Jackin Darden8Aron Rodgers > Alken Laard-22-6-633FM18Balley Zapes > Default Parker1Aron Rodgers > Alken Laard-22-6-623FM48Balley Zapes > Default Parker3Aron Rodgers > Alken Laard-22-6-623FM48Balley Zapes > Default Parker3Aron Rodgers > Rotent Terpan-22-6-624FM48Balley Zapes > Default Parker4Aron Rodgers > Rotent Terpan-22-6-624FM10Darial Lones > Darian Rodger7Aron Rodgers > Rotent Doubs-22-6-624FM10Darial Lones > Darian Barky8Aron Rodgers > Rotent Doubs-22-6-684FM2Saqon Barky9Aron Rodgers > Rotent Doubs-22-6-684FM2Saqon Barky14Aron Rodgers > Rotent Doubs-22-6-684FM2Saqon Barky15Aron Rodgers > Rotent Doubs-21-10-4704G1Darial Lones > Saqon Barky14Aron Rodgers > Alken Laard-21-10-4704G1Michael Satter14Aron Rodgers > Alken Laard-21-10-4704G1</td><td>4Area Rodgers > Samay Watkins5222241Immediate11Immediate11</td><td>4 Anon Rodgen > Summy Waters 5 2 1 6 F</td><td>af Aram Radgers Samany Watkins </td></td></td<> | 4 Arron Rodgers > Sammy Walkins at Tampa Bay 1 Arron Rodgers > Rome Duobs 2 Arron Rodgers > Shandal Cobb 1 Arron Rodgers > Allen Laard 1 Arron Rodgers > Allen Laard 3 Arron Rodgers > Allen Laard 1 Arron Rodgers > Allen Laard 3 Arron Rodgers > Allen Laard 1 Arron Rodgers > Rome Doubs 2 Arron Rodgers > Rome Doubs 1 Arron Rodgers > Allen Laard 3 Arron Rodgers > Allen Laard 4 Arron Rodgers > Saman' Laard 3 Arron Rodgers > Saman' Laard 4 Arron Rodgers > Samon' Doubs 5 Arron Rodgers > Samon' Torron 2 Arron Rodgers > Samon' Torron 3 Arron Rodgers > Samon' Torron 3 Arron Rodgers > Samon' Torron | 4 Aaron Rodgers -> Sammy Walkins 5 at Tampa Bay 1 Aaron Rodgers -> Romeo Doots 21 at Aaron Rodgers -> Romeo Doots 21 Aaron Rodgers -> Romeo Doots 21 Aaron Rodgers -> Romea Doots 21 Aaron Rodgers -> Alent Lazard 24 1 Aaron Rodgers -> Alent Lazard 24 1 Aaron Rodgers -> Alent Lazard 21 2 Aaron Rodgers -> Alent Lazard 21 3 Aaron Rodgers -> Alent Lazard 22 3 Aaron Rodgers -> Romeal Doots 22 1 Aaron Rodgers -> Romeal Doots 22 2 Aaron Rodgers -> Romeal Doots 22 3 Aaron Rodgers -> Romeal Doots 22 3 Aaron Rodgers -> Sammi Walkins 22 4 Aaron Rodgers -> Sammy Walkins 22 4 Aaron Rodgers -> Sammy Walkins 22 4 Aaron Rodgers -> Sammy Walkins 22 4 Aaron Rodgers -> Aaron Andees 21 4 Aaron Rodgers -> Aaron Andees 21 <td>4 Aaron Rodgers > Sammy Walkins 55 211-612 at Tampa Buy 1 Aaron Rodgers > Romeo Doots 21 22-6832 a Aaron Rodgers > Allen Lazard 24 1-10-6832 1 Aaron Rodgers > Allen Lazard 24 1-10-6825 1 Aaron Rodgers > Allen Lazard 24 1-10-6825 1 Aaron Rodgers > Allen Lazard 20 2-4-6832 New England 1 Aaron Rodgers > Allen Lazard 20 2-9-6825 3 Aaron Rodgers > Allen Lazard 20 2-9-6825 5 Aaron Rodgers > Allen Lazard 20 2-9-6825 5 Aaron Rodgers > Allen Lazard 20 2-9-6825 6 Aaron Rodgers > Allen Lazard 20 2-9-6825 7 Aaron Rodgers > Allen Lazard 20 2-9-6825 8 Aaron Rodgers > Allen Lazard 20 1-10-W7649 1 Aaron Rodgers > Allen Lazard 21 3-8-6826 1 Aaron Rodgers > Allen Lazard 21 25 2 Aaron Rodgers > Allen Lazard 21 1-10-W7649 1 Aaron Rodgers > Allen Lazard 21 1-10-W7649 1 Aaron Rodgers > Allen Lazard 21 1-10-W7649 1</td> <td>4 Arron Rodgers > Sammy Watkins 55 211-063 12 FG at Tampa Bay 1 Arron Rodgers > Romio Doubs 21 22-684 6 TD 2 Arron Rodgers > Romio Doubs 40 1-10-063 8 FUM 2 Arron Rodgers > Romio Doubs 40 1-10-68 25 FUM 1 Arron Rodgers > Allen Lazard 24 2-4-68 22 FUM 1 Arron Rodgers > Allen Lazard 28 2-3-10-83 19 TD 3 Arron Rodgers > Rohati Corba 28 2-3-10-83 19 TD 3 Arron Rodgers > Rohati Corba 22 2-6-684 4 TD 5 Arron Rodgers > Rohati Corba 23 3-4-68 25 Fun 1 Arron Rodgers > Rohati Corba 23 3-4-68 25 Fun 1 Arron Rodgers > Romaio Doubs 20 1-10-W149 FG 1 Arron Rodgers > Allen Lazard 28 1-10-W149 FG 4 Arron Rodgers > Allen Lazard 28 1-10-W149 FG 3</td> <td>4Amm Rodgers > Sammy Watkins5521-10-31276at Tanga Bay1Arren Rodgers > Rome Doubs-23-176 297772Amm Rodgers > Randal Cobo-0-01-10-632FUM11Amm Rodgers > Allen Lazard-224-682 2FUM11Amm Rodgers > Allen Lazard-223-166 29FUM11Amm Rodgers > Robet Tonya-223-166 29FUM13Amm Rodgers > Robet Tonya-224-66 24711Amm Rodgers > Robet Tonya-224-66 447012Amm Rodgers > Robet Tonya-224-66 447011Amm Rodgers > Robet Tonya-224-66 447011Amm Rodgers > Robet Tonya-224-66 447011Amm Rodgers > Robet Tonya-224-66 447012Amm Rodgers > Robet Tonya-224-66 447011Amm Rodgers > Robet Tonya-224-66 447012Amm Rodgers > Robet Tonya-21010113Amm Rodgers > Rome Doubs-21010114Amm Rodgers > Rome Doubs-21010114Amm Rodgers > Rome Doubs-21010114Amm Rodgers > Rome Doubs</td> <td>4Aron Rodgers > Sammy Walkins552-1.12-676at Tanpa Mage1Aron Rodgers > Romo Douls-212-6.94104Tom Bridys > Breahad Periman2Aron Rodgers > Romo Douls-23-17-22104Tom Bridys > Jackin Darden8Aron Rodgers > Alken Laard-22-6-633FM18Balley Zapes > Default Parker1Aron Rodgers > Alken Laard-22-6-623FM48Balley Zapes > Default Parker3Aron Rodgers > Alken Laard-22-6-623FM48Balley Zapes > Default Parker3Aron Rodgers > Rotent Terpan-22-6-624FM48Balley Zapes > Default Parker4Aron Rodgers > Rotent Terpan-22-6-624FM10Darial Lones > Darian Rodger7Aron Rodgers > Rotent Doubs-22-6-624FM10Darial Lones > Darian Barky8Aron Rodgers > Rotent Doubs-22-6-684FM2Saqon Barky9Aron Rodgers > Rotent Doubs-22-6-684FM2Saqon Barky14Aron Rodgers > Rotent Doubs-22-6-684FM2Saqon Barky15Aron Rodgers > Rotent Doubs-21-10-4704G1Darial Lones > Saqon Barky14Aron Rodgers > Alken Laard-21-10-4704G1Michael Satter14Aron Rodgers > Alken Laard-21-10-4704G1</td> <td>4Area Rodgers > Samay Watkins5222241Immediate11Immediate11</td> <td>4 Anon Rodgen > Summy Waters 5 2 1 6 F</td> <td>af Aram Radgers Samany Watkins </td> | 4 Aaron Rodgers > Sammy Walkins 55 211-612 at Tampa Buy 1 Aaron Rodgers > Romeo Doots 21 22-6832 a Aaron Rodgers > Allen Lazard 24 1-10-6832 1 Aaron Rodgers > Allen Lazard 24 1-10-6825 1 Aaron Rodgers > Allen Lazard 24 1-10-6825 1 Aaron Rodgers > Allen Lazard 20 2-4-6832 New England 1 Aaron Rodgers > Allen Lazard 20 2-9-6825 3 Aaron Rodgers > Allen Lazard 20 2-9-6825 5 Aaron Rodgers > Allen Lazard 20 2-9-6825 5 Aaron Rodgers > Allen Lazard 20 2-9-6825 6 Aaron Rodgers > Allen Lazard 20 2-9-6825 7 Aaron Rodgers > Allen Lazard 20 2-9-6825 8 Aaron Rodgers > Allen Lazard 20 1-10-W7649 1 Aaron Rodgers > Allen Lazard 21 3-8-6826 1 Aaron Rodgers > Allen Lazard 21 25 2 Aaron Rodgers > Allen Lazard 21 1-10-W7649 1 Aaron Rodgers > Allen Lazard 21 1-10-W7649 1 Aaron Rodgers > Allen Lazard 21 1-10-W7649 1 | 4 Arron Rodgers > Sammy Watkins 55 211-063 12 FG at Tampa Bay 1 Arron Rodgers > Romio Doubs 21 22-684 6 TD 2 Arron Rodgers > Romio Doubs 40 1-10-063 8 FUM 2 Arron Rodgers > Romio Doubs 40 1-10-68 25 FUM 1 Arron Rodgers > Allen Lazard 24 2-4-68 22 FUM 1 Arron Rodgers > Allen Lazard 28 2-3-10-83 19 TD 3 Arron Rodgers > Rohati Corba 28 2-3-10-83 19 TD 3 Arron Rodgers > Rohati Corba 22 2-6-684 4 TD 5 Arron Rodgers > Rohati Corba 23 3-4-68 25 Fun 1 Arron Rodgers > Rohati Corba 23 3-4-68 25 Fun 1 Arron Rodgers > Romaio Doubs 20 1-10-W149 FG 1 Arron Rodgers > Allen Lazard 28 1-10-W149 FG 4 Arron Rodgers > Allen Lazard 28 1-10-W149 FG 3 | 4Amm Rodgers > Sammy Watkins5521-10-31276at Tanga Bay1Arren Rodgers > Rome Doubs-23-176 297772Amm Rodgers > Randal Cobo-0-01-10-632FUM11Amm Rodgers > Allen Lazard-224-682 2FUM11Amm Rodgers > Allen Lazard-223-166 29FUM11Amm Rodgers > Robet Tonya-223-166 29FUM13Amm Rodgers > Robet Tonya-224-66 24711Amm Rodgers > Robet Tonya-224-66 447012Amm Rodgers > Robet Tonya-224-66 447011Amm Rodgers > Robet Tonya-224-66 447011Amm Rodgers > Robet Tonya-224-66 447011Amm Rodgers > Robet Tonya-224-66 447012Amm Rodgers > Robet Tonya-224-66 447011Amm Rodgers > Robet Tonya-224-66 447012Amm Rodgers > Robet Tonya-21010113Amm Rodgers > Rome Doubs-21010114Amm Rodgers > Rome Doubs-21010114Amm Rodgers > Rome Doubs-21010114Amm Rodgers > Rome Doubs | 4Aron Rodgers > Sammy Walkins552-1.12-676at Tanpa Mage1Aron Rodgers > Romo Douls-212-6.94104Tom Bridys > Breahad Periman2Aron Rodgers > Romo Douls-23-17-22104Tom Bridys > Jackin Darden8Aron Rodgers > Alken Laard-22-6-633FM18Balley Zapes > Default Parker1Aron Rodgers > Alken Laard-22-6-623FM48Balley Zapes > Default Parker3Aron Rodgers > Alken Laard-22-6-623FM48Balley Zapes > Default Parker3Aron Rodgers > Rotent Terpan-22-6-624FM48Balley Zapes > Default Parker4Aron Rodgers > Rotent Terpan-22-6-624FM10Darial Lones > Darian Rodger7Aron Rodgers > Rotent Doubs-22-6-624FM10Darial Lones > Darian Barky8Aron Rodgers > Rotent Doubs-22-6-684FM2Saqon Barky9Aron Rodgers > Rotent Doubs-22-6-684FM2Saqon Barky14Aron Rodgers > Rotent Doubs-22-6-684FM2Saqon Barky15Aron Rodgers > Rotent Doubs-21-10-4704G1Darial Lones > Saqon Barky14Aron Rodgers > Alken Laard-21-10-4704G1Michael Satter14Aron Rodgers > Alken Laard-21-10-4704G1 | 4Area Rodgers > Samay Watkins5222241Immediate11Immediate11 | 4 Anon Rodgen > Summy Waters 5 2 1 6 F | af Aram Radgers Samany Watkins |

BIG PLAYS: RUSH 10+, RECEPTIONS 20+, RETURNS 30+

| | | RUSH | | | | RECEPTION | | | | RETURNS | | |
|-----------------------|----------|------------------|-----|--------------|----------|------------------|-----|---------|------|--------------------------|-----|------------|
| DATE OPPONENT | GAIN | PLAYER | QTR | RESULT | GAIN | PLAYER | QTR | | GAIN | PLAYER | QTR | RESULT |
| 09/11 at Minnesota | 10 | Aaron Jones | 1 | Punt | 23 | Robert Tonyan | 2' | Downs | | | | |
| | 14 | AJ Dillon | 3 | Fumble | 22 | Aaron Jones | 2' | Downs | | | | |
| | 29 | Aaron Jones | 3' | TD | 23 | Romeo Doubs | 4 | Punt | | | | |
| | 11 | AJ Dillon | 3' | TD | 25 | Christian Watson | 4 | Game | | | | |
| | 11 | Romeo Doubs | 3 | TD | | | | | | | | |
| 09/18 Chicago | 15t | Aaron Jones | 2 | TD | 24 | Sammy Watkins | 1 | TD | | | | |
| | 14 | Aaron Jones | 2 | TD | 20 | Romeo Doubs | 2 | TD | | | | |
| | 36 | Aaron Jones | 3' | Fumble | 20 | Randall Cobb | 2 | TD | | | | |
| | 11 | AJ Dillon | 3' | Fumble | 55 | Sammy Watkins | 4 | FG | | | | |
| | 18 | Aaron Jones | 4 | FG | | | | | | | | |
| 9/25 at Tampa Bay | 10 | Aaron Jones | 1 | TD | 21 | Romeo Doubs | 1 | TD | | | | |
| | | | | | 23 | Tyler Davis | 2 | тр | | | | |
| | | | | | 40 | Randall Cobb | 2 | Fumble | | | | |
| | | | | | 26 | Allen Lazard | 4 | Punt | | | | |
| 10/02 New England | 20 | Aaron Jones | 1 | Punt | 24 | Allen Lazard | 1 | Fumble | 34 | Amari Rodgers (KR) | 2 | Half |
| 0/02 NEW Eligidilu | 10 | Aaron Jones | 1' | TD | 32 | Allen Lazard | 3 | TD | 34 | Aman nougers (Kh) | 1 | |
| | 10 | Aaron Jones | 2 | TD | 20t | Robert Tonyan | 3 | TD | | | | |
| | 15t | Christian Watson | 2' | TD | 201 | Randall Cobb | 4 | TD | | | | |
| | 12 | Aaron Jones | 3' | TD | 24 | | 5 | FG | | | | |
| | 17 | | 3' | TD | 22 | Allen Lazard | 5 | ru | | | | |
| | | Aaron Jones | | TD | | | | | | | | |
| | 13 | AJ Dillon | 4 | | 05 | | | 50 | | | _ | |
| 0/09 N.Y. Giants | 11 | Aaron Jones | 2 | FG | 35 | Randall Cobb | 1 | FG | | | | |
| | 11 | AJ Dillon | 3 | Punt | 22 | Romeo Doubs | 1 | TD | | | | |
| | | | | | 20 | Randall Cobb | 2 | FG | | | | |
| 10/16 N.Y. Jets | 19 | AJ Dillon | 3 | Blocked Punt | 35 | Allen Lazard | 1 | Miss FG | 32 | Keisean Nixon (KR) | 3 | Blocked Pu |
| | | | | | 25t | Allen Lazard | 3 | TD | | | | |
| 10/23 at Washington | | | | | 21t | Aaron Jones | 4 | TD | 63t | De'Vondre Campbell (INT) | 2 | INT |
| | | | | | 28 | Sammy Watkins | 4 | Game | | | | |
| 10/30 at Buffalo | 13 | Aaron Jones | 2 | TD | 26 | Romeo Doubs | 4' | TD | | | | |
| | 11 | Aaron Jones | 2 | Punt | 37t | Samori Toure | 4' | TD | | | | |
| | 32 | Aaron Jones | 3' | FG | 22 | Amari Rodgers | 4 | Miss FG | | | | |
| | 11 | Aaron Jones | 3' | FG | | | | | | | | |
| | 27 | AJ Dillon | 3' | FG | | | | | | | | |
| | 11 | Aaron Rodgers | 4 | TD | | | | | | | | |
| 1/06 at Detroit | 16 | Aaron Rodgers | 1 | INT | 47 | Allen Lazard | 1 | INT | 33 | Keisean Nixon (KR) | 3 | Punt |
| | 18 | Aaron Rodgers | 4 | FG | 25 | Josiah Deguara | 2 | Downs | | | | |
| | | | | | 20t | Allen Lazard | 3 | тр | | | | |
| | | | | | 32 | Samori Toure | 4 | Downs | | | | |
| 1/13 Dallas | 17 | Aaron Jones | 1 | Punt | 58t | Christian Watson | 2 | TD | 34 | Rudy Ford (INT) | 2 | INT |
| n/ to Dallas | 12t | Aaron Jones | 2 | TD | 23 | Sammy Watkins | 3 | Punt | 34 | Rudy Ford (INT) | 2 | INT |
| | 17 | AJ Dillon | 4' | TD | 39t | Christian Watson | 4 | TD | 0. | nuuy roru (INT) | - | |
| | 30 | Aaron Jones | 4 | TD | 36 | Allen Lazard | 5 | FG | | | | |
| 1/17 Tennessee | 14 | Aaron Jones | 3 | FG | 24 | Randall Cobb | 1 | TD | 32 | Keisean Nixon (KR) | 3 | TD |
| 1/17 Tellilessee | 14 | Adron Jones | 3 | 10 | | | 3 | TD | 32 | Reisedii Nixuii (Rh) | 3 | 10 |
| | | | | | 28 23 | Randall Cobb | 3 | TD | | | | |
| | <u> </u> | | | | | Allen Lazard | - | | | | _ | |
| 11/27 at Philadelphia | | | | | | | | | | | | |
| 2/04 at Chicago | | | | | | | | | | | | |
| 2/19 L.A. Rams | | | | | | | | | | | | |
| 12/25 at Miami | | | | | | | | | | | | |
| 01/01 Minnesota | | | | | | | | | | | | |
| 01/08 Detroit | | | | | | | | | | | | |

- result within the same drive

BIG-YARDAGE GAMES

| | | 2022 REGULAR SEASON BIG-YARD | AGE GAMES | | | | |
|-------|-----------------|------------------------------|-----------|------|------|-----|----|
| | | 100-YARD PASS RECEIVE | RS | | | | |
| DATE | OPPONENT | PLAYER | REC. | YDS. | AVG. | LG | TD |
| 10/2 | vs. New England | Allen Lazard | 6 | 116 | 19.3 | 32 | 0 |
| 11/13 | vs. Dallas | Christian Watson | 4 | 107 | 26.8 | 58t | 3 |
| | | | | | | | |
| | | 100-YARD RUSHERS | | | | | |
| DATE | OPPONENT | PLAYER | ATT. | YDS. | AVG. | LG | TD |
| 9/18 | vs. Chicago | Aaron Jones | 15 | 132 | 8.8 | 36 | 1 |
| 10/2 | vs. New England | Aaron Jones | 16 | 110 | 6.9 | 20 | 0 |
| 10/30 | at Buffalo | Aaron Jones | 20 | 143 | 7.2 | 32 | 0 |
| 11/13 | vs. Dallas | Aaron Jones | 24 | 138 | 5.8 | 30 | 1 |

| | | 2022 OPPONENTS BIG-YARDAGE | GAMES | | | | |
|-------|---------------|----------------------------|-------|------|------|-----|----|
| | | 100-YARD PASS RECEIVER | 15 | | | | |
| DATE | OPPONENT | PLAYER | REC. | YDS. | AVG. | LG | TD |
| 9/11 | at Minnesota | Justin Jefferson | 9 | 184 | 20.4 | 64 | 2 |
| 10/30 | at Buffalo | Stefon Diggs | 6 | 108 | 18.0 | 53 | 1 |
| 11/13 | vs. Dallas | CeeDee Lamb | 11 | 150 | 13.6 | 35t | 2 |
| 11/17 | vs. Tennessee | Treylon Burks | 7 | 111 | 15.9 | 51 | 0 |

| | | 100-YARD RUSHERS | | | | | |
|-------|---------------|------------------|------|------|------|-----|----|
| DATE | OPPONENT | PLAYER | ATT. | YDS. | AVG. | LG | TD |
| 9/18 | vs. Chicago | David Montgomery | 15 | 122 | 8.1 | 28 | 0 |
| 10/16 | vs. N.Y. Jets | Breece Hall | 20 | 116 | 5.8 | 34t | 1 |
| 11/13 | vs. Dallas | Tony Pollard | 22 | 115 | 5.2 | 14 | 1 |
| | | | | | | | |

| | | 300-YARD PASSERS | | | | | |
|-------|---------------|------------------|------|------|-------|----|----|
| DATE | OPPONENT | PLAYER | ATT. | YDS. | COMP. | LG | TD |
| 11/17 | vs. Tennessee | Ryan Tannehill | 27 | 333 | 22 | 51 | 2 |

COMPLETIONS BY DISTANCE

| | | | | 2022 RE | GULAR SE | ASON | | | |
|-------|-----------------|-------------|------|---------|----------|--------|-------|-------|-------|
| DATE | OPPONENT | QUARTERBACK | LOSS | 0-9 | 10-19 | 20-29 | 30-39 | 40-49 | 50+ |
| 09/11 | at Minnesota | Love | | | 3 | 1 | | | |
| 09/11 | at withinsola | Rodgers | | 17 | 2 | 3 | | | |
| 09/18 | Chicago | Rodgers | 1 | 11 (2) | 3 | 3 | | | 1 |
| 09/25 | at Tampa Bay | Rodgers | 2 | 19 (2) | 2 | 3 | | 1 | |
| 10/02 | New England | Rodgers | | 10 | 6 (1) | 4 (1) | 1 | | |
| 10/09 | N.Y. Giants | Rodgers | 3 | 15 (2) | 4 | 2 | 1 | | |
| 10/16 | N.Y. Jets | Rodgers | | 18 | 6 | | 1 | 1 (1) | |
| 10/10 | N.T. JELS | Love | | 2 | | | | | |
| 10/23 | at Washington | Rodgers | 3 | 12 (1) | 6 | 2 (1) | | | |
| 10/30 | at Buffalo | Rodgers | | 12 | 4 (1) | 2 | 1 (1) | | |
| 11/06 | at Detroit | Rodgers | | 13 | 6 | 2 (1) | 1 | 1 | |
| 11/13 | Dallas | Rodgers | 1 | 7 (1) | 2 | 1 | 2 (1) | | 1 (1) |
| 11/17 | Tennessee | Rodgers | 1 | 13 (1) | 7 (1) | 3 | | | |
| 11/27 | at Philadelphia | | | | | | | | |
| 12/04 | at Chicago | | | | | | | | |
| 12/19 | L.A. Rams | | | | | | | | |
| 12/25 | at Miami | | | | | | | | |
| 01/01 | Minnesota | | | | | | | | |
| 01/08 | Detroit | | | | | | | | |
| ы | LAYER TOTALS | Love | | 2 | 3 | 1 | | | |
| PI | LATEN TUTALS | Rodgers | 11 | 147 (9) | 48 (3) | 25 (3) | 7 (2) | 3 (1) | 2 (1) |
| | | TEAM TOTALS | 11 | 149 (9) | 51 (3) | 26 (3) | 7 (2) | 3 (1) | 2 (1) |

WEEKLY INDIVIDUAL STATISTICAL LEADERS

| | | | | 2022 RE | GUL | AR SEASOI | I GF | REEN BAY PA | CKER | WEEK-BY- | WE | EK LEADERS (THR) | DUGH | WEEK 11) | | | | | |
|----------------------|---------------|-----------------------|-----|------------|-----|-----------------------|------|-------------|------|--|-----|------------------|------|--|-----|--|-----|-------------------------|----------|
| | | SCORING | 3 | PASSING YA | RDS | CARRIE | S | RUSHING Y | ARDS | RECEPTIO | NS | RECEIVING YAR | DS | TACKLES | | SOLO TACKLES | | SACKS | |
| DATE | OPPONENT | PLAYER | NO. | PLAYER | NO. | PLAYER | NO. | PLAYER | NO. | PLAYER I | NO. | PLAYER | NO. | PLAYER | NO. | PLAYER N | 0. | PLAYER | NO. |
| 09/11 | at Vikings | A. Dillon | 6 | A. Rodgers | 195 | A. Dillon | 10 | A. Jones | 49 | A. Dillon | 5 | A. Dillon | 46 | D. Campbell | 11 | Q. Walker | 7 | R. Gary | 1.0 |
| 09/18 | Bears | A. Jones | 12 | A. Rodgers | 234 | A. Dillon | 18 | A. Jones | | C. Watson R. Cobb A. Jones S. Watkins | 3 | S. Watkins | 93 | P. Smith | 7 | | | P. Smith | 2.0 |
| 09/25 | | A. Lazard R. Doubs | 6 | A. Rodgers | | A. Dillon A. Jones | 12 | A. Jones | 36 | R. Doubs | 8 | R. Doubs | 73 | D. Campbell | 14 | D. Campbell R. Douglas | 8 | K. Clark | 2.0 |
| 10/02 | Patriots | M. Crosby | 9 | A. Rodgers | 251 | A. Dillon | 17 | A. Jones | 110 | A. Lazard | 6 | A. Lazard | 116 | J. Reed | 8 | D. Campbell R. Ford | 6 1 | R. Gary | 2.0 |
| 10/09 | Giants | M. Crosby | 8 | A. Rodgers | 222 | A. Jones | 13 | A. Jones | 63 | R. Cobb | 7 | R. Cobb | 99 | Q. Walker | 8 | Q. Walker E. Stokes D. Campbell | 5 | P. Smith | 1.0 |
| 10/16 | Jets | A. Lazard | 6 | A. Rodgers | 246 | A. Dillon | 10 | A. Dillon | 41 | R. Tonyan | 10 | R. Tonyan | 90 | D. Campbell | 8 | A. Amos R. Gary | | R. Gary K. Enagbare | 1.0 9 |
| 10/23 | at Commanders | A. Jones | 12 | A. Rodgers | 194 | A. Jones | 8 | A. Jones | 23 | A. Jones | 9 | A. Lazard | 55 | Q. Walker | 13 | D. Campbell | 7 | K. Enagbare | 1.0 |
| 10/30 | at Bills | R. Doubs S. Toure | 6 | A. Rodgers | 203 | A. Jones | 20 | A. Jones | 143 | R. Tonyan | 5 | R. Doubs | | R. Douglas A. Amos P. Smith Q. Walker | 5 | R. Douglas | | R. Douglas E. Wilson | 1.0 |
| 11/06 | at Lions | A. Lazard | 6 | A. Rodgers | 291 | A. Dillon | 11 | A. Rodgers | 40 | J. Deguara | 5 | A. Lazard | 87 | K. Barnes | 8 | K. Barnes K. Clark R. Douglas Q. Walker | 4 | | |
| 11/13 | Cowboys | C. Watson | 18 | A. Rodgers | 224 | A. Jones | 24 | A. Jones | 138 | C. Watson | 4 | C. Watson | 107 | I. McDuffie | 12 | A. Amos | | A. Amos K. Clark | 1.0 |
| 11/17 | Titans | C. Watson | 12 | A. Rodgers | 227 | A. Jones | 12 | A. Jones | | A. Jones R. Cobb | 6 | R. Cobb | 73 | K. Barnes | 12 | Q. Walker | 7 | P. Smith | 1.5 |
| 11/27 | at Eagles | | | | | | | | | | | | | | | | ŀ | - | |
| 12/04 | at Bears | | | | | | | | | | | | | | | | ŀ | - | |
| 12/19 | Rams | | | | | | _ | | | | | | | | | | ŀ | - | |
| 12/25 | at Dolphins | | | | | | | | | | | | | | | | ŀ | - | |
| 01/01 | Vikings | | | | | | | | | | | | | | | | ŀ | - | |
| 01/08 | Lions | | | | | | | | | | | | | | | | ŀ | | |
| MOST TIN (INCLUDI | | A. LAZARD | 3 | A. RODGERS | | A. JONES A. DILLON | | A. JONES | | R. COBB A. JONES | 3 | A. LAZARD | | D. CAMPBELL Q. WALKER | 3 | Q. WALKER D. CAMPBELL | | R. GARY P. SMITH | 3 |

| | | | | | | | | OPPON | IEN | TS | | | | | | | | | |
|-------|---------------|---|-----|--------------|------|------------------|-----|-----------------|-----|----------------------------------|-----|-----------------|----|-----------------------|----|--------------------------------------|-----|--|-----|
| | | SCORING | | PASSING YA | ARDS | CARRIES | | RUSHING YAR | DS | RECEPTIONS | 3 | RECEIVING YARD | IS | TACKLES | 3 | SOLO TACK | .ES | SACKS | |
| DATE | OPPONENT | PLAYER I | NO. | PLAYER | NO. | PLAYER | NO. | PLAYER | NO. | PLAYER | NO. | PLAYER N | | PLAYER | NO | PLAYER | NO. | PLAYER | NO. |
| 09/11 | at Vikings | J. Jefferson | 12 | K. Cousins | 277 | D. Cook | 20 | D. Cook | 90 | J. Jefferson | 9 | J. Jefferson 18 | 84 | J. Hicks | 14 | J. Hicks | | J. Hicks D. Hunter Z. Smith D. Wonnum | 1.0 |
| 09/18 | Bears | J. Fields | 6 | J. Fields | 70 | D. Montgomery | 15 | D. Montgomery | | D. Montgomery E. St. Brown | 2 | E. St. Brown 3 | | N. Morrow R. Smith | 11 | N. Morrow J. Brisker | 7 | T. Gipson | 2.0 |
| 09/25 | | R. Gage Jr. R. Succop | 6 | T. Brady | 271 | L. Fournette | 12 | L. Fournette | 35 | R. Gage Jr. | 12 | R. Gage Jr. 8 | 7 | M. Edwards | 13 | M. Edwards | 9 | L. Hall | 1.0 |
| 10/02 | | D. Harris D. Parker J. Jones N. Folk | 6 | B. Zappe | 99 | D. Harris | 18 | D. Harris | 86 | R. Stevenson | 4 | N. Agholor 4 | 6 | J. Bentley | 10 | A. Phillips D. McCourty | | M. Judon | 1.0 |
| 10/09 | Giants | G. Gano | 9 | D. Jones | 217 | S. Barkley | 13 | S. Barkley | 70 | D. Slayton | 6 | D. Slayton 7 | 9 | A. Jackson | 7 | A. Jackson J. Love | 5 | D. Lawrence II O. Ximines | 1.0 |
| 10/16 | Jets | G. Zuerlein | 9 | Z. Wilson | 110 | B. Hall | 20 | B. Hall | 116 | C. Davis C. Uzomah B. Hall | 2 | C. Davis 5 | 2 | Q. Williams | 14 | Q. Williams | 8 | Q. Williams | 2.0 |
| 10/23 | at Commanders | J. Slye | 11 | T. Heinicke | 201 | B. Robinson Jr. | 20 | B. Robinson Jr. | 73 | T. McLaurin C. Samuel | 5 | T. McLaurin 7 | 3 | C. Holcomb | 9 | C. Holcomb K. Curl | 5 | | |
| 10/30 | at Bills | T. Bass | 9 | J. Allen | 218 | D. Singletary | 14 | D. Singletary | 67 | S. Diggs | 6 | S. Diggs 10 | 38 | T. Edmunds | 16 | T. Edmunds | 13 | G. Rousseau T. Settle | 1.0 |
| 11/06 | | S. Zylstra J. Mitchell | 6 | J. Goff | 137 | J. Williams | 24 | J. Williams | 81 | A. St. Brown | 4 | A. St. Brown 5 | 5 | D. Barnes | 12 | K. Joseph D. Elliott J. Okudah | 5 | D. Barnes | 1.0 |
| 11/13 | Cowboys | C. Lamb | 12 | D. Prescott | 265 | T. Pollard | 22 | T. Pollard | 115 | C. Lamb | 11 | C. Lamb 15 | 50 | D. Wilson | 9 | M. Parsons | 6 | D. Lawrence S. Williams | 1.0 |
| 11/17 | Titans | A. Hooper | 12 | R. Tannehill | 333 | D. Henry | 28 | D. Henry | 87 | T. Burks | 7 | T. Burks 11 | 11 | D. Long Jr. | 9 | D. Long Jr. K. Byard J. Kalu | 6 | J. Simmons | 1.0 |
| 11/27 | at Eagles | | | | | | | | | | | | | | | | | | |
| 12/04 | at Bears | | | | | | | | | | | | | | | | | | |
| 12/19 | Rams | | | | | | | | | | | | | | | | | | |
| 12/25 | at Dolphins | | | | | | | | | | | | | | | | | | |
| 01/01 | Vikings | | | | | | | | | | | | | | | | | | |
| 01/08 | Lions | | | | | | | | | | | | | | | | | | |

TURNOVER CHART

| | | 2022 REGULAR SEASON - DEFENSIVE TAKEAWAYS | | | | |
|-------|-----------------|--|--------|----------------|------------------|--------------|
| DATE | OPPONENT | TAKEAWAY | QTR. | SCORE | YD-LINE | RESULT |
| 09/11 | at Minnesota | None | | | | |
| 09/18 | Chicago | J. Alexander INT (J. Fields) | 4 | 27-10 | CHI-39 | EOG |
| 09/25 | at Tampa Bay | D. Savage FR (Q. Walker FF) J. Reed FR (K. Nixon FF) | 2 3 | 14-3 14-3 | GB-25 GB-49 | Punt Punt |
| 10/02 | New England | R. Gary FR (R. Gary FF) | 2 | 7-3 | GB-31 | INT |
| 10/09 | N.Y. Giants | None | | | | |
| 10/16 | N.Y. Jets | None | | | | |
| 10/23 | at Washington | D. Campbell INT (T. Heinicke) | 2 | 14-3 | GB-37 | TD |
| 10/30 | at Buffalo | J. Alexander INT (J. Allen) J. Alexander INT (J. Allen) | 4 | 10-27 10-27 | GB-47 GB-3 | INT TD |
| 11/06 | at Detroit | J. Alexander INT (J. Goff) | 3 | 0-8 | GB-48 | INT |
| 11/13 | Dallas | R. Ford INT (D. Prescott) R. Ford INT (D. Prescott) | 2 2 | 0-7 7-7 | GB-(-1) GB-42 | TD TD |
| 11/17 | Tennessee | R. Douglas INT (R. Tannehill) | 4 | 17-27 | GB-12 | Punt |
| 11/27 | at Philadelphia | | | | | |
| 12/04 | at Chicago | | | | | |
| 12/19 | L.A. Rams | | | | | |
| 12/25 | at Miami | | | | | |
| 01/01 | Minnesota | | | | | |
| 01/08 | Detroit | | | | | |

| | | 2022 REGULAR SEASON - OFFENSIVE GIVEAWAYS | | | | |
|-------|-----------------|--|------|-------|----------|--------|
| DATE | OPPONENT | TAKEAWAY | QTR. | SCORE | YD-LINE | RESULT |
| 09/11 | at Minnesota | A. Rodgers INT (H. Smith) | 2 | 0-17 | MIN-30 | Punt |
| | | A. Rodgers fumble (J. Hicks FF; D. Tomlinson FR) | 3 | 0-17 | GB-33 | FG |
| 09/18 | Chicago | A. Rodgers fumble (M. Pennel Jr. FR) | 3 | 24-7 | CHI-31 | FG |
| 09/25 | at Tampa Bay | A. Jones fumble (V. Vea FF; L. Ryan FR: touchback) | 2 | 14-3 | TB-0 | Fumble |
| | | A. Rodgers INT (L. Ryan) | 3 | 14-3 | GB-47 | FG |
| 10/02 | New England | R. Doubs fumble (J. Jones FF; J. Jones FR) | 1 | 0-3 | GB-49 | Punt |
| | | A. Rodgers INT (J. Jones) | 2 | 7-10 | GB-40 | TD |
| 10/09 | N.Y. Giants | None | | | | |
| 10/16 | N.Y. Jets | A. Rodgers fumble (L. Joyner FR) | 2 | 0-0 | GB-34 | FG |
| 10/23 | at Washington | None | | | | |
| 10/30 | at Buffalo | A. Rodgers INT (M. Milano) | 4 | 10-27 | GB-44 | INT |
| 11/06 | at Detroit | A. Rodgers INT (K. Joseph: touchback) | 1 | 0-0 | DET-(-5) | Punt |
| | | A. Rodgers INT (A. Hutchinson: touchback) | 2 | 0-0 | End Zone | Punt |
| | | A. Rodgers INT (K. Joseph) | 3 | 0-8 | DET-3 | Punt |
| 11/13 | Dallas | A. Rodgers fumble (D. Lawrence FF; J. Kearse FR) | 2 | 0-7 | GB-10 | INT |
| 11/17 | Tennessee | None | | | | |
| 11/27 | at Philadelphia | | | | | |
| 12/04 | at Chicago | | | | | |
| | L.A. Rams | | | | | |
| 12/25 | at Miami | | | | | |
| 01/01 | | | | | | |
| 01/08 | Detroit | | | | | |

| | 2022 REGULAR SEASON - SPECIAL TEAMS/MISC GIVEAWAYS | | | | | |
|-------|--|---|------|-------|---------|--------|
| DATE | OPPONENT | TAKEAWAY | QTR. | SCORE | YD-LINE | RESULT |
| 10/23 | at Washington | A. Rodgers; P. Butler FR | | 7-0 | GB-17 | FG |
| 11/13 | Dallas | A. Rodgers fumble (C. Goodwin FF; S. McKeon FR) | | 14-14 | GB-45 | TD |

| | 2022 REGULAR SEAS | SON - TURNOVERS |
|-------------------|--|----------------------------|
| | 13 Giveaways 19 Points (1 TD, 4 FG) | Ratio |
| Defense: | 11 Takeaways 28 Points (4 TD, 0 FG) | -4 (11 takes, 15 gives) |
| Special Teams: | 2 Giveaways 10 Points (1 TD, 1 FG) | Points Off Turnovers Ratio |
| | 0 Takeaways 0 Points (0 TD, 0 FG) | -1 (28 scored, 29 allowed) |

TAKEAWAY/GIVEAWAY CHART

| | 1.0 | 640 A. | A | | | | |
|-------|-----------------|--------|-------------------|------------|-------------------|------------|------------|
| | | GB +/- | GB | POINTS OFF | GB | POINTS OFF | POINTS OFF |
| DATE | OPPONENT | RATIO | TAKES | TAKES | GIVES | GIVES | TO RATIO |
| 09/11 | at Minnesota | -2 | 0 (0 FUM, 0 INT) | 0 | 2 (1 FUM, 1 INT) | 3 | -3 |
| 09/18 | Chicago | 0 | 1 (0 FUM, 1 INT) | 0 | 1 (1 FUM, 0 INT) | 3 | -3 |
| 09/25 | at Tampa Bay | 0 | 2 (2 FUM, 0 INT) | 0 | 2 (1 FUM, 1 INT) | 3 | -3 |
| 10/02 | New England | -1 | 1 (1 FUM, 0 INT) | 0 | 2 (1 FUM, 1 INT) | 7 | -7 |
| 10/09 | N.Y. Giants | 0 | 0 (0 FUM, 0 INT) | 0 | 0 (0 FUM, 0 INT) | 0 | 0 |
| 10/16 | N.Y. Jets | -1 | 0 (0 FUM, 0 INT) | 0 | 1 (1 FUM, 0 INT) | 3 | -3 |
| 10/23 | at Washington | 0 | 1 (0 FUM, 1 INT) | 7 | 1 (1 FUM, 0 INT) | 3 | +4 |
| 10/30 | at Buffalo | +1 | 2 (0 FUM, 2 INT) | 7 | 1 (0 FUM, 1 INT) | 0 | +7 |
| 11/06 | at Detroit | -2 | 1 (0 FUM, 1 INT) | 0 | 3 (0 FUM, 3 INT) | 0 | 0 |
| 11/13 | Dallas | 0 | 2 (0 FUM, 2 INT) | 14 | 2 (2 FUM, 0 INT) | 7 | +7 |
| 11/17 | Tennessee | +1 | 1 (0 FUM, 1 INT) | 0 | 0 (0 FUM, 0 INT) | 0 | 0 |
| 11/27 | at Philadelphia | | | | | | |
| 12/04 | at Chicago | | | | | | |
| 12/19 | L.A. Rams | | | | | | |
| 12/25 | at Miami | | | | | | |
| 01/01 | Minnesota | | | | | | |
| 01/08 | Detroit | | | | | | |
| | TOTALS | -4 | 11 (3 FUM, 8 INT) | 28 | 15 (8 FUM, 7 INT) | 29 | -1 |

INDIVIDUAL SINGLE-GAME HIGHS

| 2022 REGULAR SEASON PACKEF Fouchdowns | 3 | Christian Watson | vs. Cowboys | 11/13 | 2 | Austin Hooper | vs. Titans | 11 |
|---|---|---|--|---|--|--|--|--|
| | 0 | onnotan watoon | ¥3. 00¥100y3 | 11/10 | 2 | CeeDee Lamb | vs. Cowboys | 11 |
| | | | | | | Justin Jefferson | at Vikings | 09 |
| asses Attempted | 43 | Aaron Rodgers | at Lions | 11/06 | 46 | Dak Prescott | vs. Cowboys | 11 |
| asses Completed | 27 | Aaron Rodgers | at Buccaneers | 09/25 | 31 | Tom Brady | at Buccaneers | 09 |
| ompletion Percentage | 77.1 | Aaron Rodgers | at Buccaneers | 09/25 | 81.4 | Ryan Tannehill | vs. Titans | 11 |
| assing Yards | 291 | Aaron Rodgers | at Lions | 11/06 | 333 | Ryan Tannehill | vs. Titans | 11 |
| ards Per Attempt | 13.0 | Jordan Love | at Vikings | 09/11 | 12.3 | Ryan Tannehill | vs. Titans | 11 |
| ouchdown Passes | 3 | Aaron Rodgers | vs. Cowboys | 11/13 | 3 | Dak Prescott | vs. Cowboys | 11 |
| ass Receptions | 10 | Robert Tonyan | vs. Jets | 10/16 | 12 | Russell Gage Jr. | at Buccaneers | 09 |
| leceiving Yards | 116 | Allen Lazard | vs. Patriots | 10/02 | 184 | Justin Jefferson | at Vikings | 09 |
| ouchdown Receptions | 3 | Christian Watson | vs. Cowboys | 11/13 | 2 | Austin Hooper | vs. Titans | 11 |
| | | | | | | CeeDee Lamb | vs. Cowboys | 11 |
| | | | | | | Justin Jefferson | at Vikings | 09 |
| Rushing Yards | 143 | Aaron Jones | at Bills | 10/30 | 122 | David Montgomery | vs. Bears | 09 |
| lushing Attempts | 24 | Aaron Jones | vs. Cowboys | 11/13 | 28 | Derrick Henry | vs. Titans | 11 |
| lushing Average | 8.8 | Aaron Jones | vs. Bears | 09/18 | 8.1 | David Montgomery | vs. Bears | 09 |
| lushing Touchdowns | 1 | Aaron Jones | vs. Cowboys | 11/13 | 1 | Derrick Henry | vs. Titans | 11 |
| | | Christian Watson | vs. Patriots | 10/02 | | Tony Pollard | vs. Cowboys | 11 |
| | | Aaron Jones | vs. Bears | 09/18 | | Isaiah McKenzie | at Bills | 10 |
| | | AJ Dillon | at Vikings | 09/11 | | Braxton Berrios | vs. Jets | 10 |
| | | | | | | Breece Hall | vs. Jets | 10 |
| | | | | | - | Saquon Barkley | vs. Giants | 10 |
| | | | | | | Daniel Bellinger | vs. Giants | 10 |
| | | | | | | Gary Brightwell Damien Harris | vs. Giants vs. Patriots | 10 |
| | | | | | | | | |
| ards From Scrimmage | 170 | Aaron Jones | vs. Bears | 09/18 | 184 | Justin Fields Justin Jefferson | vs. Bears at Vikings | 09 |
| | | | | | | | | 09 |
| ombined Net Yards nterceptions Made | 170 2 | Aaron Jones Rudy Ford | vs. Bears vs. Cowboys | 09/18 | 184 | Justin Jefferson Kerby Joseph | at Vikings at Lions | 11 |
| nterceptions Thrown | 3 | Aaron Rodgers | | 11/06 | 2 | Dak Prescott | vs. Cowboys | 11 |
| nterceptions inrown | 3 | Aaron Rougers | at Lions | 11/06 | 2 | | | |
| NT Return Yards | 68 | Durdu Fand | | 11/13 | 40 | Josh Allen Jack Jones | at Bills | 10 |
| ackles | 14 | Rudy Ford | vs. Cowboys at Buccaneers | 09/25 | 16 | Tremaine Edmunds | vs. Patriots at Bills | 10 |
| ackies | 2.0 | De'Vondre Campbell | | 10/02 | | | vs. Jets | 10 |
| acks | 2.0 | Rashan Gary | vs. Patriots | | 2.0 | Quinnen Williams | | |
| | | Kenny Clark | at Buccaneers | 09/25 | | Trevis Gipson | vs. Bears | 09 |
| Punts | 7 | Preston Smith | vs. Bears | 09/18 | 7 | Jalua Dailau | | 10 |
| | | Pat O'Donnell | at Buccaneers | 09/25 | | Jake Bailey | vs. Patriots | |
| Punts Inside the 20 | 5 | Pat O'Donnell | at Buccaneers | 09/25 | 3 | Bryan Anger | vs. Cowboys | 11 |
| | | | | | | Tress Way | at Commanders | 10 |
| | 01.0 | D 1 0 D | | 00/40 | 50.7 | Ryan Wright | at Vikings | 09 |
| Punting Average | 61.0 | Pat O'Donnell | vs. Bears | 09/18 | 50.7 | Ryan Stonehouse | vs. Titans | 11 |
| Punt Returns | 5 | Amari Rodgers | vs. Jets | 10/16 | 3 | Braxton Berrios | vs. Jets | 10 |
| Punt Return Yards | 37 | Keisean Nixon | vo Titono | 11/17 | 49 | Jaelon Darden | at Buccaneers | 09 |
| | | | vs. Titans | | | Marcus Jones | vs. Patriots | |
| ickoff Returns | 5 | Keisean Nixon | vs. Titans | 11/17 | 4 | Hassan Haskins | vs. Titans | 11 |
| | | Keisean Nixon | vs. Cowboys | 11/13 | | Marcus Jones | vs. Patriots | 10 |
| | 108 | 17.1 | | 11/17 | | Trestan Ebner | vs. Bears | 09 |
| lickoff Return Yards | | Keisean Nixon | vs. Titans | | 111 | Marcus Jones | vs. Patriots | |
| ield Goals Attempted | 2 | Mason Crosby | vs. Cowboys | 11/13 | 4 | Joey Slye | at Commanders | 10 |
| | | Mason Crosby | at Bills | 10/30 | | | | |
| | | Mason Crosby | vs. Jets | 10/16 | | | | |
| | | Mason Crosby | vs. Giants | 10/09 | | | | |
| | | Mason Crosby | vs. Patriots | 10/02 | | | | |
| ald Ocole Med | 0 | Mason Crosby | vs. Bears | 09/18 | 0 | lanu Ohin | -1.01 | |
| ield Goals Made | 2 | Mason Crosby | vs. Giants | 10/09 | 3 | Joey Siye | at Commanders | 10 |
| | | Mason Crosby | vs. Patriots | 10/02 | | Greg Joseph | at Vikings | 09 |
| | | Mason Crosby | vs. Bears | 09/18 | | | | |
| | | | | | | | | |
| 022 REGILLAR SEASON OPEN | RAY PAC | | | | | | | |
| | | KERS LONGEST PLAYS | vs. Bears | 09/18 | 40 | Saquon Barkley | vs. Giants | 10 |
| tun From Scrimmage | 36 | KERS LONGEST PLAYS Aaron Jones | vs. Bears | 09/18 | | Saquon Barkley Breece Hall | vs. Giants | |
| tun From Scrimmage | | KERS LONGEST PLAYS Aaron Jones Christian Watson | vs. Patriots | 10/02 | 40 34 | Saquon Barkley Breece Hall | vs. Giants vs. Jets | 10 10 |
| un From Scrimmage ouchdown Run | 36 15 | KERS LONGEST PLAYS Aaron Jones Christian Watson Aaron Jones | vs. Patriots vs. Bears | 10/02 09/18 | 34 | Breece Hall | vs. Jets | 10 |
| un From Scrimmage ouchdown Run assing Long | 36 15 58 | Aaron Jones Christian Watson Aaron Jones Aaron Jones Aaron Rodgers | vs. Patriots vs. Bears vs. Cowboys | 10/02 09/18 11/13 | 34 64 | Breece Hall Kirk Cousins | vs. Jets at Vikings | 10 |
| un From Scrimmage ouchdown Run assing Long ouchdown Pass Long | 36 15 58 58 | KERS LONGEST PLAYS Aaron Jones Christian Watson Aaron Jones Aaron Rodgers Aaron Rodgers | vs. Patriots vs. Bears vs. Cowboys vs. Cowboys | 10/02 09/18 11/13 11/13 | 34 64 37 | Breece Hall Kirk Cousins Taylor Heinicke | vs. Jets at Vikings at Commanders | 10 09 10 |
| un From Scrimmage ouchdown Run assing Long ouchdown Pass Long ass Reception | 36 15 58 58 58 | KERS LONGEST PLAYS Aaron Jones Christian Watson Aaron Jones Aaron Rodgers Aaron Rodgers Christian Watson | vs. Patriots vs. Bears vs. Cowboys vs. Cowboys vs. Cowboys | 10/02 09/18 11/13 11/13 11/13 | 34 64 37 64 | Breece Hall Kirk Cousins Taylor Heinicke Justin Jefferson | vs. Jets at Vikings at Commanders at Vikings | 10 09 10 |
| un From Scrimmage ouchdown Run assing Long ouchdown Pass Long ass Reception ouchdown Reception | 36 15 58 58 58 58 58 | KERS LONGEST PLAYS Aaron Jones Christian Watson Aaron Rodgers Aaron Rodgers Christian Watson Christian Watson | vs. Patriots vs. Bears vs. Cowboys vs. Cowboys vs. Cowboys vs. Cowboys | 10/02 09/18 11/13 11/13 11/13 11/13 | 34 64 37 64 37 | Breece Hall Kirk Cousins Taylor Heinicke Justin Jefferson Terry McLaurin | vs. Jets at Vikings at Commanders at Vikings at Commanders | 10 09 10 09 |
| un From Scrimmage ouchdown Run assing Long ouchdown Pass Long ass Reception ouchdown Reception terception Return | 36 15 58 58 58 58 58 63 | KERS LONGEST PLAYS Aaron Jones Christian Watson Aaron Rodgers Aaron Rodgers Christian Watson Christian Watson De Vondre Campbell | vs. Patriots vs. Bears vs. Cowboys vs. Cowboys vs. Cowboys vs. Cowboys at Commanders | 10/02 09/18 11/13 11/13 11/13 11/13 11/13 10/23 | 34 64 37 64 37 40 | Breece Hall Kirk Cousins Taylor Heinicke Justin Jefferson Terry McLaurin Jack Jones | vs. Jets at Vikings at Commanders at Vikings at Commanders vs. Patriots | 10 09 10 09 10 |
| un From Scrimmage ouchdown Run assing Long ouchdown Pass Long ass Reception ouchdown Reception therception Return ongest INT Return for TD | 36 15 58 58 58 58 58 63 63 63 | KERS LONGEST PLAYS Aaron Jones Christian Watson Aaron Rodgers Aaron Rodgers Christian Watson Christian Watson De Vondre Campbell De Vondre Campbell | vs. Patriots vs. Bears vs. Cowboys vs. Cowboys vs. Cowboys vs. Cowboys at Commanders at Commanders | 10/02 09/18 11/13 11/13 11/13 11/13 10/23 10/23 | 34 64 37 64 37 | Breece Hall Kirk Cousins Taylor Heinicke Justin Jefferson Terry McLaurin | vs. Jets at Vikings at Commanders at Vikings at Commanders | 10 09 10 09 10 |
| un From Scrimmage ouchdown Run assing Long ouchdown Pass Long ass Reception ouchdown Reception iterception Return ongest UNT Return for TD ongest Own Fumble Return | 36 15 58 58 58 58 63 63 63 11 | KERS LONGEST PLAYS Aaron Jones Christian Watson Aaron Rodgers Aaron Rodgers Christian Watson Christian Watson De Vondre Campbell De Vondre Campbell De Vondre Campbell Samori Toure | vs. Patriots vs. Bears vs. Cowboys vs. Cowboys vs. Cowboys vs. Cowboys at Commanders at Commanders at Commanders | 10/02 09/18 11/13 11/13 11/13 11/13 11/13 10/23 10/23 10/23 | 34 64 37 64 37 40 | Breece Hall Kirk Cousins Taylor Heinicke Justin Jefferson Terry McLaurin Jack Jones | vs. Jets at Vikings at Commanders at Vikings at Commanders vs. Patriots | 10 09 10 09 10 |
| lun From Scrimmage ouchdown Run 'assing Long ouchdown Pass Long ass Reception ouchdown Reception neterception Return ongest INT Return for TD ongest Own Fumble Return ongest Opnormi's Fumble | 36 15 58 58 58 58 58 63 63 63 | KERS LONGEST PLAYS Aaron Jones Christian Watson Aaron Rodgers Aaron Rodgers Christian Watson Christian Watson De Vondre Campbell De Vondre Campbell | vs. Patriots vs. Bears vs. Cowboys vs. Cowboys vs. Cowboys vs. Cowboys at Commanders at Commanders | 10/02 09/18 11/13 11/13 11/13 11/13 10/23 10/23 | 34 64 37 64 37 40 | Breece Hall Kirk Cousins Taylor Heinicke Justin Jefferson Terry McLaurin Jack Jones | vs. Jets at Vikings at Commanders at Vikings at Commanders vs. Patriots | 10 09 10 09 10 |
| lun From Scrimmage ouchdown Run 'assing Long ouchdown Pass Long ass Reception ouchdown Reception netrception Return ongest WiT Return for TD ongest With Return for TD ongest Opponent's Fumble eturn | 36 15 58 58 58 58 63 63 63 11 2 | KERS LONGEST PLAYS Aaron Jones Christian Watson Aaron Rodgers Aaron Rodgers Christian Watson Christian Watson De Vondre Campbell De Vondre Campbell De Vondre Campbell Samori Toure Darnell Savage | vs. Patriots vs. Cowboys vs. Cowboys vs. Cowboys vs. Cowboys at Commanders at Commanders at Buccaneers | 10/02 09/18 11/13 11/13 11/13 11/13 10/23 10/23 10/23 09/25 | 34 64 37 64 37 40 40 | Breece Hall Kirk Cousins Taylor Heinicke Justin Jefferson Terry McLaurin Jack Jones Jack Jones | vs. Jets at Vikings at Commanders at Vikings at Commanders vs. Patriots vs. Patriots | 10 09 10 09 10 10 |
| lun From Scrimmage ouchdown Run 'assing Long ouchdown Pass Long 'ass Reception ouchdown Reception terception Return ongest UNT Return for TD ongest Own Fumble Return ongest Oponent's Fumble eturn unt Return | 36 15 58 58 58 58 63 63 63 11 2 24 | KERS LONGEST PLAYS Aaron Jones Christian Watson Aaron Rodgers Aaron Rodgers Christian Watson Christian Watson De Vondre Campbell Samori Toure Darnell Savage Keisean Nixon | vs. Patriots vs. Cowboys vs. Cowboys vs. Cowboys vs. Cowboys at Commanders at Commanders at Buccaneers vs. Titans | 10/02 09/18 11/13 11/13 11/13 10/23 10/23 10/23 09/25 11/17 | 34 64 37 64 37 40 | Breece Hall Kirk Cousins Taylor Heinicke Justin Jefferson Terry McLaurin Jack Jones | vs. Jets at Vikings at Commanders at Vikings at Commanders vs. Patriots | 10 09 10 09 10 10 |
| iun From Scrimmage ouchdown Run 'assing Long ouchdown Pass Long ass Reception ouchdown Reception neteroption Return ongest IWn Fauhur for TD ongest IWn Famble Return ongest Opponent's Fumble eturn unt Return Lickoff Return | 36 15 58 58 58 58 63 63 63 63 11 2 24 24 34 | KERS LONGEST PLAYS Aaron Jones Christian Watson Aaron Rodgers Aaron Rodgers Christian Watson Christian Watson De Vondre Campbell De Vondre Campbell Samori Toure Darnell Savage Keisean Nixon Amari Rodgers | vs. Patriots vs. Cowboys vs. Cowboys vs. Cowboys vs. Cowboys at Commanders at Commanders at Commanders at Buccaneers vs. Titans vs. Patriots | 10/02 09/18 11/13 11/13 11/13 10/23 10/23 10/23 09/25 11/17 10/02 | 34 64 37 64 37 40 40 29 | Breece Hall Kirk Cousins Taylor Heinicke Justin Jefferson Terry McLaurin Jack Jones Jack Jones Marcus Jones | vs. Jets at Vikings at Commanders at Vikings at Commanders vs. Patriots vs. Patriots vs. Patriots | 10 09 10 10 10 10 10 |
| 1022 REGULAR SEASON GREEN Iam From Scrimmage Guchdown Run Passing Long Guchdown Pass Long ass Reception Ouchdown Reception nerception Return ongest Wir Meurn for TD ongest Wir Menhe Return Gugest Wir Humble Return Gugest Our Fumble Return Umt Return Lickoff Return Turt Return Global Schwarz, Schwarz Schwarz, Schwarz Heurn Turt Heurn Gala | 36 15 58 58 58 58 63 63 63 11 2 24 | KERS LONGEST PLAYS Aaron Jones Christian Watson Aaron Rodgers Aaron Rodgers Christian Watson Christian Watson De Vondre Campbell Samori Toure Darnell Savage Keisean Nixon | vs. Patriots vs. Cowboys vs. Cowboys vs. Cowboys vs. Cowboys at Commanders at Commanders at Buccaneers vs. Titans | 10/02 09/18 11/13 11/13 11/13 10/23 10/23 10/23 09/25 11/17 | 34 64 37 64 37 40 40 | Breece Hall Kirk Cousins Taylor Heinicke Justin Jefferson Terry McLaurin Jack Jones Jack Jones | vs. Jets at Vikings at Commanders at Vikings at Commanders vs. Patriots vs. Patriots | |

TEAM RECORD WHEN...

| 2022 SEASON W-L-T 3-2 1-4 4-3 0-4 | FROM 1992 W-L-T 186-57-2 124-122 255-105-2 55-75 | CATEGORY ON SUNDAY NIGHT ON THURSDAY NIGHT ON MONDAY NIGHT | 2022 SEASON W-L-T 1-1 0-1 | FROM 1993 W-L-T 34-16 |
|---|--|--|--|--|
| 3-2 1-4 4-3 0-4 | 186-57-2 124-122 255-105-2 | ON SUNDAY NIGHT ON THURSDAY NIGHT | 1-1 | 34-16 |
| 1-4 4-3 0-4 | 124-122 255-105-2 | ON THURSDAY NIGHT | | |
| 4-3 0-4 | 255-105-2 | | 0-1 | |
| 0-4 | | ON MONDAY NIGHT | | 14-11 |
| • · | | | 0-0 | 29-22 |
| | 00-70 | ON SATURDAY | 0-0 | 6-1 |
| 0-0 | 44-43 | | | |
| 0-0 | 251-126-2 | KICKOFF AT 12:00 CST | 0-3 | 159-89-2 |
| | | KICKOFF AT 3:00/3:05/3:15/3:35 CST | 3-1 | 68-40 |
| 1-2 | 199-69-2 | | | |
| 3-5 | 109-111 | VS. NFC | 3-4 | 235-130-2 |
| | | VS. OWN DIVISION OVERALL | 1-2 | 134-67-2 |
| 1-2 | 171-46-1 | VS. OWN DIVISION AT HOME | 1-0 | 78-21-2 |
| 2-3 | 65-86 | VS. OWN DIVISION ON THE ROAD | 0-2 | 56-46 |
| 2-2 | 238-44-2 | VS. AFC | 1-3 | 75-50 |
| 1-4 | 56-116-1 | | | |
| 1-1 | 16-19 | OPPONENTS HAVE 100-YARD RUSHER | 2-1 | 55-57-1 |
| 2-1 | 261-30-2 | WITH A 300-YARD PASSER | 0-0 | 85-41 |
| 1-6 | 32-142-1 | VERSUS A 100-YARD RECEIVER | 1-3 | 95-69-2 |
| 2-0 | 13-9-2 | VERSUS A 300-YARD PASSER | 0-1 | 48-34-2 |
| | | WITH A 100-YARD RECEIVER | 2-0 | 65-41 |
| 3-1 | 86-21-1 | OPPONENTS HAVE 100-YARD RECEIVER | 1-3 | 40-49 |
| 0-0 | 85-41 | | | |
| 2-0 | 147-58 | | | |
| | 1-2 3-5 1-2 2-3 2-2 1-4 1-1 2-1 1-6 2-0 3-1 0-0 | 1-2 199-69-2 3-5 109-111 1-2 171-46-1 2-3 65-86 2-2 238-44-2 1-4 56-116-1 1-1 16-19 2-1 261-30-2 1-6 32-142-1 2-0 13-9-2 3-1 86-21-1 0-0 85-41 | Image: Second | Image: Second |

BY PACKERS

BY OPPONENT

| | PASSING | |
|---|-----------------------------------|--|
| * Never Has Happened * | 500 YARDS PASSING | 503 yards, Philip Rivers vs. San Diego, 10/18/15 |
| 43 att., Aaron Rodgers @ Detroit, 11/06/22 | 40+ PASS ATTEMPTS | 46 att., Dak Prescott vs. Dallas, 11/13/22 |
| 55 att., Aaron Rodgers @ Detroit, 12/29/19 | 50+ PASS ATTEMPTS | 53 att., Mitchell Trubisky vs. Chicago, 12/15/19 |
| 429 yards, Aaron Rodgers vs. Oakland, 10/20/19 | 400 YARDS PASSING | 463 yards, Dak Prescott @ Dallas, 10/06/19 |
| 341 yards, Aaron Rodgers vs. Chicago, 12/12/21 | 300 YARDS PASSING | 333 yards, Ryan Tannehill vs. Tennessee, 11/17/22 |
| * Never Has Happened * | SEVEN TOUCHDOWN PASSES | * Never Has Happened * |
| 6 tds, Aaron Rodgers (1, 4, 73, 40, 56, 18) vs. Chicago, 11/09/14 | SIX TOUCHDOWN PASSES | 6 tds, Tommy Kramer (23, 13, 36, 2, 17, 7) @ Minnesota, 09/28/86 |
| 5 tds, Aaron Rodgers vs. Oakland, 10/20/19 | FIVE+ TOUCHDOWN PASSES | 5 tds, Jameis Winston @ New Orleans, 09/12/21 |
| 5 tds, Aaron Rodgers: (21, 2, 37, 3, 74) vs. Oakland, 10/20/19 | FIVE TOUCHDOWN PASSES | 5 tds, Jameis Winston: (3, 1, 10, 8, 55) @ New Orleans, 09/12/21 |
| 4 tds, Aaron Rodgers: (2, 38, 23, 3) vs. Chicago, 12/12/21 | FOUR TOUCHDOWN PASSES | 4 tds, Kirk Cousins: (14, 3, 75, 22) vs. Minnesota, 09/16/18 |
| 3 tds, Aaron Rodgers: (58, 39, 7) vs. Dallas, 11/13/22 | THREE TOUCHDOWN PASSES | 3 tds, Dak Prescott: (3, 5, 35) vs. Dallas, 11/13/22 |
| * Never Has Happened * | SEVEN+ INTERCEPTIONS THROWN | * Never Has Happened * |
| 6, Tom O'Malley vs. Detroit, 09/17/50 | SIX INTERCEPTIONS THROWN | 6, Don Horn vs. Denver, 09/26/71 |
| 5 ints, Brett Favre @ Cincinnati, 10/30/05 | FIVE INTERCEPTIONS THROWN | 5 ints, Russell Wilson vs. Seattle, 12/11/16 |
| 4 ints, Brett Favre vs. Chicago, 12/25/05 | FOUR INTERCEPTIONS THROWN | 4 ints, Baker Mayfield vs. Cleveland, 12/25/21 |
| 3 ints, Aaron Rodgers @ Detroit, 11/06/22 | THREE INTERCEPTIONS THROWN | 3 ints, Daniel Jones @ N.Y. Giants, 12/01/19 |
| 2 ints, Jordan Love @ Detroit, 01/09/22 | TWO INTERCEPTIONS THROWN | 2 ints, Dak Prescott vs. Dallas, 11/13/22 |
| | RUSHING | |
| * Never Has Happened * | 300 YARDS RUSHING | * Never Has Happened * |
| 218 yards, Ahman Green vs. Denver, 12/28/03 | 200+ YARDS RUSHING | 210 yards, Adrian Peterson vs. Minnesota, 12/02/12 |
| 218 yards, Ahman Green vs. Denver, 12/28/03 | 200 YARDS RUSHING | 210 yards, Adrian Peterson vs. Minnesota, 12/02/12 |
| 168 yards, Aaron Jones vs. Detroit, 09/20/20 | 150-199 YARDS RUSHING | 163 yards, Dalvin Cook vs. Minnesota, 11/01/20 |
| 138 yards, Aaron Jones vs. Dallas, 11/13/22 | 100 YARDS RUSHING | 115 yards, Tony Pollard vs. Dallas, 11/13/22 |
| 138 yards, Aaron Jones vs. Dallas, 11/13/22 | 100-149 YARDS RUSHING | 115 yards, Tony Pollard vs. Dallas, 11/13/22 |
| 106 yards/106 yards, DeShawn Wynn/Ryan Grant vs. Detroit, 12/28/08 | TWO 100-YARD RUSHERS | 149 yards/101 yards, Tony Dorsett/Robert Newhouse vs. Dallas, 11/12/78 |
| * Never Has Happened * | FIVE TOUCHDOWNS RUSHING | * Never Has Happened * |
| 4 tds, Aaron Jones: (18, 3, 5, 1) @ Dallas, 10/06/19 | FOUR TOUCHDOWNS RUSHING | 4 tds, DeAngelo Williams: (1, 1, 1, 1) vs. Carolina, 11/30/08 |
| 3 tds, Aaron Jones: (5, 1, 13) vs. Carolina, 11/10/19 | THREE TOUCHDOWNS RUSHING | 3 tds, Dalvin Cook: (21, 1, 1) vs. Minnesota, 11/01/20 |
| 2 tds, AJ Dillon: (4, 7) vs. Minnesota, 01/02/22 | TWO TOUCHDOWNS RUSHING | 2 tds, Tyler Huntley: (3, 8) @ Baltimore, 12/19/21 |
| Ryan Grant: (3, 56)/Brandon Jackson: (6, 4) vs. Seattle, 12/27/09 | TWO PLAYERS WITH TWO TD RUSHING | Tony Dorsett (9, 33)/Robert Newhouse (14, 3) vs. Dallas, 11/12/78 |
| 1 td, Edgar Bennett (3, 1, 13)/Reggie Cobb (9)/ Brett Favre (36) @ Chicago, 10/31/94 | THREE PLAYERS WITH ONE TD RUSHING | 1 td, Alfred Anderson (8)/Ted Brown (12)/Darrin Nelson (12) vs. Minnesota, 12/07/86 |
| 168 yards, Aaron Jones vs. Detroit, 09/20/20 | 150 YARDS RUSHING | 163 yards, Dalvin Cook vs. Minnesota, 11/01/20 |
| 31 att., Ryan Grant vs. Indianapolis, 10/19/08 | 30+ RUSHING ATTEMPTS | 30 att., Dalvin Cook vs. Minnesota, 11/01/20 |
| 65 yards, AJ Dillon vs. Dallas, 11/13/22 | 50-74 YARDS RUSHING | 67 yards, Devin Singletary @ Buffalo, 10/30/22 |
| 138 yards, Aaron Jones vs. Dallas, 11/13/22 | 75+ YARDS RUSHING | 87 yards, Derrick Henry vs. Tennessee, 11/17/22 |
| 31 att., Ryan Grant vs. Indianapolis, 10/19/08 | 30-39 RUSHING ATTEMPTS | 30 att., Dalvin Cook vs. Minnesota, 11/01/20 |
| * Never Has Happened * | 40+ RUSHING ATTEMPTS | 40 att., Shaun Alexander @ Seattle, 11/27/06 |
| * Never Has Happened * | 400 YARDS RUSHING (TEAM) | * Never Has Happened * |
| 303 yards, Green Bay 37, Baltimore Colts 14 @ Green Bay, 10/18/53 | 300 YARDS RUSHING (TEAM) | 313 yards, Dallas 42, Green Bay 14 @ Milwaukee, 11/12/78 |
| 207 yards, Green Bay 31, Dallas 28 vs. Dallas, 11/13/22 | 200 YARDS RUSHING (TEAM) | 219 yards, Green Bay 24, Cleveland 22 vs. Cleveland, 12/25/21 |
| 207 yards, Green Bay 31, Dallas 28 vs. Dallas, 11/13/22 | 200-299 YARDS RUSHING (TEAM) | 219 yards, Green Bay 24, Cleveland 22 vs. Cleveland, 12/25/21 |
| 207 yards, Green Bay 31, Dallas 28 vs. Dallas, 11/13/22 | 200+ YARDS RUSHING (TEAM) | 219 yards, Green Bay 24, Cleveland 22 vs. Cleveland, 12/25/21 |
| * Never Has Happened * | 300+ YARDS RUSHING (TEAM) | * Never Has Happened * |

RECEIVING

| | RECEIVING | |
|---|--|---|
| 123 yards/115 yards, Marquez Valdes- Scantling/Davante Adams @ Minnesota, 11/21/21 | TWO 100-YARD RECEIVERS | 109 yards/101 yards, Amon-Ra St. Brown/Kalif Raymond @ Detroit, 01/09/22 |
| * Never Has Happened * | FIVE TOUCHDOWN RECEPTIONS | * Never Has Happened * |
| 4 tds, Sterling Sharpe (1, 36, 30, 5) @ Dallas, 11/24/94 | FOUR TOUCHDOWN RECEPTIONS | * Never Has Happened * |
| 3 tds, Christian Watson: (58, 39, 7) vs. Dallas, 11/13/22 | THREE TOUCHDOWN RECEPTIONS | 3 tds, Vincent Jackson: (23, 5, 29) @ San Diego, 11/06/11 |
| 2 tds, Christian Watson: (14, 8) vs. Tennessee, 11/17/22 | TWO TOUCHDOWN RECEPTIONS | 2 tds, Austin Hooper: (3, 16) vs. Tennessee, 11/17/22 |
| Randall Cobb: (22, 3)/Jordy Nelson: (3, 11) @ Chicago, 09/28/14 | TWO PLAYERS WITH TWO TD RECEPTIONS | Hassan Jones (36, 17)/Steven Jordan (23, 2) @ Minnesota, 09/28/86 |
| 206 yards, Davante Adams @ Cincinnati, 10/10/21 | 150 YARDS RECEIVING | 150 yards, CeeDee Lamb vs. Dallas, 11/13/22 |
| 10 , Robert Tonyan vs. N.Y. Jets, 10/16/22 | 10 OR MORE RECEPTIONS | 11 , CeeDee Lamb vs. Dallas, 11/13/22 |
| 107 yards, Christian Watson vs. Dallas, 11/13/22 | 100-149 YARDS RECEIVING | 111 yards, Treylon Burks vs. Tennessee, 11/17/22 |
| 173 yards, Davante Adams @ San Francisco, 11/05/20 | 150-199 YARDS RECEIVING | 150 yards, CeeDee Lamb vs. Dallas, 11/13/22 |
| 206 yards, Davante Adams @ Cincinnati, 10/10/21 | 200-299 YARDS RECEIVING | 226 yards, Amari Cooper @ Dallas, 10/06/19 |
| * Never Has Happened * | 300+ YARDS RECEIVING | * Never Has Happened * |
| | COMBINED YARDS | |
| 103 yards/344 yards, Aaron Jones/Aaron Rodgers @ Cincinnati, 10/10/21 | 100-YARD RUSHER AND 300-YARD PASSER | 108 yards/307 yards, Christian McCaffrey/Kyle Allen vs. Carolina, 11/10/19 |
| 121 yards/341 yards, Davante Adams/Aaron Rodgers vs. Chicago, 12/12/21 | 100-YARD RECEIVER AND 300-YARD PASSER | 111 yards/333 yards, Treylon Burks/Ryan Tannehill vs. Tennessee, 11/17/22 |
| 138 yards/107 yards, Aaron Jones/Christian Watson vs. Dallas, 11/13/22 | 100-YARD RUSHER AND 100-YARD RECEIVER | 115 yards/150 yards, Tony Pollard/CeeDee Lamb vs. Dallas, 11/13/22 |
| 103 yards/344 yards/206 yards, Aaron Jones/Aaron Rodgers Davante Adams @ Cincinnati, 10/10/21 | 100-YARD RUSHER, 300-YARD PASSER, 100-YARD RECEIVER | 108 yards/307 yards/120 yards, Christian McCaffrey/Kyle Allen DJ Moore vs. Carolina, 11/10/19 |
| 132 yards/178/128 yards, James Starks/James Jones/Randall Cobb vs. Washington, 09/15/13 | 100-YARD RUSHER/TWO 100-YARD RECEIVERS | 137 yards/116/102 yards, Rob Kelley/Pierre Garcon/Jamison Crowder @ Washington, 11/20/16 |
| 123/115 yards/385 yards, Marquez Valdes- Scantling/Davante Adams/Aaron Rodgers @ Minnesota, 11/21/21 | TWO 100-YARD RECEIVERS/300-YARD PASSER | 125/118 yards/334 yards, Allen Robinson II/Anthony Miller/Mitchell Trubisky vs. Chicago, 12/15/19 |
| | DEFENSE | |
| 63 yards, De'Vondre Campbell: (13:42) (Shotgun) 4- T.Heinicke pass short right intended for 23-J McKissic INTERCEPTED by 59-D.Campbell [52-R.Gary] at GB 37. 59- O.Campbell for 63 yards, TOUCHDOWN. @ Washington, 10/23/22 | INTERCEPTED PASS RETURNED FOR A TOUCHDOWN | 40 yards, Jack Jones: (:22) (No Huddle, Shotgun) 12- A.Rodgers pass short right intended for 13-A.Lazard INTERCEPTED by 13-Ja.Jones at GB 40. 13-Ja.Jones for 40 yards, TOUCHDOWN. vs. New England, 10/02/22 |
| 14 yards, Preston Smith: (3:20) (Shotgun) 10-M.Trubisky sacked at CHI 11 for -7 yards (55-25mith), FUMBLES (55- Zsmith) [55-Zsmith], RECOVERD by G8-91-9 Smith at CHI 14. 91-P.Smith for 14 yards, TOUCHDOWN. vs. Chicago, 11/29/20 | FUMBLE RETURNED FOR A TOUCHDOWN | 15 yards, Desmond Trufant: (14:17) (Shotgun) 12- ARodgers sacked at GB 21 for -9 yards (44:V Beasley). FUMBLES (44:V Beasley). FOCVBED by AT-21-D Trufant at GB 15.21-D Trufant for 15 yards, TOUCHDOWN. The Reguy Official reviewed the backward pass ruling, and the Jaly was Upheid. The ruling on the field stands. @ Altafita, 09/17/17 |
| Josiah Deguara: (15) (Punt formation) 6-J.Gillan left end ran ob in End Zone for -3 yards, SAFETY (81-J.Deguara). Penalty on NYG-27-J.Pinnock, Offensive Holding, declined. vS. N.Y. Giants, 10/09/22 | SAFETY SCORED | Mark Barron: (2:54) 33-A.Jones up the middle tackled in End Zone for -1 yards, SAFETY (26-M.Barron). @ L.A. Rams, 10/28/18 |
| Green Bay 17, Seattle 0 vs. Seattle, 11/14/21 | SHUTOUT | Detroit 31, Green Bay 0 vs. Detroit, 12/30/18 |
| 5.0 sk, Vonnie Holliday vs. Buffalo, 12/22/02 | FIVE+ SACK GAME | 5.0 sk, Antwan Odom vs. Cincinnati, 09/20/09 |
| * Never Has Happened * | SIX+ SACK GAME | * Never Has Happened * |
| 5.0 sk, Vonnie Holliday vs. Buffalo, 12/22/02 | FIVE-SACK GAME | 5.0 sk, Antwan Odom vs. Cincinnati, 09/20/09 |
| 4.0 sk, Kabeer Gbaja-Biamila @ Chicago, 01/02/05 | FOUR-SACK GAME | 4.0 sk, Chris Clemons @ Seattle, 09/24/12 |
| 3.0 sk, Za'Darius Smith vs. Atlanta, 10/05/20 | THREE-SACK GAME | 3.0 sk, Ezekiel Ansah @ Detroit, 12/31/17 |
| 2.0 sk, Rashan Gary vs. New England, 10/02/22 | TWO-SACK GAME | 2.0 sk, Quinnen Williams vs. N.Y. Jets, 10/16/22 |
| * Never Has Happened * | TWO INTERCEPTIONS BY TEAMMATES | Deltha O'Neal: (0, 21)/Odell Thurman: (0, 10) @ Cincinnati, 10/30/05 |
| 2 fr, Morgan Burnett @ Detroit, 11/28/13 | TWO OPPONENT FUMBLE RECOVERIES | 2 fr, Eric Kendricks @ Minnesota, 12/23/19 |
| 82t yards, Casey Hayward vs. Chicago, 11/09/14 | 70+ YARD INTERCEPTION RETURN | 75t yards, William Jackson III vs. Cincinnati, 09/24/17 |
| 2 ints, Rudy Ford vs. Dallas, 11/13/22 | TWO INTERCEPTIONS | 2 ints, Kerby Joseph @ Detroit, 11/06/22 |
| 3 ints, Tom Flynn vs. Detroit, 10/28/84 | THREE INTERCEPTIONS | 3 ints, Vencie Glenn @ Minnesota, 12/27/92 |
| 4 ints, Willie Buchanon @ San Diego, 09/24/78 | FOUR INTERCEPTIONS | * Never Has Happened * |
| | | |

| | THE EAST TITLE | |
|---|--|--|
| 24 yards, Detroit 40, Green Bay 10 @ Detroit, 11/28/13 | LESS THAN 25 RUSHING YARDS | 16 yards, Green Bay 20, Tampa Bay 3 @ Tampa Bay, 12/21/14 |
| 38 yards, Washington 23, Green Bay 21 @ Washington, 10/23/22 | LESS THAN 50 RUSHING YARDS | 34 yards, Green Bay 14, Tampa Bay 12 @ Tampa Bay, 09/25/22 |
| 88 yards, Tennessee 27, Green Bay 17 vs. Tennessee, 11/17/22 | LESS THAN 100 RUSHING YARDS | 56 yards, Tennessee 27, Green Bay 17 vs. Tennessee, 11/17/22 |
| * Never Has Happened * | LESS THAN 50 NET PASSING YARDS | 48 yards, Green Bay 27, Chicago 10 vs. Chicago, 09/18/22 |
| 96 yards, Green Bay 24, Carolina 16 vs. Carolina, 12/19/20 | LESS THAN 100 NET PASSING YARDS | 99 yards, N.Y. Jets 27, Green Bay 10 vs. N.Y. Jets, 10/16/22 |
| 137 yards, Detroit 15, Green Bay 9 @ Detroit, 11/06/22 | LESS THAN 150 NET PASSING YARDS | 96 yards, Green Bay 24, Carolina 16 vs. Carolina, 12/19/20 |
| 139 yards, Green Bay 23, Minnesota 10 @ Minnesota, 12/23/19 | LESS THAN 150 YARDS NET OFFENSE | 140 yards, Denver 29, Green Bay 10 @ Denver, 11/01/15 |
| 139 yards, Green Bay 23, Minnesota 10 @ Minnesota, 12/23/19 | LESS THAN 200 YARDS NET OFFENSE | 198 yards, San Francisco 37, Green Bay 8 @ San Francisco, 11/24/19 |
| 254 yards, Detroit 15, Green Bay 9 @ Detroit, 11/06/22 | LESS THAN 300 YARDS NET OFFENSE | 271 yards, Tennessee 27, Green Bay 17 vs. Tennessee, 11/17/22 |
| 4 to, Green Bay 24, Cleveland 22 vs. Cleveland, 12/25/21 | FORCED THREE+ TURNOVERS | 3 to, Detroit 15, Green Bay 9 @ Detroit, 11/06/22 |
| 4 to, Indianapolis 34, Green Bay 31 @ Indianapolis, 11/22/20 | FORCED FOUR TURNOVERS | 4 to, Green Bay 24, Cleveland 22 vs. Cleveland, 12/25/21 |
| 5 to, Baltimore 23, Green Bay 0 vs. Baltimore, 11/19/17 | FORCED FIVE+ TURNOVERS | 6 to, Green Bay 38, Seattle 10 vs. Seattle, 12/11/16 |
| 2 to, Green Bay 31, Dallas 28 vs. Dallas, 11/13/22 | AT LEAST ONE TURNOVER | 1 to, Tennessee 27, Green Bay 17 vs. Tennessee, 11/17/22 |
| | SPECIAL TEAMS | |
| 108 yards, Randall Cobb: 6-T.Morstead kicks 73 yards from V0 35 to GB -8. 18-R.Cobb for 108 yards, TOUCHDOWN. VS. New Orleans, 09/08/11 | KICKOFF RETURNED FOR A TOUCHDOWN | 99 yards, Andre Roberts: 2-M.Crosby kicks 64 yards from GB 35 to NYJ 1. 19-A.Roberts for 99 yards, TOUCHDOWN. @ N.Y. Jets, 12/23/18 |
| 55 yards, Micah Hyde: (5:04) 6-S.Martin punts 45 yards to GB 45, Center-48-D.Muhlbach. 33-M.Hyde for 55 yards, TOUCHDOWN. vs. Detroit, 12/28/14 | PUNT RETURNED FOR A TOUCHDOWN | 97 yards, Jakeem Grant Sr.: (1:54) 7-C.Bojorquez punts 47 yards to CHI 3, Center-46-S.Wirtel. 17-J.Grant for 97 yards, TOUCHDOWN. VS. Chicago, 12/12/21 |
| 57 yards, Willie Buchanon (Chester Marcol, Kicker) @ Vew Orleans, 12/17/72 | BLOCKED FIELD GOAL RETURNED FOR A TOUCHDOWN | Quinnen Williams: (15:00) 2-M.Crosby 47 yard field goal is BLOCKED (95-Q.Williams), Center-56-J.Coco, Holder-16- P.O'Donnell. VS. N.Y. Jets, 10/16/22 |
| Geronimo Allison: (7:33) 6-M.Wile punt is BLOCKED by 81- 3.Allison, Center-47-K.McDermott, RECOVERED by GB-37- J.Jackson at MIN -1. TOUCHDOWN. vs. Minnesota, J9/16/18 | BLOCKED PUNT RETURNED FOR A TOUCHDOWN | Micheal Clemons: (5:52) 16-P.0' Donnell punt is BLOCKED by 72-M.Clemons, Center-56-J.Coco, RECOVERED by NVJ-39- W.Parks at GB 20. 39-W.Parks for 20 yards, TOUCHDOWN, VS. N.Y. Jets, 10/16/22 |
| 54 yards, Mason Crosby: (13:22) 2-M.Crosby 54 yard field joal is GOOD, Center-46-S.Wirtel, Holder-7-C.Bojorquez. @ Winnesota, 11/21/21 | MADE FIELD GOAL OF 50 YARDS OR LONGER | 56 yards, Greg Joseph: (9:51) 1-G.Joseph 56 yard field goal is GOOD, Center-42-A.DePaola, Holder-14-R.Wright. @ Minnesota, 09/11/22 |
| 17 yards, Mason Crosby: (15:00) 2-M.Crosby 47 yard field loal is BLOCKED (95-0. Williams), Center-56-J.Coco, Holder-16- 2.0 Donnell. vs. N.Y. Jets, 10/16/22 | BLOCKED FIELD GOAL | 42 yards, Chris Blewitt: (11:26) 12-C.Blewitt 42 yard field goal is BLOCKED (93-T.Staton), Center-54-C.Cheeseman, Holder-5-T.Way. VS. Washington, 10/24/21 |
| Pat O'Donnell: (5:52) 16-P.O'Donnell punt is BLOCKED by 72- M.Clemons, Center-56-L.Ocoo, RECOVERED by NYJ-39-W.Parks at GB 20. 39-W.Parks for 20 yards, TOUCHDOWN. vs. N.Y. Jets, 10/16/22 | BLOCKED PUNT | Matt Wile: (7:33) 6-M.Wile punt is BLOCKED by 81-G.Allison, Center-47-K.McDermott, RECOVERED by GB-37-J.Jackson at MIN -1. TOUCHDOWN. vs. Minnesota, 09/16/18 |
| Mason Crosby: 2-M.Crosby extra point is No Good, Wide Sight, Center-46-S.Wirtel, Holder-7-C.Bojorquez. @ Detroit, 01/09/22 | MISSED POINT AFTER TOUCHDOWN ATTEMPT | Josh Lambo: 6-J.Lambo extra point is No Good, Hit Right Upright, Center-46-M.Cox, Holder-4-R.Stonehouse. VS. Tennessee, 11/17/22 |
| Dan Bailey [Tony Brown blocked]: 5-D.Bailey extra point is Blocked (28-T.Brown), Center-58-A.Cutting, Holder-2- B.Colquitt. vs. Minnesota, 09/15/19 | POINT AFTER TOUCHDOWN ATTEMPT BLOCKED | Mason Crosby [Denico Autry blocked]: 2-M.Crosby extra point is Blocked (96-D Autry), Center-56-J.Coco, Holder-16- P.O Donnell. DEFENSIVE TWO-POINT ATTEMPT. 53-D.Cole recovered the blocked kick. ATTEMPT FAILS. VS. Tennessee, 11/17/22 |
| Jermaine Whitehead: 2-M.Crosby kicks onside 14 yards from BB 35 to GB 49. RECOVERED by GB-35-J.Whitehead. @ Detroit, 12/31/17 | SUCCESSFUL ONSIDE KICK | Khalil Herbert: 2-C.Santos kicks onside 19 yards from CHI 35 to GB 46. RECOVERED by CHI-24-K.Herbert. VS. Chicago, 12/12/21 |
| 5 fg, Mason Crosby: (37, 40, 31, 48, 36) vs. Minnesota, 09/16/18 | FIVE FIELD GOALS | 5 fg, Matt Prater: (26, 22, 41, 51, 54) vs. Detroit, 10/14/19 |
| * Never Has Happened * | SIX FIELD GOALS | * Never Has Happened * |
| 54 yards, Mason Crosby: (13:22) 2-M.Crosby 54 yard field poal is GOOD, Center-46-S.Wirtel, Holder-7-C.Bojorquez. @ Winnesota, 11/21/21 | 50-59 YARD FIELD GOAL | 56 yards, Greg Joseph: (6:52) 1-G.Joseph 29 yard field goal is GOOD, Center-42-A.DePaola, Holder-14-R.Wright. @ Minnesota, 09/11/22 |
| 4 fg, Mason Crosby: (44, 44, 22, 49) @ Cincinnati, 10/10/21 | FOUR FIELD GOALS | 4 fg, Rodrigo Blankenship: (37, 32, 43, 39) @ Indianapolis, 11/22/20 |
| * Never Has Happened * | 60+ YARD FIELD GOAL | 63 yards, David Akers: (:02) 2-D.Akers 63 yard field goal is GOOD, Center-86-B.Jennings, Holder-4-A.Lee. VS. San Francisco, 09/09/12 |

| | THE LAST TIME | |
|---|--|--|
| 3 fg, Mason Crosby: (35, 36, 37) vs. Minnesota, 01/02/22 | THREE FIELD GOALS | 3 fg, Joey Slye: (22, 31, 19) @ Washington, 10/23/23 |
| 65 yards, Trevor Davis @ Cleveland, 12/10/17 | 50-69 YARD PUNT RETURN | 62t yards, Devin Hester @ Chicago, 09/27/1 |
| 5t yards, Micah Hyde vs. Philadelphia, 11/16/14 | 70-89 YARD PUNT RETURN | 73t yards, Jalen Reagor vs. Philadelphia, 12/06/2 |
| 2 yds, Pat O'Donnell vs. N.Y. Jets, 10/16/22 | 60-69 YARD PUNT | 68 yds, Tress Way @ Washington, 10/23/2 |
| 3t yards, Micah Hyde @ Minnesota, 10/27/13 | 90+ YARD PUNT RETURN | 97t yards, Jakeem Grant Sr. vs. Chicago, 12/12/2 |
| 2 yds, Pat O'Donnell vs. Chicago, 09/18/22 | 70+ YARD PUNT | 73 yds, Jon Ryan @ Seattle, 09/24/1 |
| 4 yards, Jeff Janis vs. Chicago, 11/26/15 | 50-69 YARD KICKOFF RETURN | 68 yards, Trenton Cannon @ San Francisco 09/26/2 |
| 0 punts, Jon Ryan vs. New England, 11/19/06 | PUNTED 10+ TIMES | 10 punts, Chris Kluwe vs. Minnesota, 12/21/0 |
| 0 yards, Jeff Janis @ Minnesota, 11/22/15 | 70-89 YARD KICKOFF RETURN | 71 yards, Jamal Agnew @ Detroit, 12/13/2 |
| 08t yards, Randall Cobb vs. New Orleans, 09/08/11 | 90+ YARD KICKOFF RETURN | 99t yards, Andre Roberts @ N.Y. Jets, 12/23/1 |
| | TEAM/MISCELLANEOUS | |
| 22 yards, Green Bay 522, Minnesota 382 @ Ninnesota, 09/13/20 | 500 TOTAL YARDS OF OFFENSE | 563 yards, Dallas 563, Green Bay 335 @ Dallas 10/06/1 |
| 15 yards, Dallas 421, Green Bay 415 vs. Dallas, 1/13/22 | 400 TOTAL YARDS OF OFFENSE | 408 yards, Tennessee 408, Green Bay 271 vs Tennessee, 11/17/2 |
| T: (607) (No Huddle, Shotgun) M Sancher; pass short right traded for B Calek (MTREPGTED b), PLepspers at Cale & Peppers for 52 yards, TOUCHDOWN, PENALTY on PHI- Sancher, Low Block, 15 yards, enforced between downs.ST: (1049) (No Huddle, Shotgun) M Sancher PMIBLES (Aborted) at B 39, RECOVERED by GB-C Hayward at PHI 49. Chardred) at B 39, RECOVERED by GB-C Hayward for PHI 49. Chardred by ands. TOUCHDOWN DEF; (338) (Ostiogun) A Rodgers pass hort right to D.Adams for 5 yards, TOUCHDOWNUEF; (2-04) Rodgers pass deep right to J.Alson tor 27 yards, OUCHDOWN DEF; (1452) (Nohqun) A Rodgers pass short left by Cardborn 27 yards, TOUCHDOWNUEF; (2-16) Lavy right tackle for yards, TOUCHDOWNUEF; (1452) (Nohqun) A Rodgers pass short left OUCHDOWN PERVIEN Y on GB. (Insorstanike Conduct, 15 ards, enforced between downs. vs. Philadelphia, 11/16/14 | TOUCHDOWN ON OFFENSE, DEFENSE AND SPECIAL TEAMS | ST: (652) (Shotgum) J.Freeman pass short right to D.Ward for: yards. TOUCHOOWNS1: (1144) (Shotgum) J.Freeman pass shor that to K.Winslow for 7 yards. TOUCHDOWNLST: (420) (Shotgum J.Freeman pass short right to S.Stroughter for 7 yards TOUCHOOWN DEF: (52) (Shotgum) A Rodgers pass deep let intended for D.Driver INTERCEPTED by T.Jackson at GB 33 T.Jackson for S3 yards. TOUCHDOWN. DF: (1209) (Pun formation) J.Kapinos punt is BLOCKED by C.Hayes. Center B.Goode, RECOVERED by TRBasher tor 3 yards, TOUCHDOWN. @ Tampa Bay, 11/08/05 |
| aron Rodgers: TWO-POINT CONVERSION ATTEMPT. 12- .Rodgers pass to 33-A.Jones is complete. ATTEMPT SUCCEEDS. s. Tennessee, 11/17/22 | MADE TWO-POINT CONVERSION | Jamaal Williams: (Run formation) TWO-POINT CONVERSIO ATTEMPT. 30-Ja.Williams rushes left end. ATTEMPT SUCCEEDS @ Detroit, 11/06/23 |
| Aaron Rodgers: (Pass formation) TWO-POINT CONVERSION ITTEMPT. 12-A.Rodgers pass to 13-A.Lazard is incomplete. ITTEMPT FAILS. @ Detroit, 11/06/22 | FAILED TWO-POINT CONVERSION | Tom Brady: TWO-POINT CONVERSION ATTEMPT. 12-T.Brad pass to 17-R.Gage is incomplete. ATTEMPT FAILS. @ Tamp. Bay, 09/25/22 |
| reen Bay 53, Philadelphia 20 vs. Philadelphia, 11/16/14 | 50 POINTS | New Orleans 51, Green Bay 29 @ New Orleans, 11/24/0 |
| reen Bay 45, Chicago 30 vs. Chicago, 12/12/21 | 40 POINTS | Washington 42, Green Bay 24 @ Washington, 11/20/1 |
| ireen Bay 31, Dallas 28 vs. Dallas, 11/13/22 | OVERTIME WIN | Indianapolis 34, Green Bay 31 @ Indianapolis, 11/22/2 |
| ndianapolis 34, Green Bay 31 @ Indianapolis, 11/22/20 | OVERTIME LOSS | Green Bay 31, Dallas 28 vs. Dallas, 11/13/2 |
| linnesota 29, Green Bay 29 vs. Minnesota, 09/16/18 | OVERTIME TIE | Minnesota 29, Green Bay 29 vs. Minnesota, 09/16/1 |
| ireen Bay 21, Carolina 0 vs. Carolina, 10/19/14 | 20 FIRST-QUARTER POINTS | Tennessee 21, Green Bay 0 @ Tennessee, 11/13/1 |
| reen Bay 21, Chicago 0 vs. Chicago, 09/18/22 | 20 SECOND-QUARTER POINTS | Chicago 24, Green Bay 21 VS. Chicago, 12/12/2 |
| reen Bay 20, Minnesota 0 @ Minnesota, 10/23/11 | 20 THIRD-QUARTER POINTS | Arizona 21, Green Bay 8 @ Arizona, 12/27/1 |
| ireen Bay 21, Chicago 3 VS. Chicago, 09/09/18 | 20 FOURTH-QUARTER POINTS | Minnesota 24, Green Bay 14 @ Minnesota, 09/13/2 |
| reen Bay 17, Seattle 0 vs. Seattle, 11/14/21 | SHUTOUT AT HOME | Detroit 31, Green Bay 0 vs. Detroit, 12/30/1 |
| reen Bay 9, N.Y. Jets 0 @ N.Y. Jets, 10/31/10 | SHUTOUT ON THE ROAD | * Never Has Happened |
| reen Bay 31, Dallas 28 vs. Dallas, 11/13/22 | OVERTIME WIN AT HOME | Miami 23, Green Bay 20 vs. Miami, 10/17/1 |
| ireen Bay 25, Cincinnati 22 @ Cincinnati, 10/10/21 | OVERTIME WIN ON THE ROAD | Indianapolis 34, Green Bay 31 @ Indianapolis, 11/22/2 |
| 2 pen, Green Bay 31, Detroit 24 @ Detroit, 12/13/20 | 10 PENALTIES | 11 pen, Green Bay 34, Dallas 24 @ Dallas, 10/06/1 |
| td, Washington 23, Green Bay 21 6:45) A Rodgers pass short middle to A Jones for 4 ards, TOUCHDOWN. 13:42) (Shotgun) T.Heinicke pass short right ritended for J.McKissic INTERCEPTED by Campbell (F.Gary) at GB 37. D.Campbell for 63 ards, TOUCHDOWN. 3:30) (Shotgun A Rodgers pass deep left to Jones for 21 yards, TOUCHDOWN. @ Washington, 0/23/22 | THREE TOTAL TOUCHDOWNS | 3 td, Buffalo 27, Green Bay 1 (3:40) J.Allen pass short left to D.Khox for 1 yars TOUCHOUW (15:00) (Shotgun) J.Allen pass deep right to S.Digg for 26 yards, TOUCHODW I, J.Reed (2:00) I.McKanale ett end for 7 yards TOUCHDOWW. @ Buffalo, 10/30/2 |
|) pen, Detroit 37, Green Bay 30 @ Detroit, 01/09/22 | NO PENALTIES | 0 pen, Tampa Bay 38, Green Bay 10 @ Tampa Bay 10/18/2 |
|) to, Tennessee 27, Green Bay 17 vs. Tennessee, 11/17/22 | NO TURNOVERS | 0 to, N.Y. Jets 27, Green Bay 10 vs. N.Y. Jets 10/16/2 |
| | | |

| 4 td, Green Bay 31, Dallas 28 (5:02) A Rodgers pass deep right to C.Watson for 58 yards, TOUCHDOWN. (1:48) A.Jones up the middle for 12 yards, TOUCHDOWN, A Rodgers pass deep middle to C.Watson for 99 yards, TOUCHDOWN. (2:33) A Rodgers pass short left to C.Watson for 7 yards, TOUCHDOWN. vs. Dallas, 11/13/22 | FOUR TOTAL TOUCHDOWNS | 4 td. Tennessee 27, Green Bay 17 (10:36) (Shotgun) R. Tannehill pass short left to D.Hilliard for 14 yards, TOUCHDOWN. (:36) D.Henry left tackle for 4 yards, TOUCHDOWN. (:52) (Shotgun) D.Henry pass short middle to A.Hooper for 3 yards, TOUCHDOWN. (15:00) (Shotgun) R.Tannehill pass deep middle to A.Hooper for 16 yards, TOUCHDOWN. |
|--|--|---|
| 41:16 TOP, Green Bay 43, Minnesota 34 @ Minnesota, 09/13/20 | OVER 40:00 TIME OF POSSESSION (NON-OT) | 40:26 TOP, Detroit 40, Green Bay 10 @ Detroit, 11/28/13 |
| @ Washington, 10/23/22 | NO SACKS/NO INTERCEPTIONS ALLOWED | @ New Orleans, 09/12/21 |
| (7, 7, 14, 7 Points), Green Bay 35, Detroit 17 vs. Detroit, 09/20/21 | SCORE TOUCHDOWN IN EACH QUARTER | (7, 7, 6, 7 Points), Tennessee 27, Green Bay 17 vs. Tennessee, 11/17/22 |
| 31 (first half), Green Bay 34, Detroit 27 vs. Detroit, 09/25/16 | 30 ONE-HALF POINTS | 35 (first half), Tennessee 47, Green Bay 25 @ Tennessee, 11/13/16 |
| Green Bay 37, Minnesota 10 vs. Minnesota, 01/02/22 | WON GAME BY 20+ POINTS | New Orleans 38, Green Bay 3 @ New Orleans, 09/12/21 |

TRANSACTIONS BY DATE

| | | PLAYER | TRANSACTION |
|--------------|----------|---------------------------------|--|
| 11/17 | | Randall Cobb | Activated off injured reserve |
| 11/17 | LB | La'Darius Hamilton | Elevated from the practice squad to the active roster for gameday |
| 11/15 | RB | Kylin Hill | Released |
| 11/15 | WR | Amari Rodgers | Released |
| 11/15 | | Patrick Taylor | Signed to active roster from practice squad |
| 11/15 | | Tim Ward | Signed to practice squad |
| 11/15 | | Dede Westbrook Ramiz Ahmed | Signed to practice squad Elevated from the practice squad to the |
| 11/12 | ĸ | namiz Annou | active roster for gameday |
| 11/12 | СВ | Corey Ballentine | Signed to active roster from practice squad |
| 11/12 | LB | La'Darius Hamilton | Elevated from the practice squad to the |
| 11/12 | CP | Eric Stokes | active roster for gameday Placed on injured reserve |
| 11/10 | | Johnathan Abram | Claimed off waivers from the Las Vegas |
| | | | Raiders |
| 11/9 | WR | Jeff Cotton | Signed to practice squad |
| 11/9 | LB WR | Rashan Gary | Placed on injured reserve |
| 11/8 11/5 | LB | Kawaan Baker Krys Barnes | Released from practice squad Activated off injured reserve |
| 11/3 | RB | Patrick Taylor | Signed to practice squad |
| 11/2 | RB | Kylin Hill | Activated off reserve/physically unable to |
| 44/4 | 1.0 | Kaba Jana | perform |
| 11/1 11/1 | LB RB | Kobe Jones | Released from practice squad |
| 10/29 | | Patrick Taylor Innis Gaines | Released Elevated from the practice squad to the |
| | | | active roster for gameday |
| 10/29 | LB | Kobe Jones | Elevated from the practice squad to the |
| 10/25 | TF | Josh Babicz | active roster for gameday Signed to practice squad |
| 10/25 | | Shaun Beyer | Released from practice squad |
| 10/22 | WR | Randall Cobb | Placed on injured reserve |
| 10/22 | LB | La'Darius Hamilton | Elevated from the practice squad to the |
| 10/22 | C/G | Jake Hanson | active roster for gameday Placed on injured reserve |
| 10/22 | | Sammy Watkins | Activated off injured reserve |
| 10/19 | WR | Kawaan Baker | Signed to practice squad |
| 10/18 | CB | Benjie Franklin | Released from practice squad |
| 10/18 | | Innis Gaines | Signed to practice squad |
| 10/18 | 1 | Luke Tenuta | Claimed off waivers from the Indianapolis Colts |
| 10/18 | LB | Ray Wilborn | Released from practice squad |
| 10/15 | | Tipa Galeai | Placed on injured reserve |
| 10/15 | | Juwann Winfree | Elevated from the practice squad to the |
| 10/4 | LB | Eric Wilson | active roster for gameday Signed off the New Orleans Saints' practice |
| 10/4 | LD | LIIC WIISOII | squad |
| 10/1 | Т | Caleb Jones | Placed on reserve/non-football illness |
| 10/1 | CB | Kiondre Thomas | Elevated from the practice squad to the |
| 9/28 | CB | Corey Ballentine | active roster for gameday Signed to practice squad |
| 9/24 | RB | Patrick Taylor | Signed to active roster from practice squad |
| 9/24 | WR | Sammy Watkins | Placed on injured reserve |
| 9/24 | WR | Juwann Winfree | Elevated from the practice squad to the |
| 9/22 | S | Mike Brown | active roster for gameday Released from practice squad |
| 9/22 | WR | Travis Fulgham | Signed to practice squad |
| 9/20 | WR | Travis Fulgham | Released from practice squad |
| 9/20 | LB | DQ Thomas | Signed to practice squad |
| 9/17 | RB | Patrick Taylor | Elevated from the practice squad to the active roster for gameday |
| 9/14 | S | Mike Brown | Signed to practice squad |
| 9/13 | LB | Krys Barnes | Placed on injured reserve |
| 9/13 | T | Caleb Jones | Signed to active roster from practice squad |
| 9/11 | S | Micah Abernathy | Elevated from the practice squad to the active roster for gameday |
| 9/11 | WR | Juwann Winfree | Elevated from the practice squad to the |
| | | | active roster for gameday |
| 9/5 | K | Ramiz Ahmed | Signed to practice squad |
| 9/2 | S | Micah Abernathy | Signed to practice squad |
| 9/2 9/1 | CB TE | Rico Gafford Shaun Beyer | Released from practice squad Signed to practice squad |
| 9/1 | CB | Benjie Franklin | Signed to practice squad |
| 9/1 | WR | Juwann Winfree | Signed to practice squad |
| 8/31 | S | Micah Abernathy | Released |
| 8/31 | QB | Danny Etling | Signed to practice squad |
| 8/31 | S | Rudy Ford Travis Fulgham | Signed |
| 8/31 8/31 | WR CB | Rico Gafford | Signed to practice squad Signed to practice squad |
| 8/31 | RB | Tyler Goodson | Signed to practice squad |
| 8/31 | LB | La'Darius Hamilton | Signed to practice squad |
| 8/31 | DL | Jack Heflin | Signed to practice squad |
| 8/31 | T | Caleb Jones | Signed to practice squad |
| 8/31 | LB | Kobe Jones | Signed to practice squad |
| 8/31 8/31 | DL RB | Chris Slayton Patrick Taylor | Signed to practice squad Signed to practice squad |
| 8/31 | CB | Kiondre Thomas | Signed to practice squad |
| 8/31 | LB | Ray Wilborn | Signed to practice squad |
| 8/30 | K | Ramiz Ahmed | Released |
| 8/30 | TE | Nate Becker | Waived/Injured |

| | | I DAIL | |
|--------------|-----------|----------------------------------|---|
| 8/30 | DL | Akial Byers | Waived/Injured |
| 8/30 | TE | Sal Cannella | Released |
| 8/30 | S | De'Vante Cross | Released |
| 8/30 | S | Shawn Davis | Waived/Injured |
| 8/30 | CB | Kabion Ento | Released |
| 8/30 8/30 | QB WR | Danny Etling Travis Fulgham | Released Released |
| 8/30 | CB | Rico Gafford | Released |
| 8/30 | S | Innis Gaines | Waived/Injured |
| 8/30 | RB | Tyler Goodson | Released |
| 8/30 | LB | La'Darius Hamilton | Released |
| 8/30 | DL | Jack Heflin | Released |
| 8/30 8/30 | WR | Ishmael Hyman Caleb Jones | Waived/Injured Released |
| 8/30 | LB | Kobe Jones | Released |
| 8/30 | TE | Alizé Mack | Waived/Injured |
| 8/30 | С | Michal Menet | Released |
| 8/30 | DL | Chris Slayton | Released |
| 8/30 | RB | Patrick Taylor | Released |
| 8/30 8/30 | CB I B | Kiondre Thomas Bay Wilborn | Released |
| 8/30 8/30 | RB | Ray Wilborn Dexter Williams | Released |
| 8/30 | WR | Juwann Winfree | Released |
| 8/28 | LB | Ty Summers | Released |
| 8/24 | T/G | Cole Van Lanen | Traded to the Jacksonville Jaguars |
| 8/23 | WR | Danny Davis | Released |
| 8/23 | RB | Kylin Hill | Placed on reserve/PUP list |
| 8/23 8/21 | S C | Vernon Scott Ty Clary | Released Released |
| 8/21 | LB | Chauncey Manac | Released |
| 8/18 | WR | Travis Fulgham | Claimed off waivers from the Denver |
| | | | Broncos |
| 8/17 | S | De'Vante Cross | Signed |
| 8/17 8/16 | WR RB | Malik Taylor BJ Baylor | Released Released |
| 8/16 | TE | Nate Becker | Claimed off waivers from the Carolina |
| | | | Panthers |
| 8/16 | LB | Ellis Brooks | Released |
| 8/16 | TE | Dominique Dafney | Released |
| 8/16 8/16 | G LB | George Moore Bandy Bamsey | Released |
| 8/15 | C | Randy Ramsey Cole Schneider | Released |
| 8/15 | CB | Donte Vaughn | Released |
| 8/14 | K | Ramiz Ahmed | Signed |
| 8/14 | К | Gabe Brkic | Released |
| 8/10 | S | Micah Abernathy | Signed |
| 8/10 | WR | Osirus Mitchell | Released |
| 8/10 8/10 | RB LS | Dexter Williams Steven Wirtel | Signed Released |
| 7/28 | WR | Ishmael Hyman | Signed |
| 7/27 | LB | Caliph Brice | Released |
| 7/26 | С | Ty Clary | Signed |
| 7/26 | WR | Osirus Mitchell | Signed |
| 7/26 | DL | Hauati Pututau | Released |
| 7/26 7/26 | S CB | Tre Sterling Baleigh Texada | Released |
| 7/26 | CB | Raleigh Texada Donte Vaughn | Signed |
| 7/25 | S | Dallin Leavitt | Signed |
| 7/22 | TE | Eli Wolf | Released |
| 7/21 | TE | Sal Cannella | Signed |
| 7/20 | WR | Christian Watson | Signed |
| 6/17 | QB | Kurt Benkert | Released |
| 6/14 | К | Gabe Brkic | Claimed off waivers from the Minnesota Vikings |
| 6/14 | К | Dominik Eberle | Released |
| 6/13 | WR | Allen Lazard | Re-signed |
| 5/26 | WR | Romeo Doubs | Signed |
| 5/26 | 0L | Zach Tom | Signed |
| 5/25 | DL | Chris Slayton | Claimed off waivers from the San Francisco 49ers |
| 5/20 | K | JJ Molson | Released |
| 5/18 | CB | Jaire Alexander | Signed contract extension |
| 5/18 | LS | Jack Coco | Signed |
| 5/18 | T | Yosh Nijman | Re-signed |
| 5/18 | T | Jahmir Johnson | Released |
| 5/12 5/12 | WR TE | Chris Blair Eli Wolf | Released Claimed off waivers from the Indianapolis |
| J/12 | 16 | | Colts |
| 5/9 | LB | Kobe Jones | Signed |
| 5/9 | Т | Rasheed Walker | Signed |
| 5/6 | RB | BJ Baylor | Signed |
| 5/6 | LB | Caliph Brice | Signed |
| 5/6 5/6 | LB DL | Ellis Brooks Akial Byers | Signed Signed |
| 5/6 | S | Tariq Carpenter | Signed |
| 5/6 | WR | Danny Davis | Signed |
| 5/6 | LB | Kingsley Enagbare | Signed |
| 5/6 | DL | Jonathan Ford | Signed |
| 5/6 | RB | Tyler Goodson | Signed |
| 5/0 | 110 | | |

TRANSACTIONS BY DATE

| 5/6 | т | Jahmir Johnson | Signed |
|------|-----|----------------|---|
| 5/6 | Ť | Caleb Jones | Signed |
| 5/6 | LB | Chauncey Manac | Signed |
| 5/6 | G | George Moore | Signed |
| 5/6 | DL | Hauati Pututau | Signed |
| 5/6 | T/G | Sean Rhyan | Signed |
| 5/6 | С | Cole Schneider | Signed |
| 5/6 | S | Tre Sterling | Signed |
| 5/6 | CB | Raleigh Texada | Signed |
| 5/6 | WR | Samori Toure | Signed |
| 5/6 | LB | Quay Walker | Signed |
| 5/6 | DL | Devonte Wyatt | Signed |
| 4/14 | WR | Sammy Watkins | Signed |
| 3/26 | CB | Keisean Nixon | Signed |
| 3/23 | DL | Jarran Reed | Signed |
| 3/21 | CB | Rasul Douglas | Re-signed |
| 3/21 | TE | Robert Tonyan | Re-signed |
| 3/18 | WR | Davante Adams | Traded to the Las Vegas Raiders in exchange for a 2022 first-round pick and a second-round pick |
| 3/18 | Р | Pat O'Donnell | Signed |

| 3/17 | LB | De'Vondre Campbel | l Re-signed |
|------|-----|--------------------|---------------------------|
| 3/15 | QB | Aaron Rodgers | Signed contract extension |
| 3/14 | LB | Preston Smith | Signed contract extension |
| 3/14 | LB | Za'Darius Smith | Released |
| 3/14 | G/T | Billy Turner | Released |
| 2/22 | Κ | Dominik Eberle | Signed |
| 2/7 | TE | Alizé Mack | Signed |
| 1/27 | DL | Jack Heflin | Signed |
| 1/26 | WR | Rico Gafford | Signed |
| 1/26 | CB | Kiondre Thomas | Signed |
| 1/25 | QB | Kurt Benkert | Signed |
| 1/25 | WR | Chris Blair | Signed |
| 1/25 | CB | Kabion Ento | Signed |
| 1/25 | QB | Danny Etling | Signed |
| 1/25 | S | Innis Gaines | Signed |
| 1/25 | LB | La'Darius Hamilton | Signed |
| 1/25 | С | Michal Menet | Signed |
| 1/25 | Κ | JJ Molson | Signed |
| 1/25 | T/G | Cole Van Lanen | Signed |
| 1/25 | LB | Ray Wilborn | Signed |

TRANSACTIONS BY PLAYER

Abernathy, Micah - S

- 8/10/22 Signed
- 8/31/22 Released

9/2/22 Signed to practice squad 9/11/22 Elevated from the practice squad to the active roster for gameday

Abram, Johnathan - S 11/10/22 Claimed off waivers from the Las Vegas Raiders

Adams, Davante - WR

3/18/22 Traded to the Las Vegas Raiders in exchange for a 2022 first-round pick and a second-round pick

Ahmed, Ramiz - K

- 8/14/22 Signed
- 8/30/22 Released

9/5/22 Signed to practice squad 11/12/22 Elevated from the prac-

tice squad to the active roster for gameday

Alexander, Jaire - CB

- 5/18/22 Signed contract extension
- Babicz, Josh TE 10/25/22 Signed to practice squad

Baker, Kawaan - WR 10/19/22 Signed to practice squad 11/8/22 Released from practice squad

Ballentine, Corey - CB 9/28/22 Signed to practice squad 11/12/22 Signed to active roster from practice squad

Barnes, Krys - LB 9/13/22 Placed on injured reserve 11/5/22 Activated off injured reserve

Baylor, BJ - RB 5/6/22 Signed 8/16/22 Released

Becker, Nate - TE 8/16/22 Claimed off waivers from the Carolina Panthers 8/30/22 Waived/Injured

Benkert, Kurt - QB 1/25/22 Signed 6/17/22 Released

Beyer, Shaun - TE 9/1/22 Signed to practice squad 10/25/22 Released from practice squad

Blair, Chris - WR 1/25/22 Signed 5/12/22 Released

Brice, Caliph - LB 5/6/22 Signed 7/27/22 Released Brkic, Gabe - K

6/14/22 Claimed off waivers from the Minnesota Vikings 8/14/22 Released

Brooks, Ellis - LB 5/6/22 Signed 8/16/22 Released

Brown, Mike - S 9/14/22 Signed to practice squad 9/22/22 Released from practice squad

Byers, Akial - DL 5/6/22 Signed 8/30/22 Waived/Injured

Campbell, De'Vondre - LB 3/17/22 Re-signed

Cannella, Sal - TE 7/21/22 Signed 8/30/22 Released

Carpenter, Tariq - S 5/6/22 Signed

Clary, Ty - C 7/26/22 Signed 8/21/22 Released

Cobb, Randall - WR 10/22/22 Placed on injured reserve 11/17/22 Activated off injured reserve

Coco, Jack - LS 5/18/22 Signed

Cotton, Jeff - WR 11/9/22 Signed to practice squad

Cross, De'Vante - S 8/17/22 Signed 8/30/22 Released

Dafney, Dominique - TE 8/16/22 Released

Davis, Danny - WR 5/6/22 Signed 8/23/22 Released

Davis, Shawn - S 8/30/22 Waived/Injured

Doubs, Romeo - WR 5/26/22 Signed

Douglas, Rasul - CB 3/21/22 Re-signed

Eberle, Dominik - K 2/22/22 Signed 6/14/22 Released

Enagbare, Kingsley - LB 5/6/22 Signed

Ento, Kabion - CB 1/25/22 Signed 8/30/22 Released Etling, Danny - QB

- 1/25/22 Signed 8/30/22 Released
- 8/31/22 Signed to practice squad
- Ford, Jonathan DL 5/6/22 Signed

Ford, Rudy - S 8/31/22 Signed

Franklin, Benjie - CB

9/1/22 Signed to practice squad 10/18/22 Released from practice squad

Fulgham, Travis - WR

- 8/18/22 Claimed off waivers from the Denver Broncos 8/30/22 Released 8/31/22 Signed to practice squad 9/20/22 Released from practice squad
- 9/22/22 Signed to practice squad

Gafford, Rico - WR

1/26/22 Signed 8/30/22 Released 8/31/22 Signed to practice squad 9/2/22 Released from practice squad

Gaines, Innis - S 1/25/22 Signed 8/30/22 Waived/Injured 10/18/22 Signed to practice squad 10/29/22 Elevated from the practice squad to the active roster for gameday

Galeai, Tipa - LB 10/15/22 Placed on injured reserve

Gary, Rashan - LB 11/9/22 Placed on injured reserve

Goodson, Tyler - RB 5/6/22 Signed 8/30/22 Released 8/31/22 Signed to practice squad

Hamilton, La'Darius - LB

- 1/25/22 Signed
- 8/30/22 Released
- 8/31/22 Signed to practice squad 10/22/22 Elevated from the practice squad to the active roster for gameday 11/12/22 Elevated from the prac-
- tice squad to the active roster for gameday 11/17/22 Elevated from the prac-
- tice squad to the active roster for gameday

Hanson, Jake - C/G 10/22/22 Placed on injured reserve

Heflin, Jack - DL 1/27/22 Signed 8/30/22 Released 8/31/22 Signed to practice squad Hill, Kylin - RB 8/23/22 Placed on reserve/PUP 11/2/22 Activated off reserve/ PUP 11/15/22 Released

Hyman, Ishmael - WR 7/28/22 Signed 8/30/22 Waived/Injured

Johnson, Jahmir - T 5/6/22 Signed 5/18/22 Released

Jones, Caleb - T 5/6/22 Signed 8/30/22 Released 8/31/22 Signed to practice squad 9/13/22 Signed to active roster from practice squad 10/1/22 Placed on reserve/ non-football illness

Jones, Kobe - LB

| 5/9/22 | Signed |
|----------|--------------------------|
| 8/30/22 | Released |
| 8/31/22 | Signed to practice |
| | squad |
| 10/29/22 | Elevated from the prac- |
| | tice squad to the active |
| | roster for gameday |
| 11/1/22 | Released from practice |
| | squad |

Lazard, Allen - WR 6/13/22 Re-signed

Leavitt, Dallin - S 7/25/22 Signed

Mack, Alizé - TE 2/7/22 Signed 8/30/22 Waived/Injured

Manac, Chauncey - LB 5/6/22 Signed 8/21/22 Released

Menet, Michal - C 1/25/22 Signed 8/30/22 Released

Mitchell, Osirus - WR 7/26/22 Signed 8/10/22 Released

Molson, JJ - K 1/25/22 Signed 5/20/22 Released

Moore, George - G 5/6/22 Signed 8/16/22 Released

Nijman, Yosh - T 5/18/22 Re-signed

Nixon, Keisean - CB 3/26/22 Signed

O'Donnell, Pat - P 3/18/22 Signed

Pututau, Hauati - DL 5/6/22 Signed 7/26/22 Released Ramsey, Randy - LB 8/16/22 Released

Reed, Jarran - DL 3/23/22 Signed

Rhyan, Sean - T/G 5/6/22 Signed

Rodgers, Aaron - QB 3/15/22 Signed contract extension

Rodgers, Amari - WR 11/15/22 Released

Schneider, Cole - C 5/6/22 Signed 8/15/22 Released

Scott, Vernon - S 8/23/22 Released

Slayton, Chris - DL 5/25/22 Claimed off waivers from the San Francisco 49ers 8/30/22 Released 8/31/22 Signed to practice squad

Smith, Preston - LB 3/14/22 Signed contract extension

Smith, Za'Darius - LB 3/14/22 Released

Sterling, Tre - S 5/6/22 Signed 7/26/22 Released

Stokes, Eric - CB 11/12/22 Placed on injured reserve

Summers, Ty - LB 8/28/22 Released

Taylor, Malik - WR 8/17/22 Released

Taylor, Patrick - RB 8/30/22 Released 8/31/22 Signed to practice squad 9/17/22 Elevated from the practice squad to the active roster for gameday 9/24/22 Signed to active roster from practice squad 11/1/22 Released 11/3/22 Signed to practice squad 11/15/22 Signed to active roster from practice squad Tenuta, Luke - T 10/18/22 Claimed off waivers

from the Indianapolis Colts

Texada, Raleigh - CB 5/6/22 Signed

7/26/22 Released

Thomas, DQ - LB 1/26/22 Signed 9/20/22 Signed to practice squad

Thomas, Kiondre - CB 1/26/22 Signed 8/30/22 Released 8/31/22 Signed to practice squad 10/1/22 Elevated from the practice squad to the active roster for gameday

Tom, Zach - OL 5/26/22 Signed

Tonyan, Robert - TE 3/21/22 Re-signed

Toure, Samori - WR 5/6/22 Signed

Turner, Billy - G/T 3/14/22 Released

Van Lanen, Cole - T/G 1/25/22 Signed 8/24/22 Traded to the Jacksonville Jaguars

Vaughn, Donte - CB 7/26/22 Signed 8/15/22 Released

Walker, Quay - LB 5/6/22 Signed

Walker, Rasheed - T 5/9/22 Signed

Ward, Tim - LB 11/15/22 Signed to practice squad

Watkins, Sammy - WR 4/14/22 Signed 9/24/22 Placed on injured reserve 10/22/22 Activated off injured reserve

Watson, Christian - WR 7/20/22 Signed

Westbrook, Dede - WR 11/15/22 Signed to practice squad

Wilborn, Ray - LB

- 1/25/22 Signed
- 8/30/22 Released
- 8/31/22 Signed to practice
- squad

10/18/22 Released from practice squad

Williams, Dexter - RB 8/10/22 Signed

8/30/22 Signed 8/30/22 Released

Wilson, Eric - LB

10/4/22 Signed off the New Orleans Saints' practice squad

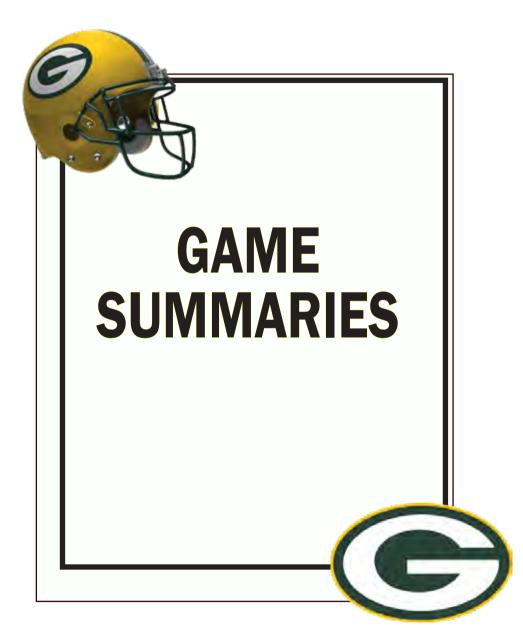
Winfree, Juwann - WR

| | Released |
|----------|--------------------------|
| 9/1/22 | Signed to practice |
| | squad |
| 9/11/22 | Elevated from the prac- |
| | tice squad to the active |
| | roster for gameday |
| 9/24/22 | Elevated from the prac- |
| | tice squad to the active |
| | roster for gameday |
| 10/15/22 | Elevated from the prac- |
| | tice squad to the active |
| | roster for gameday |
| | |

Wirtel, Steven - LS 8/10/22 Released

Wolf, Eli - TE 5/12/22 Claimed off waivers from the Indianapolis Colts 7/22/22 Released

Wyatt, Devonte - DL 5/6/22 Signed



| 0 | GAME SUMMARY | LAST MATCH | UP] | | | | | | | | | | |
|---|---|---|---|--|--|--|--|--|--|--|--|--|--|
| 16 | 2020 WEEK 13 Green Bay Packers 30, Philadelphia Eagles 16 Joint Control of the second se | | | | | | | | | | | | |
| Philadelphia Eagles Green Bay Packers | | 3000 | 13 — 16 10 — 30 | | | | | | | | | | |
| Philadelphia Eagle | | Green Bay Packers | | | | | | | | | | | |
| WR 17 A. Jeffery LT 68 J. Mailata LG 56 I. Seumalo C 62 J. Kelce RG 71 J. Peters RT 63 J. Oriscoll TE 86 Z. Ertz TE 88 D. Goedert WR 18 J. Reagor RB 26 M. Sanders QB 11 C. Wentz | DEF 96 D. Barnett DT 97 J. Hargrave DT 91 F. Cox DE 55 B. Graham OLB 49 A. Singleton MLB 57 T. Edwards CB 29 A. Maddox CB 2 D. Slay S 23 R. McLeod S 21 J. Mills | WR 17 D. Adams LT 69 D. Bakhthari LG 62 L. Patrick C 74 E. Jenkins RG 77 B. Turner T 71 R. Wagner TE 89 M. Lewis WR 83 A. Valdes-Scanting WR 13 A. Lazard OB 12 A. Rodgers RB 33 A. Jones | DE 94 D. Lowry NT 97 K. Clark 0LB 52 R. Gary ILE 58 C. Kirksey ILB 54 K. Martin 0LB 52 Z. Smith 0E 23 J. Alexander 0B 20 K. King 0B 0.20 K. King 0B 0.20 K. Sang 0B 0.20 K. Sing 0B 0.20 K. Sang 0B 0.20 K. Sang | | | | | | | | | | |
| TEAM QTR TIME | SCORING PLAY | DRIVES | PHI GB | | | | | | | | | | |
| Eagles 1 07:53 Packers 2 08:29 Packers 2 00:57 Packers 3 07:39 Packers 4 11:19 Eagles 4 06:30 Packers 4 07:52 Eagles 4 06:30 Packers 4 02:36 | J.Elliott 52 yd. Field Goal (15-41, 7:07) D.Adams 1 yd. pass from A.Rodgers (M. R.Tonyan 25 yd. pass from A.Rodgers (M. D.Adams 9 yd. pass from A.Rodgers (M. M.Crosby 40 yd. Field Goal (14-72, 7:16) G.Ward 32 yd. pass from J.Hurts (J.Ellio J.Reagor 73 yd. punt return (kick failed, A.Jones 77 yd. run (M.Crosby kick) (2-8) | A.Crosby kick) (7-82, 3:46) k failed, hlu) (7-99, 4:21) tt kick) (9-73, 3:27) wr) | PHI GB 3 0 3 7 3 14 3 20 3 23 10 23 10 23 16 23 16 30 16 30 | | | | | | | | | | |
| PHILADE | LPHIA EAGLES Att CP YDS Sk/YD TD LG INT RTG | | AY PACKERS ATT CP YDS SK/YD TD LG INT RTG | | | | | | | | | | |
| Jalen Hurts Carson Wentz TOTAL | 11 10 10 10 10 10 11 167.7 12 5 109 3/5 1 34 1 67.7 15 6 79 4/22 0 41 0 57.4 27 11 188 7/27 1 41 1 62.0 | Aaron Rodgers TOTAL | 34 25 295 2/7 3 42 0 128.9 34 25 295 2/7 3 42 0 128.9 | | | | | | | | | | |
| RUSHING Miles Sanders Jalen Hurts Jordan Howard Carson Wentz Jalen Reagor Boston Scott TOTAL | ATT YDS AVG LG TD 10 31 3.1 8 0 5 29 5.8 13 0 4 19 4.8 11 0 3 18 6.0 12 0 1 11 11.0 11 0 2 9 4.5 6 0 25 117 4.7 13 0 | RUSHING Aaron Jones Jamaal Williams Aaron Rodgers Marquez Valdes-Scantling TOTAL | ATT YDS AVG LG TD 15 130 8.7 77.1 1 5 26 5.2 18 0 4 -3 -0.8 0 0 1 -4 -4.0 -4 0 25 149 6.0 77t 1 | | | | | | | | | | |
| RECEIVING Dallas Goedert Greg Ward Zach Ertz Jalen Reagor TOTAL | NO YDS AVG LG TD 5 66 13.2 41 0 3 57 19.0 321 1 2 31 15.5 20 0 1 34 34.0 34 0 11 188 17.1 41 1 | RECEIVING Davante Adams Robert Tonyan Allen Lazard Aaron Jones Jamaal Williams Marcedes Lewis Malik Taylor Equanimeous St. Brown TOTAL | $\begin{array}{c ccccccccccccccccccccccccccccccccccc$ | | | | | | | | | | |
| TOP DEFENSE Alex Singleton Avonte Maddox Jalen Mills | TOT SOLO AST SCK YDS INT 11 7 4 0.0 0.0 0 5 4 1 0.0 0.0 0 5 4 1 0.0 0.0 0 5 4 1 0.0 0.0 0 | TOP DEFENSE Christian Kirksey Dean Lowry Kevin King | TOT SOLD AST SCK YDS INT 7 5 2 0.0 0.0 0 6 2 4 1.0 0.0 0 5 5 0 0.0 0.0 0 | | | | | | | | | | |
| FIELD GOALS Jake Elliott TOTAL | FGM/FGA PERCENT RESULTS 1-1 100.0 (52) 1-1 100.0 | FIELD GOALS Mason Crosby TOTAL | FGM/FGA PERCENT RESULTS 1-1 100.0 (40) 1-1 100.0 | | | | | | | | | | |
| | Team Statistics First Downs 3rd-Down Eff. (Made/Att/Pct) 4th-Down Eff. (Made/Att/Pct) Total Net Yards Total Pays Yards Per Play Rushes/Net Yards Net Passing Pass Attempts/Completions Had Intercepted Sacked/Yards Lost Punts/Average Penalites/Yards Fumbles/Lost Possession Time | Eagles Packers 17 20 4/13/31% 5/12/2% 1/1/100% 1/1/100% 1/278 433 59 61 4.7 7.7 25/117 25/42 161 286 27/11 3/425 1 0 7/27 27 5/42.2 4/48 4/40 506 1/0 1/1 28/21 31.85 | 2 5 7 2 2 3 3 5 5 7 7 5 5 2 3 | | | | | | | | | | |



WEEK 1

Minnesota Vikings 23, Green Bay Packers 7 66.959 ≽ U.S. Bank Stadium ≽ Sep 11, 2022



| 3 — | |
|-----|--------------------|
| 0 — | |
| | ° ₃ Starters |

| Mi | Minnesota Vikings Starters | | | | | | Green Bay Packers Starters | | | | | | | | |
|-------|----------------------------|--------------|---------|----|-----------------|----|----------------------------|------------|--------|----|--------------|--|--|--|--|
| OFFEN | SE | | DEFENSI | | | OF | ENSE | | DEFENS | E | | | | | |
| TE | 86 | J. Mundt | OLB | 99 | D. Hunter | WR | 11 | S. Watkins | DE | 94 | D. Lowry | | | | |
| LT | 71 | C. Darrisaw | DE | 93 | J. Bullard | TE | 85 | R. Tonyan | NT | 97 | K. Clark | | | | |
| LG | 72 | E. Cleveland | NT | 97 | H. Phillips | LT | 73 | Y. Nijman | DE | 90 | J. Reed | | | | |
| С | 56 | G. Bradbury | DE | 94 | D. Tomlinson | LG | 76 | J. Runyan | OLB | 91 | P. Smith | | | | |
| RG | 67 | E. Ingram | OLB | 55 | Z. Smith | C | 71 | J. Myers | ILB | 59 | D. Campbell | | | | |
| RT | 75 | B. O'Neill | WLB | 58 | J. Hicks | RG | 67 | J. Hanson | ILB | 7 | Q. Walker | | | | |
| WR | 17 | K. Osborn | MLB | 54 | E. Kendricks | RT | 70 | R. Newman | OLB | 52 | R. Gary | | | | |
| WR | 18 | J. Jefferson | CB | 3 | C. Dantzler Sr. | TE | 89 | M. Lewis | CB | 23 | J. Alexander | | | | |
| WR | 19 | A. Thielen | CB | 7 | P. Peterson | WR | 9 | C. Watson | CB | 21 | E. Stokes | | | | |
| QB | 8 | K. Cousins | S | 22 | H. Smith | QB | 12 | A. Rodgers | S | 31 | A. Amos | | | | |
| RB | 4 | D. Cook | S | 24 | C. Bynum | RB | 33 | A. Jones | S | 26 | D. Savage | | | | |

SCORING DRIVES

| TEAM | QTR | TIME | SCO | RING | i PLAY | ' | | - | | | GB | MIN | |
|------------------|------|-------|----------|---|---------|-----------|--------|-------|--------|---------|------------------------------------|-------------------|--|
| Vikings | 1 | 09:17 | J.Jet | fferso | on 5 ya | l. pass f | rom I | К.Сог | usins | (G.Jose | kick) (10-78, 5:43) 0 | 7 | |
| Vikings | 2 | 03:54 | G.Jo | seph | 28 yd | . Field G | ioal (| 8-89, | 4:04 | l) | 0 | 10 | |
| Vikings | 2 | 00:35 | | | | | | | | | oh kick) (7-74, 2:23) 0 | 17 | |
| Vikings | 3 | 09:46 | G.Jo | seph | 56 yd | . Field G | ioal (| 45, | 2:20 |) | 0 7 | 20 20 | |
| Packers | 3 | 05:16 | A.Di | Dillon 2 yd. run (M.Crosby kick) (7-75, 4:30) | | | | | | | | | |
| Vikings | 4 | 06:48 | G.Jo | seph | 29 yd | . Field G | Goal (| 12-74 | 4, 5:0 | 14) | 7 | 23 | |
| | GRE | EN E | вач | P | ACI | KER | S | | | | MINNESOTA VIKINGS | | |
| PASSING | | | ATT | CP | YDS | SK/YD | TD | LG | INT | RTG | PASSING ATT CP YDS SK/YD TD LG INT | RTG | |
| Aaron Rodgers | | | 34 | 22 | 195 | 4/33 | | 23 | 1 | 67.6 | Kirk Cousins 32 23 277 1/8 2 64 0 | 118.9 | |
| Jordan Love | | | 5 | 4 | 65 | 0/0 | | 25 | 0 | 118.8 | TOTAL 32 23 277 1/8 2 64 0 | 118.9 | |
| TOTAL | | | 39 | 26 | 260 | 4/33 | 0 | 25 | 1 | 74.7 | | | |
| BUSHING | | | | ATT | Y | 20 | AVG | | LG | TD | RUSHING ATT YDS AVG LG | TD | |
| Aaron Jones | | | , | 5 | | 49 | 9.8 | | 29 | 0 | Dalvin Cook 20 90 4.5 16 | 0 | |
| A.I Dillon | | | | 10 | | 45 | 4.5 | | 14 | 1 | Alexander Mattison 8 36 4.5 10 | Ő | |
| Romeo Doubs | | | | 1 | | 11 | 11.0 | | 11 | Ó | TOTAL 28 126 4.5 16 | 0 | |
| Christian Watsor | ı | | | 1 | | 7 | 7.0 | | 7 | ō | | - | |
| Aaron Rodgers | | | | 1 | | -1 | -1.0 | | -1 | 0 | | | |
| TOTAL | | | | 18 | 1 | 11 | 6.2 | | 29 | 1 | | | |
| RECEIVING | | | | ю | YD | s | AVG | | LG | TD | RECEIVING NO YDS AVG LG | TD | |
| AJ Dillon | | | - | 5 | 4 | 6 | 9.2 | | 12 | 0 | Justin Jefferson 9 184 20.4 64 | 2 | |
| Romeo Doubs | | | | 4 | | 7 | 9.3 | | 23 | ō | Adam Thielen 3 36 12.0 22 | 0 | |
| Robert Tonvan | | | | 3 | 3 | 6 | 12.0 | | 23 | 0 | Dalvin Cook 3 18 6.0 10 | 0 | |
| Aaron Jones | | | | 3 | 2 | 7 | 9.0 | | 22 | 0 | Johnny Mundt 3 17 5.7 12 | 0 | |
| Sammy Watkins | | | | 3 | 1 | 8 | 6.0 | | 9 | 0 | K.J. Osborn 3 14 4.7 7 | 0 | |
| Christian Watsor | ı | | | 2 | 3 | 4 | 17.0 | | 25 | 0 | C.J. Ham 1 6 6.0 6 | 0 | |
| Josiah Deguara | | | | 2 | 2 | 8 | 14.0 | | 15 | 0 | Ben Ellefson 1 2 2.0 2 | 0 | |
| Randall Cobb | | | | 2 | 1 | 4 | 7.0 | | 8 | 0 | TOTAL 23 277 12.0 64 | 2 | |
| Juwann Winfree | | | | 1 | 1 | 7 | 17.0 | | 17 | 0 | | | |
| Tyler Davis | | | | 1 | | 3 | 3.0 | | 3 | 0 | | | |
| TOTAL | | | | 26 | 26 | i0 | 10.0 | | 25 | 0 | | | |
| TOP DEFENSE | | | TO | т | SOLO | AST | SC | к | YDS | INT | TOP DEFENSE TOT SOLO AST SCK YDS | S INT | |
| De'Vondre Camp | bell | | 1 | | 5 | 6 | 0. | | 0.0 | 0 | Jordan Hicks 14 9 5 1.0 11.0 | | |
| Quay Walker | | | | 8 | 7 | 1 | 0 | .0 | 0.0 | 0 | Harrison Smith 7 5 2 0.0 0.0 | 0 1 | |
| Rashan Gary | | | | 7 | 3 | 4 | 1 | .0 | 8.0 | 0 | Camryn Bynum 7 4 3 0.0 0.0 | 0 0 | |
| FIELD GOALS | | Ν | lo Field | F GM / Goals | | PEF | CEN | r | RE | SULTS | | ESULTS 6G, 29G | |

MINNEAPOLIS (AP) — Having boldly stated before the season his goal to be the best receiver in the league, Minnesota's Justin Jefferson can already stake a claim to this subjective yet coveted status. Jefferson posted 184 stake a claim to this subjective yet coveted status. Jefferson posted 184 receiving yards and two touchdowns in a record-setting first half, giving new Vikings coach Kevin O'Connell a 23-7 win in his first game Sunday. After accumulating the most receiving yards (3,016) in a player's first two years in the NFL, Jefferson set an all-time Vikings receiving record with 158 yards in the first half. Kirk Cousins completed 23 of 32 passes for 277 yards without a turnover. O'Connell, who served as offensive coordinator of the Super Bowl champion Los Angeles Rams last season, had Jefferson moving all over the formation to help keep him away from star Packers cornerback Jaire Alexander. Jaron Rodgers went 22 for 34 for 195 yards, and Matt LaFleur blamed himself for Aaron Jones only getting five carries and three catches. Rodners, even ad his NEI-record strake ansing t division nonnents of 38. Rodgers even had his NFL-record streak against division opponents of 38 touchdown passes without an interception stopped near the end of the second quarter when his see-what-happens heave was picked off by Harrison Smith. The last one was snagged by Detroit's Amani Oruwariye on Dec. 29, 2019.

| Team Statistics | Packers | Vikings |
|------------------------------|---------|----------|
| First Downs | 21 | 19 |
| 3rd-Down Eff. (Made/Att/Pct) | 3/9/33% | 4/13/31% |
| 4th-Down Eff. (Made/Att/Pct) | 0/2/0% | 1/1/100% |
| Total Net Yards | 338 | 395 |
| Total Plays | 61 | 61 |
| Yards Per Play | 5.5 | 6.5 |
| Rushes/Net Yards | 18/111 | 28/126 |
| Net Passing | 227 | 269 |
| Pass Attempts/Completions | 39/26 | 32/23 |
| Had Intercepted | 1 | 0 |
| Sacked/Yards Lost | 4/33 | 1/8 |
| Punts/Average | 4/44.8 | 5/46.4 |
| Penalties/Yards | 2/10 | 3/20 |
| Fumbles/Lost | 1/1 | 0/0 |
| Possession Time | 28:37 | 31:23 |



WEEK 2 Green Bay Packers 27, Chicago Bears 10 78,350 C Lambeau Field Sep 18, 2022

7

0

21

3

0

0

3



Chicago Bears Green Bay Packers

| Ch | nica | igo Bears S | itarters | ; | | | Fre | en | Bay Packer | s Sta | irte | rs |
|-------|------|---------------|----------|----|-------------|----|-------|----|-------------------|--------|------|--------------|
| OFFEN | ISE | | DEFEN | E | | OF | FENSE | | | DEFENS | E | |
| WR | 11 | D. Mooney | DE | 94 | R. Quinn | WE | 1 | 11 | S. Watkins | DE | 94 | D. Lowry |
| WR | 19 | E. St. Brown | DT | 93 | J. Jones | WF | 2 | 18 | R. Cobb | NT | 97 | K. Clark |
| WR | 18 | D. Pettis | DT | 90 | A. Blackson | LT | | 73 | Y. Nijman | OLB | 91 | P. Smith |
| LT | 70 | B. Jones | LDE | 55 | A. Muhammad | LG | | 76 | J. Runyan | ILB | 59 | D. Campbell |
| LG | 65 | C. Whitehair | LB | 53 | N. Morrow | C | | 71 | J. Myers | ILB | 7 | Q. Walker |
| С | 67 | S. Mustipher | LB | 58 | R. Smith | RG | | 70 | R. Newman | OLB | 52 | R. Gary |
| RG | 76 | T. Jenkins | CB | 22 | K. Vildor | RT | | 74 | E. Jenkins | CB | 23 | J. Alexander |
| RT | 75 | L. Borom | CB | 33 | J. Johnson | TE | | 89 | M. Lewis | CB | 21 | E. Stokes |
| TE | 85 | C. Kmet | CB | 6 | K. Gordon | WF | 1 | 13 | A. Lazard | CB | 29 | R. Douglas |
| QB | 1 | J. Fields | S | 9 | J. Brisker | QB | | 12 | A. Rodgers | S | 31 | A. Amos |
| RB | 32 | D. Montgomery | S | 4 | E. Jackson | RB | | 33 | A. Jones | S | 26 | D. Savage |

SCORING DRIVES

| TEAM | QTR | TIME | SCORING PLAY | CHI | GB |
|---------|-----|-------|---|-----|----|
| Packers | 1 | 08:33 | M.Crosby 40 yd. Field Goal (13-53, 6:27) | 0 | 3 |
| Bears | 1 | 04:37 | J.Fields 3 yd. run (C.Santos kick) (7-71, 3:56) | 7 | 3 |
| Packers | 2 | 14:54 | A.Jones 15 yd. run (M.Crosby kick) (9-75, 4:43) | 7 | 10 |
| Packers | 2 | 04:36 | A.Jones 8 vd. pass from A.Rodgers (M.Crosby kick) (9-54, 5:35) | 7 | 17 |
| Packers | 2 | 00:32 | A.Lazard 5 vd. pass from A.Rodgers (M.Crosby kick) (7-67, 2:38) | 7 | 24 |
| Bears | 3 | 05:11 | C.Santos 44 yd. Field Goal (7-43, 4:02) | 10 | 24 |
| Packers | 4 | 02:28 | M.Crosby 28 yd. Field Goal (10-89, 5:39) | 10 | 27 |
| | | | | | |

| CHICA | GO B | | GREEN BAY PACKERS | | | | | | | | | | |
|--------------------------------------|--------|-------------------|-------------------|----------------------|-------|---------------|------------------|-----|----------------------|-------|------------------------|-------|------------------------|
| PASSING | ATT CP | YDS S | SK/YD | TD | LG IN | T RTC | PASSING | ATT | CP YDS | SK/YD | TD L | G INT | RTG |
| Justin Fields | 11 7 | 70 | 3/22 | 0 | 30 | 1 43.8 | Aaron Rodgers | 25 | 19 234 | 3/23 | 2 5 | 5 0 | 131.1 |
| TOTAL | 11 7 | 70 | 3/22 | 0 | 30 | 1 43.8 | TOTAL | 25 | 19 234 | 3/23 | 2 5 | i5 O | 131.1 |
| RUSHING | ATT | YDS | | VG | LG | т | | | | | AVG | LG | TD |
| David Montgomery | 15 | 122 | - | 8.1 | 28 | (| | | | 32 | 8.8 | 36 | 1 |
| Khalil Herbert | 4 | 38 | | 9.5 | 27 | (| AJ Dillon | | | 61 | 3.4 | 11 | 0 |
| Justin Fields | 8 | 20 | | 2.5 | 7 | | Aaron Rodgers | | 5 | 10 | 2.0 | 7 | 0 |
| TOTAL | 27 | 180 |) | 6.7 | 28 | | TOTAL | | 38 2 | 203 | 5.3 | 36 | 1 |
| RECEIVING | NO | YDS | A | VG | LG | TI | RECEIVING | N | 10 YI | DS | AVG | LG | TD |
| Equanimeous St. Brown | 2 | 39 | 1 | 9.5 | 30 | (| Sammy Watkins | | 3 | 93 | 31.0 | 55 | 0 |
| David Montgomery | 2 | 14 | | 7.0 | 7 | (| Aaron Jones | | | 38 | 12.7 | 15 | 1 |
| Ryan Griffin | 1 | 18 | 1 | 8.0 | 18 | (| | | | 37 | 12.3 | 20 | 0 |
| Khalil Herbert | 1 | 3 | | 3.0 | 3 | (| Christian Watson | | 3 | 9 | 3.0 | 9 | 0 |
| Darnell Mooney | 1 | -4 | | 4.0 | -4 | (| Romeo Doubs | | | | 13.5 | 20 | 0 |
| TOTAL | 7 | 70 | 1 | 0.0 | 30 | | Allen Lazard | | | 13 | 6.5 | 8 | 1 |
| | | | | | | | Robert Tonyan | | 2 | 11 | 5.5 | 9 | 0 |
| | | | | | | | AJ Dillon | | 1 | 6 | 6.0 | 6 | 0 |
| | | | | | | | TOTAL | | 19 2 | 34 | 12.3 | 55 | 2 |
| TOP DEFENSE | тот | SOLO | AST | SCK | YD | S IN | TOP DEFENSE | TO | r solo | AST | SCK | YDS | INT |
| Nicholas Morrow | 11 | 7 | 4 | 0.0 | 0.0 |) (| Preston Smith | 1 | 74 | 3 | 2.0 | 15.0 | 0 |
| Roquan Smith | 11 | 5 | 6 | 0.0 | 0.0 |) (| Darnell Savage | 6 | 6 6 | 0 | 0.0 | 0.0 | 0 |
| Jaquan Brisker | 10 | 7 | 3 | 0.0 | 0.0 |) (| Dean Lowry | 1 | 5 4 | 1 | 0.0 | 0.0 | 0 |
| FIELD GOALS Cairo Santos TOTAL | FGM/ | FGA 1-1 1-1 | | CENT 00.0 00.0 | R | ESULTS 440 | | F | GM/FGA 2-2 2-2 | | CENT 100.0 100.0 | | SULTS G, 28G |

GREEN BAY, Wis. (AP) — Aaron Jones made sure the Green Bay Packers' promise to get him the ball more often paid off. Jones rushed for 132 yards and a touchdown and caught a scoring pass from Aaron Rodgers, who continued his domination of the Chicago Bears by leading Green Bay to a 27-10 victory on Sunday night. Jones came through, gaining 8.8 yards per rush and leading the Packers' 203-yard ground attack. He had 15 carries as well as three catches for 38 yards. Green Bay beat the Bears for a seventh straight time, matching its second-longest win streak in the 205-game history of the NFL's oldest rivaly. The Packers built a 24-7 haltime lead by dominating the second quarter, then made a goal-line stand in the fourth quarter to thwart a Bears comeback attempt. The Packers outscored the Bears, 21-0, in the second quarter. Jones scored twice, both times catching pitches from Rodgers in the backfield and reaching the end zone. Jones' second score was Rodgers' 450th career touchdown pass. The only other players to reach that mark are Tom Brady. Drew Brees, Peyton Manning and Brett Favre.

| Team Statistics | Bears | Packers |
|------------------------------|---------|---------|
| First Downs | 11 | 26 |
| 3rd-Down Eff. (Made/Att/Pct) | 1/7/14% | 5/9/56% |
| 4th-Down Eff. (Made/Att/Pct) | 0/1/0% | 0/0/0% |
| Total Net Yards | 228 | 414 |
| Total Plays | 41 | 66 |
| Yards Per Play | 5.6 | 6.3 |
| Rushes/Net Yards | 27/180 | 38/203 |
| Net Passing | 48 | 211 |
| Pass Attempts/Completions | 11/7 | 25/19 |
| Had Intercepted | 1 | 0 |
| Sacked/Yards Lost | 3/22 | 3/23 |
| Punts/Average | 4/49.5 | 2/61.0 |
| Penalties/Yards | 7/50 | 3/25 |
| Fumbles/Lost | 1/0 | 3/1 |
| Possession Time | 22:45 | 37:15 |



Tampa Bay Buccaneers

WEEK 3 Green Bay Packers 14, Tampa Bay Buccaneers 12 69,197 🏘 Raymond James Stadium 🎮 Sep 25, 2022

7

. 3

7

ó

0 3 0

6



J 4 Green Bay Packers

| Tampa Bay Buccaneers Starters Green Bay Packers Starters | | | | | | | | | | | | | |
|--|-------|--------------|-------|----------|------------------------------|---------------------|--------|--------------|--------|----|--------------|----|----|
| OFFEN | SE | | DEF | ENSE | | OFFEN | SE | | DEFENS | E | | | |
| WR | 17 | R. Gage Jr. | OLE | 3 58 | S. Barrett | WR | 87 | R. Doubs | DE | 94 | D. Lowry | | |
| TE | 41 | K. Kieft | DL | 92 | W. Gholston | LT | 69 | D. Bakhtiari | NT | 97 | K. Clark | | |
| LT | 73 | B. Walton | DL | 56 | R. Nuñez-Roches | LG | 76 | J. Runyan | DE | 90 | J. Reed | | |
| LG | 67 | L. Goedeke | NT | 50 | V. Vea | C | 71 | J. Myers | OLB | 91 | P. Smith | | |
| С | 70 | R. Hainsey | OLE | | J. Tryon-Shoyinka | RG | 70 | R. Newman | ILB | 59 | D. Campbell | | |
| RG | 69 | S. Mason | ILB | 45 | D. White | RT | 74 | E. Jenkins | OLB | 52 | R. Gary | | |
| RT | 78 | T. Wirfs | ILB | 54 | L. David | TE | 89 | M. Lewis | CB | 23 | J. Alexander | | |
| WR | 16 | B. Perriman | CB | 35 | J. Dean | TE | 85 | R. Tonyan | CB | 21 | E. Stokes | | |
| WR | 10 | S. Miller | CB | 24 | C. Davis III | WR | 13 | A. Lazard | CB | 29 | R. Douglas | | |
| QB | 12 | T. Brady | S | 31 | A. Winfield Jr. | QB | 12 | A. Rodgers | S | 31 | A. Amos | | |
| RB | 7 | L. Fournette | S | 32 | M. Edwards | RB | 33 | A. Jones | S | 26 | D. Savage | | |
| | | | | | SCO | | VE | S | | | | | |
| TEAM | | QTR | TIME | SCORIN | G PLAY | | | | | | | GB | TB |
| Bucca | neers | 1 | 09:05 | R.Succo | p 45 yd. Field Goal (10-48, | 5:55) | | | | | | 0 | 3 |
| Packe | rs | 1 | 03:01 | R.Doub: | 5 yd. pass from A.Rodger | s (M.Crosby kick) | 10-75, | 6:04) | | | | 7 | 3 |
| Packe | rs | 2 | 08:44 | A.Lazaro | d 6 yd. pass from A.Rodger | s (M.Crosby kick) | 12-71. | 6:49) | | | | 14 | 3 |
| Bucca | neers | 3 | 06:22 | | p 45 yd. Field Goal (5-20, 1 | | | , | | | | 14 | 6 |
| Bucca | neers | 4 | 00:14 | R.Gage | 1 yd. pass from T.Brady (p | ass failed) (13-89, | 2:50) | | | | | 14 | 12 |
| GREEN BAY DACKERS TAMDA BAY BUCCANFERS | | | | | | | | | | | | | |

| GREEN | <u>N BAY F</u> | S | | TAMPA BAY BUCCANEERS | | | | | | | | |
|--------------------|----------------|-------|-------|----------------------|--------|-------|----------------------|--------|-------|----------|--------|--------|
| PASSING | ATT CI | P YDS | SK/YD | TD L | .G INT | RTG | PASSING | ATT CP | YDS S | SK/YD TD | LG INT | RTG |
| Aaron Rodgers | 35 2 | 7 255 | 1/7 | 24 | 40 1 | 103.9 | Tom Brady | 42 31 | 271 | 3/20 1 | 25 0 | 98.4 |
| TOTAL | 35 2 | 7 255 | 1/7 | 2 4 | 40 1 | 103.9 | TOTAL | 42 31 | 271 | 3/20 1 | 25 0 | 98.4 |
| RUSHING | ATT | YD | s | AVG | LG | TD | RUSHING | ATT | YDS | S AVG | LG | TD |
| Aaron Jones | 12 | : 3 | 6 | 3.0 | 10 | 0 | Leonard Fournette | 12 | 35 | 5 2.9 | 6 | 0 |
| AJ Dillon | 12 | 3 | 2 | 2.7 | 7 | 0 | Breshad Perriman | 1 | (| 0.0 | 0 | 0 |
| Aaron Rodgers | 1 | | 1 | -1.0 | -1 | 0 | Tom Brady | 1 | -1 | -1.0 | -1 | 0 |
| TOTAL | 25 | 6 | 7 | 2.7 | 10 | 0 | TOTAL | 14 | 34 | 2.4 | 6 | 0 |
| RECEIVING | NO | YD | s / | AVG | LG | TD | RECEIVING | NO | YDS | AVG | LG | TD |
| Romeo Doubs | 8 | 7 | 3 | 9.1 | 21 | 1 | Russell Gage Jr. | 12 | 87 | 7.3 | 15 | 1 |
| Robert Tonyan | 6 | 3 | 7 | 6.2 | 9 | 0 | Cameron Brate | 5 | 52 | 10.4 | 19 | 0 |
| Allen Lazard | 4 | 4 | 5 1 | 1.3 | 26 | 1 | Leonard Fournette | 5 | 35 | 7.0 | 17 | 0 |
| Aaron Jones | 3 | 1 | 1 | 3.7 | 8 | 0 | Breshad Perriman | 3 | 44 | 14.7 | 24 | 0 |
| Randall Cobb | 2 | 5 | 7 2 | 28.5 | 40 | 0 | Cole Beasley | 3 | 12 | 4.0 | 5 | 0 |
| Tyler Davis | 2 | 2 | 6 1 | 3.0 | 23 | 0 | Jaelon Darden | 1 | 25 | 25.0 | 25 | 0 |
| AJ Dillon | 2 | | 6 | 3.0 | 7 | 0 | Kyle Rudolph | 1 | 12 | 12.0 | 12 | 0 |
| TOTAL | 27 | 25 | 5 | 9.4 | 40 | 2 | Scotty Miller | 1 | 4 | 4.0 | 4 | 0 |
| | | | | | | | TOTAL | 31 | 271 | 8.7 | 25 | 1 |
| TOP DEFENSE | тот | SOLO | AST | SCK | YDS | INT | TOP DEFENSE | тот | SOLO | AST SO | K YDS | INT |
| De'Vondre Campbell | 14 | 8 | 6 | 0.0 | 0.0 | 0 | Mike Edwards | 13 | 9 | 4 0 | .0 0.0 | 0 |
| Rasul Douglas | 8 | 8 | 0 | 0.0 | 0.0 | 0 | Lavonte David | 7 | 3 | 4 0 | .0 0.0 | 0 |
| Keisean Nixon | 6 | 5 | 1 | 0.0 | 0.0 | 0 | Antoine Winfield Jr. | 6 | 6 | 0 0 | .0 0.0 | 0 |
| FIELD GOALS | FGI | //FGA | PER | CENT | RE | SULTS | FIELD GOALS | FGM | /FGA | PERCEN | T RE | SULTS |
| | No Field Goa | als | | | | | Ryan Succop | | 2-2 | 100. | 0 45 | G, 45G |
| | | | | | | | TOTAL | | 2-2 | 100. | 0 | |

TAMPA, Fla. (AP) — Aaron Rodgers and the Green Bay Packers did just enough to beat Tom Brady and the short-handed Tampa Bay Buccaneers. The NFL MVP threw for 255 yards and two touchdowns, and the Packers withstood a late rally led by Brady to hold off the Bucs for a 14-12 victory in the first meeting between the teams since Tampa Bay won the NFC title game two seasons aboo. Rodgers tossed TD passes of 5 yards to Romeo Doubs and 6 yards to Allen Lazard on his team's first two possessions, while the Bucs' offense sputtered much of the day without star receivers Mike Evans, Chris Godwin and Julio Jones. Tampa Bay's bid to force overtime with a twopoint conversion was thwarted, first by a delay-of-game penalty and then an incomplete pass that was tipped by Packers linebacker De Vondre Campbell, who also had 14 tackles.

| Team Statistics | Packers Bu | Iccaneers |
|------------------------------|------------|-----------|
| 3rd-Down Eff. (Made/Att/Pct) | 6/15/40% | 2/11/18% |
| 4th-Down Eff. (Made/Att/Pct) | 0/0/0% | 1/1/100% |
| Total Net Yards | 315 | 285 |
| Total Plays | 61 | 59 |
| Yards Per Play | 5.2 | 4.8 |
| Rushes/Net Yards | 25/67 | 14/34 |
| Net Passing | 248 | 251 |
| Pass Attempts/Completions | 35/27 | 42/31 |
| Had Intercepted | 1 | 0 |
| Sacked/Yards Lost | 1/7 | 3/20 |
| Punts/Average | 7/48.4 | 6/49.5 |
| Penalties/Yards | 8/65 | 6/40 |
| Fumbles/Lost | 2/1 | 3/2 |
| Possession Time | 33:25 | 26:35 |



WEEK 4 Green Bay Packers 27, New England Patriots 24 (OT) 78,317 🐑 Lambeau Field 💽 Oct 2, 2022

.

-



| Answer Office Office< | | | atriots | | | | | | | | | | 7 | | 7 10 | | 7 | 0 | | _ | 24 27 | |
|--|-----------------|----------|----------|-------|---------|-----------|---------|-----------|----------|---------|---------|----------|---------|---------|---------|-----|------|-------|------|---------|----------|------|
| Defense Defense <t< th=""><th></th><th>-</th><th></th><th></th><th></th><th></th><th></th><th></th><th></th><th></th><th></th><th></th><th></th><th></th><th></th><th>ers</th><th></th><th>-</th><th></th><th></th><th>21</th><th></th></t<> | | - | | | | | | | | | | | | | | ers | | - | | | 21 | |
| LT T. Torring DL B2 D. Goodman LT B3 D. Bakhturi UT B7 D. Configuration 60 60 C. Simmape DL 60 C. Simmape DL 60 C. Simmape DL 60 C. Simmape D. Configuration D. Simmape D. Configuration D. Simmape D. Configuration D. Simmape D. Simmape< | OFFENS | SE | | | DEFE | NSE | | | | | | OFFENS | E | | | | DEFE | NSE | | | | |
| C D D. Adviruing I.B 9 M. Judon C 7 J. Myring I.B 9 D. Damphell E B J. Soma B 9 M. Judon FI 9 M. Judon I.B 9 D. Damphell E B J. Soma C 71 M. Hernin I.B 9 D. Damphell R D. Soma CB 13 M. Alpolar CB 14 M. Eve M. | WR LT LG | 77 | T. Brown | | DL | 92 | D. God | chaux | | | | LT | 69 | D. Bakh | tiari | | NT | 97 | K. (| lark | | |
| rit rit <td>C</td> <td></td> <td>C</td> <td></td> <td>J. Myer</td> <td>5</td> <td></td> <td></td> <td></td> <td></td> <td></td> <td></td> <td></td> | C | | | | | | | | | | | C | | J. Myer | 5 | | | | | | | |
| Fer B J. Simin GB 31 J. Johns TE B M. Linki GB 32 R. Douglas W1 10 Petter S 23 K. Doggar GB 12 A. Books CB 24 K. Books S S. B. Labours S 23 K. Doggar GB 24 A. Books CB 25 S. B. Moon S 26 K. Noon S 36 7 A. Jones S 26 K. Noon S 37 7 37 7 3 7 3 7 3 7 3 7 3 7 3 7 3 7 7 14 30 4 30 4 30 4 30 4 | RG RT | | | | | | | | | | | | | | | | | | | | | |
| Mit D. Privater S S 22 S K. Dugper S Differ S Differ S <thdiffer S <thdiffer S <thdiffer< td=""><td>TE</td><td>81</td><td>J. Smith</td><td></td><td>CB</td><td>31</td><td>J. Jone</td><td>s</td><td></td><td></td><td></td><td>TE</td><td>89</td><td>M. Lewi</td><td>s</td><td></td><td>CB</td><td>29</td><td>R. 0</td><td>Douglas</td><td></td><td></td></thdiffer<></thdiffer </thdiffer | TE | 81 | J. Smith | | CB | 31 | J. Jone | s | | | | TE | 89 | M. Lewi | s | | CB | 29 | R. 0 | Douglas | | |
| Bit S 21 D. Microsci and participants 22 D. Microsci and participants 23 D. Microsci and participants 23 D. Microsci and participants 31 A. Amon S 32 D. Microsci and participants 32 D. Microsci and participants 31 A. Amon S 31 A. Amon S 31 A. Amon S 31 A. Amon S 32 D. Microsci and participants 31 A. Amon S 31 < | WR | | | | | | | | | | | | | | | | | | | | | |
| B 37 D. Humins DB 21 A. Phillips ¹ RB 33 A. Jones S 26 D. Savage CORRING DRIVES EAM OTR NE SCORING PLAV SCORING PLAV SCORING PLAV Net 6.37 yGL Field Goal (10-56, 5:15) Net 6.37 yGL Field Goal (10-56, 5:15) Tariots 2 Net 6.63 yGL Field Goal (10-56, 5:15) Net 6.63 yGL Field Goal (10-56, 5:15) Tariots 2 Net 6.65 yGL Field Goal (10-56, 5:15) Net 6.65 yGL Field Goal (10-56, 5:15) 10 Net Method Score (March Kole) Tariots A Price 7 yGL Field Goal (10-56, 5:15) 10 10 Net 6.65 yGL Field Goal (10-57, 5:428) To 0.0000 M. Torpy topic pass from A.Podgers (M.Crosby kick) (9-75, 5:00) 24 24 NEW ENGLAND P DATE Tory (M.Crosby kick) (9-75, 5:00) 24 25 21 10 PASSING AIT CP YDS SVNT D1 LG INT RTG A | WH QB | | | | | | | | | | | | | | | | | | | | | |
| EAM OTR TIME SCOINING PLAY NE SCO variables 1 0945 N.Folk 37 yd. Field Goal (10-56, 515) 3 0 3 0 3 0 0 3 0 0 3 0 3 0 3 0 3 0 3 0 3 0 3 0 3 0 3 0 3 0 3 0 3 0 10 7 | RB | | | | | | | | | | | RB | | | | | | | | | | |
| Patriots 1 09-45 N. Field Goal (10-56, 5:15) 3 3 7 Patriots 2 13:00 C. Watson 15:yd. run (M. Crosby kick) (16-50, 3:03) 3 7 Patriots 2 00:13 J. Jones 40 yd. Interception return (N. Folk kick) 10 7 Patriots 3 09:20 R. Tomyan 20 yd. pass from 8. Zagope (N. Folk kick) (7-5, 4:29) 10 14 Patriots 3 00:55 M. Crosby 38 yd. Field Goal (16-59, 4:47) 17 17 Patriots 4 11:14 D. Harrist 22% (10, F66, 3:51) 24 124 Patriots 4 11:14 N. Crosby 38 yd. Field Goal (12-77, 6:47) 24 24 27 Patriots ATT CP YOS SKVP TD LG INT RT Pross Store Sto | | | | | | | | ; | sco | RIN | G | DRI | VES | ; | | | | | | | | |
| Tackers 2 1300 C. Witson 15.yd. run (M. Crosby kick) (6-50. 30.3) 3 3 7 Takins 2 00.31 Ja. Jones 40 yd. interception return (N. Folk kick) 10 7 Takins 3 0.920 R. Tonyan 20 yd. pass from A. Rodgers (M. Crosby kick) (10-81, 5.40) 10 14 Takins 3 0.452 D. Parker 25 yd. pass from A. Rodgers (M. Crosby kick) (17-75, 4.28) 17 14 Takers 3 0.452 D. Parker 25 yd. pass from A. Rodgers (M. Crosby kick) (9-75, 5.00) 24 24 Takers 0.010 M. Crosby 38 yd. pass from A. Rodgers (M. Crosby kick) (9-75, 5.00) 24 24 Takers 0.010 M. Crosby 38 yd. pass from A. Rodgers (M. Crosby kick) (9-75, 5.00) 24 22 NEW ENGLAND PATRIOTS PASIMO ATT CP YDS SK/VD TD LG INT RTG PASIMO Atr CP YDS SK/VD TD LG INT RTG Bairey Zappe 15 10 9 3/24 1 21 15 35 21 251 1/7 2 32 1 8 Brin Hoyr 6 5 | TEAM Detriet | 10 | | | | | d Cool | (10.56 | 5.15) | | | | | | | | | | | | | GB |
| Particles 2 0013 Jub Jones 40 off, Interception return (N-Fok kick) 10 7 Packers 3 0920 R Tonyan 20 vd, pass from A Rodgers (M.Crosby kick) (10-81, 5:40) 10 17 14 Patiets 3 00452 Dranker 25 vd, pass from A Rodgers (M.Crosby kick) (10-81, 5:40) 17 14 Patiets 3 00452 Dranker 25 vd, pass from A Rodgers (M.Crosby kick) (2-75, 4:28) 17 14 Patiets 4 06:14 R.Doubs 13 vd, pass from A Rodgers (M.Crosby kick) (2-75, 5:00) 24 24 77 Patiets 0 0.016 NT RT RT Robubs 13 vd, pass from A Rodgers (M.Crosby kick) (2-75, 5:00) 24 22 77 NEW ENGLAND PATRIOTS CREEN BAY PACKERS PASNING ATT CP VDS SKVD 10 1.0 1.0 1.0 1.7 2.3 1 89 Biley Zapp I 15 10 9.3 24 1.2 1.0 1.0 1.0 1.0 1.0 1.0 1.0 1.0 1.0 1.0 1.0 1.0 | | | | | | | | | | 50 2.03 | 2) | | | | | | | | | | | |
| Basters 3 09:20 R Tonyan 20 yd. pass from A Rødgers (M. Cosby kick) (10:81, 5:40) 10 14 tatirúts 3 04:52 Drakter 25 yd. pass from B Zape (N. Folk kick) (7-75, 4:28) 17 14 tatirúts 3 04:52 M. Crosby 38 yd. Field Gall (19:68, 4:7) 17 17 tateirs 4 01:14 D. Harris 5 yd. run (N. Fokk kick) (7-65, 3:1) 24 17 14 tateirs 01 0:010 M. Crosby 38 yd. pass from A. Rødgers (M. Crosby kick) (9-75, 5:00) 24 24 24 tateirs 01 0:000 M. Crosby 39 yd. pass from A. Rødgers (M. Crosby kick) (9-75, 5:00) 24 24 24 tateirs 01 0:000 M. Crosby 39 yd. pass from A. Rødgers 17 2 32 1 89 pass promoting Streps provide 6 5 37 1/8 0 17 0 14.1 14 14 14 14 14 30 17 2 32 1 89 17 2 32 1 80 | | | | | | | | | | | " | | | | | | | | | | | |
| Particis 3 04-52 Departier 25 yild pass from B.Zagpe (M.Folk Mick) (7-75, 4:29) 17 14 Particis 3 0005 17 14 Access 3 0005 24 24 17 14 Particis 4 01:14 M.Crosby 39 yild, Field Goal (6-59, 4:17) 24 17 17 Particis 4 06:14 R.Duobs 13 yild, pass from A.Rodgers (M.Crosby kick) (9-75, 5:00) 24 21 27 0 16 10 16 10 16 10 17 23 1 17 12 18 10 17 12 1 15 15 | | - | | | | | | | | | v kick) | (10-81 | 5:40) | | | | | | | | | |
| Tackers 3 00.05 M. Crosby 38 yd. Flad Gaar (8-58, 4-47) 100 FU 17 14 14 14 14 14 14 17 17 14 14 14 17 17 1 18 18 11 18 17 17 1 18 18 13 13 13 13 13 13 13 13 13 13 13 13 13 14 16 15 15 < | | | | | | | | | | | | | , 3.40) | | | | | | | | | |
| Patriots 4 11:14 0:000 DHarris 5yd, run (K-Rick kick) (7-66, 551) M. Crosby 31 yd. Field Goal (12-77, 647) 24 24 27 NEW ENGLAND PATRIOTS Aft GP '05 SK/00 kass from A. Rondpers (M. Crosby kick) (9-75, 5:00) 24 24 27 NEW ENGLAND PATRIOTS GREEN BAY PACKERS 24 27 PASING ATT CP '05 SK/00 kas from A. Rondpers (M. Crosby kick) (9-75, 5:00) 24 24 27 PASING ATT CP '05 SK/00 kas from A. Rondpers (M. Crosby kick) (9-75, 5:00) 26 21 15 10 | | | 3 | 00:05 | | | | | | | (| , | | | | | | | | | 17 | 17 |
| Packers 4 06:14 Mc.Crosby 31 yd. pass from A.Rodgers (M.Crosby kick) (9-75, 5:00) 24 | | | 4 | 11:14 | | | | | | | | | | | | | | | | | 24 | 17 |
| NEW ENGLAND PATRIOTS PASSING ATT CP 'TOS SK/YD TD LG 'NT 'RTG Balley Zappe SK/YD TD LG 'NT 'RTG 5 5 37 1/8 0 27 0 92.4 PASSING ATT CP 'TOS SK/YD TD LG 'NT 'RTG Arron Rodgers SK/YD TD LG 'NT 'RTG 35 21 251 1/7 2 32 1 89. NUSHING ATT 'YDS 'AVG LG 'NT 'YDS 'AVG LG 'NT 'RTG 10 4/32 1 27 0 104.5 RUSHING ATT 'YDS 'AVG LG 'NT 'RTG 2 35 21 251 1/7 2 32 1 89. NUSHING ATT 'YDS 'AVG LG 'NT 'YTG 'NTG 'NTG 'NTG 'NTG 'NTG 'NTG 'NTG 'N | Packer | rs | 4 | 06:14 | | | | | | | kick) | (9-75, 5 | 5:00) | | | | | | | | 24 | 24 |
| PASSING ATT CP VDS SK/VD TD LG INT RTG PASSING ATT CP VDS SK/VD TD LG INT RTG PASSING ATT CP VDS SK/VD TD LG INT RTG PASSING ATT CP VDS SK/VD TD LG INT RTG Bailey Zappe 15 10 99 3/24 1 250 0 107.4 Aaron Rodgers 35 21 251 1/7 2 32 1 89 IOTAL 21 15 36 4/32 1 27 0 104.5 TOTAL 35 21 251 1/7 2 32 1 89 UDAL 21 15 36 4/32 1 27 0 104.5 1010 17 73 4.3 13 UBAINCHOR ATT YDS AVG LG TD Aaron Rodgers 1 1 1.0 1 150 150 150 177 1 <td< td=""><td>Packer</td><td>ſS</td><td>OT</td><td>00:00</td><td>M.Crost</td><td>oy 31 yd.</td><td>Field G</td><td>oal (12-1</td><td>77, 6:47</td><td>")</td><td>,</td><td></td><td>,</td><td></td><td></td><td></td><td></td><td></td><td></td><td></td><td>24</td><td>27</td></td<> | Packer | ſS | OT | 00:00 | M.Crost | oy 31 yd. | Field G | oal (12-1 | 77, 6:47 | ") | , | | , | | | | | | | | 24 | 27 |
| Balley Zappe 15 10 99 2/24 1 25 0 177 2 32 1 80 Brian Hoyer 6 5 37 18 0 27 0 924 TOTAL 35 21 25 177 2 32 1 89 Brian Hoyer 6 5 37 18 0 27 0 924 TOTAL 35 21 25 177 2 32 1 89 Builty TotAL 21 15 136 4/32 1 27 0 92/4 Damien Harris 18 86 4.8 14 1 Arron Jones 16 110 6.9 20 13 14 66 4.7 17 0 AUG Disto 11 15 15.0 15.0 17 1 Arron Andeers 1 1 1.0 1 1 1.0 1 1 1.0 1 | | | NEW | ENGL | | | | | | _ | | _ | | G | REEN | | | | | | | |
| Brien Hoyer 6 5 37 1/8 0 27 0 92.4 TOTAL 35 21 251 1/7 2 32 1 89. TOTAL 21 15 136 4/32 1 27 0 104.5 35 21 21 17 2 32 1 89. Bushing ATT YDS AVG LG TD RUSHING ATT YDS AVG LG TD Aaron Jones 16 110 6.9 20 Bhamodrie Stevenson 14 66 4.7 17 0 AJ Dilon 17 15 15. 15.1 17 1 Aaron Rodgers 1 | | | | | | | | | | | | | | | | | | | | | | |
| TOTAL 21 15 136 4/32 1 27 0 104.5 NUSHING ATT YDS AVG LG TD RUSHING ATT YDS AVG LG TD ADIIIon 17 73 4.3 13 Gendrick Bourne 1 15 15.0 15 0 Christan Walson 1 15 15.0 15 1 1 1.0 1 1 1.0 1 1 1.0 1 1 1.0 1 1 1.0 1 1 1.0 1 1 1.0 1 Rushandardistrue Rushandardistrue Rushandardistrue Rushandardistru | | | | | | | | | | | | | | S | | | | | | | | |
| RUSHING ATT YDS AVG LG TD RUSHING ATT YDS AVG LG TD RUSHING 18 86 4.8 14 1 Aaron Jones 16 110 6.9 20 Rhamondre Stevenson 14 66 4.7 17 0 AJDilon 17 73 4.3 13 Gendrick Bourne 1 15 15.0 15 0 Christian Walson 1 15 15.0 15 TOTAL 33 167 5.1 17 1 Aaron Rodgers 1 1 1.0 1 RECEVING NO YDS AVG LG TD RECEVING NO YDS AVG LG TD Recerving 4 23 5.8 8 0 Allen Lazard 6 116 19.3 32 Valante Parker 2 23 1.5 16 0 Aaron Jones 3 5< | | | | | | | | | | | | IUIAL | | | | | 35 2 | 1 251 | 1// | 2 | 32 1 | 89.1 |
| Samien Harris 18 66 4.8 14 1 Aron Jones 16 110 6.9 20 Rhamondre Stevenson 14 66 4.7 17 0 AJ Dillon 17 73 4.3 13 Rhamondre Stevenson 14 66 4.7 17 0 AJ Dillon 17 73 4.3 13 Rodrick Bourne 1 15 15 0 Christian Watson 1 1 1.0 1 ROTAL 33 167 5.1 17 1 Aron Rodgers 1 1 1.0 1 RECEIVING NO YDS AVG LG TD RECEIVING NO YDS AVG LG T Receiving 2 24 12.0 251 1 Randal Cobb 3 42 14.0 24 Veson Apholor 3 42 15.0 7.0 Rabert Tonyan 2 21.10.0 201 1 | TUTA | L | | | 21 1 | 5 130 | 4/32 | 1 2 | / U | 104.5 | | | | | | | | | | | | |
| Abamondre Stevenson 14 66 4.7 17 0 A.D Blon 17 73 4.3 13 Cendrick Bourne 1 15 15.0 15 0 Christian Watson 1 15 15.0 15.1 OTAL 33 167 5.1 17 1 Aaron Rodgers 1 1 1.0 1.0 1 1.0 1 1.0 1 <t< td=""><td></td><td></td><td></td><td></td><td></td><td></td><td></td><td></td><td></td><td></td><td></td><td></td><td></td><td></td><td></td><td></td><td></td><td></td><td></td><td></td><td></td><td>Т</td></t<> | | | | | | | | | | | | | | | | | | | | | | Т |
| Candrick Bourne 1 15 15.0 15 0 Christian Watson 1 15 15.0 15 TOTAL 33 167 5.1 17 1 Aaron Rodgers 1 <td></td> <td></td> <td></td> <td></td> <td></td> <td></td> <td></td> <td></td> <td></td> <td></td> <td></td> <td></td> <td></td> <td></td> <td></td> <td></td> <td></td> <td></td> <td></td> <td></td> <td></td> <td></td> | | | | | | | | | | | | | | | | | | | | | | |
| TOTAL 33 167 5.1 17 1 Aaron Rodgers TOTAL 1 <th1< th=""> <th1< th=""> 1 1<</th1<></th1<> | | | | | | | | | | | | | | | | | | | | | | |
| ALC NO YDS AVG LG TD RECEIVING NO YDS AVG LG TD Receival 6 16 16 19.3 32 Contrast State < | | | rne | | | | | | | | | | | | | | | | | | | |
| Thamandre Streverson 4 23 5.8 8 0 Allen Lazard 6 116 19.3 32 Weison Apholon 3 46 15.3 27 0 Romeo Doubs 5 47 9.4 16 DeVante Parker 2 24 12.0 251 1 Randall Cobb 3 42 14.0 24 Cendrick Bourne 2 23 11.5 16 0 Aaron Jones 3 5 1.7 4 Juif orfand Humphrey 2 13 6.5 7 0 Robert Tonyan 2 22 11.0 11 11.0 11 11.0 11 11.0 11 11.0 11 11.0 11 11.0 11 11.0 11 11.0 11 11.0 11 11.0 11 11.0 11 11.0 11 11.0 11 11.0 11 11.0 11 11.0 11 11.0 11 10.0 | TUTAL | - | | | 33 | 10 | | 5.1 | 17 | ' | | | | 5 | | | | | | | | |
| Thamandre Streverson 4 23 5.8 8 0 Allen Lazard 6 116 19.3 32 Weison Apholon 3 46 15.3 27 0 Romeo Doubs 5 47 9.4 16 DeVante Parker 2 24 12.0 251 1 Randall Cobb 3 42 14.0 24 Cendrick Bourne 2 23 11.5 16 0 Aaron Jones 3 5 1.7 4 Juif orfand Humphrey 2 13 6.5 7 0 Robert Tonyan 2 22 11.0 11 11.0 11 11.0 11 11.0 11 11.0 11 11.0 11 11.0 11 11.0 11 11.0 11 11.0 11 11.0 11 11.0 11 11.0 11 11.0 11 11.0 11 11.0 11 11.0 11 11.0 11 10.0 | DEOF | | | | | VD | | | | - | | DEOEU | | | | | | VD | | | | |
| Vetson Agholor 3 46 15.3 27 0 Romeo Doubs 5 47 9.4 16 DeVante Parker 2 2.4 12.0 25t 1 Randall Cobb 3 42 14.0 24 DeVante Parker 2 2.4 12.0 25t 1 Randall Cobb 3 42 14.0 24 Gendrick Bourne 2 2.3 11.5 16 0 Aaron Jones 3 5 1.7 4 Lindrer Henry 2 2.3 11.5 16 0 Aaron Jones 3 5 1.7 4 Jandrei Henry 1 9 9 0 AJ Dillon 1 11 11.0 11 11 11.0 11 11 11.0 12 21 251 12.0 32 Damien Harris 1 -2 -2.0 -2 0 Christian Walson 1 8 8.0 8 10 0 | | | | | | | | | | | | | | | | | | | | | | |
| DeVante Parker 2 24 12.0 251 1 Randal Cobb 3 42 14.0 24 DeVante Parker 2 23 11.5 16 0 Arron Jones 3 42 14.0 24 turker Henry 2 23 11.5 16 0 Arron Jones 3 5 1.7 4 turker Henry 2 13 6.5 7 0 Robert Tonyan 2 22 11.0 20t ammen Harris 1 -2 -2.0 0 Christian Watson 1 8 8.0 8 TOTAL 15 136 9.1 27 1 TOTAL 21 251 12.0 32 TOP DEFENSE TOT SOLO AST SCK YDS INT TOP DEFENSE TOT SOLO AST SCK YDS IN Valvaus Bentey 10 3 7 0.0 0.0 Darana Reed 8 4 <td< td=""><td></td><td></td><td></td><td></td><td></td><td></td><td></td><td></td><td></td><td></td><td></td><td></td><td></td><td></td><td></td><td></td><td></td><td></td><td></td><td></td><td></td><td></td></td<> | | | | | | | | | | | | | | | | | | | | | | |
| Gendrick Bourne 2 23 11.5 16 0 Aaron Jones 3 5 1.7 4 Hunter Henny 2 13 6.5 7 0 Robert Tonyan 2 2.2 11.0 20t Librid Field 9 9.0 9 0 AJ Dillon 1 11 11.0 1 Damien Harris 1 -2 -2.0 -2 0 Christian Watson 1 8 8.0 8 TOT AL 15 136 9.1 2.7 1 TOTAL 21 251 12.0 32 TOP DEFENSE TOT SOLO AST SCK YDS IN TOP DEFENSE TOT SOLO AST SCK YDS IN Varian Paulity 1 3 7 0.0 0.0 Jarran Reed 8 4 1.0 0.0 Jahan Tavai 8 5 3 0.0 0.0 De Vondre Campbell 7 <td></td> <td></td> <td></td> <td></td> <td></td> <td></td> <td></td> <td></td> <td></td> <td></td> <td></td> <td></td> <td></td> <td>•</td> <td></td> <td></td> <td></td> <td></td> <td></td> <td></td> <td></td> <td></td> | | | | | | | | | | | | | | • | | | | | | | | |
| Junite Henry 2 13 6.5 7 0 Robert Tonyan 2 22 21 0 20 Li/Jordan Humphrey 1 9 9.0 9 0 AJ Dillon 1 11 11.0 201 Jurider Hamphrey 1 9 9.0 9 0 AJ Dillon 1 11 11.0 11 Jordan Humphrey 1 -2 -2.0 -2 0 Christian Walson 1 8 8.0 8 JOTAL 15 136 9.1 27 1 TOTAL 21 251 12.0 32 IOP DEFENSE TOT SOLO AST SCK YDS INT TO PDEFENSE TOT SOLO AST SCK YDS IN Multian Phillips 8 6 2 0.0 0.0 DeVondre Campbell 7 6 1 0.0 0.0 Jahlan Phillips 8 5 3 0.0 0 DeV | | | | | | | | | | | | | | | | | | | | | | |
| Ul/Jordan 1 9 9.0 9 0 AJ Dilon 1 11 | | | | | | | | | | | | | | 1 | | | | | | | | |
| Jamien Harris 1 -2 -2.0 -2 0 Christian Watson 1 8 8.0 8 TOTAL 15 136 9.1 27 1 TOTAL 21 251 12.0 32 TOP DEFENSE TOT SOLO AST SCK YDS INT TOP DEFENSE TOT SOLO AST SCK YDS INT TOP DEFENSE TOT SOLO AST SCK YDS INT TOP DEFENSE TOT SOLO AST SCK YDS IN Ast in the edition 8 4 1.0 9.0 4 4 9.0 4 4 9.0 0.0 0 De Vondre Campbell 7 6 1 0.0 0.0 0 0.0 0.0 0 0 0.0 0 0.0 0 0.0 0 0 0.0 0 0.0 0 0 0.0 0 0 0 0 0 0 0 0 0 0 | | | | | | | | | | | | | | | | | | | | | | |
| TOT DEFENSE TOT SOLO AST SCK YDS INT TOP DEFENSE TOT SOLO AST SCK YDS INT TOP DEFENSE TOT SOLO AST SCK YDS INT TOP DEFENSE TOT SOLO AST SCK YDS INT TOP DEFENSE TOT SOLO AST SCK YDS INT TOP DEFENSE TOT SOLO AST SCK YDS INT TOP DEFENSE TOT SOLO AST SCK YDS INT TOP DEFENSE TOT SOLO AST SCK YDS INT TOP DEFENSE TOT SOLO AST SCK YDS INT TOP DEFENSE TOT SOLO AST SCK YDS INT TOP DEFENSE TOT SOLO AST SCK YDS INT TOP DEFENSE TOT SOLO AST SCK YDS INT TOP DEFENSE TOT SOLO AST SCK YDS INT TOP DEFENSE TOT SOLO AST SCH YDS INT TOP DEFENSE TOT SOLO AST SCH YDS INT TOP DEFENSE TOT SOLO AST SCH YDS INT TOP DEFENSE TOT SOLO AST SCH YDS INT TOP DEFENSE TOT SOLO AST SCH YDS INT TOP DEFENSE TOT SOLO AST SCH YDS INT TOP DEFENSE TOT SOLO AST SCH YDS INT TOP DEFENSE TOT SOLO AST SCH YDS INT TOP DEFENSE TOT SOLO AST SCH YDS INT TOP DEFENSE TOT SOLO AST SCH YDS INT TOP DEFENSE TOT SOLO AST SCH YDS INT TOP DEFENSE TOT SOLO AST SCH YDS INT TOP DEFENSE TOT SOLO AST SCH YDS INT TOP DEFENSE TOT SOLO AST SCH YDS INT TOP DEFENSE TOT SOLO AST SCH YDS INT TOP DEFENSE TOT SO | Damie | en Harri | s | | 1 | -1 | 2 | -2.0 | -2 | 0 | | Christi | an Wats | son | | | 1 | 1 | 8 | 8.0 | 8 | |
| JarWhaun Bentley 10 3 7 0.0 0.0 Jarran Reed 8 4 4 1.0 9.0 Adrian Phillips 8 6 2 0.0 0 De Vondre Campbell 7 6 1 0.0 0.0 Jahlan Tavai 8 6 2 0.0 0.0 De Vondre Campbell 7 6 1 0.0 0.0 Jahlan Tavai 8 0.0 0.0 0.0 Redy Ford 7 6 1 0.0 0.0 FIELD GOALS FGM/FGA PERCENT RESULTS FIELD GOALS FGM/FGA PERCENT RESULT Wick Fork 1-1 100.0 376 Mason Crosby 2-2 100.0 366, 31 | TOTAL | _ | | | 15 | 13 | 6 | 9.1 | 27 | 1 | | TOTAL | | | | | 21 | 25 | 1 | 12.0 | 32 | |
| Varian Phillips 8 6 2 0.0 0.0 De Vondre Campbell 7 6 1 0.0 0.0 Jahlani Tavai 8 5 3 0.0 0 Rudy Ford 7 6 1 0.0 0.0 FIELD GOALS FGM/FGA PERCENT RESULTS FIELD GOALS FGM/FGA PERCENT RESULTS Nick Folk 1-1 10.0 376 Mason Crosby 2-2 100.0 386, 31 | | | | | | | | | | | | | | | | | | | | | | IN |
| Jahlani Tavai 8 5 3 0.0 0.0 Rudy Ford 7 6 1 0.0 0.0 FIELD GOALS FGM/FGA PERCENT RESULTS FIELD GOALS FGM/FGA PERCENT RESULTS Wick Folk 1-1 100.0 37G Mason Crossby 2-2 100.0 38G, 31 | | | | | | | | | | | | | | | | | | | | | | |
| FIELD GOALS FGM/FGA PERCENT RESULTS FIELD GOALS FGM/FGA PERCENT RESULT Wick Fork 1-1 10:0 37G Mason Crosby 2-2 10:0.0 36, 31 | | | | | | | | | | | | | | mpbell | | | | | | | | |
| Vick Folk 1-1 100.0 37G Mason Crosby 2-2 100.0 38G, 31 | Jahlan | ni Tavai | | | 8 | 5 | 3 | 0.0 | 0.0 | 0 | | Rudy F | ord | | | | 7 | 6 | 1 | 0.0 | 0.0 | |
| Vick Folk 1-1 100.0 37G Mason Crosby 2-2 100.0 38G, 31 | FIELD | GOALS | 6 | | FGI | M/FGA | PEF | RCENT | RF | SULTS | | FIELD | GOALS | | | | FGI | M/FGA | PEI | RCENT | BE | SULT |
| | | | | | | | | | | | | | | | | | | | | | | |
| | TOTAL | | | | | | | | | | | | | | | | | | | | | |
| | | | | | | | | | | | | | | | | | | | | | | |

GREEN BAY, Wis. (AP) - Aaron Rodgers rebounded from a tough start and GREEN BAY, Wis. (AP) — Aaron Rodgers rebounded from a tough start and helped the Green Bay Packers spoil Baily 2 Zape's unspected NFL dobut with the New England Patriots. Rodgers threw two second-half touchdown passes and led an overtime drive that resulted in Mason Crosby's 31-yard field goal as time expired, illting the Packers to a 27-24 victory on Sunday. The dramatic finish came after Rodgers went 4 of 11 for 44 yards for an 11.2 passer rating in a first-half performance that included New England's Jack Jones scoring on a 40-yard interception return, lifting the Packers forced a three-and-out and the Patriots to a 10-7 halftime lead. After the Packers forced a three-and-out and the Patriots yeaven minutes before Crosby made his winning kick. Aaron Jones rushed for 110 yards to lead Green Bay's 199-yard attack on the ground. Allen Lazard had six catches for 116 yards.

| Toom Statistics | Detriete | Deelvere |
|------------------------------|----------|----------|
| Team Statistics | Patriots | Packers |
| First Downs | 17 | 24 |
| 3rd-Down Eff. (Made/Att/Pct) | 3/11/27% | 6/14/43% |
| 4th-Down Eff. (Made/Att/Pct) | 0/0/0% | 1/1/100% |
| Total Net Yards | 271 | 443 |
| Total Plays | 58 | 71 |
| Yards Per Play | 4.7 | 6.2 |
| Rushes/Net Yards | 33/167 | 35/199 |
| Net Passing | 104 | 244 |
| Pass Attempts/Completions | 21/15 | 35/21 |
| Had Intercepted | 0 | 1 |
| Sacked/Yards Lost | 4/32 | 1/7 |
| Punts/Average | 7/44.9 | 5/42.0 |
| Penalties/Yards | 7/75 | 4/40 |
| Fumbles/Lost | 1/1 | 2/1 |
| Possession Time | 33:11 | 36:49 |



Gi Pa

WEEK 5 New York Giants 27, Green Bay Packers 22 61,024 💿 Tottenham Hotspur Stadium 💿 Oct 9, 2022

7

10

3

0

14

2



New York Giants 3 Green Bay Packers 10 **New York Giants Starters Green Bay Packers Starters**

| 146 | FWW | I UIN O | ants | Juait | CI 3 | | 01 | cen | Бау гаст | 1013 JLa | II LC | 13 | | |
|-----------------|-----|--------------|-------|------------|---|----------------------------|---------------|----------|--------------|----------|-------|--------------|-----|----|
| OFFENSE DEFENSE | | | | OFFEN | SE | | DEFENS | E | | | | | | |
| WR | 13 | D. Sills V | | DL | 71 | J. Ellis | WR | 13 | A. Lazard | DE | 94 | D. Lowry | | |
| WR | 84 | M. Johnson | | DL | 97 | D. Lawrence II | WR | 87 | R. Doubs | NT | 97 | K. Clark | | |
| TE | 82 | D. Bellinger | | DL | 93 | N. Williams | LT | 69 | D. Bakhtiari | DE | 90 | J. Reed | | |
| LT | 78 | A. Thomas | | DE | 55 | J. Ward | LG | 76 | J. Runyan | OLB | 91 | P. Smith | | |
| LG | 68 | B. Bredeson | | RUSH | 5 | K. Thibodeaux | C | 71 | J. Myers | ILB | 59 | D. Campbell | | |
| С | 76 | J. Feliciano | | MLB | 48 | T. Crowder | RG | 70 | R. Newman | ILB | 7 | Q. Walker | | |
| RG | 64 | M. Glowinski | | WILL | 54 | J. Smith | RT | 74 | E. Jenkins | OLB | 52 | R. Gary | | |
| RT | 73 | E. Neal | | LCB | 22 | A. Jackson | TE | 89 | M. Lewis | CB | 23 | J. Alexander | | |
| QB | 8 | D. Jones | | RCB | 37 | F. Moreau | TE | 84 | T. Davis | CB | 21 | E. Stokes | | |
| FB | 85 | C. Myarick | | SS | 20 | J. Love | QB | 12 | A. Rodgers | S | 31 | A. Amos | | |
| RB | 26 | S. Barkley | | FS | 29 | X. McKinney | RB | 33 | A. Jones | S | 26 | D. Savage | | |
| | | | | | | COODIA | | | | | | | | |
| | | | | | | SCORIN | IG DRI | VE | 2 | | | | | |
| TEAM | | QTR | TIME | SCORING | PLAY | | | | | | | | NYG | GB |
| Packe | rs | 1 | 11:05 | M.Crosby | 46 yd. | Field Goal (9-49, 3:55) | | | | | | | 0 | 3 |
| Packe | rs | 1 | 03:19 | A.Lazard 4 | l yd. pa | ss from A.Rodgers (M.Crosb | v kick) (5-60 | , 2:15) | | | | | 0 | 10 |
| Giants | 5 | 1 | 00:09 | G.Gano 48 | 3 vd. Fie | eld Goal (8-45, 3:10) | | | | | | | 3 | 10 |
| Packe | rs | 2 | 07:25 | M.Lewis 2 | vd. pa | ss from A.Rodgers (M.Crosb | v kick) (13-7 | 5. 7:44) | | | | | 3 | 17 |
| Giants | | 2 | 01:15 | | | | | | | | | 17 | | |
| Packe | | 2 | 00:00 | | M.Crosby 48 vd, Field Goal (8-45, 1;15) 10 20 | | | | | | | | | |
| Giants | | 3 | 07:57 | | i.Gano 37 yd. Field Goal (11-56, 7:03) 13 20 | | | | | | | | | |
| Giants | | 4 | 10:08 | | | | | | | | 20 | | | |
| | - | | | | | | | | | | | | | |

| Giants | 1 | 00:09 | G.Gano 48 yd. Field Goal (8-45, 3:10) | 3 | 10 | |
|---------|---|-------|---|----|------|--|
| Packers | 2 | 07:25 | M.Lewis 2 yd. pass from A.Rodgers (M.Crosby kick) (13-75, 7:44) | 3 | 17 | |
| Giants | 2 | 01:15 | D.Bellinger 2 yd. run (G.Gano kick) (11-86, 6:10) | 10 |) 17 | |
| Packers | 2 | 00:00 | M.Crosby 48 yd. Field Goal (8-45, 1:15) | 10 |) 20 | |
| Giants | 3 | 07:57 | G.Gano 37 yd. Field Goal (11-56, 7:03) | 13 | 3 20 | |
| Giants | 4 | 10:08 | G.Brightwell 2 yd. run (G.Gano kick) (15-91, 8:07) | 20 |) 20 | |
| Giants | 4 | 06:08 | S.Barkley 2 yd. run (G.Gano kick) (6-60, 3:34) | 27 | 20 | |
| Packers | 4 | 00:11 | J.Gillan OB in end zone, forced by J.Deguara, for a Safety | 27 | 22 | |
| | | | | | | |

| | NEW YORK | GIAN | ITS | | GREEN | BAY | PACK | ERS | | | | |
|------------------|----------|---------|------|-------|-------|---------|--------------------|-------|---------|----------|--------|--------|
| PASSING | ATT CI | P YDS S | K/YD | TD LO | G INT | RTG | PASSING | ATT (| P YDS S | SK/YD TD | LG IN1 | RTG |
| Daniel Jones | 27 2 | 1 217 | 1/4 | 0 4 | 10 | 100.2 | Aaron Rodgers | 39 | 25 222 | 2/15 2 | 35 C | 96.3 |
| TOTAL | 27 2 | 1 217 | 1/4 | 04 | 1 0 | 100.2 | TOTAL | 39 | 222 | 2/15 2 | 35 0 | 96.3 |
| RUSHING | ATT | | | VG | LG | TD | RUSHING | AT | | | LG | TD |
| Saquon Barkley | 13 | | | 5.4 | 40 | 1 | Aaron Jones | 1 | | | | 0 |
| Daniel Jones | 10 | | | 3.7 | 14 | 0 | AJ Dillon | | 6 34 | | 11 | 0 |
| Matt Breida | 4 | | | 3.5 | 10 | 0 | Christian Watson | | 1 -3 | | | 0 |
| Gary Brightwell | 2 | | | 2.5 | 3 | 1 | TOTAL | 2 | 0 94 | 4.7 | 11 | 0 |
| Daniel Bellinger | 1 | | | 2.0 | 2t | 1 | | | | | | |
| Jamie Gillan | 1 | | | 3.0 | -3 | 0 | | | | | | |
| TOTAL | 31 | 125 | j . | 4.0 | 40 | 3 | | | | | | |
| RECEIVING | NO | YDS | А | VG | LG | TD | RECEIVING | NC | YDS | AVG | LG | TD |
| Darius Slayton | 6 | 79 | 1 | 3.2 | 26 | 0 | Randall Cobb | 1 | 99 | 14.1 | 35 | 0 |
| Saquon Barkley | 3 | 36 | 1 | 2.0 | 41 | 0 | Allen Lazard | 4 | 35 | 8.8 | 17 | 1 |
| Marcus Johnson | 3 | 35 | 1 | 1.7 | 16 | 0 | Robert Tonyan | 4 | 23 | 5.8 | 14 | 0 |
| Daniel Bellinger | 2 | 22 | 1 | 1.0 | 11 | 0 | Romeo Doubs | 3 | 29 | 9.7 | 22 | 0 |
| Richie James | 2 | 16 | 1 | 8.0 | 15 | 0 | Josiah Deguara | 2 | 19 | 9.5 | 12 | 0 |
| Matt Breida | 2 | 13 | | 6.5 | 13 | 0 | Aaron Jones | 2 | | | 9 | 0 |
| David Sills V | 2 | 12 | | 6.0 | 7 | 0 | Marcedes Lewis | 1 | 2 | | 2t | 1 |
| Chris Myarick | 1 | 4 | | 4.0 | 4 | 0 | Christian Watson | 1 | | | 1 | 0 |
| TOTAL | 21 | 217 | 11 | D.3 | 41 | 0 | Tyler Davis | 1 | | | -3 | 0 |
| | | | | | | | TOTAL | 25 | 222 | 8.9 | 35 | 2 |
| TOP DEFENSE | тот | SOLO | AST | SCK | YDS | INT | TOP DEFENSE | тот | SOLO | AST SO | K YDS | INT |
| Adoree' Jackson | 7 | 5 | 2 | 0.0 | 0.0 |) () | Quay Walker | 8 | 5 | 3 0 | .0 0.0 | 0 |
| Julian Love | 6 | 5 | 1 | 0.0 | 0.0 |) () | Eric Stokes | 6 | 5 | 1 0 | .0 0.0 | 0 |
| Jaylon Smith | 6 | 2 | 4 | 0.0 | 0.0 | 0 0 | De'Vondre Campbell | 5 | 5 | 0 0 | .0 0.0 | 0 |
| FIELD GOALS | FGI | //FGA | PERC | ENT | RE | SULTS | FIELD GOALS | FG | M/FGA | PERCEN | T RE | SULTS |
| Graham Gano | | 2-2 | 1 | 00.0 | 48 | 3G, 37G | Mason Crosby | | 2-2 | 100. | 0 46 | G, 48G |
| TOTAL | | 2-2 | | 00.0 | | | TOTAL | | 2-2 | 100. | | |

LONDON — Daniel Jones and Saquon Barkley spoiled the Green Bay Packers' international debut. Aaron Rodgers and the Packers set the stage by jumping out to an early lead over the New York Giants. Barkley took a direct snap and ran for a 2-yard touchdown in the fourth quarter to cap New York's comeback. Rodgers then drove the Packers to the Giants' 6-yard line, but his devices the direct set of the direct set of the set of comeack: Hodgers then drove the Packers to the Gaths 6-yard line, but his pass on fourth-and-1 was swatted down at the line of scrimmage by safety Xavier McKinney with just over a minute left. The Giants (4-1) scored 17 unanswered points in the second half as Jones, playing on a sprained ankle, led three scoring drives to erase a 20-10 halftime deficit. Rodgers threw for 222 yards and two touchdowns, but couldn't get any points on the board in the second half. Rodgers connected with Allen Lazard and Marcedes Lewis for first-half scoring strikes. Randall Cobb led Green Bay with seven receptions for 99 yards

| Team Statistics | Giants | Packers |
|------------------------------|----------|----------|
| First Downs | 24 | 22 |
| 3rd-Down Eff. (Made/Att/Pct) | 6/11/55% | 4/10/40% |
| 4th-Down Eff. (Made/Att/Pct) | 0/1/0% | 0/1/0% |
| Total Net Yards | 338 | 301 |
| Total Plays | 59 | 61 |
| Yards Par Play | 5.7 | 4.9 |
| Rushes/Net Yards | 31/125 | 20/94 |
| Net Passing | 213 | 207 |
| Pass Attempts/Completions | 27/21 | 39/25 |
| Had Intercepted | 0 | 0 |
| Sacked/Yards Lost | 1/4 | 2/15 |
| Punts/Average | 2/50.0 | 3/41.3 |
| Penatiles/Yards | 6/63 | 7/37 |
| Fumbles/Lost | 1/0 | 2/0 |
| Possession Time | 32:11 | 27:49 |
| | | |



OFF WR LT LG C RG RT TE TE WR QB RB

WEEK 6 New York Jets 27, Green Bay Packers 10 78,343 🕞 Lambeau Field 🕥 Oct 16, 2022



14 7

10

n

3

3

New York Jets 0 Green Bay Packers 0 **New York Jets Starters Green Bay Packers Starters**

| | | | | - | | | | | | | |
|-----|----|----------------|---------|----|-------------------|-------|----|--------------|-----|------|--------------|
| FEN | SE | | DEFENSE | | | OFFEN | SE | | DEF | ENSE | |
| R | 8 | E. Moore | EDGE | 91 | J. Franklin-Myers | WR | 87 | R. Doubs | DE | 94 | D. Lowry |
| | 71 | D. Brown | DL | 98 | S. Rankins | WR | 13 | A. Lazard | NT | 97 | K. Clark |
| ì | 78 | L. Tomlinson | DL | 95 | Q. Williams | LT | 69 | D. Bakhtiari | DE | 90 | J. Reed |
| | 60 | C. McGovern | EDGE | 58 | C. Lawson | LG | 76 | J. Runyan | OLE | 91 | P. Smith |
| 3 | 65 | N. Herbig | LB | 56 | Q. Williams | C | 71 | J. Myers | ILB | 59 | D. Campbell |
| r - | 75 | A. Vera-Tucker | LB | 57 | C. Mosley | RG | 70 | R. Newman | ILB | 7 | Q. Walker |
| | 83 | T. Conklin | LB | 9 | K. Alexander | RT | 74 | E. Jenkins | OLE | 52 | R. Gary |
| | 87 | C. Uzomah | CB | 4 | D. Reed | TE | 89 | M. Lewis | CB | 23 | J. Alexander |
| R | 84 | C. Davis | CB | 1 | S. Gardner | QB | 12 | A. Rodgers | CB | 21 | E. Stokes |
| 3 | 2 | Z. Wilson | S | 29 | L. Joyner | RB | 28 | A. Dillon | S | 31 | A. Amos |
| 3 | 20 | B. Hall | S | 3 | J. Whitehead | RB | 33 | A. Jones | S | 26 | D. Savage |

SCORING DRIVES

| QTR | TIME | SCORING | | | | | | | | | | | NYJ | | GB |
|-----|--------------------------------------|--|--|---|--|--|--|---|--|---|--|---|--|--|---|
| 2 | 05:46 | G.Zuerlei | n 32 yd. F | Field G | oal (6- | 20, 2:58 |) | | | | | | 3 | | 0 |
| 2 | 00:00 | M.Crosb | / 29 yd. F | ield Go | al (6-4 | 46, 0:31) | | | | | | | 3 | | 3 |
| 3 | 08:11 | B.Berrios | 20 vd. ru | ın (G.Z | uerlei | n kick) (4 | -74. 2:10 |) | | | | | 10 | | 3 |
| 3 | 05:43 | | | | | | | | | | | | 17 | | 3 |
| 3 | 02:35 | | | | | | | | | | | | 17 | | 10 |
| 4 | 14:52 | | | | | | | , (2 · 2, 2 · 2) | | | | | 24 | | 10 |
| 4 | | | | | | | | | | | | | 27 | | 10 |
| | | 0.2001101 | | 1010 0 | 041 (10 | | 5) | | | | | | | | |
| | NEW | YORK | JET | S | | | | GREE | N BAY | PAC | KER | S | | | |
| | | ATT CI | P YDS | | TD | LG INT | RTG | PASSING | ATT | CP YDS | SK/YD | TD | LG IN | IT F | RTG |
| | | 18 1 | 0 110 | 2/11 | 0 | | | Aaron Rodgers | 41 | 26 246 | 4/36 | 1 | 35 | 08 | 38.1 |
| | | 18 1 | 0 110 | 2/11 | 0 | 41 0 | 73.8 | Jordan Love | 4 | 2 8 | 0/0 | 0 | 8 | 0 5 | 56.2 |
| | | | | | | | | TOTAL | 45 | 28 254 | 4/36 | 1 | 35 | 08 | 34.9 |
| | | | | | | | | | | | | | | | |
| | | ATT | YDS | 6 | AVG | LG | TD | RUSHING | AT | T YI | DS . | AVG | LG | | TD |
| | | 20 | 116 | 6 | 5.8 | 34t | 1 | AJ Dillon | 1 | 0 | 41 | 4.1 | 19 | | 0 |
| | | 6 | 41 | | 6.8 | 25 | 0 | Aaron Jones | | 9 | 19 | 2.1 | 7 | | 0 |
| s | | 1 | 20 |) : | 20.0 | 20t | 1 | Aaron Rodgers | | 1 | 0 | 0.0 | 0 | | 0 |
| | | 5 | 1 | | 0.2 | 4 | 0 | TOTAL | 2 | 0 | 50 | 3.0 | 19 | | 0 |
| | | 1 | 1 | | 1.0 | 1 | 0 | | | | | | | | |
| | | 33 | 179 |) | 5.4 | 34t | 2 | | | | | | | | |
| | | | | | | | | | | | | | | | |
| | | NO | YDS | | AVG | LG | TD | RECEIVING | | | | | | | TD |
| | | | 52 | 1 | 26.0 | 41 | 0 | Robert Tonyan | 1 | D 9 | 10 | 9.0 | | | 0 |
| | | 2 | 17 | | 8.5 | 14 | 0 | Allen Lazard | | 4 7 | 6 1 | 9.0 | 35 | | 1 |
| | | 2 | 5 | | 2.5 | 3 | 0 | Romeo Doubs | | 4 2 | 1 | 5.3 | 8 | | 0 |
| | | 1 | 16 | | 16.0 | 16 | 0 | AJ Dillon | | 4 . | 1 | 2.8 | 7 | | 0 |
| | | 1 | 8 | | 8.0 | 8 | 0 | Aaron Jones | | 3 2 | 5 | 8.3 | 14 | | 0 |
| s | | 1 | 6 | | 6.0 | 6 | 0 | Amari Rodgers | | 1 . | 4 1 | 4.0 | 14 | | 0 |
| | | 1 | 6 | | 6.0 | 6 | 0 | Josiah Deguara | | 1 | 9 | 9.0 | 9 | | 0 |
| | | 10 | 110 | 1 | 1.0 | 41 | 0 | Randall Cobb | | 1 | 8 | 8.0 | 8 | | 0 |
| | | | | | | | | TOTAL | 2 | B 25 | 4 | 9.1 | 35 | | 1 |
| | | тот | 0.102 | AST | sev | 201 | INT | TOP DEFENSE | тот | \$01.0 | AST | 504 | yn, | \$ | INT |
| | | | | | | | | | | | | | | | 0 |
| 13 | | | | | | | | | | | | | | | 0 |
| and | | | | | | | | | | | | | | | 0 |
| cau | | ' | J | 2 | 0.0 | 0.0 | 0 | Quay Walkel | 0 | 3 | J | 0.0 | , ₀ . | .0 | 0 |
| | | FGM/FGA | A PERCEN | т | | RE | SULTS | FIELD GOALS | FC | M/FGA | PER | CENT | R | ESU | LTS |
| | | 2-3 | 66 | 7 | 3 | 2G, 53W | L, 23G | Mason Crosby | | 1-2 | | | | 17B, 3 | 29G |
| | | 2-3 | 3 66. | • | | | | TOTAL | | 1-2 | | 50.0 | | | |
| | 2 2 3 3 3 4 4 4 | 2 05:46 2 00:00 3 06:11 3 05:43 3 02:35 4 14:52 4 02:34 NEW | 2 05:46 G.Zuerlei 2 00:00 G.Zuerlei 3 06:43 W.Parks 3 06:43 W.Parks 3 02:35 A.Lazard 4 02:34 G.Zuerlei NEW YORKE NEW YORKE ATT C 18 18 11 18 2 05:46 G.Zuertein 32 yd. I 2 00:00 M.Crosby 29 yd. I 3 08:11 B.Berics 20 yd. r 3 05:43 W.Parks 20 yd. r 3 02:35 A.Lazard 25 yd. p 4 14:52 Br.Hail 34 yd. run 4 02:34 G.Zuertein 23 yd. f NEW YORK JET ATT CP YDS 18 10 110 18 10 110 5 11 5 11 6 41 1 12 2 52 2 17 2 55 1 16 1 8 1 6 1 16 1 8 1 8 1 6 1 16 1 8 1 8 1 8 1 8 1 6 1 16 1 8 1 8 1 8 1 8 1 8 1 8 1 8 1 8 | 2 05:46 G.Zuerlein 32 yd. Field G. 2 00:00 M.Crosby 29 yd. Field G. 3 08:11 B.Berrios 20 yd. ruin (G.Zuerlein 23 yd. Field G. 3 08:13 B.V.Parks 20 yd. ruin (G.Zuerlein 23 yd. Field G. 3 02:34 G.Zuerlein 23 yd. Field G. 4 02:34 G.Zuerlein 23 yd. Field G. 4 02:34 G.Zuerlein 23 yd. Field G. MEW YORK JETS Br.Hall 34 yd. run (G.Zue Att CP YDS SK/VD. Bt 10 10 18 10 10 2/11 18 10 10 2/11 18 10 10 2/11 1 1 1 33 179 2 5 1 1 1 33 179 NO YDS Mark 5 1 1 1 1 33 179 1 1 1 5 1 1 1 1 5 1 1 | 2 05:46 G.Zuerlein 32 yd. Field Goal (6- 2 2 00:00 M.Crosby 29 yd. Field Goal (6- 3 08:11 3 08:11 B.Berrios 20 yd. run (6 Zuerlein 3 08:33 3 08:34 W.Parks 20 yd. return of block 3 02:35 4 14:52 Br Hall 34 yd. run (6 Zuerlein 4 02:34 5 A.Lzard 25 yd. pass from A.R 4 Br Hall 34 yd. run (6 Zuerlein 7 4 02:34 G.Zuerlein 23 yd. Field Goal (1' 7 NEW YORK JETS ATT CP YDS SKYN TD 18 10 110 2/11 0 18 10 110 2/11 0 18 10 110 2/11 0 18 10 110 2/11 0 18 10 110 2/11 0 18 10 110 2/11 0 18 10 110 2/11 0 33 179 5.4 5 0 5 1 1 33 179 5.4 102 2 5 2 5 1 16.0 2 5 1 16.0 2 5 2 5 1 1 2 5 | 2 05:46 G.Zuerlein 32,vd.Field Goal (6:20.258 2 00:00 M.Crosby 29 vd. Field Goal (6:20.258) 3 08:11 B.Berrios 20 vd. rut (6:2uerlein kick) (4 3 09:13 W.Parks 20 vd. rut (7:2uerlein kick) (4 3 09:34 W.Parks 20 vd. rut (7:2uerlein kick) (4 4 14:52 B:Harlis 29 vd. settorn A.Rodgers (1 4 02:34 Cuerlein 29 vd. Field Goal (1:3-58, 6:3 NEW YORK JETS ATT CP YDS SK/VD TD LG INT 10 10 2/11 0 41 0 18 10 110 2/11 0 41 0 10 12 2 ATT CP YDS SK/VD TD LG INT ATT CP YDS SK/VD TD LG INT 10 20 116 5.8 34t 6 4 11 6.8 25 1 02 2 1 02 2 1 02 2 1 02 4 1 02 4 1 02 4 1 02 4 1 02 4 1 02 4 1 02 5 2.6 0 41 2 10 20 | 2 05:46 G. Zuerlein 32 yd. Field Goal (6-20, 2-58) 2 00:00 M. Crosby 29 yd. Field Goal (6-46, 0-31) 3 08:11 B. Berrics 20 yd. run (G. Zuerlein kick) (4-74, 2-10 3 08:11 B. Berrics 20 yd. run (G. Zuerlein kick) (4-74, 2-10 3 08:11 B. Berrics 20 yd. run (G. Zuerlein kick) (4-74, 2-10 3 02:34 W.Parks 20 yd. run (G. Zuerlein kick) (5-66, 2-43) 4 02:34 G. Zuerlein 23 yd. Field Goal (1-56, 6-8, 2-43) 4 02:34 G. Zuerlein 23 yd. Field Goal (1-76, 6-76, 2-43) 4 02:34 G. Zuerlein 23 yd. Field Goal (1-76, 6-76, 2-43) 5 C. Lear CP VDS SKYOP TD LG INT RTG 18 10 110 2/11 0 41 0 73.8 8 10 110 2/11 0 41 0 73.8 9 14 0.2 10 2.0 11 0 73.8 18 10 10 2.1 0.4 1 0 73.8 5 1 | 2 05:46 G. Zuerlein 32 yd. Field Goal (6:40, 2:58) 2 00:00 M. Crosby 29 yd. Field Goal (6:46, 0:31) 3 08:11 B. Berrios 2yd. rui (G. Zuerlein kick) (4:74, 2:10) 3 09:13 W. Parks 20 yd. rui (G. Zuerlein kick) (4:74, 2:10) 3 09:34 W. Parks 20 yd. rui (G. Zuerlein kick) (5:66, 2:43) 3 02:34 G. Zuerlein 23 yd. Field Goal (13:58, 6:38) NEW YORK JETS GREEE ATT CP YDS SK/YD TD LG INT RTG Aaron Rodgers 18 10 110 2/11 0 41 0 73.8 18 10 110 2/11 0 41 0 73.8 3 18 10 110 2/11 0 41 0 73.8 3 18 10 110 2/11 0 41 0 73.8 3 120 20.0 201 1 Aaron Rodgers Jordan Love 20 116 5.8 34 1 AJ Dillon AI <tr< td=""><td>2 05:46 G.Zuerlein S2 yd. Field Goal (6-20, 2:8) 2 00:00 M.Crosby 29 yd. Field Goal (6-40, 0:31) 3 05:11 B.Berrios 20 yd. run (G.Zuerlein kick) (4-74, 2:10) 3 05:43 W.Parks 20 yd. run (G.Zuerlein kick) (4-74, 2:10) 3 02:35 A.Lazard 25 yd. pass from A.Rodgers (M.Crosby kick) (6-75, 3:08) 4 02:34 G.Zuerlein 32 yd. Field Goal (13-58, 6:38) CREEN BAY PATI CP YOS SKYD TD LG INT RTG 18 10 110 2/11 0 41 0 73.8 Aaron Rodgers 41 Jordan Love 44 18 1010 2/11 0 41 0 73.8 Aaron Rodgers 41 Jordan Love 44 TOTAL 20 116 5.8 341 1 A.JDillon 1 5 1 0.2 0.0 201 1 Aaron Rodgers 4 20 116 5.8 341 1 A.JDillon 1 1 s 1 2.0 2.01 1 Aaron Jones 1 1 33 179 5.4 341 2 3 3 3 1 2 s 1 6.0 6 0 Aaron Jon</td><td>2 05:46 G.Zuerlein 32 yd. Field Goal (6-20, 2:59) 2 00:00 M.Crosby 29 yd. Field Goal (6-20, 2:59) 3 08:11 B.Berrios 29 yd. Tei (G.Zuerlein kick) (74, 2:10) 3 09:34 W.Parks 20 yd. rut (G.Zuerlein kick) (5-76, 3:08) 4 02:34 G.Zuerlein 23 yd. Field Goal (13-58, 6:38) NEW YORK JETS GREEN BAY PACI 1 10 2/11 0 41 0 73.8 18 10 10 2/11 0 41 0 73.8 18 10 10 2/11 0 41 0 73.8 20 116 5.8 34t 1 AJ Dillon A1T CP YDS 18 10 10 2/11 0 41 0 73.8 20 116 5.8 34t 1 AJ Dillon 10 - 5 1 0.2 40 10 74 0 10 20 116 5.8 34t</td><td>2 05:46 G.Zuerlein S2 yd. Field Goal (6-62, 5:8) 2 00:00 M.Crosby 29 yd. Field Goal (6-62, 5:8) 3 06:11 B.Berriso 20 yd. run (G.Zuerlein kick) (4-74, 2:10) 3 05:43 W.Parks 20 yd. run (G.Zuerlein kick) (4-74, 2:10) 3 02:34 A.Lazard 25 yd. pass from A.Rodgers (M.Crosby kick) (6-75, 3:08) 4 02:34 G.Zuerlein 32 yd. Field Goal (13-58, 6:56, 2:43) G.Zuerlein 23 yd. Field Goal (13-58, 6:56, 2:43) 6 Attr CP YDS SKYD D E INT RTG PASING Attr CP YDS SKYD 18 10 10 2/11 0 10 73.8 Aaron Rodgers 41 26 24 4/02 18 10 10 2/11 0 1 0 73.8 Aaron Rodgers 41 26 44 45 28 54/4 43 28 25/4 4/05 18 10 10 2/11 0 73.8 Aaron Rodgers 1 0 20 116 5.8 34/1 1</td><td>2 05:46 G.Zuerlein 32 yd. Field Goal (6-62, 5:8); 2 00:00 M.Crosby 29 yd. Field Goal (6-64, 6:31) 3 06:11 B.Berriso 20 yd. run (G.Zuerlein kick) (4-74, 2:10); 3 05:43 W.Parks 20 yd. run (G.Zuerlein kick) (4-74, 2:10); 3 02:34 A.Lazard 25 yd. pass from A.Rodgers (M.Crosby kick) (6-75, 3:08); 4 02:34 G.Zuerlein 32 yd. Field Goal (13-58, 6:56, 2:43); G.Zuerlein 23 yd. Field Goal (13-58, 6:56, 2:43); 4 02:34 G.Zuerlein 32 yd. Field Goal (13-58, 6:56, 2:43); G.REEN BAY PACKERS NEW YORK JETS PASING ATT CP YDS SKYD TD LG INT RTG 18 10 10 2/11 0 10 73.8 Aaron Rodgers 41 26 246 4/36 1 18 10 10 2/11 0 10 73.8 Aaron Rodgers 41 26 4/36 1 20 116 5.8 341 1 AJDilon 10 41 41 41 41 41 41 41</td><td>2 05:46 G.Zuerlein 22 yd. Field Goal (6-62, 2:58) 3 2 00:00 M.Crosby 29 yd. Field Goal (6-60, 5:31) 3 3 3 08:11 B.Berriso 2y dr. run (G.Zuerlein kick) (4-74, 2:10) 10 0 3 05:43 W.Parks 20 yd. return of blocked put (G.Zuerlein kick) 5:53.08) 17 4 02:34 G.Zuerlein 32 yd. Field Goal (3-56, 62:43) 24 24 02:34 G.Zuerlein 32 yd. Field Goal (13-56, 63:8) 24 24 24 NEW YORK JETS GREEN BAY PACKERS 18 10 10 2/11 0 10 73.8 18 10 10 2/11 0 10 73.8 Jordan Love 4 2 8 00 0 8 20 110 2/11 0 10 73.8 Jordan Love 4 2 8 00 0 8 31 10 2/0 1 Aron Jones 9 19 2.1 7</td><td>2 05:46 G.Zuerlein 22 yd. Field Goal (6-20, 258) 3 2 00:00 M.Crosby 29 yd. Field Goal (6-20, 258) 3 3 06:11 B.Berrios 20 yd. run (G.Zuerlein kick) (4-74, 2:10) 10 3 05:43 W.Parks 20 yd. run (G.Zuerlein kick) (4-74, 2:10) 10 3 05:43 W.Parks 20 yd. reutin of blocked purt (G.Zuerlein kick) 17 3 02:34 C.Zuerlein 23 yd. Field Goal (13-58, 6:66, 2:43) 77 4 10:234 G.Zuerlein 23 yd. Field Goal (13-58, 6:66, 2:43) 24 6 70 SK/Y0 TD LG INT RTG PASING ATT CP YDS SK/Y0 TD LG INT RTG 18 10 10 2/11 0 10 73.8 Aaron Rodgers 41 26 246 4/36 1 35 0 8 20 116 5.8 34t 1 AJ Dilon 10 41 41 19 5 1 2.0 0.0 0 10 40 17 13 50 8</td></tr<> | 2 05:46 G.Zuerlein S2 yd. Field Goal (6-20, 2:8) 2 00:00 M.Crosby 29 yd. Field Goal (6-40, 0:31) 3 05:11 B.Berrios 20 yd. run (G.Zuerlein kick) (4-74, 2:10) 3 05:43 W.Parks 20 yd. run (G.Zuerlein kick) (4-74, 2:10) 3 02:35 A.Lazard 25 yd. pass from A.Rodgers (M.Crosby kick) (6-75, 3:08) 4 02:34 G.Zuerlein 32 yd. Field Goal (13-58, 6:38) CREEN BAY PATI CP YOS SKYD TD LG INT RTG 18 10 110 2/11 0 41 0 73.8 Aaron Rodgers 41 Jordan Love 44 18 1010 2/11 0 41 0 73.8 Aaron Rodgers 41 Jordan Love 44 TOTAL 20 116 5.8 341 1 A.JDillon 1 5 1 0.2 0.0 201 1 Aaron Rodgers 4 20 116 5.8 341 1 A.JDillon 1 1 s 1 2.0 2.01 1 Aaron Jones 1 1 33 179 5.4 341 2 3 3 3 1 2 s 1 6.0 6 0 Aaron Jon | 2 05:46 G.Zuerlein 32 yd. Field Goal (6-20, 2:59) 2 00:00 M.Crosby 29 yd. Field Goal (6-20, 2:59) 3 08:11 B.Berrios 29 yd. Tei (G.Zuerlein kick) (74, 2:10) 3 09:34 W.Parks 20 yd. rut (G.Zuerlein kick) (5-76, 3:08) 4 02:34 G.Zuerlein 23 yd. Field Goal (13-58, 6:38) NEW YORK JETS GREEN BAY PACI 1 10 2/11 0 41 0 73.8 18 10 10 2/11 0 41 0 73.8 18 10 10 2/11 0 41 0 73.8 20 116 5.8 34t 1 AJ Dillon A1T CP YDS 18 10 10 2/11 0 41 0 73.8 20 116 5.8 34t 1 AJ Dillon 10 - 5 1 0.2 40 10 74 0 10 20 116 5.8 34t | 2 05:46 G.Zuerlein S2 yd. Field Goal (6-62, 5:8) 2 00:00 M.Crosby 29 yd. Field Goal (6-62, 5:8) 3 06:11 B.Berriso 20 yd. run (G.Zuerlein kick) (4-74, 2:10) 3 05:43 W.Parks 20 yd. run (G.Zuerlein kick) (4-74, 2:10) 3 02:34 A.Lazard 25 yd. pass from A.Rodgers (M.Crosby kick) (6-75, 3:08) 4 02:34 G.Zuerlein 32 yd. Field Goal (13-58, 6:56, 2:43) G.Zuerlein 23 yd. Field Goal (13-58, 6:56, 2:43) 6 Attr CP YDS SKYD D E INT RTG PASING Attr CP YDS SKYD 18 10 10 2/11 0 10 73.8 Aaron Rodgers 41 26 24 4/02 18 10 10 2/11 0 1 0 73.8 Aaron Rodgers 41 26 44 45 28 54/4 43 28 25/4 4/05 18 10 10 2/11 0 73.8 Aaron Rodgers 1 0 20 116 5.8 34/1 1 | 2 05:46 G.Zuerlein 32 yd. Field Goal (6-62, 5:8); 2 00:00 M.Crosby 29 yd. Field Goal (6-64, 6:31) 3 06:11 B.Berriso 20 yd. run (G.Zuerlein kick) (4-74, 2:10); 3 05:43 W.Parks 20 yd. run (G.Zuerlein kick) (4-74, 2:10); 3 02:34 A.Lazard 25 yd. pass from A.Rodgers (M.Crosby kick) (6-75, 3:08); 4 02:34 G.Zuerlein 32 yd. Field Goal (13-58, 6:56, 2:43); G.Zuerlein 23 yd. Field Goal (13-58, 6:56, 2:43); 4 02:34 G.Zuerlein 32 yd. Field Goal (13-58, 6:56, 2:43); G.REEN BAY PACKERS NEW YORK JETS PASING ATT CP YDS SKYD TD LG INT RTG 18 10 10 2/11 0 10 73.8 Aaron Rodgers 41 26 246 4/36 1 18 10 10 2/11 0 10 73.8 Aaron Rodgers 41 26 4/36 1 20 116 5.8 341 1 AJDilon 10 41 41 41 41 41 41 41 | 2 05:46 G.Zuerlein 22 yd. Field Goal (6-62, 2:58) 3 2 00:00 M.Crosby 29 yd. Field Goal (6-60, 5:31) 3 3 3 08:11 B.Berriso 2y dr. run (G.Zuerlein kick) (4-74, 2:10) 10 0 3 05:43 W.Parks 20 yd. return of blocked put (G.Zuerlein kick) 5:53.08) 17 4 02:34 G.Zuerlein 32 yd. Field Goal (3-56, 62:43) 24 24 02:34 G.Zuerlein 32 yd. Field Goal (13-56, 63:8) 24 24 24 NEW YORK JETS GREEN BAY PACKERS 18 10 10 2/11 0 10 73.8 18 10 10 2/11 0 10 73.8 Jordan Love 4 2 8 00 0 8 20 110 2/11 0 10 73.8 Jordan Love 4 2 8 00 0 8 31 10 2/0 1 Aron Jones 9 19 2.1 7 | 2 05:46 G.Zuerlein 22 yd. Field Goal (6-20, 258) 3 2 00:00 M.Crosby 29 yd. Field Goal (6-20, 258) 3 3 06:11 B.Berrios 20 yd. run (G.Zuerlein kick) (4-74, 2:10) 10 3 05:43 W.Parks 20 yd. run (G.Zuerlein kick) (4-74, 2:10) 10 3 05:43 W.Parks 20 yd. reutin of blocked purt (G.Zuerlein kick) 17 3 02:34 C.Zuerlein 23 yd. Field Goal (13-58, 6:66, 2:43) 77 4 10:234 G.Zuerlein 23 yd. Field Goal (13-58, 6:66, 2:43) 24 6 70 SK/Y0 TD LG INT RTG PASING ATT CP YDS SK/Y0 TD LG INT RTG 18 10 10 2/11 0 10 73.8 Aaron Rodgers 41 26 246 4/36 1 35 0 8 20 116 5.8 34t 1 AJ Dilon 10 41 41 19 5 1 2.0 0.0 0 10 40 17 13 50 8 |

GREEN BAY, Wis. - Breece Hall, Quinnen Williams and the young New York Jets are making a convincing statement to the rest of the NFL. Hall ran for 116 yards, including a 34-yard touchdown, and Williams had two of New York's four sacks against Aaron Rodgers as the Jets won their third straight, 27-10, over the Green Bay Packers on Sunday. Green Bay (3-3) lost consecutive regular-season games within the same season for the first time Since coach Matt LaFleur's arrival in 2019. Jets WR Braxton Berrios gave the Jets the lead by scoring on a 20-yard end-around. After New York stopped Green Bay on its next possession, DE Michael Clemons blocked a punt and S Will Parks got the ball and read 20 yards into the end zone. The Packers got back in the game as Rodgers threw a 25-yard touchdown pass to WR Allen Lazard later in the third. Hall scored on his 34-yard burst to open the fourth quarter to make it 24-10. Rodgers finished 26 of 41 tor 246 yards with a touchdown.

| Team Statistics First Downs 3rd-Down Eff. (Made/Att/Pct) 4fh-Down Eff. (Made/Att/Pct) Total Net Yards Total Plays Yards Per Play Rushee/Net Yards Net Passing Pass Attempts/Completions Had Intercepted Sacked/Yards Lost Punts/Average Penatiles/Yards | Jets 14 1/11/9% 0/0/0% 278 5.2 3.3/179 99 18/10 0/11 6/44.7 7/79 0/0 | Packers 15 4/16/25% 1/4/25% 69 4.0 20/60 2/18 45/28 0 4/36 6/40.7 7/42 2/1 |
|--|--|---|
| Possession Time | 28:48 | 31:12 |
| | | |



14/

WEEK 7 Washington Commanders 23, Green Bay Packers 21 60,427 W FedExField W Oct 23, 2022

7

3

7 7

---- D

0

10

7

3

C4



Green Bay Packers Washington Commanders . achington Cor amondors Startors

| VV. | asn | lington Co | mmano | ers | 5 Starters | Gr | een | вау Расі | kers Sta | arte | rs |
|-------|-----|---------------|--------|-----|-------------------|-------|-----|------------|----------|------|--------------|
| OFFEI | ISE | | DEFENS | SE | | OFFEN | SE | | DEFENS | E | |
| WR | 15 | D. Milne | DE | 90 | M. Sweat | WR | 83 | S. Toure | DE | 94 | D. Lowry |
| WR | 17 | T. McLaurin | DT | 94 | D. Payne | WR | 87 | R. Doubs | NT | 97 | K. Clark |
| TE | 88 | A. Rogers | DT | 93 | J. Allen | LT | 50 | Z. Tom | DE | 90 | J. Reed |
| LT | 72 | C. Leno Jr. | DE | 96 | J. Smith-Williams | LG | 74 | E. Jenkins | OLB | 91 | P. Smith |
| LG | 68 | A. Norwell | OLB | 52 | J. Davis | C | 71 | J. Myers | ILB | 59 | D. Campbell |
| С | 69 | T. Larsen | MLB | 55 | C. Holcomb | RG | 76 | J. Runyan | ILB | 7 | Q. Walker |
| RG | 77 | S. Charles | CB | 29 | K. Fuller | RT | 73 | Y. Nijman | OLB | 52 | R. Gary |
| RT | 78 | C. Lucas | CB | 25 | B. St-Juste | TE | 89 | M. Lewis | CB | 23 | J. Alexander |
| TE | 85 | C. Turner | SS | 31 | K. Curl | WR | 13 | A. Lazard | CB | 21 | E. Stokes |
| QB | 4 | T. Heinicke | FS | 20 | B. McCain | QB | 12 | A. Rodgers | S | 31 | A. Amos |
| BB | 8 | B Bobinson Jr | CB | 37 | B Wildoose | BB | 33 | A Jones | S | 26 | D Savage |

SCORING DRIVES

| QTR | TIME | SCORING PLAY | GB | WAS |
|-----|----------------------------|---|---|--|
| 1 | 06:38 | A.Jones 4 yd. pass from A.Rodgers (M.Crosby kick) (7-42, 4:22) | 7 | 0 |
| 1 | 02:04 | J.Slye 22 yd. Field Goal (6-14, 2:51) | 7 | 3 |
| 2 | 13:29 | D.Campbell 63 yd. interception return (M.Crosby kick) | 14 | 3 |
| 2 | 07:21 | A.Gibson 9 yd. pass from T.Heinicke (J.Slye kick) (12-83, 6:08) | 14 | 10 |
| 3 | 11:49 | T.McLaurin 37 yd. pass from T.Heinicke (J.Slye kick) (5-74, 3:11) | 14 | 17 |
| 3 | 00:08 | J.Slye 31 vd. Field Goal (16-72, 8:48) | 14 | 20 |
| 4 | 06:40 | J.Slye 19 yd. Field Goal (9-61, 4:42) | 14 | 23 |
| 4 | 03:26 | A.Jones 21 yd. pass from A.Rodgers (M.Crosby kick) (8-75, 3:14) | 21 | 23 |
| | 1 2 2 3 3 4 | 1 06:38 1 02:04 2 13:29 2 07:21 3 11:49 3 00:08 4 06:40 | 1 06:38 A.Jones 4 yd. pass from A.Rodgers (M.Crosby kick) (7-42, 4:22) 1 02:04 J.Slye 22 yd. Field Goal (6-14, 2:51) 1 13:29 D.Campbell 63 yd. interception return (M.Crosby kick) 07:21 A.Gibson 9 yd. pass from T.Heinicke (J.Slye kick) (12-83, 6:08) 11:49 T.McLaurin 37 yd. pass from T.Heinicke (J.Slye kick) (5-74, 3:11) 3 00:08 J.Slye 31 yd. Field Goal (16-72, 8:48) 4 06:44 J.Slye 19 yd. Field Goal (9-61, 4:42) | 1 06:38 A.Jones 4 yd. pass from A.Rodgers (M.Crosby kick) (7-42, 4:22) 7 1 02:04 J.Slye 22 yd. Field Goal (6-14, 2:51) 7 2 13:29 D.Campbell B3 yd. interception return (M.Crosby kick) 14 2 07:21 A.Gibson 9 yd. pass from T.Heinicke (J.Slye kick) (12-83, 6:08) 14 3 11:49 T.McLaurin 37 yd. pass from T.Heinicke (J.Slye kick) (5-74, 3:11) 14 3 00:08 J.Slye 31 yd. Field Goal (16-72, 8:48) 14 4 06:40 J.Slye 19 yd. Field Goal (9-61, 4:42) 14 |

| GREE | IN BAY F | PAC | (ER | S | | WASHINGTON COMMANDERS | | | | | | |
|--------------------|-------------|-------|------------|------|-------|-----------------------|--------------------|-----------------|-------|---------|----------|--------|
| PASSING | ATT C | P YDS | SK/YD | TD L | G INT | RTG | PASSING | ATT CP | YDS S | K/YD TD | LG INT | RTG |
| Aaron Rodgers | 35 2 | 3 194 | 0/0 | 22 | 8 0 | 99.0 | Taylor Heinicke | 33 20 | 201 | 1/3 2 | 37t 1 | 85.5 |
| TOTAL | 35 2 | 3 194 | 0/0 | 22 | 8 0 | 99.0 | TOTAL | 33 20 | 201 | 1/3 2 | 37t 1 | 85.5 |
| RUSHING | AT | r yd | s I | AVG | LG | TD | RUSHING | ATT | YDS | AVG | LG | TD |
| Aaron Jones | 8 | 3 2 | 3 | 2.9 | 8 | 0 | Brian Robinson Jr. | 20 | 73 | 3.7 | 24 | 0 |
| AJ Dillon | 4 | 1 1 | 5 | 3.8 | 7 | 0 | Antonio Gibson | 10 | 59 | 5.9 | 20 | 0 |
| TOTAL | 12 | 2 3 | 8 | 3.2 | 8 | 0 | Curtis Samuel | 5 | 26 | 5.2 | 16 | 0 |
| | | | | | | | Taylor Heinicke | 2 | 4 | | 5 | 0 |
| | | | | | | | J.D. McKissic | 1 | 4 | | 4 | 0 |
| | | | | | | | TOTAL | 38 | 166 | 4.4 | 24 | 0 |
| RECEIVING | NO | YDS | S A | VG | LG | TD | RECEIVING | NO | YDS | AVG | LG | TD |
| Aaron Jones | 9 | 53 | 3 | 5.9 | 21t | 2 | Terry McLaurin | 5 | 73 | 14.6 | 37t | 1 |
| Allen Lazard | 6 | 55 | 5 | 9.2 | 17 | 0 | Curtis Samuel | 5 | 53 | 10.6 | 26 | 0 |
| Robert Tonyan | 3 | 32 | 2 1 | 0.7 | 21 | 0 | Armani Rogers | 3 | 28 | 9.3 | 17 | 0 |
| Sammy Watkins | 2 | 36 | 51 | 8.0 | 28 | 0 | Antonio Gibson | 3 | 18 | 6.0 | 9t | 1 |
| Amari Rodgers | 2 | 14 | 4 | 7.0 | 11 | 0 | Brian Robinson Jr. | 2 | 13 | 6.5 | 7 | 0 |
| Samori Toure | 1 | 4 | 4 | 4.0 | 4 | 0 | Cam Sims | 1 | 12 | 12.0 | 12 | 0 |
| TOTAL | 23 | 194 | 4 | 8.4 | 28 | 2 | Dax Milne | 1 | 4 | 4.0 | 4 | 0 |
| | | | | | | | TOTAL | 20 | 201 | 10.1 | 37t | 2 |
| TOP DEFENSE | тот | SOLO | AST | SCK | YDS | INT | TOP DEFENSE | тот | SOLO | AST SC | K YDS | INT |
| Quay Walker | 13 | 6 | 7 | 0.0 | 0.0 | 0 | Cole Holcomb | 9 | 5 | 4 0 | .0 0.0 | 0 |
| De'Vondre Campbell | 12 | 7 | 5 | 0.0 | 0.0 | 1 | Kamren Curl | 7 | 5 | 2 0 | .0 0.0 | 0 |
| Rasul Douglas | 10 | 5 | 5 | 0.0 | 0.0 | 0 | Jamin Davis | 5 | 3 | 2 0 | .0 0.0 | 0 |
| FIELD GOALS | FG | M/FGA | PER | CENT | RE | SULTS | FIELD GOALS | FGM/FGA PERCENT | | | RE | SULTS |
| | No Field Go | als | | | | | Joey Slye | 3-4 | 75. | 0 22G. | 47RU, 31 | G, 19G |
| | | | | | | | TOTAL | 3-4 | 75. | 0 | | |

LANDOVER, Md. — Aaron Rodgers finished the game face down on the turf after sailing a lateral out of bounds on a frantic, failed final play. Rodgers and the offense sputtered, penalties piled up at the most inopportune moments the oftense sputtered, penalties piled up at the most inopportune moments and the Packers lost their third game in a row, 23-21, to the Washington Commanders on Sunday for their longest skid since 2018. Nursing a sore thumb, Rodgers was 23 of 35 for 194 yards and the Packers went 0 of 6 on third down. Green Bay (3-4) had just 232 total yards of offense to Washington's 364. The negatives outweighed the few positives: a 63-yard pick-6 of Taylor heincike by DeVondre Campbell and two touchdown passes from Rodgers to Aaron Jones — the second of which completed a 75-yard drive aided by Washington penalties that pulled the Packers within two with 3:26 left in the fourth quarter and gave them one final chance to end the skid before falling short.

| Team Statistics | Packers Com | nmanders |
|------------------------------|-------------|----------|
| First Downs | 16 | 22 |
| 3rd-Down Eff. (Made/Att/Pct) | 0/6/0% | 7/16/44% |
| 4th-Down Eff. (Made/Att/Pct) | 0/1/0% | 0/0/0% |
| Total Net Yards | 232 | 364 |
| Total Plays | 47 | 72 |
| Yards Per Play | 4.9 | 5.1 |
| Rushes/Net Yards | 12/38 | 38/166 |
| Net Passing | 194 | 198 |
| Pass Attempts/Completions | 35/23 | 33/20 |
| Had Intercepted | 0 | 1 |
| Sacked/Yards Lost | 0/0 | 1/3 |
| Punts/Average | 5/41.6 | 4/48.0 |
| Penalties/Yards | 9/69 | 7/54 |
| Fumbles/Lost | 3/1 | 0/0 |
| Possession Time | 22:53 | 37:07 |



WEEK 8 Buffalo Bills 27, Green Bay Packers 17 70,863 📌 Highmark Stadium 📌 Oct 30, 2022



Green Bay Packers 0 7 3 3 7 17 Buffalo Bills 'n . 7 **Buffalo Bills Starters Green Bay Packers Starters**

| WR 11 S. | Watkins NT | 97 K | . Clark |
|----------|--|--|---|
| WR 9 C. | Watson DE | 94 D | . Lowry |
| LT 69 D. | Bakhtiari OLB | 52 R | . Gary |
| LG 50 Z. | Tom ILB | 59 D | . Campbell |
| C 71 J. | Myers ILB | 7 Q | . Walker |
| RG 76 J. | Runyan OLB | 91 P | . Smith |
| RT 73 Y. | Nijman CB | 21 E | . Stokes |
| TE 89 M. | . Lewis CB | 29 R | . Douglas |
| WR 87 R. | Doubs CB | 23 J. | . Alexander |
| QB 12 A. | Rodgers S | 31 A | Amos |
| RB 33 A. | Jones S | 26 D | . Savage |
| | WR 9 C. LT 69 D. LG 50 Z. C 71 J. RG 76 J. RT 73 Y. TE 89 M. WR 87 R. OB 12 A. | WR 9 C. Welson DE L1 69 D. Bakhturi OL8 LG 50 Z. Tom I.B C 71 J.Myrs ILB G 73 J.Myrs OL8 RT 73 Y. Nijman CB WR 87 R.Doubs CB QB 12. A. Rodgers S | WR 9 C. Watson DE 44 D LT 69 D. Bachtürst U.B 50 R LG 50 Z. Tem ILB 59 D C 71 J. Myrs ILB 59 D RG 74 J. Myrs ILB 71 G RT 73 Y. Nigman CB 221 E TE 80 M. Lewis CB 229 R WR 87 R. Doubs CB 223 31 A UB 12 A. Rodgers S 31 A |

OFFICIALS: Referee: Ronald Torbert (62), Umpire: Mark Pellis (131), Down Judge: Max Causey (84), Line Judge: Tim Podraza (47), Field Judge: Ryan Dickson (25), Side Judge: Keith Washington (7), Back Judge: Tony Josselyn (67), Replay Official: Denise Codiup, Replay Assistant: Gerald Frye

SCORING DRIVES

| QTR | TIME | SCORING PLAY | GB | BUF |
|-----|----------------------------|---|---|--|
| 1 | 03:34 | D.Knox 1 yd. pass from J.Allen (T.Bass kick) (8-61, 5:13) | 0 | 7 |
| 2 | 14:53 | S.Diggs 26 yd. pass from J.Allen (T.Bass kick) (4-51, 1:48) | 0 | 14 |
| 2 | 06:15 | R.Doubs 19 yd. pass from A.Rodgers (M.Crosby kick) (12-80, 8:38) | 7 | 14 |
| 2 | 01:54 | I.McKenzie 7 yd. run (T.Bass kick) (8-80, 4:21) | 7 | 21 |
| 2 | 00:00 | T.Bass 42 yd. Field Goal (4-56, 0:53) | 7 | 24 |
| 3 | 10:20 | M.Crosby 38 yd. Field Goal (8-72, 4:40) | 10 | 24 |
| 3 | 05:59 | T.Bass 38 yd. Field Goal (8-51, 4:21) | 10 | 27 |
| 4 | 06:32 | S.Toure 37 yd. pass from A.Rodgers (M.Crosby kick) (8-95, 3:33) | 17 | 27 |
| | 1 2 2 2 3 3 | 1 03:34 2 14:53 2 06:15 2 01:54 2 00:00 3 10:20 3 05:59 | OTR TIME SCORING PLAY 1 03:34 D.Knox 1 yd. pass from J.Allen (T.Bass kick) (8-61, 5:13) 2 14:53 S.Diggs 29 yd. pass from J.Allen (T.Bass kick) (4-61, 1:48) 2 06:15 R.Doubs 19 yd. pass from A.Rodgers (M.Crosby kick) (12-80, 8:38) 2 01:54 I.McKenizer ydr. mir (T.Bass kick) (8-60, 4:21) 2 01:00 T.Bass 42 yd. Field Goal (4-56, 0:53) 3 10:20 M.Crosby 38 yd. Field Goal (8-72, 4:40) 3 05:59 T.Bass 540, 51, 421) | OTR TIME SCORING PLAY G8 1 03:34 D.Knox 1 yd. pass from J.Alien (T.Bass kick) (8-61, 5:13) 0 2 14:53 S.Diggs 5 yd. pass from J.Alien (T.Bass kick) (4-51, 1:48) 0 2 06:51 R.Doubs 19 yd. pass from J.Alien (T.Bass kick) (4-51, 1:48) 0 2 01:54 R.Doubs 19 yd. pass from J.Alien (T.Bass kick) (4-60, 8:38) 7 2 01:54 I.McKenzier yd. nur (T.Bass kick) (4-60, 4:21) 7 2 00:00 T.Bass 42 yd. Field Goal (4-56, 0:53) 7 3 10:20 M.Crosby 38 yd. Field Goal (6-51, 4:21) 10 3 05:59 T.Bass 42 yd. Field Goal (5-14, 4:21) 10 |

| GRE | EN BAY | PACI | KER | S | | | B | JFFALO | BILL | S | | | |
|------------------|--------|--------|-------|------|--------|-------|------------------|--------|---------|----------|-----|-----|--------|
| PASSING | ATT | CP YDS | SK/YD | TD | LG INT | RTG | PASSING | ATT C | P YDS 3 | SK/YD TD | LG | INT | RTG |
| Aaron Rodgers | 30 | 19 203 | 2/13 | 2 | 37t 1 | 91.4 | Josh Allen | 25 1 | 3 218 | 2/2 2 | 53 | 2 | 75.1 |
| TOTAL | 30 | 19 203 | 2/13 | 2 | 37t 1 | 91.4 | TOTAL | 25 1 | 3 218 | 2/2 2 | 53 | 2 | 75.1 |
| RUSHING | TA | TT YD | IS I | AVG | LG | TD | RUSHING | AT | YDS | S AVG | | LG | TD |
| Aaron Jones | | 20 14 | | 7.2 | 32 | 0 | Devin Singletary | 1- | | | | 30 | 0 |
| AJ Dillon | 1 | 10 5 | 54 | 5.4 | 27 | 0 | Josh Allen | | 6 49 | 8.2 | | 20 | 0 |
| Aaron Rodgers | | 1 1 | 11 1 | 11.0 | 11 | 0 | James Cook | 1 | 5 3 | 5 7.0 | 1 | 17 | 0 |
| TOTAL | 3 | 31 20 | 18 | 6.7 | 32 | 0 | Isaiah McKenzie | : | 2 1 | 2 1.0 | 1 | 7t | 1 |
| | | | | | | | TOTAL | 2 | 153 | 3 5.7 | | 30 | 1 |
| RECEIVING | N | 0 YD: | S A | WG | LG | TD | RECEIVING | NO | YDS | AVG | | LG | TD |
| Robert Tonyan | | 5 3 | 5 | 7.0 | 15 | 0 | Stefon Diggs | 6 | 108 | 18.0 | | 53 | 1 |
| Romeo Doubs | | 4 6 | 21 | 5.5 | 26 | 1 | Gabe Davis | 2 | 35 | 17.5 | | 29 | 0 |
| Aaron Jones | | 4 1 | 4 | 3.5 | 7 | 0 | Dawson Knox | 2 | 10 | 5.0 | | 9 | 1 |
| Samori Toure | | 1 3 | 73 | 7.0 | 37t | 1 | James Cook | 1 | 41 | 41.0 | | 41 | 0 |
| Amari Rodgers | | 1 2 | 22 | 2.0 | 22 | 0 | Devin Singletary | 1 | 16 | 16.0 | | 16 | 0 |
| Christian Watson | | 1 1 | 21 | 2.0 | 12 | 0 | Isaiah McKenzie | 1 | 8 | 8.0 | | 8 | 0 |
| Josiah Deguara | | 1 ! | 9 | 9.0 | 9 | 0 | TOTAL | 13 | 218 | 16.8 | | 53 | 2 |
| AJ Dillon | | | | 9.0 | 9 | 0 | | | | | | | |
| Sammy Watkins | | | | 3.0 | 3 | 0 | | | | | | | |
| TOTAL | 1 | 9 20 | 31 | 0.7 | 37t | 2 | | | | | | | |
| TOP DEFENSE | тот | SOLO | AST | SC | (YDS | INT | TOP DEFENSE | тот | SOLO | AST S | СК | YDS | INT |
| Rasul Douglas | 5 | 5 | 0 | 1.0 | 0.0 | 1 | Tremaine Edmunds | 16 | 13 | 3 (| 0.0 | 0.0 | 0 |
| Adrian Amos | 5 | 4 | 1 | 0.0 | 0.0 | 0 | Damar Hamlin | 10 | 4 | 6 (| 0.0 | 0.0 | 0 |
| Preston Smith | 5 | 4 | 1 | 0.0 | 0.0 | 0 | Taron Johnson | 7 | 6 | 1 (| 0.0 | 0.0 | 0 |
| FIELD GOALS | FG | GM/FGA | PERC | ENT | RE | SULTS | FIELD GOALS | FG | M/FGA | PERCEN | IT | RE | SULTS |
| Mason Crosby | | 1-2 | | 50.0 | 38G, | 55WL | Tyler Bass | | 2-2 | 100 | .0 | 420 | G, 38G |
| TOTAL | | 1-2 | ; | 50.0 | | | TOTAL | | 2-2 | 100. | .0 | | |
| | | | | | | | | | | | | | |

ORCHARD PARK, N.Y. - Bills WR Stefon Diggs had a game-high six ORCHARD PARK, N.Y. — Bills WR Stefon Diggs had a game-high six catches for 108 yards in a 27-17 win over the Packers, who are off to their worst start eight games into a season under Aaron Rodgers. Bills OB Josh Allen finished 13 of 25 for 218 yards and two touchdowns with two interceptions. Rodgers finished 19 of 30 for 203 yards with two touchdowns and an interception. Rokie WR Romeo Doubs had a 19-yard TD catch in the second quarter, and fellow rokie WR Romeo Toure caught a 37-yard TD pass — the second catch of his career — with 6:32 remaining.

| Team Statistics | Packers | Bills |
|------------------------------|----------|---------|
| First Downs | 21 | 20 |
| 3rd-Down Eff. (Made/Att/Pct) | 6/12/50% | 2/7/29% |
| 4th-Down Eff. (Made/Att/Pct) | 0/2/0% | 0/0/0% |
| Total Net Yards | 398 | 369 |
| Total Plays | 63 | 54 |
| Yards Per Play | 6.3 | 6.8 |
| Rushes/Net Yards | 31/208 | 27/153 |
| Net Passing | 190 | 216 |
| Pass Attempts/Completions | 30/19 | 25/13 |
| Had Intercepted | 1 | 2 |
| Sacked/Yards Lost | 2/13 | 2/2 |
| Punts/Average | 2/44.5 | 2/36.5 |
| Penalties/Yards | 8/58 | 4/35 |
| Fumbles/Lost | 0/0 | 1/0 |
| Possession Time | 33:48 | 26:12 |



WEEK 9 Detroit Lions 15, Green Bay Packers 9 63,379 📌 Ford Field 📌 Nov 6, 2022



DETROIT LIONS

| | reen Bay etroit Lic | | | | | | 0 | 0 8 | 6 0 | 3 7 | | _ |
|-------|------------------------|--------------|--------|-----|---------------|-------|------|--------------|--------|---------|-----|------|
| De | etro | it Lions St | arters | | | G | reen | Bay Pa | ckers | Sta | rte | rs |
| OFFEN | ISE | | DEFE | NSE | | OFFEI | ISE | | | DEFENSE | | |
| WR | 14 | A. St. Brown | DL | 97 | A. Hutchinson | TE | 89 | M. Lewis | | DE | 94 | D. |
| WR | 11 | K. Raymond | DL | 96 | I. Buggs | WR | 9 | C. Watson | | NT | 97 | К. |
| LT | 68 | T. Decker | DL | 54 | A. McNeill | LT | 69 | D. Bakhtiari | | DE | 90 | J. I |

| WR | 14 | A. St. Brown | DL | 97 | A. Hutchinson | 1E | 89 | M. Lewis | DE | 94 | D. LOWFY |
|----|----|--------------|----|----|---------------|----|----|--------------|-----|----|--------------|
| WR | 11 | K. Raymond | DL | 96 | I. Buggs | WR | 9 | C. Watson | NT | 97 | K. Clark |
| LT | 68 | T. Decker | DL | 54 | A. McNeill | LT | 69 | D. Bakhtiari | DE | 90 | J. Reed |
| LG | 73 | J. Jackson | DL | 93 | J. Paschal | LG | 74 | E. Jenkins | OLB | 91 | P. Smith |
| С | 77 | F. Ragnow | LB | 44 | M. Rodriguez | С | 71 | J. Myers | ILB | 58 | I. McDuffie |
| RG | 63 | E. Brown | LB | 34 | A. Anzalone | RG | 76 | J. Runyan | ILB | 7 | Q. Walker |
| RT | 58 | P. Sewell | CB | 25 | W. Harris | RT | 73 | Y. Nijman | OLB | 52 | R. Gary |
| TE | 89 | B. Wright | CB | 1 | J. Okudah | TE | 13 | A. Lazard | CB | 23 | J. Alexander |
| QB | 16 | J. Goff | CB | 23 | M. Hughes | TE | 87 | R. Doubs | CB | 21 | E. Stokes |
| RB | 30 | J. Williams | S | 31 | K. Joseph | QB | 12 | A. Rodgers | S | 31 | A. Amos |
| Т | 70 | D. Skipper | S | 5 | D. Elliott | RB | 33 | A. Jones | S | 26 | D. Savage |

SCORING DRIVES

| TEAM | QTR | TIME | SCORING PLAY | GB | DET |
|----------|-----|-------|--|----|-----|
| Lions | 2 | 00:15 | S.Zylstra 1 yd. pass from J.Goff (Ja.Williams run) (8-61, 2:20) | 0 | 6 |
| Packers | 3 | 04:53 | A.Lazard 20 yd. pass from A.Rodgers (pass failed) (7-54, 3:22) | 6 | 8 |
| Lions | 4 | 14:51 | J.Mitchell 3 yd. pass from J.Goff (M.Badgley kick) (13-70, 5:02) | 6 | 15 |
| Packers | 4 | 06:36 | M.Crosby 25 yd. Field Goal (14-68, 8:15) | 9 | 15 |
| 1 donoro | • | 00.00 | W.0103by 20 yd. 110d ddai (14 00, 0.10) | | |

| GREEN | DAI | PA | GRE | EK3 | | | | | DEIRUII | | IUN | 3 | | | |
|--------------------------------------|-----|-------------------|-------|--------------------------|----|-----|--------------|-------------------|----------|-----|-----------|------|------------|-------|--------|
| PASSING | ATT | CP Y | DS SK | YD TD | LG | INT | RTG | PASSING | ATT | CP | YDS S | K/YD | TD | LG IN | T RTG |
| Aaron Rodgers | 43 | 23 2 | 91 | 1/8 1 | 47 | 3 | 53.5 | Jared Goff | 26 | 14 | 137 | 0/0 | 2 | 25 | 1 78.5 |
| TOTAL | 43 | 23 2 | 91 | 1/8 1 | 47 | 3 | 53.5 | TOTAL | 26 | 14 | 137 | 0/0 | 2 | 25 | 1 78.5 |
| RUSHING | А | TT | YDS | AVG | | LG | TD | RUSHING | | ATT | YDS | | VG | LG | TD |
| Aaron Rodgers | | 4 | 40 | 10.0 | | 18 | 0 | Jamaal Williams | | 24 | 81 | | 3.4 | 14 | 0 |
| AJ Dillon | | 11 | 34 | 3.1 | | 9 | 0 | Justin Jackson | | 4 | 27 | | 6.8 | 11 | 0 |
| Aaron Jones | | 9 | 25 | 2.8 | | 9 | 0 | D'Andre Swift | | 2 | 10 | | 5.0 | 7 | 0 |
| Kylin Hill | | 1 | 7 | 7.0 | | 7 | 0 | Jared Goff | | 1 | -1 | | 1.0 | -1 | 0 |
| TOTAL | | 25 | 106 | 4.2 | | 18 | 0 | TOTAL | | 31 | 117 | | 3.8 | 14 | 0 |
| RECEIVING | N | 10 | YDS | AVG | | LG | TD | RECEIVING | | NO | YDS | A | VG | LG | TD |
| Josiah Deguara | | 5 | 41 | 8.2 | | 25 | 0 | Amon-Ra St. Brown | | 4 | 55 | 1 | 3.8 | 25 | 0 |
| Allen Lazard | | 4 | 87 | 21.8 | | 47 | 1 | D'Andre Swift | | 3 | 40 | 1 | 3.3 | 20 | 0 |
| Robert Tonyan | | 3 | 29 | 9.7 | | 17 | 0 | Kalif Raymond | | 3 | 17 | | 5.7 | 9 | 0 |
| Samori Toure | | 2 | 34 | 17.0 | | 32 | 0 | James Mitchell | | 2 | 8 | | 4.0 | 5 | 1 |
| Christian Watson | | 2 | 24 | 12.0 | | 18 | 0 | Tom Kennedy | | 1 | 16 | 1 | 6.0 | 16 | 0 |
| Aaron Jones | | 2 | 20 | 10.0 | | 15 | 0 | Shane Zylstra | | 1 | 1 | | 1.0 | 1t | 1 |
| AJ Dillon | | 2 | 10 | 5.0 | | 7 | 0 | TOTAL | | 14 | 137 | 1 | 9.8 | 25 | 2 |
| Marcedes Lewis | | 1 | 19 | 19.0 | | 19 | 0 | | | | | | | | |
| Romeo Doubs | | 1 | 18 | 18.0 | | 18 | 0 | | | | | | | | |
| Sammy Watkins | | 1 | 9 | 9.0 | | 9 | 0 | | | | | | | | |
| TOTAL | 2 | 23 | 291 | 12.7 | | 47 | 1 | | | | | | | | |
| TOP DEFENSE | т01 | r so | LO A | ST SC | K | YDS | INT | TOP DEFENSE | то | т | SOLO | AST | SCI | K YD: | S INT |
| Krys Barnes | 8 | 3 | 4 | 4 0 | .0 | 0.0 | 0 | Derrick Barnes | 1 | 2 | 4 | 8 | 1.0 | 0 8. | 0 0 |
| Kenny Clark | 7 | 7 | 4 | 3 0 | .0 | 0.0 | 0 | Kerby Joseph | 1 | 0 | 5 | 5 | 0.0 | 0 0. | 0 2 |
| Rasul Douglas | E | 5 | 4 | 1 0 | .0 | 0.0 | 0 | DeShon Elliott | | 7 | 5 | 2 | 0.0 | 0 0. | 0 0 |
| FIELD GOALS Mason Crosby TOTAL | F | GM/FG 1- 1- | 1 | PERCEN 100.0 100.0 |) | RES | SULTS 25G | FIELD GOALS | No Field | | /FGA s | PER | ERCENT RES | | ESULTS |

DETROIT (AP) - Packers QB Aaron Rodgers matched a career high with De holin (Ar) — rakets ub Aaloin hodgets inactice a cateer ingin win three interceptions and threw an incomplete pass on fourth down from the Detroit 17 in the final minute, letting the Lions hold on for a 15-9 win over the Green Bay Packers on Stunday. Detroit fired to seal the victory late in the fourth when Dan Campbell went for it on fourth-and-3 from the Green Bay 43. Lions OB Jared Goff's pass was incomplete. After converting a fourth-and-2 with a lob to WR Samori Toure, who fumbled out of bounds at the Detroit 17, Rodgers threw four straight incomplete passes to end the game. He was 23 of 42 for 291 yards with a TD and three interceptions. WR Allen Lazard caught his fifth touchdown in seven games.

GREEN BAY BACKERS

| Team Statistics | Packers | Lions |
|------------------------------|----------|----------|
| First Downs | 19 | 19 |
| 3rd-Down Eff. (Made/Att/Pct) | 8/15/53% | 6/11/55% |
| 4th-Down Eff. (Made/Att/Pct) | 1/4/25% | 0/2/0% |
| Total Net Yards | 389 | 254 |
| Total Plays | 69 | 57 |
| Yards Per Play | 5.6 | 4.5 |
| Rushes/Net Yards | 25/106 | 31/117 |
| Net Passing | 283 | 137 |
| Pass Attempts/Completions | 43/23 | 26/14 |
| Had Intercepted | 3 | 1 |
| Sacked/Yards Lost | 1/8 | 0/0 |
| Punts/Average | 1/31.0 | 3/45.3 |
| Penalties/Yards | 8/81 | 7/62 |
| Fumbles/Lost | 2/0 | 0/0 |
| Possession Time | 34:42 | 25:18 |



WEEK 10

Green Bay Packers 31, Dallas Cowboys 28 (OT) 78,433 💿 Lambeau Field 💿 Nov 13, 2022



D K. Clark J. Reed

P Smith Q. Walke

K Enanh

RD

R. Ford

A. Amos D. Savad

| | : Cowboys Bay Pack | | | | | 1 | 14 14 | 14 0 | 0 14 | | 0 3 | |
|-------|-----------------------|-------------|---------|----|----------------|-------|----------|-----------------|---------|---------|--------|---|
| Da | Illas | Cowboys | Starter | 'S | | Gr | een | Bay Pacl | kers S | tar | ters | 5 |
| OFFEN | SE | | DEFENSI | | | OFFEN | ISE | | | DEFENSI | - | |
| WR | 88 | C. Lamb | DE | 90 | D. Lawrence | TE | 85 | R. Tonyan | | DE | 94 | |
| LT | 73 | T. Smith | DT | 98 | Q. Bohanna | TE | 89 | M. Lewis | | NT | 97 | |
| LG | 66 | C. McGovern | DT | 97 | O. Odighizuwa | LT | 69 | D. Bakhtiari | | DE | 90 | |
| С | 63 | T. Biadasz | DE | 92 | D. Armstrong | LG | 74 | E. Jenkins | | OLB | 91 | |
| RG | 70 | Z. Martin | LB | 55 | L. Vander Esch | С | 71 | J. Myers | | ILB | 7 | |
| RT | 78 | T. Steele | LB | 11 | M. Parsons | RG | 76 | J. Runyan | | OLB | 55 | |
| TE | 86 | D. Schultz | CB | 3 | A. Brown | RT | 73 | Y. Nijman | | CB | 29 | |
| WR | 85 | N. Brown | NCB | 26 | D. Bland | TE | 13 | A. Lazard | | CB | 23 | |
| WR | 13 | M. Gallup | CB | 7 | T. Diggs | TE | 9 | C. Watson | | s | 20 | |
| QB | 4 | D. Prescott | S | 27 | J. Kearse | QB | 12 | A. Rodgers | | s | 31 | |
| RB | 20 | T. Pollard | S | 6 | D. Wilson | RB | 33 | A. Jones | | s | 26 | |

SCORING DRIVES

| TEAM | QTR | TIME | SCORING PLAY | DAL | GB |
|---------|-----|-------|--|-----|----|
| Cowboys | 2 | 09:52 | C.Lamb 3 yd. pass from D.Prescott (B.Maher kick) (17-83, 8:21) | 7 | 0 |
| Packers | 2 | 04:54 | C.Watson 58 yd. pass from A.Rodgers (M.Crosby kick) (3-67, 2:03) | 7 | 7 |
| Packers | 2 | 01:42 | A.Jones 12 yd. run (M.Crosby kick) (3-24, 0:38) | 7 | 14 |
| Cowboys | 2 | 80:00 | D.Schultz 5 yd. pass from D.Prescott (B.Maher kick) (8-66, 1:34) | 14 | 14 |
| Cowboys | 3 | 07:14 | T.Pollard 13 yd. run (B.Maher kick) (4-45, 1:15) | 21 | 14 |
| Cowboys | 3 | 02:47 | C.Lamb 35 vd. pass from D.Prescott (B.Maher kick) (7-86, 2:47) | 28 | 14 |
| Packers | 4 | 13:23 | C.Watson 39 yd. pass from A.Rodgers (M.Crosby kick) (9-76, 4:24) | 28 | 21 |
| Packers | 4 | 02:29 | C.Watson 7 vd. pass from A.Rodgers (M.Crosby kick) (10-89, 6:28) | 28 | 28 |
| Packers | OT | 03:06 | M.Crosby 28 yd. Field Goal (6-55, 3:09) | 28 | 31 |
| | | | | | |

| DALL | AS CO | WBO | YS | | | | GREEN BAY PACKERS | | | | | | | |
|----------------------|------------------|-------|-------|------|--------|-------|-------------------|-----|-----|-------|-------|------|--------|---------|
| PASSING | ATT C | P YDS | SK/YD | TD I | LG INT | RTG | PASSING | ATT | CP | YDS S | SK/YD | TD | LG IN1 | RTG |
| Dak Prescott | 46 2 | 7 265 | 2/3 | 3 3 | 35t 2 | 78.6 | Aaron Rodgers | 20 | 14 | 224 | 2/16 | 3 5 | 58t (| 146.7 |
| TOTAL | 46 2 | 7 265 | 2/3 | 33 | 15t 2 | 78.6 | TOTAL | 20 | 14 | 224 | 2/16 | 3 5 | 58t (| 146.7 |
| RUSHING | ATT | YD | S A | VG | LG | TD | RUSHING | | ATT | YD | s i | AVG | LG | TD |
| Tony Pollard | 22 | 11 | 5 | 5.2 | 14 | 1 | Aaron Jones | | 24 | 13 | 8 | 5.8 | 30 | 1 |
| Malik Davis | 5 | 3 | 8 | 7.6 | 17 | 0 | AJ Dillon | | 13 | 6 | 5 | 5.0 | 17 | 0 |
| Dak Prescott | 4 | | 6 | 1.5 | 2 | 0 | Aaron Rodgers | | 2 | | 4 | 2.0 | 7 | 0 |
| TOTAL | 31 | 15 | 9 | 5.1 | 17 | 1 | TOTAL | | 39 | 20 | 7 | 5.3 | 30 | 1 |
| RECEIVING | NO | YDS | A | VG | LG | TD | RECEIVING | | NO | YDS | | AVG | LG | TD |
| CeeDee Lamb | eDee Lamb 11 150 | |) 13 | 3.6 | 35t | 2 | Christian Watson | | 4 | 107 | 2 | 6.8 | 58t | 3 |
| Dalton Schultz | 6 | 54 | 1 9 | 9.0 | 16 | 1 | Sammy Watkins | | 3 | 47 | ' 1 | 5.7 | 23 | 0 |
| Michael Gallup | 4 | 35 | | 3.8 | 23 | 0 | Allen Lazard | | 3 | 45 | i 1 | 5.0 | 36 | 0 |
| Tony Pollard | 3 | 13 | \$ 4 | 1.3 | 9 | 0 | Aaron Jones | | 2 | 18 | | 9.0 | 11 | 0 |
| KaVontae Turpin | 1 | 9 |) 9 | 9.0 | 9 | 0 | Robert Tonyan | | 1 | 8 | | 8.0 | 8 | 0 |
| Noah Brown | 1 | 3 | 1 3 | 3.0 | 3 | 0 | Marcedes Lewis | | 1 | -1 | - | ·1.0 | -1 | 0 |
| Sean McKeon | 1 | 1 | | 1.0 | 1 | 0 | TOTAL | | 14 | 224 | 1 | 6.0 | 58t | 3 |
| TOTAL | 27 | 265 | i 9 | 9.8 | 35t | 3 | | | | | | | | |
| TOP DEFENSE | тот | SOLO | AST | SCK | YDS | INT | TOP DEFENSE | т | DT | SOLO | AST | SCI | K YD | |
| Donovan Wilson | 9 | 5 | 4 | 0.0 | 0.0 | 0 | Isaiah McDuffie | | 12 | 7 | 5 | 0.0 | 0 0. | 0 0 |
| Leighton Vander Esch | 8 | 5 | 3 | 0.0 | 0.0 | 0 | Adrian Amos | | 9 | 8 | 1 | 1.0 | 0 2. | 0 0 |
| Micah Parsons | 7 | 6 | 1 | 0.0 | 0.0 | 0 | Jaire Alexander | | 9 | 7 | 2 | 0.0 | 0 0. | 0 0 |
| FIELD GOALS | | M/FGA | PERO | ENT | RE | SULTS | FIELD GOALS | | FGM | /FGA | PER | | | ESULTS |
| | No Field Goa | ıls | | | | | Mason Crosby | | | 1-2 | | 50.0 | 54 | SH, 28G |

TOTAL

GREEN BAY, Wis.— Aaron Rodgers threw three touchdown passes to rookie WR Christian Watson and led a 55-yard drive in overtime to set up K Mason Crosby's game-winning 28-yard field goal as the Packers stopped a five-game losing streak with a 31-28 win over former coach Mike McCarthy and the Dallas Cowboys on Sunday. Trailing 28-14 in the fourth guarter, Rodgers ded two long drives that ended with scoring passes to Watson. Watson caught four passes for 107 yards, including touchdowns of 58, 39 and 7 yards. The Packers had third-and-1 from their own 44 after stopping Dallas' opening drive in overtime when Rodgers threw across the middle to WR Allen Lazard, who caught the ball just beyond midfield and raced to the 20 for a 36-yard gain, helping set things up for Crosby's game-winning kick. RB Aaron Jones also added 138 rushing yards and a touchdown as the Packers totaled 207 yards on the ground.

| Team Statistics | Cowboys | Packers |
|------------------------------|----------|----------|
| First Downs | 24 | 20 |
| 3rd-Down Eff. (Made/Att/Pct) | 5/15/33% | 6/13/46% |
| 4th-Down Eff. (Made/Att/Pct) | 2/3/67% | 1/1/100% |
| Total Net Yards | 421 | 415 |
| Total Plays | 79 | 61 |
| Yards Per Play | 5.3 | 6.8 |
| Rushes/Net Yards | 31/159 | 39/207 |
| Net Passing | 262 | 208 |
| Pass Attempts/Completions | 46/27 | 20/14 |
| Had Intercepted | 2 | 0 |
| Sacked/Yards Lost | 2/3 | 2/16 |
| Punts/Average | 5/49.2 | 4/40.0 |
| Penalties/Yards | 9/83 | 6/40 |
| Fumbles/Lost | 1/0 | 3/2 |
| Possession Time | 30:59 | 35:55 |

1-2

50.0



WEEK 11 Tennessee Titans 27, Green Bay Packers 17 77,506 © Lambeau Field © Nov 17, 2022

7

. 6



6 11 7

ó

7

ó

Tennessee Titans Green Bay Packers

| Τe | enn | essee Titans | 5 Starte | ers | | Green Bay Packers Starters | | | | | | | |
|-------|-----|---------------------|----------|-----|-------------|----------------------------|---------|--------------|-----|---------|--------------|--|--|
| OFFEI | ISE | | DEFEN | SE | | OFFEN | OFFENSE | | | DEFENSE | | | |
| WR | 2 | R. Woods | DL | 95 | D. Walker | WR | 9 | C. Watson | DE | 94 | D. Lowry | | |
| TE | 85 | C. Okonkwo | DT | 98 | J. Simmons | LT | 69 | D. Bakhtiari | NT | 97 | K. Clark | | |
| LT | 71 | D. Daley | NT | 93 | T. Tart | LG | 74 | E. Jenkins | DE | 90 | J. Reed | | |
| LG | 75 | D. Radunz | OLB | 96 | D. Autry | C | 71 | J. Myers | OLB | 91 | P. Smith | | |
| С | 55 | A. Brewer | ILB | 51 | D. Long Jr. | RG | 76 | J. Runyan | ILB | 7 | Q. Walker | | |
| RG | 64 | N. Davis | ILB | 56 | M. Rice | RT | 73 | Y. Nijman | OLB | 55 | K. Enagbare | | |
| RT | 78 | N. Petit-Frere | OLB | 52 | J. Schobert | TE | 89 | M. Lewis | CB | 29 | R. Douglas | | |
| FB | 15 | N. Westbrook-Ikhine | CB | 21 | R. McCreary | WR | 13 | A. Lazard | CB | 23 | J. Alexander | | |
| FB | 16 | T. Burks | CB | 26 | K. Fulton | QB | 12 | A. Rodgers | S | 20 | R. Ford | | |
| QB | 17 | R. Tannehill | S | 31 | K. Byard | TE | 81 | J. Deguara | S | 31 | A. Amos | | |
| RB | 22 | D. Henry | S | 47 | A Adams | BB | 33 | A. Jones | S | 26 | D. Savage | | |

SCORING DRIVES

| TEAM | QTR | TIME | SCORING PLAY | TEN | GB |
|---------|-----|-------|--|-----|----|
| Titans | 1 | 10:31 | D.Hilliard 14 yd. pass from R.Tannehill (J.Lambo kick) (8-83, 4:29) | 7 | 0 |
| Packers | 1 | 00:00 | C.Watson 14 yd. pass from A.Rodgers (kick blocked) (11-78, 7:01) | 7 | 6 |
| Titans | 2 | 00:32 | D.Henry 4 yd. run (J.Lambo kick) (9-41, 2:49) | 14 | 6 |
| Packers | 3 | 08:25 | M.Crosby 39 yd. Field Goal (13-51, 6:35) | 14 | 9 |
| Titans | 3 | 05:17 | A.Hooper 3 yd. pass from D.Henry (kick failed, hru) (6-91, 3:08) | 20 | 9 |
| Packers | 3 | 02:04 | C.Watson 8 yd. pass from A.Rodgers (A.Rodgers-A.Jones pass) (7-69, 3:13) | 20 | 17 |
| Titans | 4 | 14:55 | A.Hooper 16 yd. pass from R.Tannehill (J.Lambo kick) (5-63, 2:09) | 27 | 17 |

| TEN | NESSEE ' | ТІТА | NS | | | GREEN BAY PACKERS | | | | | | |
|-----------------------|-----------------------|--------|---------|--------|--------|-----------------------|--------|--------------|----------------|--------|-------|--|
| PASSING | ATT CP | YDS SH | K/YD TD | LG INT | RTG | PASSING | ATT CF | YDS S | K/YD TD | LG INT | RTG | |
| Ryan Tannehill | 27 22 | 333 | 3/17 2 | 51 1 | 127.3 | Aaron Rodgers | 39 24 | | 1/12 2 | 28 0 | 94.7 | |
| Derrick Henry | 2 2 | 4 | 0/0 1 | 3t 0 | 118.8 | TOTAL | 39 24 | 227 | 1/12 2 | 28 0 | 94.7 | |
| TOTAL | 29 24 | 337 | 3/17 3 | 51 1 | 135.2 | | | | | | | |
| RUSHING | ATT | YDS | AVG | LG | TD | RUSHING | ATT | YDS | AVG | LG | TD | |
| Derrick Henry | 28 | 87 | 3.1 | 9 | 1 | Aaron Jones | 12 | 40 | 3.3 | 14 | 0 | |
| Dontrell Hilliard | 1 | 4 | 4.0 | 4 | 0 | AJ Dillon | 6 | 13 | 2.2 | 5 | 0 | |
| Ryan Tannehill | 3 | -3 | -1.0 | -1 | 0 | Christian Watson | 1 | 3 | 3.0 | 3 | 0 | |
| TOTAL | 32 | 88 | 2.8 | 9 | 1 | TOTAL | 19 | 56 | 2.9 | 14 | 0 | |
| RECEIVING | NO | YDS | AVG | LG | TD | RECEIVING | NO | YDS | AVG | LG | TD | |
| Treylon Burks | 7 | 111 | 15.9 | | 0 | Randall Cobb | 6 | 73 | 12.2 | 28 | 0 | |
| Robert Woods | 6 | 69 | 11.5 | 32 | 0 | Aaron Jones | 6 | 20 | 3.3 | 11 | 0 | |
| Austin Hooper | 4 | 36 | 9.0 | 16t | 2 | Allen Lazard | 5 | 57 | 11.4 | 23 | 0 | |
| Derrick Henry | 2 | 45 | 22.5 | 42 | 0 | Christian Watson | 4 | 48 | 12.0 | 18 | 2 | |
| Nick Westbrook-Ikhine | 2 | 28 | 14.0 | 19 | 0 | Robert Tonyan | 2 | 19 | 9.5 | 10 | 0 | |
| Chig Okonkwo | 1 | 31 | 31.0 | 31 | 0 | AJ Dillon | 1 | 10 | 10.0 | 10 | 0 | |
| Dontrell Hilliard | 1 | 14 | 14.0 | 14t | 1 | TOTAL | 24 | 227 | 9.5 | 28 | 2 | |
| Geoff Swaim | 1 | 3 | 3.0 | 3 | 0 | | | | | | | |
| TOTAL | 24 | 337 | 14.0 | 51 | 3 | | | | | | | |
| TOP DEFENSE | тот | SOLO | AST S | ск ур | S INT | TOP DEFENSE | тот | SOLO | AST SC | K YDS | INT | |
| David Long Jr. | 9 | 6 | 3 (| .0 0. | 0 0 | Krys Barnes | 12 | 6 | 6 1. | 0 0.0 | 0 | |
| Kevin Byard | 6 | 6 | 0 0 | .0 0. | | Quay Walker | 11 | 7 | 4 0. | | 0 | |
| Joshua Kalu | 6 | 6 | 0 0 | 0.0 0. | 0 0 | Adrian Amos | 9 | 5 | 4 0. | 0 0.0 | 0 | |
| FIELD GOALS | FGM, No Field Goal | | PERCEN | T R | ESULTS | FIELD GOALS | FGN | I/FGA 1-1 | PERCENT | | SULTS | |
| | NO FIEIU GUAI | 3 | | | | Mason Crosby TOTAL | | 1-1 | 100.0 100.0 | | 39G | |

GREEN BAY, Wis.— Ryan Tannehill and the Tennessee Titans showed they don't have to rely exclusively on their bruising ground attack. Tannehill threw for 333 yards and two touchdowns as the Titans beat the Packers, Z7-17, on Thursday night. Aaron Rodgers went 24 of 39 for 227 yards with two touchdown passes to rookic Christian Watson. a 14-yarder to close the first quarter and an 8-yarder in the third quarter. The Packers limited Henry to 87 yards and a touchdown on 28 carries, a 3.1-yard average, and Watson's second touchdown of the night helped Green Bay narrow Tennessee's advantage to 20-17 late in the third quarter. But in the end, the Packers could not compilet the comeback.

National Football League Game Summary

NFL Copyright © 2022 by The National Football League. All rights reserved. This summary and play-by-play is for the express purpose of assisting media in their coverage of the game; any other use of this material is prohibited without the written permission of the National Football League.

| Date: Thurso | day, 11/1 | 7/2022 | | ٦ | ennessee Titans at Lambeau F | at Green Ba | • | Packers | | | Sta | art Time: 7:15 | PM CST |
|--|---|---|---|---|---|--|--|--|--|---|--------------------------------|---|--|
| | | | | | | y Weather — | | | | | | | |
| Game Weath | ner: Clou | dy | | | | , | | Temp: 2 | 26° F (-3.3° | C) Humid | ity: | 78%, Wind: \ | V 10 mpł |
| Played Open | Stadium | on Turf: ! | SISGrass | | | | | · | | | | eather: , Wind | |
| | | | | | Of | ficials ——— | | | | | | | |
| Dei | fores V | inaviah Di | U (F2) | | | | | | Dawn lur | laos Dore | | Janny (01) | |
| | | inovich, Bi erlman, Ma | | | Field Judge: Blu | ore, Alex (49) | | | | | | n, Jerry (91) n, Jimmy (86 | ` |
| | - | ussell, Jim | | | Replay Official: But | | າງ | | Side Suc | ige. Duci | ana | n, Jininy (00 | , |
| bucks | auger n | ubbeny sim | , (02) | | | | ., | | | | | | |
| - | | | | | Li | neups | | | | | | | |
| | | | ennessee Titans | | | | | | reen Bay P | ackers | | | |
| | Offer | ise | | | Defense | | | Offense | | | | Defense | |
| | 2 R.Woo | | | | D.Walker | WR | | C.Watson | | | | D.Lowry | |
| | 5 C.Oko | | DT | | J.Simmons | LT | | D.Bakhtiari | | | | K.Clark | |
| | 1 D.Dale | ' | | | T.Tart | | | E.Jenkins | | | | J.Reed | |
| | 5 D.Rad | | OLB | | D.Autry | C | | J.Myers | | | | P.Smith | |
| | 5 A.Brev | | ILB | | D.Long | RG | | J.Runyan | | ILB | | Q.Walker | |
| | 4 N.Dav | | | | M.Rice | RT | | Y.Nijman | | OLB | | K.Enagbare | |
| | 8 N.Peti | | | | J.Schobert | TE | | M.Lewis | | CB | | R.Douglas | |
| | | stbrook-Ikh | | | R.McCreary | WR | | A.Lazard | | CB | | J.Alexander | |
| | 6 T.Burk | | CB | | K.Fulton | QB | | A.Rodgers | | S | | R.Ford | |
| • | 7 R.Tan | | S S | | K.Byard | TE | | J.Deguara | | S S | | A.Amos | |
| KD Z | 2 D.Hen | гy | 5 | 47 | A.Adams | KD | 22 | A.Jones | | 5 | 20 | D.Savage | |
| | | | | | | | | | | | | | |
| | | | | | 25 H.Haskins, DB 28 | | | 6 D.Leavitt, W | | kins, P 16 | | | |
| J.Kalu, CB 30 D.Hilliard, LE S.Okuayinon TE 87 G.Swa | 0 T.Avery 3 42 J.Jo 10, T 61 I aim, DL 9 | /, CB 32 G nes, FB 44 Clark, C/0 | , WR 8 C.Hollister, Mabin, DB 38 D.Ha T.Carter, LS 46 M. G 62 C.Levin, WR 8 | arris, Cox, 10 C. | 25 H.Haskins, DB 28 , DB 39 T.Mitchell, RB 4 , LB 53 D.Cole, DT 59 Board, TE 81 A.Hooper, , DE 97 K.Strong, OLB | 0 R.Cobb, S 24 35 C.Ballentii LB 54 L.Ham | FT.C ne, s iltor | 6 D.Leavitt, W Carpenter, CB 5 44 J.Abram, 1, LS 56 J.Cocc Davis, TE 85 | /R 11 S.Wat 25 K.Nixon, LB 45 E.Wil o, LB 58 I.M | kins, P 16 RB 27 P. Ison, LB 5 cDuffie, 0 | Таую 1 К. 5/Т 7 | or, RB 28 A.D Barnes, LB 53 70 R.Newmar | illon, CB 3 J.Garvir , WR 83 |
| J.Kalu, CB 30 D.Hilliard, LE S.Okuayinon | 0 T.Avery 3 42 J.Jo 10, T 61 I aim, DL 9 | /, CB 32 G nes, FB 44 Clark, C/0 | , WR 8 C.Hollister, Mabin, DB 38 D.Ha T.Carter, LS 46 M. G 62 C.Levin, WR 8 ison, DE 94 M.Edwa | arris, Cox, 10 C. | , DB 39 T.Mitchell, RB 4 LB 53 D.Cole, DT 59 Board, TE 81 A.Hooper, | 0 R.Cobb, S 24 35 C.Ballentii LB 54 L.Ham | FT.C ne, s iltor | Carpenter, CB 5 44 J.Abram, 1, LS 56 J.Coco | /R 11 S.Wat 25 K.Nixon, LB 45 E.Wil o, LB 58 I.M R.Tonyan, I | kins, P 16 RB 27 P. son, LB 5 cDuffie, 0 DL 93 T.S | Таую 1 К. 5/Т 7 | or, RB 28 A.D Barnes, LB 53 70 R.Newmar | illon, CB 3 J.Garvir , WR 83 |
| J.Kalu, CB 3(D.Hilliard, LE S.Okuayinon TE 87 G.Swa 99 R.Weaver | 0 T.Avery 3 42 J.Jo u, T 61 I aim, DL 9 | /, CB 32 G nes, FB 44 Clark, C/0 01 L.Murch | , WR 8 C.Hollister, Mabin, DB 38 D.Ha T.Carter, LS 46 M. G 62 C.Levin, WR 8 | arris, Cox, 10 C. | , DB 39 T.Mitchell, RB 4 LB 53 D.Cole, DT 59 Board, TE 81 A.Hooper, | 0 R.Cobb, S 24 35 C.Ballentii LB 54 L.Ham S.Toure, TE | I T.C ne, S iltor 84 T | Carpenter, CB 5 44 J.Abram, 1, LS 56 J.Coco 7.Davis, TE 85 | /R 11 S.Wat 25 K.Nixon, LB 45 E.Wi o, LB 58 I.M R.Tonyan, I – Did Not | kins, P 16 RB 27 P. Ison, LB 5 cDuffie, (DL 93 T.S Play — | Таую 1 К. 5/Т 7 | or, RB 28 A.D Barnes, LB 53 70 R.Newmar | illon, CB 3 J.Garvir , WR 83 |
| J.Kalu, CB 30 D.Hilliard, LE S.Okuayinon TE 87 G.Swa | 0 T.Avery 3 42 J.Jo u, T 61 I aim, DL 9 | /, CB 32 G nes, FB 44 Clark, C/0 01 L.Murch | , WR 8 C.Hollister, Mabin, DB 38 D.Ha T.Carter, LS 46 M. 5 62 C.Levin, WR 8 ison, DE 94 M.Edwa Did Not Play — | arris, Cox, 10 C. | , DB 39 T.Mitchell, RB 4 LB 53 D.Cole, DT 59 Board, TE 81 A.Hooper, | 0 R.Cobb, S 24 35 C.Ballentii LB 54 L.Ham S.Toure, TE | I T.C ne, S iltor 84 T | Carpenter, CB 5 44 J.Abram, 1, LS 56 J.Coco | /R 11 S.Wat 25 K.Nixon, LB 45 E.Wi o, LB 58 I.M R.Tonyan, I — Did Not /G 75 S.Rhy | kins, P 16 RB 27 P. Ison, LB 5 cDuffie, (DL 93 T.S Play — an | Таую 1 К. 5/Т 7 | or, RB 28 A.D Barnes, LB 53 70 R.Newmar | illon, CB 3 J.Garvir , WR 83 |
| J.Kalu, CB 3(D.Hilliard, LE S.Okuayinon TE 87 G.Swa 99 R.Weaver QB 7 M.Willis | 0 T.Avery 3 42 J.Joi u, T 61 I aim, DL 9 r s, G 70 J | /, CB 32 G nes, FB 44 Clark, C/u I1 L.Murch .Roos | , WR 8 C.Hollister, Mabin, DB 38 D.Ha T.Carter, LS 46 M. 5 62 C.Levin, WR 8 ison, DE 94 M.Edwa Did Not Play — Not Active — | arris, Cox, 0 C. ards | , DB 39 T.Mitchell, RB 4 LB 53 D.Cole, DT 59 Board, TE 81 A.Hooper, , DE 97 K.Strong, OLB | 0 R.Cobb, S 24 35 C.Ballenti LB 54 L.Ham S.Toure, TE 1 QB 10 J.Love | e, Ol | Carpenter, CB 5 44 J.Abram, 1, LS 56 J.Cocc Davis, TE 85 | /R 11 S.Wat 25 K.Nixon, LB 45 E.Wil o, LB 58 I.M R.Tonyan, I – Did Not //G 75 S.Rhy – Not Act | kins, P 16 RB 27 P. Ison, LB 5 cDuffie, (DL 93 T.S Play — an ive — | Taylo 1 K. 6/T 7 lato | or, RB 28 A.D Barnes, LB 5: 70 R.Newman n, DL 95 D.W | illon, CB 3 J.Garvir , WR 83 yatt |
| J.Kalu, CB 3(D.Hilliard, LE S.Okuayinon TE 87 G.Swa 99 R.Weaver QB 7 M.Willi K 14 R.Bulloo | 0 T.Aven 3 42 J.Jo iu, T 61 l aim, DL 9 r s, G 70 J ck, CB 24 | /, CB 32 G nes, FB 44 Clark, C/u I1 L.Murch .Roos 4 E.Molden | , WR 8 C.Hollister, Mabin, DB 38 D.Ha T.Carter, LS 46 M. 3 62 C.Levin, WR 8 ison, DE 94 M.Edwa Did Not Play Not Active , DB 37 A.Hooker, | arris, Cox, 0 C. ards | , DB 39 T.Mitchell, RB 4 LB 53 D.Cole, DT 59 Board, TE 81 A.Hooper, | 0 R.Cobb, S 24 35 C.Ballenti LB 54 L.Ham S.Toure, TE 4 QB 10 J.Love CB 22 S.Jear | e, Ol | Carpenter, CB 5 44 J.Abram, 1, LS 56 J.Cocc Davis, TE 85 50 Z.Tom, T, arles, LB 59 D | /R 11 S.Wat 25 K.Nixon, LB 45 E.Wil o, LB 58 I.M R.Tonyan, I – Did Not //G 75 S.Rhy – Not Act | kins, P 16 RB 27 P. Ison, LB 5 cDuffie, (DL 93 T.S Play — an ive — | Taylo 1 K. 6/T 7 lato | or, RB 28 A.D Barnes, LB 5: 70 R.Newman n, DL 95 D.W | illon, CB 3 J.Garvir , WR 83 yatt |
| J.Kalu, CB 3(D.Hilliard, LE S.Okuayinon TE 87 G.Swa 99 R.Weaver QB 7 M.Willis | 0 T.Aven 3 42 J.Jo iu, T 61 l aim, DL 9 r s, G 70 J ck, CB 24 | /, CB 32 G nes, FB 44 Clark, C/u I1 L.Murch .Roos 4 E.Molden | , WR 8 C.Hollister, Mabin, DB 38 D.Ha T.Carter, LS 46 M. 3 62 C.Levin, WR 8 ison, DE 94 M.Edwa Did Not Play Not Active , DB 37 A.Hooker, | arris, Cox, 0 C. ards | DB 39 T.Mitchell, RB 4 LB 53 D.Cole, DT 59 Board, TE 81 A.Hooper, DE 97 K.Strong, OLB 48 B.Dupree, C 60 | 0 R.Cobb, S 24 35 C.Ballentii LB 54 L.Ham S.Toure, TE 3 QB 10 J.Love CB 22 S.Jear 87 R.Doubs, | e, Ol | arpenter, CB 5 44 J.Abram, 1, LS 56 J.Cocc .Davis, TE 85 .50 Z.Tom, T, arles, LB 59 D D9 J.Ford | /R 11 S.Wat 25 K.Nixon, LB 45 E.Wil o, LB 58 I.M R.Tonyan, I – Did Not //G 75 S.Rhy – Not Act | kins, P 16 RB 27 P. Ison, LB 5 cDuffie, (DL 93 T.S Play — an ive — | Taylo 1 K. 6/T 7 lato | or, RB 28 A.D Barnes, LB 5: 70 R.Newman n, DL 95 D.W | illon, CB 3 J.Garvir , WR 83 yatt |
| J.Kalu, CB 3(D.Hilliard, LE S.Okuayinon TE 87 G.Swa 99 R.Weaver QB 7 M.Willi K 14 R.Bulloo | 0 T.Aven 3 42 J.Jo iu, T 61 l aim, DL 9 r s, G 70 J ck, CB 24 | /, CB 32 G nes, FB 44 Clark, C/u I1 L.Murch .Roos 4 E.Molden | , WR 8 C.Hollister, Mabin, DB 38 D.Ha T.Carter, LS 46 M. 3 62 C.Levin, WR 8 ison, DE 94 M.Edwa Did Not Play Not Active , DB 37 A.Hooker, | arris, Cox, 0 C. ards | DB 39 T.Mitchell, RB 4 LB 53 D.Cole, DT 59 Board, TE 81 A.Hooper, DE 97 K.Strong, OLB 48 B.Dupree, C 60 | 0 R.Cobb, S 24 35 C.Ballentii LB 54 L.Ham S.Toure, TE 1 QB 10 J.Love CB 22 S.Jear 87 R.Doubs, nade () & misse | e, Ol | arpenter, CB 5 44 J.Abram, 1, LS 56 J.Cocc .Davis, TE 85 .50 Z.Tom, T, arles, LB 59 D D9 J.Ford | /R 11 S.Wat 25 K.Nixon, LB 45 E.Wii o, LB 58 I.M R.Tonyan, I – Did Not /G 75 S.Rhy – Not Act 0.Campbell, | kins, P 16 RB 27 P. Ison, LB 5 cDuffie, C DL 93 T.S Play — an ive — T 63 R.W. | Taylo 1 K. 6/T 7 lato | or, RB 28 A.D Barnes, LB 5: 70 R.Newman n, DL 95 D.W | illon, CB 3 J.Garvir , WR 83 yatt |
| J.Kalu, CB 3(D.Hilliard, LE S.Okuayinon TE 87 G.Swa 99 R.Weaver QB 7 M.Willi K 14 R.Bulloo | 0 T.Aven 3 42 J.Jo iu, T 61 l aim, DL 9 r s, G 70 J ck, CB 24 | /, CB 32 G nes, FB 44 Clark, C/u I1 L.Murch .Roos 4 E.Molden | , WR 8 C.Hollister, Mabin, DB 38 D.Ha T.Carter, LS 46 M. 3 62 C.Levin, WR 8 ison, DE 94 M.Edwa Did Not Play Not Active , DB 37 A.Hooker, | arris, Cox, 0 C. ards | DB 39 T.Mitchell, RB 4 LB 53 D.Cole, DT 59 Board, TE 81 A.Hooper, DE 97 K.Strong, OLB 48 B.Dupree, C 60 | 0 R.Cobb, S 24 35 C.Ballenti LB 54 L.Ham S.Toure, TE I QB 10 J.Love CB 22 S.Jear 87 R.Doubs, nade () & misse M.Crosby | e, Ol | arpenter, CB 5 44 J.Abram, , LS 56 J.Cocc .Davis, TE 85 | /R 11 S.Wat 25 K.Nixon, LB 45 E.Wi o, LB 58 I.M R.Tonyan, I – Did Not I //G 75 S.Rhy – Not Act 0.Campbell, | kins, P 16 RB 27 P. Ison, LB 5 cDuffie, (DL 93 T.S Play an ive T 63 R.W. 39) | Taylo 1 K. 6/T 7 lato | r, RB 28 A.D Barnes, LB 5: 70 R.Newmar n, DL 95 D.W | illon, CB 3 J.Garvir , WR 83 yatt |
| J.Kalu, CB 3(D.Hilliard, LE S.Okuayinon TE 87 G.Swa 99 R.Weaver QB 7 M.Willis K 14 R.Bullo B.Jones, TE | 0 T.Aveŋ 3 42 J.Joi u, T 61 l sim, DL 9 r s, G 70 J ck, CB 24 86 K.Rac | /, CB 32 G nes, FB 44 Clark, C/v 11 L.Murch .Roos 4 E.Molden ler, DT 90 | , WR 8 C.Hollister, Mabin, DB 38 D.H. T.Carter, LS 46 M. 5 62 C.Levin, WR 8 ison, DE 94 M.Edwi Did Not Play — Not Active — , DB 37 A.Hooker, N.Jones | arris, Cox, 0 C. ards | DB 39 T.Mitchell, RB 4 LB 53 D.Cole, DT 59 Board, TE 81 A.Hooper, DE 97 K.Strong, OLB 48 B.Dupree, C 60 | 0 R.Cobb, S 24 35 C.Ballentii LB 54 L.Ham S.Toure, TE i QB 10 J.Love CB 22 S.Jear 87 R.Doubs, nade () & misso M.Crosby 1 | e, Ol | arpenter, CB 5 44 J.Abram, I.S 56 J.Cocc Davis, TE 85 50 Z.Tom, T, arles, LB 59 D 99 J.Ford 2 | /R 11 S.Wat 25 K.Nixon, LB 45 E.Wil o, LB 58 I.B R.Tonyan, I - Did Not I /G 75 S.Rhy - Not Act 0.Campbell, (3 3 | kins, P 16 RB 27 P. Ison, LB 5 cDuffie, (DL 93 T.S Play an ive T 63 R.W. 39) 4 | Taylo 1 K. 6/T 7 lato | or, RB 28 A.D Barnes, LB 5: 70 R.Newmar n, DL 95 D.W , T 78 L.Tenu | illon, CB 3 J.Garvir , WR 83 yatt ita, WR |
| J.Kalu, CB 3(D.Hillard, LE S.Okuayinon TE 87 G.Swa 99 R.Weaver QB 7 M.Willi K 14 R.Bullo B.Jones, TE VISITOR: | 0 T.Aveŋ 3 42 J.Jo u, T 61 l sim, DL 9 r s, G 70 J ck, CB 24 86 K.Rac | r, CB 32 G nes, FB 44 Clark, C/4 11 LMurch Roos 4 E.Molden ier, DT 90 ennessee | , WR 8 C.Hollister, Mabin, DB 38 D.Ha T.Carter, LS 46 H. 5 62 C.Levin, WR 8 ison, DE 94 M.Edwa Did Not Play — Not Active — , DB 37 A.Hooker, N.Jones | arris, Cox, 0 C. ards | DB 39 T.Mitchell, RB 4 LB 53 D.Cole, DT 59 Board, TE 81 A.Hooper, DE 97 K.Strong, OLB 48 B.Dupree, C 60 | 0 R.Cobb, S 24 35 C.Ballentii LB 54 L.Ham S.Toure, TE i QB 10 J.Love CB 22 S.Jear 87 R.Doubs, nade () & misse M.Crosby 1 7 | e, Ol | arpenter, CB 5 44 J.Abram, , LS 56 J.Cocc .Davis, TE 85 - 50 Z.Tom, T, arles, LB 59 D 99 J.Ford 2 7 | /R 11 S.Wat 25 K.Nixon, LB 45 E.Wil 0, LB 58 I.M R.Tonyan, I – Did Not I /G 75 S.Rhy – Not Act 0.Campbell, (3 6 | kins, P 16 RB 27 P. son, LB 5 cDuffie, C DL 93 T.S Play an ive T 63 R.W. 39) 4 7 | Taylo 1 K. 6/T 7 lato | or, RB 28 A.D Barnes, LB 5: 0 R.Newmar n, DL 95 D.W r, T 78 L.Tenu ot | illon, CB 3 J.Garvir , WR 83 yatt Ita, WR Ita, WR Total 27 |
| J.Kalu, CB 3(D.Hilliard, LE S.Okuayinon TE 87 G.Swa 99 R.Weaver QB 7 M.Willis K 14 R.Bullo B.Jones, TE | 0 T.Aveŋ 3 42 J.Jo u, T 61 l sim, DL 9 r s, G 70 J ck, CB 24 86 K.Rac | /, CB 32 G nes, FB 44 Clark, C/v 11 L.Murch .Roos 4 E.Molden ler, DT 90 | , WR 8 C.Hollister, Mabin, DB 38 D.Ha T.Carter, LS 46 H. 5 62 C.Levin, WR 8 ison, DE 94 M.Edwa Did Not Play — Not Active — , DB 37 A.Hooker, N.Jones | arris, Cox, 0 C. ards | DB 39 T.Mitchell, RB 4 LB 53 D.Cole, DT 59 Board, TE 81 A.Hooper, DE 97 K.Strong, OLB 48 B.Dupree, C 60 | 0 R.Cobb, S 24 35 C.Ballentii LB 54 L.Ham S.Toure, TE i QB 10 J.Love CB 22 S.Jear 87 R.Doubs, nade () & misso M.Crosby 1 | e, Ol | arpenter, CB 5 44 J.Abram, I.S 56 J.Cocc Davis, TE 85 50 Z.Tom, T, arles, LB 59 D 99 J.Ford 2 | /R 11 S.Wat 25 K.Nixon, LB 45 E.Wil o, LB 58 I.B R.Tonyan, I — Did Not I /G 75 S.Rhy — Not Act 0.Campbell, (; 3 | kins, P 16 RB 27 P. Ison, LB 5 cDuffie, (DL 93 T.S Play an ive T 63 R.W. 39) 4 | Taylo 1 K. 6/T 7 lato | or, RB 28 A.D Barnes, LB 5: 70 R.Newmar n, DL 95 D.W , T 78 L.Tenu | illon, CB 3 J.Garvin , WR 83 yatt Ita, WR Ita, WR Total 27 |
| J.Kalu, CB 3(D.Hillard, LE S.Okuayinon TE 87 G.Swa 99 R.Weaver QB 7 M.Willi K 14 R.Bullo B.Jones, TE VISITOR: | 0 T.Aveŋ 3 42 J.Jo u, T 61 l sim, DL 9 r s, G 70 J ck, CB 24 86 K.Rac | r, CB 32 G nes, FB 44 Clark, C/4 11 LMurch Roos 4 E.Molden ier, DT 90 ennessee | , WR 8 C.Hollister, Mabin, DB 38 D.Ha T.Carter, LS 46 H. 5 62 C.Levin, WR 8 ison, DE 94 M.Edwa Did Not Play — Not Active — , DB 37 A.Hooker, N.Jones | arris, Cox, 0 C. ards | . DB 39 T.Mitchell, RB 4 LB 53 D.Cole, DT 59 Board, TE 81 A.Hooper, , DE 97 K.Strong, OLB 48 B.Dupree, C 60 Field Goals (n | 0 R.Cobb, S 24 35 C.Ballentii LB 54 L.Ham S.Toure, TE i QB 10 J.Love CB 22 S.Jear 87 R.Doubs, nade () & misse M.Crosby 1 7 | e, Ol | arpenter, CB 5 44 J.Abram, , LS 56 J.Cocc .Davis, TE 85 - 50 Z.Tom, T, arles, LB 59 D 99 J.Ford 2 7 | /R 11 S.Wat 25 K.Nixon, LB 45 E.Wil 0, LB 58 I.M R.Tonyan, I – Did Not I /G 75 S.Rhy – Not Act 0.Campbell, (3 6 | kins, P 16 RB 27 P. son, LB 5 cDuffie, C DL 93 T.S Play an ive T 63 R.W. 39) 4 7 | Taylo 1 K. 6/T 7 lato | or, RB 28 A.D Barnes, LB 5: 0 R.Newmar n, DL 95 D.W r, T 78 L.Tenu ot | illon, CB 3 J.Garvin , WR 83 yatt Ita, WR Ita, WR Total 27 |
| J.Kalu, CB 3(D.Hilliard, LE S.Okuayinon TE 87 G.Swa 99 R.Weaver QB 7 M.Willi: K 14 R.Bullo B.Jones, TE VISITOR: HOME: | 0 T.Aveŋ 3 42 J.Jo u, T 61 l sim, DL 9 r s, G 70 J ck, CB 24 86 K.Rac | r, CB 32 G nes, FB 44 Clark, C/ 11 L.Murch Roos 4 E.Molden ler, DT 90 ennessee ⁻ ireen Bay F | , WR 8 C.Hollister, Mabin, DB 38 D.Ha T.Carter, LS 46 H. 5 62 C.Levin, WR 8 ison, DE 94 M.Edwa Did Not Play — Not Active — , DB 37 A.Hooker, N.Jones | orris, Cox, 0 C. ards | . DB 39 T.Mitchell, RB 4 LB 53 D.Cole, DT 59 Board, TE 81 A.Hooper, , DE 97 K.Strong, OLB 48 B.Dupree, C 60 Field Goals (n | 0 R.Cobb, S 24 35 C.Ballentii LB 54 L.Ham S.Toure, TE i QB 10 J.Love CB 22 S.Jear 87 R.Doubs, nade () & misse M.Crosby 1 7 6 ing Plays | e, Ol | arpenter, CB 5 44 J.Abram, , LS 56 J.Cocc .Davis, TE 85 - 50 Z.Tom, T, arles, LB 59 D 99 J.Ford 2 7 | /R 11 S.Wat 25 K.Nixon, LB 45 E.Wil 0, LB 58 I.M R.Tonyan, I – Did Not I /G 75 S.Rhy – Not Act 0.Campbell, (3 6 | kins, P 16 RB 27 P. son, LB 5 cDuffie, C DL 93 T.S Play an ive T 63 R.W. 39) 4 7 | Taylo 1 K. 6/T 7 lato | or, RB 28 A.D Barnes, LB 5: 0 R.Newmar n, DL 95 D.W r, T 78 L.Tenu ot | illon, CB 3 J.Garvir , WR 83 yatt Ita, WR Ita, WR Total 27 17 |
| J.Kalu, CB 3(D.Hilliard, LE S.Okuayinon TE 87 G.Swa 99 R.Weaver QB 7 M.Willi: K 14 R.Bullol B.Jones, TE VISITOR: HOME: "eam | 0 T.Aven 3 42 J.Joi u, T 61 l im, DL 9 r s, G 70 J ck, CB 24 86 K.Rac T G | r, CB 32 G nes, FB 44 Clark, C/U 11 L.Murch Roos 4 E.Molden ler, DT 90 ennessee ' ireen Bay F Time | , WR 8 C.Hollister, Mabin, DB 38 D.Ha, T.Carter, LS 46 M.: 5 62 C.Levin, WR 8 ison, DE 94 M.Edwa Did Not Play — Not Active — , DB 37 A.Hooker, N.Jones Fitans Packers | arris, Cox, 0 C. ards OLB | , DB 39 T.Mitchell, RB 4 LB 53 D.Cole, DT 59 Board, TE 81 A.Hooper, , DE 97 K.Strong, OLB 48 B.Dupree, C 60 Field Goals (n Scor | 0 R.Cobb, S 24 35 C.Ballentii LB 54 L.Ham S.Toure, TE i QB 10 J.Love CB 22 S.Jear 87 R.Doubs, nade () & misse M.Crosby 1 7 6 ing Plays o) | + T.C ne, 9 iiltor 84 T e, Ol o-Ch DL 9 ed) . | argenter, CB 5 44 J.Abram, J. S 56 J.Coc. Davis, TE 85 50 Z.Tom, T, arles, LB 59 D 99 J.Ford 2 7 0 | /R 11 S.Wat 25 K.Nixon, LB 45 E.Wil 0, LB 58 I.M R.Tonyan, I – Did Not I /G 75 S.Rhy – Not Act 0.Campbell, (3 6 | kins, P 16 RB 27 P. son, LB 5 cDuffie, C DL 93 T.S Play an ive T 63 R.W. 39) 4 7 | Taylo 1 K. 6/T 7 lato | or, RB 28 A.D. Barnes, LB 5: 70 R.Newmar n, DL 95 D.W r, T 78 L.Tenu r, T 78 L.Tenu 0 0 | illon, CB 3 J.Garvir , WR 83 yatt ita, WR ita, WR Total 27 17 Home |
| J.Kalu, CB 3(D.Hilliard, LE S.Okuayinon TE 87 G.Swa 99 R.Weaven QB 7 M.Willis K 14 R.Bullo B.Jones, TE VISITOR: HOME: VISITOR: HOME: | D T.Aven 3 42 J.Jo u, T 61 l sim, DL 9 r ck, CB 24 86 K.Rac T G Qtr | r, CB 32 G hes, FB 44 Clark, C/ 11 L.Murch Roos 4 E.Molden ler, DT 90 ennessee ireen Bay F Time 10:31 | , WR 8 C.Hollister, Mabin, DB 38 D.H. T.Carter, LS 46 M. 5 62 C.Levin, WR 8 ison, DE 94 M.Edwa Did Not Play — Not Active — , DB 37 A.Hooker, N.Jones Fitans 'ackers Play Description D.Hilliard 14 yd. p | arris, Cox, 0 C. ards OLB | , DB 39 T.Mitchell, RB 4 LB 53 D.Cole, DT 59 Board, TE 81 A.Hooper, , DE 97 K.Strong, OLB 48 B.Dupree, C 60 Field Goals (n Scor stra Point) (Drive Inf | 0 R.Cobb, S 24 35 C.Ballentii LB 54 L.Ham S.Toure, TE 1 QB 10 J.Love CB 22 S.Jear 87 R.Doubs, nade () & misse M.Crosby 1 7 6 ing Plays o) | + T.C ne, 9 iiltor 84 T | argeneter, CB 44 J.Abram, I, LS 56 J.Cocu. Davis, TE 85 - 50 Z.Tom, T, - 50 Z.Tom, T, - arles, LB 59 D 99 J.Ford 2 7 0 | /R 11 S.Wat 25 K.Nixon, LB 45 E.Wil 0, LB 58 I.M R.Tonyan, I – Did Not I /G 75 S.Rhy – Not Act 0.Campbell, (3 6 | kins, P 16 RB 27 P. son, LB 5 cDuffie, C DL 93 T.S Play an ive T 63 R.W. 39) 4 7 | Taylo 1 K. 6/T 7 lato | r, RB 28 A.D. Barnes, LB 5: 70 R.Newmar n, DL 95 D.W r, T 78 L.Tenu r, T 78 L.Tenu 0 0 Visitor | illon, CB 3 J.Garvir , WR 83 yatt ita, WR ita, WR Total 27 17 Home |
| J.Kalu, CB 3(D.Hilliard, LE S.Okuayinon TE 87 G.Swa 99 R.Weaver QB 7 M.Willit WISITOR: HOME: VISITOR: HOME: Team Ttans Yackers | 0 T.Aven, 3 42 J.Joi u, T 61 L sim, DL 9 r ck, CB 24 86 K.Rac T G Qtr 1 | r, CB 32 G nes, FB 44 Clark, C/1 11 L.Murch I. L.Murch I. Roos 4 E.Molden ler, DT 90 ennessee treen Bay F Time 10:31 0:00 | , WR 8 C.Hollister, Mabin, DB 38 D.H. T.Carter, LS 46 M. 5 62 C.Levin, WR 8 son, DE 94 M.Edwa Did Not Play — Not Active — , DB 37 A.Hooker, N.Jones Fitans 'ackers Play Description D.Hilliard 14 yd. p | OLB | DB 39 T.Mitchell, RB 4 LB 53 D.Cole, DT 59 Board, TE 81 A.Hooper, DE 97 K.Strong, OLB 48 B.Dupree, C 60 Field Goals (n Scor ktra Point) (Drive Inf from R.Tannehill (J.Lar | 0 R.Cobb, S 24 35 C.Ballenti LB 54 L.Ham S.Toure, TE 1 QB 10 J.Love CB 22 S.Jear 87 R.Doubs, nade () & misse M.Crosby 1 7 6 ing Plays o) blo kick (8-83, 4 locked) (11-78, 7 | + T.C ne, 9 iiltor 84 T | argeneter, CB 44 J.Abram, I, LS 56 J.Cocu. Davis, TE 85 - 50 Z.Tom, T, - 50 Z.Tom, T, - arles, LB 59 D 99 J.Ford 2 7 0 | /R 11 S.Wat 25 K.Nixon, LB 45 E.Wil 0, LB 58 I.M R.Tonyan, I – Did Not I /G 75 S.Rhy – Not Act 0.Campbell, (3 6 | kins, P 16 RB 27 P. son, LB 5 cDuffie, C DL 93 T.S Play an ive T 63 R.W. 39) 4 7 | Taylo 1 K. 6/T 7 lato | or, RB 28 A.D. Barnes, LB 5: 0 R.Newmar , DL 95 D.W , T 78 L.Tent 0 0 0 Visitor 7 | illon, CB 3 J.Garvii 3 WR 83 yatt Ita, WR Total 27 17 Home |
| J.Kalu, CB 3(D.Hilliard, LE S.Okuayinon TE 87 G.Swa 99 R.Weaver QB 7 M.Willit | 0 T.Aven 3 42 J.Joi u, T 61 L sim, DL 9 r ck, CB 24 86 K.Rac T G Qtr 1 1 | , CB 32 G hes, FB 44 Clark, C/. 11 L.Murch Roos 4 E.Molden ier, DT 90 ennessee ' ireen Bay F Time 10:31 0:00 0:32 | , WR 8 C.Hollister, Mabin, DB 38 D.H. T.Carter, LS 46 M. 5 62 C.Levin, WR 8 son, DE 94 M.Edw. Did Not Play — Not Active — , DB 37 A.Hooker, N.Jones Play Description D.Hilliard 14 yd. p C.Watson 14 yd. run | OLB | DB 39 T.Mitchell, RB 4 LB 53 D.Cole, DT 59 Board, TE 81 A.Hooper, DE 97 K.Strong, OLB 48 B.Dupree, C 60 Field Goals (n Scor ktra Point) (Drive Ind from R.Tannehill (J.Lar from A.Rodgers (kick b | 0 R.Cobb, S 24 35 C.Ballenti LB 54 L.Ham S.Toure, TE 1 QB 10 J.Love CB 22 S.Jear 87 R.Doubs, nade () & misse M.Crosby 1 7 6 ing Plays o) blo kick (8-83, 4 locked) (11-78, 7 | + T.C ne, 9 iiltor 84 T | argeneter, CB 44 J.Abram, I, LS 56 J.Cocu. Davis, TE 85 - 50 Z.Tom, T, - 50 Z.Tom, T, - arles, LB 59 D 99 J.Ford 2 7 0 | /R 11 S.Wat 25 K.Nixon, LB 45 E.Wil 0, LB 58 I.M R.Tonyan, I – Did Not I /G 75 S.Rhy – Not Act 0.Campbell, (3 6 | kins, P 16 RB 27 P. son, LB 5 cDuffie, C DL 93 T.S Play an ive T 63 R.W. 39) 4 7 | Taylo 1 K. 6/T 7 lato | or, RB 28 A.D. Barnes, LB 5: 70 R.Newmar , DL 95 D.W , T 78 L.Tenu , T 78 L.Tenu 0 0 0 Visiton 7 7 | illon, CB 3 J.Garvii 3 WR 83 yatt ita, WR Total 27 17 Home |
| J.Kalu, CB 3(D.Hilliard, LE S.Okuayinon TE 87 G.Swa 99 R.Weaver QB 7 M.Willi: K 14 R.Bullo B.Jones, TE VISITOR: HOME: VISITOR: HOME: Team Titans 'ackers 'tans 'ackers | 0 T.Aven, 3 42 J.Joi u, T 61 L sim, DL 9 r s, G 70 J ck, CB 24 86 K.Rac T G Qtr 1 1 2 | r, CB 32 G hes, FB 44 Clark, C/ 11 L.Murch Roos 4 E.Molden der, DT 90 | , WR 8 C.Hollister, Mabin, DB 38 D.Ha, T.Carter, LS 46 M. 5 62 C.Levin, WR 8 ison, DE 94 M.Edwa Did Not Play — Not Active — , DB 37 A.Hooker, N.Jones Fitans ackers Play Description D.Hilliard 14 yd. p D.Henry 4 yd. run M.Crosby 39 yd. F | arris, Cox, 30 C. ards OLB OLB | DB 39 T.Mitchell, RB 4 LB 53 D.Cole, DT 59 Board, TE 81 A.Hooper, DE 97 K.Strong, OLB 48 B.Dupree, C 60 Field Goals (n Scor ktra Point) (Drive Inf from R.Tannehill (J.Lar from R.Tannehill (J.Lar from A.Rodgers (kick b ambo kick) (9-41, 2:49 | 0 R.Cobb, S 24 35 C.Ballentii LB 54 L.Ham S.Toure, TE i QB 10 J.Love CB 22 S.Jear 87 R.Doubs, nade () & misse M.Crosby 1 7 6 ing Plays o) bb kick) (8-83, 4 locked) (11-78, 7 | + T.C ne, : iiltor 84 T | argeneter, CB 44 J.Abram, I, LS 56 J.Cocu. Davis, TE 85 - 50 Z.Tom, T, - 50 Z.Tom, T, - arles, LB 59 D 99 J.Ford 2 7 0 | /R 11 S.Wat 25 K.Nixon, LB 45 E.Wil 0, LB 58 I.M R.Tonyan, I – Did Not I /G 75 S.Rhy – Not Act 0.Campbell, (3 6 | kins, P 16 RB 27 P. son, LB 5 cDuffie, C DL 93 T.S Play an ive T 63 R.W. 39) 4 7 | Taylo 1 K. 6/T 7 lato | or, RB 28 A.D. Barnes, LB 5: 70 R.Newmar n, DL 95 D.W ; T 78 L.Tenu ; T 78 L.Tenu 0 0 Visitoi 7 14 | illon, CB J J.Garvii WR 83 yatt tta, WR tta, WR Total 27 17 Hom |
| J.Kalu, CB 3(D.Hilliard, LE S.Okuayinon TE 87 G.Swa 99 R.Weaver QB 7 M.Willit K 14 R.Bullo B.Jones, TE K 14 R.Bullo B.Jones, TE VISITOR: HOME: VISITOR: HOME: Team Titans Packers Titans | 0 T.Aveno 3 42 J.Jou minim, DL S r ck, CB 2- 866 K.Rac Qtr 1 1 2 3 | r, CB 32 G nes, FB 44 Clark, C/U 11 L.Murch Roos 4 E.Molden ler, DT 90 ennessee - reen Bay F Time 10:31 0:00 0:32 8:25 5:17 | , WR 8 C.Hollister, Mabin, DB 38 D.H. T.Carter, LS 46 M. 5 62 C.Levin, WR 8 ison, DE 94 M.Edwa Did Not Play — Not Active — , DB 37 A.Hooker, N.Jones Fitans ackers Play Description D.Hilliard 14 yd. p C.Watson 14 yd. p D.Henry 4 yd. run M.Crosby 39 yd. F A.Hooper 3 yd. pa | arris, Cox, 30 C. ards OLB OLB | DB 39 T.Mitchell, RB 4 LB 53 D.Cole, DT 59 Board, TE 81 A.Hooper, DE 97 K.Strong, OLB 48 B.Dupree, C 60 Field Goals (n Field Goals (n Scor ktra Point) (Drive Inf from R.Tannehill (J.Lam from A.Rodgers (kick b ambo kick) (9-41, 2:49 Goal (13-51, 6:35) | 0 R.Cobb, S 24 35 C.Ballentii LB 54 L.Ham S.Toure, TE 1 QB 10 J.Love CB 22 S.Jear 87 R.Doubs, nade () & misse M.Crosby 1 7 6 ing Plays () bbo kick) (8-83, 4 locked) (11-78, 7) | + T.C ne, : 111tor 84 T | argeneter, CB 44 J.Abram, I, LS 56 J.Cocu. Davis, TE 85 - 50 Z.Tom, T, | /R 11 S.Wat 25 K.Nixon, LB 45 E.Wil 0, LB 58 I.M R.Tonyan, I – Did Not I /G 75 S.Rhy – Not Act 0.Campbell, (3 6 | kins, P 16 RB 27 P. son, LB 5 cDuffie, C DL 93 T.S Play an ive T 63 R.W. 39) 4 7 | Taylo 1 K. 6/T 7 lato | r, RB 28 A.D. Barnes, LB 5: 70 R.Newmar n, DL 95 D.W r, T 78 L.Tenu 7, T 78 L.Tenu 0 0 Visitor 7 14 14 | ilion, CB 3 J.Garvii 9 J.Garvii WR 83 yatt ta, WR ta, WR 7 tata, WR 7 7 7 7 7 7 7 7 7 7 7 7 7 7 7 7 7 7 7 |
| J.Kalu, CB 3(D.Hillard, LE S.Okuayinon TE 87 G.Swa 99 R.Weaver QB 7 M.Willi K 14 R.Bullo B.Jones, TE VISITOR: | 0 T.Averp 3 42 J.Joio 3 42 J.Joio , T 61 H 10 S 7 s, G 70 J 1 s, G 70 J 1 ck, CB 2 K, CB 2 K, CB 2 K, CB 2 K K, CB 2 K K, CB 2 K K K K K K K K K K K K K K K K K K K | r, CB 32 G hes, FB 44 Clark, C/. 11 L.Murch Roos 4 E.Molden ler, DT 90 ennessee 4 E.Molden ler, DT 90 ennessee 10:31 0:00 0:32 8:25 5:17 2:04 | , WR 8 C.Hollister, Mabin, DB 38 D.H. T.Carter, LS 46 M. 5 62 C.Levin, WR 8 son, DE 94 M.Edwa Did Not Play — Not Active — , DB 37 A.Hooker, N.Jones Fitans Play Description D.Hilliard 14 yd. p D.Henry 4 yd. run M.Crosby 39 yd. pa C.Watson 8 yd. pa | OLB OLB | DB 39 T.Mitchell, RB 4 LB 53 D.Cole, DT 59 Board, TE 81 A.Hooper, DE 97 K.Strong, OLB 48 B.Dupree, C 60 Field Goals (n Field Goals (n R.Tannehill (J.Lan from R.Tannehill (J.Lan from R.Tannehill (J.Lan from A.Rodgers (kick b ambo kick) (9-41, 2:49 Goal (13-51, 6:35) rom D.Henry (kick failec | 0 R.Cobb, S 24 35 C.Ballenti LB 54 L.Ham S.Toure, TE I QB 10 J.Love CB 22 S.Jear 87 R.Doubs, nade () & misse M.Crosby 1 7 6 ing Plays o) lob kick (8-83, 4 locked) (11-78, 7) | + T.C ne, : 100 84 T 200 200 200 200 200 200 200 200 200 20 | argeneter, CB 5 44 J.Abram, I, LS 56 J.Coc. Davis, TE 85 | /R 11 S.Wat 25 K.Nixon, LB 45 E.Wil 0, LB 58 I.M R.Tonyan, I – Did Not I /G 75 S.Rhy – Not Act 0.Campbell, (3 6 | kins, P 16 RB 27 P. son, LB 5 cDuffie, C DL 93 T.S Play an ive T 63 R.W. 39) 4 7 | Taylo 1 K. 6/T 7 lato | or, RB 28 A.D. Barnes, LB 5: 0 R.Newmar , DL 95 D.W , T 78 L.Tent 0 0 0 Visitor 7 7 14 14 20 | lilon, CB 3 J.Garvii 9 J.Garvii wR 83 3 yatt tta, WR Total 27 17 17 17 17 17 17 17 17 17 17 17 17 17 |

Final Individual Statistics

| | Ten | nesse | e Tit | ans | | | | | | | | Gre | en Ba | y Pac | kers | | | |
|------------------------|---------|-------|-------|-------|------|-------|------|-------|---------|--------|--------|-----|-------|-------|-------|------|------|------|
| RUSHING | | | ATT | YDS | AVG | Ŀ | G | TD | RUSH | ING | | | | ATT | YDS | AVG | LG | TD |
| D.Henry | | | 28 | 87 | 3.1 | | 9 | 1 | A.Jone | es | | | | 12 | 40 | 3.3 | 14 | 0 |
| D.Hilliard | | | 1 | 4 | 4.0 | | 4 | 0 | A.Dillo | n | | | | 6 | 13 | 2.2 | 5 | 0 |
| R.Tannehill | | | 3 | -3 | -1.0 | - | 1 | 0 | C.Wat | son | | | | 1 | 3 | 3.0 | 3 | 0 |
| Total | | | 32 | 88 | 2.8 | | 9 | 1 | Total | | | | | 19 | 56 | 2.9 | 14 | 0 |
| PASSING | ATT | СМР | YDS | SK/YD | TD | LG IN | ı | RT | PASS | ING | | ATT | СМР | YDS | SK/YD | TD I | G IN | RT |
| R.Tannehill | 27 | 22 | 333 | 3/17 | 2 | 51 | 1 12 | 27.3 | A.Rod | gers | | 39 | 24 | 227 | 1/12 | 2 | 28 0 | 94.7 |
| D.Henry | 2 | 2 | 4 | 0/0 | 1 | 3 | 0 11 | 18.8 | | | | | | | | | | |
| Total | 29 | 24 | 337 | 3/17 | 3 | 51 | 1 13 | 35.2 | Total | | | 39 | 24 | 227 | 1/12 | 2 | 28 0 | 94.7 |
| PASS RECEIVING | | TAR | REC | YDS | AVG | Ŀ | G | TD | PASS | RECE | IVING | | TAR | REC | YDS | AVG | LG | TD |
| T.Burks | | 8 | 7 | 111 | 15.9 | 5 | 1 | 0 | R.Cobl | b | | | 6 | 6 | 73 | 12.2 | 28 | 0 |
| R.Woods | | 7 | 6 | 69 | 11.5 | 3 | 2 | 0 | A.Jone | es | | | 7 | 6 | 20 | 3.3 | 11 | 0 |
| A.Hooper | | 4 | 4 | 36 | 9.0 | 1 | 6 | 2 | A.Laza | rd | | | 11 | 5 | 57 | 11.4 | 23 | 0 |
| D.Henry | | 2 | 2 | 45 | 22.5 | 4 | 2 | 0 | C.Wat | son | | | 6 | 4 | 48 | 12.0 | 18 | 2 |
| N.Westbrook-Ikhine | | 2 | 2 | 28 | 14.0 | 1 | 9 | 0 | R.Tony | yan | | | 4 | 2 | 19 | 9.5 | 10 | 0 |
| C.Okonkwo | | 2 | 1 | 31 | 31.0 | 3 | 1 | 0 | A.Dillo | n | | | 1 | 1 | 10 | 10.0 | 10 | 0 |
| D.Hilliard | | 1 | 1 | 14 | 14.0 | 1 | 4 | 1 | S.Wat | kins | | | 2 | 0 | 0 | 0.0 | 0 | 0 |
| G.Swaim | | 1 | 1 | 3 | 3.0 | | 3 | 0 | | | | | | | | | | |
| Total | | 27 | 24 | 337 | 14.0 | 5 | 1 | 3 | Total | | | | 37 | 24 | 227 | 9.5 | 28 | 2 |
| INTERCEPTIONS | | | NO | YDS | AVG | L | G | TD | INTER | RCEPT | TIONS | | | NO | YDS | AVG | LG | TD |
| | | | | | | | | | R.Dou | glas | | | | 1 | 22 | 22.0 | 22 | 0 |
| Total | | | 0 | 0 | 0 | | 0 | 0 | Total | | | | | 1 | 22 | 22.0 | 22 | 0 |
| PUNTING | NO | YDS | AVG | NET | тв | IN2 | 0 | LG | PUNT | ING | | NO | YDS | AVG | NET | тв | IN20 | LG |
| R.Stonehouse | 3 | 152 | 50.7 | 36.7 | 0 | | 1 | 59 | P.O'Do | onnell | | 4 | 189 | 47.3 | 44.3 | 0 | 1 | 55 |
| Total | 3 | 152 | 50.7 | 36.7 | 0 | | 1 | 59 | Total | | | 4 | 189 | 47.3 | 44.3 | 0 | 1 | 55 |
| PUNT RETURNS | | NO | YDS | AVG | FC | L | G | TD | PUNT | RETU | JRNS | | NO | YDS | AVG | FC | LG | TD |
| C.Board | | 2 | 12 | 6.0 | 0 | | 9 | 0 | K.Nixo | n | | | 2 | 37 | 18.5 | 0 | 24 | 0 |
| [DOWNED] | | 2 | 0 | 0.0 | 0 | | 0 | 0 | R.Cobl | b | | | 1 | 5 | 5.0 | 0 | 5 | 0 |
| Total | | 2 | 12 | 6.0 | 0 | | 9 | 0 | Total | | | | 3 | 42 | 14.0 | 0 | 24 | 0 |
| KICKOFF RETURNS | | NO | YDS | AVG | FC | L | G | TD | кіско | OFF R | ETURNS | | NO | YDS | AVG | FC | LG | TD |
| H.Haskins | | 4 | 80 | 20.0 | 0 | 2 | | 0 | K.Nixo | n | | | 5 | 108 | 21.6 | 0 | 32 | 0 |
| Total | | 4 | 80 | 20.0 | 0 | 2 | 7 | 0 | Total | | | | 5 | 108 | 21.6 | 0 | 32 | 0 |
| Tennessee 1 | litans | | | | | | _ | | | | | | | | | | | |
| FUMBLES | | | | FUM | | | OWN | N-REC | | TD | FORCED | OPP | -REC | YDS | TD | OUT- | | |
| J.Kalu | | | | C | | 0 | | 0 | 0 | 0 | 1 | | 0 | 0 | 0 | | 0 | |
| Total | | | | C |) | 0 | | 0 | 0 | 0 | 1 | | 0 | 0 | 0 | | 0 | |
| Green Bay P FUMBLES | Packers | | | FUM | LOS | т | own | N-REC | YDS | TD | FORCED | OPF | -REC | YDS | TD | OUT- | BDS | |
| A.Jones | | | | 1 | | 0 | - | 0 | 0 | 0 | 0 | | 0 | 0 | 0 | | 0 | |
| R.Cobb | | | | (| | 0 | | 1 | 0 | 0 | 0 | | 0 | 0 | 0 | | 0 | |
| Total | | | | 1 | | 0 | | 1 | 0 | 0 | 0 | | 0 | 0 | 0 | | 0 | |
| iotai | | | | | | • | | 1 | 0 | 0 | 0 | | U | 0 | 0 | | U | |

Final Team Statistics

| Final Team St | atistics | |
|---|-------------------|-----------------|
| | Visitor Titans | Home Packers |
| TOTAL FIRST DOWNS | 21 | 15 |
| By Rushing | 5 | 4 |
| By Passing | 15 | - 11 |
| By Penalty | 1 | 0 |
| THIRD DOWN EFFICIENCY | 7-13-53.8% | 7-14-50.0% |
| FOURTH DOWN EFFICIENCY | 1-2-50.0% | 0-2-0.0% |
| TOTAL NET YARDS | 408 | 271 |
| Total Offensive Plays (inc. times thrown passing) | 64 | 59 |
| Average gain per offensive play | 6.4 | 4.6 |
| NET YARDS RUSHING | 88 | 4.0 |
| Total Rushing Plays | 32 | 19 |
| Average gain per rushing play | 2.8 | 2.9 |
| | 2.0 | 2.9 |
| Tackles for a loss-number and yards NET YARDS PASSING | 2-3 | 4-0 215 |
| | 320 | 1-12 |
| Times thrown - yards lost attempting to pass | 3-17 337 | 227 |
| Gross yards passing PASS ATTEMPTS-COMPLETIONS-HAD INTERCEPTED | 29-24-1 | 39-24-0 |
| | | |
| Avg gain per pass play (inc.# thrown passing) KICKOFFS Number-In End Zone-Touchbacks | 10.0 5-1-0 | 5.4 4-1-0 |
| | 3-50.7 | 4-1-0 |
| PUNTS Number and Average | 3-50.7 | |
| Had Blocked | - | 0 |
| FGs - PATs Had Blocked | 0-0 | 0-1 |
| Net Punting Average | 36.7 | 44.3 |
| TOTAL RETURN YARDAGE (Not Including Kickoffs) | 12 | 64 |
| No. and Yards Punt Returns | 2-12 | 3-42 |
| No. and Yards Kickoff Returns | 4-80 | 5-108 |
| No. and Yards Interception Returns | 0-0 | 1-22 |
| PENALTIES Number and Yards | 2-20 | 5-40 |
| FUMBLES Number and Lost | 0-0 | 1-0 |
| TOUCHDOWNS | 4 | 2 |
| Rushing | 1 | 0 |
| Passing | 3 | 2 |
| EXTRA POINTS Made-Attempts | 3-4 | 1-2 |
| Kicking Made-Attempts | 3-4 | 0-1 |
| Passing Made-Attempts | 0-0 | 1-1 |
| FIELD GOALS Made-Attempts | 0-0 | 1-1 |
| RED ZONE EFFICIENCY | 4-6-67% | 2-3-67% |
| GOAL TO GO EFFICIENCY | 2-3-67% | 1-1-100% |
| SAFETIES | 0 | 0 |
| FINAL SCORE | 27 | 17 |
| TIME OF POSSESSION | 32:28 | 27:32 |
| | | |

Ball Possession And Drive Chart

| nessee | |
|--------|--|
| | |

| # | Time Recd | Time Lost | | How Ball Obtained | Drive Began | # Play | Yds Gain | Yds Pen | Net Yds | 1st Down | Last Scrm | How Given Up |
|----|--------------|--------------|------|----------------------|----------------|-----------|-------------|------------|------------|-------------|---------------|-----------------|
| 1 | 15:00 | 10:31 | 4:29 | Kickoff | TEN 17 | 8 | 83 | 0 | 83 | 4 | * GB 14 | Touchdown |
| 2 | 9:02 | 7:01 | 2:01 | | TEN 39 | 3 | -3 | 0 | -3 | 0 | TEN 36 | Punt |
| 3 | 15:00 | 4:54 | | Kickoff | TEN 33 | 18 | 55 | 6 | 61 | 5 | * GB 4 | Downs |
| 4 | 3:21 | 0:32 | 2:49 | Punt | GB 41 | 9 | 36 | 5 | 41 | 4 | * GB 4 | Touchdown |
| 5 | 8:25 | 5:17 | 3:08 | Kickoff | TEN 9 | 6 | 91 | 0 | 91 | 3 | * GB 3 | Touchdown |
| 6 | 2:04 | 14:55 | 2:09 | Kickoff | TEN 37 | 5 | 63 | 0 | 63 | 3 | * GB 16 | Touchdown |
| 7 | 13:45 | 10:44 | 3:01 | Punt | TEN 37 | 5 | 29 | 0 | 29 | 1 | GB 34 | Interception |
| 8 | 9:13 | 6:59 | 2:14 | Punt | TEN 13 | 3 | 9 | 0 | 9 | 0 | TEN 22 | Punt |
| 9 | 5:21 | 4:54 | 0:27 | Downs | TEN 38 | 3 | -3 | 0 | -3 | 0 | TEN 35 | Punt |
| 10 | 2:04 | 0:00 | 2:04 | Downs | TEN 44 | 4 | 48 | 0 | 48 | 1 | * GB 7 | End of Game |

(326) Average TEN 33

| # | Time Recd | Time Lost | | How Ball Obtained | Drive Began | # Play | Yds Gain | Yds Pen | Net Yds | 1st Down | Last Scrm | How Given Up |
|----|--------------|--------------|------|----------------------|----------------|-----------|-------------|------------|------------|-------------|--------------|-----------------|
| 1 | 10:31 | 9:02 | 1:29 | Kickoff | GB 12 | 3 | 4 | 0 | 4 | 0 | GB 16 | Punt |
| 2 | 7:01 | 0:00 | 7:01 | Punt | GB 22 | 11 | 78 | 0 | 78 | 5 | * TEN 14 | Touchdown |
| 3 | 4:54 | 3:21 | 1:33 | Downs | GB 6 | 3 | 4 | -9 | -5 | 0 | GB 1 | Punt |
| 4 | 0:32 | 0:00 | 0:32 | Kickoff | GB 22 | 3 | 13 | 0 | 13 | 1 | GB 35 | End of Half |
| 5 | 15:00 | 8:25 | 6:35 | Kickoff | GB 28 | 13 | 51 | 0 | 51 | 4 | * TEN 21 | Field Goal |
| 6 | 5:17 | 2:04 | 3:13 | Kickoff | GB 31 | 7 | 69 | 0 | 69 | 3 | * TEN 8 | Touchdown |
| 7 | 14:55 | 13:45 | 1:10 | Kickoff | GB 23 | 3 | 3 | 0 | 3 | 0 | GB 26 | Punt |
| 8 | 10:44 | 9:13 | 1:31 | Interception | GB 34 | 3 | 8 | -10 | -2 | 0 | GB 32 | Punt |
| 9 | 6:59 | 5:21 | 1:38 | Punt | TEN 44 | 4 | 7 | 0 | 7 | 0 | TEN 37 | Downs |
| 10 | 4:54 | 2:04 | 2:50 | Punt | GB 19 | 10 | 37 | 0 | 37 | 2 | TEN 44 | Downs |

(253) Average GB 25

* inside opponent's 20 Time of Possession by Quarter 1st 2nd 3rd 4th от Total Visitor Tennessee Titans 6:30 12:55 5:12 7:51 32:28 Home Green Bay Packers 8:30 2:05 9:48 7:09 27:32 Kickoff Drive No.-Start Average Titans: 4 - TEN 24 Packers: 5 - GB 23

Final Defensive Statistics

| Tennessee Titans | | | Re | egular | Defens | ive Pl | ays | | | | | s | pecial | Team | s | | | Misc | | |
|------------------|-----|-----|------|--------|--------|--------|-----|----|----|----|----|-----|--------|------|----|----|-----|------|----|----|
| | TKL | AST | сомв | SK | / YDS | TFL | Q | IN | PD | FF | FR | TKL | AST | FF | FR | BL | TKL | AST | FF | FR |
| D.Long | 6 | 3 | 9 | 0 | 0 | 3 | 0 | 0 | 0 | 0 | 0 | 0 | 0 | 0 | 0 | 0 | 0 | 0 | 0 | 0 |
| J.Kalu | 6 | 0 | 6 | 0 | 0 | 0 | 0 | 0 | 1 | 1 | 0 | 1 | 0 | 0 | 0 | 0 | 0 | 0 | 0 | 0 |
| K.Byard | 6 | 0 | 6 | 0 | 0 | 0 | 0 | 0 | 0 | 0 | 0 | 0 | 0 | 0 | 0 | 0 | 0 | 0 | 0 | 0 |
| R.McCreary | 3 | 2 | 5 | 0 | 0 | 0 | 0 | 0 | 0 | 0 | 0 | 0 | 0 | 0 | 0 | 0 | 0 | 0 | 0 | 0 |
| K.Fulton | 3 | 1 | 4 | 0 | 0 | 0 | 0 | 0 | 0 | 0 | 0 | 0 | 0 | 0 | 0 | 0 | 0 | 0 | 0 | 0 |
| J.Simmons | 1 | 3 | 4 | 1 | 12 | 1 | 1 | 0 | 0 | 0 | 0 | 0 | 0 | 0 | 0 | 0 | 0 | 0 | 0 | 0 |
| D.Cole | 2 | 1 | 3 | 0 | 0 | 0 | 0 | 0 | 0 | 0 | 0 | 2 | 1 | 0 | 0 | 0 | 0 | 0 | 0 | 0 |
| M.Rice | 1 | 2 | 3 | 0 | 0 | 0 | 0 | 0 | 0 | 0 | 0 | 0 | 0 | 0 | 0 | 0 | 0 | 0 | 0 | 0 |
| K.Strong | 1 | 2 | 3 | 0 | 0 | 0 | 0 | 0 | 0 | 0 | 0 | 0 | 0 | 0 | 0 | 0 | 0 | 0 | 0 | 0 |
| S.Okuayinonu | 0 | 3 | 3 | 0 | 0 | 0 | 0 | 0 | 0 | 0 | 0 | 0 | 0 | 0 | 0 | 0 | 0 | 0 | 0 | 0 |
| A.Adams | 1 | 1 | 2 | 0 | 0 | 0 | 0 | 0 | 0 | 0 | 0 | 0 | 0 | 0 | 0 | 0 | 0 | 0 | 0 | 0 |
| D.Walker | 1 | 0 | 1 | 0 | 0 | 0 | 1 | 0 | 0 | 0 | 0 | 0 | 0 | 0 | 0 | 0 | 0 | 0 | 0 | 0 |
| T.Avery | 1 | 0 | 1 | 0 | 0 | 1 | 0 | 0 | 2 | 0 | 0 | 0 | 0 | 0 | 0 | 0 | 0 | 0 | 0 | 0 |
| T.Tart | 1 | 0 | 1 | 0 | 0 | 0 | 0 | 0 | 0 | 0 | 0 | 0 | 0 | 0 | 0 | 0 | 0 | 0 | 0 | 0 |
| T.Mitchell | 1 | 0 | 1 | 0 | 0 | 0 | 0 | 0 | 0 | 0 | 0 | 0 | 0 | 0 | 0 | 0 | 0 | 0 | 0 | 0 |
| J.Schobert | 1 | 0 | 1 | 0 | 0 | 0 | 0 | 0 | 0 | 0 | 0 | 0 | 0 | 0 | 0 | 0 | 0 | 0 | 0 | 0 |
| M.Edwards | 1 | 0 | 1 | 0 | 0 | 0 | 0 | 0 | 0 | 0 | 0 | 0 | 0 | 0 | 0 | 0 | 0 | 0 | 0 | 0 |
| D.Autry | 0 | 0 | 0 | 0 | 0 | 0 | 1 | 0 | 0 | 0 | 0 | 0 | 0 | 0 | 0 | 1 | 0 | 0 | 0 | 0 |
| D.Harris | 0 | 0 | 0 | 0 | 0 | 0 | 0 | 0 | 0 | 0 | 0 | 1 | 0 | 0 | 0 | 0 | 0 | 0 | 0 | 0 |
| J.Jones | 0 | 0 | 0 | 0 | 0 | 0 | 0 | 0 | 0 | 0 | 0 | 1 | 0 | 0 | 0 | 0 | 0 | 0 | 0 | 0 |
| J.Lambo | 0 | 0 | 0 | 0 | 0 | 0 | 0 | 0 | 0 | 0 | 0 | 1 | 0 | 0 | 0 | 0 | 0 | 0 | 0 | 0 |
| R.Stonehouse | 0 | 0 | 0 | 0 | 0 | 0 | 0 | 0 | 0 | 0 | 0 | 1 | 0 | 0 | 0 | 0 | 0 | 0 | 0 | 0 |
| D.Hilliard | 0 | 0 | 0 | 0 | 0 | 0 | 0 | 0 | 0 | 0 | 0 | 0 | 1 | 0 | 0 | 0 | 0 | 0 | 0 | 0 |
| R.Tannehill | 0 | 0 | 0 | 0 | 0 | 0 | 0 | 0 | 0 | 0 | 0 | 0 | 0 | 0 | 0 | 0 | 1 | 0 | 0 | 0 |
| Total | 36 | 18 | 54 | 1 | 12 | 5 | 3 | 0 | 3 | 1 | 0 | 7 | 2 | 0 | 0 | 1 | 1 | 0 | 0 | 0 |

TKL = Tackle AST = Assist COMB = Combined QH=QB Hit IN = Interception PD = Pass Defense FF = Forced Fumble FR = Fumble Recovery

Final Defensive Statistics

| Green Bay Packers | | | R | egular | Defensi | ive Pla | ays | | | | | s | pecial 1 | Team | s | | | Misc | | |
|-------------------|-----|-----|------|--------|---------|---------|-----|----|----|----|----|-----|----------|------|----|----|-----|------|----|----|
| | TKL | AST | СОМВ | SK | / YDS | TFL | QН | IN | PD | FF | FR | TKL | AST | FF | FR | BL | TKL | AST | FF | FR |
| K.Barnes | 6 | 6 | 12 | 1 | 0 | 0 | 1 | 0 | 0 | 0 | 0 | 0 | 0 | 0 | 0 | 0 | 0 | 0 | 0 | 0 |
| Q.Walker | 7 | 4 | 11 | 0.5 | 4.5 | 1 | 1 | 0 | 0 | 0 | 0 | 1 | 0 | 0 | 0 | 0 | 0 | 0 | 0 | 0 |
| A.Amos | 5 | 4 | 9 | 0 | 0 | 0 | 0 | 0 | 0 | 0 | 0 | 1 | 0 | 0 | 0 | 0 | 0 | 0 | 0 | 0 |
| P.Smith | 2 | 3 | 5 | 1.5 | 12.5 | 1 | 2 | 0 | 0 | 0 | 0 | 0 | 0 | 0 | 0 | 0 | 0 | 0 | 0 | 0 |
| R.Douglas | 4 | 0 | 4 | 0 | 0 | 1 | 0 | 1 | 1 | 0 | 0 | 1 | 0 | 0 | 0 | 0 | 0 | 0 | 0 | 0 |
| J.Reed | 3 | 1 | 4 | 0 | 0 | 0 | 0 | 0 | 0 | 0 | 0 | 0 | 0 | 0 | 0 | 0 | 0 | 0 | 0 | 0 |
| D.Lowry | 2 | 2 | 4 | 0 | 0 | 0 | 1 | 0 | 0 | 0 | 0 | 0 | 0 | 0 | 0 | 0 | 0 | 0 | 0 | 0 |
| J.Alexander | 2 | 2 | 4 | 0 | 0 | 0 | 0 | 0 | 0 | 0 | 0 | 0 | 0 | 0 | 0 | 0 | 0 | 0 | 0 | 0 |
| R.Ford | 3 | 0 | 3 | 0 | 0 | 0 | 0 | 0 | 0 | 0 | 0 | 1 | 0 | 0 | 0 | 0 | 0 | 0 | 0 | 0 |
| K.Clark | 2 | 1 | 3 | 0 | 0 | 0 | 0 | 0 | 0 | 0 | 0 | 0 | 0 | 0 | 0 | 0 | 0 | 0 | 0 | 0 |
| T.Slaton | 2 | 0 | 2 | 0 | 0 | 0 | 0 | 0 | 0 | 0 | 0 | 0 | 0 | 0 | 0 | 0 | 0 | 0 | 0 | 0 |
| D.Savage | 2 | 0 | 2 | 0 | 0 | 0 | 0 | 0 | 0 | 0 | 0 | 0 | 0 | 0 | 0 | 0 | 0 | 0 | 0 | 0 |
| J.Garvin | 0 | 2 | 2 | 0 | 0 | 0 | 0 | 0 | 0 | 0 | 0 | 0 | 0 | 0 | 0 | 0 | 0 | 0 | 0 | 0 |
| I.McDuffie | 1 | 0 | 1 | 0 | 0 | 0 | 0 | 0 | 0 | 0 | 0 | 0 | 1 | 0 | 0 | 0 | 0 | 0 | 0 | 0 |
| K.Nixon | 1 | 0 | 1 | 0 | 0 | 0 | 0 | 0 | 0 | 0 | 0 | 0 | 0 | 0 | 0 | 0 | 0 | 0 | 0 | 0 |
| D.Wyatt | 0 | 1 | 1 | 0 | 0 | 0 | 0 | 0 | 0 | 0 | 0 | 0 | 0 | 0 | 0 | 0 | 0 | 0 | 0 | 0 |
| L.Hamilton | 0 | 1 | 1 | 0 | 0 | 0 | 0 | 0 | 0 | 0 | 0 | 0 | 0 | 0 | 0 | 0 | 0 | 0 | 0 | 0 |
| K.Enagbare | 0 | 1 | 1 | 0 | 0 | 0 | 0 | 0 | 0 | 0 | 0 | 0 | 0 | 0 | 0 | 0 | 0 | 0 | 0 | 0 |
| T.Carpenter | 0 | 0 | 0 | 0 | 0 | 0 | 0 | 0 | 0 | 0 | 0 | 0 | 1 | 0 | 0 | 0 | 0 | 0 | 0 | 0 |
| D.Leavitt | 0 | 0 | 0 | 0 | 0 | 0 | 0 | 0 | 0 | 0 | 0 | 0 | 1 | 0 | 0 | 0 | 0 | 0 | 0 | 0 |
| J.Abram | 0 | 0 | 0 | 0 | 0 | 0 | 0 | 0 | 0 | 0 | 0 | 0 | 1 | 0 | 0 | 0 | 0 | 0 | 0 | 0 |
| E.Wilson | 0 | 0 | 0 | 0 | 0 | 0 | 0 | 0 | 0 | 0 | 0 | 0 | 1 | 0 | 0 | 0 | 0 | 0 | 0 | 0 |
| R.Cobb | 0 | 0 | 0 | 0 | 0 | 0 | 0 | 0 | 0 | 0 | 0 | 0 | 0 | 0 | 0 | 0 | 0 | 0 | 0 | 1 |
| Total | 42 | 28 | 70 | 3 | 17 | 3 | 5 | 1 | 1 | 0 | 0 | 4 | 5 | 0 | 0 | 0 | 0 | 0 | 0 | 1 |

First Half Summary

| | | | | iist nan Summa | i y | | |
|-------------|-------------|-------------|-----------------------------|--------------------------------------|--------------------|--------------|---------|
| | | P | ERIOD SCORES | | TIME OF POSSESSION | | |
| Titans | | | 7 7 = 14 | Titans | 19:25 | | |
| Packers | | | 6 0 = 6 | Packers | 10:35 | | |
| | | | | | | | |
| Team | Qtr | Time | Play Description (Extra l | Point) (Drive Info) | | Visitor | Home |
| Titans | 1 | 10:31 | D.Hilliard 14 yd. pass from | R.Tannehill (J.Lambo kick) (8-83, 4: | 29) | 7 | 0 |
| Packers | 1 | 0:00 | C.Watson 14 yd. pass from | A.Rodgers (kick blocked) (11-78, 7: | 01) | 7 | 6 |
| Titans | 2 | 0:32 | D.Henry 4 yd. run (J.Lambo | kick) (9-41, 2:49) | | 14 | 6 |
| | | | | | Tennessee Titans | Green Bay Pa | ackers |
| TOTAL FIR | ST DOWN | IS | | | 13 | | 6 |
| First D | Downs Rus | hing-Pas | sing-by Penalty | | 5 - 7 - 1 | 2 | - 4 - 0 |
| THIRD DO | NN EFFIC | IENCY | | | 6-9-66.7% | 2-4- | 50.0% |
| TOTAL NE | T YARDS | | | | 171 | | 96 |
| Total | Offensive I | Plays | | | 38 | | 20 |
| NET YARD | S RUSHIN | IG | | | 52 | | 22 |
| NET YARD | S PASSIN | G | | | 119 | | 74 |
| Gross | Yards Pa | ssing | | | 128 | | 74 |
| Times | thrown-ya | ards lost a | ttempting to pass | | 1-9 | | 0-0 |
| Pass Atten | npts-Com | pletions- | Had Intercepted | | 19 - 15 - 0 | 11 | - 8 - 0 |
| Punts-Num | ber and A | verage | | | 1 - 47.0 | 2 | - 44.0 |
| Penalties-N | lumber ar | nd Yards | | | 1 - 10 | | 4 - 30 |
| Fumbles-N | umber an | d Lost | | | 0 - 0 | | 1 - 0 |
| Red Zone B | Efficiency | | | | 2-3-67% | 1-1- | 100% |

TEN 37

GB 16

Average Drive Start

| | Te | ennesse | e Tita | ns | | | | | | | | | | | Gre | en Bay | / Packe | ers | | | | | |
|------------------|-----|---------|--------|-------|--------|------|-------|------|-----|----|---------|------|-------|-----|-------|--------|---------|-----|-----|-----|------|----|-------|
| RUSHING | | | ATT | YDS | AVG | 1 | LG | ٦ | TD | R | USHI | NG | | | | | ATT | YE | os | AVG | 3 | LG | TD |
| D.Henry | | | 17 | 48 | 2.8 | 3 | 9 | | 1 | A. | .Jones | ; | | | | | 6 | | 20 | 3. | 3 | 9 | 0 |
| D.Hilliard | | | 1 | 4 | 4.0 |) | 4 | | 0 | A. | .Dillor | | | | | | 3 | | 2 | 0. | 7 | 3 | 0 |
| Total | | | 18 | 52 | 2.9 | Ð | 9 | | 1 | Т | otal | | | | | | 9 | : | 22 | 2. | 4 | 9 | 0 |
| PASSING | ATT | СМР | YDS | SK/YD | TD | LG | IN | I | RT | P | ASSI | NG | | | ATT | СМР | YDS | SK/ | YD | TD | LG | IN | RT |
| R.Tannehill | 18 | 14 | 127 | 1/9 | 1 | 43 | 0 | 114 | .6 | A. | .Rodg | ers | | | 11 | 8 | 74 | | 0/0 | 1 | 24 | 0 | 121.0 |
| D.Henry | 1 | 1 | 1 | 0/0 | 0 | 1 | 0 | 79 | 9.2 | | | | | | | | | | | | | | |
| Total | 19 | 15 | 128 | 1/9 | 1 | 43 | 0 | 112 | .3 | Т | otal | | | | 11 | 8 | 74 | | 0/0 | 1 | 24 | 0 | 121.0 |
| PASS RECEIVING | | TAR | REC | YDS | AVG | 1 | LG | ٦ | TD | P | ASS I | RECE | IVING | 3 | | TAR | REC | YE | os | AVG | 3 | LG | TD |
| T.Burks | | 6 | 6 | 60 | 10.0 |) | 43 | | 0 | A. | .Jones | ; | | | | 4 | 3 | | 14 | 4. | 7 | 11 | 0 |
| R.Woods | | 5 | 4 | 31 | 7.8 | 3 | 9 | | 0 | R. | .Cobb | | | | | 1 | 1 | : | 24 | 24. | 0 | 24 | 0 |
| A.Hooper | | 2 | 2 | 17 | 8.5 | 5 | 9 | | 0 | C. | .Wats | on | | | | 1 | 1 | | 14 | 14. | 0 | 14 | 1 |
| D.Hilliard | | 1 | 1 | 14 | 14.0 |) | 14 | | 1 | R. | .Tony | an | | | | 2 | 1 | | 10 | 10. | 0 | 10 | 0 |
| D.Henry | | 1 | 1 | 3 | 3.0 |) | 3 | | 0 | A. | .Dillor | | | | | 1 | 1 | | 10 | 10. | 0 | 10 | 0 |
| G.Swaim | | 1 | 1 | 3 | 3.0 |) | 3 | | 0 | A. | Lazar | d | | | | 1 | 1 | | 2 | 2. | 0 | 2 | 0 |
| C.Okonkwo | | 1 | 0 | 0 | 0.0 |) | 0 | | 0 | | | | | | | | | | | | | | |
| Total | | 17 | 15 | 128 | 8.5 | 5 | 43 | | 1 | Т | otal | | | | | 10 | 8 | | 74 | 9. | 3 | 24 | 1 |
| Tennessee Titans | | | | Regu | lar De | efen | sive | Play | /S | | | | | Sp | ecial | Teams | | | | N | lisc | | |
| | тк | L AST | cor | ив з | 5К / | YDS | 5 TFL | | 2 I | IN | PD | FF | FR | TKL | AS | r ff | FR | BL | тк | LA | ST | FF | FR |
| D.Long | | 4 | 2 | 6 | 0 | (|) | 3 | 0 | 0 | 0 | 0 | 0 | 0 | | 0 0 |) () | 0 | | 0 | 0 | 0 | 0 |
| K.Byard | | 4 (| D | 4 | 0 | (|) | 0 | 0 | 0 | 0 | 0 | 0 | 0 | | 0 0 | 0 (| 0 | ĺ | 0 | 0 | 0 | 0 |
| M.Rice | | 1 | 2 | 3 | 0 | (|) | 0 | 0 | 0 | 0 | 0 | 0 | 0 | | 0 0 | 0 | 0 | İ | 0 | 0 | 0 | 0 |
| K.Fulton | | 1 | 1 | 2 | 0 | (|) | 0 | 0 | 0 | 0 | 0 | 0 | j o | | 0 0 | 0 | 0 | ĺ | 0 | 0 | 0 | 0 |
| Total | t | LO ! | 5 | 15 | 0 | C |) | 3 | 0 | 0 | 0 | 0 | 0 | 0 | | 0 0 | 0 | 0 | | 0 | 0 | 0 | 0 |

First Half Summary

| Green Bay Packers | | | R | egular | Defensi | ive Pla | ays | | | | - | s | pecial · | Team | IS | | | Misc | | |
|-------------------|-----|-----|------|--------|---------|---------|-----|----|----|----|----|-----|----------|------|----|----|-----|------|----|----|
| | TKL | AST | COMB | SK | / YDS | TFL | QH | IN | PD | FF | FR | TKL | AST | FF | FR | BL | TKL | AST | FF | FR |
| Q.Walker | 6 | 2 | 8 | 0.5 | 4.5 | 1 | 1 | 0 | 0 | 0 | 0 | 0 | 0 | 0 | 0 | 0 | 0 | 0 | 0 | 0 |
| A.Amos | 3 | 4 | 7 | 0 | 0 | 0 | 0 | 0 | 0 | 0 | 0 | 0 | 0 | 0 | 0 | 0 | 0 | 0 | 0 | 0 |
| K.Barnes | 3 | 4 | 7 | 0 | 0 | 0 | 0 | 0 | 0 | 0 | 0 | 0 | 0 | 0 | 0 | 0 | 0 | 0 | 0 | 0 |
| J.Reed | 3 | 0 | 3 | 0 | 0 | 0 | 0 | 0 | 0 | 0 | 0 | 0 | 0 | 0 | 0 | 0 | 0 | 0 | 0 | 0 |
| Total | 15 | 10 | 25 | 0.5 | 4.5 | 1 | 1 | 0 | 0 | 0 | 0 | 0 | 0 | 0 | 0 | 0 | 0 | 0 | 0 | 0 |

| | Tennessee Titans vs Green Bay Packers at Lambeau Field | |
|-----------------------------------|--|--------------|
| Play By Play | First Quarter | 1/17/2022 |
| GB wins the coin toss | s and elects to defer. TEN elects to Receive, and GB elects to defend the north goal. | |
| M.Crosby kicks 56 ya | ards from GB 35 to TEN 9. H.Haskins to TEN 37 for 28 yards (R.Douglas, I.McDuffie). | |
| PENALTY on TEN-J. | Jones, Offensive Holding, 10 yards, enforced at TEN 27. | |
| Tennessee Titans at | 15:00, (1st play from scrimmage 14:53) | |
| 1-10-TEN 17 | (14:53) (Shotgun) R.Tannehill pass incomplete short middle to C.Okonkwo. | |
| 2-10-TEN 17 | (14:49) D.Henry right tackle to TEN 20 for 3 yards (J.Reed). | |
| 3-7-TEN 20 | (14:05) (Shotgun) R.Tannehill pass deep middle to T.Burks to GB 37 for 43 yards (K.Nixon). | P1 |
| 1-10-GB 37 | (13:25) D.Henry left guard to GB 28 for 9 yards (A.Amos, K.Barnes). | |
| 2-1-GB 28 | (12:45) R.Tannehill pass short left to D.Henry to GB 25 for 3 yards (A.Amos). | P2 |
| 1-10-GB 25 | (12:00) D.Henry right end to GB 22 for 3 yards (R.Douglas). | |
| 2-7-GB 22 | (11:21) (Shotgun) R.Tannehill pass short left to A.Hooper to GB 14 for 8 yards (I.McDuffie, J.Alexander). | P3 |
| 1-10-GB 14 | (10:36) (Shotgun) R.Tannehill pass short left to D.Hilliard for 14 yards, TOUCHDOWN. | P4 |
| | J.Lambo extra point is GOOD, Center-M.Cox, Holder-R.Stonehouse. | |
| | TEN 7 GB 0, 8 plays, 83 yards, 4:29 drive, 4:29 elapsed | |
| J.Lambo kicks 61 yar | rds from TEN 35 to GB 4. K.Nixon to GB 22 for 18 yards (D.Harris). | |
| PENALTY on GB-J.A | bram, Offensive Holding, 10 yards, enforced at GB 22. | |
| - | at 10:31, (1st play from scrimmage 10:27) | |
| 1-10-GB 12 | (10:27) A.Jones up the middle to GB 11 for -1 yards (D.Long). | |
| 2-11-GB 11 | (9:51) (Shotgun) A Jones left end ran ob at GB 16 for 5 yards (M.Rice). | |
| 3-6-GB 16 | (9:14) (Shotgun) A.Rodgers pass incomplete short right to R.Tonyan. | |
| 4-6-GB 16 | (9:11) P.O'Donnell punts 48 yards to TEN 36, Center-J.Coco. C.Board to TEN 39 for 3 yards (R.Ford). | |
| Tennessee Titans at | | |
| 1-10-TEN 39 | (9:02) D.Henry right guard to TEN 41 for 2 yards (D.Lowry, K.Barnes). | |
| 2-8-TEN 41 | (8:22) R. Tannehill sacked at TEN 32 for -9 yards (sack split by P.Smith and Q.Walker). | |
| 3-17-TEN 32 | (7:40) (Shotgun) D.Hilliard up the middle to TEN 36 for 4 yards (J.Reed). | |
| 4-13-TEN 36 | (7:10) R.Stonehouse punts 47 yards to GB 17, Center-M.Cox. R.Cobb to GB 22 for 5 yards (J.Jones). | |
| Green Bay Packers | | |
| 1-10-GB 22 | (7:01) (Shotgun) A Jones up the middle to GB 31 for 9 yards (K.Byard). | |
| 2-1-GB 31 | (6:17) (Shotgun) A.Jones up the middle to GB 35 for 4 yards (T.Tart, M.Rice). | R1 |
| <u>1-10-GB 35</u> | (5:33) (Shotgun) A.Rodgers pass short left to A.Jones to GB 36 for 1 yard (M.Rice; K.Fulton). | 100 |
| 2-9-GB 36 | (4:51) A.Rodgers pass deep right to R.Cobb to TEN 40 for 24 yards (K.Byard). | P2 |
| <u>1-10-TEN 40</u> 2-12-TEN 42 | (4:02) A.Dillon left tackle to TEN 42 for -2 yards (D.Long, K.Strong). (3:23) (Shotgun) A.Rodgers pass short left to A.Dillon to TEN 32 for 10 yards (D.Long). | |
| 3-2-TEN 32 | (3.22) (Shotgun) A Jones right end to TEN 28 for 4 yards (J.Kalu). FUMBLES (J.Kalu), touched at TEN 25, recovered by GB-R.Cobb at TEN 2 | 25. R3 |
| 1-10-TEN 25 | (2:42) (Shotgun) A.Johes right end to TEN 20 for 4 yards (J.Karu), FOMBLES (J.Karu), fourned at TEN 23, recovered by OB-ACCOD at TEN 2 (1:47) (Shotgun) A.Rodgers pass short right to R.Tonyan to TEN 15 for 10 yards (K.Byard). | 25. K5 P4 |
| 1-10-TEN 15 | (1.59) (Shotgun) A.Rodgers pass short right to A.Lazard to TEN 13 for 2 yards (R.Byard). | 14 |
| 2-8-TEN 13 | (.20) A.Jones up the middle to TEN 14 for -1 yards (D.Long). | |
| 3-9-TEN 14 | (25) (About a grade of the order of the orde | P5 |
| 5712.11 | Penalty on TEN, Defensive Too Many Men on Field, declined. | 10 |
| | M.Crosby extra point is Blocked (D.Autry), Center-J.Coco, Holder-P.O'Donnell. DEFENSIVE TWO-POINT ATTEMPT. D.Cole recovered the blocked kick. ATTEMPT FAILS. | e |
| | TEN 7 GB 6, 11 plays, 78 yards, 7:01 drive, 15:00 elapsed | 7 |
| END OF QUARTER | | |
| | Score Poss R P X T 3 Down 4 Down | |
| Tennessee Titans | 7 6:30 0 4 0 4 1/2 0/0 6 8:30 2 3 0 5 2/3 0/0 | |
| Green Bay Packers | 0 0:30 2 3 0 3 2/3 0/0 | |

| | Tennessee Litans vs Green Bay Packers at Lambeau Field | |
|-------------------------------------|--|------------|
| Play By Play Tennessee Titans co | Second Quarter | 11/17/2022 |
| M.Crosby kicks 59 | yards from GB 35 to TEN 6. H.Haskins to TEN 33 for 27 yards (T.Carpenter; D.Leavitt). | |
| Tennessee Titans a | at 15:00, (1st play from scrimmage 14:54) | |
| 1-10-TEN 33 | (14:54) D.Henry right tackle to TEN 35 for 2 yards (K.Barnes, D.Wyatt). | |
| 2-8-TEN 35 | (14:12) (Shotgun) R.Tannehill pass short middle to N.Westbrook-Ikhine to TEN 42 for 7 yards (D.Savage). | |
| | PENALTY on GB-D.Savage, Defensive Pass Interference, 6 yards, enforced at TEN 35 - No Play. | X5 |
| 1-10-TEN 41 | (13:53) R.Tannehill pass short right to T.Burks to TEN 40 for -1 yards (R.Douglas). | |
| 2-11-TEN 40 | (13:09) (Shotgun) D.Henry right tackle to TEN 41 for 1 yard (A.Amos; K.Clark). | |
| 3-10-TEN 41 4-1-50 | (12:23) (Shotgun) R.Tannehill pass short left to A.Hooper to GB 49 for 10 yards (R.Ford). Green Bay challenged the first down ruling, and the play was REVERSED. (Shotgun) R.Tannehill pass short left to A.Hooper to 50 for 9 yards (R.Ford). (12:05) (Shotgun) Direct snap to D.Henry. D. Henry up the middle to GB 49 for 1 yard (A.Amos; K.Barnes). | R6 |
| | (12.05) (Shotgun) Direct snap to D.Henry. D.Henry right tackle to GB 45 for 4 yards (Q.Walker, L.Hamilton). | KO |
| <u>1-10-GB 49</u> 2-6-GB 45 | | |
| | (10:59) (No Huddle) D.Henry right end to GB 40 for 5 yards (T.Slaton). | 7.7 |
| 3-1-GB 40 | (10:18) D.Henry left end to GB 38 for 2 yards (D.Savage). | R7 |
| | Timeout #1 by TEN at 09:32. | |
| <u>1-10-GB 38</u> | (9:32) (Shotgun) R.Tannehill pass short left to T.Burks to GB 32 for 6 yards (J.Alexander; K.Barnes). | |
| 2-4-GB 32 | (8:48) D.Henry right guard to GB 29 for 3 yards (K.Clark). | |
| 3-1-GB 29 | (8:17) (No Huddle) D.Henry up the middle to GB 24 for 5 yards (Q.Walker). | R8 |
| 1-10-GB 24 | (7:37) (Shotgun) R.Tannehill pass short middle to T.Burks to GB 19 for 5 yards (Q.Walker). | |
| 2-5-GB 19 | (6:57) R.Tannehill pass short left to G.Swaim to GB 16 for 3 yards (J.Reed, A.Amos). | |
| 3-2-GB 16 | (6:25) (No Huddle) D.Henry up the middle to GB 13 for 3 yards (K.Barnes). | R9 |
| <u>1-10-GB 13</u> | (5:45) (Shotgun) R.Tannehill pass incomplete short left to R.Woods. | |
| | Timcout #2 by TEN at 05:41. | |
| 2-10-GB 13 | (5:41) R. Tannehill pass incomplete short right. | |
| 3-10-GB 13 | (5:34) (Shotgun) R.Tannehill pass short middle to R.Woods to GB 4 for 9 yards (K.Barnes). | |
| | Timeout #1 by GB at 04:59. | |
| 4-1-GB 4 | (4:59) C.Levin reported in as eligible. D.Henry up the middle to GB 6 for -2 yards (Q.Walker, P.Smith). | |
| Green Bay Packer | s at 4:54 | |
| 1-10-GB 6 | (4:54) A.Dillon up the middle to GB 7 for 1 yard (S.Okuayinonu; J.Simmons). | |
| 2-9-GB 7 | (4:18) (Shotgun) A.Dillon up the middle to GB 10 for 3 yards (D.Long; S.Okuayinonu). | |
| 3-6-GB 10 | (3:35) (Shotgun) A.Rodgers pass incomplete short right [D.Autry]. | |
| | PENALTY on GB-A.Rodgers, Intentional Grounding, 9 yards, enforced at GB 10. | |
| 4-15-GB 1 | (3:29) P.O'Donnell punts 40 yards to GB 41, Center-J.Coco, downed by GB-R.Ford. | |
| Tennessee Titans a | ıt 3:21 | |
| 1-10-GB 41 | (3:21) (Shotgun) R.Tannehill pass incomplete deep right to T.Burks. | |
| | PENALTY on GB-K.Clark, Defensive Offside, 5 yards, enforced at GB 41 - No Play. | |
| 1-5-GB 36 | (3:15) D.Henry left end to GB 35 for 1 yard (K.Clark). | |
| 2-4-GB 35 | (2:36) (Shotgun) R.Tannehill pass short left to R.Woods pushed ob at GB 29 for 6 yards (A.Amos). | P10 |
| Two-Minute Warni | ng | |
| <u>1-10-GB 29</u> | (2:00) (Shotgun) Direct snap to D.Henry. D.Henry pass short middle to T.Burks to GB 28 for 1 yard (Q.Walker). | |
| | Timeout #2 by GB at 01:52. | |
| 2-9-GB 28 | (1:52) (Shotgun) D.Henry left end to GB 26 for 2 yards (Q.Walker, A.Amos). | |
| | Timeout #3 by GB at 01:45. | |
| 3-7-GB 26 | (1:45) (Shotgun) R.Tannehill pass short left to R.Woods to GB 17 for 9 yards (Q.Walker). | P11 |
| <u>1-10-GB 17</u> | (1:24) (No Huddle, Shotgun) R.Tannehill pass short left to R.Woods pushed ob at GB 10 for 7 yards (J.Alexander). | |
| 2-3-GB 10 | (1:20) (Shotgun) R.Tannehill pass incomplete short middle. | |
| 3-3-GB 10 | (1:16) (Shotgun) R.Tannehill pass short middle to T.Burks to GB 4 for 6 yards (R.Ford). | P12 |
| <u>1-4-GB 4</u> | (:36) D.Henry left tackle for 4 yards, TOUCHDOWN. | R13 |
| | J.Lambo extra point is GOOD, Center-M.Cox, Holder-R.Stonehouse. | |
| | TEN 14 GB 6, 9 plays, 41 yards, 1 penalty, 2:49 drive, 14:28 elapsed | |
| | | , |

J.Lambo kicks 58 yards from TEN 35 to GB 7. K.Nixon to GB 22 for 15 yards (D.Cole).

Green Bay Packers at 0:32, (1st play from scrimmage 0:28)

| 1-10-GB 22 | (:28) (Shotgun) A.Rodgers pass short left to A.Jones ran ob at GB 24 for 2 yards (K.Fulton). |
|------------|--|
|------------|--|

2-8-GB 24 (:23) (Shotgun) A.Rodgers pass short middle to A.Jones to GB 35 for 11 yards (K.Byard).

1-10-GB 35 (:01) (No Huddle, Shotgun) A.Rodgers pass incomplete short left to A.Jones.

| END OF QUARTER | | Time | First Downs | | | | Efficiencies | | |
|-------------------|-------|-------|-------------|---|---|---|--------------|--------|--|
| | Score | Poss | R | Р | х | Т | 3 Down | 4 Down | |
| Tennessee Titans | 14 | 12:55 | 5 | 3 | 1 | 9 | 5/7 | 1/2 | |
| Green Bay Packers | 6 | 2:05 | 0 | 1 | 0 | 1 | 0/1 | 0/0 | |

| put op pay Third Quarter 11/17/2022 Gl deto Roccive. and TEN deto to defend the South gud. 11/16/12/2014/2014 11/16/12/2014/2014/2014 1 | | Tennessee Titans vs Green Bay Packers at Lambeau Field | | | | | | |
|--|---------------------|---|-------------|--|--|--|--|--|
| 0.13 Sector 4 and Early close to define the South goal. I Lambo kicks 60 yeak from TEN 35 to GB 5. Kixous to GB 25 for 23 yeak (D Cole). 114.00 kicks 60 yeak from TEN 35 to GB 5. Kixous to GB 25 for 23 yeak (D Cole). Genera hay Fackers at 15500, (15 kipsing). Alcodgers pass short life to K ALE and G B 35 for 69 yeak (KFulten). P7 114.00 kipsing. (1454) (Shogan). Alcodgers pass short life to K Cole to GB 35 for 69 yeak (KFulten). P7 114.00 CB 28 (1454) (Shogan). Alcodgers pass short life to K Cole to GB 35 for 69 yeak (KFulten). P8 114.01 CE 24.01 A Dolgers pass short life to K Cole to GB 35 for 69 yeak (KStrong). R8 110.01 EX 11 (10 254) (Shogan). ADulken up the middle to TEN 31 for 5 yeak (KStrong). R9 110.01 EX 11 (10 254) (Shogan). ARedgers pass incomplete short middle to AL zard. R9 210.01 EX 20 (955) (Wates right cod proble short middle. TEN 0.4 trant on DU TR 02 for 11 yeak (T Mickell). P10 110.01 EX 11 (953) (Shogan). Alcodgers pass incomplete short middle. TEN 0.4 trant on Strone 17R 02 for 11 yeak (T Mickell). P10 110.01 EX 11 (953) (Macqui). Alcodgers pass incomplete short middle. TEN 0.4 trant on Strone 17R 02 for 11 yeak (T Mickell). P10 110.01 EX 11 (954) (Macqui). Alcodgers pass incomplete short middle. TEN 0.4 trant was injured during the play. 31.11 TEN 1 (953) (Macqui). Alcodgere pass incomplete short middle. TEN 0.4 tra | Play By Play | Third Quarter | 11/17/2022 | | | | | |
| Green bay Packers at 15:00, (104 play from accimange 14:54) In (1045) (Sobagin A Rodegreen pass obter fits to A.Lazet to GB 37 for 9 yards (K.Rab). P7 1:0:0:02.13 (114:6) (Sobagin A J.Conex right end to TEN 44 for 14 yards (K.Strong). R8 2:0:0:17.13 (112:54) A.Rodegreen pass obter 151 for 6 yards (K.Strong). R9 2:0:17.13 (112:54) A.Rodegreen pass obter 151 for 6 yards (K.Strong). R9 2:0:17.13 (105) (Sobagin A.Rodegreen pass incomplete dow fits the A.Lazet A.Laz | | | /_/_ | | | | | |
| Green bay Packers at 15:00, (104 play from accimange 14:54) In (1045) (Sobagin A Rodegreen pass obter fits to A.Lazet to GB 37 for 9 yards (K.Rab). P7 1:0:0:02.13 (114:6) (Sobagin A J.Conex right end to TEN 44 for 14 yards (K.Strong). R8 2:0:0:17.13 (112:54) A.Rodegreen pass obter 151 for 6 yards (K.Strong). R9 2:0:17.13 (112:54) A.Rodegreen pass obter 151 for 6 yards (K.Strong). R9 2:0:17.13 (105) (Sobagin A.Rodegreen pass incomplete dow fits the A.Lazet A.Laz | J.Lambo kicks 60 ya | ards from TEN 35 to GB 5. K.Nixon to GB 28 for 23 yards (D.Cole). | | | | | | |
| 2-1-GB 37 (14.16) (Shargun) A. Rodgers pass short right to R.Cole to GB 45 for 5 yands (I.Kalu). P? 1:10.0ET184.31 (1254) A. Rodgers pass short fits b. K.Obe to TEN 35 for 5 yands (K.Bayart, D.Cole). R8 2-6TEN 39 (1254) A. Rodgers pass incred to TEN 45 for 14 yards (K.Bayart, D.Cole). R9 2-16TEN 31 (1254) A. Rodgers pass incredito R. Koho TEN 35 for 6 yards (K.Bayart, D.Cole). R9 2-16TEN 31 (10.50) (Shotgun) A. Rodgers pass incomplete doer fifth to A.Lazard. P10 2-10TEN 31 (10.50) (Shotgun) A. Rodgers pass incomplete doer fifth to A.Lazard. P10 2-10TEN 31 (10.50) (Shotgun) A. Rodgers pass incomplete doer fifth to A.Lazard. P10 2-10TEN 32 (9.55) C.Watson right end bundle do at TEN 16 for 3 yards (R.McCrary, S.Ghanyinou). TEN-T.Tart was injured during the play. 911 2-11TEN 21 (8.24) (Shotgun) A. Rodgers pass incomplete short middle TEN-D.Aury was injured during the play. 911 3-11TEN 21 (8.24) (Shotgun) A. Rodgers pass incomplete short middle TEN-D.Tart was injured during the play. 911 3-11TEN 21 (8.24) (Shotgun) A. Rodgers pass incomplete short middle TEN 2-D monel. P10 PENALTY 0 TEN-D.Hittend (Bagd Bindard Book I. D yards (D. Abruy, the Shotgun A. Lazard. P10 1:10TEN 3 (8.25) (D Hoddi pon tensimage SD-DI Ten Shotgun A. Advans, | - | • • • | | | | | | |
| 1:0:0E1:43 (13:35) (Shorgun) A.Jones right end to TEN 43 for 14 yards (K.Buyard, D.Cole). R8 1:0:0ETN:43 (12:35) (Shorgun) A.Jones right end to TEN 39 for 4 yards (K.Strong). R9 2:0:0ETN:14 (10:50) (Shorgun) A.Rodgers pass incomplete short middle to A.Lazard R9 2:0:0ETN:11 (10:50) (Shorgun) A.Rodgers pass incomplete short middle to A.Lazard P10 2:0:0ETN:13 (10:54) (Shorgun) A.Rodgers pass incomplete short middle to A.Lazard P10 2:0:0ETN:13 (10:54) (Shorgun) A.Rodgers pass incomplete short middle to A.Lazard | - | | | | | | | |
| 1:0:0E1:43 (13:35) (Shorgun) A.Jones right end to TEN 43 for 14 yards (K.Buyard, D.Cole). R8 1:0:0ETN:43 (12:35) (Shorgun) A.Jones right end to TEN 39 for 4 yards (K.Strong). R9 2:0:0ETN:14 (10:50) (Shorgun) A.Rodgers pass incomplete short middle to A.Lazard R9 2:0:0ETN:11 (10:50) (Shorgun) A.Rodgers pass incomplete short middle to A.Lazard P10 2:0:0ETN:13 (10:54) (Shorgun) A.Rodgers pass incomplete short middle to A.Lazard P10 2:0:0ETN:13 (10:54) (Shorgun) A.Rodgers pass incomplete short middle to A.Lazard | | | P7 | | | | | |
| i_IOTEN 41 (12:54) A.Rodgers pass shore left to R.Cobb to TEN 39 for 4 yards (J.Kalu). Rel (12:26) A.Dillow pdn e middle to TEN 19 for 3 yards (K.Strong, J. Strong, | | | R8 | | | | | |
| 2-6-TEN 39 (12.09) (Shodgun) A.Dillon up the middle to TEN 31 for 3 yards (K. Strong, J. Simmons). R9 3-17 TEN 34 (10.50) (Shodgun) A.Rodgers pass incomplete doe pright to A. Lazard. P10 2-16 TEN 31 (10.34) (Shodgun) A.Rodgers pass incomplete doe pright to A. Lazard. P10 3-16 TEN 31 (10.34) (Shodgun) A.Rodgers pass incomplete doe pright to A. Lazard. P10 1-16 TEN 30 (9.55) C. Monon right end pushed do at TEN 17 for 3 yards (R.McCreary). TEN T. Tort was injured during the play. P10 1-16 TEN 31 (8.34) (Shodgun) A.Rodgers pass incomplete short middle (A. Cheary. S. Okayainoou). TEN-T. Tart was injured during the play. P10 1-16 TEN 31 (8.34) (Shodgun) A.Rodgers pass incomplete short middle (A. Cheary. S. Okayainoou). TEN-T. Tart was injured during the play. P10 1-16 TEN 40 (8.34) (Shodgun) ref and pushed box. TEN 9 for 9 yards (A. Cheary. S. Okayainoou). TEN-T. Tart was injured during the play. P10 2-16 TEN 40 (8.30) (Shodgun) ref and pushed box. TEN 9 for 9 yards (A. Cheary. S. Okayainoou). TEN-T. Tart was injured during the play. P10 1-16 TEN 9 (8.30) (Shodgun) ref and pushed box. Ten 9 for 9 yards (C. Abarny. E. Wilson). P10 2-16 TEN 40 (8.30) (Shodgun) ref and pushed box. TEN 40 for 6 yards (C. Barnes. TEN 40 for 3) yards (D. Lowry). P14 2-16 TEN 40 (6.40) (Sh | | | | | | | | |
| 3-1-TEN 34 (11-28) A.Dillon up the middle to TEN 31 for 3 yards (K.Strong). R9 1-10-TEN 31 (10-50) (Shotgun) A.Rodgers pass incomplete down fight to A.Lazard. | | | | | | | | |
| $ \begin{array}{ c c c c c c c c c c c c c c c c c c c$ | 3-1-TEN 34 | | R9 | | | | | |
| 2-10-TEN 31 (10-43) (Shotguin). R.dodgers pass incomplete short middle to A.Lazard. P10 3-10-TEN 31 (10-34) (Shotguin). R.dodgers pass short right to A.Lazard ran ob A TEN 2 Go fr 1 yards (T.Mitchell). P10 1-10-TEN 20 (9-55) C. Maton right end pashed to a TEN 1 7 Go 3 yards (R.McCreary; S.Okauyinow). TEN: Tiart was injured during the play. 3-11-TEN 21 (8-34) (Shotguin). R.dogers pass incomplete short middle. TEN-D.Auty was injured during the play. 3-11-TEN 21 (8-25) M.CCroN9 3 yard feld Zego and SCOPD. Cerectrol- | | | | | | | | |
| 3-10-TEN 31(10.34) (Shotgun) A. Radgers pass short right to A. Lazard ran ob at TEN 20 for 11 yards (T. Mitchell).P101.10 TEN 20(0.955) C. Watson right end to TEN 21 for 4 yards (R.McCrary).2.7.TEN 17(0.925) A. Lanos right end to TEN 21 for 4 yards (R.McCrary).2.7.TEN 17(0.925) A. Lanos right end to TEN 21 for 4 yards (R.McCrary).2.7.TEN 17(0.925) A. Lanos right end to TEN 21 for 4 yards (R.McCrary).2.7.TEN 17(0.925) A. Lanos right end to TEN 21 for 4 yards (R.McCrary).2.7.TEN 17(0.925) A. Lanos right end to TEN 21 for 3 yards (R.Dcuglas, 6.35 dirky, 6.36 | | | | | | | | |
| 1:10:TEN 20 (9:55) C.Waton right end to TEN 17 for 3 yards (R.McCreary). TEN 17 for 3 yards (R.McCreary). 2:7:TEN 17 (9:25) A.Jones right end to TEN 21 for 4 yards (R.McCreary). TEN 14 CBP 34 3:11:TEN 21 (8:29) M.Cready 39 yard field goal is GOUD. Center-J.Creat. Fidder-P.O'Doanell. 4:11:TEN 21 (8:29) M.Cready 39 yard field goal is GOUD. Center-J.Creat. Fidder-P.O'Doanell. FEMLTY on TEN-D.Million d.Illegial Bindside Biod. (J. Dyards, enforced at TEN 19. Tenessee Titans at 8:25. (Us play from scrimmage 8:20) 1:10:TEN 9 (8:20) D.Henry right tackle to TEN 12 for 3 yards (R.Douglas, D.Lowry). 2:7:TEN 17 (7:26) (No Haddle) D.Henry left tackle to TEN 49 for 6 yards (K.Barnes; Q.Walker). 2:4-TEN 49 (6:48) R.Tamachill pass short right to D. Lenry to GB 9 for 42 yards, 10 der 75 yards, TO/CHDOWN. 1:10:TEN 43 (7:26) (No Haddle) D.Henry left tackle to TEN 49 for 6 yards (M.Sarnes; Q.Walker). 2:4-TEN 49 (6:48) R.Tamachill pass short right to D. Lenry to GB 9 for 42 yards (D.Cowry). 2:4-TEN 49 (6:48) R.Tamachill pass short right to D.Henry to GB 4 for 3 yards (D.Cole, J.Simmon). 2:4-TEN 49 (6:48) R.Tamachill pass short right to C.Mellor B.3 yards (D.Cole, J.Simmon). 2:4-TEN 49 (6:40) Storegan J.Barry graves (D.Lanres). 1:10:GB 31 (5:11) Abilion up the midide to GB 34 for 3 yards (D.Cole, J.Simmon). | | | P10 | | | | | |
| 2-7.TEN 17 (P.25) A Jones right end to TEN 21 for 4 yards (R.McCreary; S.Okaryinom), TEN-T.Tart was injured during the play. 3-11.TEN 21 (P.25) A Jones right end to TEN 21 for 4 yards (R.McCreary; S.Okaryinom), TEN-T.Tart was injured during the play. 4-11.TEN 21 (R.23) M.Crosby 39 yard field goal is COUS: Center-OD Daneal. TEN 14 CB 9.1 3 play. S to TEN. O. Attract B 9 for 9 yards (A.Sham; E.Wilson). PEN-402 So the Coust 9 3 yards (D.Sham; E.Wilson). PEN-402 So the Coust 9 3 yards (D.Sham; E.Wilson). PEN-402 So the Coust 9 3 yards (D.Sony). 1-10-TEN 9 (R.30) D.Henry right tackle to TEN 12 for 3 yards (D.Lowy). 2-77ER 12 (7-38) (Shotgun) R.Tamchill pass short right to D.Chenry to G0 9 for 42 yards (A.Amos). P14 LIDETEN 34 (6-04) (Shotgun) R.Tamchill pass short right to D.Wenry to G0 8 for 6 yards (D.Sarge). P24 2-37CB 3 (6-04) (Shotgun) R.Tamchill pass short right to R.Woots G0 3 for 6 yards (D.Sarge). P34 LIDETEN 34 (-512) (Shotgun) D.Harry pass short right to A.Jones it CO-K, Holder-R.Stonchouse. P15 LIDETEN 34 (-521) (Shotgun) D.Harry pass tot tright O' 2 yards (D.Cole, J.Sarmons). P16 LIDETEN 34 (-512) (Shotgun) D.Harry pass tot right to A.Jones it Co-K) sold at TEN 35 or 3 yards (K.Fulton). </td <td></td> <td></td> <td></td> | | | | | | | | |
| 3-11-TEN 21 (8:34) (Shotgun) A.Rodgers pass incomplete short middle. TEN-D.Autry was injured during the play. 4-11-TEN 21 (8:29) M.Crosby 39 and field goal is GODD, Center J.Coce, Holder-P.O'Dannell. TEN 14 GB 9, 13 plays, 51 yards, 6:35 drive, 6:35 drive, 6:35 drayed MCrosby kicks 65 yards from GB 35 to TEN 0. II. Haskins to TEN 9 for 9 yards (D.Abame, Wilson). PEMALTY on TEN-D.Hillmar, Illegal Billodsde Block, 10 yards, enforced at TEN 19. Tennessee Titans at 8:25. (1st play from scrimmage 8:20) 1-10TEN 9 10 TEN 9. Hillmard, Illegal Billodsde Block, 10 yards (R.Bouglas, D.Lowry). 2-7-TEN 12 (738) (Shotgun) R.Tannehill pass short right to R Woods to GB 3 for 51 yards (R.Barnes; Q.Walker). 2-4-TEN 49 (6:49) (Shotgun) R.Tannehill pass short right to R.Woods to GB 3 for 6 yards, (D.Savage). P15 1-2-3-GB 3 (5:21) (Shotgun) R.Tannehill pass short right to R.Moods to GB 3 for 5 yards (D.ClintONN, P16 JLambo kicks 66 yards from TEN 35 to GB -1. K.Nixon to GB 31 for 32 yards (J.Lambo). Green Bay Packers at 5:17, (1st play from scrimmage 5:11) 1-10-GG B1 1-10-GE B1 (5:11) A.Dillo up the middle to R.Cobb to TEN 38 for 28 yards (A.Adams, R.McCreary). P11 1-10-TEN 38 (3:5) A.Jones left end nn ob aTEN 35 for 39 yards (C.Cole, A.Adams). 3-3- | | | | | | | | |
| 4-11-TEN 21 (8/29) MCrosby 39 yard field goal is GOOD. Center -J. Coeo, Holder-P.O'Donnell.TEN 14 G8 9. 13 plays, 51 yards, 6.35 dirve, 7.20 dirve, | | | | | | | | |
| TEN 14 GB 9, 13 plays, 51 yards, 635 drive, 635 elapsed MCrouby kicks 65 yards from GB 35 to TEN 0. H.Haskins to TEN 9 for 9 yards (I.Abram; E.Wilson). PEMALTY on TEN-D.Hilliand, Illegal Bindside Biock, 10 yards, enforced at TEN 9. Tennessee Titusa 81:25, (151 play from scrimmage 8:20) 1:10-TEN 9 (8:20) D.Henry right tackle to TEN 12 for 3 yards (R.Douglas, D.Lowry). 2:7-TEN 12 (7:38) (Shotgun) R.Tannchill pass dep left to C.Okonkov cn no bat TEN 43 for 31 yards [D.Lowry]. 2:4-TEN 40 (6:48) R.Tannchill pass short right to D.Henry to GB 9 for 42 yards (A.Amos). 1:9-GB 9 (6:04) (Shotgun) R.Tannchill pass short right to R.Wook to GB 3 for 6 yards (D.Savage). 2:3-GB 3 (5:21) (Shotgun) D.Henry pass short middle to A.Hooper for 3 yards, TOUCHDOWN. 1:Lambo extra point is No Good, Hit Right Upright, Center-M.Cox, Holder-R.Stonchouse. P16 1:Lambo ticks 66 yards from TEN 35 to GB -1. K.Nixon to GB 31 for 3 yards (D.Cole, J.Simmons). 2-7-GB 34 2:7-GB 34 (4:30) (Shotgun) A.Rodgers pass short right to A.Jones to TEN 31 for 4 yards (D.Cole, A.Adams, R.McCreary). P11 1:10-GB 31 (5:11) A.Dillou up the middle to GB 34 for 5 yards (C.Maton. P12 2:7-TEN 35 (3:5) A.Jones left end run no bat TEN 35 for 67 yards (K.Fuluon). P11 2:7-TEN 35 (3:5) A.Jones left end run ob sta TEN 35 for 7 yards (K.Fuluon). | | | | | | | | |
| M.Crosby kicks 65 yards from GB 35 to TEN 0. H.Haskins to TEN 9 for 9 yards (J.Abram; E. Wilson). PEMLITY on TEN-D.Hilland, Illegal Blankside Block, 10 yards, enforced at TEN 19. Tennessee Titans 48:25, (1st play from scrimmage 8:20) 1-10-TEN 9 (8:20) D.Henry right tack to TEN 12 for 3 yards (R.Douglas, D.Lowry). 2-7.TEN 12 (7:38) (Shotgun) R.Tannehill pass doep left to C.Okonkwo ran ob at TEN 43 for 3 yards (D.Lowry]. 2-4.TEN 49 (6:48) R.Tannehill pass short left to D.Henry to GB 9 for 42 yards (A.Amos). 2-3.GB 3 (5:21) (Shotgun) R.Tannehill pass short middle to A.Hooper for 3 yards, TOUCHDOWN. J.Lambo extra point is No Good. Hit Right Upright, Center-M.Cox, Holder-R.Stonehouse. ILlambo extra point is No Good. Hit Right Upright, Center-M.Cox, Holder-R.Stonehouse. ILlambo kicks 66 yards from TEN 35 to GB -1. Knots to GB 31 for 5 yards (L.Jambo). Green Bay Packers at 517, (1st play from scrimmage 5:11) 1-10-CB 31 (5:1) A.Dillon up the middle to GB 46 for 3 yards (Cole, J.Simmons). 2-7-6B 34 (4:36) (Shotgun) A.Rodgers pass abort right to A.Jones to TEN 31 for 4 yards (D.Cole, A.Adams, R.McCreary). 1-10-TEN 35 (3:1) S.O.Biolanu ph Mendegres pass incorright to A.Jones to TEN 31 for 4 yards (D.Cole, A.Adams). 2-7-7EN 35 (3:1) S.O.Biolanu ph A.Rodgers pass short left to C.Waton. 2-3-7EN 8 (2:09) N.A.Rodgers pass short left to C.Maton. | | |] | | | | | |
| PENALTY on TEND-Diffland. Illegal Blindside Block, 10 yards, enforced at TEN 19. Tennessee Titans at 8:25, (1st play from scrimmage 8:20) 1-10-TEN 9 (8:20) D.Henry right tackle to TEN 12 for 3 yards (R.Doury). 2-7.TEN 12 (7.38) (Shotgun) R.Tannchill pass deep left to C.Okonkwo ran ob at TEN 43 for 31 yards [D.Lowry]. P14 2-7.TEN 12 (7.38) (Shotgun) R.Tannchill pass short ight to R.Woods to GB 9 for 42 yards (A.Amos). P15 2-4.TEN 49 (6.48) R.Tannchill pass short middle to R.Moost to GB 3 for 6 yards (D.Savage). 2-3 2-3.GB 3 (521) (Shotgun) D.Henry pass short middle to A.Hooper for 3 yards, TOUCHDOWN. P16 J.Lambo extra point is No Good, Hit Right Upright, Center-M.Cox, Holder-R.Stonehouse. P11 J.Lambo kicks 64 yards from TEN 35 to GB -1. K.Nixon to GB 31 for 32 yards (J.Lambo). Green Bay Packers at 5:17, (Ist play from scrimmage 5:11) 1-10-GE31 (3.51) A.Janes left end ran ob at TEN 35 for 3 yards (D.Cole, J.Simmons). 2-7-GB 34 (4:36) (Shotgun) A.Rodgers pass deep middle to A.Lazard pushed ob at TEN 8 for 28 yards (A.Adams). 911 1-10-GE31 (3.51) A.Janes left end ran ob at TEN 35 for 7 yards, (Fulton). P12 1.Sambo kits 64 yards from GB 35 to TEN 11 for 4.Jarard pushed ob at TEN 8 for 28 yards (A.Adams). 3-3-TEN 31 (2.34) (Shotgun) A.Rodgers pass deep right to A.Lazard pushed ob at GE 8 for 22 yards (R.McCreary). P12 <t< td=""><td>M Crosby kicks 65 y</td><td></td><td></td></t<> | M Crosby kicks 65 y | | | | | | | |
| Tennessee Titans at 8:25, (1st play from scrimmage 8:20) 1-10-TEN 9 (8:20) D.Henry right tackle to TEN 12 for 3 yards (R.Duoglas, D.Lowry). P14 2-7-TEN 12 (7:38) (Stotgun) R.Tannchill pass deep left to C.Nkonkw or an 0 at TEN 43 for 31 yards (D.Lowry). P14 2-4-TEN 43 (6:48) R.Tannchill pass short right to TEN 49 for 6 yards (K.Barnes; Q.Walker). P15 2-4-TEN 49 (6:48) R.Tannchill pass short right to R.Woods to GB 3 for 6 yards (D.Savage). P15 1-9-GB 9 (6:04) (Shotgun) R.Tannchill pass short right to R.Woods to GB 3 for 6 yards (D.Savage). P16 J.Lambo extra point is No Good, Hit Right Urght, Center -K.Cow, Holder, R.Stonchouse. P16 J.Lambo kicks 66 yards from TEN 35 to GB -1. K.Nixon to GB 31 for 32 yards (J.Lambo). Green Bay Packers at 517, (1st play from scrimmage 5:1) 1-10-GB 31 (5:11) A.Dillon up the middle to GB 34 for 3 yards (D.Cole, J.Simmons). 2-7-GB 34 (4:36) (Shotgun) A.Rodgers pass deep right to A.Lazard pushed bat TEN 8 for 23 yards (R.McCreary). P11 1-10-TEN 38 (3:5) (Shotgun) A.Rodgers pass deep right to A.Lazard pushed bat TEN 8 for 23 yards (R.McCreary). P12 2-T-GB 4 (2:12) (No Huddle) A.Rodgers pass in right to A.Lazard pushed bat TEN 8 for 23 yards (R.McCreary). P12 1-10-TEN 38 (2:12) (No Huddle) A.Rodgers pass in omplets short felt to C.Watson. 2-3 reft 8 for | | | | | | | | |
| 1-10-TEN 9(8:20) D.Henry right tackle to TEN 12 for 3 yards (R.Douglas, D.Lowry).P142-7-TEN 12(7:38) (Shotgun) R.Tannchill pass deep left to C.Okonkwo ran ob at TEN 43 for 31 yards [D.Lowry].P141-10-TEN 43(7:26) (No Huddle) D.Henry left tackle to TEN 49 for 6 yards (R.Barnes; Q.Walker).P152-4-TEN 49(6:48) R.Tannchill pass short left to D.Henry to GB 9 for 42 yards (A.Amos).P152-3-GB 9(6:40) (Shotgun) R.Tannchill pass short right to R.Woods to GB 3 for 6 yards (D.Savage).P162-3-GB 3(5:21) (Shotgun) D.Henry pass short middle to A.Hooper for 3 yards, TOUCHDOWN.P16J.Lambo extra point is No Good, Hit Right Upright, Center-M.Cox, Holder-R.Stonchouse.P16J.Lambo kicks 66 yards from TEN 35 to GB -1. K.Nixon to GB 31 for 3 yards (D.Cole, J.Simmons).2-7-GB 342-7-GB 34(4:36) (Shotgun) A.Rodgers pass deep middle to R.Cobb to TEN 38 for 28 yards (A.Adams, R.McCreary).P111-10-GB 31(5:11) A.Dillon up the middle to GB 34 for 3 yards (D.Cole, J.Simmons).2-7-GB 342-7-GB 34(4:36) (Shotgun) A.Rodgers pass deep middle to R.Cobb to TEN 31 for 4 yards (D.Cole, A.Adams).9122-7-GB 35(3:51) (Shotgun) A.Rodgers pass incomplete short left to A.Jones to TEN 31 for 4 yards (D.Cole, A.Adams).9132-7-TEN 35(3:12) (No Huddle) A.Rodgers pass incomplete short left to C.Watson.P121-10-GE 31(2:24) (Shotgun) A.Rodgers pass incomplete short left to C.Watson.P132-4-TEN 8(2:12) (No Huddle) A.Rodgers pass incomplete short left to C.Watson.P132-4-TEN 8(2:12) (No Huddle) A.Rodgers pass incomplete short left to C.Watson | | | | | | | | |
| 2-7-TEN 12 (7.38) (Shotgun) R.Tannchill pass deep left to C.Okonkov or an ob at TEN 43 for 31 yards [D.Lowry]. P14 1-10-TEN 43 (7.26) (No Huddle) D.Henry left tackle to TEN 49 for 6 yards (K.Barnes; Q.Walker). P15 2-4-TEN 49 (6.48) R.Tannchill pass short left to D.Henry to GB 9 for 42 yards (A.Amos). P15 1-4-GEB 9 (6:04) (Shotgun) R.Tannchill pass short middle to A.Hooper for 3 yards, TOUCHDOWN. P16 J.Lambo extra point is No Good, Hit Right Upright, Center-M.Cox, Holder-R.Stonehouse. P16 TEN 20 GB 9. 6 plays. 91 yards. 3:08 drive. 9:43 elapsed J.Lambo extra point is No Good, Hit Right Upright, Center-M.Cox, Holder-R.Stonehouse. TEN 20 GB 9. 6 plays. 91 yards. 3:08 drive. 9:43 elapsed J.Lambo extra point is No Good, Hit Right Upright, Center-M.Cox, Holder-R.Stonehouse. TEN 20 GB 9. 6 plays. 91 yards. 3:08 drive. 9:43 elapsed J.Lambo extra point is No Good, Hit Right Upright, Center-M.Cox, Holder-R.Stonehouse. TEN 20 GB 3 for 3 yards (D.Cole, J.Simmons). 2-7-GB 34 (4:36) (Shotgun) A.Rodgers pass deep middle to R. Cole to TEN 38 for 28 yards (A.Adams). 911 1-10-CTEN 38 (3:55) A.Jones left end ran ot at TEN 35 for 3 yards (D.Cole, J.Simmons). 2-7-GB 34 (4:36) (Shotgun) A.Rodgers pass incomplete short left to C.Watson. < | | | | | | | | |
| 1-10-TEN 43 (7:20) (No Huddle) D.Henry left tacke to TEN 49 for 6 yards (K.Barnes; Q.Walker). P1 2-4-TEN 49 (6:48) R.Tannehill pass short left to D.Henry to GB 9 for 42 yards (A.Amos). P15 1-9-GE 9 (6:04) (Shotgun) R.Tannehill pass short right to R.Woods to GB 3 for 6 yards (D.Savage). P15 2-3-GB 3 (5:21) (Shotgun) D.Henry pass short middle to A.Hooper for 3 yards, TOUCIDOWN. P16 JLambo extra point is No Good, Hit Right Upright, Center-M.Cox, Holder-R.Stonchouse. P16 TEV 20 GB 9, 6 plays, 91 yards, 3:08 drive, 9:43 elapsed J.Lambo kicks 66 yards from TEN 35 to GB -1. K.Nixon to GB 31 for 32 yards (J.Lambo). Green Bay Packers at 5:17, (1st play from scrimmage 5:11) 1-10-GB 31 (5:11) A.Diilon up the middle to B.Cobb to TEN 38 for 28 yards (A.Adams, R.McCreary). P11 1-10-GB 34 (4:36) (Shotgun) A.Rodgers pass deep middle to R.Cobb to TEN 38 for 23 yards (R.McCreary). P11 2-7-TEN 35 (3:15) (Shotgun) A.Rodgers pass short left to C.Watson for 8 yards, TOUCHDOWN. P12 2-8-TEN 8 (2:12) (No Huddle) A.Rodgers pass incomplete short left to C.Watson. P13 2-8-TEN 8 (2:12) (No Huddle) A.Rodgers pass incomplete short left to C.Watson. P13 TWO-POINT CONVERSION ATTEMT. A.Rodgers pass is A.Jones is complete. ATTEMPT SUCCEEDS. P13 | | | D14 | | | | | |
| 2-4-TEN 49 (6:48) R.Tannchill pass short left to D.Henry to GB 9 for 42 yards (A.Amos). P15 1-9-GB 9 (6:04) (Shotgun) R.Tannchill pass short right to R.Woods to GB 3 for 6 yards (D.Savage). P16 2-3-GB 3 (5:21) (Shotgun) D.Henry pass short middle to A.Hooper for 3 yards, TOUCHDOWN. P16 J.Lambo extra point is No Good, Hit Right Upright, Center-M.Cox, Holder-R.Stonchouse. P16 J.Lambo kicks 66 yards from TEN 35 to GB -1. K.Nixon to GB 31 for 32 yards (J.Lambo). Green Bay Packers at 5:17, (14 ptay from scrimmage 5:1) 1-10-GB 31 (5:11) A.Dillon up the middle to GB 34 for 3 yards (D.Cole, J.Simmons). 2-7-GB 34 (4:36) (Shotgun) A.Rodgers pass deep middle to R.Cobb to TEN 38 for 28 yards (A.Adams, R.McCreary). P11 1-10-GTEN 35 (3:15) S.J.Jones Ieft end ran ob at TEN 35 for 3 yards (K.Futton). 2-7-GB 34 (4:36) (Shotgun) A.Rodgers pass short right to A.Jones to TEN 31 for 4 yards (D.Cole, A.Adams). 3-3-TEN 31 (2:34) (Shotgun) A.Rodgers pass incomplete short left to C.Watson. P12 2-3-TEN 8 (2:12) (No Huddle) A.Rodgers pass incomplete short left to C.Watson. P12 P13 2-8-TEN 8 (2:19) A.Rodgers pass incomplete short left to C.Watson. P13 P14 2-8-TEN 8 (2:19) A.Rodgers pass incomplete short left to C.Watson. P13 P14 2-8-TEN 8 (2:19) A.Rodgers pass in | | | F14 | | | | | |
| 1-9-GB 0(6:04) (Shotgun) R.Tannchill pass short right to R.Woods to GB 3 for 6 yards (D.Savage).2-3-GB 3(6:04) (Shotgun) D.Henry pass short middle to A.Hooper for 3 yards, TOUCHDOWN.P16JLambo extra point is No Good, Hit Right Upright, Center-M.Cox, Holder-R.Stonchouse.TEN 20 GB 9, 6 plays, 91 yards, 3:08 drive, 9:43 elapsed914JLambo kicks 66 yards from TEN 35 to GB -1. K.Nixon to GB 31 for 32 yards (D.Cole, J.Simmons).2-7-GB 34(4:36) (Shotgun) A.Rodgers pass deep middle to R.Cobb to TEN 38 for 28 yards (A.Adams, R.McCreary).P111-10-GB 31(5:11) A.Dillon up the middle to GB 34 for 3 yards (K.Fulton).2-7-TEN 35(3:55) A.Jones left end ran ob at TEN 35 for 3 yards (K.Fulton).P112-7-TEN 35(3:15) (Shotgun) A.Rodgers pass abeer pidt to A.Jazard pushed ob at TEN 8 for 22 yards (R.McCreary).P111-10-TEN 38(2:21) (No Huddle) A.Rodgers pass incomplete short left to C.Watson.P122-8-TEN 8(2:20) N. Akodgers pass incomplete short left to C.Watson.P132-8-TEN 8(2:20) M. Akodgers pass incomplete short left to C.Watson.P13TWO-POINT CONVERSION ATTEMPT. A.Rodgers pass to A.Jones is complete. ATTEMPT SUCCEEDS.P13TEN 20 GB 17, 7 plays.69 yards, 3:13 drive, 12:56 elapsedP171-10-TEN 37(1:59) D.Henry left guard to TEN 40 for 3 yards (T.Slaton). GB-T.Slaton was injured during the play.P171-10-GB 28(:58) (No Huddle) D.Henry left tackle to GB 25 for 3 yards (Q.Walker).P172-7-TEN 40(1:34) R.Tannchill pass short right to N.Westbrook-likine pushed ob at GB 16 for 9 yards (R.Douglas).P18END 60 P QURKTERFor Sorte RR R P S V T | | | D15 | | | | | |
| 2-3-GB 3 (5:21) (Shotgun) D.Henry pass short middle to A.Hovper for 3 yards, TOUCHDOWN. P16 JLambo extra point is No Good, Hit Right Upright, Center-M.Cox, Holder-R.Stonehouse. Image: Comparison of the Compa | | | | | | | | |
| J.Lambo extra point is No Good, Hit Right Upright, Center-M.Cox, Holder-R.Stonchouse. TEN 20 GB 9, 6 plays, 91 yards, 3:08 drive, 9:43 elapsed J.Lambo kicks 66 yards from TEN 35 to GB -1. K.Nixon to GB 31 for 32 yards (J.Lambo). Green Bay Packers at 5:17, (1st play from serimmage 5:11) 1-10-GB 31 (5:11) A.Dillon up the middle to GB 34 for 3 yards (D.Cole, J.Simmons). 2-7-GB 34 (4:36) (Shotgun) A.Rodgers pass deep middle to R.Jobb to TEN 38 for 28 yards (A.Adams, R.McCreary). P11 1-10-TEN 35 (3:5) (Shotgun) A.Rodgers pass short right to A.Jones to TEN 31 for 4 yards (D.Cole, A.Adams). 2-7-TEN 35 2-7-TEN 35 (3:15) (Shotgun) A.Rodgers pass incomplete short left to C.Watson. P12 1-8-TEN 8 (2:12) (No Huddle) A.Rodgers pass incomplete short left to C.Watson. P13 2-8-TEN 8 (2:09) A.Rodgers pass short right to A.Lazard pushed ob at TEN 85 is complete. ATTEMPT SUCCEEDS. P13 TWO-POINT CONVERSION ATTEMPT. A.Rodgers pass to A.Jones is complete. ATTEMPT SUCCEEDS. P14 1-10-TEN 37 (1:59) D.Henry left guard to TEN 40 for 3 yards (T.Slaton). GB-T.Slaton was injured during the play. P17 1-10-TEN 37 (1:59) D.Henry left guard to GB 25 for 3 yards (Q.Walker). P17 2-7-TEN 40 (1:34) R.Tannehill pass short right to N.Westbrook-lklnine pushed ob at GB 16 for 9 yards (R.Dougl | | | D 16 | | | | | |
| TEN 20 GB 9, 6 plays, 91 yards, 3:08 drive, 9:43 elapsed J.Lambo kicks 66 yards from TEN 35 to GB -1. K.Nixon to GB 31 for 32 yards (J.Lambo). Green Bay Packers at 5:17, (1st play from scrimmage 5:11) 1-10-GB 31 (5:11) A.Dillon up the middle to GB 34 for 3 yards (D.Cole, J.Simmons). 2-7-GB 34 (4:36) (Shotgun) A.Rodgers pass deep middle to R.Cobb to TEN 38 for 28 yards (A.Adams, R.McCreary). P11 1-10-GB 31 (5:11) A.Dillon up the middle to GB 34 for 3 yards (K.Fulton). 2-7-GB 34 (4:36) (Shotgun) A.Rodgers pass short right to A.Jones to TEN 31 for 4 yards (D.Cole, A.Adams). 911 2-7-GB 34 (4:36) (Shotgun) A.Rodgers pass short right to A.Lazard pushed ob at TEN 8 for 23 yards (R.McCreary). P11 2-7-TEN 35 (3:15) (Shotgun) A.Rodgers pass inometplete short left to C.Watson. 2-8-TEN 8 (2:09) A.Rodgers pass short right to A.Lazard pushed ob at TEN 8 for 23 yards (R.McCreary). P12 1-8-TEN 8 (2:09) A.Rodgers pass short left to C.Watson. 2-8-TEN 8 (2:09) A.Rodgers pass short right to A.Lazard pushed voltation. 2-8-TEN 8 Q:09 J.Rodgers pass short left to C.Watson. P13 TWO-POINT CONVERSION ATTEMPT. A.Rodgers pass to Jones is complete. ATTEMPT SUCCEEDS. TEN 20 GB 17. 7 plays, 69 yards, 3:13 drive, 12:56 elapsed M.Crosby kicks 54 yards from GB 35 to TEN 11. H.Haskins to TEN 31 for 26 yards (A.Amos). | 2-3-GB 3 | | F10 | | | | | |
| J.Lambo kicks 66 yards from TEN 35 to GB -1. K.Nixon to GB 31 for 32 yards (J.Lambo). Green Bay Packers at 5:17, (1st play from scrimmage 5:11) 1-10-GB 31 (5:11) A.Dillon up the middle to GB 34 for 3 yards (D.Cole, J.Simmons). 2-7-GB 34 (4:36) (Shotgun) A.Rodgers pass deep middle to R.Cobb to TEN 38 for 28 yards (A.Adams, R.McCreary). P11 <u>1-10-TEN 38</u> (3:55) A.Jones left end ran ob at TEN 35 for 3 yards (K.Fulton). P27-7TEN 35 (3:15) (Shotgun) A.Rodgers pass short right to A.Lozard pushed ob at TEN 8 for 23 yards (R.McCreary). P12 <u>1-40-TEN 38</u> (3:55) A.Jones left end ran ob at TEN 35 for 3 yards (K.Fulton). P27-7TEN 35 (3:15) (Shotgun) A.Rodgers pass short right to A.Lozard pushed ob at TEN 8 for 23 yards (D.Cole, A.Adams). P12 <u>1-8-TEN 8</u> (2:12) (No Huddle) A.Rodgers pass incomplete short left to C.Watson. P13 2-8-TEN 8 (2:09) A.Rodgers pass short left to C.Watson for 8 yards, 3:13 drive, 12:56 elapsed P13 McCrosby kicks 54 yards from GB 35 to TEN 11. H.Haskins to TEN 37 for 26 yards (A.Amos). TEN 20 GB 17, 7 plays, 69 yards, 3:13 drive, 12:56 elapsed P17 1-10-TEN 37 (1:59) D.Henry left guard to TEN 40 for 3 yards (T.Slaton). GB-T.Slaton was injured during the play. P17 P10GB 28 (:58) (No Huddle) D.Henry left tackle to GB 25 for 3 yards (Q.Walker). P17 2-7-TEN 40 (1:34) R.Tannehill pass short right to N.We | | | | | | | | |
| Green Bay Packers #: 5: 1; (1 st play from scrimmage 5: 11) 1-10-GB 31 (5: 11) A.Dillon up the middle to GB 34 for 3 yards (D.Cole, J.Simmons). 2-7-GB 34 (4:36) (Shotgun) A.Rodgers pass deep middle to R.Cole to TEN 38 for 28 yards (A.Adams, R.McCreary). P11 1-10-TEN 38 (3:55) A.Jones left end ran ob at TEN 35 for 3 yards (K.Fulton). P12 2-7-TEN 35 (3:15) (Shotgun) A.Rodgers pass short right to A.Lazard pushed ob at TEN 8 for 23 yards (R.McCreary). P12 3-3-TEN 31 (2:34) (Shotgun) A.Rodgers pass short right to A.Lazard pushed ob at TEN 8 for 23 yards (R.McCreary). P12 2-8-TEN 8 (2:12) (No Hudde) A.Rodgers pass short right to A.Lazard pushed ob at TEN 8 for 23 yards (R.McCreary). P13 2-8-TEN 8 (2:20) (No Hudde) A.Rodgers pass short left to C.Watson. P14 2-8-TEN 8 (2:20) (No Hudde) A.Rodgers pass short left to C.Watson. P13 2-8-TEN 8 (2:20) (No Hudde) A.Rodgers pass short left to C.Watson. P13 McCrosphy kicks 54 (5:8) No Roders pass short left to C.Watson. P14 McTorsphy form GB 35 to TEN 11. H.Haskins to TEN 37 Greft St Jack (K.Barnes). P14 1-10-TEN 37 (1:59) D.Henry left guard to TEN 40 for 3 yards (T.Slaton.) GB 15 for 9 yards (R.Douglas). P17 1-10-GB 28 (58) (No Hudde) | Lambo kicks 66 va | | | | | | | |
| 1-10-GB 31(5:11) A.Dillon up the middle to GB 34 for 3 yards (D.Cole, J.Simmons).P112-7-GB 34(4:36) (Shotgun) A.Rodgers pass deep middle to R.Cobb to TEN 38 for 28 yards (A.Adams, R.McCreary).P111-10-TEN 38(3:55) A.Jones left end ran ob at TEN 35 for 3 yards (K.Fulton).P122-7-TEN 35(3:15) (Shotgun) A.Rodgers pass short right to A.Jones to TEN 31 for 4 yards (D.Cole, A.Adams).P123-3-TEN 31(2:34) (Shotgun) A.Rodgers pass short right to A.Lazard pushed ob at TEN 8 for 23 yards (R.McCreary).P121-8-TEN 8(2:12) (No Huddle) A.Rodgers pass incomplete short left to C.Watson.P132-8-TEN 8(2:12) (No Huddle) A.Rodgers pass incomplete short left to C.Watson.P13TWO-POINT CONVERSION ATTEMPT. A.Rodgers pass to Jones is complete. ATTEMPT SUCCEEDS.P13TEN 20 GB 17. 7 plays, 69 yards, 3:13 drive, 12:56 elapsedM.Crossby kicks 54 yards from GB 35 to TEN 11. H.Haskins to TEN 37 for 26 yards (A.Amos).Tennessee Titans at 2:04. (Ist play from scrimmage 1:59)1-10-TEN 37(1:59) D.Henry left guard to TEN 40 for 3 yards (T.Slaton). GB-T.Slaton was injured during the play.2-7-TEN 40(1:34) R.Tannehill pass short right to R.Wostbrock-Ikhine pushed bot at GB 16 for 9 yards (R.Douglas).2-7-GB 25(:16) (Shotgun) R.Tannehill pass short right to N.Westbrock-Ikhine pushed bot at GB 16 for 9 yards (R.Douglas).2-7-GB 25(:16) (Shotgun) R.Tannehill pass short right to N.Westbrock-Ikhine pushed bot at GB 16 for 9 yards (R.Douglas).2-7-GB 25(:16) (Shotgun) R.Tannehill pass short right to N.Westbrock- | | | | | | | | |
| 2-7-GB 34 (4:30) (Shotgun) A.Rodgers pass deep middle to R.Cobb to TEN 38 for 28 yards (A.Adams, R.McCreary). P11 1-10-TEN 38 (3:55) A.Jones left end ran ob at TEN 35 for 3 yards (K.Fulton). 2-7-TEN 35 (3:15) (Shotgun) A.Rodgers pass short right to A.Jones to TEN 31 for 4 yards (D.Cole, A.Adams). 3-3-TEN 31 (2:34) (Shotgun) A.Rodgers pass short right to A.Lazard pushed ob at TEN 8 for 23 yards (R.McCreary). P12 1-8-TEN 8 (2:12) (No Huddle) A.Rodgers pass incomplete short left to C.Watson. 2-8-TEN 8 (2:09) A.Rodgers pass short left to C.Watson for 8 yards, TOUCHDOWN. P13 2-8-TEN 8 (2:09) A.Rodgers pass short left to C.Watson for 8 yards, 3:13 drive, 12:56 elapsed P13 M.Crosby kicks 54 yards from GB 35 to TEN 11. H.Haskins to TEN 37 for 26 yards (A.Amos). Ten 20 GB 17, 7 plays, 69 yards, 3:13 drive, 12:56 elapsed P17 1-10-TEN 37 (1:59) D.Henry left guard to TEN 40 for 3 yards (T.Slaton). GB-T.Slaton was injured during the play. P17 2-7-TEN 40 (1:34) R.Tannehill pass short right to R.Woost to GB 28 for 32 yards (K.Barnes). P17 1-10-GB 28 (:58) (No Huddle) D.Henry left tackle to GB 25 for 3 yards (Q.Walker). P17 2-7-GB 25 (:16) (Shotgun) R.Tannehill pass short right to N.Westbrook-lkhine pushed ob at GB 16 for 9 yards (R.Douglas). P18 END OF QUARTER Times First Downs Efficiencies | | | | | | | | |
| 1-10-TEN 38 (3:55) A Jones left end ran ob at TEN 35 for 3 yards (K.Fulton). 2-7.TEN 35 (3:15) (Shotgun) A.Rodgers pass short right to A.Jones to TEN 31 for 4 yards (D.Cole, A.Adams). 3-3.TEN 31 (2:34) (Shotgun) A.Rodgers pass deep right to A.Lazard pushed ob at TEN 8 for 23 yards (R.McCreary). P12 1-8.TEN 8 (2:12) (No Huddle) A.Rodgers pass incomplete short left to C.Watson. P13 2-8.TEN 8 (2:09) A.Rodgers pass short left to C.Watson for 8 yards, TOUCHDOWN. P13 TWO-POINT CONVERSION ATTEMPT. A.Rodgers pass to A.Jones is complete. ATTEMPT SUCCEEDS. P13 TEN 20 GB 17, 7 plays, 69 yards, 3:13 drive, 12:56 elapsed M.Crosby kicks 54 yards from GB 35 to TEN 11. H.Haskins to TEN 37 for 26 yards (A.Amos). Tennessee Titans at 2:04, (1st play from scrimmage 1:59) 1-10-TEN 37 (1:59) D.Henry left guard to TEN 40 for 3 yards (T.Slaton). GB-T.Slaton was injured during the play. P17 2-7-TEN 40 (1:34) R.Tannehill pass short right to R.Woods to GB 26 for 32 yards (Q.Walker). P17 2-7-GB 25 (:16) (Shotgun) R.Tannehill pass short right to N.Westbrook-Ikhine pushed ob at GB 16 for 9 yards (R.Douglas). P18 END OF QUARTER Times First Downs Efficiencies Tennessee Titans 20 5:12 0 5 0/0 0/0 | | | P11 | | | | | |
| 2-7-TEN 35 (3:15) (Shotgun) A.Rodgers pass short right to A.Jones to TEN 31 for 4 yards (D.Cole, A.Adams). 9-27-TEN 35 (3:15) (Shotgun) A.Rodgers pass short right to A.Jones to TEN 31 for 4 yards (D.Cole, A.Adams). 9-2 3-3-TEN 31 (2:34) (Shotgun) A.Rodgers pass incomplete short left to C.Watson. 912 1-8-TEN 8 (2:12) (No Huddle) A.Rodgers pass incomplete short left to C.Watson. 913 2-8-TEN 8 (2:09) A.Rodgers pass short left to C.Watson for 8 yards, TOUCHDOWN. 913 TWO-POINT CONVERSION ATTEMPT. A.Rodgers pass to A.Jones is complete. ATTEMPT SUCCEEDS. 913 TEN 20 GB 17, 7 plays, 69 yards, 3:13 drive, 12:56 elapsed M.Crosby kicks 54 yards from GB 35 to TEN 11. H.Haskins to TEN 37 for 26 yards (A.Amos). 913 Tennessee Titans at 2:04, (Ist play from scrimmage 1:59) 1-10-TEN 37 (1:59) D.Henry left guard to TEN 40 for 3 yards (T.Slaton). GB-T.Slaton was injured during the play. 917 2-7-TEN 40 (1:34) R.Tannehill pass short right to R.Woods to GB 26 for 32 yards (Q.Walker). 917 2-7-GB 25 (:16) (Shotgun) R.Tannehill pass short right to N.Westbrook-Ikhine pushed ob at GB 16 for 9 yards (R.Douglas). 918 For Was Score First Dwms Efficiencies Tennessee Titans 20 5:12 | | | | | | | | |
| 3-3-TEN 31 (2:34) (Shotgun) A.Rodgers pass deep right to A.Lazard pushed ob at TEN 8 for 23 yards (R.McCreary). P12 1-8-TEN 8 (2:12) (No Huddle) A.Rodgers pass incomplete short left to C.Watson. P13 2-8-TEN 8 (2:09) A.Rodgers pass short left to C.Watson IV PT. A.Rodgers pass to A.Jones is complete. ATTEMPT SUCCEEDS. P13 TWO-POINT CONVERSION ATTEMPT. A.Rodgers pass to A.Jones is complete. ATTEMPT SUCCEEDS. P13 M.Crosby kicks 54 yards from GB 35 to TEN 11. H.Haskins to TEN 37 for 26 yards (A.Amos). Tennessee Titans 2:04. (Ist play from scrimmage 1:59) P14 1-10-TEN 37 (1:59) D.Henry left guard to TEN 40 for 3 yards (T.Slaton. GB 73 yards (K.Barnes). P17 P17 1-10-GB 28 (:58) (No Huddle) D.Henry left tack to GB 25 for 3 yards (Q.Walker). P17 P17 2-7-GB 25 (:16) (Shotgun) R.Tannehill pass short right to R.Woods to SE 25 for 3 yards (Q.Walker). P18 P18 END GP QUARTER Toos 200 S12 0 5 0/0 0/0 Tennessee Titans 20 5:12 0 5 0/0 0/0 0/0 | | | | | | | | |
| 1-8-TEN 8 (2:12) (No Huddle) A.Rodgers pass incomplete short left to C.Watson. P13 2-8-TEN 8 (2:09) A.Rodgers pass short left to C.Watson for 8 yards, TOUCHDOWN. P13 TWO-POINT CONVERSION ATTEMPT. A.Rodgers pass to A.Jones is complete. ATTEMPT SUCCEEDS. P13 M.Crosby kicks 54 yards from GB 35 to TEN 11. H.Haskins to TEN 37 for 26 yards (A.Amos). Tennessee Titans at 2:04, (1st play from scrimmage 1:59) 1-10-TEN 37 (1:59) D.Henry left guard to TEN 40 for 3 yards (T.Slaton). GB-T.Slaton was injured during the play. P17 2-7-TEN 40 (1:34) R.Tannehill pass short right to R.Woods to GB 25 for 3 yards (Q.Walker). P17 2-7-GB 25 (:16) (Shotgun) R.Tannehill pass short right to N.Westbrook-Ikhine pushed ob at GB 16 for 9 yards (R.Douglas). P18 END OF QUARTER Times First Downs Efficiencies Rore R P X T 3 Down 4 Down Tennessee Titans 20 5:12 0 5 0/0 0/0 0/0 | | | P12 | | | | | |
| 2-8-TEN 8 (2:09) A.Rodgers pass short left to C.Watson for 8 yards, TOUCHDOWN. TWO-POINT CONVERSION ATTEMPT. A.Rodgers pass to A.Jones is complete. ATTEMPT SUCCEEDS. P13 M.Crosby kicks 54 yards from GB 35 to TEN 11. H.Haskins to TEN 37 for 26 yards (A.Amos). Tennessee Titans at 2:04, (1st play from scrimmage 1:59) 1-10-TEN 37 (1:59) D.Henry left guard to TEN 40 for 3 yards (T.Slaton). GB-T.Slaton was injured during the play. 2-7-TEN 40 (1:34) R.Tannehill pass short right to R.Woods to GB 25 for 3 yards (Q.Walker). 2-7-GB 25 (:16) (Shotgun) R.Tannehill pass short right to N.Westbrook-Ikhine pushed ob at GB 16 for 9 yards (R.Douglas). P18 END OF QUARTER Time First Downs Efficiencies Score Ros Ros P X Tennessee Titans 20 5:12 0 5 0/0 0/0 | | | 112 | | | | | |
| TWO-POINT CONVERSION ATTEMPT. A.Rodgers pass to A.Jones is complete. ATTEMPT SUCCEEDS. TEN 20 GB 17, 7 plays, 69 yards, 3:13 drive, 12:56 elapsed M.Crosby kicks 54 yards from GB 35 to TEN 11. H.Haskins to TEN 37 for 26 yards (A.Amos). Tennessee Titans at 2:04, (1st play from scrimmage 1:59) 1-10-TEN 37 (1:59) D.Henry left guard to TEN 40 for 3 yards (T.Slaton). GB-T.Slaton was injured during the play. 2-7-TEN 40 (1:34) R.Tannehill pass short right to R.Woods to GB 25 for 3 yards (Q.Walker). 2-7-GB 25 (:16) (Shotgun) R.Tannehill pass short right to N.Westbrook-Ikhine pushed ob at GB 16 for 9 yards (R.Douglas). P18 Efficiencies Core Poss R P X T 3 Down 4 Down Tennessee Titans 20 Sit 2 0 Tennessee Titans | | | P13 | | | | | |
| TEN 20 GB 17, 7 plays, 69 yards, 3:13 drive, 12:56 elapsed M.Crosby kicks 54 yards from GB 35 to TEN 11. H.Haskins to TEN 37 for 26 yards (A.Amos). Tennessee Titans at 2:04, (1st play from scrimmage 1:59) 1-10-TEN 37 (1:59) D.Henry left guard to TEN 40 for 3 yards (T.Slaton). GB-T.Slaton was injured during the play. 2-7-TEN 40 (1:34) R.Tannehill pass short right to R.Woods to GB 28 for 32 yards (K.Barnes). P17 1-10-GB 28 (:58) (No Huddle) D.Henry left tackle to GB 25 for 3 yards (Q.Walker). P17 2-7-GB 25 (:16) (Shotgun) R.Tannehill pass short right to N.Westbrook-Ikhine pushed ob at GB 16 for 9 yards (R.Douglas). P18 Efficiencies Score First Downs Efficiencies Score R P X T 3 Down 4 Down Tennessee Titans 20 5:12 0 5 0/0 0/0 0/0 0/0 | 2-0-12100 | | 115 | | | | | |
| M.Crosby kicks 54 yards from GB 35 to TEN 11. H.Haskins to TEN 37 for 26 yards (A.Amos). Tennessee Titans at 2:04, (1st play from scrimmage 1:59) 1-10-TEN 37 (1:59) D.Henry left guard to TEN 40 for 3 yards (T.Slaton). GB-T.Slaton was injured during the play. 2-7-TEN 40 (1:34) R.Tannehill pass short right to R.Woods to GB 28 for 32 yards (K.Barnes). 1-10-GB 28 (:58) (No Huddle) D.Henry left tackle to GB 25 for 3 yards (Q.Walker). 2-7-GB 25 (:16) (Shotgun) R.Tannehill pass short right to N.Westbrook-Ikhine pushed ob at GB 16 for 9 yards (R.Douglas). P18 END OF QUARTER Time Score Poss R P X X 3 Down 4 Down Tennessee Titans 20 5:12 0 5 0/0 0/0 0/0 | | | | | | | | |
| Tennessee Titans at 2:04, (1st play from scrimmage 1:59) 1-10-TEN 37 (1:59) D.Henry left guard to TEN 40 for 3 yards (T.Slaton). GB-T.Slaton was injured during the play. 2-7-TEN 40 (1:34) R.Tannehill pass short right to R.Woods to GB 28 for 32 yards (K.Barnes). P17 1-10-GB 28 (:58) (No Huddle) D.Henry left tackle to GB 25 for 3 yards (Q.Walker). P17 2-7-GB 25 (:16) (Shotgun) R.Tannehill pass short right to N.Westbrook-lk/ine push do ta GB 16 for 9 yards (R.Douglas). P18 END OF QUARTER Time First Downs Efficiences Score Pos R N 3D on 4 Down Tennessee Titans 20 5:12 0 5 0/0 0/0 | M Crosby kicks 54 y | | I | | | | | |
| 1-10-TEN 37 (1:59) D.Henry left guard to TEN 40 for 3 yards (T.Slaton). GB-T.Slaton was injured during the play. 917 2-7-TEN 40 (1:34) R.Tannehill pass short right to R.Woods to GB 28 for 32 yards (K.Barnes). P17 1-10-GB 28 (:58) (No Huddle) D.Henry left tackle to GB 25 for 3 yards (Q.Walker). 917 2-7-GB 25 (:16) (Shotgun) R.Tannehill pass short right to N.Westbrook-likine pushed ob at GB 16 for 9 yards (R.Douglas). P18 END OF QUARTER Time First Down Efficiencies Score Poss R P X T 3 Down 4 Down Tennessee Titans 20 5:12 0 5 0/0 0/0 0/0 | | | | | | | | |
| 2-7-TEN 40 (1:34) R.Tannehill pass short right to R.Woods to GB 28 for 32 yards (K.Barnes). P17 1-10-GB 28 (:58) (No Huddle) D.Henry left tackle to GB 25 for 3 yards (Q.Walker). P17 2-7-GB 25 (:16) (Shotgun) R.Tannehill pass short right to N.Westbrook-lkine pushed ob at GB 16 for 9 yards (R.Douglas). P18 END OF QUARTER Time First Downs Efficiencies Score Poss R P X T 3 Down 4 Down Tennessee Titans 20 5:12 0 5 0/0 0/0 0/0 | | | | | | | | |
| I-10-GB 28 (:58) (No Huddle) D.Henry left tackle to GB 25 for 3 yards (Q.Walker). P18 2-7-GB 25 (:16) (Shotgun) R.Tannehill pass short right to N.Westbrook-Ikhine pushed ob at GB 16 for 9 yards (R.Douglas). P18 END OF QUARTER Time First Downs Efficiencies Score P08 R P X T 3 Down 4 Down Tennessee Titans 20 5:12 0 5 0/0 0/0 | | | P17 | | | | | |
| 2-7-GB 25 (:16) (Shotgun) R.Tannehill pass short right to N.Westbrook-Ikhine pushed ob at GB 16 for 9 yards (R.Douglas). P18 END OF QUARTER Time First Downs Efficiencies Score Poss R P X T 3 Down 4 Down Tennessee Titans 20 5:12 0 5 0/0 0/0 | | | | | | | | |
| END OF QUARTER Time First Downs Efficiencies Score Poss R P X T 3 Down 4 Down Tennessee Titans 20 5:12 0 5 0/0 0/0 | | | p19 | | | | | |
| Score Poss R P X T 3 Down 4 Down Tennessee Titans 20 5:12 0 5 0/0 0/0 | | | 110 | | | | | |
| Tennessee Titans 20 5:12 0 5 0 0 0/0 | Quintie | | | | | | | |
| Green Bay Packers 17 9:48 2 5 0 7 3/4 0/0 | Tennessee Titans | | | | | | | |
| | Green Bay Packers | s 17 9:48 2 5 0 7 3/4 0/0 | | | | | | |

| CHDOWN. elapsed or 9 yards (Q.Walker). 3 43 for 19 yards (R.Ford). ouglas at GB 12. R.Douglas to GB 34 for 22 yards s injured during the play. ay. D.Long). | P15 |
|--|---|
| elapsed or 9 yards (Q.Walker). 3 43 for 19 yards (R.Ford). ouglas at GB 12. R.Douglas to GB 34 for 22 yards s injured during the play. 19. | |
| elapsed or 9 yards (Q.Walker). 3 43 for 19 yards (R.Ford). ouglas at GB 12. R.Douglas to GB 34 for 22 yards s injured during the play. 19. | |
| or 9 yards (Q.Walker). 3 43 for 19 yards (R.Ford). ouglas at GB 12. R.Douglas to GB 34 for 22 yards s injured during the play. 19. | P20 |
| or 9 yards (Q.Walker). 3 43 for 19 yards (R.Ford). ouglas at GB 12. R.Douglas to GB 34 for 22 yards s injured during the play. 19. | P2(|
| 3 43 for 19 yards (R.Ford). uglas at GB 12. R.Douglas to GB 34 for 22 yards s injured during the play. zy. | P2(|
| 3 43 for 19 yards (R.Ford). uglas at GB 12. R.Douglas to GB 34 for 22 yards s injured during the play. zy. | P2(|
| 3 43 for 19 yards (R.Ford). uglas at GB 12. R.Douglas to GB 34 for 22 yards s injured during the play. zy. | P2(|
| 3 43 for 19 yards (R.Ford). uglas at GB 12. R.Douglas to GB 34 for 22 yards s injured during the play. zy. | P2(|
| 3 43 for 19 yards (R.Ford). uglas at GB 12. R.Douglas to GB 34 for 22 yards s injured during the play. zy. | P20 |
| ouglas at GB 12. R.Douglas to GB 34 for 22 yards s injured during the play. 19. | P2(|
| ouglas at GB 12. R.Douglas to GB 34 for 22 yards s injured during the play. 19. | P2(|
| ouglas at GB 12. R.Douglas to GB 34 for 22 yards s injured during the play. 19. | P20 |
| ouglas at GB 12. R.Douglas to GB 34 for 22 yards s injured during the play. 19. | P20 |
| ouglas at GB 12. R.Douglas to GB 34 for 22 yards s injured during the play. 19. | |
| s injured during the play. | |
| ty. | |
| ty. | |
| | |
| D.Long). | |
| D.Long). | |
| | |
| | |
| L | |
| | |
| s injured during the play. GB-Q.Walker was injured durin | g |
| | |
| | |
| TEN 44 for 24 yards (R.Stonehouse). | |
| | |
| obert). | |
| | |
| | |
| | |
| | |
| | |
| | |
| | |
| | |
| | |
| | |
| B 19 for 13 yards (D.Hilliard; D.Cole). | |
| | |
| alu). | |
| very). | |
| | P1 |
| 5 for -1 yards (T.Avery). | |
| T.Avery). | |
| Byard). | P1 |
| D.Long). | |
| | TEN 44 for 24 yards (R.Stonchouse). abert). B 19 for 13 yards (D.Hilliard; D.Cole). alu). (rey). 5 for -1 yards (T.Avery). T.Avery). Byard). |

| | Tennessee Titans vs Green Bay Packers at Lambeau Fie |
|------------|--|
| 3-19-GB 38 | (2:39) (Shotgun) A.Rodgers pass deep middle to C.Watson to TEN 44 for 18 yards (J.Kalu). |

4-1-TEN 44 (2:12) (No Huddle, Shotgun) A.Jones up the middle to TEN 44 for no gain (D.Long).

Tennessee Titans at 2:04

1-10-TEN 44 (2:04) L.Clark reported in as eligible. R.Tannehill pass deep left to T.Burks to GB 5 for 51 yards (J.Alexander).

Two-Minute Warning

2-6-GB 6 (1:14) R.Tannehill kneels to GB 7 for -1 yards.

3-7-GB 7 (:38) R.Tannehill kneels to GB 8 for -1 yards.

| END OF QUARTER | | Time | F | irst D | owns | | Efficiencies | | |
|-------------------|-------|------|---|--------|------|---|--------------|--------|--|
| | Score | | R | Р | х | Т | 3 Down | 4 Down | |
| Tennessee Titans | 27 | 7:51 | 0 | 3 | 0 | 3 | 1/4 | 0/0 | |
| Green Bay Packers | 17 | 7:09 | 0 | 2 | 0 | 2 | 2/6 | 0/2 | |

Miscellaneous Statistics Report

Tennessee Titans vs Green Bay Packers

11/17/2022 at Lambeau Field

Ten Longest Plays for Tennessee Titans

| Yards | Qtr | Play Start | Play Description |
|-------|-----|-------------|--|
| 51 | 4 | 1-10-TEN 44 | (2:04) L.Clark reported in as eligible. R.Tannehill pass deep left to T.Burks to GB 5 for 51 yards (J.Alexander). |
| 43 | 1 | 3-7-TEN 20 | (14:05) (Shotgun) R.Tannehill pass deep middle to T.Burks to GB 37 for 43 yards (K.Nixon). |
| 42 | 3 | 2-4-TEN 49 | (6:48) R.Tannehill pass short left to D.Henry to GB 9 for 42 yards (A.Amos). |
| 32 | 3 | 2-7-TEN 40 | (1:34) R.Tannehill pass short right to R.Woods to GB 28 for 32 yards (K.Barnes). |
| 31 | 3 | 2-7-TEN 12 | (7:38) (Shotgun) R.Tannehill pass deep left to C.Okonkwo ran ob at TEN 43 for 31 yards [D.Lowry]. |
| 19 | 4 | 3-9-TEN 38 | (12:14) (Shotgun) R.Tannehill pass short left to N.Westbrook-Ikhine pushed ob at GB 43 for 19 yards (R.Ford). |
| 16 | 4 | 1-10-GB 16 | (15:00) (Shotgun) R.Tannehill pass deep middle to A.Hooper for 16 yards, TOUCHDOWN. |
| 14 | 1 | 1-10-GB 14 | (10:36) (Shotgun) R.Tannehill pass short left to D.Hilliard for 14 yards, TOUCHDOWN. |
| 9 | 1 | 1-10-GB 37 | (13:25) D.Henry left guard to GB 28 for 9 yards (A.Amos, K.Barnes). |
| 9 | 2 | 3-10-TEN 41 | (12:23) (Shotgun) R.Tannehill pass short left to A.Hooper to GB 49 for 10 yards (R.Ford). Green Bay challenged the first down ruling, and the play was REVERSED. (Shotgun) R.Tannehill pass short left to A.Hooper to 50 for 9 yards (R.Ford). |

Ten Longest Plays for Green Bay Packers

| Yards | Qtr | Play Start | Play Description |
|-------|-----|------------|--|
| 28 | 3 | 2-7-GB 34 | (4:36) (Shotgun) A.Rodgers pass deep middle to R.Cobb to TEN 38 for 28 yards (A.Adams, R.McCreary). |
| 24 | 1 | 2-9-GB 36 | (4:51) A.Rodgers pass deep right to R.Cobb to TEN 40 for 24 yards (K.Byard). |
| 23 | 3 | 3-3-TEN 31 | (2:34) (Shotgun) A.Rodgers pass deep right to A.Lazard pushed ob at TEN 8 for 23 yards (R.McCreary). |
| 18 | 4 | 3-19-GB 38 | (2:39) (Shotgun) A.Rodgers pass deep middle to C.Watson to TEN 44 for 18 yards (J.Kalu). |
| 14 | 1 | 3-9-TEN 14 | (:05) (No Huddle) A.Rodgers pass short left to C.Watson for 14 yards, TOUCHDOWN. |
| 14 | 3 | 1-10-GB 43 | (13:35) (Shotgun) A.Jones right end to TEN 43 for 14 yards (K.Byard, D.Cole). |
| 12 | 4 | 3-11-GB 35 | (4:14) (Shotgun) A.Rodgers pass short middle to A.Lazard to GB 47 for 12 yards (K.Byard). |
| | - | | |

2 2-8-GB 24 (:23) (Shotgun) A.Rodgers pass short middle to A.Jones to GB 35 for 11 yards (K.Byard). 11

11 3 3-10-TEN 31 (10:34) (Shotqun) A.Rodgers pass short right to A.Lazard ran ob at TEN 20 for 11 yards (T.Mitchell).

10 1 2-12-TEN 42 (3:23) (Shotgun) A.Rodgers pass short left to A.Dillon to TEN 32 for 10 yards (D.Long).

| Touchd | own Scoring Information | | | 0 | offense D | efense | Special | Teams | | |
|----------|-------------------------|----|------|-----------|------------|--------|---------|-------|----|------|
| VISITO | R Tennessee Titans | | | | 4 | 0 | | 0 | | |
| HOME | Green Bay Packers | | | | 2 | 0 | | 0 | | |
| Player 9 | Scoring Information | | | | | | | | | |
| Club P | layer | TD | Rush | Rec KO TD | Punt Int T | D Fum | Misc | FG | XP | 2Pt |
| | | | TD | TD | TD | TD | TD | | | Rush |

| TEN | A.Hooper | 0 | 0 | 2 | 0 | 0 | 0 | 0 | 0 | 0 | 0 | 0 | 0 | 0 | 12 |
|-----|------------|---|---|---|---|---|---|---|---|---|---|---|---|---|----|
| TEN | D.Henry | 0 | 1 | 0 | 0 | 0 | 0 | 0 | 0 | 0 | 0 | 0 | 0 | 0 | 6 |
| TEN | D.Hilliard | 0 | 0 | 1 | 0 | 0 | 0 | 0 | 0 | 0 | 0 | 0 | 0 | 0 | 6 |
| TEN | J.Lambo | 0 | 0 | 0 | 0 | 0 | 0 | 0 | 0 | 0 | 3 | 0 | 0 | 0 | 3 |
| GB | C.Watson | 0 | 0 | 2 | 0 | 0 | 0 | 0 | 0 | 0 | 0 | 0 | 0 | 0 | 12 |
| GB | M.Crosby | 0 | 0 | 0 | 0 | 0 | 0 | 0 | 0 | 1 | 0 | 0 | 0 | 0 | 3 |
| GB | A.Jones | 0 | 0 | 0 | 0 | 0 | 0 | 0 | 0 | 0 | 0 | 0 | 1 | 0 | 2 |

2Pt Sfty Points

Rec

| Possession Detail | First Ha | alf | Second | Half | Game | e |
|-----------------------------|----------|-------|---------|-------|---------|-------|
| | Visitor | Home | Visitor | Home | Visitor | Home |
| Largest Lead | 8 | 0 | 11 | 0 | 11 | 0 |
| Drives Leading | 3 | 0 | 6 | 0 | 9 | 0 |
| Time of Possession Leading | 14:56 | 0:00 | 13:03 | 0:00 | 27:59 | 0:00 |
| Largest Deficit | 0 | -8 | 0 | -11 | 0 | -11 |
| Drives Trailing | 0 | 4 | 0 | 6 | 0 | 10 |
| Time of Possession Trailing | 0:00 | 10:35 | 0:00 | 16:57 | 0:00 | 27:32 |
| Times Score Tied Up | | 0 | | 0 | | 0 |
| Lead Changes | | 1 | | 0 | | 1 |

Playtime Percentage Percent of playtime per player on offense, defense and special teams (Unofficial)

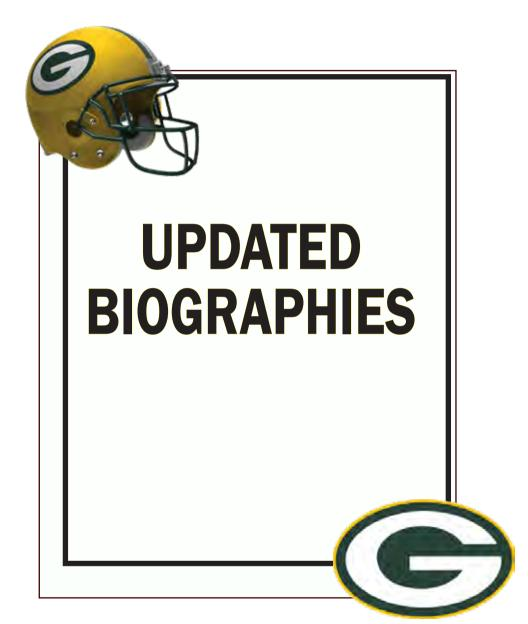
| | Те | nnessee Tita | ans | | | | Gre | en Bay Pack | ers | | |
|-----------------------|----------|--------------|------------------|---------|------------|--------------|-----|-------------|---------|---------|----------|
| | | Offense | Defense | Special | Teams | | | Offense | Defense | Special | Teams |
| A Brewer | G | 66 100% | | 4 | 18% | J Runyan | G | 61 100% | | 2 | 9% |
| D Daley | т | 66 100% | | 4 | 18% | J Myers | С | 61 100% | | 2 | 9% |
| N Davis | G | 66 100% | | 4 | 18% | Y Nijman | т | 61 100% | | 2 | 9% |
| N Petit-Frere | т | 66 100% | | 4 | 18% | A Rodgers | QB | 61 100% | | | |
| D Radunz | Т | 66 100% | | | | D Bakhtiari | т | 61 100% | | | |
| R Tannehill | QB | 66 100% | | | | E Jenkins | G | 61 100% | | | |
| N Westbrook-Ikhine | WR | 52 79% | | | | A Lazard | WR | 56 92% | | | |
| R Woods | WR | 50 76% | | | | C Watson | WR | 49 80% | | | |
| G Swaim | TE | 47 71% | | 8 | 36% | A Jones | RB | 40 66% | | | |
| D Henry | RB | 47 71% | | | | R Tonyan | TE | 36 59% | | | |
| T Burks | WR | 33 50% | | | | R Cobb | WR | 34 56% | | 1 | 5% |
| C Okonkwo | TE | 30 45% | | 16 | 73% | A Dillon | RB | 29 48% | | | |
| A Hooper | TE | 30 45% | | | | S Watkins | WR | 22 36% | | | |
| T Carter | FB | 13 20% | | 12 | 55% | J Deguara | TE | 16 26% | | 12 | 55% |
| D Hilliard | RB | 12 18% | | 11 | 50% | M Lewis | TE | 16 26% | | 2 | 9% |
| H Haskins | RB | 7 11% | | 16 | 73% | S Toure | WR | 4 7% | | | |
| C Hollister | WR | 7 11% | | 13 | 59% | T Davis | TE | 3 5% | | 18 | 82% |
| C Levin | С | 1 2% | | 4 | 18% | R Douglas | СВ | | 66 100% | 8 | 36% |
| L Clark | Т | 1 2% | | 4 | 18% | A Amos | FS | | 66 100% | 5 | 23% |
| K Byard | FS | | 61 100% | | | J Alexander | CB | | 66 100% | 4 | 18% |
| D Long | LB | | 61 100% | | | D Savage | SS | | 65 98% | 8 | 36% |
| R McCreary | CB | | 61 100% | | | Q Walker | LB | | 57 86% | 8 | 36% |
| A Adams | SS | | 60 98% | 2 | 9% | P Smith | LB | | 57 86% | 4 | 18% |
| J Simmons | DT | | 54 89% | | 5% | K Clark | NT | | 54 82% | 4 | 18% |
| J Kalu | FS | | 51 84% | | 59% | J Reed | DT | | 53 80% | 4 | 18% |
| K Fulton | CB | | 43 70% | | | D Lowry | DE | | 50 76% | 6 | 27% |
| M Edwards | DT | | 41 67% | | 9% | K Barnes | LB | | 44 67% | | |
| R Weaver | LB | | 34 56% | | 9% | K Enagbare | LB | | 36 55% | 4 | 18% |
| T Tart | DT | | 30 49% | | 18% | R Ford | SS | | 35 53% | 7 | 32% |
| D Autry | DE | | 27 44% | | 5% | J Garvin | LB | | 25 38% | 8 | 36% |
| T Avery | CB | | 20 33% | | 55% | T Slaton | DT | | 22 33% | 6 | 27% |
| S Okuayinonu | DE | | 19 31% | | | D Wyatt | DT | | 15 23% | | |
| D Walker | DE | | 19 31% | | 720/ | I McDuffie | LB | | 8 12% | 16 | 73% |
| M Rice D Cole | LB LB | | 18 30% 16 26% | | 73% 82% | L Hamilton | LB | | 5 8% | 5 | 23% |
| J Schobert | LB | | 15 25% | | 82% 18% | K Nixon | CB | | 1 2% | 16 | 73% |
| | | | | | 18% 9% | J Abram | SS | | 1 2% | 11 | 50% |
| K Strong | DE | | | | 9% 9% | E Wilson | LB | | | 16 | 73% |
| G Mabin T Mitchell | CB CB | | 12 20% 8 13% | | 9% 14% | D Leavitt | FS | | | 16 | 73% |
| L Murchison | DT | | 8 13% | | 9% | C Ballentine | CB | | | 11 | 50% |
| J Jones | LB | | 0 13% | 18 | 9% 82% | | RB | | | 9 | 41% |
| D Harris | CB | | | 18 | 82% 45% | T Carpenter | SS | | | 7 | 32% |
| J Lambo | K | | | 9 | 45% 41% | - | к | | | 6 | 27% |
| M Cox | LS | | | 9 7 | 41% 32% | P O'Donnell | P | | | 6 | 27% |
| C Board | WR | | | 7 | | J Coco | LS | | | 6 | 27% |
| Ciboaru | VVR | | | / | JZ-70 | | | | | 5 | <u> </u> |

R Stonehouse

Р

т

2 9%





AT A GLANCE

- » A fourth-year player out of Mississippi State, was selected by the Raiders in the first round (No. 27 overall) of the 2019 NFL Draft.
- 33 He played in 36 games with 34 starts for Las Vegas, registering 246 tackles (156 solo), 12 passes defensed, three interceptions, eight tackles for a loss, nine QB hits and a fumble recovery on defense and nine tackles on special teams.
- » Started six of eight games he played in for the Raiders this season and was No. 2 on the team in both tackles (48) and solo 33
- In 2021, he started all 14 games he appeared in for Las Vegas and set a career high with 114 tackles (63 solo) while adding an INT, four passes defensed and a forced fumble.

2022 SEASON: Has appeared in two games after being claimed off waivers from the Las Vegas Raiders on Nov. 10... Has recorded special teams and registered a tackle.

REGULAR-SEASON COMPARISON: DEFENSIVE - PHILADELPHIA EAGLES

| | | | | 1 | ACKLES | | | | | | | | N | AISC | |
|----------|------------|-----|-------|-----|--------|------|------|------|-----|-----|----|-----|----|------|----|
| DATE | OPP | W/L | GP/GS | TOT | SOLO | ASST | SACK | YDS. | INT | TFL | PD | QBH | TD | FF | FR |
| 10/24/21 | LV vs. PHI | Ŵ | S | 6 | 4 | 2 | 0.0 | 0.0 | 0 | 0 | 1 | 0 | 0 | 0 | 1 |
| TOTALS | | 1/0 | 1/1 | 6 | 4 | 2 | 0.0 | 0.0 | 0 | 0 | 1 | 0 | 0 | 0 | 1 |

JOHNATHAN ABRAM'S NFL REGULAR-SEASON DEFENSIVE STATISTICS

| | | | | | | | TAC | KLE | 3 | | | IN | TERC | EPT | 101 | IS | | | | | | 8 | Т | | MI | SC |
|--------|---------|----|----|-----|-----|----|-----|-----|-----|-----|-----|----|------|-----|-----|----|----|----|----|-----|----|-----|----|----|----|----|
| YEAR | TEAM | GP | GS | TK | S | A | TFL | YDS | SK | YDS | QBH | NO | YDS | LG | TD | PD | FF | FR | TD | YDS | ТΚ | S A | FF | FR | S | Α |
| 2019 | Raiders | 1 | 1 | 5 | 1 | 4 | 0 | 0 | 0.0 | 0.0 | 0 | 0 | 0 | 0 | 0 | 1 | 0 | 0 | 0 | 0 | 0 | 0 0 | 0 | 0 | 0 | 0 |
| 2020 | Raiders | 13 | 13 | 79 | 57 | 22 | 3 | 5 | 0.0 | 0.0 | 4 | 2 | 29 | 24 | 0 | 6 | 0 | 0 | 0 | 0 | 7 | 3 4 | 0 | 1 | 0 | 0 |
| 2021 | Raiders | 14 | 14 | 114 | 63 | 51 | 5 | 13 | 0.0 | 0.0 | 3 | 1 | 6 | 6 | 0 | 4 | 0 | 1 | 0 | 0 | 2 | 1 1 | 0 | 0 | 0 | 0 |
| 2022 | Raiders | 8 | 6 | 48 | 35 | 13 | 0 | 0 | 0.0 | 0.0 | 2 | 0 | 0 | 0 | 0 | 1 | 0 | 0 | 0 | 0 | 0 | 0 0 | 0 | 0 | 0 | 0 |
| 2022 | Packers | 2 | 0 | 0 | 0 | 0 | 0 | 0 | 0.0 | 0.0 | 0 | 0 | 0 | 0 | 0 | 0 | 0 | 0 | 0 | 0 | 2 | 1 1 | 0 | 0 | 0 | 0 |
| 2022 | TOTAL | 10 | 6 | 48 | 35 | 13 | 0 | 0 | 0.0 | 0.0 | 2 | 0 | 0 | 0 | 0 | 1 | 0 | 0 | 0 | 0 | 2 | 1 1 | 0 | 0 | 0 | 0 |
| NFL TO | DTALS | 38 | 34 | 246 | 156 | 90 | 8 | 18 | 0.0 | 0.0 | 9 | 3 | 35 | 24 | 0 | 12 | 0 | 1 | 0 | 0 | 11 | 5 6 | 0 | 1 | 0 | 0 |

SINGLE-GAME HIGHS: DEFENSIVE

| Total Tackles | 13 at Carolina Panthers, Sep 13, 2020 12 at Los Angeles Chargers, Sep 11, 2022 2 more at 12. |
|---------------------------------------|--|
| Solo Tackles | 9 at Los Angeles Chargers, Sep 11, 2022 9 at Carolina Panthers, Sep 13, 2020 |
| Passes Defensed | 1 vs. Arizona Cardinals, Sep 18, 2022 1 vs. Washington Football Team, Dec 05, 2021 10 more at 1. |
| Fumble Recoveries Tackles For Loss | 1 vs. Philadelphia Eagles, Oct 24, 2021 2 at Cleveland Browns, Dec 20, 2021 1 vs. Washington Football Team, Dec 05, 2021 5 more at 1. |

2022 GXG REGULAR SEASON (RAIDERS/PACKERS)

| DATE | OPPONENT | P/S | TK | S | Α | SK | YDS | INT | PD | FF | FR |
|--------|-------------|------|----|------|------|-----|------|-------|----|-----|-----|
| 09/11 | at Chargers | S | 12 | 9 | 3 | 0.0 | 0.0 | 0 | 0 | 0 | 0 |
| 09/18 | Cardinals | S | 7 | 5 | 2 | 0.0 | 0.0 | 0 | 1 | 0 | 0 |
| 09/25 | at Titans | S | 5 | 4 | 1 | 0.0 | 0.0 | 0 | 0 | 0 | 0 |
| 10/02 | Broncos | S | 5 | 3 | 2 | 0.0 | 0.0 | 0 | 0 | 0 | 0 |
| 10/10 | at Chiefs | S | 3 | 3 | 0 | 0.0 | 0.0 | 0 | 0 | 0 | 0 |
| 10/23 | Texans | S | 8 | 6 | 2 | 0.0 | 0.0 | 0 | 0 | 0 | 0 |
| 10/30 | at Saints | Р | 2 | 0 | 2 | 0.0 | 0.0 | 0 | 0 | 0 | 0 |
| 11/06 | at Jaguars | Р | 6 | 5 | 1 | 0.0 | 0.0 | 0 | 0 | 0 | 0 |
| | - | | We | nt i | froi | m R | aide | rs to | Pa | cke | rs. |
| 11/13 | Cowboys | Р | 0 | 0 | 0 | 0.0 | 0.0 | 0 | 0 | 0 | 0 |
| 11/17 | Titans | Р | 0 | 0 | 0 | 0.0 | 0.0 | 0 | 0 | 0 | 0 |
| 2022 T | OTALS | 10-6 | 48 | 35 | 13 | 0.0 | 0.0 | 0 | 1 | 0 | 0 |

Interceptions 1 at Denver Broncos, Oct 17, 2021 1 at Atlanta Falcons, Nov 29, 2020 ..1 more at 1. Interception Return Yards 24 at New England Patriots, Sep 27, 2020 6 at Denver Broncos, Oct 17, 2021 3 at Los Angeles Chargers, Nov 08, 2020 Snecial Teams Tackles 2 vs. Indianapolis Colts, Dec 13, 2020 Special Teams Fumble Recoveries 1 vs. Buffalo Bills. Oct 04, 2020

C 2022 GREEN BAY PACKERS



Ht: 5-10 | Wt: 196 | Born: February 9, 1997 | NFL Games Played/Started: 58/56 | Acquired: D1-18

AT A GLANCE

- In 2021, was voted a captain by his teammates for the first time in his career, but a shoulder injury in Week 4 limited him to four regular-season games and one postseason contest
- 33 After leading the team in passes defensed for the third straight season (13 in 2020, 23 in 2019, 15 in 2018), was named to his first career Pro Bowl, earned second-team All-Pro honors from The Associated Press and was selected to the All-NFC team by the Pro Football Writers of America in 2020.
- Named a Pro Bowl alternate after starting all 16 games and posting a career-high 23 passes defensed in 2019. Also started both postseason contests and ranked No. 2 on the team with 13 tackles (10 solo). Was named to the PFWA's All-Rookie team in 2018, becoming just the second Packers CB to be honored since 1974 (CB 33
- Casey Hayward, 2012).
- Appeared in 13 games with 11 starts as a rookie and ranked No. 2 on the team with 76 tackles (61 solo) while adding a half-sack, three tackles for a loss, an interception and a QB pressure. Earned second-team All-Atlantic Coast Conference recognition as a sophomore in 2016 after posting a team-high five INTs (tied for No. 11 in the country) along with a career-best 39 tackles (31 solo) and 14 passes defensed.

2022 SEASON: Has started 10 games, missing most of Week 3 and all of Week 4 with a groin injury. .Has recorded 35 tackles (26 solo), two tackles for a loss and 10 passes defensed (No. 1 on the team, No. 5 in the NFL)...Leads the team with a career-high three interceptions (t-No. 8 in the league)...At Minnesota (Sept. 11): Registered five tackles (four solo)...Vs. Chicago (Sept. 18): Posted three tackles (two solo), a tackle for a loss, a pass defensed and with just over two minutes left in the game, cut in front of WR Equanimeous St. Brown to pick off a OB Justin Fields pass at the Chicago 39-yard line...At Tampa Bay (Sept. 25): Played six snaps before a groin injury ended his day...Vs. New England (Oct. 2): Inactive (groin)...Vs. N. N. Y. Giants (Cot. 9): One of five players to play all 61 defensive snaps, recording five tackles (four solo) and a tackle for a loss when took down RB Saquon Barkley for a loss of 4 yards on a screen pass on third-and-13 in the first quarter. Later in the first quarter, chased Barkley down to knock him out of bounds on a gain of a yard...Vs. N.Y. Jets (Oct. 16): One of five Packers to play all 55 defensive snaps, recording three tackles (all solo) and and build further passes defensed to be for the thin or a units of build and build and build further passes defensed to be for the third most in a single game in his career. Two of the three passes defensed to be for the third most in a single game in his career. Two of the three passes defensed came on third down, forcing a 53-yard field goal that was missed and a punt. At Washington (Oct. 23): One of three players to play all 74 defensive snaps, posting four tackles (two solo). At B Buffalo (Oct. 30): Played in 58 of 59 defensive snaps, recording a tackle (assist). a team-best four passes defensed (tild store)...At burnal (tell: so), rayed in so to belefisive sings, feedining a tackie (assis), a team-best four passes defensed (tild for second most in a single game in his career) and intercepted QB Josh Allen at the GB 3-yard line with just over 10 minutes left in the fourth quarter...At Detroit (Nov. 6): Played on 61 of 62 defensive snaps, recording two tackles (both solo), a pass defensed and picked of QB Jared Goff just across midfield early in the third quarter and returned it 29 yards to the Detroit 29-yard line. It marked the first time he registered INTs in back-to-back games...Vs. Dallas (Nov. 13): Played on all 83 defensive snaps and tied for No. 2 on the team with nine tackles (seven solo) and registered a pass defensed. The nine total tackles are the third most in a game in his career and the seven solo tackles tied for the second most he registered in a game... Vs. Tennessee (Nov. 17): One of three Packers to play all 66 defensive snaps and posted four tackles (two solo).

REGULAR-SEASON COMPARISON: DEFENSIVE - PHILADELPHIA EAGLES

| | | | | 1 | ACKLES | | | | | | | | | AISC | |
|---------|------------|-----|-------|-----|--------|------|------|------|-----|-----|----|-----|----|------|----|
| DATE | OPP | W/L | GP/GS | TOT | SOLO | ASST | SACK | YDS. | INT | TFL | PD | QBH | TD | FF | FR |
| 9/26/19 | GB vs. PHI | Ĺ | S | 2 | 1 | 1 | 0.0 | 0.0 | 0 | 0 | 0 | 0 | 0 | 0 | 0 |
| 12/6/20 | GB vs. PHI | W | S | 1 | 1 | 0 | 0.0 | 0.0 | 0 | 0 | 2 | 0 | 0 | 0 | 0 |
| TOTALS | | 1/1 | 2/2 | 3 | 2 | 1 | 0.0 | 0.0 | 0 | 0 | 2 | 0 | 0 | 0 | 0 |

| JAIR | | ANDER'S NF | L R | REG | UL | AR | R-SE | AS | DN | DEF | ENS | SIV | E ST | FA 1 | ris | ТІС | S | | | | | | | | | | |
|--------|---------|------------|------|-----|-----|----|------|-----|-----|-----|-----|-----|------|-------------|-----|-----|----|----|----|-----|----|---|------------|----|----|----|----|
| | | | | | | | TAC | KLE | S | | | IN | TERC | EPT | 101 | IS | | | | | | | S 1 | 1 | | MI | SC |
| YEAR | TEAM | GP | GS | TK | S | Α | TFL | YDS | SK | YDS | QBH | NO | YDS | LG | TD | PD | FF | FR | TD | YDS | ΤK | S | A | FF | FR | S | Α |
| 2018 | Packers | 13 | 11 | 76 | 61 | 15 | 3 | 27 | 0.5 | 3.0 | 1 | 1 | 27 | 27 | 0 | 15 | 0 | 0 | 0 | 0 | 2 | 2 | 0 | 0 | 2 | 0 | 0 |
| 2019 | Packers | 16 | 16 | 63 | 41 | 22 | 2 | 4 | 0.0 | 0.0 | 0 | 2 | 37 | 37 | 0 | 23 | 1 | 1 | 0 | 0 | 0 | 0 | 0 | 0 | 0 | 0 | 0 |
| 2020 | Packers | 15 | 15 | 51 | 40 | 11 | 2 | 6 | 1.0 | 4.0 | 1 | 1 | -4 | 0 | 0 | 13 | 1 | 0 | 0 | 0 | 0 | 0 | 0 | 0 | 0 | 0 | 0 |
| 2021 | Packers | 4 | 4 | 13 | 9 | 4 | 0 | 0 | 0.0 | 0.0 | 0 | 1 | 30 | 30 | 0 | 3 | 0 | 0 | 0 | 0 | 0 | 0 | 0 | 0 | 0 | 0 | 0 |
| 2022 | Packers | 10 | 10 | 35 | 26 | 9 | 2 | 7 | 0.0 | 0.0 | 0 | 3 | 32 | 29 | 0 | 10 | 0 | 0 | 0 | 0 | 0 | 0 | 0 | 0 | 0 | 0 | 0 |
| NFL TO | DTALS | 58 | 56 2 | 238 | 177 | 61 | 9 | 44 | 1.5 | 7.0 | 2 | 8 | 122 | 37 | 0 | 64 | 2 | 1 | 0 | 0 | 2 | 2 | 0 | 0 | 2 | 0 | 0 |

| JAIR | E ALEX | ANDER'S N | NFL I | PO | ST | S | EAS | ON | DE | FEN | SIVI | S . | ТАТ | IST | | S | | | | | | | | | | | |
|--------|---------|-----------|-------|----|----|---|-----|------|-----|-----|------|------------|------|-----|-----|----|----|----|----|-----|----|---|----|----|----|----|----|
| | | | | | | | T/ | ACKL | ES | | | IN | TERC | EPT | ION | S | | | | | | | ST | | | MI | SC |
| YEAR | TEAM | GP | GS | TK | S | A | TFL | YDS | SK | YDS | QBH | NO | YDS | LG | TD | PD | FF | FR | TD | YDS | ТΚ | S | A | FF | FR | S | Α |
| 2019 | Packers | 2 | 2 | 13 | 10 | 3 | 0 | 0 | 0.0 | 0.0 | 0 | 0 | 0 | 0 | 0 | 1 | 0 | 0 | 0 | 0 | 0 | 0 | 0 | 0 | 0 | 0 | 0 |
| 2020 | Packers | 2 | 2 | 4 | 3 | 1 | 1 | 3 | 0.0 | 0.0 | 0 | 2 | 16 | 16 | 0 | 3 | 0 | 0 | 0 | 0 | 0 | 0 | 0 | 0 | 0 | 0 | 0 |
| 2021 | Packers | 1 | 0 | 0 | 0 | 0 | 0 | 0 | 0.0 | 0.0 | 0 | 0 | 0 | 0 | 0 | 0 | 0 | 0 | 0 | 0 | 0 | 0 | 0 | 0 | 0 | 0 | 0 |
| NFL TO | DTALS | 5 | 4 | 17 | 13 | 4 | 1 | 3 | 0.0 | 0.0 | 0 | 2 | 16 | 16 | 0 | 4 | 0 | 0 | 0 | 0 | 0 | 0 | 0 | 0 | 0 | 0 | 0 |

SINGLE-GAME HIGHS: DEFENSIVE

| Total Tackles | 12 vs. Atlanta Falcons, Dec 09, 2018 10 vs. Minnesota Vikings, Sep 16, 2018 |
|-----------------|--|
| Solo Tackles | 10 vs. Atlanta Falcons, Dec 09, 2018 7 vs. Dallas Cowboys, Nov 13, 2022 2 more at 7. |
| Sacks | 1.0 at Minnesota Vikings, Sep 13, 2020 0.5 vs. Minnesota Vikings, Sep 16, 2018 |
| Passes Defensed | 5 at Los Angeles Rams, Oct 28, 2018 4 at Buffalo Bills, Oct 30, 2022 1 more at 4. |
| Forced Fumbles | 1 at Chicago Bears, Jan 03, 2021 1 vs. Denver Broncos, Sep 22, 2019 |

| Fumble Recoveries | 1 vs. Denver Broncos, Sep 22, 2019 |
|---------------------------|---|
| Tackles For Loss | 1 vs. New York Giants, Oct 09, 2022 |
| | 1 vs. Chicago Bears, Sep 18, 2022 7 more at 1. |
| Interceptions | 1 at Detroit Lions, Nov 06, 2022 |
| | 1 at Buffalo Bills, Oct 30, 2022 6 more at 1. |
| Interception Return Yards | 37 at Dallas Cowboys, Oct 06, 2019 |
| | 30 at San Francisco 49ers, Sep 26, 2021 |
| Safeties | 1 at Minnesota Vikings, Sep 13, 2020 |
| Safeties | |

2022 GXG REGULAR SEASON (PACKERS)

| DATE | OPPONENT | P/S | TK | SÀ | SK | YDS | INT | PD | FF | FR |
|--------|---------------|-------|----|------|------|------|------|------|----|----|
| 09/11 | at Vikings | S | 5 | 41 | 0.0 | 0.0 | 0 | 0 | 0 | 0 |
| 09/18 | Bears | S | 3 | 21 | 0.0 | 0.0 | 1 | 1 | 0 | 0 |
| 09/25 | at Buccaneers | S | 0 | | 0.0 | | | 0 | 0 | 0 |
| 10/02 | Patriots | | | 0 | N IN | ACTI | VE L | IST. | | |
| 10/09 | Giants | S | 5 | 41 | 0.0 | 0.0 | 0 | 0 | 0 | 0 |
| 10/16 | Jets | S | 3 | 30 | 0.0 | 0.0 | 0 | 3 | 0 | 0 |
| 10/23 | at Commanders | S | 3 | 21 | 0.0 | 0.0 | 0 | 0 | 0 | 0 |
| 10/30 | at Bills | S | 1 | 01 | 0.0 | 0.0 | 1 | 4 | 0 | 0 |
| 11/06 | at Lions | S | 2 | 20 | | | 1 | 1 | 0 | 0 |
| 11/13 | Cowboys | S | 9 | 72 | 0.0 | 0.0 | 0 | 1 | 0 | 0 |
| 11/17 | Titans | S | 4 | 22 | 0.0 | 0.0 | 0 | 0 | 0 | 0 |
| 2022 T | OTALS | 10-10 | 35 | 26 9 | 0.0 | 0.0 | 3 | 10 | 0 | 0 |



C

Ht: 6-0 | Wt: 214 | Born: April 29, 1993 | NFL Games Played/Started: 120/116 | Acquired: UFA (Chi.)-19

AT A GLANCE

- One of three safeties in the NFL (Bills S Jordan Poyer and Broncos S Justin Simmons) with multiple interceptions and 70-plus tackles each season from 2018-21.
- Was tied for No. 1 in the NFL with three INTs in the postseason from 2018-21 (Buccaneers CB Sean Murphy-Bunting).
- In each of his first three years with the Packers (2019-21), registered 80-plus tackles (81, 83, 93), 60-plus solo tackles (65, 65, 75), eight-plus passes defensed (eight, nine, eight) and multiple interceptions (two, two, two) while starting all 49 contests.
- contests.
 Played in 60 games with 56 starts for the Chicago Bears over four seasons (2015-18), recording 305 tackles (244 solo), 17 passes defensed, three interceptions, three forced fumbles, three fumble recoveries, 13 tackles for a loss, two sacks and six tackles on special teams. The Bears finished in the top 10 in the NFL in points allowed in each of his final two seasons (No. 1 in 2018 and No. 9 in 2017).
- In 49 career games (38 starts) at Penn State, notched 149 tackles, seven interceptions, 19 pass breakups, three sacks and nine tackles for a loss and earned All-Big Ten honorable mention three times.

REGULAR-SEASON COMPARISON: DEFENSIVE - PHILADELPHIA EAGLES

| | | | | 1 | FACKLES | | | | | | | | Ν | VISC | |
|---------|------------|-----|-------|-----|----------------|------|------|------|-----|-----|----|-----|----|------|----|
| DATE | OPP | W/L | GP/GS | TOT | SOLO | ASST | SACK | YDS. | INT | TFL | PD | QBH | TD | FF | FR |
| 9/26/19 | GB vs. PHI | Ĺ | S | 7 | 5 | 2 | 0.0 | 0.0 | 0 | 1 | 0 | 0 | 0 | 0 | 0 |
| 12/6/20 | GB vs. PHI | W | S | 4 | 4 | 0 | 0.0 | 0.0 | 0 | 0 | 0 | 0 | 0 | 0 | 0 |
| TOTALS | | 1/1 | 2/2 | 11 | 9 | 2 | 0.0 | 0.0 | 0 | 1 | 0 | 0 | 0 | 0 | 0 |

POSTSEASON COMPARISON: DEFENSIVE - PHILADELPHIA EAGLES

| | | | | 1 | FACKLES | | | | | | | | N | AISC . | |
|--------|-------------|-----|-------|-----|---------|------|------|------|-----|-----|----|-----|----|--------|----|
| DATE | OPP | W/L | GP/GS | TOT | SOLO | ASST | SACK | YDS. | INT | TFL | PD | QBH | TD | FF | FR |
| 1/6/19 | CHI vs. PHI | L | S | 6 | 5 | 1 | 0.0 | 0.0 | 1 | 0 | 2 | 0 | 0 | 0 | 0 |
| TOTALS | | 0/1 | 1/1 | 6 | 5 | 1 | 0.0 | 0.0 | 1 | 0 | 2 | 0 | 0 | 0 | 0 |

ADRIAN AMOS' NFL REGULAR-SEASON DEFENSIVE STATISTICS

| | | | | | | | TAC | KLES | ; | | | IN | TERC | EPT | 101 | IS | | | | | | 8 | T | | M | IISC |
|--------|---------|-----|------|-----|-----|-----|-----|------|-----|------|-----|----|------|-----|-----|----|----|----|----|-----|----|----|------|----|---|------|
| YEAR | TEAM | GP | GS | TK | S | Α | TFL | YDS | SK | YDS | QBH | NO | YDS | LG | TD | PD | FF | FR | TD | YDS | TK | S | A FI | FF | R | S A |
| 2015 | Bears | 16 | 16 1 | 108 | 78 | 30 | 2 | 8 | 1.0 | 7.0 | 1 | 0 | 0 | 0 | 0 | 2 | 0 | 0 | 0 | 0 | 0 | 0 | 0 | 0 | 0 | 0 0 |
| 2016 | Bears | 15 | 14 | 60 | 50 | 10 | 3 | 8 | 0.0 | 0.0 | 0 | 0 | 0 | 0 | 0 | 4 | 1 | 1 | 0 | 21 | 3 | 3 | 0 | 0 | 0 | 0 0 |
| 2017 | Bears | 13 | 10 | 66 | 59 | 7 | 6 | 11 | 0.0 | 0.0 | 0 | 1 | 90 | 90t | 1 | 3 | 2 | 1 | 0 | 4 | 2 | 2 | 0 | 0 | 0 | 0 0 |
| 2018 | Bears | 16 | 16 | 71 | 57 | 14 | 2 | 4 | 1.0 | 2.0 | 1 | 2 | 27 | 26 | 0 | 8 | 0 | 1 | 0 | 15 | 1 | 1 | 0 | 0 | 0 | 0 0 |
| 2019 | Packers | 16 | 16 | 87 | 64 | 23 | 6 | 8 | 1.0 | 4.0 | 1 | 2 | 12 | 9 | 0 | 8 | 0 | 0 | 0 | 0 | 3 | 3 | 0 | 0 | 0 | 0 0 |
| 2020 | Packers | 16 | 16 | 83 | 65 | 18 | 4 | 17 | 2.0 | 12.0 | 3 | 2 | 47 | 24 | 0 | 9 | 0 | 1 | 0 | 0 | 0 | 0 | 0 | 0 | 0 | 0 0 |
| 2021 | Packers | 17 | 17 | 93 | 75 | 18 | 0 | 0 | 0.0 | 0.0 | 0 | 2 | 0 | 0 | 0 | 8 | 0 | 0 | 0 | 0 | 0 | 0 | 0 | 0 | 0 | 0 0 |
| 2022 | Packers | 11 | 11 | 57 | 39 | 18 | 4 | 7 | 1.0 | 2.0 | 2 | 0 | 0 | 0 | 0 | 2 | 0 | 0 | 0 | 0 | 5 | 2 | 3 | 0 | 0 | 0 0 |
| NFL TO | DTALS | 120 | 116 | 625 | 487 | 138 | 27 | 63 | 6.0 | 27.0 | 8 | 9 | 176 | 90t | 1 | 44 | 3 | 4 | 0 | 40 | 14 | 11 | 3 | 0 | 0 | 0 0 |

ADRIAN AMOS' NFL POSTSEASON DEFENSIVE STATISTICS

| | | | | | | | I | ACKL | ES | | | IN | TERC | EPT | 101 | S | | | | | | | \$1 | | | MI | SC |
|-------|---------|----|----|----|----|---|-----|------|-----|-----|-----|----|------|-----|-----|----|----|----|----|-----|----|---|-----|----|----|----|----|
| YEAR | TEAM | GP | GS | TK | S | A | TFL | YDS | SK | YDS | QBH | NO | YDS | LG | TD | PD | FF | FR | TD | YDS | TK | S | A | FF | FR | S | Α |
| 2018 | Bears | 1 | 1 | 6 | 5 | 1 | 0 | 0 | 0.0 | 0.0 | 0 | 1 | 0 | 0 | 0 | 2 | 0 | 0 | 0 | 0 | 0 | 0 | 0 | 0 | 0 | 0 | 0 |
| 2019 | Packers | 2 | 2 | 6 | 3 | 3 | 0 | 0 | 0.0 | 0.0 | 0 | 0 | 0 | 0 | 0 | 1 | 0 | 0 | 0 | 0 | 0 | 0 | 0 | 0 | 0 | 0 | 0 |
| 2020 | Packers | 2 | 2 | 8 | 6 | 2 | 0 | 0 | 0.0 | 0.0 | 0 | 1 | 0 | 0 | 0 | 1 | 0 | 0 | 0 | 0 | 0 | 0 | 0 | 0 | 0 | 0 | 0 |
| 2021 | Packers | 1 | 1 | 5 | 3 | 2 | 0 | 0 | 0.0 | 0.0 | 1 | 1 | 0 | 0 | 0 | 1 | 0 | 0 | 0 | 0 | 0 | 0 | 0 | 0 | 0 | 0 | 0 |
| NFL T | DTALS | 6 | 6 | 25 | 17 | 8 | 0 | 0 | 0.0 | 0.0 | 1 | 3 | 0 | 0 | 0 | 5 | 0 | 0 | 0 | 0 | 0 | 0 | 0 | 0 | 0 | 0 | 0 |

SINGLE-GAME HIGHS: DEFENSIVE

| Total Tackles | 11 at Minnesota Vikings, Dec 31, 2017 | Fumble Recoveries | 1 at Houston Texans, Oct 25, 2020 |
|-----------------|---|---------------------------|---|
| | 11 vs. Detroit Lions, Oct 02, 2016 1 more at 11. | | 1 vs. Detroit Lions, Nov 11, 2018 2 more at 1. |
| Solo Tackles | 9 vs. Detroit Lions, Sep 20, 2021 | Tackles For Loss | 2 vs. Minnesota Vikings, Sep 15, 2019 |
| | 9 vs. Washington Redskins, Dec 13, 2015 | | 2 at Minnesota Vikings, Dec 31, 2017 |
| Sacks | 1.0 vs. Dallas Cowboys, Nov 13, 2022 | | 1 more at 2. |
| | 1.0 vs. Carolina Panthers, Dec 19, 2020 | Interceptions | 1 vs. Seattle Seahawks, Nov 14, 2021 |
| | 4 more at 1.0. | | 1 at Cincinnati Bengals, Oct 10, 2021 |
| Passes Defensed | 3 vs. Seattle Seahawks, Nov 14, 2021 | | 7 more at 1. |
| | 3 vs. Carolina Panthers, Dec 19, 2020 | Interception Return Yards | 90 at Baltimore Ravens, Oct 15, 2017 |
| Forced Fumbles | 1 at Philadelphia Eagles, Nov 26, 2017 | | 26 vs. Minnesota Vikings, Nov 18, 2018 |
| | 1 at New Orleans Saints, Oct 29, 2017 | Special Teams Tackles | 2 at Detroit Lions, Nov 06, 2022 |
| | 1 more at 1. | | 2 at Chicago Bears, Sep 05, 2019 |
| | | | |

2022 GXG REGULAR SEASON (PACKERS)

| DATE | OPPONENT | P/S | TK | S | A SK | YDS | INT | PD | FF | FR |
|--------|---------------|-------|----|----|-------|-----|-----|----|----|----|
| 09/11 | at Vikings | S | 3 | 2 | 1 0.0 | 0.0 | 0 | 1 | 0 | 0 |
| 09/18 | Bears | S | 5 | 3 | 2 0.0 | 0.0 | 0 | 0 | 0 | 0 |
| 09/25 | at Buccaneers | S | 3 | 1 | 2 0.0 | 0.0 | 0 | 0 | 0 | 0 |
| 10/02 | Patriots | S | 2 | 2 | 0.00 | 0.0 | 0 | 0 | 0 | 0 |
| 10/09 | Giants | S | 3 | 3 | 0.0 0 | 0.0 | 0 | 0 | 0 | 0 |
| 10/16 | Jets | S | 6 | 4 | 2 0.0 | 0.0 | 0 | 0 | 0 | 0 |
| 10/23 | at Commanders | S | 9 | 4 | 5 0.0 | 0.0 | 0 | 1 | 0 | 0 |
| 10/30 | at Bills | S | 5 | 4 | 1 0.0 | 0.0 | 0 | 0 | 0 | 0 |
| 11/06 | at Lions | S | 3 | 3 | 0.00 | 0.0 | 0 | 0 | 0 | 0 |
| 11/13 | Cowboys | S | 9 | 8 | 1 1.0 | 2.0 | 0 | 0 | 0 | 0 |
| 11/17 | Titans | S | 9 | 5 | 4 0.0 | 0.0 | 0 | 0 | 0 | 0 |
| 2022 T | OTALS | 11-11 | 57 | 39 | 181.0 | 2.0 | 0 | 2 | 0 | 0 |





Ht: 6-4 Wt: 310 Born: September 30, 1991 NFL Games Played/Started: 127/127 Acquired: D4a-13

AT A GLANCE

- Last name is pronounced bock-tee-R-ee
- » Earned first-team All-Pro honors from The Associated Press in 2020 as he became the only tackle in the league to earn firstteam or second-team recognition each season from 2016 to 2020.
- Is one of just two Green Bay offensive tackles in team history (Forrest Gregg, 1962-67) to earn AP All-Pro recognition in five-33 plus consecutive seasons.
- 33 Was named to his third career Pro Bowl in 2020 (also 2016 and 2019), his second straight year as an original selection. When he earned first-team AP All-Pro honors in 2018, became the first Packers offensive tackle to earn first-team recognition
- 33 since Gregg in 1967
- In as started all 126 regular-season games he has appeared in at LT since entering the league in 2013. In 2013, became the first rookie to start every game at LT for Green Bay since the league went to a 16-game schedule in 1978. »

2022 SEASON: Has started all eight games he has appeared in and has been inactive (knee) for three contests...At Minnesota (Sept. 2022 SEASON: Has started all eight games he has appeared in and has been inactive (knee) for three contests...At Minnesota (Sept. 11): Inactive (knee)...Vs. Chicago (Sept. 18): Inactive (knee)...At Tampa Bay (Sept. 25): Made his season debut, starting at LT and playing 35 snaps as he rotated series with T Yosh Nijman. Part of a line that allowed only one sack of QB Aaron Rodgers...Vs. New England (Oct. 2): Started at LT and played all but one series, appearing on 70 of 73 snaps as the line helped the offense rack up a season-high 443 yards and allowed only one sack of Rodgers for the second straight game. Vs. N.Y. Ginsta (Oct. 9): Started at LT and played all but one series, appearing on 70 of 73 snaps.as the time helped the offense rack up a season-high 443 yards and allowed only one sack of Rodgers for the second straight game. Vs. N.Y. Ginsta (Oct. 9): Started and played 25 of 53 snaps as he rotated series at LT with Nijman. Part of a line that protected Rodgers as he threw for 222 yards and two TDs with no INTs... Vs. N.Y. Jets (Oct. 16): Started at LT and played all but the final series (69 of 73 snaps)....At Washington (Oct. 23): Inactive (knee)....At Buffalo (Oct. 20): Started at LT and played all 64 snaps as the Packers racked up a season-high 208 yards rushing on 31 carries (6.7 avg.)....At Detroit (Nov. 6): Started at LT and played 42 of 74 snaps, missing the entire third quarter and all but the final drive of the fourth quarter (knee)....Vs. Dallas (Nov. 13): Started at LT and played 42 of 74 snaps, helping Green Bay post 30-plus points (31), 400-plus total yards (415) and 200-plus rushing yards (207) for the first time since Dec. 27, 2020, vs. Tennessee....Vs. Tennessee (Nov. 17): Started at LT and played all 61 snaps as the line allowed just one sack on the evening.

DAVID BAKHTIARI'S NFL REGULAR-SEASON STATISTICS

| DATE | TEAM | GP | GS |
|--------|---------|-----|-----|
| 2013 | Packers | 16 | 16 |
| 2014 | Packers | 16 | 16 |
| 2015 | Packers | 14 | 14 |
| 2016 | Packers | 16 | 16 |
| 2017 | Packers | 12 | 12 |
| 2018 | Packers | 16 | 16 |
| 2019 | Packers | 16 | 16 |
| 2020 | Packers | 12 | 12 |
| 2021 | Packers | 1 | 1 |
| 2022 | Packers | 8 | 8 |
| NFL TO | DTALS | 127 | 127 |

| DAVI | D BAKH | TIARI'S NI | FL PO | STSEASON STATISTICS |
|--------|---------|------------|-------|---------------------|
| DATE | TEAM | GP | GS | |
| 2013 | Packers | 1 | 1 | |
| 2014 | Packers | 2 | 2 | |
| 2015 | Packers | 1 | 1 | |
| 2016 | Packers | 3 | 3 | |
| 2019 | Packers | 2 | 2 | |
| NFL TO | DTALS | 9 | 9 | |

| 2022 G | XG REGULAR | SEAS | SON (PACKERS) | | |
|-------------|---------------|------|------------------|-----|--------|
| DATE | OPPONENT | P/S | | W/L | SCORE |
| 09/11 | at Vikings | | ON INACTIVE LIST | L | 7-23 |
| 09/18 | Bears | | ON INACTIVE LIST | W | 27-10 |
| 09/25 | at Buccaneers | S | | W | 14-12 |
| 10/02 | Patriots | S | | W | 27-24+ |
| 10/09 | Giants | Ś | | L | 22-27 |
| 10/16 | Jets | Ś | | L | 10-27 |
| 10/23 | at Commanders | | ON INACTIVE LIST | L | 21-23 |
| 10/30 | at Bills | S | | L | 17-27 |
| 11/06 | at Lions | Ś | | L | 9-15 |
| 11/13 | Cowboys | Ś | | W | 31-28+ |
| 11/17 | Titans | S | | L | 17-27 |
| 2022 TO1 | ALS | 8-8 | | 4-7 | |
| + - Overtim | e | | | | |



Ht: 5-11 | Wt: 196 | Born: April 13, 1996 | NFL Games Played/Started: 34/4 | Acquired: FA-22

AT A GLANCE

- » Was originally selected by the New York Giants in the sixth round (No. 180 overall) of the 2019 NFL Draft out of Washburn University in Kansas
- » He has played for the Giants (2019-20), New York Jets (2020) and Detroit Lions (2021), appearing in 32 games with four starts. »
- From 2019-21, recorded 35 tackles (28 solo), two passes defensed, a QB hit and 11 special teams tackles. Has also returned 35 kickoffs for 855 yards (24.4 avg.) with a lóng of 66 yards. In 2022, spent the offseason with the Atlanta Falcons before being released after training camp and spent part of the regular
- season on the Arizona Cardinals' practice squad.

2022 SEASON: Has appeared in two games after being signed to the active roster from the practice squad on Nov. 12... Has posted a tackle and a forced fumble on special teams... Vs. Dallas (Nov. 13): Appeared on four defensive snaps and on 14 special teams snaps in his Green Bay debut. Registered tackle on special teams and forced a fumble on a second-quarter kickoff return, one that Dallas recovered at its 34...Vs. Tennessee (Nov. 17): Appeared on 11 special teams snaps.

| COR | EY BALL | ENTINE'S | 5 NFL | L R | EG | U | LAI | R-SE | AS | ON | DEF | EN | SIVE | S | TA | TIS | TI | cs | | | | | | | | | |
|-------|---------|----------|-------|-----|----|---|-----|------|-----|-----|-----|----|-------|-----|-----|-----|----|----|----|-----|----|----|----|----|----|-----|----|
| | | | | | | | T/ | ACKL | ES | | | IN | ITERC | EPT | 10N | S | | | | | | | ST | | | MIS | SC |
| YEAR | TEAM | GP | GS | TK | S | A | TFL | YDS | SK | YDS | QBH | NO | YDS | LG | TD | PD | FF | FR | TD | YDS | TK | S | A | FF | FR | S | Α |
| 2019 | Giants | 13 | 2 | 25 | 20 | 5 | 0 | 0 | 0.0 | 0.0 | 1 | 0 | 0 | 0 | 0 | 2 | 0 | 0 | 0 | 0 | 1 | 1 | 0 | 0 | 0 | 0 | 0 |
| 2020 | Giants | 9 | 2 | 10 | 8 | 2 | 0 | 0 | 0.0 | 0.0 | 0 | 0 | 0 | 0 | 0 | 0 | 0 | 0 | 0 | 0 | 6 | 5 | 1 | 0 | 0 | 0 | 0 |
| 2020 | Jets | 6 | 0 | 0 | 0 | 0 | 0 | 0 | 0.0 | 0.0 | 0 | 0 | 0 | 0 | 0 | 0 | 0 | 0 | 0 | 0 | 4 | 4 | 0 | 0 | 0 | 0 | 0 |
| 2020 | TOTAL | 15 | 2 | 10 | 8 | 2 | 0 | 0 | 0.0 | 0.0 | 0 | 0 | 0 | 0 | 0 | 0 | 0 | 0 | 0 | 0 | 10 | 9 | 1 | 0 | 0 | 0 | 0 |
| 2021 | Lions | 4 | 0 | 0 | 0 | 0 | 0 | 0 | 0.0 | 0.0 | 0 | 0 | 0 | 0 | 0 | 0 | 0 | 0 | 0 | 0 | 0 | 0 | 0 | 0 | 0 | 0 | 0 |
| 2022 | Packers | 2 | 0 | 0 | 0 | 0 | 0 | 0 | 0.0 | 0.0 | 0 | 0 | 0 | 0 | 0 | 0 | 0 | 0 | 0 | 0 | 1 | 1 | 0 | 1 | 0 | 0 | 0 |
| NFL T | DTALS | 34 | 4 | 35 | 28 | 7 | 0 | 0 | 0.0 | 0.0 | 1 | 0 | 0 | 0 | 0 | 2 | 0 | 0 | 0 | 0 | 12 | 11 | 1 | 1 | 0 | 0 | 0 |

COREY BALLENTINE'S NFL REGULAR-SEASON RETURN STATISTICS

| | | | | | | | | | _ | | | |
|--------|---------|------|---------|---------|----|----|-----|----|-----------|------|----|----|
| | | | KICKOFF | RETURNS | | | | | PUNT RETU | IRNS | | |
| DATE | TEAM | RET. | YDS. | AVG. | LG | TD | NO. | FC | YDS. | AVG. | LG | TD |
| 2019 | Giants | 10 | 256 | 25.6 | 52 | 0 | 0 | 0 | 0 | 0.0 | 0 | 0 |
| 2020 | Giants | 9 | 191 | 21.2 | 28 | 0 | 0 | 0 | 0 | 0.0 | 0 | 0 |
| 2020 | Jets | 12 | 314 | 26.2 | 66 | 0 | 0 | 0 | 0 | 0.0 | 0 | 0 |
| 2020 | TOTAL | 21 | 505 | 24.0 | 66 | 0 | 0 | 0 | 0 | 0.0 | 0 | 0 |
| 2021 | Lions | 4 | 94 | 23.5 | 26 | 0 | 0 | 0 | 0 | 0.0 | 0 | 0 |
| 2022 | Packers | 0 | 0 | 0.0 | 0 | 0 | 0 | 0 | 0 | 0.0 | 0 | 0 |
| NFL TO | DTALS | 35 | 855 | 24.4 | 66 | 0 | 0 | 0 | 0 | 0.0 | 0 | 0 |

SINGLE-GAME HIGHS: DEFENSIVE

| Total Tackles | 9 vs. Pittsburgh Steelers, Sep 14, 2020 |
|---------------|---|
| | 9 at Chicago Bears, Nov 24, 2019 |
| Solo Tackles | 8 at Chicago Bears, Nov 24, 2019 |
| | 7 vs. Pittsburgh Steelers, Sep 14, 2020 |

SINGLE-GAME HIGHS: RUSHING

| Kickoff Returns | 4 at Chicago Bears, Oct 03, 2021 3 at Seattle Seahawks, Dec 13, 2020 1 more at 3. |
|------------------------|---|
| Kickoff Return Yards | 100 at Seattle Seahawks, Dec 13, 2020 94 at Chicago Bears, Oct 03, 2021 |
| Longest Kickoff Return | 66 at Seattle Seahawks, Dec 13, 2020 52 vs. Minnesota Vikings, Oct 06, 2019 |

| Passes Defensed | 1 vs. Miami Dolphins, Dec 15, 2019 |
|-----------------------|--|
| | 1 vs. Dallas Cowboys, Nov 04, 2019 |
| Special Teams Tackles | 3 vs. Cleveland Browns, Dec 27, 2020 |
| | 3 vs. Washington Football Team, Oct 18, 2020 |
| | |

Kickoff Return Average Special Teams Tackles

33.3 at Seattle Seahawks, Dec 13, 2020 23.5 at Chicago Bears, Oct 03, 2021 3 vs. Cleveland Browns, Dec 27, 2020 3 vs. Washington Football Team, Oct 18, 2020

| 2022 | GXG REGULA | R SEA | SON (PACKERS) |
|--------|-------------------|-------|----------------------------|
| DATE | OPPONENT | P/S | TK S A`SK YDS INT PD FF FR |
| 09/11 | at Vikings | | NOT ON ROSTER |
| 09/18 | Bears | | NOT ON ROSTER |
| 09/25 | at Buccaneers | | NOT ON ROSTER |
| 10/02 | Patriots | | PRACTICE SQUAD |
| 10/09 | Giants | | PRACTICE SQUAD |
| 10/16 | Jets | | PRACTICE SQUAD |
| 10/23 | at Commanders | | PRACTICE SQUAD |
| 10/30 | at Bills | | PRACTICE SQUAD |
| 11/06 | at Lions | | PRACTICE SQUAD |
| 11/13 | Cowboys | Р | 0 0 0 0 0 0 0 0 0 0 0 |
| 11/17 | Titans | Р | 0 0 0 0 0 0 0 0 0 0 0 |
| 2022 T | OTALS | 2-0 | 0000.00.000000000 |



AT A GLANCE

- » Played in 29 contests with 23 starts in his first two seasons, recording 157 tackles (103 solo), nine tackles for a loss, two sacks, two QB hits, four passes defensed, a forced fumble and a fumble recovery. Has started all three playoff games over the last two seasons and finished No. 1 on the team in the 2020 postseason with 13
- 33 tackles (eight solo).
- Became just the third undrafted player since 2000 to record 75-plus tackles as a rookie (Paul Worrilow and Joplo Bartu, 2013).
 Played in 43 games with 31 starts in his four seasons at UCLA, recording 212 tackles (139 solo), 21 tackles for a loss, five sacks, a forced fumble, two interceptions and 15 passes defensed.
 Attended Liberty High School in Bakersfield, Calif., where he was a teammate of Packers QB Jordan Love. Was named to the Dream Team by PrepStar and was selected to the Western 100 by the Tacoma News-Tribune as a senior.

2022 SEASON: Has appeared in three games and has been inactive for one contest... Has registered 20 tackles (10 solo), a sack and a QB hit... Was placed on injured reserve (ankle) on Sept. 13 and was activated on Nov. 5... At Minnesota (Sept. 11): Played nine snaps on defense and 15 on special teams before an ankie injury ended his day in the fourth quarter...At Detroil (Nov. 6): Appeared on 25 defensive snaps and led the team with eight tackles (four solo) before sustaining a concussion late in the fourth quarter...Vs. Dallas (Nov. 13): Inactive (concussion)...Vs. Tennessee (Nov. 17): Appeared on 44 defensive snaps and led the team with 12 tackles (six solo), a sack and a QB hit. Posted his first sack of the season as he brought down QB Ryan Tannehill for no gain on a third down midway through the fourth quarter.

| KRY | S BARNE | ES' NFL R | EGU | LAF | R-SE | A | SON | I DE | FE | NSI\ | /E S | TA | TIST | ПС | S | | | | | | | | | | | |
|--------|---------|-----------|-----|-----|------|----|-----|------|-----|------|------|----|------|-----|-----|----|----|----|----|-----|----|-----|-----|----|----|----|
| | | | | | | | TAC | CKLE | 8 | | | IN | TERC | EPT | 101 | S | | | | | | S | Т | | MI | SC |
| YEAR | TEAM | GP | GS | TK | S | A | TFL | YDS | SK | YDS | QBH | NO | YDS | LG | TD | PD | FF | FR | TD | YDS | TK | S A | FF | FR | S | Α |
| 2020 | Packers | 13 | 10 | 78 | 47 | 31 | 5 | 15 | 1.0 | 5.0 | 1 | 0 | 0 | 0 | 0 | 0 | 1 | 0 | 0 | 0 | 2 | 20 | 0 0 | 0 | 0 | 0 |
| 2021 | Packers | 16 | 13 | 79 | 56 | 23 | 4 | 13 | 1.0 | 8.0 | 1 | 0 | 0 | 0 | 0 | 4 | 0 | 1 | 0 | 1 | 2 | 20 | 0 0 | 1 | 0 | 0 |
| 2022 | Packers | 3 | 0 | 20 | 10 | 10 | 0 | 0 | 1.0 | 0.0 | 1 | 0 | 0 | 0 | 0 | 0 | 0 | 0 | 0 | 0 | 0 | 0 0 | 0 0 | 0 | 0 | 0 |
| NFL TO | DTALS | 32 | 23 | 177 | 113 | 64 | 9 | 28 | 3.0 | 13.0 | 3 | 0 | 0 | 0 | 0 | 4 | 1 | 1 | 0 | 1 | 4 | 4 0 | | 1 | 0 | 0 |

KRYS BARNES' NFL POSTSEASON DEFENSIVE STATISTICS

| | | | | | | | т | ACKI | 56 | | | IN | TFRC | EDT | | 10 | | | | | | | 91 | | | MI | 90 |
|-------|---------|----|----|----|----|---|-----|------|-----|-----|-----|----|------|-----|---|----|----|----|----|-----|----|---|----|----|----|----|----|
| YEAR | TEAM | GP | GS | ТК | S | A | TFL | YDS | | YDS | OBH | | | _ | | PD | FF | FR | TD | YDS | ТК | s | A | FF | FR | S | A |
| 2020 | Packers | 2 | | 13 | - | 5 | | 0 | 0.0 | | | - | | | | | | | 0 | | | 0 | | | _ | - | 0 |
| 2021 | Packers | 1 | 1 | 7 | | 3 | | | 0.0 | | | | | | - | | | | 0 | 0 | 0 | | 0 | - | - | | 0 |
| NFL T | DTALS | 3 | 3 | 20 | 12 | 8 | 1 | | 0.0 | | 0 | 0 | 0 | 0 | 0 | 1 | 0 | 0 | 0 | 0 | 0 | 0 | 0 | 0 | 0 | 0 | 0 |

SINGLE-GAME HIGHS: DEFENSIVE

| Total Tackles | 14 at Chicago Bears, Jan 03, 2021 12 vs. Tennessee Titans, Nov 17, 2022 |
|-----------------|--|
| Solo Tackles | 8 at Chicago Bears, Jan 03, 2021 |
| | 7 vs. Los Angeles Rams, Nov 28, 2021 3 more at 7. |
| Sacks | 1.0 vs. Tennessee Titans, Nov 17, 2022 |
| | 1.0 at Cincinnati Bengals, Oct 10, 2021 1 more at 1.0. |
| Passes Defensed | 2 vs. Minnesota Vikings, Jan 02, 2022 |
| | 1 vs. Chicago Bears, Dec 12, 2021 1 more at 1. |

2022 GXG REGULAR SEASON (PACKERS)

| DATE | OPPONENT | P/S | TK | S | Α | SK | YDS | IŃT | PD | FF | FR |
|--------|---------------|-----|----|----|------|-----|-------|-------|-----|----|----|
| 09/11 | at Vikings | Р | 0 | 0 | 0 | 0.0 | 0.0 | 0 | 0 | 0 | 0 |
| 09/18 | Bears | | | | INJ | URE | ED RI | ESEF | RVE | | |
| 09/25 | at Buccaneers | | | | INJ | URE | ED RI | ESEF | RVE | | |
| 10/02 | Patriots | | | | INJ | URE | ED RI | ESEF | RVE | | |
| 10/09 | Giants | | | | INJ | URE | ED RI | ESEF | RVE | | |
| 10/16 | Jets | | | | INJ | URE | ED RI | ESEF | RVE | | |
| 10/23 | at Commanders | | | | INJ | URE | ED RI | ESEF | RVE | | |
| 10/30 | at Bills | | | | INJ | URE | ED RI | ESEF | RVE | | |
| 11/06 | at Lions | Р | 8 | 4 | 4 | 0.0 | 0.0 | 0 | 0 | 0 | 0 |
| 11/13 | Cowboys | | | | ON | INA | ACTIN | /E LI | ST | | |
| 11/17 | Titans | Р | 12 | 6 | 6 | 1.0 | 0.0 | 0 | 0 | 0 | 0 |
| 2022 T | OTALS | 3-0 | 20 | 10 | 10 ' | 1.0 | 0.0 | 0 | 0 | 0 | 0 |

| Forced Fumbles | 1 vs. Carolina Panthers, Dec 19, 2020 |
|-----------------------|--|
| Fumble Recoveries | 1 vs. Detroit Lions, Sep 20, 2021 |
| Tackles For Loss | 2 at Minnesota Vikings, Sep 13, 2020 |
| | 1 at Detroit Lions, Jan 09, 2022 |
| | 6 more at 1. |
| Special Teams Tackles | 1 at Minnesota Vikings, Nov 21, 2021 |
| | 1 vs. Washington Football Team, Oct 24, 2021 |
| | 2 more at 1. |



AT A GLANCE

- First name is pronounced duh-VONN-dray.
- » Named first-team All-Pro by The Associated Press in 2021, becoming the first Green Bay inside linebacker to earn AP firstteam All-Pro honors since Ray Nitschke in 1966.
- Has played in 93 career regular-season games with 88 starts over six-plus seasons, appearing in 16 games and posting 90-33 plus tackles in all but his rookie year
- » Ranked No. 7 in the NFL among all defenders in tackles (career-high 145) last season and was the only player in the league with 120-plus tackles and multiple INTs (two), sacks (two) and forced fumbles (two).
- Prior to joining Green Bay in 2021, played four seasons for the Atlanta Falcons (2016-19), who originally drafted him in the fourth round, and a season for the Arizona Cardinals (2020). After a season (2012) at Hutchinson (Kan.) Community College, played in 39 games with 27 starts during his three years (2013-15) at the University of Minnesola, earning All-Big Ten honorable mention as a senior.

2022 SEASON: Has started eight games, missing Weeks 9-11 due to a knee injury...Is No. 2 on the team with 64 tackles (38 solo), two passes defensed, a QB hit and six tackles for a loss (tied for No. 2 on the team)...Returned in INT 63 yards for his first career TD in Week 7...At Minnesota (Sept. 11): Led the team with 11 tackles (five solo) and a tackle for a loss...Vs. Chicago (Sept. 18): Finished with four tackles (two solo)...At Tampa Bay (Sept. 25): One of four Packers to play all 65 defensive snaps, led the team with 14 tackles (eight solo), a tackle for a loss and a pass defensed. It marked his 15th 10-plus-tackle game, including his eighth since the start of last season. With Tampa Bay at the GB 20-yard line early in the first quarter, took down RB Leonard Fournette in the flat for a loss of a yard on second-and-4. The Bucs settled for a field goal attack a with solo tackles...Vs. N.Y. Giants (Oct. 9): Fosted five tackles (all solo to tie for the team lead) and tackle for a loss. Tracked RB Saquon Barkley to the flat and tackles him for a loss of a yard late in the third quarter...Vs. N.Y. Jets (Oct. 16): Led the team with eight tackles (hour solo). Teamed with S datian Amos and thon LB Bashan Gavot horizon down BB Faceen Hall for a loss of a yard to hack-tonken, lave kite in the fiding one and the hard bar to hack to hack the lass of a loss of a back-tonken, lave kite in the fiding to the team is the third quarter...Vs. N.Y. Jets (Oct. 16): Led the team with eight tackles (hards ken to the fort here with S datian Amos and then LB Bashan Cancito him odwn BB Faceen Hall for a loss of a yard to hack-tonken, lave kite in the finite the tot is the sole to hack-tonken, lave ken to hack the sole to hack-tonken, lave ken to the tot the team teal tackle for the sole on hack-tonken, lave ken to the tot the team teal tackle for the sole on hack-tonken, lave ken to the tot the team teal tackle for a loss of a yard to hack the lave the hard tackle for the sole that the thind tackle the team teal than tackle the the him for a loss of a yard late in the third quarter...Vs. N.Y. Jets (Uct. 16): Led the team with eight tackles (four solo). Leamed with S Adrian Amos and then LB Rashan Gary to bring down RB Breece Hall for a loss of 3 yards on back-to-back plays late in the fourth quarter...Al Washington (Oct. 23): Finished No. 2 on the team with 13 tackles (seven solo) while recording a career-best three tackles for a loss, a OB hit and a pass defensed. Returned an interception 63 yards for a TD early in the second quarter, the longest INT return of his career and his first career TD. It marked the longest INT return for a TD by a Packers LB since Nick Barnett went 95 yards on Oct. 9, 2005...At Buffalo (Oct. 30): Recorded three tackles (two solo) on 23 defensive plays before a knee injury ended his night late in the first half...At Detroit (Nov. 6): Inactive (knee)...Vs. Dallas (Nov. 13): Inactive (knee)...Vs. Tennessee (Nov. 13): Inactive (knee).

REGULAR-SEASON COMPARISON: DEFENSIVE - PHILADELPHIA EAGLES

| | | | | 1 | ACKLES | | | | | | | | Ν | AISC | | |
|----------|-------------|-----|-------|-----|--------|------|------|------|-----|-----|----|-----|----|------|----|--|
| DATE | OPP | W/L | GP/GS | TOT | SOLO | ASST | SACK | YDS. | INT | TFL | PD | QBH | TD | FF | FR | |
| 11/13/16 | ATL @ PHI | Ĺ | S | 2 | 1 | 1 | 0.0 | 0.0 | 0 | 0 | 1 | 0 | 0 | 0 | 0 | |
| 9/6/18 | ATL @ PHI | L | S | 6 | 4 | 2 | 0.0 | 0.0 | 0 | 0 | 0 | 0 | 0 | 0 | 0 | |
| 9/15/19 | ATL vs. PHI | W | S | 8 | 6 | 2 | 0.0 | 0.0 | 0 | 0 | 0 | 0 | 0 | 0 | 0 | |
| 12/20/20 | ARZ vs. PHI | W | S | 3 | 2 | 1 | 0.0 | 0.0 | 0 | 0 | 0 | 0 | 0 | 1 | 0 | |
| TOTALS | | 2/2 | 4/4 | 19 | 13 | 6 | 0.0 | 0.0 | 0 | 0 | 1 | 0 | 0 | 1 | 0 | |

POSTSEASON COMPARISON: DEFENSIVE - PHILADELPHIA EAGLES

| | | | | 1 | FACKLES | | | | | | | | Ν | AISC | |
|---------|-----------|-----|-------|-----|----------------|------|------|------|-----|-----|----|-----|----|------|----|
| DATE | OPP | W/L | GP/GS | TOT | SOLO | ASST | SACK | YDS. | INT | TFL | PD | QBH | TD | FF | FR |
| 1/13/18 | ATL @ PHI | L | S | 6 | 6 | 0 | 0.0 | 0.0 | 0 | 1 | 0 | 0 | 0 | 0 | 0 |
| TOTALS | | 0/1 | 1/1 | 6 | 6 | 0 | 0.0 | 0.0 | 0 | 1 | 0 | 0 | 0 | 0 | 0 |

| DE'V | ONDRE C | AMPBELL | 'S N | IFL | RE | GU | LAI | R-SE | AS | ON | DEF | EN | SIV | E S | TA | TI | ST | | 5 | | | | | | | | |
|--------|-----------|---------|------|-----|-----|-----|-----|------|-----|------|-----|----|------|-----|-----|----|----|----|----|-----|----|-----|----|----|----|-----|----|
| | | | | | | | TAC | KLES | ; | | | IN | TERC | EPT | 101 | IS | | | | | | | ST | | | MIS | SC |
| YEAR | TEAM | GP | GS | TK | S | Α | TFL | YDS | SK | YDS | QBH | NO | YDS | LG | TD | PD | FF | FR | TD | YDS | TK | S / | A | FF | FR | S | Α |
| 2016 | Falcons | 11 | 10 | 48 | 35 | 13 | 5 | 19 | 0.0 | 0.0 | 0 | 1 | 7 | 7 | 0 | 7 | 1 | 0 | 0 | 0 | 0 | 0 | 0 | 0 | 0 | 0 | 0 |
| 2017 | Falcons | 16 | 16 | 92 | 61 | 31 | 3 | 17 | 2.0 | 15.0 | 6 | 0 | 0 | 0 | 0 | 4 | 1 | 0 | 0 | 0 | 0 | 0 | 0 | 0 | 0 | 0 | 0 |
| 2018 | Falcons | 16 | 13 | 94 | 63 | 31 | 4 | 11 | 1.5 | 13.5 | 3 | 0 | 0 | 0 | 0 | 0 | 0 | 0 | 0 | 0 | 0 | 0 | 0 | 0 | 0 | 0 | 0 |
| 2019 | Falcons | 16 | 15 | 129 | 75 | 54 | 6 | 38 | 2.0 | 18.0 | 2 | 2 | -5 | 0 | 0 | 5 | 3 | 1 | 0 | 0 | 0 | 0 | 0 | 0 | 0 | 0 | 0 |
| 2020 | Cardinals | 16 | 16 | 99 | 69 | 30 | 7 | 23 | 2.0 | 15.0 | 2 | 0 | 0 | 0 | 0 | 3 | 1 | 0 | 0 | 0 | 0 | 0 | 0 | 0 | 0 | 0 | 0 |
| 2021 | Packers | 16 | 16 | 145 | 101 | 44 | 6 | 16 | 2.0 | 8.0 | 6 | 2 | 15 | 13 | 0 | 5 | 2 | 1 | 0 | 3 | 1 | 1 | 0 | 0 | 0 | 0 | 0 |
| 2022 | Packers | 8 | 8 | 64 | 38 | 26 | 6 | 7 | 0.0 | 0.0 | 1 | 1 | 63 | 63t | 1 | 2 | 0 | 0 | 0 | 0 | 0 | 0 | 0 | 0 | 0 | 0 | 0 |
| NFL TO | DTALS | 99 | 94 | 671 | 442 | 229 | 37 | 131 | 9.5 | 69.5 | 20 | 6 | 80 | 63t | 1 | 26 | 8 | 2 | 0 | 3 | 1 | 1 | 0 | 0 | 0 | 0 | 0 |

DE'VONDRE CAMPBELL'S NFL POSTSEASON DEFENSIVE STATISTICS

| | | | | | | _ | T | ACKL | ES | | | IN | TERC | EPT | 101 | IS | | | | | | | ST | ī | | MI | SC |
|-------|---------|----|----|----|----|---|-----|------|-----|-----|-----|----|------|-----|-----|----|----|----|----|-----|----|---|----|----|----|----|----|
| YEAR | TEAM | GP | GS | TK | S | A | TFL | YDS | SK | YDS | QBH | NO | YDS | LG | TD | PD | FF | FR | TD | YDS | TK | S | Α | FF | FR | S | A |
| 2016 | Falcons | 3 | 3 | 11 | 8 | 3 | 0 | 0 | 0.0 | 0.0 | 1 | 0 | 0 | 0 | 0 | 0 | 0 | 0 | 0 | 0 | 0 | 0 | 0 | 0 | 0 | 0 | 0 |
| 2017 | Falcons | 2 | 2 | 8 | 8 | 0 | 2 | 14 | 1.0 | 7.0 | 2 | 0 | 0 | 0 | 0 | 0 | 0 | 0 | 0 | 0 | 0 | 0 | 0 | 0 | 0 | 0 | 0 |
| 2021 | Packers | 1 | 1 | 7 | 6 | 1 | 0 | 0 | 0.0 | 0.0 | 0 | 0 | 0 | 0 | 0 | 1 | 0 | 0 | 0 | 0 | 0 | 0 | 0 | 0 | 0 | 0 | 0 |
| NFL T | DTALS | 6 | 6 | 26 | 22 | 4 | 2 | 14 | 1.0 | 7.0 | 3 | 0 | 0 | 0 | 0 | 1 | 0 | 0 | 0 | 0 | 0 | 0 | 0 | 0 | 0 | 0 | 0 |

SINGLE-GAME HIGHS: DEFENSIVE

| Total Tackles | 17 vs. Tennessee Titans, Sep 29, 2019 16 vs. Chicago Bears, Dec 12, 2021 |
|-----------------|---|
| Solo Tackles | 12 vs. Cleveland Browns, Dec 25, 2021 11 vs. Washington Football Team, Oct 24, 2021 1 more at 11. |
| Sacks | 1.0 at Baltimore Ravens, Dec 19, 2021 1.0 at Arizona Cardinals, Oct 28, 2021 7 more at 1.0. |
| Passes Defensed | 3 vs. Arizona Cardinals, Nov 27, 2016 2 vs. Washington Football Team, Sep 20, 2020 2 more at 2. |
| Forced Fumbles | 2 vs. Washington Football Team, Oct 24, 2021 2 vs. Tennessee Titans, Sep 29, 2019 |

| Fumble Recoveries | 1 at San Francisco 49ers, Sep 26, 2021 |
|---------------------------|---|
| | 1 at San Francisco 49ers, Dec 15, 2019 |
| Tackles For Loss | 3 at Washington Commanders, Oct 23, 2022 |
| | 2 at Arizona Cardinals, Oct 28, 2021 |
| | 4 more at 2. |
| Interceptions | 1 at Washington Commanders, Oct 23, 2022 |
| | 1 at Cincinnati Bengals, Oct 10, 2021 |
| | 4 more at 1. |
| Interception Return Yards | 63 at Washington Commanders, Oct 23, 2022 |
| | 13 at Cincinnati Bengals, Oct 10, 2021 |

2022 GXG REGULAR SEASON (PACKERS)

| DATE | OPPONENT | P/S | TK | S | A SK | YDS | INT | PD | FF | FR |
|--------|---------------|-----|------------------|----|--------|-------|------|-----|----|----|
| 09/11 | at Vikings | S | 11 | 5 | 6 0.0 | 0.0 | 0 | 0 | 0 | 0 |
| 09/18 | Bears | S | 4 | 2 | 2 0.0 | 0.0 | 0 | 0 | 0 | 0 |
| 09/25 | at Buccaneers | S | 14 | 8 | 6 0.0 | 0.0 | 0 | 1 | 0 | 0 |
| 10/02 | Patriots | S | 7 | 6 | 1 0.0 | 0.0 | 0 | 0 | 0 | 0 |
| 10/09 | Giants | S | 5 | 5 | 0.0.0 | 0.0 | 0 | 0 | 0 | 0 |
| 10/16 | Jets | S | 8 | 3 | 5 0.0 | 0.0 | 0 | 0 | 0 | 0 |
| 10/23 | at Commanders | S | 12 | 7 | 5 0.0 | 0.0 | 1 | 1 | 0 | 0 |
| 10/30 | at Bills | S | 3 | 2 | 1 0.0 | 0.0 | 0 | 0 | 0 | 0 |
| 11/06 | at Lions | | | | ON INA | ACTIN | /E L | IST | | |
| 11/13 | Cowboys | | ON INACTIVE LIST | | | | | | | |
| 11/17 | Titans | | | | IN | ACTI | VE | | | |
| 2022 T | 2022 TOTALS | | | 38 | 260.0 | 0.0 | 1 | 2 | 0 | 0 |
| | | | | | | | | | | |



Ht: 6-3 | Wt: 230 | Born: December 28, 1998 | NFL Games Played/Started: 8/0 | Acquired: D7a-22

AT A GLANCE

- » First name is pronounced tuh-REEK.
- 33 Appeared in 52 games in five collegiate seasons, including 50 straight contests to close his career, and made 41 starts.
- » Totaled 223 tackles (153 solo), 6½ tackles for a loss, four interceptions, 22 passes defensed and three forced fumbles.
 » Recorded a career-best 65 tackles (40 solo) in 2021, ranking No. 5 on the team and No. 2 among defensive backs.
- » Was the first defensive player drafted out of Georgia Tech since DT Adam Gotsis was selected by the Denver Broncos in the second round (No. 63 overall) in 2016. 33
- Was a four-year letterwinner and three-year captain at Long County High School (Ludowici, Ga.), earning first-team all-state honors as a senior from RecruitGeorgia.com.

2022 SEASON: Has appeared in eight games after previously being inactive (healthy scratch) for two contests and dressing but not playing in one contest. .Has recorded two special teams tackles...At Minnesota (Sept. 11): Inactive (healthy scratch)...Vs. Chicago (Sept. 18): Inactive (healthy scratch)...Vs. Chicago (sept. 18): Inactive (healthy scratch)...Vs. Chicago (sept. 18): Inactive (healthy scratch)...Vs. NY. Giants (Oct. 2): Appeared on six special teams snaps...At Tampa Bay (Sept. 25): Was active, but did not play...Vs. New England (Oct. 2): Appeared on six special teams snaps...Ns. N.Y. dist (Oct. 3): Appeared on six special teams snaps...At Washington (Oct. 23): Appeared on 10 special teams snaps...Ns. Buffaio (Oct. 30): Appeared on five special teams snaps...At Buffaio (Nov. 6): Appeared on eight snaps on pocial teams snaps...Ns. Data (Nov. 13): Appeared on 14 special teams snaps and recorded his first career tackle...Vs. Tennessee (Nov. 17): Appeared on seven special teams snaps...Ns. Data (Nov. 13): Appeared on six for a did recorded to tacks...Ns. Data (Nov. 15): Appeared on Six Special teams snaps...Ns. Data (Nov. 15): Appeared on Six Special teams snaps...Ns. Data (Nov. 15): Appeared on Six Special teams snaps...Ns. Data (Nov. 15): Appeared on six special teams snaps...Ns. Data (Nov. 15): Appeared on Six Special teams snaps...Ns. Data (Nov. 15): Appeared on Six Special teams snaps...Ns. Data (Nov. 15): Appeared on Six Special teams snaps...Ns. Data (Nov. 15): Appeared on Six Special teams snaps...Ns. Data (Nov. 15): Appeared on Six Special teams snaps...Ns. Data (Nov. 15): Appeared on Six Special teams snaps...Ns. Data (Nov. 15): Appeared on Six Special teams snaps...Ns. Data (Nov. 15): Appeared on Six Special teams snaps...Ns. Data (Nov. 15): Appeared on Six Special teams snaps...Ns. Data (Nov. 15): Appeared on Six Special teams snaps...Ns. Data (Nov. 15): Appeared (Nov. 15): Appeared (Nov. 15): Appeared (Nov. 15): Appeared (Nov. 15): Appeared (Nov. 15): Appeared (Nov. 15): Appeared (Nov. 15): App teams snaps and registered a tackle.

TARIQ CARPENTER'S NFL REGULAR-SEASON DEFENSIVE STATISTICS

| | | | | | | 1 | FACKL | .ES | | | IN | ITERC | EPT | ION | S | | | | | | | S 1 | ſ | | MI | SC |
|-------|---------|----|----|----|-----|-----|-------|-----|-----|-----|----|-------|-----|-----|----|----|----|----|-----|----|---|------------|----|----|----|----|
| YEAR | TEAM | GP | GS | ΤK | S / | TFL | YDS | SK | YDS | QBH | NO | YDS | LG | TD | PD | FF | FR | TD | YDS | ТΚ | S | A | FF | FR | S | Α |
| 2022 | Packers | 8 | 0 | 0 | 0 0 | 0 (| 0 | 0.0 | 0.0 | 0 | 0 | 0 | 0 | 0 | 0 | 0 | 0 | 0 | 0 | 2 | 1 | 1 | 0 | 0 | 0 | 0 |
| NFL T | OTALS | 8 | 0 | 0 | 0 0 |) 0 | 0 | 0.0 | 0.0 | 0 | 0 | 0 | 0 | 0 | 0 | 0 | 0 | 0 | 0 | 2 | 1 | 1 | 0 | 0 | 0 | 0 |

SINGLE-GAME HIGHS: DEFENSIVE

Special Teams Tackles

1 vs. Tennessee Titans, Nov 17, 2022 1 vs. Dallas Cowboys, Nov 13, 2022

2022 GXG REGULAR SEASON (PACKERS)

| DATE | OPPONENT | P/S | TK S A SK | YDS I | NT | PD | FF | FR | | | | | |
|--------|---------------|-----|------------------|-------|------|-----|----|----|--|--|--|--|--|
| 09/11 | at Vikings | | ON IN | IACTI | /E L | IST | | | | | | | |
| 09/18 | Bears | | ON INACTIVE LIST | | | | | | | | | | |
| 09/25 | | | | | | | | | | | | | |
| | | | INJURY) ` | | | | | | | | | | |
| 10/02 | Patriots | Р | 0 0 0 0.0 | 0.0 | 0 | 0 | 0 | 0 | | | | | |
| 10/09 | Giants | Р | 0 0 0 0.0 | 0.0 | 0 | 0 | 0 | 0 | | | | | |
| 10/16 | Jets | Р | 0000.0 | 0.0 | 0 | 0 | 0 | 0 | | | | | |
| 10/23 | at Commanders | Р | 0000.0 | 0.0 | 0 | 0 | 0 | 0 | | | | | |
| 10/30 | at Bills | Р | 0000.0 | 0.0 | 0 | 0 | 0 | 0 | | | | | |
| 11/06 | at Lions | Р | 0000.0 | 0.0 | 0 | 0 | 0 | 0 | | | | | |
| 11/13 | Cowboys | Р | 0000.0 | 0.0 | 0 | 0 | 0 | 0 | | | | | |
| 11/17 | Titans | Р | 0000.0 | 0.0 | 0 | 0 | 0 | 0 | | | | | |
| 2022 T | OTALS | 8-0 | 0000.0 | 0.0 | 0 | 0 | 0 | 0 | | | | | |



AT A GLANCE

- 33 Has earned two trips to the Pro Bowl (2019, 2021), joining Henry Jordan (1960-61, 1963, 1966) and Dave Hanner (1953-54) as the only Packers defensive tackles to make multiple Pro Bowls.
- With 22% sacks from 2016-21, ranked No. 1 among Green Bay defensive linemen and No. 3 on the team over that span, while his four forced fumbles ranked No. 2 on the team. 33
- 33
- 33
- Has led or tied for the lead on the defensive line in tackles (48, 41, 89, 72, 78, 33) all six years he has been with the Packers. Has 4½ career postseason sacks, tied for No. 4 in team history (since 1982) and tied for No. 5 in the NFL from 2019-21. Earned third-team All-America honors from The Associated Press and first-team All-Pacific-12 recognition from the coaches » and media as a junior at UCLA in 2015.

2022 SEASON: Has started all 11 contests and is No. 3 on the team with three sacks while also recording 41 tackles (20 solo), six QB hits (No. 4 on the team) and four tackles for a loss... At Minnesota (Sept. 11): Posted four tackles (three solo), a tackle for a loss and two QB hits. Teamed with LB Rashan Gary to take down RB Dalvin Cook for a loss of a yard late in the third quarter. Helped force incompletions on both of his QB hits...Vs. Chicago (Sept. 18): Finished with an assisted tackle and a QB hit...At Tampa Bay (Sept. incompletions on both of his QB hits...Vs. Chicago (Sept. 18): Finished with an assisted tackle and a QB hit...Åt Tampa Bay (Sept. 25): Tallied four tackles (three solo) and led the team in sacks (two), tackles for a loss (two) and QB hits (two). It was the fifth two-sack game of his career. On the first drive of the game, sacked QB Tom Brady for a loss of 6 yards on third down to force a field goal...Vs. New England (Oct. 2): Played on 50 of 58 possible defensive snaps, recording six tackles (two solo). Teamed with DL Jarran Reed to stop RB Hamondre Stevenson a yard short on third-and-3 with just under a minute to play in the fourth quarter...Vs. N.Y. Giants (Oct. 9): Led the line in snaps played on defense (51) and registered three tackles (two solo)...Vs. N.Y. Jets (Oct. 16): Led the defensive line with 46 snaps played on defense (51) and registered three tackles (two solo)...Vs. N.Y. Jets (Oct. 16): Led the defensive line with 46 snaps played on defense (51) and registered three tackles (two solo)......Vs. Jets (Oct. 16): Led the defensive line with 46 snaps played on defense (51) and registered three tackles (two solo)......Vs. Jets (Oct. 16): Led the adfensive line with 40 snaps played on the team with a season-best seven tackles (four solo)....Vs. Dallas (Nov. 13): Led the line with 64 snaps played on defense and posted four tackles (two solo), a DB hit, a tackle for a loss and sacked QB Da K Prescott for a loss of a yard on first down early in the third quarter...Vs. Tennessee (Nov. 17): Led the defensive line with 54 snaps played and nosted three tackles (Nov solo). posted three tackles (two solo).

REGULAR-SEASON COMPARISON: DEFENSIVE - PHILADELPHIA EAGLES

| | | | | 1 | FACKLES | | | | | | | | I. | AISC | |
|---------|------------|-----|-------|-----|---------|------|------|------|-----|-----|----|-----|----|------|----|
| DATE | OPP | W/L | GP/GS | TOT | SOLO | ASST | SACK | YDS. | INT | TFL | PD | QBH | TD | FF | FR |
| 9/26/19 | GB vs. PHI | Ĺ | S | 7 | 3 | 4 | 0.0 | 0.0 | 0 | 1 | 0 | 0 | 0 | 0 | 0 |
| 12/6/20 | GB vs. PHI | W | S | 3 | 2 | 1 | 0.0 | 0.0 | 0 | 0 | 0 | 0 | 0 | 0 | 0 |
| TOTALS | | 1/1 | 2/2 | 10 | 5 | 5 | 0.0 | 0.0 | 0 | 1 | 0 | 0 | 0 | 0 | 0 |

KENNY CLARK'S NFL REGULAR-SEASON DEFENSIVE STATISTICS

| | TACKLES | | | | | | ES INTERCEPTIONS | | | | | | | | | | | | | |
|-------|---------|-----|----|-----|-----|-----|------------------|-----|------|-------|-----|----|-----|----|----|----|----|----|----|-----|
| YEAR | TEAM | GP | GS | TK | S | Α | TFL | YDS | SK | YDS | QBH | NO | YDS | LG | TD | PD | FF | FR | TD | YDS |
| 2016 | Packers | 16 | 2 | 33 | 14 | 19 | 1 | 1 | 0.0 | 0.0 | 2 | 0 | 0 | 0 | 0 | 2 | 0 | 2 | 0 | 2 |
| 2017 | Packers | 15 | 15 | 78 | 39 | 39 | 6 | 24 | 4.5 | 26.5 | 6 | 0 | 0 | 0 | 0 | 1 | 2 | 0 | 0 | 0 |
| 2018 | Packers | 13 | 13 | 73 | 46 | 27 | 11 | 48 | 6.0 | 43.0 | 9 | 0 | 0 | 0 | 0 | 3 | 1 | 2 | 0 | 0 |
| 2019 | Packers | 16 | 16 | 89 | 52 | 37 | 11 | 34 | 6.0 | 36.5 | 28 | 0 | 0 | 0 | 0 | 0 | 1 | 0 | 0 | 0 |
| 2020 | Packers | 13 | 13 | 42 | 28 | 14 | 3 | 14 | 2.0 | 12.0 | 6 | 0 | 0 | 0 | 0 | 0 | 0 | 0 | 0 | 0 |
| 2021 | Packers | 16 | 16 | 48 | 27 | 21 | 6 | 34 | 4.0 | 46.0 | 13 | 0 | 0 | 0 | 0 | 0 | 0 | 1 | 0 | 0 |
| 2022 | Packers | 11 | 11 | 41 | 20 | 21 | 4 | 15 | 3.0 | 15.0 | 6 | 0 | 0 | 0 | 0 | 0 | 0 | 0 | 0 | 0 |
| NFL T | OTALS | 100 | 86 | 404 | 226 | 178 | 42 | 170 | 25.5 | 179.0 | 70 | 0 | 0 | 0 | 0 | 6 | 4 | 5 | 0 | 2 |

KENNY CLARK'S NFL POSTSEASON DEFENSIVE STATISTICS

| | | | | | | | T/ | CKLES | 3 | | | | NTERO | EPTI | ONS | | | | | |
|--------|---------|----|----|----|----|----|-----|-------|-----|------|-----|----|-------|------|-----|----|----|----|----|-----|
| YEAR | TEAM | GP | GS | TK | S | Α | TFL | YDS | SK | YDS | QBH | NO | YDS | LG | TD | PD | FF | FR | TD | YDS |
| 2016 | Packers | 3 | 0 | 9 | 5 | 4 | 1 | 2 | 0.0 | 0.0 | 0 | 0 | 0 | 0 | 0 | 0 | 0 | 0 | 0 | 0 |
| 2019 | Packers | 2 | 2 | 7 | 5 | 2 | 1 | 2 | 1.0 | 2.0 | 3 | 0 | 0 | 0 | 0 | 0 | 0 | 0 | 0 | 0 |
| 2020 | Packers | 2 | 2 | 11 | 6 | 5 | 2 | 11 | 2.5 | 15.5 | 3 | 0 | 0 | 0 | 0 | 0 | 0 | 0 | 0 | 0 |
| 2021 | Packers | 1 | 1 | 6 | 4 | 2 | 1 | 6 | 1.0 | 6.0 | 2 | 0 | 0 | 0 | 0 | 0 | 0 | 0 | 0 | 0 |
| NFL TO | DTALS | 8 | 5 | 33 | 20 | 13 | 5 | 21 | 4.5 | 23.5 | 8 | 0 | 0 | 0 | 0 | 0 | 0 | 0 | 0 | 0 |

SINGLE-GAME HIGHS: DEFENSIVE

| Total Tackles | 10 at Washington Redskins, Sep 23, 2018 10 at Minnesota Vikings, Oct 15, 2017 |
|-----------------|--|
| Solo Tackles | 7 vs. Arizona Cardinals, Dec 02, 2018 7 at Washington Redskins, Sep 23, 2018 |
| | 1 more at 7. |
| Sacks | 2.0 at Tampa Bay Buccaneers, Sep 25, 2022 |
| | 2.0 at Chicago Bears, Oct 17, 2021 |
| | 3 more at 2.0. |
| Passes Defensed | 1 vs. Arizona Cardinals, Dec 02, 2018 |
| | 1 at Washington Redskins, Sep 23, 2018 |
| | 4 more at 1. |

2022 GXG REGULAR SEASON (PACKERS)

| DATE | OPPONENT | P/S | TK | S | A SP | YDS | INT | PD | FF | FR |
|--------|---------------|-------|----|----|--------|--------|-----|----|----|----|
| 09/11 | at Vikings | S | 4 | 3 | 1 0.0 | 0.0 | 0 | 0 | 0 | 0 |
| 09/18 | Bears | S | 1 | 0 | 1 0.0 | 0.0 | 0 | 0 | 0 | 0 |
| 09/25 | at Buccaneers | S | 4 | 3 | 1 2.0 |) 14.0 | 0 | 0 | 0 | 0 |
| 10/02 | Patriots | S | 6 | 2 | 4 0.0 | 0.0 | 0 | 0 | 0 | 0 |
| 10/09 | Giants | S | 3 | 2 | 1 0.0 | 0.0 | 0 | 0 | 0 | 0 |
| 10/16 | Jets | S | 3 | 0 | 3 0.0 | 0.0 | 0 | 0 | 0 | 0 |
| 10/23 | at Commanders | S | 2 | 1 | 1 0.0 | 0.0 | 0 | 0 | 0 | 0 |
| 10/30 | at Bills | S | 4 | 1 | 3 0.0 | 0.0 | 0 | 0 | 0 | 0 |
| 11/06 | at Lions | S | 7 | 4 | 3 0.0 | 0.0 | 0 | 0 | 0 | 0 |
| 11/13 | Cowboys | S | 4 | 2 | 2 1.0 |) 1.0 | 0 | 0 | 0 | 0 |
| 11/17 | Titans | S | 3 | 2 | 1 0.0 | 0.0 | 0 | 0 | 0 | 0 |
| 2022 T | OTALS | 11-11 | 41 | 20 | 21 3.0 | 15.0 | 0 | 0 | 0 | 0 |
| | | | | | | | | | | |

| 1 vs. Minnesota Vikings, Sep 15, 2019 |
|---|
| 1 vs. Buffalo Bills, Sep 30, 2018 |
| 2 more at 1. |
| 1 vs. Pittsburgh Steelers, Oct 03, 2021 |
| 1 vs. Buffalo Bills, Sep 30, 2018 |
| 3 more at 1. |
| 4 at Los Angeles Rams, Oct 28, 2018 |
| 3 vs. Chicago Bears, Dec 15, 2019 |
| |

Longest Opponent's Fumble Return 2 vs. New York Giants, Oct 09, 2016

Forced Fumbles Fumble Recoveries Tackles For Loss



Ht: 5-10 | Wt: 192 | Born: August 22, 1990 | NFL Games Played/Started: 149/85 | Acquired: T-21 [Hou.]

AT A GLANCE

- Ranks No. 6 in franchise history in receptions (522), No. 11 in receiving yards (6.229) and No. 10 in TD catches (46). Was one of only three players in the NFL (WR T.Y. Hilton, TE Jimmy Graham) to post multiple TD receptions in each of the last 33 10 seasons (2012-21)
- Is one of only five players in NFL history with 600-plus catches, 7,000-plus receiving yards, 50-plus receiving TDs and a TD on a kickoff return and a punt return (Antonio Brown, Tim Brown, Derrick Mason, Steve Smith).
 Posted career highs in catches (91), receiving yards (1,287) and receiving TDs (12) with the Packers in 2014 on the way to earning his first career Pro Bowl selection (injury replacement for WR Dez Bryant).
 Set a franchise single-season record with a league-high 2,342 combined net yards in 2012, topping the previous team mark of 2,250 yards by RB Ahman Green in 2003.

- With 954 receiving yards and 964 kickoff return yards in 2012, is the only player in NFL history to post 900-plus yards in each category in the same season
- Ranked No. 2 in the NEL in kickoff return average (27.7) in 2011, setting a franchise rookie record with 941 kickoff return yards on the season, and was named to the All-Rookie team by Pro Football Weekly/PFWA. Set the SEC single-season record for all-purpose yards with 2,396 in 2010, breaking the previous mark of 2,310 yards by Arkansas RB Darren McFadden in 2007, on his way to earning first-team All-America honors from The Associated Press, 33 ESPN.com and SportsIllustrated.com.

2022 SEASON: Has played in seven games with one start and has 24 receptions for 330 yards (13.8 avg.), with 15 of the receptions picking up first downs...Has six catches for 102 yards (17.0 avg.) on third down, with all six receptions picking up first downs...Has six catches for 102 yards (17.0 avg.) on third down, with all six receptions picking up first downs...Was placed on injured reserve (ankle) on Oct. 22 and was activated on Nov. 17. ...**At Minnesota** (Sept. 11): Appeared on 37 snaps and caught two passes for 14 yards (7.0 avg.). His second reception gave him 500 catches as a Packer...Vs. **Chicago (Sept. 18**): Started and played 20 snaps, hauling in three passes for 37 yards (12.3 avg.), including a 9-yard grab to the Chicago 15 on a third-and-8 in the second quarter that helped lead to a Green Bay TD two plays later...**At Tampa Bay (Sept. 25**): Played 25 snaps despite missing the week of practice (illness), finishing with two receptions for 57 yards (28.5 avg.), highlighted by a 40-yard reception in the second guarter down to the Tampa Bay 22...**Vs. New England (Oct. 2**): Played 25 snaps and posted three receptions for 42 yards (14.0 avg.), including a 24-yard catch on a third-and-6 in the fourth quarter to the New England on Green Bay's game-tying drive that was be 600th catche of bis career. Had another key third-down grab in overtime having in an 11-ard pass over the avg.) the middle on third-and-6 in the fourth quarter to the New England on Green Bay's game-tying drive that was the 600th catch of his career. Had another key third-down grab in overtime, hauling in an 11-yard pass over the middle on third-and-1 the open catch or ins cated. That allotter key unit-down grab in overtime, naturing in an 11-yard pass over the middle of third-and-1 to the New England 45 on the Packers' game-winning drive...Vs. N.Y. Giants (Oct. 9): Led the team with 99 receiving yards on seven receptions (14.1 avg.), his top receiving-yardage total since Nov. 17, 2019, at Detroit (115 yards) when he was with the Cowboys...Vs. N.Y. Jets (Oct. 16): Played 26 snaps and had an 8-yard reception, but sustained an ankle injury in the third quarter that would sideline him for the remainder of the game...Vs. **Fennessee (Nov. 17)**: Returned to action, appearing on 34 snaps and posting a team-high 73 receiving yards on six catches (12.2 avg.).

REGULAR-SEASON COMPARISON: RECEIVING - PHILADELPHIA EAGLES

| DATE | OPP | W/L W | GP/GS | REC | YDS. | AVG. | TD | LG | TGTS | YAC |
|----------|-------------|----------|-------|-----|------|------|----|----|------|-----|
| 11/16/14 | GB vs. PHI | | S | 10 | 129 | 12.9 | 0 | 22 | 13 | 55 |
| 11/28/16 | GB @ PHI | W | S | 6 | 41 | 6.8 | 0 | 12 | 7 | 41 |
| 10/20/19 | DAL vs. PHI | W | S | 2 | 29 | 14.5 | 0 | 15 | 3 | 5 |
| 12/22/19 | DAL @ PHI | L | Р | 5 | 73 | 14.6 | 0 | 21 | 7 | 15 |
| TOTALS | | 3/1 | 4/3 | 23 | 272 | 11.8 | 0 | 22 | 30 | 116 |

| RAN | DALL COB | B'S NFL | REG | JLAR-S | EASON | RUSHIN | G/REC | EIVIN | G STA1 | FISTICS | | | |
|-------|----------|---------|-----|--------|-------|--------|-------|-------|--------|----------------|-------|----|----|
| | | | | | RECI | EIVING | | | | RUS | SHING | | |
| DATE | TEAM | GP | GS | NO. | YDS. | AVG. | LG | TD | NO. | YDS. | AVG. | LG | TD |
| 2011 | Packers | 15 | 0 | 25 | 375 | 15.0 | 61 | 1 | 2 | 5 | 2.5 | 4 | 0 |
| 2012 | Packers | 15 | 8 | 80 | 954 | 11.9 | 39t | 8 | 10 | 132 | 13.2 | 28 | 0 |
| 2013 | Packers | 6 | 4 | 31 | 433 | 14.0 | 48t | 4 | 4 | 78 | 19.5 | 67 | 0 |
| 2014 | Packers | 16 | 16 | 91 | 1,287 | 14.1 | 70t | 12 | 11 | 37 | 3.4 | 12 | 0 |
| 2015 | Packers | 16 | 15 | 79 | 829 | 10.5 | 53t | 6 | 13 | 50 | 3.8 | 12 | 0 |
| 2016 | Packers | 13 | 10 | 60 | 610 | 10.2 | 47 | 4 | 10 | 33 | 3.3 | 14 | 0 |
| 2017 | Packers | 15 | 14 | 66 | 653 | 9.9 | 46 | 4 | 9 | 17 | 1.9 | 10 | 0 |
| 2018 | Packers | 9 | 6 | 38 | 383 | 10.1 | 75t | 2 | 0 | 0 | 0.0 | 0 | 0 |
| 2019 | Cowboys | 15 | 6 | 55 | 828 | 15.1 | 59 | 3 | 3 | 11 | 3.7 | 7 | 0 |
| 2020 | Texans | 10 | 2 | 38 | 441 | 11.6 | 34 | 3 | 0 | 0 | 0.0 | 0 | 0 |
| 2021 | Packers | 12 | 3 | 28 | 375 | 13.4 | 54 | 5 | 1 | 1 | 1.0 | 1 | 0 |
| 2022 | Packers | 7 | 1 | 24 | 330 | 13.8 | 40 | 0 | 0 | 0 | 0.0 | 0 | 0 |
| NFL T | OTALS | 149 | 85 | 615 | 7,498 | 12.2 | 75t | 52 | 63 | 364 | 5.8 | 67 | 0 |

RANDALL COBB'S NFL POSTSEASON RUSHING/RECEIVING STATISTICS

| | | | | | REC | EIVING | | | | RUS | SHING | | |
|-------|---------|----|----|-----|------|--------|-----|----|-----|------|-------|----|----|
| DATE | TEAM | GP | GS | NO. | YDS. | AVG. | LG | TD | NO. | YDS. | AVG. | LG | TD |
| 2011 | Packers | 1 | 0 | 3 | 38 | 12.7 | 21 | 0 | 0 | 0 | 0.0 | 0 | 0 |
| 2012 | Packers | 2 | 2 | 6 | 31 | 5.2 | 8 | 0 | 4 | 29 | 7.3 | 19 | 0 |
| 2013 | Packers | 1 | 1 | 2 | 51 | 25.5 | 26 | 0 | 1 | 1 | 1.0 | 1 | 0 |
| 2014 | Packers | 2 | 2 | 15 | 178 | 11.9 | 31 | 1 | 2 | 5 | 2.5 | 3 | 0 |
| 2015 | Packers | 2 | 2 | 3 | 38 | 12.7 | 15 | 1 | 5 | 24 | 4.8 | 9 | 0 |
| 2016 | Packers | 3 | 3 | 18 | 260 | 14.4 | 42t | 3 | 0 | 0 | 0.0 | 0 | 0 |
| 2021 | Packers | 1 | 0 | 0 | 0 | 0.0 | 0 | 0 | 0 | 0 | 0.0 | 0 | 0 |
| NFL T | OTALS | 12 | 10 | 47 | 596 | 12.7 | 42t | 5 | 12 | 59 | 4.9 | 19 | 0 |

RANDALL COBB'S NFL REGULAR-SEASON RETURN STATISTICS

| | | | KICKOFI | F RETURNS | } | | | | PUNT RETI | JRNS | | |
|--------|---------|------|---------|-----------|------|----|-----|----|-----------|------|-----|----|
| DATE | TEAM | RET. | YDS. | AVG. | LG | TD | NO. | FC | YDS. | AVG. | LG | TD |
| 2011 | Packers | 34 | 941 | 27.7 | 108t | 1 | 26 | 18 | 295 | 11.3 | 80t | 1 |
| 2012 | Packers | 38 | 964 | 25.4 | 46 | 0 | 31 | 21 | 292 | 9.4 | 75t | 1 |
| 2013 | Packers | 1 | 10 | 10.0 | 10 | 0 | 3 | 5 | 23 | 7.7 | 16 | 0 |
| 2014 | Packers | 1 | 0 | 0.0 | 0 | 0 | 14 | 9 | 112 | 8.0 | 24 | 0 |
| 2015 | Packers | 0 | 0 | 0.0 | 0 | 0 | 4 | 4 | 10 | 2.5 | 10 | 0 |
| 2016 | Packers | 0 | 0 | 0.0 | 0 | 0 | 4 | 4 | 54 | 13.5 | 23 | 0 |
| 2017 | Packers | 0 | 0 | 0.0 | 0 | 0 | 0 | 0 | 0 | 0.0 | 0 | 0 |
| 2018 | Packers | 0 | 0 | 0.0 | 0 | 0 | 7 | 6 | 46 | 6.6 | 17 | 0 |
| 2019 | Cowboys | 2 | 11 | 5.5 | 11 | 0 | 4 | 9 | 34 | 8.5 | 14 | 0 |
| 2020 | Texans | 0 | 0 | 0.0 | 0 | 0 | 0 | 0 | 0 | 0.0 | 0 | 0 |
| 2021 | Packers | 0 | 0 | 0.0 | 0 | 0 | 1 | 0 | 0 | 0.0 | 0 | 0 |
| 2022 | Packers | 0 | 0 | 0.0 | 0 | 0 | 1 | 0 | 5 | 5.0 | 5 | 0 |
| NFL TO | DTALS | 76 | 1,926 | 25.3 | 108t | 1 | 95 | 76 | 871 | 9.2 | 80t | 2 |

RANDALL COBB'S NFL POSTSEASON RETURN STATISTICS

| | KICKOFF RETURNS | | | | | | | PUNT RETURNS | | | | | | | |
|--------|-----------------|------|------|------|----|----|-----|--------------|------|------|----|----|--|--|--|
| DATE | TEAM | RET. | YDS. | AVG. | LG | TD | NO. | FC | YDS. | AVG. | LG | TD | | | |
| 2011 | Packers | 2 | 51 | 25.5 | 27 | 0 | 1 | 0 | 16 | 16.0 | 16 | 0 | | | |
| 2012 | Packers | 4 | 71 | 17.8 | 27 | 0 | 5 | 0 | 17 | 3.4 | 6 | 0 | | | |
| 2013 | Packers | 4 | 87 | 21.8 | 23 | 0 | 0 | 0 | 0 | 0.0 | 0 | 0 | | | |
| 2014 | Packers | 2 | 28 | 14.0 | 23 | 0 | 0 | 0 | 0 | 0.0 | 0 | 0 | | | |
| 2015 | Packers | 0 | 0 | 0.0 | 0 | 0 | 0 | 0 | 0 | 0.0 | 0 | 0 | | | |
| 2016 | Packers | 0 | 0 | 0.0 | 0 | 0 | 0 | 2 | 0 | 0.0 | 0 | 0 | | | |
| 2021 | Packers | 0 | 0 | 0.0 | 0 | 0 | 0 | 0 | 0 | 0.0 | 0 | 0 | | | |
| NFL TO | DTALS | 12 | 237 | 19.8 | 27 | 0 | 6 | 2 | 33 | 5.5 | 16 | 0 | | | |

SINGLE-GAME HIGHS: RUSHING/RECEIVING/RETURNS

| Rush Attempts | 5 vs. Chicago Bears, Oct 20, 2016 4 at Chicago Bears, Nov 12, 2017 1 more at 4. | Receiving TDs | 3 vs. Kansas City Chiefs, Sep 28, 2015 2 at Arizona Cardinals, Oct 28, 2021 7 more at 2. |
|--------------------|---|---------------------|--|
| Rushing Yards | 72 vs. Detroit Lions, Oct 06, 2013 29 vs. Arizona Cardinals. Nov 04, 2012 | All-Purpose Yards | 230 vs. San Francisco 49ers, Sep 09, 2012 227 at New York Giants, Nov 25, 2012 |
| Longest Runs | 67 vs. Detroit Lions, Oct 06, 2013 28 vs. Chicago Bears, Sep 13, 2012 | Punt Return Yards | 80 vs. San Francisco 49ers, Sep 09, 2012 80 vs. Minnesota Vikings, Nov 14, 2011 |
| Receptions | 11 vs. Chicago Bears, Oct 20, 2016 11 at Tampa Bay Buccaneers, Dec 21, 2014 | Longest Punt Return | 80t vs. Minnesota Vikings, Nov 14, 2011 75t vs. San Francisco 49ers, Sep 09, 2012 |
| Receiving Yards | 142 vs. Chicago Bears, Sep 09, 2018 131 at Tampa Bay Buccaneers, Dec 21, 2014 | Punt Returns | 5 at Chicago Bears, Sep 25, 2011 4 at Washington Redskins, Sep 23, 2018 |
| Longest Receptions | 75t vs. Chicago Bears, Sep 09, 2018 | | 2 more at 4. |
| • | 70t at New Orleans Saints, Oct 26, 2014 | Punt Return TDs | 1 vs. San Francisco 49ers, Sep 09, 2012 1 vs. Minnesota Vikings, Nov 14, 2011 |

100-YARD RECEIVING GAMES (15): REGULAR-SEASON

| 100-TA | KD RECEIVING G | AMES (15): REGULA | AR-SEASUN | | | |
|----------|----------------|-------------------|-----------|------|-----|----|
| DATE | TEAM | NO. | YDS. | AVG. | LG | TD |
| 10/14/12 | at Texans | 7 | 102 | 14.6 | 24 | 0 |
| 12/09/12 | LIONS | 7 | 102 | 14.6 | 38 | 0 |
| 12/16/12 | at Bears | 6 | 115 | 19.2 | 31 | 0 |
| 09/08/13 | at 49ers | 7 | 108 | 15.4 | 38 | 1 |
| 09/15/13 | COMMANDERS | 9 | 128 | 14.2 | 35t | 1 |
| 09/28/14 | at Bears | 7 | 113 | 16.1 | 46 | 2 |
| 10/19/14 | PANTHERS | 6 | 121 | 20.2 | 47 | 1 |
| 10/26/14 | at Saints | 5 | 126 | 25.2 | 70t | 1 |
| 11/16/14 | EAGLES | 10 | 129 | 12.9 | 22 | 0 |
| 12/21/14 | at Buccaneers | 11 | 131 | 11.9 | 30 | 0 |
| 09/20/15 | SEAHAWKS | 8 | 116 | 14.5 | 25 | 0 |
| 10/09/16 | GIANTS | 9 | 108 | 12.0 | 21 | 0 |
| 09/09/18 | BEARS | 9 | 142 | 15.8 | 75t | 1 |
| 11/10/19 | VIKINGS | 6 | 106 | 17.7 | 24 | 1 |
| 11/17/19 | at Lions | 4 | 115 | 28.8 | 49 | 1 |
| 100-YAI | RD RECEIVING G | AMES (2): POSTSEA | SON | | | |
| DATE | TEAM | NO. | YDS. | AVG. | LG | TD |
| 01/11/15 | COWBOYS | 8 | 116 | 14.5 | 31 | 0 |
| 01/08/17 | GIANTS | 5 | 116 | 23.2 | 42t | 3 |

| | | | | REC | EIVING | | | | RUS | SHING | | |
|-------------|---------------|-----|-----|------|--------|------|--------|--------|------|-------|----|----|
| DATE | OPPONENT | P/S | NO. | YDS. | AVG. | LG | TD | NO. | YDS. | AVG. | LG | TD |
| 09/11 | at Vikings | Р | 2 | 14 | 7.0 | 8 | 0 | 0 | 0 | 0.0 | 0 | 0 |
| 09/18 | Bears | S | 3 | 37 | 12.3 | 20 | 0 | 0 | 0 | 0.0 | 0 | 0 |
| 09/25 | at Buccaneers | Р | 2 | 57 | 28.5 | 40 | 0 | 0 | 0 | 0.0 | 0 | 0 |
| 10/02 | Patriots | Р | 3 | 42 | 14.0 | 24 | 0 | 0 | 0 | 0.0 | 0 | 0 |
| 10/09 | Giants | Р | 7 | 99 | 14.1 | 35 | 0 | 0 | 0 | 0.0 | 0 | 0 |
| 10/16 | Jets | Р | 1 | 8 | 8.0 | 8 | 0 | 0 | 0 | 0.0 | 0 | 0 |
| 10/23 | at Commanders | | | | | INJL | JRED R | ESERVE | | | | |
| 10/30 | at Bills | | | | | INJL | JRED R | ESERVE | | | | |
| 11/06 | at Lions | | | | | INJL | JRED R | ESERVE | | | | |
| 11/13 | Cowboys | | | | | INJL | JRED R | ESERVE | | | | |
| 11/17 | Titans | Р | 6 | 73 | 12.2 | 28 | 0 | 0 | 0 | 0.0 | 0 | 0 |
| 2022 TOTALS | | 7-1 | 24 | 330 | 13.8 | 40 | 0 | 0 | 0 | 0.0 | 0 | 0 |



Ht: 6-2 | Wt: 248 | Born: October 9, 1998 | NFL Games Played/Started: 11/0 | Acquired: FA-22

2022 SEASON: Has played in all 11 games, handling snapping duties on all punts and placements...Has recorded a tackle on special teams...At Minnesota (Sept. 11): Appeared on five special teams snaps in his NFL debut...Vs. Chicago (Sept. 18): Appeared on seven special teams snaps...Vs. N.Y. Giants (Oct. 2): Played 10 special teams snaps...Vs. N.Y. Giants (Oct. 2): Played 10 special teams snaps...Vs. N.Y. Giants (Oct. 2): Played 10 special teams snaps...Vs. N.Y. Giants (Oct. 2): Played 10 special teams snaps...Vs. N.Y. Giants (Oct. 2): Played 10 special teams snaps...Vs. N.Y. Giants (Oct. 2): Played 10 special teams snaps...Vs. N.Y. Giants (Oct. 2): Played 10 special teams snaps...Vs. N.Y. Giants (Oct. 2): Played 10 special teams snaps...Vs. N.Y. Giants (Oct. 2): Played 10 special teams snaps...Vs. N.Y. Giants (Oct. 2): Played 10 strength on size on special teams snaps...Vs. N.Y. Giants (Oct. 2): Played 10 special teams snaps...Vs. N.Y. Giants (Oct. 2): Played 10 special teams snaps...Vs. N.Y. Giants (Oct. 2): Played 10 special teams snaps...Vs. N.Y. Giants (Oct. 2): Played 10 special teams snaps...Vs. N.Y. Giants (Oct. 2): Played 10 special teams snaps...Vs. N.Y. Giants (Oct. 2): Played 10 special teams snaps...Vs. N.Y. Giants (Nov. 13): Appeared on six special teams snaps...Vs. Dallas (Nov. 13): Appeared on 10 special teams snaps...Vs. Dallas (Nov. 13): Appeared on six special teams snaps...

JACK COCO'S NFL REGULAR-SEASON STATISTICS

| DATE | TEAM | GP |
|--------|---------|----|
| 2022 | Packers | 11 |
| NFL TO | DTALS | 11 |

2022 GXG REGULAR SEASON (PACKERS)

| DATE | OPPONENT | | W/L | SCORE |
|-----------|---------------|----|-----|--------|
| 09/11 | at Vikings | Р | L | 7-23 |
| 09/18 | Bears | Р | W | 27-10 |
| 09/25 | at Buccaneers | Р | W | 14-12 |
| 10/02 | Patriots | Р | W | 27-24+ |
| 10/09 | Giants | Р | L | 22-27 |
| 10/16 | Jets | Р | L | 10-27 |
| 10/23 | at Commanders | Р | L | 21-23 |
| 10/30 | at Bills | Р | L | 17-27 |
| 11/06 | at Lions | Р | L | 9-15 |
| 11/13 | Cowboys | Р | W | 31-28+ |
| 11/17 | Titans | Р | L | 17-27 |
| 2022 TOTA | LS | 11 | 4-7 | |
| | | | | |

+ - Overtime



Ht: 6-1 | Wt: 207 | Born: September 3, 1984 | NFL Games Played/Started: 252/0 | Acquired: D6c-07

AT A GLANCE

- With 1,860 career points, ranks No. 1 on the all-time franchise scoring list, having surpassed K Ryan Longwell (1,054) in 2015. Ranks No. 14 in NFL history in scoring. Is the all-time franchise leader in field goals (381), 50-yard field goals (42) and extra points (717). »
- 33
- Has not missed a game in his career, playing in 252 straight contests in the regular season, the longest streak in NFL history by a placekicker. Ranks No. 2 in team history for games played and consecutive games played (QB Brett Favre, 255). 33 33

- »
- by a placekicker. Ranks No. 2 in team history for games played and consecutive games played (QB Brett Favre, 255). Has kicked the eight longest field goals in franchise history (58-yarder in 2011, two 57-yarders in 2013 and one in 2020, 56-yarders in 2010, 2011 and 2015, 55-yarder in 2014). Among kickers with 100-plus career attempts, ranks No. 2 in franchise history with a field-goal percentage of 81.11 (381/470). Set a club record with 27 consecutive field goals made (2020-21), topping his rown mark of 23 straight in 2010-11. Set a single-season franchise record (min. one attempt per game) for FG percentage when he connected on all 16 attempts in 2020 (100.0 pct.), eclipsing his mark (2019) and K Jan Stenerud's mark (1981) of 91.67 pct. (22 of 24). Registered a team-record 10 straight 100-point seasons (2007-16), one of only four players in NFL history to post 100-plus points in 10-plus consecutive seasons (Jason Elam, 16, 1993-2008; Adam Vinatieri, 13, 1996-2008; Justin Tucker, 10, 2012-21). 2012-21)
- Is the only player in franchise history to record five FGs in a game three times in his career (Week 5 vs. Detroit in 2013, Week 1 at Minnesota in 2015, Week 2 vs. Minnesota in 2018). Holds the NFL postseason record for most consecutive FGs made with 23 straight from 2010-16. 33
- 33
- » Has scored 163 points during his career in the postseason, No. 1 in team history and No. 4 in NFL playoff annals.

2022 SEASON: Has played in all 11 games, converting on 11 of 14 field goal attempts (78.6 pct.) and 21 of 22 extra points (95.5 pct.)..At Minnesota (Sept. 11): Connected on his lone extra point of the afternoon and posted one touchback on two kickoffs...Vs. Chicago (Sept. 18): Made both of his FG attempts, connecting from 40 and 28 yards out. His third extra point of the night was the 700th of his career as he became just the fifth kicker in league history to connect on 700-plus extra points...At Tampa Bay (Sept. 700th of his career as he became just the fifth kicker in league history to connect on 700-plus extra points...At Tampa Bay (Sept. 25): Connected on both of his extra point attempts and logged touchbacks on both of his kickoffs...Vs. New England (Oct. 2): Made both of his field goal attempts, connecting from 38 and 31 yards out. His second field goal on the night was 31-yard game winner as time expired in overtime...Vs. N.Y. Giants (Oct. 9): Connected on both of his FG attempts (46, 48 yards), his first game with two FGs of 45-plus yards since at New Orleans in Week 30 2020. Also made both extra point attempts use. Vs. N.Y. Bits (Oct. 16): Made 1 of 22: Made 1 for 24 and 2020. Also made both extra point attempts...Vs. N.Y. Jest (Oct. 16): Made 1 of 2 FG attempts, with his lone FG coming from 29 yards out. Converted on his lone extra point and also logged one touchback...At Washington (Oct. 23): Converted on a littree extra point attempts and logged a touchback...At Buffalo (Oct. 30): Converted on a point attempts and logged a touchback...At Detroit (Nov. 6): Converted on his lone field goal attempt from 25 yards out midway through the fourth quarter...Vs. Dallas (Nov. 13): Converted on n his lone field goal attempt from 25 yards out midway through the fourth quarter...Vs. Dallas (Nov. 6): Converted on a second game-winning kick in 0T this season...Vs. Tennessee (Nov. 17): Converted on his 0 de a 39-yard game and winner with 3:06 remaining in overtime, his second game-winning kick in 0T this season...Vs. Tennessee (Nov. 17): Converted on his one field a 39-yard game and winner with a seasympt. 17): Converted on his lone FG attempt of the night when he made a 39-yarder late in the third guarter.

| | AR-SEASO | N CO | MPARI | SON: | | KING - | PHIL | ADEL | | | GLES | ; | | | | | |
|----------|------------|------|-------|------|-----|--------|------|------|-----|-----|------|-------|-------|-------|-----|----|----|
| DATE | OPP | W/L | GP/GS | FGM | FGA | PCT | LONG | XPM | XPA | PTS | 1-19 | 20-29 | 30-39 | 40-49 | 50+ | KO | TB |
| 9/9/07 | GB vs. PHI | Ŵ | Р | 3 | 3 | 100% | 53 | 1 | 1 | 10 | 0-0 | 0-0 | 0-0 | 0-0 | 1-1 | 5 | 1 |
| 9/12/10 | GB @ PHI | W | Р | 2 | 2 | 100% | 56 | 3 | 3 | 9 | 0-0 | 0-0 | 0-0 | 1-1 | 0-0 | 5 | 0 |
| 11/10/13 | GB vs. PHI | L | Р | 2 | 4 | 50% | 35 | 1 | 1 | 7 | 0-0 | 1-1 | 0-0 | 0-0 | 0-0 | 4 | 2 |
| 11/16/14 | GB vs. PHI | W | Р | 2 | 3 | 66.7% | 33 | 5 | 6 | 11 | 0-0 | 0-0 | 0-0 | 0-0 | 0-1 | 10 | 6 |
| 11/28/16 | GB @ PHI | W | Р | 2 | 2 | 100% | 33 | 3 | 3 | 9 | 0-0 | 0-0 | 1-1 | 0-0 | 0-0 | 6 | 3 |
| 9/26/19 | GB vs. PHI | L | Р | 2 | 2 | 100% | 31 | 3 | 3 | 9 | 0-0 | 0-0 | 1-1 | 0-0 | 0-0 | 6 | 3 |
| 12/6/20 | GB vs. PHI | W | Р | 1 | 1 | 100% | 40 | 3 | 4 | 6 | 0-0 | 0-0 | 0-0 | 1-1 | 0-0 | 6 | 2 |
| TOTALS | | 5/2 | 7/0 | 14 | 17 | 82.4% | 56 | 19 | 21 | 61 | 0-0 | 1-1 | 2-2 | 2-2 | 1-2 | 42 | 17 |

OSTSEASON COMPARISON: KICKING - PHILADEL PHIA EAGLES

| DATE | OPP | W/L | GP/GS | FGM | FGA | PCT | LONG | XPM | XPA | PTS | 1-19 | 20-29 | 30-39 | 40-49 | 50+ | KO | TB |
|--------|----------|-----|-------|-----|-----|-----|------|-----|-----|-----|------|-------|-------|-------|-----|----|----|
| 1/9/11 | GB @ PHI | Ŵ | Р | 0 | 0 | 0% | 0 | 3 | 3 | 3 | 0-0 | 0-0 | 0-0 | 0-0 | 0-0 | 4 | 1 |
| TOTALS | | 1/0 | 1/0 | 0 | 0 | 0% | 0 | 3 | 3 | 3 | 0-0 | 0-0 | 0-0 | 0-0 | 0-0 | 4 | 1 |

| MAS | on cros | BY'S NF | L REGUL | AR-SEAS | ON KICK | ING S | TATISTIC | s | | | |
|--------|---------|---------|---------|---------|---------|-------|----------|-----|-------|-----|-------|
| DATE | TEAM | GP | FGM | FGA | PCT. | LG | ХР | XPA | PCT. | BLK | PTS |
| 2007 | Packers | 16 | 31 | 39 | 79.5 | 53 | 48 | 48 | 100.0 | 1 | 141 |
| 2008 | Packers | 16 | 27 | 34 | 79.4 | 53 | 46 | 46 | 100.0 | 2 | 127 |
| 2009 | Packers | 16 | 27 | 36 | 75.0 | 52 | 48 | 49 | 98.0 | 0 | 129 |
| 2010 | Packers | 16 | 22 | 28 | 78.6 | 56 | 46 | 46 | 100.0 | 2 | 112 |
| 2011 | Packers | 16 | 24 | 28 | 85.7 | 58 | 68 | 69 | 98.6 | 0 | 140 |
| 2012 | Packers | 16 | 21 | 33 | 63.6 | 54 | 50 | 50 | 100.0 | 0 | 113 |
| 2013 | Packers | 16 | 33 | 37 | 89.2 | 57 | 42 | 42 | 100.0 | 0 | 141 |
| 2014 | Packers | 16 | 27 | 33 | 81.8 | 55 | 53 | 55 | 96.4 | 3 | 134 |
| 2015 | Packers | 16 | 24 | 28 | 85.7 | 56 | 36 | 36 | 100.0 | 1 | 108 |
| 2016 | Packers | 16 | 26 | 30 | 86.7 | 53 | 44 | 47 | 93.6 | 1 | 122 |
| 2017 | Packers | 16 | 15 | 19 | 78.9 | 50 | 33 | 35 | 94.3 | 1 | 78 |
| 2018 | Packers | 16 | 30 | 37 | 81.1 | 53 | 34 | 36 | 94.4 | 0 | 124 |
| 2019 | Packers | 16 | 22 | 24 | 91.7 | 54 | 40 | 41 | 97.6 | 0 | 106 |
| 2020 | Packers | 16 | 16 | 16 | 100.0 | 57 | 59 | 63 | 93.7 | 0 | 107 |
| 2021 | Packers | 17 | 25 | 34 | 73.5 | 54 | 49 | 51 | 96.1 | 2 | 124 |
| 2022 | Packers | 11 | 11 | 14 | 78.6 | 48 | 21 | 22 | 95.5 | 1 | 54 |
| NFL TO | DTALS | 252 | 381 | 470 | 81.1 | 58 | 717 | 736 | 97.4 | 14 | 1,860 |

| MAS | ON CROS | BY'S NF | L POSTSE | ASON K | ICKING S | TATIS | STICS | | | | |
|--------|---------|---------|----------|--------|----------|-------|-------|-----|-------|-----|-----|
| DATE | TEAM | GP | FGM | FGA | PCT. | LG | ХР | XPA | PCT. | BLK | PTS |
| 2007 | Packers | 2 | 2 | 2 | 100.0 | 37 | 8 | 8 | 100.0 | 0 | 14 |
| 2009 | Packers | 1 | 1 | 2 | 50.0 | 20 | 6 | 6 | 100.0 | 0 | 9 |
| 2010 | Packers | 4 | 3 | 4 | 75.0 | 43 | 16 | 16 | 100.0 | 0 | 25 |
| 2011 | Packers | 1 | 2 | 2 | 100.0 | 47 | 2 | 2 | 100.0 | 0 | 8 |
| 2012 | Packers | 2 | 2 | 2 | 100.0 | 31 | 7 | 7 | 100.0 | 0 | 13 |
| 2013 | Packers | 1 | 2 | 2 | 100.0 | 34 | 2 | 2 | 100.0 | 0 | 8 |
| 2014 | Packers | 2 | 7 | 7 | 100.0 | 48 | 3 | 3 | 100.0 | 0 | 24 |
| 2015 | Packers | 2 | 4 | 4 | 100.0 | 43 | 5 | 5 | 100.0 | 0 | 17 |
| 2016 | Packers | 3 | 3 | 4 | 75.0 | 56 | 10 | 10 | 100.0 | 0 | 19 |
| 2019 | Packers | 2 | 0 | 0 | 0.0 | 0 | 6 | 6 | 100.0 | 0 | 6 |
| 2020 | Packers | 2 | 4 | 4 | 100.0 | 39 | 4 | 4 | 100.0 | 0 | 16 |
| 2021 | Packers | 1 | 1 | 2 | 50.0 | 33 | 1 | 1 | 100.0 | 1 | 4 |
| NFL TO | DTALS | 23 | 31 | 35 | 88.6 | 56 | 70 | 70 | 100.0 | 1 | 163 |

| MAS | ON CROS | BY'S NFL | REGULA | AR-SEASO | N FIEL | D-GOAL | ACCURA | CY STAT | ISTICS | | |
|-------|---------|----------|--------|----------|--------|---------|--------|---------|--------|-------|-------|
| DATE | TEAM | 1-19 | PCT. | 20-29 | PCT. | 30-39 | PCT. | 40-49 | PCT. | 50+ | PCT. |
| 2007 | Packers | 1-1 | 100.0 | 8-8 | 100.0 | 10-11 | 90.9 | 9-14 | 64.3 | 3-5 | 60.0 |
| 2008 | Packers | 1-1 | 100.0 | 8-8 | 100.0 | 10-13 | 76.9 | 5-6 | 83.3 | 3-6 | 50.0 |
| 2009 | Packers | 1-1 | 100.0 | 13-13 | 100.0 | 7-9 | 77.8 | 4-7 | 57.1 | 2-6 | 33.3 |
| 2010 | Packers | 1-1 | 100.0 | 7-8 | 87.5 | 4-5 | 80.0 | 8-10 | 80.0 | 2-4 | 50.0 |
| 2011 | Packers | 1-1 | 100.0 | 4-5 | 80.0 | 14-14 | 100.0 | 3-5 | 60.0 | 2-3 | 66.7 |
| 2012 | Packers | 0-0 | 0.0 | 5-5 | 100.0 | 5-7 | 71.4 | 9-12 | 75.0 | 2-9 | 22.2 |
| 2013 | Packers | 1-1 | 100.0 | 13-13 | 100.0 | 8-8 | 100.0 | 6-8 | 75.0 | 5-7 | 71.4 |
| 2014 | Packers | 0-0 | 0.0 | 7-7 | 100.0 | 11-12 | 91.7 | 5-7 | 71.4 | 4-7 | 57.1 |
| 2015 | Packers | 1-1 | 100.0 | 7-7 | 100.0 | 4-4 | 100.0 | 8-11 | 72.7 | 4-5 | 80.0 |
| 2016 | Packers | 1-1 | 100.0 | 6-6 | 100.0 | 13-15 | 86.7 | 5-6 | 83.3 | 1-2 | 50.0 |
| 2017 | Packers | 0-0 | 0.0 | 8-8 | 100.0 | 2-4 | 50.0 | 4-4 | 100.0 | 1-3 | 33.3 |
| 2018 | Packers | 0-0 | 0.0 | 4-4 | 100.0 | 10-11 | 90.9 | 11-15 | 73.3 | 5-7 | 71.4 |
| 2019 | Packers | 1-1 | 100.0 | 2-2 | 100.0 | 11-11 | 100.0 | 7-8 | 87.5 | 1-2 | 50.0 |
| 2020 | Packers | 1-1 | 100.0 | 1-1 | 100.0 | 5-5 | 100.0 | 5-5 | 100.0 | 4-4 | 100.0 |
| 2021 | Packers | 0-0 | 0.0 | 9-9 | 100.0 | 9-13 | 69.2 | 4-8 | 50.0 | 3-4 | 75.0 |
| 2022 | Packers | 0-0 | 0.0 | 4-4 | 100.0 | 4-4 | 100.0 | 3-4 | 75.0 | 0-2 | 0.0 |
| NFL T | OTALS | 10-10 | 100.0 | 106-108 | 98.1 | 127-146 | 87.0 | 96-130 | 73.8 | 42-76 | 55.3 |

| MAS | ON CROS | BY'S NFL | POSTSE | ASON FI | ELD-GO | AL ACCU | JRACY S | TATISTI | s | | |
|-------|---------|----------|--------|---------|--------|---------|---------|---------|-------|-----|-------|
| DATE | TEAM | 1-19 | PCT. | 20-29 | PCT. | 30-39 | PCT. | 40-49 | PCT. | 50+ | PCT. |
| 2007 | Packers | 0-0 | 0.0 | 0-0 | 0.0 | 2-2 | 100.0 | 0-0 | 0.0 | 0-0 | 0.0 |
| 2009 | Packers | 0-0 | 0.0 | 1-1 | 100.0 | 0-0 | 0.0 | 0-0 | 0.0 | 0-1 | 0.0 |
| 2010 | Packers | 0-0 | 0.0 | 1-1 | 100.0 | 1-1 | 100.0 | 1-1 | 100.0 | 0-1 | 0.0 |
| 2011 | Packers | 0-0 | 0.0 | 0-0 | 0.0 | 1-1 | 100.0 | 1-1 | 100.0 | 0-0 | 0.0 |
| 2012 | Packers | 0-0 | 0.0 | 1-1 | 100.0 | 1-1 | 100.0 | 0-0 | 0.0 | 0-0 | 0.0 |
| 2013 | Packers | 0-0 | 0.0 | 1-1 | 100.0 | 1-1 | 100.0 | 0-0 | 0.0 | 0-0 | 0.0 |
| 2014 | Packers | 2-2 | 100.0 | 0-0 | 0.0 | 1-1 | 100.0 | 4-4 | 100.0 | 0-0 | 0.0 |
| 2015 | Packers | 0-0 | 0.0 | 2-2 | 100.0 | 1-1 | 100.0 | 1-1 | 100.0 | 0-0 | 0.0 |
| 2016 | Packers | 0-0 | 0.0 | 0-0 | 0.0 | 1-1 | 100.0 | 0-1 | 0.0 | 2-2 | 100.0 |
| 2019 | Packers | 0-0 | 0.0 | 0-0 | 0.0 | 0-0 | 0.0 | 0-0 | 0.0 | 0-0 | 0.0 |
| 2020 | Packers | 0-0 | 0.0 | 3-3 | 100.0 | 1-1 | 100.0 | 0-0 | 0.0 | 0-0 | 0.0 |
| 2021 | Packers | 0-0 | 0.0 | 0-0 | 0.0 | 1-2 | 50.0 | 0-0 | 0.0 | 0-0 | 0.0 |
| NFL T | OTALS | 2-2 | 100.0 | 9-9 | 100.0 | 11-12 | 91.7 | 7-8 | 87.5 | 2-4 | 50.0 |

SINGLE-GAME HIGHS: KICKER

| Field Goals Made | 5 vs. Minnesota Vikings, Sep 16, 2018 5 at Minnesota Vikings, Nov 22, 2015 1 more at 5. | PAT Attempts | 7 vs. Chicago Bears, Nov 09, 2014 7 vs. Tennessee Titans, Dec 23, 2012 1 more at 7. |
|--------------------------|---|-----------------------|---|
| Field Goal Attempts | 7 at Cincinnati Bengals, Oct 10, 2021 6 vs. Minnesota Vikings, Sep 16, 2018 | Points | 17 vs. Minnesota Vikings, Sep 16, 2018 16 at Minnesota Vikings, Nov 22, 2015 |
| Longest Field Goals Made | 58 at Minnesota Vikings, Oct 23, 2011 | | 2 more at 16. |
| | 57 at Detroit Lions, Dec 13, 2020 2 more at 57. | Special Teams Tackles | 2 at Dallas Cowboys, Nov 29, 2007 1 at San Francisco 49ers, Sep 26, 2021 |
| PATs Made | 7 vs. Chicago Bears, Nov 09, 2014 7 vs. Tennessee Titans, Dec 23, 2012 1 more at 7. | | 25 more at 1. |

| | | | | FIELD GO | ALS | | | EXT | RA POINTS | | |
|--------|------------------|----|-----|----------|-------|----|----|-----|-----------|-----|-----|
| DATE | OPPONENT | | FGM | FGA | PCT | LG | ХР | XPA | PCT | BLK | PTS |
| 09/11 | at Vikings | Р | 0 | 0 | 0.0 | 0 | 1 | 1 | 100.0 | 0 | 1 |
| 09/18 | Bears | Р | 2 | 2 | 100.0 | 40 | 3 | 3 | 100.0 | 0 | 9 |
| 09/25 | at Buccaneers | Р | 0 | 0 | 0.0 | 0 | 2 | 2 | 100.0 | 0 | 2 |
| 10/02 | Patriots | Р | 2 | 2 | 100.0 | 38 | 3 | 3 | 100.0 | 0 | 9 |
| 10/09 | Giants | Р | 2 | 2 | 100.0 | 48 | 2 | 2 | 100.0 | 0 | 8 |
| 10/16 | Jets | Р | 1 | 2 | 50.0 | 29 | 1 | 1 | 100.0 | 0 | 4 |
| 10/23 | at Commanders | Ρ | 0 | 0 | 0.0 | 0 | 3 | 3 | 100.0 | 0 | 3 |
| 10/30 | at Bills | Р | 1 | 2 | 50.0 | 38 | 2 | 2 | 100.0 | 0 | 5 |
| 11/06 | at Lions | Р | 1 | 1 | 100.0 | 25 | 0 | 0 | 0.0 | 0 | 3 |
| 11/13 | Cowboys | Р | 1 | 2 | 50.0 | 28 | 4 | 4 | 100.0 | 0 | 7 |
| 11/17 | Titans | Р | 1 | 1 | 100.0 | 39 | 0 | 1 | 0.0 | 1 | 3 |
| 2022 T | OTALS | 11 | 11 | 14 | 78.6 | 48 | 21 | 22 | 95.5 | 1 | 54 |



Ht: 6-4 | Wt: 252 | Born: April 2, 1997 | NFL Games Played/Started: 33/1 | Acquired: FA-21 (PS-Ind.)

AT A GLANCE

- » Appeared in 14 games for the Packers last season, recording four catches for 35 yards (8.8 avg.) along with five tackles on special teams.
- 33 Was signed by Green Bay on Sept. 28 off the Indianapolis Colts' practice squad.
- Played in eight games as a rookie for the Jacksonville Jaguars in 2020, seeing time primarily on special teams.
 Appeared in 48 games with 26 starts during his collegiate career (Connecticut, 2016-18; Georgia Tech, 2019), posting 64 catches for 648 yards (10.1 avg.) and eight TDs. 33
- Posted six TD receptions as a junior at Connecticut in 2018, tied for the second most in a season in school history by a tight end
- Was a three-year starter at quarterback at Mepham High School (Bellmore, N.Y.), throwing for 1,092 yards and 13 TDs as a senior while rushing for 1,553 yards and 22 TDs.

2022 SEASON: Has played in all 11 games with one start, seeing time on offense and special teams... Has registered four receptions 2022 SEASON: Has played in all 11 games with one start, seeing time on offense and special teams...Has registered four receptions for 26 yards (6.5 avg.) and four tackles on special teams...At Minnesota (Sept. 11): Played 15 snaps on offense and 27 on special teams and posted a 3-yard reception...Vs. Chicago (Sept. 18): Appeared on 21 plays on offense and 20 on special teams. Registered four reception in the second quarter kickoff return...At Tampa Bay (Sept. 25): Played 19 snaps on offense and 2 at team-high 23 on special teams, had ing in two passes for 26 yards (13.0 avg.), including a career-long 23-yard grad down to the Tampa Bay (Son a third down in the second quarter ...Vs. New England (Oct. 2): Appeared on 21 plays on offense and a team-high 26 on special teams, leading the team with two tackles...Vs. N.Y. Giants (Oct. 9): Made his first start of the season as the Packers opened with two TEs and played eight snaps on offense, posting one reception for 3 yards. Also played a team-high 21 snaps on special teams...Vs. N.Y. Jets (Oct. 16): Appeared on a team-high 23 on special teams...Vs. N.Y. Jets (Oct. 16): Appeared on a team-high 23 snaps on special teams and five on offense...At Washington (Oct. 23): Played a team-high 22 snaps on special teams and three on offense...At Detroit (Nov. 6): Played five snaps on offense end 10 on special teams...Vs. Dallas (Nov. 13): Appeared on a team-high 26 on special teams...Vs. Tennessee (Nov. 17): Played it teams...Vs. Tennessee (Nov. 17): Played offense and 18 on special teams. Played on three snaps on offense and 18 on special teams.

TYLER DAVIS' NFL REGULAR-SEASON RECEIVING STATISTICS

| | RECEIVING | | | | | | | | | | | |
|--------|-----------|----|----|-----|------|------|----|----|--|--|--|--|
| DATE | TEAM | GP | GS | NO. | YDS. | AVG. | LG | TD | | | | |
| 2020 | Jaguars | 8 | 0 | 0 | 0 | 0.0 | 0 | 0 | | | | |
| 2021 | Packers | 14 | 0 | 4 | 35 | 8.8 | 22 | 0 | | | | |
| 2022 | Packers | 11 | 1 | 4 | 26 | 6.5 | 23 | 0 | | | | |
| NFL TO | DTALS | 33 | 1 | 8 | 61 | 7.6 | 23 | 0 | | | | |

TYLER DAVIS' NFL POSTSEASON RECEIVING STATISTICS

| | | | | | | RECEIVING | | |
|----------------|---------|----|----|-----|------|-----------|----|----|
| DATE | TEAM | GP | GS | NO. | YDS. | AVG. | LG | TD |
| 2021 | Packers | 1 | 0 | 0 | 0 | 0.0 | 0 | 0 |
| NFL TOTALS 1 0 | | | 0 | 0 | 0 | 0.0 | 0 | 0 |

SINGLE-GAME HIGHS: RECEIVING

| Receptions | 2 at Tampa Bay Buccaneers, Sep 25, 2022 2 vs. Minnesota Vikings, Jan 02, 2022 |
|-----------------|--|
| Receiving Yards | 26 at Tampa Bay Buccaneers, Sep 25, 2022 22 at Baltimore Ravens, Dec 19, 2021 |

Longest Receptions Special Teams Tackles 23 at Tampa Bay Buccaneers, Sep 25, 2022 22 at Baltimore Ravens, Dec 19, 2021 2 vs. New England Patriots. Oct 02, 2022 1 vs. Chicago Bears, Sep 18, 20225 more at 1

| | | | | REC | EIVING | | | | RUS | SHING | | |
|-------------|---------------|------|-----|------|--------|----|----|-----|------|-------|----|----|
| DATE | OPPONENT | P/S | NO. | YDS. | AVG. | LG | TD | NO. | YDS. | AVG. | LG | TD |
| 09/11 | at Vikings | Р | 1 | 3 | 3.0 | 3 | 0 | 0 | 0 | 0.0 | 0 | 0 |
| 09/18 | Bears | Р | 0 | 0 | 0.0 | 0 | 0 | 0 | 0 | 0.0 | 0 | 0 |
| 09/25 | at Buccaneers | Р | 2 | 26 | 13.0 | 23 | 0 | 0 | 0 | 0.0 | 0 | 0 |
| 10/02 | Patriots | Р | 0 | 0 | 0.0 | 0 | 0 | 0 | 0 | 0.0 | 0 | 0 |
| 10/09 | Giants | S | 1 | -3 | -3.0 | -3 | 0 | 0 | 0 | 0.0 | 0 | 0 |
| 10/16 | Jets | Р | 0 | 0 | 0.0 | 0 | 0 | 0 | 0 | 0.0 | 0 | 0 |
| 10/23 | at Commanders | Р | 0 | 0 | 0.0 | 0 | 0 | 0 | 0 | 0.0 | 0 | 0 |
| 10/30 | at Bills | Р | 0 | 0 | 0.0 | 0 | 0 | 0 | 0 | 0.0 | 0 | 0 |
| 11/06 | at Lions | Р | 0 | 0 | 0.0 | 0 | 0 | 0 | 0 | 0.0 | 0 | 0 |
| 11/13 | Cowboys | Р | 0 | 0 | 0.0 | 0 | 0 | 0 | 0 | 0.0 | 0 | 0 |
| 11/17 | Titans | Р | 0 | 0 | 0.0 | 0 | 0 | 0 | 0 | 0.0 | 0 | 0 |
| 2022 TOTALS | | 11-1 | 4 | 26 | 6.5 | 23 | 0 | 0 | 0 | 0.0 | 0 | 0 |





Ht: 6-2 | Wt: 238 | Born: February 14, 1997 | NFL Games Played/Started: 29/4 | Acquired: D3-20

AT A GLANCE

- 33 Last name is pronounced duh-gwa-rah.
- 33
- Appeared in 16 games with two starts last season and had 25 receptions for 245 yards (9.8 avg.) and two TDs. Posted a career-long 62-yard TD catch last season in Week 18 at Detroit, the longest TD catch by a Green Bay TE since Tom 33 Crabtree's 72-yard score vs. Arizona on Nov. 4, 2012
- » Played in two games with one start as a rookie in 2020 and had one reception for 12 yards before sustaining a season-ending knee injury in Week 4 vs. Atlanta.
- 33 Started the season opener in 2020, becoming just the second rookie TE to start for the Packers in Week 1 since the 1970 AFL-
- Started the Season openet in 2020, becoming just the second roome te to start for the actes in week 1 since the tort of the INFL merger (Richard Rodgers, 2014).
 Posted 1,117 receiving yards at the University of Cincinnati, joining Brent Celek (1,135 yards) as the only tight ends in school history to post 1,000-plus receiving yards, and 92 career receptions, the most by a TE in school annals.
 Was selected by the Packers in the third round (No. 94 overall), becoming the highest-drafted player from the University of
- Cincinnati since Chiefs TE Travis Kelce in 2013 (No. 61 overall).

2022 SEASON: Has played in all 11 games with one start and has 11 catches for 106 yards (9.6 avg.)...At Minnesota (Sept. 11): Appeared on 15 plays on offense and 11 on special teams, posting two receptions for 28 yards (14.0 avg.), with both catches picking up first downs...Vs. Chicago (Sept. 18): Played on 15 snaps on offense and 12 on special teams...At Tampa Bay (Sept. 25): Appeared on nine plays on offense and 15 on special teams...Vs. New England (Oct. 2): Played 11 snaps on offense and 12 on special teams...Vs. N.Y. Giants (Oct. 9): Appeared on nine snaps on offense and 13 on special teams and posted two receptions for 19 yards (9.5 avg.)...Vs. N.Y. Jets (Oct. 16): Appeared on five plays on offense, posting a 9-yard reception, and 18 plays on special teams...At Mushington (Oct. 23): Played seven snaps on offense and 15 on special teams...At Buffalo (Oct. 30): Appeared on 30 plays on offense and nine on special teams and posted a 9-yard reception...At Detroil (Nov. 6): Played 28 snaps on offense and led the team with a career-high five catches for 41 yards (8.2 avg.), including a season-long 25-yard grab midway through the second quarter...Vs. Dallas (Nov. 13): Appeared on 13 plays on offense and 20 on special teams...Vs. Tennessee (Nov. 17): Made his first start of the season as the Packers opened with two tight ends, appearing on 16 plays on offense and 12 on special teams.

JOSIAH DEGUARA'S NFL REGULAR-SEASON RECEIVING STATISTICS

| | RECEIVING | | | | | | | | | | | |
|--------|-----------|----|----|-----|------|------|-----|----|--|--|--|--|
| DATE | TEAM | GP | GS | NO. | YDS. | AVG. | LG | TD | | | | |
| 2020 | Packers | 2 | 1 | 1 | 12 | 12.0 | 12 | 0 | | | | |
| 2021 | Packers | 16 | 2 | 25 | 245 | 9.8 | 62t | 2 | | | | |
| 2022 | Packers | 11 | 1 | 11 | 106 | 9.6 | 25 | 0 | | | | |
| NFL TO | DTALS | 29 | 4 | 37 | 363 | 9.8 | 62t | 2 | | | | |

JOSIAH DEGUARA'S NFL POSTSEASON RECEIVING STATISTICS

| | | | | | | RECEIVING | | |
|-------|---------|----|----|-----|------|-----------|----|----|
| DATE | TEAM | GP | GS | NO. | YDS. | AVG. | LG | TD |
| 2021 | Packers | 1 | 0 | 0 | 0 | 0.0 | 0 | 0 |
| NFL T | OTALS | 1 | 0 | 0 | 0 | 0.0 | 0 | 0 |

SINGLE-GAME HIGHS: RECEIVING

| Receptions | 5 at Detroit Lions, Nov 06, 2022 3 at Detroit Lions, Jan 09, 2022 2 more at 3. |
|-------------------|--|
| Receiving Yards | 66 at Detroit Lions, Jan 09, 2022 |
| | 44 vs. Chicago Bears, Dec 12, 2021 |
| Receiving Average | 22.0 at Detroit Lions, Jan 09, 2022 14.7 vs. Chicago Bears, Dec 12, 2021 |
| | |

Longest Receptions Receiving TDs

62t at Detroit Lions, Jan 09, 2022 25 at Detroit Lions, Nov 06, 2022 .2 more at 25. 1 at Detroit Lions, Jan 09, 2022 1 at Minnesota Vikings, Nov 21, 2021

| ZUZZ GAG | LZ GAG REGULAR JEAJON (PACRERJ) | | | | | | | | | | | |
|-------------|---------------------------------|------|-----|------|--------|----|----|-----|------|-------|----|----|
| | | | | REC | EIVING | | | | RU | SHING | | |
| DATE | OPPONENT | P/S | NO. | YDS. | AVG. | LG | TD | NO. | YDS. | AVG. | LG | TD |
| 09/11 | at Vikings | Р | 2 | 28 | 14.0 | 15 | 0 | 0 | 0 | 0.0 | 0 | 0 |
| 09/18 | Bears | Р | 0 | 0 | 0.0 | 0 | 0 | 0 | 0 | 0.0 | 0 | 0 |
| 09/25 | at Buccaneers | Р | 0 | 0 | 0.0 | 0 | 0 | 0 | 0 | 0.0 | 0 | 0 |
| 10/02 | Patriots | Р | 0 | 0 | 0.0 | 0 | 0 | 0 | 0 | 0.0 | 0 | 0 |
| 10/09 | Giants | Р | 2 | 19 | 9.5 | 12 | 0 | 0 | 0 | 0.0 | 0 | 0 |
| 10/16 | Jets | Р | 1 | 9 | 9.0 | 9 | 0 | 0 | 0 | 0.0 | 0 | 0 |
| 10/23 | at Commanders | Р | 0 | 0 | 0.0 | 0 | 0 | 0 | 0 | 0.0 | 0 | 0 |
| 10/30 | at Bills | Р | 1 | 9 | 9.0 | 9 | 0 | 0 | 0 | 0.0 | 0 | 0 |
| 11/06 | at Lions | Р | 5 | 41 | 8.2 | 25 | 0 | 0 | 0 | 0.0 | 0 | 0 |
| 11/13 | Cowboys | Р | 0 | 0 | 0.0 | 0 | 0 | 0 | 0 | 0.0 | 0 | 0 |
| 11/17 | Titans | S | 0 | 0 | 0.0 | 0 | 0 | 0 | 0 | 0.0 | 0 | 0 |
| 2022 TOTALS | | 11-1 | 11 | 106 | 9.6 | 25 | 0 | 0 | 0 | 0.0 | 0 | 0 |



Ht: 6-0 | Wt: 247 | Born: May 2, 1998 | NFL Games Played/Started: 39/4 | Acquired: D2-20

AT A GLANCE

- Led the team with 803 rushing yards and a team-high five TDs on 187 carries (4.3 avg.) and added 34 receptions for 313 yards (9.2 avg.) and two TDs last season.
- Ranked No. 3 on the team with 1,116 yards from scrimmage in 2021, teaming with RB Aaron Jones (1,190) to become just the second RB duo in franchise history to both eclipse 1,100 yards from scrimmage in the same season (John 33 Brockington/MacArthur Lane in 1972)
- 33 Posted a career-best 124 yards rushing and a career-high two TDs on 21 carries (5.9 avg.) in 2020 vs. Tennessee in Week 16, becoming the first rookie in franchise history to rush for 120-plus yards and two TDs in a game.

- Decomining use first rookie in transmise history to rush for 120-plus yards and two TUS in a game. Was a three-time All-Atlantic Coast Conference first-team selection and finished his career as Boston College's all-time leader in rushing yards (4,238), rushing touchdowns (38) and all-purpose yards (4,618). Was one of only two FBS players (Wisconsin RB Jonathan Taylor) to finish in the top 15 in the country in rushing yards per game each season from 2017-19. Earned third-team All-America recognition from The Associated Press as a junior in 2019 after rushing for a career-high 1,685 yards and tying his career best with 14 rushing TDs.

2022 SEASON: Has appeared in all 11 games with two starts, posting 117 carries for 467 yards (4.0 avg.) and a TD and 17 receptions for 109 yards (6.4 avg.)...At Minnesota (Sept. 11): Rushed for 45 yards and a TD (2-yarder in third quarter) on 10 carries (4.5 avg.) and led the team with five receptions for 46 yards (9.2 avg.). It marked just his second career game with 45-plus rushing yards and 45-plus receiving yards (Week 10 vs. Seattle in 2021)...Vs. Chicago (Sept. 18): Rushed for 61 yards on 18 attempts (3.4 avg.) and added a 45-plus receiving yards (Week 10 vs. Seattle in 2021)...Vs. Chicago (Sept. 18): Rushed for 61 yards on 18 attempts (3.4 avg.) and added a 45-plus receiving yards (Week 10 vs. Seattle in 2021)...Vs. Chicago (Sept. 18): Rushed for 61 yards on 18 attempts (3.4 avg.) and added added a 15-yard reception to give him 84 yards from scrimmage, is seventh straight home game with 50-plus yards from scrimmage...Vs. N.Y. Giants (Oct. 9): Posted 34 rushing yards on six carries (5.7 avg.)...Vs. N.Y. Jets (Oct. 16): Started as the Packers opening with two RBs and paced the team with 41 rushing yards on 10 carries (4.1 avg.), including a season-long 19-yard run midway through the third quarter. Added four receptions for 11 yards (2.8 avg.)...At Washington (Oct. 32): Rushed for 15 yards on four carries (3.8 avg.)...At Buffalo (Oct. 30): Rushed for 54 yards on 10 carries (5.0 avg.), the ninth time in his last 10 games that he posted 50-plus yards from scrimmage...Vs. Tennessee (Nov. 17): Carries (4.1 avg.), including a season-long 19-yard second to 65 yards on 13 carries (5.1 avg.), and added two catches for 10 yards (5.0 avg.)...Vs. Dallas (Nov. 13): Rushed for 65 yards on 13 carries (5.0 avg.), the ninth time in his last 10 games that he posted 50-plus yards from scrimmage...Vs. Tennessee (Nov. 17): Carried the ball six times for 13 yards (2.2 avg.) and added to 9-yard reception.... and added a 10-yard reception.

| AJ D | AJ DILLON'S NFL REGULAR-SEASON RUSHING/RECEIVING STATISTICS | | | | | | | | | | | | |
|--------|--|----|----|-----|------|------|-----|----|-----|------|------|----|----|
| | RUSHING RECEIVING | | | | | | | | | | | | |
| DATE | TEAM | GP | GS | NO. | YDS. | AVG. | LG | TD | NO. | YDS. | AVG. | LG | TD |
| 2020 | Packers | 11 | 0 | 46 | 242 | 5.3 | 30t | 2 | 2 | 21 | 10.5 | 16 | 0 |
| 2021 | Packers | 17 | 2 | 187 | 803 | 4.3 | 36 | 5 | 34 | 313 | 9.2 | 50 | 2 |
| 2022 | Packers | 11 | 2 | 117 | 467 | 4.0 | 27 | 1 | 17 | 109 | 6.4 | 12 | 0 |
| NFL TO | NFL TOTALS 39 4 350 1,512 4.3 36 8 53 443 8.4 50 2 | | | | | | 2 | | | | | | |

AJ DILLON'S NFL POSTSEASON RUSHING/RECEIVING STATISTICS

| | RUSHING | | | | | | | | | REC | EIVING | | |
|-------|---------|----|----|-----|------|------|----|----|-----|------|--------|----|----|
| DATE | TEAM | GP | GS | NO. | YDS. | AVG. | LG | TD | NO. | YDS. | AVG. | LG | TD |
| 2020 | Packers | 2 | 0 | 9 | 44 | 4.9 | 9 | 0 | 1 | 13 | 13.0 | 13 | 0 |
| 2021 | Packers | 1 | 0 | 7 | 25 | 3.6 | 6t | 1 | 0 | 0 | 0.0 | 0 | 0 |
| NFL T | OTALS | 3 | 0 | 16 | 69 | 4.3 | 9 | 1 | 1 | 13 | 13.0 | 13 | 0 |

SINGLE-GAME HIGHS: RUSHING/RECEIVING

| Rush Attempts | 21 vs. Seattle Seahawks, Nov 14, 2021 21 vs. Tennessee Titans, Dec 27, 2020 | Receiving Yards | 62 vs. Seattle Seahawks, Nov 14, 2021 49 at Cincinnati Bengals, Oct 10, 2021 |
|-----------------|--|--------------------|---|
| Rushing Yards | 124 vs. Tennessee Titans, Dec 27, 2020 | Receiving Average | 12.3 at Cincinnati Bengals, Oct 10, 2021 |
| | 81 vs. Pittsburgh Steelers, Oct 03, 2021 | | 11.0 at Kansas City Chiefs, Nov 07, 2021 |
| Rushing Average | 5.9 vs. Tennessee Titans, Dec 27, 2020 | Longest Receptions | 50 vs. Seattle Seahawks, Nov 14, 2021 |
| | 5.8 at Kansas City Chiefs, Nov 07, 2021 | | 24 at Cincinnati Bengals, Oct 10, 2021 |
| Longest Runs | 36 at Chicago Bears, Oct 17, 2021 | Receiving TDs | 1 vs. Los Angeles Rams, Nov 28, 2021 |
| | 30t vs. Tennessee Titans, Dec 27, 2020 | | 1 at Cincinnati Bengals, Oct 10, 2021 |
| Rushing TDs | 2 vs. Minnesota Vikings, Jan 02, 2022 | All-Purpose Yards | 129 vs. Tennessee Titans, Dec 27, 2020 |
| | 2 vs. Seattle Seahawks, Nov 14, 2021 | | 128 vs. Seattle Seahawks, Nov 14, 2021 |
| | 1 more at 2. | Most TDs | 2 vs. Minnesota Vikings, Jan 02, 2022 |
| Receptions | 6 at Minnesota Vikings, Nov 21, 2021 | | 2 vs. Seattle Seahawks, Nov 14, 2021 |
| | 5 at Minnesota Vikings, Sep 11, 2022 | | 1 more at 2. |
| | | | |

100-YARD RUSHING GAMES (1): REGULAR-SEASON

| DATE | TEAM | ATT. | YDS. | AVG. | LG | TD |
|----------|--------|------|------|------|-----|----|
| 12/27/20 | TITANS | 21 | 124 | 5.9 | 30t | 2 |
| | | | | | | |

| 2022 GXG REGULAR SEASON (PACKERS) | | |
|-----------------------------------|---------|-----------|
| | RUSHING | RECEIVING |
| | | |

| DATE | OPPONENT | P/S | NO. | YDS. | AVG. | LG | TD | NO. | YDS. | AVG. | LG | TD |
|-------------|---------------|------|-----|------|------|----|----|-----|------|------|----|----|
| 09/11 | at Vikings | Р | 10 | 45 | 4.5 | 14 | 1 | 5 | 46 | 9.2 | 12 | 0 |
| 09/18 | Bears | Р | 18 | 61 | 3.4 | 11 | 0 | 1 | 6 | 6.0 | 6 | 0 |
| 09/25 | at Buccaneers | Р | 12 | 32 | 2.7 | 7 | 0 | 2 | 6 | 3.0 | 7 | 0 |
| 10/02 | Patriots | S | 17 | 73 | 4.3 | 13 | 0 | 1 | 11 | 11.0 | 11 | 0 |
| 10/09 | Giants | Р | 6 | 34 | 5.7 | 11 | 0 | 0 | 0 | 0.0 | 0 | 0 |
| 10/16 | Jets | S | 10 | 41 | 4.1 | 19 | 0 | 4 | 11 | 2.8 | 7 | 0 |
| 10/23 | at Commanders | Р | 4 | 15 | 3.8 | 7 | 0 | 0 | 0 | 0.0 | 0 | 0 |
| 10/30 | at Bills | Р | 10 | 54 | 5.4 | 27 | 0 | 1 | 9 | 9.0 | 9 | 0 |
| 11/06 | at Lions | Р | 11 | 34 | 3.1 | 9 | 0 | 2 | 10 | 5.0 | 7 | 0 |
| 11/13 | Cowboys | Р | 13 | 65 | 5.0 | 17 | 0 | 0 | 0 | 0.0 | 0 | 0 |
| 11/17 | Titans | Р | 6 | 13 | 2.2 | 5 | 0 | 1 | 10 | 10.0 | 10 | 0 |
| 2022 TOTALS | | 11-2 | 117 | 467 | 4.0 | 27 | 1 | 17 | 109 | 6.4 | 12 | 0 |



Ht: 6-2 | Wt: 204 | Born: April 13, 2000 | NFL Games Played/Started: 9/7 | Acquired: D4a-22

AT A GLANCE

- » Played in 45 games with 41 starts in four seasons with the Wolf Pack, finishing his career with 225 receptions for 3,322 yards 14.8 avg.) and 26 TDs.
- Finished his career ranked No. 4 in school history in receiving yards and tied for No. 5 in TD catches. Earned first-team All-Mountain West honors as a senior in 2021 after tying for the conference lead with 11 receiving TDs and 33
- >> ranking No. 2 in receiving yards per game (100.8). Posted 19 receptions at Fresno State in 2021, tying the single-game school record set by WR Nate Burleson vs. Texas-El Paso 33
- n 2003 »
- Led the Mountain West in receiving yards (1,002) as a junior in 2020 and was tied for the conference lead with nine TD catches. Among players with 50-plus catches, ranked No. 3 in the nation in yards per catch (17.3). Returned 37 punts for 463 yards (12.5 avg.) during his career, highlighted by an 80-yard return for a TD on his first collegiate
- » touch
- Was a two-time all-city selection at Thomas Jefferson High School (Los Angeles, Calif.), helping his team to a league title in three consecutive seasons.

2022 SEASON: Has played in nine games with seven starts and ranks No. 4 on the team with 31 catches for 314 yards (10.1 avg.) and three TDs (No. 3 on the team)...Among rookies, ranks tied for No. 4 in the NFL in TD catches, No. 5 in receptions and No. 6 in receiving yards...At Minnesola (Sept. 11): Appeared on 35 plays on offense in his NFL debut, finishing with four catches for 37 yards (9.3 avg.)...Vs. Chicago (Sept. 13): Played 25 snaps on offense and posted two receptions for 27 yards (13.5 avg.), including a 20-yard grab in the second quarter...At Tampa Bay (Sept. 25): Made his first NFL start, appearing on 55 of 62 snaps and posting a career-high eight catches for 73 yards (9.1 avg.) and a TD, tied for the second-most catches by a Green Bay rookie in a game behind only Max McGee's nine receptions at the L.A. Rams on Dec. 12, 1954. Scored his first NFL touchdown when he hauled in a 5-yard pass from OB Aaron Rodgers late in the first quarter. Posted a 21-yard reception earlier in the first quarter, giving him a catch of 20 plus yards in each of his first hree games, the first Green Bay rookie to do so since RB LeShon Johnson in 1994...Vs. New England (Oct. 2): Started and played 70 of 73 snaps, posting five receptions for 47 yards (9.4 avg.) and a TD. Made a back-shoulder grab for a 13-yard TD to tie the game at 24 with 6:14 remaining in the fourth quarter. It gave him a TD reception in back-to-back games, the first Green Bay rookie wR to accomplish that feat since Greg Jennings in 2006...Vs. N.Y. Giants (Oct. 3): Started and played 54 of 63 snaps, finishing with ateam-high 62 yards on four catches (15.5 avg.), highlighted by his 19-yard TD grab in the end zone in the second quarter...At Detroit (Nov. 6): Started and played 70 of 73 snaps, posting four receptions for 21 yards (5.3 avg.)..., MI Washington (Oct. 23): Appeared on 48 snaps on offense....At Buffalo (Oct. 30): Started and played 54 of 63 snaps, finishing with a team-high 62 yards on four catches (15.5 avg.), highlighted by his 19-yard TD grab in Tennessee (Nov. 17): Inactive (ankle).

| ROM | ROMEO DOUBS' NFL REGULAR-SEASON RUSHING/RECEIVING STATISTICS | | | | | | | | | | | | |
|-------|--|----|----|-----|------|--------|----|----|-----|------|-------|----|----|
| | | | | | REC | EIVING | | | | RUS | SHING | | |
| DATE | TEAM | GP | GS | NO. | YDS. | AVG. | LG | TD | NO. | YDS. | AVG. | LG | TD |
| 2022 | Packers | 9 | 7 | 31 | 314 | 10.1 | 26 | 3 | 1 | 11 | 11.0 | 11 | 0 |
| NFL T | DTALS | 9 | 7 | 31 | 314 | 10.1 | 26 | 3 | 1 | 11 | 11.0 | 11 | 0 |

ROMEO DOUBS' NFL REGULAR-SEASON RETURN STATISTICS

| | | | KICKOFF | RETURNS | | | | | PUNT RETU | IRNS | | |
|-------|---------|------|---------|---------|----|----|-----|----|-----------|------|----|----|
| DATE | TEAM | RET. | YDS. | AVG. | LG | TD | NO. | FC | YDS. | AVG. | LG | TD |
| 2022 | Packers | 0 | 0 | 0.0 | 0 | 0 | 0 | 0 | 0 | 0.0 | 0 | 0 |
| NFL T | OTALS | 0 | 0 | 0.0 | 0 | 0 | 0 | 0 | 0 | 0.0 | 0 | 0 |

SINGLE-GAME HIGHS- PUSHING/RECEIVING

| Longest Runs | 11 at Minnesota Vikings, Sep 11, 2022 | Longest Receptions | 26 at Buffalo Bills, Oct 30, 2022 |
|-------------------|--|--------------------|--|
| Receptions | 8 at Tampa Bay Buccaneers, Sep 25, 2022 | | 23 at Minnesota Vikings, Sep 11, 2022 |
| | 5 vs. New England Patriots, Oct 02, 2022 | Receiving TDs | 1 at Buffalo Bills, Oct 30, 2022 |
| Receiving Yards | 73 at Tampa Bay Buccaneers, Sep 25, 2022 | | 1 vs. New England Patriots, Oct 02, 2022 |
| | 62 at Buffalo Bills, Oct 30, 2022 | | 1 more at 1. |
| Receiving Average | 15.5 at Buffalo Bills, Oct 30, 2022 | All-Purpose Yards | 73 at Tampa Bay Buccaneers, Sep 25, 2022 |
| | 9.7 vs. New York Giants, Oct 09, 2022 | | 62 at Buffalo Bills, Oct 30, 2022 |
| | | | |

| | | | | REC | EIVING | | | | RU | SHING | | |
|-------|---------------|-----|-----|------|--------|----|----|-----|------|-------|----|----|
| DATE | OPPONENT | P/S | NO. | YDS. | AVG. | LG | TD | NO. | YDS. | AVG. | LG | TD |
| 09/11 | at Vikings | Р | 4 | 37 | 9.3 | 23 | 0 | 1 | 11 | 11.0 | 11 | 0 |
| 09/18 | Bears | Р | 2 | 27 | 13.5 | 20 | 0 | 0 | 0 | 0.0 | 0 | 0 |
| 09/25 | at Buccaneers | S | 8 | 73 | 9.1 | 21 | 1 | 0 | 0 | 0.0 | 0 | 0 |
| 10/02 | Patriots | S | 5 | 47 | 9.4 | 16 | 1 | 0 | 0 | 0.0 | 0 | 0 |
| 10/09 | Giants | S | 3 | 29 | 9.7 | 22 | 0 | 0 | 0 | 0.0 | 0 | 0 |
| 10/16 | Jets | S | 4 | 21 | 5.3 | 8 | 0 | 0 | 0 | 0.0 | 0 | 0 |
| 10/23 | at Commanders | S | 0 | 0 | 0.0 | 0 | 0 | 0 | 0 | 0.0 | 0 | 0 |
| 10/30 | at Bills | S | 4 | 62 | 15.5 | 26 | 1 | 0 | 0 | 0.0 | 0 | 0 |

| 11/06 | at Lions | S | 1 | 18 | 18.0 | 18 | 0 | 0 | 0 | 0.0 | 0 | 0 |
|-------------|----------|-----|----|-----|------|----|---------|--------|----|------|----|---|
| 11/13 | Cowboys | | | | | ON | INACTIV | e list | | | | |
| 11/17 | Titans | | | | | | INACTIV | /E | | | | |
| 2022 TOTALS | | 9-7 | 31 | 314 | 10.1 | 26 | 3 | 1 | 11 | 11.0 | 11 | 0 |



Ht: 6-2 | Wt: 209 | Born: August 29, 1994 | NFL Games Played/Started: 83/44 | Acquired: FA-21 [PS-Ari,]

AT A GLANCE

- First name is pronounced rah-sool
- » Named a Pro Bowl alternate in his first season with Green Bay (2021) after leading the team in interceptions (five) and finishing No. 2 in passes defensed (13), which were both career highs.
- His two INTs returned for touchdowns tied for the NFL lead in 2021, tied for fourth most in a season in team history and were the first two of his career.
- 33 Last season he became only the second Packer in team history to post an INT return for a TD in back-to-back games (CB Herb Adderley, Sept. 19-26, 1965).
- Startied a career-high 1 of 14 games played for the Carolina Panthers in 2020, posting a career-best 62 tackles (50 solo). Played for Philadelphia for three seasons after originally being drafted by the Eagles in the third round (No. 99 overall) of the 2017 NFL Draft out of West Virginia University, where he was named first-team All-Big 12 as senior when he tied for the » NCAA lead with eight INTs.

2022 SEASON: Has played in all 11 games with six starts and is No. 2 in the secondary with 46 tackles (39 solo), a sack, two tackles for a loss, a QB hit, seven passes defensed (No. 2 on the team) and two interceptions (No. 2 on the team)...Has added five tackles on special teams (tied for No. 3 on the team)...At Minnesota (Sept. 11): Appeared on 41 snaps on defense, finishing with four tackles (all solo). Made a third-down stop for no gain on WR Justin Jefferson to force a field-goal attempt. Also played 12 snaps on special teams...Vs. Chicago (Sept. 13): Played 26 snaps on defense and recorded two tackles (both solo), including a tackle for a loss when he brought down WR Darnell Mooney for a 4-yard loss on a pass early in the second quarter. Also appeared on six plays on special teams such et ..., Alt amp. Bay (Sept. 12): Started and played on 63 defensive snaps, leading the secondary with eight tackles (all solo) and a team-high two passes defensed..., Vs. New England (Oct. 2): Started and played all 58 defensive snaps, recording three tackles (two solo), a tackle for a loss on a WR DeVante Parker reception early in the first quarter and a special teams tackle..., Vs. N. Y. Giants (Oct. 9): Played 29 defensive snaps and recorded a solo tackle. Also appeared on seven special teams snaps and logged a tackle..., Vs. N. Y. Jets (Oct. 16): Appeared on 36 defensive snaps and lead two sackes (both solo). Also appeared on nine special teams snaps..., At Washington (Oct. 23): Played 59 defensive snaps and led the secondary with a season-high 10 tackles (five solo) and a season-best three passes defensed (Also appeared on nine plays on special teams..., At Washington (Oct. 23): Played 59 defensive snaps and led the secondary with a season-high 10 tackles (five solo) and a season-best three passes defensed (Also appeared on nine plays on special teams..., At Washington (Oct. 23): Played 59 defensive snaps and led the secondary with a season-high 10 tackles (five solo) and a season-best three passes defensed (Also appea tackles (five solo) and a season-best three passes defensed. Also appeared on nine plays on special teams...At Buffalo (Oct. 30): Started and played 47 defensive snaps, recording a team-high five tackles (all solo), a sack, a QB hit, an interception and a pass defensed. Recorded his first career sack when he brought down QB Josh Allen for no gain late in the first quarter. Also posted his first INT of the season when he picked off a pass intended for WR Gabriel Davis early in the fourth quarter, becoming the first Green Bay defensive back since CB Jaire Alexander in 2020 (Week 1 at Minnesota) to record a sack and interception in the same game...At Detroit (Nov. 6): Appeared on 59 defensive snaps and recorded five tackles (four solo). Also played nine same game. An Detroit (Nov. 6): Appeared on 59 defensive snaps and recorded five tackles (four solo). Also played nine snaps on special teams...Vs. Dallas (Nov. 13): Started and played all 83 snaps, posting two tackles (both solo). Also played nine snaps on special plays...Vs. Tennessee (Nov. 17): Started and played all 66 snaps, posting four tackles (all solo), a tackle for a loss and an interception. Brought down WR Treylon Burks for a 1-yard loss early in the second quarter. Recorded his second INT of the season when he picked off 0B Ryan Tannehill's pass intended for Burks early in the fourth quarter, returning it to the Green Bay 34. Also played birther tacking the mean de recorded to tackles to take for played eight snaps on special teams and recorded a tackle on the opening kickoff.

| RASI | JL DOUG | LAS' NFL | REC | GUL | .AR | -SI | EAS | ON | DE | FEN | SIV | E S | TAT | ris1 | ГІС | S | | | | | | | | | | | |
|--------|----------|----------|-----|-----|-----|-----|-----|-----|-----|-----|-----|-----|------|------|-----|----|----|----|----|-----|----|---|----|----|----|-----|---|
| | | | | | | | TAC | KLE | S | | | IN | TERO | EPT | ION | S | | | | | | | ST | | | MIS | C |
| YEAR | TEAM | GP | GS | TK | S | A | TFL | YDS | SK | YDS | QBH | NO | YDS | LG | TD | PD | FF | FR | TD | YDS | ТΚ | s | AF | FF | FR | S | A |
| 2017 | Eagles | 14 | 5 | 24 | 22 | 2 | 0 | 0 | 0.0 | 0.0 | 0 | 2 | 7 | 7 | 0 | 11 | 0 | 0 | 0 | 0 | 1 | 1 | 0 | 0 | 0 | 0 | 0 |
| 2018 | Eagles | 16 | 7 | 57 | 48 | 9 | 6 | 14 | 0.0 | 0.0 | 0 | 3 | 14 | 17 | 0 | 4 | 0 | 0 | 0 | 0 | 1 | 0 | 1 | 0 | 0 | 0 | 0 |
| 2019 | Eagles | 16 | 6 | 35 | 24 | 11 | 3 | 5 | 0.0 | 0.0 | 1 | 0 | 0 | 0 | 0 | 10 | 0 | 0 | 0 | 0 | 0 | 0 | 0 | 0 | 0 | 0 | 0 |
| 2020 | Panthers | 14 | 11 | 62 | 50 | 12 | 1 | 1 | 0.0 | 0.0 | 0 | 0 | 0 | 0 | 0 | 9 | 0 | 0 | 0 | 0 | 0 | 0 | 0 | 0 | 0 | 0 | 0 |
| 2021 | Packers | 12 | 9 | 52 | 48 | 4 | 1 | 4 | 0.0 | 0.0 | 0 | 5 | 105 | 55t | 2 | 13 | 1 | 0 | 0 | 0 | 5 | 4 | 1 | 0 | 0 | 0 | 0 |
| 2022 | Packers | 11 | 6 | 46 | 39 | 7 | 3 | 6 | 1.0 | 0.0 | 1 | 2 | 21 | 22 | 0 | 7 | 0 | 0 | 0 | 0 | 5 | 4 | 1 | 0 | 0 | 0 | 0 |
| NFL TO | DTALS | 83 | 44 | 276 | 231 | 45 | 14 | 30 | 1.0 | 0.0 | 2 | 12 | 147 | 55t | 2 | 54 | 1 | 0 | 0 | 0 | 12 | 9 | 3 | 0 | 0 | 0 | 0 |

| RAS | UL DOUC | GLAS' NFL | POS | ST : | SE/ | AS | ON | DE | FEN | ISIV | E ST | TAT | rist | IC | 5 | | | | | | | | | | | | |
|-------|---------|-----------|-----|------|-----|----|-----|------|-----|------|------|-----|------|-----|----|----|----|----|----|-----|----|---|----|----|----|-----|----|
| | | | | | | | T/ | ACKL | ES | | | IN | TERC | EPT | | S | | | | | | | ST | | | MIS | SC |
| YEAR | TEAM | GP | GS | TK | S | Α | TFL | YDS | SK | YDS | QBH | NO | YDS | LG | TD | PD | FF | FR | TD | YDS | TK | S | A | FF | FR | S | A |
| 2017 | Eagles | 3 | 0 | 0 | 0 | 0 | 0 | 0 | 0.0 | 0.0 | 0 | 0 | 0 | 0 | 0 | 0 | 0 | 0 | 0 | 0 | 0 | 0 | 0 | 0 | 0 | 0 | 0 |
| 2018 | Eagles | 2 | 2 | 10 | 10 | 0 | 0 | 0 | 0.0 | 0.0 | 0 | 0 | 0 | 0 | 0 | 1 | 0 | 0 | 0 | 0 | 0 | 0 | 0 | 0 | 0 | 0 | 0 |
| 2019 | Eagles | 1 | 0 | 0 | 0 | 0 | 0 | 0 | 0.0 | 0.0 | 0 | 0 | 0 | 0 | 0 | 0 | 0 | 0 | 0 | 0 | 0 | 0 | 0 | 0 | 0 | 0 | 0 |
| 2021 | Packers | 1 | 1 | 4 | 2 | 2 | 0 | 0 | 0.0 | 0.0 | 0 | 0 | 0 | 0 | 0 | 1 | 0 | 0 | 0 | 0 | 1 | 1 | 0 | 0 | 0 | 0 | 0 |
| NFL T | OTALS | 7 | 3 | 14 | 12 | 2 | 0 | 0 | 0.0 | 0.0 | 0 | 0 | 0 | 0 | 0 | 2 | 0 | 0 | 0 | 0 | 1 | 1 | 0 | 0 | 0 | 0 | 0 |

SINGLE-GAME HIGHS: DEFENSIVE

| Total Tackles | 14 at Los Angeles Rams, Dec 16, 2018 10 at Washington Commanders, Oct 23, 2022 |
|-----------------|--|
| Solo Tackles | 11 at Los Angeles Rams, Dec 16, 2018 9 at Arizona Cardinals, Oct 28, 2021 1 more at 9. |
| Sacks | 1.0 at Buffalo Bills, Oct 30, 2022 |
| Passes Defensed | 4 vs. Los Angeles Rams, Nov 28, 2021 3 at Washington Commanders, Oct 23, 2022 3 more at 3. |
| Forced Fumbles | 1 vs. Washington Football Team, Oct 24, 2021 |

| DATE | OPPONENT | P/S | TK | SÀ | SK | YDS | INT | PD | FF | FR |
|--------|---------------|------|----|------|-----|-----|-----|----|----|----|
| 09/11 | at Vikings | Р | 4 | 40 | 0.0 | 0.0 | 0 | 0 | 0 | 0 |
| 09/18 | Bears | S | 2 | 20 | 0.0 | 0.0 | 0 | 0 | 0 | 0 |
| 09/25 | at Buccaneers | S | 8 | 80 | 0.0 | 0.0 | 0 | 2 | 0 | 0 |
| 10/02 | Patriots | S | 3 | 21 | 0.0 | 0.0 | 0 | 0 | 0 | 0 |
| 10/09 | Giants | Р | 1 | 10 | 0.0 | 0.0 | 0 | 0 | 0 | 0 |
| 10/16 | Jets | Р | 2 | 20 | 0.0 | 0.0 | 0 | 0 | 0 | 0 |
| 10/23 | at Commanders | Р | 10 | 55 | 0.0 | 0.0 | 0 | 3 | 0 | 0 |
| 10/30 | at Bills | S | 5 | 50 | 1.0 | 0.0 | 1 | 1 | 0 | 0 |
| 11/06 | at Lions | Р | 5 | 41 | 0.0 | 0.0 | 0 | 0 | 0 | 0 |
| 11/13 | Cowboys | S | 2 | 20 | 0.0 | 0.0 | 0 | 0 | 0 | 0 |
| 11/17 | Titans | S | 4 | 40 | 0.0 | 0.0 | 1 | 1 | 0 | 0 |
| 2022 T | OTALS | 11-6 | 46 | 39 7 | 1.0 | 0.0 | 2 | 7 | 0 | 0 |
| | | | | | | | | | | |

| Tackles For Loss | 2 vs. Detroit Lions, Sep 22, 2019 |
|---------------------------|---|
| | 1 vs. Tennessee Titans, Nov 17, 2022 11 more at 1. |
| Interceptions | 2 vs. Cleveland Browns, Dec 25, 2021 |
| | 1 vs. Tennessee Titans, Nov 17, 2022 |
| | 9 more at 1. |
| Interception Return Yards | 55 vs. Chicago Bears, Dec 12, 2021 |
| | 33 vs. Los Angeles Rams, Nov 28, 2021 |
| Special Teams Tackles | 2 vs. Cleveland Browns, Dec 25, 2021 |
| | 1 at Buffalo Bills, Oct 30, 2022 |
| | 8 more at 1. |



AT A GLANCE

- ast name is pronounced ee-nag-BAR-ee.
- » Played in 44 games with 21 starts in four seasons with the Gamecocks, finishing his career with 121 tackles (73 solo), 24 tackles for a loss, 15 sacks, 19 QB hurries, four passes defensed, four forced fumbles and a fumble recover
- Earned first-team All-Southeastern Conference honors and third-team All-America recognition from Pro Football Focus as a
- Carineu Inst-team Aut-Soutineastern Conference nonors and third-team Aut-America are recognition from Pro Football Focus as a senior in 2021 after leading the team in tackles for a loss (seven), sacks (4½) and QB hurries (11).
 Posted a career-high six sacks in eight games as a junior in 2020 on his way to earning first-team All-SEC honors from the coaches and second-team recognition from The Associated Press.
 Selected by the Packers in the fifth round (No. 179 overall) of the 2022 NFL Draft, just the second defensive player out of the University of South Carolina to be picked by Green Bay (LE Ed Holler, 14th round in 1963).
 Was named the Class AA Defensive Player of the Year and earned first-team all-state honors as a senior at Hapeville Charter Apedemic (Mater, Ca).
- Academy (Atlanta, Ga.).

2022 SEASON: Has played in all 11 games with two starts and has registered 17 tackles (12 solo), two sacks, four tackles for a loss 2022 SEASON: Has played in all 11 games with two starts and has registered 17 tackles (12 solo), two sacks, four tackles for a loss and four OB hits...At Minnesota (Sept. 11): Appeared on 10 plays on defense in his NFL debut, where he registered two tackles (both solo). Also played one snap on special teams...Vs. Chicago (Sept. 18): Appeared on four defensive snaps...At Tampa Bay (Sept. 25): Appeared on 23 defensive snaps and one on special teams...Vs. New England (Oct. 2): Appeared on 11 plays on defense and five on special teams...Vs. New England (Oct. 2): Appeared on 11 plays on defense and five on special teams...Vs. New England (Oct. 2): Appeared on 11 plays on defense and five on special teams...Vs. New England (Oct. 2): Appeared on 12 defensive snaps, recording a solo tackle, and played two special teams...Vs. New England (Oct. 2): Appeared on 12 plays on defense and five on special teams...Vs. New England (Oct. 2): Appeared on 12 plays on defense and five on special teams...Vs. New England (Oct. 2): Appeared on 12 defensive snaps, recording a solo tackle, and played two special teams snaps...Vs. N.Y. Giants (Oct. 9): Appeared on 11 defensive snaps and recorded two solo tackles and a sack. Brought down OB Zack Wilson (Oct. 23): Played 31 snaps on defense and registered three tackles (one solo), a sack and two OB hits. Sacked QB Taylor rookie to do so soince DL Dean Lowry (Weeks 13-14) in 2016...At Butfalo (Oct. 30): Appeared on 21 defensive snaps and recorded two solo tackles, both for a loss. Brought down WB Isaiah McKenzie for a 5-yard loss on a first-quarter run and brought dwn RB Davin Sinoletary, for a A-yard I appeared on z run early in the fourth unarter. Also nalwed five sone at teams end more title (More NB Davin Sinoletary, for a A-yard I have na zure active in the fourth unarter. Devin Singletary for a 4-yard loss on a run early in the fourth guarter. Also played five special teams snaps... At Detroit (Nov. 6): Appeared on 26 defensive snaps and recorded a solo tackle. Also appeared on three plays on special teams sings....Vs. Dallas (Nov. 3): Made his first NFL start, playing 62 snaps on defense and recording a career-high five tackles (three solo) and a QB hit. Also appeared on four special teams snaps...Vs. Tennessee (Nov. 17): Started and played 36 defensive snaps, recording an assisted tackle. Also appeared on four plays on special teams.

| | | | | | | | T | ACKL | ES | | | IN | TERC | EPT | 'ION | S | | | | | | | S 1 | , | | MI | SC |
|--------|---------|----|----|----|----|---|-----|------|-----|-----|-----|----|------|-----|------|---|---|---|---|---|----|---|------------|----------|----|----|----|
| YEAR | TEAM | GP | GS | TK | S | Α | TFL | YDS | SK | | QBH | | | | | | | | | | TK | S | Α | FF | FR | S | A |
| 2022 | Packers | 11 | 2 | 17 | 12 | 5 | 4 | 16 | 2.0 | 7.0 | 4 | 0 | 0 | 0 | 0 | 0 | 0 | 0 | 0 | 0 | 0 | 0 | 0 | 0 | 0 | 0 | 0 |
| NFL TO | TALS | 11 | 2 | 17 | 12 | 5 | 4 | 16 | 2.0 | 7.0 | 4 | 0 | 0 | 0 | 0 | 0 | 0 | 0 | 0 | 0 | 0 | 0 | 0 | 0 | 0 | 0 | 0 |

SINGLE-GAME HIGHS. DEFENSIVE

| Total Tackles | 5 vs. Dallas Cowboys, Nov 13, 2022 | Sacks | 1.0 at Washington Commanders, Oct 23, 2022 |
|---------------|--|------------------|--|
| | 3 at Washington Commanders, Oct 23, 2022 | | 1.0 vs. New York Jets, Oct 16, 2022 |
| Solo Tackles | 3 vs. Dallas Cowboys, Nov 13, 2022 | Tackles For Loss | 2 at Buffalo Bills, Oct 30, 2022 |
| | 2 at Buffalo Bills, Oct 30, 2022 | | 1 at Washington Commanders, Oct 23, 2022 |
| | 2 more at 2. | | 1 more at 1. |

| DATE | OPPONENT | P/S | TK | SÁ | SK | YDS | INT | PD | FF | FR |
|--------|---------------|------|----|------|-----|-----|-----|----|----|----|
| 09/11 | at Vikings | Р | 2 | 20 | 0.0 | 0.0 | 0 | 0 | 0 | 0 |
| 09/18 | Bears | Р | 0 | 00 | 0.0 | 0.0 | 0 | 0 | 0 | 0 |
| 09/25 | at Buccaneers | Р | 0 | 00 | 0.0 | 0.0 | 0 | 0 | 0 | 0 |
| 10/02 | Patriots | Р | 0 | 00 | 0.0 | 0.0 | 0 | 0 | 0 | 0 |
| 10/09 | Giants | Р | 1 | | 0.0 | | 0 | 0 | 0 | 0 |
| 10/16 | Jets | Р | 2 | 20 | 1.0 | 4.0 | 0 | 0 | 0 | 0 |
| 10/23 | at Commanders | Р | 3 | 12 | | | 0 | 0 | 0 | 0 |
| 10/30 | at Bills | Р | 2 | 20 | 0.0 | 0.0 | 0 | 0 | 0 | 0 |
| 11/06 | at Lions | Р | 1 | 10 | 0.0 | 0.0 | 0 | 0 | 0 | 0 |
| 11/13 | Cowboys | S | 5 | 32 | 0.0 | 0.0 | 0 | 0 | 0 | 0 |
| 11/17 | Titans | S | 1 | 01 | 0.0 | 0.0 | 0 | 0 | 0 | 0 |
| 2022 T | OTALS | 11-2 | 17 | 12 5 | 2.0 | 7.0 | 0 | 0 | 0 | 0 |



Ht: 6-5 | Wt: 338 | Born: September 29, 1998 | Acquired: D7b-22

AT A GLANCE

- » Appeared in 50 games with 30 starts in five seasons with the Hurricanes, recording 60 tackles (21 solo), eight tackles for a loss, three sacks, a pass defensed and a forced fumble.
- Started all 13 contests as a junior in 2019, finishing with career highs in tackles for a loss (3½) and sacks (three) as he helped Miami rank No. 17 in the nation in rushing defense (114.6 ypg) and No. 10 in yards allowed per carry (3.17 avg.).
 Selected by the Packers with the second of four picks in the seventh round (No. 234 overall) of the 2022 NFL Draft, a pick
- Selected by the Packers with the second of four picks in the seventh round (No. 234 overall) of the 2022 NFL Draft, a pick acquired from Derver along with a fifth-round selection (No. 179 overall) in exchange for Green Bay's fifth-round pick (No. 171 overall).
- » Became just the second defensive player from the University of Miami (Fla.) to be drafted by the Packers, joining LB Jonathan Garvin (seventh round in 2020).
- » Earned first-team all-county recognition from the Sun-Sentinel as a senior at Dillard High School (Fort Lauderdale, Fla.).

2022 SEASON: Has been inactive (healthy scratch) for all 11 games...At Minnesota (Sept. 11): Inactive (healthy scratch)...Vs. Chicago (Sept. 18): Inactive (healthy scratch)...At Tampa Bay (Sept. 25): Inactive (healthy scratch)...Vs. New England (Oct. 2): Inactive (healthy scratch)...Vs. N.Y. Giants (Oct. 9): Inactive (heathy scratch)...Vs. N/Y. Jets (Oct. 16): Inactive (healthy scratch)...At Washington (Oct. 23): Inactive (healthy scratch)...At Buffalo (Oct. 30): Inactive (healthy scratch)...Ks. New England (New 6): Inactive (healthy scratch)...Vs. Diatas (Nov. 13): Inactive (healthy scratch)...Vs. Tennessee (Nov. 17): Inactive (healthy scratch)...

| DATE | OPPONENT | P/S | TK S A SK YDS INT PD FF FR |
|--------|---------------|-----|----------------------------|
| 09/11 | at Vikings | | ON INACTIVE LIST |
| 09/18 | Bears | | ON INACTIVE LIST |
| 09/25 | at Buccaneers | | ON INACTIVE LIST |
| 10/02 | Patriots | | ON INACTIVE LIST |
| 10/09 | Giants | | ON INACTIVE LIST |
| 10/16 | Jets | | ON INACTIVE LIST |
| 10/23 | at Commanders | | ON INACTIVE LIST |
| 10/30 | at Bills | | ON INACTIVE LIST |
| 11/06 | at Lions | | ON INACTIVE LIST |
| 11/13 | Cowboys | | ON INACTIVE LIST |
| 11/17 | Titans | | INACTIVE |
| 2022 T | OTALS | | 0000.00.0000000 |



AT A GLANCE

- » A sixth-year player out of Auburn University, was originally drafted by the Arizona Cardinals in the sixth round (No. 208 overall) in 2017.
- After two years with the Cardinals (2017-18), he played for the Philadelphia Eagles for two seasons (2019-20) and spent last season with the Jacksonville Jaguars (2021).
- Played in 56 games with six starts for the Cardinals, Eagles and Jaguars, registering 59 tackles (42 solo), two tackles for a loss, three passes defensed, two QB hits, a half-sack and an interception. He has posted 29 tackles on special teams, including a career-high 11 for the Eagles in 2020.

2022 SEASON: Has appeared in all 11 games with two starts and has recorded 21 tackles (17 solo), two interceptions (No. 2 on the team) and two passes defensed...Has added four tackles on special teams...At Minnesota (Sept. 11): Played seven special teams snaps in his Green Bay debut...Vs. Chicago (Sept. 18): Appeared on eight plays on special teams...At Tampa Bay (Sept. 25): Appeared on 17 snaps on special teams and logged a tackle...Vs. New England (Oct. 2): Saw significant action on defense in place of an injured Adrian Amos (concussion), appearing on 44 of 58 defensive snaps and leading the secondary with a career-high seven tackles (six solo)...Vs. N.Y. Giants (Oct. 9): Played 10 special teams snaps and recorded a tackle...Vs. N.Y. Jets (Oct. 16): Appeared on four plays on defense and recorded two tackles (both solo). Also played 14 snaps on special teams...At Detroit (Nov. 6): Appeared on nine defensive snaps and recorded four tackles (two solo). Also appeared on 10 special teams snaps and reading two tackles (both solo). Also appeared on 10 special teams...N. Detroit (Nov. 6): Appeared on four defense and recorded to assisted tackle. Also played 14 snaps on special teams...N. Detroit (Nov. 6): Appeared on four defense in decorded na sasisted tackle. Also played six snaps on special teams...N. Detroit (Nov. 6): Appeared for on defense and recorded to Bax Prescott in the end zone with 6:57 left in the second quarter after Dallas drove the ball down to Green Bay 51-yard line, returning if 34 yards to Green Bay 3. His second (IV rame on the Cowboys' next possession since S H and Circhave possents since S H and Circhave to back to-back drives in the tirt quarter at Chicago on Dec. 18, 2016. Became the first Packer with two INT returns of 30-plus yards in a game since S Charlie Peprah (76, 40) at San Diago on Nov. 6, 2011...Vs. Tennessee (Nov. 71): Started and played 35 detensive snaps, recording three solo tackles. Also played is and solo tackles. Also played S detensive snaps, snot secial teams in tackels. Al

RUDY FORD'S NFL REGULAR-SEASON DEFENSIVE STATISTICS

| | | | | | | | TA | CKLE | S | | | IN | TERC | EPT | 101 | IS | | | | | | | ST | | | MIS | SC |
|-------|-----------|----|----|----|----|----|-----|------|-----|-----|-----|----|------|-----|-----|----|----|----|----|-----|----|----|----|----|----|-----|----|
| YEAR | TEAM | GP | GS | TK | S | A | TFL | YDS | SK | YDS | QBH | NO | YDS | LG | TD | PD | FF | FR | TD | YDS | ΤK | S | Α | FF | FR | S | Α |
| 2017 | Cardinals | 10 | 0 | 0 | 0 | 0 | 0 | 0 | 0.0 | 0.0 | 0 | 0 | 0 | 0 | 0 | 0 | 0 | 0 | 0 | 0 | 5 | 5 | 0 | 0 | 0 | 0 | 0 |
| 2018 | Cardinals | 13 | 1 | 4 | 2 | 2 | 0 | 0 | 0.0 | 0.0 | 0 | 0 | 0 | 0 | 0 | 0 | 0 | 0 | 0 | 0 | 8 | 7 | 1 | 0 | 0 | 0 | 0 |
| 2019 | Eagles | 10 | 0 | 2 | 1 | 1 | 0 | 0 | 0.0 | 0.0 | 0 | 0 | 0 | 0 | 0 | 0 | 0 | 0 | 0 | 0 | 4 | 2 | 2 | 0 | 0 | 0 | 0 |
| 2020 | Eagles | 8 | 1 | 4 | 3 | 1 | 1 | 1 | 0.0 | 0.0 | 0 | 0 | 0 | 0 | 0 | 0 | 0 | 0 | 0 | 0 | 11 | 10 | 1 | 0 | 0 | 0 | 0 |
| 2021 | Jaguars | 15 | 4 | 50 | 37 | 13 | 1 | 1 | 0.5 | 2.5 | 2 | 1 | 8 | 8 | 0 | 3 | 0 | 0 | 0 | 0 | 3 | 2 | 1 | 0 | 0 | 0 | 0 |
| 2022 | Packers | 11 | 2 | 21 | 17 | 4 | 0 | 0 | 0.0 | 0.0 | 0 | 2 | 68 | 34 | 0 | 2 | 0 | 0 | 0 | 0 | 4 | 2 | 2 | 0 | 0 | 0 | 0 |
| NFL T | DTALS | 67 | 8 | 81 | 60 | 21 | 2 | 2 | 0.5 | 2.5 | 2 | 3 | 76 | 34 | 0 | 5 | 0 | 0 | 0 | 0 | 35 | 28 | 7 | 0 | 0 | 0 | 0 |

SINGLE-GAME HIGHS: DEFENSIVE

| Total Tackles | 7 vs. New England Patriots, Oct 02, 2022 7 vs. Buffalo Bills, Nov 07, 2021 |
|-----------------|---|
| Solo Tackles | 6 vs. New England Patriots, Oct 02, 2022 |
| | 6 vs. Buffalo Bills, Nov 07, 2021 |
| Sacks | 0.5 at Los Angeles Rams, Dec 05, 2021 |
| Passes Defensed | 3 vs. Buffalo Bills, Nov 07, 2021 |
| | 2 vs. Dallas Cowboys, Nov 13, 2022 |

| 1 at |
|------|
| 1 at |
| 2 vs |
| 1 vs |
| 68 1 |
| 8 v: |
| 3 at |
| 2 at |
| |

1 at Los Angeles Rams, Dec 05, 2021 1 at Dallas Cowboys, Dec 27, 2020 2 vs. Dallas Cowboys, Nov 13, 2022 1 vs. Bulfalo Bills, Nov 07, 2021 68 vs. Buflab Bills, Nov 07, 2022 8 vs. Buflab Bills, Nov 07, 2021 3 at Washington Football Team, Sep 13, 2020 2 at New York Giants, Nov 15, 2020 ...4 more at 2.

| DATE | OPPONENT | P/S | TK | SÁ | SK | YDS | INT | PD | FF | FR | |
|--------|---------------|------|----|-----|-----|-----|-----|----|----|----|--|
| 09/11 | at Vikings | Р | 0 | 00 | 0.0 | 0.0 | 0 | 0 | 0 | 0 | |
| 09/18 | Bears | Р | 0 | 00 | 0.0 | 0.0 | 0 | 0 | 0 | 0 | |
| 09/25 | at Buccaneers | Р | 0 | 00 | 0.0 | 0.0 | 0 | 0 | 0 | 0 | |
| 10/02 | Patriots | Р | 7 | 61 | 0.0 | 0.0 | 0 | 0 | 0 | 0 | |
| 10/09 | Giants | Р | 0 | 00 | 0.0 | 0.0 | 0 | 0 | 0 | 0 | |
| 10/16 | Jets | Р | 2 | 20 | 0.0 | 0.0 | 0 | 0 | 0 | 0 | |
| 10/23 | at Commanders | Р | 4 | 22 | 0.0 | 0.0 | 0 | 0 | 0 | 0 | |
| 10/30 | at Bills | Р | 0 | 00 | 0.0 | 0.0 | 0 | 0 | 0 | 0 | |
| 11/06 | at Lions | Р | 1 | 01 | 0.0 | 0.0 | 0 | 0 | 0 | 0 | |
| 11/13 | Cowboys | S | 4 | 40 | 0.0 | 0.0 | 2 | 2 | 0 | 0 | |
| 11/17 | Titans | S | 3 | 30 | 0.0 | 0.0 | 0 | 0 | 0 | 0 | |
| 2022 T | OTALS | 11-2 | 21 | 174 | 0.0 | 0.0 | 2 | 2 | 0 | 0 | |



Ht: 6-5 | Wt: 229 | Born: February 26, 1997 | NFL Games Played/Started: 13/0 | Acquired: FA-20

AT A GLANCE

- 33 Signed to the 53-man roster on Nov. 16, 2021

- Appeared in seven games in 2021, logging 11 tackles (six solo) and a sack.
 Spent his entire rookie season in 2020 on the Packers' practice squad, appearing in one contest.
 Was a gameday elevation to the active roster in Week 1, making his NFL debut at Minnesota (Sept. 13) and appeared on nine
- snaps on defense.
- » Originally signed by Green Bay as an undrafted free agent on April 30, 2020.

2022 SEASON: Played in five games on special teams before being placed on injured reserve (hamstring) on Oct. 15...At Minnesota (Sept. 11): Appeared on 16 plays on special teams and registered a tackle...Vs. Chicago (Sept. 12): Appeared on 16 plays on special teams and registered a tackle...Vs. Chicago (Sept. 13): Played 15 special teams snaps and registered a tackle...Vs. New England (Oct. 2): Appeared on 21 special teams snaps...Vs. N.Y. Giants (Oct. 9): Appeared on 13 special teams snaps and recorded a tackle.

TIPA GALEAI'S NFL REGULAR-SEASON DEFENSIVE STATISTICS

| | | | | | | 1 | ACKL | .ES | | | IN | TERC | EPT | | S | | | | | | | ST | | | MI | SC |
|-------|---------|----|----|----|-----|-----|------|-----|-----|-----|----|------|-----|----|----|----|----|----|-----|----|---|----|----|----|----|----|
| YEAR | TEAM | GP | GS | TK | SA | TFL | YDS | SK | YDS | QBH | NO | YDS | LG | TD | PD | FF | FR | TD | YDS | ΤK | S | Α | FF | FR | S | Α |
| 2020 | Packers | 1 | 0 | 0 | 0 0 | 0 0 | 0 | 0.0 | 0.0 | 0 | 0 | 0 | 0 | 0 | 0 | 0 | 0 | 0 | 0 | 0 | 0 | 0 | 0 | 0 | 0 | 0 |
| 2021 | Packers | 7 | 0 | 11 | 6 5 | i 1 | 3 | 1.0 | 3.0 | 1 | 0 | 0 | 0 | 0 | 0 | 0 | 0 | 0 | 0 | 1 | 1 | 0 | 0 | 0 | 0 | 0 |
| 2022 | Packers | 5 | 0 | 0 | 0 0 | 0 0 | 0 | 0.0 | 0.0 | 0 | 0 | 0 | 0 | 0 | 0 | 0 | 0 | 0 | 0 | 4 | 2 | 2 | 0 | 0 | 0 | 0 |
| NFL T | OTALS | 13 | 0 | 11 | 6 5 | i 1 | 3 | 1.0 | 3.0 | 1 | 0 | 0 | 0 | 0 | 0 | 0 | 0 | 0 | 0 | 5 | 3 | 2 | 0 | 0 | 0 | 0 |

TIPA GALEAI'S NFL POSTSEASON DEFENSIVE STATISTICS

| | | | | | | | TA | CKL | ES | | | IN | ITERC | EP | 101 | IS | | | | | | | S 1 | [| | MI | SC |
|--------|---------|----|----|----|---|-----|-------|-----|-----|-----|-----|----|-------|----|-----|----|----|----|----|-----|----|---|------------|----|----|----|----|
| YEAR | TEAM | GP | GS | ΤK | S | A ' | TFL \ | YDS | SK | YDS | QBH | NO | YDS | LG | TD | PD | FF | FR | TD | YDS | TK | S | Α | FF | FR | S | Α |
| 2021 | Packers | 1 | 0 | 0 | 0 | 0 | 0 | 0 | 0.0 | 0.0 | 0 | 0 | 0 | 0 | 0 | 0 | 0 | 0 | 0 | 0 | 0 | 0 | 0 | 0 | 0 | 0 | 0 |
| NFL TO | DTALS | 1 | 0 | 0 | 0 | 0 | 0 | 0 | 0.0 | 0.0 | 0 | 0 | 0 | 0 | 0 | 0 | 0 | 0 | 0 | 0 | 0 | 0 | 0 | 0 | 0 | 0 | 0 |

SINGLE-GAME HIGHS: DEFENSIVE

| Total Tackles | 3 vs. Chicago Bears, Dec 12, 2021 |
|---------------|--|
| | 3 at Minnesota Vikings, Nov 21, 2021 |
| Solo Tackles | 2 vs. Cleveland Browns, Dec 25, 2021 |
| | 2 at Minnesota Vikings, Nov 21, 2021 |
| Sacks | 1.0 vs. Cleveland Browns, Dec 25, 2021 |

2022 GXG REGULAR SEASON (PACKERS)

| DATE | OPPONENT | P/S | TK | S A | SK | YDS | INT | PD | FF | FR | |
|--------|---------------|-----|----|-----|------|-------|------|----|----|----|--|
| 09/11 | at Vikings | Р | 0 | 00 | 0.0 | 0.0 | 0 | 0 | 0 | 0 | |
| 09/18 | Bears | Р | 0 | 00 | 0.0 | 0.0 | 0 | 0 | 0 | 0 | |
| 09/25 | at Buccaneers | Р | 0 | 00 | 0.0 | 0.0 | 0 | 0 | 0 | 0 | |
| 10/02 | Patriots | Р | 0 | 00 | 0.0 | 0.0 | 0 | 0 | 0 | 0 | |
| 10/09 | Giants | Р | 0 | 00 | 0.0 | 0.0 | 0 | 0 | 0 | 0 | |
| 10/16 | Jets | | | IN | IJUF | red f | RESE | RV | E | | |
| 10/23 | at Commanders | | | IN | IJUF | red f | RESE | RV | E | | |
| 10/30 | at Bills | | | IN | IJUF | red f | RESE | RV | E | | |
| 11/06 | at Lions | | | IN | IJUF | red f | RESE | RV | E | | |
| 11/13 | Cowboys | | | IN | IJUF | red f | RESE | RV | E | | |
| 11/17 | Titans | | | IN | IJUF | red f | RESE | RV | E | | |
| 2022 T | OTALS | 5-0 | 0 | 0 0 | 0.0 | 0.0 | 0 | 0 | 0 | 0 | |

Tackles For Loss Special Teams Tackles

1 vs. Cleveland Browns, Dec 25, 2021 1 vs. Minnesota Vikings, Jan 02, 2022



Ht: 6-4 | Wt: 257 | Born: July 28, 1999 | NFL Games Played/Started: 33/1 | Acquired: D7b-20

AT A GLANC

2022 Packers

NFL TOTALS

- 33 Played in 16 games with one start in 2021, posting 19 tackles (15 solo), 1½ sacks, a tackle for a loss and five QB hits. Played in eight contests for the Packers as a rookie in 2020, recording five tackles (two solo).
- 33
- 33 Selected by the Packers with the second of two selections in the seventh round (No. 242 overall) of the 2020
- »
- NFL Draft, a pick obtained from Baltimore in 2018 in exchange for RB Ty Montgomery. Appeared in 38 games with 24 starts at defensive end during his three seasons at the University of Miami (Fla.), recording 106 » tackles (46 solo), 29 tackles for a loss, 12½ sacks, four fumble recoveries, four forced fumbles and five passes defensed.

2022 SEASON: Has appeared in nine games and has been inactive for two contests...Has posted six tackles (all assisted), two OB hits and two passes defensed...At Minnesota (Sept. 11): Played 12 snaps on defense and 10 snaps on special teams...Vs. Chicago (Sept. 18): Appeared three plays on defense and seven on special teams...At Tampa Bay (Sept. 25): Appeared on 12 snaps on defense and 10 on special teams...Vs. New England (Oct. 2): Appeared on 13 defensive snaps, recording a OB hit, and played 11 special teams snaps...Vs. N.Y. Giants (Oct. 9): Appeared on 12 defensive snaps, and recorded two tackles. Also played 12 special teams snaps...Vs. N.Y. Jets (Oct. 16): Appeared on 10 defensive snaps and recorded two tackles. Also played 12 special teams snaps...Vs. N.Y. Jets (Oct. 16): Appeared on 10 defensive snaps and recorded two tackles. Also played 12 special teams snaps...Vs. N.Y. Jets (Oct. 16): Appeared on 10 defensive snaps and recorded two tackles. Also played 12 special teams snaps...Vs. N.Y. Jets (Oct. 16): Appeared an assisted tackle and a DB hit. Also appeared on 10 plays on special teams...Vs. Dallas (Nov. 13): Appeared on 20 defensive snaps, recording an assisted tackle and a pass defensed on 10 special teams snaps...Vs. Tennessee (Nov. 17): Appeared on 25 defensive snaps and posted two tackles (both assisted). Also played eight snaps on special teams.

| JON/ | THAN | GARVIN'S N | IFL F | REC | JUI | LAR- | SEA | SO | N D | EFE | NSI | VE : | ST. | AT | IST | IC: | S | | | | | | |
|------|---------|------------|-------|------|-----|------|--------------|-----|-----|-----|-----|------|-----|----|----------|-----|----|----|-----|----|----------|------|----|
| _ | | | | | | | | | | | | | | _ | | | | | | | | | |
| | | | | | | | ICKLE | | | | | TERC | | | <u> </u> | | | | | | <u> </u> | Π., | l, |
| YEAR | TEAM | GP | GS T | K | S A | TFL | YDS | SK | YDS | QBH | NO | YDS | LG | TD | PD | FF | FR | TD | YDS | TK | S A | FF | l |
| 2020 | Packers | 8 | 0 | 5 2 | 2 3 | 3 0 | 0 | 0.0 | 0.0 | 0 | 0 | 0 | 0 | 0 | 0 | 0 | 0 | 0 | 0 | 0 | 0 0 | 0 (| Ι |
| 2021 | Packers | 16 | 1 1 | 9 19 | 5 4 | 1 | 4 | 15 | 75 | 5 | 0 | 0 | 0 | 0 | 0 | 0 | 0 | n | 0 | 0 | 0 0 | il n | |

0 0.0 0.0

4 1.5 7.5

2 0 0 0 0 2 0 0 0 0

7 0 0 0 0 2 0 0 0

Passes Defensed

Tackles For Loss

SINGLE-GAME HIGHS: DEFENSIVE

9 0 6 0 6 0

33

1 30 17 13

1

| Total Tackles | 6 at Detroit Lions, Jan 09, 2022 3 vs. Seattle Seahawks, Nov 14, 2021 1 more at 3. |
|---------------|--|
| Solo Tackles | 4 at Detroit Lions, Jan 09, 2022 |
| | 3 vs. Seattle Seahawks, Nov 14, 2021 |
| Sacks | 1.0 at Chicago Bears, Oct 17, 2021 |
| | 0.5 at San Francisco 49ers, Sep 26, 2021 |

2022 GXG REGULAR SEASON (PACKERS)

| DATE | UPPUNENT | P/S | IKSA | SK | YDS | INI | PD | FF I | FK |
|--------|---------------|-----|------|------|-----|-------|-----|------|----|
| 09/11 | at Vikings | Р | 000 | 0.0 | 0.0 | 0 | 0 | 0 | 0 |
| 09/18 | Bears | Р | 000 | 0.0 | 0.0 | 0 | 0 | 0 | 0 |
| 09/25 | at Buccaneers | Р | 000 | 0.0 | 0.0 | 0 | 0 | 0 | 0 |
| 10/02 | Patriots | Р | 000 | 0.0 | 0.0 | 0 | 0 | 0 | 0 |
| 10/09 | Giants | Р | 000 | 0.0 | 0.0 | 0 | 1 | 0 | 0 |
| 10/16 | Jets | Р | 202 | 0.0 | 0.0 | 0 | 0 | 0 | 0 |
| 10/23 | at Commanders | | 0 | N IN | ACT | IVE L | IST | Ē. | |
| 10/30 | at Bills | | 0 | N IN | ACT | IVE L | IST | Г | |
| 11/06 | at Lions | Р | 101 | 0.0 | 0.0 | 0 | 0 | 0 | 0 |
| 11/13 | Cowboys | Р | 101 | 0.0 | 0.0 | 0 | 1 | 0 | 0 |
| 11/17 | Titans | Р | 202 | 0.0 | 0.0 | 0 | 0 | 0 | 0 |
| 2022 T | OTALS | 9-0 | 606 | 0.0 | 0.0 | 0 | 2 | 0 | 0 |

000

0 0 0 0 0 0 0 0

1 vs. Dallas Cowboys, Nov 13, 2022 1 vs. New York Giants, Oct 09, 2022

1 at Chicago Bears, Oct 17, 2021

0 0 0 0



Ht: 6-5 | Wt: 277 | Born: December 3, 1997 | NFL Games Played/Started: 56/29 | Acquired: D1a-19

AT A GLANCE

- Among NFL linebackers, ranked No. 3 in QB hits (39), No. 6 in pressures (84) and No. 8 in sacks (141/2) over the last two seasons (2020-21), according to TruMedia.
- 33 In 2021, teamed with Preston Smith to become just the second linebacker duo in team history (since 1982) to both register nine-plus sacks in the same season (Preston Smith and Za'Darius Smith in 2019).
- Led the team with 28 QB hits (No. 7 in the NFL) in 2021 and finished No. 5 among NFL LBs with 53 QB pressures according to 33 NFL Next Gen Stats.
- Finished No. 2 on the team with five sacks and tied for No. 2 on the team with 11 QB hits in 2020. Also appeared in both postseason contests, finishing with 1½ sacks (No. 2 on the team) and three QB hits (tied for No. 1 on the team). Earned first-team All-Big Ten recognition from the league's coaches as a sophomore and as a junior at the University of
- Michigan, also earning second-team honors from The Associated Press in both of those seasons.

2022 SEASON: Started nine contests before a knee injury ended his season (placed on injured reserve on Nov. 9)...Posted a teambest six sacks while also registering 32 tackles (21 solo), 12 QB hits (tied for No. 1 on the team) and a team-high seven tackles for a Dest six sacks write also registering 32 tackles (21 Solo), 12 UB htts (tide for No. 1 on the team) and a team-high seven tackles for a loss...Has registered 12 sacks in his last 11 home games and posted at least one in five straight contests at Lambeau with streak of five straight games at Lambeau with a sack is tied for the longest streak in the history of the stadium (LB Za'Darius Smith, 2020)...At Minnesota (Sept. 11): Finished No. 3 on the team with seven tackles (three solo), while also recording a tackle for a loss, two QB hits and a sack, bringing QB Kirk Cousins down for a loss of 8 yards on third-and-7 in the first quarter. Dating back to 2021, he has six sacks and eight tackles for a loss in his last five games, including the posteat on saccond-and-3 early in the third quarter to help force a three-and-out. In the second quarter, darted through the line to take RB David Montgomery down for a loss of 5 yards to force a third-and-15 the Bears did not convert...At Tampa Bay (Sept. 25): Finished with three tackles (two solo), a QB hit, a tackle for a loss and sacked QB Tom Brady for a loss of 6 yards on a third-and-12 with under seven minutes remaining in the second quarter..Vs. New England (Qct. 2): Finished with seven tackles (four solo), a tackle for a loss, two QB hits and two sacks, including a sack take in the second quarter where he forced and recovered a QB Bailey Zape fumble to give the Packers the ball at their own 22-yard line. Was the first Packer to register at least one sack in each of the first four games of the season since DE cullen Jenkins 1020. This streak of four raising tages with a sack tied for No. 3. In team history behind only five-game streaks by LB Tim Harris (1989) and DE Kabeer Gbaja-Biamila (2000-01)...Vs. N.Y. Giants (Oct. 9): Posted three tackles (all solo) on 43 defensive snaps...Vs. N.Y. Jets (Oct. 16): Finished with four tackles (all solo to te for team lead), two tackles for a loss, a QB hit and a sack. When he took down QB Zach Wilson for a loss of 7 yards on third-an loss...Has registered 12 sacks in his last 11 home games and posted at least one in five straight contests at Lambeau Field...His before a knee injury ended his day in the third quarter.

| RASI | HAN GAR | RY'S NFL F | REGI | UL/ | ٩R | SI | EAS | ON | DEF | ENSI | VE | ST/ | ATIS | TI | cs | | | | | | | | | | | J |
|-------|---------|------------|------|-----|----|----|-----|------|------|-------|-----|-----|------|-----|-----|----|----|----|----|-----|----|-----|----|----|----|----|
| | | | | | | | т | ACKL | ES | | | IN | TERC | EPT | [0] | IS | | | | | | S | т | | MI | SC |
| YEAR | TEAM | GP | GS | TK | S | Α | TFL | YDS | SK | YDS | QBH | NO | YDS | LG | TD | PD | FF | FR | TD | YDS | TK | SA | FF | FR | | _ |
| 2019 | Packers | 16 | 0 | 30 | 14 | 16 | 3 | 16 | 2.0 | 13.0 | 7 | 0 | 0 | 0 | 0 | 0 | 0 | 1 | 0 | 0 | 0 | 00 | 0 | 0 | 0 | 0 |
| 2020 | Packers | 15 | 4 | 35 | 19 | 16 | 5 | 27 | 5.0 | 31.0 | 11 | 0 | 0 | 0 | 0 | 1 | 0 | 1 | 0 | 1 | 0 | 00 | 0 | 0 | 0 | 0 |
| 2021 | Packers | 16 | 16 | 47 | 27 | 20 | 8 | 52 | 9.5 | 71.0 | 28 | 0 | 0 | 0 | 0 | 0 | 2 | 1 | 0 | 0 | 0 | 00 | 0 | 0 | 0 | 0 |
| 2022 | Packers | 9 | 9 | 32 | 21 | 11 | 7 | 41 | 6.0 | 45.0 | 12 | 0 | 0 | 0 | 0 | 1 | 1 | 1 | 0 | 0 | 0 | 00 | 0 | 0 | 0 | 0 |
| NFL T | DTALS | 56 | 29 | 144 | 81 | 63 | 23 | 136 | 22.5 | 160.0 | 58 | 0 | 0 | 0 | 0 | 2 | 3 | 4 | 0 | 1 | 0 | 0 0 | 0 | 0 | 0 | 0 |

RASHAN GARY'S NFL POSTSEASON DEFENSIVE STATISTICS

| _ | | | | | | | _ | | | | | | | | | | | | | | | | | _ | | | |
|--------|---------|----|----|----|---|---|-----|------|-----|------|-----|----|------|-----|-----|----------|----|----|----|-----|----|---|----|----|-----|----|----|
| | | | | | _ | _ | 1 | ACKL | ES | | | | TERC | EPT | 101 | <u>s</u> | | | | | | | ST | | í . | MI | SC |
| YEAR | TEAM | GP | GS | ΤK | S | A | TFL | YDS | SK | YDS | QBH | NO | YDS | LG | TD | PD | FF | FR | TD | YDS | ΤK | S | Α | FF | FR | S | Α |
| 2019 | Packers | 2 | 0 | 2 | 0 | 2 | 0 | 0 | 0.0 | 0.0 | 0 | 0 | 0 | 0 | 0 | 0 | 0 | 0 | 0 | 0 | 0 | 0 | 0 | 0 | 0 | 0 | 0 |
| 2020 | Packers | 2 | 0 | 5 | 3 | 2 | 1 | 4 | 1.5 | 8.5 | 3 | 0 | 0 | 0 | 0 | 0 | 0 | 0 | 0 | 0 | 0 | 0 | 0 | 0 | 0 | 0 | 0 |
| 2021 | Packers | 1 | 1 | 4 | 4 | 0 | 3 | 10 | 2.0 | 10.0 | 3 | 0 | 0 | 0 | 0 | 0 | 0 | 0 | 0 | 0 | 0 | 0 | 0 | 0 | 0 | 0 | 0 |
| NFL TO | DTALS | 5 | 1 | 11 | 7 | 4 | 4 | 14 | 3.5 | 18.5 | 6 | 0 | 0 | 0 | 0 | 0 | 0 | 0 | 0 | 0 | 0 | 0 | 0 | 0 | 0 | 0 | 0 |

SINGLE-GAME HIGHS: DEFENSIVE

| Total Tackles | 7 vs. New England Patriots, Oct 02, 2022 7 at Minnesota Vikings, Sep 11, 2022 1 more at 7. |
|-----------------|--|
| Solo Tackles | 4 vs. New York Jets, Oct 16, 2022 |
| | 4 vs. New England Patriots, Oct 02, 2022 1 more at 4. |
| Sacks | 2.0 vs. New England Patriots, Oct 02, 2022 |
| | 2.0 vs. Cleveland Browns, Dec 25, 2021 1 more at 2.0. |
| Passes Defensed | 1 at Indianapolis Colts, Nov 22, 2020 |

| Forced | Fumbles |
|--------|---------|
|--------|---------|

Fumble Recoveries

Tackles For Loss

- 1 vs. New England Patriots, Oct 02, 2022 1 vs. Los Angeles Rams, Nov 28, 2021
 - ..1 more at 1. 1 vs. New England Patriots, Oct 02, 2022
 - 1 vs. Chicago Bears, Dec 12, 2021 .2 more at 1
 - 2 vs. New York Jets, Oct 16, 2022 2 vs. Chicago Bears, Sep 18, 2022

..2 more at 2 Longest Opponent's Fumble Return 1 at Chicago Bears, Jan 03, 2021

| 2022 | GXG REGULA | R SEAS | ON | I (I | PACK | ER | 5) | | | |
|--------|---------------|--------|----|------|--------|-------|------|-----------|-----|----|
| DATE | OPPONENT | P/S | TK | S | A SK | YDS | INT | PD | FFI | FR |
| 09/11 | at Vikings | S | 7 | 3 | 4 1.0 | 8.0 | 0 | 0 | 0 | 0 |
| 09/18 | Bears | S | 2 | 2 | 0 1.0 | 7.0 | 0 | 0 | 0 | 0 |
| 09/25 | at Buccaneers | S | 3 | 2 | 1 1.0 | 6.0 | 0 | 0 | 0 | 0 |
| 10/02 | Patriots | S | 7 | 4 | 3 2.0 | 17.0 | 0 | 0 | 1 | 1 |
| 10/09 | Giants | S | 3 | 3 | 0.0.0 | 0.0 | 0 | 0 | 0 | 0 |
| 10/16 | Jets | S | 4 | 4 | 0 1.0 | 7.0 | 0 | 0 | 0 | 0 |
| 10/23 | at Commanders | S | 2 | 0 | 2 0.0 | 0.0 | 0 | 0 | 0 | 0 |
| 10/30 | at Bills | S | 1 | 1 | 0.0.0 | 0.0 | 0 | 1 | 0 | 0 |
| 11/06 | at Lions | S | 3 | 2 | 1 0.0 | 0.0 | 0 | 0 | 0 | 0 |
| 11/13 | Cowboys | | | | INJURI | ED RI | ESEF | VE | | |
| 11/17 | Titans | | | | INJURI | ED RI | ESEF | VE | | |
| 2022 T | OTALS | 9-9 | 32 | 21 | 11 6.0 | 45.0 | 0 | 1 | 1 | 1 |
| | | | | | | | | | | |



AT A GLANCI

- » Appeared in five games as a reserve, was inactive for three games and dressed but did not play in nine contests for the Packers in 2021
- 33 Spent the first five weeks of the 2020 regular season on the Packers' practice squad before being placed on injured reserve-
- Practice squad on Oct. 13. Was selected by the Packers with the second of three picks in the sixth round (No. 208 overall) of the 2020 NFL Draft. Started 49 games at center over four years at Oregon, earning second-team All-Pacific-12 honors from *The Associated Press* 33 »
- his final two seasons and honorable mention from the conference's coaches all four seasons.

2022 SEASON: Has appeared in six games with one start, seeing time on offense and special teams...Was placed on injured reserve (biceps) on Oct. 22. ..At Minnesota (Sept. 11): Made his first NFL start, opening at RG and playing all 61 snaps. Helped the Packers rack up 111 rushing yards on just 18 carries (6.2 avg.)...Vs. Chicago (Sept. 18): Appeared on five plays on special teams...At Tampa Bay (Sept. 25): Took over at center for an injured Josh Myers (cramps) for the final three snaps of the game. Also appeared on two plays on special teams...Vs. New England (Oct. 2): Played five snaps on special teams...Vs. N.Y. Giants (Oct. 9): Appeared on four plays on special teams...Vs. N.Y. Jest (Oct. 16): Took over at RG for the final series (five plays) of the first half, but sustained a biceps injury that would sideline him for the remainder of the game.

JAKE HANSON'S NFL REGULAR-SEASON STATISTICS

| DATE | TEAM | GP | GS |
|--------|---------|----|----|
| 2021 | Packers | 5 | 0 |
| 2022 | Packers | 6 | 1 |
| NFL TO | DTALS | 11 | 1 |



AT A GLANCE

- » Last name is pronounced john charles.
- Played in 14 games as a rookie in 2021 as a reserve and posted two tackles (both solo) on defense and six tackles on special teams, the fourth most on the team.
- In four years as an active player (2017-20), helped Appalachian State go 42-10 with four bowl wins and three Sun Belt Conference championships.
- Named a first-team All-American by the Walter Camp Football Foundation, second-team All-American by Sporting News and Pro Football Focus College and third-team All-American by Phil Steele's College Football after leading the nation with 17 passes defensed in 2020.
- passes defensed in 2020. » Also earned first-team All-Sun Belt honors, was named PFF's Sun Belt Player of the Year and was a semifinalist for the Bednarik Award (nation's top defender) and the Thorpe Award (nation's top defensive back) as a senior.

2022 SEASON: Has appeared in six games and has been inactive for five contests...Has posted three tackles on special teams...At Minnesota (Sept. 11): Inactive (healthy scratch)...Vs. Chicago (Sept. 18): Appeared on 13 special teams snaps in his season debut...At Tampa Bay (Sept. 25): Appeared on two defensive snaps and on 17 special teams snaps...Vs. New England (Oct. 2): Played on 16 special teams snaps and registered a tackle and appeared on one play on defense...Vs. N.Y. Giants (Oct. 9): Played 11 special teams snaps and recorded a tackle...Vs. NJ. Jets (Oct. 16): Appeared on seven snaps...At Washington (Oct. 23): Appeared on seven special teams plays and recorded a tackle...At Buffalo (Oct. 30): Inactive (ankle)...At Detroit (Nov. 6): Inactive (ankle)...Vs. Dallas (Nov. 13): Inactive (ankle)...Vs. Tennessee (Nov. 17): Inactive (ankle)...

| SHE | MAR JE | AN-CHAR | LES' I | NF | L F | EG | JLAI | R-SI | EAS | DN I | DEF | ENS | ivi | E S | TA | TIS | STI | CS | i. | | | | | | | |
|-------|---------|---------|--------|----|-----|-------|-------|------|-----|------|-----|-------|-----|-----|----|-----|-----|----|-----|----|---|------------|----|----|----|----|
| | | | | | | | ГАСКІ | .ES | | | IN | ITERC | EPT | 10N | S | | | | | | | S 1 | | | MI | SC |
| YEAR | TEAM | GP | GS | TK | S | A TFI | YDS | SK | YDS | QBH | NO | YDS | LG | TD | PD | FF | FR | TD | YDS | TK | S | Α | FF | FR | S | Α |
| 2021 | Packers | 14 | 0 | 2 | 2 |) (| 0 | 0.0 | 0.0 | 0 | 0 | 0 | 0 | 0 | 0 | 0 | 0 | 0 | 0 | 6 | 3 | 3 | 0 | 0 | 0 | 0 |
| 2022 | Packers | 6 | 0 | 0 | 0 | ן ו | 0 | 0.0 | 0.0 | 0 | 0 | 0 | 0 | 0 | 0 | 0 | 0 | 0 | 0 | 3 | 2 | 1 | 0 | 0 | 0 | 0 |
| NFL T | DTALS | 20 | 0 | 2 | 2 | 0 (| 0 | 0.0 | 0.0 | 0 | 0 | 0 | 0 | 0 | 0 | 0 | 0 | 0 | 0 | 9 | 5 | 4 | 0 | 0 | 0 | 0 |

| SHE | MAR JEA | N-CHARL | ES' I | NF | L P | OST | SEA | SO | N DI | EFEI | NSI | VES | ST/ | ATI | ST | ICS | 5 | | | | | | | | | |
|-------|---------|---------|-------|----|-----|-----|------|-----|------|------|-----|-------|-----|------------|----|-----|----|----|-----|----|---|----|----|----|-----|----|
| | | | | | | 1 | ACKL | .ES | | | IN | ITERC | EPT | ION | IS | | | | | | | ST | | | MIS | SC |
| YEAR | TEAM | GP | GS | TK | S A | TFL | YDS | SK | YDS | QBH | NO | YDS | LG | TD | PD | FF | FR | TD | YDS | TK | S | Α | FF | FR | S | Α |
| 2021 | Packers | 1 | 0 | 0 | 0 0 | 0 | 0 | 0.0 | 0.0 | 0 | 0 | 0 | 0 | 0 | 0 | 0 | 0 | 0 | 0 | 0 | 0 | 0 | 0 | 0 | 0 | 0 |
| NFL T | DTALS | 1 | 0 | 0 | 0 0 | 0 | 0 | 0.0 | 0.0 | 0 | 0 | 0 | 0 | 0 | 0 | 0 | 0 | 0 | 0 | 0 | 0 | 0 | 0 | 0 | 0 | 0 |

SINGLE-GAME HIGHS: DEFENSIVE

| Total Tackles | 1 vs. Minnesota Vikings, Jan 02, 2022 |
|---------------|---|
| | 1 vs. Pittsburgh Steelers, Oct 03, 2021 |
| Solo Tackles | 1 vs. Minnesota Vikings, Jan 02, 2022 |
| | 1 vs. Pittsburgh Steelers, Oct 03, 2021 |

2022

2022 GXG REGULAR SEASON (PACKERS)

| DATE | OPPONENT | P/S | TK S A SK YDS INT PD FF FR | | | | | | | |
|--------|---------------|-----|----------------------------|--|--|--|--|--|--|--|
| 09/11 | at Vikings | | ON INACTIVE LIST | | | | | | | |
| 09/18 | Bears | Р | 0 0 0 0 0 0 0 0 0 0 0 0 | | | | | | | |
| 09/25 | at Buccaneers | Р | 0 0 0 0 0 0 0 0 0 0 0 0 | | | | | | | |
| 10/02 | Patriots | Р | 0 0 0 0 0 0 0 0 0 0 0 0 | | | | | | | |
| 10/09 | Giants | Р | 0 0 0 0 0 0 0 0 0 0 0 0 | | | | | | | |
| 10/16 | Jets | Р | 0 0 0 0 0 0 0 0 0 0 0 0 | | | | | | | |
| 10/23 | at Commanders | Р | 0 0 0 0 0 0 0 0 0 0 0 0 | | | | | | | |
| 10/30 | at Bills | | ON INACTIVE LIST | | | | | | | |
| 11/06 | at Lions | | ON INACTIVE LIST | | | | | | | |
| 11/13 | Cowboys | | ON INACTIVE LIST | | | | | | | |
| 11/17 | Titans | | INACTIVE | | | | | | | |
| 2022 T | OTALS | 6-0 | 0000.00.000000000 | | | | | | | |

Special Teams Tackles 1 at Washington Commanders, Oct 23, 2022 1 vs. New England Patriots, Oct 02, 2022 ...6 more at 1.



Ht: 6-5 | Wt: 311 | Born: December 26, 1995 | NFL Games Played/Started: 49/47 | Acquired: D2-19

AT A GLANCE

- » Has appeared in 49 games with 47 starts in his career and has started games at four different positions on the line (30 at LG, eight at LT, six at RT, three at C). Started at LT in all eight games he appeared in last season (Weeks 1-2, 6-11) before sustaining a season-ending knee injury at
- 33 Minnesota in Week 11.
- Was selected to his first career Pro Bowl in 2020, becoming just the third offensive lineman in team history to be named to the
- Was selected to this first two seasons in the VEL (Derel Teteak, 1952; Charley Brock, 1940).
 Started games at three different positions in the VEL (Derel Teteak, 1952; Charley Brock, 1940).
 Started games at three different positions in 2020 (12 at LG, three at C, one at RT), becoming the first Green Bay offensive lineman to start a game at guard, center and tackle in the same season since the 1970 AFL-NFL merger.
 Was part of a line that allowed one sack or zero sacks in a league-best 13 games in 2020, tied for the most in a season in team
- history (2004)
- Was named to the PFWA All-Rookie team in 2019, only the second Packers guard to be selected since 1974 (Daryn Colledge,
- 2006), after appearing inall 16 games with 14 starts at LG. 3 Selected by the Packers in the second round (No. 44 overall) of the 2019 NFL Draft out of Mississippi State, where he opened games at four different spots on the line (26 at C, five at LT, two at LG, one at RT).

2022 SEASON: Has started all nine games he has appeared in, making five starts at RT and four at LG...Has been inactive for two contests (Week 1, Week 8)...At Minnesota (Sept. 11): Inactive (knee/pec)...Vs. Chicago (Sept. 18): Made his second career start at RT and appeared on all 68 snaps in his first action since Week 11 last season. Helped the Packers rack up 203 yards on 38 carries (5.3 avg.), their first 200-yard rushing game since Dec. 27, 2020, vs. Tennessee (37-234)...At Tampa Bay (Sept. 25): Started at RT and played all 62 snaps, part of a line that allowed only one sack of QB Aaron Rodgers...Vs. New England (Dct. 2): Started at RT and played all 62 snaps, part of a line that allowed only one sack of QB Aaron Rodgers...Vs. New England (Dct. 2): Started at RT and played all 63 snaps, part of a line that allowed only one sack of CD Baron Rodgers...Vs. New England (Dct. 2): Started at RT and played all 63 snaps, part of a line that store (Cot. 16): Started at RT and played all 63 snaps, part of a line that the rotected Rodgers as he threw for 222 yards and two TDs with no INTs...Vs. N.Y. Jets (Oct. 16): Started at RT and played all 73 snaps...At Washington (Oct. 23): Started at LG and played all 54 snaps, part of a line that LG and played all 64 snaps, helping Green Bay post 30-plus points (31), 400-plus total yards (415) and 200-plus rushing yards (207) for the first time since Dec. 27, 2020, vs. Tennessee (Nov. 17): Started at LG and played all 64 snaps, helping Green Bay post 30-plus points (31), 400-plus total yards (415) and 200-plus rushing yards (207) for the first time since Dec. 27, 2020, vs. Tennessee (Nov. 17): Started at LG and played all 64 snaps, become sack on the evening. evenina.

| ELG | TON JENK | (INS' NFL | REG | ULAR-SEASON STATISTICS |
|-------|----------|-----------|-----|------------------------|
| DATE | TEAM | GP | GS | |
| 2019 | Packers | 16 | 14 | |
| 2020 | Packers | 16 | 16 | |
| 2021 | Packers | 8 | 8 | |
| 2022 | Packers | 9 | 9 | |
| NFL T | OTALS | 49 | 47 | |

ELGTON JENKINS' NFL POSTSEASON STATISTICS

| DATE | TEAM | GP | GS |
|-------|---------|----|----|
| 2019 | Packers | 2 | 2 |
| 2020 | Packers | 2 | 2 |
| NFL T | OTALS | 4 | 4 |

2022 GXG REGULAR SEASON (PACKERS)

| DATE | OPPONENT | P/S | | W/L | SCORE |
|--------|---------------|-----|------------------|-----|--------|
| 09/11 | at Vikings | | ON INACTIVE LIST | L | 7-23 |
| 09/18 | Bears | S | | W | 27-10 |
| 09/25 | at Buccaneers | S | | W | 14-12 |
| 10/02 | Patriots | S | | W | 27-24+ |
| 10/09 | Giants | S | | L | 22-27 |
| 10/16 | Jets | S | | L | 10-27 |
| 10/23 | at Commanders | S | | L | 21-23 |
| 10/30 | at Bills | | ON INACTIVE LIST | L | 17-27 |
| 11/06 | at Lions | S | | L | 9-15 |
| 11/13 | Cowboys | S | | W | 31-28+ |
| 11/17 | Titans | S | | L | 17-27 |
| 2022 T | OTALS | 9-9 | | 4-7 | |
| | | | | | |

+ - Overtime



Ht: 5-9 | Wt: 208 | Born: December 2, 1994 | NFL Games Played/Started: 80/68 | Acquired: D5b-17

AT A GLANCE

- Became just the third player in NFL history to post 4,000-plus rushing yards (4,163) and 40-plus rushing TDs (41) with an average of 5.00-plus yards per carry (5.06) in their first five seasons (2017-21), joining RB Jim Brown (1957-61) and FB Jim Tavlor (1958-62)
- Among RBs with 850-plus career carries, ranks No. 4 in league history with an average of 5.12 yards per carry. Is one of only seven players in NFL history to post 40-plus rushing TDs (42) and 15-plus receiving TDs (15) in his first six seasons in the league (Marcus Allen, Roger Craig, Chuck Foreman, Abner Hayes, Alvin Kamara, Thurman Thomas). Was one of only two players in the NFL (Titans, RB Derrick Henry) to post 1,000-plus yards from scrimmage and 10-plus »
- Was one of only worplayers in the write seasons (2019-21).
 Joins Taylor (1960-64) and WR Sterling Sharpe (1992-94) as the only players in team history with 1,000-plus yards from scrimmage and 10-plus scrimmage Tbs in three-plus straight seasons.
 Ranks No. 4 in franchise history in rushing yards (4,941) and rushing TDs (43).
 His 41 career rushing TDs from 2017-21 were the second most in team history by a player in his first five seasons in the NFL transfer
- (Taylor, 52). 33
- Ranked No. 4 in the league in rushing yards with a career-high 1,104 yards and nine TDs on 201 carries (5.49 avg.) in 2020, setting a single-season franchise mark for yards per carry (min. 200 att.) as he surpassed Taylor's mark of 5.42 yards per carry in 1962 (272-1,474).
- Was tied for the NFL lead in rushing TDs (16) in 2019, the second most in team history behind only Taylor (19 in 1962), and was tied for the league lead with 19 total TDs, which tied for the second most in franchise annals behind only RB Ahman Green 33 (20 in 2003).

with six catches for 20 yards (3.3 avg.).

REGULAR-SEASON COMPARISON: RECEIVING/RUSHING - PHILADELPHIA EAGLES

| | | | | RUSHING | | | | | | | | RECEIVING | | | | | | |
|-----|------|------------|-----|---------|-----|------|------|-----|----|-----|------|-----------|----|----|------|-----|--|--|
| DAT | TE | OPP | W/L | GP/GS | NO. | YDS. | AVG. | LG | TD | NO. | YDS. | AVG. | LG | TD | TGTS | YAC | | |
| 9/2 | 6/19 | GB vs. PHI | Ĺ | S | 13 | 21 | 1.6 | 7 | 1 | 6 | 37 | 6.2 | 14 | 0 | 7 | 49 | | |
| 12/ | 6/20 | GB vs. PHI | W | S | 15 | 130 | 8.7 | 77t | 1 | 3 | 18 | 6.0 | 9 | 0 | 3 | 22 | | |
| T01 | TALS | | 1/1 | 2/2 | 28 | 151 | 5.4 | 77t | 2 | 9 | 55 | 6.1 | 14 | 0 | 10 | 71 | | |

AARON JONES' NFL REGULAR-SEASON RUSHING/RECEIVING STATISTICS

| | | | RECEIVING | | | | | | | | | | |
|-------|---------|----|-----------|-----|-------|------|-----|----|-----|-------|------|-----|----|
| DATE | TEAM | GP | GS | NO. | YDS. | AVG. | LG | TD | NO. | YDS. | AVG. | LG | TD |
| 2017 | Packers | 12 | 4 | 81 | 448 | 5.5 | 46t | 4 | 9 | 22 | 2.4 | 9 | 0 |
| 2018 | Packers | 12 | 8 | 133 | 728 | 5.5 | 67 | 8 | 26 | 206 | 7.9 | 24t | 1 |
| 2019 | Packers | 16 | 16 | 236 | 1,084 | 4.6 | 56t | 16 | 49 | 474 | 9.7 | 67t | 3 |
| 2020 | Packers | 14 | 14 | 201 | 1,104 | 5.5 | 77t | 9 | 47 | 355 | 7.6 | 30 | 2 |
| 2021 | Packers | 15 | 15 | 171 | 799 | 4.7 | 57 | 4 | 52 | 391 | 7.5 | 26 | 6 |
| 2022 | Packers | 11 | 11 | 143 | 778 | 5.4 | 36 | 2 | 40 | 248 | 6.2 | 22 | 3 |
| NFL T | DTALS | 80 | 68 | 965 | 4,941 | 5.1 | 77t | 43 | 223 | 1,696 | 7.6 | 67t | 15 |

| AARON JONES' NFL POSTSEASON RUSHING/RECEIVING STATISTICS |
|--|
|--|

| | RUSHING | | | | | | | | | | RECEIVING | | | | | |
|--------|---------|----|----|-----|------|------|----|----|-----|------|-----------|----|----|--|--|--|
| DATE | TEAM | GP | GS | NO. | YDS. | AVG. | LG | TD | NO. | YDS. | AVG. | LG | TD | | | |
| 2019 | Packers | 2 | 2 | 33 | 118 | 3.6 | 23 | 3 | 6 | 31 | 5.2 | 9t | 1 | | | |
| 2020 | Packers | 2 | 2 | 20 | 126 | 6.3 | 60 | 1 | 5 | 21 | 4.2 | 14 | 0 | | | |
| 2021 | Packers | 1 | 1 | 12 | 41 | 3.4 | 14 | 0 | 9 | 129 | 14.3 | 75 | 0 | | | |
| NFL TO | DTALS | 5 | 5 | 65 | 285 | 4.4 | 60 | 4 | 20 | 181 | 9.1 | 75 | 1 | | | |

SINGLE-GAME HIGHS: RUSHING/RECEIVING

| Rush Attempts | 25 at Detroit Lions, Dec 29, 2019 24 vs. Dallas Cowboys, Nov 13, 2022 | Receiving Average | 22.7 at Kansas City Chiefs, Oct 27, 2019 17.0 vs. Pittsburgh Steelers, Oct 03, 2021 |
|-----------------|---|--|--|
| Rushing Yards | 168 vs. Detroit Lions, Sep 20, 2020 154 at Minnesota Vikings, Dec 23, 2019 | Longest Receptions | 1 more at 17.0. 67t at Kansas City Chiefs, Oct 27, 2019 |
| Longest Runs | 77t vs. Philadelphia Eagles, Dec 06, 2020 75t vs. Detroit Lions, Sep 20, 2020 | Receiving TDs | 50 at Kansas City Chiefs, Oct 27, 2019 3 vs. Detroit Lions, Sep 20, 2021 |
| Rushing TDs | 4 at Dallas Cowboys, Oct 06, 2019 3 vs. Carolina Panthers, Nov 10, 2019 | ······································ | 2 at Washington Commanders, Oct 23, 2022 |
| Receptions | 9 at Washington Commanders, Oct 23, 2022 7 at Arizona Cardinals, Oct 28, 2021 | All-Purpose Yards | 236 vs. Detroit Lions, Sep 20, 2020 226 at Kansas City Chiefs, Oct 27, 2019 |
| Receiving Yards | 2 more at 7. 159 at Kansas City Chiefs, Oct 27, 2019 75 at Dallas Cowboys, Oct 06, 2019 | Most TDs | 4 vs. Detroit Lions, Sep 20, 2021 4 at Dallas Cowboys, Oct 06, 2019 |

100-YARD RECEIVING GAMES (1): REGULAR-SEASON

| DATE | TEAM | NO. | YDS. | AVG. | LG | TD |
|----------|--------------|----------------|-------------|------|-----|----|
| 10/27/19 | at Chiefs | 7 | 159 | 22.7 | 67t | 2 |
| 100-YAI | RD RUSHING G | AMES (16): REG | ULAR-SEASON | | | |
| DATE | TEAM | ATT. | YDS. | AVG. | LG | TD |
| 10/08/17 | at Cowboys | 19 | 125 | 6.6 | 22 | 1 |
| 10/22/17 | SAINTS | 17 | 131 | 7.7 | 46t | 1 |
| 11/11/18 | DOLPHINS | 15 | 145 | 9.7 | 67 | 2 |
| 09/15/19 | VIKINGS | 23 | 116 | 5.0 | 15 | 1 |
| 10/06/19 | at Cowboys | 19 | 107 | 5.6 | 18t | 4 |
| 12/08/19 | COMMANDERS | 16 | 134 | 8.4 | 42 | 1 |
| 12/23/19 | at Vikings | 23 | 154 | 6.7 | 56t | 2 |
| 12/29/19 | at Lions | 25 | 100 | 4.0 | 14 | 0 |
| 09/20/20 | LIONS | 18 | 168 | 9.3 | 75t | 2 |
| 12/06/20 | EAGLES | 15 | 130 | 8.7 | 77t | 1 |
| 12/19/20 | PANTHERS | 20 | 145 | 7.3 | 46 | 1 |
| 10/10/21 | at Bengals | 14 | 103 | 7.4 | 57 | 0 |
| 09/18/22 | BEARS | 15 | 132 | 8.8 | 36 | 1 |
| 10/02/22 | PATRIOTS | 16 | 110 | 6.9 | 20 | 0 |
| 10/30/22 | at Bills | 20 | 143 | 7.2 | 32 | 0 |
| 11/13/22 | COWBOYS | 24 | 138 | 5.8 | 30 | 1 |
| 100-YAI | RD RECEIVING | GAMES (1): POS | TSEASON | | | |
| DATE | TEAM | NO. | YDS. | AVG. | LG | TD |
| 01/22/22 | 49ERS | 9 | 129 | 14.3 | 75 | 0 |

| | | | | RU | SHING | | | | REC | EIVING | | |
|-------------|---------------|-------|-----|------|-------|----|----|-----|------|--------|-----|----|
| DATE | OPPONENT | P/S | NO. | YDS. | AVG. | LG | TD | NO. | YDS. | AVG. | LG | TD |
| 09/11 | at Vikings | S | 5 | 49 | 9.8 | 29 | 0 | 3 | 27 | 9.0 | 22 | 0 |
| 09/18 | Bears | S | 15 | 132 | 8.8 | 36 | 1 | 3 | 38 | 12.7 | 15 | 1 |
| 09/25 | at Buccaneers | S | 12 | 36 | 3.0 | 10 | 0 | 3 | 11 | 3.7 | 8 | 0 |
| 10/02 | Patriots | S | 16 | 110 | 6.9 | 20 | 0 | 3 | 5 | 1.7 | 4 | 0 |
| 10/09 | Giants | S | 13 | 63 | 4.8 | 11 | 0 | 2 | 17 | 8.5 | 9 | 0 |
| 10/16 | Jets | S | 9 | 19 | 2.1 | 7 | 0 | 3 | 25 | 8.3 | 14 | 0 |
| 10/23 | at Commanders | S | 8 | 23 | 2.9 | 8 | 0 | 9 | 53 | 5.9 | 21t | 2 |
| 10/30 | at Bills | S | 20 | 143 | 7.2 | 32 | 0 | 4 | 14 | 3.5 | 7 | 0 |
| 11/06 | at Lions | S | 9 | 25 | 2.8 | 9 | 0 | 2 | 20 | 10.0 | 15 | 0 |
| 11/13 | Cowboys | S | 24 | 138 | 5.8 | 30 | 1 | 2 | 18 | 9.0 | 11 | 0 |
| 11/17 | Titans | S | 12 | 40 | 3.3 | 14 | 0 | 6 | 20 | 3.3 | 11 | 0 |
| 2022 TOTALS | | 11-11 | 143 | 778 | 5.4 | 36 | 2 | 40 | 248 | 6.2 | 22 | 3 |



AT A GLANCE

- Signed by Green Bay as an undrafted free agent on May 6, 2022.
 Appeared in 41 games for the Hoosiers and started the final 30 contests, making 24 starts at right tackle and six at left tackle.
 Started all 12 games at RT as a senior in 2021.
 As a junior in 2020, was part of a line that helped the Hoosiers rank No. 1 in the Big Ten in sacks allowed per game (1.25).

2022 SEASON: Has been inactive (healthy scratch) for two games...Was placed on reserve/non-football illness on Oct. 1...Was signed to the active roster from the practice squad on Sept. 13...Vs. Chicago (Sept. 18): Inactive (healthy scratch)...At Tampa Bay (Sept. 25): Inactive (healthy scratch).



Ht: 6-5 | Wt: 227 | Born: December 11, 1995 | NFL Games Played/Started; 51/34 | Acquired: FA-18 (PS-Jax.)

AT A GLANCE

- Was one of only five players in the NFL (WRs A.J. Brown, Mike Evans, Terry McClaurin and DK Metcalf) to post 30-plus catches, 450-plus receiving yards and three-plus receiving TDs and average 12.5-plus yards per catch each of the last three seasons (2019-21).
- Played in 15 games with a career-high 13 starts in 2021 and posted career bests in receptions (40), receiving yards (513) and receiving TDs (eight)

- receiving TDs (eight). Posted all eight of his receiving TDs in Weeks 6-18 last season, tied for No. 5 in the NFL over that span. Registered 34 receptions for 554 yards on third down over the past three seasons, an average of 16.3 yards per catch that ranks No. 6 in the NFL among players with 30-plus third-down catches. Ranked No. 2 on the team in receiving yards in 2019 with 477 yards and three TDs on 35 receptions (13.6 avg.), with all of his catches coming in the final 11 contests. Entered the NFL as an undrated tree agent with the Jacksonville Jaguars in May 2018, spending the first 15 weeks of that season on Jacksonville's practice squad before being signed to Green Bay's active roster on Dec. 18, 2018. Appeared in 48 games with 45 starts at lowa State and finished his career as the school's all-time leader in receptions (241), receiving yards (3,360) and 100-yard receiving games (12).

2022 SEASON: Has started all nine games he has appeared in and ranks No. 3 on the team with 38 catches for a team-high 529 yards (13.9 avg.) and five TDS (tied for team lead)... Has posted a TD reception in five games this season, tied for No. 5 in the NFL... Has picked up first downs on 29 of his 38 receptions, a 76.3 percentage that ranks No. 5 in the NFL... Has been inactive for two games (Week 1, Week 8)... At Minnesota (Sept. 11): Inactive (ankle)... Vs. Chicago (Sept. 18): Started and played 55 snaps, posting two receptions for 13 yards (6.5 avg.), including a 5-yard TD grab with 32 seconds remaining in the second quarter to give Green Bay a 24-7 lead. It marked his fourth straight regular-season game with a TD catch, the longest streak of his career...At Tampa Bay (Sept. 25): Started and played 56 of 62 snaps, posting four receptions for 45 yards (11.3 avg.) and a TD as he extended his streak of consecutive regular-season games with a TD catch to five. Capped off Green Bay's second drive with a 6-yard TD catch on a slant from QB Aaron Rodgers midway through the second quarter... Vs. New England (Oct. 2): Started and played 70 of 73 snaps, leading the team with 116 yards on six grabs (19.3 avg.), the second-best yardage output of his career (146 at New Orleans in 2020). Picked up first downs on five of his six catches, including a 32-yard catch to the New England 40 the third play of the second half on third-and-1..., Vs. N. Y. Giants (Oct. 9): Started and played 59 of 63 snaps, posting four receptions for 55 yards (8.8 avg.), including a 4-yard TD grab late in the first quarter... Vs. N. Y. Jets (Oct. 16): Started and played 71 of 73 snaps, registering four catches for 76 yards (19.0 avg), including a 25-yard TD grab late in the third quarter. He gave him nine TD catches in his last 10 regular-season games... At Washington (Oct. 23): Started and played 32 snaps, but was sidelined with a shoulder injury in the fourth quarter. Posted six receptions for 55 yards (9.2 avg.). ... At Buffaol (Oct. 30): Inactiv 2022 SEASON: Has started all nine games he has appeared in and ranks No. 3 on the team with 38 catches for a team-high 529 yards

REGULAR-SEASON COMPARISON: RECEIVING - PHILADELPHIA EAGLES

| DATE | OPP | | GP/GS | REC | YDS. | AVG. | TD | LG | TGTS | YAC |
|---------|------------|-----|-------|-----|------|------|----|----|------|-----|
| 12/6/20 | GB vs. PHI | Ŵ | S | 3 | 50 | 16.7 | 0 | 31 | 4 | 5 |
| TOTALS | | 1/0 | 1/1 | 3 | 50 | 16.7 | 0 | 31 | 4 | 5 |

ALLEN LAZARD'S NEL REGULAR-SEASON RUSHING/RECEIVING STATISTICS

| | | | | | RECI | EIVING | | | | RUS | HING | | |
|-------|---------|----|----|-----|-------|--------|----|----|-----|------|------|----|----|
| DATE | TEAM | GP | GS | NO. | YDS. | AVG. | LG | TD | NO. | YDS. | AVG. | LG | TD |
| 2018 | Packers | 1 | 0 | 1 | 7 | 7.0 | 7 | 0 | 0 | 0 | 0.0 | 0 | 0 |
| 2019 | Packers | 16 | 3 | 35 | 477 | 13.6 | 43 | 3 | 1 | 21 | 21.0 | 21 | 0 |
| 2020 | Packers | 10 | 9 | 33 | 451 | 13.7 | 72 | 3 | 2 | 17 | 8.5 | 19 | 0 |
| 2021 | Packers | 15 | 13 | 40 | 513 | 12.8 | 42 | 8 | 3 | 32 | 10.7 | 14 | 0 |
| 2022 | Packers | 9 | 9 | 38 | 529 | 13.9 | 47 | 5 | 0 | 0 | 0.0 | 0 | 0 |
| NFL T | OTALS | 51 | 34 | 147 | 1,977 | 13.4 | 72 | 19 | 6 | 70 | 11.7 | 21 | 0 |

ALLEN LAZARD'S NFL POSTSEASON RECEIVING STATISTICS

| | | | | | | RECEIVING | | |
|-------|---------|----|----|-----|------|-----------|-----|----|
| DATE | TEAM | GP | GS | NO. | YDS. | AVG. | LG | TD |
| 2019 | Packers | 2 | 2 | 3 | 36 | 12.0 | 19 | 0 |
| 2020 | | | 1 | 7 | 158 | 22.6 | 58t | 1 |
| 2021 | | | 1 | 1 | 6 | 6.0 | 6 | 0 |
| NFL T | DTALS | 5 | 4 | 11 | 200 | 18.2 | 58t | 1 |

SINGLE-GAME HIGHS: RUSHING/RECEIVING

| Rush Attempts | 1 vs. Cleveland Browns, Dec 25, 2021 1 at Baltimore Ravens, Dec 19, 2021 | Receiving Average | 34.3 at New York Giants, Dec 01, 2019 24.3 at New Orleans Saints, Sep 27, 2020 |
|-----------------|---|--------------------|---|
| | 4 more at 1. | Longest Receptions | 72 at New Orleans Saints, Sep 27, 2020 |
| Rushing Yards | 21 at San Francisco 49ers, Nov 24, 2019 | | 48 at New Orleans Saints, Sep 27, 2020 |
| | 19 at Minnesota Vikings, Sep 13, 2020 | Receiving TDs | 2 at Detroit Lions, Jan 09, 2022 |
| Longest Runs | 21 at San Francisco 49ers, Nov 24, 2019 | | 1 at Detroit Lions, Nov 06, 2022 |
| | 19 at Minnesota Vikings, Sep 13, 2020 | | 16 more at 1. |
| Receptions | 6 at Washington Commanders, Oct 23, 2022 | All-Purpose Yards | 144 at New Orleans Saints, Sep 27, 2020 |
| | 6 vs. New England Patriots, Oct 02, 2022 | | 116 vs. New England Patriots, Oct 02, 2022 |
| | 3 more at 6. | Most TDs | 2 at Detroit Lions, Jan 09, 2022 |
| Receiving Yards | 146 at New Orleans Saints, Sep 27, 2020 | | 1 at Detroit Lions, Nov 06, 2022 |
| | 116 vs. New England Patriots, Oct 02, 2022 | | 16 more at 1. |

100-YARD RECEIVING GAMES (3): REGULAR-SEASON

| DATE | TEAM | NO. | YDS. | AVG. | LG | TD |
|----------|-----------|-----|------|------|----|----|
| 12/01/19 | at Giants | 3 | 103 | 34.3 | 43 | 1 |
| 09/27/20 | at Saints | 6 | 146 | 24.3 | 72 | 1 |
| 10/02/22 | PATRIOTS | 6 | 116 | 19.3 | 32 | 0 |

| | | | | REC | EIVING | | | | RUS | SHING | | |
|--------------|---------------|-----|-----|------|--------|----|---------|---------|------|-------|----|----|
| DATE | OPPONENT | P/S | NO. | YDS. | AVG. | LG | TD | NO. | YDS. | AVG. | LG | TD |
| 09/11 | at Vikings | | | | | ON | INACTI | /E LIST | | | | |
| 09/18 | Bears | S | 2 | 13 | 6.5 | 8 | 1 | 0 | 0 | 0.0 | 0 | 0 |
| 09/25 | at Buccaneers | S | 4 | 45 | 11.3 | 26 | 1 | 0 | 0 | 0.0 | 0 | 0 |
| 10/02 | Patriots | S | 6 | 116 | 19.3 | 32 | 0 | 0 | 0 | 0.0 | 0 | 0 |
| 10/09 | Giants | S | 4 | 35 | 8.8 | 17 | 1 | 0 | 0 | 0.0 | 0 | 0 |
| 10/16 | Jets | S | 4 | 76 | 19.0 | 35 | 1 | 0 | 0 | 0.0 | 0 | 0 |
| 10/23 | at Commanders | S | 6 | 55 | 9.2 | 17 | 0 | 0 | 0 | 0.0 | 0 | 0 |
| 10/30 | at Bills | | | | | ON | INACTIV | /E LIST | | | | |
| 11/06 | at Lions | S | 4 | 87 | 21.8 | 47 | 1 | 0 | 0 | 0.0 | 0 | 0 |
| 11/13 | Cowboys | S | 3 | 45 | 15.0 | 36 | 0 | 0 | 0 | 0.0 | 0 | 0 |
| 11/17 Titans | | S | 5 | 57 | 11.4 | 23 | 0 | 0 | 0 | 0.0 | 0 | 0 |
| 2022 TOTALS | 9-9 | 38 | 529 | 13.9 | 47 | 5 | 0 | 0 | 0.0 | 0 | 0 | |



Ht: 5-10 | Wt: 195 | Born: August 8, 1994 | NFL Games Played/Started: 53/1 | Acquired: FA-22

AT A GLANCE

- » A fourth-year player out of Utah State, was originally signed by the Oakland Raiders as an undrafted free agent in 2018.
 » After spending most of his rookie season on the Raiders' practice squad, he was promoted to the active roster for the final two
- games. » From 2018-21, Leavitt played in 42 games with one start for Oakland/Las Vegas, registering 32 tackles (16 solo), four passes defensed and a fumble recovery on defense while totaling 24 tackles and a fumble recovery on special teams. He also appeared in a postseason contest for the Raiders, recording two tackles (one solo) on defense.
- In 2021, Leavitt made his first career start on defense and led the Raiders with a career-high 12 tackles on special teams.

REGULAR-SEASON COMPARISON: DEFENSIVE - PHILADELPHIA EAGLES

| | | | | 1 | ACKLES | | | | | | | | N | VISC | |
|----------|------------|-----|-------|-----|--------|------|------|------|-----|-----|----|-----|----|------|----|
| DATE | OPP | W/L | GP/GS | TOT | SOLO | ASST | SACK | YDS. | INT | TFL | PD | QBH | TD | FF | FR |
| 10/24/21 | LV vs. PHI | Ŵ | Р | 5 | 3 | 2 | 0.0 | 0.0 | 0 | 0 | 0 | 0 | 0 | 0 | 0 |
| TOTALS | | 1/0 | 1/0 | 5 | 3 | 2 | 0.0 | 0.0 | 0 | 0 | 0 | 0 | 0 | 0 | 0 |

DALLIN LEAVITT'S NFL REGULAR-SEASON DEFENSIVE STATISTICS

| _ | | | | _ | _ | _ | | | | | | | _ | | _ | _ | _ | | | | | | _ | | _ | | _ |
|--------|---------------------|----|----|----|----|----|-----------|-----|-----|-----|-----|----|------|-----|-----|----|----|----|----|-----|----|----|-----------|----|----|-----|----|
| | | | | | | | <i>1/</i> | CKL | ES | | | | TERC | EPI | 101 | S | | | | | | | <u>ST</u> | | | MIS | SC |
| YEAR | TEAM | GP | GS | TK | S | A | TFL | YDS | SK | YDS | QBH | NO | YDS | LG | TD | PD | FF | FR | TD | YDS | ТΚ | S | A | FF | FR | S | Α |
| 2018 | Raiders | 2 | 0 | 0 | 0 | 0 | 0 | 0 | 0.0 | 0.0 | 0 | 0 | 0 | 0 | 0 | 0 | 0 | 0 | 0 | 0 | 1 | 0 | 1 | 0 | 0 | 0 | 0 |
| 2019 | Raiders | 15 | 0 | 2 | 2 | 0 | 0 | 0 | 0.0 | 0.0 | 0 | 0 | 0 | 0 | 0 | 0 | 0 | 0 | 0 | 0 | 8 | 4 | 4 | 0 | 0 | 0 | 0 |
| 2020 | Raiders | 9 | 0 | 7 | 2 | 5 | 0 | 0 | 0.0 | 0.0 | 0 | 0 | 0 | 0 | 0 | 2 | 0 | 0 | 0 | 0 | 3 | 2 | 1 | 0 | 0 | 0 | 0 |
| 2021 | Raiders | 16 | 1 | 23 | 12 | 11 | 0 | 0 | 0.0 | 0.0 | 0 | 0 | 0 | 0 | 0 | 2 | 0 | 1 | 0 | 30 | 12 | 5 | 7 | 0 | 1 | 0 | 0 |
| 2022 | Packers | 11 | 0 | 0 | 0 | 0 | 0 | 0 | 0.0 | 0.0 | 0 | 0 | 0 | 0 | 0 | 0 | 0 | 0 | 0 | 0 | 8 | 5 | 3 | 0 | 0 | 0 | 0 |
| NFL TO | L TOTALS 53 1 32 16 | | | | | 16 | 0 | 0 | 0.0 | 0.0 | 0 | 0 | 0 | 0 | 0 | 4 | 0 | 1 | 0 | 30 | 32 | 16 | 16 | 0 | 1 | 0 | 0 |

DALLIN LEAVITT'S NFL POSTSEASON DEFENSIVE STATISTICS

| | | | | | _ | _ | Т | ACKL | .ES | _ | | IN | ITERC | EPT | 101 | S | _ | _ | _ | _ | _ | _ | S 1 | | _ | MI | SC |
|--------|------------------|---|------|----|---|---|-----|------|-----|-----|-----|----|-------|-----|-----|----|----|----|----|-----|----|---|------------|----|----|----|----|
| YEAR | TEAM | G | ° GS | TK | S | A | TFL | YDS | SK | YDS | QBH | NO | YDS | LG | TD | PD | FF | FR | TD | YDS | TK | S | A | FF | FR | S | Α |
| 2021 | Raiders | | (| 2 | 1 | 1 | 0 | 0 | 0.0 | 0.0 | 0 | 0 | 0 | 0 | 0 | 0 | 0 | 0 | 0 | 0 | 0 | 0 | 0 | 0 | 0 | 0 | 0 |
| NFL TO | L TOTALS 1 0 2 1 | | | | | 1 | 0 | 0 | 0.0 | 0.0 | 0 | 0 | 0 | 0 | 0 | 0 | 0 | 0 | 0 | 0 | 0 | 0 | 0 | 0 | 0 | 0 | 0 |

SINGLE-GAME HIGHS: DEFENSIVE

| SINGLE-GAME | HIGHS - POSTSEASON: DEFENSIVI | Ε |
|-------------------|---|---|
| Fumble Recoveries | 1 vs. Cincinnati Bengals, Nov 21, 2021 | |
| | 2 more at 1. | |
| 1 43363 Deletiseu | 1 at Pittsburgh Steelers, Sep 19, 2021 | |
| Passes Defensed | 1 at Cleveland Browns, Dec 20, 2021 | |
| | 3 vs. Philadelphia Eagles, Oct 24, 2021 | L |
| Solo Tackles | 5 vs. Kansas City Chiefs, Nov 14, 2021 | S |
| | 5 vs. Philadelphia Eagles, Oct 24, 2021 | |
| Total Tackles | 5 vs. Kansas City Chiefs, Nov 14, 2021 | S |

Total Tackles 2 at Cincinnati Bengals, Jan 15, 2022

Solo Tackles

Snecial Teams Tackles

1 at Cincinnati Bengals, Jan 15, 2022

Special Teams Fumble Recoveries 1 at New York Giants, Nov 07, 2021 Longest Opponent's Fumble Return 30 vs. Cincinnati Bengals, Nov 21, 2021

3 vs. Chicago Bears, Sep 18, 2022 3 at Denver Broncos, Oct 17, 2021

| DATE | OPPONENT | P/S | TK S A | SK | YDS | INT | ΡD | FF | FR |
|--------|---------------|------|--------|-----|-----|-----|----|----|----|
| 09/11 | at Vikings | Р | 000 | 0.0 | 0.0 | 0 | 0 | 0 | 0 |
| 09/18 | Bears | Р | 000 | | 0.0 | 0 | 0 | 0 | 0 |
| 09/25 | at Buccaneers | Р | 000 | | 0.0 | 0 | 0 | 0 | 0 |
| 10/02 | Patriots | Р | 000 | 0.0 | 0.0 | 0 | 0 | 0 | 0 |
| 10/09 | Giants | Р | 000 | 0.0 | 0.0 | 0 | 0 | 0 | 0 |
| 10/16 | Jets | Р | 000 | 0.0 | 0.0 | 0 | 0 | 0 | 0 |
| 10/23 | at Commanders | Р | 000 | | 0.0 | 0 | 0 | 0 | 0 |
| 10/30 | at Bills | Р | 000 | | 0.0 | 0 | 0 | 0 | 0 |
| 11/06 | at Lions | Р | 000 | 0.0 | 0.0 | 0 | 0 | 0 | 0 |
| 11/13 | Cowboys | Р | 000 | 0.0 | 0.0 | 0 | 0 | 0 | 0 |
| 11/17 | Titans | Р | 000 | 0.0 | 0.0 | 0 | 0 | 0 | 0 |
| 2022 T | OTALS | 11-0 | 000 | 0.0 | 0.0 | 0 | 0 | 0 | 0 |



Ht: 6-6 | Wt: 267 | Born: May 19, 1984 | NFL Games Played/Started: 245/215 | Acquired: FA-18

AT A GLANCI

- » Is one of only three tight ends in NFL history (Tony Gonzalez, Jason Witten) to start 200-plus regular-season games (215) and post 400-plus receptions (429)
- Has played 17 seasons in the NFL, tied with Gonzalez and Witten for the most in NFL history among tight ends 33
- Has played in 245 career regular-season games, No. 3 among tight ends in league history.
 Has appeared in 15-plus regular-season games in 13 of his 16 seasons in the league. Is one of only four TEs in NFL history to do so in 13-plus seasons (Gonzalez, Witten, Howard Cross).
- do so in 13-plus seasons (Gonzalez, Witten, Howard Cross).
 » Finished his career with the Jacksonville Jaguars (2006-17) ranked No. 3 in team history in receiving yards (4,502), receptions (375) and qames played (170) and No. 2 in receiving TDs (33).
 » Was named to the Pro Bowl in 2010, the first tight end in Jaguars history to be honored, after posting career highs in receptions (58), receiving yards (700) and receiving TDs (3).
 » Ranked No. 1 among NFL tight ends with an average of 16.2 yards per catch in 2009, the top mark by an NFL tight end (min. 32 rec.) since Jaguars TE Ernest Wilford registered a 16.6-yard average in 2005.
 » Helped block for the top four single-season rushing-yardage totals in franchise history (2006-07, 2010, 2017).
 » In 2017, helped the Jaguars lead the league in rushing (141.4 ypg) for the first time in franchise history.
 » Won the Mackey Award in 2005, given to the nation's top tight end, after catching 59 passes for 741 yards (12.6 avg.) and 10 TDs as a sengred #10.1 A let the onthe tight end to the Net of the Net Dertification of the Ne

- TDs as a senior at UCLA. Is the only tight end in school history to be selected in the first round of the NFL Draft.

2022 SEASON: Has started all 11 games and has three receptions for 20 yards (6.7 avg.) and a TD...At Minnesota (Sept. 11): Started and played 23 snaps on offense, helping clear the way for the Packers to rush for 111 yards on just 18 carries (6.2 avg.)...Vs. Chicago (Sept. 18): Started and played 31 snaps, Helped the Packers rack up 203 yards on 38 carries (5.3 avg.), their first 200-yard rushing game since Dec. 27, 2020, vs. Tennessee (37-234)...At Tampa Bay (Sept. 25): Started and played 22 snaps on offense...Vs. New England (Oct. 2): Started and played 31 snaps, helping the offense register 199 rushing yards on 35 carries (5.7 avg.)...Vs. N.Y. Giants (Oct. 9): Started and played 32 snaps, posting a 2-yard TD reception midway through the second quarter, his first receiving TD since Nov. 29, 2020, vs. Chicago...Vs. N.Y. Jets (Oct. 16): Started and played 27 snaps... At Washington (Oct. 23): Started and appeared on 23 plays on offense...At Buffalo (Oct. 30): Started and played 22 snaps, nosting a 19-yard reception...Vs. Dailas (Nov. 13): Started and played 37 snaps, posting one reception for a loss of a yard. Helped clear the way for Green Bay's 207 rushing yards on 39 carries (5.3 avg.)...Vs. Tennessee (Nov. 17): Started and played 16 snaps.

REGULAR-SEASON COMPARISON: RECEIVING - DHILADEL DHIA EAGLES

| DATE | OPP | W/L | GP/GS | REC | YDS. | AVG. | TD | LG | TGTS | YAC |
|---------|-------------|-----|-------|-----|------|------|----|----|------|-----|
| 9/26/10 | JAX vs. PHI | Ĺ | S | 3 | 15 | 5.0 | 0 | 7 | 5 | 2 |
| 9/7/14 | JAX @ PHI | L | S | 6 | 35 | 5.8 | 0 | 11 | 9 | 21 |
| 9/26/19 | GB vs. PHI | L | Р | 2 | 19 | 9.5 | 0 | 10 | 2 | 19 |
| 12/6/20 | GB vs. PHI | W | S | 1 | 36 | 36.0 | 0 | 36 | 1 | 22 |
| TOTALS | | 1/3 | 4/3 | 12 | 105 | 8.8 | 0 | 36 | 17 | 64 |

| MAR | CEDES LI | EWIS' NF | L REG | ULAR-SEASON F | RECEIVING STA | TISTICS | | | | | |
|--------|-----------|----------|-------|---------------|---------------|---------|-----|----|--|--|--|
| | RECEIVING | | | | | | | | | | |
| DATE | TEAM | GP | GS | NO. | YDS. | AVG. | LG | TD | | | |
| 2006 | Jaguars | 15 | 3 | 13 | 126 | 9.7 | 31 | 1 | | | |
| 2007 | Jaguars | 16 | 16 | 37 | 391 | 10.6 | 25 | 2 | | | |
| 2008 | Jaguars | 16 | 16 | 41 | 489 | 11.9 | 30t | 2 | | | |
| 2009 | Jaguars | 15 | 15 | 32 | 518 | 16.2 | 47 | 2 | | | |
| 2010 | Jaguars | 16 | 16 | 58 | 700 | 12.1 | 42t | 10 | | | |
| 2011 | Jaguars | 15 | 15 | 39 | 460 | 11.8 | 62 | 0 | | | |
| 2012 | Jaguars | 16 | 15 | 52 | 540 | 10.4 | 26 | 4 | | | |
| 2013 | Jaguars | 11 | 11 | 25 | 359 | 14.4 | 41 | 4 | | | |
| 2014 | Jaguars | 8 | 8 | 18 | 206 | 11.4 | 63t | 2 | | | |
| 2015 | Jaguars | 16 | 16 | 16 | 226 | 14.1 | 45 | 0 | | | |
| 2016 | Jaguars | 10 | 10 | 20 | 169 | 8.5 | 37 | 1 | | | |
| 2017 | Jaguars | 16 | 16 | 24 | 318 | 13.3 | 37 | 5 | | | |
| 2018 | Packers | 16 | 4 | 3 | 39 | 13.0 | 30 | 0 | | | |
| 2019 | Packers | 16 | 11 | 15 | 156 | 10.4 | 25 | 1 | | | |
| 2020 | Packers | 15 | 15 | 10 | 107 | 10.7 | 36 | 3 | | | |
| 2021 | Packers | 17 | 17 | 23 | 214 | 9.3 | 23 | 0 | | | |
| 2022 | Packers | 11 | 11 | 3 | 20 | 6.7 | 19 | 1 | | | |
| NFL TO | OTALS | 245 | 215 | 429 | 5,038 | 11.7 | 63t | 38 | | | |

| MARCEDES LEWIS' NFL POSTSEASON RECEIVING STATIST | rics |
|--|------|
|--|------|

| DATE | TEAM | GP | GS | NO. | YDS. | AVG. | LG | TD |
|------------|---------|----|----|-----|------|------|----|----|
| 2007 | Jaguars | 2 | 2 | 6 | 90 | 15.0 | 34 | 0 |
| 2017 | Jaguars | 3 | 3 | 4 | 21 | 5.3 | 16 | 1 |
| 2019 | Packers | 2 | 2 | 2 | 14 | 7.0 | 11 | 0 |
| 2020 | Packers | 2 | 2 | 3 | 28 | 9.3 | 14 | 0 |
| 2021 | Packers | 1 | 1 | 1 | 0 | 0.0 | 0 | 0 |
| NFL TOTALS | | 10 | 10 | 16 | 153 | 9.6 | 34 | 1 |

SINGLE-GAME HIGHS: RECEIVING

| Receptions | 7 at Tennessee Titans, Dec 30, 2012 | Longest Receptions | 63t at Washington Redskins, Sep 14, 2014 |
|-------------------|---|--------------------|---|
| | 7 at Cleveland Browns, Nov 20, 2011 | | 62 vs. Tampa Bay Buccaneers, Dec 11, 2011 |
| Receiving Yards | 103 at Tennessee Titans, Dec 30, 2012 | Receiving TDs | 3 vs. Baltimore Ravens, Sep 24, 2017 |
| | 77 vs. Tampa Bay Buccaneers, Dec 11, 2011 | | 2 at Houston Texans, Nov 18, 2012 |
| Receiving Average | 23.3 at Indianapolis Colts, Dec 29, 2013 | | 3 more at 2. |
| | 23.3 vs. Buffalo Bills, Nov 22, 2009 | | |

100-YARD RECEIVING GAMES (1): REGULAR-SEASON

| DATE | TEAM | NO. | YDS. | AVG. | LG | TD |
|----------|-----------|-----|------|------|----|----|
| 12/30/12 | at Titans | 7 | 103 | 14.7 | 25 | 0 |

| | | | RECEIVING | | | | | RUSHING | | | | |
|-------------|---------------|-------|-----------|------|------|----|----|---------|------|------|----|----|
| DATE | OPPONENT | P/S | NO. | YDS. | AVG. | LG | TD | NO. | YDS. | AVG. | LG | TD |
| 09/11 | at Vikings | S | 0 | 0 | 0.0 | 0 | 0 | 0 | 0 | 0.0 | 0 | 0 |
| 09/18 | Bears | S | 0 | 0 | 0.0 | 0 | 0 | 0 | 0 | 0.0 | 0 | 0 |
| 09/25 | at Buccaneers | S | 0 | 0 | 0.0 | 0 | 0 | 0 | 0 | 0.0 | 0 | 0 |
| 10/02 | Patriots | S | 0 | 0 | 0.0 | 0 | 0 | 0 | 0 | 0.0 | 0 | 0 |
| 10/09 | Giants | S | 1 | 2 | 2.0 | 2t | 1 | 0 | 0 | 0.0 | 0 | 0 |
| 10/16 | Jets | S | 0 | 0 | 0.0 | 0 | 0 | 0 | 0 | 0.0 | 0 | 0 |
| 10/23 | at Commanders | S | 0 | 0 | 0.0 | 0 | 0 | 0 | 0 | 0.0 | 0 | 0 |
| 10/30 | at Bills | S | 0 | 0 | 0.0 | 0 | 0 | 0 | 0 | 0.0 | 0 | 0 |
| 11/06 | at Lions | S | 1 | 19 | 19.0 | 19 | 0 | 0 | 0 | 0.0 | 0 | 0 |
| 11/13 | Cowboys | S | 1 | -1 | -1.0 | -1 | 0 | 0 | 0 | 0.0 | 0 | 0 |
| 11/17 | Titans | S | 0 | 0 | 0.0 | 0 | 0 | 0 | 0 | 0.0 | 0 | 0 |
| 2022 TOTALS | | 11-11 | 3 | 20 | 6.7 | 19 | 1 | 0 | 0 | 0.0 | 0 | 0 |



Ht: 6-4 | Wt: 219 | Born: November 2, 1998 | NFL Games Played/Started: 8/1 | Acquired: D1-20

AT A GLANCE

- » Played in six games with one start last season, completing 36 of 62 passes (58.1 pct.) for 411 yards with two TDs and three INTs (68.7 rating)
- Was inactive (third QB) for all 16 games and both postseason contests as a rookie in 2020 33
- Was inactive (linid us) for an is games and boin posseason contexts as a rooke in 2020.
 Became just the fifth Utah State player in school history to be selected in the first round of the NFL draft, joining Bill Munson (L.A. Rams, 1964, No. 7 overall) as the only QBs in school history to be picked in the first round.
 Finished his career at Utah State ranked No. 2 in school history to be picked in the first round.
 Finished his career at Utah State ranked No. 2 in school history in passing yards (8,600), completions (689) and attempts (1,125), tied for No. 2 in TD passes (60), and No. 3 in completion percentage (61.2) despite playing just three seasons.
 Earned honorable mention All-Mountain West recognition as a junior in 2019 after setting a single-season school record with 293 completions and posting 3,402 passing yards, the second most in a season in school history.
 As a sophemore in 2018, set Utah State single-season records for TD passes (32), passing yards (3,567) and 300-yard

- passing games (seven).

2022 SEASON: Has appeared in two games and has completed 6 of 9 passes for 73 yards for a 91.4 rating...Has dressed but did not see any action in the other nine contests...At Minnesota (Sept. 11): Took over at QB for the final series with the Packers trailing, 23-7, and connected on 4 of 5 passes (80.0 pct.) for 65 yards (118.8 rating)...Vs. Chicago (Sept. 18): Served as the No. 2 QB, but did not see any action...Vs. New England (Oct. 2): Served as the No. 2 QB, but did not see any action...Vs. New England (Oct. 2): Served as the No. 2 QB, but did not see any action...Vs. New England (Oct. 2): Served as the No. 2 QB, but did not see any action...Vs. New England (Oct. 2): Served as the No. 2 QB, but did not see any action...Vs. New England (Oct. 2): Served as the No. 2 QB, but did not see any action...Vs. New England (Oct. 3): Served as the No. 2 QB, but did not see any action...Vs. New England (Oct. 3): Served as the No. 2 QB, but did not see any action...Vs. New England (Oct. 3): Served as the No. 2 QB, but did not see any action...At Detroit (Nov. 6): Served as the No. 2 QB, but did not see any action....At Butfalo (Oct. 3): Was the No. 2 QB, but did not see any action....At Butfalo (Nov. 13): Was the

JORDAN LOVE'S NFL REGULAR-SEASON PASSING/RUSHING STATISTICS

| | | | | | | | | PASS | ING | | | | | | | RUS | SHING | | |
|-------|---------|----|----|------|------|------|-----|------|-----|------|-----|----|-----|------|-----|------|-------|----|----|
| DATE | TEAM | GP | GS | ATT. | CMP. | PCT. | YDS | AVG. | TD | INT. | LG | SK | LST | RATE | NO. | YDS. | AVG. | LG | TD |
| 2021 | Packers | 6 | 1 | 62 | 36 | 58.1 | 411 | 6.6 | 2 | 3 | 62t | 3 | 23 | 68.7 | 12 | 27 | 2.3 | 10 | 0 |
| 2022 | Packers | 2 | 0 | 9 | 6 | 66.7 | 73 | 8.1 | 0 | 0 | 25 | 0 | 0 | 91.4 | 0 | 0 | 0.0 | 0 | 0 |
| TOTAL | S | 8 | 1 | 71 | 42 | 59.2 | 484 | 6.8 | 2 | 3 | 62t | 3 | 23 | 71.6 | 12 | 27 | 2.3 | 10 | 0 |

58.8 at Detroit Lions, Jan 09, 2022 55.9 at Kansas City Chiefs, Nov 07, 2021 118.8 at Minnesota Vikings, Sep 11, 2022 102.1 at New Orleans Saints, Sep 12, 2021 5 at Kansas City Chiefs, Nov 07, 2021 3 vs. Detroit Lions, Sep 20, 2021 23 at Kansas City Chiefs, Nov 07, 2021 9 vs. Minnesota Vikings, Jan 02, 2022 10 vs. Minnesota Vikings, Jan 02, 2022 8 at Kansas City Chiefs, Nov 07, 2021

SINGLE-GAME HIGHS: QUARTERBACK

| Pass Attempts | 34 at Kansas City Chiefs, Nov 07, 2021 | Completion Percentage | |
|------------------|---|-----------------------|--|
| | 17 at Detroit Lions, Jan 09, 2022 | | |
| Pass Completions | 19 at Kansas City Chiefs, Nov 07, 2021 | Passer Rating | |
| | 10 at Detroit Lions, Jan 09, 2022 | | |
| Yards Passing | 190 at Kansas City Chiefs, Nov 07, 2021 | Rush Attempts | |
| | 134 at Detroit Lions, Jan 09, 2022 | | |
| TD Passes | 1 at Detroit Lions, Jan 09, 2022 | Rushing Yards | |
| | 1 at Kansas City Chiefs, Nov 07, 2021 | | |
| Long Passes | 62t at Detroit Lions, Jan 09, 2022 | Longest Runs | |
| | 35 at Kansas City Chiefs, Nov 07, 2021 | | |
| | 1 more at 35. | | |

| | | | | | | | PA | SSING | | | | | | | RUSHII | NG | |
|--------|---------------|-----|-----|-----|-----|------|------|--------|-------|-------|-------|-------|-------|-----|--------|----|----|
| DATE | OPPONENT | P/S | ATT | CMP | YDS | PCT | Y/A | Y/C | TD | INT | LG | SK/YD | RATE | ATT | YDS | LG | TD |
| 09/11 | at Vikings | Р | 5 | 4 | 65 | 80.0 | 13.0 | 16.3 | 0 | 0 | 25 | 0/0 | 118.8 | 0 | 0 | 0 | 0 |
| 09/18 | Bears | | | | | | D | ID NOT | T PLA | Y (NO | N-IN. | JURY) | | | | | |
| 09/25 | at Buccaneers | | | | | | D | ID NOT | T PLA | Y (NO | N-IN. | JURY) | | | | | |
| 10/02 | Patriots | | | | | | D | ID NOT | T PLA | Y (NO | N-IN. | JURY) | | | | | |
| 10/09 | Giants | | | | | | D | ID NOT | I PLA | Y (NO | N-IN. | JURY) | | | | | |
| 10/16 | Jets | Р | 4 | 2 | 8 | 50.0 | 2.0 | 4.0 | 0 | 0 | 8 | 0/0 | 56.2 | 0 | 0 | 0 | 0 |
| 10/23 | at Commanders | | | | | | D | ID NOT | I PLA | Y (NO | N-IN. | JURY) | | | | | |
| 10/30 | at Bills | | | | | | D | ID NOT | T PLA | Y (NO | N-IN. | JURY) | | | | | |
| 11/06 | at Lions | | | | | | C | ID NOT | T PLA | Y (NO | N-IN. | JURY) | | | | | |
| 11/13 | Cowboys | | | | | | D | ID NOT | I PLA | Y (NO | N-IN. | JURY) | | | | | |
| 11/17 | Titans | | | | | | D | ID NOT | T PLA | Y (NO | N-IN. | JURY) | | | | | |
| 2022 T | OTALS | 2-0 | 9 | 6 | 73 | 66.7 | 8.1 | 12.2 | 0 | 0 | 25 | 0/0 | 91.4 | 0 | 0 | 0 | 0 |



 \smile

Ht: 6-6 | Wt: 296 | Born: June 9, 1994 | NFL Games Played/Started: 107/79 | Acquired: D4b-16

AT A GLANCE

- ³⁹ Has only missed one game (Week 12 of 2016) in his first six seasons. Ranks No. 2 on the Packers in regular-season games played (96) and No. 6 in starts (68) from 2016-21. Joins K Mason Crosby as the only Packers to play in all 81 regular-season games since 2017.
- ³⁹ His 96 games played were tied for No. 2 in the NFL among defensive linemen from 2016-21, trailing only Ndamukong Suh (97).
- » Waś No. 2 among Packers defensive linemen in sacks (15) from 2016-21.
- » Set or tied career highs in sacks (five), QB hits (nine) and passes defensed (four) in 2021.
- Has appeared in eight postseason contests with five starts,
 - recording 18 tackles (seven solo).

2022 SEASON: Has started all 11 games and is No. 2 on the defensive line with 38 tackles (20 solo)...Has added a half-sack, a tackle for a loss, a pass defensed and four QB hits...At Minnesola (Sept. 11): Started and played 38 snaps, finishing with three tackles (two solo) and two QB hits...Vs. Chicago (Sept. 18): Started and played 25 snaps, recording five tackles (four solo)...At Tampa Bay (Sept. 25): Started and played 33 defensive snaps, recording three tackles (no solo). Tackled RB Leonard Fournette for no gain late in the first quarter on a drive that resulted in a Tampa Bay punt...Vs. New England (Oct. 2): Started and played 40 defensive snaps, registering three tackles (two solo). Also appeared on nine special teams snaps... N.Y. Jets (Oct. 16): Started and played 22 defensive snaps, registering three tackles (two solo). Also appeared on nine special teams snaps... N.Y. Jets (Oct. 16): Started and played 22 defensive snaps, recording two tackles (both solo) and a pass defensed. Also appeared on nine special teams snaps... At Washington (Oct. 23): Started and played 23 defensive snaps, recording two tackles (one solo). Also appeared on nine special teams...At Buflalo (Oct. 30): Started and played 32 defensive snaps, recording two tackles (one solo). Also appeared on nine special teams...At Buflalo (Oct. 30): Started and played 32 defensive snaps, recording three tackles (two solo). Also appeared on snaps, recording three tackles (two solo). Also appeared on snaps, recording three tackles (two solo). Started and played 33 defensive snaps, recording three tackles (two solo). Also appeared on nine special teams...At Buflalo (Oct. 30): Started and played 37 defensive snaps, recording three tackles (two solo). Also appeared on six special teams....S. Tennessee (Nov. 11): Started and played 39 defensive snaps, recording three tackles (two solo). Also appeared on six special teams....S. Tennessee (Nov. 11): Started and played 50 defensive snaps, recording tour tackles (two solo). Also appeared on six special te

REGULAR-SEASON COMPARISON: DEFENSIVE - PHILADELPHIA EAGLES

| | | | | 1 | ACKLES | | | | | | | | N | AISC | |
|---------|------------|-----|-------|-----|--------|------|------|------|-----|-----|----|-----|----|------|----|
| DATE | OPP | W/L | GP/GS | TOT | SOLO | ASST | SACK | YDS. | INT | TFL | PD | QBH | TD | FF | FR |
| 9/26/19 | GB vs. PHI | Ĺ | S | 3 | 3 | 0 | 0.0 | 0.0 | 0 | 0 | 0 | 2 | 0 | 0 | 0 |
| 12/6/20 | GB vs. PHI | W | S | 6 | 2 | 4 | 1.0 | 0.0 | 0 | 0 | 0 | 2 | 0 | 0 | 0 |
| TOTALS | | 1/1 | 2/2 | 9 | 5 | 4 | 1.0 | 0.0 | 0 | 0 | 0 | 4 | 0 | 0 | 0 |

DEAN LOWRY'S NFL REGULAR-SEASON DEFENSIVE STATISTICS

| | | | | | | | TA | CKLE | S | | | IN | TERC | EPT | 101 | VS | | | | | | S | Г | | MIS | SC |
|--------|---------|-----|----|-----|-----|-----|-----|------|------|-------|-----|----|------|-----|-----|-----------|----|----|----|-----|----|-----|----|----|-----|----|
| YEAR | TEAM | GP | GS | TK | S | Α | TFL | YDS | SK | YDS | QBH | NO | YDS | LG | TD | PD | FF | FR | TD | YDS | TK | S A | FF | FR | S | Α |
| 2016 | Packers | 15 | 0 | 14 | 8 | 6 | 3 | 20 | 2.0 | 19.0 | 2 | 0 | 0 | 0 | 0 | 1 | 0 | 0 | 0 | 0 | 0 | 00 | 0 | 0 | 0 | 0 |
| 2017 | Packers | 16 | 11 | 34 | 22 | 12 | 5 | 28 | 2.0 | 21.0 | 5 | 0 | 0 | 0 | 0 | 2 | 0 | 1 | 1 | 62 | 0 | 00 | 0 | 0 | 0 | 0 |
| 2018 | Packers | 16 | 8 | 57 | 39 | 18 | 6 | 27 | 3.0 | 23.0 | 4 | 0 | 0 | 0 | 0 | 4 | 1 | 1 | 0 | 0 | 0 | 00 | 0 | 0 | 0 | 0 |
| 2019 | Packers | 16 | 16 | 62 | 33 | 29 | 5 | 2 | 0.0 | 0.0 | 9 | 1 | 7 | 7 | 0 | 2 | 0 | 1 | 0 | 0 | 0 | 00 | 0 | 0 | 0 | 0 |
| 2020 | Packers | 16 | 16 | 36 | 14 | 22 | 2 | 19 | 3.0 | 19.0 | 4 | 0 | 0 | 0 | 0 | 2 | 0 | 0 | 0 | 0 | 0 | 00 | 0 | 0 | 0 | 0 |
| 2021 | Packers | 17 | 17 | 42 | 24 | 18 | 5 | 40 | 5.0 | 42.0 | 9 | 0 | 0 | 0 | 0 | 4 | 0 | 1 | 0 | 0 | 0 | 00 | 0 | 0 | 0 | 0 |
| 2022 | Packers | 11 | 11 | 38 | 20 | 18 | 1 | 2 | 0.5 | 3.0 | 4 | 0 | 0 | 0 | 0 | 1 | 0 | 0 | 0 | 0 | 0 | 00 | 0 | 0 | 0 | 0 |
| NFL TO | DTALS | 107 | 79 | 283 | 160 | 123 | 27 | 138 | 15.5 | 127.0 | 37 | 1 | 7 | 7 | 0 | 16 | 1 | 4 | 1 | 62 | 0 | 0 0 | 0 | 0 | 0 | 0 |

DEAN LOWRY'S NFL POSTSEASON DEFENSIVE STATISTICS

| | | | | | | | T | ACKL | ES | | | IN | TERC | EPT | 101 | IS | | | | | | | \$ 1 | | | MI | SC |
|--------|---------|----|----|----|---|----|-----|------|-----|-----|-----|----|------|-----|-----|----|----|----|----|-----|----|---|-------------|----|----|----|----|
| YEAR | TEAM | GP | GS | ΤK | S | A | TFL | YDS | SK | YDS | QBH | NO | YDS | LG | TD | PD | FF | FR | TD | YDS | TK | S | Α | FF | FR | S | A |
| 2016 | Packers | 3 | 0 | 2 | 1 | 1 | 0 | 0 | 0.0 | 0.0 | 0 | 0 | 0 | 0 | 0 | 0 | 0 | 0 | 0 | 0 | 0 | 0 | 0 | 0 | 0 | 0 | 0 |
| 2019 | Packers | 2 | 2 | 5 | 2 | 3 | 0 | 0 | 0.0 | 0.0 | 0 | 0 | 0 | 0 | 0 | 0 | 0 | 0 | 0 | 0 | 0 | 0 | 0 | 0 | 0 | 0 | 0 |
| 2020 | Packers | 2 | 2 | 7 | 3 | 4 | 0 | 0 | 0.0 | 0.0 | 0 | 0 | 0 | 0 | 0 | 0 | 0 | 0 | 0 | 0 | 0 | 0 | 0 | 0 | 0 | 0 | 0 |
| 2021 | Packers | 1 | 1 | 4 | 1 | 3 | 0 | 0 | 0.0 | 0.0 | 0 | 0 | 0 | 0 | 0 | 1 | 0 | 0 | 0 | 0 | 0 | 0 | 0 | 0 | 0 | 0 | 0 |
| NFL TO | OTALS | 8 | 5 | 18 | 7 | 11 | 0 | 0 | 0.0 | 0.0 | 0 | 0 | 0 | 0 | 0 | 1 | 0 | 0 | 0 | 0 | 0 | 0 | 0 | 0 | 0 | 0 | 0 |

SINGLE-GAME HIGHS: DEFENSIVE

| Total Tackles | 9 vs. Denver Broncos, Sep 22, 2019 |
|-----------------|--|
| | 7 at Minnesota Vikings, Dec 23, 2019 |
| Solo Tackles | 6 vs. Miami Dolphins, Nov 11, 2018 |
| | 5 vs. Denver Broncos, Sep 22, 2019 |
| Sacks | 1.0 at Detroit Lions, Jan 09, 2022 |
| | 1.0 vs. Cleveland Browns, Dec 25, 2021 |
| | 11 more at 1.0. |
| Passes Defensed | 2 at Cincinnati Bengals, Oct 10, 2021 |
| | 2 vs. Detroit Lions, Dec 30, 2018 |
| Forced Fumbles | 1 at Chicago Bears, Dec 16, 2018 |

Fumble Recoveries 1 vs. Washington Football Team, Oct 24, 2021 1 vs. Minnesota Vikings, Sep 15, 2019 Tackles For Loss 3 vs. Denver Broncos, Sep 22, 2019 2 at Detroit Lions, Jan 09, 2022 Interceptions 1 vs. Chicago Bears, Dec 15, 2019 Interception Return Yards 7 vs. Chicago Bears, Dec 15, 2019

| DATE | UPPUNENI | P/3 | IN | 3 | A SV | 102 | | PD | ГΓ | гn |
|--------|---------------|-------|----|----|-------|-----|---|----|----|----|
| 09/11 | at Vikings | S | 3 | 2 | 1 0.0 | 0.0 | 0 | 0 | 0 | 0 |
| 09/18 | Bears | S | 5 | 4 | 1 0.0 | 0.0 | 0 | 0 | 0 | 0 |
| 09/25 | at Buccaneers | S | 3 | 1 | 2 0.0 | 0.0 | 0 | 0 | 0 | 0 |
| 10/02 | Patriots | S | 5 | 2 | 3 0.5 | 3.0 | 0 | 0 | 0 | 0 |
| 10/09 | Giants | S | 3 | 2 | 1 0.0 | 0.0 | 0 | 0 | 0 | 0 |
| 10/16 | Jets | S | 2 | 2 | 0 0.0 | 0.0 | 0 | 1 | 0 | 0 |
| 10/23 | at Commanders | S | 4 | 1 | 3 0.0 | 0.0 | 0 | 0 | 0 | 0 |
| 10/30 | at Bills | S | 2 | 1 | 1 0.0 | 0.0 | 0 | 0 | 0 | 0 |
| 11/06 | at Lions | S | 3 | 2 | 1 0.0 | 0.0 | 0 | 0 | 0 | 0 |
| 11/13 | Cowboys | S | 4 | 1 | 3 0.0 | 0.0 | 0 | 0 | 0 | 0 |
| 11/17 | Titans | S | 4 | 2 | 2 0.0 | 0.0 | 0 | 0 | 0 | 0 |
| 2022 T | OTALS | 11-11 | 38 | 20 | 180.5 | 3.0 | 0 | 1 | 0 | 0 |
| | | | | | | | | | | |



- Played in 13 games as a rookie and registered two tackles on special teams while also appearing in the postseason contest, where he recorded a special teams tackle.
- Earned second-team All-Atlantic Coast Conference honors in 2020 after ranking No. 5 in the nation and No. 2 in the ACC with a career-best 107 tackles (54 solo).
- » According to Stathead.com, was one of three players in the FBS to post at least 100 tackles (107), three sacks (three) and six tackles for a loss (61/2) in 2020.
- A two-way performer at linebacker and running back who played for his dad, head coach Stevenson McDuffie, at Bennett High School in Buffalo, N.Y. Was a three-time captain and finished with school records for single-season tackles (161), single-game tackles (29), career touchdowns (70) and career rushing yards (5,529).

2022 SEASON: Has played in all 11 games with one start, recording 22 tackles (14 solo) on defense...Is tied for No. 1 on the team with eight tackles on special teams...At Minnesota (Sept. 11): Appeared on six snaps on defense, posting a solo tackle, and 16 snaps on special teams...Vs. Chicago (Sept. 18): Played 15 special teams snaps and registered a tackle...At Tampa By (Sept. 25): Appeared on 20 special teams snaps and logged a tackle...Vs. New England (Oct. 2): Played 21 special teams snaps and recorded one tackle...At Manits (Oct. 9): Appeared on 17 special teams snaps. Recovered a fumble by WR Amari Rodgers on a first-quarter punt return to maintain possession for Green Bay...Vs. N.Y. Jets (Oct. 16): Played 20 special teams snaps and recorded a tackle...At Washington (Oct. 23): Appeared on 19 special teams snaps and recorded a tackle...At Butalo (Oct. 32): Appeared on 19 special teams snaps and recorded a tackle...At Washington (Oct. 23): Appeared on 19 special teams snaps and recorded a tackle...At Butalo (Oct. 32): Appeared on 19 special teams snaps and recorded a tackle...At Butalo (Oct. 32): Appeared on 19 special teams snaps and recorded a tackle...At Butalo (Oct. 32): Appeared on 40 of 59 snaps on defense in place of LB Cuay Walker, who was ejected (unsportsmanike conduct) late in the second quarter. Appeared on 40 of 59 snaps on defense and recorded four tackles (three solo). Also played 15 snaps on special teams and made a tackle...At Detroit (Nov. 6): Made his first NFL start, opening in place of an injured De'Vondre Campbell (knee) and appearing on 15 snaps. Postef four tackles (two solo) and added a tackle on special teams...Vs. Dallas (Nov. 13): Appeared on 68 defensive snaps and led the team with a career-high 12 tackles (seven solo). Also appeared on four special teams snaps and posted a tackle....Vs. Tennessee (Nov. 17): Appeared on eight snaps on defense and recorded a solo tackle. Also played 16 snaps on special teams and posted a tackle...

ISAIAH MCDUFFIE'S NFL REGULAR-SEASON DEFENSIVE STATISTICS

| | | | | | | | T/ | ACKL | ES | | | IN | TERC | EPT | ION | S | | | | | | | ST | | | MI | SC |
|-------|---------|----|------|----|----|---|-----|------|-----|-----|-----|----|------|-----|-----|----|----|----|----|-----|----|---|----|----|----|----|----|
| YEAR | TEAM | GP | GS 1 | ГК | S | A | TFL | YDS | SK | YDS | QBH | NO | YDS | LG | TD | PD | FF | FR | TD | YDS | TK | S | Α | FF | FR | S | Α |
| 2021 | Packers | 13 | 0 | 0 | 0 | 0 | 0 | 0 | 0.0 | 0.0 | 0 | 0 | 0 | 0 | 0 | 0 | 0 | 0 | 0 | 0 | 2 | 0 | 2 | 0 | 0 | 0 | 0 |
| 2022 | Packers | 11 | 1 | 22 | 14 | 8 | 0 | 0 | 0.0 | 0.0 | 0 | 0 | 0 | 0 | 0 | 0 | 0 | 0 | 0 | 0 | 8 | 5 | 3 | 0 | 1 | 0 | 0 |
| NFL T | DTALS | 24 | 1 | 22 | 14 | 8 | 0 | 0 | 0.0 | 0.0 | 0 | 0 | 0 | 0 | 0 | 0 | 0 | 0 | 0 | 0 | 10 | 5 | 5 | 0 | 1 | 0 | 0 |

ISAIAH MCDUFFIE'S NFL POSTSEASON DEFENSIVE STATISTICS

| | | | | | | | FACKL | .ES | | | IN | ITERC | EPT | ION | S | | | | | | | S 1 | | | MI | SC |
|-------|---------|----|----|----|-----|-----|-------|-----|-----|-----|----|-------|-----|-----|----|----|----|----|-----|----|---|------------|----|----|----|----|
| YEAR | TEAM | GP | GS | ΤK | S | TFL | YDS | SK | YDS | QBH | NO | YDS | LG | TD | PD | FF | FR | TD | YDS | TK | S | Α | FF | FR | S | Α |
| 2021 | Packers | 1 | 0 | 0 | 0 0 |) (| 0 | 0.0 | 0.0 | 0 | 0 | 0 | 0 | 0 | 0 | 0 | 0 | 0 | 0 | 1 | 1 | 0 | 0 | 0 | 0 | 0 |
| NFL T | DTALS | 1 | 0 | 0 | 0 (|) (| 0 | 0.0 | 0.0 | 0 | 0 | 0 | 0 | 0 | 0 | 0 | 0 | 0 | 0 | 1 | 1 | 0 | 0 | 0 | 0 | 0 |

SINGLE-GAME HIGHS: DEFENSIVE

| Total Tackles | 12 vs. Dallas Cowboys, Nov 13, 2022 4 at Detroit Lions, Nov 06, 2022 |
|---------------|--|
| Solo Tackles | 1 more at 4. 7 vs. Dallas Cowboys, Nov 13, 2022 3 at Buffalo Bills, Oct 30, 2022 |

2022 GXG REGULAR SEASON (PACKERS)

| DATE | OPPONENT | P/S | TK | SI | à sk | YDS | INT | PD | FF | FR |
|--------|---------------|------|----|------|-------|-----|-----|----|----|----|
| 09/11 | at Vikings | Р | 1 | 1 (| 0.0 0 | 0.0 | 0 | 0 | 0 | 0 |
| 09/18 | Bears | Р | 0 | 0 (| 0.0 0 | 0.0 | 0 | 0 | 0 | 0 |
| 09/25 | at Buccaneers | Р | 0 | 0 (| 0.0 0 | 0.0 | 0 | 0 | 0 | 0 |
| 10/02 | Patriots | Р | 0 | 0 (| 0.0 0 | 0.0 | 0 | 0 | 0 | 0 |
| 10/09 | Giants | Р | 0 | 0 (| 0.0 0 | 0.0 | 0 | 0 | 0 | 0 |
| 10/16 | Jets | Р | 0 | 0 (| 0.0 0 | 0.0 | 0 | 0 | 0 | 0 |
| 10/23 | at Commanders | Р | 0 | 0 (| 0.0 0 | 0.0 | 0 | 0 | 0 | 0 |
| 10/30 | at Bills | Р | 4 | 3 . | 1 0.0 | 0.0 | 0 | 0 | 0 | 0 |
| 11/06 | at Lions | S | 4 | 22 | 2 0.0 | 0.0 | 0 | 0 | 0 | 0 |
| 11/13 | Cowboys | Р | 12 | 7 ! | 5 0.0 | 0.0 | 0 | 0 | 0 | 0 |
| 11/17 | Titans | Р | 1 | 1 (| 0.0 0 | 0.0 | 0 | 0 | 0 | 0 |
| 2022 T | OTALS | 11-1 | 22 | 14 8 | B 0.0 | 0.0 | 0 | 0 | 0 | 0 |

Special Teams Tackles

2 vs. Los Angeles Rams, Nov 28, 2021 1 vs. Tennessee Titans, Nov 17, 2022 ...7 more at 1.



Ht: 6-5 | Wt: 310 | Born: July 16, 1998 | NFL Games Played/Started: 17/17 | Acquired: D2-21

AT A GLANCE

- Started at center in all six games he appeared in as a rookie last season, missing 10 contests due to a knee injury and one due to a finger injury
- 33 Joined Corey Linsley (2014) as the only rookies to start at center for the Packers in the season opener since the 1970 AFL-NFL meraer
- Played in 31 games in three years (2018-20) at Ohio State and started his final 21 contests at center for the Buckeyes 33
- Was a part of teams that only lost one game each season he played, won three Big Ten titles with an overall record of 23-1, appeared in back-to-back College Football Playoffs for the first time in school history (2019-20), finished in the top three in the final poll by The Associated Press all three years and won a Rose Bowl (2018) and Sugar Bowl (2020). In 2020, was a team captain, was named second-team All-American by Sporting News and first-team All-Big Ten by the coaches, and was a Rimington Trophy finalist, an award given to the nation's best center. Part of a 2019 line that blocked for RB J.K. Dobbins, who set a single-season school record for rushing yards (2,049), and QB Justin Fields, who was a Heisman Trophy finalist after finishing No. 3 in the nation with 51 total TDs.

2022 SEASON: Has started all 11 games at C...At Minnesota (Sept. 11): Started at C and played all 61 snaps, helping the Packers rack up 111 rushing yards on just 18 carries (6.2 arg.)...Vs. Chicago (Sept. 18): Started at C and played all 68 snaps as part of a line that cleared the way for Green Bay to rack up 203 yards on 38 carries (5.3 avg.), its first 200-yard rushing game since Dec. 27, 2020, vs. Tennessee (37-234)...At Tampa Bay (Sept. 25): Started at C and played 59 of 62 snaps, leaving the game during the final series (cramps). Was part of a line that allowed only one sack of 0B Aaron Rodgers...Vs. New England (Oct. 2): Started at C and played all 37 snaps as the line helped the oftenes rack up a season-high 443 yards and allowed only one sack of Rodgers for the second straight game...Vs. N.Y. Giants (Oct. 9): Started at C and played all 63 snaps, part of a line that protected Rodgers as he threw for 222 yards and two TDs with no INTs...Vs. N.Y. Jets (Oct. 16): Started at C and played all 73 snaps. at N 4washington (Oct. 23): Started at C and played all 64 snaps, part of a line that did not allow a sack on the afternoon...At Washington (Oct. 24): Started at C and played all 64 snaps, part of a line that did not allow a sack on the afternoon...At Washington (Oct. 24): Started at C and played all 64 snaps, part of a line that did not allow as ask on the afternoon...At Washington (Oct. 24): Started at C and played all 64 snaps, part of a line that did not allow as ask on the afternoon...At Washington (Oct. 24): Started at C and played all 64 snaps, beak or beak played and beak played all 64 snaps or beak played and beak played and beak played and beak played all 64 snaps or beak played and beak played all 64 snaps or beak played and beak played and beak played and beak played and beak played and beak played and beak played and beak played and beak played and beak played and beak played and beak played and beak played and beak played and beak played and beak played and beak played and beak played and beak pl played all 65 snaps as the Packers racio on high 200 syards rushing on 31 carries (6.7 aug.)...Al Detroit (Nov. 6): Started and played all 65 snaps as the Packers racio on high 200 syards rushing on 31 carries (6.7 aug.)...Al Detroit (Nov. 6): Started and played all 74 snaps...Vs. Dallas (Nov. 13): Started at C and played all 64 snaps, helping Green Bay post 30-plus points (31), 400-plus total yards (415) and 200-plus rushing yards (207) for the first time since Dec. 27, 2020, vs. Tennessee...Vs. Tennessee (Nov. 17): Started at C and played all 61 snaps as the line allowed just one sack on the evening.

| JOSH | I MYERS | NFL REG | GULAF | R-SEASON STATISTICS |
|-------|---------|---------|-------|---------------------|
| DATE | TEAM | GP | GS | |
| 2021 | Packers | 6 | 6 | |
| 2022 | Packers | 11 | 11 | |
| NFL T | DTALS | 17 | 17 | |

JOSH MYERS' NFL POSTSEASON STATISTICS

| DATE | TEAM | GP | GS |
|--------|---------|----|----|
| 2021 | Packers | 1 | 1 |
| NFL TO | OTALS | 1 | 1 |

2022 GXG REGULAR SEASON (PACKERS)

| DAIE | OPPONENT | P/S | W/L | SCORE |
|-----------|---------------|-------|-----|--------|
| 09/11 | at Vikings | S | L | 7-23 |
| 09/18 | Bears | S | w | 27-10 |
| 09/25 | at Buccaneers | S | w | 14-12 |
| 10/02 | Patriots | S | W | 27-24+ |
| 10/09 | Giants | S | L | 22-27 |
| 10/16 | Jets | S | L | 10-27 |
| 10/23 | at Commanders | ŝ | L | 21-23 |
| 10/30 | at Bills | S | L | 17-27 |
| 11/06 | at Lions | S | L | 9-15 |
| 11/13 | Cowboys | Ś | W | 31-28+ |
| 11/17 | Titans | S | L | 17-27 |
| 2022 TOTA | LS | 11-11 | 4-7 | |
| | | | | |



- 33 Appeared in all 17 games with 16 starts at right guard last season, the most starts by a rookie guard for the Packers since the 1970 AFL-NFL merger.
- Started in the season opener at New Orleans last season, becoming just the third Green Bay rookie to start at right guard in Week 1 since the 1970 AFL-NFL merger (William Whitticker, 2005; Tony Moll, 2006). Played in 43 games over four seasons at Mississippi, starting the final 22 games in his last two seasons. 33
- » Started all 10 games at RT in 2020 and helped Mississippi reach the Outback Bowl, its first bowl appearance since the 2015 season
- In 2019, started all 12 games at LG and allowed just one sack on 416 pass blocks.

2022 SEASON: Has played in 11 games with six starts, opening five contests at RG and one at RT...At Minnesota (Sept. 11): Made his first career start at RT, appearing on all 61 snaps and helping the Packers rack up 111 rushing yards on just 18 carries (6.2 avg.)... Vs. Chicago (Sept. 18): Started at RG and played all 68 snaps as part of a line that cleared the way for Green Bay to register avg.)...Vs. Chicago (Sept. 18): Started at RG and played all 68 snaps as part of a line that cleared the way for Green Bay to register 203 yards on 38 carries (5.3 avg.), its first 200-yard rushing game since Dec. 27, 2020, vs. Tennessee (37-234)...At Tampa Bay (Sept. 25): Started at RG and played all 62 snaps, part of a line that allowed only one sack of OB Aaron Rodgers...Vs. New England (Oct. 2): Started at RG and played all 73 snaps as the line helped the offense rack up a season-high 443 yards and allowed only one sack of Rodgers for the second straight game...Vs. N.Y. Giants (Oct. 9): Started at RG and played all 63 snaps, part of a line that protected Rodgers as he threw for 222 yards and two TDs with no INTs...Vs. N.Y. Jets (Oct. 16): Started at RG and played all bay end life and played all 63 snaps, part of a line that one series (68 of 73 snaps)...At Washington (Oct. 23): Appeared on three plays on special teams...At Buffalo (Oct. 30): Played on four snaps on special teams...At Detroit (Nov. 6): Appeared on one play on offense, coming in as an extra lineman on fourth-and-goal from the 1 on the opening play of the second quarter. Also appeared on two plays on special teams...Vs. Dallas (Nov. 13): Played six snaps on special teams...Vs. Tennessee (Nov. 17): Appeared on two plays on special teams...Vs. Dallas (Nov. 13):

| ROY | CE NEWN | IAN'S NFL | . REG | GULAR-SEASON STATISTICS |
|--------|---------|-----------|-------|-------------------------|
| DATE | TEAM | GP | GS | |
| 2021 | Packers | 17 | 16 | |
| 2022 | Packers | 11 | 6 | |
| NFL TO | DTALS | 28 | 22 | |

ROYCE NEWMAN'S NFL POSTSEASON STATISTICS

| DATE | TEAM | GP | GS |
|--------|---------|----|----|
| 2021 | Packers | 1 | 0 |
| NFL TO | DTALS | 1 | 0 |

| 2022 0 | SXG REGULAR | SEAS | SON (PACKERS) | | |
|---------|--------------------|--------|---------------|-----|--------|
| DATE | OPPONENT | P/S | | W/L | SCORE |
| 09/11 | at Vikings | S | | L | 7-23 |
| 09/18 | Bears | Ś | | W | 27-10 |
| 09/25 | at Buccaneers | S | | W | 14-12 |
| 10/02 | Patriots | S | | W | 27-24+ |
| 10/09 | Giants | S S | | L | 22-27 |
| 10/16 | Jets | | | L | 10-27 |
| 10/23 | at Commanders | Р | | L | 21-23 |
| 10/30 | at Bills | Р | | L | 17-27 |
| 11/06 | at Lions | Р | | L | 9-15 |
| 11/13 | Cowboys | Р | | W | 31-28+ |
| 11/17 | Titans | Р | | L | 17-27 |
| 2022 TO | TALS | 11-6 | | 4-7 | |



Ht: 6-7 | Wt: 314 | Born: January 2, 1996 | NFL Games Played/Started: 44/15 | Acquired: FA-19

AT A GLANCE

- 33 First name rhymes with Josh and last name is pronounced NY-man
- 33 Played in all 17 games with eight starts at left tackle last season (Weeks 3-5, 12, 14-17).
- >> Helped the Packers go 8-0 in the eight games he started last season as Green Bay averaged 395.3 yards per game and 31.9 points per game in those eight contests
- » Appeared in all 16 regular-season games and both playoff contests in 2020, seeing limited action on offense and special teams.
- 33 Was inactive for three games (Weeks 13-15) in 2019 before being placed on injured reserve (elbow) on Dec. 21. Spent the first
- 11 games of the season on Green Bay's practice squad. Played in 45 games with 32 starts over four seasons at Virginia Tech, lining up as a starter at left tackle for two seasons (2016-17) before moving to right tackle for his senior season in 2018.

2022 SEASON: Has played in all 11 games with seven starts (five at RT, two at LT)...At Minnesota (Sept. 11): Started at LT and played all 61 snaps, helping the Packers rack up 111 rushing yards on just 18 carries (6.2 avg.)...Ms. Chicago (Sept. 18): Started at LT and played all 68 snaps as part of a line that cleared the way for Green Bay to register 203 yards on 36 carries (5.3 avg.), its first 200-yard rushing game since Dec. 27, 2020, vs. Tennessee (37-234)...At Tampa Bay (Sept. 25): Played 27 snaps on offense as part of a rotation at LT with David Bakhtiari. Was part of a line that allowed only one sack of DB Aron Rodgers. Ws. New Regiland (Oct. 2): Played three snaps on offense, taking over at LT for David Bakhtiari for the fourth series of the game. Also played five snaps on special teams...Ws. NY. Giants (Oct. 0): Appeared on 38 of 63 offensive snaps as he rotated series with Bakhtiari at LT. Was part of a line that allowed only one sack on the series with Bakhtiari at LT. Was part of a line that did not allow a sack on the atternoon...At Butfalo (Oct. 23): Started at RT and played all 64 snaps as part of a line that did not allow a sack on the atternoon...At Butfalo (Oct. 30): Started at RT and played all 74 snaps...Ws. DN: Alkow, DS: Started at RT and played all 74 snaps...Ws. DN: Alkow, DS: Started at RT and played all 64 snaps, helping Green Bay post 30-plus total yards (415) and 200-plus rushing yards (207) for the first time since Dec. 27, 2020, ws. Tennessee...Ws. Tennessee (Nw, NY): Started at RT and played all 64 snaps, helping Green Bay post 30-plus points (31), 400-plus total yards (415) and 200-plus rushing yards (207) for the first time since Dec. 27, 2020, ws. Tennessee...Ws. Tennessee 2022 SEASON: Has played in all 11 games with seven starts (five at RT, two at LT)...At Minnesota (Sept. 11): Started at LT and (Nov. 17): Started at RT and played all 61 snaps as the line allowed just one sack on the evening.

YOSH NIJMAN'S NFL REGULAR-SEASON STATISTICS

| DATE TEAM | GP | GS |
|--------------|----|----|
| 2020 Packers | 16 | 0 |
| 2021 Packers | 17 | 8 |
| 2022 Packers | 11 | 7 |
| NFL TOTALS | 44 | 15 |

YOSH NIJMAN'S NFL POSTSEASON STATISTICS

| DATE | TEAM | GP | GS |
|-------|---------|----|----|
| 2020 | Packers | 2 | 0 |
| 2021 | Packers | 1 | 0 |
| NFL T | OTALS | 3 | 0 |

2022 GXG REGULAR SEASON (PACKERS)

| DATE | OPPONENT | P/S | W/L | SCORE |
|-----------|---------------|------|-----|--------|
| 09/11 | at Vikings | S | L | 7-23 |
| 09/18 | Bears | S | W | 27-10 |
| 09/25 | at Buccaneers | Р | W | 14-12 |
| 10/02 | Patriots | Р | W | 27-24+ |
| 10/09 | Giants | Р | L | 22-27 |
| 10/16 | Jets | Р | L | 10-27 |
| 10/23 | at Commanders | S | L | 21-23 |
| 10/30 | at Bills | S | L | 17-27 |
| 11/06 | at Lions | S | L | 9-15 |
| 11/13 | Cowboys | S | W | 31-28+ |
| 11/17 | Titans | S | L | 17-27 |
| 2022 TOT/ | ALS | 11-7 | 4-7 | |



- » First name is pronounced KEY-shawn.
- The former undrafted free agent spent the first three years of his career (2019-21) with the Oakland/Las Vegas Raiders, appearing in 40 games with two starts.
- ³⁰ Has registered 20 tackles (15 solo), two QB hits and a pass defensed on defense while posting 18 tackles on special teams.
- » Led the Raiders and finished No. 5 in the league among rookies with a career-best nine special teams tackles in 2019.
 » Played two years at the University of South Carolina after transferring from Arizona Western College (Yuma, Ariz.), where he earned second-team All-America honors.

KEISEAN NIXON'S NFL REGULAR-SEASON DEFENSIVE STATISTICS

| | | | | | | | TACK | LES | | | IN | ITERC | EPT | ION | S | | | | | | | ST | | | MI | SC |
|--------|---------|----|----|----|----|------|------|------|-----|-----|----|-------|-----|-----|----|----|----|----|-----|----|----|----|----|----|----|----|
| YEAR | TEAM | GP | GS | TK | S | A TI | LYD | S SK | YDS | QBH | NO | YDS | LG | TD | PD | FF | FR | TD | YDS | ΤK | S | Α | FF | FR | S | Α |
| 2019 | Raiders | 14 | 0 | 3 | 3 | 0 | 0 | 0.0 | 0.0 | 0 | 0 | 0 | 0 | 0 | 1 | 0 | 0 | 0 | 0 | 9 | 9 | 0 | 0 | 0 | 0 | 0 |
| 2020 | Raiders | 15 | 1 | 9 | 6 | 3 | 0 | 0.0 | 0.0 | 1 | 0 | 0 | 0 | 0 | 0 | 0 | 0 | 0 | 0 | 5 | 3 | 2 | 0 | 0 | 0 | 0 |
| 2021 | Raiders | 11 | 1 | 8 | 6 | 2 | 0 | 0.0 | 0.0 | 1 | 0 | 0 | 0 | 0 | 0 | 0 | 0 | 0 | 0 | 4 | 1 | 3 | 0 | 0 | 0 | 0 |
| 2022 | Packers | 11 | 1 | 10 | 8 | 2 | 0 | 0.0 | 0.0 | 0 | 0 | 0 | 0 | 0 | 1 | 1 | 0 | 0 | 0 | 5 | 4 | 1 | 0 | 0 | 0 | 0 |
| NFL TO | OTALS | 51 | 3 | 30 | 23 | 7 | 0 | 0.0 | 0.0 | 2 | 0 | 0 | 0 | 0 | 2 | 1 | 0 | 0 | 0 | 23 | 17 | 6 | 0 | 0 | 0 | 0 |

KEISEAN NIXON'S NFL POSTSEASON DEFENSIVE STATISTICS

| | | | | | _ | _ | _ | | CKL | | | | | ITERC | | | | _ | _ | _ | | _ | _ | S 1 | [| _ | MI | SC |
|-------|---------|---|----|----|----|---|-----|-------|-----|-----|-----|-----|----|-------|----|----|----|----|----|----|-----|----|---|------------|----|----|----|----|
| YEAR | TEAM | (| GP | GS | TK | S | A 1 | TFL Y | (DS | SK | YDS | QBH | NO | YDS | LG | TD | PD | FF | FR | TD | YDS | TK | S | A | FF | FR | S | Α |
| 2021 | Raiders | | 1 | 0 | 0 | 0 | 0 | 0 | 0 | 0.0 | 0.0 | 0 | 0 | 0 | 0 | 0 | 0 | 0 | 0 | 0 | 0 | 2 | 0 | 2 | 0 | 0 | 0 | 0 |
| NFL T | DTALS | | 1 | 0 | 0 | 0 | 0 | 0 | 0 | 0.0 | 0.0 | 0 | 0 | 0 | 0 | 0 | 0 | 0 | 0 | 0 | 0 | 2 | 0 | 2 | 0 | 0 | 0 | 0 |

SINGLE-GAME HIGHS: DEFENSIVE

| Total Tackles | 6 at Tampa Bay Buccaneers, Sep 25, 2022 4 at Cleveland Browns, Dec 20, 2021 |
|-----------------|---|
| Solo Tackles | 5 at Tampa Bay Buccaneers, Sep 25, 2022 3 vs. Denver Broncos, Dec 26, 2021 2 more at 3. |
| Passes Defensed | 1 at Detroit Lions, Nov 06, 2022 1 at Los Angeles Chargers, Dec 22, 2019 |

Forced Fumbles Special Teams Tackles

1 at Tampa Bay Buccaneers, Sep 25, 2022 3 at Los Angeles Chargers, Dec 22, 2019 2 vs. Washington Football Team, Dec 05, 2021 ...2 more at 2.

| DATE | OPPONENT | P/S | TK S A | SK | YDS | INT | ΡD | FF | FR |
|--------|---------------|------|--------|-----|-----|-----|----|----|----|
| 09/11 | at Vikings | Р | 110 | 0.0 | 0.0 | 0 | 0 | 0 | 0 |
| 09/18 | Bears | Р | 000 | 0.0 | 0.0 | 0 | 0 | 0 | 0 |
| 09/25 | at Buccaneers | Р | 651 | | 0.0 | 0 | 0 | 1 | 0 |
| 10/02 | Patriots | S | 000 | 0.0 | 0.0 | 0 | 0 | 0 | 0 |
| 10/09 | Giants | Р | 000 | 0.0 | 0.0 | 0 | 0 | 0 | 0 |
| 10/16 | Jets | Р | 000 | 0.0 | 0.0 | 0 | 0 | 0 | 0 |
| 10/23 | at Commanders | Р | 000 | | 0.0 | 0 | 0 | 0 | 0 |
| 10/30 | at Bills | Р | 000 | 0.0 | 0.0 | 0 | 0 | 0 | 0 |
| 11/06 | at Lions | Р | 211 | 0.0 | 0.0 | 0 | 1 | 0 | 0 |
| 11/13 | Cowboys | Р | 000 | 0.0 | 0.0 | 0 | 0 | 0 | 0 |
| 11/17 | Titans | Р | 110 | 0.0 | 0.0 | 0 | 0 | 0 | 0 |
| 2022 T | OTALS | 11-1 | 10 8 2 | 0.0 | 0.0 | 0 | 1 | 1 | 0 |



Ht: 6-4 | Wt: 220 | Born: February 22, 1991 | NFL Games Played/Started: 139/0 | Acquired: UFA (Chi.)-22

» Signed with the Packers as an unrestricted free agent on March 18, 2022, after spending his first eight NFL seasons (2014-21) with the Chicago Bears.

- Finished his career in Chicago ranked No. 1 in franchise history in punting average (45.1) and net punting average (since 1976) with an average of 39.3 yards.
- 1976) with an average of 39.3 yards. Placed 200 punts inside the 20-yard line during his time with the Bears, good for No. 2 in team history.
- Was tied for No. 3 in the NFL among punters in games played from 2014-21 with 128, trailing only Johnny Hekker and Kevin Huber (129 each).
- Was selected by the Bears in the sixth round (No. 191 overall) of the 2014 NFL Draft, the first punter to be drafted by Chicago since Todd Sauerbrun in 1995.
- Earned second-team All-America honors from USA Today as a graduate senior at the University of Miami (Fla.) in 2012 after ranking No. 2 in the country with a school-record average of 47.1 yards per punt.

2022 SEASON: Has played in all 11 games and has punted 38 times for 1,895 yards (45.1-yard gross average, 39.8-yard net average) with 21 punts downed inside the 20 (tied for No. 5 in the NFL)...At Minnesola (Sept. 11): Punted four times, finishing with a 44.8-yard average (43.0-yard net average) while placing three of four inside the 20 with a long of 53 yards...Vs. Chicago (Sept. 18): Punted throut times and posted a 61.0-yard average (51.0-yard net average), with bis 72-yard punt in the second quarter trying for the second longest of his career...At Tampa Bay (Sept. 25): Punted seven times and finished with a 48.4-yard average (44.7-yard net average), with bis 72-yard punt in the second quarter trying for the second longest of his career...At Tampa Bay (Sept. 25): Punted seven times and finished with a 48.4-yard average (44.7-yard net average) while placing two punts inside the 20...Vs. N. V. Giants (Oct. 2): Punted five times, finishing with a 41.3-yard gross average (41.3-yard net average) while placing one punt inside the 20...Vs. N. V. Jets (Oct. 16): Punted five times, finishing with a 48.8-yard gross average (35.0-yard net average) while placing two punts inside the 20...Vs. N. V. Jets (Oct. 16): Punted five times, finishing with a 48.8-yard gross average (35.0-yard net average) while placing two punts inside the 20...Vs. N. Y. Jets (Oct. 16): Punted five times, finishing with a 44.5-yard gross average (36.0-yard net average) while placing two punts of 60-plus yards in a single quarter...At Washington (Oct. 23): Punted five times, finishing with a 41.6-yard gross average (40.0-yard ent average) while placing two punts inside the 20...Iduater ...At Buffal (Oct. 30): Punted five times, finishing with a 41.6-yard gross average (40.0-yard ent average) while placing two punts inside the 20...Iduation a 55-yarder that went out bounds at the Washington 3 early in the first quarter...At Washington 3 early in the first quarter...At Washington 3 early in the first quarter ...At the placing two punts inside the 20

| PAT | O'DONNE | LL'S NI | FL REG | ULAR-SI | EASON | PUNTI | IG STA | TISTICS | | | | | |
|-------|---------|---------|--------|---------|-------|-------|--------|---------|------|----|------|----|----|
| | | | | | | OPP. | | NET | | | | | |
| DATE | TEAM | GP | NO. | YDS. | AVG. | RET. | YDS. | YDS. | AVG. | TB | IN20 | LG | BK |
| 2014 | Bears | 16 | 71 | 3,107 | 43.8 | 31 | 335 | 2,712 | 37.7 | 3 | 20 | 61 | 1 |
| 2015 | Bears | 15 | 70 | 3,097 | 44.2 | 25 | 197 | 2,820 | 39.7 | 4 | 28 | 72 | 1 |
| 2016 | Bears | 16 | 68 | 2,994 | 44.0 | 18 | 282 | 2,612 | 38.4 | 5 | 24 | 67 | 0 |
| 2017 | Bears | 16 | 87 | 4,087 | 47.0 | 40 | 512 | 3,455 | 39.7 | 6 | 27 | 69 | 0 |
| 2018 | Bears | 16 | 62 | 2,791 | 45.0 | 19 | 150 | 2,501 | 39.7 | 7 | 28 | 65 | 1 |
| 2019 | Bears | 16 | 80 | 3,586 | 44.8 | 35 | 247 | 3,299 | 40.7 | 2 | 26 | 75 | 1 |
| 2020 | Bears | 16 | 64 | 2,924 | 45.7 | 25 | 294 | 2,530 | 39.5 | 5 | 28 | 64 | 0 |
| 2021 | Bears | 17 | 62 | 2,865 | 46.2 | 34 | 375 | 2,390 | 38.5 | 5 | 19 | 72 | 0 |
| 2022 | Packers | 11 | 42 | 1,895 | 45.1 | 17 | 164 | 1,711 | 39.8 | 1 | 21 | 72 | 1 |
| NFL T | OTALS | 139 | 606 | 27,346 | 45.1 | 244 | 2,556 | 24,030 | 39.3 | 38 | 221 | 75 | 5 |

PAT O'DONNELL'S NFL POSTSEASON PUNTING STATISTICS

| | | | | | | OPP. | | NET | | | | | |
|-------|-------|----|-----|------|------|------|------|------|------|----|------|----|----|
| DATE | TEAM | GP | NO. | YDS. | AVG. | RET. | YDS. | YDS. | AVG. | TB | IN20 | LG | BK |
| 2018 | Bears | 1 | 6 | 243 | 40.5 | 1 | -1 | 244 | 40.7 | 0 | 4 | 49 | 0 |
| 2020 | Bears | 1 | 7 | 281 | 40.1 | 3 | 22 | 259 | 37.0 | 0 | 2 | 49 | 0 |
| NFL T | OTALS | 2 | 13 | 524 | 40.3 | 4 | 21 | 503 | 38.7 | 0 | 6 | 49 | 0 |

SINGLE-GAME HIGHS: PUNTER

| Punts | 10 at Seattle Seahawks, Sep 27, 2015 | Net Punting Avg | 56.0 vs. Green Bay Packers, Sep 13, 2015 |
|---------------------|--|-----------------------|--|
| | 9 vs. Detroit Lions, Nov 10, 2019 | | 51.5 at Minnesota Vikings, Dec 29, 2019 |
| | 2 more at 9. | Longest Punts | 75 at Denver Broncos, Sep 15, 2019 |
| Gross Punting Yards | 477 at Seattle Seahawks, Sep 27, 2015 | | 72 vs. Chicago Bears, Sep 18, 2022 |
| | 420 at Baltimore Ravens, Oct 15, 2017 | | 3 more at 72. |
| Gross Punting Avg | 57.4 at Denver Broncos, Sep 15, 2019 | Inside the 20 | 5 at Tampa Bay Buccaneers, Sep 25, 2022 |
| | 56.7 at Cleveland Browns, Sep 26, 2021 | | 4 vs. Dallas Cowboys, Dec 05, 2019 |
| Net Punting Yards | 384 at Seattle Seahawks, Sep 27, 2015 | | 4 more at 4. |
| | 360 vs. Detroit Lions, Nov 10, 2019 | Special Teams Tackles | 1 at Tampa Bay Buccaneers, Oct 24, 2021 |
| | | | 1 at Washington Redskins, Sep 23, 2019 |
| | | | 5 more at 1. |

| | | | | | , i | OPP. | | NET | | | | | |
|--------|---------------|----|-----|-------|------|------|------|-------|------|----|------|----|----|
| DATE | OPPONENT | | NO. | YDS. | AVG. | RET. | YDS. | YDS. | AVG | TB | IN20 | LG | BK |
| 09/11 | at Vikings | Р | 4 | 179 | 44.8 | 1 | 7 | 172 | 43.0 | 0 | 3 | 53 | 0 |
| 09/18 | Bears | Ρ | 2 | 122 | 61.0 | 0 | 0 | 102 | 51.0 | 1 | 1 | 72 | 0 |
| 09/25 | at Buccaneers | Ρ | 7 | 339 | 48.4 | 3 | 26 | 313 | 44.7 | 0 | 5 | 63 | 0 |
| 10/02 | Patriots | Р | 5 | 210 | 42.0 | 2 | 49 | 161 | 32.2 | 0 | 2 | 48 | 0 |
| 10/09 | Giants | Ρ | 3 | 124 | 41.3 | 1 | 0 | 124 | 41.3 | 0 | 1 | 50 | 0 |
| 10/16 | Jets | Р | 5 | 244 | 48.8 | 3 | 34 | 210 | 35.0 | 0 | 2 | 62 | 1 |
| 10/23 | at | Ρ | 5 | 208 | 41.6 | 2 | 8 | 200 | 40.0 | 0 | 2 | 55 | 0 |
| | Commanders | | | | | | | | | | | | |
| 10/30 | at Bills | Р | 2 | 89 | 44.5 | 1 | 17 | 72 | 36.0 | 0 | 0 | 46 | 0 |
| 11/06 | at Lions | Р | 1 | 31 | 31.0 | 0 | 0 | 31 | 31.0 | 0 | 1 | 31 | 0 |
| 11/13 | Cowboys | Ρ | 4 | 160 | 40.0 | 2 | 11 | 149 | 37.3 | 0 | 3 | 42 | 0 |
| 11/17 | Titans | Р | 4 | 189 | 47.3 | 2 | 12 | 177 | 44.3 | 0 | 1 | 55 | 0 |
| 2022 T | OTALS | 11 | 42 | 1,895 | 45.1 | 17 | 164 | 1,711 | 39.8 | 1 | 21 | 72 | 1 |



Ht: 6-3 | Wt: 307 | Born: December 16, 1992 | NFL Games Played/Started: 100/88 | Acquired: UFA (KC)-22

AT A GLANCE

- First name is pronounced JAIR-in.
- Joins the Packers after spending last season with the Kansas City Chiefs (2021) and the first five years of his career with the Seattle Seahawks (2016-20). Was one of four NFL players listed as a DT on Stathead.com to record more than one sack in each season from 2016-21 33
- (Fletcher Cox, Javon Hargrave, Sheldon Rankins). Since entering the league in 2016, ranks No. 6 in QB hits (70) and No. 7 in sacks (24½) among players listed as a defensive
- 33 tackle on Stathead.com.
- Finished No.2 on the Seahawks with a career-high 10½ sacks in 2018, the third-most sacks by a defensive tackle in a single-season in team history (Hall of Famers Cortez Kennedy, John Randle). Also set a career high with 50 tackles (34 solo). During his four college seasons, was part of teams at East Mississippi Community College and the University of Alabama that combined for a 46-5 record, including an NJCAA championship and an FBS national championship.

2022 SEASON: Has played in all 11 games with eight starts and ranks No. 3 on the defensive line with 37 tackles (23 solo)...Has added a sack, four tackles for a loss, seven QB hits (No. 3 on the team) and a fumble recovery... At Minnesota (Sept. 11): Started and played 42 snaps, finishing with four tackles (three solo), including a tackle for a loss. Brought down RB Alexander Mattison for a 1-yard loss on a fourth-quarter run...Vs. Chicago (Sept. 18): Played 31 snaps and totaled three tackles (two solo). Helged prevent QB Justin Fields from scoring on fourth-and-goal from the 1-yard line midway through the fourth quarter...At Tampa Bay (Sept. 25): Started and played 40 defensive snaps, posting a tackle (solo) and a fumble recovery in the third quarter when he recovered a WR Russell Gage fumble at midfield that was forced by CB Keisean Nixon...Vs. New England (Oct. 2): Appeared on 41 defensive snaps, leading the team with a career-high eight tackles (two solo) and a taruble at 24...Vs. N.Y. Giants (Oct. 9): Started and played 47 defensive snaps, registering three tackles (two solo) and a tackle for a loss. Brought down RB Matt Breida for a 1-yard loss on a run late in the third quarter Also appeared on five special teams snaps...Vs. N.Y. Giants (Oct. 9): Started and played 47 defensive snaps, registering three tackles (two solo) and a tackle for a loss. Brought down RB Matt Breida for a 1-yard loss on a run late in the third quarter. Also appeared on five special teams snaps...Vs. Ns on Plays Started and played 7 defensive snaps, registering three tackles (two solo) and a tackle for a loss. So opties develow RB Matt Breida for a 1-yard and played 47 defensive snaps, recording four tackles (three solo). Also appeared on six special teams snaps... At Washington (Oct. 23): Started and played 37 defensive snaps, recording four tackles (three solo). Also appeared on six special teams snaps... At Washington (Oct. 23): Started and played 34 defensive snaps, snaps tackles (three solo) and a tackle for a loss. Also appe and played 48 defensive snaps, registering three tackles (two solo) and a tackle for a loss. Also played seven special teams snaps. Brought down RB Brian Robinson for a 1-yard lost on a run late in the third quarter that would help force a FG attempt... At Buffalo (Oct. 30): Appeared on 40 defensive snaps, recording three tackles (two solo) and two QB hits. Also played five special teams Note: The provide the provide stables, leaving the tables (two solid) who do his, have payed the special teams so and payed 45 defensive snaps and registered two tackles (both assisted) and a QB hit. Also appeared on three plays on special teams...Vs. Dallas (Nov. 13): Started and played 57 defensive snaps, recording two tackles (one solo) and three QB hits, his most in a game since at Buffalo on Nov. 8, 2020 (three). Forced an incomplete pass from QB Dak Prescott intended for RB Tony Pollard on fourth-and-3 with 6.15 left in overtime, which eventually led to a 28-yard game-winning FG from K Mason Crosby...Vs. Tennessee (Nov. 17): Started and played 53 defensive snaps, recording four tackles (three solo).

REGULAR-SEASON COMPARISON: DEFENSIVE - PHILADELPHIA EAGLES

| | | | | 1 | ACKLES | | | | | | | | Ν | AISC | |
|----------|-------------|-----|-------|-----|--------|------|------|------|-----|-----|----|-----|----|------|----|
| DATE | OPP | W/L | GP/GS | TOT | SOLO | ASST | SACK | YDS. | INT | TFL | PD | QBH | TD | FF | FR |
| 11/20/16 | SEA vs. PHI | Ŵ | Р | 2 | 1 | 1 | 0.0 | 0.0 | 0 | 0 | 1 | 1 | 0 | 0 | 0 |
| 12/3/17 | SEA vs. PHI | W | S | 3 | 1 | 2 | 0.0 | 0.0 | 0 | 0 | 0 | 0 | 0 | 0 | 0 |
| 11/30/20 | SEA @ PHI | W | S | 3 | 2 | 1 | 0.5 | 3.0 | 0 | 0 | 0 | 2 | 0 | 0 | 0 |
| 10/3/21 | KC @ PHI | W | S | 0 | 0 | 0 | 0.0 | 0.0 | 0 | 0 | 0 | 1 | 0 | 0 | 0 |
| TOTALS | | 4/0 | 4/3 | 8 | 4 | 4 | 0.5 | 3.0 | 0 | 0 | 1 | 4 | 0 | 0 | 0 |

POSTSEASON COMPARISON: DEFENSIVE - PHILADELPHIA EAGLES

| | | | | 1 | FACKLES | | | | | | | | N | AISC | |
|--------|-----------|-----|-------|-----|---------|------|------|------|-----|-----|----|-----|----|------|----|
| DATE | OPP | W/L | GP/GS | TOT | SOLO | ASST | SACK | YDS. | INT | TFL | PD | QBH | TD | FF | FR |
| 1/5/20 | SEA @ PHI | W | S | 0 | 0 | 0 | 0.0 | 0.0 | 0 | 0 | 0 | 1 | 0 | 0 | 0 |
| TOTALS | | 1/0 | 1/1 | 0 | 0 | 0 | 0.0 | 0.0 | 0 | 0 | 0 | 1 | 0 | 0 | 0 |

JARRAN REED'S NFL REGULAR-SEASON DEFENSIVE STATISTICS

| | | | | | | | TA | CKLE | S | | | IN | TERC | EPT | 101 | IS | | | | | | S | Т | | MI | SC |
|--------|----------|-----|----|-----|-----|-----|-----|------|------|-------|-----|----|------|-----|-----|----|----|----|----|-----|----|-----|----|----|----|----|
| YEAR | TEAM | GP | GS | TK | S | A | TFL | YDS | SK | YDS | QBH | NO | YDS | LG | TD | PD | FF | FR | TD | YDS | TK | S A | FF | FR | S | A |
| 2016 | Seahawks | 15 | 6 | 34 | 13 | 21 | 1 | 1 | 1.5 | 3.5 | 4 | 0 | 0 | 0 | 0 | 3 | 0 | 0 | 0 | 0 | 0 | 00 | 0 | 0 | 0 | 0 |
| 2017 | Seahawks | 15 | 15 | 45 | 23 | 22 | 4 | 8 | 1.5 | 7.5 | 8 | 0 | 0 | 0 | 0 | 1 | 1 | 0 | 0 | 0 | 0 | 0 0 | 0 | 0 | 0 | 0 |
| 2018 | Seahawks | 16 | 16 | 50 | 34 | 16 | 12 | 77 | 10.5 | 74.0 | 24 | 0 | 0 | 0 | 0 | 0 | 0 | 2 | 0 | 2 | 0 | 0 0 | 0 | 0 | 0 | 0 |
| 2019 | Seahawks | 10 | 10 | 27 | 10 | 17 | 0 | 0 | 2.0 | 19.0 | 8 | 0 | 0 | 0 | 0 | 1 | 1 | 0 | 0 | 0 | 0 | 0 0 | 0 | 0 | 0 | 0 |
| 2020 | Seahawks | 16 | 16 | 38 | 20 | 18 | 5 | 24 | 6.5 | 35.0 | 14 | 0 | 0 | 0 | 0 | 1 | 1 | 0 | 0 | 0 | 0 | 0 0 | 0 | 0 | 0 | 0 |
| 2021 | Chiefs | 17 | 17 | 43 | 23 | 20 | 2 | 15 | 2.5 | 16.0 | 12 | 0 | 0 | 0 | 0 | 1 | 2 | 1 | 0 | 10 | 0 | 0 0 | 0 | 0 | 0 | 0 |
| 2022 | Packers | 11 | 8 | 37 | 23 | 14 | 4 | 10 | 1.0 | 9.0 | 7 | 0 | 0 | 0 | 0 | 0 | 0 | 1 | 0 | 0 | 0 | 0 0 | 0 | 0 | 0 | 0 |
| NFL TO | OTALS | 100 | 88 | 274 | 146 | 128 | 28 | 135 | 25.5 | 164.0 | 77 | 0 | 0 | 0 | 0 | 7 | 5 | 4 | 0 | 12 | 0 | 0 0 | 0 | 0 | 0 | 0 |

JARRAN REED'S NFL POSTSEASON DEFENSIVE STATISTICS

| | | | | _ | | | TA | | s | | | IN | TERC | FPT | | IS | | | | | | | ST | | | MIS | SC. |
|-------|----------|----|----|----|----|----|-----|-----|-----|------|-----|----|------|-----|---|----|----|----|----|-----|----|---|----|----|---|-----|-----|
| YEAR | TEAM | GP | GS | TK | S | A | TFL | YDS | SK | YDS | QBH | | YDS | LG | | _ | FF | FR | TD | YDS | TK | _ | _ | FF | | S | |
| 2016 | Seahawks | 2 | 2 | 3 | 3 | 0 | 0 | 0 | 0.0 | 0.0 | 0 | 0 | 0 | 0 | 0 | 0 | 0 | 0 | 0 | 0 | 0 | 0 | 0 | 0 | 0 | 0 | 0 |
| 2018 | Seahawks | 1 | 1 | 4 | 2 | 2 | 0 | 0 | 0.0 | 0.0 | 1 | 0 | 0 | 0 | 0 | 0 | 0 | 0 | 0 | 0 | 0 | 0 | 0 | 0 | 0 | 0 | 0 |
| 2019 | Seahawks | 2 | 2 | 3 | 2 | 1 | 0 | 0 | 0.0 | 0.0 | 1 | 0 | 0 | 0 | 0 | 0 | 0 | 0 | 0 | 0 | 0 | 0 | 0 | 0 | 0 | 0 | 0 |
| 2020 | Seahawks | 1 | 1 | 5 | 4 | 1 | 3 | 18 | 2.0 | 15.0 | 3 | 0 | 0 | 0 | 0 | 0 | 0 | 0 | 0 | 0 | 0 | 0 | 0 | 0 | 0 | 0 | 0 |
| 2021 | Chiefs | 3 | 3 | 13 | 5 | 8 | 1 | 5 | 1.0 | 5.0 | 1 | 0 | 0 | 0 | 0 | 0 | 0 | 0 | 0 | 0 | 0 | 0 | 0 | 0 | 0 | 0 | 0 |
| NFL T | DTALS | 9 | 9 | 28 | 16 | 12 | 4 | 23 | 3.0 | 20.0 | 6 | 0 | 0 | 0 | 0 | 0 | 0 | 0 | 0 | 0 | 0 | 0 | 0 | 0 | 0 | 0 | 0 |

Forced Fumbles

Fumble Recoveries

Tackles For Loss

SINGLE-GAME HIGHS: DEFENSIVE

| Total Tackles | 8 vs. New England Patriots, Oct 02, 2022 7 at New York Giants, Oct 22, 2017 |
|-----------------|--|
| Solo Tackles | 7 at New York Giants, Oct 22, 2017 5 vs. Tampa Bay Buccaneers, Nov 03, 2019 2 more at 5. |
| Sacks | 2.0 vs. Los Angeles Rams, Dec 27, 2020 2.0 at Buffalo Bills, Nov 08, 2020 3 more at 2.0. |
| Passes Defensed | 2 vs. Miami Dolphins, Sep 11, 2016 1 at Denver Broncos, Jan 08, 2022 4 more at 1. |

2022 GXG REGULAR SEASON (PACKERS)

| DATE | OPPONENT | P/S | TK | S | A SK | YDS | INT | PD | FF | FR |
|--------|---------------|------|----|----|-------|-----|-----|----|----|----|
| 09/11 | at Vikings | S | 4 | 3 | 1 0.0 | 0.0 | 0 | 0 | 0 | 0 |
| 09/18 | Bears | Р | 3 | 2 | 1 0.0 | 0.0 | 0 | 0 | 0 | 0 |
| 09/25 | at Buccaneers | S | 1 | 1 | 0.0 0 | 0.0 | 0 | 0 | 0 | 1 |
| 10/02 | Patriots | Р | 8 | 4 | 4 1.0 | 9.0 | 0 | 0 | 0 | 0 |
| 10/09 | Giants | S | 3 | 2 | 1 0.0 | 0.0 | 0 | 0 | 0 | 0 |
| 10/16 | Jets | S | 4 | 3 | 1 0.0 | 0.0 | 0 | 0 | 0 | 0 |
| 10/23 | at Commanders | S | 3 | 2 | 1 0.0 | 0.0 | 0 | 0 | 0 | 0 |
| 10/30 | at Bills | Р | 3 | 2 | 1 0.0 | 0.0 | 0 | 0 | 0 | 0 |
| 11/06 | at Lions | S | 2 | 0 | 2 0.0 | 0.0 | 0 | 0 | 0 | 0 |
| 11/13 | Cowboys | S | 2 | 1 | 1 0.0 | 0.0 | 0 | 0 | 0 | 0 |
| 11/17 | Titans | S | 4 | 3 | 1 0.0 | 0.0 | 0 | 0 | 0 | 0 |
| 2022 T | OTALS | 11-8 | 37 | 23 | 141.0 | 9.0 | 0 | 0 | 0 | 1 |

1 vs. Las Vegas Raiders, Dec 12, 2021 1 vs. Denver Broncos, Dec 05, 2021

...3 more at 1. 1 vs. Pittsburgh Steelers, Dec 26, 2021 1 vs. Kansas City Chiefs, Dec 23, 2018 ...1 more at 1.

2 vs. Los Angeles Rams, Dec 27, 2020 2 vs. Arizona Cardinals, Dec 30, 2018 ...4 more at 2.



Ht: 6-5 | Wt: 321 | Born: September 15, 2000 | NFL Games Played/Started: 1/0 | Acquired: D3-22

AT A GLANCE

- Started all 31 games he played in during his three years at UCLA.
- Barned dirst-team All-Pac-12 honors as a junior in 2021 from the league's coaches and Phil Steele's College Football and second-team recognition from The Associated Press and Pro Football Focus.
 Blocked for an offense that rushed for at least 200 yards in 12 of his last 19 contests and scored a rushing TD in each of his
- last 21 games.
- Helped UCLA average 200-plus rushing yards per game in both 2020 and 2021, the first time the Bruins had done so in back-to-back years since 1985-87.
- » Earned Freshman All-America recognition from The Athletic, the Football Writers Association of America, Pro Football Focus and USA Today in 2019.
- Lettered four times in football and three times in track and field (shot put and discus) at San Juan Hills High School (San Juan Capistrano, Calif.), also qualifying to play for the high school feeder team for the Olympic USA Eagles rugby team. »

2022 SEASON: Has played in one contest... Has dressed, but did not play in five contests and has been inactive for the other five games...At Minnesola (Sept. 11): Dressed, but did not see any action...Vs. Chicago (Sept. 18): Inactive (healthy scratch)...At Tampa Bay (Sept. 25): Inactive (healthy scratch)...Vs. New England (Oct. 2): Inactive (healthy scratch)...Vs. Met (healthy scratch)...At Washington (Oct. 23): Dressed, but did not play...At Detroit (Nov. 6): Made his NFL debut, appearing on one play on special teams...Vs. Dallas (Nov. 13): Was active, but did not play...Xv. See (Nov. 17): Was active, but did not see any action...

SEAN RHYAN'S NFL REGULAR-SEASON STATISTICS

| DATE | OPPONENT | P/S | | W/L | SCORE |
|-------------|---------------|-----|---------------------------|-----|--------|
| 09/11 | at Vikings | | DID NOT PLAY (NON-INJURY) | L | 7-23 |
| 09/18 | Bears | | ON INACTIVE LIST | W | 27-10 |
| 09/25 | at Buccaneers | | ON INACTIVE LIST | W | 14-12 |
| 10/02 | Patriots | | ON INACTIVE LIST | W | 27-24+ |
| 10/09 | Giants | | ON INACTIVE LIST | L | 22-27 |
| 10/16 | Jets | | ON INACTIVE LIST | L | 10-27 |
| 10/23 | at Commanders | | DID NOT PLAY (NON-INJURY) | L | 21-23 |
| 10/30 | at Bills | | DID NOT PLAY (NON-INJURY) | L | 17-27 |
| 11/06 | at Lions | Р | | L | 9-15 |
| 11/13 | Cowboys | | DID NOT PLAY (NON-INJURY) | W | 31-28+ |
| 11/17 | Titans | | DID NOT PLAY (NON-INJURY) | L | 17-27 |
| 2022 TO1 | TALS | 1-0 | | 4-7 | |
| + - Overtim | e | | | | |



Ht: 6-2 | Wt: 225 | Born: December 2, 1983 | NFL Games Played/Started: 224/217 | Acquired: D1-05

AT A GLANCI

- Ranks No. 1 in NFL history in TD/INT ratio (4.68, 468/100) and interception percentage (1.33) and No. 3 (min. 1,500 attempts) in career passer rating (104.0). Has been named the NFL's Most Valuable Player by The Associated Press four times in his career (2011, 2014, 2020-21), the
- 33 second most in league history (QB Peyton Manning, five). Has posted the top two single-season marks for passer rating in league history (122.5 in 2011, 121.5 in 2020). Was named to the 2010s All-Decade Team by the Pro Football Hall of Fame, one of two QBs (Tom Brady) selected to the team
- »

- Was named to the 20 tos All-becade ream by the Pro Football Hail of Fame, one of two coss (15m Brady) selected to the team by the HOFs 48-member selection committee. Has been selected to the Pro Bowl a franchise-record 10 times in his career (2009, 2011-12, 2014-16, 2018-21) and has earned first-team All-Pro honors from The Associated Press four times (2011, 2014, 2020-21). Ranks No. 5 in NFL history with a franchise-record 468 TD passes. Has posted five of the eight seasons in league history with 500-plus passing attempts and five or fewer INTs (2014, 2018-21). Among OBs with 30-plus passing TDs in a season, holds four of the top five single-season marks in NFL history for TD/INT ratio, including a league-record 9.60 mark (48/5) in 2020. Among QBs with 500-plus attempts in a season, holds the top six single-season marks for TD/INT ratio.
- Has the only three seasons in NFL history with 40-plus TD passes and seven or fewer INTs (45/6 in 2011, 40/7 in 2016 and 48/5 in 2020). His three seasons with 40-plus TD passes rank tied with Brady for No. 1 in league annals. Has led the league in INT percentage an NFL-record six times in his career (2009, 2014, 2018-21), with his current streak of 33
- 33 four straight seasons the longest streak in league history.
- Among QBs with 500-plus attempts, holds the top three single-season marks for INT percentage in NFL history (0.34 in 2018. 33 0.70 in 2019, 0.75 in 2021) and five of the top six marks
- Holds nine of the top 10 single-season marks in team history for passer rating (2009-14, 2016, 2020-21), six of the top eight for passing TDs (2011-12, 2014, 2016, 2020-21), eight of the top nine for completion percentage (2010-14, 2016, 2020-21) and seven of the top 10 for passing yards (2009, 2011-12, 2014, 2016, 2020, 2011-12, 2014, 2016, 2020). 33

2022 SEASON: Has started all 11 games and has completed 243 of 376 passes (64.6 pct.) for 2.542 yards and 1f9 TDs with seven INTs for a 93.2 passer rating...Ranks No. 4 in the NFL in TD passes and has thrown multiple TD passes in eight games this season, tied for No. 1 in the NFL...Ranks No. 6 in the NFL in TD passes of 20-plus yards (SPame) (Completed 22 of 34 passes (64.7 pct.) for 155 yards with one INT (67.6 rating). Saw his NFL-record streak of consecutive attempts without an INT in division games come to an end at 394 late in the first half...Vs. Chicago (Sept. 18): Completed 22 of 34 passes (64.7 pct.) for 195 yards with one INT (67.6 rating). Saw his NFL-record streak of consecutive attempts without an INT in division games come to an end at 394 late in the first half...Vs. Chicago (Sept. 18): Connected on 19 of 25 passes (7.6.0 pct.) for 234 yards and two TDs with no INTs for a 131.1 rating, his fifth straight game with a 125-plus rating and multiple TD passes against Chicago as he became the first plaw: Plaw intory to accomplish that teat against a single opponent. Registered his seventh consecutive zero-INT game against the Bears, the longest streak vs. Chicago by a OB in league history. Posted the 450th TD pass of his career when he connected with RB Aanrol Jones for an 8-yard TD pass in the second quarter, just the fifth QB in league history with 450-plus TD passes... At Tampa Bay (Sept. 25): Connected on 27 of 35 passes (77.1 pct.) for 253 yard. Chore Dts with one INT (103.9 rating). Led the Packers on TD drives on their first two possessions, capping off a 10-play, 75-yard drive with a 5-yard TD pass to NR Romeo Doubs and finishing off a 12-play, 71-yard drive with a 4-yard TD throw to WR Allen Lazard. Completed 15 of 18 passes (83.3 pct.) for 171 yards and two TDs for a 143.3 passer rating in the first half...Vs. New England (Oct. 2): Threw for 251 yards and two TDs with noe INT or 1-of-35 passing (60.0 pct.) for a 93 passes (71.1 pct.) for 223 yards and two TDs with one Passing 39 passes (4.1 2022 SEASON: Has started all 11 games and has completed 243 of 376 passes (64.6 pct.) for 2,542 yards and 1f9 TDs with seven 17): Connected on 24 of 39 passes (61.5 pct.) for 227 yards and two TDs with no INTs for a 94.7 rating.

| REGUL | AR-SEASO | N COI | MPARI | 50N: PA | SSING | i - PHILA | DELPH | | GLES | | | | |
|----------|------------|-------|-------|---------|-------|-----------|-------|----|------|-----|----|------|-------|
| DATE | OPP | W/L | GP/GS | С | ATT | YDS. | AVG. | TD | LG | INT | SK | SKYD | RTG |
| 10/2/06 | GB @ PHI | Ĺ | Р | 2 | 3 | 14 | 4.7 | 0 | 11 | 0 | 0 | 0 | 77.1 |
| 9/12/10 | GB @ PHI | W | S | 19 | 31 | 188 | 6.1 | 2 | 32 | 2 | 3 | 21 | 73.1 |
| 11/16/14 | GB vs. PHI | W | S | 22 | 36 | 341 | 9.5 | 3 | 64 | 0 | 1 | 2 | 120.3 |
| 11/28/16 | GB @ PHI | W | S | 30 | 39 | 313 | 8.0 | 2 | 50 | 0 | 0 | 0 | 116.7 |
| 9/26/19 | GB vs. PHI | L | S | 34 | 53 | 422 | 8.0 | 2 | 58 | 1 | 1 | 8 | 93.4 |
| 12/6/20 | GB vs. PHI | W | S | 25 | 34 | 295 | 8.7 | 3 | 42 | 0 | 2 | 7 | 128.9 |
| TOTAL S | | 4/2 | 6/5 | 132 | 196 | 1.573 | 8.0 | 12 | 64 | 3 | 7 | 38 | |

POSTSEASON COMPARISON: PASSING - PHILADELPHIA EAGLES

| DATE | OPP | W/L | GP/GS | C | ATT | YDS. | AVG. | TD | LG | INT | SK | SKYD | RTG |
|--------|----------|-----|-------|----|-----|------|------|----|----|-----|----|------|-------|
| 1/9/11 | GB @ PHI | Ŵ | S | 18 | 27 | 180 | 6.7 | 3 | 20 | 0 | 2 | 9 | 122.5 |
| TOTALS | | 1/0 | 1/1 | 18 | 27 | 180 | 6.7 | 3 | 20 | 0 | 2 | 9 | |

AARON RODGERS' NFL REGULAR-SEASON PASSING/RUSHING STATISTICS

| | | | | | | | | PASS | ING | | | | | | | RUS | SHING | | |
|-------|---------|-----|-----|-------|-------|------|--------|------|-----|------|-----|-----|-------|-------|-----|-------|-------|-----|----|
| DATE | TEAM | GP | GS | ATT. | CMP. | PCT. | YDS | AVG. | TD | INT. | LG | SK | LST | RATE | NO. | YDS. | AVG. | LG | TD |
| 2005 | Packers | 3 | 0 | 16 | 9 | 56.3 | 65 | 4.1 | 0 | 1 | 16 | 3 | 28 | 39.8 | 2 | 7 | 3.5 | 8 | 0 |
| 2006 | Packers | 2 | 0 | 15 | 6 | 40.0 | 46 | 3.1 | 0 | 0 | 16 | 3 | 18 | 48.2 | 2 | 11 | 5.5 | 6 | 0 |
| 2007 | Packers | 2 | 0 | 28 | 20 | 71.4 | 218 | 7.8 | 1 | 0 | 43 | 3 | 24 | 106.0 | 7 | 29 | 4.1 | 13 | 0 |
| 2008 | Packers | 16 | 16 | 536 | 341 | 63.6 | 4,038 | 7.5 | 28 | 13 | 71t | 34 | 231 | 93.8 | 56 | 207 | 3.7 | 21 | 4 |
| 2009 | Packers | 16 | 16 | 541 | 350 | 64.7 | 4,434 | 8.2 | 30 | 7 | 83t | 50 | 306 | 103.2 | 58 | 316 | 5.4 | 35 | 5 |
| 2010 | Packers | 15 | 15 | 475 | 312 | 65.7 | 3,922 | 8.3 | 28 | 11 | 86t | 31 | 193 | 101.2 | 64 | 356 | 5.6 | 27 | 4 |
| 2011 | Packers | 15 | 15 | 502 | 343 | 68.3 | 4,643 | 9.2 | 45 | 6 | 93t | 36 | 219 | 122.5 | 60 | 257 | 4.3 | 25 | 3 |
| 2012 | Packers | 16 | 16 | 552 | 371 | 67.2 | 4,295 | 7.8 | 39 | 8 | 73 | 51 | 293 | 108.0 | 54 | 259 | 4.8 | 27t | 2 |
| 2013 | Packers | 9 | 9 | 290 | 193 | 66.6 | 2,536 | 8.7 | 17 | 6 | 83t | 21 | 117 | 104.9 | 30 | 120 | 4.0 | 18 | 0 |
| 2014 | Packers | 16 | 16 | 520 | 341 | 65.6 | 4,381 | 8.4 | 38 | 5 | 80t | 28 | 174 | 112.2 | 43 | 269 | 6.3 | 19 | 2 |
| 2015 | Packers | 16 | 16 | 572 | 347 | 60.7 | 3,821 | 6.7 | 31 | 8 | 65t | 46 | 314 | 92.7 | 58 | 344 | 5.9 | 18 | 1 |
| 2016 | Packers | 16 | 16 | 610 | 401 | 65.7 | 4,428 | 7.3 | 40 | 7 | 66t | 35 | 246 | 104.2 | 67 | 369 | 5.5 | 23 | 4 |
| 2017 | Packers | 7 | 7 | 238 | 154 | 64.7 | 1,675 | 7.0 | 16 | 6 | 72 | 22 | 168 | 97.2 | 24 | 126 | 5.3 | 18 | 0 |
| 2018 | Packers | 16 | 16 | 597 | 372 | 62.3 | 4,442 | 7.4 | 25 | 2 | 75t | 49 | 353 | 97.6 | 43 | 269 | 6.3 | 23 | 2 |
| 2019 | Packers | 16 | 16 | 569 | 353 | 62.0 | 4,002 | 7.0 | 26 | 4 | 74t | 36 | 284 | 95.4 | 46 | 183 | 4.0 | 17 | 1 |
| 2020 | Packers | 16 | 16 | 526 | 372 | 70.7 | 4,299 | 8.2 | 48 | 5 | 78t | 20 | 182 | 121.5 | 38 | 149 | 3.9 | 14 | 3 |
| 2021 | Packers | 16 | 16 | 531 | 366 | 68.9 | 4,115 | 7.7 | 37 | 4 | 75t | 30 | 188 | 111.9 | 33 | 101 | 3.1 | 18 | 3 |
| 2022 | Packers | 11 | 11 | 376 | 243 | 64.6 | 2,542 | 6.8 | 19 | 7 | 58t | 21 | 170 | 93.2 | 16 | 64 | 4.0 | 18 | 0 |
| TOTAL | .S | 224 | 217 | 7,494 | 4,894 | 65.3 | 57,902 | 7.7 | 468 | 100 | 93t | 519 | 3,508 | 104.0 | 701 | 3,436 | 4.9 | 35 | 34 |

AARON RODGERS' NFL POSTSEASON PASSING/RUSHING STATISTICS

| | | | | | | | | PASS | NG | | | | | | | RUS | SHING | | |
|-------|---------|----|----|------|------|------|-------|------|----|------|-----|----|-----|-------|-----|------|-------|----|----|
| DATE | TEAM | GP | GS | ATT. | CMP. | PCT. | YDS | AVG. | TD | INT. | LG | SK | LST | RATE | NO. | YDS. | AVG. | LG | TD |
| 2007 | Packers | 1 | 0 | 0 | 0 | 0.0 | 0 | 0.0 | 0 | 0 | 0 | 0 | 0 | 0.0 | 0 | 0 | 0.0 | 0 | 0 |
| 2009 | Packers | 1 | 1 | 42 | 28 | 66.7 | 423 | 10.1 | 4 | 1 | 44 | 5 | 19 | 121.4 | 3 | 13 | 4.3 | 13 | 1 |
| 2010 | Packers | 4 | 4 | 132 | 90 | 68.2 | 1,094 | 8.3 | 9 | 2 | 38 | 8 | 53 | 109.8 | 14 | 54 | 3.9 | 25 | 2 |
| 2011 | Packers | 1 | 1 | 46 | 26 | 56.5 | 264 | 5.7 | 2 | 1 | 21 | 4 | 23 | 78.5 | 7 | 66 | 9.4 | 16 | 0 |
| 2012 | Packers | 2 | 2 | 72 | 49 | 68.1 | 531 | 7.4 | 3 | 1 | 44 | 4 | 33 | 97.6 | 5 | 40 | 8.0 | 17 | 0 |
| 2013 | Packers | 1 | 1 | 26 | 17 | 65.4 | 177 | 6.8 | 1 | 0 | 26 | 4 | 20 | 97.8 | 2 | 11 | 5.5 | 9 | 0 |
| 2014 | Packers | 2 | 2 | 69 | 43 | 62.3 | 494 | 7.2 | 4 | 2 | 46t | 3 | 26 | 91.1 | 4 | 8 | 2.0 | 12 | 0 |
| 2015 | Packers | 2 | 2 | 80 | 45 | 56.3 | 471 | 5.9 | 4 | 1 | 60 | 2 | 15 | 84.9 | 3 | 20 | 6.7 | 19 | 0 |
| 2016 | Packers | 3 | 3 | 128 | 80 | 62.5 | 1,004 | 7.8 | 9 | 2 | 42t | 10 | 79 | 103.8 | 8 | 62 | 7.8 | 28 | 0 |
| 2019 | Packers | 2 | 2 | 66 | 47 | 71.2 | 569 | 8.6 | 4 | 2 | 65 | 5 | 38 | 104.9 | 6 | 14 | 2.3 | 14 | 0 |
| 2020 | Packers | 2 | 2 | 84 | 56 | 66.7 | 642 | 7.6 | 5 | 1 | 58t | 5 | 32 | 104.4 | 4 | -3 | -0.8 | 1t | 1 |
| 2021 | Packers | 1 | 1 | 29 | 20 | 69.0 | 225 | 7.8 | 0 | 0 | 75 | 5 | 29 | 91.9 | 0 | 0 | 0.0 | 0 | 0 |
| TOTAL | .S | 22 | 21 | 774 | 501 | 64.7 | 5,894 | 7.6 | 45 | 13 | 75 | 55 | 367 | 100.1 | 56 | 285 | 5.1 | 28 | 4 |

SINGLE-GAME HIGHS: QUARTERBACK

| Pass Attempts | 61 vs. Detroit Lions, Nov 15, 2015 | Passer Rating | 158.3 vs. Oakland Raiders, Oct 20, 2019 |
|-----------------------|---|---------------|---|
| | 56 vs. Chicago Bears, Oct 20, 2016 | | 155.4 at Cleveland Browns, Oct 25, 2009 |
| Pass Completions | 39 vs. Chicago Bears, Oct 20, 2016 | Rush Attempts | 12 at Atlanta Falcons, Nov 28, 2010 |
| | 37 at New York Jets, Dec 23, 2018 | | 10 at Detroit Lions, Jan 01, 2017 |
| Yards Passing | 480 vs. Washington Redskins, Sep 15, 2013 | Rushing Yards | 60 at Atlanta Falcons, Oct 30, 2016 |
| | 442 at New York Jets, Dec 23, 2018 | | 57 at Indianapolis Colts, Oct 07, 2012 |
| | 1 more at 442. | Longest Runs | 35 vs. Minnesota Vikings, Nov 01, 2009 |
| TD Passes | 6 vs. Chicago Bears, Nov 09, 2014 | | 27t vs. Detroit Lions, Dec 09, 2012 |
| | 6 at Houston Texans, Oct 14, 2012 | | 1 more at 27. |
| Long Passes | 93t vs. St. Louis Rams, Oct 16, 2011 | Rushing TDs | 2 at New York Jets, Dec 23, 2018 |
| | 86t vs. Miami Dolphins, Oct 17, 2010 | | 2 vs. Denver Broncos, Oct 02, 2011 |
| Completion Percentage | 86.4 vs. Carolina Panthers, Oct 19, 2014 | | |
| | 84.0 vs. Tennessee Titans, Dec 27, 2020 | | |
| | | | |

SINGLE-GAME HIGHS - POSTSEASON: QUARTERBACK

| Pass Attempts | 48 vs. Tampa Bay Buccaneers, Jan 24, 2021 46 vs. New York Giants, Jan 15, 2012 | Passer Rating | 136.8 at Atlanta Falcons, Jan 15, 2011 125.4 vs. Dallas Cowboys, Jan 11, 2015 |
|-----------------------|--|-----------------|--|
| Pass Completions | 33 vs. Tampa Bay Buccaneers, Jan 24, 2021 31 at San Francisco 49ers, Jan 19, 2020 | Rush Attempts | 7 vs. New York Giants, Jan 15, 2012 7 at Chicago Bears, Jan 23, 2011 |
| | 1 more at 31. | Rushing Yards | 66 vs. New York Giants, Jan 15, 2012 |
| Yards Passing | 423 at Arizona Cardinals, Jan 10, 2010 | | 46 at Atlanta Falcons, Jan 22, 2017 |
| | 366 at Atlanta Falcons, Jan 15, 2011 | Rushing Average | 9.4 vs. New York Giants, Jan 15, 2012 |
| TD Passes | 4 vs. New York Giants, Jan 08, 2017 | | 5.6 at Chicago Bears, Jan 23, 2011 |
| | 4 at Arizona Cardinals, Jan 10, 2010 | Longest Runs | 28 at Atlanta Falcons, Jan 22, 2017 |
| Long Passes | 75 vs. San Francisco 49ers, Jan 22, 2022 | | 25 at Chicago Bears, Jan 23, 2011 |
| | 65 at San Francisco 49ers, Jan 19, 2020 | Rushing TDs | 1 vs. Los Angeles Rams, Jan 16, 2021 |
| Completion Percentage | 86.1 at Atlanta Falcons, Jan 15, 2011 | | 1 at Chicago Bears, Jan 23, 2011 |
| | 79.5 at San Francisco 49ers, Jan 19, 2020 | | 2 more at 1. |

| 09/14/08 at Lions 24 328 13.7 62 3 10/05/08 FALCONS 25 313 12.5 44t 3 11/02/08 at Titans 22 314 14.3 52 1 12/28/08 LIONS 21 308 14.7 71t 3 10/05/09 at Vikings 26 384 14.8 62t 2 10/05/09 at Vikings 26 384 14.8 62t 2 11/22/09 at Lions 29 558 12.3 47t 28 11/22/09 at Lions 28 348 12.4 68 33 12/20/09 at Steelers 26 383 14.7 83t 3 09/27/10 at Bears 34 316 9.3 28 1 10/17/10 DOLPHINS 18 313 17.4 86t 1 11/28/10 at Falcons 26 344 13.2 35 1 12/26/10 GIANTS 27 312 11.6 | 300-YAI | RD PASSING GAM | IES (69): REGULAR | -SEASON YDS. | AVG. | LG | TD |
|---|----------|----------------|-------------------|-----------------|------|-----|----|
| 100508FALCONS2531312.544t33110208uThans2231414.3521100509at Vikings2638414.862t22101809LONS2938612.347.122112209JENS2834812.46833122099at lons2834812.46833122009at lons2834812.46833122009at lons2834812.46833122009at lons263831.780t1112101at Vikings223013.747481122010at latons2634413.2351122010GIANTS2540416.280t431220010GIANTS273121636321002111BRONCOS2940814.161442009111ANNTS1831617.693133102311at Panthers193083030114421040111at Giants2836913.23344090912at Wings2433514.07143122014at Giants2836513.07344124111at Giants2836513.07344129141at Giants2133< | | | NO. | | | | |
| 11/02/08 al Tians 22 314 14.3 52 1 12/20/08 LONS 21 308 14.7 711 3 10/18/09 LONS 29 358 12.3 471 22 10/18/09 LONS 29 358 12.3 471 22 11/22/09 at Steelers 26 383 14.7 831 33 12/20/09 at Steelers 26 383 14.7 831 33 09/27/10 at Steelers 26 384 13.2 466 11 11/21/0 at Vikings 22 301 13.7 47 46 11/21/10 at Vikings 22 301 13.7 47 46 11/21/10 at Vikings 22 301 13.7 47 46 10/21/1 B/NOS 29 406 14.1 61 44 09/81/1 at Alenters 19 308 15.2 70t 22 10/61/1 at Alenters 19 308 15.2 70t 22 10/61/1 At Monos 28 366 13.2 33 40 09/81/2 At Monos | | | | | | | |
| 122808 LIONS 21 308 14.7 711 3 100509 LIONS 26 384 14.8 621 2 11/2209 49ERS 32 344 10.8 641 2 11/2209 at Lons 28 343 10.8 641 2 11/2209 at Beers 26 333 14.7 631 3 09/27/0 at Beers 34 316 9.3 28 11 11/2100 at Seelers 26 344 13.2 35 11 11/22/01 at Kings 28 344 13.2 35 11 11/22/01 at Kings 25 344 13.2 35 14 11/22/01 at Kings 25 346 16.2 844 2 11/22/01 at Ratons 29 308 16.2 844 2 10/02/11 at Ratons 28 366 15.2 701 22 10/02/11 at Aleons 28 369 13.2 33 44 04/04/14 at Sa 30 303 14.1 481 66 10/21/1 at Ratons 27 < | | | | | | | |
| 100509 at Vikings 26 384 14.8 621 2 1017800 LONS 29 356 12.3 471 2 11/2200 at Lons 28 348 12.4 68 33 12/2009 at Lons 28 348 12.4 68 33 12/2009 at Steelers 26 383 14.7 681 31 10/17/10 DOLPHINS 18 313 17.4 861 17 11/22/10 at Cons 26 344 15.2 801 44 090811 at Nams 25 404 16.2 801 44 0908111 Athlers 19 308 14.1 61 44 0908111 athlers 29 408 14.1 61 44 0908111 athlers 28 396 15.2 701 23 102211 BRONCOS 29 408 14.1 61 46 1029111 at Athers 28 396 15.2 701 23 102011 at Athers 28 396 15.2 701 24 102011 at Athers 28 | | | | | | | |
| 10/18/09 LONS 29 358 12.3 471 2 11/22/00 44 10.8 641 2 11/22/00 at Stelers 32 344 10.8 641 2 11/22/00 at Stelers 26 383 14.7 831 33 10/17/10 0LPHINS 18 313 17.4 661 1 11/22/10 at Vikings 22 301 13.7 47 44 11/22/10 at Vikings 22 301 13.7 47 44 11/22/10 at Vikings 22 301 13.7 47 44 11/22/10 at Almos 26 344 13.2 35 14 11/22/11 at Pathers 19 308 16.2 841 22 10/02/11 at Pathers 19 308 14.1 61 24 33 34 10/02/11 at Alons 28 366 13.2 33 44 33 34 33 34 10/24/11 | | | | | | | |
| 11/22/09 49ERS 32 344 10.8 641 2 11/22/09 at Lons 28 348 12.4 68 3 09/27/10 at Bears 34 318 9.3 28 1 10/17/10 00.PHINS 18 313 17.4 861 1 11/22/10 at Fatons 26 344 13.2 35 1 11/22/10 at Fatons 26 344 13.2 35 1 11/22/10 at Fatons 25 404 16.2 801 4 009/01 AINTS 27 312 11.6 36 33 09/111 at Pathers 19 308 16.2 841 2 1002/11 at Fatons 26 396 15.2 701 2 1002/11 at Fatons 24 335 14.0 791 33 1024/11 at Gants 28 369 13.2 33 44 09/30/12 ASINTS 31 319 10.3 20 44 10/41/12 at Fatons 21 333 15.9 38 33 12/23/12 at Rons 30 | | | | | | | |
| 11/26/09 at Lons 28 348 12.4 68 33 12/2000 at Stelers 26 383 14.7 831 3 09/27/10 at Bears 34 316 9.3 28 1 01/17/10 0L/HINS 18 313 17.4 861 1 11/2/10 at Facons 26 344 13.2 35 1 11/2/10 at Facons 26 344 13.2 35 1 09/10/11 at Facons 27 312 11.6 36 33 09/11 at Facons 26 396 15.2 701 22 10/2/11 Bt/MCOS 29 406 14.1 61 44 10/2/11 Bt/MCOS 29 406 15.2 701 22 10/2/11 Bt/MCOS 29 406 15.2 701 23 10/2/11 at BmS 28 365 15.0 73 4 10/2/11 at Gaints 28 365 13.0 13< | | | | | | | |
| 122009 at Steelers 26 383 14.7 831 3 0927/10 at Bears 34 316 9.3 28 1 1017/10 DOLPHINS 18 313 17.4 86t 1 11/2/10 at Vikings 22 301 13.7 47 44 11/2/10 at Vikings 22 301 13.7 47 44 11/2/10 at Vikings 25 404 16.2 80t 4 11/2/11 at NiTS 27 312 11.6 36 33 09/18/11 at Panthers 19 308 16.2 84t 22 10/02/11 at Falcons 26 396 15.2 70t 23 10/16/11 RAMS 18 316 17.6 93t 33 10/2/11 at Kings 24 335 14.0 79t 33 11/2/11 at Giants 28 396 13.2 33 44 09/30/12 49ENS 30 303 10.1 49 22 09/30/12 at Giants 27 342 12.7 34 33 12/2/12 at Rams <td< td=""><td></td><td></td><td></td><td></td><td></td><td></td><td></td></td<> | | | | | | | |
| 99/27/10 at Bears 34 316 9.3 28 1 101/71/0 DDLPHINS 18 313 17.4 86t 1 11/21/0 at Vikings 22 301 13.7 47 44 11/21/0 at Vikings 22 301 13.7 47 44 09/07/1 GIANTS 25 404 16.2 80r 4 09/07/11 SAINTS 27 312 11.6 36 33 10/21/11 BRONCOS 29 408 14.1 61 44 10/09/11 at Panthers 19 306 15.2 70t 2 10/21/1 at Roncos 28 366 15.2 70t 3 11/24/11 at Lions 22 307 14.0 651 2 12/04/11 at Giants 28 366 13.2 33 44 09/01/2 SAINTS 31 319 10.3 20 44 10/41/12 at Rams 30 342 11.4 48t 6 10/21/12 at Rams 31 319 10.3 20 44 10/21/12 at Rams 17 <t< td=""><td></td><td></td><td></td><td></td><td></td><td></td><td></td></t<> | | | | | | | |
| 10/17/10 DOLPHINS 18 313 17.4 861 1 11/21/10 at Vikings 22 301 13.7 47 4 11/22/10 at Facons 26 344 13.2 35 14 09/08/11 SAINTS 27 312 11.6 36 39 09/18/11 at Facons 27 312 11.6 36 39 09/18/11 at Facons 26 396 15.2 701 22 10/02/11 BNOCOS 29 408 14.1 61 44 10/02/11 RAMS 18 316 17.6 931 33 10/23/11 at Vikings 24 335 14.0 791 33 10/24/11 at Giants 28 369 13.2 33 4 09/09/12 49ERS 30 303 10.1 49 20 09/09/12 at Ams 30 342 11.4 52 33 10/21/12 at Rams 30 342 11.4 52 33 10/21/12 at Rams 30 342 11.4 52 34 10/21/12 at Rams 30 </td <td></td> <td></td> <td></td> <td></td> <td></td> <td></td> <td></td> | | | | | | | |
| 11/21/10 at Vikings 22 301 13.7 47 4 11/22/10 at Falcons 26 344 13.2 35 1 12/26/10 GIANTS 25 404 16.2 80t 44 0/00/11 SIANTS 27 312 11.6 36 33 09/18/11 at Panthers 19 308 16.2 84t 22 10/02/11 at Falcons 26 396 15.2 70t 23 10/23/11 at Vikings 24 335 14.0 79t 33 10/24/11 at Giants 28 369 13.2 33 44 09/09/12 49ERS 30 303 10.1 49 22 09/09/12 at Mams 30 342 11.4 45 33 10/24/12 at Rams 30 342 11.4 45 33 11/22/12 at Giants 28 365 13.0 73 44 09/08/13 at Genes 21 333 15.9< | | | | | | | |
| 11/28/10 at Falcons 26 344 13.2 35 1 12/28/10 GIANTS 25 404 16.2 80t 4 90/08/11 SAINTS 27 312 11.6 36 33 91/01/1 at Panthers 19 306 16.2 84t 2 10/02/11 BRONCOS 29 408 14.1 61 44 10/02/11 at Panthers 18 316 17.6 93t 33 11/24/11 at Usings 24 335 14.0 79t 33 11/24/11 at Usings 22 307 14.0 65t 22 12/04/11 at Giants 28 369 13.2 33 4 09/01/2 SAINTS 31 319 10.3 20 44 10/14/12 at Paras 24 338 14.1 48t 66 10/21/12 at Rams 30 303 10.1 49 20 33 159 38 33 130 14 | | | | | | | |
| 1228/10 GIANTS 25 404 16.2 80t 4 0008/11 SAINTS 27 312 11.6 36 3 09/18/11 at Panthers 19 308 16.2 84t 22 00/16/11 at Panthers 29 408 14.1 161 4 10/02/11 BKONCOS 29 408 15.2 70t 22 10/16/11 at Vikings 24 335 14.0 79t 33 10/23/11 at Vikings 22 307 14.0 66t 22 12/24/11 at Giants 28 369 13.2 33 44 09/03/12 SHENS 30 303 10.1 49 22 09/03/12 at Rams 30 342 11.4 52 33 12/24/12 at Rams 30 342 11.4 52 33 12/23/12 TTANS 27 342 12.7 34 33 12/24/12 at Rams 17 315 15.5 | | | | | | | |
| 9908/11 SAINTS 27 312 11.6 36 3 907/8/11 at Panthers 19 308 16.2 84t 2 1002/11 BRONCOS 29 408 14.1 61 4 1002/11 BRONCOS 29 408 14.1 61 2 10/16/11 BRONCOS 26 396 15.2 70t 2 10/16/11 RAMS 18 316 17.6 93t 33 10/23/11 at Vikings 24 335 14.0 79t 33 11/24/11 at Giants 28 369 13.2 33 44 09/31/2 SAINTS 31 319 10.3 20 44 10/14/12 at Fexans 24 338 14.1 48t 66 10/21/12 at Rams 30 342 11.4 52 33 12/24/2 at Rams 27 342 12.7 34 33 12/30/12 at Vikings 28 365 13.0 73 44 9096/13 at Bears 21 333 15.9 38 33 9/15/13 COMMANDERS 34 <td>11/28/10</td> <td>at Falcons</td> <td>26</td> <td>344</td> <td>13.2</td> <td>35</td> <td>1</td> | 11/28/10 | at Falcons | 26 | 344 | 13.2 | 35 | 1 |
| 09/18/11 at Panthers 19 308 16.2 841 2 10/02/11 BRONCOS 29 408 14.1 61 4 10/02/11 at Ralcons 26 396 15.2 701 22 10/17/11 RLMS 18 316 17.6 931 33 10/23/11 at Vikings 24 335 14.0 791 33 11/24/11 at Lions 22 307 14.0 651 22 12/04/11 at Giants 28 369 13.2 33 44 09/01/2 SAINTS 31 319 10.3 20 44 10/14/12 at Rams 30 342 11.4 481 66 10/21/12 at Rams 30 342 11.4 52 33 12/23/12 at Kings 28 365 13.0 73 44 09/04/13 at Genrs 21 333 15.9 38 33 09/15/13 COMMANDERS 34 480 14.1 57 44 10/13/13 at Bears 25 318 12.7 481 29 09/13/14 at Bears | 12/26/10 | GIANTS | 25 | 404 | 16.2 | 80t | 4 |
| 1002/11 BRONCOS 29 408 14.1 61 4 1006/11 at Falcons 26 396 15.2 701 2 1016/11 RANS 18 316 17.6 931 3 10/23/11 at Vikings 24 335 14.0 791 3 10/24/11 at Giants 28 369 13.2 33 4 90/09/12 49FRS 30 303 10.1 49 22 90/30/12 SAINTS 31 319 10.3 20 44 10/21/12 at Rams 30 342 11.4 52 33 12/23/12 TTANS 27 342 12.7 34 33 12/23/12 at Rams 21 333 15.9 38 30 12/23/12 at Avens 17 315 18.5 641 11 12/23/13 at Bears 25 318 12.7 481 22 12/24/14 JERS 28 418 14.9 701 <td>09/08/11</td> <td>SAINTS</td> <td>27</td> <td>312</td> <td>11.6</td> <td>36</td> <td>3</td> | 09/08/11 | SAINTS | 27 | 312 | 11.6 | 36 | 3 |
| 1009/11 at Falcons 26 396 15.2 701 2 101/4/11 RAMS 18 316 17.6 931 3 1023/11 at Vikings 24 335 14.0 791 3 11/24/11 at Giants 28 369 13.2 33 4 09/09/12 49ERS 30 303 10.1 49 22 09/09/12 44 10.13 20 44 10/14/12 at Rams 30 342 11.4 52 3 10/21/12 at Rams 30 342 12.7 34 33 12/23/12 tittANS 27 342 12.7 34 33 12/30/12 at Warss 21 333 15.9 38 33 12/23/13 at Bears 25 318 12.7 48 22 12/24/3 at Bears 22 302 13.3 36 34 12/24/3 at Bears 22 302 13.5 44 33 <tr< td=""><td>09/18/11</td><td>at Panthers</td><td>19</td><td>308</td><td>16.2</td><td>84t</td><td>2</td></tr<> | 09/18/11 | at Panthers | 19 | 308 | 16.2 | 84t | 2 |
| 10/16/11 RAMS 18 316 17.6 931 3 10/23/11 at Ukings 24 335 14.0 79t 3 11/24/11 at Lions 22 307 14.0 65t 2 12/04/11 at Giants 28 369 13.2 33 44 09/04/2 9FRS 30 303 10.1 49 2 09/04/2 4FRS 31 319 10.3 20 44 10/14/12 at Fexans 24 338 14.1 48t 66 10/21/2 at Rams 30 342 11.4 52 33 12/23/12 at Wings 28 365 13.0 73 44 09/04/3 at 49ers 21 333 15.9 38 33 09/15/3 COMMANDERS 34 480 14.1 57 44 10/24/3 at Bears 25 316 13.8 80t 33 09/14/4 JETS 28 418 14.9 70t | 10/02/11 | BRONCOS | 29 | 408 | 14.1 | 61 | 4 |
| 10/23/11 at Vikings 24 335 14.0 79t 3 11/24/11 at Lions 22 307 14.0 66t 2 12/04/11 at Gants 28 369 13.2 33 4 09/03/12 49ERS 30 303 10.1 49 2 09/30/12 At Texans 24 338 14.1 48t 66 10/21/12 at Rams 30 342 11.4 52 33 12/23/12 ITTANS 27 342 12.7 34 33 12/23/12 at Wikings 28 365 13.0 73 44 09/08/13 at 49ers 21 333 15.9 38 33 12/30/13 at Ravens 17 315 18.5 64t 11 12/29/13 at Bears 25 318 12.7 48t 22 09/14/14 JETS 28 418 14.9 70t 11 10/26/4 at Saints 28 131 15.5 | 10/09/11 | at Falcons | 26 | 396 | 15.2 | 70t | 2 |
| 11/24/11 at Lions 22 307 14.0 651 2 12/04/11 at Giants 28 369 13.2 33 4 09/03/12 24FRS 30 303 10.1 49 2 09/30/12 SAINTS 31 319 10.3 20 4 10/14/12 at Texans 24 338 14.1 48t 66 10/21/12 at Rams 30 342 11.4 52 33 12/23/12 TITANS 27 342 12.7 34 33 12/23/12 at Wings 28 365 13.0 73 4 0908/13 at Agers 21 333 15.9 38 3 09/15/13 COMMANDERS 34 480 1.1 57 4 2 09/14/14 JETS 25 318 12.7 48t 2 2 09/14/14 JETS 25 346 13.8 80t 3 3 09/26/14 at Bears 22 < | 10/16/11 | RAMS | 18 | 316 | 17.6 | 93t | 3 |
| 12/04/11 at Giants 28 369 13.2 33 4 09/09/12 49ERS 30 303 10.1 49 22 09/30/12 SAINTS 31 319 10.3 20 44 10/14/12 at Texans 24 338 14.1 48t 66 10/21/12 at Texans 30 342 11.4 52 33 12/23/12 TITANS 27 342 12.7 34 33 12/20/12 at Vikings 28 365 13.0 73 44 09/08/13 at 49ers 21 333 15.9 38 33 09/15/13 COMMANDERS 34 480 14.1 57 44 10/13/13 at Ravens 17 315 18.5 64t 11 12/29/14 at Bears 22 302 13.7 46 44 10/26/14 at Saints 28 418 14.9 70t 11 11/09/14 BEARS 18 315 17.5 | 10/23/11 | at Vikings | 24 | 335 | 14.0 | 79t | 3 |
| 09/09/12 49ERS 30 303 10.1 49 2 09/30/12 SAINTS 31 319 10.3 20 44 10/14/12 at Texans 24 338 14.1 48t 66 10/21/12 at Rams 30 342 11.4 52 33 12/23/12 TTANS 27 342 12.7 34 33 12/23/12 at Nams 21 333 15.9 38 33 09/06/13 at 49ers 21 333 15.9 38 33 09/15/13 COMMANDERS 34 480 14.1 57 44 10/13/13 at Ravens 17 315 18.5 64t 1 12/29/14 JETS 25 316 12.7 48t 2 09/14/14 JETS 25 316 13.7 46 44 10/26/14 at Bars 22 302 13.7 46 33 11/09/14 BEARS 18 315 17.5 73t | 11/24/11 | at Lions | 22 | 307 | 14.0 | 65t | 2 |
| 09/30/12 SAINTS 31 319 10.3 20 4 10/14/12 at Texans 24 338 14.1 48t 6 10/21/12 at Rams 30 342 11.4 52 33 12/23/12 TTANS 27 342 12.7 34 33 12/30/12 at Vikings 28 365 13.0 73 44 09/08/13 at 9ers 21 333 15.9 38 33 09/13/13 COMMANDERS 34 480 14.1 57 4 10/13/13 at Revens 17 315 18.5 64t 1 11/229/13 at Bears 25 318 12.7 48t 22 09/14/14 JETS 25 346 13.8 80t 33 09/28/14 at Bears 22 302 13.7 46 4 10/29/14 at Saints 28 418 14.9 70t 1 11/09/14 BEARS 18 315 17.5 < | 12/04/11 | at Giants | 28 | 369 | 13.2 | 33 | 4 |
| 10/14/12 at Texans 24 338 14.1 48t 6 10/21/12 at Rams 30 342 11.4 52 33 12/23/12 TITANS 27 342 12.7 34 33 12/30/12 at Vikings 28 365 13.0 73 44 09/08/13 at 49ers 21 333 15.9 38 33 09/15/13 COMMANDERS 34 480 14.1 57 44 10/13/13 at Ravens 17 315 18.5 64t 14 12/29/13 at Bears 25 346 13.8 80t 33 09/14/14 JETS 25 346 13.8 80t 33 09/28/14 at Bears 28 418 14.9 70t 11 11/09/14 BEARS 18 315 17.5 73t 66 11/16/14 EAGLES 22 341 15.5 64 33 11/09/14 BEARS 18 313 13.9 | 09/09/12 | 49ERS | 30 | 303 | 10.1 | 49 | 2 |
| 10/21/12 at Rams 30 342 11.4 52 3 12/23/12 TITANS 27 342 12.7 34 3 12/30/12 at Vikings 28 365 13.0 73 44 09/08/13 at 49ers 21 333 15.9 38 30 09/15/13 COMMANDERS 34 480 14.1 57 44 10/13/13 at Ravens 17 315 18.5 64t 11 12/29/13 at Bears 25 318 12.7 48t 22 09/14/14 JETS 25 346 13.8 80t 30 09/28/14 at Bears 22 302 13.7 46 44 10/26/14 at Bears 28 418 14.9 70t 11 11/09/14 BEARS 18 315 17.5 73t 66 11/16/14 EAGLES 22 341 15.5 64 33 12/20/14 FALCONS 24 327 13.6 | 09/30/12 | SAINTS | 31 | 319 | 10.3 | 20 | 4 |
| 12/23/12 TITANS 27 342 12.7 34 3 12/30/12 at Vikings 28 365 13.0 73 4 09/08/13 at 49ers 21 333 15.9 38 33 09/15/13 COMMANDERS 34 480 14.1 57 4 10/13/13 at Ravens 17 315 18.5 64t 1 12/29/13 at Bears 25 318 12.7 48t 2 09/14/14 JETS 25 346 13.8 80t 3 09/28/14 at Bears 22 302 13.7 46 4 10/26/14 at Saints 28 418 14.9 70t 1 11/09/14 BEARS 18 315 17.5 73t 6 11/10/14 EAGLES 22 341 15.5 64 33 11/20/14 PATRIOTS 24 368 15.3 45t 2 12/21/14 at Buccaneers 31 318 10.3 | 10/14/12 | at Texans | 24 | 338 | 14.1 | 48t | 6 |
| 12/30/12 at Vikings 28 365 13.0 73 4 09/08/13 at 49ers 21 333 15.9 38 33 09/15/13 COMMANDERS 34 480 14.1 57 4 10/13/13 at Ravens 17 315 18.5 64t 1 12/29/13 at Bears 25 318 12.7 48t 2 09/14/14 JETS 25 346 13.8 80t 33 09/28/14 at Bears 22 302 13.7 46 4 10/26/14 at Saints 28 418 14.9 70t 1 11/09/14 BEARS 18 315 17.5 73t 66 11/10/14 PATRIOTS 24 368 15.3 45t 22 12/21/14 at Buccaneers 31 318 10.3 30 11 09/28/15 CHIEFS 24 333 3.9 52 55 11/08/16 at Panthers 25 369 14.8 </td <td>10/21/12</td> <td>at Rams</td> <td>30</td> <td>342</td> <td>11.4</td> <td>52</td> <td>3</td> | 10/21/12 | at Rams | 30 | 342 | 11.4 | 52 | 3 |
| 09/08/13 at 49er 21 333 15.9 38 3 09/15/13 COMMANDERS 34 480 14.1 57 4 10/13/13 at Ravens 17 315 18.5 64t 1 12/29/13 at Bears 25 318 12.7 48t 2 09/14/14 JETS 25 346 13.8 80t 33 09/28/14 at Bears 22 302 13.7 46 4 10/26/14 at Saints 28 418 14.9 70t 1 11/09/14 BEARS 18 315 17.5 73t 6 11/16/14 EAGLES 22 341 15.5 64 33 11/20/14 FALCONS 24 368 15.3 45t 2 12/20/14 FALCONS 24 327 13.6 60t 33 12/21/14 tBucaneers 31 318 10.3 30 1 10/20/16 BEARS 39 326 8.4 25 | 12/23/12 | TITANS | 27 | 342 | 12.7 | 34 | 3 |
| 09/15/13COMMANDERS3448014.157410/13/13at Ravens1731518.564t112/29/13at Bears2531812.748t209/14/14JETS2534613.880t309/28/14at Bears2230213.746410/26/14at Saints2841814.970t111/09/14BEARS1831517.573t6611/16/14EAGLES2234115.5643311/20/14PATRIOTS2436815.345t212/08/14FALCONS2432713.660t312/21/14at Buccaneers3131810.3301109/28/15CHIEFS2433313.9525511/08/15at Panthers2536914.853t411/21/16at Commanders2635113.5473311/28/16at Commanders2635113.5473311/28/16at Commanders2635113.544401/01/17at Lions2730011.139409/10/17SEAHAWKS2831111.132t109/17/17at Lions3334310.433t209/24/17BENGALS2831311.27233 <td< td=""><td>12/30/12</td><td>at Vikings</td><td>28</td><td>365</td><td>13.0</td><td>73</td><td>4</td></td<> | 12/30/12 | at Vikings | 28 | 365 | 13.0 | 73 | 4 |
| 10/13/13at Ravens1731518.564t112/29/13at Bears2531812.748t209/14/14JETS2534613.880t309/28/14at Bears2230213.746410/26/14at Saints2841814.970t111/09/14BEARS1831517.573t611/16/14EAGLES2234115.564311/30/14PATRIOTS2436815.345t212/08/14FALCONS2432713.660t312/21/14at Buccaneers3131810.330109/28/15CHIEFS2433313.9525511/08/15at Panthers2536914.853t4411/15/15LIONS353339.5322211/20/16BEARS393268.4253311/13/16at Titans3137112.0462211/20/16at Commanders2635113.5473311/28/16at Eagles3031310.4502212/24/16VIKINGS2831111.1394409/10/17SEAHAWKS2831111.1394409/10/17SEAHAWKS2831310.433t2209/24/17 <t< td=""><td>09/08/13</td><td>at 49ers</td><td>21</td><td>333</td><td>15.9</td><td>38</td><td>3</td></t<> | 09/08/13 | at 49ers | 21 | 333 | 15.9 | 38 | 3 |
| 12/29/13at Bears2531812.748t209/14/14JETS2534613.8801309/28/14at Bears2230213.746410/26/14at Saints2841814.970t111/09/14BEARS1831517.573t6611/16/14EAGLES2234115.5643311/30/14PATRIOTS2436815.345t2212/08/14FALCONS2432713.660t3312/21/14at Buccaneers3131810.330109/28/15CHIEFS2433313.9525511/08/15at Panthers2536914.853t4411/15/15LIONS353339.5322210/20/16BEARS393268.4253311/13/16at Titans3137112.0462211/20/16at Commanders2635113.5473311/28/16at Eagles3031310.4502212/24/16VIKINGS2831111.1394409/10/17SEAHAWKS2831111.1394409/10/17BENGALS2831310.433t2209/24/17BENGALS2831311.2723310/07/18< | 09/15/13 | COMMANDERS | 34 | 480 | 14.1 | 57 | 4 |
| 09/14/14JETS2534613.8801309/28/14at Bears2230213.746410/26/14at Saints2841814.9701111/09/14BEARS1831517.573t6611/16/14EAGLES2234115.5643311/30/14PATRIOTS2436815.345t2212/08/14FALCONS2432713.660t3312/21/14at Buccaneers3131810.330109/28/15CHIEFS2433313.9525511/08/15at Panthers2536914.853t4411/15/15LIONS353339.5322211/20/16BEARS393268.4253311/21/16at Commanders2635113.5473311/28/16at Eagles3031310.4502212/24/16VIKINGS2831111.132t1109/10/17SEAHAWKS2831111.132t1109/10/17BENGALS2831311.2723310/07/18at Lions3244213.85434 | 10/13/13 | at Ravens | 17 | 315 | 18.5 | 64t | 1 |
| 09/14/14JETS2534613.8801309/28/14at Bears2230213.7464410/26/14at Saints2841814.9701111/09/14BEARS1831517.573t6611/16/14EAGLES2234115.5643311/30/14PATRIOTS2436815.345t2212/08/14FALCONS2432713.660t3312/21/14at Buccaneers3131810.330109/28/15CHIEFS2433313.9525511/08/15at Panthers2536914.853t4411/15/15LIONS353339.5322211/20/16BEARS393268.4253311/21/16at Commanders2635113.5473311/28/16at Eagles3031310.4502212/24/16VIKINGS2831111.1394409/10/17SEAHAWKS2831111.132t1109/17/17at Falcons3334310.433t2209/24/17BENGALS2831311.2723310/07/18at Lions3244213.85434 | 12/29/13 | at Bears | 25 | 318 | 12.7 | 48t | 2 |
| 09/28/14at Bears2230213.746410/26/14at Saints2841814.970t111/09/14BEARS1831517.573t611/16/14EAGLES2234115.564311/30/14PATRIOTS2436815.345t2212/08/14FALCONS2432713.660t312/21/14at Buccaneers3131810.330109/28/15CHIEFS2433313.9525511/08/15at Panthers2536914.853t4411/15/15LIONS353339.5322210/20/16BEARS393268.4253311/13/16at Titans3137112.0462211/20/16at Commanders2635113.5473311/28/16at Eagles3031310.4502212/24/16VIKINGS2831111.1394409/10/17SEAHAWKS2831111.132t109/17/17BENGALS2831310.433t2209/24/17BENGALS2831311.2723310/07/18at Lions3244213.85434 | 09/14/14 | JETS | 25 | 346 | 13.8 | 80t | 3 |
| 10/26/14at Saints2841814.970t111/09/14BEARS1831517.573t611/16/14EAGLES2234115.564311/30/14PATRIOTS2436815.345t2212/08/14FALCONS2432713.660t312/21/14at Buccaneers3131810.330109/28/15CHIEFS2433313.9525511/08/15at Panthers2536914.853t411/15/15LIONS353339.5322210/20/16BEARS393268.4253311/13/16at Titans3137112.0462211/20/16at Commanders2635113.5473311/28/16at Eagles3031310.4502212/24/16VIKINGS2831111.132t1109/17/17at Lions2334310.433t209/24/17BENGALS2831311.2723310/07/18at Lions3244213.85434 | | | | | | | |
| 11/09/14BEARS1831517.573t611/16/14EAGLES2234115.564311/30/14PATRIOTS2436815.345t212/08/14FALCONS2432713.660t312/21/14at Buccaneers3131810.330109/28/15CHIEFS2433313.9525511/08/15at Panthers2536914.853t411/15/15LIONS353339.5322210/20/16BEARS393268.4253311/13/16at Titans3137112.0462211/20/16at Commanders2635113.5473311/28/16at Eagles3031310.4502212/24/16VIKINGS2831111.1394409/10/17SEAHAWKS2831111.132t1109/17/17at Falcons3334310.433t2209/24/17BENGALS2831311.2723310/07/18at Lions3244213.85434 | | | | | | | |
| 11/16/14EAGLES2234115.564311/30/14PATRIOTS2436815.3451212/08/14FALCONS2432713.6601312/21/14at Buccaneers3131810.330109/28/15CHIEFS2433313.9525511/08/15at Panthers2536914.853t4411/15/15LIONS353339.5322210/20/16BEARS393268.4253311/13/16at Titans3137112.0462211/20/16at Commanders2635113.5473311/28/16at Eagles3031310.4502212/24/16VIKINGS2834111.1394409/10/17SEAHAWKS2831111.132t109/17/17at Falcons3334310.433t2209/24/17BENGALS2831311.2723310/07/18at Lions3244213.85434 | | | | | | | |
| 11/30/14PATRIOTS2436815.3451212/08/14FALCONS2432713.660t312/21/14at Buccaneers3131810.330109/28/15CHIEFS2433313.952511/08/15at Panthers2536914.853t411/15/15LIONS353339.5322210/20/16BEARS393268.4253311/13/16at Titans3137112.0462211/20/16at Commanders2635113.5473311/28/16at Eagles3031310.4502212/24/16VIKINGS2834712.4484401/01/17at Lions2730011.1394409/10/17SEAHAWKS2831111.132t1109/17/17BENGALS2831310.433t209/24/17BENGALS2831311.2723310/07/18at Lions3244213.85434 | | | | | | | |
| 12/08/14FALCONS2432713.660t312/21/14at Buccaneers3131810.330109/28/15CHIEFS2433313.952511/08/15at Panthers2536914.853t411/15/15LIONS353339.5322210/20/16BEARS393268.4253311/13/16at Titans3137112.0462211/20/16at Commanders2635113.5473311/28/16at Eagles3031310.4502212/24/16VIKINGS2834712.4484401/01/17at Lions2730011.1394409/10/17SEAHAWKS2831111.132t1109/17/17at Falcons3334310.433t2209/24/17BENGALS2831311.2723310/07/18at Lions3244213.85434 | | | | | | | |
| 12/21/14at Buccaneers3131810.330109/28/15CHIEFS2433313.952511/08/15at Panthers2536914.853t411/15/15LIONS353339.532210/20/16BEARS393268.425311/13/16at Titans3137112.046211/20/16at Commanders2635113.547311/28/16at Eagles3031310.450212/24/16VIKINGS2834712.4484401/01/17at Lions2730011.1394409/10/17SEAHAWKS2831111.132t109/17/17BENGALS2831310.433t209/24/17BENGALS2831311.2723310/07/18at Lions3244213.85434 | | | | | | | |
| 09/28/15 CHIEFS 24 333 13.9 52 5 11/08/15 at Panthers 25 369 14.8 53t 4 11/15/15 LIONS 35 333 9.5 32 2 10/20/16 BEARS 39 326 8.4 25 3 11/13/16 at Titans 31 371 12.0 46 2 11/20/16 at Commanders 26 351 13.5 47 3 11/28/16 at Eagles 30 313 10.4 50 2 12/24/16 VIKINGS 28 347 12.4 48 4 01/01/17 at Lions 27 300 11.1 39 4 09/10/17 SEAHAWKS 28 311 11.1 32t 1 09/17/17 at Falcons 33 343 10.4 33t 2 09/24/17 BENGALS 28 313 11.2 72 | | | | | | | |
| 11/08/15at Panthers2536914.853t411/15/15LIONS353339.532210/20/16BEARS393268.425311/13/16at Titans3137112.046211/20/16at Commanders2635113.547311/28/16at Eagles3031310.4502212/24/16VIKINGS2834712.448401/01/17at Lions2730011.139409/10/17SEAHAWKS2831111.132t109/17/17at Falcons3334310.433t209/24/17BENGALS2831311.272310/07/18at Lions3244213.8543 | | | | | | | |
| 11/15/15LIONS353339.532210/20/16BEARS393268.425311/13/16at Titans3137112.046211/20/16at Commanders2635113.547311/28/16at Eagles3031310.450212/24/16VIKINGS2834712.448401/01/17at Lions2730011.139409/10/17SEAHAWKS2831111.132t109/17/17at Falcons3334310.433t209/24/17BENGALS2831311.272310/07/18at Lions3244213.8543 | | | | | | | |
| 10/20/16 BEARS 39 326 8.4 25 3 11/13/16 at Titans 31 371 12.0 46 2 11/20/16 at Commanders 26 351 13.5 47 3 11/28/16 at Eagles 30 313 10.4 50 2 12/24/16 VIKINGS 28 347 12.4 48 4 01/01/17 at Lions 27 300 11.1 39 4 09/10/17 SEAHAWKS 28 311 11.1 32t 1 09/17/17 at Falcons 33 343 10.4 33t 2 09/24/17 BENGALS 28 313 11.2 72 3 10/07/18 at Lions 32 442 13.8 54 3 | | | | | | | |
| 11/13/16at Titans3137112.046211/20/16at Commanders2635113.547311/28/16at Eagles3031310.450212/24/16VIKINGS2834712.448401/01/17at Lions2730011.139409/10/17SEAHAWKS2831111.132t109/17/17at Falcons3334310.433t209/24/17BENGALS2831311.272310/07/18at Lions3244213.8543 | | | | | | | |
| 11/20/16at Commanders2635113.547311/28/16at Eagles3031310.450212/24/16VIKINGS2834712.448401/01/17at Lions2730011.139409/10/17SEAHAWKS2831111.132t109/17/17at Falcons3334310.433t209/24/17BENGALS2831311.272310/07/18at Lions3244213.8543 | | | | | | | |
| 11/28/16at Eagles3031310.450212/24/16VIKINGS2834712.448401/01/17at Lions2730011.139409/10/17SEAHAWKS2831111.132t109/17/17at Falcons3334310.433t209/24/17BENGALS2831311.272310/07/18at Lions3244213.8543 | | | | | | | |
| 12/24/16 VIKINGS 28 347 12.4 48 4 01/01/17 at Lions 27 300 11.1 39 4 09/10/17 SEAHAWKS 28 311 11.1 32t 1 09/17/17 at Falcons 33 343 10.4 33t 2 09/24/17 BENGALS 28 313 11.2 72 3 10/07/18 at Lions 32 442 13.8 54 3 | | | | | | | |
| 01/01/17 at Lions 27 300 11.1 39 4 09/10/17 SEAHAWKS 28 311 11.1 32t 1 09/17/17 at Falcons 33 343 10.4 33t 2 09/24/17 BENGALS 28 313 11.2 72 3 10/07/18 at Lions 32 442 13.8 54 3 | | | | | | | |
| 09/10/17 SEAHAWKS 28 311 11.1 32t 1 09/17/17 at Falcons 33 343 10.4 33t 2 09/24/17 BENGALS 28 313 11.2 72 3 10/07/18 at Lions 32 442 13.8 54 3 | | | | | | | |
| 09/17/17 at Falcons 33 343 10.4 33t 2 09/24/17 BENGALS 28 313 11.2 72 3 10/07/18 at Lions 32 442 13.8 54 3 | | | | | | | |
| 09/24/17 BENGALS 28 313 11.2 72 3 10/07/18 at Lions 32 442 13.8 54 3 | | | | | | | |
| 10/07/18 at Lions 32 442 13.8 54 3 | | | | | | | |
| | | | | | | | |
| 10/10/18 49EKS 25 425 17.0 60 2 | | | | | | | |
| | 10/15/18 | 49580 | 25 | 425 | 17.0 | Uơ | 2 |

| 11/15/18 | at Seahawks | 21 | 332 | 15.8 | 57 | 2 |
|----------|-------------------------|-----------|------|------|-----|----|
| 12/23/18 | at Jets | 37 | 442 | 11.9 | 49t | 2 |
| 09/26/19 | EAGLES | 34 | 422 | 12.4 | 58 | 2 |
| 10/20/19 | RAIDERS | 25 | 429 | 17.2 | 74t | 5 |
| 10/27/19 | at Chiefs | 23 | 305 | 13.3 | 67t | 3 |
| 12/29/19 | at Lions | 27 | 323 | 12.0 | 33 | 2 |
| 09/13/20 | at Vikings | 32 | 364 | 11.4 | 45t | 4 |
| 10/05/20 | FALCONS | 27 | 327 | 12.1 | 29 | 4 |
| 11/05/20 | at 49ers | 25 | 305 | 12.2 | 52t | 4 |
| 11/15/20 | JAGUARS | 24 | 325 | 13.5 | 78t | 2 |
| 11/22/20 | at Colts | 27 | 311 | 11.5 | 47 | 3 |
| 10/10/21 | at Bengals | 27 | 344 | 12.7 | 59 | 2 |
| 11/21/21 | at Vikings | 23 | 385 | 16.7 | 75t | 4 |
| 11/28/21 | RAMS | 28 | 307 | 11.0 | 54 | 2 |
| 12/12/21 | BEARS | 29 | 341 | 11.8 | 38t | 4 |
| 300-YAF | RD PASSING GAMES (8): P | OSTSEASON | | | | |
| DATE | TEAM | NO. | YDS. | AVG. | LG | TD |
| 01/10/10 | at Cardinals | 28 | 423 | 15.1 | 44 | 4 |
| 01/15/11 | at Falcons | 31 | 366 | 11.8 | 34 | 3 |
| 02/06/11 | STEELERS | 24 | 304 | 12.7 | 38 | 3 |
| 01/11/15 | COWBOYS | 24 | 316 | 13.2 | 46t | 3 |
| 01/08/17 | GIANTS | 25 | 362 | 14.5 | 42t | 4 |
| 01/15/17 | at Cowboys | 28 | 355 | 12.7 | 35 | 2 |
| 01/19/20 | at 49ers | 31 | 326 | 10.5 | 65 | 2 |
| 01/24/21 | BUCCANEERS | 33 | 346 | 10.5 | 50t | 3 |
| | | | | | | |

| | | | | | | | PA | SSING | | | | | | | RUSHI | NG | |
|--------|---------------|-------|-----|-----|-------|------|------|-------|----|-----|-----|--------|-------|-----|-------|----|----|
| DATE | OPPONENT | P/S | ATT | CMP | YDS | PCT | Y/A | Y/C | TD | INT | LG | SK/YD | RATE | ATT | YDS | LG | TD |
| 09/11 | at Vikings | S | 34 | 22 | 195 | 64.7 | 5.7 | 8.9 | 0 | 1 | 23 | 4/33 | 67.6 | 1 | -1 | -1 | 0 |
| 09/18 | Bears | S | 25 | 19 | 234 | 76.0 | 9.4 | 12.3 | 2 | 0 | 55 | 3/23 | 131.1 | 5 | 10 | 7 | 0 |
| 09/25 | at Buccaneers | S | 35 | 27 | 255 | 77.1 | 7.3 | 9.4 | 2 | 1 | 40 | 1/7 | 103.9 | 1 | -1 | -1 | 0 |
| 10/02 | Patriots | S | 35 | 21 | 251 | 60.0 | 7.2 | 12.0 | 2 | 1 | 32 | 1/7 | 89.1 | 1 | 1 | 1 | 0 |
| 10/09 | Giants | S | 39 | 25 | 222 | 64.1 | 5.7 | 8.9 | 2 | 0 | 35 | 2/15 | 96.3 | 0 | 0 | 0 | 0 |
| 10/16 | Jets | S | 41 | 26 | 246 | 63.4 | 6.0 | 9.5 | 1 | 0 | 35 | 4/36 | 88.1 | 1 | 0 | 0 | 0 |
| 10/23 | at Commanders | S | 35 | 23 | 194 | 65.7 | 5.5 | 8.4 | 2 | 0 | 28 | 0/0 | 99.0 | 0 | 0 | 0 | 0 |
| 10/30 | at Bills | S | 30 | 19 | 203 | 63.3 | 6.8 | 10.7 | 2 | 1 | 37t | 2/13 | 91.4 | 1 | 11 | 11 | 0 |
| 11/06 | at Lions | S | 43 | 23 | 291 | 53.5 | 6.8 | 12.7 | 1 | 3 | 47 | 1/8 | 53.5 | 4 | 40 | 18 | 0 |
| 11/13 | Cowboys | S | 20 | 14 | 224 | 70.0 | 11.2 | 16.0 | 3 | 0 | 58t | 2/16 | 146.7 | 2 | 4 | 7 | 0 |
| 11/17 | Titans | S | 39 | 24 | 227 | 61.5 | 5.8 | 9.5 | 2 | 0 | 28 | 1/12 | 94.7 | 0 | 0 | 0 | 0 |
| 2022 T | OTALS | 11-11 | 376 | 243 | 2,542 | 64.6 | 6.8 | 10.5 | 19 | 7 | 58t | 21/170 | 93.2 | 16 | 64 | 18 | 0 |



Ht: 6-4 | Wt: 307 | Born: August 8, 1997 | NFL Games Played/Started: 44/27 | Acquired: D6a-20

AT A GLANCE

- Appeared in all 17 games with 16 starts at left guard (Weeks 2-12, 14-18) last season, one of only two Green Bay offensive linemen (G/T Royce Newman) to start 16-plus games in 2021
- 33 Did not commit a penalty last season, one of only four offensive linemen in the NFL to play 800-plus snaps and not be penalized in 2021. Plaved in all 16 contests in 2020, the only Green Bay rookie to appear in every game, seeing time at both guard spots
- » Earned first-team All-Big Ten honors from the conference's coaches as both a junior and a senior, also taking home first-team recognition from the media as a senior in 2019.
- Was a two-time recipient (2018-19) of the Hugh R. Radar Award as the University of Michigan's top offensive lineman and was named to the watch list for the Outland Trophy in 2019.
- Appeared in 32 career games with 25 starts for the Wolverines, opening 24 contests at left tackle and one at right tackle.

2022 SEASON: Has started all 11 games, opening six at LG and five at RG...At Minnesota (Sept. 11): Started at LG and played 31 2022 SEASON: Has started all 11 games, opening six at LG and five at RG...At Minnesota (Sept. 11): Started at LG and played 31 snaps, but sustained a concussion early in the third quarter and was sidelined for the remainder of the game...Vs. Chicago (Sept. 13): Started at LG and played all 68 snaps as part of a line that cleared the way for Green Bay to rack up 203 yards on 38 carries (5.3 avg.), its first 200-yard rushing game since Dec. 27, 2020, vs. Tennessee (37-234)...At Tampa Bay (Sept. 25): Started at LG and played all 62 snaps, part of a line that allowed only one sack of 0B Aaron Rodgers...Vs. New England (Det. 2): Started at LG and played all 73 snaps as the line helped the offense rack up a season-high 443 yards and allowed only one sack of Rodgers or the second straight game...Vs. N.W. Gamist (Oct. 9): Started at LG and played all 63 snaps, part of a line that rotected Rodgers as the time work for 22 yards and two TDs with no INTs...Vs. N.Y. Jaets (Oct. 16): Started at LG and played all 73 snaps...At Washington (Oct. 23): Made his first career start at RG, appearing on all 54 snaps as part of a line that protected Rodgers as he bine hafternoom...At Buffalo (Oct. 30): Started at LG and played all 63 snaps, part of a line that on a flaw as ack on the afternoom...At Buffalo (Oct. 30): Started at LG and played all 63 snaps as part of a line that did not allow a sack on the afternoom...At Buffalo (Oct. 30): Started at RG and played all 64 snaps, missing some time in time in the first half due to a knee injury...Vs. Dallas (Nov. 13): Started at RG and played all 64 of 74 snaps, heiping Green Bay post 30-) plus points (31, 400-plus total yards (415) and 200-plus rushing yards (207) for the first time since Dec. 27, 2020, vs. Tennessee...Vs. Tennessee (Nov. 17): Started at RG and played all 65 snaps as the line due allowed use to have allowed all 65 snaps as the time allowed into the year and share and allowed all 65 snaps as a the line due to a knee injury...Vs. Dallas (Nov. 13): Started at RG and playe RG and played all 61 snaps as the line allowed just one sack on the evening.

JON RUNYAN'S NFL REGULAR-SEASON STATISTICS

| DATE | TEAM | GP | GS |
|--------|---------|----|----|
| 2020 | Packers | 16 | 0 |
| 2021 | Packers | 17 | 16 |
| 2022 | Packers | 11 | 11 |
| NFL TO | DTALS | 44 | 27 |

JON RUNYAN'S NFL POSTSEASON STATISTICS

| DATE | TEAM | GP | GS |
|--------|---------|----|----|
| 2020 | Packers | 2 | 0 |
| 2021 | Packers | 1 | 1 |
| NFL TO | OTALS | 3 | 1 |

2022 GXG REGULAR SEASON (PACKERS)

| DAIE | OPPONENT | P/S | W/L | SCORE |
|----------|---------------|-------|-----|--------|
| 09/11 | at Vikings | S | L | 7-23 |
| 09/18 | Bears | S | W | 27-10 |
| 09/25 | at Buccaneers | S | W | 14-12 |
| 10/02 | Patriots | S | W | 27-24+ |
| 10/09 | Giants | S | L | 22-27 |
| 10/16 | Jets | S | L | 10-27 |
| 10/23 | at Commanders | S | L | 21-23 |
| 10/30 | at Bills | S | L | 17-27 |
| 11/06 | at Lions | S | L | 9-15 |
| 11/13 | Cowboys | S | W | 31-28+ |
| 11/17 | Titans | S | L | 17-27 |
| 2022 TOT | ALS | 11-11 | 4-7 | |



- Is one of six NFL safeties, including teammate Adrian Amos, who have posted 55-plus tackles, five-plus passes defensed and two-plus interceptions each season from 2019-21 (Stathead.com). Posted a team-high eight interceptions from 2019-21, No. 10 among NFL safeties over that span (Stathead.com).
- 33
- » Has registered multiple INTs in each of his first three seasons in the NFL (2019-21), the only Green Bay safety to do so since 33
- Among NFL safeties, is tied for No. 1 (Justin Simmons) in passes defensed (21) and tied for No. 5 in interceptions (six) over the past two seasons (2020-21), according to Stathead.com.
- Earned All-Big Ten honors from media and coaches in each of his final two seasons at Maryland, being named honorable mention in 2017 and second team in 2018.

appeared on eight special teams plays.

REGULAR-SEASON COMPARISON: DEFENSIVE - PHILADELPHIA EAGLES

| | | | | 1 | ACKLES | | | | | | | | N | MISC | |
|---------|------------|-----|-------|-----|--------|------|------|------|-----|-----|----|-----|----|------|----|
| DATE | OPP | W/L | GP/GS | TOT | SOLO | ASST | SACK | YDS. | INT | TFL | PD | QBH | TD | FF | FR |
| 9/26/19 | GB vs. PHI | Ĺ | S | 3 | 3 | 0 | 0.0 | 0.0 | 0 | 0 | 0 | 0 | 0 | 0 | 0 |
| 12/6/20 | GB vs. PHI | W | S | 2 | 2 | 0 | 0.0 | 0.0 | 1 | 0 | 1 | 1 | 0 | 0 | 0 |
| TOTALS | | 1/1 | 2/2 | 5 | 5 | 0 | 0.0 | 0.0 | 1 | 0 | 1 | 1 | 0 | 0 | 0 |

DARNELL SAVAGE'S NFL REGULAR-SEASON DEFENSIVE STATISTICS

| | | | | | | | TA | CKLE | <mark>\$</mark> | | | IN | TERC | EPT | 101 | IS | | | | | | | ST | | | MI | SC |
|--------|---------|----|----|-----|-----|----|-----|------|-----------------|------|-----|----|------|-----|-----|----|----|----|----|-----|----|---|----|---|----|----|----|
| YEAR | TEAM | GP | GS | TK | S | A | TFL | YDS | SK | YDS | QBH | NO | YDS | LG | TD | PD | FF | FR | TD | YDS | ΤK | S | AF | F | FR | S | Α |
| 2019 | Packers | 14 | 14 | 61 | 41 | 20 | 1 | 2 | 0.0 | 0.0 | 1 | 2 | 37 | 28 | 0 | 7 | 2 | 0 | 0 | 0 | 0 | 0 | 0 | 0 | 0 | 0 | 0 |
| 2020 | Packers | 15 | 15 | 75 | 56 | 19 | 3 | 14 | 1.0 | 10.0 | 2 | 4 | 13 | 9 | 0 | 12 | 0 | 1 | 0 | 0 | 0 | 0 | 0 | 0 | 0 | 0 | 0 |
| 2021 | Packers | 17 | 17 | 63 | 48 | 15 | 2 | 1 | 0.0 | 0.0 | 0 | 2 | 0 | 0 | 0 | 9 | 0 | 0 | 0 | 0 | 0 | 0 | 0 | 0 | 0 | 0 | 0 |
| 2022 | Packers | 11 | 11 | 41 | 32 | 9 | 1 | 2 | 0.0 | 0.0 | 0 | 0 | 0 | 0 | 0 | 2 | 0 | 1 | 0 | 2 | 0 | 0 | 0 | 0 | 0 | 0 | 0 |
| NFL TO | DTALS | 57 | 57 | 240 | 177 | 63 | 7 | 19 | 1.0 | 10.0 | 3 | 8 | 50 | 28 | 0 | 30 | 2 | 2 | 0 | 2 | 0 | 0 | 0 | 0 | 0 | 0 | 0 |

DARNELL SAVAGE'S NFL POSTSEASON DEFENSIVE STATISTICS

| | | | | | | | T | ACKL | ES | | | IN | TERC | EPT | | IS | | | | | | _ | S 1 | Г | | MI | SC |
|-------|---------|----|----|----|----|---|-----|------|-----|-----|-----|----|------|-----|----|----|----|----|----|-----|----|---|------------|----|----|----|----|
| YEAR | TEAM | GP | GS | TK | S | Α | TFL | YDS | SK | YDS | QBH | NO | YDS | LG | TD | PD | FF | FR | TD | YDS | TK | S | Α | FF | FR | S | Α |
| 2019 | Packers | 2 | 2 | 12 | 9 | 3 | 1 | 4 | 0.0 | 0.0 | 0 | 0 | 0 | 0 | 0 | 0 | 0 | 0 | 0 | 0 | 0 | 0 | 0 | 0 | 0 | 0 | 0 |
| 2020 | Packers | 2 | 2 | 4 | 3 | 1 | 0 | 0 | 0.0 | 0.0 | 1 | 0 | 0 | 0 | 0 | 0 | 0 | 0 | 0 | 0 | 0 | 0 | 0 | 0 | 0 | 0 | 0 |
| 2021 | Packers | 1 | 1 | 0 | 0 | 0 | 0 | 0 | 0.0 | 0.0 | 0 | 0 | 0 | 0 | 0 | 0 | 0 | 0 | 0 | 0 | 0 | 0 | 0 | 0 | 0 | 0 | 0 |
| NFL T | OTALS | 5 | 5 | 16 | 12 | 4 | 1 | 4 | 0.0 | 0.0 | 1 | 0 | 0 | 0 | 0 | 0 | 0 | 0 | 0 | 0 | 0 | 0 | 0 | 0 | 0 | 0 | 0 |

SINGLE-GAME HIGHS: DEFENSIVE

| Total Tackles | 10 at Chicago Bears, Jan 03, 2021 |
|-----------------|---|
| | 8 vs. Dallas Cowboys, Nov 13, 2022 |
| | 2 more at 8. |
| Solo Tackles | 8 at Chicago Bears, Jan 03, 2021 |
| | 8 at Detroit Lions, Dec 13, 2020 |
| Sacks | 1.0 at Detroit Lions, Dec 13, 2020 |
| Passes Defensed | 3 vs. Tennessee Titans, Dec 27, 2020 |
| | 2 at Minnesota Vikings, Nov 21, 2021 |
| | 4 more at 2. |
| Forced Fumbles | 1 vs. Washington Redskins, Dec 08, 2019 |
| | 1 vs. Minnesota Vikings, Sep 15, 2019 |

| Fumble Recoveries |
|-------------------|
| Tackles For Loss |
| |

Intercentions

Interception Return Yards

28 at New York Giants, Dec 01, 2019 9 vs. Tennessee Titans, Dec 27, 2020 ...1 more at 9.

2 vs. Chicago Bears, Nov 29, 2020 1 vs. Cleveland Browns, Dec 25, 2021

1 at Indianapolis Colts, Nov 22, 2020 1 at Kansas City Chiefs, Nov 07, 2021 1 at San Francisco 49ers, Sep 26, 2021

..4 more at 1.

.5 more at 1

PACE P/S TK S A SK YDS NT PD FF FR 09/11 at Vikings S 2 2 0.0 P/S S S S S S S S S S S S S S S S S 6 6 0 0.0 0.0 09/18 Bears 09/25 at Buccaneers 1 1 0 0.0 0.0 10/02 Patriots 4 2 2 0.0 0.0 3 3 0 0.0 0.0 10/09 Giants 10/16 Jets 3 3 0 0.0 0.0 10/23 at Commanders 4 0 4 0.0 0.0 4 0 4 0.0 0.0 4 4 0 0.0 0.0 4 3 1 0.0 0.0 10/30 at Bills 0 J 11/06 at Lions 11/13 Cowboys 11/17 Titans 2022 TOTALS 0 1 0 0 0 0 0 0 0 2 0 1 8 6 2 0.0 0.0 S 2 2 0 0 0.0 11-11 41 32 9 0.0 0.0



Ht: 6-4 | Wt: 330 | Born: October 3, 1997 | NFL Games Played/Started: 28/0 | Acquired: D5a-21

AT A GLANCE

- >> Played in all 17 games as a rookie, posting 23 tackles (14 solo), a sack, two QB hits and a blocked FG. Also appeared in the Divisional Playoff and registered a tackle for a loss.
- 33 Played in 45 games with 14 starts in four seasons at Florida (2017-20), recording 98 tackles (34 solo), 3½ sacks, 10 tackles for a loss, nine QB hurries, a pass defensed and a fumble recovery. Selected by the Packers as the first of two picks in the fifth round (No. 173 overall) of the 2021 NFL Draft, the first defensive 33
- 33
- Uneman drafted out of the University of Florida in frachise history. Was selected to the 2017 U.S. Army All-American Bowl as an offensive lineman following his senior season at American Heritage School (Plantation, Fla.), where he was coached by former NFL cornerback Patrick Surtain Sr.

2022 SEASON: Has played in all 11 games and has posted 15 tackles (six solo)...At Minnesota (Sept. 11): Appeared on 18 snaps on defense, recording an assisted tackle, and six plays on special teams...Vs. Chicago (Sept. 18): Appeared on 14 plays on defense and seven on special teams...Vs. H Tampa Bay (Sept. 25): Appeared on 13 defensive snaps and four on special teams...Vs. New England (Oct. 2): Posted a solo tackle in 14 snaps of work on defense and also played nine special teams snaps...Vs. N.Y. Giants (Oct. 9): (Uct. 2): Posted a solo tackle in 14 shaps of work on defense and also played fine special teams shaps...Vs. N.1. Grants (Uct. 9): Appeared on 25 defensive snaps, leading the defensive line with four tackles (two solo), and played nine special teams snaps...Ns. N.Y. Jets (Uct. 16): Played 20 defensive snaps and recorded an assisted tackle. Also appeared on nine special teams snaps...Nt Washington (Uct. 23): Appeared on 24 defensive snaps and recorded three tackles (all assisted). Also played nine snaps on special teams...At Detroit (Nov. 6): Appeared on 22 defensive snaps and recorded a vot tackles (both assisted). Also played nine special teams snaps...At Detroit (Nov. 6): Appeared on 18 defensive snaps and recorded a solo tackle. Also played three snaps on special teams...Ns. Dallas (Nov. 11): Appeared on 21 by so ndefense and 10 on special teams...Vs. Tennessee (Nov. 17): Appeared on 22 defensive snaps, posting two tackles (both solo). Also played six snaps on special teams.

T.J. SLATON'S NFL REGULAR-SEASON DEFENSIVE STATISTICS

| | | | | | | | T/ | CKLE | S | | | IN | TERC | EPT | | S | | | | | | | S 1 | 1 | | MI | SC |
|-------|---------|----|-----|----|----|----|-----|------|-----|-----|-----|----|------|-----|----|----|----|----|----|-----|----|---|------------|----|----|----|----|
| YEAR | TEAM | GP | GS | ΓK | S | A | TFL | YDS | SK | YDS | QBH | NO | YDS | LG | TD | PD | FF | FR | TD | YDS | TK | S | Α | FF | FR | S | Α |
| 2021 | Packers | 17 | 0 2 | 23 | 14 | 9 | 0 | 0 | 1.0 | 4.5 | 2 | 0 | 0 | 0 | 0 | 0 | 0 | 0 | 0 | 0 | 0 | 0 | 0 | 0 | 0 | 0 | 0 |
| 2022 | Packers | 11 | 0 | 15 | 6 | 9 | 0 | 0 | 0.0 | 0.0 | 0 | 0 | 0 | 0 | 0 | 0 | 0 | 0 | 0 | 0 | 0 | 0 | 0 | 0 | 0 | 0 | 0 |
| NFL T | OTALS | 28 | 0 | 38 | 20 | 18 | 0 | 0 | 1.0 | 4.5 | 2 | 0 | 0 | 0 | 0 | 0 | 0 | 0 | 0 | 0 | 0 | 0 | 0 | 0 | 0 | 0 | 0 |

T.J. SLATON'S NFL POSTSEASON DEFENSIVE STATISTICS

| | | | | | | | TACKL | .ES | | | IN | ITERC | EPT | 101 | S | | | | | | | ST | | | MI | SC |
|--------|---------|---|------|----|---|-----|-------|-----|-----|-----|----|-------|-----|-----|----|----|----|----|-----|----|---|----|----|----|----|----|
| YEAR | TEAM | G | ° GS | TK | S | TFL | YDS | SK | YDS | QBH | NO | YDS | LG | TD | PD | FF | FR | TD | YDS | TK | S | A | FF | FR | S | A |
| 2021 | Packers | | 1 (| 1 | 1 |) 1 | 2 | 0.0 | 0.0 | 0 | 0 | 0 | 0 | 0 | 0 | 0 | 0 | 0 | | | | | | 0 | | |
| NFL TO | DTALS | | 1 (| 1 | 1 | 1 1 | 2 | 0.0 | 0.0 | 0 | 0 | 0 | 0 | 0 | 0 | 0 | 0 | 0 | 0 | 0 | 0 | 0 | 0 | 0 | 0 | 0 |

SINGLE-GAME HIGHS: DEFENSIVE

| Total Tackles | 4 vs. New York Giants, Oct 09, 2022 4 at Baltimore Ravens, Dec 19, 2021 1 more at 4. |
|---------------|---|
| Solo Tackles | 3 at Kansas City Chiefs, Nov 07, 2021 2 vs. Tennessee Titans, Nov 17, 2022 4 more at 2. |

2022 GXG REGULAR SEASON (PACKERS)

| DATE | OPPONENT | P/S | TK S A | SK | YDS | INT | PD | FF | FR |
|--------|---------------|------|--------|-----|-----|-----|----|----|----|
| 09/11 | at Vikings | Р | 101 | 0.0 | 0.0 | 0 | 0 | 0 | 0 |
| 09/18 | Bears | Р | 000 | 0.0 | 0.0 | 0 | 0 | 0 | 0 |
| 09/25 | at Buccaneers | Р | 000 | 0.0 | 0.0 | 0 | 0 | 0 | 0 |
| 10/02 | Patriots | Р | 110 | 0.0 | 0.0 | 0 | 0 | 0 | 0 |
| 10/09 | Giants | Р | 422 | 0.0 | 0.0 | 0 | 0 | 0 | 0 |
| 10/16 | Jets | Р | 101 | 0.0 | 0.0 | 0 | 0 | 0 | 0 |
| 10/23 | at Commanders | Р | 303 | 0.0 | 0.0 | 0 | 0 | 0 | 0 |
| 10/30 | at Bills | Р | 202 | 0.0 | 0.0 | 0 | 0 | 0 | 0 |
| 11/06 | at Lions | Р | 110 | 0.0 | 0.0 | 0 | 0 | 0 | 0 |
| 11/13 | Cowboys | Р | 000 | 0.0 | 0.0 | 0 | 0 | 0 | 0 |
| 11/17 | Titans | Р | 220 | 0.0 | 0.0 | 0 | 0 | 0 | 0 |
| 2022 T | OTALS | 11-0 | 1569 | 0.0 | 0.0 | 0 | 0 | 0 | 0 |

Sacks 0.5 at Cincinnati Bengals, Oct 10, 2021 0.5 at San Francisco 49ers, Sep 26, 2021



Ht: 6-5 | Wt: 265 | Born: November 17, 1992 | NFL Games Played/Started: 123/106 | Acquired: UFA [Was.]-19

AT A GLANCE

- » Was the only player in the NFL with 25-plus sacks (49.5), five-plus INTs (five) and four-plus forced fumbles (seven) from 2015-21
- 33 Joined with Rashan Garv in 2021 to become just the second linebacker duo in team history (since 1982) to both register nineplus sacks in the same seaso
- In 2019, teamed with LB Za Darius Smith (13½) as the only duo in NFL history with 12-plus sacks each in their first season as 33 teammates
- Was named a Pro Bowl alternate in 2019 in his first season with the Packers after ranking No. 8 in the NFL with a career-best 12 sacks and finishing No. 2 on the team with 29 QB hits and 43 QB pressures.
 Played in 64 games with 50 starts for the Washington Redskins (2015-18), including starts in all 48 games over his final three
- seasons with the team.
- Played collegiately at Mississippi State from 2011-14. As a senior, earned first-team All-SEC honors from the league's coaches and became the first player in conference history to be named SEC Defensive Lineman of the Week for three consecutive weeks

2022 SEASON: Has started all 11 contests, registering 36 tackles (22 solo), five sacks (No. 2 on the team), six tackles for a loss (No. 2 on the team) and 12 OB hits (tied for the team lead)...At Minnesota (Sept. 11): Led the OLBs with 53 defensive snaps and registered three tackles (two solo) as well as two DB hits. Took down RB Dalvin Cook for no gain midway through the first quarter and teamed with DL Jarran Reed to stop RB Alexander Mattison for a loss of a yard in the fourth quarter...Vs. Chicago (Sept. 11): Led the defense with seven tackles (four solo), two sacks, two tackles for a loss of a the fourth quarter...Vs. Chicago (Sept. 18): Led the defense with seven tackles (four solo), two sacks, two tackles for a loss and three OB hits. Took OB Justin Fleids down early in the second quarter for a loss of 5 yards and early in the fourth quarter for a loss of 10 yards. It was his eighth career game with two-plus sacks and his fifth as a Packer...At Tampa Bay (Sept. 25): Played 51 snaps on defense and two on special teams...Vs. New England (Oct. 4): Posted three tackles (one solo) and a OB hit and teamed with DL Dean Lowry to sack OB Bradley Zappe in the third quarter...Vs. N.Y. Giants (Oct. 9): Finished with four tackles (three solo), a team-high three OB hits, a tackle for a loss and sacked OB Daniel Jones for a loss of 4 yards in the second quarter. Early in the third quarter, fought off a block to stop RB Saquon Barkley for no gain...Vs. N.Y. Jets (Oct. 16): Played 43 snaps on defense and posted two tackles (four solo)...At Washington (Oct. 23): Finished with four tackles (two solo), a OB hit and a tackle for a loss of 4 yards in loss of 3 yards on a end-around in the third quarter...At Buffalo (Oct. 30): Tied for the team lead with for tackles (four solo)...At Washington (Oct. 23): Finished with four tackles (two solo), a OB hit and a tackle for a loss of 4 yards end used for a loss of 4 yards in the beat a pulling block by C Mitch Morse and dropped RB Dewin Singletary for a loss of 4 yards end so sof 3 a end-around in the fund quarter. At Burland (Qcf. 30): the for the team lead with the tackies (rour solo) and a tackie for a loss when he beat a pulling block by C Mitch Morse and dropped RB Devin Singletary for a loss of 4 yards early in the fourth quarter. At Detroit (Nov. 6): Registered a tackle (assist) and a pass defensed on 50 defensive snaps. Batted a QB Jared Goff pass in the air late in the first quarter that was nearly picked off by him and LB Rashan Gary...Vs. Dallas (Nov. 13): Posted two tackles (both solo) and a QB hit...Vs. Tennessee (Nov. 17): Posted five tackles (two solo), two QB hits, a tackle for a loss and 1.5 sacks. Combined with LB Quary Walker to drop QB Ryan Tannehill for a loss of 9 yards on second-and-8 in the first quarter, forcing a third-and-17 the Titans did not convert. Sacked Tannehill again in the fourth quarter on third-and-5 to force a punt. Marked his 20th game recording at least one sack since joining the Packers in 2019, the most on the team over that span. It was the 12th game of his career and the second this season with more than one sack.

REGULAR-SEASON COMPARISON: DEFENSIVE - PHILADELPHIA EAGLES

| | | | | 1 | ACKLES | | | | | | | | N | AISC | |
|----------|-------------|-----|-------|-----|--------|------|------|------|-----|-----|----|-----|----|------|----|
| DATE | OPP | W/L | GP/GS | TOT | SOLO | ASST | SACK | YDS. | INT | TFL | PD | QBH | TD | FF | FR |
| 10/4/15 | WAS vs. PHI | Ŵ | Р | 3 | 3 | 0 | 1.0 | 9.0 | 0 | 1 | 1 | 1 | 0 | 0 | 0 |
| 12/26/15 | WAS @ PHI | W | S | 4 | 3 | 1 | 3.0 | 13.0 | 0 | 2 | 0 | 3 | 0 | 1 | 0 |
| 10/16/16 | WAS vs. PHI | W | S | 2 | 1 | 1 | 0.5 | 4.5 | 0 | 0 | 0 | 1 | 0 | 0 | 0 |
| 12/11/16 | WAS @ PHI | W | S | 1 | 0 | 1 | 0.0 | 0.0 | 0 | 0 | 0 | 1 | 0 | 0 | 0 |
| 9/10/17 | WAS vs. PHI | L | S | 4 | 4 | 0 | 1.0 | 2.0 | 0 | 1 | 0 | 2 | 0 | 0 | 0 |
| 10/23/17 | WAS @ PHI | L | S | 5 | 5 | 0 | 0.0 | 0.0 | 0 | 0 | 0 | 0 | 0 | 0 | 0 |
| 12/3/18 | WAS @ PHI | L | S | 3 | 3 | 0 | 0.0 | 0.0 | 0 | 0 | 0 | 2 | 0 | 0 | 0 |
| 12/30/18 | WAS vs. PHI | L | S | 2 | 1 | 1 | 0.0 | 0.0 | 0 | 0 | 0 | 0 | 0 | 0 | 0 |
| 9/26/19 | GB vs. PHI | L | S | 3 | 1 | 2 | 0.0 | 0.0 | 0 | 0 | 0 | 3 | 0 | 0 | 0 |
| 12/6/20 | GB vs. PHI | W | Р | 5 | 3 | 2 | 0.5 | 1.5 | 0 | 1 | 1 | 1 | 0 | 0 | 0 |
| TOTALS | | 5/5 | 10/8 | 32 | 24 | 8 | 6.0 | 30.0 | 0 | 5 | 2 | 14 | 0 | 1 | 0 |

| PRES | STON SMI | TH'S NF | L RE | GU | LA | R-SI | EAS | ON | DE | ENS | IVE | ST | | IST | 'IC | S | | | | | | | | | | |
|-------|----------|---------|------|-----|-----|------|-----|------|------|-------|-----|----|------|-----|-----|----|----|----|----|-----|----|-----|----|----|----|----|
| | | | | | | | TA | CKLE | S | | | IN | TERC | EPT | 101 | IS | | | | | | S | Т | | MI | SC |
| YEAR | TEAM | GP | GS | TK | S | A | TFL | YDS | SK | YDS | QBH | NO | YDS | LG | TD | PD | FF | FR | TD | YDS | TK | S A | FF | FR | S | Α |
| 2015 | Redskins | 16 | 2 | 30 | 20 | 10 | 6 | 39 | 8.0 | 77.0 | 10 | 0 | 0 | 0 | 0 | 4 | 2 | 1 | 0 | 0 | 5 | 41 | 1 | 0 | 0 | 0 |
| 2016 | Redskins | 16 | 16 | 38 | 22 | 16 | 8 | 37 | 4.5 | 31.5 | 12 | 1 | 22 | 22 | 0 | 3 | 0 | 0 | 0 | 0 | 0 | 00 | 0 | 0 | 0 | 0 |
| 2017 | Redskins | 16 | 16 | 42 | 31 | 11 | 10 | 48 | 8.0 | 40.5 | 21 | 2 | 26 | 18 | 0 | 3 | 1 | 1 | 0 | 12 | 0 | 00 | 0 | 0 | 0 | 0 |
| 2018 | Redskins | 16 | 16 | 53 | 30 | 23 | 5 | 26 | 4.0 | 32.5 | 16 | 1 | 3 | 3 | 0 | 3 | 0 | 1 | 1 | 1 | 0 | 00 | 0 | 0 | 0 | 0 |
| 2019 | Packers | 16 | 16 | 75 | 42 | 33 | 11 | 69 | 12.0 | 88.0 | 29 | 1 | 5 | 5 | 0 | 3 | 1 | 0 | 0 | 0 | 0 | 00 | 0 | 0 | 0 | 0 |
| 2020 | Packers | 16 | 13 | 42 | 29 | 13 | 7 | 25 | 4.0 | 24.0 | 11 | 0 | 0 | 0 | 0 | 3 | 0 | 1 | 1 | 14 | 0 | 00 | 0 | 0 | 0 | 0 |
| 2021 | Packers | 16 | 16 | 38 | 25 | 13 | 9 | 55 | 9.0 | 65.0 | 17 | 0 | 0 | 0 | 0 | 2 | 2 | 1 | 0 | 6 | 0 | 00 | 0 | 0 | 0 | 0 |
| 2022 | Packers | 11 | 11 | 36 | 22 | 14 | 6 | 34 | 5.0 | 34.5 | 12 | 0 | 0 | 0 | 0 | 1 | 0 | 0 | 0 | 0 | 0 | 00 | 0 | 0 | 0 | 0 |
| NFL T | DTALS | 123 | 106 | 354 | 221 | 133 | 62 | 333 | 54.5 | 393.0 | 128 | 5 | 56 | 22 | 0 | 22 | 6 | 5 | 2 | 33 | 5 | 41 | 1 | 0 | 0 | 0 |

PRESTON SMITH'S NFL POSTSEASON DEFENSIVE STATISTICS

| | | | | | | | T. | ACKL | ES | | | IN | TERC | EPT | 101 | IS | | | | | | | ST | Ĩ. | | MI | SC |
|--------|----------|----|----|----|----|---|-----|------|-----|------|-----|----|------|-----|-----|----|----|----|----|-----|----|---|----|----|----|----|----|
| YEAR | TEAM | GP | GS | TK | S | A | TFL | YDS | SK | YDS | QBH | NO | YDS | LG | TD | PD | FF | FR | TD | YDS | ΤK | S | A | FF | FR | S | Α |
| 2015 | Redskins | 1 | 0 | 3 | 2 | 1 | 1 | 5 | 1.0 | 5.0 | 1 | 0 | 0 | 0 | 0 | 0 | 0 | 0 | 0 | 0 | 0 | 0 | 0 | 0 | 0 | 0 | 0 |
| 2019 | Packers | 2 | 2 | 7 | 4 | 3 | 1 | 6 | 2.0 | 6.0 | 3 | 0 | 0 | 0 | 0 | 0 | 0 | 0 | 0 | 0 | 0 | 0 | 0 | 0 | 0 | 0 | 0 |
| 2020 | Packers | 2 | 2 | 6 | 4 | 2 | 0 | 0 | 0.0 | 0.0 | 2 | 0 | 0 | 0 | 0 | 2 | 0 | 0 | 0 | 0 | 0 | 0 | 0 | 0 | 0 | 0 | 0 |
| 2021 | Packers | 1 | 1 | 9 | 6 | 3 | 0 | 0 | 0.0 | 0.0 | 0 | 0 | 0 | 0 | 0 | 0 | 0 | 0 | 0 | 0 | 0 | 0 | 0 | 0 | 0 | 0 | 0 |
| NFL TO | DTALS | 6 | 5 | 25 | 16 | 9 | 2 | 11 | 3.0 | 11.0 | 6 | 0 | 0 | 0 | 0 | 2 | 0 | 0 | 0 | 0 | 0 | 0 | 0 | 0 | 0 | 0 | 0 |

SINGLE-GAME HIGHS: DEFENSIVE

| Total Tackles | 9 vs. Carolina Panthers, Nov 10, 2019 9 at Los Angeles Chargers, Nov 03, 2019 | Fumble Recoveries | 1 vs. Los Angeles Rams, Nov 28, 2021 1 vs. Chicago Bears, Nov 29, 2020 |
|-----------------|--|---------------------------|--|
| Solo Tackles | 7 vs. Carolina Panthers, Nov 10, 2019 6 at Los Angeles Chargers, Nov 03, 2019 1 more at 6. | Tackles For Loss | 3 more at 1. 2 vs. Chicago Bears, Sep 18, 2022 2 vs. Minnesota Vikings, Jan 02, 2022 |
| Sacks | 3.0 vs. Denver Broncos, Sep 22, 2019 3.0 at Philadelphia Eagles, Dec 26, 2015 | Interceptions | 11 more at 2. 1 vs. Minnesota Vikings, Sep 15, 2019 |
| Passes Defensed | 1 vs. Minnesota Vikings, Jan 02, 2022 1 vs. Los Angeles Rams, Nov 28, 2021 | | 1 vs. Houston Texans, Nov 18, 2018 3 more at 1. |
| Forced Fumbles | 19 more at 1. 1 vs. Chicago Bears, Dec 12, 2021 1 at Minnesota Vikings, Nov 21, 2021 4 more at 1. | Interception Return Yards | 22 vs. Minnesota Vikings, Nov 13, 2016 18 vs. Arizona Cardinals, Dec 17, 2017 |

| DATE | OPPONENT | P/S | TK | S | A SK | YDS | INT | PD | FF | FR |
|--------|---------------|-------|----|----|--------|------|-----|----|----|----|
| 09/11 | at Vikings | S | 3 | 2 | 1 0.0 | 0.0 | 0 | 0 | 0 | 0 |
| 09/18 | Bears | S | 7 | 4 | 3 2.0 | 15.0 | 0 | 0 | 0 | 0 |
| 09/25 | at Buccaneers | S | 0 | 0 | 0.00 | 0.0 | 0 | 0 | 0 | 0 |
| 10/02 | Patriots | S | 3 | 1 | 2 0.5 | 3.0 | 0 | 0 | 0 | 0 |
| 10/09 | Giants | S | 4 | 3 | 1 1.0 | 4.0 | 0 | 0 | 0 | 0 |
| 10/16 | Jets | S | 2 | 2 | 0.00 | 0.0 | 0 | 0 | 0 | 0 |
| 10/23 | at Commanders | S | 4 | 2 | 2 0.0 | 0.0 | 0 | 0 | 0 | 0 |
| 10/30 | at Bills | S | 5 | 4 | 1 0.0 | 0.0 | 0 | 0 | 0 | 0 |
| 11/06 | at Lions | S | 1 | 0 | 1 0.0 | 0.0 | 0 | 1 | 0 | 0 |
| 11/13 | Cowboys | S | 2 | 2 | 0.00 | 0.0 | 0 | 0 | 0 | 0 |
| 11/17 | Titans | S | 5 | 2 | 3 1.5 | 12.5 | 0 | 0 | 0 | 0 |
| 2022 T | OTALS | 11-11 | 36 | 22 | 14 5.0 | 34.5 | 0 | 1 | 0 | 0 |



- » Played in 16 games with 14 starts as a rookie and recorded a team-high 14 passes defensed, tied for No. 11 overall and tied for No. 1 among NFL rookies last season.
- » For all NFL defensive backs targeted over 45 times, ranked No. 4 in the league in lowest completion percentage (49.5) when targeted (Stathead.com).
- Started at CB in all nine regular-season games as a junior in 2020, earning first-team All-Southeastern Conference honors from The Associated Press after finishing tied for No. 2 in the conference and tied for No. 8 in the nation with four interceptions.
 Was tied for No. 2 in the country in 2020 with two INT returns for TDs, posting a 30-yard TD at Arkansas and a 37-yard TD vs.
- Florida
- Earned Class 4A honorable mention from the Atlanta Journal-Constitution as a senior at Eastside High School (Covington, Ga.) in 2016 after posting 20 tackles, two INTs and five passes defensed.

2022 SEASON: Started the first nine games before ankle/knee injuries ended his season...Was placed on injured reserve on Nov. 2022 SEASON: Started the first nine games before ankle/knee injuries ended his season...Was placed on injured reserve on Nov. 12...Posted 25 tackles (20 solo) while also contributing on special teams, registering a tackle...At Minnesota (Sept. 11): Recorded four tackles (three solo) on defense and also appeared on 12 special teams plays, registering a tackle...Vs. Chicago (Sept. 18): Finished with two tackles (one solo) on defense and logged 12 snaps on special teams...At Tampa Bay (Sept. 25): One of four players to play all 65 defensive snaps, posting a tackle (solo)...Vs. New England (Oct. 2): Finished with five tackles (all solo). Made two tackles within 3 yards of the line of scrimmage and two tackles on third down that were short of the yard to gain, forcing a punt both times...Vs. N.Y. Giants (Oct. 9): Played all 61 snaps and finished No. 2 on the team with six tackles (twe solo, tied for the team lead)...Vs. N.Y. Jets (Oct. 16): Was one of five Packers to play all 55 defensive snaps and posted three tackles (all solo)...At Washington (Oct. 23): Played 36 of 74 defensive snaps, nosting three tackles (two solo)...At Buffaio (Oct. 30): Played 58 of 59 defensive snaps and eight plays on special teams...At Detroit (Nov. 6): Posted a tackle (assist) on 10 defensive snaps before ande/knee ibit dw. ankle/knee injuries ended his day.

ERIC STOKES' NFL REGULAR-SEASON DEFENSIVE STATISTICS

| | | | | | | | T/ | CKLE | S | | | IN | TERC | EPT | | IS | | | | | | | S 1 | Г | | MI | SC |
|-------|---------|----|----|----|----|----|-----|------|-----|-----|-----|----|------|-----|----|----|----|----|----|-----|----|---|------------|----|----|----|----|
| YEAR | TEAM | GP | GS | TK | S | A | TFL | YDS | SK | YDS | QBH | NO | YDS | LG | TD | PD | FF | FR | TD | YDS | TK | S | A | FF | FR | S | Α |
| 2021 | Packers | 16 | 14 | 55 | 43 | 12 | 0 | 0 | 0.0 | 0.0 | 0 | 1 | 0 | 0 | 0 | 14 | 0 | 0 | 0 | 0 | 0 | 0 | 0 | 0 | 0 | 0 | 0 |
| 2022 | Packers | 9 | 9 | 25 | 20 | 5 | 0 | 0 | 0.0 | 0.0 | 0 | 0 | 0 | 0 | 0 | 0 | 0 | 0 | 0 | 0 | 1 | 1 | 0 | 0 | 0 | 0 | 0 |
| NFL T | OTALS | 25 | 23 | 80 | 63 | 17 | 0 | 0 | 0.0 | 0.0 | 0 | 1 | 0 | 0 | 0 | 14 | 0 | 0 | 0 | 0 | 1 | 1 | 0 | 0 | 0 | 0 | 0 |

ERIC STOKES' NFL POSTSEASON DEFENSIVE STATISTICS

| | | | | | | | _ | Т | ACKL | .ES | | | IN | ITERC | EPT | | S | | | | | | _ | S 1 | | | MI | SC |
|--------|---------|---|----|----|----|---|---|-----|------|-----|-----|-----|----|-------|-----|----|----|----|----|----|-----|----|---|------------|----|----|----|----|
| YEAR | TEAM | G | iP | GS | TK | S | A | TFL | YDS | SK | YDS | QBH | NO | YDS | LG | TD | PD | FF | FR | TD | YDS | ΤK | S | Α | FF | FR | S | Α |
| 2021 | Packers | | 1 | 1 | 4 | 3 | 1 | 0 | 0 | 0.0 | 0.0 | 0 | 0 | 0 | 0 | 0 | 0 | 0 | 0 | 0 | 0 | 0 | 0 | 0 | 0 | 0 | 0 | 0 |
| NFL TO | DTALS | | 1 | 1 | 4 | 3 | 1 | 0 | 0 | 0.0 | 0.0 | 0 | 0 | 0 | 0 | 0 | 0 | 0 | 0 | 0 | 0 | 0 | 0 | 0 | 0 | 0 | 0 | 0 |

SINGLE-GAME HIGHS: DEFENSIVE

| Total Tackles | 8 vs. Pittsburgh Steelers, Oct 03, 2021 | Passes Defensed | 2 vs. Los Angeles Rams, Nov 28, 2021 |
|---------------|---|-----------------|---|
| | 7 at Baltimore Ravens, Dec 19, 2021 | | 2 vs. Pittsburgh Steelers, Oct 03, 2021 |
| Solo Tackles | 8 vs. Pittsburgh Steelers, Oct 03, 2021 | | 1 more at 2. |
| | 7 at Baltimore Ravens, Dec 19, 2021 | Interceptions | 1 vs. Pittsburgh Steelers, Oct 03, 2021 |

2022 GXG REGULAR SEASON (PACKERS)

| DATE | OPPONENT | P/S | TK | S Á SK | YDS | INT | PD | FF | FR |
|--------|---------------|-----|----|----------|-------|-----|----|----|----|
| 09/11 | at Vikings | S | 4 | 310.0 | 0.0 | 0 | 0 | 0 | 0 |
| 09/18 | Bears | S | 2 | 110.0 | 0.0 | 0 | 0 | 0 | 0 |
| 09/25 | at Buccaneers | S | 1 | 100.0 | 0.0 | 0 | 0 | 0 | 0 |
| 10/02 | Patriots | S | 5 | 500.0 | 0.0 | 0 | 0 | 0 | 0 |
| 10/09 | Giants | S | 6 | 510.0 | 0.0 | 0 | 0 | 0 | 0 |
| 10/16 | Jets | S | 3 | 300.0 | 0.0 | 0 | 0 | 0 | 0 |
| 10/23 | at Commanders | S | 3 | 210.0 | 0.0 | 0 | 0 | 0 | 0 |
| 10/30 | at Bills | S | 0 | 0 0 0.0 | 0.0 | 0 | 0 | 0 | 0 |
| 11/06 | at Lions | S | 1 | 010.0 | 0.0 | 0 | 0 | 0 | 0 |
| 11/13 | Cowboys | | | INJUF | RED R | ESE | RV | È | |
| 11/17 | Titans | | | INJUF | RED R | ESE | RV | E | |
| 2022 T | OTALS | 9-9 | 25 | 20 5 0.0 | 0.0 | 0 | 0 | 0 | 0 |



Ht: 6-2 | Wt: 217 | Born: April 29, 1998 | NFL Games Played/Started: 17/0 | Acquired: FA-20

AT A GLANCE

- » Appeared in nine games for the Packers last season and posted 23 carries for 89 yards (3.9 avg.) and a TD.
- » Spent the entire 2020 season on the reserve/non-football injury list. Originally signed with the Packers as an undrafted free agent on April 30, 2020.
- Played in 45 games with four starts at Memphis and finished his career with 2,884 rushing yards and 36 TDs on 536 carries (5.4 avg.).
- Finished his career ranked No. 3 in school history in rushing yards, tied for No. 2 in rushing TDs, No. 4 in carries, tied for No. 5 in yards per carry and No. 5 in all-purpose yards (3,322).

2022 SEASON: Has appeared in eight games, seeing time primarily on special teams and posting a tackle...Was elevated from the practice squad to the active roster in Week 2 vs. Chicago and then was signed to the active roster on Sept. 24...Was released on Nov. 1, signed to the practice squad on Nov. 3 and then was signed to the 53-man roster again on Nov. 15...Vs. Chicago (Sept. 18): Appeared on eight plays on special teams...**AI Tampa Bay (Sept. 25)**: Played 10 snaps on special teams...**Vs. Nv. England (Oct. 2)**: Appeared on one snap on offense and 12 on special teams...**AI Washington (Oct. 23)**: Played 11 snaps on special teams...**AI Buffalo** (**Iot. 2**): Appeared on one snap on offense and 12 on special teams...**AI Washington (Oct. 23)**: Played 11 snaps on special teams...**AI Buffalo** (**Iot. 30**): Played seven snaps on special teams and recorded a tackle...**Vs. Tennessee (Nov. 17)**: Appeared on nine plays on special teams and recorded a tackle...**Vs.**

| PATRICK TAYLOR'S NFL REGULAR-SEASON RUSHING/RECEIVING STATISTICS | |
|--|--|
| | |

| | | | | | RUS | SHING | | | | REC | EIVING | | |
|--------|---------|----|----|-----|------|-------|----|----|-----|------|--------|----|----|
| DATE | TEAM | GP | GS | NO. | YDS. | AVG. | LG | TD | NO. | YDS. | AVG. | LG | TD |
| 2021 | Packers | 9 | 0 | 23 | 89 | 3.9 | 12 | 1 | 2 | 3 | 1.5 | 3 | 0 |
| 2022 | Packers | 8 | 0 | 0 | 0 | 0.0 | 0 | 0 | 0 | 0 | 0.0 | 0 | 0 |
| NFL TO | DTALS | 17 | 0 | 23 | 89 | 3.9 | 12 | 1 | 2 | 3 | 1.5 | 3 | 0 |

PATRICK TAYLOR'S NFL POSTSEASON RUSHING/RECEIVING STATISTICS

| | | | | | RUS | SHING | | | | REC | EIVING | | |
|-------|---------|----|----|-----|------|-------|----|----|-----|------|--------|----|----|
| DATE | TEAM | GP | GS | NO. | YDS. | AVG. | LG | TD | NO. | YDS. | AVG. | LG | TD |
| 2021 | Packers | 1 | 0 | 0 | 0 | 0.0 | 0 | 0 | 0 | 0 | 0.0 | 0 | 0 |
| NFL T | OTALS | 1 | 0 | 0 | 0 | 0.0 | 0 | 0 | 0 | 0 | 0.0 | 0 | 0 |

SINGLE-GAME HIGHS: RUSHING/RECEIVING

| Rush Attempts | 11 at Detroit Lions, Jan 09, 2022 | Receiving Yards | 3 at Detroit Lions, Jan 09, 2022 |
|-----------------|--|-----------------------|--|
| | 6 vs. Minnesota Vikings, Jan 02, 2022 | Longest Receptions | 3 at Detroit Lions, Jan 09, 2022 |
| Rushing Yards | 53 at Detroit Lions, Jan 09, 2022 | All-Purpose Yards | 56 at Detroit Lions, Jan 09, 2022 |
| | 18 vs. Minnesota Vikings, Jan 02, 2022 | | 18 vs. Minnesota Vikings, Jan 02, 2022 |
| Rushing Average | 4.8 at Detroit Lions, Jan 09, 2022 | Most TDs | 1 at Detroit Lions, Jan 09, 2022 |
| Longest Runs | 12 at Detroit Lions, Jan 09, 2022 | Miscellaneous Tackles | 1 at Detroit Lions, Jan 09, 2022 |
| | 11 vs. Minnesota Vikings, Jan 02, 2022 | | |
| Rushing TDs | 1 at Detroit Lions, Jan 09, 2022 | | |

2022 GXG REGULAR SEASON (PACKERS)

2 at Detroit Lions, Jan 09, 2022

Receptions

| | | | | RUS | SHING | | | | REC | EIVING | | |
|-------------|---------------|-----|-----|------|-------|-----|----------|-------|------|--------|----|----|
| DATE | OPPONENT | P/S | NO. | YDS. | AVG. | LG | TD | NO. | YDS. | AVG. | LG | TD |
| 09/11 | at Vikings | | | | | PR/ | ACTICE S | SQUAD | | | | |
| 09/18 | Bears | | | | | PR/ | ACTICE S | SQUAD | | | | |
| 09/25 | at Buccaneers | Р | 0 | 0 | 0.0 | 0 | 0 | 0 | 0 | 0.0 | 0 | 0 |
| 10/02 | Patriots | Р | 0 | 0 | 0.0 | 0 | 0 | 0 | 0 | 0.0 | 0 | 0 |
| 10/09 | Giants | Р | 0 | 0 | 0.0 | 0 | 0 | 0 | 0 | 0.0 | 0 | 0 |
| 10/16 | Jets | Р | 0 | 0 | 0.0 | 0 | 0 | 0 | 0 | 0.0 | 0 | 0 |
| 10/23 | at Commanders | Р | 0 | 0 | 0.0 | 0 | 0 | 0 | 0 | 0.0 | 0 | 0 |
| 10/30 | at Bills | Р | 0 | 0 | 0.0 | 0 | 0 | 0 | 0 | 0.0 | 0 | 0 |
| 11/06 | at Lions | | | | | PR/ | ACTICE S | SQUAD | | | | |
| 11/13 | Cowboys | | | | | PR/ | ACTICE S | SQUAD | | | | |
| 11/17 | Titans | Р | 0 | 0 | 0.0 | 0 | 0 | 0 | 0 | 0.0 | 0 | 0 |
| 2022 TOTALS | | 7-0 | 0 | 0 | 0.0 | 0 | 0 | 0 | 0 | 0.0 | 0 | 0 |



- Was selected in the sixth round (No. 209 overall) by the Buffalo Bills in the 2022 NFL Draft.
 Spent the 2022 preseason with the Bills before being waived after the preseason and then spent the first five weeks of the season with the Indianapolis Colts (gameday inactive for all five games).
 Appgared in 34 games with 26 starts at Virginia Tech, earning All-Atlantic Coast Conference honorable mention in 2021 and
- third-team honors in 2020.

2022 SEASON: Has been inactive for five games since joining the team... Was claimed by Green Bay off waivers from the Indianapolis Colts on Oct. 18...At Washington (Oct. 23): Inactive (healthy scratch)...At Buffalo (Oct. 30): Inactive (healthy scratch)...At Detroit (Nov. 6): Inactive (healthy scratch)...Vs. Dallas (Nov. 13): Inactive (healthy scratch)...Vs. Tennessee (Nov. 17): Inactive (healthy scratch).



Ht: 6-4 | Wt: 304 | Born: March 26, 1999 | NFL Games Played/Started: 4/2 | Acquired: D4b-22

AT A GLANCE

- 33 Appeared in 48 games with 37 starts (23 at left tackle, 14 at center) over the course of four seasons at Wake Forest (2018-21), ncluding all 36 games over the last three seasons
- 33 Played on 3,107 snaps over the course of his career and gave up just two sacks.
- In 2021, earned second-team All-America honors from Phil Steele's College Football, The Athletic and the Football Writers » Association of America and earned first-team All-Atlantic Coast Conference honors from the coaches and media. 33 Started all 13 games in 2019 and was named honorable mention All-ACC
- Earned first-team all-state honors from the Louisiana Sports Writers Association and first-team All-District 5-5A recognition as a senior as he helped Catholic High School (Baton Rouge, La.) to an undefeated regular season. »

2022 SEASON: Has appeared in four games with two starts (one at LT, one at LG)...Dressed, but did not play in the other seven 2022 SEASON: Has appeared in four games with two starts (one at LT, one at LG)...Dressed, but did not play in the other seven contests...At Minnesota (Sept. 11): Took over at LG early in the third quarter for an injured Jon Runyan (concussion) and played the final 30 snaps of the game in his NFL debut...Vs. Chicago (Sept. 18): Dressed, but did not see any action...At Tampa Bay (Sept. 25): Was active, but did not see any actiom...Vs. New England (Oct. 2): Dressed, but did not see any action...Vs. NY. Giants (Oct. 9): Was active, but did not play...Vs. NY. V. Biants (Oct. 9): Was active, but did not play...Vs. NY. V. Bis (Oct. 16): Dressed, but did not play...At Washington (Oct. 23): Made his first NFL start, opening at LT in place of an injured David Bakhtiari (knee), becoming the first Green Bay rookie to start a game at LT since Bakhtiari na 2013. Appeared on all 54 snaps as part of a line that did not allow a sack on the afternoon...At Buffalo (Oct. 30): Started for the second straight week, this time opening at LG for the first time in his career in place of an injured Bakhtiari (knee) for 13 snaps in the first hait and then at LT or an injured Bakhtiari (knee) for 14 snaps as the Packers racked up a season-high 208 yards rushing on 31 carries (67 avg.)...At Detroit (Nov. 6): Played 45 snaps, taking over at RG for an injured Danyan (knee) for 13 snaps in the first hait and then at LT for an injured Bakhtiari (knee) for the entire second half outside of the final drive (32 snaps)...Vs. Dallas (Nov. 13): Was active, but did not see any action...Vs. Tennessee (Nov. 17): Dressed, but did not play...Vs. Tennessee (Nov. 17): Dressed, but did not play.

ZACH TOM'S NFL REGULAR-SEASON STATISTICS

| DATE | TEAM | GP | GS |
|--------|---------|----|----|
| 2022 | Packers | 4 | 2 |
| NFL TO | OTALS | 4 | 2 |

| 2022 0 | SXG REGULAR | SEAS | SON (PACKERS) | | |
|-------------|--------------------|------|---------------------------|-----|--------|
| DATE | OPPONENT | P/S | | W/L | SCORE |
| 09/11 | at Vikings | Р | | L | 7-23 |
| 09/18 | Bears | | DID NOT PLAY (NON-INJURY) | W | 27-10 |
| 09/25 | at Buccaneers | | DID NOT PLAY (NON-INJURY) | W | 14-12 |
| 10/02 | Patriots | | DID NOT PLAY (NON-INJURY) | W | 27-24+ |
| 10/09 | Giants | | DID NOT PLAY (NON-INJURY) | L | 22-27 |
| 10/16 | Jets | | DID NOT PLAY (NON-INJURY) | L | 10-27 |
| 10/23 | at Commanders | S | | L | 21-23 |
| 10/30 | at Bills | S | | L | 17-27 |
| 11/06 | at Lions | P | | L | 9-15 |
| 11/13 | Cowboys | | DID NOT PLAY (NON-INJURY) | W | 31-28+ |
| 11/17 | Titans | | DID NOT PLAY (NON-INJURY) | L | 17-27 |
| 2022 TO | TALS | 4-2 | | 4-7 | |
| · - Overtin | 90 | | | | |



Ht: 6-5 | Wt: 240 | Born: April 30, 1994 | NFL Games Played/Started: 62/18 | Acquired: FA-17

AT A GLANCE

- Last name is pronounced TUN-yin.
- » Tied the single-season franchise record (Paul Coffman, 1984) for the most TD receptions by a tight end with 11 in 2020, which was also tied with Chiefs TE Travis Kelce for the league lead among TEs.
- Became the first Green Bay TE to lead the NFL in TD receptions since Bubba Franks in 2002 (tied for No. 1 with seven) 33 ^w Becardie the first Green Bay TE to fead the WFL in TD receptions Since Bubba Franks in 2002 (fied not No. 1 with seven).
 ^w Posted career highs for receptions (52) and receiving yards (586) in 2020, joining Coffman (54-814-11 in 1983) as the only TEs in team history to register 45-plus catches, 500-plus receiving yards and nine-plus receiving TDs in a season.
 ^w Registered a TD catch in five straight games in 2020 (Weeks 11-15), the longest streak by a TE in franchise history.
 ^w Joined the Packers in December 2017 and spent the final four weeks that season on Green Bay's practice squad. Originally entered the NFL with the Detroit Lions in May 2017 as an undrafted free agent.
 ^w Played WR for his final three seasons at Indiana State, where he finished as the school's leader in career TD receptions (20), single-season TD receptions (10, 2016) and most consecutive games with a reception (21, 2015-16).

2022 SEASON: Has appeared in all 11 games with three starts and leads the team with 41 receptions for 342 yards (8.3 avg.) and a TD...Ranks No. 8 in the NFL among tight ends in receptions...At Minnesota (Sept. 11): Started and played 22 snaps in his first game action since Week 8 last season and posted three receptions for 36 yards (12.0 avg)...Ws. Chicago (Sept. 16): Appeared on 27 snaps and caught two passes for 11 yards (5.5 avg.)...At Tampa Bay (Sept. 25): Started and played 32 snaps and caught two passes for 37 yards (6.2 avg.)...Ws. New England (Oct. 2): Played 32 snaps and caught two passes for 12 yards (5.5 avg.)...Ws. New England (Oct. 2): Played 32 snaps and caught two passes for 22 yards (11.0 avg.)...hit Tampa Bay (Sept. 16): Led the team with 10 receptions for 37 yards (5.8 avg.)...Ws. N.Y. Jets (Oct. 16): Led the team with 10 receptions for 30 yards (5.8 avg.)...Ws. N.Y. Jets (Oct. 16): Led the team with 10 receptions for 30 snaps and caught three passes for 30 yards (10.0 avg.)...At Washington (Oct. 23): Appeared on 30 snaps and caught three passes for 30 yards (1.0 avg.)...At Washington (Oct. 23): Appeared on 30 snaps and caught three passes for 30 yards (1.0 avg.)...At Washington (Oct. 23): Appeared on 30 snaps and caught three passes for 30 yards (1.0 avg.)...At Buffalo (Oct. 30): Played 49 snaps and led the team with five receptions for 35 yards (7.0 avg.)...At Deater (Now. 6): Appeared on 34 plays and caught three passes for 29 yards (9.7 avg.)...At Buffalo (Nov. 3): Started as the Packers opened with two tight ends, appearing on 41 snaps and posting an 8-yard reception...Vs. Tennessee (Nov. 17): Appeared on 36 snaps and caught two passes for 29 yards (5.9 avg.)... avg.).

REGULAR-SEASON COMPARISON: RECEIVING - PHILADELPHIA EAGLES

| DATE | OPP | W/L | GP/GS | REC | YDS. | AVG. | TD | LG | TGTS | YAC |
|---------|------------|-----|-------|-----|------|------|----|-----|------|-----|
| 9/26/19 | GB vs. PHI | Ľ | Р | 1 | 11 | 11.0 | 0 | 11 | 1 | 0 |
| 12/6/20 | GB vs. PHI | W | Р | 4 | 39 | 9.8 | 1 | 25t | 5 | 14 |
| TOTALS | | 1/1 | 2/0 | 5 | 50 | 10.0 | 1 | 25t | 6 | 14 |

| ROB | ERT TONY | 'AN'S NI | FL REG | ULAR-SEASON R | RECEIVING ST | ATISTICS | | |
|-------|----------|----------|--------|---------------|--------------|----------|-----|----|
| | | | | | REC | EIVING | | |
| DATE | TEAM | GP | GS | NO. | YDS. | AVG. | LG | TD |
| 2018 | Packers | 16 | 1 | 4 | 77 | 19.3 | 54t | 1 |
| 2019 | Packers | 11 | 1 | 10 | 100 | 10.0 | 28 | 1 |
| 2020 | Packers | 16 | 8 | 52 | 586 | 11.3 | 45 | 11 |
| 2021 | Packers | 8 | 5 | 18 | 204 | 11.3 | 33 | 2 |
| 2022 | Packers | 11 | 3 | 41 | 342 | 8.3 | 23 | 1 |
| NFL T | OTALS | 62 | 18 | 125 | 1,309 | 10.5 | 54t | 16 |

ROBERT TONYAN'S NFL POSTSEASON RECEIVING STATISTICS

| | | | | | REC | EIVING | | |
|-------|---------|----|----|-----|------|--------|----|----|
| DATE | TEAM | GP | GS | NO. | YDS. | AVG. | LG | TD |
| 2019 | Packers | 2 | 0 | 0 | 0 | 0.0 | 0 | 0 |
| 2020 | Packers | 2 | 0 | 8 | 82 | 10.3 | 33 | 1 |
| NFL T | DTALS | 4 | 0 | 8 | 82 | 10.3 | 33 | 1 |

SINGLE-GAME HIGHS: RECEIVING

| Receptions | 10 vs. New York Jets, Oct 16, 2022 6 at Tampa Bay Buccaneers, Sep 25, 2022 |
|-------------------|---|
| | 1 more at 6. |
| Receiving Yards | 98 vs. Atlanta Falcons, Oct 05, 2020 |
| | 90 vs. New York Jets, Oct 16, 2022 |
| Receiving Average | 17.3 vs. Detroit Lions, Sep 20, 2021 |
| | 16.3 at Arizona Cardinals, Oct 28, 2021 |
| | 1 more at 16.3. |

Longest Receptions **Receiving TDs**

54t at Seattle Seahawks, Nov 15, 2018 45 vs. Minnesota Vikings. Nov 01, 2020 3 vs. Atlanta Falcons, Oct 05, 2020 1 vs. Washington Football Team, Oct 24, 2021 ...11 more at 1

| | | | | REC | EIVING | | | | RU | SHING | | |
|-------|---------------|-----|-----|------|--------|----|----|-----|------|-------|----|----|
| DATE | OPPONENT | P/S | NO. | YDS. | AVG. | LG | TD | NO. | YDS. | AVG. | LG | TD |
| 09/11 | at Vikings | S | 3 | 36 | 12.0 | 23 | 0 | 0 | 0 | 0.0 | 0 | 0 |
| 09/18 | Bears | Р | 2 | 11 | 5.5 | 9 | 0 | 0 | 0 | 0.0 | 0 | 0 |
| 09/25 | at Buccaneers | S | 6 | 37 | 6.2 | 9 | 0 | 0 | 0 | 0.0 | 0 | 0 |

| 2022 TOTALS | S | 11-3 | 41 | 342 | 8.3 | 23 | 1 | 0 | 0 | 0.0 | 0 | 0 |
|-------------|---------------|------|----|-----|------|-----|---|---|---|-----|---|---|
| 11/17 | Titans | Р | 2 | 19 | 9.5 | 10 | 0 | 0 | 0 | 0.0 | 0 | 0 |
| 11/13 | Cowboys | S | 1 | 8 | 8.0 | 8 | 0 | 0 | 0 | 0.0 | 0 | 0 |
| 11/06 | at Lions | Р | 3 | 29 | 9.7 | 17 | 0 | 0 | 0 | 0.0 | 0 | 0 |
| 10/30 | at Bills | Р | 5 | 35 | 7.0 | 15 | 0 | 0 | 0 | 0.0 | 0 | 0 |
| 10/23 | at Commanders | Р | 3 | 32 | 10.7 | 21 | 0 | 0 | 0 | 0.0 | 0 | 0 |
| 10/16 | Jets | Р | 10 | 90 | 9.0 | 16 | 0 | 0 | 0 | 0.0 | 0 | 0 |
| 10/09 | Giants | Р | 4 | 23 | 5.8 | 14 | 0 | 0 | 0 | 0.0 | 0 | 0 |
| 10/02 | Patriots | P | 2 | 22 | 11.0 | 20t | 1 | 0 | 0 | 0.0 | 0 | 0 |



Ht: 6-1 | Wt: 191 | Born: March 24, 1998 | NFL Games Played/Started: 5/1 | Acquired: D7d-22

AT A GLANCE

- Name is pronounced suh-MORE-ee too-ray
- » As a senior at Nebraska in 2021, led the Big Ten in yards per reception (19.5 avg), the second-best single-season mark (min. 40 rec.) in school history.
- Ranked No. 6 in the Big Ten in 2021 with 898 receiving yards and matched the single-season school record with five 100-yard 33 receiving games
- As a junior at Montana in 2019, ranked No. 2 in the FCS with a school-record 1,495 receiving yards and 13 TDs on a school-record 87 receptions (17.2 avg.).
- »

Set a single-game school record with 303 receiving yards vs. Southeast Louisiana in 2019, also topping the mark set by Marshall WR Randy Moss (288 yards vs. Delaware in 1996) for the most receiving yards in an FCS playoff game. Selected by the Packers with the fourth of four picks in the seventh round (No. 258 overall) of the 2022 NFL Draft, becoming the first wide receiver from the University of Nebraska to be selected by Green Bay since Frank Lockett in 1979 (10th round). »

2022 SEASON: Has appeared in five games with one start and has posted four catches for 75 yards (18.8 avg.) and a TD...Has been inactive for the other six games. At Minnesota (Sept. 11): Inactive (healthy scratch)...Ws. Chicago (Sept. 18): Inactive (healthy scratch)...Ws. New England (Oct. 2): Inactive (healthy scratch)...Vs. N.Y. Gliats (Oct. 9): Inactive (healthy scratch)...Is. N.Y. Gliats (Oct. 9): Inactive (healthy scratch)...Ws. New England (Oct. 2): Inactive (healthy scratch)...Vs. N.Y. Gliats (Oct. 9): Inactive (healthy scratch)...Is. N.Y. Jets (Oct. 16): Inactive (healthy scratch)...At Washington (Oct. 23): Made his first career start as the Packers opened with three WRs. Appeared on 19 snaps and posted his first career reception when he hauled in a 4-yard pass from OB Aaron Rodgers in the fourth quarter...At Buffalo (Oct. 30): Played 14 snaps on offense and posted his first (Nev. 6): Appeared on 29 snaps and recorded two receptions for 34 yards (17.0 avg.), including a 32-yard gats to the Detroit 17 on fourth-and-2 on the Packers' final drive...Vs. Dallas (Nov. 13): Played 12 snaps on offense...Vs. Tennessee (Nov. 17): Appeared on 19 snaps on offense...Vs. Tennessee (Nov. 17): Appeared on 19 snaps on offense...Vs. Tennessee (Nov. 17): Appeared on 19 snaps on offense...Vs. Tennessee (Nov. 17): Appeared on 19 snaps on offense...Vs. Tennessee (Nov. 17): Appeared on 19 snaps on offense...Vs. Tennessee (Nov. 17): Appeared on 19 snaps on offense...Vs. Tennessee (Nov. 17): Appeared on 19 snaps on offense....Vs. Tennessee (Nov. 17): Appeared on 19 snaps on offense...Vs. Tennessee (Nov. 17): Appeared on 19 snaps on offense...Vs. Tennessee (Nov. 17): Appeared on 19 snaps on offense...Vs. Tennessee (Nov. 17): Appeared on 19 snaps on offense...Vs. Tennessee (Nov. 17): Appeared on 19 snaps on offense...Vs. Tennessee (Nov. 17): Appeared on 19 snaps on offense...Vs. Tennessee (Nov. 17): Appeared on 19 snaps on offense...Vs. Tennessee (Nov. 17): Appeared on 19 snaps on offense....Vs. Tennessee (Nov. 17): Appeared on 1 four plays on offense.

SAMORI TOURE'S NFL REGULAR-SEASON RUSHING/RECEIVING

| | | | | | REC | EIVING | | | | RUS | SHING | | |
|--------|---------|----|----|-----|------|--------|-----|----|-----|------|-------|----|----|
| DATE | TEAM | GP | GS | NO. | YDS. | AVG. | LG | TD | NO. | YDS. | AVG. | LG | TD |
| 2022 | Packers | 5 | 1 | 4 | 75 | 18.8 | 37t | 1 | 0 | 0 | 0.0 | 0 | 0 |
| NFL TO | DTALS | 5 | 1 | 4 | 75 | 18.8 | 37t | 1 | 0 | 0 | 0.0 | 0 | 0 |

SAMORI TOURE'S NFL REGULAR-SEASON RETURN STATISTICS

| | | | KICKOFF | RETURNS | | | | | PUNT RETU | JRNS | | |
|-------|---------|------|---------|---------|----|----|-----|----|-----------|------|----|----|
| DATE | TEAM | RET. | YDS. | AVG. | LG | TD | NO. | FC | YDS. | AVG. | LG | TD |
| 2022 | Packers | 0 | 0 | 0.0 | 0 | 0 | 0 | 0 | 0 | 0.0 | 0 | 0 |
| NFL T | OTALS | 0 | 0 | 0.0 | 0 | 0 | 0 | 0 | 0 | 0.0 | 0 | 0 |

| | | | RECEIVING RUSHING P/S NO. YDS. AVG. LG TD NO. YDS. AVG. LG TD ON INACTIVE LIST ON INACTIVE LIST ON INACTIVE LIST ON INACTIVE LIST ON INACTIVE LIST | | | | | | | | | | | | | |
|-------------|---------------|---|--|------|------|------|--------|---------|------|------|----|----|--|--|--|--|
| DATE | OPPONENT | P/S | NO. | YDS. | AVG. | LG | TD | NO. | YDS. | AVG. | LG | TD | | | | |
| 09/11 | at Vikings | | | | | ON I | NACTIV | /E LIST | | | | | | | | |
| 09/18 | Bears | | | | | ON I | NACTI | /E LIST | | | | | | | | |
| 09/25 | at Buccaneers | | | | | ON I | NACTI | /E LIST | | | | | | | | |
| 10/02 | Patriots | ON INACTIVE LIST | | | | | | | | | | | | | | |
| 10/09 | Giants | ON INACTIVE LIST | | | | | | | | | | | | | | |
| 10/16 | Jets | S ON INACTIVE LIST ON INACTIVE LIST ON INACTIVE LIST ON INACTIVE LIST ON INACTIVE LIST ON INACTIVE LIST STS S 1 4 4.0 4 0 0 0 0.0 0 | | | | | | | | | | | | | | |
| 10/23 | at Commanders | S | 1 | 4 | 4.0 | 4 | 0 | 0 | 0 | 0.0 | 0 | 0 | | | | |
| 10/30 | at Bills | Р | 1 | 37 | 37.0 | 37t | 1 | 0 | 0 | 0.0 | 0 | 0 | | | | |
| 11/06 | at Lions | Р | 2 | 34 | 17.0 | 32 | 0 | 0 | 0 | 0.0 | 0 | 0 | | | | |
| 11/13 | Cowboys | Р | 0 | 0.0 | 0 | 0 | | | | | | | | | | |
| 11/17 | Titans | Р | 0 | 0 | 0.0 | 0 | 0 | 0 | 0 | 0.0 | 0 | 0 | | | | |
| 2022 TOTALS | | 5-1 | 4 | 75 | 18.8 | 37t | 1 | 0 | 0 | 0.0 | 0 | 0 | | | | |



- » Started at LB in all 15 games as a senior in 2021, tying for No. 3 on the team with a career-high 67 tackles (39 solo) while adding 5½ tackles for a loss, 1½ sacks and 25 QB pressures. Was part of a Georgia defense that ranked No. 1 in the country in 2021 in points allowed (10.2 ppg), the top mark posted since 33
- Alabama (8.2 ppg) in 2011, and helped the Bulldogs win their first national championship since 1980 33
- Posted a team-high eight tackles (seven solo) and a career-high six QB pressures vs. Alabama in the College Football Playoff title game.

- Selected by the Packers with the first of two picks in the first round (No. 22 overall) of the 2022 NFL Draft, the first University of Georgia linebacker to be drafted in the first round since Roquan Smith in 2018 (Chicago, No. 8 overall). Became the first inside LB to be selected by the Packers in the first round since LB AJ. Havk in 2006 (No. 5 overall). Earned Class 3A first-team all-state honors from the Atlanta Journal-Constitution as a senior at Crisp County High School (Cordele, Ga.) in 2017 after posting 76 tackles, 10 tackles for a loss and five passes defensed.

2022 SEASON: Has played in all 11 games with 10 starts and leads the team and all NFL rookies with 80 tackles (50 solo), also No. 1 2022 SEASON: Has played in all 11 games with 10 starts and leads the team and all NET rookies with 80 tackles (50 solo), also No. 1 on the team), four tackles for a loss, two forced fumbles, three QB hits, a half a sack and three passes defensed...Has a tackle on special teams...Is the only rookie with five-plus tackles in 11 games this season (Stathead.com)...**At Minnesota (Sept. 11)**: Started in his NEL debut and played 38 snaps on defense before a shoulder injury ended his day in the third quarter. Finished with eight tackles, including a team-high seven solo tackles...**Vs.** Chicago (Sept. 18): Tied of No. 3 on the team with five tackles (three solo) and a pass defensed...**At Tampa Bay (Sept. 25)**: Finished No. 4 on the team with five tackles (three solo) and in the final minute of the second guarter, forced a fumble (first of his career) by WR Breshad Perriman at the GB 26-yard line that was recovered by S Darnell Savage...**Vs. New England (Oct. 2)**: Tied for No. 2 on the team with seven tackles (four solo) and a tackle on special teack...**St. New England (Oct. 2)**: Tied for No. 2 on the team with seven tackles (four solo) and a tackle on a loss of 2 yards...**Vs. N. Giants (Oct. 9)**: Led the team with tackles (five solo)...**...Vs. N.Y. Jets (Oct. 16)**: Finished No. 2 on the team with seven tackles (three solo)...**At Washington (Oct. 23)**: Led the team with a career-best 13 tackles (five solo), how OB hits and a pass defensed...Made eight tackles within 3 yards of the line of scrimmage...**At Buffalo (Oct. 30**). Tied for the team lead with five tackles (fiver solo)....**At Washington (Oct. 23)**: Led the team with a career-best 13 tackles (five und), how OB hits and a pass defensed....Made eight tackles within 3 yards of the line of scrimmage...**At Buffalo (Oct. 30**). Tied for the team lead with five tackles (furce a fumble before heigh disaulified after an unsortsmanilike conduct nearly with under forum minutes for tackles (furce a fumble before heigh disaulified after an unsortsmanilike conduct nearly with un tackles (four solo) and forced a fumble before being disgaulified after an unsportsmanlike conduct penalty with under four minutes to play in the second quarter...At Detroit (Nov. 6): Played all 62 defensive snaps and posted five tackles, including four solo to tie for the team lead, and a tackle for a loss when he beat a block and took down RB Jamaal Williams for a loss of 2 yards on third-and-1 late in the fourth quarter. It forced a fourth-and-3 that Detroit did not convert...Vs. Dallas (Nov. 13): Recorded eight tackles (four solo), a Lackle for a loss and a pass defensed. **Vs. Tennessee (Nov. 17)**: Served as the defensive play-caller for the third straight week with LB De'Vondre Campbell out due to injury. Finished No. 2 on the team with 11 tackles (seven solo), a QB hit, a tackle for a loss and combined with LB Preston Smith to sack QB Pyan Tannehill for a loss of 9 yards on second-and-8 in the first quarter, forcing a thirdand-17 the Titans did not convert. It was the first time he was in on a sack.

QUAY WALKER'S NFL REGULAR-SEASON DEFENSIVE STATISTICS

| | | | | | | | T/ | CKLE | S | | | IN | TERC | EPT | rion | IS | | | | | | _ | ST | | | MI | SC |
|-------|---------|----|----|----|----|----|-----|------|-----|-----|-----|----|------|-----|------|----|----|----|----|----|----|---|----|----|----|----|----|
| YEAR | TEAM | GP | GS | ΤK | S | Α | TFL | YDS | SK | YDS | QBH | NO | YDS | LG | TD | PD | FF | FR | TD | DS | TK | S | Α | FF | FR | S | A |
| 2022 | Packers | 11 | 10 | 80 | 50 | 30 | 4 | 6 | 0.5 | 4.5 | 3 | 0 | 0 | 0 | 0 | 3 | 2 | 0 | 0 | 0 | 2 | 2 | 0 | 0 | 0 | 0 | 0 |
| NFL T | DTALS | 11 | 10 | 80 | 50 | 30 | 4 | 6 | 0.5 | 4.5 | 3 | 0 | 0 | 0 | 0 | 3 | 2 | 0 | 0 | 0 | 2 | 2 | 0 | 0 | 0 | 0 | 0 |

SINGLE-GAME HIGHS: DEFENSIVE

| Total Tackles | 13 at Washington Commanders, Oct 23, 2022 | Forced Fumbles | 1 at Buffalo Bills, Oct 30, 2022 |
|-----------------|---|-----------------------|--|
| | 11 vs. Tennessee Titans, Nov 17, 2022 | | 1 at Tampa Bay Buccaneers, Sep 25, 2022 |
| Solo Tackles | 7 vs. Tennessee Titans, Nov 17, 2022 | Tackles For Loss | 1 vs. Tennessee Titans, Nov 17, 2022 |
| | 7 at Minnesota Vikings, Sep 11, 2022 | | 1 vs. Dallas Cowboys, Nov 13, 2022 |
| Passes Defensed | 1 vs. Dallas Cowboys, Nov 13, 2022 | | 2 more at 1. |
| | 1 at Washington Commanders, Oct 23, 2022 | Special Teams Tackles | 1 vs. Tennessee Titans, Nov 17, 2022 |
| | 1 more at 1. | | 1 vs. New England Patriots, Oct 02, 2022 |

| DATE | OPPONENT | P/S | TK | S | A SK | YDS | INT | PD | FF | FR | |
|--------|---------------|-------|----|----|-------|-----|-----|----|----|----|--|
| 09/11 | at Vikings | S | 8 | 7 | 1 0.0 | 0.0 | 0 | 0 | 0 | 0 | |
| 09/18 | Bears | S | 5 | 3 | 2 0.0 | 0.0 | 0 | 1 | 0 | 0 | |
| 09/25 | at Buccaneers | Р | 5 | 3 | 2 0.0 | 0.0 | 0 | 0 | 1 | 0 | |
| 10/02 | Patriots | S | 6 | 4 | 2 0.0 | 0.0 | 0 | 0 | 0 | 0 | |
| 10/09 | Giants | S | 8 | 5 | 3 0.0 | 0.0 | 0 | 0 | 0 | 0 | |
| 10/16 | Jets | S | 6 | 3 | 3 0.0 | 0.0 | 0 | 0 | 0 | 0 | |
| 10/23 | at Commanders | S | 13 | 6 | 7 0.0 | 0.0 | 0 | 1 | 0 | 0 | |
| 10/30 | at Bills | S | 5 | 4 | 1 0.0 | 0.0 | 0 | 0 | 1 | 0 | |
| 11/06 | at Lions | S | 5 | 4 | 1 0.0 | 0.0 | 0 | 0 | 0 | 0 | |
| 11/13 | Cowboys | S | 8 | 4 | 4 0.0 | 0.0 | 0 | 1 | 0 | 0 | |
| 11/17 | Titans | S | 11 | 7 | 4 0.5 | 4.5 | 0 | 0 | 0 | 0 | |
| 2022 T | OTALS | 11-10 | 80 | 50 | 300.5 | 4.5 | 0 | 3 | 2 | 0 | |



Ht: 6-6 | Wt: 324 | Born: February 13, 2000 | Acquired: D7c-22

AT A GLANCE

- 33 Played in 36 games over four seasons at Penn State, starting the final 32 contests at left tackle.
- » Earned third-team All-Big Ten honors from the media and honorable mention from the coaches in both of his final two seasons (2020-21)
- »
- »
- Helped Penn State rank No. 3 in the Big Ten in scoring in 2020 (29.8 ppg) and No. 2 in 2019 (35.8 ppg). Selected by the Packers with the third of four picks in the seventh round (No. 249 overall), becoming the first offensive lineman drafted by Green Bay out of Penn State since G Marco Rivera (sixth round, No. 208 overall) in 1996. Earned first-team All-USA Maryland Football Team honors from USA Today as a senior at North Point High School (Waldorf, Md.) and was selected to the U.S. Army All-American Bowl. »

2022 SEASON: Has been active for four games, but has not seen any action...Has been inactive for the other seven contests...At Minnesota (Sept. 11): Dressed, but did not see any action...Vs. Chicago (Sept. 18): Was active, but did not play...At Tampa Bay (Sept. 25): Inactive (healthy scratch)...Vs. New England (Oct. 2): Inactive (healthy scratch)...Vs. N.Y. Giants (Oct. 9): Inactive (healthy scratch)...Vs. N.Y. Jets (Oct. 16): Inactive (healthy scratch)...At Washington (Oct. 23): Dressed, but did not see any action...At Buffalo (Oct. 30): Dressed, but did not play...At Detroit (Nov. 6): Inactive (healthy scratch)...Vs. Dallas (Nov. 13): Inactive (healthy scratch)...Vs. Tennessee (Nov. 17): Inactive (healthy scratch)..

| 2022 GXG REGULAR SEASON (PACKERS) | | | | | | | | | | | |
|-----------------------------------|---------------|-----|---------------------------|-----|--------|--|--|--|--|--|--|
| DATE | OPPONENT | P/S | | W/L | SCORE | | | | | | |
| 09/11 | at Vikings | | DID NOT PLAY (NON-INJURY) | L | 7-23 | | | | | | |
| 09/18 | Bears | | DID NOT PLAY (NON-INJURY) | W | 27-10 | | | | | | |
| 09/25 | at Buccaneers | | ON INACTIVE LIST | W | 14-12 | | | | | | |
| 10/02 | Patriots | | ON INACTIVE LIST | W | 27-24+ | | | | | | |
| 10/09 | Giants | | ON INACTIVE LIST | L | 22-27 | | | | | | |
| 10/16 | Jets | | ON INACTIVE LIST | L | 10-27 | | | | | | |
| 10/23 | at Commanders | | DID NOT PLAY (NON-INJURY) | L | 21-23 | | | | | | |
| 10/30 | at Bills | | DID NOT PLAY (NON-INJURY) | L | 17-27 | | | | | | |
| 11/06 | at Lions | | ON INACTIVE LIST | L | 9-15 | | | | | | |
| 11/13 | Cowboys | | ON INACTIVE LIST | W | 31-28+ | | | | | | |
| 11/17 | Titans | | INACTIVE | L | 17-27 | | | | | | |
| 2022 TC | TALS | 0-0 | | 4-7 | | | | | | | |
| + - Overti | + - Overtime | | | | | | | | | | |



Ht: 6-1 | Wt: 211 | Born: June 14, 1993 | NFL Games Played/Started: 106/94 | Acquired: UFA [Bal.]-22

AT A GLANCE

- Was one of five wide receivers in the NFL with 300-plus receptions, 5,000-plus receiving yards, 30-plus receiving TDs and an average of 14.5-plus yards per catch from 2014-21 (Mike Evans, A.J. Green, T.Y. Hitton, Julio Jones).
 Ranks No. 6 in the league in yards per reception (14.58) since 2014 among players with 300-plus catches.
 Recorded 125 receptions for 2,029 yards (16.2 avg.) and 15 TDs in 2014-15 with the Bills, joining Jerry Rice, Randy Moss, Calvin Johnson and Julio Jones as the only players since the 1970 merger to post 125-plus catches, 2,000-plus receiving yards, 16-plus yards per catch in their first two seasons.
 Was one of only two players in the league (Hilton) to register 25-plus catches and an average of 15-plus yards per catch each seasons.
- season from 2014-17
- » Played three seasons at Clemson (2011-13), finishing his career ranked No. 1 in receptions (240), receiving yards (3,391) and 100-yard receiving games (15). Was selected by the Bills in the first round with the No. 4 overall pick in 2014, the highest-drafted WR in Clemson history.

2022 SEASON: Has played in seven games with three starts and has posted 13 receptions for 206 yards (15.8 avg.)...Was placed on injured reserve (hamstring) on Sept. 24 and was activated on Oct. 22...At Minnesota (Sept. 11): Appearing in his 100th career NFL regular-season game, started and hauled in three passes for 18 yards (6.0 avg.), in 41 snaps of work in his Green Bay debut...Vs. Chicago (Sept. 18): Started and played 44 snaps, pacing the team with 93 yards receiving on three catches (31.0 avg.). Posted a 55-yard (Sept. 18): Started and played 44 snaps, pacing the team with 93 yards receiving on three catches (31.0 avg.). Posted a 55-yard 28 snaps and posted two receptions for 36 yards (18.0 avg.), including a 28-yarder over the middle on Green Bay's final drive...At Buffalo (Oct. 30): Started and played 52 snaps, posting a 3-yard reception...At Detroit (Nov. 6): Appeared on 60 plays and registered a 9-yard reception...Vs. Dallas (Nov. 13): Played 21 snaps and caught three passes for 77 yards (15.7 avg.)...Vs. Tennessee (Nov. 17): Appeared on 22 snaps on offense.

SAMMY WATKINS' NFL REGULAR-SEASON RUSHING/RECEIVING STATISTICS

| | RECEIVING | | | | | | | | | RUSHING | | | | | |
|--------|-----------|-----|----|-----|-------|------|-----|----|-----|---------|------|----|----|--|--|
| DATE | TEAM | GP | GS | NO. | YDS. | AVG. | LG | TD | NO. | YDS. | AVG. | LG | TD | | |
| 2014 | Bills | 16 | 16 | 65 | 982 | 15.1 | 84 | 6 | 2 | 8 | 4.0 | 5 | 0 | | |
| 2015 | Bills | 13 | 13 | 60 | 1,047 | 17.5 | 63 | 9 | 1 | 1 | 1.0 | 1 | 0 | | |
| 2016 | Bills | 8 | 8 | 28 | 430 | 15.4 | 62 | 2 | 0 | 0 | 0.0 | 0 | 0 | | |
| 2017 | Rams | 15 | 14 | 39 | 593 | 15.2 | 67t | 8 | 0 | 0 | 0.0 | 0 | 0 | | |
| 2018 | Chiefs | 10 | 9 | 40 | 519 | 13.0 | 50 | 3 | 5 | 52 | 10.4 | 31 | 0 | | |
| 2019 | Chiefs | 14 | 13 | 52 | 673 | 12.9 | 68t | 3 | 2 | 12 | 6.0 | 11 | 0 | | |
| 2020 | Chiefs | 10 | 9 | 37 | 421 | 11.4 | 37 | 2 | 1 | 3 | 3.0 | 3 | 0 | | |
| 2021 | Ravens | 13 | 9 | 27 | 394 | 14.6 | 49 | 1 | 0 | 0 | 0.0 | 0 | 0 | | |
| 2022 | Packers | 7 | 3 | 13 | 206 | 15.8 | 55 | 0 | 0 | 0 | 0.0 | 0 | 0 | | |
| NFL TO | DTALS | 106 | 94 | 361 | 5,265 | 14.6 | 84 | 34 | 11 | 76 | 6.9 | 31 | 0 | | |

AMMY WATKINS' NEL POSTSEASON RUSHING/RECEIVING STATISTIC

| | RECEIVING | | | | | | | | | RUSHING | | | | | |
|--------|-----------|----|----|-----|------|------|-----|----|-----|---------|------|----|----|--|--|
| DATE | TEAM | GP | GS | NO. | YDS. | AVG. | LG | TD | NO. | YDS. | AVG. | LG | TD | | |
| 2017 | Rams | 1 | 1 | 1 | 23 | 23.0 | 23 | 0 | 0 | 0 | 0.0 | 0 | 0 | | |
| 2018 | Chiefs | 2 | 2 | 10 | 176 | 17.6 | 54 | 0 | 1 | -2 | -2.0 | -2 | 0 | | |
| 2019 | Chiefs | 3 | 3 | 14 | 288 | 20.6 | 60t | 1 | 1 | 14 | 14.0 | 14 | 0 | | |
| 2020 | Chiefs | 1 | 0 | 1 | 13 | 13.0 | 13 | 0 | 0 | 0 | 0.0 | 0 | 0 | | |
| NFL TO | DTALS | 7 | 6 | 26 | 500 | 19.2 | 60t | 1 | 2 | 12 | 6.0 | 14 | 0 | | |

SINGLE-GAME HIGHS- PUSHING/RECEIVING

| Rush Attempts | 2 at Tennessee Titans, Nov 10, 2019 | Receiving Average | 52.3 at New York Jets, Oct 26, 2014 |
|-----------------|---|--------------------|---|
| | 2 vs. San Francisco 49ers, Sep 23, 2018 | | 36.3 vs. Houston Texans, Dec 06, 2015 |
| Rushing Yards | 31 at Pittsburgh Steelers, Sep 16, 2018 | Longest Receptions | 84 at New York Jets, Oct 26, 2014 |
| | 20 vs. San Francisco 49ers, Sep 23, 2018 | | 68t at Jacksonville Jaguars, Sep 08, 2019 |
| Longest Runs | 31 at Pittsburgh Steelers, Sep 16, 2018 | Receiving TDs | 3 at Jacksonville Jaguars, Sep 08, 2019 |
| | 11 at Tennessee Titans, Nov 10, 2019 | | 2 vs. Denver Broncos, Oct 28, 2018 |
| | 1 more at 11. | | 4 more at 2. |
| Receptions | 11 vs. New York Jets, Jan 03, 2016 | All-Purpose Yards | 198 at Jacksonville Jaguars, Sep 08, 2019 |
| | 9 at Jacksonville Jaguars, Sep 08, 2019 | | 168 vs. Miami Dolphins, Nov 08, 2015 |
| | 1 more at 9. | Most TDs | 3 at Jacksonville Jaguars, Sep 08, 2019 |
| Receiving Yards | 198 at Jacksonville Jaguars, Sep 08, 2019 | | 2 vs. Denver Broncos, Oct 28, 2018 |
| | 168 vs. Miami Dolphins, Nov 08, 2015 | | 4 more at 2. |
| | | | |

| 100-YAI | RD RECEIVING G | AMES (14): REGU | LAR-SEASON | | | |
|----------|----------------|-----------------|------------|------|-----|----|
| DATE | TEAM | NO. | YDS. | AVG. | LG | TD |
| 09/14/14 | DOLPHINS | 8 | 117 | 14.6 | 30 | 1 |
| 10/19/14 | VIKINGS | 9 | 122 | 13.6 | 26t | 2 |
| 10/26/14 | at Jets | 3 | 157 | 52.3 | 84 | 1 |
| 12/07/14 | at Broncos | 7 | 127 | 18.1 | 35 | 0 |
| 11/08/15 | DOLPHINS | 8 | 168 | 21.0 | 63 | 1 |
| 11/29/15 | at Chiefs | 6 | 158 | 26.3 | 48 | 2 |
| 12/06/15 | TEXANS | 3 | 109 | 36.3 | 53 | 1 |
| 12/20/15 | at Commanders | 5 | 111 | 22.2 | 48t | 2 |
| 01/03/16 | JETS | 11 | 136 | 12.4 | 38 | 0 |
| 12/24/16 | DOLPHINS | 7 | 154 | 22.0 | 53 | 1 |
| 09/21/17 | at 49ers | 6 | 106 | 17.7 | 47 | 2 |
| 09/16/18 | at Steelers | 6 | 100 | 16.7 | 40 | 0 |
| 10/28/18 | BRONCOS | 8 | 107 | 13.4 | 24 | 2 |
| 09/08/19 | at Jaguars | 9 | 198 | 22.0 | 68t | 3 |
| 100-YA | RD RECEIVING G | AMES (2): POSTS | EASON | | | |
| DATE | TEAM | NO. | YDS. | AVG. | LG | TD |
| 01/20/19 | PATRIOTS | 4 | 114 | 28.5 | 54 | 0 |
| 01/19/20 | TITANS | 7 | 114 | 16.3 | 60t | 1 |

| | | | | REC | EIVING | | | | RUS | SHING | | |
|-------------|---------------|-----|-----|------|--------|------|--------|--------|------|-------|----|----|
| DATE | OPPONENT | P/S | NO. | YDS. | AVG. | LG | TD | NO. | YDS. | AVG. | LG | TD |
| 09/11 | at Vikings | S | 3 | 18 | 6.0 | 9 | 0 | 0 | 0 | 0.0 | 0 | 0 |
| 09/18 | Bears | S | 3 | 93 | 31.0 | 55 | 0 | 0 | 0 | 0.0 | 0 | 0 |
| 09/25 | at Buccaneers | | | | | INJU | JRED R | ESERVE | | | | |
| 10/02 | Patriots | | | | | INJU | JRED R | ESERVE | | | | |
| 10/09 | Giants | | | | | INJU | JRED R | ESERVE | | | | |
| 10/16 | Jets | | | | | INJU | JRED R | ESERVE | | | | |
| 10/23 | at Commanders | Р | 2 | 36 | 18.0 | 28 | 0 | 0 | 0 | 0.0 | 0 | 0 |
| 10/30 | at Bills | S | 1 | 3 | 3.0 | 3 | 0 | 0 | 0 | 0.0 | 0 | 0 |
| 11/06 | at Lions | Р | 1 | 9 | 9.0 | 9 | 0 | 0 | 0 | 0.0 | 0 | 0 |
| 11/13 | Cowboys | Р | 3 | 47 | 15.7 | 23 | 0 | 0 | 0 | 0.0 | 0 | 0 |
| 11/17 | Titans | Р | 0 | 0 | 0.0 | 0 | 0 | 0 | 0 | 0.0 | 0 | 0 |
| 2022 TOTALS | | 7-3 | 13 | 206 | 15.8 | 55 | 0 | 0 | 0 | 0.0 | 0 | 0 |



- Finished his career at North Dakota State ranked No. 2 in school history (min. 50 rec.) in yards per reception (20.4 avg.) and yards per kickoff return (26.4 avg.), No. 8 in receiving yards (2,140) and No. 10 in receptions (105). Earned second-team All-America honors at wide receiver from The Associated Press as a senior in 2021 after leading the team
- 33
- with a career-high 43 cathes for a career-best 801 yards (18.6 avg.) and seven TDs. Earned first-team AP All-America recognition at kickoff returner as a junior in 2020 after averaging 33.8 yards on 10 kickoff returns. Was the only FCS player to register two kickoff return TDs (100, 94 yards) in 2020 as he tied the NDSU single-season and career records.
- Played for NDSU teams that won the FCS national championship in 2018, 2019 and 2021, with the Bison posting a 52-4 record during his four seasons
- Selected by the Packers in the second round (No. 34 overall) of the 2022 NFL Draft, becoming the highest-drafted WR out of North Dakota State (Stacy Robinson, No. 46 overall in 1985). His father, Tim, was drafted by the Packers in the sixth round of the 1993 NFL Draft and went on to play DB for the Kansas City Chiefs (1993-95), N.Y. Giants (1995) and Philadelphila Eagles (1997).

2022 SEASON: Has played in eight games with five starts and has posted 18 receptions for 243 yards (13.5 avg.) and five TDs (tied for No. 1 on the team)...Leads all NFL rookies in TD catches...Also has four carries for 22 yards (5.5 avg.) and a TD...Is the only rookie WR in team history to post three-plus receiving TDs and a rushing TD in his first season...Has been inactive for the other three contests...At Minnesola (Sept. 11): Started and played 40 snaps, the first rookie WR to start for the Packers in Week 1 since James Jones in 2007. Posted two receptions for 34 yards (17.0 avg.) and a 7-yard run...Vs. Chicago (Sept. 18): Appeared on 22 plays on offense and caught three passes for 9 yards (3.0 avg.)...At Tampa Bay (Sept. 25): Inactive (hamstring)...Vs. New England (Oct. 2): Posted his first NFL touchdown, scoring on a 15-yard run early in the second quarter. Appeared on 18 snaps and added an 8-yard reception...Vs. N.Y. Giants (Oct. 9): Played 18 snaps on offense, posting a 1-yard reception and one carry for -3 yards before departing the game in the third quarter (hamstring)...At Washington (Oct. 2): Inactive (hamstring)....At Washington (Oct. 2): Started and played 3ix snaps, but sustained a concussion on his 12-yard reception on Green Bay's opening drive and was sidelined for the grange and a compution on bis 12-yard reception on Green Bay's opening drive and was sidelined for the grange me. At Definit (Num SF) Started and played 17 ansp. position two recentions for 24 vards (12 our). but Started and played six snaps, but sustained a concussion on his 12-yard reception on Green Bay's opening drive and was sidelined for the remainder of the game atter his 18-yard catche arty in the third quarter and did not return. ...**Vs. Dallas (Nov**. 13): Started and played 17 snaps, posting two receptions for 24 yards (12.0 avg.), but departed the game atter his 18-yard catche early in the third quarter and did not return. ...**Vs. Dallas (Nov**. 13): Started and played 54 of 64 snaps, leading the team with a career-high 107 receiving yards and a career-best three TDs on four catches (26.8 avg.). Became the first Green Bay rookie to post 100-plus receiving yards and three receiving TDs in a game since WR James Lofton on Sept. 10, 1978. Tied the single-game team rookie record for receiving TDs as he matched Lofton, WR Billy Howton (Nov. 27, 1952) and WR Max McGee (Oct. 30, 1954). His first TD, a 58-yarder in the second quarter, was the longest by a Green Bay rookie since JONE 39-yarder in the second quarter, was the longest by a Green Bay rookie since JONE 39-yarder in the second quarter, was the longest by a Green Bay rookie since JONE 39-yarder in the second quarter, was the longest by a Green Bay rookie since JONE 39-yarder in the second quarter, was the longest by a Green Bay rookie since JONE 39-yarder in the second quarter, was the longest by a Green Bay rookie since JONE 39-yarder in the second quarter, was the longest by a Green Bay rookie to catch three TDs against the Cowboys since ViKings WR Randy Moss on Nov. 26, 1998. ...**Ys. Tennessee (Nov**. 17): Started and played 49 snaps, finishing with four receptions for 49 yards (12.0 avg.), and two TDs as he became the first Green Bay rookie to register multiple TD catches in back-to-back-games since WR Max McGee in 1954 (Oct. 30-Nov. 7). His five TD grabs in his last two games matched McGee's mark for the most by a Green Bay rookie over a two-game span since 2000 with Falcons WR Calvin Ridley (2018) and Giants WR Odell Beckham Jr. (2014). Jr. (2014).

| CHR | ISTIAN W | ATSON'S | NFL | REGUL | AR-SEA | SON RL | JSHING | G/REC | EIVING | STATIS | TICS | | |
|-------|-----------|---------|-----|-------|--------|--------|--------|-------|--------|--------|-------|-----|----|
| | RECEIVING | | | | | | | | | | SHING | | |
| DATE | TEAM | GP | GS | NO. | YDS. | AVG. | LG | TD | NO. | YDS. | AVG. | LG | TD |
| 2022 | Packers | 8 | 5 | 18 | 243 | 13.5 | 58t | 5 | 4 | 22 | 5.5 | 15t | 1 |
| NFL T | OTALS | 8 | 5 | 18 | 243 | 13.5 | 58t | 5 | 4 | 22 | 5.5 | 15t | 1 |

CHRISTIAN WATSON'S NFL REGULAR-SEASON RETURN STATISTICS

| | KICKOFF RETURNS | | | | | | | | PUNT RETURNS | | | | | |
|---------------------------|-----------------|------|------|------|----|----|-----|----|--------------|------|----|----|--|--|
| DATE | TEAM | RET. | YDS. | AVG. | LG | TD | NO. | FC | YDS. | AVG. | LG | TD | | |
| 2022 | Packers | 2 | 35 | 17.5 | 18 | 0 | 0 | 0 | 0 | 0.0 | 0 | 0 | | |
| NFL TOTALS 2 35 17.5 18 0 | | | | | | 0 | 0 | 0 | 0 | 0.0 | 0 | 0 | | |

| 100-YA | 100-YARD RECEIVING GAMES (1): REGULAR-SEASON | | | | | | | | | | |
|----------|--|-----|------|------|-----|----|--|--|--|--|--|
| DATE | TEAM | NO. | YDS. | AVG. | LG | TD | | | | | |
| 11/13/22 | COWBOYS | 4 | 107 | 26.8 | 58t | 3 | | | | | |

| | | | | REC | EIVING | | | | RU | SHING | | |
|-------|---------------|-----|-----|------|--------|----|--------|---------|------|-------|-----|----|
| DATE | OPPONENT | P/S | NO. | YDS. | AVG. | LG | TD | NO. | YDS. | AVG. | LG | TD |
| 09/11 | at Vikings | S | 2 | 34 | 17.0 | 25 | 0 | 1 | 7 | 7.0 | 7 | 0 |
| 09/18 | Bears | Р | 3 | 9 | 3.0 | 9 | 0 | 0 | 0 | 0.0 | 0 | 0 |
| 09/25 | at Buccaneers | | | | | ON | INACTI | VE LIST | | | | |
| 10/02 | Patriots | Р | 1 | 8 | 8.0 | 8 | 0 | 1 | 15 | 15.0 | 15t | 1 |
| 10/09 | Giants | Р | 1 | 1 | 1.0 | 1 | 0 | 1 | -3 | -3.0 | -3 | 0 |
| 10/16 | Jets | | | | | ON | INACTI | VE LIST | | | | |
| 10/23 | at Commanders | | | | | ON | INACTI | VE LIST | | | | |

| 10/30 | at Bills | S | 1 | 12 | 12.0 | 12 | 0 | 0 | 0 | 0.0 | 0 | 0 |
|-------------|----------|-----|----|-----|------|-----|---|---|----|-----|-----|---|
| 11/06 | at Lions | S | 2 | 24 | 12.0 | 18 | 0 | 0 | 0 | 0.0 | 0 | 0 |
| 11/13 | Cowboys | S | 4 | 107 | 26.8 | 58t | 3 | 0 | 0 | 0.0 | 0 | 0 |
| 11/17 | Titans | S | 4 | 48 | 12.0 | 18 | 2 | 1 | 3 | 3.0 | 3 | 0 |
| 2022 TOTALS | | 8-5 | 18 | 243 | 13.5 | 58t | 5 | 4 | 22 | 5.5 | 15t | 1 |



Ht: 6-1 | Wt: 230 | Born: September 26, 1994 | NFL Games Played/Started: 85/27 | Acquired: FA-22 [PS-N0]

AT A GLANCE

- » Was originally signed as an undrafted free agent by the Minnesota Vikings in 2017.
- » Spent the past offseason with the New Orleans Saints before being waived after training camp and was on the Saints' practice squad for the first four weeks of the season.
- In five seasons with the Vikings (2017-20), Philadelphia Eagles (2021) and Houston Texans (2021), Wilson appeared in 78 regular-season games with 27 starts and recorded 254 tackles (136 solo), eight sacks, four interceptions, nine passes 33 defensed, a forced fumble and two fumble recoveries
- » On special teams, Wilson posted 26 tackles, a forced fumble, a fumble recovery, a blocked punt and a blocked extra point.
 » Has appeared in four postseason games with two starts, recording 13 tackles (nine solo), a QB hit and a special teams tackle.

2022 SEASON: Has played in seven games, contributing on special teams and defense... Has recorded three tackles (two solo) and a sack on defense and his five special teams tackles are tied for No. 3 on the team...Was signed by Green Bay off of the New Orleans Saints' practice squad on Oct. 4...Vs. N.Y. Giants (Oct. 9): Played on 13 special teams snaps in his Packers debut...Vs. N.Y. Jets Saints: practice squad on Uct. 4...Vs. N.Y. Giants (Oct. 9): Played on 13 special teams snaps in his Packer's debut...Vs. N.Y. Jets (Dct. 16): Appeared on 17 special teams snaps and forced a 6-yard punt early in the second quarter after getting a piece of P Braden Mann's punt...At Washington (Oct. 23): Appeared on 19 special teams snaps...At Buffalo (Oct. 30): Saw his most significant action on defense as a Packer with LBs Quay Walker (ejected) and De'Vondre Campbell (knee) out of the game. Played 23 snaps and recorded three tackles (two solo) and a sack, pushing OB Josh Allen out of bounds for a 2-yard loss with 17 seconds left in the first haff. Also appeared on 13 plays on special teams and posted a tackle...At Detroit (Nov. 6): Appeared on ine special teams snaps and led the team with a season-high three tackles...Vs. Dallas (Nov. 13): Appeared on 17 special teams snaps...Vs. Tennessee (Nov. 17): Appeared on 16 special teams plays and recorded a tackle.

REGULAR-SEASON COMPARISON: DEFENSIVE - PHILADELPHIA EAGLES

| | | | | T | ACKLES | | | | | | | | Ν | IISC | |
|-------------|------------|-----|-------|-----|--------|------|------|------|-----|-----|----|-----|----|------|----|
| DATE OF | | N/L | GP/GS | TOT | SOLO | ASST | SACK | YDS. | INT | TFL | PD | QBH | TD | FF | FR |
| 10/13/19 MI | IN vs. PHI | Ŵ | Р | 1 | 1 | 0 | 0.0 | 0.0 | 0 | 0 | 0 | 0 | 0 | 0 | 0 |
| TOTALS | | 1/0 | 1/0 | 1 | 1 | 0 | 0.0 | 0.0 | 0 | 0 | 0 | 0 | 0 | 0 | 0 |

| ERIC | WILSON | N'S NFL RE | GU | LAF | R-SI | AS | ON | DE | FEI | NSIV | /E S | TA | TIS | TIC | S | | | | | | | | | | | | |
|-------|---------|------------|----|-----|------|-----|-----|------|-----|------|------|----|------|-----|-----|----|----|----|----|-----|----|----|----|----|----|-----|----|
| | | | | | | | TAC | KLES | ; | | | IN | TERC | EPT | 101 | IS | | | | | | | ST | | | MIS | SC |
| YEAR | TEAM | GP | GS | TK | S | Α | TFL | YDS | SK | YDS | QBH | NO | YDS | LG | TD | PD | FF | FR | TD | YDS | ТΚ | S | A | FF | FR | S | Α |
| 2017 | Vikings | 16 | 0 | 0 | 0 | 0 | 0 | 0 | 0.0 | 0.0 | 0 | 0 | 0 | 0 | 0 | 0 | 0 | 0 | 0 | 0 | 8 | 5 | 3 | 1 | 0 | 0 | 0 |
| 2018 | Vikings | 16 | 4 | 32 | 23 | 9 | 4 | 18 | 2.0 | 13.0 | 5 | 0 | 0 | 0 | 0 | 0 | 0 | 0 | 0 | 0 | 10 | 8 | 2 | 0 | 0 | 0 | 0 |
| 2019 | Vikings | 16 | 6 | 57 | 32 | 25 | 6 | 28 | 3.0 | 24.0 | 5 | 0 | 0 | 0 | 0 | 0 | 0 | 0 | 0 | 0 | 5 | 4 | 1 | 0 | 1 | 0 | 0 |
| 2020 | Vikings | 16 | 15 | 121 | 62 | 59 | 8 | 36 | 3.0 | 14.5 | 9 | 3 | 23 | 16 | 0 | 8 | 1 | 2 | 0 | 7 | 1 | 0 | 1 | 0 | 0 | 0 | 0 |
| 2021 | Eagles | 7 | 2 | 43 | 18 | 25 | 1 | 3 | 0.0 | 0.0 | 1 | 1 | 7 | 7 | 0 | 1 | 0 | 0 | 0 | 0 | 0 | 0 | 0 | 0 | 0 | 0 | 0 |
| 2021 | Texans | 7 | 0 | 1 | 1 | 0 | 0 | 0 | 0.0 | 0.0 | 0 | 0 | 0 | 0 | 0 | 0 | 0 | 0 | 0 | 0 | 2 | 1 | 1 | 0 | 0 | 0 | 0 |
| 2021 | TOTAL | 14 | 2 | 44 | 19 | 25 | 1 | 3 | 0.0 | 0.0 | 1 | 1 | 7 | 7 | 0 | 1 | 0 | 0 | 0 | 0 | 2 | 1 | 1 | 0 | 0 | 0 | 0 |
| 2022 | Packers | 7 | 0 | 3 | 2 | 1 | 1 | 2 | 1.0 | 2.0 | 0 | 0 | 0 | 0 | 0 | 0 | 0 | 0 | 0 | 0 | 5 | 3 | 2 | 0 | 0 | 0 | 0 |
| NFL T | OTALS | 85 | 27 | 257 | 138 | 119 | 20 | 87 | 9.0 | 53.5 | 20 | 4 | 30 | 16 | 0 | 9 | 1 | 2 | 0 | 7 | 31 | 21 | 10 | 1 | 1 | 0 | 0 |

| ERIC | WILSO | N'S NFL PC | DST | SE/ | AS | DN I | DEFE | NS | IVE | STA | TI | STIC | S | | | | | | | | | | | | | |
|--------|---------|------------|-----|-----|-----|------|------|-----|-----|-----|----|-------|-----|-----|----|----|----|----|-----|----|---|------------|----|----|----|----|
| | | | | | | 1 | ACKL | .ES | | | IN | ITERC | EPT | ION | S | | | | | | | S 1 | | | MI | SC |
| YEAR | TEAM | GP | GS | TK | S / | TFL | YDS | SK | YDS | QBH | NO | YDS | LG | TD | PD | FF | FR | TD | YDS | ΤK | S | Α | FF | FR | S | Α |
| 2017 | Vikings | 2 | 0 | 0 | 0 0 | 0 0 | 0 | 0.0 | 0.0 | 0 | 0 | 0 | 0 | 0 | 0 | 0 | 0 | 0 | 0 | 1 | 0 | 1 | 0 | 0 | 0 | 0 |
| 2019 | Vikings | 2 | 2 | 13 | 9 4 | 0 | 0 | 0.0 | 0.0 | 1 | 0 | 0 | 0 | 0 | 0 | 0 | 0 | 0 | 0 | 0 | 0 | 0 | 0 | 0 | 0 | 0 |
| NFL TO | OTALS | 4 | 2 | 13 | 9 4 | 0 | 0 | 0.0 | 0.0 | 1 | 0 | 0 | 0 | 0 | 0 | 0 | 0 | 0 | 0 | 1 | 0 | 1 | 0 | 0 | 0 | 0 |

SINGLE-GAME HIGHS: DEFENSIVE

| Total Tackles | 13 vs. Detroit Lions, Nov 08, 2020 12 vs. Chicago Bears, Dec 29, 2019 | Interceptions | 1 vs. Kansas City Chiefs, Oct 03, 2021 1 vs. Detroit Lions, Nov 08, 2020 |
|-------------------|--|----------------------------------|---|
| Solo Tackles | 8 vs. Detroit Lions, Nov 08, 2020 7 vs. Chicago Bears, Dec 29, 2019 | Interception Return Yards | 2 more at 1. 16 vs. Detroit Lions, Nov 08, 2020 |
| | 1 more at 7. | | 7 vs. Kansas City Chiefs, Oct 03, 2021 |
| Sacks | 2.0 vs. Oakland Raiders, Sep 22, 2019 | | 1 more at 7. |
| | 1.0 at Seattle Seahawks, Oct 11, 2020 | Special Teams Tackles | 3 at Detroit Lions, Nov 06, 2022 |
| | 4 more at 1.0. | | 2 at Detroit Lions, Dec 23, 2018 |
| Passes Defensed | 2 at New Orleans Saints, Dec 25, 2020 | | 4 more at 2. |
| | 1 vs. Kansas City Chiefs, Oct 03, 2021 | Special Teams Forced Fumbles | 1 vs. Cincinnati Bengals, Dec 17, 2017 |
| | 6 more at 1. | Special Teams Fumble Recoveries | 1 vs. Denver Broncos, Nov 17, 2019 |
| Forced Fumbles | 1 vs. Green Bay Packers, Sep 13, 2020 | Longest Opponent's Fumble Return | 4 at Green Bay Packers, Nov 01, 2020 |
| Fumble Recoveries | 1 at Green Bay Packers, Nov 01, 2020 | | 3 vs. Atlanta Falcons, Oct 18, 2020 |
| | 1 vs. Atlanta Falcons, Oct 18, 2020 | | |
| Tackles For Loss | 3 at Detroit Lions, Dec 23, 2018 | | |
| | 2 at Detroit Lions, Jan 03, 2021 | | |
| | 3 more at 2. | | |
| | | | |



Ht: 6-3 | Wt: 304 | Born: March 31, 1998 | NFL Games Played/Started: 10/0 | Acquired: D1b-22

AT A GLANCE

- » Played in 49 games with 25 starts in four years at Georgia, recording 113 tackles (49 solo), five sacks, 70 QB pressures, 12 tackles for a loss, three passes defensed, two forced fumbles and two fumble recoveries
- » Earned second-team All-America honors from The Associated Press, first-team All-SEC recognition from the coaches and second-team AP All-SEC honors in 2021.

- securuc-tearl AP AI-5±C nonors in 2021.
 Was part of a Georgia defense that ranked No. 1 in the country in 2021 in points allowed (10.2 ppg), the top mark posted since Alabama (8.2 ppg) in 2011, and helped the Bulldogs win their first national championship since 1980.
 Selected by the Packers as the second of two picks in the first round (No. 28 overall), teaming with LB Quay Walker (No. 22 overall) to mark the first time the Packers drafted two players in the first round from the same school.
 Attended Towers High School (Decatur, Ga.) and earned Class 3A all-state honors as a senior in 2016 from the Atlanta Journal-Constitution and the Georgia Sportswriters Association.

2022 SEASON: Has appeared in 10 games and has been inactive for one contest... Has recorded eight tackles (four solo) and a pass 2022 SEASUN: Has appeared in 10 games and has been inactive for one contest...Has recorded eight tackles (four solo) and a pass defensed...At **Minnesola** (Sept. 11): Appeared on 12 snaps, recording an assisted tackle in his NEI debut...Vs. Chicago (Sept. 18): Played four snaps on defense and four on special teams...At **Tampa Bay** (Sept. 25): Appeared on seven defensive snaps and six on special teams...Vs. New England (Oct. 2): Played five snaps on defense and recorded a solo tackle...Vs. N.Y. Giants (Oct. 9): Inactive (quadricep)...Vs. N.Y. Jei (Oct. 16): Appeared on seven snaps on defense and there on special teams...At Washington (Oct. 30): Appeared on 10 defensive snaps and recorded two tackles (both solo). Also appeared on one play on special teams...At Buffalo (Oct. 30): Appeared on 10 defensive snaps...At Buffalo (Nov. 6): Appeared on 10 defensive snaps and tied his career high with two tackles (both sasisted) and logged a pass defensed...Vs. Dallas (Nov. 11): Appeared on 10 defensive snaps and recorded a solo tackle...Vs. Tennessee (Nov. 17): Appeared on 15 snaps on defense and posted an assisted tackle.

DEVONTE WYATT'S NFL REGULAR-SEASON DEFENSIVE STATISTICS

| | | | TACKLES INTERCEPTIONS | | | | | | | | | | | | | | | S 1 | 1 | | MIS | | | | | |
|-------|---------|----|-----------------------|----|-----|-----|-----|-----|-----|-----|----|-----|----|----|----|----|----|------------|-----|----|-----|---|----|----|---|---|
| YEAR | TEAM | GP | GS | TK | S | TFL | YDS | SK | YDS | QBH | NO | YDS | LG | TD | PD | FF | FR | TD | YDS | ΤK | S | A | FF | FR | S | Α |
| 2022 | Packers | 10 | 0 | 8 | 4 4 | 1 0 | 0 | 0.0 | 0.0 | 0 | 0 | 0 | 0 | 0 | 1 | 0 | 0 | 0 | 0 | 0 | 0 | 0 | 0 | 0 | 0 | 0 |
| NFL T | DTALS | 10 | 0 | 8 | 4 4 | 1 0 | 0 | 0.0 | 0.0 | 0 | 0 | 0 | 0 | 0 | 1 | 0 | 0 | 0 | 0 | 0 | 0 | 0 | 0 | 0 | 0 | 0 |

SINGLE-GAME HIGHS: DEFENSIVE

Total Tackles 2 at Detroit Lions, Nov 06, 2022 2 at Washington Commanders, Oct 23, 2022

2022 CVC RECILLAR SEASON (RACKERS)

| ZUZZ | GAG REGULA | AK JEA | JON | (PA | C n | - 146 | >) | | |
|--------|---------------|--------|------|-------|------|-------|-----|----|----|
| DATE | OPPONENT | P/S | TK S | A`SK | YDS | INT | Ρ́D | FF | FR |
| 09/11 | at Vikings | Р | 10 | 1 0.0 | 0.0 | 0 | 0 | 0 | 0 |
| 09/18 | Bears | Р | 00 | 0.0 0 | 0.0 | 0 | 0 | 0 | 0 |
| 09/25 | at Buccaneers | Р | 00 | 0.0 0 | 0.0 | 0 | 0 | 0 | 0 |
| 10/02 | Patriots | Р | 11 | 0.0 0 | 0.0 | 0 | 0 | 0 | 0 |
| 10/09 | Giants | | | ON IN | IACT | IVE I | IST | Г | |
| 10/16 | Jets | Р | 00 | 0.0 0 | 0.0 | 0 | 0 | 0 | 0 |
| 10/23 | at Commanders | Р | 22 | 0.0 0 | 0.0 | 0 | 0 | 0 | 0 |
| 10/30 | at Bills | Р | 00 | 0.0 0 | 0.0 | 0 | 0 | 0 | 0 |
| 11/06 | at Lions | Р | 20 | 2 0.0 | 0.0 | 0 | 1 | 0 | 0 |
| 11/13 | Cowboys | Р | 11 | 0.0 0 | 0.0 | 0 | 0 | 0 | 0 |
| 11/17 | Titans | Р | 10 | 1 0.0 | 0.0 | 0 | 0 | 0 | 0 |
| 2022 T | OTALS | 10-0 | 84 | 40.0 | 0.0 | 0 | 1 | 0 | 0 |

Solo Tackles 2 at Washington Commanders, Oct 23, 2022 1 vs. New England Patriots, Oct 02, 2022