


GREEN BAY PACKERS
VS.
MINNESOTA VIKINGS

WEEK 4

SUNDAY, SEPT. 29, 2024 12 P.M. CT LAMBEAU FIELD



Packers Communications • Lambeau Field Atrium • 1265 Lombardi Avenue • Green Bay, WI 54304 920/569-7500 • 920/569-7201 fax

Jason Wahlers, Sarah Quick, Tom Fanning, Nathan LoCascio

VOL. XXVI; NO. 9



GREEN BAY (2-1)

MINNESOTA (3-0)

Sunday, Sept. 29 | Lambeau Field | 12 p.m. CT

PACKERS FACE DIVISION-FOE VIKINGS AT HOME

The Green Bay Packers return to Lambeau Field to take on the Minnesota Vikings.

Green Bay has won two of the last three and three of

the last five home games against the Vikings. The Packers have scored 30-plus points in five of the last eight games vs. Minnesota.

Overall, the Packers have won six of the last 10 meetings.

In each of the last five games between the two teams, the scoring margin has been 14-plus points, including 23-plus points in three contests. It is the most consecutive games in the series decided by 14-plus points, surpassing four-game streaks from 1961 to 1962 and 1990 to 1991 (STATS). Prior to that five-game stretch, six of the seven games were decided by single digits, including a tie.

The two teams have split the regular-season series each of the past four seasons, marking the longest

stretch in series history.

Since realignment in 2002, the Packers (12) and Vikings (five) have accounted for 17 of the 22 NFC North titles.

Of the past 43 regular-season meetings between the teams, 25 of those games have been decided by seven points or less.

Through 127 meetings, which includes two postseason contests (1-1), the Packers hold a 66-58-3 edge over the Vikings in the all-time series.

The Packers 65 regular-season wins over Minnesota are the most by any team against the Vikings (Chicago ranks No. 2 with 57 wins).

Since 2000, the Packers are 28-18-2 (.604) in regular-season contests versus the Vikings.

Under Head Coach **Matt LaFleur**, the Packers are 6-4 against the Vikings and have scored 21-plus points in eight of the 10 contests.

Green Bay's six wins over Minnesota since 2019 are the most in the NFL.

LB Preston Smith registered three sacks and two forced fumbles against Minnesota last season. Smith has posted six sacks in the last six games against the Vikings. Smith has 8.5 sacks against Minnesota, the most he has against any single opponent.

▶ DL Kenny Clark has posted a sack in two of the last three contests against the Vikings. Clark has eight sacks against Minnesota, the most against any single

opponent.

Among active players, Smith (8.5) and Clark (8.0) rank No. 1-2 for teh most sacks against the Vikings.

WR **Jayden Reed** posted 10 catches for 172 yards (17.2 avg.) and two TDs last season in two games versus Minnesota, becoming the first NFL player to record 10-plus catches, 150-plus receiving yards and multiple

TD catches against the Vikings as a rookie. It is the first time the Packers do not play an NFC North foe until Week 4 or later since 2017 (Week 4 vs.

Chicago).

The Vikings are the only NFC North opponent the Packers play in the first eight games, tied for the fewest since realignment in 2002 with 2012 and 2015.

Under LaFleur, the Packers have started 2-1 or better every season. Green Bay joins Buffalo as the **only NFL teams** to start 2-1 or better in each of the past six seasons (2019-24).

WITH THE CALL

CBS will broadcast the game as play-by-play man Kevin Harlan joins analyst Trent Green in the booth with

REGULAR-SEASON GAME 4

Melanie Collins reporting from the sidelines. The game is also available through NFL Sunday Ticket by YouTube.

► All Packers games can be heard on the Packers Radio Network, which is made up of 54 stations in Wisconsin, Michigan, Minnesota, Illinois and North and South Dakota, 97.3 The Game - WRNW-Milwaukee begins its third season as the flagship station of the Packers Radio Network. For a map and full listing of radio affiliates, go to packers.com/video/radio-network. Wayne Larrivee (play-by-play) and two-time Packers Pro Bowler Larry McCarren (analyst) call the action. McCarren first joined the team's broadcasts in 1995 and enters his 30th season calling Packers games. After originally being paired together in 1999, McCarren and Larrivee enter their 26th season of broadcasts together. They surpassed Jim Irwin and Max McGee for the most regular-season and postseason games broadcast for the Packers with 313 at the 2018 season opener against Chicago.

The broadcast is also available on Sirius Satellite Radio on channel 82 or 228 or through the app (Packers Radio Network feed).

REGULAR SEASON Date Time (CT) τv Opponent Fri., Sept. 6 at Philadelphia Eagles (São Paulo) L, 29-34 47.236 Sun., Sept. 15 INDIANAPOLIS COLTS W. 16-10 77.827 Sun., Sept. 22 W, 30-14 67,322 at Tennessee Titans MINNESOTA VIKINGS (Gold Pkg.) 12 p.m. Sun., Sept. 29 CBS Sun., Oct. 6 at Los Angeles Rams *3:25 p.m. CBS Sun., Oct. 13 ARIZONA CARDINALS *12 p.m. FOX Sun., Oct. 20 HOUSTON TEXANS *12 p.m. CBS Sun., Oct. 27 FOX at Jacksonville Jaguars *12 n m DETROIT LIONS (Gold Pkg.) FOX Sun., Nov. 3 *3:25 p.m. Sun., Nov. 10 BYF Sun., Nov. 17 FOX at Chicago Bears *12 p.m. Sun., Nov. 24 SAN FRANCISCO 49ERS *3:25 p.m. FOX Thu., Nov. 28 MIAMI DOLPHINS 7:20 p.m. NBC. Thu., Dec. 5 at Detroit Lions *7:15 p.m. Prime Sun., Dec. 15 at Seattle Seahawks *7:20 p.m. NBC Mon., Dec. 23 **NEW ORLEANS SAINTS** ESPN *7:15 p.m. Sun., Dec. 29 at Minnesota Vikings *12 p.m. FOX TBD Sat./Sun., Jan. 4/5 CHICAGO BEARS (Gold Pkg.) *-Start time and broadcast may shift due to NFL flexible scheduling

NFL POSTSEASON DATES

Jan. 11-13 AFC and NFC Wild Card Playoffs Jan. 18-19 AFC and NFC Divisional Playoffs lan 26 AFC and NFC Championship Games Feb. 9 Super Bowl LIX, Caesars Superdome, New Orleans



HEAD COACH MATT LAFLEUR

LAFLEUR LEADS THE PACK

Head Coach Matt LaFleur (la-flew-er) led the Packers to three straight NFC North titles, is the only coach in franchise history to post 10-plus wins in each of his first three seasons with the team and is the only coach in NFL history to win at least 12 games (13) in each of his first three seasons (2019-21) as an NFL head coach (Elias Sports Bureau).

LaFleur has led Green Bay to the playoffs in four of his five seasons (2019-21, 2023). The Packers had three postseason wins from 2019-23, **No. 7 in the NFL** over

Per Elias, LaFleur is tied for the second-most wins in NFL history by a head coach in his first five seasons in the league:

Head Coach	Wins In First Five Seasons
1. George Seifert	62 (1989-93)
2t. Matt LaFleur	56 (2019-23)
2t. Mike Smith	56 (2008-12)

► LaFleur recorded his 50th career regular-season victory as head coach in his 74th career game, becoming the second fastest to 50 wins in team history behind only Vince Lombardi (66 games).

 LaFleur has the highest winning percentage among active head coaches (min. 50 games):

Head Coach Winning Percentage 1. Matt LaFleur. GB .674 (58-28-0) 2. Nick Sirianni. PHI .667 (36-18-0) 3. Sean McDermott, BUF .650 (76-41-0) 4. Andy Reid, PHI/KC .644 (261-144-1) 5. Mike Tomlin, PIT .637 (176-100-2)

▶ Dating back to 2019, the Packers have the third-best regular-season record in the NFL and have the top mark in the NFC:

	Regular-Season
<u>Team</u>	Record (Since 2019)
 Kansas City 	66-20 (.767)
2. Buffalo	61-24 (.718)
3. Green Bay	58-28 (.674)
4. Baltimore	57-29 (.663)
5. San Francisco	55-31 (.640)

- ▶ The Packers have had at least one three-game winning streak in each of the first five seasons under LaFleur.
- LaFleur has guided the Packers to a 33-9 record at home (.786) in the regular season, the top home mark in the NFL since 2019

Since 2019, Green Bay is 25-19 on the road in the regular season, a .568 winning percentage that ranks No. 8 in the NFL over that span.

► After beginning the 2023 season 1-4 in one-score games, Green Bay won five of its last six. The Packers' six wins in one-score games tied for No. 4 in the NFL during the 2023 regular season. Green Bay is 1-1 this season and 29-17 in one-score games under LaFleur, a .630 winning percentage that ranks No. 3 in the NFL since 2019 (Pittsburgh, 39-16-1, .705 / Kansas City, 34-16, .680).

LaFleur (23-2) tied Guy Chamberlin (23-1-1) for the most wins in NFL history by a head coach in his first

25 regular-season home games (Elias).

▶ 2019-21 was the first time Green Bay won seven-plus games in three straight seasons at Lambeau Field since doing it in three straight years from 2010-12.

- LaFleur (39-10, .796, 2019-21) passed George Seifert (38-10, .791, 1989-91) for the most wins by an NFL head coach in his first three seasons in the league (per Flias)
- LaFleur's 39 wins from 2019-21 tied for the second

most by a coach over any three-season span in league history behind Mike Ditka's 40 wins with Chicago from 1985-87 and Reid's 40 with Kansas City from 2020-22

LaFleur is the only head coach in NFL history to post 13-plus wins in three straight seasons (Elias)

LaFleur tied Seifert for the third fastest to 40 wins by a head coach in NFL history (51 games) behind only Paul Brown (47) and Chuck Knox (50).

LaFleur (33) tied for the second-most wins by a head coach in his first 40 regular-season games (Chamberlin, 34; Brown, 33).

LaFleur reached 30 wins in his first 37 games as a head coach, tied for the third fastest in NFL history (Brown, 37) to reach the 30-win mark (Elias), trailing Seifert (36) and Chamberlin (35).

· According to Elias, LaFleur was the sixth head coach since 1970 to lead his team to the conference championship game in both of his first two seasons as a head coach (2019-20), joining Jim Harbaugh (2011-12), Rex Ryan (2009-10), Barry Switzer (1994-95), Seifert (1989-90) and Don McCafferty (1970-71)

LaFleur became just the second NFL head coach since the league went to a divisional format in 1967 to win 13-plus games and a division title in both of his first two seasons (2019-20), joining Seifert (1989-90).

LaFleur (26) posted the second-most wins in NFL history by a coach in his first two seasons (2019-20) behind only Seifert (28 in 1989-90).

LaFleur led the biggest one-year win improvement in franchise history in 2019:

<u>Seasons</u>	Win Improvement
1. 2018 (6) to 2019 (13)	+7
2t. 1928 (6) to 1929 (12)	+6
2t. 1958 (1) to 1959 (7)	+6
2t. 1971 (4) to 1972 (10)	+6
2t. 1988 (4) to 1989 (10)	+6

► LaFleur is 22-8 (.733) against the NFC North, giving him the best record in the NFC North/Central (min. 10 games) according to Elias:

Coach 1. Matt LaFleur	NFC North/Central Record 22-8 (.733)
2. Mike Ditka	58-25 (.699)
3. Bud Grant	80-36-3 (.688)
4. Mike McCarthy	51-23-2 (.684)
5. Jim Caldwell	16-8 (.667)

► The Packers' .733 winning percentage in division

games is **tied for No. 2 in the NFL** since 2019. Green Bay is 11-4 (.733) in division games at home, **tied for No. 4 in the NFL** since 2019 (Dallas ranks No. 1, 14-1, .933).

► LaFleur's winning percentage of .917 (11-1) against division opponents in 2019-20 tied for the second best by a coach in his first two seasons as head coach, dating back to 1970 (Mike Tomlin, 11-1, .917 in 2007-08 / Mariucci, 15-1, .938 in 1997-98).

Among head coaches who began their career since 1970, LaFleur was the first one to win his first seven

road divisional games (Elias).

LaFleur is the only coach in NFL history (Elias) to win his first 10 games against the Bears (Dennis Green won his first six for Minnesota in 1992-94). The 10-game win streak over Chicago tied for the longest by

either team in the history of the series (10 straight by the Packers from 1994-98). Green Bay's 10-game streak against Chicago is tied for its secondlongest winning streak against any franchise (15 games, Chicago Cardinals, 1937-46).



Two years after he co-founded the Packers with Curly Lambeau, George Calhoun began writing a piece called The Dope Sheet, which served as the official press release from 1921-24.

THE DOPE SHEET ()

THE FIRST MONTH

Green Bay has been one of the most successful teams in the league early in the season.

► From 2008-24, the Packers finished the month of September with a record at or above .500 in 15 of 16 seasons, including each of the last 10 (2015-24):

Season	September Record	Winning Pct.
2024	2-1	.667
2023	2-2	.500
2022	2-1	.667
2021	2-1	.667
2020	3-0	1.000
2019	3-1	.750
2018	2-1-1	.625
2017	3-1	.750
2016	2-1	.667
2015	3-0	1.000
2014	2-2	.500
2013	1-2	.333
2012	2-2	.500
2011	3-0	1.000
2010	2-1	.667
2009	2-1	.667
2008	2-2	.500

▶ Dating back to 2019, Green Bay ranks No. 3 in the NFL in September winning percentage:

September		
rd (Since 2019)	Winning Pct.	
15-4	.789	
15-4	.789	
14-6	.700	
13-6	.684	
12-6	.667	
	15-4 15-4 14-6 13-6	

► Over the past 10 years (2015-24), the Packers have the second-best opening-month record in the NFL:

	•
<u>Team</u>	September Record (Since 2015)
1. Kansas City	23-7-0 (.774)
2. Green Bay	24-9-1 (.721)
3t. Buffalo	21-11-0 (.656)
3t. L.A. Rams	21-11-0 (.656)
5. New Englan	d 20-12-0 (.625)
6. Philadelphia	19-12-1 (.609)
1	

■ Green Bay ranks No. 5 in the NFL in points per game (25.4) in the month of September over the last 10 years (2015-24).

NOTES AFTER WEEK 3

- ▶ The Packers have posted 375-plus yards of total offense in each of the first three games for the first time since 2013 and only the fourth time since the 1970 merger (2001, 2011, 2013).
- ► The Packers have posted 5,039 total yards since Week 9 of last season, the most in the NFL over that span, including 1,898 rushing yards (No. 2 in the NFL over that span).
- ► Green Bay has 612 rushing yards this season, becoming the fifth team with at least 600 rushing yards in their first three games of a season since 1990, joining the 2006 Atlanta Falcons (675 rushing yards), 2019 Baltimore Ravens (650), 2013 Philadelphia Eagles (627) and 2008 Atlanta Falcons (609).

- ► The Packers' 612 rushing yards are their most in the first three games of a season since 1949 (615).
- ► The Packers are the only team in the NFL to have four players with 85-plus rushing yards this season (RB Josh Jacobs, QB Malik Willis, RB Emanuel Wilson, WR Jayden Reed), with no other team having more than two 85-yard rushers.
- ► Green Bay's 449 rushing yards over the last two games (Weeks 2-3) are the most over a two-game span by the Packers in a single season since Nov. 2-10, 2003 (502 yards). It is also the Packers' fifth most over a two-game span in a single season since the 1970 merger.
- Green Bay registered 261 rushing yards on 53 carries (4.9 avg.) in Week 2, the highest rushing-yardage total in a game by the Packers since Dec. 28, 2003, vs. Denver (262 yards).
- ▶ The Packers rushed for 163 yards on 21 carries (7.8 avg.) in Week 1, the most rushing yards in a game in team history on 21 or fewer attempts (previous high was 157 yards on 17 carries at Washington on Oct. 10, 2010).
- ► The Packers did not allow a sack in Week 2, marking just the second time in team history that they rushed for 250-plus yards and did not give up a sack (at Chicago on Dec. 16, 1973).
- ▶ Green Bay rushed for 237 yards on 24 carries (7.0 avg.) in the first half of Week 2, the first time dating back to 1978 that it rushed for 200-plus yards in either half (per the Elias Sports Bureau). The 237 yards were the third most in a first half by an NFL team since 2000, trailing only Jacksonville (251 yards on Dec. 10, 2006) and Carolina (240 yards on Dec. 24, 2022).
- ▶ In Week 2, the Packers rushed for 164 yards on 20 carries (8.2) in the first quarter, the most by Green Bay in any quarter since it rushed for 166 yards in the third quarter at the St. Louis Cardinals on Sept. 29, 1985 (Elias Sports Bureau). The last NFL team to rush for that many yards in the first quarter of a game was the Denver Broncos (167 yards on Dec. 18, 2011).
- ► The Packers' 53 rushing attempts in Week 2 were their most in a game since they posted 54 attempts vs. Minnesota on Nov. 26, 1978.
- ► The Packers scored 17 points in the first quarter of Week 3, the second most in a first quarter under Head Coach Matt LaFleur behind only the 20 at Detroit in Week 12 last season (Nov. 23, 2023).
- ► Green Bay is **tied for the league lead** on points scored on the first possession of the second half:

	Points Scored on First
<u>Team</u>	Possession of Second Half
1t. Green Bay	17
1t. Kansas City	17
3t. Baltimore	14
3t. Minnesota	14
3t. N.Y. Jets	14
3t. San Francisco	14

▶ Dating back to 2019, the Packers lead the league with 266 points scored on the first possession of the second half. Green Bay led the league in that category in two of the past three seasons (56 in 2023 and 72 in 2021).

- For the third time in team history (1965, 2001), the Packers have posted nine-plus takeaways, 10-plus sacks and allowed fewer than 60 points in the first three games of the season (2024).
- According to the Elias Sports Bureau, this is the first time in team history (since 1933) that the Packers have matched or exceeded their previous season's interception total within the first three games of the
- ► Week 3 was only the second time in team history (at San Diego, Sept. 24, 1978) that the Packers have posted eight-plus sacks, three-plus takeaways and an INT return for a TD in the same game. Week 3 was the first time since Dec. 26, 1993, vs. the Raiders that the Packers had eight-plus sacks and three-plus take-
- ► The Packers had seven different players register a halfsack or more in Week 3, tied for the second most in a game in team history (since 1982) behind only the eight players on Nov. 4, 2001, vs. Tampa Bay.
- ▶ Nine different Packers have registered at least a halfsack this season, ranking No. 3 in the NFL.
- ► Green Bay ranks No. 1 in the NFL in takeaways (nine), interceptions (seven) and interception rate (6.86 pct.) this season:

Team	Takeaways (2024)
1. Green Bay	9
2. New Orleans	7
3t. Buffalo	6
3t. Chicago	6
3t. Minnesota	6

<u>Team</u>	Interceptions (2024)
1. Green Bay	7
2t. Minnesota	5
2t. New Orleans	5

Team	Interception Rate (2024)
1. Green Bay	6.86
2. Pittsburgh	4.94
3. Chicago	4.55
4. New Orleans	4.50
5. Minnesota	4.10

- It is the first time since 2010 (Weeks 7-9) that the Packers have had three-plus takeaways in three straight games. Nine takeaways are the most by the Packers in the first three games of the season since 2009 (nine).
- ► The Packers rank No. 6 in the league in third-down defense (28.1 pct.) and No. 9 in sacks/pass attempt (10.8 pct.) this year.
- ▶ The Packers are No. 1 in the league with a plus-7 turnover differential this season. The turnover margin is the top mark by the Packers through three games since 2009 (plus-8).

Team 1. Green Bay	Turnover Margin (2024) plus-7
2. Buffalo	plus-5
3t. New Orleans	plus-4
3t. Pittsburgh	plus-4
5. L.A. Chargers	plus-3

► Green Bay ranks No. 8 in the NFL with a plus-5.7 point differential/game this season.

► Green Bay ranks No. 1 in the NFL in explosive plays (run of 12-plus yards or pass of 16-plus yards) and explosive runs this season:

<u>Team</u>	Explosive Plays (2024)
1. Green Bay	30
2t. Baltimore	28
2t. Houston	28
4. Detroit	26
Philadelphia	23

Team 1. Green Bay	Explosive Runs (2024) 17
2. Baltimore	15
3t. Detroit	12
3t. Indianapolis	12

- ▶ Dating back to 2000, the 30 explosive plays and 17 explosive runs are the most by the Packers in their first three games of the season.
- ▶ The Packers rank in the top 10 of the NFL in the following offensive categories this season:

Total Yards Per Game: 391.7 (No. 5)

Yards Per Play: 6.39 (No. 2)

Rushing Yards Per Game: 204.0 (No. 1) Rushing Yards Per Play: 5.51 (No. 2) Passing Yards Per Play: 8.28 (No. 4) Third-Down Offense: 42.86 pct. (No. 8)

Average Time of Possession: 33:17 (No. 4)

Points Per Game: 25.0 (t-No. 7)

Offensive Plays of 20-Plus Yards: 17 (No. 1)

Runs of 20-Plus Yards: 7 (No. 1) Runs of 10-Plus Yards: 19 (t-No. 1) Completions of 20-plus Yards: 10 (t-No. 4) Sacks Allowed: five (t-No. 8)

- ► Green Bay has a league-high 431 first-half rushing yards this season. Dating back to 2000, it is the most by an NFL team in the first half of their first three games.
- This season was the first time since the merger that the Packers posted 420-plus rushing yards and two or fewer sacks allowed in the first two games of the season. It marked the fifth time it has happened in the NFL since 1970 (San Diego Chargers, 2006 / St. Louis Cardinals, 1979 / Dallas Cowboys, 1978 / Los Angeles Rams, 1976).
- ▶ RB Josh Jacobs' 128 rushing yards in the first half of Week 2 were the most by a Packer in a first half since RB Ahman Green posted 133 yards vs. Detroit on Sept. 9.2001.
- ▶ Per the Elias Sports Bureau, Jacobs is the first player in team history to have a 150-yard rushing game (Week 2) within his first two games in a Green Bay uniform.
- ▶ Jacobs ranks No. 6 in the league in rushing yards this

Player	Rushing Yards (2024)
1. Saquon Barkley, PHI	351
2. Jordan Mason, SF	324
3. J.K. Dobbins, LAC	310
4. Alvin Kamara, NO	285
5. Derrick Henry, BAL	281
6. Josh Jacobs, GB	278

Jacobs is tied for No. 4 in the NFL this season with six explosive runs.

THE DOPE SHEET (Y)

- WR Jayden Reed is the only WR in NFL history (since 1950) to register 195-plus receiving yards and 85-plus rushing yards in the first three games of a season (2024).
- Reed led the Packers with 138 yards on four receptions (34.5 avg.), including a 70-yard TD, and registered a 33-yard rushing TD in Week 1. He became the fifth NFL player since 1970 to record a 70-plus-yard TD reception and a 30-plus-yard TD run in the same game:
 - Delvin Williams, SF 11/07/1976 vs WAS (80-yard TD rush, 85-yard TD reception)
 - Curtis Dickey, BAL 09/18/1983 at BUF (33-yard TD rush, 72-yard TD reception)
 - Herschel Walker, DAL 12/14/1986 vs PHI (84-yard TD rush, 84-yard TD reception)
 - Ezekiel Elliott, DAL 11/13/2016 at PIT (32-yard TD rush, 83-yard TD reception)
- ► Reed has nine total TDs (six receiving, three rushing) in his last 11 games.
- ▶ Reed is the first NFL wide receiver to post a TD run of 30-plus yards in back-to-back seasons (2023-24) since Eagles WR DeSean Jackson and Jets WR Brad Smith did so in 2009-10.
- In Week 3 at Tennessee, QB Malik Willis became the fourth NFL player to post 200-plus passing yards, a passing TD, no INTs and a 120-plus passer rating along with 70-plus rushing yards, a rushing TD and an average of 12-plus yards per carry:
 - Lamar Jackson, vs. Miami, 9/18/22
 - Russell Wilson, at Arizona, 12/21/14
 - Randall Cunningham, vs. New England, 11/4/90
- ▶ In Week 3, Willis posted the second-most rushing yards (73) by a Packers QB (since 1960) behind only Don Majkowski's 88 yards at Detroit on Sept. 30, 1990.
- ▶ Willis is the only NFL QB since the 1970 merger to post a 120-plus passer rating and 40-plus rushing yards in both of his first two starts with a team.
- ▶ Willis became the **first NFL QB** with 150-plus passing yards and 70-plus rushing yards (158/73) in a first half (Week 3) since Jackson (168/111) vs. Cincinnati on 10/13/19.
- ▶ Willis ranks in the top five in the NFL in passer rating (min. 30 pass att.) and third-down passer rating (min. five pass att.) according to TruMedia:

Player	Passer Rating (2024)
 Josh Allen, BUF 	133.7
2. Malik Willis, GB	122.7
Andy Dalton, CAR	120.4
4. Sam Darnold, MIN	l 117.3
5. Derek Carr, NO	115.7

Player	Third-Do	own Passer Rating (2	2024)
1. Kyler Mu	rray, ARI	141.9	
2. Josh Alle	n, BUF	137.5	
3. Malik W	illis, GB	128.2	
4. Jordan L	ove, GB	127.1	
5. Andy Dal	ton, CAR	125.9	

- ▶ QB Jordan Love lead leads the league in yards per attempt (13.8) on third down (min. five pass att.) and Willis ranks No. 2 (11.2).
- Willis is tied for No. 3 in the NFL in completions of 25-plus yards on third down (three) this season.

- Willis (126.8 rating in Week 2 and 120.9 rating in Week 3) is the fifth NFL player since 1970 with a passer rating of 120-or-higher in his first two starts with a team, joining Brad Johnson (1999 with Washington), Jeff George (1994 with Atlanta), Jim Plunkett (1980 with the Oakland Raiders) and John Hadl (1973 with the Los Angeles Rams).
- ► S Xavier McKinney became only the third player in team history to post an interception in each of his first three games in a Green Bay uniform, joining LB John Anderson (1978) and DB Doyle Nix (1955).
- ► McKinney leads the league with three interceptions this season and CB Jaire Alexander is tied for No. 2 in the NFL with two interceptions:

<u>Player</u> <u>Interce</u>	eptions (2024)
1. Xavier McKinney, GB	3
2t. Jaire Alexander, GB	2
2t. Reed Blankenship, PHI	2
2t. Ja'Marcus Ingram, BUF	2
2t. Jaylon Johnson, CHI	2
2t. Jaylon Jones, IND	2
2t. Kerby Joseph, DET	2
2t. Tyrann Mathieu, NO	2

- McKinney became the second Green Bay player since the 1970 merger to record an interception in each of the first three games of the season (Anderson, 1978).
- McKinney is the first NFL player to record an interception in each of his first three games with a team since 2012 (Cortland Finnegan with the St. Louis Rams).
- ► Alexander is **tied for No. 5 in the NFL** with four passes defensed this year.
- ► Green Bay is the only team in the NFL to have two players with multiple interceptions this season.
- ► It is the first time that the Packers have had two players with multiple interceptions in the first three games of a season since 2011 (Morgan Burnett and Charles Woodson).
- ► S Evan Williams recorded the first INT of his career on the final play of the win over the Colts in Week 2, the first Packer to register an interception within his first two NFL games since S Jerron McMillian in 2012.
- ➤ Since 2019, the Packers are 11-4 at home in division games, a .733 winning percentage that is **tied for No. 4** in the NFL. Green Bay ranks near the top of the league in a few home division game categories:

	Turnover Margin/Home	
<u>Team</u>	Division Games (Since 2019)	
1. Pittsburgh	plus-15	
2. Dallas	plus-14	
3t. Green Bay	plus-10	
3t. Buffalo	plus-10	

Team	Scoring Differential/Home Division Games (Since 2019)
 Dallas 	plus-276
Buffalo	plus-151
Pittsburgh	plus-128
4. Green Bay	plus-122

	Giveaways/Home	
<u>Team</u>	Division Games (Since 2019)	
1t. Green Bay	13	
1t. Houston	13	
1t. Las Vegas	13	

THE DOPE SHEET

THE DOPE ON THIS WEEK'S OPPONENT:

Packers vs. Vikings:

All-time, regular season: 65-57-3

All-time, postseason: 1-1

All-time, at home (regular season): 34-26-3 (25-20-3 at Lambeau)

Streaks: Green Bay has won two of the last three regular-season contests played at Lambeau.

Last meeting, regular season: Dec. 31, 2023, U.S. Bank Stadium, Packers won, 33-10

COACHES CAPSULES

Matt LaFleur: 58-28-0, .674; (3-4 postseason); 6th NFL

Kevin O'Connell: 23-14-0. .622: (0-1 postseason): 3rd

NFL season

Head to Head: LaFleur 2-2 vs. O'Connell

vs. Opponent: LaFleur 6-4 vs. Vikings; O'Connell 2-2 vs.

MATT LaFLEUR...In his sixth season as the Packers' 15th head coach

Is in his 16th season in the NFL, having previously is in his 16th season in the NFL, having previously served as an offensive coordinator for two seasons (Los Angeles Rams, 2017; Tennessee Titans, 2018), a quarterbacks coach for six seasons (Washington Redskins, 2010-13; Atlanta Falcons, 2015-16), and an offensive assistant for two seasons (Houston Texans, 2008-09).

In his first five seasons leading the Packers, authored one of the greatest starts to a head-coaching career in NFL history. Per the Elias Sports Bureau, his 56 wins are

NFL history. Per the Elias Sports Bureau, his 56 wins are tied for the second most in league history by a head coach in his first five seasons in the NFL, trailing only George Seifert (62 in 1989-93).

Became the first coach in NFL history to post 13-plus wins in three straight seasons and his 39 wins from 2019-21 passed Seifert (38) for the most wins by an NFL head coach in his first three seasons in the league (Elias). His 39 wins are also tied for the second most by trailing only Andy Reid's 40 wins with the Kansas City Chiefs from 2020-22 and Mike Ditka's 40 wins with the Chicago Bears from 1985-87 (Elias). In his first season leading the Packers in 2019, became

the first coach in club history to lead the team to the playoffs in his debut season. Also led the largest oneyear win improvement in team history (plus-seven

wins).

KEVIN O'CONNELL...In his third season as the Vikings' 10th

head coach.

head coach.
 ls in his 10th season as an NFL coach, having previously spent time with the Los Angeles Rams (2020-21), Washington Redskins (2017-19), San Francisco 49ers (2016) and Cleveland Browns (2015).
 Led the Vikings to 13 wins in 2022, the most by any first-year head coach in franchise history, earning the club's first division title since 2017.

Had seven players win Player of the Week awards in 2022, the most by a first-year head coach in franchise history. Seven notched Pro Bowl berths and three earned Associated Press All-Pro nonors as well.

► Helped coach QB Matthew Stafford and the Rams to a victory in Super Bowl LVI during the 2021 season.

THE PACKERS-VIKINGS SERIES

The all-time series began in 1961 with the Packers rat-tling off six wins in a row (1961-63) before the Vikings took 22 of the next 32 contests from 1964-79. From 1979 to 1990, Green Bay had a run of its own, winning 16 of 21 games. Since 2000, the Packers are 28-18-2 (.604) in regular-season games against the

Green Bay and Minnesota have met twice in the play-offs. Both times were in an NFC Wild Card game, the Vikings winning the first matchup in 2004 before the Packers returned the favor in 2012

The Packers and Vikings have split the last eight reg-ular-season games since the start of the 2020 season, and neither team has won back-to-back contests since the Vikings in 2020-21.

NOTABLE CONNECTIONS

NOTABLE CONNECTIONS

Packers LB Eric Wilson entered the league as an undrafted free agent with Minnesota in 2017 and played for the Vikings for four seasons (2017-20)...Packers TE Ben Sims entered the NFL as an undrafted free agent with Minnesota during the 2023 offseason...Packers offensive assistant Sean Mannion was a quarterback for the Vikings in 2019-21 and was on Minnesota's practice squad in 2023...Packers general manager Brian Gutekunst attended high school at Robbinsdale Armstrong in Plymouth Minn., and Totino Grace in Fridley, Minn. ...Gutekunst's father, John, served as the head coach at the University of Minnesota from 1985-91...Packers executive V.P./director of football operations Russ Ball served as senior football administrator for the Vikings from 1999-2000...Packers player personnel executive Lee Gissendaner spent time on the Vikings' practice squad in 1996...Packers college scout Joe Hueber was born in St. Louis Park, Minn., and attended the University of Minnesota...Packers strength and conditioning coordinator Aaron Hill played linebacker at the University of Minnesota in 2010-13 and served as a strength and conditioning intern for the Gophers in 2011-14 and was also a speed and strength/CBs coach for the University of St. Thomas (Minn.) in 2017...Packers strength and conditioning assistant Ben Schumacher was part of the Gophers' strength and conditioning staff for eight seasons (2013, 2017-23) and he played collegiate football for Concordia University-St. Paul (2006-07)...Vikings RB Aaron Jones was crafted by Green Bay in the fifth round (No. 182 overall) of the 2017 NFL Draft and played seven seasons for the Packers (2017-23)...Vikings oll Andrew Van Ginkel played at the University of Wisconsin in 2017-18...Wikings out Andrew Van Ginkel played at the University of Wisconsin in 2017-18...Wikings out Andrew Van Ginkel played at the University of Wisconsin in 2017-18...Wikings out Andrew Van Ginkel played at Wisconsin in 2013-Marker special teams (2017-18)...Wikings out Angelichio exerce on defensive QC Lance Bennett were on the Dolphins' staff when Vikings defensive coordinator Brian Flores was the head coach for Miami...Packers passing game coordinator Jason Vrable, pass rush specialist Jason Rebrovich and Pettine were on the Bills' staff together in 2013... Bogardus joined Vrable and Rebrovich on Buffalo's staff in 2014...Vrable was an offensive assistant with the N.Y. in 2014...Vrable was an offensive assistant with the N.Y. lets in 2018 when Vikings QB Sam Darnold was a rookie with the team...Packers running backs coach Ben Sirmans was on the Rams' staff when Vikings special teams coordinator Matt Daniels played for the team (2012-14)... Sirmans and Vikings ILBs coach Mike Siravo coached together at Boston College in 2007-11...Packers passing game coordinator (defense) Derrick Ansley and Vikings assistant OL coach Shaun Sarrett were on the Chargers' staff together in 2021-23...Vikings TE Johnny Mundt, WR Brandon Powell and Packers LS Matt Orzech were teammates with the Rams. mates with the Rams.

LAST MEETING, REGULAR SEASON
Dec. 31, 2023, U.S. Bank Stadium, Packers won, 33-10
▶ Packers QB_Jordan_Love_completed 24 of 33 passes for 256

yards and three TDs while also rushing for a TD.
Packers RB Aaron Jones compiled 120 yards on 20 carries (6.0 avg.) and WR Bo Melton caught six passes for a career-high 105 yards (17.5 avg.) and a TD.
Vikings QB Nick Mullens connected on 13 of 22 passes for

113 yards and a TD.

Vikings WR Justin Jefferson led the team with five catches for 59 yards (11.8 avg.).

THE DOPE SHEET ()

A LOOK AT THE SCHEDULE

The Green Bay Packers' 2024 NFL schedule will feature 17 regular-season games and three preseason games. It is highlighted by five prime-time contests (subject to flexible scheduling) on the original schedule for the 11th straight year (2014-24). Of the 14 opponents on the schedule, 11 of those teams finished with a record of .500-plus last season, tied for the third most in the NFL behind the 12 that Cleveland and Baltimore face. The Packers have seven games against 2023 playoff teams.

- ▶ With the three-game preseason schedule implemented in 2021, the Packers will alternate between hosting one and two preseason games each year. This year, the Packers will start with two road games, first at the Cleveland Browns and then at the Denver Broncos. The Baltimore Ravens will come to Lambeau Field to close out the preseason. The matchup with the Ravens is designated as the Packers Give Back Game, with a benefiting charity to be highlighted through the game and surrounding activities.
- ▶ This year will be the first time that nine regular-season games will be played at Lambeau Field. As previously announced, the Gold package will receive the ninth regular-season game this year, the first year the ninth game will be hosted at Lambeau Field. Green package season ticket holders will receive their typical allotment of regular-season games (six) and will also receive this year's preseason contest. The next time Lambeau Field hosts the ninth regular-season game, the Green package will receive that game and the Gold package will receive the preseason contest.
- ▶ The Packers opened the season in São Paulo, Brazil, marking the sixth straight year and the 10th time in the last 12 seasons that Green Bay has started the season as the road team. Green Bay is the only team in the NFL to open the season as the road team each of the last six years (2019-24).
- Week 2 saw Green Bay facing the Indianapolis Colts in the home opener, marking the first time the Packers faced an AFC team in the home opener since 2014 against the New York Jets.
- Green Bay went back on the road in Week 3 as it traveled to Nashville to take on the Tennessee Titans. It was the earliest visit to Nashville to play the Titans and the second-earliest visit against the franchise (Week 1 at Houston Oilers in 1983).
- ► The first NFC North opponent the Packers face will be the Minnesota Vikings at home in Week 4. Green Bay has won two of the last three and three of the last five home games against the Vikings
- Green Bay faces a pair of NFC West teams in Weeks 5-6. First, the Packers go to Los Angeles to play the Rams, who Green Bay has won eight of the last nine regular season matchups against, before welcoming the Arizona Cardinals to Lambeau Field. Dating back to 1955, Green Bay is 8-1 against the Cardinals at home.
- ▶ Green Bay will take on a couple AFC teams after that with a home game against the Houston Texans in Week 7 and a road trip to take on the Jacksonville Jaguars in Week 8. The Packers hold a 4-1 lead in the Texans series, including wins in the last three contests and are 5-2 against the Jaguars, including wins in each of the last three matchups.
- ▶ A home game against the Detroit Lions in Week 9 will precede the bye week, which comes in Week 10 for the first time since 2012. It marks the fourth time in six seasons under Head Coach Matt LaFleur that the Packers' bye has been Week 10 or later.

- ► The Packers stay in the division for a matchup at the Chicago Bears in Week 11. Including a 2010 playoff victory at Chicago, Green Bay has won 25 of the last 30 meetings between the rivals at Soldier Field, including 13 of the last 14.
- Week 12 will see Green Bay welcome the San Francisco 49ers to Lambeau Field. The Packers have won seven of the last eight regular-season home games against the 49ers.
- ▶ Week 13 will be a short week for the Packers as they will play at home against the Miami Dolphins on Thanksgiving night. It is the second straight year that Green Bay has played on Thanksgiving but only the second time at home on the holiday since 1923 (Chicago, 2015). It starts a run of four consecutive prime-time games, which would be the first time the Packers have played four straight prime-time games in a single season since the merger (Elias Sports Bureau).
- ► The Packers start December on Thursday night in Week 14 at Detroit, where Green Bay has won three of the last five contests.
- ► The Packers go west in Week 15 to face the Seattle Seahawks on a Sunday night. Green Bay has not played at Seattle since 2018 and the Packers last won in Seattle in 2008.
- ► For the 32nd straight season (1993-2024), Green Bay will play on *Monday Night Football* as it hosts the New Orleans Saints in Week 16.
- ► For the fourth straight season and the fifth time in the last six years, the Packers will finish the regular season with back-to-back NFC North contests. For the second consecutive season, they will travel a state over to take on the Vikings in Week 17 and then return home to face the Bears in the season finale on a date and time to be determined.

A CLOSER LOOK AT THE 2024 OPPONENTS:

		Last Overall	Last Lambeau Field
Home Games	'23 Record	Meeting/Result	Meeting/Result
Colts	9-8	11/22/20, L, 34-31 (OT)	11/6/16, L, 31-26
Vikings	7-10	12/31/23, W, 33-10	10/29/23, L, 24-10
Cardinals	4-13	10/5/20, W, 30-16	10/5/20, W, 30-16
Texans	10-7	10/25/20, W, 35-20	12/4/16, W, 21-13
Lions	12-5	11/23/23, W, 29-22	9/28/23, L, 34-20
49ers	12-5	^1/20/24, L, 24-21	^1/22/22, L, 13-10
Dolphins	11-6	12/25/22, W, 26-20	11/11/18, W, 31-12
Saints	9-8	9/24/23, W, 18-17	9/24/23, W, 18-17
Bears	7-10	1/7/24, W, 17-9	1/7/24, W, 17-9
Totals	81-72	(.529)	

		Last Overall	Last Meeting
Road Games	'23 Record	Meeting/Result	at Site/Result
Eagles	11-6	11/27/22, L, 40-33	11/27/22, L, 40-33
Titans	6-11	11/17/22, L, 27-17	11/13/16, L, 47-25
Rams	10-7	11/5/23, W, 20-3	10/28/18, L, 29-27
Jaguars	9-8	11/15/20, W, 24-20	9/11/16, W, 27-23
Bears	7-10	1/7/24, W, 17-9	9/10/23, W, 38-20
Lions	12-5	11/23/23, W, 29-22	11/23/23, W, 29-22
Seahawks	9-8	11/14/21, W, 17-0	11/15/18, L, 27-24
Vikings	7-10	12/31/23, W, 33-10	12/31/23, W, 33-10
Totals	71-65	(.522)	
Overall	152-137	(.526)	

- + NFC Wild Card Playoff
- ^ NFC Divisional Playoff
- * NFC Championship

CONSECUTIVE-SELLOUT STREAK

Due to health-and-safety concerns, the Packers made the decision to first not have fans at home games and then to sell a limited number tickets to a few home games in 2020 due to the pandemic, which put a pause to the franchise's sellout streak. The Packers were happy to welcome back full crowds for the 2021 season and after Week 2 against the Indianapolis Colts this season, the sellout streak moved to 374 regular-season games at Lambeau Field (not including replacement games).

- ▶ The league's longest-tenured stadium, Lambeau Field is hosting its 66th season of football in 2022. For the victory over Seattle in the Divisional round of the 2019 playoffs, 78,998 Packers fans filled Lambeau Field for the second-highest paid attendance in stadium history (79,704 in the Divisional round of the 2014 playoffs versus Dallas).
- Across American professional sports, only Boston's Fenway Park (1912) and Chicago's Wrigley Field (1914) have longer tenures.
- ▶ Including the postseason, Green Bay is 277-137-6 (.667) at Lambeau Field (1957-2024).
- ▶ Under Head Coach Matt LaFleur, the Packers are 35-11 at home (including the postseason), a .761 winning percentage that ranks No. 1 in the NFL since 2019 (Kansas City ranks No. 2, 41-13, .759).

PACKERS DIGITAL AND SOCIAL MEDIA

Media and fans can visit www.packers.com and follow the Packers on social media for the most up-to-date information throughout the season.

- On-demand video clips of all general manager, head coach, coordinator and player interviews will be available on the website.
- Video conferences will be live streamed on packers. com, the Packers' mobile app, CTV app (Apple TV, Roku, Amazon Fire TV), Facebook, X/Twitter, and YouTube.
- Daily written stories covering practice and interviews with Head Coach Matt LaFleur, assistant coaches and players will be available on the website.
- ► Fun 'off-the field' videos will be shared to give fans a closer look at this year's team.
- ► Follow the Packers on social media on Instagram, TikTok, Facebook, X, Snapchat, and YouTube.

REPLAY CHALLENGES - REGULAR SEASON

Packers		
Season	Challenge Used	Challenge Overturned
2024	1	0
2023	7	2
2022	6	4
2021	7	3
2020	3	2
2019	8	4
2018	3	1
2017	3	2
2016	5	3
2015	5	4
2014	3	0
2013	5	2
2012	8	5
2011	9	5
2010	6	3
2009	14	5
2008	7	4
2007	11	5
2006	4	2
2005	7	1

Opponen	it	
<u>Season</u>	Challenge Used	Challenge Overturned
2024	0	0
2023	6	3
2022	4	3
2021	5	3
2020	7	5
2019	9	3
2018	4	4
2017	8	6
2016	4	2
2015	4	1
2014	5	3
2013	5	4
2012	4	2
2011	7	3
2010	11	3
2009	8	2
2008	8	1
2007	5	0
2006	11	4
2005	6	0

PRONUNCIATION GUIDE

PLAYERS
Jaire Alexanderji-air
Corey Ballentine BAL-en-tine
Romeo DoubsDOBBS
Kingsley Enagbare ee-nag-BAR-ee
Elgton Jenkins EL-ton
Keisean Nixon KEY-shawn
Kitan Oladapokuh-TAWN oh-luh-DAPP-oh
Matt Orzech OR-zick
Robert Rochell roh-SHELL
Lecitus Smithluh-SEET-us
Carrington Valentine
Daniel WhelanWEE-lan
Dontayvion Wicksdon-TAY-vee-in

COACHES/FRONT OFFICE

Rich Bisacciabis-SOTCH-ee-uh
Anthony Campanile camp-uh-nell-ee
Tom Clements
Wendel Davis
Ryan Downard DOWN-erd
Sean DugganDUG-an
Rob Grosso
Brian Gutekunst
Matt LaFleur la-flew-er
Ryan Mahaffeymuh-HAFF-ee
Vince Oghobaase oh-guh-BAH-see
Jason Rebrovichreb-row-vitch
Adam Stenavich STEN-uh-vitch

THE DOPE SHEET (1941)

BRIAN GUTEKUNST INTERVIEWS

One-on-one interviews with Gutekunst should be arranged through Jason Wahlers (wahlersj@packers. com).

MATT LaFLEUR PRESS CONFERENCES

- ▶ During the regular season, LaFleur generally will be available in-person to media in the media auditorium on Monday, Wednesday, Thursday, Friday and after games.
- One-on-one interviews with LaFleur should be arranged through Jason Wahlers (wahlersj@packers. com).

PLAYER INTERVIEWS

- During the regular season, players on the active roster will be available in-person to media in the locker room generally on Monday, Wednesday, Thursday, Friday and following games.
- ► All interviews with players on the practice squad or injured reserve need to be requested and approved through the communications department.
- At the conclusion of all games, players will be made available following the NFL's standard "cooling-off" period.
- ▶ Any requests to interview players other than on the aforementioned days should be directed to a member of the Packers' communications department.

ASSISTANT COACH AVAILABILITY

- ► Coordinators Adam Stenavich (offense), Jeff Hafley (defense) and Rich Bisaccia (special teams) will continue to serve as primary spokesmen in their respective areas.
- During the regular season, coordinators will be available in-person to a limited number of media in the media auditorium once a week. Offensive and defensive position coaches generally will be available inperson. Specific availability will be included in our weekly advisory.
- ► Following games, LaFleur will be the only coach available to the media.
- Position coaches are available for questions on specific players and their position group only. Broader interview topics need to be directed to the respective coordinators.
- No assistant coach should be contacted directly by telephone (at his desk, home or on his cell phone), or by email. All interviews must be arranged through the communications department.
- Sarah Quick (quicks@packers.com) serves as the primary contact for assistant coaches. In her absence, feel free to contact another member of the communications staff.

PRACTICE ACCESS, PHOTOGRAPHY AND SOCIAL-MEDIA GUIDELINES

- ▶ During the regular season, practices will be open to local media who regularly cover the team for designated periods during the beginning of each session. Also as in prior years, photo/video opportunities will be limited to the beginning portions of practice.
- ► The team reserves the right to limit photography/ video to certain periods for competitive reasons. This restriction applies to both training-camp and regularseason practices.
- During practice periods in which B-roll and still photography are NOT permitted, the media may not utilize camera phones, either. The communications staff will alert the media of the permissible "shooting" periods before and during each practice.
- Video of practice or press conferences by an individual or media outlet can be posted on social-media sites in compliance with the NFL online-content policy.
- No live-streaming or live broadcast of practice or press conferences or open locker room is permitted by an individual or media outlet at any time on any platform.
- NO entries about specific schemes, personnel groupings or anything that might be related in any way to game planning. If you have ANY questions about this, please ask a member of the Packers' communications staff before posting.
- ▶ NO entries regarding "football communications," including specific exchanges between coaches and players that might be overheard. Acknowledgement that the conversation occurred is acceptable, but we ask that the details of the conversation be withheld.
- ▶ NO detailed speculation as to the potential nature or severity of an injury. Once again, acknowledging that an injury occurred and providing general details (i.e., "right leg ..." or "left wrist ...") is permitted, but anything beyond that would be purely speculative and possibly inaccurate.
- Media are NOT permitted to photograph or shoot b-roll of injured players rehabbing on the practice field.
- Photographers (video and still) are asked to avoid filming, photographing, printing and/or airing any shots of any injury situation, while the injury occurs, while trainers attend to/treat the injured player, and while the player is leaving the field, either on his own or with aid. This includes minor injuries.
- ▶ Tripods are not allowed to be used while filming from the sideline.

NFL ONLINE-CONTENT POLICY

Accredited Organizations may supplement its traditional media distribution platform (e.g., newspaper, television, radio) with other new media distribution platforms that it controls (e.g., websites, official social

media accounts, applications, podcasts), provided that, with respect to such new media distribution platforms: (i) any use of film or video or digital still images is limited to a reasonable amount or number (as applicable), and used only to illustrate or support news and editorial coverage of the Game or Event (as opposed to use in connection with or on commercial products (e.g., apparel, posters, commemorative programs, or other types of souvenir or other merchandise, or sponsored content) purposes; (ii) any use of film or video or digital still images is not used to create Simulated Video of game action; (iii) no video of game action is used (except that, if the Accredited Organization is a television broadcaster, Game or Event highlights may be shown as part of a single, non-archived, online "simulcast" of any regularly scheduled television news programming the Accredited Organization may broadcast, provided it adheres to the limits on such broadcasts set forth below); and (iv) use of non-game audio and video content obtained as a result of credentialed card access (e.g., press conferences, training camp, practice and/or interviews at NFL venues or events): (1) must be limited to 90 seconds maximum per day (180 seconds maximum -- 90 seconds per Member Club -- in two-Member Club markets), (2) may not be posted or streamed "live" or in real time in any form or medium and may not be archived (i.e., made available for on-demand public access for more than 24 hours after posting, etc.), (3) may appear only in an editorial context (i.e., no sponsorship, merchandising or advertising integrated with or around the content, including digital advertising, etc.), and (4) must be accompanied by links back to NFL.com and to the applicable Member Club's web site.

INJURY INFORMATION

All injury information will be issued by Head Coach Matt LaFleur. Please do not address injury questions to another coach or staff member.

CELL PHONES

► The team does not tolerate cell-phone distractions at practice. Please set all phones to off or vibrate. Phone conversations are strongly discouraged, but if necessary, should be conducted well away from the field.

POOL REPORTER

As assigned by the Professional Football Writers of America (PFWA), the Green Bay pool reporter for this season is Rob Demovsky of ESPN.com.

MISCELLANEOUS

► All items brought to practice (cameras, bags, tripods, equipment, etc.) should be stored against the wall,

- away from the field, for safety reasons.
- ► Food is not allowed during practice.
- Any equipment not stored should be held at all times; when avoiding oncoming action, it is important that anything in your possession moves as you move.
- No players or coaches may be actively engaged in conversation or interviewed while practice is in progress.

CREDENTIALS

▶ All credential requests may be requested through Sarah Quick, assistant director of communications, via email: quicks@packers.com. All media must now register in Accredit. Credentials will not be mailed. Credentials can be picked up on gameday at Media Will Call on the south side of the stadium near the Invisalign Gate. Media Will Call opens four hours prior to kickoff.

PHOTO CREDENTIALS

Photo credentials will not be issued to freelance photographers unless on a specific assignment from an accredited organization. Credentials are not provided to "grips" due to space limitations.

STADIUM ACCESS

▶ Please enter through the loading dock/security entrance with your 2024 non-gameday credential. Those with a simplex card can enter through the media workroom entrance. Please email Sarah Quick (quicks@packers.com) if a day pass is needed.

GAME-CREDENTIAL DEADLINES

- ► Following are credential application deadlines for the Packers' regular-season games. All written requests should be directed to Sarah Quick via email at quicks@packers.com.
- vs. Minnesota Vikings Wednesday, Sept. 25 by noon
- ▶ at Los Angeles Rams Monday, Sept. 30 by 10 a.m.
- vs. Arizona Cardinals Wednesday, Oct. 9 by 12 noon
- ▶ vs. Houston Texans Wednesday, Oct. 16 by 12 noon
- at Jacksonville Jaguars Monday, Oct. 21 by 10 a.m.
 vs. Detroit Lions Wednesday, Oct. 30 by 12 noon
- ▶ at Chicago Bears Monday, Nov. 11 by 10 a.m.
- vs. San Francisco 49ers Wednesday, Nov. 20 by noon
- vs. Miami Dolphins Monday, Nov. 25 by 10 a.m.
- at Detroit Lions Thursday, Nov. 28 by noon
- ▶ at Seattle Seahawks Monday, Dec. 9 by 10 a.m.
- vs. New Orleans Saints Wednesday, Dec. 18 by noon
- ▶ at Minnesota Vikings Monday, Dec. 23 at 10 a.m.
- ▶ vs. Chicago Bears Tuesday, Dec. 31 by 12 noon

ROSTER/ALPHABETICAL

NO.	NAME	POS		WT	DOB	EXP	COLLEGE	HOMETOWN	HOW ACQ
23	Alexander, Jaire		5-10		2/9/1997	7	Louisville	Mint Hill, N.C.	D1-18
39	Anderson, Zayne	S		206	1/3/1997	2	Brigham Young	Stansbury Park, Utah	W-23 (Buf.)
26	Ballentine, Corey		5-11		4/13/1996	6	Washburn	Tecumseh, Kan.	FA-22
80 94	Brooks, Chris Brooks, Karl	RB DL	6-1 6-3		1/11/2000 5/8/2000	2	Brigham Young Bowling Green	Oceanside, Calif. Lansing, Mich.	FA-24 D6a-23
20	Bullard, Javon	S		198	9/5/2002	R	Georgia	Milledgeville, Ga.	D6a-23 D2h-24
17	Clark, Kenny	DL	6-3	314	10/4/1995	9	UCLA	Rialto, Calif.	D1-16
6	Cooper, Edgerrin	LB	6-2	229	11/17/2001	R	Texas A&M	Covington, La.	D2a-24
7	Cox Jr., Brenton	DL	6-4	250	1/30/2000	2	Florida	Stockbridge, Ga.	FA-23
3	Dillard, Andre	T	6-5	315	10/3/1995	6	Washington State	Woodinville, Wash.	FA-24
7	Doubs, Romeo	WR	6-2	204	4/13/2000	3	Nevada	Los Angeles, Calif.	D4a-22
5	Enagbare, Kingsley	DI	6-4	258	1/18/2000	3	South Carolina	Atlanta, Ga.	D5-22
2	Gary, Rashan	DL	6-5	277	12/3/1997	6	Michigan	Paramus, N.J.	D1a-19
9	Glover, Travis	T	6-6	317	8/17/2000	Ř	Georgia State	Vienna, Ga.	D6-24
3	Heath, Malik	WR	6-2		3/31/2000	2	Mississippi	Jackson, Miss.	FA-23
9	Hopper, Ty'Ron	LB	6-2	228	4/26/2001	R	Missouri	Roswell, Ga.	D3b-24
	Jacobs, Josh	RB		223	2/11/1998	6	Alabama	Tulsa, Okla.	UFA (LV)-24
4	Jenkins, Elgton	G/T	6-5	311	12/26/1995	6	Mississippi State	Clarksdale, Miss.	D2-19
5	Kraft, Tucker	TE	6-5	259	11/3/2000	2	South Dakota State	Timber Lake, S.D.	D3-23
0	Love, Jordan	QB	6-4	219	11/2/1998	5	Utah State	Bakersfield, Calif.	D1-20
3	McDuffie, Isaiah	LB	6-1	227	7/21/1999	4	Boston College	Buffalo, N.Y.	D6b-21
9	McKinney, Xavier	S	6-0	201	8/9/1999	5	Alabama	Roswell, Ga.	UFA (NYG)-24
)	Melton, Bo	WR			5/18/1999	1	Rutgers	Egg Harbor City, N.J.	FA-22 (PS-Sea.)
2	Monk, Jacob	C/G	6-3		6/4/2001	R	Duke	Wendell, N.C.	D5a-24
7	Morgan, Jordan	T/G	6-5	311	8/4/2001	R	Arizona	Tucson, Ariz.	D1-24
3	Mosby, Arron	DL	6-3		4/13/1999	2	Fresno State	Sanger, Calif.	W-23 (Car.)
3	Musgrave, Luke	TE	6-6	253	9/2/2000	2	Oregon State	Bend, Ore.	D2a-23
	Myers, Josh	C/G	6-5	310	7/16/1998	4	Ohio State	Miamisburg, Ohio	D2-21
	Narveson, Brayden	K	5-11		9/28/1999	R	North Carolina State	Scottsdale, Ariz.	W-24 (Ten.)
	Nixon, Keisean	CB		200	6/22/1997	6	South Carolina	Los Angeles, Calif.	FA-22
7	Oladapo, Kitan	S	6-2		10/10/2000	R	Oregon State	Portland, Ore.	D5b-24
2	Orzech, Matt	LS	6-3		4/12/1995	5	Azusa Pacific	Menifee, Calif.	UFA (LAR)-23
1 5	Reed, Jayden	WR			4/28/2000	2	Michigan State	Naperville, III.	D2b-23
)	Rhyan, Sean	G	6-5	321 250	9/15/2000	3	UCLA	San Juan Capistrano, Calif.	D3-22
	Sims, Ben Slaton, T.J.	TE DL	6-5 6-4	330	5/16/2000 10/3/1997	4	Baylor Florida	San Antonio, Texas Plantation, Fla.	W-23 (Min.) D5a-21
3	Smith, Preston	DL	6-5	265	11/17/1992	10	Mississippi State	Stone Mountain, Ga.	
	Stokes, Eric	CB	6-1	194	3/1/1999	4	Georgia	Covington, Ga.	UFA (Was.)-19 D1-21
;	Telfort, Kadeem	T	6-7	322	11/10/1998	1	HAR	Miami, Fla.	FA-23
Ó	Tom, Zach	0L	6-4	304	3/26/1999	3	Wake Forest	Baton Rouge, La.	D4b-22
	Valentine, Carrington	CB	6-0	189	9/9/2001	2	Kentucky	Cincinnati, Ohio	D7a-23
	Van Ness, Lukas	DL	6-5	272	7/6/2001	2	lowa	Barrington, III.	D1-23
	Walker, Quay	LB	6-4	241	5/8/2000	3	Georgia	Cordele, Ga.	D1a-22
3	Walker, Rasheed	T	6-6	324	2/13/2000	3	Penn State	Waldorf, Md.	D7c-22
	Watson, Christian	WR	6-4	208	5/12/1999	3	North Dakota State	Tampa, Fla.	D2-22
9	Whelan, Daniel	Р.	6-5	216	2/10/1999	2	UC Davis	Rancho Mirage, Calif.	FA-23
3	Wicks, Dontayvion	WR	6-1	206	6/16/2001	2	Virginia	Plaquemine, La.	D5b-23
3	Williams, Evan	S		200	7/28/2001	R	Oregon	Mountain View, Calif.	D4-24
	Willis, Malik	QB	6-1	225	5/25/1999	3	Liberty	Roswell, Ga.	T-24 (Ten.)
	Wilson, Emanuel	RB	5-10	226	5/8/1999	2	Fort Valley State	Huntersville, N.C.	FA-23
5	Wilson, Eric	LB	6-1	230	9/26/1994	8	Cincinnati	Redford, Mich.	FA-22 (PS-NO)
6	Wooden, Colby	DL	6-4	273	12/21/2000	2	Auburn	Lawrenceville, Ga.	D4-23
5	Wyatt, Devonte	DL	6-3	304	3/31/1998	3	Georgia	Decatur, Ga.	D1b-22
	Reserve (5)								
)	Davis, LJ	CB	6-1	203		1	Northern Arizona	Cerritos, Calif.	FA-24
1	Davis, Tyler	TE	6-4	252	4/2/1997	5	Georgia Tech	Bellmore, N.Y.	FA-21 (PS-Ind.)
	Dillon, AJ	RB	6-0		5/2/1998	5	Boston College	Groton, Mass.	D2-20
	Goforth, Ralen	LB		227	11/2/2000	R	Washington	Bellflower, Calif.	FA-24
2	Lloyd, MarShawn	RB	5-9	220	1/5/2001	R	Southern California	Hyattsville, Md.	D3a-24
luva-i	Decemie Decimated 5	. Date:	(4)				-		
jured 9	Reserve - Designated Fo Ford, Jonathan	r Retur DL	rn (1) 6-5	338	9/29/1998	2	Miami (Fla.)	Fort Lauderdale, Fla.	D7b-22
									2.3 22
actice	e Squad (17)								
	Alexandre, Deslin	DL	6-3		6/11/1998	1	Pittsburgh	Deerfield Beach, Fla.	FA-24
,	Beck, Andrew	FB	6-3	252	5/15/1996	6	Texas	Tampa, Fla.	FA-24
	Brown, Omar	S	6-1	205	10/12/2000	R	Nebraska	Minneapolis, Minn.	FA-24
	Clifford, Sean	QB	6-2		7/14/1998	2	Penn State	Cincinnati, Ohio	D5a-23
	Ester, James	DL	6-3		8/30/2001	R	Northern Illinois	Detroit, Mich.	FA-24
	Hadden, Kamal	CB	6-1	192	1/17/2001	R	Tennessee	River Rouge, Mich.	FA-24
i	Hale, Alex	K	6-1	203	3/7/1998	R	Oklahoma State	East Gosford, Australia	FA-24
	Hicks, Julian	WR	6-2	201	9/29/1999	R	Albany	Mayfield, Ohio	FA-24
7	Jennings, Donovan	G/T	6-4	323	11/24/1999	R	South Florida	Tampa, Fla.	FA-24
3	Johnson, Cornelius	WR	6-3		11/29/2000	R	Michigan	Greenwich, Conn.	FA-24
	King, Kalen		5-11		1/28/2003	R	Penn State	Detroit, Mich.	D7b-24
i	Lumpkin, Johnny	TE		264	9/3/1997	1	Louisiana	Atlanta, Ga.	FA-24
2	Luther, TJ	WR	5-11		5/13/2000	1	Gardner-Webb	Port Charlotte, Fla.	FA-24
8	Merriweather, Ellis	RB	6-1	220	4/7/1999	1	Massachusetts	Alpharetta, Ga.	FA-23
2	Rochell, Robert	CB	6-0	193	4/26/1998	4	Central Arkansas	Shreveport, La.	FA-23 (PS-Car.)
6	Russell, Chris	LB	6-1	235	7/26/2001	R	Texas A&M	Dyersburg, Tenn.	FA-24
1	Smith, Lecitus	G/C	6-3	314	7/13/1998	2	Virginia Tech	Fitzgerald, Ga.	FA-24

ROSTER/NUMERICAL

NO.	NAME	POS		WT	DOB	EXP	COLLEGE	HOMETOWN	HOW ACQ
2 7	Malik Willis	QB	6-1		5/25/1999	3	Liberty	Roswell, Ga.	T-24 (Ten.)
8	Quay Walker Josh Jacobs	LB RB	6-4	241	5/8/2000 2/11/1998	3 6	Georgia Alahama	Cordele, Ga. Tulsa, Okla.	D1a-22 UFA (LV)-24
9	Christian Watson	WR			5/12/1999	3	North Dakota State	Tampa, Fla.	D2-22
10	Jordan Love	QB	6-4		11/2/1998	5	Utah State	Bakersfield, Calif.	D1-20
11	Jayden Reed	WR	5-11		4/28/2000	2	Michigan State	Naperville, III.	D2b-23
13	Dontayvion Wicks	WR			6/16/2001	2	Virginia	Plaquemine, La.	D5b-23
18	Malik Heath	WR			3/31/2000	2	Mississippi	Jackson, Miss.	FA-23
19	Daniel Whelan	P	6-5		2/10/1999	2	UC Davis	Rancho Mirage, Calif.	FA-23
20	Javon Bullard	S		198	9/5/2002	R	Georgia	Milledgeville, Ga.	D2b-24
21	Eric Stokes	CB	6-1		3/1/1999	4	Georgia	Covington, Ga.	D1-21
23	Jaire Alexander	CB		196	2/9/1997	7	Louisville	Mint Hill, N.C.	D1-18
24 25	Carrington Valentine	CB CB	6-0	189	9/9/2001 6/22/1997	2	Kentucky	Cincinnati, Ohio	D7a-23 FA-22
	Keisean Nixon	CB					South Carolina	Los Angeles, Calif.	
26 27	Corey Ballentine Kitan Oladapo	S	5-11	216	4/13/1996 10/10/2000	6 R	Washburn Oregon State	Tecumseh, Kan. Portland, Ore.	FA-22 D5b-24
29	Xavier McKinney	S	6-0		8/9/1999	5	Alabama	Roswell, Ga.	UFA (NYG)-24
30	Chris Brooks	RB	6-1		1/11/2000	2	Brigham Young	Oceanside, Calif.	FA-24
31	Emanuel Wilson	RB	5-10	226	5/8/1999	2	Fort Valley State	Huntersville, N.C.	FA-23
33	Evan Williams	S	5-11	200	7/28/2001	R	Oregon	Mountain View, Calif.	D4-24
39	Zayne Anderson	S	6-2		1/3/1997	2	Brigham Young	Stansbury Park, Utah	W-23 (Buf.)
42	Matt Orzech	LS	6-3		4/12/1995	5	Azusa Pacific	Menifee, Calif.	UFA (LAR)-23
44	Brayden Narveson	K	5-11		9/28/1999	R	North Carolina State	Scottsdale, Ariz.	W-24 (Ten.)
45	Eric Wilson	LB	6-1	230	9/26/1994	8	Cincinnati	Redford, Mich.	FA-22 (PS-NO)
50	Zach Tom	0L	6-4		3/26/1999	3	Wake Forest	Baton Rouge, La.	D4b-22
52	Rashan Gary	DL DI	6-5 6-3		12/3/1997	6	Michigan	Paramus, N.J.	D1a-19
53 55	Arron Mosby	DI	6-4		4/13/1999 1/18/2000	2	Fresno State South Carolina	Sanger, Calif. Atlanta, Ga.	W-23 (Car.) D5-22
56	Kingsley Enagbare Edgerrin Cooper	LB	6-2		11/17/2001	R	Texas A&M	Covington, La.	D2a-24
57	Brenton Cox Jr.	DI	6-4		1/30/2000	2	Florida	Stockbridge, Ga.	FA-23
58	Isaiah McDuffie	LB	6-1		7/21/1999	4	Boston College	Buffalo, N.Y.	D6b-21
59	Ty'Ron Hopper	LB	6-2		4/26/2001	Ŕ	Missouri	Roswell, Ga.	D3b-24
62	Jacob Monk	C/G	6-3	308	6/4/2001	R	Duke	Wendell, N.C.	D5a-24
63	Rasheed Walker	T	6-6		2/13/2000	3	Penn State	Waldorf, Md.	D7c-22
71	Josh Myers	C/G			7/16/1998	4	Ohio State	Miamisburg, Ohio	D2-21
73	Andre Dillard	T	6-5		10/3/1995	6	Washington State	Woodinville, Wash.	FA-24
74	Elgton Jenkins	G/T	6-5		12/26/1995	6	Mississippi State	Clarksdale, Miss.	D2-19
75	Sean Rhyan	G	6-5 6-7	321	9/15/2000	3	UCLA	San Juan Capistrano, Calif.	D3-22
76 77	Kadeem Telfort	T/G			11/10/1998 8/4/2001	1 R	UAB	Miami, Fla.	FA-23 D1-24
79	Jordan Morgan Travis Glover	T T	6-6		8/17/2000	R	Arizona Georgia State	Tucson, Ariz. Vienna, Ga.	D1-24 D6-24
80	Bo Melton	WR			5/18/1999	1	Rutgers	Egg Harbor City, N.J.	FA-22 (PS-Sea.)
85	Tucker Kraft	TE	6-5		11/3/2000	2	South Dakota State	Timber Lake, S.D.	D3-23
87	Romeo Doubs	WR			4/13/2000	3	Nevada	Los Angeles, Calif.	D4a-22
88	Luke Musgrave	TE	6-6		9/2/2000	2	Oregon State	Bend, Ore.	D2a-23
89	Ben Sims	TE	6-5	250	5/16/2000	2	Baylor	San Antonio, Texas	W-23 (Min.)
90	Lukas Van Ness	DL	6-5	272	7/6/2001	2	Iowa	Barrington, III.	D1-23
91	Preston Smith	DL	6-5		11/17/1992	10	Mississippi State	Stone Mountain, Ga.	UFA (Was.)-19
93	T.J. Slaton	DL	6-4		10/3/1997	4	Florida	Plantation, Fla.	D5a-21
94	Karl Brooks	DL	6-3		5/8/2000	2	Bowling Green	Lansing, Mich.	D6a-23
95 96	Devonte Wyatt Colby Wooden	DL DL	6-3 6-4		3/31/1998 12/21/2000	3	Georgia Auburn	Decatur, Ga. Lawrenceville, Ga.	D1b-22 D4-23
97	Kenny Clark	DL		314	10/4/1995	9	UCLA	Rialto, Calif.	D1-16
31	Relilly Glark	DL	0-3	314	10/4/1333	3	OULA	mato, cam.	D1-10
Injured	Reserve (5)						•		
28	AJ Dillon	RB	6-0	247	5/2/1998	5	Boston College	Groton, Mass.	D2-20
32	MarShawn Lloyd	RB	5-9		1/5/2001	Ř	Southern California	Hyattsville, Md.	D3a-24
40	LJ Davis	CB	6-1		12/30/1998	1	Northern Arizona	Cerritos, Calif.	FA-24
44	Ralen Goforth	LB	6-1		11/2/2000	R	Washington	Bellflower, Calif.	FA-24
84	Tyler Davis	TE	6-4	252	4/2/1997	5	Georgia Tech	Bellmore, N.Y.	FA-21 (PS-Ind.)
							-		
	Reserve - Designated Fo								
99	Jonathan Ford	DL	6-5	338	9/29/1998	2	Miami (Fla.)	Fort Lauderdale, Fla.	D7b-22
Pronting	Squad (17)						-		
6	e Squad (17) Sean Clifford	QB	6-0	218	7/14/1998	2	Penn State	Cincinnati, Ohio	D5a-23
16	Alex Hale	K	6-1		3/7/1998	R	Oklahoma State	East Gosford, Australia	FA-24
22	Robert Rochell	CB	6-0		4/26/1998	4	Central Arkansas	Shreveport, La.	FA-23 (PS-Car.)
34	Kalen King	CB	5-11		1/28/2003	R	Penn State	Detroit, Mich.	D7b-24
36	Kamal Hadden	CB	6-1		1/17/2001	R	Tennessee	River Rouge, Mich.	FA-24
38	Ellis Merriweather	RB	6-1		4/7/1999	1	Massachusetts	Alpharetta, Ga.	FA-23
40	Omar Brown	S	6-1		10/12/2000	R	Nebraska	Minneapolis, Minn.	FA-24
46	Chris Russell	LB	6-1	235	7/26/2001	R	Texas A&M	Dyersburg, Tenn.	FA-24
47	Andrew Beck	FB	6-3		5/15/1996	6	Texas	Tampa, Fla.	FA-24
49 61	Deslin Alexandre Lecitus Smith	DL G/C	6-3 6-3		6/11/1998 7/13/1998	1 2	Pittsburgh Virginia Tech	Deerfield Beach, Fla. Fitzgerald, Ga.	FA-24 FA-24
65	James Ester	DL	6-3		8/30/2001	R	Northern Illinois	Detroit, Mich.	FA-24 FA-24
67	Donovan Jennings	G/T			11/24/1999	R	South Florida	Tampa, Fla.	FA-24
81	Julian Hicks	WR			9/29/1999	R	Albany	Mayfield, Ohio	FA-24
82	TJ Luther	WR	5-11	189	5/13/2000	1	Gardner-Webb	Port Charlotte, Fla.	FA-24
83	Cornelius Johnson	WR	6-3	212	11/29/2000	R	Michigan	Greenwich, Conn.	FA-24
86	Johnny Lumpkin	TE	6-5	264	9/3/1997	1	Louisiana	Atlanta, Ga.	FA-24

ROSTER/POSITIONAL

NOSTEN, TOTAL											
NO.	NAME	POS.	HT.	WT.	AGE	EXP.	COLLEGE	HOMETOWN	HOW ACQ.		
					QU	ARTE	RBACKS (2)				
2	Malik Willis	QB	6-1	225	25	3	Liberty	Roswell, Ga.	T-24 (Ten.)		
10	Jordan Love	QB	6-4	219	25	5	Utah State	Bakersfield, Calif.	D1-20		
							G BACKS (3)				
8	Josh Jacobs	RB	5-10	223	26	6	Alabama	Tulsa, Okla.	UFA (LV)-24		
30 31	Chris Brooks Emanuel Wilson	RB RB	6-1 5-10	219 226	24 25	2	Brigham Young Fort Valley State	Oceanside, Calif. Huntersville, N.C.	FA-24 FA-23		
31	Emanuel Wilson	ND	5-10	220				Humlersvine, N.G.	FA-23		
9	Christian Watson	WR	6-4	208	25	JE RE	CEIVERS (6) North Dakota State	Tampa, Fla.	D2-22		
11	Jayden Reed	WR	5-11	187	24	2	Michigan State	Naperville, III.	D2-22 D2b-23		
13	Dontayvion Wicks	WR	6-1	206	23	2	Virginia	Plaquemine, La.	D5b-23		
18	Malik Heath	WR	6-2	213	24	2	Mississippi	Jackson, Miss.	FA-23		
80	Bo Melton	WR	5-11	189	25	1	Rutgers	Egg Harbor City, N.J.	FA-22 (PS-Sea.)		
87	Romeo Doubs	WR	6-2	204	24	3	Nevada	Los Angeles, Calif.	D4a-22		
TIGHT ENDS (3)											
85	Tucker Kraft	TE TE	6-5 6-6	259 253	23 24	2	South Dakota State	Timber Lake, S.D.	D3-23		
88 89	Luke Musgrave Ben Sims	TE	6-5	250	24	2	Oregon State Baylor	Bend, Ore. San Antonio, Texas	D2a-23 W-23 (Min.)		
03	DUI OIIII3		0.0	200			VE LINE (10)	Jan Antonio, Texas	W 25 (Willi.)		
50	Zach Tom	OL	6-4	304	25	3	Wake Forest	Baton Rouge, La.	D4b-22		
62	Jacob Monk	C/G	6-3	308	23	R	Duke	Wendell, N.C.	D5a-24		
63	Rasheed Walker	Т	6-6	324	24	3	Penn State	Waldorf, Md.	D7c-22		
71	Josh Myers	C/G	6-5	310	26	4	Ohio State	Miamisburg, Ohio	D2-21		
73	Andre Dillard	T	6-5	315	28	6	Washington State	Woodinville, Wash.	FA-24		
74 75	Elgton Jenkins	G/T G	6-5 6-5	311 321	28 24	6	Mississippi State	Clarksdale, Miss.	D2-19 D3-22		
75 76	Sean Rhyan Kadeem Telfort	T	6-7	322	25	1	UCLA UAB	San Juan Capistrano, Calif. Miami. Fla.	D3-22 FA-23		
77	Jordan Morgan	T/G	6-5	311	23	R	Arizona	Tucson, Ariz.	D1-24		
79	Travis Glover	T	6-6	317	24	R	Georgia State	Vienna, Ga.	D6-24		
					LI	NEB/	CKERS (5)				
7	Quay Walker	LB	6-4	241	24	3	Georgia	Cordele, Ga.	D1a-22		
45	Eric Wilson	LB	6-1	230	29	8	Cincinnati	Redford, Mich.	FA-22 (PS-NO)		
56	Edgerrin Cooper	LB LB	6-2 6-1	229 227	22 25	R 4	Texas A&M	Covington, La.	D2a-24		
58 59	Isaiah McDuffie Ty'Ron Hopper	LB LB	6-2	228	23	4 R	Boston College Missouri	Buffalo, N.Y. Roswell, Ga.	D6b-21 D3b-24		
39	Ty Noti Hoppet	LD	0 2	220	_		E BACKS (10)	noswell, da.	D30-24		
20	Javon Bullard	S	5-10	198	22	R	Georgia	Milledgeville, Ga.	D2b-24		
21	Eric Stokes	CB	6-1	194	25	4	Georgia	Covington, Ga.	D1-21		
23	Jaire Alexander	CB	5-10	196	27	7	Louisville	Mint Hill, N.C.	D1-18		
24	Carrington Valentine	CB	6-0	189	23	2	Kentucky	Cincinnati, Ohio	D7a-23		
25	Keisean Nixon	CB	5-10	200	27	6	South Carolina	Los Angeles, Calif.	FA-22		
26 27	Corey Ballentine	CB S	5-11 6-2	196 216	28 23	6 R	Washburn	Tecumseh, Kan. Portland, Ore.	FA-22 D5b-24		
29	Kitan Oladapo Xavier McKinney	S	6-0	201	25	5	Oregon State Alabama	Roswell, Ga.	UFA (NYG)-24		
33	Evan Williams	S	5-11	200	23	R	Oregon	Mountain View, Calif.	D4-24		
39	Zayne Anderson	S	6-2	206	27	2	Brigham Young	Stansbury Park, Utah	W-23 (Buf.)		
					DEF	ENSI	VE LINE (11)				
52	Rashan Gary	DL	6-5	277	26	6	Michigan	Paramus, N.J.	D1a-19		
53	Arron Mosby	DL	6-3	250	25	2	Fresno State	Sanger, Calif.	W-23 (Car.)		
55	Kingsley Enagbare	DL DL	6-4 6-4	258	24 24	3	South Carolina	Atlanta, Ga.	D5-22		
57 90	Brenton Cox Jr. Lukas Van Ness	DL DL	6-5	250 272	23	2	Florida Iowa	Stockbridge, Ga.	FA-23 D1-23		
91	Preston Smith	DL	6-5	265	31	10	Mississippi State	Barrington, III. Stone Mountain, Ga.	UFA (Was.)-19		
93	T.J. Slaton	DL	6-4	330	26	4	Florida	Plantation, Fla.	D5a-21		
94	Karl Brooks	DL	6-3	296	24	2	Bowling Green	Lansing, Mich.	D6a-23		
95	Devonte Wyatt DL 6-3 304 26 3 Georgia Decatur, Ga.			D1b-22							
96	Colby Wooden	DL	6-4	273	23	2	Auburn	Lawrenceville, Ga.	D4-23		
97	Kenny Clark	DL	6-3	314	28	9	UCLA	Rialto, Calif.	D1-16		
4.0	5	P	C F	010			ALISTS (3)	2 1 11 2 2 17	<u></u>		
19 42	Daniel Whelan	LS	6-5 6-3	216 245	25 29	2 5	UC Davis	Rancho Mirage, Calif.	FA-23		
42 44	Matt Orzech Brayden Narveson	K	5-11	209	29	R	Azusa Pacific North Carolina State	Menifee, Calif. Scottsdale, Ariz.	UFA (LAR)-23 W-24 (Ten.)		
	,				• • •		oa.omia otato		27 (1011.)		

ROSTER/HOW BUILT

			It/HOW DO		
YEAR	DRAFTEES (33)	FREE AGENTS (9)	COLLEGE FREE AGENTS (4)	TRADES/WAIVERS (5)	PRACTICE SQUAD (2)
2016	DL K. Clark (1)				
2018	CB J. Alexander (1)				
2019	DL R. Gary (1a) G/T E. Jenkins (2)	DL P. Smith (UFA Was19)			
2020	QB J. Love (1)				
2021	CB E. Stokes (1) C/G J. Myers (2) DL T. Slaton (5a) LB I. McDuffie (6b)				
2022	LB Q. Walker (1a) DL D. Wyatt (1b) WR C. Watson (2) G S. Rhyan (3) WR R. Doubs (4a) OL Z. Tom (4b) DL K. Enagbare (5) T R. Walker (7c)	CB C. Ballentine (FA-22) CB K. Nixon (FA-22)			WR B. Melton (FA-22 PS- Sea.) LB E. Wilson (FA-22 PS-NO)
2023	DL L. Van Ness (1) TE L. Musgrave (2a) WR J. Reed (2b) TE T. Kraft (3) DL C. Wooden (4) WR D. Wicks (5b) DL K. Brooks (6a) CB C. Valentine (7a)	LS M. Orzech (UFA LAR -23) P D. Whelan (FA-23)	DL B. Cox Jr. (FA-23) WR M. Heath (FA-23) T K. Telfort (FA-23) RB E. Wilson (FA-23)	S Z. Anderson (W-23 Buf.) DL A. Mosby (W-23 Car.) TE B. Sims (W-23 Min.)	
2024	T/G J. Morgan (1) LB E. Cooper (2a) S J. Bullard (2b) LB T. Hopper (3b) S E. Williams (4) C/G J. Monk (5a) S K. Oladapo (5b) T T. Glover (6)	RB C. Brooks (FA-24) T A. Dillard (FA-24) RB J. Jacobs (UFA LV -24) S X. McKinney (UFA NYG -24)		K B. Narveson (W-24 Ten.) QB M. Willis (T-24 Ten.)	

DEPTH CHART

Unofficial, Sept. 24, 2024

	NS	

WR:	9	Christian Watson	13	Dontayvion Wicks		
WR:	87	Romeo Doubs	18	Malik Heath		
LT:	63	Rasheed Walker	73	Andre Dillard		
LG:	74	Elgton Jenkins	<u>77</u>	Jordan Morgan		
C:	71	Josh Myers	<u>62</u>	Jacob Monk		
RG:	75	Sean Rhyan	<u>77</u>	Jordan Morgan		
RT:	50	Zach Tom	76	Kadeem Telfort	<u>79</u>	Travis Glover
TE:	88	Luke Musgrave	85	Tucker Kraft	89	Ben Sims
WR:	11	Jayden Reed	80	Bo Melton		
QB:	10	Jordan Love	2	Malik Willis		
RB:	8	Josh Jacobs	31	Emanuel Wilson	30	Chris Brooks
TE: 88 Luke Musgrave 85 Tucker Kraft 89 Ben Sims WR: 11 Jayden Reed 80 Bo Melton QB: 10 Jordan Love 2 Malik Willis RB: 8 Josh Jacobs 31 Emanuel Wilson 30 Chris Brooks DEFENSE DE: 91 Preston Smith 90 Lukas Van Ness 57 Brenton Cox Jr. DT: 97 Kenny Clark 95 Devonte Wyatt 96 Colby Wooden DT: 93 T.J. Slaton 94 Karl Brooks DE: 52 Rashan Gary 55 Kingsley Enagbare 53 Arron Mosby LB: 58 Isaiah McDuffie 59 Ty'Ron Hopper						
DE:	91	Preston Smith	90	Lukas Van Ness	57	Brenton Cox Jr.
DT:	97	Kenny Clark	95	Devonte Wyatt	96	Colby Wooden
DT:	93	T.J. Slaton	94	Karl Brooks		
DE:	52	Rashan Gary	55	Kingsley Enagbare	53	Arron Mosby
LB:	58	Isaiah McDuffie	<u>59</u>	Ty'Ron Hopper		
LB:	7	Quay Walker	<u>56</u>	Edgerrin Cooper		
LB:	45	Eric Wilson	<u>56</u>	Edgerrin Cooper		
CB:	23	Jaire Alexander	25	Keisean Nixon	26	Corey Ballentine
CB:	21	Eric Stokes	24	Carrington Valentine		
S:	29	Xavier McKinney	39	Zayne Anderson	<u>27</u>	Kitan Oladapo
S:	<u>20</u>	Javon Bullard	<u>33</u>	Evan Williams		

SPECIAL TEAMS

Reed Reed

P:	19	Daniel Whelan		
H:	19	Daniel Whelan		
PR:	25	Keisean Nixon	11	Jayden
KR:	25	Keisean Nixon	11	Jayden
LS:	42	Matt Orzech		

Rookies are underlined

44 Brayden Narveson

K:

COACH LOCATIONS AT LAMBEAU FIELD

- ▶ Coaches' Box: Jeff Hafley (defensive coordinator), Adam Stenavich (offensive coordinator), Ryan Downard (defensive backs), Vince Oghobaase (assistant defensive line), Connor Lewis (assistant quarterbacks), Sean Duggan (defensive assistant), Eddie Gordon (assistant offensive line), Sean Mannion (offensive assistant), Rob Grosso (offensive quality control) and Anthony Perkins (defensive quality control).
- ▶ Sideline: Rich Bisaccia (assistant head coach/special teams coordinator), Aaron Hill (strength & conditioning coordinator), Derrick Ansley (passing game coordinator/defense), Anthony Campanile (line-backers/running game coordinator), Jason Vrable (passing game coordinator), Luke Butkus (offensive line), Tom Clements (quarterbacks), John Dunn (tight ends), Ryan Mahaffey (wide receivers), Jason Rebrovich (defensive line), Ben Sirmans (running backs), Byron Storer (assistant special teams), Wendel Davis (defensive quality control), Kyle Wilber (special teams quality control), Myles White (coaching assistant minority fellowship), Todd Hunt (strength & conditioning assistant), Marcus Jones (strength & conditioning assistant) and Ben Schumacher (strength & conditioning assistant).

^{*}Locations may vary in away stadiums

GAME-BY-GAME STARTERS

	2024 REGULAR SEASON													
						-	DFFENSE							
DATE	OPPONENT	WR	LT	LG	С	RG	RT	WR	WR	TE	TE	WR	QB	RB
9/6	at Philadelphia	R. Doubs	R. Walker	E. Jenkins	J. Myers	S. Rhyan	Z. Tom		-	L. Musgrave	T. Kraft	C. Watson	J. Love	J. Jacobs
9/15	Indianapolis	C. Watson	R. Walker	E. Jenkins	J. Myers	S. Rhyan	Z. Tom		-	L. Musgrave	T. Kraft	R. Doubs	M. Willis	J. Jacobs
9/22	at Tennessee	R. Doubs	R. Walker	E. Jenkins	J. Myers	S. Rhyan	Z. Tom	J. Reed	C. Watson	T. Kraft	-		M. Willis	J. Jacobs
9/29						-			-		-			
10/6						-			-					
10/13						-			-		-			
10/20						-			-					
10/27						-	-		-					
11/3						-			-					
11/17						-			-		-			
11/24				-		-			-	-		-		
11/28						-	-		-		-			
12/5						-	-		-		-			
12/15				-		-	-		-		-		-	
12/23									-					
12/29						-	-				-			
1/5						-	-		-		-	-	-	

						2024	REGULAR SE	ASON					
							DEFENSE						
DATE	OPPONENT	DE	DT	DT	DE	LB	LB	LB	СВ	СВ	СВ	s	s
9/6	at Philadelphia	P. Smith	T. Slaton	K. Clark	R. Gary	Q. Walker	E. Wilson	I. McDuffie	E. Stokes	J. Alexander		J. Bullard	X. McKinney
9/15	Indianapolis	P. Smith	K. Clark	T. Slaton	R. Gary	Q. Walker	I. McDuffie	-	J. Alexander	E. Stokes	K. Nixon	X. McKinney	J. Bullard
9/22	at Tennessee	P. Smith	K. Clark	T. Slaton	R. Gary	Q. Walker	E. Wilson	I. McDuffie	J. Alexander	E. Stokes		X. McKinney	J. Bullard
9/29		-		-	-	-	-	-	-				
10/6		-		-		-	-	-	-				
10/13		-		-		-	-	-	-				
10/20		-		-	-	-	-	-	-			-	
10/27		-		-	-	-	-	-	-				
11/3		-		-	-	-	-	-	-				
11/17		-		-		-	-	-	-				
11/24		-		-	-	-	-	-	-			-	
11/28		-		-	-	-	-	-	-			-	
12/5		-		-		-	-	-	-			-	
12/15		-		-		-	-		-				
12/23		-		-		-	-	-	-			-	
12/29		-		-	-	-	-	-	-				
1/5		-		-		-		-	-				
12/29	inderlined	-		-				-	-			-	

Rookies <u>underlined</u>.



PLAYER PARTICIPATION

2024 REGULAR SEASON GREEN BAY PACKERS PLAYER PARTICIPATION																					
	AT PHI	IND	AT TEN																		ſ
PLAYERS	9/6	9/15	9/22	9/29	10/6	10/13	10/20	10/27	11/3	11/17	11/24	11/28	12/5	12/15	12/23	12/29	1/5	GP			I
J. Alexander	CB	CB	CB	-	-	-	-	-	-	-	•	-	-	-	-		-	0	0	0	1
D. Alexandre	PS	PS P	PS P	-	-	-	-	-	-	-	-	-	-	-	-	-	-		0	0	0
Z. Anderson C. Ballentine	P	P	P	-	-	-	-	-	-	-	-	-	-	-	-	-	-	3	0	0	0
C. Brooks	PS	PS	P	-	-	-	-	-	-	-	-	-	-	-	-	-	-	1	0	0	(
K. Brooks	P	P	P	-	-	-	-	-	-	-	-	-	-	-	-	-	-	3	0	0	1
J. Bullard	S	S	S	-	-	-	-	-	-	-	-	-	-	-	-	-	-	3	3	0	(
K. Clark	DT	DT	DT	-	-	-	-	-	-	-	-	-	-	-	-	-	-	3	3	0	1
S. Clifford	PS	Х	Х	-		-	-	-		-	-	-		-	-	-	-	0	0	2	0
E. Cooper	P	P	P	-		-	-	-			-	-		-	-			3	0	0	d
B. Cox Jr.	N	N	N	-	-	-	-	-	-	-	-		-	-	-		-	0	0	0	3
L. Davis	IR	IR	IR	-	-	-	-	-	-		-		-		-		-	0	0	0	ď
T. Davis	IR	IR	IR	-	-	-	-	-	-	-	-	-	-	-	-	-	-	0	0	0	(
A. Dillard	X	N	P			-	-	-		-	-	-		-	-	-	-	1	0	1	1
A. Dillon	IR	IR	IR	-	-	-	-	-	-	-	-	-	-	-	-	-	-	0	0	0	(
R. Doubs	WR	WR	WR	-	-	-	-	-	-	-	-	-	-	-	-		-	3	3	0	0
K. Enagbare	P	Р	Р	-	-	-	-	-	-	-	-	-	-	-	-	-	-	3	0	0	(
J. Ester	PS	PS	PS	-	-	-	-	-	-	-	-	-	-	-	-	-	-	0	0	0	0
J. Ford	IRD	IRD	IRD	-	-	-	-	-	-	-	-	-	-	-	-	-	-	0	0	0	0
R. Gary	DE	DE	DE	-	-	-	-	-	-	-	-	-	-	-	-	-	-	3	3	0	0
T. Glover	N	N	N	-	-	-	-	-	-	-	-	-	-	-	-	-	-	0	0	0	3
R. Goforth	IR	IR	IR	-	-	-	-	-	-	-	-	-	-	-	-	-	-	0	0	0	(
A. Hale	PS	PS	PS	-	-	-	-	-	-	-	-	-	-	-	-	-	-	0	0	0	(
M. Heath	N	P	P	-	-	-	-	-	-	-	-	-	-	-	-	-	-	2	0	0	1
J. Hicks	PS	PS	PS	-	-	-	-	-	-	-	-	-	-	-	-	-	-	0	0	0	(
T. Hopper	P	Р	P	-	-	-	-	-	-	-	-	-	-	-	-	-	-	3	0	0	0
J. Jacobs	RB	RB	RB	-	-	-	-	-	-	-	-	-	-	-	-	-	-	3	3	0	0
E. Jenkins	LG	LG	LG	-	-	-	-	-	-	-	-	-	-	-	-	-	-	3	3	0	0
D. Jennings	PS	PS	PS	-	-	-	-	-	-	-	-	-	-	-	-	-	-	0	0	0	0
C. Johnson	NOT	NOT	PS	-	-	-	-	-	-	-	-	-	-	-	-	-	-	0	0	0	0
T. Jones	RET	RET	RET	-	-	-	-	-	-	-	-	-	-	-	-	-	-	0	0	0	0
K. King	PS	PS	PS	-	-	-	-	-	-	-	-	-	-	-	-	-	-	0	0	0	0
T. Kraft	TE	TE	TE	-	-	-	-	-	-	-	-	-	-	-	-	-	-	3	3	0	0
M. Lloyd	GXGI	Р	IR	-	-	-	-	-	-	-	-	-	-	-	-	-	-	1	0	0	1
J. Love	QB	GXGI	GXGI	-	-	-	-	-	-	-	-	-	-	-	-	-	-	1	1	0	2
J. Lumpkin	NOT	PS	PS	-	-	-	-	-	-	-	-	-	-	-	-	-	-	0	0	0	0
T. Luther	NOT	PS	PS	-	_	-	-	-	_	-	-	-	-	-	-		-	0	0	0	0
I. McDuffie	LB	LB	LB		-	-	-	-	-	-	-	-		-	-	-	_	3	3	0	0
X. McKinney	S	S P	S	-	-	-	-	-	-	-	-	-	-	-	-	-	-	3	3	0	0
B. Melton E. Merriweather	X	PS	PS	-	-	-	-	-	-	-	-	-	_		-	-	-	0	0	0	0
J. Monk	P	P	P	-	-	-	-	-	-	-	-	-	-	-	-	-	-	3	0	0	0
J. Morgan	P	P	GXGI	-		-	-			-	-			-	-	-	-	2	0	0	
A. Mosby	N	P	P	-	-			-	-		-		-				-	2	0	0	1
L. Musgrave	TE	TE	P	-	-	-	-	-	-	-	-	-	-	-	-	-	-	3	2	0	0
J. Myers	C	C	C	-	-	-	-	-	-	-	-	-	-	-	-	-	-	3	3	0	0
B. Narveson	P	P	P	-	-	-	-	-	-	-	-	-	-	-	-	-	-	3	0	0	0
K. Nixon	P	CB	P	-	-	-	-		-	-	-	-	-	-	-		-	3	1	0	0
K. Oladapo	P	N	N	-	-	-	-	-	-	-	-	-	-	-	-	-	-	1	0	0	2
M. Orzech	P	P	P	-					1			-			-	-	-	3	0	0	0
J. Reed	P	P	WR	-	-	-	-	-	-	-			-			-	-	3	1	0	0
S. Rhyan	RG	RG	RG	-		-	-			-	-	-		-	-		-	3	3	0	0
R. Rochell	PS	PS	P	-	-	-	-	-	-	-	-	-	-	-	-	-	-	1	0	0	0
C. Russell	PS	PS	PS		-	-	-		-		-	-	-	-	-		-	0	0	0	0
B. Sims	P	P	P	-	-	-	-	-	-	-	-	-	-	-	-	-	-	3	0	0	0
T. Slaton	DT	DT	DT	-	-	-	-	-	-	-	-	-	-	-	-	-	-	3	3	0	0
L. Smith	PS	PS	PS	-	-	-	-	-	-	-	-	-	-	-	-	-	-	0	0	0	0
P. Smith	DE	DE	DE	-	-	-	-	-	-	-	-	-	-	-	-	-	-	3	3	0	0
E. Stokes	CB	CB	CB	-	-	-	-	-	-	-	-	-	-	-	-	-	-	3	3	0	0
K. Telfort	N	P	P	-	-	-	-	-	-	-	-	-	-	-	-	-	-	2	0	0	1
Z. Tom	RT	RT	RT	-	-	-	-	-	-	-	-	-	-	-	-	-	-	3	3	0	(
C. Valentine	P	P	GXGI	-	-	-	-	-	-	-	-	-	-	-	-	-	-	2	0	0	1
L. Van Ness	P	P	P	-	-	-	-	-	-	-	-	-	-	-	-	-	-	3	0	0	0
Q. Walker	LB	LB	LB	-	-	-	-	-	-	-	-	-	-	-	-	-	-	3	3	0	(
R. Walker	LT	LT	LT	-	-	-	-	-	-	-	-	-	-	-	-	-	-	3	3	0	(
C. Watson	WR	WR	WR	-	-	-	-	-	-	-	-	-	-	-	-	-	-	3	3	0	(
J. Wayne	PS	NOT	NOT	-	-	-	-	-	-	-	-	-	-	-	-	-	-	0	0	0	(
D. Whelan	P	P	P	-	-	-	-	-	-		-		-	-		-	-	3	0	0	(
D. Wicks	P	P	P	-	-	-	-	-	-	-	-	-	-	-	-	-	-	3	0	0	(
E. Williams	P	Р	P	-	-	-	-	-	-	-	-	-	-	-	-	-	-	3	0	0	(
M. Willis	P	QB	QB	-	-	-	-	-	-	-	-	-	-	-	-	-	-	3	2	0	0
Emanuel Wilson	P	P	P	-	-	-	-	-	-	-	-	-	-	-	-	-	-	3	0	0	0
Eric Wilson	LB	P	LB	-	-	-	-	-	-	-	-	-	-	-	-	-	-	3	2	0	0
C. Wooden	P	N	N	-	-	-	-	-	-	-	-	-	-	-	-	-	-	1	0	0	2
D. Wyatt	P	P	P	-	-	-	-	-	-	-	-	-	-	-	-		-	3	0	0	(

LEGEND:

CAPS=Starter, N=On Inactive List, P=Player was a substitution, X=DID NOT PLAY, GXGI=INACTIVE/INJURY, NOT=Not on Roster, PS=Practice Squad, IR=Injured Reserve, IRD=Injured Reserve - Designated For Return, RET=Reserve/Retired

WEEKLY INACTIVES

REGULAR SEASON


9/6/24 at Philadelphia: B. Cox Jr., T. Glover, M. Heath, M. Lloyd, A. Mosby, K. Telfort

9/14/24 Indianapolis: B. Cox Jr., A. Dillard, T. Glover, J. Love, K. Oladapo, C. Wooden VS.

9/22/24 Tennessee: B. Cox Jr., T. Glover, J. Love, J. Morgan, K. Oladapo, C. Valentine, at

C. Wooden

SEASON TOTALS: B. Cox Jr. (3), T. Glover (3), J. Love (2), K. Oladapo (2), C. Wooden (2), A. Dillard (1), M. Heath (1), M. Lloyd (1), J. Morgan (1), A. Mosby (1), K. Telfort (1), C. Valentine (1)



Supplemental Stats



TEAM STATS

GREEN RAY PACKERS	R / REGIII AR SEASON WEEK	(3 / THROUGH SUNDAY	SEPTEMBER 22 2024

GREEN BAY	PACKERS	/ REGU	LAR S	EASO	N WEEK	3 / TH	ROUGH	SUND	AY,	SEPTEMBER 22, 2024						
WON 2. LOS	[1									RUSHING	NO.			VG	LONG	
09/06	L	29-34		at Phi	iladelphia			47,2	236	Josh Jacobs	62			1.5	34	
09/15	W	16-10			napolis			77,8	327	Malik Willis	12			9.5	29	
09/22	W	30-14			nessee			67,3		Emanuel Wilson	21	105		5.0	18	
		000	ATEAR	A OTAT	TOTIOO					Jayden Reed	5	89		7.8	33t	
		202	4 IEAF	JI STAI	ISTICS		0.0		_	MarShawn Lloyd	6	15		2.5	5	
	_						GB	OP		- Bo Melton	2	8		1.0	16	
IRST DOWN							54		62	Chris Brooks	3	3		1.0	3	
	Rushing						29		19	TEAM	111			i.5	34	
	Passing						21		38	OPPONENTS	67	317	4	1.7	34	
	Penalty						4		5	PECELVINO						_
	Third Dow						18/42		32	RECEIVING	TAR	NO.	YDS	AVG	LONG	
	Third Dow						42.9%	28.1		Jayden Reed	14	10	197	19.7	70t	
	Fourth Do						1/1		2/4	Romeo Doubs	12	8	130	16.3	39	
	Fourth Do	wn Efficie	ency				100.0%	50.0		Tucker Kraft	8	6	77	12.8	29	
TOTAL NET Y							1,175		85	Christian Watson	7	5	80	16.0	37	
	Avg. Per 6						391.7	328		Emanuel Wilson	5	4	37	9.3	30t	
	Total Play						184		80	Josh Jacobs	4	3	25	8.3	11	
	Avg. Per F	lay					6.4		5.5	Dontayvion Wicks	9	3	26	8.7	14t	
NET YARDS I	RUSHING						612	3	17	Luke Musgrave	4	2	9	4.5	6	
	Avg. Per 6	lame					204.0	105	5.7	MarShawn Lloyd	1	1	3	3.0	3	
	Total Rusi	nes					111		67	TEAM	64	42	584	13.9	70t	
	Avg. Per F	tush					5.5	4	1.7	OPPONENTS	94	63	742	11.8	67t	
IET YARDS I	PASSING						563	6	68	INTERGERTIONS		VDO				
	Ava. Per G	iame					187.7	222	2.7	INTERCEPTIONS	NO.	. YDS 35		VG 1.7	LONG 18	
	Sacked/Ya	rds Lost					5/21	11/	74	Xavier McKinney	2	52		6.0	35t	
	Gross Yar	ds					584	7	42	Jaire Alexander						
	Attempts/		ons				68/42			Evan Williams	1	1		1.0	1	
	Pct. of Co						61.8%	61.8		Eric Wilson	1			0.0	0	
	Had Interd						1		7	TEAM	7	88		2.6	35t	
PUNTS/AVER		optou					10/45.7	9/49		OPPONENTS	1	1	1	.0	1	
01110,711211	Net Puntir	n Averan					39.3		6.0	FUMBLES	FUN	M LST		FF	REC	
PUNT RETUR		ig Avolug	ic.				3/5.0			Josh Jacobs	2	1		0	0	
KICKOFF RET							1/24.0			Bo Melton	0	i i		0	1	
NTERCEPTIC		ΔVG					7/12.6			Jayden Reed	1	ő		Ŏ.	ò	
PENALTIES/Y		Avu.					26/196	12/		TEAM	3	1		0	1	
UMBLES/BA							3/1		5/2	OPPONENTS	6	2		0	2	
OUCHDOWN							7		7	UPPUNENTS	0	2		U	2	
OUGIIDOWI	Rushing						2		2	PUNTING	NO.	YDS AVG		TB	IN	LG
	Passing						4		5	Daniel Whelan	10	457 45.7	39.3	2	4	63
	Returns						1		0	TEAM	10	457 45.7	39.3	2	4	63
XTRA POIN							6/6	-	77	OPPONENTS	9	449 49.9	46.0	1	4	59
							0/0		1/0							
WO POINT							9/11		1/U 3/4	PUNT RETURNS	RET	FC	YDS	AVG	LONG	G
FIELD GOALS										Jayden Reed	3	5	15	5.0	12	
AVG. TIME O	r russess	IUN					33:17	20:	43	TEAM	3	5	15	5.0	12	
SCORE BY PE	RIODS		Q1	Q2	Q3	(14	OT TO	PTS	OPPONENTS	2	3	24	12.0	13	
ГЕАМ			33	16	17		9	0	75		NO.	YDS		VG	LONG	
OPPONENTS			7	17	24		10	0	58		NU.	24		4.0	24	
						T F0	OPT			NEISEAN NIXUN	1	24		4.0	24	
CORING		TD 0	RU 0	PA 0	RT K-P. 0 6/			S	PTS		5	122		4.4	33	
Brayden Narv	eson								33		0	122	2	4.4	33	
layden Reed		2	1	1	0 0/			0	12		1-19	20-29	31	1-39	40-49	Ę
aire Alexand		1	0	0	1 0/			0	6		0/0	4/4	- 2	2/2	3/5	
hristian Wat		1	0	1	0 0/			0	(TEAM	0/0			2/2	3/5	
Oontayvion V	/icks	1	0	1	0 0/			0	- 6	UDDUNENTS	0/0			2/2	0/0	
		1	1	0	0 0/			0	- 6	3						
Malik Willis			0	1	0 0/	0/0	0	0	- 6	Brayden Narveson: (31G, 230	2 42DI	1 26G) (46G	42G 3	4G 45V	(ID) (21C	26G 47
Malik Willis Emanuel Wils	on	1									2, 40110	J, 200) (400	,, .	7u, 701	viii) (210	, Lou,
Valik Willis	on	7	2	4	1 6/			0	7		_)	s, 200) (400	, 120,0		VII) (210	, 200, 17

2-Pt Conv: Josh Jacobs 0, TM 0-1, OPP 0-0
SACKS: Devonte Wyatt 30, Preston Smith 2.0, Kingsley Enagbare 1.5, Keisean Nixon
10, Rashan Bary 1, 0, Lukas Van Mess 1.0, Quay Walker 0.5, Edgerrin Cooper 0.5,
Isaiah McDurthe 0.5, TM 11.0, OPP 5.0 FUM/LOST: Josh Jacobs 2/1, Jayden Reed
10, TM 3/1, OPP 6/2

PASSING	ATT	CMP	YDS	CMP%	YDS/ATT	TD	TD%	INT	INT%	LONG	SACK	LOST	RATING
Malik Willis	34	25	324	73.5	9.5	2	5.9	0	0.0	39	4	16	122.7
Jordan Love	34	17	260	50.0	7.6	2	5.9	1	2.9	70t	1	5	83.0
TEAM	68	42	584	61.8	8.6	4	5.9	1	1.5	70t	5	21	102.8
ODDONENTO	102	63	7/12	61.9	7.2	5	40	7	6.0	671	11	7.4	71.6

DEFENSIVE STATS

2024 REGULAR SEASON GREEN BAY PACKERS DEFENSIVE STATS													
	202	4 IILUUL			GH WEEK 3)	MOIVE OI	AIO						
PLAYER	TKL.	AST.	COMB	TFL	SACKS/SK. YDS.	QBH	FR	FF	INT./YDS.	PD			
Q. Walker	16	7	23	1	0.5/0.0	1	0	0	0/0	0			
I. McDuffie	12	7	19	0	0.5/0.0	3	0	0	0/0	1			
J. Bullard	10	6	16	0	0.0/0.0	0	0	0	0/0	1			
K. Nixon	11	1	12	2	1.0/6.0	2	0	0	0/0	1			
X. McKinney	9	3	12	1	0.0/0.0	0	0	0	3/35	3			
J. Alexander	10	1	11	0	0.0/0.0	0	0	0	2/52	4			
E. Stokes	6	2	8	0	0.0/0.0	0	0	0	0/0	0			
D. Wyatt	6	1	7	5	3.0/16.0	5	1	0	0/0	0			
E. Cooper	3	4	7	0	0.5/5.5	1	0	0	0/0	1			
P. Smith	5	1	6	2	2.0/17.0	2	0	0	0/0	0			
E. Wilson	5	1	6	2	0.0/0.0	0	0	1	1/0	1			
K. Clark	4	2	6	0	0.0/0.0	0	0	0	0/0	0			
T. Slaton	1	5	6	0	0.0/0.0	0	0	0	0/0	0			
K. Brooks	3	2	5	0	0.0/0.0	1	0	0	0/0	0			
R. Gary	2	3	5	1	1.0/6.0	2	0	0	0/0	1			
K. Enagbare	1	4	5	1	1.5/19.5	2	0	1	0/0	0			
L. Van Ness	4	0	4	2	1.0/4.0	1	1	0	0/0	0			
E. Williams	2	0	2	0	0.0/0.0	0	0	0	1/1	1			
C. Valentine	0	2	2	0	0.0/0.0	0	0	0	0/0	1			
TOTALS	110	52	162	17	11.0/74.0	20	2	2	7/88	15			

DEFENSIVE SCORES

INT (1) (:58) (Shotgun) W.Levis pass short right intended for D.Hopkins INTERCEPTED by J.Alexander at TEN 35. J.Alexander for 35 yards. @ TEN (09/22/24)

FR (0)

Safety (0)

SPECIAL TEAMS BIG PLAYS

FR (0)

REGULAR SEASON DEFENSIVE AND SPECIAL TEAMS STATISTICS ARE BASED ON PRESS BOX STATISTICS.

SPECIAL TEAMS STATS

	2024 REGULAR SEASON SPECIAL TEAMS STATS DIAVER TACKLES SOLID ASSISTS END ELIMBLE DE BLYD DAT BLYD DIMT														
PLAYER	TACKLES	SOLO	ASSISTS	FOR FUMBLES	FUMBLE REC	BLKD FG	BLKD PAT	BLKD PUNT							
Edgerrin Cooper	2	1	1	0	0	0	0	0							
Eric Wilson	2	1	1	0	0	0	0	0							
Zayne Anderson	1	1	0	0	0	0	0	0							
Xavier McKinney	1	1	0	0	0	0	0	0							
Robert Rochell	1	1	0	0	0	0	0	0							
Evan Williams	1	1	0	0	0	0	0	0							
Tucker Kraft	1	0	1	0	0	0	0	0							
Lukas Van Ness	1	0	1	0	0	0	0	0							
2024 TOTALS	10	6	4	0	0	0	0	0							
OPPONENTS	4	3	1	0	0	0	0	0							

WEEK-BY-WEEK NFL RANKINGS

				REGULAR S	EASON		DEF	ENSE	
DATE	OPPONENT	TOTAL	RUSH	PASS	*POINTS Scored	TOTAL	RUSH	PASS	*POINTS Scored
09/06	at Philadelphia	3	T-7	7	T-7	29	23	27	T-29
09/15	Indianapolis	T-4	1	18	13	27	T-21	26	T-17
09/22	at Tennessee	5	1	22	T-7	20	10	22	12

^{*}Points per game

PACKERS IN TEAM RANKINGS - BY SEASON

		NFL O	ffense	:			NFL D	efense	e
Year	Total	Rush	Pass	Points	To	tal	Rush	Pass	Points
GB in 2023	11	15	12	12	1	7	28	9	10
GB in 2022	17	15	17	14	1	7	26	6	17t
GB in 2021	10	18	8	9t	9)	11	10	13t
GB in 2020	5	8	9	1	9)	13t	7	13t
GB in 2019	18	15	17	15	1	8	23	14	9
GB in 2018	12	22	9	14t	1	8	22	12	22
GB in 2017	26	17	25	21	2	2	17	23	26
GB in 2016	8	20	7	4	2	2	8	31	21
GB in 2015	23	12	25t	15	1	5	21	6	12
GB in 2014	6	11	8	1	1	5	23	10	13t
GB in 2013	3	7	6	8t	2	5	25	24	21t
GB in 2012	13	20	9	5	1	1	17	11	11
GB in 2011	3	27	3	1	3	2	14	32	19
GB in 2010	9	24	5	10	5	,	18	5	2
GB in 2009	6	14	7	3	2		1	5	7
GB in 2008	8	17	8	5	2	0	26	12	22t
GB in 2007	2	21	2	4	1	1	14	12	6t
GB in 2006	9	23	8	22t	1	2	13	17	25t
GB in 2005	18	30	7	22	7	'	23	1	19t
GB in 2004	3	10	3	5	2	5	14	25	23
GB in 2003	4	3	16	4	1	7	10	23	11
GB in 2002	12	12	10	6	1	2	21	3	12
GB in 2001	6	21	3	5	1	2	16	15	4t
GB in 2000	15	23	8	10t	1	5	8	19	14
GB in 1999	9	21	7	10	1	9	22	18	20t
GB in 1998	5	25	3	6	4	Ļ	4	10	12
GB in 1997	4	12	3	2	7	'	20	8	5
GB in 1996	5	11	5	1	1		4	1	1
GB in 1995	7	26	3	6	1	4	7	21	5
GB in 1994	9	19	9	4	ϵ	;	3	15	5t
GB in 1993	19	22	18	6	2		8	7	8t
GB in 1992	15	21	9	17	2	3	16	23	15

MINNESO1	A VIKINGS	/ REGULAF	R SEASON WEEK 3 /	THROUGH SUNDAY, SE	PTEMBER 22, 2024
WON 3. LOS	ST O				RUSHING
09/08	W	28-6	at N.Y. Giants	81,908	A. Jones Sr.
09/15	W	23-17	San Francisco	66,741	T. Chandler
00/22	W	34-7	Houston	66.843	S. Darnold

WUN 3, LUS	U									
09/08	W	28-6			N.Y. G					,908
09/15	W	23-17			r Fran	cisco				,741
09/22	W	34-7		Ho	uston				66	,843
		20	24 TEA	M ST	ATIST	ICS				
								MIN	0	PP.
FIRST DOWN								53		55
	Rushing							20		10
	Passing							29		41
	Penalty							4		4
	Third Dov							16/35		3/42
	Third Dov						4	15.7%		.0%
	Fourth Do							2/2		1/10
TOTAL NET Y	Fourth Do	WN ETTIC	ency				10	0.0% 989		.0% 932
IUIAL NEI Y	AKUS Ava. Per (ama.						329.7		9 32 10.7
	Total Play							165		198
	Avg. Per f							6.0		4.7
NET YARDS F		iay						375		214
NET TAILDOT	Ava. Per (Same						125.0		1.3
	Total Rus							78	,	60
	Ava. Per F							4.8		3.6
NET YARDS F								614		718
	Ava. Per 0	Game						204.7	23	39.3
	Sacked/Ya	ards Los	t					9/43	16	6/94
	Gross Yar	ds						657		812
	Attempts/							78/53		2/78
	Pct. of Co						6	7.9%	63.	.9%
	Had Interd	cepted						2		5
PUNTS/AVER							11	/46.5	12/4	
	Net Puntii	ng Avera	ge					44.3		39.5
PUNT RETUR								3/6.7		1.0
KICKOFF RET		/AMO						/19.0 5/6.0		3.3 3.0
PENALTIES/Y		/AVG.					- 1	อ/ช.บ 9/146	24/	
FUMBLES/BA								5/2	24/	4/1
TOUCHDOWN								10		3
	Rushina							1		1
	Passing							8		2
	Returns							1		0
EXTRA POINT								10/10		3/3
TWO POINT (0/0		0/0
FIELD GOALS								5/5		3/4
AVG. TIME O	F POSSESS	ION						27:21	32	2:39
SCORE BY PE	RIODS		Q1	Q		Q3	Q4		OT	PTS
TEAM			24		7	28	16		0	85
OPPONENTS			3		7	10	10)	0	30
SCORING		TD	RU	PA	RT	K-PAT	FG	2PT	S	PTS
W. Reichard		0	0	0	0	10/10	5/5	0	0	25
J. Jefferson		3	0	3	0	0/0	0/0	0	0	18
J. Nailor		3	0	3	0	0/0	0/0	0	0	18
A. Jones Sr.		2	1	1	0	0/0	0/0	0	0	12
J. Mundt		1	0	1	0	0/0	0/0	0	0	6
A. Van Ginkel		1	0	0	1	0/0	0/0	0	0	6
TEAM		10	1	8	1	10/10	5/5	0	0	85
OPPONENTS		3	1	2	0	3/3	3/4	0	0	30

TEMBER 22, 2024								
RUSHING	NO.		YDS	A۱	/G	LONG		TD
A. Jones Sr.	42		228		.4	39		- 1
T. Chandler	25		112		.5	25		0
S. Darnold	8		35	4		18		0
J. Nailor	1		3		.0	3		0
N. Mullens	- 1		0		.0	0		0
M. Gaskin	1		-3	-3		-3		0
TEAM	78		375	4		39		1
OPPONENTS	60		214	3	.6	22		1
RECEIVING	TAR	N	n	YDS	AVG	LO	IG.	TD
J. Jefferson	21	1		273	19.5	97		3
A. Jones Sr.	14	1		97	8.1	20		1
J. Nailor	9	7	7	106	15.1	26		3
J. Mundt	9		5	29	5.8	9		1
J. Addison	4	3	3	35	11.7	16		0
B. Powell	4	3	3	29	9.7	13		0
J. Oliver	3	2	2	27	13.5	22		0
T. Chandler	3	3	3	25	8.3	10		0
T. Sherfield Sr.	3	2	2	25	12.5	17		0
C. Ham	2	2	2	11	5.5	8		0
TEAM	72	5	3	657	12.4	97	't	8
OPPONENTS	117	7	8	812	10.4	34		2
INTERCEPTIONS	NO.		YDS	A۱	IC.	LONG		TD
J. Metellus	1		12		2.0	12		0
A. Van Ginkel	1		10		1.0	10t		1
K. Grugier-Hill	- i		5		.0	5		Ó
C. Bynum	1		3		.0	3		0
H. Smith	- 1		Õ		.0	ő		Ö
TEAM	5		30		.0	12		1
OPPONENTS	2		26	13	.0	25		0
FUMBLES					-	250		TD
C. Ham	FUN 1	1	LST 1		F	REC 0		TD
A. Jones Sr.	i		i)	0		0
A. Jones Sr. S. Darnold	3		0)	1		0
S. Darnoid B. Powell	0		0)	i		0
TEAM	5		2)	2		0
OPPONENTS	4		1)	1		0
	*				,			
PUNTING	NO.	YDS	AVG	NET	TB	IN	LG	В
R. Wright	11	512	46.5	44.3	1	6	56	0
TEAM	11	512	46.5	44.3	1	6	56	0
OPPONENTS	12	553	46.1	39.5	1	8	58	1
PUNT RETURNS	RET	F	С	YDS	AVG	LON	IG	TD
B. Powell	3	2	2	20	6.7	10		0
TEAM	3	2	2	20	6.7	10		0
OPPONENTS	5	2	2	5	1.0	6		0
KICKOFF RETURNS	NO.		YDS	A۱	IC.	LONG		TD
M. Gaskin	1		19		1.0	19		0
TEAM	1		19		.0	19		0
OPPONENTS	3		70	23		27		0
	J					21		
FIELD GOALS	1-19)	20-29	30-		40-49		50+
W. Reichard	0/0		2/2		/2	0/0		1/1
TEAM	0/0		2/2		2	0/0		1/1
OPPONENTS	0/0		1/1	1,	/1	0/0		1/2
W. Reichard: (-) (22G, 39G, 2	7G) (3	5G, 58	G)					

OPPONENTS

2-Pt Conv: TM 0-0, 0PP 0-0 SACKS: P. Jones II 4.0, J. Greenard 4.0, A. Van Ginkel 3.0, J. Redmond 1.0, B. Cashman 1.0, H. Phillips 1.0, D. Turner 1.0, TM 15.0, 0PP 9.0 FUM/LOST: S. Darnold 3/J. A. Jones St. 1/J. C. Ham 1/J. TM 5/2. 0PP 4/J

vv. neiciiaru: (-) (22G, 39G, 27G) (35G, 58G) OPP: (23G, 50G) (31G) (54WR)

Darriola 3/0, A. Jolies 3	1. 1/1, U. Haili 1/	1, IIII 3/2	, UFF 4/1										
PASSING	ATT	CMP	YDS	CMP%	YDS/ATT	TD	TD%	INT	INT%	LONG	SACK	LOST	RATING
S. Darnold	78	53	657	67.9	8.4	8	10.3	2	2.6	97t	8	42	117.3
T. Chandler	0	0	0			0		0			1	1	
TEAM	78	53	657	67.9	8.4	8	10.3	2	2.6	97t	9	43	117.3
OPPONENTS	122	78	812	63.9	6.7	2	1.6	5	4.1	34	16	94	71.5

STATS MATCH-UP: PLAYERS

GREE	N BAY		MINN	IESOTA	
	PLAYER	STAT		PLAYER	STAT
OFFENSIVE			OFFENSIVE		
Passing Yards	Malik Willis	324	Passing Yards	Sam Darnold	657
Passing Attempts	Jordan Love Malik Willis	34	Passing Attempts	Sam Darnold	78
Passing Completions	Malik Willis	25	Passing Completions	Sam Darnold	53
Completion Pct.	Malik Willis	73.5%	Completion Pct.	Sam Darnold	67.9%
Passing TDs	Jordan Love Malik Willis	2	Passing TDs	Sam Darnold	8
Rushing Yards	Josh Jacobs	278	Rushing Yards	Aaron Jones Sr.	228
Rushing Avg.	Emanuel Wilson	12	Rushing Avg.	Aaron Jones Sr.	7
Rushing TDs	Jayden Reed Malik Willis	1	Rushing TDs	Aaron Jones Sr.	1
Receptions	Jayden Reed	10	Receptions	Justin Jefferson	14
Receiving Yards	Jayden Reed	197	Receiving Yards	Justin Jefferson	273
Avg. Yards-Per-Rec	Jayden Reed	19.7	Avg. Yards-Per-Rec	Justin Jefferson	19.5
Receiving TDs	Jayden Reed Christian Watson Dontayvion Wicks	1	Receiving TDs	Jalen Nailor Justin Jefferson	3
Points	Brayden Narveson	33	Points	Will Reichard	25
DEFENSIVE			DEFENSIVE		
Sacks/Yards	Devonte Wyatt	3.0/16.0	Sacks/Yards	Jonathan Greenard Pat Jones II	4.0/30.0
Int/Yards/Longest	Xavier McKinney	3/35/35	Int/Yards/Longest	Andrew Van Ginkel Kamu Grugier-Hill Harrison Smith	1/10/10T
Solo/Assists/Tackles	Quay Walker	16/7/23	Solo/Assists/Tackles	Blake Cashman	11/12/23
FF/FR	Devonte Wyatt Lukas Van Ness	1/0	FF/FR	Jihad Ward	1/0
Quarterback Hits	Devonte Wyatt	5	Quarterback Hits	Jonathan Greenard Pat Jones II	5
Passes Defensed	Jaire Alexander	4	Passes Defensed	Harrison Smith Blake Cashman	3
Tackles for Loss	Devonte Wyatt	5	Tackles for Loss	Pat Jones II	5
SPECIAL TEAMS			SPECIAL TEAMS		
ST Tackles	Eric Wilson Xavier McKinney Robert Rochell	1	ST Tackles	Bo Richter Jay Ward Theo Jackson	1
KO Returns	Keisean Nixon	1	KO Returns	Myles Gaskin	1
KO Returns Yards (avg)	Keisean Nixon	24 (24.0)	KO Returns Yards (avg)	Myles Gaskin	19 (19.0)
Punt Returns	Jayden Reed	3	Punt Returns	Brandon Powell	3
Punt Returns Yards (avg)	Jayden Reed	15 (5.0)	Punt Returns Yards (avg)	Brandon Powell	20 (6.7)
Field Goals Made/Att	Brayden Narveson	9/11 (81.8%)	Field Goals Made/Att	Will Reichard	5/5 (100.0%)
Punts	Daniel Whelan	10	Punts	Ryan Wright	11
Punt Yards (Avg/Net Avg)	Daniel Whelan	457 (45.7/39.3)	Punt Yards (Avg/Net Avg)	Ryan Wright	512 (46.5/44.3)

OFFENSE - TEAM STATS - GAME-BY-GAME

											A I Y I		,,,		•	_		
							N PACE											
	09/06	09/15	09/22	09/29		10/13	10/20		11/03		11/24	11/28			12/23		01/05	
	@	INID	@	B.4187	@	AD:	шен	@	DET	@	OF.	8414	@	@	NO	@	0111	T
FIRST DOWNS	PHI	IND	TEN	MIN	LAR	ARI	HOU	JAX	DET	CHI	SF	MIA	DET	SEA	NO	MIN	CHI	Total
FIRST DOWNS	19	19	16															54
Total	7	13	9															29
Rushing	9	6	6															29
Passing	3	0	1															4
Penalty	3	U	- '													_		4
THIRD DOWNS																		
Attempts	11	17	14															42
Converted	3	10	5															18
Percentage	27.3%	58.8%	35.7%															42.9%
FOURTH DOWNS		_	_															
Attempts	1	0	0															1
Converted	1	0	0															1
Percentage	100.0%	0	0															100.0
TOT. OFFENSE																		
Net Yards	414	383	378															1,17
Plays	58	67	59															184
Avg./Play	7.1	5.7	6.4															6.4
RUSHING																		
Net Yards	163	261	188															612
Rush. Att.	21	53	37															111
Avg./Att.	7.8	4.9	5.1															5.5
PASSING																		
Net Yards	251	122	190															563
Attempts	35	14	19															68
Completions	17	12	13															42
Intercepted	1	0	0															1
Gross Yards	260	122	202															584
Sacked	2.0	0.0	3.0															5.0
Yards Lost	9	0.0	12															21
ADVANCES		-																
Rushes	21	53	37															111
Completions	17	12	13															42
Totals	38	65	50															153
Total Drives	11	10	10															31
		10	10													-		- 01
PENALTIES Number	10	6	10															26
Number	71	50	75															196
Yards	71	υU	10													_		190
<u>FUMBLES</u>		_																
Number	1	2	0															3
Lost	0	1	0															1
<u>PUNTING</u>																		
Yards	74	139	244															457
Punts	2	3	5															10
Net Avg.	37.0	46.3	36.0															39.3
Gross Avg.	37.0	46.3	48.8															45.7
SCORING																		
Points	29	16	30															75
Q1	6	10	17															33
Q2	13	0	3															16
Q3	7	3	7															17
Q4	3	3	3															9
OT TO	0	0	0															0
TD Rushing	1	0	1															2
TD Passing	2	1	1															4
TD KO Returns	0	0	0															0
TD Punt Returns	0	0	0															0
TD Sp. Teams	0	0	0															0
TD Def. Returns	0	0	1															1
FG Attempts	4	4	3															11
FG Made	3	3	3															9
Safety	0	0	0															0
2-Pt Attempts	1	0	0															1
2-Pt Made	0	0	0															0
TOP	27:13	40:11	32:28															33:17
-																_		

DEFENSE - TEAM STATS - GAME-BY-GAME

_							N. P.		E.V									
			024 RE															
	09/06 @	09/15	09/22 @	09/29	10/06	10/13	10/20	10/27 @	11/03	11/17 @	11/24	11/28	12/05 @	12/15 @	12/23	12/29 @	01/05	
	@ PHI	IND	TEN	NAINI	@ LAR	ΛDI	ПОП	_	DET	@ CHI	C.E.	BALA	_	SEA	NO	_	CIII	Totals
FIDOT DOWNO	РПІ	IIID	I EIN	IVIIIV	LAN	ANI	пии	JAX	חבו	υпі	SF	IVIIA	חבו	SEA	NU	IVIIIV	СПІ	Tutais
Total	25	19	18															62
Rushing	8	8	3															19
Passing	14	10	14															38
Penalty	3	1	1															5
	-																	_
Attempts	14	9	9															32
Converted	4	2	3															9
Percentage		22.2%																28.1%
	20.070	LL.L /0	00.070															20.170
FOURTH DOWNS Attempts	1	2	1															4
Converted	i	1	Ó															2
Percentage	100.0%		0.0%															50.0%
	100.070	00.070	0.070															00.070
TOT. OFFENSE	410	338	237															985
Net Yards	74																	
Plays	5.5	53 6.4	53 4.5															180 5.5
Avg./Play	5.5	0.4	4.5	-														0.0
RUSHING	144	140	22															247
Net Yards	144 38	140 18	33 11															317 67
Rush. Att.																		
Avg./Att.	3.8	7.8	3.0	_														4.7
PASSING	000	400	004															
Net Yards	266	198	204															668
Attempts	34	34	34															102
Completions	20	17	26															63
Intercepted	2	3	2															7
Gross Yards	278	204	260															742
Sacked	2.0	1.0	8.0															11.0
Yards Lost	12	6	56															74
ADVANCES																		
Rushes	38	18	11															67
Completions	20	17	26															63
Totals	58	35	37															130
Total Drives	11	10	11															32
PENALTIES																		
Number	7	3	2															12
Yards	57	20	15															92
FUMBLES																		
Number	2	3	1															6
Lost	1	0	1															2
PUNTING																		
Yards	101	161	187															449
Punts	2	3	4															9
Net Avg.	50.5	47.0	43.0															46.0
Gross Avg.	50.5	53.7	46.8															49.9
SCORING																		
Points	34	10	14															58
Q1	0	0	7															7
Q2	17	0	0															17
Q3	14	3	7															24
Q4	3	7	0															10
OT	0	0	0															0
TD Rushing	2	0	0															2
TD Passing	2	1	2															5
TD KO Returns	0	0	0															0
TD Punt Returns	0	0	0															0
TD Sp. Teams	0	0	0															0
TD Def. Returns	0	0	0															0
FG Attempts	2	2	0															4
FG Made	2	1	0															3
Safety	0	0	0															0
2-Pt Attempts	0	0	0															0
2-Pt Made	0	0	0															0
TOP	32:47	19:49	27:32															26:42

SACKS / QB HITS / PASSES DEFENSED

				2024 REGULAR SEASON
				QUARTERBACK SACKS
DATE	OPPONENT	SACKS	YARDS	PLAYERS
09/06	at Philadelphia	2.0	12	Rashan Gary 1.0-6.0, Keisean Nixon 1.0-6.0
09/15	Indianapolis	1.0	6	Devonte Wyatt 1.0-6.0
09/22	at Tennessee	8.0	56	Preston Smith 2.0-17.0, Devonte Wyatt 2.0-10.0, Kingsley Enagbare 1.5-19.5, Lukas Van Ness 1.0-4.0, Edgerrin Cooper 0.5-5.5, Isaiah McDuffie 0.5-0.0, Quay Walker 0.5-0.0
09/29	Minnesota			
10/06	at L.A. Rams			
10/13	Arizona			
10/20	Houston			
10/27	at Jacksonville			
11/03	Detroit			
11/17	at Chicago			
11/24	San Francisco			
11/28	Miami			
12/05	at Detroit			
12/15	at Seattle			
12/23	New Orleans			
12/29	at Minnesota			
01/05	Chicago			
TOTAL	S	11.0	74	DEVONTE WYATT 3.0-16.0, PRESTON SMITH 2.0-17.0, KINGSLEY ENAGBARE 1.5-19.5, RASHAN GARY 1.0-6.0, KEISEAN NIXON 1.0-6.0, LUKAS VAN NESS 1.0-4.0, EDGERRIN COOPER 0.5-5.5, ISSIAH MCDUFFIE 0.5-0.0, QUAY WALKER 0.5-0.0

			QUARTERBACK HITS
DATE	OPPONENT	QBH	PLAYERS
09/06	at Philadelphia	5	Rashan Gary 2, Keisean Nixon 2, Isaiah McDuffie 1
09/15	Indianapolis	3	Devonte Wyatt 2, Isaiah McDuffie 1
09/22	at Tennessee	12	Devonte Wyatt 3, Kingsley Enagbare 2, Preston Smith 2, Karl Brooks 1, Edgerrin Cooper 1, Isaiah McDuffie 1, Lukas Van Ness 1, Quay Walker 1
09/29	Minnesota		
10/06	at L.A. Rams		
10/13	Arizona		
10/20	Houston		
10/27	at Jacksonville		
11/03	Detroit		
11/17	at Chicago		
11/24	San Francisco		
11/28	Miami		
12/05	at Detroit		
12/15	at Seattle		
12/23	New Orleans		
12/29	at Minnesota		
01/05	Chicago		-
TOTAL	S	20	DEVONTE WYATT 5, ISAIAH MCDUFFIE 3, KINGSLEY ENAGBARE 2, RASHAN GARY 2, KEISEAN NIXON 2, Preston Smith 2, Karl Brooks 1, Edgerrin Cooper 1, Lukas van Ness 1, Quay Walker 1

			PASSES DEFENSED
DATE	OPPONENT	PD	PLAYERS
09/06	at Philadelphia	6	Jaire Alexander 2, Edgerrin Cooper 1, Rashan Gary 1, Xavier McKinney 1, Keisean Nixon 1
09/15	Indianapolis	7	Jaire Alexander 1, Javon Bullard 1, Isaiah McDuffie 1, Xavier McKinney 1, Carrington Valentine 1, Evan Williams 1, Eric Wilson 1
09/22	at Tennessee	2	Jaire Alexander 1, Xavier McKinney 1
09/29	Minnesota		
10/06	at L.A. Rams		
10/13	Arizona		
10/20	Houston		
10/27	at Jacksonville		
11/03	Detroit		
11/17	at Chicago		
11/24	San Francisco		
11/28	Miami		
12/05	at Detroit		
12/15	at Seattle		
12/23	New Orleans		
12/29	at Minnesota		
01/05	Chicago		
TOTAL	S	15	JAIRE ALEXANDER 4, XAVIER MCKINNEY 3, JAVON BULLARD 1, EDGERRIN COOPER 1, RASHAN GARY 1, Isaiah McDuffie 1, Keisean Nixon 1, Carrington Valentine 1, Evan Williams 1, Eric Wilson 1

INTERCEPTIONS - FUMBLES

INTERCEPTIONS		(AS OF SEP 24, 2024, 2:06 PM CDT)	2024 : REGULAR SEASON
PACKERS INTERCEPTIONS			
PLAYERS	TIMES	WHERE/WHEN	
Xavier McKinney	3	1 at Philadelphia - (9/6); 1 Indianapolis - (9/15); 1 at Tennessee - (9/22)	
Jaire Alexander	2	1 at Philadelphia - (9/6); 1 at Tennessee - (9/22)	
Evan Williams	1	1 Indianapolis - (9/15)	
Eric Wilson	1	1 Indianapolis - (9/15)	
2024 TOTALS	7		

		(AS	OF SEP 24, 202	24, 2:06 PM CDT)	2024 : REGULAR SEASON
PLAYER	FUMBLES	LOST	OWN RECOVERED	OWN REC YARDS	FUMBLED GAMES
Josh Jacobs	2	1	0	0	0 - at Philadelphia (9/6); 1 - vs Indianapolis (9/15);
Jayden Reed	1	0	0	0	0 - vs Indianapolis (9/15);
Bo Melton	0	0	1	0	0 - at Philadelphia (9/6);
2024 TOTALS	3	1	1	0	

INDIVIDUAL GXG STATS: PASSING

			2024	REGUL	AR SEAS	ON INDI	VIDUAL (GAME-E	BY-GAME	STATS				
PASS	ING:						JOF	RDAN L	OVE					
DATE	OPP.	ATT	CMP	YDS	CMP%	Y/A	Y/C	TD	TD%	INT	INT%	LG	SK/YD	RATE
09/06	at Philadelphia	34	17	260	50.0%	7.6	15.3	2	5.9%	1	2.9%	70t	1/5	83.0
09/15	Indianapolis						INA	ACTIVE/INJ	URY					
09/22	at Tennessee						INA	CTIVE/INJ	URY					
09/29	Minnesota													
10/06	at L.A. Rams													
10/13	Arizona													
10/20	Houston													
10/27	at Jacksonville													
11/03	Detroit													
11/17	at Chicago													
11/24	San Francisco													
11/28	Miami													
12/05	at Detroit													
12/15	at Seattle													
12/23	New Orleans													
12/29	at Minnesota													
TBD	Chicago													
TOTA	LS	34	17	260	50.0%	7.6	15.3	2	5.9%	1	2.9%	70t	1/5	83.0
CARE	ER TOTALS	696	439	5,025	63.1%	7.2	0.0	37	5.3%	15	2.2%	77	34/270	93.5

PASSIN	IG:						MA	LIK WII	LIS					
DATE O	OPP.	ATT	CMP	YDS	CMP%	Y/A	Y/C	TD	TD%	INT	INT%	LG	SK/YD	RATE
09/06 at	t Philadelphia	1	0	0	0.0%	0.0	0.0	0	0.0%	0	0.0%	0	1/4	39.6
09/15 Ir	ndianapolis	14	12	122	85.7%	8.7	10.2	1	7.1%	0	0.0%	39	0/0	126.8
09/22 at	t Tennessee	19	13	202	68.4%	10.6	15.5	1	5.3%	0	0.0%	37	3/12	120.9
09/29 N	/linnesota													
10/06 at	t L.A. Rams													
10/13 A	Arizona													
10/20 H	louston													
10/27 at	t Jacksonville													
11/03 D	Detroit													
11/17 at	t Chicago													
11/24 S	San Francisco													
11/28 N	/liami													
12/05 at	t Detroit													
12/15 at	t Seattle													
12/23 N	lew Orleans													
12/29 at	t Minnesota													
TBD C	Chicago													
TOTALS	S	34	25	324	73.5%	9.5	13.0	2	5.9%	0	0.0%	39	4/16	122.7
CAREER	R TOTALS	100	60	674	60.0%	6.7	0.0	2	2.0%	3	3.0%	48	18/95	74.3

INDIVIDUAL GXG STATS: RUSHING

			2024	REGU	LAR SI	EASON	INDIV	DUAL	GAME-	BY-GA	ME ST	ATS				
RUSH			CHR	IS BRO	OKS			JOS	H JAC	OBS			MARS	HAWN	LLOYD	J
DATE	OPP.	NO.	YDS	AVG	LG	TD	NO.	YDS	AVG	LG	TD	NO.	YDS	AVG	LG	TD
09/06	at Philadelphia		PR	ACTICE SQL	JAD		16	84	5.3	32	0		INA	ACTIVE/INJL	IRY	
09/15	Indianapolis		PR	ACTICE SQL	JAD		32	151	4.7	34	0	6	15	2.5	5	0
09/22	at Tennessee	3	3	1.0	3	0	14	43	3.1	10	0		INJ	URED RESE	RVE	
09/29	Minnesota															
10/06	at L.A. Rams															
10/13	Arizona															
10/20	Houston															
10/27	at Jacksonville															
11/03	Detroit															
11/17	at Chicago															
11/24	San Francisco															
11/28	Miami															
12/05	at Detroit															
12/15	at Seattle															
12/23	New Orleans															
12/29	at Minnesota															
TBD	Chicago															
TOTA	LS	3	3	1.0	3	0	62	278	4.5	34	0	6	15	2.5	5	0
CARE	ER TOTALS	22	109	5.0	52	0	1.367	5.823	4.3	86t	46	6	15	2.5	5	0

RUSHING:		ВС	MELT	ON			JA۱	DEN R	EED			MA	LIK WII	LIS	
DATE OPP.	NO.	YDS	AVG	LG	TD	NO.	YDS	AVG	LG	TD	NO.	YDS	AVG	LG	TD
09/06 at Philadelphia	0	0	0.0		0	1	33	33.0	33t	1	0	0	0.0		0
09/15 Indianapolis	2	8	4.0	16	0	2	37	18.5	22	0	6	41	6.8	19	0
09/22 at Tennessee	0	0	0.0		0	2	19	9.5	15	0	6	73	12.2	29	1
09/29 Minnesota															
10/06 at L.A. Rams															
10/13 Arizona															
10/20 Houston															
10/27 at Jacksonville															
11/03 Detroit															
11/17 at Chicago															
11/24 San Francisco															
11/28 Miami															
12/05 at Detroit															
12/15 at Seattle															
12/23 New Orleans															
12/29 at Minnesota															
TBD Chicago															
TOTALS	2	8	4.0	16	0	5	89	17.8	33t	1	12	114	9.5	29	1
CAREER TOTALS	5	29	5.8	16	0	16	208	13.0	33t	3	44	258	5.9	29	2

RUSH	ING:		EMAN	UEL W	LSON	
DATE	OPP.	NO.	YDS	AVG	LG	TD
09/06	at Philadelphia	4	46	11.5	18	0
09/15	Indianapolis	5	9	1.8	4	0
09/22	at Tennessee	12	50	4.2	10	0
09/29	Minnesota					
10/06	at L.A. Rams					
10/13	Arizona					
10/20	Houston					
10/27	at Jacksonville					
11/03	Detroit					
11/17	at Chicago					
11/24	San Francisco					
11/28	Miami					
12/05	at Detroit					
12/15	at Seattle					
12/23	New Orleans					
12/29	at Minnesota					
TBD	Chicago					
TOTA	LS	21	105	5.0	18	0
CARE	ER TOTALS	35	190	5.4	31	0

INDIVIDUAL GXG STATS: RECEIVING

		20	24 REG	ULAR S	SEASON	INDIV	IDUAL (SAME-E	BY-GAN	IE STAT	S				
RECEIVING:		RON	/IEO DO	UBS			J08	H JAC	OBS			TUC	KER KR	AFT	
DATE OPP.	NO.	YDS	AVG	LG	TD	NO.	YDS	AVG	LG	TD	NO.	YDS	AVG	LG	TD
09/06 at Philadelphia	4	50	12.5	19	0	2	20	10.0	11	0	2	37	18.5	29	0
09/15 Indianapolis	3	62	20.7	39	0	0	0	0.0		0	2	16	8.0	17	0
09/22 at Tennessee	1	18	18.0	18	0	1	5	5.0	5	0	2	24	12.0	21	0
09/29 Minnesota															
10/06 at L.A. Rams															
10/13 Arizona															
10/20 Houston															
10/27 at Jacksonville															
11/03 Detroit															
11/17 at Chicago															
11/24 San Francisco															
11/28 Miami															
12/05 at Detroit															
12/15 at Seattle															
12/23 New Orleans															
12/29 at Minnesota															
TBD Chicago															
TOTALS	8	130	16.3	39	0	3	25	8.3	- 11	0	6	77	12.8	29	0
CAREER TOTALS	109	1,229	11.3	39	11	200	1,473	7.4	43	0	37	432	11.7	43	2

RECEIVING:		MARS	HAWN	LLOYD			LUKE	MUSG	RAVE			JA	DEN RE	ED	
DATE OPP.	NO.	YDS	AVG	LG	TD	NO.	YDS	AVG	LG	TD	NO.	YDS	AVG	LG	TD
09/06 at Philadelphia		IN	ACTIVE/INJU	JRY		0	0	0.0		0	4	138	34.5	70t	1
09/15 Indianapolis	1	3	3.0	3	0	1	6	6.0	6	0	2	9	4.5	9	0
09/22 at Tennessee		INU	URED RESE	RVE		1	3	3.0	3	0	4	50	12.5	30	0
09/29 Minnesota															
10/06 at L.A. Rams															
10/13 Arizona															
10/20 Houston															
10/27 at Jacksonville															
11/03 Detroit															
11/17 at Chicago															
11/24 San Francisco															
11/28 Miami															
12/05 at Detroit															
12/15 at Seattle															
12/23 New Orleans															
12/29 at Minnesota															
TBD Chicago															
TOTALS	1	3	3.0	3	0	2	9	4.5	6	0	10	197	19.7	70t	1
CAREER TOTALS	1	3	3.0	3	0	36	361	10.0	37	1	74	990	13.4	70t	9

RECEIVING:		CHRIS	TIAN W	ATSON			DONTA	YVION	WICKS			EMAN	IUEL WI	LSON	
DATE OPP.	NO.	YDS	AVG	LG	TD	NO.	YDS	AVG	LG	TD	NO.	YDS	AVG	LG	TD
09/06 at Philadelphia	3	13	4.3	6	1	0	0	0.0		0	2	2	1.0	2	0
09/15 Indianapolis	0	0	0.0		0	3	26	8.7	14t	1	0	0	0.0		0
09/22 at Tennessee	2	67	33.5	37	0	0	0	0.0		0	2	35	17.5	30t	1
09/29 Minnesota															
10/06 at L.A. Rams															
10/13 Arizona															
10/20 Houston															
10/27 at Jacksonville															
11/03 Detroit															
11/17 at Chicago															
11/24 San Francisco															
11/28 Miami															
12/05 at Detroit															
12/15 at Seattle															
12/23 New Orleans															
12/29 at Minnesota															
TBD Chicago															
TOTALS	5	80	16.0	37	1	3	26	8.7	14t	1	4	37	9.3	30t	1
CAREER TOTALS	74	1,113	15.0	77	13	42	607	14.5	35	5	8	60	7.5	30t	1

INDIVIDUAL GXG STATS: DEFENSIVE

								20	24 F	REGI	JLA	R SE	ASC	N II	NDIN	/IDL	IAL	DEF	NSI	VE G	AME	-BY	-GA	ME:	STA	TS											
					J	IAIRI	E AI	LEXA	NDE	R								KA	RL B	R00	KS								-	JAV	ON BU	LA	RD			Т	П
DATE	OPP.	S	A	TK	TFL	TFLY	/ SI	K SKY	INT	FR	FF	PR	PD	S	Α	TK	TFL	TFLY	SK	SKY	INT	FR	FF	PR	PD	S	A	TK	TFL	TFLY	SK SI	(Y II	NT	FR	FF	PR	PD
09/06	at Philadelphia	4	0	4	0	0	0.	0.0	1	0	0	0	2	2	2	4	0	0	0.0	0.0	0	0	0	0	0	7	4	11	0	0	0.00	0	0	0	0	0	0
09/15	Indianapolis	2	0	2	0	0	0.	0.00	0	0	0	0	1	0	0	0	0	0	0.0	0.0	0	0	0	0	0	3	2	5	0	0	0.00	0	0	0	0	0	1
09/22	at Tennessee	4	1	5	0	0	0.	0.00	1	0	0	0	1	1	0	1	0	0	0.0	0.0	0	0	0	1	0	0	0	0	0	0	0.00	0	0	0	0	0	0
09/29	Minnesota																																				
10/06	at L.A. Rams																																				
10/13	Arizona																																				
10/20	Houston																																				
10/27	at Jacksonville																																				
11/03	Detroit																																				
11/17	at Chicago																																				
11/24	San Francisco																																				
11/28	Miami																																				
12/05	at Detroit																																				
12/15	at Seattle																																				
12/23	New Orleans																																				
12/29	at Minnesota																																				
TBD	Chicago																																				
TOTAL	.S	10	1	11	0	0	0.	0.0	2	0	0	0	4	3	2	5	0	0	0.0	0.0	0	0	0	1	0	10	6	16	0	0	0.0 0	0	0	0	0	0	1
CAREE	R TOTALS	227	70	297	12	50	1.	5 7.0	12	1	3	2	77	15	10	25	6	34	4.0	31.0	0	2	1	6	4	10	6	16	0	0	0.0 0	0	0	0	0	0	1

						K	ENNY	CLAF	RK								Е	DGE	RRIN CO)OPI	ER							K	INGS	LEY	ENA	GBA	RE		_	
DATE	OPP.	S	Α	TK	TFL	TFLY	SK	SKY	INT	FR	FF	PR	PD	S	Α	TK	TFL	TFLY	SK SKY	INT	FR	FF	PR	PD	S	A	TK	TFL	TFLY	SK	SKY	INT	FR	FF	PR	PD
09/06	at Philadelphia	1	1	2	0	0	0.0	0.0	0	0	0	0	0	2	1	3	0	0	0.0 0.0	0	0	0	0	1	0	0	0	0	0	0.0	0.0	0	0	0	0	0
09/15	Indianapolis	2	1	3	0	0	0.0	0.0	0	0	0	0	0	1	0	1	0	0	0.0 0.0	0	0	0	0	0	0	1	1	0	0	0.0	0.0	0	0	0	0	0
09/22	at Tennessee	1	0	1	0	0	0.0	0.0	0	0	0	0	0	0	3	3	0	0	0.5 5.5	0	0	0	1	0	1	3	4	1	14	1.5	19.5	0	0	1	2	0
09/29	Minnesota				_							_		П			_			_								_		_						П
10/06	at L.A. Rams													П																						П
10/13	Arizona													П																						П
10/20	Houston													П											П											П
10/27	at Jacksonville													П																						П
11/03	Detroit																																			
11/17	at Chicago																																			
11/24	San Francisco																																			
11/28	Miami																																			
12/05	at Detroit																																			
12/15	at Seattle																																			
12/23	New Orleans																																			
12/29	at Minnesota																																			
TBD	Chicago																																			
TOTAL	.S	4	2	6	0	0	0.0	0.0	0	0	0	0	0	3	4	7	0	0	0.5 5.5	0	0	0	1	1	1	4	5	1	14	1.5	19.5	0	0	1	2	0
CARFE	R TOTALS	259	207	466	52	219	34.0	236.5	0	6	7	90	9	3	4	7	0	0	0.5 5.5	0	0	0	1	1	44	27	71	14	46	6.5	36.5	0	1	2	16	4

			_		_	R/	ASHA	N GAF	RY		_		_				13	SAIA	н мс	DU	FFIE	-	_							KAVI	ER N	лскі	NNE	,			
DATE	OPP.	S	Α	TK	TFL	TFLY	SK	SKY	INT	FR	FF	PR	PD	S	Α	TK	TFL		SK S				FF	PR	PD	S	Α	TK	TFL			SKY	INT		FF	PR	PD
09/06	at Philadelphia	1	2	3	1	6	1.0	6.0	0	0	0	2	1	3	3	6	0	0	0.0	0.0	0	0	0	1	0	3	1	4	0	0	0.0	0.0	1	0	0	0	1
09/15	Indianapolis	0	0	0	0	0	0.0	0.0	0	0	0	0	0	3	1	4	0	0	0.00	0.0	0	0	0	1	1	3	1	4	1	4	0.0	0.0	1	0	0	0	1
09/22	at Tennessee	1	1	2	0	0	0.0	0.0	0	0	0	0	0	6	3	9	0	0	0.5 0	0.0	0	0	0	1	0	3	1	4	0	0	0.0	0.0	1	0	0	0	1
09/29	Minnesota																																				П
10/06	at L.A. Rams																																				
10/13	Arizona																																				
10/20	Houston																																				
10/27	at Jacksonville																																				
11/03	Detroit																																				
11/17	at Chicago																																				
11/24	San Francisco																																				
11/28	Miami																																				
12/05	at Detroit																																				
12/15	at Seattle																																				
12/23	New Orleans																																				
12/29	at Minnesota																																				
TBD	Chicago								_								_							_							_						
TOTAL		2	3	5	1	6	1.0	6.0	0	0	0	2	1	12	7	19	0	0	0.5 0		0	0	0	3	1	9	3	12	1	4		0.0		0	0		3
CAREE	R TOTALS	106	87	193	31	188	32.5	213.5	0	6	5	82	5	83	48	131	5	8	1.0 5	5.0	0	0	0	6	2	188	101	289	7	19	1.5	11.0	12	2	2	2 ;	30

						KEI	SEA	N NI)	ON									Τ.,	J. SLATO	N									PRE	STO	N SMI	ТН				
DATE	OPP.	S	A	TK	TFL	TFLY	SK	SKY	INT	FR	FF	PR	PD	S	Α	TK	TFL	TFLY	SK SKY	INT	FR	FF	PR	PD	S	Α	TK	TFL	TFLY	SK	SKY	INT	FR	FF	PR	PD
09/06	at Philadelphia	6	1	7	2	9	1.0	6.0	0	0	0	2	1	1	4	5	0	0	0.0 0.0	0	0	0	0	0	1	1	2	0	0	0.0	0.0	0	0	0	0	0
09/15	Indianapolis	3	0	3	0	0	0.0	0.0	0	0	0	0	0	0	1	1	0	0	0.0 0.0	0	0	0	0	0	1	0	1	0	0	0.0	0.0	0	0	0	0	0
09/22	at Tennessee	2	0	2	0	0	0.0	0.0	0	0	0	0	0	0	0	0	0	0	0.0 0.0	0	0	0	0	0	3	0	3	2	17	2.0	17.0	0	0	0	2	0
09/29	Minnesota																																			
10/06	at L.A. Rams																																			
10/13	Arizona																																			
10/20	Houston																																			
10/27	at Jacksonville																																			
11/03	Detroit																																			
11/17	at Chicago																																			
11/24	San Francisco																																			
11/28	Miami																																			
12/05	at Detroit																																			
12/15	at Seattle																																			
12/23	New Orleans																																			
12/29	at Minnesota																																			
TBD	Chicago																																			
TOTAL	.S	11	1	12	2	9	1.0	6.0	0	0	0	2	1	1	5	6	0	0	0.0 0.0	0	0	0	0	0	5	1	6	2	17	2.0	17.0	0	0	0	2	0
CAREE	R TOTALS	98	30	128	6	19	1.5	10.0	2	0	1	5	10	52	57	109	4	4	1.0 4.5	0	0	0	4	4	270	161	431	71	395	68.0	483.5	5	5	9	159	26

INDIVIDUAL GXG STATS: DEFENSIVE

						ER	IC S	ток	ES								CAR	RINO	GTON	VAL	.EN	TINE				П				LUK	AS V	AN N	IESS				
DATE	OPP.	S	A	TK	TFL	TFLY	SK	SKY	INT	FR	FF	PR	PD	S	A	TK	TFL	TFLY	SK	KY	INT	FR	FF	PR	PD	S	A	TK	TFL	TFLY	SK	SKY	INT	FR	FF	PR	PD
09/06	at Philadelphia	1	1	2	0	0	0.0	0.0	0	0	0	0	0	0	0	0	0	0	0.0	0.0	0	0	0	0	0	2	0	2	0	0	0.0	0.0	0	0	0	0	0
09/15	Indianapolis	0	1	1	0	0	0.0	0.0	0	0	0	0	0	0	2	2	0	0	0.0	0.0	0	0	0	0	1	1	0	1	1	3	0.0	0.0	0	0	0	0	0
09/22	at Tennessee	5	0	5	0	0	0.0	0.0	0	0	0	0	0					INA	CTIVE)	INJÜ	RY					1	0	1	1	4	1.0	4.0	0	1	0	1	0
09/29	Minnesota				_				_			_																	_		_		_				П
10/06	at L.A. Rams																																				
10/13	Arizona																																				П
10/20	Houston																																				
10/27	at Jacksonville																																				
11/03	Detroit																																				
11/17	at Chicago																																				
11/24	San Francisco																																				
11/28	Miami																																				
12/05	at Detroit																																				
12/15	at Seattle																																				
12/23	New Orleans																																				
12/29	at Minnesota																																				
TBD	Chicago																																				
TOTAL	S	6	2	8	0	0		0.0		0	0	0	0	0	2	2	0	0	0.0		0	0	0	0	1	4	0	4	2	7		4.0	0	1	0	1	0
CAREE	R TOTALS	74	20	94	1	0	0.0	0.0	1	0	0	0	14	32	12	44	0	0	0.0	0.0	0	1	0	0	10	28	8	36	10	47	5.0	35.0	0	1	0	11	1

	QUAY WALKER OPP. S A TK TEL TELY SK SKY INT FR FF F																	EVA	N WILLI	AMS									ER	IC WIL	SON						
DATE	OPP.	8	Α	TK	TFL	TFL	Y S	K S	KY	INT	FR	FF	PR	PD	S	A	TK	TFL	TFLY	SK SKY	INT	FR	FF	PR	PD	S	Α	TK	TFL	TFLY	SK SI	CY II	(T	FR	FF I	PR I	PD
09/06	at Philadelphia	7	4	11	1	2	0.	0 0	0.0	0	0	0	0	0	0	0	0	0	0	0.0 0.0	0	0	0	0	0	3	1	4	2	6	0.0 0.	.0 (0	0	0	0	0
09/15	Indianapolis	6	0	6	0	0	0.	0 0	0.0	0	0	0	0	0	2	0	2	0	0	0.0 0.0		0	0	0	1	1	0	1	0	0	0.0 0	.0	1	0	1	0	1
09/22	at Tennessee	3	3	6	0	0	0.	5 0	0.0	0	0	0	1	0	0	0	0	0	0	0.0 0.0	0	0	0	0	0	1	0	1	0	0	0.0 0	.0	0	0	0	0	0
09/29	Minnesota																																				
10/06	at L.A. Rams																																				
10/13	Arizona																																				
10/20	Houston																																				
10/27	at Jacksonville																																				
11/03	Detroit																																				
11/17	at Chicago																																				
11/24	San Francisco																																				
11/28	Miami																																				
12/05	at Detroit																																				
12/15	at Seattle																																				
12/23	New Orleans																																				
12/29	at Minnesota																																				
TBD	Chicago																																				
TOTAL	S	16	7	23	1	2	0.	5 (0.0	0	0	0	1	0	2	0	2	0	0	0.0 0.0	1	0	0	0	1	5	1	6	2	6	0.0 0	.0	1	0	1	0	1
CAREE	R TOTALS	148	112	260	13	30	4.	5 3	0.0	1	1	3	10	10	2	0	2	0	0	0.0 0.0	1	0	0	0	1	152	132	284	22	93	9.0 53	.5	5	2	2	21 .	10

							ONTI	E WY	ATT				
DATE	OPP.				L.,	TFL							
		8	A		TFL	Y	SK	SKY	INT	FR	FF	PR	PD
09/06	at Philadelphia	1	0	1	1	3	0.0	0.0	0	1	0	0	0
09/15	Indianapolis	2	0	2	2	7	1.0	6.0	0	0	0	2	0
09/22	at Tennessee	3	1	4	2	10	2.0	10. 0	0	0	0	3	0
09/29	Minnesota												
10/06	at L.A. Rams												
10/13	Arizona												
10/20	Houston												
10/27	at Jacksonville												
11/03	Detroit												
11/17	at Chicago												
11/24	San Francisco												
11/28	Miami												
12/05	at Detroit												
12/15	at Seattle												
12/23	New Orleans												
12/29	at Minnesota												
TBD	Chicago												
TOTAL	.S	6	1	7	5	20	3.0	16. 0	0	1	0	5	0
CAREE	R TOTALS	32	26	58	11	57	10.0	58. N	0	2	1	19	1

INDIVIDUAL GXG STATS: FIELD GOALS

			2024	REGULAR SE	ASON INDIVI	DUAL GAME	-BY-GAME ST	ATS			
FIELD	GOALS:					BRAYDEN	NARVESON				
DATE	OPP.	0-19	20-29	30-39	40-49	50÷	TOTAL	FGM	FGA	PCT	LG
09/06	at Philadelphia	0/0	2/2	1/1	0/1	0/0	3/4	3	4	75.0%	31
09/15	Indianapolis	0/0	0/0	1/1	2/3	0/0	3/4	3	4	75.0%	46
09/22	at Tennessee	0/0	2/2	0/0	1/1	0/0	3/3	3	3	100.0%	47
09/29	Minnesota										
10/06	at L.A. Rams										
10/13	Arizona										
10/20	Houston										
10/27	at Jacksonville										
11/03	Detroit										
11/17	at Chicago										
11/24	San Francisco										
11/28	Miami										
12/05	at Detroit										
12/15	at Seattle										
12/23	New Orleans										
12/29	at Minnesota										
TBD	Chicago										
TOTAL	S	0/0	4/4	2/2	3/5	0/0	9/11	9	11	81.8%	47

INDIVIDUAL GXG STATS: PUNTING

			-BY-GAME STATS	3					
PUNTI	NG:				DANIEL	WHELAN			
DATE	OPP.	NO.	YDS	AVG	TB	IN 20	LG	NET	BLK
09/06	at Philadelphia	2	74	37.0	0	1	41	37.0	0
09/15	Indianapolis	3	139	46.3	0	3	59	46.3	0
09/22	at Tennessee	5	244	48.8	2	0	63	36.0	0
09/29	Minnesota								
10/06	at L.A. Rams								
10/13	Arizona								
10/20	Houston								
10/27	at Jacksonville								
11/03	Detroit								
11/17	at Chicago								
11/24	San Francisco								
11/28	Miami								
12/05	at Detroit								
12/15	at Seattle								
12/23	New Orleans								
12/29	at Minnesota								
TBD	Chicago								
TOTAL	S	10	457	45.7	2	4	63	39.3	0

INDIVIDUAL GXG STATS: KICKOFF RETURNS

	2024 REGULAR SEASON INDIVIDUAL GAME-BY-GAME STATS										
KICKO	FF RETURNS:			KEISEAN	INIXON						
DATE	OPP.	NO.	YDS	AVG	LG	FC	TD				
09/06	at Philadelphia	1	24	24.0	24	0	0				
09/15	Indianapolis	0	0	0.0	0	0	0				
09/22	at Tennessee	0	0	0.0	0	0	0				
09/29	Minnesota										
10/06	at L.A. Rams										
10/13	Arizona										
10/20	Houston										
10/27	at Jacksonville										
11/03	Detroit										
11/17	at Chicago										
11/24	San Francisco										
11/28	Miami										
12/05	at Detroit										
12/15	at Seattle										
12/23	New Orleans										
12/29	at Minnesota										
TBD	Chicago										
TOTAL	S	1	24	24.0	24	0	0				

INDIVIDUAL GXG STATS: PUNT RETURNS

	2024 REGULAR SEASON INDIVIDUAL GAME-BY-GAME STATS									
PUNT	RETURNS:			JAYDE	I REED					
DATE	OPP.	NO.	YDS	AVG	LG	FC	TD			
09/06	at Philadelphia	0	0	0.0	0	2	0			
09/15	Indianapolis	1	0	0.0	0	1	0			
09/22	at Tennessee	2	15	7.5	12	2	0			
09/29	Minnesota									
10/06	at L.A. Rams									
10/13	Arizona									
10/20	Houston									
10/27	at Jacksonville									
11/03	Detroit									
11/17	at Chicago									
11/24	San Francisco									
11/28	Miami									
12/05	at Detroit									
12/15	at Seattle									
12/23	New Orleans									
12/29	at Minnesota									
TBD	Chicago									
TOTAL	S	3	15	5.0	12	5	0			

INDIVIDUAL SINGLE-GAME HIGHS

2024 REGULAR SEASON PACKERS				
Touchdowns	2	Jayden Reed	at Eagles	09/0
Passes Attempted	34	Jordan Love	at Eagles	09/0
Passes Completed	17	Jordan Love	at Eagles	09/0
Completion Percentage	85.7	Malik Willis	vs. Colts	09/1
Passing Yards	260	Jordan Love	at Eagles	09/0
Yards Per Attempt	10.6	Malik Willis	at Titans	09/2
Touchdown Passes	2	Jordan Love	at Eagles	09/0
Pass Receptions	4	Jayden Reed	at Titans	09/2
		Romeo Doubs	at Eagles	09/0
		Jayden Reed	at Eagles	09/0
Receiving Yards	138	Jayden Reed	at Eagles	09/0
Touchdown Receptions	1	Emanuel Wilson	at Titans	09/2
		Dontayvion Wicks	vs. Colts	09/1
		Jayden Reed	at Eagles	09/0
		Christian Watson	at Eagles	09/0
Rushing Yards	151	Josh Jacobs	vs. Colts	09/1
Rushing Attempts	32	Josh Jacobs	vs. Colts	09/1
Rushing Average	5.3	Josh Jacobs	at Eagles	09/0
Rushing Touchdowns	1	Malik Willis	at Titans	09/2
		Jayden Reed	at Eagles	09/0
Yards From Scrimmage	171	Jayden Reed	at Eagles	09/0
Combined Net Yards	171	Jayden Reed	at Eagles	09/0
Interceptions Made	1	Jaire Alexander	at Titans	09/2
		Xavier McKinney	at Titans	09/2
		Xavier McKinney	vs. Colts	09/1
		Evan Williams	vs. Colts	09/1
		Eric Wilson	vs. Colts	09/1
		Jaire Alexander	at Eagles	09/0
		Xavier McKinney	at Eagles	09/0
nterceptions Thrown	1	Jordan Love	at Eagles	09/0
NT Return Yards	35	Jaire Alexander	at Titans	09/2
Tackles	11	Javon Bullard	at Eagles	09/0
		Quay Walker	at Eagles	09/0
Sacks	2.0	Preston Smith	at Titans	09/2
		Devonte Wyatt	at Titans	09/2
Punts	5	Daniel Whelan	at Titans	09/2
Punts Inside the 20	3	Daniel Whelan	vs. Colts	09/1
Punting Average	48.8	Daniel Whelan	at Titans	09/2
Punt Returns	2	Jayden Reed	at Titans	09/2
Punt Return Yards	15	Jayden Reed	at Titans	09/2
Kickoff Returns	1	Keisean Nixon	at Eagles	09/0
Kickoff Return Yards	24	Keisean Nixon	at Eagles	09/0
Field Goals Attempted	4	Brayden Narveson	vs. Colts	09/1
		Brayden Narveson	at Eagles	09/0
Field Goals Made	3	Brayden Narveson	at Titans	09/2
		Brayden Narveson	vs. Colts	09/1
		Brayden Narveson	at Eagles	09/0
	N BAGUEBO I CHE			
2024 REGULAR SEASON GREEN BA			0.11	
Run From Scrimmage	34	Josh Jacobs	vs. Colts	09/1
Touchdown Run	33	Jayden Reed	at Eagles	09/0
Passing Long	70	Jordan Love	at Eagles	09/0
Touchdown Pass Long	70	Jordan Love	at Eagles	09/0
Pass Reception	70	Jayden Reed	at Eagles	09/0
Touchdown Reception	70	Jayden Reed	at Eagles	09/0
nterception Return	35	Jaire Alexander	at Titans	09/2
Longest INT Return for TD	35	Jaire Alexander	at Titans	09/2
Punt Return	12	Jayden Reed	at Titans	09/2
Kickoff Return	24	Keisean Nixon	at Eagles	09/0
Punt	63	Daniel Whelan	at Titans	09/2
Field Goal	47	Brayden Narveson	at Titans	09/2
Field Goal Attempt	47	Brayden Narveson	at Titans	09/2

SCORING DRIVES

			-	00	AH	ODIN	V LJ			
			PACKER	RS 2024	REGUL	AR SEASON SCO	RING DRI\	/ES		
			DRIVE				FIRST			
DATE	OPPONENT	ACQUIRED	START	PLAYS	YARDS	Q TIME	DOWNS	SCORING PLAY	GB	0PP
09/06	at Philadelphia	Interception	PHI 19	5	6	Q1 2:20	1	B. Narveson: 31-yard FG	3	0
		Fumble	PHI 13		8	Q1 4:05	1	B. Narveson: 23-yard FG	6	0
		Kickoff	GB 30	5	70	Q2 2:22	3	J. Reed: 33-yard run	12	7
		Kickoff	GB 30	3	70	02 0:23	1	J. Reed: 70-yard pass from J. Love	19	14
		Kickoff	GB 30	6	70	03 2:14	4	C. Watson: 2-yard pass from J. Love	26	24
		Interception	GB 13	10	79	Q4 5:01	3	B. Narveson: 26-yard FG	29	31
09/15	Indianapolis	Kickoff	GB 30	8	42	Q1 4:30	2	B. Narveson: 46-yard FG	3	0
		Punt	GB 18	11	82	Q1 6:21	5	D. Wicks: 14-yard pass from M.	10	0
		Downs	IND	7	23	Q3 3:55	1	Willis	13	0
		Missed FG	46	7	44	Q4 3:22	1	B. Narveson: 42-yard FG	16	3
			GB 40					B. Narveson: 34-yard FG		
09/22	at Tennessee	Kickoff	GB 30	6	70	Q1 2:35	3	M. Willis: 5-yard run	7	0
		Kickoff	GB 30	11	67	Q1 6:10	3	B. Narveson: 21-yard FG	10	7
		Punt	GB 25	12	67	Q2 6:02	3	B. Narveson: 26-yard FG	20	7
		Downs	TEN	5	36	Q3 3:13	2	E. Wilson: 30-yard pass from M.	27	7
		Punt	36	8	31	Q4 3:11	2	Willis	30	14
			GB 40			- 1		B. Narveson: 47-yard FG		
09/29										
10/06										
10/00							-	-		
10/13						-				
10/20										
10/27						-				
11/03										
11/17										
11/24										
11/28						-				
12/05						-				
12/15						-				
12/23						-				
12/29						-				
01/05						-				
	AVG			7.5	51.0	3:42	2.3			
	TOTALS			112	765	55:44	35			

DRIVE CHARTS - OPENING DRIVES

	2024 REGULAR SEASON																
PACKERS												OPPO	NENT				
	PAUNENS									OFFONENT							
	FIRST HALF						ND HAL	F	FIRST HALF					SECO	ND HAL	F	
DATE	OPPONENT	PLAYS	YDS	TIME	RESULT	PLAYS	YDS	TIME	RESULT	PLAYS	YDS	TIME	RESULT	PLAYS	YDS	TIME	RESULT
09/06	at Philadelphia	6	22	3:20	Punt	6	70	2:14	TD	3	-5	0:54	INT	2	70	0:51	TD
09/15	Indianapolis	8	42	4:30	FG	7	23	3:55	FG	3	3	0:51	Punt	6	16	2:40	Downs
09/22	at Tennessee	6	70	2:35	TD	5	36	3:13	TD	10	70	5:10	TD	6	22	3:22	Downs

DRIVE EFFICIENCY - GAME-BY-GAME

			0004	DE0111 4			414 D 4 O 14			D1/				
			2024	REGULA	R SEASUN	I GREEN B (Throug			S ENDED	ВҮ				
DATE	TEAMS	DRIVES	3/0UT	TD	FGA	FGM	PNT	DWN	TRN	SAF	CLK	POINTS	PTS/DRV	EFF
9/6	Green Bay	11	1	3	4	3	2	0	1	0	1	29	2.64	0.545
	at Philadelphia	11	4	4	2	2	2	0	3	0	0	34	3.09	0.545
9/15	Green Bay	10	2	1	4	3	3	0	1	0	1	16	1.60	0.400
	Indianapolis	10	1	1	2	1	3	1	3	0	0	10	1.00	0.200
9/22	Green Bay	10	3	2	3	3	5	0	0	0	0	23	2.30	0.500
	at Tennessee	11	3	2	0	0	4	1	3	0	1	14	1.27	0.182
9/29	Green Bay													
	Minnesota													
10/6	Green Bay													
	at L.A. Rams													
10/13	Green Bay													
	Arizona													
10/20	Green Bay													
	Houston													
10/27	Green Bay													
	at Jacksonville													
11/3	Green Bay													
	Detroit													
11/17	Green Bay													
	at Chicago													
11/24	Green Bay													
	San Francisco													
11/28	Green Bay													
	Miami													
12/5	Green Bay													
	at Detroit													
12/15	Green Bay													
	at Seattle													
12/23	Green Bay													
	New Orleans													
12/29	Green Bay													
	at Minnesota													
1/5	Green Bay													
	Chicago													
TOTALS	PACKERS	31	6	6	11	9	10	0	2	0	2	68	2.19	0.484
	OPPONENTS	32	8	7	4	3	9	2	9	0	1	58	1.81	0.313

YARDS GAINED BY DOWN

	.,							-	777	-															
						PAC				ULAR :	SEAS	ON Y	ARDS	GAIN	ED BY	DOW	N								
							PAC												OPPO						
			ST DO			ID DO			RD DO			H DO			ST DO			ID DO			RD DO			H DO	
Date	Opponent	Att	Yds			Yds			Yds			Yds			Yds				Avg	Att	Yds	Avg	Att	Yds	
09/06	at Philadelphia	27	219	8.1	19	74	3.9	11	119	10.8	1	2	2.0	32	128	4.0	27	219	8.1	14	56	4.0	1	7	7.0
09/15	Indianapolis	28	147	5.3	22	108	4.9	17	139	8.2	0	0	0.0	27	215	8.0	15	58	3.9	9	54	6.0	2	11	5.5
09/22	at Tennessee	25	170	6.8	20	105	5.3	14	121	8.6	0	0	0.0	26	159	6.1	17	61	3.6	9	17	1.9	1	0	0.0
09/29	Minnesota					-			-						-						-			-	
10/06	at L.A. Rams																								
10/13	Arizona																								
10/20	Houston																								
10/27	at Jacksonville					-			-												-			-	
11/03	Detroit																								
11/17	at Chicago					-			-						-						-			-	
11/24	San Francisco								-												-			-	
11/28	Miami																								
12/05	at Detroit																								
12/15	at Seattle					-			-												-			-	
12/23	New Orleans																								
12/29	at Minnesota								-												-				
01/05	Chicago																								
	TOTALS	80	536	6.7	61	287	4.7	42	379	9.0	1	2	2.0	85	502	5.9	59	338	5.7	32	127	4.0	4	18	4.5

THIRD-DOWN EFFICIENCY

			PACK	ERS 2024 R	EGULAR SE	ASON THIR	D-DOWN EF	FICIENCY				
						CKERS						
Date	Opponent	3rd & 1	3rd & 2	3rd & 3	3rd & 4	3rd & 5	3rd & 6	3rd & 7	3rd & 8	3rd & 9	3rd & 10+	Total
09/06	at Philadelphia	0/1	0/0	0/0	0/0	1/3	1/3	0/0	0/0	0/0	1/4	3 / 11
09/15	Indianapolis	2/2	1/1	1/1	1/1	4/4	0/1	0/1	0/0	1/1	0/5	10 / 17
09/22	at Tennessee	0/0	1/2	0/2	0/0	0/2	1/2	1/2	0/0	0/0	2/4	5 / 14
09/29	Minnesota											
10/06	at L.A. Rams											
10/13	Arizona											
10/20	Houston											
10/27	at Jacksonville											
11/03	Detroit											
11/17	at Chicago											
11/24	San Francisco											
11/28	Miami											
12/05	at Detroit											
12/15	at Seattle											
12/23	New Orleans											
12/29	at Minnesota											
01/05	Chicago											
	TOTALS	2/3	2/3	1/3	1/1	5/9	2/6	1/3	0/0	1/1	3 / 13	18 / 42
		66.7%	66.7%	33.3%	100.0%	55.6%	33.3%	33.3%	0.0%	100.0%	23.1%	42.9%
		3RD &	1-3:5/9=	55.6%	3RD &	4-6: 8 / 16 =	50.0%	3R	D & 7-10+:	5/17 = 29	.4%	

			OPPOI	IENT 2024 F	REGULAR S	EASON THIE	RD-DOWN E	FFICIENCY				
			01.10.	202		ONENT						
Date	Opponent	3rd & 1	3rd & 2	3rd & 3	3rd & 4	3rd & 5	3rd & 6	3rd & 7	3rd & 8	3rd & 9	3rd & 10+	Total
09/06	at Philadelphia	2/4	0/1	0/0	0/0	0/0	0/1	1/2	1/3	0/0	0/3	4 / 14
09/15	Indianapolis	1/2	0/0	0/0	0/0	0/0	0/0	0/1	0/2	0/0	1/4	2/9
09/22	at Tennessee	1/1	0/0	1/2	0/0	0/0	0/0	0/1	0/1	1/1	0/3	3/9
09/29	Minnesota											
10/06	at L.A. Rams											
10/13	Arizona											
10/20	Houston											
10/27	at Jacksonville											
11/03	Detroit											
11/17	at Chicago											
11/24	San Francisco											
11/28	Miami											
12/05	at Detroit											
12/15	at Seattle											
12/23	New Orleans											
12/29	at Minnesota											
01/05	Chicago											
	TOTALS	4/7	0/1	1/2	0/0	0/0	0/1	1/4	1/6	1/1	1/10	9 / 32
		57.1%	0.0%	50.0%	0.0%	0.0%	0.0%	25.0%	16.7%	100.0%	10.0%	28.1%
	3RD & 1-3: 5 / 10 = 50.0%					4-6: 0 / 1 =	: 0.0%	3R	0%			

FOURTH-DOWN EFFICIENCY

	2024 REGULAR SEASON FOURTH-DOWN EFFICIENCY												
				PACE			50			OPPO	NENT		
Date	Opponent	4th & 1	4th & 2	4th & 3	4th & 4	4th & 5+	Total	4th & 1	4th & 2	4th & 3	4th & 4	4th & 5+	Total
09/06	at Philadelphia	0/0	1/1	0/0	0/0	0/0	1/1	0/0	0/0	1/1	0/0	0/0	1/1
09/15	Indianapolis	0/0	0/0	0/0	0/0	0/0	0/0	0/0	0/0	0/0	0/1	1/1	1/2
09/22	at Tennessee	0/0	0/0	0/0	0/0	0/0	0/0	0/0	0/1	0/0	0/0	0/0	0/1
09/29	Minnesota												
10/06	at L.A. Rams												
10/13	Arizona												
10/20	Houston												
10/27	at Jacksonville												
11/03	Detroit												
11/17	at Chicago												
11/24	San Francisco												
11/28	Miami												
12/05	at Detroit												
12/15	at Seattle						-						
12/23	New Orleans												
12/29	at Minnesota												
01/05	Chicago												
	TOTALS	0/0	1/1	0/0	0/0	0/0	1/1	0/0	0/1	1/1	0/1	1/1	2/4
		0.0%	100.0%	0.0%	0.0%	0.0%	100.0%	0.0%	0.0%	100.0%	0.0%	100.0%	50.0%

INSIDE THE 20

DATE	OPPONENT	OFFENSE	DEFENSE
09/06	at Philadelphia	FG - 31 yards FG - 23 yards TD - Pass FG - 26 yards	TD - Pass TD - Run FG - 38 yards TD - Run Interception FG - 21 yards
09/15	Indianapolis	TD - Pass Fumble FG - 34 yards	FG - 34 yards TD - Pass
09/22	at Tennessee	TD - Run FG - 21 yards FG - 26 yards	TD - Pass TD - Pass
09/29	Minnesota		
10/06	at L.A. Rams		
10/13	Arizona		
10/20	Houston		-
10/27	at Jacksonville	-	
11/03	Detroit	-	
11/17	at Chicago		
11/24	San Francisco		
11/28	Miami	-	
12/05	at Detroit	-	
12/15	at Seattle		
12/23	New Orleans	-	-
12/29	at Minnesota		
01/05	Chicago		

	OFFENSE	DEFENSE
Inside the 20	10	10
Scores	9	9
Touchdowns	3	6
Field Goals	6	3
Total Points in 20	39	51
Fumbles	1	0
Interceptions	0	1
Missed Field Goals	0	0
Lost on Downs	0	0
End of Half/Game	0	0
TDs Outside	3	1
Red-Zone Percentage	30.0	60.0

GOAL-TO-GO SITUATIONS

DATE	OPPONENT	OFFENSE	DEFENSE				
09/06	at Philadelphia	Field Goal - 23 yards TD - Pass	Field Goal - 21 yards				
09/15	Indianapolis	Fumble	TD - Pass				
09/22	at Tennessee	see TD - Run TD - Pass Field Goal - 21 yards					
09/29	Minnesota						
10/06	at L.A. Rams						
10/13	Arizona						
10/20	Houston						
10/27	at Jacksonville						
11/03	Detroit						
11/17	at Chicago						
11/24	San Francisco						
11/28	Miami						
12/05	at Detroit						
12/15	at Seattle						
12/23	New Orleans						
12/29	at Minnesota						
01/05	Chicago						

	OFFENSE	DEFENSE
Goal-To-Go Situations	5	3
Scores	4	3
Touchdowns	2	2
Field Goals	2	1
Total Points	20	17
Fumbles	1	0
Interceptions	0	0
Missed Field Goals	0	0
Missed Field Goals (G2G)	0	0
Lost on Downs	0	0
End of Half/Game	0	0
Goal-to-Go Percentage	40.0	66.7

BIG PLAYS OF 20+ YARDS

DATE	OPPONENT	QTR	PACKERS PLAYER	RUN	PASS	DOWN	RESULT	QTR	OPP. PLAYER	RUN	PASS	DOWN	RESULT
9/06	at Philadelphia	2	Jayden Reed run	33t		1-10-PHI 33	TD	2	Jalen Hurts -> A.J. Brown		20	3-8-PHI 32	TD
		2	Jordan Love -> Jayden Reed		70t	3-10-GB 30	TD	2	Jalen Hurts -> DeVonta Smith		25	2-9-GB 47	TD
		3	Jordan Love -> Tucker Kraft		29	1-10-PHI 45	TD	2	Jalen Hurts -> Dallas Goedert		21	3-7-PHI 39	FG
		3	Josh Jacobs run	22		1-10-PHI 47	Miss FG	3	Jalen Hurts -> A.J. Brown		67t	2-7-PHI 33	TD
		4	Josh Jacobs run	32		1-10-GB 13	FG	3	Saquon Barkley run	34		1-10-PHI 33	INT
		4	Jordan Love -> Jayden Reed		26	3-5-50	FG						
		4	Jordan Love -> Jayden Reed		33	1-10-GB 16	Game						
9/15	Indianapolis	1	Josh Jacobs run	34		1-20-GB 35	FG	3	Anthony Richardson -> Mo Alie-Cox		22	1-10-GB 43	FG
		1	Jayden Reed run	22		1-10-GB 18	TD	3	Jonathan Taylor run	29		1-10-IND 34	Miss F0
		4	Malik Willis -> Romeo Doubs		39	3-5-GB 45	FG	4	Anthony Richardson -> Adonai Mitchell		30	1-10-IND 30	INT
								4	Anthony Richardson run	21		3-10-IND 20	INT
09/22	at Tennessee	1	Malik Willis -> Jayden Reed		30	1-10-GB 30	TD	1	Will Levis -> Josh Whyle		23	1-10-TEN 30	
		- 1	Malik Willis -> Christian Watson		30	3-6-TEN 36	TD	1	Will Levis -> Tyler Boyd		20	3-9-GB 35	TD
		- 1	Malik Willis run	20		3-2-GB 38	FG	3	Will Levis -> Tyjae Spears		29	1-10-TEN 32	
		1	Malik Willis run	29		1-10-TEN 31	FG	3	Will Levis -> DeAndre Hopkins		20	1-10-TEN 30	FUM
		2	Malik Willis -> Tucker Kraft		21	1-10-GB 18	Punt						
		2	Malik Willis -> Christian Watson		37	3-18-50	FG						
		3	Malik Willis -> Emanuel Wilson		30t	2-15-TEN 30	TD						
09/29													
10/06													
10/13													
10/20													
10/27													
11/03													
11/17													
11/24													
11/28													
12/05													
12/15													
12/23													
2/29									-	-			
1/05			-			-			-				

BIG PLAYS: RUSH 10+, RECEPTIONS 20+, RETURNS 30+

			RUSHES				RECEPTIONS				RETURNS				
DATE	OPPONENT	GAIN	PLAYER	QTR	RESULT	GAIN	PLAYER	QTR	RESULT	GAIN	PLAYER	QTR	RESUL1		
09/06	at Philadelphia	14	Emanuel Wilson	2'	TD	70t	Jayden Reed	2	TD						
		18	Emanuel Wilson	2'	TD	29	Tucker Kraft	3	TD						
		33t	Jayden Reed	2'	TD	26	Jayden Reed	4	FG						
		22	Josh Jacobs	3	Miss FG	33	Jayden Reed	4	Game						
		32	Josh Jacobs	4	FG										
09/15	Indianapolis	12	Josh Jacobs	1'	FG	39	Romeo Doubs	4	FG						
		34	Josh Jacobs	1"	FG										
		22	Jayden Reed	1"	TD										
		16	Bo Melton	1"	TD										
		12	Malik Willis	1"	TD										
		15	Jayden Reed	1'	Fumble										
		19	Malik Willis	2'	Fumble										
		16	Josh Jacobs	2	Punt										
		12	Josh Jacobs	4	Miss FG										
09/22	at Tennessee	20	Malik Willis	1'	FG	30	Jayden Reed	1'	TD	35t	Jaire Alexander (INT)	1	INT		
		29	Malik Willis	1'	FG	30	Christian Watson	1'	TD						
		10	Emanuel Wilson	2	Punt	21	Tucker Kraft	2	Punt						
		15	Jayden Reed	2	FG	37	Christian Watson	2	FG						
		10	Josh Jacobs	4	FG	30t	Emanuel Wilson	3	TD						
09/29	Minnesota														
10/06	at L.A. Rams														
10/13	Arizona														
10/20	Houston														
10/27	at Jacksonville														
11/03	Detroit														
11/17	at Chicago														
11/24	San Francisco														
11/28	Miami														
12/05	at Detroit														
12/15	at Seattle														
12/23	New Orleans														
12/29	at Minnesota														
TBD	Chicago		_				_				_				

⁻ result within the same drive

BIG-YARDAGE GAMES

		OOO A DECUL AD OF A CON DIG VADDA	05.04450				
		2024 REGULAR SEASON BIG-YARDA					
		100-YARD PASS RECEIVER					
DATE	OPPONENT	PLAYER	REC.	YDS.	AVG.	LG	TD
9/6	at Philadelphia	Jayden Reed	4	138	34.5	70t	1
		100-YARD RUSHERS					
DATE	OPPONENT	PLAYER	ATT.	YDS.	AVG.	LG	TD
9/15	vs. Indianapolis	Josh Jacobs	32	151	4.7	34	0
	·						
		2024 OPPONENTS BIG-YARDAGE	GAMES				
		100-YARD PASS RECEIVER	S				
DATE	OPPONENT	PLAYER	REC.	YDS.	AVG.	LG	TD
9/6	at Philadelphia	A.J. Brown	5	119	23.8	67t	1
	·						
		100-YARD RUSHERS					
DATE	OPPONENT	PLAYER	ATT.	YDS.	AVG.	LG	TD
9/6	at Philadelphia	Saguon Barkley	24	109	4.5	34	2
9/15	vs. Indianapolis	Jonathan Taylor	12	103	8.6	29	0

COMPLETIONS BY DISTANCE

				2024 RE	GULAR SE	ASON			
DATE	OPPONENT	QUARTERBACK	LOSS	0-9	10-19	20-29	30-39	40-49	50+
09/06	at Philadelphia	Love		9 (1)	4	2	1		1 (1)
09/15	Indianapolis	Willis	1	7	3 (1)		1		
09/22	at Tennessee	Willis		7	1	1	4 (1)		
09/29	Minnesota								
10/06	at L.A. Rams								
10/13	Arizona								
10/20	Houston								
10/27	at Jacksonville								
11/03	Detroit								
11/17	at Chicago								
11/24	San Francisco								
11/28	Miami								
12/05	at Detroit								
12/15	at Seattle								
12/23	New Orleans								
12/29	at Minnesota								
01/05	Chicago								
DI	LAYER TOTALS	Love		9 (1)	4	2	1		1 (1)
	LATER TOTALS	Willis	1	14	4 (1)	1	5 (1)		
		TEAM TOTALS	1	23 (1)	8 (1)	3	6 (1)		1 (1)

WEEKLY INDIVIDUAL STATISTICAL LEADERS

		SCORING		PASSING	YARDS	CARRIES	S	BUSHING YAR	RDS	RECEPTION	s	RECEIVING YARDS	TACKLES	SOLO TACKLES	SACKS
DATE	OPPONENT	PLAYER		PLAYER								PLAYER NO.			PLAYER N
09/06	at Eagles	J. Reed	12	J. Love	260							J. Reed 138	J. Bullard 11 Q. Walker	J. Bullard 7 Q. Walker	K. Nixon 1 R. Gary
09/15	Colts	B. Narveson	10	M. Willis	122	J. Jacobs	32	J. Jacobs 1		D. Wicks 3 R. Doubs	3	R. Doubs 62	Q. Walker 6	Q. Walker 6	D. Wyatt 1
09/22	at Titans	B. Narveson	12	M. Willis	202	J. Jacobs	14	M. Willis	73	J. Reed 4	1	C. Watson 67	I. McDuffie 9	I. McDuffie 6	D. Wyatt 2 P. Smith
09/29	Vikings										7	-			
10/06	at Rams														
10/13	Cardinals										7	-			
10/20	Texans									-					
10/27	at Jaguars										1				
11/03	Lions										T				
11/17	at Bears										7				
11/24	49ers										T				
11/28	Dolphins										7				
12/05	at Lions										1				
12/15	at Seahawks										7	-			
12/23	Saints											-			
12/29	at Vikings			-		-		-		-		-			-
01/05	Bears									-					
MOST TI (INCLUD	MES LED ING TIES)	B. NARVESON	2	M. WILLIS	2	J. JACOBS	3	J. JACOBS		R. DOUBS 2 J. REED		J. REED 1 R. DOUBS C. WATSON	Q. WALKER 2	Q. WALKER 2	D. WYATT

					OPPONEN	TS				
		SCORING	PASSING YARDS	CARRIES	RUSHING YARDS	RECEPTIONS	RECEIVING YARDS	TACKLES	SOLO TACKLES	SACKS
DATE	OPPONENT	PLAYER NO.	PLAYER NO.	PLAYER NO.	PLAYER NO.	PLAYER NO.	PLAYER NO.	PLAYER NO.	PLAYER NO.	PLAYER NO.
09/06	at Eagles	S. Barkley 18	J. Hurts 278	S. Barkley 24	S. Barkley 109	D. Smith 7	A. Brown 119	Z. Baun 15	Z. Baun 11	Z. Baun 2.0
09/15	Colts	A. Pierce 6	A. Richardson 204	J. Taylor 12	J. Taylor 103	A. Pierce 5	A. Pierce 56	N. Cross 15	N. Cross 10	-
09/22	at Titans	D. Hopkins 6 N. Vannett	W. Levis 260	T. Pollard 6	T. Pollard 14	D. Hopkins 6	D. Hopkins 73	E. Jones IV 13	E. Jones IV 10	K. Murray Jr. 2.0
09/29	Vikings		-	-		-	-			-
10/06	at Rams		-	-		-				
10/13	Cardinals		-	-			-			-
10/20	Texans		-	-						
10/27	at Jaguars		-	-						-
11/03	Lions		-	-						
11/17	at Bears		-	-						-
11/24	49ers		-	-						
11/28	Dolphins		-	-			-			-
12/05	at Lions		-	-						
12/15	at Seahawks		-	-						-
12/23	Saints		-	-	-	-	-			-
12/29	at Vikings		-	-	-	-	-		-	-
01/05	Bears		-	-						

TURNOVER CHART

	2024 REGULAR SEASON - DEFENSIVE TAKE	AWAYS			
DATE OPPONENT	TAKEAWAY	QTR.	SCORE	YD-LINE	RESULT
09/06 at Philadelphia	X. McKinney INT (J. Hurts)	1	0-0	PHI-36	FG
	D. Wyatt FR (J. Hurts fumble)	1	_3-0	PHI-13	FG
	J. Aléxander NT (J. Hurts)	4	26-31	GB-(-4)	FG
09/15 Indianapolis	X. McKinney INT (A. Richardson)	1	10-0	GB-13	Fumble
	E. Wilson IŃT (A. Richardson) E. Williams INT (A. Richardson)	4	16-3 16-10	GB-25 GB-7	Missed FG EOG
00/00 -+ T		4			
09/22 at Tennessee	J. Alexander INT (W. Levis) L. Van Ness FR (K. Enagbare FF)	3	17-7 27-14	TEN-35 GB-47	TD Punt
	X. McKinney INT (W. Levis)	4	30-14	GB-18	Punt
09/29					
10/06	-				
10/13					
10/20					
10/27					
11/03					
11/17					
11/24					
11/28					
12/05					
12/15					
12/23					
12/29					
01/05					

		2024 REGULAR SEASON - OFFENSIVE GIVEAWAYS				
DATE	OPPONENT	TAKEAWAY	QTR.	SCORE	YD-LINE	RESULT
09/06	at Philadelphia	J. Love INT (R. Blankenship)	3	26-24	GB-25	TD
09/15	Indianapolis	J. Jacobs fumble (Z. Franklin FF; L. Latu FR: touchback)	2	10-0	IND-(-3)	Punt
09/22	at Tennessee	None				
09/29		-				
10/06						
10/13						
10/20						
10/27						
11/03						
11/17						
11/24						
11/28						
12/05						
12/15						
12/23						
12/29		-				
01/05						

	2024 REGULAR SEAS	SON - TURNOVERS
Offense:	2 Giveaways 7 Points (1 TD, 0 FG)	Ratio
Defense:	9 Takeaways 16 Points (1 TD, 3 FG)	+7 (9 takes, 2 gives)
Special Teams:	0 Giveaways 0 Points (0 TD, 0 FG)	Points Off Turnovers Ratio
	0 Takeaways 0 Points (0 TD, 0 FG)	+9 (16 scored, 7 allowed)

TAKEAWAY/GIVEAWAY CHART

		GB +/-	GB	POINTS OFF	GB	POINTS OFF	POINTS OFF
DATE	OPPONENT	RATIO	TAKES	TAKES	GIVES	GIVES	TO RATIO
09/06	at Philadelphia	+2	3 (1 FUM, 2 INT)	9	1 (0 FUM, 1 INT)	7	+2
09/15	Indianapolis	+2	3 (0 FUM, 3 INT)	0	1 (1 FUM, 0 INT)	0	0
09/22	at Tennessee	+3	3 (1 FUM, 2 INT)	7	0 (0 FUM, 0 INT)	0	+7
09/29							
10/06							
10/13							
10/20							
10/27							
11/03							
11/17							
11/24							
11/28							
12/05							
12/15							
12/23							
12/29							
TBD							
	TOTALS	+7	9 (2 FUM, 7 INT)	16	2 (1 FUM, 1 INT)	7	+9

TEAM HIGHS AND LOWS

		2024 REGL	ILAR SEASON GREEN BAY PACKERS OFFENSIVE HIGH (THROUGH WEEK 3)	IS AND LOWS		
HIGH	DATE	OPPONENT	CATEGORY	OPPONENT	DATE	LOW
30	9/22	at Tennessee	Points	vs. Indianapolis	9/15	16
17	9/22	at Tennessee	Points in a Quarter	vs. Indianapolis	9/15	0
20	9/22	at Tennessee	Points in a Half	vs. Indianapolis	9/15	6
3	9/6	at Philadelphia	Total Touchdowns	vs. Indianapolis	9/15	1 1
67	9/15	vs. Indianapolis	Total Plays	at Philadelphia	9/6	58
414	9/6	at Philadelphia	Total Net Yards	at Tennessee	9/22	378
19	9/6	at Philadelphia	Total First Downs	at Tennessee	9/22	16
13	9/15	vs. Indianapolis	First Downs Rushing	at Philadelphia	9/6	7
9	9/6	at Philadelphia	First Downs Passing	vs. Indianapolis	9/15	6
				at Tennessee	9/22	
3	9/6	at Philadelphia	First-Down Penalties	vs. Indianapolis	9/15	0
58.8%	9/15	vs. Indianapolis	Third-Down Efficiency	at Philadelphia	9/6	27.3%
7.1	9/6	at Philadelphia	Average Yards Per Play	vs. Indianapolis	9/15	5.7
261	9/15	vs. Indianapolis	Total Net Yards Rushing	at Philadelphia	9/6	163
53	9/15	vs. Indianapolis	Rushing Attempts	at Philadelphia	9/6	21
7.8	9/6	at Philadelphia	Rushing Average Yards	vs. Indianapolis	9/15	4.9
1	9/6	at Philadelphia	Rushina Touchdowns	vs. Indianapolis	9/15	0
251	9/6	at Philadelphia	Total Net Yards Passing	vs. Indianapolis	9/15	122
35	9/6	at Philadelphia	Passing Attempts	vs. Indianapolis	9/15	14
17	9/6	at Philadelphia	Passing Completions	vs. Indianapolis	9/15	12
2	9/6	at Philadelphia	Passing Touchdowns	vs. Indianapolis	9/15	1
	1 -, -			at Tennessee	9/22	
8.7	9/15	vs. Indianapolis	Passing Yards Average	at Philadelphia	9/6	6.8
1	9/6	at Philadelphia	Passes Thrown for Interception	vs. Indianapolis	9/15	0
•	1 -, -			at Tennessee	9/22	-
3	9/22	at Tennessee	Times Sacked	vs. Indianapolis	9/15	0
3	9/22	at Tennessee	OB Sacks	vs. Indianapolis	9/15	Ŏ
12	9/22	at Tennessee	Sack Yards Lost	vs. Indianapolis	9/15	Ö
5	9/22	at Tennessee	Total Punts	at Philadelphia	9/6	2
244	9/22	at Tennessee	Total Punt Yards	at Philadelphia	9/6	74
48.8	9/22	at Tennessee	Punt Gross Average Yards	at Philadelphia	9/6	37
46.3	9/15	vs. Indianapolis	Punt Net Average Yards	at Tennessee	9/22	36
2	9/22	at Tennessee	Punt Returns	at Philadelphia	9/6	0
15	9/22	at Tennessee	Punt Return Yards	at Philadelphia	9/6	ŏ
	0,22	ut romioooo	Tunt Hotain Turuo	vs. Indianapolis	9/15	-
7.5	9/22	at Tennessee	Punt Return Yards Average	at Philadelphia	9/6	0.0
	0,22	at ronnocco	Tam Hotain Tarao Morago	vs. Indianapolis	9/15	0.0
1	9/6	at Philadelphia	Kickoff Returns	vs. Indianapolis	9/15	0
	0,0	at i illiadorpina	Monon Hotamo	at Tennessee	9/22	"
24	9/6	at Philadelphia	Kickoff Return Yards	vs. Indianapolis	9/15	0
2.7	3,0	at i illiadolpilla	Motor Hotarii Turus	at Tennessee	9/22	
10	9/6	at Philadelphia	Total Penalties	vs. Indianapolis	9/15	6
75	9/22	at Tennessee	Penalty Yards	vs. Indianapolis	9/15	50
2	9/15	vs. Indianapolis	Total Fumbles	at Tennessee	9/22	0
1	9/15	vs. Indianapolis	Fumbles Lost	at Philadelphia	9/6	l ő
	3,10	vo. mulanapono	i unibios Lost	at Tennessee	9/22	"
40:11	9/15	vs. Indianapolis	Time of Possession	at Philadelphia	9/6	27:13
1	9/6	at Philadelphia	Turnovers	at Tennessee	9/22	0
77.827	9/15	vs. Indianapolis	Attendance	at Philadelphia	9/6	47.236
11,021	1 3/13	vo. mulanapono	Attenuance	at i illiaucipilla	1 3/0	1 41,230

TEAM HIGHS AND LOWS

		2024 BE	GULAR SEASON GREEN BAY PACKERS DEFENSIVE HIGHS	AND LOWS		
			(THROUGH WEEK 3)			
HIGH	DATE	OPPONENT	CATEGORY	OPPONENT	DATE	LOW
34 17	9/6	at Philadelphia	Points	vs. Indianapolis	9/15	10
17	9/6	at Philadelphia	Points in a Quarter	at Philadelphia	9/6	0
				vs. Indianapolis	9/15	
				at Tennessee	9/22	
17	9/6	at Philadelphia	Points in a Half	vs. Indianapolis	9/15	0
4	9/6	at Philadelphia	Total Touchdowns	vs. Indianapolis	9/15	1
74	9/6	at Philadelphia	Total Plays	vs. Indianapolis	9/15	53
				at Tennessee	9/22	
410	9/6	at Philadelphia	Total Net Yards	at Tennessee	9/22	237
25	9/6	at Philadelphia	Total First Downs	at Tennessee	9/22	18
8	9/6	at Philadelphia	First Downs Rushing	at Tennessee	9/22	3
14	9/6	at Philadelphia	First Downs Passing	vs. Indianapolis	9/15	10
3	9/6	at Philadelphia	First-Down Penalties	vs. Indianapolis	9/15	1 1
				at Tennessee	9/22	
33.3%	9/22	at Tennessee	Third-Down Efficiency	vs. Indianapolis	9/15	22.2%
6.4	9/15	vs. Indianapolis	Average Yards Per Play	at Tennessee	9/22	4.5
144	9/6	at Philadelphia	Total Net Yards Rushing	at Tennessee	9/22	33
38	9/6	at Philadelphia	Rushing Attempts	at Tennessee	9/22	11
7.8	9/15	vs. Indianapolis	Rushing Average Yards	at Tennessee	9/22	3
2	9/6	at Philadelphia	Rushing Touchdowns	vs. Indianapolis	9/15	0
- 1	1 -, -			at Tennessee	9/22	1
266	9/6	at Philadelphia	Total Net Yards Passing	vs. Indianapolis	9/15	198
34	9/6	at Philadelphia	Passing Attempts	at Philadelphia	9/6	34
٥.	0,0	at i illiadolpilla	r dooring recompto	vs. Indianapolis	9/15	1
				at Tennessee	9/22	
26	9/22	at Tennessee	Passing Completions	vs. Indianapolis	9/15	17
2	9/6	at Philadelphia	Passing Touchdowns	vs. Indianapolis	9/15	1
7.4	9/6	at Philadelphia	Passing Yards Average	at Tennessee	9/22	4.9
3	9/15	vs. Indianapolis	Passes Thrown for Interception	at Philadelphia	9/6	2
J	3/13	vs. mulanapons	i asses illiowii ioi illiciteptioli	at Tennessee	9/22	-
8	9/22	at Tennessee	Times Sacked	vs. Indianapolis	9/15	1
8	9/22	at Tennessee	OB Sacks	vs. Indianapolis	9/15	1
56	9/22	at Tennessee	Sack Yards Lost	vs. Indianapolis	9/15	6
4	9/22	at Tennessee	Total Punts	at Philadelphia	9/6	2
187	9/22	at Tennessee	Total Punt Yards	at Philadelphia	9/6	101
53.7	9/15	vs. Indianapolis	Punt Gross Average Yards	at Tennessee	9/22	46.8
50.5	9/6	at Philadelphia	Punt Net Average Yards	at Tennessee	9/22	43
20.5	9/6	at Philadelphia at Tennessee	Punt Net Average Yards Punt Returns	at Philadelphia	9/22	0
2	9/22	at rennessee	ruiii neturiis	vs. Indianapolis	9/6	0
24	9/22	at Tennessee	Punt Return Yards	at Philadelphia	9/15	0
24	9/22	at rennessee	Pulli neturii Tarus		9/15	"
12.0	9/22	-4 T	Don't Datum Vanda Assess	vs. Indianapolis	9/15	0.0
12.0	9/22	at Tennessee	Punt Return Yards Average	at Philadelphia	9/6	0.0
3	0.000	-4 T	William Datama	vs. Indianapolis	9/15	0
	9/22	at Tennessee	Kickoff Returns	vs. Indianapolis		
84	9/22	at Tennessee	Kickoff Return Yards	vs. Indianapolis	9/15	0
7	9/6	at Philadelphia	Total Penalties	at Tennessee	9/22	2
57	9/6	at Philadelphia	Penalty Yards	at Tennessee	9/22	15
3	9/15	vs. Indianapolis	Total Fumbles	at Tennessee	9/22	1
1	9/6	at Philadelphia	Fumbles Lost	vs. Indianapolis	9/15	0
32:47	9/6	at Philadelphia	Time_of Possession	vs. Indianapolis	9/15	19:49
3	9/6	at Philadelphia	Turnovers	at Philadelphia	9/6	3
				vs. Indianapolis	9/15	
				at Tennessee	9/22	
77.827	9/15	vs. Indianapolis	Attendance	at Philadelphia	9/6	47.236

INDIVIDUAL SINGLE-GAME HIGHS

	S INDIVIDUAL SINGLE-GAI		00/00		Common Bookley	at Franks	00.00
							09/06
34	Jordan Love	at Eagles	09/06	34			09/2
							09/1
17	Jordan Love	at Fanles	09/06	26			09/2
							09/2
							09/0
							09/0
							09/2
_	oordan 2010	at Lagioo	00/00	-			09/0
4	Javden Reed	at Titans	09/22	7			09/0
		at Eagles	09/06				
138	Jayden Reed	at Eagles	09/06	119	A.J. Brown	at Eagles	09/0
1	Emanuel Wilson	at Titans	09/22	1	DeAndre Hopkins	at Titans	09/2
	Dontayvion Wicks	vs. Colts	09/15		Nick Vannett	at Titans	09/2
	Jayden Reed	at Eagles	09/06		Alec Pierce	vs. Colts	09/1
	Christian Watson	at Eagles	09/06		Saquon Barkley	at Eagles	09/0
					A.J. Brown	at Eagles	09/0
151	Josh Jacobs	vs. Colts	09/15	109	Saquon Barkley	at Eagles	09/0
32	Josh Jacobs	vs. Colts	09/15	24	Saquon Barkley	at Eagles	09/0
5.3	Josh Jacobs	at Eagles	09/06	8.6	Jonathan Taylor	vs. Colts	09/1
1	Malik Willis	at Titans	09/22	2	Saquon Barkley	at Eagles	09/0
	Jayden Reed	at Eagles	09/06				
171	Jayden Reed	at Eagles	09/06	135	Jonathan Taylor	vs. Colts	09/1
171	Jayden Reed	at Eagles	09/06	135	Jonathan Taylor	vs. Colts	09/1
1	Jaire Alexander	at Titans	09/22	1	Reed Blankenship	at Eagles	09/0
	Xavier McKinney	at Titans	09/22				
	Xavier McKinney	vs. Colts	09/15				
	Evan Williams	vs. Colts	09/15				
	Eric Wilson	vs. Colts	09/15				
	Jaire Alexander	at Eagles	09/06				
		at Eagles					
							09/1
							09/0
11				15			09/1
							09/0
2.0				2.0			09/2
							09/0
				4			09/2
							09/1
							09/1
							09/2
							09/2
							09/2
							09/2
4				2			09/1
							09/0
3				2	Jake Elliott	at Eagles	09/0
	Brayden Narveson	at Eagles	09/06				
DEEN	AV DACKEDO I ONOCOT DI	AVC					
			00/15	24	Conven Barklay	at Familia	00.10
							09/0
							09/0
				67		at Eagles	09/0
70	Jayden Reed	at Eagles	09/06	67	A.J. Brown	at Eagles	09/0
70	Jayden Reed	at Eagles	09/06 09/22	67	A.J. Brown	at Eagles	09/0
70				1	Reed Blankenship	at Eagles	09/0
35	Jaire Alexander	at Titans					
35 35	Jaire Alexander Jaire Alexander	at Titans	09/22	10	Iha Ouan Jaalaan		
35 35 12	Jaire Alexander Jaire Alexander Jayden Reed	at Titans at Titans	09/22 09/22	13	Jha'Quan Jackson	at Titans	09/2
35 35 12 24	Jaire Alexander Jaire Alexander Jayden Reed Keisean Nixon	at Titans at Titans at Eagles	09/22 09/22 09/06	33	Jha'Quan Jackson	at Titans at Titans	09/2
35 35 12	Jaire Alexander Jaire Alexander Jayden Reed	at Titans at Titans	09/22 09/22			at Titans	09/2: 09/2: 09/1: 09/0:
	2 34 17 85.7 185.7 260 10.6 2 4 4 138 1 1 171 171 1 1 1 1 1 1 1 1 1 1 1 1 1	2 Jayden Reed 34 Jordan Love 17 Jordan Love 85.7 Malik Willis 260 Jordan Love 185.7 Malik Willis 2 Jordan Love 4 Jayden Reed Romeo Doubs Jayden Reed 138 Jayden Reed 138 Jayden Reed Christian Watson 151 Josh Jacobs 32 Josh Jacobs 32 Josh Jacobs 14 Milk Willis Jayden Reed Christian Watson 151 Josh Jacobs 151 Josh Jacobs 161 Josh Jacobs 171 Jayden Reed 18 Jaire Alexander Xavier McKinney Evan Williams Eric Wilson Jaire Alexander Xavier McKinney 19 Jordan Love 35 Jaire Alexander 35 Jaire Alexander 36 Jaire Alexander 37 Javen Bullard Quay Walker 20 Preston Smith Devonte Wyatt 50 Daniel Whelan 31 Daniel Whelan 32 Jayden Reed 33 Jayden Reed 34 Keisean Nixon 35 Brayden Narveson 36 Brayden Narveson 37 Brayden Narveson 38 Brayden Narveson 38 Brayden Narveson 39 Brayden Narveson 30 Jayden Reed 31 Josh Jacobs 31 Josh Jacobs 31 Jayden Reed	2	2	2	2	2

TEAM RECORD WHEN...

PACKERS REGULAR SEASON RECORD WHEN								
	2024 SEASON	FROM 1992		2024 Season	FROM 1992			
CATEGORY	W-L-T	W-I -T	CATEGORY	W-L-T	FRUM 1992 W-I-T			
PACKERS AT HOME	1-0	194-62-2	ON SUNDAY NIGHT	0-0	36-18			
PACKERS ON THE BOAD	1-1	131-129	ON THURSDAY NIGHT	0-0	14-12			
PACKERS ON GRASS	1-1	266-114-2	ON MONDAY NIGHT	0-0	30-24			
PACKERS ON ARTIFICIAL TURE	1-0	59-77	ON SATURDAY	0-0	6-1			
PACKERS IN DOMES	0-0	44-45						
PACKERS OUTDOORS	2-1	268-140-2	KICKOFF AT 12:00 CDT	2-0	167-93-2			
			KICKOFF AT 3:00/3:05/3:15/3:35 CDT	0-0	71-41			
PACKERS SCORE FIRST	2-1	208-74-2						
OPPONENT SCORES FIRST	0-0	115-117	VS. NFC	0-1	245-138-2			
			VS. OWN DIVISION OVERALL	0-0	140-70-2			
PACKERS LEAD AFTER 1ST QUARTER	2-1	180-52-1	VS. OWN DIVISION AT HOME	0-0	80-24-2			
PACKERS TRAIL AFTER 1ST QUARTER	0-0	69-90	VS. OWN DIVISION ON THE ROAD	0-0	60-46			
PACKERS LEAD AT HALFTIME	2-1	249-48-2	VS. AFC	2-0	80-53			
PACKERS TRAIL AT HALFTIME	0-0	59-123-1						
SCORE TIED AT HALFTIME	0-0	17-19	OPPONENTS HAVE 100-YARD RUSHER	1-1	57-62-1			
PACKERS LEAD AFTER 3RD QUARTER	2-0	273-33-2	WITH A 300-YARD PASSER	0-0	87-41			
PACKERS TRAIL AFTER 3RD QUARTER	0-1	34-150-1	VERSUS A 100-YARD RECEIVER	0-1	98-71-2			
GAME GOES TO OVERTIME	0-0	13-9-2	VERSUS A 300-YARD PASSER	0-0	51-35-2			
			WITH A 100-YARD RECEIVER	0-1	67-44			
PACKERS HAVE 100-YARD RUSHER	1-0	91-21-1						
PACKERS HAVE 300 NET PASSING YARDS	0-0	86-41						
PACKERS HAVE 100-YARD RECEIVER	0-1	149-61						

	THE LAST TIME	
BY PACKERS		BY OPPONENT
	PASSING	
* Never Has Happened *	500+ YARDS PASSING	503 yards, Philip Rivers vs. San Diego, 10/18/15
40 att., Jordan Love vs. L.A. Chargers, 11/19/23	40+ PASS ATTEMPTS	44 att., Jared Goff @ Detroit, 11/23/23
55 att., Aaron Rodgers @ Detroit, 12/29/19	50+ PASS ATTEMPTS	53 att., Mitchell Trubisky vs. Chicago, 12/15/19
429 yards, Aaron Rodgers vs. Oakland, 10/20/19	400+ YARDS PASSING	463 yards, Dak Prescott @ Dallas, 10/06/19
316 yards, Jordan Love vs. Chicago, 01/07/24	300+ YARDS PASSING	312 yards, Bryce Young @ Carolina, 12/24/23
* Never Has Happened *	SEVEN TOUCHDOWN PASSES	* Never Has Happened *
6 tds, Aaron Rodgers (1, 4, 73, 40, 56, 18) vs. Chicago, 11/09/14	SIX TOUCHDOWN PASSES	6 tds, Tommy Kramer (23, 13, 36, 2, 17, 7) @ Minnesota, 09/28/86
5 tds, Aaron Rodgers vs. Oakland, 10/20/19	FIVE TOUCHDOWN PASSES	5 tds, Jameis Winston @ New Orleans, 09/12/21
4 tds, Aaron Rodgers: (2, 38, 23, 3) vs. Chicago, 12/12/21	FOUR TOUCHDOWN PASSES	4 tds, Baker Mayfield: (19, 26, 2, 52) vs. Tampa Bay, 12/17/23
3 tds, Jordan Love: (33, 25, 9) @ Minnesota, 12/31/23	THREE TOUCHDOWN PASSES	3 tds, Dak Prescott: (3, 5, 35) vs. Dallas, 11/13/22
* Never Has Happened *	SEVEN INTERCEPTIONS THROWN	* Never Has Happened *
6, Tom O'Malley vs. Detroit, 09/17/50	SIX INTERCEPTIONS THROWN	6, Don Horn vs. Denver, 09/26/71
5 ints, Brett Favre @ Cincinnati, 10/30/05	FIVE INTERCEPTIONS THROWN	5 ints, Russell Wilson vs. Seattle, 12/11/16
4 ints, Brett Favre vs. Chicago, 12/25/05	FOUR INTERCEPTIONS THROWN	4 ints, Baker Mayfield vs. Cleveland, 12/25/21
3 ints, Jordan Love @ Las Vegas, 10/09/23	THREE INTERCEPTIONS THROWN	3 ints, Anthony Richardson vs. Indianapolis, 09/15/24
2 ints, Jordan Love @ Pittsburgh, 11/12/23	TWO INTERCEPTIONS THROWN	2 ints, Will Levis @ Tennessee, 09/22/24
	RUSHING	
* Never Has Happened *	300+ YARDS RUSHING	* Never Has Happened *
218 yards, Ahman Green vs. Denver, 12/28/03	200+ YARDS RUSHING	210 yards, Adrian Peterson vs. Minnesota, 12/02/12
151 yards, Josh Jacobs vs. Indianapolis, 09/15/24	150-199 YARDS RUSHING	157 yards, Jalen Hurts @ Philadelphia, 11/27/22
151 yards, Josh Jacobs vs. Indianapolis, 09/15/24	100+ YARDS RUSHING	103 yards, Jonathan Taylor vs. Indianapolis, 09/15/24
111 yards, Aaron Jones vs. Chicago, 01/07/24	100-149 YARDS RUSHING	103 yards, Jonathan Taylor vs. Indianapolis, 09/15/24
106 yards/106 yards, DeShawn Wynn/Ryan Grant vs. Detroit, 12/28/08	TWO 100-YARD RUSHERS	157 yards/143 yards, Jalen Hurts/Miles Sanders @ Philadelphia, 11/27/22
151 yards, Josh Jacobs vs. Indianapolis, 09/15/24	75+ YARDS RUSHING	103 yards, Jonathan Taylor vs. Indianapolis, 09/15/24
73 yards/50 yards, Malik Willis/Emanuel Wilson @ Tennessee, 09/22/24	50-74 YARDS RUSHING	71 yards, Tommy DeVito @ N.Y. Giants, 12/11/23
* Never Has Happened *	FIVE TOUCHDOWNS RUSHING	* Never Has Happened *
4 tds, Aaron Jones: (18, 3, 5, 1) @ Dallas, 10/06/19	FOUR TOUCHDOWNS RUSHING	4 tds, DeAngelo Williams: (1, 1, 1, 1) vs. Carolina, 11/30/08
3 tds, Aaron Jones: (5, 1, 13) vs. Carolina, 11/10/19	THREE TOUCHDOWNS RUSHING	3 tds, David Montgomery: (3, 2, 1) vs. Detroit, 09/28/23
2 tds, AJ Dillon: (8, 1) vs. L.A. Rams, 12/19/22	TWO TOUCHDOWNS RUSHING	2 tds, Saquon Barkley: (11, 2) @ Philadelphia, 09/06/24
Brandon Jackson: (6, 4)/Ryan Grant: (3, 56) vs. Seattle, 12/27/09	TWO PLAYERS WITH TWO TDS RUSHING	Tony Dorsett (9, 33)/Robert Newhouse (14, 3) vs. Dallas, 11/12/78
1 td, Edgar Bennett (3, 1, 13)/Reggie Cobb (9)/ Brett Favre (36) @ Chicago, 10/31/94	THREE PLAYERS WITH ONE TD RUSHING	1 td, Alfred Anderson (8)/Ted Brown (12)/Darrin Nelson (12) vs. Minnesota, 12/07/86
32 att., Josh Jacobs vs. Indianapolis, 09/15/24	30+ RUSHING ATTEMPTS	32 att., David Montgomery vs. Detroit, 09/28/23
* Never Has Happened *	40+ RUSHING ATTEMPTS	40 att., Shaun Alexander @ Seattle, 11/27/06
* Never Has Happened *	400+ YARDS RUSHING (TEAM)	* Never Has Happened *
303 yards, Green Bay 37, Baltimore Colts 14 @ Green Bay, 10/18/53	300+ YARDS RUSHING (TEAM)	363 yards, Philadelphia 40, Green Bay 33 @ Philadelphia, 11/27/22
261 yards, Green Bay 16, Indianapolis 10 vs. Indianapolis, 09/15/24	200+ YARDS RUSHING (TEAM)	363 yards, Philadelphia 40, Green Bay 33 @ Philadelphia, 11/27/22
	RECEIVING	
123 yards/115 yards, Marquez Valdes- Scantling/Davante Adams @ Minnesota, 11/21/21	TWO 100-YARD RECEIVERS	143 yards/103 yards, Jaylen Waddle/Tyreek Hill @ Miami, 12/25/22
138 yards, Jayden Reed @ Philadelphia, 09/06/24	100+ YARDS RECEIVING	119 yards, A.J. Brown @ Philadelphia, 09/06/24
206 yards, Davante Adams @ Cincinnati, 10/10/21	200+ YARDS RECEIVING	226 yards, Amari Cooper @ Dallas, 10/06/19
* Never Has Happened *	300+ YARDS RECEIVING	* Never Has Happened *

THE LAST TIME

	THE LAST TIME	
* Never Has Happened *	FIVE TOUCHDOWN RECEPTIONS	* Never Has Happened '
4 tds, Sterling Sharpe (1, 36, 30, 5) @ Dallas, 11/24/94	FOUR TOUCHDOWN RECEPTIONS	* Never Has Happened
3 tds, Christian Watson: (58, 39, 7) vs. Dallas, 11/13/22	THREE TOUCHDOWN RECEPTIONS	3 tds, Vincent Jackson: (23, 5, 29) @ San Diego 11/06/1:
2 tds, Dontayvion Wicks: (10, 12) vs. Chicago, 01/07/24	TWO TOUCHDOWN RECEPTIONS	2 tds, DJ Chark Jr.: (11, 10) @ Carolina, 12/24/23
Jordy Nelson: (3, 11)/Randall Cobb: (22, 3) @ Chicago, 09/28/14	TWO PLAYERS WITH TWO TD RECEPTIONS	Hassan Jones (36, 17)/Steven Jordan (23, 2) @ Minnesota, 09/28/8
206 yards, Davante Adams @ Cincinnati, 10/10/21	150+ YARDS RECEIVING	155 yards, Chris Godwin vs. Tampa Bay, 12/17/2
10 , Robert Tonyan vs. N.Y. Jets, 10/16/22	10 OR MORE RECEPTIONS	10 , Chris Godwin vs. Tampa Bay, 12/17/2
11 yarda/216 yarda Aaran Janas/Jardan Laya ya	COMBINED YARDS	109 yarda/207 yarda Christian McCaffray/Kyla Alla
111 yards/316 yards, Aaron Jones/Jordan Love vs. Chicago, 01/07/24	100-YARD RUSHER AND 300-YARD PASSER	108 yards/307 yards, Christian McCaffrey/Kyle Alle vs. Carolina, 11/10/1
112 yards/316 yards, Jayden Reed/Jordan Love vs. Chicago, 01/07/24	100-YARD RECEIVER AND 300-YARD PASSER	155 yards/381 yards, Chris Godwin/Baker Mayfiel vs. Tampa Bay, 12/17/2:
11 yards/112 yards, Aaron Jones/Jayden Reed vs. Chicago, 01/07/24	100-YARD RUSHER AND 100-YARD RECEIVER	109 yards/119 yards, Saquon Barkley/A.J. Brown @ Philadelphia, 09/06/2
l11 yards/316 yards/112 yards, Aaron Jones/Jordan .ove layden Reed vs. Chicago, 01/07/24	100-YARD RUSHER, 300-YARD PASSER, 100-YARD RECEIVER	108 yards/307 yards/120 yards, Christia McCaffrey/Kyle Alle DJ Moore vs. Carolina, 11/10/1:
132 yards/178/128 yards, James Starks/James Jones/Randall Cobb vs. Washington, 09/15/13	100-YARD RUSHER/TWO 100-YARD RECEIVERS	137 yards/116/102 yards, Rob Kelley/Pierr Garcon/Jamison Crowder @ Washington, 11/20/1
123/115 yards/385 yards, Marquez Valdes- Gcantling/Davante Adams/Aaron Rodgers @ Minnesota, 11/21/21	TWO 100-YARD RECEIVERS/300-YARD PASSER	143/103 yards/310 yards, Jaylen Waddle/Tyree Hill/Tua Tagovailoa @ Miami, 12/25/2
	DEFENSE	
35 yards, Jaire Alexander: (:58) (Shotgun) 8-W.Levis pass short right intended for 10-D.Hopkins INTERCEPTED by 23- Alexander at FIN 35. 23-J.Alexander for 35 yards, IOUCHDOWN. @ Tennessee, 09/22/24	INTERCEPTED PASS RETURNED FOR A TOUCHDOWN	40 yards, Jack Jones: (:22) (No Huddle, Shotgun) 12 A.Rodgers pass short right intended for 13-A Lazer INTERCEPTED by 13-La Jones at GB 40, 13-La Jones for 4 yards, TOUCHDOWN. Vs. New England, 10/02/2.
27 yards, Jonathan Owens: (2:23) (Shotgun) 16-J.Goff y) lacked at DET 19 for -4 yards (52-R.Gary). FUMBLES (52-R.Gary) S2-R.Gary), REOVERED by (68-34-J.Owens at DET 27, 34- J.Owens for 27 yards, TOUCHDOWN. The Replay Official reviewed he fumble ruling, and the play was Upheld. The ruling on the field tands. @ Detroit, 11/23/23	FUMBLE RETURNED FOR A TOUCHDOWN	15 yards, Desmond Trufant: (14:17) (Shotgun) 12 A.Rodgers sacked at 68 21 for -9 yards (44-V.Beasley). FUMBLE: (44-V.Beasley) (44-V.Beasley). RECOVERED by AT.12-01. Trufant at 68 15. 21-0. Trufant for 15 yards, TOUCHDOWN. The Replay Official reviewed the backward pass ruling, and the play wa Upheld. The ruling on the field stands. @ Atlanta, 09/17/1
Josiah Deguara: (:15) (Punt formation) 6-J.Gillan left end ran bi in End Zone for -3 yards, SAFETY (81-J.Deguara). Penalty on W70-27-J.Pinnock, Offensive Holding, declined. vs. N.Y. Glants, 10/09/22	SAFETY SCORED	Mark Barron: (2:54) 33-A.Jones up the middle tackled in En Zone for -1 yards, SAFETY (26-M.Barron). @ L.A. Rams 10/28/1
Green Bay 17, Seattle 0 VS. Seattle, 11/14/21	SHUTOUT	Detroit 31, Green Bay 0 vs. Detroit, 12/30/1
Never Has Happened *	SIX-SACK GAME	* Never Has Happened
i.0 sk, Vonnie Holliday vs. Buffalo, 12/22/02	FIVE-SACK GAME	5.0 sk, Antwan Odom vs. Cincinnati, 09/20/0
I.0 sk, Kabeer Gbaja-Biamila @ Chicago, 01/02/05	FOUR-SACK GAME	4.0 sk, Chris Clemons @ Seattle, 09/24/1
3.0 sk, Rashan Gary @ Detroit, 11/23/23	THREE-SACK GAME	3.0 sk, Ezekiel Ansah @ Detroit, 12/31/1
2.0 sk/2.0 sk, Devonte Wyatt/Preston Smith @ Fennessee, 09/22/24	TWO-SACK GAME	2.0 sk, Kenneth Murray Jr. @ Tennessee, 09/22/2
Never Has Happened *	TWO INTERCEPTIONS BY TEAMMATES	Deltha O'Neal: (0, 21)/Odell Thurman: (0, 10) @ Cincinnati, 10/30/0:
fr, Morgan Burnett @ Detroit, 11/28/13	TWO OPPONENT FUMBLE RECOVERIES	2 fr, Eric Kendricks @ Minnesota, 12/23/1
75t yards, Darnell Savage vs. Minnesota, 01/01/23	70+ YARD INTERCEPTION RETURN	75t yards, William Jackson III vs. Cincinnat 09/24/1
? ints, Rudy Ford vs. Dallas, 11/13/22	TWO INTERCEPTIONS	2 ints, Robert Spillane @ Las Vegas, 10/09/2
3 ints, Tom Flynn vs. Detroit, 10/28/84	THREE INTERCEPTIONS	3 ints, Vencie Glenn @ Minnesota, 12/27/9
I ints, Willie Buchanon @ San Diego, 09/24/78	FOUR INTERCEPTIONS	* Never Has Happened
24 yards, Detroit 40, Green Bay 10 @ Detroit, 11/28/13	LESS THAN 25 RUSHING YARDS	16 yards, Green Bay 20, Tampa Bay 3 @ Tampa Bay 12/21/1
27 yards, Detroit 34, Green Bay 20 vs. Detroit, 09/28/23	LESS THAN 50 RUSHING YARDS	33 yards, Green Bay 30, Tennessee 14 @ Tennessee 09/22/2
33 yards, Green Bay 30, Tennessee 14 @ Tennessee, 19/22/24	LESS THAN 100 RUSHING YARDS	60 yards, Tampa Bay 34, Green Bay 20 vs. Tamp Bay, 12/17/2
Never Has Happened *	LESS THAN 50 NET PASSING YARDS	48 yards, Green Bay 27, Chicago 10 vs. Chicago 09/18/2
96 yards, Green Bay 24, Carolina 16 vs. Carolina, 2/19/20	LESS THAN 100 NET PASSING YARDS	84 yards, Green Bay 24, L.A. Rams 12 vs. L.A. Rams, 12/19/2
122 yards, Green Bay 16, Indianapolis 10 vs. Indianapolis, 09/15/24	LESS THAN 150 NET PASSING YARDS	117 yards, Green Bay 17, Chicago 9 vs. Chicago 01/07/2

	THE LAST TIME
139 yards, Green Bay 23, Minnesota 10 @ Minnesota, 12/23/19	LESS THAN 150 YARDS NET OFFENSE
192 yards, Green Bay 17, Chicago 9 vs. Chicago.	LEGG THAN ORGANIST OFFINE

139 yards, Green Bay 23, Minnesota 10 @ Minnesota, 12/23/19	LESS THAN 150 YARDS NET OFFENSE	140 yards, Denver 29, Green Bay 10 @ Denver, 11/01/15
192 yards, Green Bay 17, Chicago 9 vs. Chicago, 01/07/24	LESS THAN 200 YARDS NET OFFENSE	198 yards, San Francisco 37, Green Bay 8 @ San Francisco, 11/24/19
237 yards, Green Bay 30, Tennessee 14 @ Tennessee, 09/22/24	LESS THAN 300 YARDS NET OFFENSE	270 yards, Minnesota 24, Green Bay 10 vs. Minnesota, 10/29/23
3 to, Green Bay 30, Tennessee 14 @ Tennessee, 09/22/24	FORCED THREE-PLUS TURNOVERS	3 to, N.Y. Giants 24, Green Bay 22 @ N.Y. Giants, 12/11/23
4 to, Indianapolis 34, Green Bay 31 @ Indianapolis, 11/22/20	FORCED FOUR-PLUS TURNOVERS	4 to, Green Bay 41, Minnesota 17 vs. Minnesota, 01/01/23
5 to, Baltimore 23, Green Bay 0 vs. Baltimore, 11/19/17	FORCED FIVE-PLUS TURNOVERS	6 to, Green Bay 38, Seattle 10 vs. Seattle, 12/11/16
1 to, Green Bay 16, Indianapolis 10 vs. Indianapolis, 09/15/24	AT LEAST ONE TURNOVER	3 to, Green Bay 30, Tennessee 14 @ Tennessee, 09/22/24
	SPECIAL TEAMS	
105 yards, Keisean Nixon: 1-G.Joseph kicks 70 yards from MIN 35 to GB -5. 25-K.Nixon for 105 yards, TOUCHDOWN. vs. Minnesota, 01/01/23	KICKOFF RETURNED FOR A TOUCHDOWN	99 yards, Andre Roberts: 2-M.Crosby kicks 64 yards from GB 35 to NYJ 1. 19-A.Roberts for 99 yards, TOUCHDOWN. @ N.Y. Jets, 12/23/18
55 yards, Micah Hyde: (5:04) 6-S.Martin punts 45 yards to GB 45, Center-48-D.Muhlbach. 33-M.Hyde for 55 yards, TOUCHDOWN. vs. Detroit, 12/28/14	PUNT RETURNED FOR A TOUCHDOWN	76 yards, Rashid Shaheed: (10:47) 19-D.Whelan punts 40 yards to NO 24, Center-42-M.Orzech. 22-R.Shaheed for 76 yards, TOUCHDOWN. vs. New Orleans, 09/24/23
57 yards, Willie Buchanon (Chester Marcol, Kicker) @ New Orleans, 12/17/72	BLOCKED FIELD GOAL RETURNED FOR A TOUCHDOWN	61 yards, Shawn Springs: (8:10) R.Longwell 50 yard field goal is BLOCKED (L.King), Center-R.Davis, Holder-M.Hasselbeck, RECOVERED by SEA-S.Springs at SEA 39. S.Springs for 61 yards, TOUCHDOWNL VS. Seattle, 11/01/99
Geronimo Allison: (7:33) 6-M.Wile punt is BLOCKED by 81- G.Allison, Center-47-K.McDermott, RECOVERED by GB-37- J.Jackson at MIN -1. TOUCHDOWN. vs. Minnesota, 09/16/18	BLOCKED PUNT RETURNED FOR A TOUCHDOWN	Micheal Clemons: (5:52) 16-P.O'Donnell punt is BLOCKED by 72-M.Clemons, Center-56-J.Occo, RECOVERED by NY-3-39-W.Parks at GB 20. 39-W.Parks for 20 yards, TOUCHDOWN. Vs. N.Y. Jets, 10/16/22
53 yards, Anders Carlson: (7:56) 17-A.Carlson 53 yard field goal is GOOD, Center-42-M.Orzech, Holder-19-D.Whelan. @ Carolina, 12/24/23	MADE FIELD GOAL OF 50 YARDS OR LONGER	50 yards, Cairo Santos: (8:59) 8-C.Santos 50 yard field goal is GOOD, Center-48-P.Scales, Holder-16-T.Gill. vs. Chicago, 01/07/24
47 yards, Mason Crosby: (15:00) 2-M.Crosby 47 yard field goal is BLOCKED (95-0.Williams), Center-56-J.Coco, Holder-16-P.O Donnell. vs. N.Y. Jets, 10/16/22	BLOCKED FIELD GOAL	44 yards, Greg Joseph: (9:50) 1-6 Joseph 44 yard field goal is BLOCKED (94-K Brooks), Center-42-A DePaola, Holder-14-R.Wright, RECOVERED by GB-34-J. Owens at GB 21. 34-J. Owens pushed ob at GB 44 for 23 yards (1-6 Joseph). VS. Minnesota, 10/29/23
Pat O'Donnell: (11:59) 16-P.O'Donnell punt is BLOCKED by 44-JMetellus, Center-56-J.Coco, recovered by GB-6-D.Leavitt at GB 4.6-D.Leavitt to GB 1 for -3 yards (91-P.Jones). VS. Minnesota, 01/01/23	BLOCKED PUNT	Matt Wile: (7:33) 6-M.Wile punt is BLOCKED by 81-G.Allison, Center-47-K.McDermott, RECOVERED by GB-37-J.Jackson at MIN -1. TOUCHDOWN. Vs. Minnesota, 09/16/18
Green Bay 17, Chicago 9 vs. Chicago, 01/07/24	NO PUNTS	Green Bay 24, Washington 10 vs. Washington, 10/24/21
Anders Carlson: 17-A.Carlson extra point is No Good, Wide Left, Center-42-M.Orzech, Holder-19-D.Whelan. @ Minnesota, 12/31/23	MISSED POINT AFTER TOUCHDOWN ATTEMPT	Eddy Piñeiro/Eddy Piñeiro: 4-E-Pineiro extra point is No Good, Wide Left, Center-44-Junsen, Holder-10-J Hekker 4- E-Pineiro extra point is No Good, Wide Left, Center-44-Junsen, Holder-10-J.Hekker: © Carollina, 12/24/23
Dan Bailey [Tony Brown blocked]: 5-D.Bailey extra point is Blocked (28-T.Brown), Center-58-A.Cutting, Holder-2-B.Colquitt. vs. Minnesota, 09/15/19	POINT AFTER TOUCHDOWN ATTEMPT BLOCKED	Anders Carlson [Patrick Peterson blocked]: 17- A Carlson extra point is Blocked (20-P-Peterson), Center-42- M.Orzech, Holder-19-D.Whelan. @ Pittsburgh, 11/12/23
Jermaine Whitehead: 2-M.Crosby kicks onside 14 yards from GB 35 to GB 49. RECOVERED by GB-35-J.Whitehead. @ Detroit, 12/31/17	SUCCESSFUL ONSIDE KICK	Khalil Herbert: 2-C.Santos kicks onside 19 yards from CHI 35 to GB 46. RECOVERED by CHI-24-K.Herbert. Vs. Chicago, 12/12/21
4 fg, Mason Crosby: (36, 46, 28, 26) @ Miami, 12/25/22	FOUR FIELD GOALS	4 fg, Wil Lutz: (32, 29, 35, 52) @ Denver, 10/22/23
$5\ fg,MasonCrosby:$ (37, 40, 31, 48, 36) vs. Minnesota, $09/16/18$	FIVE FIELD GOALS	5 fg, Matt Prater: (26, 22, 41, 51, 54) vs. Detroit, 10/14/19
* Never Has Happened *	SIX FIELD GOALS	* Never Has Happened *
53 yards, Anders Carlson: (:22) 17-A.Carlson 32 yard field goal is GOOD, Center-42-M.Orzech, Holder-19-D.Whelan. @ Carolina, 12/24/23	50-59 YARD FIELD GOAL	50 yards, Cairo Santos: (13:07) 8-C.Santos 35 yard field goal is GOOD, Center-48-P.Scales, Holder-16-T.Gill. VS. Chicago, 01/07/24
* Never Has Happened *	60+ YARD FIELD GOAL	63 yards, David Akers: (:02) 2-D.Akers 63 yard field goal is GOOD, Center-86-B.Jennings, Holder-4-A.Lee. vs. San Francisco, 09/09/12
3 fg, Brayden Narveson: (21, 26, 47) @ Tennessee, 09/22/24	THREE FIELD GOALS	3 fg, Cairo Santos: (50, 39, 35) vs. Chicago, 01/07/24
65 yards, Trevor Davis @ Cleveland, 12/10/17	50-69 YARD PUNT RETURN	62t yards, Devin Hester @ Chicago, 09/27/10
75t yards, Micah Hyde vs. Philadelphia, 11/16/14	70-89 YARD PUNT RETURN	76t yards, Rashid Shaheed vs. New Orleans, 09/24/23
93t yards, Micah Hyde @ Minnesota, 10/27/13	90+ YARD PUNT RETURN	97t yards, Jakeem Grant Sr. vs. Chicago, 12/12/21
63 yds, Daniel Whelan @ Tennessee, 09/22/24	60-69 YARD PUNT	68 yds, Ryan Wright @ Minnesota, 12/31/23
72 yds, Pat O'Donnell vs. Chicago, 09/18/22	70+ YARD PUNT	73 yds, Jon Ryan @ Seattle, 09/24/12
10 punts, Jon Ryan vs. New England, 11/19/06	PUNTED 10+ TIMES	10 punts, Chris Kluwe vs. Minnesota, 12/21/06

	THE LAST TIME	
51 yards, Keisean Nixon vs. L.A. Rams, 11/05/23	50-69 YARD KICKOFF RETURN	68 yards, Trenton Cannon @ San Francisco, 09/26/21
70 yards, Jeff Janis @ Minnesota, 11/22/15	70-89 YARD KICKOFF RETURN	71 yards, Jamal Agnew @ Detroit, 12/13/20
105t yards, Keisean Nixon vs. Minnesota, 01/01/23	90+ YARD KICKOFF RETURN	99t yards, Andre Roberts @ N.Y. Jets, 12/23/18
	TEAM/MISCELLANEOUS	
414 yards, Green Bay 414, Philadelphia 410 @ Philadelphia, 09/06/24	400+ TOTAL YARDS OF OFFENSE	410 yards, Green Bay 414, Philadelphia 410 @ Philadelphia, 09/06/24
522 yards, Green Bay 522, Minnesota 382 @ Minnesota, 09/13/20	500+ TOTAL YARDS OF OFFENSE	500 yards, Philadelphia 500, Green Bay 342 @ Philadelphia, 11/27/22
ST: (5-33) (Shotgun) K Cousins pass short middle intended for T-Hockenson INTERCEPTED by D Savage (R Douglas) at Bed Bed S. D-Savage (R Z) syards, TOUCHDOWN.DEF: (15-0) A Dillion left tackle for 2 yards, TOUCHDOWN.DEF: (9-31) A Rodgers scrambles right end for 2 yards. TOUCHDOWN.DEF: (2-48) (Shotgun) A Rodgers pass deep right to R-Tonyan for 21 yards, TOUCHDOWN.DEF: G.Joseph kinds 70 yards from Milk 35 to 68 -5. K. Nixon for 105 yards, TOUCHDOWN. Vs. Minnesota, 01/01/23	TOUCHDOWN ON OFFENSE, DEFENSE AND SPECIAL TEAMS	ST: (4:20) (Shotgun) J.Freeman pass short right to S. Stroughter for 7 yards, TOUCHDOWN.ST: (8:25) (Shotgun) J.Freeman pass short fight to D.Ward for 6 yards, TOUCHDOWN.ST: (11:44) (Shotgun) J.Freeman pass short left to K.Winslow for 7 yards, TOUCHDOWN.DEF: (5:2) (Shotgun) A.Fodgers pass deep left intended for D.Driver INTERCEPTED by T.Jackson at 68 35. T.Jackson for 35 yards, TOUCHDOWN.DFT: (229) (Punt formation) J.Kapinos punt is BLOCKED by 6.Hayes, Center-B.Goode, RECOWFEED by T8-Raber at 68 31. Raber for 31 yards, TOUCHDOWN. @ Tampa Bay, 11/08/09
Jordan Love: TWO-POINT CONVERSION ATTEMPT. 10-J.Love pass to 11-J.Reed is complete. ATTEMPT SUCCEEDS. VS. Detroit, 09/28/23	MADE TWO-POINT CONVERSION	Raheem Blackshear: TWO-POINT CONVERSION ATTEMPT. 3-R.Blackshear rushes left end. ATTEMPT SUCCEEDS. @ Carolina, 12/24/23
Josh Jacobs: 77-J.Morgan reported in as eligible. TWO-POINT CONVERSION ATTEMPT. 8-J.Jacobs rushes left tackle. ATTEMPT FAILS. @ Philadelphia, 09/06/24	FAILED TWO-POINT CONVERSION	Isiah Pacheco: TWO-POINT CONVERSION ATTEMPT. 10- I.Pacheco rushes left end. ATTEMPT FAILS. VS. Kansas City, 12/03/23
Green Bay 53, Philadelphia 20 VS. Philadelphia, 11/16/14	50+ POINTS	New Orleans 51, Green Bay 29 @ New Orleans, 11/24/08
Green Bay 41, Minnesota 17 vs. Minnesota, 01/01/23	40+ POINTS	Philadelphia 40, Green Bay 33 @ Philadelphia, 11/27/22
Green Bay 31, Dallas 28 vs. Dallas, 11/13/22	OVERTIME WIN	Indianapolis 34, Green Bay 31 @ Indianapolis, 11/22/20
Indianapolis 34, Green Bay 31 @ Indianapolis, 11/22/20	OVERTIME LOSS	Green Bay 31, Dallas 28 VS. Dallas, 11/13/22
Minnesota 29, Green Bay 29 vs. Minnesota, 09/16/18	OVERTIME TIE	Minnesota 29, Green Bay 29 VS. Minnesota, 09/16/18
Green Bay 20, Detroit 6 @ Detroit, 11/23/23	20 FIRST-QUARTER POINTS	Tennessee 21, Green Bay 0 @ Tennessee, 11/13/16
Green Bay 21, Chicago 0 vs. Chicago, 09/18/22	20 SECOND-QUARTER POINTS	Chicago 24, Green Bay 21 vs. Chicago, 12/12/21
Green Bay 20, Minnesota 0 @ Minnesota, 10/23/11	20 THIRD-QUARTER POINTS	Arizona 21, Green Bay 8 @ Arizona, 12/27/15
Green Bay 21, Chicago 3 vs. Chicago, 09/09/18	20 FOURTH-QUARTER POINTS	Minnesota 24, Green Bay 14 @ Minnesota, 09/13/20
Green Bay 17, Seattle 0 vs. Seattle, 11/14/21	SHUTOUT AT HOME	Detroit 31, Green Bay 0 vs. Detroit, 12/30/18
Green Bay 9, N.Y. Jets 0 @ N.Y. Jets, 10/31/10	SHUTOUT ON THE ROAD	* Never Has Happened *
Green Bay 31, Dallas 28 vs. Dallas, 11/13/22	OVERTIME WIN AT HOME	Miami 23, Green Bay 20 VS. Miami, 10/17/10
Green Bay 25, Cincinnati 22 @ Cincinnati, 10/10/21	OVERTIME WIN ON THE ROAD	Indianapolis 34, Green Bay 31 @ Indianapolis, 11/22/20
10 pen, Green Bay 30, Tennessee 14 @ Tennessee, 09/22/24	10 PENALTIES	11 pen, Green Bay 34, Dallas 24 @ Dallas, 10/06/19
0 pen, Detroit 37, Green Bay 30 @ Detroit, 01/09/22	NO PENALTIES	0 pen, Tampa Bay 38, Green Bay 10 @ Tampa Bay, 10/18/20
0 to, Green Bay 30, Tennessee 14 @ Tennessee, 09/22/24	NO TURNOVERS	0 to, Green Bay 17, Chicago 9 vs. Chicago, 01/07/24
3 td, Green Bay 30, Tennessee 14 (12:30) (Shotgun) M:villis right end for 5 yards, TOUCHDOWN. (:58) (Shotgun) W.Levis pass short right intended for D. Hopkins (NTERCEPTED by J. Alexander at TEN 35. J. Alexander for 35 yards, TOUCHDOWN. (:33) (Shotgun) M. Willis pass short left to Em. Wilson for 30 yards, TOUCHDOWN. @ Tennessee, 09/22/24	THREE TOTAL TOUCHDOWNS	3 td, N.Y. Giants 24, Green Bay 22 (12:00) S.Barkley left end for 5 yards, TOUCHDOWN. (11:27) S.Barkley fight tackle for 1 yard, TOUCHDOWN. (1:35) (Shotgun) T.DeVito pass short right to I.Hodgins for 8 yards, TOUCHDOWN. @ N.Y. Giants, 12/11/23
4 td, Green Bay 33, Minnesota 10 (5:15) (Shotguri) J.Love pass deep middle to J.Reed for 33 yards, TOUCHDOWN, (4:02) (Shotguri) J.Love left end for 2 yards, TOUCHDOWN, (:17) (Shotguri) J.Love pass short middle to J.Reed for 25 yards, TOUCHDOWN. (:54) (Shotguri) J.Love pass short right to B.Melton for 9 yards, TOUCHDOWN. @ Minnesota, 12/31/23	FOUR TOTAL TOUCHDOWNS	4 td, Philadelphia 34, Green Bay 29 (12:43) (Shotgun) J.Hurts pass deep left to S.Barkley for 18 yards, TOUCHDOWN. (5:38) (No Huddle, Shotgun) S.Barkley right guard for 11 yards, TOUCHDOWN. (14:22) (Shotgun) J.Hurts pass deep right to A.Brown for 67 yards, TOUCHDOWN. (4:32) (No Huddle, Shotgun) S.Barkley up the middle for 2 yards, TOUCHDOWN. @ Philadelphia, 09/06/24
40:11 TOP, Green Bay 16, Indianapolis 10 vs. Indianapolis, 09/15/24	OVER 40:00 TIME OF POSSESSION (NON-OT)	40:26 TOP, Detroit 40, Green Bay 10 @ Detroit, 11/28/13
vs. Indianapolis, 09/15/24	NO SACKS/NO INTERCEPTIONS ALLOWED	@ N.Y. Giants, 12/11/23
(7, 7, 14, 7 Points), Green Bay 35, Detroit 17 vs. Detroit, 09/20/21	SCORE TOUCHDOWN IN EACH QUARTER	(7, 7, 6, 7 Points), Tennessee 27, Green Bay 17 vs. Tennessee, 11/17/22
31 (first half), Green Bay 34, Detroit 27 vs. Detroit, 09/25/16	30 ONE-HALF POINTS	35 (first half), Tennessee 47, Green Bay 25 @ Tennessee, 11/13/16
Green Bay 33, Minnesota 10 @ Minnesota, 12/31/23	WON GAME BY 20+ POINTS	New Orleans 38, Green Bay 3 @ New Orleans, 09/12/21

TRANSACTIONS BY DATE

DATE	POS.	. PLAYER	TRANSACTION	8/20	RB	Jarveon Howard	Waived/injured
9/21	QB	Sean Clifford	Elevated from the practice squad to the	8/20	FB	Henry Pearson	Signed
0.04	OB	Debest Deebell	active roster for gameday	8/14	LS	Peter Bowden	Released
9/21	CB	Robert Rochell	Elevated from the practice squad to the active roster for gameday	8/14	S	Tyler Coyle	Released
9/18	WR	Cornelius Johnson	Signed to practice squad	8/14	RB I B	Nate McCrary	Signed
9/17	RB	Chris Brooks	Signed to active roster from practice squad	8/14	DL	Chris Russell Brevin Allen	Signed Signed
9/17	RB	MarShawn Lloyd	Placed on injured reserve	8/7	CB	Don Callis	Waived/injured
9/14	QB	Sean Clifford	Elevated from the practice squad to the	8/7	DL	Zach Morton	Signed
9/10	TE	Jahanu Lumakia	active roster for gameday	8/7	WR	Rory Starkey	Waived/injured
	TE WR	Johnny Lumpkin TJ Luther	Signed to practice squad	8/5	QB	Jacob Eason	Released
9/10 9/10	RB	La'Mical Perine	Signed to practice squad Released from practice squad	7/30	LS	Peter Bowden	Signed
9/10	WR	Jalen Wayne	Released from practice squad	7/30	CB	Don Callis	Signed
9/6	RB	Ellis Merriweather	Elevated from the practice squad to the	7/30	CB	LJ Davis	Signed
			active roster for gameday	7/30	CB	Zyon Gilbert	Released
9/3	RB	Chris Brooks	Signed to practice squad	7/30	FB	Henry Pearson	Released
9/3	TE	Messiah Swinson	Contract terminated by player	7/30 7/27	K QB	James Turner Jordan Love	Released
8/30	FB	Andrew Beck	Signed to practice squad	7/23	LS	Peter Bowden	Signed contract extension Released
8/30	CB	Kamal Hadden	Signed to practice squad	7/23	QB	Jacob Eason	Signed
8/30	RB RB	Nate McCrary La'Mical Perine	Placed on practice squad/injured reserve Signed to practice squad	7/21	DI	Kenny Clark	Signed contract extension
8/29	S	Omar Brown	Signed to practice squad	7/19	WR	Alex McGough	Waived/injured
8/29	K	Brayden Narveson	Claimed off waivers from the Tennessee	7/19	WR	Rory Starkey	Signed
0,20		Diayaan na rooon	Titans	7/19	WR	Jalen Wayne	Signed
8/29	LB	Chris Russell	Signed to practice squad	6/24	K	James Turner	Claimed off waivers from the Detroit Lions
8/28	WR	Jalen Wayne	Signed to practice squad	6/19	K	Jack Podlesny	Released
8/28	DL	Deslin Alexandre	Signed to practice squad	6/13	T/G	Jordan Morgan	Signed
8/28	QB	Sean Clifford	Signed to practice squad	6/3	S	Javon Bullard	Signed
8/28	DL	James Ester	Signed to practice squad	5/23 5/14	LB OL	Edgerrin Cooper Travis Glover	Signed Signed
8/28	K WR	Alex Hale	Signed to practice squad	5/14	LB		
8/28	G/T	Julian Hicks	Signed to practice squad	5/14	RB	Ty'Ron Hopper MarShawn Lloyd	Signed Signed
8/28	K	Donovan Jennings Greg Joseph	Signed to practice squad Released	5/14	OL	Jacob Monk	Signed
8/28	CB	Kalen King	Signed to practice squad	5/14	S	Kitan Oladapo	Signed
8/28	RB	Nate McCrary	Signed to practice squad	5/14	S	Evan Williams	Signed
8/28	RB	Ellis Merriweather	Signed to practice squad	5/13	DL	Spencer Waege	Claimed off waivers from the San Francisco
8/28	CB	Robert Rochell	Signed to practice squad				49ers
8/28	G/C	Lecitus Smith	Signed to practice squad	5/6	WR	Julian Hicks	Signed
8/28	TE	Messiah Swinson	Signed to practice squad	5/6 5/6	CB	Anthony Johnson	Released Released
8/27	DL	Deslin Alexandre	Released	5/6	WR	Deandre Johnson Thyrick Pitts	Waived/injured
8/27	DL	Brevin Allen	Released	5/6	OL	Lecitus Smith	Signed
8/27 8/27	DL K	Keshawn Banks Anders Carlson	Released Released	5/6	WR	Dimitri Stanley	Signed
8/27	QB	Sean Clifford	Released	5/3	LS	Peter Bowden	Signed
8/27	CB	LJ Davis	Waived/injured	5/3	DL	James Ester	Signed
8/27	TE	Tyler Davis	Placed on injured reserve	5/3	LB	Ralen Goforth	Signed
8/27	RB	AJ Dillon	Placed on injured reserve	5/3	RB	Jarveon Howard	Signed
8/27	WR	Grant DuBose	Released	5/3	OL.	Donovan Jennings	Signed
8/27	DL	James Ester	Released	5/3	CB	Kalen King	Signed
8/27	DL	Jonathan Ford	Placed on injured reserve/designated for	5/3	QB TE	Michael Pratt Messiah Swinson	Signed Signed
8/27	LB	Ralen Goforth	return Weised finiseed	4/18	T	Andre Dillard	Signed
8/27	CB	Gemon Green	Waived/injured Released	4/10	CB	Gemon Green	Signed
8/27	K	Alex Hale	Released	3/28	K	Greg Joseph	Signed
8/27	WR	Julian Hicks	Released	3/23	LB	Eric Wilson	Re-signed
8/27	G/T	Donovan Jennings	Released	3/19	CB	Robert Rochell	Re-signed
8/27	S	Anthony Johnson Jr.	Released	3/15	RB	AJ Dillon	Re-signed
8/27	T	Caleb Jones	Released	3/15	CB	Keisean Nixon	Re-signed
8/27	CB	Kalen King	Released	3/14	RB	Josh Jacobs	Signed
8/27	RB	Nate McCrary	Released	3/14	S	Xavier McKinney	Signed
8/27	RB	Ellis Merriweather	Released	3/14 3/13	LB LB	Kristian Welch	Re-signed
8/27 8/27	DL G/T	Zach Morton	Released Released	3/13	CB	De'Vondre Campbell Corey Ballentine	Released Re-signed
8/27	TF.	Royce Newman	Released	3/12	TE	Tyler Davis	Re-signed
8/27	QB	Henry Pearson Michael Pratt	Released	3/11	Ť	David Bakhtiari	Released
8/27	CB	Robert Rochell	Released	3/11	RB	Aaron Jones	Released
8/27	LB	Chris Russell	Released	1/24	K	Jack Podlesny	Signed
8/27	S	Benny Sapp III	Released	1/22	LB	Keshawn Banks	Signed
8/27	DL	Keonte Schad	Released	1/22	S	Tyler Coyle	Signed
8/27	G/C	Lecitus Smith	Released	1/22	WR	Grant DuBose	Signed
8/27	WR	Dimitri Stanley	Released	1/22	DL	Jonathan Ford	Signed
8/27	TE	Messiah Swinson	Released	1/22	CB	Zyon Gilbert	Signed
8/27	T	Luke Tenuta	Released	1/22	CB	Anthony Johnson	Signed
8/27	WR	Samori Toure	Released	1/22	QB RB	Alex McGough	Signed
8/27 8/27	DL WR	Spencer Waege	Released Released	1/22	LB	Ellis Merriweather Arron Mosby	Signed Signed
8/27	I B	Jalen Wayne Kristian Welch	Released	1/22	LB	Kenneth Odumegwu	
8/27	TE	Joel Wilson	Released	1/22	FB	Henry Pearson	Signed
8/27	LB	Christian Young	Released	1/22	WR	Thyrick Pitts	Signed
8/22	DL	Keonte Schad	Signed	1/22	T	Kadeem Telfort	Signed
8/21	DL	Kenneth Odumegwu		1/22	TE	Joel Wilson	Signed

TRANSACTIONS BY PLAYER

Alexandre, Deslin - DL 8/27/24 Released 8/28/24 Signed to practice squad

Allen, Brevin - DL 8/7/24 Signed 8/27/24 Released

Bakhtiari, David - T 3/11/24 Released

Ballentine, Corey - CB 3/12/24 Re-signed

Banks, Keshawn - DL 1/22/24 Signed 8/27/24 Released

Beck, Andrew - FB 8/30/24 Signed to practice squad

Bowden, Peter - LS 5/3/24 Signed 7/23/24 Released 7/30/24 Signed 8/14/24 Released

Brooks, Chris - RB

9/3/24 Signed to practice squad 9/17/24 Signed to active roster from practice squad

Brown, Omar - S 8/29/24 Signed to practice squad

Bullard, Javon - S 6/3/24 Signed

Callis, Don - CB 7/30/24 Signed 8/7/24 Waived/injured

Campbell, De'Vondre - LB 3/13/24 Released

Carlson, Anders - K 8/27/24 Released

Clark, Kenny - DL 7/21/24 Signed contract extension

sion

Clifford, Sean - QB

8/27/24 Released 8/28/24 Signed to practice squad 9/14/24 Elevated from the practice squad to the active roster for gameday 9/21/24 Elevated from the prac-

tice squad to the active roster for gameday

Cooper, Edgerrin - LB 5/23/24 Signed

Coyle, Tyler - S 1/22/24 Signed 8/14/24 Released

Davis, LJ - CB 7/30/24 Signed 8/27/24 Waived/injured

Davis, Tyler - TE 3/12/24 Re-signed 8/27/24 Placed on injured reserve Dillard, Andre - T 4/18/24 Signed

Dillon, AJ - RB 3/15/24 Re-signed 8/27/24 Placed on injured reserve

DuBose, Grant - WR 1/22/24 Signed 8/27/24 Released

Ester, James - DL 5/3/24 Signed 8/27/24 Released 8/28/24 Signed to practice squad

Eason, Jacob - QB

7/23/24 Signed 8/5/24 Released

Ford, Jonathan - DL 1/22/24 Signed 8/27/24 Placed on injured reserve/designated for return

Gilbert, Zyon - CB 1/22/24 Signed 7/30/24 Released

Glover, Travis - T 5/14/24 Signed

Goforth, Ralen - LB 5/3/24 Signed 8/27/24 Waived/injured

Green, Gemon - CB 4/10/24 Signed 8/27/24 Released

Hadden, Kamal - CB 8/30/24 Signed to practice squad

Hale, Alex - K 8/7/24 Signed 8/27/24 Released 8/28/24 Signed to practice squad

Hicks, Julian - WR 5/6/24 Signed 8/27/24 Released 8/28/24 Signed to practice squad

Hopper, Ty'Ron - LB 5/14/24 Signed

Howard, Jarveon - RB 5/3/24 Signed 8/20/24 Waived/injured

Jacobs, Josh - RB 3/14/24 Signed

Jennings, Donovan - G/T 5/3/24 Signed 8/27/24 Released 8/28/24 Signed to practice squad

Johnson, Anthony - CB 1/22/24 Signed 5/6/24 Released

Johnson, Cornelius - WR 9/18/24 Signed to practice squad Johnson Jr., Anthony - S 8/27/24 Released

Johnson, Deandre - DL 5/6/24 Released

Jones, Aaron - RB 3/11/24 Released

Jones, Caleb - T 8/27/24 Released

Jones, Trente - OL 5/3/24 Signed 5/13/24 Placed on reserve/ retired list

Joseph, Greg - K 3/28/24 Signed 8/28/24 Released

King, Kalen - CB 5/3/24 Signed 8/27/24 Released 8/28/24 Signed to practice squad

Lloyd, MarShawn - RB 5/14/24 Signed 9/17/24 Placed on injured

Love, Jordan - QB 7/27/24 Signed contract extension

Lumpkin, Johmmy - TE 9/10/24 Signed to practice squad

Luther, TJ - WR 9/10/24 Signed to practice squad

Mathews, Rodney - DL 5/3/24 Signed 5/9/24 Released

McCrary, Nate - RB 8/14/24 Signed 8/27/24 Released 8/28/24 Signed to practice squad 8/30/24 Placed on practice squad/injured reserve

McGough, Alex - WR 1/22/24 Signed 7/19/24 Waived/injured

McKinney, Xavier - S 3/14/24 Signed

Merriweather, Ellis - RB
1/22/24 Signed
8/28/24 Released
8/28/24 Signed to practice squad
9/6/24 Elevated from the practice squad to the active roster for gameday

Monk, Jacob - C/G 5/14/24 Signed

Morgan, Jordan - T/G 6/13/24 Signed

Mosby, Arron - DL 1/22/24 Signed Morton, Zach - DL 8/7/24 Signed 8/27/24 Released

Narveson, Brayden - K 8/29/24 Claimed off waivers from Tennessee Titans

Newman, Royce - G/T 8/27/24 Released

Nixon, Keisean - CB 3/15/24 Re-signed

Odumegwu, Kenneth - DL 1/22/24 Signed 8/21/24 Released

Oladapo, Kitan - S 5/14/24 Signed

Pearson, Henry - TE 1/22/24 Signed 7/30/24 Released 8/20/24 Signed 8/27/24 Released

Perine, La'Mical - RB 8/30/24 Signed to practice squad

9/10/24 Released from practice squad

Pitts, Thyrick - WR 1/22/24 Signed 5/6/24 Waived/injured

Podlesny, Jack - K 1/24/24 Signed 6/19/24 Released

6/19/24 Released

Pratt, Michael - QB
5/3/24 Signed
8/27/24 Released

Rochell, Robert - CB 3/19/24 Re-signed 8/27/24 Released 8/28/24 Signed to practice squad

9/21/24 Elevated from the practice squad to the active roster for gameday

8/14/24 Signed 8/27/24 Released 8/29/24 Signed to practice squad

_ ... _

Sapp III, Benny - S 8/27/24 Released

Russell, Chris - LB

Schad, Keonte - DL 8/22/24 Signed 8/27/24 Released

Smith, Lecitus - G/C 5/6/24 Signed 8/27/24 Released

8/28/24 Signed to practice squad

Stanley, Dimitri - WR 5/6/24 Signed 8/27/24 Released

Starkey, Rory - WR 7/19/24 Signed 8/7/24 Waived/injured Swinson, Messiah - TE

5/3/24 Signed 8/27/24 Released 8/28/24 Signed to practice squad

9/3/24 Contract terminated by player

Telfort, Kadeem - T 1/22/24 Signed

Tenuta, Luke - T 8/27/24 Released

Toure, Samori - WR 8/27/24 Released

Turner, James - K6/24/24 Claimed off waivers from Detroit Lions
7/30/24 Released

Waege, Spencer - DL 5/13/24 Claimed off waivers from San Francisco 49ers 8/27/24 Released

Wayne, Jalen - WR
7/19/24 Signed
8/27/24 Released
8/28/24 Signed to practice squad
9/10/24 Released from practice
squad

Welch, Kristian - LB 3/14/24 Re-signed 8/27/24 Released

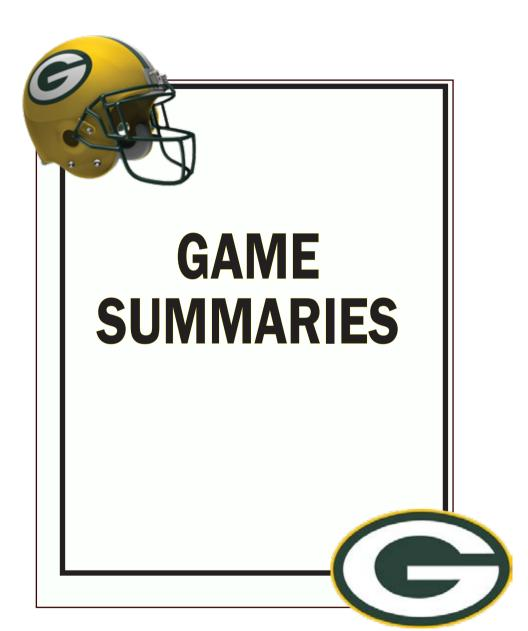
Williams, Evan - S 5/14/24 Signed

Willis, Malik - QB 8/27/24 Acquired via trade from Tennessee Titans

Wilson, Eric - LB 3/23/24 Re-signed

Wilson, Joel - TE 1/22/24 Signed 8/27/24 Released

Young, Christian - LB 8/27/24 Released





2023 WEEK 17

Green Bay Packers 33, Minnesota Vikings 10 67,003 > U.S. Bank Stadium > Dec 31, 2023



Green Bay Packers 10	13	7	3 —	33
Minnesota Vikings 0	3	0	7 —	10
•				

Mir	nnes	ota Viking	s Starte	rs		(Green Bay Packers Starters							
OFFEI	NSE		DEFEN	ISE		0	FFENS	E		DEFEN	SE			
WR	18	J. Jefferson	OLB	99	D. Hunter	V	۷R	87	R. Doubs	DE	97	K. Clark		
LT	71	C. Darrisaw	OLB	91	P. Jones II	V	۷R	11	J. Reed	NT	93	T. Slaton		
LG	66	D. Risner	DL	90	J. Bullard	L	T	63	R. Walker	OLB	91	P. Smith		
C	56	G. Bradbury	DL	97	H. Phillips	L	G	74	E. Jenkins	ILB	7	Q. Walker		
RG	67	E. Ingram	DL	95	K. Tonga	C		71	J. Myers	ILB	58	I. McDuffie		
RT	75	B. O'Neill	LB	58	J. Hicks	R	IG .	76	J. Runyan	OLB	52	R. Gary		
TE	84	J. Oliver	LB	0	I. Pace Jr.	R	T.	50	Z. Tom	CB	25	K. Nixon		
WR	3	J. Addison	CB	21	A. Evans	T	E	85	T. Kraft	CB	26	C. Ballentine		
WR	17	K. Osborn	S	24	C. Bynum	V	VR.	80	B. Melton	CB	24	C. Valentine		
QB	16	J. Hall	S	44	J. Metellus	0	ΙB	10	J. Love	S	34	J. Owens		
RB	32	T. Chandler	S	22	H. Smith	R	B	33	A. Jones	S	26	D. Savage		

SCORING DRIVES

TEAM	QTR	TIME	SCORING PLAY	GB	MIN
Packers	1	06:43	A.Carlson 34 yd. Field Goal (12-64, 5:53)	3	0
Packers	1	05:10	J.Reed 33 yd. pass from J.Love (A.Carlson kick) (2-33, 0:48)	10	0
Vikings	2	09:25	G.Joseph 54 yd. Field Goal (7-40, 3:54)	10	3
Packers	2	03:59	J.Love 2 yd. run (A.Carlson kick) (10-75, 5:26)	17	3
Packers	2	80:00	J.Reed 25 vd. pass from J.Love (kick failed, wl) (3-37, 0:18)	23	3
Packers	3	00:49	B.Melton 9 yd. pass from J.Love (A.Carlson kick) (13-90, 8:00)	30	3
Vikinas	4	14:06	J.Mundt 6 yd. pass from N.Mullens (G.Joseph kíck) (2-7, 0:44)	30	10
Packers	4	06:11	A.Carlson 37 yd. Field Goal (13-57, 7:55)	33	10

Fackers 4 00.11	A.Garison St yu. Helu doai (13-31, 1.33)	10
GREEN E	BAY PACKERS	MINNESOTA VIKINGS	
PASSING Jordan Love Sean Clifford TOTAL	33 24 256 0/0 3 33t 0 125.3 1 1 37 0/0 0 37 0 118.8 34 25 293 0/0 3 37 0 128.7	Jaren Hall 10 5 67 3/28 0 20	T RTG 0 87.9 1 32.1 1 69.8
RUSHING Aaron Jones Patrick Taylor AJ Dillon Jordan Love Sean Clifford TOTAL	ATT YDS AVG LG TD 20 120 6.0 25 0 8 30 3.8 10 0 7 27 3.9 11 0 2 2 1.0 2t 1 2 -2 -1.0 -1 0 39 177 4.5 25 1	RUSHING ATT VDS AVG LG Ty Chandler 10 40 4.0 9 Alexander Mattison 3 17 5.7 9 Nick Mullens 1 6 6.0 6 Jaren Hall 2 4 2.0 5 TOTAL 16 6.7 4.2 9	0 0 0 0
RECEIVING BO Melton Jayden Reed Tucker Kraft Romeo Doubs Malik Heath Aaron Jones Ben Sims Samori Toure TOTAL	NO YDS AVG LG TD 6 105 17.5 37 1 6 89 14.8 33t 2 6 48 8.0 13 0 3 28 9.3 12 0 1 13 13.0 13 0 1 10 10.0 10 0 1 6 6.0 6 0 1 -6 -6.0 -6 0 25 293 11.7 37 3	RECEIVING	0 1 0 0
TOP DEFENSE Keisean Nixon Quay Walker Corey Ballentine	TOT SOLO AST SCK YDS INT 11 7 4 0.5 4.0 0 6 2 4 1.0 10.0 0 5 4 1 0.0 0.0 1	TOP DEFENSE TOT SOLO AST SCK YD Ivan Pace Jr. 11 5 6 0.0 0. Camryn Bynum 10 5 5 5.0 0.0 0. Pat Jones II 9 5 4 0.0 0.	0 0

Team Statistics	Packers	Vikings
First Downs	28	13
Brd-Down Eff. (Made/Att/Pct)	9/14/64%	3/10/30%
th-Down Eff. (Made/Att/Pct)	0/1/0%	0/2/0%
Total Net Yards	470	211
Total Plays	73	52
/ards Per Play	6.4	4.1
Rushes/Net Yards	39/177	16/67
Vet Passing	293	144
Pass Attempts/Completions	34/25	32/18
Had Intercepted	0	1
Sacked/Yards Lost	0/0	4/36
Punts/Average	2/49.5	4/51.3
Penalties/Yards	4/32	6/27

FIELD GOALS

Greg Joseph TOTAL

1/1

37:32

1/1

22:28

RESULTS

34G, 37G

FGM/FGA PERCENT

100.0

100.0

2-2 2-2

Fumbles/Lost

Possession Time

FIELD GOALS

Anders Carlson TOTAL

RESULTS

PERCENT

100.0 100.0

FGM/FGA

1-1

GAME SUMMARIES



WEEK 1 Philadelphia Eagles 34, Green Bay Packers 29 47,236 Corinthians Arena Sep 6, 2024



 Green Bay Packers
 6
 13
 7
 3
 —
 26

 Philadelphia Fagles
 0
 17
 14
 3
 —
 34

	шииогр	ma Lagico					 •••••••••••••••••••••••••••••••••••••••								
Ph	ila	delphia E	agles	s St	ar	ters	Gre	een	Bay	Packers	Sta	tarters			
OFFEN	SE		D	EFENSE			OFFENS	E			DEFEN	SE			
WR	11	A. Brown	D)E	0	B. Huff	WR	87	R. Doubs		DE	91	P. Smith		
TF	81	G Calcaterra	D	T	98	.I Carter	1T	63	B Walker		DT	93	T Slaton		

WR	11	A. Brown	DE	0	B. Huff	WR	87	R. Doubs	DE	91	P. Smith
TE	81	G. Calcaterra	DT	98	J. Carter	LT	63	R. Walker	DT	93	T. Slaton
TE	88	D. Goedert	DT	90	J. Davis	LG	74	E. Jenkins	DT	97	K. Clark
LT	68	J. Mailata	DT	93	M. Williams	C	71	J. Myers	DE	52	R. Gary
LG	69	L. Dickerson	LB	53	Z. Baun	RG	75	S. Rhyan	LB	7	Q. Walker
C	51	C. Jurgens	LB	17	N. Dean	RT	50	Z. Tom	LB	45	E. Wilson
RG	77	M. Becton	OLB	19	J. Sweat	TE	88	L. Musgrave	LB	58	I. McDuffie
RT	65	L. Johnson	CB	27	Q. Mitchell	TE	85	T. Kraft	CB	21	E. Stokes
WR	6	D. Smith	CB	2	D. Slay	WR	9	C. Watson	CB	23	J. Alexander
QB	1	J. Hurts	S	8	C. Gardner-Johnson	QB	10	J. Love	S	20	J. Bullard
RB	26	S. Barkley	S	32	R. Blankenship	RB	8	J. Jacobs	S	29	X. McKinney

OFFICIALS: Referee: Ronald Torbert (62), Umpire: Barry Anderson (20), Down Judge: Frank LeBlanc (44), Line Judge: Brian Bolinger (40), Field Judge: Ryan Dickson (25), Side Judge: Keith Washington (7), Back Judge: Tony Josseyn (67), Replay Official: Mike Chase, Replay Assistant: Jamie Alfleri-Tuss

	SCORING DRIVES									
TEAM	QTR	TIME	SCORING PLAY	GB	PHI					
Packers	1	08:26	B.Narveson 31 yd. Field Goal (5-6, 2:20)	3	0					
Packers	1	03:01	B.Narveson 23 yd. Field Goal (8-8, 4:05)	6	0					
Eagles	2	12:38	S.Barkley 18 yd. pass from J.Hurts (J.Elliott kick) (11-70, 5:23)	6	7					
Packers	2	10:16	J.Reed 33 yd. run (run failed) (5-70, 2:22)	12	7					
Eagles	2	05:34	S.Barkley 11 yd. run (J.Elliott kick) (9-70, 4:42)	12	14					
Packers	2	05:11	J.Reed 70 yd. pass from J.Love (B.Narveson kick) (3-70, 0:23)	18	14					
Eagles	2	00:00	J.Elliott 38 yd. Field Goal (15-57, 5:11)	19	17					
Eagles	3	14:09	A.Brown 67 yd. pass from J.Hurts (J.Elliott kick) (2-70, 0:51)	19	24					
Packers	3	11:55	C.Watson 2 yd. pass from J.Love (B.Narveson kick) (6-70, 2:14)	26	24					
Eagles	3	04:26	S.Barkley 2 yd. run (J.Elliott kick) (4-24, 1:42)	26	31					
Packers	4	07:52	B.Narveson 26 yd. Field Goal (10-79, 5:01)	29	31					
Eagles	4	00:27	J.Elliott 21 yd. Field Goal (16-67, 7:25)	29	34					

GREEN	BAY PA	CKERS	5		PHILA	DELPHIA E	AGLES	
PASSING	ATT CP	YDS SK/YD 1	D LG INT	RTG	PASSING	ATT CP YD	S SK/YD TD	LG INT RTG
Jordan Love	34 17	260 1/5	2 70t 1	83.0	Jalen Hurts	34 20 27	8 2/12 2	67t 2 80.3
Malik Willis	1 0	0 1/4	0 0 0;	39.6	TOTAL	34 20 27	8 2/12 2	67t 2 80.3
TOTAL	35 17	260 2/9	2 70t 1 8	80.7				
RUSHING	ATT	YDS AV		TD	RUSHING	ATT	YDS AVG	LG TD
Josh Jacobs	16	84 5	.3 32	0	Saquon Barkley	24	109 4.5	34 2
Emanuel Wilson	4	46 11	.5 18	0	Jalen Hurts	13	33 2.5	8 0
Jayden Reed	1	33 33	.0 33t	1	Kenneth Gainwell	1	2 2.0	2 0
TOTAL	21	163 7	.8 33t	1	TOTAL	38	144 3.8	34 2
RECEIVING	NO	YDS AV	G LG	TD	RECEIVING	NO '	YDS AVG	LG TD
Jayden Reed	4	138 34	.5 70t	1	DeVonta Smith	7	84 12.0	25 0
Romeo Doubs	4	50 12	.5 19	0	A.J. Brown	5	119 23.8	67t 1
Christian Watson	3	13 4		1	Dallas Goedert	4	31 7.8	21 0
Tucker Kraft	2	37 18		0	Saquon Barkley	2	23 11.5	18t 1
Josh Jacobs	2	20 10		0	Grant Calcaterra	1	11 11.0	11 0
Emanuel Wilson	2	2 1	-	0	Kenneth Gainwell	1	10 10.0	10 0
TOTAL	17	260 15	.3 70t	2	TOTAL	20	278 13.9	67t 2
TOP DEFENSE	TOT S	OLO AST	SCK YDS	INT	TOP DEFENSE	TOT SOL	.O AST SCI	K YDS INT
Javon Bullard	11	7 4	0.0 0.0	0	Zack Baun		11 4 2.0	
Quay Walker	11	7 4	0.0 0.0	0	Reed Blankenship	8	4 4 0.0	
Keisean Nixon	7	6 1	1.0 6.0	0	Quinyon Mitchell	5	4 1 0.0	0 0.0 0
FIELD GOALS	FGM/FGA PI	ERCENT	RESU	JLTS	FIELD GOALS	FGM/FG/	A PERCENT	RESULTS
Brayden Narveson	3-4	75.0 31	G, 23G, 43RU,	26G	Jake Elliott	2-2	2 100.0	38G, 21G
TOTAL	3-4	75.0			TOTAL	2-2	2 100.0	l

SAO PAULO (AP) — Saquon Barkley scored three touchdowns Friday night in the first NFL game in South America and led the Eagles to a 34-29 victory over the Green Bay Packers, who lost quarterback Jordan Love to an injury in the closing seconds. Barkley usuable for 109 yards and scored on an 18-yard catch and runs of 11 and 2 yards. Jalen Hurts was 20 of 34 for 278 yards with two touchdowns and two interceptions for the Eagles. Green Bay's Jayden Reed scored on a 33-yard jet sweep and a 70-yard reception, which was the longest touchdown completion of Love's career. Reed became the first player to have a touchdown catch of 30-plus yards and a touchdown run of 30-plus yards and a touchdown run of 30-plus yards and a touchdown run of 30-plus yards in a season opener since Hall of Famer Jim Brown of the Cleveland Browns against Washington in 1963. Love went 17 of 34 for 280 yards with two touchdowns and an interception. Philadelphia committed turnovers on each of its first two series, enabling Green Bay to start back-to-back drives in the red zone, but the Packers settled of field goals both times. The offenses took over in the second and third quarters. Six of seven possessions resulted in touchdowns.

Team Statistics	Packers	Eagles
First Downs	19	25
3rd-Down Eff. (Made/Att/Pct)	3/11/27%	4/14/29%
4th-Down Eff. (Made/Att/Pct)	1/1/100%	1/1/100%
Total Net Yards	414	410
Total Plays	58	74
Yards Per Play	7.1	5.5
Rushes/Net Yards	21/163	38/144
Net Passing	251	266
Pass Attempts/Completions	35/17	34/20
Had Intercepted	1	2
Sacked/Yards Lost	2/9	2/12
Punts/Average	2/37.0	2/50.5
Penalties/Yards	10/71	7/57
Fumbles/Lost	1/0	2/1
Possession Time	27:13	32:47

GAME SUMMARIES



OTR

TIME

10:30

03:18

08:25

RB 28 J. Taylor

TEΔM

Packers

Packers

Packers

WEEK 2

Green Bay Packers 16, Indianapolis Colts 10 77,827 🐑 Lambeau Field 🕞 Sep 15, 2024



GB

0

ō 10

0 13

20 J. Bullard

Indiananolis Colts Green Bay Packers 10

In	Indianapolis Colts Starters								Green Bay Packers Starters							
OFFEN	SE		DEFENS	Ε			OFFENS	E			DEFEN	SE				
LT	79	B. Raimann	DE	94	T. Lewis		WR	9	C. Watson		DE	91	P. Smith			
LG	56	Q. Nelson	DT	96	T. Bryan		LT	63	R. Walker		T	97	K. Clark			
C	78	R. Kelly	NT	90	G. Stewart		LG	74	E. Jenkins		TC	93	T. Slaton			
RG	75	W. Fries	DE	51	K. Paye		C	71	J. Myers		DE	52	R. Gary			
RT	72	B. Smith	WLB	45	E. Speed		RG	75	S. Rhyan	L	.B	7	Q. Walker			
TE	85	D. Ogletree	MLB	44	Z. Franklin		RT	50	Z. Tom	L	.B	58	I. McDuffie			
WR	10	A. Mitchell	CB	40	J. Jones		TE	88	L. Musgrave	(CB	23	J. Alexander			
WR	14	A. Pierce	CB	23	K. Moore II		TE	85	T. Kraft		CB	21	E. Stokes			
WR	11	M. Pittman Jr.	CB	33	S. Womack III		WR	87	R. Doubs	(CB	25	K. Nixon			
QB	5	A. Richardson	FS	25	R. Thomas II		QB	2	M. Willis	8	3	29	X. McKinney			

vn Hochuli (83), Umpire: Terry Killens Jr. (77), Down Judge: Patrick Holt (106), Line Judge: Tim Podraza (47), Field Judge: Jason Ledet (72), Side Judge: Jim Quirk (5), Back Judge: Jimmy Russell es Nicholson, Renlaw Assistant, Adam Charles OFFICIALS: B **SCORING DRIVES**

RB

J. Jacobs

N. Cross

B.Narveson 46 yd. Field Goal (8-42, 4:30)

B.Narveson 42 yd. Field Goal (7-23, 3:55)

D.Wicks 14 yd. pass from M.Willis (B.Narveson kick) (11-82, 6:21)

20

SCORING PLAY

Colts	3	04:32	M.G	ay 34	4 yd. Fi	eld Goa	I (7-5	4, 3:	53)									3	13
Packers	4	10:50	B.Na	rves	on 34	yd. Field	d Goal	(7-4	4, 3:	22)								3	16
Colts	4	01:47	A.Pie	erce	4 yd. p	ass fro	m A.R	ichar	rdson	(M.Gay	kick) (12-65, 2:23)							10	16
	IND	IANA	POL	.IS	C	OLT	S				GREE	N BAY	P	AC	KEF	เร			
PASSING			ATT	СР	YDS	SK/YD	TD	LG	INT	RTG	PASSING	ATT	CP	YDS	SK/YD	TD	LG	INT	RTG
Anthony Richar	dson		34	17	204	1/6	1	30	3	41.8	Malik Willis	14	12	122	0/0	- 1	39	0	126.8
TOTAL			34	17	204	1/6	1	30	3	41.8	TOTAL	14	12	122	0/0	1	39	0	126.8
RUSHING			А	TT	YD	S	AVG		LG	TD	RUSHING	,	ATT	Υ	DS	AVG		LG	TD
Jonathan Taylo	r			12	10	03	8.6		29	0	Josh Jacobs		32	1	51	4.7		34	0
Anthony Richar	dson			4	3	37	9.3		21	0	Malik Willis		6		41	6.8		19	0
Trey Sermon				2		0	0.0		4	0	Jayden Reed		2		37	18.5		22	0
TOTAL				18	14	10	7.8		29	0	MarShawn Lloyd		6		15	2.5		5	0
											Emanuel Wilson		5		9	1.8		4	0
											Bo Melton		2		8	4.0		16	0
											TOTAL		53	2	61	4.9		34	0
RECEIVING			N	10	YD	S	AVG	1	LG	TD	RECEIVING		10	YE	S	AVG		LG	TD
Alec Pierce				5	5	6	11.2		18	1	Romeo Doubs		3			20.7		39	0
Michael Pittmar	ı Jr.			3	2	1	7.0		11	0	Dontayvion Wicks		3	2	26	8.7		14t	1
Jonathan Taylo	r			2	3	2	16.0		18	0	Tucker Kraft		2	1	6	8.0		17	0
Adonai Mitchell				1	3		30.0		30	0	Jayden Reed		2		9	4.5		9	0
Mo Alie-Cox				1	2		22.0		22	0	Luke Musgrave		1		6	6.0		6	0
Ashton Dulin				1	1		13.0		13	0	MarShawn Lloyd		1		3	3.0		3	0
Drew Ogletree				1	1		12.0		12	0	TOTAL		12	12	22	10.2		39	1
Kylen Granson				1		9	9.0		9	0									
Trey Sermon				1		7	7.0		7	0									
Tyler Goodson				1		2	2.0		2	0									
TOTAL				17	20	4	12.0		30	1									
TOP DEFENSE			T01	г :	SOLO	AST	SCI	K 1	YDS	INT	TOP DEFENSE	TO	Т	SOLO	AST	SC	CK	YDS	INT

Quay Walker

Javon Bullard

FIELD GOALS

TOTAL

Brayden Narveson

Isaiah McDuffie

GREEN BAY, Wis. (AP) — With plenty of help from his new teammates, Malik Willis went out and led the Packers to a victory over the Indianapolis Colts, 16-10, on Sunday. Acquired by Green Bay on Aug. 27 in a trade from Tennessee, Willis threw his first career touchdown pass to help the Packers withstand the absence of the injured Jordan Love. Willis played efficiently and went 12 of 14 for 122 yards, including a 14-yard touchdown pass to Dontayvion Wicks. Brayden Narveson went 3 of 4 on field-goal attempts to account for Green Bay's other points. Josh Jacobs ran for 151 yards on 32 carries to lead Green Bay's 261-yard rushing attack. The Packers gained 164 yards rushing in the first quarter alone, the highest first-quarter total for any NFL team since the Denver Broncos had 167 in the opening period of a 41-23 loss to the New England Patriots on Dec. 18, 2011. By halftime, the Packers had 237 yards rushing on 34 carries. The defense hounded Anthony Richardson into three interceptions. Indianapolis' Jonathan Taylor rushed for 103 yards on 12 carries, but didn't touch the ball in the fourth quarter. Richardson was 17 of 34 for 204 yards with one touchdown to go along with his three interceptions. Richardson also ran for 37 yards on four carries. Packers rookie Evan Williams intercepted a Hail Mary attempt from the Indianapolis 41 to end the game.

15 10 5 nη nη 0

11 8 3 0.0 0.0 0

10

FGM/FGA

1.2

1-2

5 0.0 0.0 0

PERCENT

50.0

50.0

RESULTS

34G, 50WL

Team Statistics	Colts	Packers
First Downs	19	19
3rd-Down Eff. (Made/Att/Pct)	2/9/22%	10/17/59%
4th-Down Eff. (Made/Att/Pct)	1/2/50%	0/0/0%
Total Net Yards	338	383
Total Plays	53	67
Yards Per Play	6.4	5.7
Rushes/Net Yards	18/140	53/261
Net Passing	198	122
Pass Attempts/Completions	34/17	14/12
Had Intercepted	3	0
Sacked/Yards Lost	1/6	0/0
Punts/Average	3/53.7	3/46.3
Penalties/Yards	3/20	6/50
Fumbles/Lost	3/0	2/1
Possession Time	19:49	40:11

6 6 0 0.0 0.0 0

5 3

FGM/FGA PERCENT

3.4 75.0

3-4 75.0 0.0 0.0 0

0.0 0.0 0

RESULTS

46G, 42G, 34G, 45WR

Nick Cross

F.J. Speed

Zaire Franklin

FIELD GOALS

Matt Gay

TOTAL

GAME SUMMARIES



OTR TIME

1

12:25

SCORING PLAY

M.Willis 5 yd. run (B.Narveson kick) (6-70, 2:35)

TEΔM

Packers

WEEK 3 Green Bay Packers 30, Tennessee Titans 14 67,322 Nissan Stadium Sep 22, 2024



TEN

 Green Bay Packers
 17
 3
 7
 3
 —
 30

 Tennessee Titans
 7
 0
 7
 0
 —
 14

Te	nne	essee Titans	Start	ers		Gr	een	Bay Paci	cers St	arte	ers
OFFEN	SE		DEFENS	SE		OFFEN	SE		DEFEN	SE	
WR	16	T. Burks	NT	93	T. Sweat	WR	87	R. Doubs	DE	91	P. Smith
TE	81	J. Whyle	DT	98	J. Simmons	LT	63	R. Walker	DT	97	K. Clark
LT	55	J. Latham	OLB	49	A. Key	LG	74	E. Jenkins	DT	93	T. Slaton
LG	77	P. Skoronski	ILB	56	K. Murray Jr.	C	71	J. Myers	DE	52	R. Gary
C	79	L. Cushenberry III	OLB	58	H. Landry III	RG	75	S. Rhyan	LB	7	Q. Walker
RG	75	D. Radunz	LB	53	E. Jones IV	RT	50	Z. Tom	LB	45	E. Wilson
RT	78	N. Petit-Frere	CB	13	C. Awuzie	WR	11	J. Reed	LB	58	I. McDuffie
0L	71	J. Duncan	CB	38	L. Sneed	WR	9	C. Watson	CB	23	J. Alexander
TE	84	N. Vannett	S	28	Q. Diggs	TE	85	T. Kraft	CB	21	E. Stokes
QB	8	W. Levis	S	33	J. Adams	QB	2	M. Willis	S	29	X. McKinney
RB	20	T. Pollard	S	37	A. Hooker	RB	8	J. Jacobs	S	20	J. Bullard

OFFICIALS: Referee: Clay Martin (19), Umpire: James Carter III (73), Down Judge: Jerod Phillips (6), Line Judge: Brian Perry (170), Field Judge: Dave Hawkshaw (107), Side Judge: Alonzo Ramsey III (80), Back Judge: Gree Wisson (119), Replay Official: Brian Matoren

SCORING DRIVES

Packers	- 1	12:25	M.Willi	is 5 yd. ru	n (B.Na	rveso	ın kick) ı	(6-70, 2:	:35)							/	U
Titans	1	07:15	N.Vann	nett 1 yd.	pass fro	m W.	Levis (N	I.Folk ki	ck) (10	0-70, 5:10)						7	7
Packers	1	01:05	B.Narv	eson 21 y	d. Field	Goal	(11-67,	6:10)								10	7
Packers	1	00:51	J.Alexa	ınder 35 y	d. inter	ceptio	n returr	(B.Nan	veson	kick)						17	7
Packers	2	00:00	B.Narv	eson 26 y	d. Field	Goal	(12-67,	6:02)		,						20	7
Packers	3	08:25	Em.Wil	Ison 30 yo	d. pass t	rom I	M.Willis	(B.Narv	eson l	kick) (5-36, 3:13)						27	7
Titans	3	04:55	D.Hopk	kins 11 vd	l. pass f	rom \	N.Levis	(N.Folk	kick) (7-68, 3:30)						27	14
Packers	4	03:29		eson 47 y					- , (30	14
								,									
	GR	REEN	BAY	PAC	KER	S				TEN	INESSE	E 1	ΓIT/	NS			
PASSING			ATT (CP YDS	SK/YD	TD	LG IN	r rtg	ì	PASSING	ATT	CP	YDS	SK/YD T) LG	INT	RTG
Malik Willis			19	13 202	3/12	1	37 (120.9	9	Will Levis	34	26	260	8/56	2 29	2	92.8
TOTAL			19	13 202	3/12	1	37 (120.9	9	TOTAL	34	26	260	8/56	2 29	2	92.8
RUSHING			AT	TT YI	DS	AVG	LG	TD)	RUSHING		ATT	YD	S AV	3	LG	TD
Malik Willis				6	73	12.2	29	- 1	1	Tony Pollard		6	1-	4 2.	3	4	0
Emanuel Wilson			1	12	50	4.2	10		0	Will Levis		3	13	2 4.	0	8	0
Josh Jacobs			1	14	43	3.1	10)	Tyjae Spears		2		7 3.	5	6	0
Jayden Reed				2	19	9.5	15)	TOTAL		11	3	3 3.	D	8	0
Chris Brooks				3	3	1.0	3)								
TOTAL			3	37 1	88	5.1	29	1	1								
RECEIVING			NO			AVG	LG			RECEIVING		NO	YDS			LG	TD
Jayden Reed				4 5	0	12.5	30	()	DeAndre Hopkins		6	73	12.	2	20	1
Christian Watson						33.5	37			Tyjae Spears		4	54			29	0
Emanuel Wilson					15	17.5	30t	1	1	Josh Whyle		4	43		3	23	0
Tucker Kraft			:	2 2	24	12.0	21)	Tyler Boyd		3	33			20	0
Romeo Doubs						18.0	18			Tony Pollard		3	15)	12	0
Josh Jacobs				1	5	5.0	5	()	Chig Okonkwo		2	15	7.	5	8	0
Luke Musgrave					3	3.0	3			Nick Vannett		2	9		5	8	1
TOTAL			13	3 20	12 1	15.5	37	1	1	Treylon Burks		1	9	9.0)	9	0
										Calvin Ridley		1	9	9.0)	9	0
										TOTAL		26	260	10.0)	29	2
TOD DEFENOE									_	TOD DEFENOE		_				v-n-o	
TOP DEFENSE			TOT	SOLO	AST	SC				TOP DEFENSE	TO		SOLO		CK	YDS	INT
Isaiah McDuffie			9		3	0.				Ernest Jones IV		3	10		0.0	0.0	0
Quay Walker			6	3	3	0.			-	Quandre Diggs		8	7		0.0	0.0	0
Eric Stokes			5	5	0	0.	.0 0.	.0 0	J	Kenneth Murray Jr.		8	5	3	2.0	10.0	0
FIELD GOALS			FGI	VI/FGA	PERCE	NT	В	ESULTS	s	FIELD GOALS		FGM/	FGA	PERCE	ΝT	RES	SULTS
Brayden Narveso	on			3-3	100			6G, 47G			No Field				•		
TOTAL				3-3	100			,	_								
					.00												

NASHVILLE. Tenn. (AP) — Malik Willis ran for a bouchdown and threw for a score, leading the Packers to a 30-14 rout of the Tennessee Titans on Sunday, Willis accounted for 134 of the Packers' 137 yards in the first quarter. He finished with 202 yards passing and 73 rushing. Two-time Pro Bowl cornerback Jaire Alexander scored a touchdown on his first career pick-6 late in the first quarter, helping Green Bay lead, 17-7, after 15 minutes and 20-7 at halftime. The Packers had eight sacks, their most since getting nine at Chicago on Jan. 2, 2005. They also forced three turnovers. Will Levis threw two TD passes, one to Nick Vannett and the other to DeAndre Hopkins. Tennessee's defense forced its first three-and-out after Hopkins' TD pulled the Titans within 27-14. Levis drove the Titans to the Green Bay 31, but was sacked two plays later by Kingsley Enagbare. Lukas Van Ness recovered the Tumble near midfield. Green Bay came in leading the NFL with five interceptions and six takeavays. Now the Packers have seven picks through three games, matching their total from all of 2023. Xavier McKinney got the other interception in the final minutes.

Team Statistics	Packers	Titans
First Downs	16	18
3rd-Down Eff. (Made/Att/Pct)	5/14/36%	3/9/33%
4th-Down Eff. (Made/Att/Pct)	0/0/0%	0/1/0%
Total Net Yards	378	237
Total Plays	59	53
Yards Per Play	6.4	4.5
Rushes/Net Yards	37/188	11/33
Net Passing	190	204
Pass Attempts/Completions	19/13	34/26
Had Intercepted	0	2
Sacked/Yards Lost	3/12	8/56
Punts/Average	5/48.8	4/46.8
Penalties/Yards	10/75	2/15
Fumbles/Lost	0/0	1/1
Possession Time	32:28	27:32

National Football League Game Summary

NFL Copyright © 2024 by The National Football League. All rights reserved. This summary and play-by-play is for the express purpose of assisting media in their coverage of the game; any other use of this material is prohibited without the written permission of the National Football League.

	y, 9/22/20	024		Green Bay Pac at Nissar		at Tennes m, Nashville,		e Titans		S	start	Time: 12:02	PM CDT
				Gam	e Day \	Weather —							
Game Weath	er: Cloud	lv						Temp: 87	7° F (30.6° C) H	lumi	iditv:	52%, Wind:	N 8 mpl
Open Stadiu									. (door Weathe	
•					065-								
					— Offic								
		artin, Clay	. ,	•		II, James (73	3)		Down Judge: P				
	-	rry, Brian		Field Judge:					Side Judge: R	Ram:	sey I	II, A l onzo (80))
Back Ji	udge: Wi	lson, Gre	g (119)	Replay Official:	Matore	en, Brian (0)							
					— Line	ups ———							
		Gr	een Bay Packers					Tei	nessee Titans	s			
	Offens		•	Defense				Offense				Defense	
WR 8	7 R.Doub	s	DE	91 P.Smith		WR	16	T.Burks		NT	93	T.Sweat	
LT 63	3 R.Walk	er	DT	97 K.Clark		TE	81	J.Whyle	1	DT	98	J.Simmons	
LG 7	4 E.Jenki	ns	DT	93 T.Slaton		LT	55	J.Latham	0	LB	49	A.Key	
C 7	1 J.Myers	5	DE	52 R.Gary		LG	77	P.Skoronski	I	ΙLΒ	56	K.Murray	
RG 7	5 S.Rhya	n	LB	7 Q.Walker		С	79	L.Cushenberry	0	LB	58	H.Landry	
RT 5	2.Tom		LB	45 Er Wilson		RG	75	D.Radunz		LB	53	E.Jones	
WR 1	1 J.Reed		LB	58 I.McDuffie		RT	78	N.Petit-Frere		CB	13	C. Awuzie	
WR !	9 C.Wats	on	CB	23 J Alexander		OL	71	J.Duncan		CB	38	L.Sneed	
TE 8	5 T.Kraft		CB	21 E.Stokes		TE	84	N.Vannett		S	28	Q.Diggs	
QB :	2 M.Willis	5	S	29 X.McKinney		QB	8	W.Levis		S	33	J.Adams	
RB 8	B J.Jacob	S	S	20 J.Bullard		RB	20	T.Pollard		S	37	A.Hooker	
				CB 22 R.Rochell, CB 25 1 Em.Wilson, S 33	5			B 2 T.Spears, P		e, K			Creary,
K Nixon, CB : E Williams, S A Mosby, DL T 73 A Dillard	26 C.Balle 39 Z.And 55 K.Ena 1, T 76 K.	entine, RE derson, LS igbare, LE Telfort, V	h, P 19 D.Whelan, 0 3 30 C.Brooks, RB 3 5 42 M.Orzech, K 44 3 56 E.Cooper, LB 5	1 Em. Wilson, S 33 I B.Narveson, DL 53 9 T.Hopper, C/G 62 J.I 88 L.Musgrave, TE 89	Monk,	D Hopkins, V CB 29 J Brow M Brown, LS 69 S Joseph,	VR 1 vnlee 46 I , OL		4 R.Stonehouse Ikhine, WR 19 J nut, CB 39 D.Ba Gibbens, LB 57 L /R 83 T.Boyd, T	e, K J.Jac aker L.Gif E 85	ksor , LB fford 5 C.C	n, CB 21 R.Mo 41 O.Reese, ! , OL 60 D.Bru Okonkwo, DL	5 44 nskill, D
K Nixon, CB : E Williams, S A Mosby, DL T 73 A Dillard	26 C.Balle 39 Z.And 55 K.Ena 1, T 76 K.	entine, RE derson, LS gbare, LE Telfort, V less, DL S	h, P 19 D.Whelan, 0 3 30 C.Brooks, RB 3 6 42 M.Orzech, K 44 8 56 E.Cooper, LB 5 VR 80 B.Melton, TE	1 Em. Wilson, S 33 I B.Narveson, DL 53 9 T.Hopper, C/G 62 J.I 88 L.Musgrave, TE 89	Monk,	D Hopkins, V CB 29 J Brow M Brown, LS 69 S Joseph,	VR 1 vnlee 46 I , OL	B 2 T.Spears, P. 5 N.Westbrook- e, RB 36 J.Chest M.Cox, LB 50 J.C 76 A.Rupcich, W 2 J.Harrell, DL 9	4 R.Stonehouse Ikhine, WR 19 J nut, CB 39 D.Ba Gibbens, LB 57 L /R 83 T.Boyd, T	e, K I.Jac eker L.Gif E 8!	ksor , LB fford 5 C.C	n, CB 21 R.Mo 41 O.Reese, ! , OL 60 D.Bru Okonkwo, DL	5 44 nskill, D
K Nixon, CB : E Williams, S A Mosby, DL T 73 A Dillard	26 C.Balle 39 Z.And 55 K.Ena d, T 76 K. 0 L.Van N	entine, RE derson, LS gbare, LE Telfort, V less, DL S	h, P 19 D.Whelan, 6 3 30 C.Brooks, RB 3 6 42 M.Orzech, K 44 8 56 E.Cooper, LB 5 VR 80 B.Melton, TE 94 K.Brooks, DL 95	1 Em. Wilson, S 33 I B.Narveson, DL 53 9 T.Hopper, C/G 62 J.I 88 L.Musgrave, TE 89	Monk,	D Hopkins, V CB 29 J Brow M Brown, LS 69 S Joseph,	VR 1 vnlee 46 I OL LB 9	B 2 T.Spears, P 5 N.Westbrook- e, RB 36 J.Chest M.Cox, LB 50 J.C 76 A.Rupcich, W 2 J.Harrell, DL 9	4 R.Stonehouse Ikhine, WR 19 J nut, CB 39 D.Ba Gibbens, LB 57 L /R 83 T.Boyd, T 7 J.Lynch, OLB	e, K I.Jac eker L.Gif E 8!	ksor , LB fford 5 C.C	n, CB 21 R.Mo 41 O.Reese, ! , OL 60 D.Bru Okonkwo, DL	5 44 nskill, D
K Nixon, CB E Williams, S A Mosby, DL T 73 A Dillard B Sims, DL 9	26 C.Balle 39 Z.And 55 K.Ena d, T 76 K. 0 L.Van N	entine, RE derson, LS gbare, LE Telfort, V less, DL S	h, P 19 D.Whelan, 30 C.Brooks, RB 3 6 42 M.Orzech, K 44 8 56 E.Cooper, LB 5 WR 80 B.Melton, TE 14 K.Brooks, DL 95 Did Not Play	1 Em. Wilson, S 33 I B.Narveson, DL 53 9 T.Hopper, C/G 62 J.I 88 L.Musgrave, TE 89	Monk,	D.Hopkins, V CB 29 J.Brov M.Brown, LS 69 S.Joseph, K.Coburn, O	VR 1 vnlee 46 I OL LB 9	B 2 T.Spears, P 5 N.Westbrook- e, RB 36 J.Chest M.Cox, LB 50 J.C 76 A.Rupcich, W 2 J.Harrell, DL 9	4 R. Stonehouse Ikhine, WR 19 J nut, CB 39 D. Ba Gibbens, LB 57 L /R 83 T. Boyd, T 7 J. Lynch, OLB Did Not Play	e, K I.Jac eker L.Gif E 8!	ksor , LB fford 5 C.C	n, CB 21 R.Mo 41 O.Reese, ! , OL 60 D.Bru Okonkwo, DL	5 44 nskill, D
K.Nixon, CB : E.Williams, S A.Mosby, DL T 73 A.Dillard B.Sims, DL 9	26 C.Balle 39 Z.And 55 K.Ena d, T 76 K. 0 L.Van N rd	entine, RE derson, LS gbare, LE Telfort, V less, DL 9	h, P 19 D.Whelan, I 30 C.Brooks, RB 3 42 M.Orzech, K 4 56 E.Cooper, LB 5 VR 80 B.Melton, TE 14 K.Brooks, DL 95 Did Not Play — Not Active — e, S 27 K.Oladapo,	1 Em. Wilson, S 33 I B.Narveson, DL 53 9 T.Hopper, C/G 62 J.I 88 L.Musgrave, TE 89	Monk,	D.Hopkins, V CB 29 J.Brov M.Brown, LS 69 S.Joseph, K.Coburn, O	VR 1 vnlee 46 I OL LB 9 dolph	B 2 T.Spears, P 5 N.Westbrook- e, RB 36 J.Chest M.Cox, LB 50 J.C 76 A.Rupcich, W 2 J.Harrell, DL 9	4 R.Stonehouse Ikhine, WR 19 J nut, CB 39 D.Ba Jibbens, LB 57 I /R 83 T.Boyd, T 7 J.Lynch, OLB Did Not Play Not Active B 42 C.Murphy,	e, K I Jac aker L Gif E 85 99 /	ksor , LB fford 5 C.C A.Ga	n, CB 21 R.Mc 41 O.Reese, : , OL 60 D.Bru Dkonkwo, DL ye	5 44 nskill, D 91
K.Nixon, CB : E.Williams, S A.Mosby, DL T 73 A.Dillard B.Sims, DL 9 QB 6 S.Cliffo	26 C.Balle 39 Z.And 55 K.Ena d, T 76 K. 0 L.Van N rd	entine, RE derson, LS gbare, LE Telfort, V less, DL 9	h, P 19 D.Whelan, I 30 C.Brooks, RB 3 42 M.Orzech, K 4 56 E.Cooper, LB 5 VR 80 B.Melton, TE 14 K.Brooks, DL 95 Did Not Play — Not Active — e, S 27 K.Oladapo,	1 Em. Wilson, S 33 B. Narveson, DL 53 9 T. Hopper, C/G 62 J.I 88 L. Musgrave, TE 89 D. Wyatt	Monk,	D.Hopkins, V CB 29 J.Brov M.Brown, LS 69 S.Joseph, K.Coburn, O	VR 1 vnlee 46 I , OL LB 9 dolph	B 2 T.Spears, P 5 N.Westbrook- e, RB 36 J.Chest M.Cox, LB 50 J.C 76 A.Rupcich, W 2 J.Harrell, DL 9	4 R.Stonehouse Ikhine, WR 19 J nut, CB 39 D.Ba Jibbens, LB 57 I /R 83 T.Boyd, T 7 J.Lynch, OLB Did Not Play Not Active B 42 C.Murphy,	e, K I Jac aker L Gif E 85 99 /	ksor , LB fford 5 C.C A.Ga	n, CB 21 R.Mc 41 O.Reese, : , OL 60 D.Bru Dkonkwo, DL ye	5 44 nskill, D 91
K.Nixon, CB : E.Williams, S : A.Mosby, DL T 73 A.Dillard B.Sims, DL 9 QB 6 S.Cliffo QB 10 J.Love J.Morgan, T	26 C.Balle 39 Z.And 55 K.Ena d, T 76 K. 0 L.Van N rd	entine, RE derson, LS gbare, LE Telfort, V less, DL 9	h, P 19 D.Whelan, I 30 C.Brooks, RB 3 42 M.Orzech, K 4 56 E.Cooper, LB 5 VR 80 B.Melton, TE 14 K.Brooks, DL 95 Did Not Play — Not Active — e, S 27 K.Oladapo,	1 Em. Wilson, S 33 B.Narveson, DL 53 9 T.Hopper, C/G 62 J.I 88 L.Musgrave, TE 89 D.Wyatt DL 57 B.Cox, T/G 77	Monk,	D.Hopkins, V CB 29 J.Brov M.Brown, LS 69 S.Joseph, K.Coburn, O QB 11 M.Ruc DB 24 J.Woo J.Ojukwu, TI	VR 1 vnlee 46 I , OL LB 9 dolph	B 2 T.Spears, P 5 N.Westbrook- e, RB 36 J.Chest M.Cox, LB 50 J.C 76 A.Rupcich, W 2 J.Harrell, DL 9	4 R.Stonehouse Ikhine, WR 19 J nut, CB 39 D.Ba Jibbens, LB 57 I /R 83 T.Boyd, T 7 J.Lynch, OLB Did Not Play Not Active B 42 C.Murphy,	e, K I Jac aker L Gif E 85 99 /	ksor , LB fford 5 C.C A.Ga	n, CB 21 R.Mc 41 O.Reese, : , OL 60 D.Bru Dkonkwo, DL ye	5 44 nskill, D 91
K.Nixon, CB : E.Williams, S A.Mosby, DL T 73 A.Dillard B.Sims, DL 9 QB 6 S.Cliffo QB 10 J.Love J.Morgan, T	26 C.Balle 39 Z.And 55 K.Ena d, T 76 K. 0 L.Van N rd	entine, RE derson, LS gbare, LE Telfort, V less, DL 9	h, P 19 D.Whelan, 13 O.Ebrooks, RB 3 42 M.Orzech, K4 15 6 E.Cooper, LB 5 WR 80 B.Melton, TE 14 K.Brooks, DL 95 Did Not Play — Not Active — e, S 27 K.Oladapo, C.Wooden	1 Em. Wilson, S 33 B.Narveson, DL 53 9 T.Hopper, C/G 62 J.I 88 L.Musgrave, TE 89 D.Wyatt DL 57 B.Cox, T/G 77	Monk,	D.Hopkins, V CB 29 J.Brov M.Brown, LS 69 S.Joseph, K.Coburn, O QB 11 M.Ruc DB 24 J.Woo J.Ojukwu, TI	VR 1 vnlee 46 I , OL LB 9 dolph	B 2 T.Spears, P 5 N.Westbrook- e, RB 36 J.Chest M.Cox, LB 50 J.C 76 A.Rupcich, W 2 J.Harrell, DL 9	4 R.Stonehouse Ikhine, WR 19 J nut, CB 39 D.Ba Jibbens, LB 57 I /R 83 T.Boyd, T 7 J.Lynch, OLB Did Not Play Not Active B 42 C.Murphy,	e, K 1.Jac aker L.Gif E 85 99 /	ksor , LB fford 5 C.C A.Ga	n, CB 21 R.Mc 41 O.Reese, : , OL 60 D.Bru Dkonkwo, DL ye	6 44 nskill, D 91 61
K.Nixon, CB : E.Williams, S A.Mosby, DL T 73 A.Dillard B.Sims, DL 9 QB 6 S.Cliffo QB 10 J.Love J.Morgan, T	26 C.Balle 39 Z.And 55 K.Ena 1, T 76 K. 0 L.Van N rd	entine, RE derson, LS gbare, LE Telfort, V less, DL 9	h, P 19 D.Whelan, 1, 30 C.Brooks, R8 3 24 M.Orzech, K 4 156 E.Cooper, L8 5 W. 88 B.Melbor, 14 K.Brooks, DL 95 Did Not Play Not Active — e, S 27 K.Oladapo, C.Wooden (21) (26)	1 Em. Wilson, S 33 B.Narveson, DL 53 9 T.Hopper, C/G 62 J.I 88 L.Musgrave, TE 89 D.Wyatt DL 57 B.Cox, T/G 77	Monk,	D.Hopkins, V CB 29 J.Brov M.Brown, LS 69 S.Joseph, K.Coburn, O QB 11 M.Ruc DB 24 J.Woo J.Ojukwu, Ti de () & misse	VR 1 vnlee 46 I , OL LB 9 dolph	B 2 T.Spears, P 5 N.Westbrook- , RB 36 J.Chest M.Cox, LB 50 J.C 76 A.Rupcich, W 2 J.Harrell, DL 9	4 R.Stonehouse Ikhine, WR 19 J nut, CB 39 Des Sibbens, LB 57 I R 83 T.Boyd, T 7 J.Lynch, OLB Did Not Play Not Active LB 42 C.Murphy, son, TE 89 T.Od	e, K I Jac aker L Git E 8! 99 /	ksor , LB fford 5 C.C A.Ga	n, CB 21 R.Mc 41 O.Reese, I, OL 60 D.Bru Okonkwo, DL ye	644 nskill, D 91 61
K.Nixon, CB : E.Williams, S A.Mosby, DL T 73 A.Dillard B.Sims, DL 9 QB 6 S.Cliffo	26 C.Balle 39 Z.And 55 K.Ena 1, T 76 K. 0 L.Van N rd rd c, CB 24 C	entine, RE derson, LS gbare, LE Telfort, V dess, DL S	h, P 19 D.Whelan, 130 C.Brooks, R8 3 42 M.Orzech, K 44 56 E.Cooper, L8 5 WR 80 B.Melton, TE 14 K.Brooks, DL 95 Did Not Play — Not Active — e, S 27 K.Oladapo, C.Wooden (21) (26)	1 Em. Wilson, S 33 B.Narveson, DL 53 9 T.Hopper, C/G 62 J.I 88 L.Musgrave, TE 89 D.Wyatt DL 57 B.Cox, T/G 77	Monk,	D.Hopkins, V CB 29 J.Brov M.Brown, LS 69 S.Joseph, K.Coburn, O QB 11 M.Rud DB 24 J.Woo J.Ojukwu, TI de () & misse	VR 1 vnlee 46 I , OL LB 9 dolph	B 2 T.Spears, P 5 N.Westbrook- P. S. Westbrook- B. Chest M.Cox, LB 50 J.C 76 A.Rupcich, W 2 J.Harrell, DL 9 1 1 B 31 J.Small, Ol D.Martin-Robins	4 R.Stonehouse Ikhine, WR 19 J nut, CB 39 Dissiblens, LB 57 I (R 83 T.Boyd, T 7 J.Lynch, OLB Did Not Play Not Active LB 42 C.Murphy, son, TE 89 T.Od	e, K J.Jacobker L.Git E 83 99 /	ksor , LB fford 5 C.C A.Ga	n, CB 21 R.Mc 41 O.Reese, 1 , OL 60 D.Bc Okonkwo, DL ye	61 Total
K. Nixon, CB. E. Williams, S A. Mosby, DL T 73 A. Dillars B. Sims, DL 9 QB 6 S. Cliffo QB 10 J. Love J. Morgan, T B. Narveson	26 C.Balle 39 Z.And 55 K.Ena 1, T 76 K. 0 L.Van N rd rd c, CB 24 C	entine, RE derson, LS gbare, LE Telfort, V less, DL S C. Valentin rer, DL 96	h, P. 19 D.Whelan, r. 30 C.Brooks, R. 3 42 M.Orzech, K. 44 S. 62 E.Cooper, LB 5 WR 80 B.Melton, TE 14 K.Brooks, DL 95 Did Not Play — Not Active — e, S. 27 K.Oladapo, C.Wooden (21) (26)	1 Em. Wilson, S 33 B. Marveson, DL 53 9 T. Hopper, C/G 62 J.I 88 L. Musgrave, TE 89 D. Wyatt DL 57 B.Cox, T/G 77 Field Goz	Monk,	D.Hopkins, v CB 29 J.Brov M.Brown, LS 69 S.Joseph, K.Coburn, O QB 11 M.Ruc DB 24 J.Woc J.Ojukwu, Ti de () & missa	VR 1 vnlee 46 I , OL LB 9 dolph	B 2 T.Spears, P 5 N.Westbrook- P. S. Westbrook- M.Cox, LB 50 J.C 76 A.Rupcich, W 2 J.Harrell, DL 9	4 R.Stonehouse Ikhine, WR 19 J nut, CB 39 Dissiblens, LB 57 I R 83 T.Boyd, T J.Lynch, OLB Did Not Play Not Active B 42 C.Murphy, son, TE 89 T.Od	e, K J.Jacobker L.Git E 83 99 /	ksor , LB fford 5 C.C A.Ga	n, CB 21 R.Mc 41 O.Reese, ; OL 60 D.Bru Dkonkwo, DL ye	61 Total
K.Nixon, CB: E.Williams, S A.Mosby, DL T 73 A.Dillar B.Sims, DL 9 QB 6 S.Cliffo QB 10 J.Love J.Morgan, T B.Narveson VISITOR: HOME:	26 C.Balle 39 Z.Anc 55 K.Ena 1, T 76 K. 0 L.Van N rd rd c, CB 24 C 79 T.Glov	entine, RE derson, LS glybare, LE Telfort, V Ness, DL S C-Valentin er, DL 96	h, P 19 D.Whelan, 130 C.Brooks, R8 3 42 M.Orzech, K 44 56 E.Cooper, LB 5 WR 80 B.Melton, TE W. Brooks, DL 95 Did Not Play — Not Active — e, S 27 K.Oladapo, C.Wooden (21) (26)	1 Em. Wilson, S 33 B. Marveson, DL 53 9 T.Hopper, C/G 62 J.I 88 L.Musgrave, TE 89 D.Wyatt DL 57 B.Cox, T/G 77 Field Goa	Monk, als (mac	D.Hopkins, V. Cell 29 J.Brov M.Brown, LS. 69 S.Joseph, K.Coburn, O. QB 11 M.Ruc DB 24 J.Woc J.Ojukwu, Ti de () & missing 17 7 9 Plays	VR 1 vnlee 46 I , OL LB 9 dolph	B 2 T.Spears, P 5 N.Westbrook- P. S. Westbrook- M.Cox, LB 50 J.C 76 A.Rupcich, W 2 J.Harrell, DL 9	4 R.Stonehouse Ikhine, WR 19 J nut, CB 39 Dissiblens, LB 57 I R 83 T.Boyd, T J.Lynch, OLB Did Not Play Not Active B 42 C.Murphy, son, TE 89 T.Od	e, K J.Jacobker L.Git E 83 99 /	ksor , LB fford 5 C.C A.Ga	n, CB 21 R.M. 41 O.Reese, , QL 60 D.Br. kkonkwo, DL ye	61 Total 30 14
K.Nixon, CB : E.Williams, S A.Mosty, DL T 73 A.Dillar B.Sims, DL 9 QB 6 S.Cliffo QB 10 J.Love J.Morgan, T B.Narveson VISITOR: HOME:	26 C.Balle 39 Z.Anc 55 K.Ena d, T 76 K. 0 L.Van N rd e, CB 24 C 79 T.Glov Gr Te	entine, RE derson, LS	h, P 19 D.Whelan, i 30 C.Brooks, R3 3 42 M.Orzech, K 44 56 E.Cooper, LB 5 WR 80 B.Melton, TE W. R80 B.Melton, TE Did Not Play — Not Active — e, S 27 K.Oladapo, C.Wooden (21) (26) Packers Titans	1 Em. Wilson, S 33 B. Narveson, DL 53 9 T.Hopper, C/G 62 J.I 88 L.Musgrave, TE 89 D.Wyatt DL 57 B.Cox, T/G 77 Field Goa 9 (47)	Monk, als (mac	D.Hopkins, V. Cabarana M. Brown, L.S. G. S. J. Brow M. Brown, L.S. G. S. J. Soseph, K. Coburn, O. Q. B. 11 M. Ruc D. B. 24 J. Wood, J. Ojukwu, T. H. G. () & missing the company of the co	VR 1 vnlee 46 I , OL LB 9 dolph	B 2 T.Spears, P 5 N.Westbrook- P. S. Westbrook- M.Cox, LB 50 J.C 76 A.Rupcich, W 2 J.Harrell, DL 9	4 R.Stonehouse Ikhine, WR 19 J nut, CB 39 Dissiblens, LB 57 I R 83 T.Boyd, T J.Lynch, OLB Did Not Play Not Active B 42 C.Murphy, son, TE 89 T.Od	e, K J.Jacobker L.Git E 83 99 /	ksor , LB fford 5 C.C A.Ga	o, CB 21 R.M.d. 41 O.Reese, J. O. L. O. CB 21 R.M.d. O. CB 21	61 Total 30 14
K.Nixon, CB : E.Williams, S A.Mosby, DL T 73 A.Dillar B.Sims, DL 9 QB 6 S.Cliffo QB 10 J.Love J.Morgan, T B.Narveson VISITOR: HOME:	26 C.Balle 39 Z.And 55 K.Ena d, T 76 K. 0 L.Van N rd c, CB 24 C 79 T.Glov Gr Te	eentine, RE derson, LS globare, LE Telfort, V dess, DL S C.Valentin een Bay F ennessee Time 12:25	h, P 19 D.Whelan, i, 30 C.Brooks, RB, 3 42 M.Orzeck, RB, 3 45 E.Cooper, LB 5 44 K.Brooks, DL 95 Did Not Play Not Active e, S 27 K.Oladapo, C.Wooden (21) (26) Packers Play Description M.Willis 5 yd, run	1 Em. Wilson, S 33 1 B. Narveson, DL 53 9 T. Hopper, C/G 62 J.I 88 L. Musgrave, TE 89 D. Wyatt DL 57 B.Cox, T/G 77 Field Goz (47) 1 (Extra Point) (Driv (B.Narveson kick) (6-7	Scoring e Info) 70, 2:35)	D.Hopkins, v. Caberins, v. Cabe	VR 1 vnlee 46 l , OL LB 9 dolph	B 2 T.Spears, P 5 N.Westbrook- P. S. Westbrook- M.Cox, LB 50 J.C 76 A.Rupcich, W 2 J.Harrell, DL 9	4 R.Stonehouse Ikhine, WR 19 J nut, CB 39 Dissiblens, LB 57 I R 83 T.Boyd, T J.Lynch, OLB Did Not Play Not Active B 42 C.Murphy, son, TE 89 T.Od	e, K J.Jacobker L.Git E 83 99 /	ksor , LB fford 5 C.C A.Ga	o, CB 21 R.M.d. 41 O.Reese, i, OL 60 D.Br. N. OL 60 D.Br. N. OL 60 D.Br. OL 60	61 Total 30 14
K.Nixon, CB : E.Williams, S. A.Mosby, DL T 73 A.Dillard B.Sims, DL 9 QB 6 S.Cliffo QB 10 J.Love J.Morgan, T B.Narveson VISITOR: HOME:	26 C.Balle 39 Z.Anc 55 K.Ena d, T 76 K. 0 L.Van N rd c, CB 24 C 79 T.Glov Gr Te	een Bay Finnessee Time 12:25 7:15	h, P 19 D.Whelan, 1, 30 C.Brooks, R8 3, 42 M.Orzech, K 4, 56 E.Cooper, L8 5, 57 K. Brooks, R8 3, 57 K. Brooks, R8 3, 57 K. Brooks, D1 95 Did Not Play — Not Active — e, S 27 K.Oladapo, C.Wooden — (21) (26) Play Description M.Willis 5 yd. run N.Vannett Lyd. pi. 70 A2 M. Sanchett Lyd. pi. 70 N.Vannett Lyd. pi. 70 M. Willis 5 yd. run N.Vannett Lyd. pi. 70 M. Sanchett Lyd. pi. 70 M. Vannett Lyd. pi. 70 M. Sanchett Lyd. pi. 70 M. Vannett	1 Em. Wilson, S 33 B. Marveson, DL 53 9 T. Hopper, C/G 62 J.I 88 L. Musgrave, TE 89 D. Wyatt DL 57 B.Cox, T/G 77 Field Goz 0 (47) 1 (Extra Point) (Driv (B. Narveson kick) (6-7 ass from W. Levis (N. Fc	Scoring e Info) 10, 2:35) olk kick)	D.Hopkins, v. Caberins, v. Cabe	VR 1 vnlee 46 l , OL LB 9 dolph	B 2 T.Spears, P 5 N.Westbrook- P. S. Westbrook- M.Cox, LB 50 J.C 76 A.Rupcich, W 2 J.Harrell, DL 9	4 R.Stonehouse Ikhine, WR 19 J nut, CB 39 Dissiblens, LB 57 I R 83 T.Boyd, T J.Lynch, OLB Did Not Play Not Active B 42 C.Murphy, son, TE 89 T.Od	e, K J.Jacobker L.Git E 83 99 /	ksor , LB fford 5 C.C A.Ga	n, CB 21 R.M.d. 41 O.Reese, y, OL 60 D.Bru. kkonkwo, DL ye OT 0 0 Visitor 7 7 7	6 44 nskill, C Total 30 14
K.Nixon, CB : E.Williams, S A.Mosby, DL T 73 A.Dillars B.Sims, DL 9 QB 6 S.Cliffo QB 10 J.Love J.Morgan, T B.Narveson VISITOR: HOME:	26 C.Balle 39 Z.Anc 55 K.Ena d, T 76 K. 0 L.Van N rd Gr Gr Te Qtr 1 1	een Bay Fennessee Time 12:25 7:15 1:05	h, P 19 D.Whelan, i 30 C.Brooks, R8 3 42 M.Orzech, K 44 56 E.Cooper, L8 5 WR 80 B.Melton, TE 14 K.Brooks, DL 95 Did Not Play — Not Active — e, S 27 K.Oladapo, C.Wooden — (21) (26) Play Description M.Willis 5 yd. run N.Vannett 1 yd. ps. B.Narveson 21 yd. B.Narveson 21 yd. B.Narveson 21 yd.	1 Em. Wilson, S 33 B. Marveson, DL 53 9 T.Hopper, C/G 62 J.I 88 L.Musgrave, TE 89 D.Wyatt DL 57 B.Cox, T/G 77 Field Goa 1 (47) I (Extra Point) (Driv (B.Narveson kick) (6-7 sas from W.Levis (N.Fc. Field Goal (11-67, 6:	Scoring e Info) (0, 2:35) (3) (4) (4)	D.Hopkins, v. C. B. 29 J.Brov M.Brown, L.S. 69 S.Joseph, K.Coburn, O. QB 11 M.Ruc D.B. 24 J.Woc J.Ojukwu, Ti de () & missing programmer of the company of th	VR 1 vnlee 46 l , OL LB 9 dolph	B 2 T.Spears, P 5 N.Westbrook- P. S. Westbrook- M.Cox, LB 50 J.C 76 A.Rupcich, W 2 J.Harrell, DL 9	4 R.Stonehouse Ikhine, WR 19 J nut, CB 39 Dissiblens, LB 57 I R 83 T.Boyd, T J.Lynch, OLB Did Not Play Not Active B 42 C.Murphy, son, TE 89 T.Od	e, K J.Jacobker L.Git E 83 99 /	ksor , LB fford 5 C.C A.Ga	ot 1 R.M. I O.Reese, . Ot 60 D.Bri. New Milliams, OL Visitor 7 7 10	6 44 nskill, C
K.Nixon, CB : E.Williams, S A.Mostby, D T 73 A.Dillard B.Sims, DL 9 QB 6 S.Cliffo QB 10 J.Love J.Morgan, T B.Narveson VISITOR: HOME: Leam Leackers Lackers Lac	26 C.Balle 39 Z.Anc 55 K.Ena d, T 76 K. O L.Van N rd e, CB 24 C 79 T.Glov Gr Te Qtr 1 1 1	een Bay Fennessee Time 12:25 7:15 1:05 0:51	h, P 19 D.Whelan, 1, 30 C.Brooks, RB 3 42 M.Orzeck, 15 42 M.Orzeck, 15 45 C.Cooper, LB 5 W. 80 B.Melton, 18 10 H.	1 Em. Wilson, S 33 1 B. Narveson, DL 53 9 T. Hopper, C/G 62 J.I 88 L. Musgrave, TE 89 D. Wyatt DL 57 B.Cox, T/G 77 Field Goa 1 (47) 1 (Extra Point) (Driv (B. Narveson kick) (67-5) 58s from W. Levis (N-Fc Field Goal (11-67, 6:1 interception return (E	Scoring e Info) 0,0,2:35) 0,0,8:86) 0,0)	D.Hopkins, v. C. B. 29 J.Brov M.Brown, L.S. 69 S.Joseph, K.Coburn, O. QB 11 M.Ruc D.B. 24 J.Woc J.Ojukwu, Ti de () & missing programmer of the company of th	VR 1 vnlee 46 l , OL LB 9 dolph	B 2 T.Spears, P 5 N.Westbrook- P. S. Westbrook- M.Cox, LB 50 J.C 76 A.Rupcich, W 2 J.Harrell, DL 9	4 R.Stonehouse Ikhine, WR 19 J nut, CB 39 Dissiblens, LB 57 I R 83 T.Boyd, T J.Lynch, OLB Did Not Play Not Active B 42 C.Murphy, son, TE 89 T.Od	e, K J.Jacobker L.Git E 83 99 /	ksor , LB fford 5 C.C A.Ga	o, CB 21 R.MM 41 O.Reese, J. OL 60 D.Br. Okonkwo, DL Visitor Visitor 7 7 10 17	6 44 nskill, C 91 61 Total 30 14
K.Nixon, CB & E.Williams, S. A.Mosby, DL T 73 A.Dillard T 74 A.Dil	26 C.Balle 39 Z.Anc 55 K.Ena J, T 76 K. O L.Van N rd Gr C79 T.Glov Qtr 1 1 1 1 2	een Bay Fennessee Time 12:25 7:15 1:05 0:51	h, P 19 D.Whelan, 1, 30 C.Brooks, R8, 3 42 M.Orzeck, R8, 3 45 42 M.Orzeck, R8, 3 45 6E.Cooper, L8 5 W. 80 B.Melton, TE 14 K.Brooks, DL 95 Did Not Play — Not Active — e, S 27 K.Oladapo, C.Wooden (21) (26) Play Description M.Willis 5 yd. run N.Vannett 1 yd. pi B.Narveson 21 yd. B.Narveson 25 yd. B.Narveson 25 yd. B.Narveson 25 yd. B.Narveson 26 yd. B.	1 Em. Wilson, S 33 B. Narveson, DL 53 9 T. Hopper, C/G 62 J.I 88 L. Musgrave, TE 89 D. Wyatt DL 57 B.Cox, T/G 77 Field Goz (47) 1 (Extra Point) (Driv (B. Narveson kick) (6-7 ass from W.Levis (N.Fc Field Goal (11-67, 6:1) interception return (E Field Goal (12-67, 6:6)	Scoring e Info) lk kick) ls.Narves	D.Hopkins, v. CB 29 J.Brow M.Brown, LS 69 S.Joseph, K.Coburn, O 9 S.Joseph, K.Coburn, O DB 24 J.Woc J.Ojukwu, Ti 17 7 9 Plays (10-70, 5:10) on kick)	WR 1 WR 16 Wynles W	B 2 T.Spears, P 5 N.Westbrook- 5 N.Westbrook- 9, RB 36 J.Chest M.Cox, LB 50 J.C 76 A.Rupcich, W 2 J.Harrell, DL 9 1 1 B 31 J.Small, Ol D.Martin-Robins 2 3 0	4 R.Stonehouse Ikhine, WR 19 J nut, CB 39 Dissiblens, LB 57 I R 83 T.Boyd, T J.Lynch, OLB Did Not Play Not Active B 42 C.Murphy, son, TE 89 T.Od	e, K J.Jacobker L.Git E 83 99 /	ksor , LB fford 5 C.C A.Ga	o, CB 21 R.M.d. 41 O.Reese, y OL 60 D.Bru. Visitor 0 OT 0 O Visitor 7 7 10 17 20	6 44 nskill, C 91 61 Total 30 14
K.Nixon, CB : E.Williams, S. A.Mosby, DL T 73 A.Dillars B.Sims, DL 9 QB 6 S.Cliffo QB 10 J.Love J.Morgan, T S. A.Morgan, T S.	26 C.Balley 26 C.Balley 27 C.B	eeen Bay I: Time 1:25 Time 2:25 Time 1:25 Time 2:25 Time	h, P 19 D.Whelan, I, 30 C.Brooks, R8 3 42 M.Orzech, K 4 4 M.Orzech, K 4 4 56 E.Cooper, L8 5 WR 80 B.Melton, TE 14 K.Brooks, DL 95 Did Not Play — Not Active — e, S 27 K.Oladapo, C.Wooden — (21) (26) Packers Fitans — Play Description M. Willis 5 yd. run N.Vannett 1 yd. pa B.Narveson 21 yd. J.Alexander 35 yd. Em.Wilson 30 yd. Em.Wilson 30 yd. Em.Wilson 30 yd. Em.Wilson 30 yd.	1 Em. Wilson, S 33 B. Narveson, DL 53 9 T. Hopper, C/G 62 J.I 88 L. Musgrave, TE 89 D. Wyatt DL 57 B.Cox, T/G 77 Field Goz (47) I (Extra Point) (Driv (B. Narveson kick) (6-7 ass from W. Levis (N.Fc. Field Goal (11-67, 6:1 interception return (E. Field Goal (12-67, 6:6) pass from M.Willis (B.I	Scoring e Info) Olk kick) Oly Narveson	D.Hopkins, v. CB 29 J.Brow M.Brown, LS 69 S.Joseph, K.Coburn, O GP S.Joseph, C. GP S.J	WR 11 Wnlees 46 OL LB 9 dolph od, RE 88 ed) -	B 2 T.Spears, P 5 N.Westbrook- 5 N.Westbrook- 9, RB 36 J.Chest M.Cox, LB 50 J.C 76 A.Rupcich, W 2 J.Harrell, DL 9 1 1 B 31 J.Small, Ol D.Martin-Robins 2 3 0	4 R.Stonehouse Ikhine, WR 19 J nut, CB 39 Dissiblens, LB 57 I R 83 T.Boyd, T J.Lynch, OLB Did Not Play Not Active B 42 C.Murphy, son, TE 89 T.Od	e, K J.Jacobker L.Git E 83 99 /	ksor , LB fford 5 C.C A.Ga	OT OVISITOR Visitor 7 10 Visitor 7 10 17 20 27	6 44 nskill, D 91 61 Total 30 14
K. Nixon, CB. E. Williams, S A. Mosby, DL T 73 A. Dillars B. Sims, DL 9 QB 6 S. Cliffo QB 10 J. Love J. Morgan, T B. Narveson	26 C.Balle 39 Z.Anc 55 K.Ena J, T 76 K. O L.Van N rd Gr C79 T.Glov Qtr 1 1 1 1 2	een Bay II Time 12:25 Time 12:25 Time 13:05 Time 13:05 Time 14:55 Time 15:55	h, P 19 D.Whelan, 130 C.Brooks, R8 3 42 M.Orzech, K 44 56 E.Cooper, LB 5 WR 80 B.Melton, TE W. Brooks, B1 3 Pol Not Active — e, S 27 K.Oladapo, C.Wooden Play Description M.Willis 5 yd. run B.Narveson 26 yd. B.Narvesson 26 yd. J.Alexander 35 yd B.Narvesson 30 yd. D.Hopkins 11 yd. p. D.	1 Em. Wilson, S 33 B. Narveson, DL 53 9 T. Hopper, C/G 62 J.I 88 L. Musgrave, TE 89 D. Wyatt DL 57 B.Cox, T/G 77 Field Goz (47) 1 (Extra Point) (Driv (B. Narveson kick) (6-7 ass from W.Levis (N.Fc Field Goal (11-67, 6:1) interception return (E Field Goal (12-67, 6:6)	Scoring e Info) (No. 2:35) (No	D.Hopkins, v. CB 29 J.Brow M.Brown, LS 69 S.Joseph, K.Coburn, O GP S.Joseph, C. GP S.J	WR 11 Wnlees 46 OL LB 9 dolph od, RE 88 ed) -	B 2 T.Spears, P 5 N.Westbrook- 5 N.Westbrook- 9, RB 36 J.Chest M.Cox, LB 50 J.C 76 A.Rupcich, W 2 J.Harrell, DL 9 1 1 B 31 J.Small, Ol D.Martin-Robins 2 3 0	4 R.Stonehouse Ikhine, WR 19 J nut, CB 39 Dissiblens, LB 57 I R 83 T.Boyd, T J.Lynch, OLB Did Not Play Not Active B 42 C.Murphy, son, TE 89 T.Od	e, K J.Jacobker L.Git E 83 99 /	ksor , LB fford 5 C.C A.Ga	o, CB 21 R.M.d. 41 O.Reese, y OL 60 D.Bru. Visitor 0 OT 0 O Visitor 7 7 10 17 20	5 44 nskill, D 91

Final Individual Statistics

					IIG		IIG	IVIG	uai	J (aciscic							
	Gree	en Ba										Tei	nness					
RUSHING			ATT	YDS	AVG	1	LG	TD	RUSH	ING				ATT	YDS	AVG	LG	TD
M.Willis			6	73	12.2		29	1	T.Polla					6	14	2.3	4	0
Em.Wilson			12	50	4.2	2	10	0	W.Lev	is				3	12	4.0	8	0
J.Jacobs			14	43	3.1		10	0	T.Spea	ars				2	7	3.5	6	0
J.Reed			2	19	9.5	;	15	0										
C.Brooks			3	3	1.0		3	0										
Total			37	188	5.1		29	1	Total					11	33	3.0	8	0
PASSING	ATT	СМР	YDS	SK/YD	TD	LG	IN	RT	PASS	ING		ATT	CMP	YDS	SK/YD	TD I	LG IN	RT
M.Willis	19	13	202	3/12	1	37	0	120.9	W.Lev	is		34	26	260	8/56	2	29 2	92.8
Total	19	13	202	3/12	1	37	0	120.9	Total			34	26	260	8/56	2	29 2	92.8
PASS RECEIVING		TAR	REC	YDS	AVG	i	LG	TD	PASS	RECE	IVING		TAR	REC	YDS	AVG	LG	TD
J.Reed		6	4	50	12.5	i	30	0	D.Hop	kins			7	6	73	12.2	20	1
C.Watson		2	2	67	33.5	;	37	0	T.Spea	ars			4	4	54	13.5	29	0
Em.Wilson		2	2	35	17.5	;	30	1	J.Why	le			5	4	43	10.8	23	0
T.Kraft		3	2	24	12.0)	21	0	T.Boy	d			4	3	33	11.0	20	0
R.Doubs		2	1	18	18.0)	18	0	T.Polla	ard			4	3	15	5.0	12	0
J.Jacobs		1	1	5	5.0)	5	0	C.Oko	nkwo			2	2	15	7.5	8	0
L.Musgrave		1	1	3	3.0)	3	0	N.Van	nett			2	2	9	4.5	8	1
D.Wicks		2	0	0	0.0)	0	0	C.Ridle	ey			3	1	9	9.0	9	0
									T.Burk	s			3	1	9	9.0	9	0
Total		19	13	202	15.5	;	37	1	Total				34	26	260	10.0	29	2
INTERCEPTIONS			NO	YDS	AVG	ì	LG	TD	INTE	RCEP	TIONS			NO	YDS	AVG	LG	TD
J.Alexander			1	35	35.0)	35	1										
X.McKinney			1	0	0.0)	0	0										
Total			2	35	17.5	5	35	1	Total					0	0	0	0	0
PUNTING	NO	YDS	AVG	NET	ТВ	IN	120	LG	PUNT	ING		NO	YDS	AVG	NET	ТВ	IN20	LG
D.Whelan	5	244	48.8	36.0	2	2	0	63	R.Stor	ehous	se	4	187	46.8	43.0	0	1	57
Total	5	244	48.8	36.0	2	2	0	63	Total			4	187	46.8	43.0	0	1	57
PUNT RETURNS		NO	YDS	AVG	FC	:	LG	TD	PUNT	RETU	JRNS		NO	YDS	AVG	FC	LG	TD
J.Reed		2	15	7.5	2	2	12	0	J.Jack	son			2	24	12.0	0	13	0
									[OUT	OF BC	UNDS]		1	0	0.0	0	0	0
									[TOUC	CHBAC	K]		2	0	0.0	0	0	0
Total		2	15	7.5	2	2	12	0	Total		-		2	24	12.0	0	13	0
KICKOFF RETURNS		NO	YDS	AVG	FC	:	LG	TD	кіск	OFF R	ETURNS		NO	YDS	AVG	FC	LG	TD
[TOUCHBACK]		3	0	0.0	С)	0	0	J.Jack				3	84	28.0	0	33	0
							_		[TOUC	HBAC	K]		3	0	0.0	0	0	0
Total		0	0	0.0	C)	0	0	Total				3	84	28.0	0	33	0
Green Bay P	ackers			FUM	l LOS	ст	01	WN-REC	VDC	TD	FORCED	OPE	-REC	YDS	TD	OUT-	PDC	
							01					UPF	- REC			001-		
K.Enagbare				C		0		0		0	1			0	0		0	
L.Van Ness						0							1	0	0		0	
Total				C	,	0		0	0	0	1		1	0	0		U	

W Levis	1	1	0	0	n	0	0	0	0	0
Tennessee Titans FUMBLES	FUM	LOST	OWN-REC	YDS	TD	FORCED	OPP-REC	YDS	TD	OUT-BDS
Total	0	0	0	0	0	1	1	0	0	0

Total

Final Team Statistics

TOTAL FIRST DOWNS	Packers 16	Titans
TOTAL FIRST DOWNS		18
By Rushing	9	3
By Passing	6	14
By Penalty	1	19
THIRD DOWN EFFICIENCY	5-14-35.7%	3-9-33.3%
FOURTH DOWN EFFICIENCY	0-0-0.0%	0-1-0.0%
TOTAL NET YARDS	0-0-0.0% 378	0-1-0.0%
Total Offensive Plays (inc. times thrown passing)	59	537
, , , , , , , , , , , , , , , , , , , ,	6.4	4.5
Average gain per offensive play NET YARDS RUSHING	188	4.5
	37	
Total Rushing Plays	5.1	11
Average gain per rushing play	***	3.0
Tackles for a loss-number and yards	4-9	0-0
NET YARDS PASSING	190	204
Times thrown - yards lost attempting to pass	3-12	8-56
Gross yards passing	202	260
PASS ATTEMPTS-COMPLETIONS-HAD INTERCEPTED	19-13-0	34-26-2
Avg gain per pass play (inc.# thrown passing)	8.6	4.9
KICKOFFS Number-In End Zone-Touchbacks	6-5-3	3-3-3
PUNTS Number and Average	5-48.8	4-46.8
Had Blocked	0	0
FGs - PATs Had Blocked	0-0	0-0
Net Punting Average	36.0	43.0
TOTAL RETURN YARDAGE (Not Including Kickoffs)	50	24
No. and Yards Punt Returns	2-15	2-24
No. and Yards Kickoff Returns	0-0	3-84
No. and Yards Interception Returns	2-35	0-0
PENALTIES Number and Yards	10-75	2-15
FUMBLES Number and Lost	0-0	1-1
TOUCHDOWNS	3	2
Rushing	1	0
Passing	1	2
Interceptions	1	0
EXTRA POINTS Made-Attempts	3-3	2-2
Kicking Made-Attempts	3-3	2-2
FIELD GOALS Made-Attempts	3-3	0-0
RED ZONE EFFICIENCY	1-3-33%	2-2-100%
GOAL TO GO EFFICIENCY	1-2-50%	1-1-100%
SAFETIES	0	0
FINAL SCORE	30	14
TIME OF POSSESSION	32:28	27:32

Ball Possession And Drive Chart

Green Bay Packers

#	Time Recd	Time Lost		How Ball Obtained	Drive Began	# Play	Yds Gain	Yds Pen	Net Yds	1st Down	Last Scrm	How Given Up
1	15:00	12:25	2:35	Kickoff	GB 30	6	70	0	70	3	* TEN 5	Touchdown
2	7:15	1:05	6:10	Kickoff	GB 30	11	67	0	67	3	* TEN 3	Field Goal
3	12:40	8:19	4:21	Punt	GB 18	6	37	0	37	2	TEN 45	Punt
4	6:02	0:00	6:02	Punt	GB 25	12	92	-25	67	3	* TEN 8	Field Goal
5	11:38	8:25	3:13	Downs	TEN 36	5	41	- 5	36	2	TEN 30	Touchdown
6	4:55	2:41	2:14	Kickoff	GB 30	3	7	- 5	2	0	GB 32	Punt
7	0:28	12:52	2:36	Fumble	GB 47	5	15	- 5	10	1	TEN 43	Punt
8	9:53	8:55	0:58	Punt	GB 32	3	5	0	5	0	GB 37	Punt
9	6:40	3:29	3:11	Punt	GB 40	8	41	-10	31	2	TEN 29	Field Goal
10	2:08	1:00	1:08	Interception	GB 18	3	3	0	3	0	GB 21	Punt

(334) Average GB 33

Te	nnessee	Titans										
#	Time Recd	Time Lost		How Ball Obtained	Drive Began	# Play	Yds Gain	Yds Pen	Net Yds	1st Down	Last Scrm	How Given Up
1	12:25	7:15	5:10	Kickoff	TEN 30	10	65	5	70	5	* GB 1	Touchdown
2	1:05	0:51		Kickoff	TEN 31	1	0	0	0	0	TEN 31	Interception
3	0:51	12:40		Kickoff	TEN 30	4	11	5	16	1	TEN 46	Punt
4	8:19	6:02	2:17	Punt	TEN 20	3	3	0	3	0	TEN 23	Punt
5	15:00	11:38	3:22	Kickoff	TEN 15	6	22	0	22	1	TEN 37	Downs
6	8:25	4:55	3:30	Kickoff	TEN 32	7	68	0	68	4	* GB 11	Touchdown
7	2:41	0:28	2:13	Punt	TEN 30	5	25	0	25	2	GB 31	Fumble
8	12:52	9:53	2:59	Punt	TEN 21	5	7	0	7	1	TEN 28	Punt
9	8:55	6:40	2:15	Punt	TEN 20	3	-14	0	-14	0	TEN 6	Punt
10	3:29	2:08	1:21	Kickoff	TEN 30	5	9	0	9	1	TEN 39	Interception
11	1:00	0:00	1:00	Punt	TEN 27	4	41	0	41	3	GB 44	End of Game

(286) Average TEN 26

* inside opponent's 20

Time of	Possession by Quarter	1st	2nd	3rd	4th	ОТ	Total
Visitor	Green Bay Packers	8:45	10:23	5:55	7:25		32:28
Home	Tennessee Titans	6:15	4:37	9:05	7:35		27:32

Packers: 3 - GB 30

Titans: 6 - TEN 28

Kickoff Drive No.-Start Average

Final Defensive Statistics

Green Bay Packers			R	egular	Defens	ive Pl	ays					5	pecial	Team	ıs			Misc		
	TKL	AST	сомв	SK	/ YDS	TFL	Q	IN	PD	FF	FR	TKL	AST	FF	FR	BL	TKL	AST	FF	FR
I.McDuffie	6	3	9	0.5	0	0	1	0	0	0	0	0	0	0	0	0	0	0	0	0
Q.Walker	3	3	6	0.5	0	0	1	0	0	0	0	0	0	0	0	0	0	0	0	0
E.Stokes	5	0	5	0	0	0	0	0	0	0	0	0	0	0	0	0	0	0	0	0
J.Alexander	4	1	5	0	0	0	0	1	1	0	0	0	0	0	0	0	0	0	0	0
D.Wyatt	3	1	4	2	10	2	3	0	0	0	0	0	0	0	0	0	0	0	0	0
X.McKinney	3	1	4	0	0	0	0	1	1	0	0	1	0	0	0	0	0	0	0	0
K.Enagbare	1	3	4	1.5	19.5	1	2	0	0	1	0	0	0	0	0	0	0	0	0	0
P.Smith	3	0	3	2	17	2	2	0	0	0	0	0	0	0	0	0	0	0	0	0
E.Cooper	0	3	3	0.5	5.5	0	1	0	0	0	0	0	1	0	0	0	0	0	0	0
K.Nixon	2	0	2	0	0	0	0	0	0	0	0	0	0	0	0	0	0	0	0	0
R.Gary	1	1	2	0	0	0	0	0	0	0	0	0	0	0	0	0	0	0	0	0
L.Van Ness	1	0	1	1	4	1	1	0	0	0	1	0	1	0	0	0	0	0	0	0
K.Brooks	1	0	1	0	0	0	1	0	0	0	0	0	0	0	0	0	0	0	0	0
Er.Wilson	1	0	1	0	0	0	0	0	0	0	0	1	1	0	0	0	0	0	0	0
K.Clark	1	0	1	0	0	0	0	0	0	0	0	0	0	0	0	0	0	0	0	0
E.Williams	0	0	0	0	0	0	0	0	0	0	0	1	0	0	0	0	0	0	0	0
R.Rochell	0	0	0	0	0	0	0	0	0	0	0	1	0	0	0	0	0	0	0	0
T.Kraft	0	0	0	0	0	0	0	0	0	0	0	0	1	0	0	0	0	0	0	0
Total	35	16	51	8	56	6	12	2	2	1	1	4	4	0	0	0	0	0	0	0

TKL = Tackle AST = Assist COMB = Combined QH=QB Hit IN = Interception PD = Pass Defense FF = Forced Fumble FR = Fumble Recovery

Tennessee Titans			R	egular	Defens	ive Pl	ays					9	Special	Team	IS			Misc		
	TKL	AST	сомв	SK	/ YDS	TFL	QН	IN	PD	FF	FR	TKL	AST	FF	FR	BL	TKL	AST	FF	FR
E.Jones	10	3	13	0	0	0	0	0	0	0	0	0	0	0	0	0	0	0	0	0
Q.Diggs	7	1	8	0	0	0	0	0	0	0	0	0	0	0	0	0	0	0	0	0
K.Murray	5	3	8	2	10	1	2	0	0	0	0	0	0	0	0	0	0	0	0	0
L.Sneed	5	0	5	0	0	1	0	0	0	0	0	0	0	0	0	0	0	0	0	0
A.Hooker	3	2	5	0	0	2	0	0	0	0	0	0	0	0	0	0	0	0	0	0
T.Sweat	4	0	4	0	0	0	0	0	0	0	0	0	0	0	0	0	0	0	0	0
H.Landry	3	1	4	0	0	0	0	0	0	0	0	0	0	0	0	0	0	0	0	0
J.Simmons	2	2	4	1	2	1	1	0	0	0	0	0	0	0	0	0	0	0	0	0
A.Key	2	1	3	0	0	0	0	0	0	0	0	0	0	0	0	0	0	0	0	0
J.Adams	1	2	3	0	0	0	0	0	0	0	0	0	0	0	0	0	0	0	0	0
R.McCreary	2	0	2	0	0	0	0	0	0	0	0	0	0	0	0	0	0	0	0	0
J.Brownlee	2	0	2	0	0	1	0	0	0	0	0	0	0	0	0	0	0	0	0	0
A.Gaye	1	0	1	0	0	0	0	0	0	0	0	0	0	0	0	0	0	0	0	0
J.Harrell	0	1	1	0	0	0	0	0	0	0	0	1	0	0	0	0	0	0	0	0
C.Awuzie	0	1	1	0	0	0	0	0	0	0	0	0	0	0	0	0	0	0	0	0
S.Joseph	0	1	1	0	0	0	0	0	0	0	0	0	0	0	0	0	0	0	0	0
K.Coburn	0	1	1	0	0	0	0	0	0	0	0	0	0	0	0	0	0	0	0	0
J.Gibbens	0	0	0	0	0	0	0	0	0	0	0	1	0	0	0	0	0	0	0	0
C.Ridley	0	0	0	0	0	0	0	0	0	0	0	0	0	0	0	0	1	0	0	0
Total	47	19	66	3	12	6	3	0	0	0	0	2	0	0	0	0	1	0	0	0

First Half Summary

	PERIOD SCORES		TIME OF POSSESSION
Packers	17 3 = 20	Packers	19:08
Titans	7 0 = 7	Titans	10:52
		Scoring Playe	

Qtr	Time	Play Description (Extra Point) (Drive Info)	Visitor	Home
1	12:25	M. Willis 5 yd. run (B.Narveson kick) (6-70, 2:35)	7	0
1	7:15	N. Vannett 1 yd. pass from W.Levis (N.Folk kick) (10-70, 5:10)	7	7
1	1:05	B.Narveson 21 yd. Field Goal (11-67, 6:10)	10	7
1	0:51	J.Alexander 35 yd. interception return (B.Narveson kick)	17	7
2	0:00	B.Narveson 26 yd. Field Goal (12-67, 6:02)	20	7
	1 1 1 1 2	1 12:25 1 7:15 1 1:05 1 0:51	1 12:25 M.Willis 5 yd. run (B.Narveson kick) (6-70, 2:35) 1 7:15 N.Vannett 1 yd. pass from W.Levis (N.Folk kick) (10-70, 5:10) 1 1:05 B.Narveson 21 yd. Field Goal (11-67, 6:10) 1 0:51 J.Alexander 35 yd. interception return (B.Narveson kick) 2 0:00 B.Narveson 26 yd. Field Goal (12-67, 6:02)	1 12:25 M.Willis 5 yd. run (B.Narveson kick) (6-70, 2:35) 7 1 7:15 N.Vannett 1 yd. pass from W.Levis (N.Folk kick) (10-70, 5:10) 7 1 1:05 B.Narveson 21 yd. Field Goal (11-67, 6:10) 10 1 0:51 J.Alexander 35 yd. interception return (B.Narveson kick) 17

	Green Bay Packers	Tennessee Titans
TOTAL FIRST DOWNS	11	6
First Downs Rushing-Passing-by Penalty	6 - 5 - 0	1 - 4 - 1
THIRD DOWN EFFICIENCY	5-8-62.5%	2-4-50.0%
TOTAL NET YARDS	266	79
Total Offensive Plays	33	18
NET YARDS RUSHING	120	17
NET YARDS PASSING	146	62
Gross Yards Passing	158	66
Times thrown-yards lost attempting to pass	3-12	1-4
Pass Attempts-Completions-Had Intercepted	11 - 9 - 0	10 - 7 - 1
Punts-Number and Average	1 - 45.0	2 - 39.0
Penalties-Number and Yards	6 - 45	0 - 0
Fumbles-Number and Lost	0 - 0	0 - 0
Red Zone Efficiency	1-3-33%	1-1-100%
Average Drive Start	GB 26	TEN 28

	Gr	een Ba	y Pack	ers				Tennessee Titans									
RUSHING			ATT	YDS	AVG	;	LG	TD	RUSHING			ATT	YDS	AVG	;	LG	TD
M.Willis			6	73	12.2	2	29	1	T.Pollard			4	7	1.8	3	3	0
J.Reed			2	19	9.5	5	15	0	T.Spears			2	7	3.5	5	6	0
Em.Wilson			4	17	4.3	3	10	0	W.Levis			1	3	3.0)	3	0
J.Jacobs			7	11	1.6	5	6	0									
Total			19	120	6.3	3	29	1	Total			7	17	2.4	1	6	0
PASSING	ATT	СМР	YDS	SK/YD	TD	LG	IN	RT	PASSING	ATT	СМР	YDS	SK/YD	TD	LG	IN	RT
M.Willis	11	9	158	3/12	0	37	0	118.8	W.Levis	10	7	66	1/4	1	23	1	81.7
Total	11	9	158	3/12	0	37	0	118.8	Total	10	7	66	1/4	1	23	1	81.7
PASS RECEIVING		TAR	REC	YDS	AVG	;	LG	TD	PASS RECEIVING		TAR	REC	YDS	AVG	3	LG	TD
C.Watson		2	2	67	33.5	5	37	0	J.Why l e		2	2	30	15.0)	23	0
J.Reed		3	2	39	19.5	5	30	0	T.Boyd		3	2	21	10.5	5	20	0
T.Kraft		1	1	21	21.0)	21	0	C.Okonkwo		1	1	8	8.0)	8	0
R.Doubs		1	1	18	18.0)	18	0	D.Hopkins		2	1	6	6.0)	6	0
Em.Wilson		1	1	5	5.0)	5	0	N.Vannett		1	1	1	1.0)	1	1
J.Jacobs		1	1	5	5.0)	5	0	C.Ridley		1	0	0	0.0)	0	0
L.Musgrave		1	1	3	3.0)	3	0									
D.Wicks		1	0	0	0.0)	0	0									
Total		11	9	158	17.6	5	37	0	Total		10	7	66	9.4	4	23	1

Green Bay Packers			R	egular	Defens	ive Pl	ays					Spe	cial Te	ams				Misc		
	TKL	AST	СОМВ	SK	/ YDS	TFL	Q	IN	PD	FF	FR	TKL	AST	FF	FR	BL	TKL	AST	FF	FR
I.McDuffie	2	2	4	0	0	0	0	0	0	0	0	0	0	0	0	0	0	0	0	0
Q.Walker	3	0	3	0	0	0	0	0	0	0	0	0	0	0	0	0	0	0	0	0
E.Stokes	2	0	2	0	0	0	0	0	0	0	0	0	0	0	0	0	0	0	0	0
R.Gary	1	1	2	0	0	0	0	0	0	0	0	0	0	0	0	0	0	0	0	0
Total	8	3	11	0	0	0	0	0	0	0	0	0	0	0	0	0	0	0	0	0

First Half Summary

Tennessee Titans			R	egular	Defens	ive Pla	iys					5	Special '	Team	ıs			Misc		
	TKL	AST	СОМВ	SK	/ YDS	TFL	QН	IN	PD	FF	FR	TKL	AST	FF	FR	BL	TKL	AST	FF	FR
K.Murray	4	2	6	2	10	1	2	0	0	0	0	0	0	0	0	0	0	0	0	0
Q.Diggs	4	0	4	0	0	0	0	0	0	0	0	0	0	0	0	0	0	0	0	0
E.Jones	3	1	4	0	0	0	0	0	0	0	0	0	0	0	0	0	0	0	0	0
L.Sneed	3	0	3	0	0	1	0	0	0	0	0	0	0	0	0	0	0	0	0	0
Total	14	3	17	2	10	2	2	0	0	0	0	0	0	0	0	0	0	0	0	0

9/22/2024

First Quarter

Play By Play

. lay by . lay	&	5/22/202
TEN wins the coin t	toss and elects to defer. GB elects to Receive, and TEN elects to defend the north goal.	
N.Folk kicks 65 yar	ds from TEN 35 to end zone, Touchback to the GB 30.	
Green Bay Packer	s at 15:00	
1-10-GB 30	(15:00) (Shotgun) M.Willis pass short middle to J.Reed pushed ob at TEN 40 for 30 yards (Q.Diggs).	P1
1-10-TEN 40	(14:21) (Shotgun) J.Jacobs up the middle to TEN 36 for 4 yards (J.Simmons).	
2-6-TEN 36	(13:48) M. Willis pass incomplete deep right to D. Wicks.	
3-6-TEN 36	(13:43) (Shotgun) M.Willis pass deep right to C.Watson to TEN 6 for 30 yards (R.McCreary).	P2
1-6-TEN 6	(13:03) J.Jacobs up the middle to TEN 5 for 1 yard (H.Landry).	
2-5-TEN 5	(12:30) (Shotgun) M.Willis right end for 5 yards, TOUCHDOWN.	R3
	B.Narveson extra point is GOOD, Center-M.Orzech, Holder-D.Whelan.	
Timeout at 12:25.		
	GB 7 TEN 0, 6 plays, 70 yards, 2:35 drive, 2:35 elapsed	
B.Narveson kicks 6	5 yards from GB 35 to end zone, Touchback to the TEN 30.	
Tennessee Titans a	rt 12:25	
1-10-TEN 30	(12:25) W.Levis pass deep left to J.Whyle to GB 47 for 23 yards (Er.Wilson).	PI
1-10-GB 47	(11:48) (Shotgun) W.Levis pass short left to C.Okonkwo ran ob at GB 39 for 8 yards (E.Stokes).	
2-2-GB 39	(11:05) T.Pollard left guard to GB 36 for 3 yards (R.Gary).	R2
1-10-GB 36	(10:31) (Shotgun) T.Pollard left end to GB 35 for 1 yard (D.Wyatt).	
2-9-GB 35	(9:51) (Shotgun) W.Levis pass incomplete short right to C.Ridley.	
3-9-GB 35	(9:47) (Shotgun) W.Levis pass short middle to T.Boyd to GB 15 for 20 yards (Q.Walker, E.Cooper).	P3
1-10-GB 15	(8:59) (Shotgun) T.Pollard left end to GB 13 for 2 yards (I.McDuffie).	
2-8-GB 13	(8:21) (Shotgun) W.Levis pass incomplete short middle to T.Boyd.	
3-8-GB 13	(8:15) (Shotgun) W.Levis sacked at GB 16 for -3 yards (R.Gary).	
	PENALTY on GB-P.Smith, Defensive Offside, 5 yards, enforced at GB 13 - No Play.	
3-3-GB 8	(7:58) (Shotgun) W.Levis pass short middle to J.Whyle to GB 1 for 7 yards (Q.Walker).	P4
<u>1-1-GB 1</u>	(7:18) W.Levis pass short right to N.Vannett for 1 yard, TOUCHDOWN.	P5
	N.Folk extra point is GOOD, Center-M.Cox, Holder-R.Stonehouse.	
Timeout at 07:15.		
	GB 7 TEN 7, 10 plays, 70 yards, 1 penalty, 5:10 drive, 7:45 elapsed	
	rds from TEN 35 to end zone, Touchback to the GB 30.	
Green Bay Packer		
1-10-GB 30	(7:15) (Shotgun) J.Jacobs right guard to GB 29 for -1 yards (A.Hooker).	
2-11-GB 29	(6:41) (Shotgun) M.Willis pass short left to J.Reed to GB 38 for 9 yards (Q.Diggs).	
	Timeout #1 by GB at 05:59.	
3-2-GB 38	(5:59) (Shotgun) M.Willis scrambles left end ran ob at TEN 42 for 20 yards (E.Jones).	R4
1-10-TEN 42	(5:15) (Shotgun) Em.Wilson up the middle to TEN 42 for no gain (J.Simmons; A.Key).	
2-10-TEN 42	(4:40) (Shotgun) M.Willis pass short left to L.Musgrave pushed ob at TEN 39 for 3 yards (C.Awuzie; K.Murray).	
3-7-TEN 39	(4:01) (Shotgun) M.Willis scrambles up the middle to TEN 31 for 8 yards (H.Landry).	R.S
1-10-TEN 31	(3:15) (Shotgun) M.Willis right end pushed ob at TEN 2 for 29 yards (L.Sneed).	Re
1-2-TEN 2	(2:30) J.Jacobs right guard to TEN 4 for -2 yards (L.Sneed).	
2-4-TEN 4	(1:53) (Shotgun) J.Jacobs up the middle to TEN 3 for 1 yard (T.Sweat, J.Harrell).	
3-3-TEN 3	(1:10) (Shotgun) M.Willis pass incomplete short left to J.Reed.	
4-3-TEN 3	(1:08) B.Narveson 21 yard field goal is GOOD, Center-M.Orzech, Holder-D.Whelan.	
Timeout at 01:05.		
	GB 10 TEN 7, 11 plays, 67 yards, 6:10 drive, 13:55 elapsed	
	0 yards from GB 35 to TEN 5. J.Jackson to TEN 31 for 26 yards (X.McKinney).	
	at 1:05, (1st play from scrimmage 0:58)	
1-10-TEN 31	(:58) (Shotgun) W.Levis pass short right intended for D.Hopkins INTERCEPTED by J.Alexander at TEN 35. J.Alexande TOUCHDOWN.	r for 35 yards,
Green Bay Packer		

B.Narveson extra point is GOOD, Center-M.Orzech, Holder-D.Whelan.

Timeout at 00:51.

GB 17 TEN 7, 0 plays, 35 yards, 0:00 drive , 14:09 elapsed

B.Narveson kicks 65 yards from GB 35 to end zone, Touchback to the TEN 30.

Tennessee Titans at 0:51

1-10-TEN 30 (:51) T.Spears right guard to TEN 36 for 6 yards (I.McDuffie; K.Enagbare).

2-4-TEN 36 (:12) (Shotgun) PENALTY on GB-K.Clark, Neutral Zone Infraction, 5 yards, enforced at TEN 36 - No Play.

END OF QUARTER		Time	F	irst D	owns		Efficiencies			
	Score	Poss	R	P	X	T	3 Down	4 Down		
Green Bay Packers	17	8:45	4	2	0	6	3/4	0/0		
Tennessee Titans	7	6:15	1	4	1	6	2/2	0/0		

X6

	Green Bay Packers vs Tennessee Titans at Nissan Stadium	
Play By Play	Second Quarter	9/22/2024
Tennessee Titans co	ontinued.	
1-10-TEN 41	(15:00) T.Spears right guard to TEN 42 for 1 yard (Q.Walker, I.McDuffie).	
2-9-TEN 42	(14:18) W.Levis pass short middle to T.Boyd to TEN 43 for 1 yard (I.McDuffie).	
3-8-TEN 43	(13:32) (Shotgun) W.Levis scrambles left tackle to TEN 46 for 3 yards (K.Nixon).	
4-5-TEN 46	(12:46) R.Stonehouse punts 36 yards to GB 18, Center-M.Cox, fair catch by J.Reed.	
Timeout at 12:40.		
Green Bay Packer	s at 12:40	
1-10-GB 18	(12:40) M.Willis pass short right to T.Kraft pushed ob at GB 39 for 21 yards (K.Murray).	P7
1-10-GB 39	(12:00) (Shotgun) J.Reed left end to GB 43 for 4 yards (Q.Diggs, J.Adams).	
2-6-GB 43	(11:19) (Shotgun) Em.Wilson right tackle to TEN 47 for 10 yards (L.Sneed).	R8
1-10-TEN 47	(10:43) Em. Wilson right end to TEN 40 for 7 yards (J.Adams).	
2-3-TEN 40	(10:04) M.Willis sacked at 50 for -10 yards (K.Murray).	
3-13-50	(9:20) (Shotgun) M.Willis pass short right to Em.Wilson to TEN 45 for 5 yards (J.Adams; E.Jones).	
4-8-TEN 45	(8:28) D.Whelan punts 45 yards to end zone, Center-M.Orzech, Touchback.	
Timeout at 08:19.		
Green Bay Packer	s	
	** Injury Update: TEN-C.Awuzie return is Questionable.	
Tennessee Titans	nt 8:19	
1-10-TEN 20	(8:19) (Shotgun) T.Pollard left guard to TEN 21 for 1 yard (R.Gary; E.Cooper).	
2-9-TEN 21	(7:43) (Shotgun) W.Levis pass short left to D.Hopkins to TEN 27 for 6 yards (E.Stokes).	
3-3-TEN 27	(6:57) (Shotgun) W.Levis sacked at TEN 23 for -4 yards (L.Van Ness).	
4-7-TEN 23	(6:10) R.Stonehouse punts 42 yards to GB 35, Center-M.Cox, fair catch by J.Reed.	
	PENALTY on GB-L. Van Ness, Offensive Holding, 10 yards, enforced at GB 35.	
Timeout at 06:02.		
Green Bay Packer	s at 6:02	
1-10-GB 25	(6:02) J.Jacobs left tackle to GB 30 for 5 yards (K.Murray).	
	PENALTY on GB-R. Walker, Offensive Holding, 10 yards, enforced at GB 25 - No Play.	
1-20-GB 15	(5:43) (Shotgun) J.Jacobs up the middle to GB 21 for 6 yards (A.Gaye, A.Hooker).	
2-14-GB 21	(5:06) (Shotgun) M.Willis sacked at GB 21 for 0 yards (K.Murray).	
3-14-GB 21	(4:37) (No Huddle, Shotgun) M.Willis pass deep middle to R.Doubs to GB 39 for 18 yards (J.Brownlee).	P9
1-10-GB 39	(3:54) M. Willis scrambles up the middle to GB 43 for 4 yards (E.Jones).	
2-6-GB 43	(3:06) (Shotgun) J.Reed left end pushed ob at TEN 42 for 15 yards (R.McCreary).	R10
1-10-TEN 42	(2:26) (Shotgun) J.Jacobs left guard to TEN 36 for 6 yards (Q.Diggs).	
	PENALTY on GB-B.Melton, Illegal Shift, 5 yards, enforced at TEN 42 - No Play.	
Two-Minute Warni	ng	
1-15-TEN 47	(2:00) J.Jacobs left end to TEN 45 for 2 yards (T.Sweat, K.Murray).	
	Timeout #1 by TEN at 01:51.	
2-13-TEN 45	(1:51) (Shotgun) M.Willis pass short right to Em.Wilson pushed ob at TEN 39 for 6 yards (R.McCreary).	
	PENALTY on GB-R. Walker, Illegal Use of Hands, 10 yards, enforced at TEN 45 - No Play.	
2-23-GB 45	(1:44) (Shotgun) M.Willis pass short left to J.Jacobs to 50 for 5 yards (A.Key).	
	Timeout #2 by TEN at 01:38.	
3-18-50	(1:38) (Shotgun) M.Willis pass deep left to C.Watson pushed ob at TEN 13 for 37 yards (Q.Diggs).	P11
1-10-TEN 13	(1:29) Em. Wilson up the middle to TEN 13 for no gain (E.Jones, A.Hooker).	
2-10-TEN 13	(:47) (Shotgun) M.Willis up the middle to TEN 6 for 7 yards (K.Murray).	
	Timeout #2 by GB at 00:27.	
3-3-TEN 6	(:27) (Shotgun) M.Willis sacked at TEN 8 for -2 yards (J.Simmons).	
	Timeout #3 by GB at 00:03.	
4-5-TEN 8	(:03) B.Narveson 26 yard field goal is GOOD, Center-M.Orzech, Holder-D.Whelan.	
	GB 20 TEN 7, 12 plays, 67 yards, 6:02 drive, 15:00 elapsed	

END OF QUARTER		Time	F	irst D	owns		Efficiencies			
	Score	Poss	R	P	X	T	3 Down	4 Down		
Green Bay Packers	20	10:23	2	3	0	5	2/4	0/0		
Tennessee Titans	7	4:37	0	0	0	0	0/2	0/0		

Third Ouarter Play By Play 9/22/2024 TEN elects to Receive, and GB elects to defend the South goal. B.Narveson kicks 65 yards from GB 35 to TEN 0. J.Jackson to TEN 25 for 25 yards (Er.Wilson, E.Cooper). PENALTY on TEN-O Reese Offensive Holding 10 yards enforced at TEN 25 Tennessee Titans at 15:00. (1st play from scrimmage 14:55) 1-10-TEN 15 (14:55) W.Levis pass short right to N.Vannett pushed ob at TEN 23 for 8 yards (J.Alexander). 2-2-TEN 23 (14:15) (Shotgun) W.Levis pass short left to D.Hopkins pushed ob at TEN 29 for 6 yards (E.Stokes). P7 1-10-TEN 29 (13:39) (Shotgun) W.Levis sacked at TEN 24 for -5 yards (D.Wyatt). 2-15-TEN 24 (13:00) (Shotgun) W.Levis pass short right to T.Pollard to TEN 25 for 1 yard (E.Stokes). 3-14-TEN 25 (12:17) (Shotgun) W.Levis pass short middle to T.Pollard to TEN 37 for 12 yards (K.Brooks). Timeout #1 by TEN at 11:44. Timeout #1 by GB at 11:44. 4-2-TEN 37 (11:44) W.Levis sacked at TEN 37 for 0 yards (sack split by Q.Walker and I.McDuffie). Timeout at 11:38. Green Bay Packers at 11:38 1-10-TEN 36 (11:38) (Shotgun) J.Jacobs up the middle to TEN 31 for 5 yards (T.Sweat). 2-5-TEN 31 (11:03) J.Jacobs up the middle to TEN 26 for 5 yards (E.Jones). PENALTY on GB-E.Jenkins, Offensive Holding, 10 yards, enforced at TEN 31 - No Play. 2-15-TEN 41 (10:41) (Shotgun) M.Willis pass short right to J.Reed to TEN 36 for 5 yards (E.Jones). 3-10-TEN 36 (9:57) (Shotgun) M.Willis pass short middle to J.Reed to TEN 30 for 6 yards (Q.Diggs). 4-4-TEN 30 (9:15) B.Narveson 48 yard field goal is No Good, Wide Right, Center-M.Orzech, Holder-D.Whelan. PENALTY on TEN-J.Simmons, Defensive Holding, 5 yards, enforced at TEN 30 - No Play. X12 1-10-TEN 25 (9:10) Em. Wilson left guard to TEN 30 for -5 yards (J. Brownlee). 2-15-TEN 30 (8:33) (Shotgun) M.Willis pass short left to Em.Wilson for 30 yards, TOUCHDOWN. P13 B.Narveson extra point is GOOD, Center-M.Orzech, Holder-D.Whelan. Timeout at 08:25 GB 27 TEN 7, 5 plays, 36 yards, 1 penalty, 3:13 drive, 6:35 elapsed Green Bay Packers ** Injury Update: GB-T.Kraft return is Questionable. B.Narveson kicks 66 yards from GB 35 to TEN -1. J.Jackson to TEN 32 for 33 yards (E.Williams). Tennessee Titans at 8:25, (1st play from scrimmage 8:19) 1-10-TEN 32 (8:19) W.Levis pass short right to T.Spears pushed ob at GB 39 for 29 yards (X.McKinney). PΩ 1-10-GB 39 (7:34) (Shotgun) T.Pollard right end pushed ob at GB 36 for 3 yards (X.McKinney). 2-7-GB 36 (6:58) W.Levis pass short middle to D.Hopkins to GB 21 for 15 yards (X.McKinney). (6:12) (Shotgun) W.Levis pass incomplete short middle to T.Burks. 1-10-GB 21 2-10-GB 21 (6:04) (Shotgun) W.Levis pass short left to C.Ridley to GB 12 for 9 yards (Q.Walker; J.Alexander). 3-1-GB 12 (5:42) (No Huddle) W.Levis up the middle to GB 11 for 1 yard (K.Clark). R10 1-10-GB 11 (5:00) (Shotgun) W.Levis pass short left to D.Hopkins for 11 yards, TOUCHDOWN. P11

Timeout at 04:55.

1-10-GB 30

GB 27 TEN 14, 7 plays, 68 yards, 3:30 drive, 10:05 elapsed

N.Folk kicks 65 yards from TEN 35 to end zone, Touchback to the GB 30.

N.Folk extra point is GOOD, Center-M.Cox, Holder-R.Stonehouse.

(4:55) (Shotmin) I Jacobs up the middle to GR 33 for 3 yards (H I andry O Diggs)

Green Bay Packers at 4:55

1 10 GB 50	(4.55) (Shotgan) 3.5acobs up the initialic to GD 55 for 5 yards (11.Eanlary, Q.Diggs).
2-7-GB 33	(4:21) (Shotgun) J.Jacobs up the middle to GB 38 for 5 yards (J.Simmons; E.Jones). ** Injury Update: GB-T.Kraft has returned to the game.
3-2-GB 38	(3:42) (Shotgun) J.Jacobs right end to GB 37 for -1 yards (A.Hooker).
4-3-GB 37	(3:01) D.Whelan punts 53 yards to TEN 10, Center-M.Orzech, fair catch by J.Jackson.
	PENALTY on GB-A.Mosby, Illegal Formation, 5 yards, enforced at GB 37 - No Play.
4-8-GB 32	(2:53) D.Whelan punts 51 yards to TEN 17, Center-M.Orzech. J.Jackson to TEN 30 for 13 yards (R.Rochell, T.Kraft).

Timeout at 02:41.
Tennessee Titans at 2:41

1-10-TEN 30	(2:41) W.Levis pass deep right to D.Hopkins to 50 for 20 yards (J.Alexander).	P12
<u>1-10-50</u>	(1:57) T.Pollard left guard to GB 46 for 4 yards (K.Nixon).	
2-6-GB 46	(1:21) W.Levis pass short left to D.Hopkins ran ob at GB 31 for 15 yards.	P13
1-10-GB 31	(:40) W.Levis pass incomplete short left to J.Whyle.	
2-10-GB 31	(:35) (Shotgun) W.Levis sacked at GB 41 for -10 yards (K.Enagbare). FUMBLES (K.Enagbare) [K.Enagbare], touched at GB 45, RECOVERED by GB-I. Van Ness at GB 47	

Green Bay Packers at 0:28

1-10-GB 47 (:28) Em.Wilson up the middle to TEN 46 for 7 yards (E.Jones).

END OF QUARTER		Time	F	irst D	owns		Efficiencies			
	Score	Poss	R	P	X	T	3 Down	4 Down		
Green Bay Packers	27	5:55	0	1	1	2	0/2	0/0		
Tennessee Titans	14	9:05	1	6	0	7	1/2	0/1		

Play By Play	Fourth Quarter	9/22/202
Green Bay Packers	continued.	
2-3-TEN 46	(15:00) (Shotgun) Em.Wilson left guard to TEN 42 for 4 yards (T.Sweat, E.Jones).	R14
1-10-TEN 42	(14:24) (Shotgun) M.Willis pass short left to T.Kraft to TEN 39 for 3 yards (K.Murray).	
2-7-TEN 39	(13:49) (Shotgun) Em. Wilson left guard to TEN 38 for 1 yard (E.Jones, S.Joseph).	
3-6-TEN 38	(13:07) (Shotgun) M.Willis pass incomplete deep left to R.Doubs.	
	Penalty on GB-Z.Tom, Illegal Formation, declined.	
4-6-TEN 38	(13:02) (Shotgun) PENALTY on GB, Delay of Game, 5 yards, enforced at TEN 38 - No Play.	
4-11-TEN 43	(13:02) D.Whelan punts 33 yards to TEN 10, Center-M.Orzech. J.Jackson to TEN 21 for 11 yards (Er.Wilson; L.Van Ness).	
imeout at 12:52.		
Tennessee Titans a		
1-10-TEN 21	(12:52) (Shotgun) W.Levis pass short middle to T.Spears to TEN 27 for 6 yards (I.McDuffie) [D.Wyatt].	
2-4-TEN 27	(12:14) (Shotgun) W.Levis pass short left to T.Burks to TEN 36 for 9 yards (J.Alexander).	P14
1-10-TEN 36	(11:33) (Shotgun) W.Levis pass short left to T.Spears to TEN 39 for 3 yards (I.McDuffie).	
2-7-TEN 39	(10:47) (Shotgun) W.Levis pass incomplete deep left to T.Burks.	
3-7-TEN 39	(10:41) (Shotgun) W.Levis sacked at TEN 28 for -11 yards (P.Smith).	
4-18-TEN 28	(10:06) R.Stonehouse punts 52 yards to GB 20, Center-M.Cox. J.Reed to GB 32 for 12 yards (J.Gibbens).	
Γimeout at 09:53.		
Green Bay Packers		
1-10-GB 32	(9:53) (Shotgun) J.Jacobs up the middle to GB 37 for 5 yards (A.Key, K.Murray).	
2-5-GB 37	(9:12) M.Willis pass incomplete short right to T.Kraft.	
	Timeout #2 by GB at 09:08.	
3-5-GB 37	(9:08) (Shotgun) M.Willis pass incomplete deep left to D.Wicks.	
4-5-GB 37	(9:04) D.Whelan punts 63 yards to end zone, Center-M.Orzech, Touchback.	
Fimeout at 08:55.		
Fennessee Titans a		
1-10-TEN 20	(8:55) (Shotgun) W.Levis pass short left to T.Pollard to TEN 22 for 2 yards (K.Enagbare; D.Wyatt).	
2-8-TEN 22	(8:15) (Shotgun) W.Levis sacked at TEN 17 for -5 yards (D.Wyatt).	
3-13-TEN 17	(7:28) (Shotgun) W.Levis sacked at TEN 6 for -11 yards (sack split by E.Cooper and K.Enagbare).	
4-24-TEN 6	(6:52) R.Stonehouse punts 57 yards to GB 37, Center-M.Cox. J.Reed ran ob at GB 40 for 3 yards (J.Harrell).	
Green Bay Packers		
1-10-GB 40	(6:40) Em.Wilson left tackle to GB 47 for 7 yards (E.Jones).	
2-3-GB 47	(5:57) (Shotgun) Em. Wilson left end to TEN 44 for 9 yards (Q.Diggs).	R15
1-10-TEN 44	(5:16) (Shotgun) J.Jacobs left tackle to TEN 34 for 10 yards (Q.Diggs, H.Landry).	R16
1-10-TEN 34	(4:34) (Shotgun) J.Jacobs left tackle pushed ob at TEN 11 for 23 yards (L.Sneed).	
	PENALTY on GB-E. Jenkins, Offensive Holding, 10 yards, enforced at TEN 29.	
1-15-TEN 39	(4:29) (Shotgun) Em. Wilson left guard to TEN 32 for 7 yards (E. Jones).	
2-8-TEN 32	(3:48) (Shotgun) Em. Wilson left end to TEN 29 for 3 yards (L.Sneed).	
	Timeout #2 by TEN at 03:38.	
3-5-TEN 29	(3:38) (Shotgun) M.Willis pass incomplete short right to J.Reed.	
4-5-TEN 29	(3:34) B.Narveson 47 yard field goal is GOOD, Center-M.Orzech, Holder-D.Whelan.	
	GB 30 TEN 14, 8 plays, 31 yards, 3:11 drive, 11:31 elapsed	
	5 yards from GB 35 to end zone, Touchback to the TEN 30.	
Fennessee Titans a		
1-10-TEN 30	(3:29) (Shotgun) W.Levis pass short left to C.Okonkwo to TEN 37 for 7 yards (J.Alexander).	
2-3-TEN 37	(3:07) (No Huddle, Shotgun) W.Levis scrambles up the middle to TEN 45 for 8 yards (Q.Walker; X.McKinney).	R15
1-10-TEN 45	(2:42) (No Huddle, Shotgun) W.Levis sacked at TEN 39 for -6 yards (P.Smith). GB-L.Van Ness was injured during the play.	
2-16-TEN 39	(2:19) (No Huddle, Shotgun) W.Levis pass incomplete short left to T.Pollard.	
3-16-TEN 39 Green Bay Packers	(2:16) (Shotgun) W.Levis pass deep left intended for C.Ridley INTERCEPTED by X.McKinney at GB 18. X.McKinney to GB 18 for no gain (C.Ridley). at 2:08	

Two-Minute Warning

2-10-GB 18	(2:00) (Shotgun) C.Brooks rig	ght tackle to	GB 2	1 for 3	yards	s (E.Jo	nes).			
	Timeout #3 by TEN at 01:53.									
3-7-GB 21	(1:53) (Shotgun) C.Brooks up	the middle	e to GE	3 21 fo	r no g	ain (E.	Jones, K.Cobi	ırn).		
	Timeout #3 by GB at 01:07.									
4-7-GB 21	(1:07) D.Whelan punts 52 yar	ds to TEN	27, Ce	nter-N	1.Orze	ch, out	t of bounds. *	Injury Update	e: GB-L.Van Ness has returned to the game.	
Tennessee Titans at	1:00									
1-10-TEN 27	(1:00) (Shotgun) W.Levis pas	s short righ	nt to J.V	Whyle	to TE	N 33 f	or 6 yards (E.S	Stokes) [K.Bro	oks].	
2-4-TEN 33	(:36) (No Huddle, Shotgun) V	V.Levis pas	s short	right	to J.W	hyle p	ushed ob at T	EN 40 for 7 ya	rds (I.McDuffie).	P16
1-10-TEN 40	(:32) (Shotgun) W.Levis pass	short right	to T.S	pears t	to GB	44 for	16 yards (P.S	mith).		P17
1-10-GB 44	(:05) (No Huddle, Shotgun) V	V.Levis pas	s short	left to	Т.Во	yd to (GB 32 for 12 y	ards (LMcDuf	fie).	P18
END OF QUARTER	R	Time	Fi	irst De	owns		Effici	encies		
	Score	Poss	R	P	X	T	3 Down	4 Down		
Green Bay Packers	30	7:25	3	0	0	3	0/4	0/0		
Tennessee Titans	14	7:35	1	4	0	5	0/3	0/0		

Miscellaneous Statistics Report

Green Bay Packers vs Tennessee Titans 9/22/2024 at Nissan Stadium

Ten Longest Plays for Green Bay Packers

ien Lo	ngest	Plays for Green	Bay Packers
Yards	Qtr	Play Start	Play Description
37	2	3-18-50	(1:38) (Shotgun) M.Willis pass deep left to C.Watson pushed ob at TEN 13 for 37 yards (Q.Diggs).
30	1	1-10-GB 30	(15:00) (Shotgun) M.Willis pass short middle to J.Reed pushed ob at TEN 40 for 30 yards (Q.Diggs).
30	1	3-6-TEN 36	(13:43) (Shotgun) M. Willis pass deep right to C. Watson to TEN 6 for 30 yards (R. McCreary).
30	3	2-15-TEN 30	(8:33) (Shotgun) M.Willis pass short left to Em.Wilson for 30 yards, TOUCHDOWN.
29	1	1-10-TEN 31	(3:15) (Shotgun) M.Willis right end pushed ob at TEN 2 for 29 yards (L.Sneed).
21	2	1-10-GB 18	(12:40) M. Willis pass short right to T. Kraft pushed ob at GB 39 for 21 yards (K. Murray).
20	1	3-2-GB 38	(5:59) (Shotgun) M.Willis scrambles left end ran ob at TEN 42 for 20 yards (E.Jones).
18	2	3-14-GB 21	(4:37) (No Huddle, Shotgun) M.Willis pass deep middle to R.Doubs to GB 39 for 18 yards (J.Brownlee).
15	2	2-6-GB 43	(3:06) (Shotgun) J.Reed left end pushed ob at TEN 42 for 15 yards (R.McCreary).
10	2	2-6-GB 43	(11:19) (Shotgun) Em. Wilson right tackle to TEN 47 for 10 yards (L.Sneed).

Ten Longest Plays for Tennessee Titans

I CII LU	ngese	TRUYS TOT TCITE	icssec rituris
Yards	Qtr	Play Start	Play Description
29	3	1-10-TEN 32	(8:19) W.Levis pass short right to T.Spears pushed ob at GB 39 for 29 yards (X.McKinney).
23	1	1-10-TEN 30	(12:25) W.Levis pass deep left to J.Whyle to GB 47 for 23 yards (Er.Wilson).
20	1	3-9-GB 35	(9:47) (Shotgun) W.Levis pass short middle to T.Boyd to GB 15 for 20 yards (Q.Walker, E.Cooper).
20	3	1-10-TEN 30	(2:41) W.Levis pass deep right to D.Hopkins to 50 for 20 yards (J.Alexander).
16	4	1-10-TEN 40	(:32) (Shotgun) W.Levis pass short right to T.Spears to GB 44 for 16 yards (P.Smith).
15	3	2-7-GB 36	(6:58) W.Levis pass short middle to D.Hopkins to GB 21 for 15 yards (X.McKinney).
15	3	2-6-GB 46	(1:21) W.Levis pass short left to D.Hopkins ran ob at GB 31 for 15 yards.
12	3	3-14-TEN 25	(12:17) (Shotgun) W.Levis pass short middle to T.Pollard to TEN 37 for 12 yards (K.Brooks).
12	4	1-10-GB 44	(:05) (No Huddle, Shotgun) W.Levis pass short left to T.Boyd to GB 32 for 12 yards (I.McDuffie).
11	3	1-10-GB 11	(5:00) (Shotgun) W.Levis pass short left to D.Hopkins for 11 yards, TOUCHDOWN.

Touchdown S	Scoring Information	Offense	Defense	Special Teams
VISITOR	Green Bay Packers	2	1	0
HOME	Tennessee Titans	2	0	0

Player Scoring Information

Club	Player	TD	Rush TD	Rec Ko	O TD	Punt Int TD	: TD	Fum TD	Misc TD	FG	ХP	2Pt Rush	2Pt Rec	Sfty	Points
GB	B.Narveson	0	0	0	0	0	0	0	0	3	3	0	0	0	12
GB	M.Willis	0	1	0	0	0	0	0	0	0	0	0	0	0	6
GB	Em.Wilson	0	0	1	0	0	0	0	0	0	0	0	0	0	6
GB	J.Alexander	0	0	0	0	0	1	0	0	0	0	0	0	0	6
TEN	D.Hopkins	0	0	1	0	0	0	0	0	0	0	0	0	0	6
TEN	N.Vannett	0	0	1	0	0	0	0	0	0	0	0	0	0	6
TEN	N.Folk	0	0	0	0	0	0	0	0	0	2	0	0	0	2


Possession Detail	First H	alf	Second	Half	Game	2
	Visitor	Home	Visitor	Home	Visitor	Home
Largest Lead	13	0	20	0	20	0
Drives Leading	2	0	6	0	8	0
Time of Possession Leading	10:23	0:00	13:20	0:00	23:43	0:00
Largest Deficit	0	-13	0	-20	0	-20
Drives Trailing	0	4	0	7	0	11
Time of Possession Trailing	0:00	10:52	0:00	16:40	0:00	27:32
Times Score Tied Up		1		0		1
Lead Changes		2		0		2

Playtime Percentage

Percent of playtime per player on offense, defense and special teams (Unofficial)

	Gree	Percent of en Bay Pacl		oer player o	n offens	se, defense and special		<i>Inofficial)</i> 1nessee 1	itans		
		Offense	Defense	Special	Teams			Offense		e Specia	Teams
R.Walker	т	63 100%		7		D.Radunz	т	54 1009		2	7%
S.Rhyan	G	63 100%		7		J.Latham	т .	54 1009		2	7%
Z.Tom	Т	63 100%		7	25%		T	54 1009		2	7%
E.Jenkins	G	63 100%				L.Cushenberry	С	54 1009		_	
J.Myers	С	63 100%				W.Levis	QB	54 1009			
M.Willis	QB	63 100%				C.Ridley	WR	39 729			
R.Doubs	WR	46 73%				T.Boyd	WR	38 709			
T.Kraft	TE	42 67%		11	39%		Т	37 699		2	7%
J.Reed	WR	36 57%		4	14%	T.Pollard	RB	34 639	6		
L.Musgrave	TE	35 56%		5	18%	C.Okonkwo	TE	30 569	6	9	32%
C.Watson	WR	34 54%				T.Burks	WR	26 489	6		
J.Jacobs	RB	33 52%				J.Whyle	TE	25 469	6	7	25%
D.Wicks	WR	29 46%				D.Hopkins	WR	25 469	6		
Em.Wilson	RB	26 41%				T.Spears	RB	20 379	6		
B.Melton	WR	17 27%		6	21%	J.Duncan	Т	19 359		2	7%
M.Heath	WR	11 17%		4	14%	N.Vannett	TE	15 289		12	43%
C.Brooks	RB	4 6%		3	11%	N.Westbrook-Ikhine	WR	13 249		19	68%
B.Sims	TE	2 3%		3	11%	D.Brunskill	С	3 69	6	2	7%
X.McKinney	FS		54 1009	% 8	29%	E.Jones	LB		63 100	%	
Q.Walker	LB		54 1009		7%	K.Murray	LB		63 100	%	
J.Alexander	CB		53 989	% 2	7%	L.Sneed	СВ		62 98	%	
E.Stokes	CB		53 989			Q.Diggs	FS		61 97	%	
J.Bullard	SS		49 919		43%	A.Hooker	FS		55 87	% 7	25%
I.McDuffie	LB		42 789		29%	J.Simmons	DT		50 79	% 7	25%
K.Nixon	CB		40 749		18%	T.Sweat	NT		46 73	% 5	18%
R.Gary	DE		37 699			H.Landry	LB		46 73	%	
K.Clark	DT		34 639			R McCreary	СВ		44 70	% 12	43%
P.Smith	DE		33 619			A.Key	LB		43 68	% 7	25%
D.Wyatt	DT		29 549		70/	J.Brownlee	CB		31 49	% 16	57%
K.Brooks	DT		26 489		7% 43%	J.Harrell	LB		23 37	% 7	25%
L.Van Ness K.Enagbare	DE DE		22 41 ⁰ 22 41 ⁰		43% 39%	S.Joseph	DT		21 33	% 7	25%
E.Cooper	LB		18 33		21%	J.Adams	SS		17 27	%	
T.Slaton	DT		15 289		32%	D.Baker	СВ		16 25	% 20	71%
Er.Wilson	LB		8 15		75%	C.Awuzie	CB		16 25	%	
E.Williams	SS		4 79		46%	K.Coburn	NT		15 24	% 4	14%
C.Ballentine	CB		1 29		64%	A.Gaye	DE		12 19	% 16	57%
Z.Anderson	FS			19	68%	J.Lynch	NT		8 13	%	
A.Mosby	DE			17	61%	M.Brown	FS			26	93%
B.Narveson	K			13	46%	O.Reese	LB			26	93%
D.Whelan	P			13	46%	J.Gibbens	LB			26	93%
M.Orzech	LS			13	46%	L.Gifford	LB			19	68%
T.Hopper	LB			13	46%	J.Chestnut	RB			13	46%
R.Rochell	СВ			12	43%	J.Jackson	WR			12	43%
K.Telfort	Т			7		M.Cox	LS			6	21%

J.Monk	С	7	25%	R.Stonehouse	P	6	21%
A.Dillard	Т	7	25%	N.Folk	K	5	18%
				A.Rupcich	Т	2	7%





AT A GLANC

- Dating back to the start of his career (2018), is tied for No. 1 in the NFL in postseason interceptions (three in seven games).
 Earned second-team All-Pro Honors from *The Associated Press* in 2022 for the second time (2020), joining Charles Woodson (four) and Herb Adderley (seven) as the only Packers cornerbacks to be named to multiple AP All-Pro teams.
 Named to his second career Pro Bowl in 2022, becoming the 13th defensive back in franchise history to be named to multiple
- » According to Stathead.com, became the sixth Packers defensive back to earn multiple Pro Bowl honors in the first five years of his career and the first since S Nick Collins (2008-09).

- Named to the All-NFC team by the Pro Football Writers of America in 2020 and 2022.
 Has led the team in passes defensed four times (14 in 2022, 13 in 2020, career-high 23 in 2019, 15 in 2018).
 Was named to the PFWA's All-Rookie team in 2018, becoming just the second Packers CB to be honored since 1974 (CB Casey Hayward, 2012)
- Earned second-team All-Atlantic Coast Conference recognition as a sophomore in 2016 after posting a team-high five INTs (tied for No. 11 in the country) along with a career-best 39 tackles (31 solo) and 14 passes defensed.

2024 SEASON: Has started all three contests, recording 11 tackles (10 solo), two interceptions (tied for No. 2 in the NFL), an interception return for a TD and a team-best four passes defensed (tied for No. 4 in the NFL)...Is the first Packer with multiple interceptions, an interception return for a TD and four-plus passes defensed in the first three games of the season since S Nick Collins and CB Charles Woodson both did it in 2008...At Philadelphia (Sept. 6): Played all 76 defensive snaps, posting four tackles (all solo) and a team-best two passes defensed, and picked off OB Jalen Hurts early in the fourth quarter in the end zone. It was the second time in his career he registered an interception in Week 1 (2020)...Vs. Indianapolis (Sept. 15): Was one of three defenders to play all 56 snaps, posting two tackles (both solo) and a pass defensed...At Tennessee (Sept. 22): Saw action on 53 of 54 defensive snaps, recording five tackles (four solo), a pass defensed and jumped a route to pick off QB Will Levis late in the first quarter and returned it 35 yards for his first career TD.

REGIII AR-SEASON COMPARISON: DEFENSIVE - MINNESOTA VIKINGS

				1	ACKLES								I I	/IISC	
DATE	OPP	W/L/T	GP/GS	TOT	SOLO	ASST	SACK	YDS.	INT	TFL	PD	QBH	TD	FF	FR
9/16/18	GB vs. MIN	T.	Р	10	7	3	0.5	3.0	0	1	0	1	0	0	0
11/25/18	GB @ MIN	L	S	8	6	2	0.0	0.0	0	1	1	0	0	0	0
9/15/19	GB vs. MIN	W	S	5	3	2	0.0	0.0	0	0	4	0	0	0	0
12/23/19	GB @ MIN	W	S	2	2	0	0.0	0.0	0	0	1	0	0	0	0
9/13/20	GB @ MIN	W	S	5	4	1	1.0	4.0	1	1	1	1	0	0	0
11/1/20	GB vs. MIN	L	S	5	5	0	0.0	0.0	0	0	0	0	0	0	0
9/11/22	GB @ MIN	L	S	5	4	1	0.0	0.0	0	0	0	0	0	0	0
1/1/23	GB vs. MIN	W	S	0	0	0	0.0	0.0	0	0	1	0	0	0	0
10/29/23	GB vs. MIN	L	S	4	3	1	0.0	0.0	0	0	0	0	0	0	0
TOTALS		4/4/1	9/8	44	34	10	1.5	7.0	1	3	8	2	0	0	0

JAIRE ALEXANDER'S NFL REGULAR-SEASON DEFENSIVE STATISTICS

						TAC	CKLES	8			IN	TERC	EPT	ION	IS							SI	Г		MI	SC
YEAR	TEAM	GP (S T	S	A	TFL	YDS	SK	YDS	QBH	NO	YDS	LG	TD	PD	FF	FR	TD	YDS	TK	S	Α	FF	FR	S	Α
2018	Packers	13	11 76	61	15	3	27	0.5	3.0	1	1	27	27	0	15	0	0	0	0	2	2	0	0	2	0	0
2019	Packers	16	16 63	41	22	2	4	0.0	0.0	0	2	37	37	0	23	1	1	0	0	0	0	0	0	0	0	0
2020	Packers	15	15 51	40	11	2	6	1.0	4.0	1	1	-4	0	0	13	1	0	0	0	0	0	0	0	0	0	0
2021	Packers	4	4 13	9	4	0	0	0.0	0.0	0	1	30	30	0	3	0	0	0	0	0	0	0	0	0	0	0
2022	Packers	16	16 56	43	13	4	11	0.0	0.0	0	5	59	29	0	14	0	0	0	0	0	0	0	0	0	0	0
2023	Packers	7	7 27	23	4	1	2	0.0	0.0	0	0	0	0	0	5	1	0	0	0	0	0	0	0	0	0	0
2024	Packers	3	3 11	10	1	0	0	0.0	0.0	0	2	52	35t	1	4	0	0	0	0	0	0	0	0	0	0	0
NFL TO	OTALS	74	72 297	227	70	12	50	1.5	7.0	2	12	201	37	1	77	3	1	0	0	2	2	0	0	2	0	0

JAIRE ALEXANDER'S NFL POSTSEASON DEFENSIVE STATISTICS

							T	ACKL	ES			IN	TERC	EPT	TION	S							ST			MIS	SC
YEAR	TEAM	GP	GS	TK	S	Α	TFL	YDS	SK	YDS	QBH	NO	YDS	LG	TD	PD	FF	FR	TD	YDS	ΤK	S	Α	FF	FR	S	Α
2019	Packers	2	2	13	10	3	0	0	0.0	0.0	0	0	0	0	0	1	0	0	0	0	0	0	0	0	0	0	0
2020	Packers	2	2	4	3	1	1	3	0.0	0.0	0	2	16	16	0	3	0	0	0	0	0	0	0	0	0	0	0
2021	Packers	1	0	0	0	0	0	0	0.0	0.0	0	0	0	0	0	0	0	0	0	0	0	0	0	0	0	0	0
2023	Packers	2	2	12	7	5	0	0	0.0	0.0	0	1	0	0	0	1	0	0	0	0	0	0	0	0	0	0	0
NFL TO	DTALS	7	6	29	20	9	- 1	3	0.0	0.0	0	3	16	16	0	5	0	0	0	0	0	0	0	0	0	0	0

SINGLE-GAME HIGHS: DEFENSIVE

Total Tackles 12 vs. Atlanta Falcons, Dec 09, 2018 10 vs. Minnesota Vikings, Sep 16, 2018 10 vs. Atlanta Falcons, Dec 09, 2018 Solo Tackles

7 vs. Dallas Cowboys, Nov 13, 2022

...2 more at 7. Sacks

1.0 at Minnesota Vikings, Sep 13, 2020 0.5 vs. Minnesota Vikings, Sep 16, 2018 5 at Los Angeles Rams, Oct 28, 2018

Passes Defensed

4 at Buffalo Bills, Oct 30, 2022

...1 more at 4.

1 at Carolina Panthers, Dec 24, 2023 Forced Fumbles

1 at Chicago Bears, Jan 03, 2021

...1 more at 1.

2024 GXG REGULAR SEASON (PACKERS)

DATE OPPONENT	P/S					YDS				
09/06 at Eagles	S	4	4	0	0.0	0.0	- 1	2		
09/15 Colts	S	2	2	0	0.0	0.0	0	1		0
09/22 at Titans						0.0				
2024 TOTALS	3-3	11	10	1	0.0	0.0	2	4	0	0

Fumble Recoveries 1 vs. Denver Broncos, Sep 22, 2019 Tackles For Loss 2 at Chicago Bears, Dec 04, 2022

1 vs. New York Giants, Oct 09, 2022 ...8 more at 1.

1 at Philadelphia Eagles, Sep 06, 2024 1 at Miami Dolphins, Dec 25, 2022 ...9 more at 1. Interceptions

Interception Return Yards 37 at Dallas Cowboys, Oct 06, 2019 30 at San Francisco 49ers, Sep 26, 2021

1 at Minnesota Vikings, Sep 13, 2020

2024 GREEN BAY PACKERS

PLAYERS

AT A GLANCE

- Claimed off waivers by the Green Bay Packers from the Buffalo Bills after the 2023 training camp and set career highs in names played (10) and special teams tackles (four field for No. 4 on the team)
- games played (10) and special teams tackles (four, tied for No. 4 on the team).

 Originally signed as an undrafted free agent in 2021 by the Kansas City Chiefs and spent time on the Chiefs' practice squad in 2021-22 appearing in seven games and posting a tackle on special teams during the regular season.
- 2021-22, appearing in seven games and posting a tackle on special teams during the regular season.

 **Has also played in five postseason contests (two for the Packers and three for the Chiefs), totaling two tackles on special teams and one (solo) on defense.
- Appeared in 50 games as a linebacker/defensive back at Brigham Young (2015-20), recording 162 tackles. Redshirted in 2018 and medically redshirted in 2019, serving as a team captain both seasons.

2024 SEASON: Has played in all three games, recording one special teams tackle on kickoff coverage... At Philadelphia (Sept. 6): Appeared on 18 special teams snaps, recording one tackle on kickoff coverage... Vs. Indianapolis (Sept. 15): Played 14 snaps on special teams ... At Tennessee (Sept. 22): Appeared on 19 special teams snaps.

REGULAR-SEASON COMPARISON: DEFENSIVE - MINNESOTA VIKINGS

				TACKLES								- 1	MISC	
DATE OPP	W/L	GP/GS	TOT	SOLO	ASST	SACK	YDS.	INT	TFL	PD	QBH	TD	FF	FR
12/31/23 GB @ MIN	√ W	Р	0	0	0	0.0	0.0	0	0	0	0	0	0	0
TOTALS	1/0	1/0	0	0	0	0.0	0.0	0	0	0	0	0	0	0

ZAYN	IE ANDER	SON'S NFL	. RE	GU	L	۱R	-SE	ASO	N D	EFEI	NSIV	E S	TAT	IST	ICS	3											
							T	ACKL	ES.			IN	TERC	EPT	ION	S							\$ 1			MI	SC
YEAR	TEAM	GP	GS	TK	S	Α	TFL	YDS	SK	YDS	QBH	NO	YDS	LG	TD	PD	FF	FR	TD	YDS	TK	S	Α	FF	FR	S	Α
2021	Chiefs	4	0	0	0	0	0	0	0.0	0.0	0	0	0	0	0	0	0	0	0	0	1	1	0	0	0	0	0
2022	Chiefs	3	0	0	0	0	0	0	0.0	0.0	0	0	0	0	0	0	0	0	0	0	0	0	0	0	0	0	0
2023	Packers	10	0	0	0	0	0	0	0.0	0.0	0	0	0	0	0	0	0	0	0	0	4	3	1	0	0	0	0
2024	Packers	3	0	0	0	0	0	0	0.0	0.0	0	0	0	0	0	0	0	0	0	0	1	1	0	0	0	0	0
NFL TO	OTALS	20	0	0	0	0	0	0	0.0	0.0	0	0	0	0	0	0	0	0	0	0	6	5	1	0	0	0	0

ZAYN	E ANDERS	SON'S NFI	L PO	ST	SE	ĒΑ	SON	I DE	FEN	ISIVI	E ST.	ATI	STIC	S													
							T	ACKL	ES.			IN	ITERC	EPT	ION	S							ST			MIS	SC
YEAR	TEAM	GP	GS	TK	S	Α	TFL	YDS	SK	YDS	QBH	NO	YDS	LG	TD	PD	FF	FR	TD	YDS	TK	S	Α	FF	FR	S	Α
2021	Chiefs	3	0	0	0	0	0	0	0.0	0.0	0	0	0	0	0	0	0	0	0	0	1	1	0	0	0	0	0
2023	Packers	2	0	1	1	0	0	0	0.0	0.0	0	0	0	0	0	0	0	0	0	0	1	1	0	0	0	0	0
NFL TO	OTALS	5	0	1	1	0	0	0	0.0	0.0	0	0	0	0	0	0	0	0	0	0	2	2	0	0	0	0	0

SINGLE-GAME HIGHS: SPECIAL TEAMS

Special Teams Tackles

1 at Philadelphia Eagles, Sep 06, 2024 1 vs. Chicago Bears, Jan 07, 2024 1 vs. Los Angeles Chargers, Nov 19, 2023 1 at Pittsburgh Steelers, Nov 12, 2023 1 vs. Los Angeles Rams, Nov 05, 2023

...1 more at 1.

2024 GXG REGULAR SEASON (PACKERS)

DATE OPPONENT	P/S	TK S A SK YDS INT PD FF FR
09/06 at Eagles	Р	0 0 0 0.0 0.0 0 0 0
09/15 Colts	P	0 0 0 0.0 0.0 0 0 0 0
09/22 at Titans	Р	0000.000.00000000
2024 TOTALS	3-0	0 0 0 0.0 0.0 0 0 0

Ht: 5-11 | Wt: 196 | Born: April 13, 1996 | NFL Games Played/Started: 57/10 | Acquired: FA-22

- Last name is pronounced bal-en-tine.
- Last name is pronounced bal-en-tine.
 Started each of the last two seasons on the Packers' practice squad and finished on the active roster, playing in eight games in 2022 and seeing action in 14 games with a career-best six starts in 2023 as well as playing in both 2023 postseason contests.
 Prior to joining the Packers, the former sixth-round pick played for the N.Y. Giants (2019-20), N.Y. Jets (2020) and Detroit Lions (2021) while spending the 2022 offseason and training camp with the Atlanta Falcons.
 In his first four NFL seasons, recorded 36 tackles (28 solo), two passes defensed and a DB hit as well as 15 tackles and a forced fumble on special teams. Also returned 36 kickoffs for 855 yards (23.8 avg.) with a long of 66 yards.
 Was one of only six players in the league to register a kickoff return of 50-plus yards in both 2019 and 2020.
 Named the Cliff Harris Award winner as the small-college defensive player of the year as a senior and was the first player from Washburn and one of only three NCAA Division II players to be selected for the 2019 Reese's Senior Bowl.

2024 SEASON: Has played in all three games, mainly contributing on special teams...At Philadelphia (Sept. 6): Appeared on 18 special teams snaps...Vs. Indianapolis (Sept. 15): Played 13 snaps on special teams...At Tennessee (Sept. 22): Played one snap on defense and 18 on special teams.

REGULAR-SEASON COMPARISON: DEFENSIVE - MINNESOTA VIKINGS

				1	ACKLES								I	/IISC	
DATE	OPP	W/L	GP/GS	TOT	SOLO	ASST	SACK	YDS.	INT	TFL	PD	QBH	TD	FF	FR
10/6/19	NYG vs. MIN	Ĺ	Р	0	0	0	0.0	0.0	0	0	0	0	0	0	0
10/10/21	DET @ MIN	L	Р	0	0	0	0.0	0.0	0	0	0	0	0	0	0
1/1/23	GB vs. MIN	W	Р	1	0	1	0.0	0.0	0	0	0	0	0	0	0
10/29/23	GB vs. MIN	L	Р	0	0	0	0.0	0.0	0	0	0	0	0	0	0
12/31/23	GB @ MIN	W	S	5	4	1	0.0	0.0	1	0	3	0	0	0	0
TOTALS		2/3	5/1	6	4	2	0.0	0.0	1	0	3	0	0	0	0

CORE	V DALLE	ENTINE'S N	EI D	EG		ΛE	e e	460	M E	EEE	Men	/E ·	RTA:	rie'	TIC												
CORE	I DALLE	ENTINE 5 N	- L	E	UL	AIN	-SE	AJU	N L	1-1-1-	Neil	/ E .	JIA	113	110	-										-	
							TA	CKLE	S			IN	TERC	EPT	101	S							ST			MI	SC
YEAR	TEAM	GP	GS	TK	S	Α	TFL	YDS	SK	YDS	QBH	NO	YDS	LG	TD	PD	FF	FR	TD	YDS	TK	S	Α	FF	FR	S	Α
2019	Giants	13	2	25	20	5	0	0	0.0	0.0	1	0	0	0	0	2	0	0	0	0	1	1	0	0	0	0	0
2020	Giants	9	2	10	8	2	0	0	0.0	0.0	0	0	0	0	0	0	0	0	0	0	6	5	1	0	0	0	0
2020	Jets	6	0	0	0	0	0	0	0.0	0.0	0	0	0	0	0	0	0	0	0	0	4	4	0	0	0	0	0
2020	TOTAL	15	2	10	8	2	0	0	0.0	0.0	0	0	0	0	0	0	0	0	0	0	10	9	1	0	0	0	0
2021	Lions	4	0	0	0	0	0	0	0.0	0.0	0	0	0	0	0	0	0	0	0	0	0	0	0	0	0	0	0
2022	Packers	8	0	1	0	1	0	0	0.0	0.0	0	0	0	0	0	0	0	0	0	0	4	4	0	1	0	0	0
2023	Packers	14	6	39	27	12	0	0	0.0	0.0	0	1	0	0	0	7	0	0	0	0	4	1	3	0	0	0	0
2024	Packers	3	0	0	0	0	0	0	0.0	0.0	0	0	0	0	0	0	0	0	0	0	0	0	0	0	0	0	0
NFL T	OTALS	57	10	75	55	20	0	0	0.0	0.0	1	1	0	0	0	9	0	0	0	0	19	15	4	1	0	0	0

CORE	Y BALLE	NTINE'S N	FL PC	S	TS	E	ASC	ON D	EFE	ENSI	VE S	TA	TIST	ICS													
							T	ACKL	.ES			IN	ITERC	EPI	TION	IS							S 1			MI	SC
YEAR	TEAM	GP	GS T	ĸ	S	Α	TFL	YDS	SK	YDS	QBH	NO	YDS	LG	TD	PD	FF	FR	TD	YDS	ΤK	S	Α	FF	FR	S	Α
2023	Packers	2	0	5	4	1	0	0	0.0	0.0	0	0	0	0	0	0	0	0	0	0	0	0	0	0	0	0	0
NEL T	OTALS	2	0	5	4	1	0	0	0.0	0.0	0	0	0	0	0	0	0	0	0	0	0	0	0	0	0	0	0

CORE	Y BALLEN	ITINE'S NF	L REGULA	AR-SEASC	N RET	URN ST	TATISTIC	s				
			KICKOFF	RETURNS					PUNT RETL	IRNS		
DATE	TEAM	RET.	YDS.	AVG.	LG	TD	NO.	FC	YDS.	AVG.	LG	TD
2019	Giants	10	256	25.6	52	0	0	0	0	0.0	0	0
2020	Giants	9	191	21.2	28	0	0	0	0	0.0	0	0
2020	Jets	12	314	26.2	66	0	0	0	0	0.0	0	0
2020	TOTAL	21	505	24.0	66	0	0	0	0	0.0	0	0
2021	Lions	4	94	23.5	26	0	0	0	0	0.0	0	0
2022	Packers	1	0	0.0	0	0	0	0	0	0.0	0	0
2023	Packers	0	0	0.0	0	0	0	0	0	0.0	0	0
2024	Packers	0	0	0.0	0	0	0	0	0	0.0	0	0
NFL TO	DTALS	36	855	23.8	66	0	0	0	0	0.0	0	0

SINGLE-GAME HIGHS: DEFENSIVE

10 vs. Kansas City Chiefs, Dec 03, 2023

9 vs. Pittsburgh Steelers, Sep 14, 2020 Special Teams Tackles 3 vs. Cleveland Browns, Dec 27, 2020

...1 more at 9.

7 vs. Pittsburgh Steelers, Nov 24, 2019 7 vs. Pittsburgh Steelers, Sep 14, 2020 3 at Minnesota Vikings, Dec 31, 2023 2 at Pittsburgh Steelers, Nov 12, 2023 Solo Tackles

Passes Defensed

SINGLE-GAME HIGHS: RETURNS

100 at Seattle Seahawks, Dec 13, 2020 94 at Chicago Bears, Oct 03, 2021 All-Purpose Yards Kickoff Returns 4 at Chicago Bears, Oct 03, 2021

3 at Seattle Seahawks, Dec 13, 2020

...1 more at 3.

Kickoff Return Yards 100 at Seattle Seahawks, Dec 13, 2020 94 at Chicago Bears, Oct 03, 2021

Interceptions 1 at Minnesota Vikings, Dec 31, 2023

3 vs. Washington Football Team, Oct 18, 2020

Special Teams Forced Fumbles 1 vs. Dallas Cowboys, Nov 13, 2022

Longest Kickoff Return 66 at Seattle Seahawks, Dec 13, 2020 52 vs. Minnesota Vikings, Oct 06, 2019

Kickoff Return Average 23.5 at Chicago Bears, Oct 03, 2021 Special Teams Tackles 3 vs. Cleveland Browns, Dec 27, 2020

3 vs. Washington Football Team, Oct 18, 2020

2024 GXG REGULAR SEASON (PACKERS)

DATE OFFUNENT	F/3	I I I	o	А	οn	IDO	IIVII	Гυ	FF	ΓN
09/06 at Eagles	Р	0	0	0	0.0	0.0	0	0	0	0
09/15 Colts	P	0	0	0	0.0	0.0	0	0	0	0
09/22 at Titans	P	0	0	0	0.0	0.0	0	0	0	0
2024 TOTALS	3-0	0	0	0	0.0	0.0	0	0	0	0

AT A CLANOR

Originally signed by the Miami Dolphins as an undrafted free agent on May 12, 2023. Played in nine games for the Dolphins as a

rookie, recording 19 carries for 106 yards (5.6 avg.), and appeared in a postseason contest.

Spent four years at the University of California-Berkeley (2018-21) before spending one season at BYU (2022), where he registered 130 carries for 817 yards (6.3 avg.) and six TDs. His rushing average ranked No. 4 in single-season school history.

2024 SEASON: Has appeared in one game, seeing time on offense and special teams...Has rushed for 3 yards on three carries (1.0 avg.)...Was signed to the Packers' practice squad on Sept. 3 and then was signed to the active roster on Sept. 17...At Tennessee (Sept. 22): Played four snaps on offense and three on special teams in his Green Bay debut, carrying the ball three times for 3 yards (1.0 avg.).

CHRIS BROOKS' NFL REGULAR-SEASON RUSHING/RECEIVING STATISTICS DATE TEAM GP NO ΔVG I G ΤN NO ΔVG 2023 Dolphins 9 0 19 106 5.6 52 0 0 0 0.0 0 0 0 0 0 0 2024 Packers 3 3 1.0 3 0 0.0 0 1 **NFL TOTALS** 0 22 5.0 52 0 0 0 0.0 0 0 10 109

CHRI	S BROOKS'	NFL POSTSE	SON	RUSHIN	IG/RECI	EIVING S	STATIS	STICS	•				
					RU	SHING				REC	EIVING		
DATE	TEAM	GP	GS	NO.	YDS.	AVG.	LG	TD	NO.	YDS.	AVG.	LG	TD
2023	Dolphins	1	0	0	0	0.0	0	0	0	0	0.0	0	0
NFL T	OTALS	1	0	0	0	0.0	0	0	0	0	0.0	0	0

SINGLE-GAME HIGHS: RUSHING/RECEIVING

Rush Attempts	9 vs. Denver Broncos, Sep 24, 2023	Longest Runs	52 vs. Denver Broncos, Sep 24, 2023
itusii Atteilipis	6 vs. Carolina Panthers. Oct 15, 2023	Longest Huns	28 vs. Carolina Panthers. Oct 15, 2023
Rushing Yards	66 vs. Denver Broncos. Sep 24, 2023	All-Purpose Yards	66 vs. Denver Broncos, Sep 24, 2023
nusilling tarus		All-Purpose Tarus	
	28 vs. Carolina Panthers, Oct 15, 2023		28 vs. Carolina Panthers, Oct 15, 2023
Rushing Average	7.3 vs. Denver Broncos, Sep 24, 2023	Scrimmage Yards	66 vs. Denver Broncos, Sep 24, 2023
			28 ve Carolina Panthere Oct 15, 2023

2024 GYG REGIJI AR SEASON (PACKERS)

				RUS	SHING				REC	EIVING				
DATE	OPPONENT	P/S	NO.	YDS.	AVG.	LG	TD	NO.	YDS.	AVG.	LG	TD		
09/06	at Eagles		PRACTICE SQUAD											
09/15	Colts					PF	ACTICE S	QUAD						
09/22	at Titans	P	3	3	1.0	3	0	0	0	0.0	0	0		
2024 TOT	ALS	1-0	3	3	1.0	3	0	0	0	0.0	0	0		

Ht: 6-3 | Wt: 296 | Born: May 8, 2000 | NFL Games Played/Started: 20/0 | Acquired: D6a-23

4 - 4 - 4 - 4 - 4 - 4 - 4

Became the first Packers rookie to register four-plus sacks (four) and multiple fumble recoveries (two) in a season since LB Clay Matthews in 2009 and was one of only two NFL rookies to accomplish that feat during the 2023 season, joining Buccaneers LB YaYa Diaby.

Became the first Green Bay rookie with two fumble recoveries in a season since CB Jaire Alexander in 2018.

Finished his Bowling Green career with 27½ career sacks to rank No. 3 all-time in program history

Started all 52 games he played in over five seasons (2018-22) and served as a team captain for his final two seasons.
 Selected first-team All-American by Pro Football Focus, honorable mention All-American by Pro Football Network and first-team All-MAC (PFF, PFN) in 2022 and earned third-team All-MAC honors and honorable mention All-MAC (PFF) in 2021.

2024 SEASON: Has played in all three games, recording five tackles (three solo) and a quarterback hit...At Philadelphia (Sept. 6): Played 20 snaps on defense, recording a career-high four tackles (two solo). Also appeared on eight special teams snaps...Vs. Indianapolis (Sept. 15): Played 23 snaps on defense and three on special teams...At Tennessee (Sept. 22): Posted a solo tackle and a QB hit on 26 defensive snaps. Also played two special teams snaps.

REGULAR-SEASON COMPARISON: DEFENSIVE - MINNESOTA VIKINGS

				- 1	TACKLES								- 1	AISC .	
DATE	OPP	W/L	GP/GS	TOT	SOLO	ASST	SACK	YDS.	INT	TFL	PD	QBH	TD	FF	FR
10/29/23	GB vs. MIN	Ĺ	Р	0	0	0	0.0	0.0	0	0	0	0	0	0	0
12/31/23	GB @ MIN	W	Р	0	0	0	0.0	0.0	0	0	0	0	0	0	1
TOTALS		1/1	2/0	0	0	0	0.0	0.0	0	0	0	0	0	0	1

KARL	BROOKS	' NFL REG	ULAR	-SE	450	ON E	DEFE	NS	IVE S	TAT	IST	rics														
						T/	CKLE	S			IN	TERC	EP1	TION	IS							ST			MIS	SC
YEAR	TEAM	GP	GS T	K S	Α	TFL	YDS	SK	YDS	QBH	NO	YDS	LG	TD	PD	FF	FR	TD	YDS	TK	S	Α	FF	FR	S	Α
2023	Packers	17	0 2	12	8	6	34	4.0	31.0	5	0	0	0	0	4	1	2	0	0	0	0	0	0	0	0	0
2024	Packers	3	0	5 3	2	0	0	0.0	0.0	1	0	0	0	0	0	0	0	0	0	0	0	0	0	0	0	0
NFL T	OTALS	20	0 2	5 15	10	6	34	4.0	31.0	6	0	0	0	0	4	1	2	0	0	0	0	0	0	0	0	0

KARL	. BROOKS	' NFL POS	TSE	AS	ON	D	EFI	ENS	VE	STA	TIST	TICS	5														
							T	ACKL	.ES			IN	TERC	EPI	TION	IS							ST			MI	SC
YEAR	TEAM	GP	GS	ΤK	S	Α	TFL	YDS	SK	YDS	QBH	NO	YDS	LG	TD	PD	FF	FR	TD	YDS	TK	S	Α	FF	FR	S	Α
2023	Packers	2	0	3	0	3	0	0	0.0	0.0	- 1	0	0	0	0	0	0	0	0	0	0	0	0	0	0	0	0
NFL TO	OTALS	2	0	3	0	3	0	0	0.0	0.0	1	0	0	0	0	0	0	0	0	0	0	0	0	0	0	0	0

SINGLE-GAME HIGHS: DEFENSIVE

Total Tackles 4 at Philadelphia Eagles, Sep 06, 2024

2 vs. Chicago Bears, Jan 07, 2024

...6 more at 2.

Solo Tackles 2 at Philadelphia Eagles, Sep 06, 2024

2 vs. Chicago Bears, Jan 07, 2024

..2 more at 2.

Sacks 1.0 vs. Chicago Bears, Jan 07, 2024

1.0 vs. Los Angeles Chargers, Nov 19, 2023

...2 more at 1.0.

2024 GXG REGULAR SEASON (PACKERS)

2024 GAG REGUI	LAK SEA	SUN (PACKERS)	
DATE OPPONENT	P/S	TK S A SK YDS INT PD FF FI	R
09/06 at Eagles	Р	4 2 2 0.0 0.0 0 0 0	0
09/15 Colts	P	0 0 0 0.0 0.0 0 0 0	0
09/22 at Titans	Р	1 1 0 0.0 0.0 0 0 0	0
2024 TOTALS	3-0	5 3 2 0.0 0.0 0 0 0	0

1 vs. Detroit Lions, Se

Passes Defensed

Tackles For Loss

2 vs. Los Angeles Rams, Nov 05, 2023 1 vs. Detroit Lions, Sep 28, 2023

...1 more at 1.

2 vs. Chicago Bears, Jan 07, 2024 1 vs. Los Angeles Chargers, Nov 19, 2023

...3 more at 1.



Ht; 5-10 | Wt; 198 | Born; September 5, 2002 | NFL Games Played/Started; 3/3 | Acquired; D2b-24

- Appeared in 40 games with 22 starts at defensive back for the Bulldogs, finishing his career with 114 tackles (80 solo), eight
- tackles for a loss, 3½ sacks, four interceptions, 12 passes defensed and a fumble recovery.

 Earned second-team All-Southeastern Conference honors from *The Associated Press* in 2023 after ranking No. 3 on the team with a career-high 56 tackles (39 solo) while adding two INTs and seven passes defensed.
- >> Was named the Defensive MVP of the 2022 College Football Playoff national title game after posting two INTs and a fumble recovery against TCU.
- Appeared in 14 contests with 10 starts in 2022, posting 46 tackles (33 solo), a career-high 31/2 sacks, a career-best seven
- Appeared in 14 contests with 10 starts in 2022, posting 40 tackies (33 solo), a career-ingn 372 sacks, a career-uest seven tackies for a loss, two INTs and five passes defensed.
 Was a part of Georgia defenses that finished in the top 10 in the nation in scoring defense (No. 5 in both 2022 and 2023) and total defense (No. 9 in both 2022 and 2023) in both of his final two seasons.
 Selected by the Packers in the second round (No. 58 overall) of the 2024 NFL Draft, just the third defensive back drafted by Green Bay out of the University of Georgia (DB Darryl Jones, fourth round in 1984; CB Eric Stokes, first round in 2021).
 Was a four-time all-region selection at Baldwin High School (Milledgeville, Ga.), recording a team-high 74 tackles, seven backled for a loss 4 f tackles for a loss, 10 passes defensed and two sacks as a senior in 2020.

2024 SEASON: Has started all three games, recording 16 tackles (10 solo) and a pass defensed...Ranks No. 3 on the team in tackles. ...At Philadelphia (Sept. 6): Started and played all 76 snaps on defense in his NFL debut, finishing tied for the team lead with 11 tackles (seven solo). His 11 tackles were the most by a rookie defensive back in the NFL in a season opener since Dolphins CB Xavien Howard (11) in 2016. Also saw action on 15 special teams snaps. Became just the sixth rookie safety to start in Week 1 for the Packers since the 1970 merger and the first since S Darnell Savage at Chicago in 2019... Vs. Indianapolis (Sept. 15): Started and played 42 snaps on defense, posting five tackles (three solo) and his first career pass defensed. Broke up a pass intended for TE Kylen Granson in the fourth quarter. Also appeared on 12 special teams snaps... At Tennessee (Sept. 22): Started and played 49 snaps on defense and 12 on special teams. snaps on defense and 12 on special teams.

JAVO	N BULLA	RD'S NFL I	REGU	LA	\R	SI	EAS	ON I	DEF	ENS	IVE:	STA	ATIS'	TIC	S												
							T	ACKL	ES			IN	TERC	EPT	TION	S							ST			MIS	SC
YEAR	TEAM	GP	GS T	K	S	Α	TFL	YDS	SK	YDS	QBH	NO	YDS	LG	TD	PD	FF	FR	TD	YDS	TK	S	ΑI	FF F	R	S	Α
2024	Packers	3	3 1	16	10	6	0	0	0.0	0.0	0	0	0	0	0	1	0	0	0	0	0	0	0	0	0	0	0
NFL TO	DTALS	3	3 1	16	10	6	0	0	0.0	0.0	0	0	0	0	0	1	0	0	0	0	0	0	0	0	0	0	0

SINGLE-GAME HIGHS: DEFENSIVE

11 at Philadelphia Eagles, Sep 06, 2024 Total Tackles 5 vs. Indianapolis Colts, Sep 15, 2024 Solo Tackles

7 at Philadelphia Eagles, Sep 06, 2024 3 vs. Indianapolis Colts. Sep 15, 2024

Passes Defensed 1 vs. Indianapolis Colts, Sep 15, 2024

2024 GYG REGIII AR SEASON (PACKERS)

DATE OPPONENT	P/S	TK	S	Α	SK	YDS	INT	PD	FF	FR
09/06 at Eagles	S	11	7	4	0.0	0.0	0	0	0	0
09/15 Colts	S	5	3	2	0.0	0.0	0	1	0	0
09/22 at Titans	S	0	0	0	0.0	0.0	0	0	0	0
2024 TOTALS	3-3	16	10	6	0.0	0.0	0	1	0	0

Ht: 6-3 | Wt: 314 | Born: October 4, 1995 | NFL Games Played/Started: 126/112 | Acquired: D1-16

- » Has earned three trips to the Pro Bowl (2019, 2021, 2023), joining Henry Jordan (1960-61, 1963, 1966) as the only Packers
- ** Has Salled unler this to the F10 bown (2019, 2021, 2023), joining Heiny Sordan (1900-01, 1903, 1900) as the only Fackers defensive tackles to make three-plus Pro Bowls.

 **With 34 career sacks, passed DE Vonnie Holiday and LB Nick Perry (32) for No. 10 and LB Bryce Paup (32½) for No. 9 on Green Bay's all-time list (since 1982). Trails LB Tony Bennett (36) for the No. 8 spot on the list.

 **Has five career postseason sacks, No. 4 in team history (since 1982), and No. 6 in the NFL from 2019-23.

- Has led or tied for the lead on the defensive line in tackles in seven of his eight years with the Packers.
 His 34 sacks from 2017-23 ranked No. 2 on the team over that span (LB Preston Smith, 41½) and his seven forced fumbles led the Packers
- Earned third-team All-America honors from The Associated Press and first-team All-Pacific-12 recognition from the coaches and media as a junior at UCLA in 2015.

2024 SEASON: Has started all three contests, posting six tackles (four solo), and is tied for No. 3 on the team with seven NextGenStat OB pressures (TruMedia)...At Philadelphia (Sept. 6): Led the defensive line with 56 snaps played, recording two tackles (one solo) and tied for the team lead with three NGS OB pressures...Vs. Indianapolis (Sept. 15): Played on 35 defensive snaps, registering three tackles (two solo) and three NGS OB pressures (No. 2 on the team)...At Tennessee (Sept. 22): Saw action on 34 defensive snaps, recording a tackle (solo) and a NGS OB pressure.

REGULAR-SEASON COMPARISON: DEFENSIVE - MINNESOTA VIKINGS

KENNY CLARK'S NFL REGULAR-SEASON DEFENSIVE STATISTICS

				T	ACKLES								I	AISC	
DATE	OPP	W/L/T	GP/GS	TOT	SOLO	ASST	SACK	YDS.	INT	TFL	PD	QBH	TD	FF	FR
9/18/16	GB @ MIN	L.	Р	3	0	3	0.0	0.0	0	0	1	0	0	0	0
12/24/16	GB vs. MIN	W	Р	0	0	0	0.0	0.0	0	0	0	2	0	0	1
10/15/17	GB @ MIN	L	S	10	5	5	0.0	0.0	0	1	0	0	0	1	0
12/23/17	GB vs. MIN	L	S	6	3	3	2.0	11.0	0	2	0	2	0	0	0
9/16/18	GB vs. MIN	Т	S	6	4	2	1.0	7.0	0	1	1	1	0	0	0
11/25/18		L	S	6	3	3	1.0	9.0	0	1	0	1	0	0	0
9/15/19	GB vs. MIN	W	S	7	4	3	1.0	7.0	0	1	0	5	0	1	0
12/23/19	GB @ MIN	W	S	7	3	4	1.0	6.0	0	1	0	4	0	0	0
9/13/20	GB @ MIN	W	S	2	1	1	0.0	0.0	0	0	0	0	0	0	0
11/1/20	GB vs. MIN	L	S	4	4	0	0.0	0.0	0	0	0	0	0	0	0
11/21/21	GB @ MIN	L	S	3	2	1	0.0	0.0	0	0	0	0	0	0	0
1/2/22	GB vs. MIN	W	S	1	1	0	0.0	0.0	0	0	0	0	0	0	0
9/11/22	GB @ MIN	L	S	4	3	1	0.0	0.0	0	1	0	2	0	0	0
1/1/23	GB vs. MIN	W	S	4	1	3	1.0	9.0	0	0	0	1	0	1	1
10/29/23	GB vs. MIN	L	S	3	1	2	1.0	4.0	0	1	0	2	0	0	0
12/31/23	GB @ MIN	W	S	1	1	0	0.0	0.0	0	0	1	0	0	0	0
TOTALS		7/8/1	16/14	67	36	31	8.0	53.0	0	9	3	20	0	3	2

							TA	CKLES					NTERC	EPTI	ONS					
YEAR	TEAM	GP	GS	TK	S	Α	TFL	YDS	SK	YDS	QBH	NO	YDS	LG	TD	PD	FF	FR	TD	YDS
2016	Packers	16	2	33	14	19	1	1	0.0	0.0	2	0	0	0	0	2	0	2	0	2
2017	Packers	15	15	78	39	39	6	24	4.5	26.5	6	0	0	0	0	1	2	0	0	0
2018	Packers	13	13	73	46	27	11	48	6.0	43.0	9	0	0	0	0	3	1	2	0	0
2019	Packers	16	16	89	52	37	11	34	6.0	36.5	28	0	0	0	0	0	1	0	0	0
2020	Packers	13	13	42	28	14	3	14	2.0	12.0	6	0	0	0	0	0	0	0	0	0
2021	Packers	16	16	48	27	21	6	34	4.0	46.0	13	0	0	0	0	0	0	1	0	0
2022	Packers	17	17	53	27	26	5	17	4.0	24.0	10	0	0	0	0	0	1	1	0	0
2023	Packers	17	17	44	22	22	9	47	7.5	48.5	16	0	0	0	0	3	2	0	0	0

0.0 0.0

> 236.5 90 0

219 34.0

0 0 0 0 0 0 0 0

2 0 0

207

52

259

KENN	IY CLARK	'S NFL PO	STSI	EAS	ON I	DEF	ENSI	VE S	TATI	STICS	5									
							TA	CKLES					NTER	EPT	ONS					
YEAR	TEAM	GP	GS	TK	S	Α	TFL	YDS	SK	YDS	QBH	NO	YDS	LG	TD	PD	FF	FR	TD	YDS
2016	Packers	3	0	9	5	4	1	2	0.0	0.0	0	0	0	0	0	0	0	0	0	0
2019	Packers	2	2	7	5	2	1	2	1.0	2.0	3	0	0	0	0	0	0	0	0	0
2020	Packers	2	2	11	6	5	2	11	2.5	15.5	3	0	0	0	0	0	0	0	0	0
2021	Packers	1	1	6	4	2	1	6	1.0	6.0	2	0	0	0	0	0	0	0	0	0
2023	Packers	2	2	7	4	3	1	1	0.5	3.5	2	0	0	0	0	0	0	0	0	0
NFL TO	OTALS	10	7	40	24	16	6	22	5.0	27.0	10	0	0	0	0	0	0	0	0	0

2024 Packers

NFL TOTALS

3 3 6

126 112 466 0

2

9

6

SINGLE-GAME HIGHS: DEFENSIVE

Total Tackles 10 at Washington Redskins, Sep 23, 2018 10 at Minnesota Vikings, Oct 15, 2017

Solo Tackles 7 vs. Arizona Cardinals, Dec 02, 2018

7 at Washington Redskins, Sep 23, 2018

...1 more at 7.
2.0 vs. Tampa Bay Buccaneers, Dec 17, 2023
2.0 at Tampa Bay Buccaneers, Sep 25, 2022
...4 more at 2.0. Sacks

Passes Defensed 1 at Minnesota Vikings, Dec 31, 2023

1 vs. Tampa Bay Buccaneers, Dec 17, 2023 ...7 more at 1.

2024 GXG REGULAR SEASON (PACKERS)

FR
0 (
0 (
0 (
0
0

Forced Fumbles 1 at Chicago Bears, Sep 10, 2023

1 vs. Minnesota Vikings, Jan 01, 2023

...4 more at 1.

Fumble Recoveries 1 vs. Minnesota Vikings, Jan 01, 2023 1 vs. Pittsburgh Steelers, Oct 03, 2021

...4 more at 1. 4 at Los Angeles Rams, Oct 28, 2018

Tackles For Loss 3 vs. Chicago Bears, Dec 15, 2019

Longest Opp Fumble Return 2 vs. New York Giants, Oct 09, 2016

DATE OPPONENT	P/S	IK S A SK YDS INI PD FF FI	ĸ
09/06 at Eagles		2 1 1 0.0 0.0 0 0 0	
09/15 Colts	S	3 2 1 0.0 0.0 0 0 0	0
09/22 at Titans	S	1 1 0 0.0 0.0 0 0 0	0
2024 TOTALS	3-3	6 4 2 0.0 0.0 0 0 0	0

Ht: 6-2 | Wt: 229 | Born: November 17, 2001 | NFL Games Played/Started: 3/0 | Acquired: D2a-24

- Saw action in 45 games with 21 starts in four seasons (2020-23) at Texas A&M, recording 205 tackles (111 solo), 30½ tackles for a loss, 8½ sacks, 17 QB hurries, two interceptions, eight passes defensed, three forced fumbles and two fumble recoveries. Received first-team All-America honors from the Walter Camp Football Foundation, *The Associated Press* and the American Football Coaches Association to become a consensus All-America selection in 2023. Also earned first-team All-America accolades from The Athletic, ESPN and CBS Sports.
- Earned first-team All-SEC honors from the league's coaches in 2023 and was named the Defensive MVP at the annual team banquet.
- Played in 23 total games in 2021-22, making nine starts and finishing No. 4 on the team in tackles in each of those seasons with 58 in 2021 and 61 in 2022.
- Selected by the Packers with the first of two picks in the second round (No. 45 overall) of the 2024 NFL Draft, becoming just the second Texas A&M linebacker to be drafted by Green Bay (Johnny Holland, second round, No. 41 overall, 1987). Was a three-year letterwinner at Covington (La.) High School, where he played running back and linebacker.

2024 SEASON: Has played in all three games, recording seven tackles (three solo), a shared sack, a quarterback hit and a pass defensed...Is tied for No. 1 on the team in special teams tackles with two...At Philadelphia (Sept. 6): Made his NFL debut, playing detensed....Is then for No. 1 on the tearn in special teams tackies with two...At Prinadelphia (sept. b) Made his NPL debut, playing 11 snaps on defense and recording three tackies (two solo) and a pass defensed. Broke up a pass intended for WR A.J. Brown on the first play of the fourth quarter. Also saw action on seven special teams snaps and made a tackie on kickoff coverage that pinned Philadelphia inside its own 20... Vs. Indianapolis (Sept. 15): Appeared on seven defensive snaps, recording a solo tackie. Also played five snaps on special teams... At Tennessee (Sept. 22): Played 18 snaps on defense, recording three tackies (all assists), a DB hit and his first career shared sack. Combined with DL Kingsley Enagbare to sack DB Will Levis for a loss of 11 yards on third-and-long, forcing Tennessee to punt in the fourth quarter. Also played six snaps on special teams, recording a tackle on kickoff coverage.

YEAR TEAM GP GS TK S A TFL YDS SK YDS QBH NO YDS LG TD PD FF FR TD YDS TK S 7 3 4 2 1 1 0 0 0 0 Packers 3 0 0 0.5 5.5 1 0 0 0 0 1 0 0 0 0 2024 7 3 4 NFL TOTALS 3 0 0 0 0.5 5.5 1 0 0 0 0 1 0 0 0 0 2 1 1 0 0 0 0

SINGLE-GAME HIGHS: DEFENSIVE

Sacks

Total Tackles 3 at Tennessee Titans, Sep 22, 2024 3 at Philadelphia Eagles, Sep 06, 2024 2 at Philadelphia Eagles, Sep 06, 2024 Solo Tackles

1 vs. Indianapolis Colts, Sep 15, 2024 0.5 at Tennessee Titans, Sep 22, 2024 Passes Defensed Special Teams Tackles

1 at Philadelphia Eagles, Sep 06, 2024 1 at Tennessee Titans, Sep 22, 2024 1 at Philadelphia Eagles, Sep 06, 2024

2024 GXG REGULAR SEASON (PACKERS)

DATE OPPONENT	P/S	TK S	A SK	YDS	INT	PD	FF	FR
09/06 at Eagles	Р	3 2	1 0.0	0.0	0	1	0	0
09/15 Colts	P	11	0.0	0.0	0	0	0	0
09/22 at Titans	P	3 0	3 0.5	5.5	0	0	0	0
2024 TOTALS	3-0	7 3	4 0.5	5.5	0	1	0	0

- » Was active for five games, playing in four contests, and was inactive (healthy scratch) for the other 12 regular-season games as a rookie in 2023
- Originally signed by Green Bay as an undrafted free agent on May 5, 2023

- Spent one season at Georgia (2018) and three seasons at Florida (2020-22).
 Appeared in 46 games with 34 starts during his collegiate career.
 Registered 137 tackles (69 solo), 34 tackles for a loss, 15½ sacks, 40 QB hurries, 10 passes defensed, a forced fumble and a fumble recovery.
- Earned second-team All-SEC honors from *The Associated Press* after posting 41 tackles (21 solo), 9½ tackles for a loss, four sacks and a team-high 18 QB hurries in his first season at Florida (2020).

2024 SEASON: Has been inactive (healthy scratch) for all three games...At Philadelphia (Sept. 6): Inactive (healthy scratch)...Vs. Indianapolis (Sept. 15): Inactive (healthy scratch)...At Tennessee (Sept. 22): Inactive (healthy scratch).

BRENTON COX JR.'S NFL REGULAR-SEASON DEFENSIVE STATISTICS GS TK S A TFL YDS SK YDS QBH NO YDS LG TD PD FF FR TD YDS TK S A FF FR S A YFAR TFAM 0 0 0 0 0 0 0 0.0 0.0 0 0 0 0 0 0 0 0 0 0 0 2023 Packers Δ 0 0 0 4 0 0 0 0 0 0.0 0.0 0 0 0 0 0 0 0 0 0 0 0 0 0 0 0 0 0 **NFL TOTALS**

2024 GXG REGULAR SEASON (PACKERS)

DATE OPPONENT	P/S	TK :	SA	SK	YDS	INT	PD	FF	FR
09/06 at Eagles				I	NACT	IVE			
09/15 Colts				- 1	NACT	IVE			
09/22 at Titans				- 1	NACT	IVE			
2024 TOTALS		0	0 0	0.0	0.0	0	0	0	0

Ht: 6-5 | Wt: 315 | Born: October 3, 1995 | NFL Games Played/Started: 60/19 | Acquired: FA-24

- Appeared in 16 games with a career-high 10 starts for the Tennessee Titans in 2023, with all 10 starts coming at left tackle. Played in 59 games with 19 starts (18 at LT, one at RT) from 2019-23, spending his first four seasons in the NFL with the Philadelphia Eagles (2019-22).
- Was selected by the Eagles in the first round (No. 22 overall) of the 2019 NFL Draft, becoming the first-ever Washington State
- offensive lineman to be drafted in the first round.

 ** Earned first-team All-Pacific-12 honors as a senior in 2018 and was part of a line that helped the Cougars rank No. 8 in the nation in sacks allowed (13.0 in 13 games).
- ** Helped Washington State rank in the top three in the country in passing yards in each of his final three seasons (No. 1 in 2018, No. 2 in 2017, No. 3 in 2016) as the Cougars ranked No. 1 in the nation in passing yards from 2016-18.

2024 SEASON: Has appeared in one game, seeing action on special teams...At Philadelphia (Sept. 6): Dressed, but did not see any action...Vs. Indianapolis (Sept. 15): Inactive (healthy scratch)...At Tennessee (Sept. 22): Appeared on seven plays on special teams in his Green Bay debut.

ANDF	RE DILLAR	RD'S NFL	REGUL	AR-SEASON STATISTICS
DATE	TEAM	GP	GS	
2019	Eagles	16	4	
2021	Eagles	15	5	
2022	Eagles	12	0	
2023	Titans	16	10	
2024	Packers	1	0	
NFL TO	OTALS	60	19	

ANDR	RE DILLAR	D'S NFL P	OSTSI	EASON STATISTICS
DATE	TEAM	GP	GS	
2019	Eagles	1	0	
2021	Eagles	1	0	
2022	Eagles	3	0	
NFL TO	OTALS	5	0	

Last name is pronounced DOBBS.

- Is one of only three players in team history to post 100-plus catches, 1,000-plus receiving yards and 10-plus receiving TDs in his first two NFL seasons, joining WRs James Lofton (1978-79) and Sterling Sharpe (1988-89). Was the only player selected in the 2022 NFL Draft to hit those marks in the last two seasons.
- >> Was tied for the team lead and tied for No. 8 in the NFL with eight receiving TDs in 2023, including seven receiving TDs in the
- red zone (No. 4 in the league).

 Played in 13 games with seven starts as a rookie in 2022 and ranked No. 4 on the team with 42 catches for 425 yards (10.1
- avg.) and three TDs (No. 4 on the team).

 Posted 26 catches in the first six games in 2022, the most in franchise history by a rookie in the team's opening six contests.

 Earned first-team All-Mountain West honors as a senior at Nevada in 2021 after tying for the conference lead with 11 receiving
- This and ranking No. 2 in receiving yards per game (100.8).
 Led the Mountain West in receiving yards per game (100.8).
 Led the Mountain West in receiving yards (1,002) as a junior in 2020 and was tied for the conference lead with nine TD catches. Among players with 50-plus catches, ranked No. 3 in the nation in yards per catch (17.3).

2024 SEASON: Has started all three games and ranks No. 2 on the team with eight receptions for 130 yards (16.3 avg.), with six of his catches going for first downs...At Philadelphia (Sept. 6): Started and played 58 of 67 snaps, tying for the team lead with four receptions for 50 yards (12.5 avg.)...Vs. Indianapolis (Sept. 15): Started and played 55 of 70 snaps, pacing the team with 62 receiving yards on three catches (20.7 avg.), highlighted by a 39-yard grab on third down over CB Jaylon Jones early in the fourth quarter down to the Indianapolis 16...At Tennessee (Sept. 22): Started and played 46 of 63 snaps, posting an 18-yard reception.

REGULAR-SEASON COMPARISON: RECEIVING - MINNESOTA VIKINGS

33 26 109

DATE	OPP	W/L	GP/GS	REC	YDS.	AVG.	TD	LG	TGTS	YAC
9/11/22	GB @ MIN	L	Р	4	37	9.3	0	23	5	6
1/1/23	GB vs. MIN	W	Р	3	20	6.7	0	11	4	15
10/29/23	GB vs. MIN	L	S	4	18	4.5	1	10	9	12
12/31/23	GB @ MIN	W	S	3	28	9.3	0	12	6	5
TOTALS		2/2	4/2	14	103	7.4	1	23	24	38

ROME	EO DOUBS	NFL REGULAR-	SEA	SON RU	SHING/F	RECEIVI	NG ST	ATIS	TICS				
					REC	EIVING				RUS	SHING		
DATE	TEAM	GP	GS	NO.	YDS.	AVG.	LG	TD	NO.	YDS.	AVG.	LG	TD
2022	Packers	13	7	42	425	10.1	26	3	1	11	11.0	11	0
2023	Packers	17	16	59	674	11.4	36	8	0	0	0.0	0	0
2024	Packers	3	3	8	130	163	30	Λ	Λ	Λ	0.0	Λ	Λ

11.3 39 11 11

11.0 11 0

1.229

ROMEC	DOUBS' NE	L POSTSEAS	ON I	RUSHIN	G/RECE	IVING S	TATIS	TICS					
					REC	EIVING				RUS	SHING		
DATE 1	ГЕАМ	GP	GS	NO.	YDS.	AVG.	LG	TD	NO.	YDS.	AVG.	LG	TD
2023	Packers	2	2	10	234	23.4	46	1	0	0	0.0	0	0
NEI TOT	ALS	2	2	10	234	23.4	46	- 1	Π	Π	0.0	Π	Π

SINGLE-GAME HIGHS: RECEIVING

NFL TOTALS

9 vs. Detroit Lions, Sep 28, 2023 Receptions **Longest Receptions** 39 vs. Indianapolis Colts, Sep 15, 2024 36 at Carolina Panthers, Dec 24, 2023 8 at Tampa Bay Buccaneers, Sep 25, 2022 95 vs. Detroit Lions, Sep 28, 2023 2 at Chicago Bears, Sep 10, 2023 **Receiving Yards** Receiving TDs 79 at Carolina Panthers, Dec 24, 2023 1 at Carolina Panthers, Dec 24, 2023 Receiving Average 20.7 vs. Indianapolis Colts, Sep 15, 2024 .8 more at 1. 19.8 at Carolina Panthers, Dec 24, 2023 Scrimmage Yards 95 vs. Detroit Lions, Sep 28, 2023 79 at Carolina Panthers, Dec 24, 2023

2024 GXG REGULAR SEASON (PACKERS)

				REC	EIVING				RUS	HING		
DATE	OPPONENT	P/S	NO.	YDS.	AVG.	LG	TD	NO.	YDS.	AVG.	LG	TD
09/06	at Eagles	S	4	50	12.5	19	0	0	0	0.0	0	0
09/15	Colts	S	3	62	20.7	39	0	0	0	0.0	0	0
09/22	at Titans	S	1	18	18.0	18	0	0	0	0.0	0	0
2024 TOT	TALS	3-3	8	130	16.3	39	0	0	0	0.0	0	0

Ht: 6-4 | Wt: 258 | Born: January 18, 2000 | NFL Games Played/Started: 37/11 | Acquired: D5-22

- Last name is pronounced ee-nag-BAR-ee.
- One of five players on Green Bay's defense to play in all 34 regular-season games in 2022-23.
- Saw action in all 17 games with four starts in his second season (2023) and recorded a career-high 35 tackles (25 solo), two sacks, eight tackles for a loss (tied for No. 2 on the team), six quarterback hits, a pass defensed, a forced fumble and a fumble
- recovery.

 Played in all 17 games with seven starts as a rookie in 2022, registering 31 tackles (18 solo), three sacks, five tackles for a loss, eight QB hits and three passes defensed.

 Earned first-team All-Southeastern Conference honors and third-team All-America recognition from Pro Football Focus as a senior in 2021 after leading the team in tackles for a loss (seven), sacks (4½) and QB hurries (11).
- Finished his junior season (2020) with a career-hold is sold on his way to earning first-team All-SEC honors from the coaches and second-team recognition from *The Associated Press*.

2024 SEASON: Has played in all three games, recording five tackles (one solo), a tackle for a loss, 1.5 sacks, two quarterback hits and a forced fumble. .. At Philadelphia (Sept. 6): Played 30 snaps on defense and 17 on special teams... Vs. Indianapolis (Sept. 15): Appeared on 31 defensive snaps, recording an assisted tackle when he helped CB Carrington Valentine take down RB Jonathan Taylor after a gain of only 2 yards... At Tennessee (Sept. 22): Posted a season-high four tackles (one solo), a career-high 1.5 sacks, a tackle for a loss, two QB hits and a forced fumble on 22 defensive snaps. Sacked QB Will Levis and forced a fumble late in the third quarter, which was recovered by DL Lukas Van Ness. Split a sack of Levis with LB Edgerrin Cooper for a loss of 11 yards on third-and-long, forcing the Titans to punt midway through the fourth quarter. Also saw action on 11 special teams snaps.

REGIII AR-SEASON COMPARISON: DEFENSIVE - MINNESOTA VIKINGS

				1	ACKLES								- 1	MISC	
DATE	OPP	W/L	GP/GS	TOT	SOLO	ASST	SACK	YDS.	INT	TFL	PD	QBH	TD	FF	FR
9/11/22	GB @ MIN	Ĺ	Р	2	2	0	0.0	0.0	0	0	0	0	0	0	0
1/1/23	GB vs. MIN	W	S	1	0	1	0.0	0.0	0	0	0	2	0	0	0
10/29/23	GB vs. MIN	L	Р	2	2	0	0.0	0.0	0	1	0	0	0	0	0
12/31/23	GB @ MIN	W	Р	1	1	0	0.0	0.0	0	0	0	1	0	0	0
TOTALS		2/2	4/1	6	5	1	0.0	0.0	0	1	0	3	0	0	0

KING	SLEY EN	AGBARE'S	NFL	RE	GI	UL	AR-S	EAS	ON	DEF	ENS	IVE	ST	۱T	STI	CS										
							T/	CKLE	S			IN	TERC	EPT	ION	IS						5	Т		MI	SC
YEAR	TEAM	GP	GS	TK	S	Α	TFL	YDS	SK	YDS	QBH	NO	YDS	LG	TD	PD	FF	FR	TD	YDS	TK	S	FF	FR	S	Α
2022	Packers	17	7	31	18	13	5	17	3.0	8.0	8	0	0	0	0	3	0	0	0	0	0	0 () (0	0	0
2023	Packers	17	4	35	25	10	8	15	2.0	9.0	6	0	0	0	0	1	1	1	0	0	2	2 () (0	0	0
2024	Packers	3	0	5	1	4	1	14	1.5	19.5	2	0	0	0	0	0	1	0	0	0	0	0 (0	0	0	0
NFL TO	OTALS	37	11	71	44	27	14	46	6.5	36.5	16	0	0	0	0	4	2	1	0	0	2	2 1	0	0	0	0

KING	SLEY EN	AGBARE'S	NFL	PC)S	TS	EA	SON	DE	FEN:	SIVE	ST	ATIS	TIC	cs												
							Ţ	ACKL	.ES			IN	TERC	EPT	ION	S							ST			MI	SC
YEAR	TEAM	GP	GS	TK	S	Α	TFL	YDS	SK	YDS	QBH	NO	YDS	LG	TD	PD	FF	FR	TD	YDS	TK	S	Α	FF	FR	S	Α
2023	Packers	1	0	1	1	0	0	0	0.0	0.0	2	0	0	0	0	0	0	0	0	0	0	0	0	0	0	0	0
NFL TO	OTALS	1	0	1	1	0	0	0	0.0	0.0	2	0	0	0	0	0	0	0	0	0	0	0	0	0	0	0	0

Forced Fumbles

Tackles For Loss

Special Teams Tackles

SINGLE-GAME HIGHS: DEFENSIVE

Total Tackles	7 at Philadelphia Eagles, Nov 27, 2022
	5 vs. Detroit Lions, Sep 28, 2023
	1 more at 5.

Solo Tackles 4 vs. Detroit Lions, Sep 28, 2023 3 vs. New Orleans Saints, Sep 24, 2023

.2 more at 3. Sacks 1.5 at Tennessee Titans, Sep 22, 2024

1.0 vs. Tampa Bay Buccaneers, Dec 17, 2023 1.0 at Las Vegas Raiders, Oct 09, 2023

.3 more at 1.0.

Passes Defensed 1 at Chicago Bears, Sep 10, 2023 1 at Miami Dolphins, Dec 25, 2022

2024 GXG REGULAR SEASON (PACKERS)

...2 more at 1.

DATE OPPONENT	P/S	TK	S	A	SK	YDS	INT	PD	FF	FR
09/06 at Eagles	Р	0	0	0	0.0	0.0	0		0	0
09/15 Colts	P	1	0	1	0.0	0.0	0	0	0	0
09/22 at Titans	Р	4	1	3	1.5	19.5	0	0	1	0
2024 TOTALS	3-0	5	1	4	1.5	19.5	0	0	1	0

2024 GREEN BAY PACKERS

1 at Tennessee Titans, Sep 22, 2024 1 vs. Tampa Bay Buccaneers, Dec 17, 2023

2 vs. Chicago Bears, Jan 07, 2024 2 at Las Vegas Raiders, Oct 09, 2023

.1 more at 2. 1 at Denver Broncos, Oct 22, 2023 1 at Atlanta Falcons, Sep 17, 2023

Ht: 6-5 | Wt: 277 | Born: December 3, 1997 | NFL Games Played/Started: 76/45 | Acquired: D1a-19

AT A GLANC

- » In 2023, was one of four NFL players with nine-plus sacks (nine), two-plus forced fumbles (two) and two-plus fumble recoveries (two) during the regular season.
- From 2020-23, ranked in the top 10 among NFL linebackers in fumble recoveries (five, t-No. 4), QB hits per game (1.28, No. 5), QB hits (73, No. 7), sacks (29.5, t-No. 9), sacks per game (0.52, No. 9) and NextGenStats QB pressures (73, No. 10), according to TruMedia
- according to IruMedia.

 Started nine contests in 2022 before a knee injury ended his season. From Weeks 1-9, ranked in the top 10 among NFL linebackers in QB hits (12, 1-No. 6), sacks (six, 1-No. 8), and pressures (27, No. 9) according to TruMedia.

 Led the team in both sacks (9½) and QB hits (28, No. 7 in the NFL) in 2021 and finished No. 5 among NFL LBs with 53 QB pressures according to NFL Next Gen Stats.

 Finished No. 2 on the team with five sacks and tied for No. 2 on the team with 11 QB hits in 2020. Also appeared in both postseason contests, finishing with 1½ sacks (No. 2 on the team) and three QB hits (tied for No. 1 on the team).

 Earned first-team All-Big Ten recognition from the league's coaches as a sophomore and as a junior at the University of Michigan sales partials recognition.

- Michigan, also earning second-team honors from *The Associated Press* in both of those seasons.

2024 SEASON: Has started all three contests, recording five tackles (two solo), a tackle for a loss, a sack, two QB hits (tied for No. 3 on the team) and a pass defensed, and is No. 2 on the team with nine NextGenStat QB pressures (TruMedia). At Philadelphia (Sept. 6): Played 49 defensive snaps, contributing three tackles (one solo), two QB hits, three NGS QB pressures, a tackle for a loss, a pass defensed and beat T Lane Johnson around the corner to sack QB Jalen Hurts for a loss of 6 yards on a third-and-8 early in the third quarter to force a punt. Us. Indianapolis (Sept. 15): Led the defensive line with 37 snaps played and finished No. 3 on the team with two NGS QB pressures. At Tennessee (Sept. 22): Led the defensive line with 37 snaps played and posted two tackles (one solo) and tied for the team lead with four NGS QB pressures. On three of his four pressures, the Packers recorded a sack and the other led to an incompletion.

REGULAR-SEASON COMPARISON: DEFENSIVE - MINNESOTA VIKINGS

				- 1	ACKLES								N	AISC	
DATE	OPP	W/L	GP/GS	TOT	SOLO	ASST	SACK	YDS.	INT	TFL	PD	QBH	TD	FF	FR
9/15/19	GB vs. MIN	Ŵ	Р	0	0	1	0.0	0.0	0	0	0	0	0	0	0
12/23/19	GB @ MIN	W	P	2	0	2	0.0	0.0	0	0	0	1	0	0	0
9/13/20	GB @ MIN	W	Р	2	1	1	0.0	0.0	0	0	0	2	0	0	0
11/1/20	GB vs. MIN	L	P	0	0	0	0.0	0.0	0	0	0	0	0	0	0
1/2/22	GB vs. MIN	W	Ş	2	2	0	1.0	10.0	0	2	0	4	0	0	0
9/11/22	GB @ MIN	L	S	7	3	4	1.0	8.0	0	1	0	2	0	0	0
10/29/23		L	Ş	3	2	1	0.0	0.0	0	1	0	0	0	0	0
12/31/23	GB @ MIN	W	S	3	1	2	0.0	0.0	0	0	0	2	0	0	0
TOTALS		5/3	8/4	19	9	11	2.0	18.0	0	4	0	11	0	0	0

RASH	IAN GARY	'S NFL REC	GUL	AR-	SEA	SC	I NC	DEFI	ENSI	VE ST	ΓΑΤΙ	ST	ICS													
							T/	ACKL	ES			IN	TERC	EPT	101	IS						5	ST		MI	SC
YEAR	TEAM	GP	GS	TK	S	Α	TFL	YDS	SK	YDS	QBH	NO	YDS	LG	TD	PD	FF	FR	TD	YDS	TK	S	۱F	F FR	S	Α
2019	Packers	16	0	30	14	16	3	16	2.0	13.0	7	0	0	0	0	0	0	1	0	0	0	0 ()	0 0	0	0
2020	Packers	15	4	35	19	16	5	27	5.0	31.0	11	0	0	0	0	1	0	1	0	1	0	0 0		0 0	0	0
2021	Packers	16	16	47	27	20	8	52	9.5	71.0	28	0	0	0	0	0	2	1	0	0	0	0 0		0 0	0	0
2022	Packers	9	9	32	21	11	7	41	6.0	45.0	12	0	0	0	0	1	1	1	0	0	0	0 0		0 0	0	0
2023	Packers	17	13	44	23	21	7	46	9.0	47.5	22	0	0	0	0	2	2	2	0	0	0	0 0		0 0	0	0
2024	Packers	3	3	5	2	3	1	6	1.0	6.0	2	0	0	0	0	1	0	0	0	0	0	0 0		0 0	0	0
NFL TO	OTALS	76	45	193	106	87	31	188	32.5	213.5	82	0	0	0	0	5	5	6	0	1	0	0 0)	0 0	0	0

RASHAN GARY'S NFL POSTSEASON DEFENSIVE STATISTICS																											
TACKLES INTERCEPTIONS													S 1		MI	SC											
YEAR	TEAM	GP	GS	TK	S	Α	TFL	YDS	SK	YDS	QBH	NO	YDS	LG	TD	PD	FF	FR	TD	YDS	TK	S	Α	FF	FR	S	Α
2019	Packers	2	0	2	0	2	0	0	0.0	0.0	0	0	0	0	0	0	0	0	0	0	0	0	0	0	0	0	0
2020	Packers	2	0	5	3	2	1	4	1.5	8.5	3	0	0	0	0	0	0	0	0	0	0	0	0	0	0	0	0
2021	Packers	1	1	4	4	0	3	10	2.0	10.0	3	0	0	0	0	0	0	0	0	0	0	0	0	0	0	0	0
2023	Packers	2	2	5	1	4	0	0	0.0	0.0	2	0	0	0	0	0	0	0	0	0	0	0	0	0	0	0	0
NFL TO	OTALS	7	3	16	8	8	4	14	3.5	18.5	8	0	0	0	0	0	0	0	0	0	0	0	0	0	0	0	0

SINGLE-GAME HIGHS: DEFENSIVE

7 at Detroit Lions, Nov 23, 2023

7 vs. New England Patriots, Oct 02, 2022

...2 more at 7.

Solo Tackles 5 at Detroit Lions, Nov 23, 2023

4 vs. New York Jets, Oct 16, 2022

...2 more at 4. 3.0 at Detroit Lions, Nov 23, 2023 Sacks 3.0 vs. New Orleans Saints, Sep 24, 2023 1 at Philadelphia Eagles, Sep 06, 2024

Passes Defensed

1 vs. Chicago Bears, Jan 07, 2024

...3 more at 1.

DATE OPPONENT	P/S	TK S	Α	SK	YDS	INT	PD	FF	FR
09/06 at Eagles	S	3 1	2	1.0	6.0	0	1	0	0
09/15 Colts	S	0 0	0	0.0	0.0	0	0	0	0
09/22 at Titans	S	2 1	1	0.0	0.0	0	0	0	0
2024 TOTALS	3-3	5 2	3	1.0	6.0	0	1	0	0

Forced Fumbles 2 at Detroit Lions, Nov 23, 2023

1 vs. New England Patriots, Oct 02, 2022

...2 more at 1.

Fumble Recoveries 1 at Detroit Lions, Nov 23, 2023 1 vs. Los Angeles Chargers, Nov 19, 2023

...4 more at 1. 3 vs. New Orleans Saints, Sep 24, 2023 Tackles For Loss 2 vs. New York Jets, Oct 16, 2022

...3 more at 2.

Longest Opp Fumble Return 1 at Chicago Bears, Jan 03, 2021

2024 GXG REGULAR SEASON (PACKERS)

- Played in 59 games with 57 starts (35 at left tackle, 18 at right tackle and four at left guard) in five seasons at Georgia State
- Made 45 consecutive starts to begin his career at Georgia State from 2019-2022 before missing a game due to injury late in the 2022 season.
- Earned first-team All-Sun Belt Conference honors from the coaches and media as a senior in 2023.
 Was named to the FWAA-Shaun Alexander Freshman All-America team in 2019, joining WR Penny Hart (2015) as the only

- Was named to the FWAR-Shadin Alexander Presiman All-America team in 2019, joining WR Penny Hart (2015) as the only honorees in program history.
 Helped the Panthers to four bowl games in five seasons while being part of an offense that set single-season program records in multiple categories during his career.
 Helped Georgia State rank No. 8 in the nation in rushing (209.2 ypg) from 2021-23.
 Earned first-team all-state honors from the Atlanta Journal-Constitution and the Georgia Sportswriters Association and first-team All-Region 4-A recognition after helping Dooly County reach the state playoffs as a senior.

2024 SEASON: Has been inactive (healthy scratch) for all three games...At Philadelphia (Sept. 6): Inactive (healthy scratch)...Vs. Indianapolis (Sept. 15): Inactive (healthy scratch)...At Tennessee (Sept. 22): Inactive (healthy scratch).

Started in the season opener last season at Chicago, becoming the first undrafted rookie to start at WR for the Packers in Week 1 since the 1970 AFL-NFL merger.

Appeared in 13 games as a rookie last season, posting 15 catches for 125 yards (8.3 avg.) and a TD along with two tackles on special teams.

» Posted a career-high four catches for a career-best 46 yards (11.5 avg.) in just 11 snaps of work at Detroit in Week 12.

including a career-long 16-yard grab.

Earned third-team All-SEC honors from Pro Football Focus in 2022 after leading Ole Miss with 60 receptions for a team-high

971 yards (16.2 avg.) and five TDs.

Played two seasons at Mississippi State (2020-21), appearing in 34 games with 21 starts during his three seasons in the SEC and posting 131 receptions for 1,720 yards (13.1 avg.) and 13 TDs.

2024 SEASON: Has appeared in two games, seeing limited action on special teams...At Philadelphia (Sept. 6): Inactive (healthy scratch)...Vs. Indianapolis (Sept. 15): Appeared on one play on special teams...At Tennessee (Sept. 22): Played 11 snaps on offense and four on special teams.

REGULAR-SEASON COMPARISON: RECEIVING - MINNESOTA VIKINGS

DATE OPP	W/L GP/GS	REC	YDS.	AVG.	TD	LG	TGTS	YAC
12/31/23 GB @ MIN	Ŵ P	1	13	13.0	0	13	2	6
TOTALS	1/0 1/0	1	13	13.0	0	13	2	6

MALI	K HEATH'S	NFL REGULAR	R-SEA	SON RECEIVE	NG STATISTIC	S		
						RECEIVING		
DATE	TEAM	GP	GS	NO.	YDS.	AVG.	LG	TD
2023	Packers	13	1	15	125	8.3	16	1
2024	Packers	2	0	0	0	0.0	0	0
NFL TO	DTALS	15	1	15	125	8.3	16	1

MALI	K HEATH'S	NFL REGU	LAR-SEA	SON RET	URN S	TATIS'	TICS					
			KICKOFF	RETURNS					PUNT RETU	IRNS		
DATE	TEAM	RET.	YDS.	AVG.	LG	TD	NO.	FC	YDS.	AVG.	LG	TD
2023	Packers	1	1	1.0	1	0	0	0	0	0.0	0	0
2024	Packers	0	0	0.0	0	0	0	0	0	0.0	0	0
NFL TO	OTALS	1	1	1.0	1	0	0	0	0	0.0	0	0

Longest Kickoff Return

Special Teams Tackles

Scrimmage Yards

Most TDs

1 vs. Los Angeles Chargers, Nov 19, 2023 2 vs. Los Angeles Chargers, Nov 19, 2023

29 vs. Tampa Bay Buccaneers, Dec 17, 2023

1 at New York Giants, Dec 11, 2023

46 at Detroit Lions, Nov 23, 2023

SINGLE-GAME HIGHS: RUSHING/RECEIVING

Recentions 4 at Detroit Lions, Nov 23, 2023 3 vs. Chicago Bears, Jan 07, 2024

..1 more at 3.

Receiving Yards 46 at Detroit Lions, Nov 23, 2023

29 vs. Tampa Bay Buccaneers, Dec 17, 2023 Receiving Average 11.5 at Detroit Lions, Nov 23, 2023

9.7 vs. Tampa Bay Buccaneers, Dec 17, 2023

Longest Receptions 16 at Detroit Lions, Nov 23, 2023

> 15 vs. Tampa Bay Buccaneers, Dec 17, 2023 ...1 more at 15

Receiving TDs 1 at New York Giants, Dec 11, 2023

2024 (3XG REGULAR S	EASON (PACK	ERS)									
				REC	EIVING				RUS	SHING		
DATE	OPPONENT	P/S	NO.	YDS.	AVG.	LG	TD	NO.	YDS.	AVG.	LG	TD
09/06	at Eagles						INACTIV	Έ				
09/15	Colts	P	0	0	0.0	0	0	0	0	0.0	0	0
09/22	at Titans	P	0	0	0.0	0	0	0	0	0.0	0	0
2024 TO	TALS	2-0	n	n	0.0	Π	n	n	n	0.0	Π	n

Ht: 6-2 | Wt: 228 | Born: April 26, 2001 | NFL Games Played/Started: 3/0 | Acquired: D3b-24

- Appeared in 51 games with 26 starts during his five seasons in the Southeastern Conference (Florida, 2019-21; Missouri, 2022-23), posting 214 tackles (135 solo), 31½ tackles for a loss, 9½ sacks, 13 QB hurries, an interception, 10 passes defensed and two forced fumbles.
- Earned second-team All-Southeastern Conference honors from the coaches in 2023, posting a team-high 55 tackles (36 solo), six tackles for a loss and three sacks through 10 games before an injury sidelined him for the final two contests of the regular
- Was named one of five finalists for the Butkus Award in 2023, which honors the nation's most outstanding linebacker, as he became just the third Missouri player to be selected as a finalist (Sean Weatherspoon, 2008-09; Nick Bolton, 2020).
 Led the team with 14 tackles for a loss and ranked No. 2 on the Tigers with a career-high 77 tackles (59 solo) in his first season at Missouri in 2022.
- season at Missouri in 2022.

 Selected by the Packers with the second of two picks in the third round (No. 91 overall) of the 2024 NFL Draft, just the second linebacker out of Missouri to be drafted by Green Bay (Bill Powell, seventh round in 1967).

 As a senior at Roswell (Ga.) High School, posted 74 tackles, five interceptions, a forced fumble and a fumble recovery and was selected to play in the 2019 All-American Bowl.

2024 SEASON: Has played in all three games on special teams...At Philadelphia (Sept. 6): Made his NFL debut, playing 14 snaps on special teams...Vs. Indianapolis (Sept. 15): Appeared on 10 special teams snaps...At Tennessee (Sept. 22): Played 13 snaps on special teams

TY'R	ОН НОРЕ	PER'S NF	L REGI	UL/	٩R	-5	EAS	ON	DEF	ENS	IVE:	ST/	\TIS	TIC	S									ı			
							1	ACKL	ES			IN	TERO	EPT	TION	S							ST			MIS	SC
YEAR	TEAM	GP	GS	TK	S	Α	TFL	YDS	SK	YDS	QBH	NO	YDS	LG	TD	PD	FF	FR	TD	YDS	TK	S	A	FF	FR	S	Α
2024	Packers	3	0	0	0	0	0	0	0.0	0.0	0	0	0	0	0	0	0	0	0	0	0	0	0	0	0	0	0
NFL TO	OTALS	3	0	0	0	0	0	0	0.0	0.0	0	0	0	0	0	0	0	0	0	0	0	0	0	0	0	0	0

2024 GYG DEGIII AD SEASON (DACKEDS)

DATE OPPONENT	P/S	TK S A SK YDS INT PD FF FF	2
09/06 at Eagles	Р	0 0 0 0.0 0.0 0 0 0)
09/15 Colts	Р	0 0 0 0.0 0.0 0 0 0)
09/22 at Titans	Р	0 0 0 0.0 0.0 0 0 0)
2024 TOTALS	3-0	0 0 0 0 0 0 0 0 0 0	n

Ranks No. 2 in the NFL in rushing yards (5,823) and rushing first downs (299) and No. 3 in rushing TDs (46) since entering the league in 2019.

Is one of six players in NFL history to post 5,500-plus rushing yards, 45-plus rushing TDs and 175-plus receptions in his first

five seasons in the league (Emmitt Smith, Ricky Watters, Curtis Martin, LaDainian Tomlinson, Ezekiel Elliott).

Was the only RB in the league to register 1,100-plus yards from scrimmage and six-plus scrimmage TDs each of the last five

seasons (2019-23) Season's (2019-25). Earned first-team All-Pro honors from *The Associated Press* and Pro Bowl recognition in 2022 after posting a league-high 1,653 rushing yards, becoming just the third player in Raiders history to win the league rushing title (Marcus Allen in 1985; Clem Daniels, AFL in 1963).

Clem Danels, AR. In 1963). Was selected to his first career Pro Bowl in 2020 after rushing for 1,065 yards and 12 TDs on 273 attempts (3.9 avg.). Was named the 2019 PFWA Offensive Rookie of the Year after setting a franchise rookie record with 1,150 rushing yards and seven TDs on 242 carries (4.8 avg.), including five 100-yard games, the most by a rookie in team history. Played in 42 games during his three seasons at Alabama (2016-18), rushing for 1,491 yards and 16 TDs on 251 carries (5.9 avg.) while adding 18 kickoff returns for 514 yards and a TD as he finished his career ranked No. 3 in school history with an average of 28.6 vards per return.

2024 SEASON: Has started all three games and has posted a team-high 278 rushing yards on 62 carries (4.5 avg.)...Ranks No. 6 in the NFL in rushing yards and No. 10 in yards from scrimmage (303)...Is tied for No. 4 in the NFL in explosive runs (12-plus yards) with six...His rushing-yardage total of 235 yards in the first two games is the top mark in team history by a player in his first two games in a Green Bay uniform and the most by a Packer in the first two games of the season since RB Ahman Green (236 in 2001)...At Philadelphia (Sept. 6): Started and led the team with 84 rushing yards on 16 carries (5.3 avg.) in his Green Bay debut, including 80 yards on 10 carries (8.0 avg.) in the second half. His 84 yards on the ground were the most by a Packer in his Green Bay debut dating back to 1950. Posted a 32-yard run early in the fourth quarter and added a pair of receptions for 20 yards (10.0 avg.)...Vs. Indianapolis (Sept. 15): Started and posted a team-high 151 rushing yards on 32 carries (4.7 avg.), including 128 rushing yards in the first half, the most by a Packer in a first half since Green registered 133 yards vs. Detroit on Sept. 9, 2001...At Tennessee (Sept. 22): Started and rushed for 43 yards on 14 attempts (3.1 avg.). Added a 5-yard reception, the 200th reception of his career in the regular season.

REGULAR-SEASON COMPARISON: RECEIVING/RUSHING - MINNESOTA VIKINGS

					RU	SHING					REC	EIVING			
DATE	OPP	W/L	GP/GS	NO.	YDS.	AVG.	LG	TD	NO.	YDS.	AVG.	LG	TD	TGTS	YAC
9/22/19	OAK @ MIN	Ĺ	S	10	44	4.4	18	0	0	0	0	0	0	2	0
12/10/23	LV vs. MIN	L	S	13	34	2.6	6	0	2	16	8.0	9	0	2	19
TOTALS		0/2	2/2	23	78	3.4	18	0	2	16	8.0	9	0	4	19

JOSH	JACOBS'	NFL REGULAR	-SEAS	ON RUS	HING/RE	CEIVIN	G STA	TISTI	CS				
					RUS	HING				RECI	EIVING		
DATE	TEAM	GP	GS	NO.	YDS.	AVG.	LG	TD	NO.	YDS.	AVG.	LG	TD
2019	Raiders	13	13	242	1,150	4.8	51	7	20	166	8.3	28	0
2020	Raiders	15	15	273	1,065	3.9	28t	12	33	238	7.2	29	0
2021	Raiders	15	14	217	872	4.0	28	9	54	348	6.4	29	0
2022	Raiders	17	17	340	1,653	4.9	86t	12	53	400	7.5	43	0
2023	Raiders	13	13	233	805	3.5	63t	6	37	296	8.0	21	0
2024	Packers	3	3	62	278	4.5	34	0	3	25	8.3	11	0
NFL TO	OTALS	76	75	1,367	5,823	4.3	86t	46	200	1,473	7.4	43	0

JOSH	I JACOBS' N	FL POSTSEAS	ON F	RUSHING	G/RECEI	VING ST	TATIS	TICS					
					RU	SHING				REC	EIVING		
DATE	TEAM	GP	GS	NO.	YDS.	AVG.	LG	TD	NO.	YDS.	AVG.	LG	TD
2021	Raiders	1	1	13	83	6.4	35	0	4	44	11.0	15	0
NFL T	OTALS	1	1	13	83	6.4	35	0	4	44	11.0	15	0

9

SINGLE-GAN	IE HIGHS: RUSHING/RECEIVING		
Rush Attempts	33 at Seattle Seahawks, Nov 27, 2022	Receiving Yards	81 at Los Angeles Chargers, Oct 01, 2023
	32 vs. Indianapolis Colts, Sep 15, 2024		74 at Seattle Seahawks, Nov 27, 2022
Rushing Yards	229 at Seattle Seahawks, Nov 27, 2022	Receiving Average	17.0 at Denver Broncos, Nov 20, 2022
	154 at Kansas City Chiefs, Oct 10, 2022		14.0 at Cleveland Browns, Dec 20, 2021
Rushing Average	8.3 vs. Kansas City Chiefs, Sep 15, 2019	Longest Receptions	43 at Denver Broncos, Nov 20, 2022
	7.3 at Kansas City Chiefs, Oct 10, 2022		29 at Denver Broncos, Oct 17, 2021
Longest Runs	86t at Seattle Seahawks, Nov 27, 2022		1 more at 29.
	63t vs. Kansas City Chiefs, Nov 26, 2023	Most TDs	3 vs. Houston Texans, Oct 23, 2022
Rushing TDs	3 vs. Houston Texans, Oct 23, 2022		3 at Carolina Panthers, Sep 13, 2020
	3 at Carolina Panthers, Sep 13, 2020	Scrimmage Yards	303 at Seattle Seahawks, Nov 27, 2022
Receptions	9 vs. Washington Football Team, Dec 05, 2021		193 at Kansas City Chiefs, Oct 10, 2022
	8 at Los Angeles Chargers, Oct 01, 2023		

				RU	SHING				REC	EIVING		
DATE	OPPONENT	P/S	NO.	YDS.	AVG.	LG	TD	NO.	YDS.	AVG.	LG	TD
09/06	at Eagles	S	16	84	5.3	32	0	2	20	10.0	11	0
09/15	Colts	S	32	151	4.7	34	0	0	0	0.0	0	0
09/22	at Titans	S	14	43	3.1	10	0	1	5	5.0	5	0
2024 TO	TALS	3-3	62	278	4.5	34	0	3	25	8.3	11	0

Ht: 6-5 | Wt: 311 | Born: December 26, 1995 | NFL Games Played/Started: 73/71 | Acquired: D2-19

- Has appeared in 73 career games with 71 starts and has started games at four different positions on the line (54 at LG, eight at LT, six at RT, three at C)
- In 2022, started all 15 games he appeared in (10 at LG and five at RT) and earned Pro Bowl recognition for the second time
- (replacement for Eagles G Landon Dickerson).
 Was selected to his first career Pro Bowl in 2020, becoming just the third offensive lineman in team history to be named to the

- Was selected to his first career Pro Bowl in 2020, becoming just the third offensive lineman in team history to be named to the Pro Bowl within his first two seasons in the NFL (Deral Teteak, 1952; Charley Brock, 1940). Started games at three different positions in 2020 (12 at LG, three at C, one at RT), becoming the first Green Bay offensive lineman to start a game at guard, center and tackle in the same season since the 1970 AFL-NFL merger. Was named to the PFWA All-Rookie team in 2019, only the second Packers guard to be selected since 1974 (Daryn Colledge, 2006), after appearing in all 16 games with 14 starts at LG. Selected by the Packers in the second round (No. 44 overall) of the 2019 NFL Draft out of Mississippi State, where he opened games at four different spots on the line (26 at C, five at LT, two at LG, one at RT).

2024 SEASON: Has started all three games at LG and has helped the offense rank No. 1 in the NFL in rushing (204.0 ypg) and explosive runs (17), No. 2 in yards per carry (5.51) and tied for No. 8 in sacks allowed (five)...At Philadelphia (Sept. 6): Started at LG and played all 67 snaps, taking over at center for the final two plays of the game for an injured Josh Myers. Helped protect OB Jordan Love as he was sacked just once on the evening and cleared holes for Green Bay to register 163 rushing yards on just 21 carries (7.8 avg.)...Vs. Indianapolis (Sept. 15): Started at LG and played all 70 snaps. Was part of a line that did not allow a sack of OB Malik Willis and cleared the way for the Packers' 261 rushing yards on 53 carries (4.9 avg.), the highest rushing-yardage total in a game by Green Bay since Sep. 28, 2003, vs. Denver (262 yards)...At Tennessee (Sept. 22): Started at LG and played all 63 snaps, helping to clear the way for the Packers' 188 rushing yards on 37 attempts (5.1 avg.), bringing their total over their past two games to 449 rushing yards, the most over a two-game span by Green Bay in a single season since Nov. 2-10, 2003 (502 yards).

ELGT	ON JENKI	NS' NFL I	REGUL
DATE	TEAM	GP	GS
2019	Packers	16	14
2020	Packers	16	16
2021	Packers	8	8
2022	Packers	15	15
2023	Packers	15	15
2024	Packers	3	3
NFL T	OTALS	73	71

ELGT	ON JENK	INS' NFL P	osts
DATE	TEAM	GP	GS
2019	Packers	2	2
2020	Packers	2	2
2023	Packers	2	2
NFL T	OTALS	6	6

AT A GLANC

- » Posted the second-most receiving yards (355) and the third-most receptions (31) by a rookie tight end in team history last
- » Ranked No. 3 in the NFL in receiving yards and No. 4 in receptions among rookie TEs in 2023, and among TEs with 20-plus
- catches, ranked No. 1 among rookies and No. 8 in the league in yards per catch (11.5 avg.).

 In Weeks 14-17 last season, became the first Green Bay tight end since the 1970 merger to register four-plus receptions and
- 45-plus receiving yards in four straight games in a single season.
 Selected by the Packers in the third round (lo. 78 overall) of the 2023 NFL Draft, becoming the fourth-highest pick in South
 Dakota State history. Was the first Jackrabbit drafted by the Packers since G Adam Timmerman (seventh round, No. 230 overall) in 1995.
- Earned numerous All-America honors (third-team recognition in 2022; first- and second-team honors in 2021) and was a first-team All-Missouri Valley Football Conference selection in each of his last two seasons at South Dakota State.

 Ranked in the top 10 among FCS tight ends in receptions (92, No. 4), receiving yards (1,128, No. 5) and receiving TDs (nine, t-
- No. 7) in 2021-22.

2024 SEASON: Has started all three games and ranks No. 3 on the team with six receptions for 77 yards (12.8 avg.)...Has helped the offense rank No. 1 in the NFL in rushing (204.0 ypg) and explosive runs (17) and No. 2 in yards per carry (5.51)...Has posted one tackle on special teams...At Philadelphia (Sept. 6): Started and played 64 of 67 snaps, hauling in two passes for 37 yards (18.5 avg.) and helping to clear the way for the Packers' 163 rushing yards on 21 carries (7.8 avg.). vs. Indianapolis (Sept. 15): Started and played 56 of 70 snaps, catching two passes for 16 yards (8.0 avg.) and helping to block for the Packers' 261 rushing yards on 53 carries (4.9 avg.), the highest rushing-yardage total in a game by Green Bay since Sept. 28, 2003, vs. Denver (262 yards)...At Tennessee (Sept. 22): Started and played 42 of 63 snaps, posting a pair of catches for 24 yards (12.0 avg.) and helping to block for the Packers' 188 rushing yards on 37 carries (5.1 avg.). Added a tackle on special teams.

REGULAR-SEASON COMPARISON: RECEIVING - MINNESOTA VIKINGS

DATE	OPP	W/L	GP/GS	REC	YDS.	AVG.	TD	LG	TGTS	YAC
10/29/23	GB vs. MIN	L	Р	0	0	0	0	0	0	0
12/31/23	GB @ MIN	W	S	6	48	8.0	0	13	6	39
TOTALS		1/1	2/1	6	48	8.0	0	13	6	39

TUCK	ER KRAF	Γ'S NFL REGULA	R-SI	EASON RECEI\	ING STATISTI	CS		
						RECEIVING		
DATE	TEAM	GP	GS	NO.	YDS.	AVG.	LG	TD
2023	Packers	17	8	31	355	11.5	43	2
2024	Packers	3	3	6	77	12.8	29	0
NFL TO	DTALS	20	11	37	432	11.7	43	2

TUC	KER KRAFT'S	NFL POSTSEAS	ON RECEIVING	STATISTICS			
					RECEIVING		
DATE	TEAM	GP G	S NO.	YDS.	AVG.	LG	TD
2023	Packers	2	2 5	24	4.8	10	1
NFL T	OTALS	2	2 5	24	4.8	10	1

SINGLE-GAME HIGHS: RECEIVING

Receptions	6 at Minnesota Vikings, Dec 31, 2023 4 at Carolina Panthers, Dec 24, 2023	Receiving TDs	1 vs. Tampa Bay Buccaneers, Dec 17, 2023 1 at Detroit Lions, Nov 23, 2023
	2 more at 4.	Special Teams Tackles	1 vs. Los Angeles Rams, Nov 05, 2023
Receiving Yards	64 at New York Giants, Dec 11, 2023		1 vs. Minnesota Vikings, Oct 29, 2023
	60 at Carolina Panthers, Dec 24, 2023		1 more at 1.
Receiving Average	16.0 at New York Giants, Dec 11, 2023	Most TDs	1 vs. Tampa Bay Buccaneers, Dec 17, 2023
	15.0 at Carolina Panthers, Dec 24, 2023		1 at Detroit Lions, Nov 23, 2023
Longest Receptions	43 at New York Giants, Dec 11, 2023	Scrimmage Yards	64 at New York Giants, Dec 11, 2023
	36 vs. Tampa Bay Buccaneers, Dec 17, 2023		60 at Carolina Panthers, Dec 24, 2023

				REC	EIVING			RUSHING						
DATE	OPPONENT	P/S	NO.	YDS.	AVG.	LG	TD	NO.	YDS.	AVG.	LG	TD		
09/06	at Eagles	S	2	37	18.5	29	0	0	0	0.0	0	0		
09/15	Colts	S	2	16	8.0	17	0	0	0	0.0	0	0		
09/22	at Titans	S	2	24	12.0	21	0	0	0	0.0	0	0		
2024 TOTALS 3-3			6	77	12.8	29	0	0	0	0.0	0	0		

Ht: 6-4 | Wt: 219 | Born: November 2, 1998 | NFL Games Played/Started: 28/19 | Acquired: D1-20

AT A GLANC

- Became just the third quarterback in NFL history to post 4,000-plus passing yards (4,159) and 32-plus passing TDs (32) in his first season with multiple starts, joining Kurt Warner (1999) and Patrick Mahomes (2018).
- Became the first QB to help lead the Packers to the postseason in his first full year as a starter since at least 1950, when the
- league began recording starts for every player.

 Was one of four QBs (Dak Prescott, Brock Purdy, Baker Mayfield) to rank in the top 10 in the league in passing TDs (No. 2), passing yards (No. 7) and TD/INT ratio (No. 7, 2.91) in 2023.
- His 32 passing TDs were the fourth most by a QB in his first season with multiple starts, trailing only Mahomes (50 in 2018), Warner (41 in 1999) and Daunte Culpepper (33 in 2000).

 Threw for multiple TD passes with no INTs in a league-high nine games in 2023, tied for No. 1 in NFL history (Purdy) for the
- most by a QB in his first 18 career starts.
- Over the final eight games last season, completed 196 of 279 passes (70.3 pct.) for 2,150 yards and 18 TDs with one INT for a 112.7 rating, joining Aaron Rodgers (Nov. 14, 2021-Jan. 9, 2022) as the only Green Bay QBs to post 2,150-plus passing yards, 18-plus passing TDs, one/zero interceptions and a completion percentage of 70-plus over an eight-game span in a single season
- season. Finished his career at Utah State ranked No. 2 in school history in passing yards (8,600), completions (689) and attempts (1,125), tied for No. 2 in TD passes (60), and No. 3 in completion percentage (61.2) despite playing just three seasons. Earned honorable mention All-Mountain West recognition as a junior in 2019 after setting a single-season school record with 293 completions and posting 3,402 passing yards, the second most in a season in school history. As a sophomore in 2018, set Utah State single-season records for TD passes (32), passing yards (3,567) and 300-yard passing games (seven).

2024 SEASON: Has appeared in one game and has thrown for 260 yards and two TDs with one INT on 17-of-34 passing (50.0 pct.) for an 83.0 rating...Al Philadelphia (Sept. 6): Threw for 260 yards and two TDs on 17-of-34 passing (50.0 pct.) with one INT for an 83.0 rating. Connected with WR Jayden Reed on a 70-yard TD pass with just over five minutes remaining in the third quarter, the longest TD pass of his career and the second-longest completion of his career. Went over the 5,000-yard passing mark for his career on his 33-yard completion to Reed late in the fourth quarter. Sustained a knee injury with six seconds remaining in the game and was sidelined for the final two plays of the game... Vs. Indianapolis (Sept. 15): Inactive (knee), the first game he had missed due to injury in his career... At Tennessee (Sept. 22): Inactive (knee).

REGULAR-SEASON COMPARISON: PASSING - MINNESOTA VIKINGS

DATE	OPP	W/L	GP/GS	C	ATT	YDS.	AVG.	TD	LG	INT	SK	SKYD	RTG
11/21/21	GB @ MIN	Ĺ	P	0	0	0	0.0	0	0	0	0	0	0.0
1/2/22	GB vs. MIN	W	Р	2	4	19	4.8	0	12	0	0	0	63.5
9/11/22	GB @ MIN	L	Р	4	5	65	13.0	0	25	0	0	0	118.8
1/1/23	GB vs. MIN	W	Р	2	3	9	3.0	0	5	0	0	0	70.1
10/29/23	GB vs. MIN	L	S	24	41	229	5.6	1	34	1	4	33	72.1
12/31/23	GB @ MIN	W	S	24	33	256	7.8	3	33	0	0	0	125.3
TOTALS		3/3	6/2	56	86	578	6.7	4	34	1	4	33	

JORDAN LOVE'S NFL REGULAR	SEASON PASSING/RUSHING STATISTICS
	PASSING

								PASS	NG							RUSHING				
DATE	TEAM	GP	GS	ATT.	CMP.	PCT.	YDS	AVG.	TD	INT.	LG	SK	LST	RATE	NO.	YDS.	AVG.	LG	TD	
2021	Packers	6	1	62	36	58.1	411	6.6	2	3	62t	3	23	68.7	12	27	2.3	10	0	
2022	Packers	4	0	21	14	66.7	195	9.3	1	0	63t	0	0	112.2	1	-1	-1.0	0	0	
2023	Packers	17	17	579	372	64.2	4,159	7.2	32	- 11	77	30	242	96.1	50	247	4.9	37	4	
2024	Packers	1	1	34	17	50.0	260	7.6	2	1	70t	1	5	83.0	0	0	0.0	0	0	
TOTAL	.S	28	19	696	439	63.1	5,025	7.2	37	15	77	34	270	93.5	63	273	4.3	37	4	

IODDAN I OVER NEL BOSTSEASON BASSING/BUSHING STATISTICS

		- LL - L										_							
	PASSING															RUS	SHING		
DATE	TEAM	GP	GS	ATT.	CMP.	PCT.	YDS	AVG.	TD	INT.	LG	SK	LST	RATE	NO.	YDS.	AVG.	LG	TD
2023	Packers	2	2	55	37	67.3	466	8.5	5	2	46	0	0	108.6	6	2	0.3	3	0
TOTAL	.S	2	2	55	37	67.3	466	8.5	5	2	46	0	0	108.6	6	2	0.3	3	0

SINGLE-GAME HIGHS: QUARTERBACK

44 vs. New Orleans Saints, Sep 24, 2023 41 vs. Minnesota Vikings, Oct 29, 2023 29 vs. Tampa Bay Buccaneers, Dec 17, 2023 **Pass Completions**

27 vs. Chicago Bears, Jan 07, 2024

...1 more at 27.

322 vs. Los Angeles Chargers, Nov 19, 2023 316 vs. Chicago Bears, Jan 07, 2024 3 at Minnesota Vikings, Dec 31, 2023 Yards Passing TD Passes

3 vs. Kansas City Chiefs, Dec 03, 2023 ...3 more at 3.

Long Passes 77 at Las Vegas Raiders, Oct 09, 2023 70t at Philadelphia Eagles, Sep 06, 2024 **Completion Percentage**

84.4 vs. Chicago Bears, Jan 07, 2024 76.9 vs. Los Angeles Rams, Nov 05, 2023

Passer Rating 146.8 at Philadelphia Eagles, Nov 27, 2022

128.6 vs. Chicago Bears, Jan 07, 2024 9 vs. New Orleans Saints, Sep 24, 2023 **Rush Attempts** 5 at Kansas City Chiefs, Nov 07, 2021

Rushing Yards 39 at Detroit Lions, Nov 23, 2023 39 vs. New Orleans Saints, Sep 24, 2023 4.3 vs. New Orleans Saints, Sep 24, 2023 Rushing Average Longest Runs 37 at Detroit Lions, Nov 23, 2023

26 at Las Vegas Raiders, Oct 09, 2023 1 at Minnesota Vikings, Dec 31, 2023 1 at Carolina Panthers, Dec 24, 2023 Rushing TDs

...2 more at 1.

							P		RUSHING								
DATE	OPPONENT	P/S	ATT	CMP	YDS	PCT	Y/A	Y/C	TD	INT	LG	SK/YD	RATE	ATT	YDS	LG	TD
09/06	at Eagles	S	34	17	260	50.0	7.6	15.3	2	1	70t	1/5	83.0	0	0	0	0
09/15	Colts							11	IACT	IVE/IN	JURY						
09/22	at Titans							11	IACT	IVE/IN	JURY						
2024 T	OTALS	1-1	34	17	260	50.0	7.6	15.3	2	1	70t	1/5	83.0	0	0	0	0

Ht: 6-1 | Wt: 227 | Born: July 21, 1999 | NFL Games Played/Started: 49/12 | Acquired: D6b-21

AT A GLANCE

- Played in 16 games in 2023 and set career highs in games started (eight), tackles (82, No. 2 on the team), solo tackles (52, tied for No. 3 on the team), tackles for a loss (five) and QB hits (three), and recorded the first half-sack and pass defensed of his career. Also appeared in both postseason contests and made his first career playoff start.
- Saw action in all 17 games in 2022 and made his first career start. Posted 30 tackles (19 solo) on defense and was tied for the team lead with a career-high 13 special teams tackles.
- Played in 13 games as a rookie and registered two tackles on special teams while also appearing in the postseason contest, where he recorded a special teams tackle.
- where he recorded a special teams tackle.
 Earned second-team All-Attantic Coast Conference honors in 2020 after ranking No. 5 in the nation and No. 2 in the ACC with a career-best 107 tackles (54 solo).
- A two-way performer at linebacker and running back who played for his dad, head coach Stevenson McDuffie, at Bennett High School in Buffalo, N.Y. Was a three-time captain and finished with school records for single-season tackles (161), single-game tackles (29), career touchdowns (70) and career rushing yards (5,529).

2024 SEASON: Has started all three games, recording 19 tackles (12 solo), a shared sack, three quarterback hits and a pass defensed...Ranks No. 2 on the team in tackles...At Philadelphia (Sept. 6): Started and played 74 of 76 snaps on defense, recording six tackles (three solo) and a QB hit. Also saw action on nine special teams snaps... Vs. Indianapolis (Sept. 15): Started and played 50 of 56 snaps on defense, recording four tackles (three solo), a QB hit and a pass defensed. Broke up a pass intended for RB Jonathan Taylor on third down on the Colts' first drive of the game, forcing Indianapolis to punt. Hit QB Anthony Richardson, forcing an incompletion to WR Michael Pittman Jr. on the Colts' first drive of the second half...At Tennessee (Sept. 22): Started and played 42 snaps on defense, leading the team with a season-high nine tackles (six solo), a shared sack and a QB hit. Heliped LB Quay Walker sack QB Will Levis on fourth-and-2 to force a turnover on downs and give the Packers' offense the ball at the Tennessee 3

REGULAR-SEASON COMPARISON: DEFENSIVE - MINNESOTA VIKINGS

				MISC											
DATE	OPP	W/L	GP/GS	TOT	SOLO	ASST	SACK	YDS.	INT	TFL	PD	QBH	TD	FF	FR
11/21/21	GB @ MIN	Ĺ	Р	0	0	0	0.0	0.0	0	0	0	0	0	0	0
1/2/22	GB vs. MIN	W	Р	0	0	0	0.0	0.0	0	0	0	0	0	0	0
9/11/22	GB @ MIN	L	Р	1	1	0	0.0	0.0	0	0	0	0	0	0	0
1/1/23	GB vs. MIN	W	Р	4	2	2	0.0	0.0	0	0	0	0	0	0	0
10/29/23	GB vs. MIN	L	Р	0	0	0	0.0	0.0	0	0	0	0	0	0	0
12/31/23	GB @ MIN	W	S	3	1	2	0.5	5.0	0	0	1	1	0	0	0
TOTALS		3/3	6/1	8	4	4	0.5	5.0	0	0	1	1	0	0	0

ISAIA	H MCDUF	FFIE'S NFL	REG	UL	AR	-SE	EAS	ON E	EF	ENS	IVE:	ST/	ATIS	TIC	S												
							TA	CKLE	S			IN	TERC	EPT	TION	IS							ST			MIS	SC
YEAR	TEAM	GP	GS	TK	S	Α	TFL	YDS	SK	YDS	QBH	NO	YDS	LG	TD	PD	FF	FR	TD	YDS	TK	S	Α	FF	FR	S	Α
2021	Packers	13	0	0	0	0	0	0	0.0	0.0	0	0	0	0	0	0	0	0	0	0	2	0	2	0	0	0	0
2022	Packers	17	1	30	19	11	0	0	0.0	0.0	0	0	0	0	0	0	0	0	0	0	13	8	5	0	1	0	0
2023	Packers	16	8	82	52	30	5	8	0.5	5.0	3	0	0	0	0	1	0	0	0	0	4	4	0	0	0	0	0
2024	Packers	3	3	19	12	7	0	0	0.5	0.0	3	0	0	0	0	1	0	0	0	0	0	0	0	0	0	0	0
NFL T	OTALS	49	12	131	83	48	5	8	1.0	5.0	6	0	0	0	0	2	0	0	0	0	19	12	7	0	1	0	0

ISAIA	H MCDUF	FIE'S NFL	POS	TS	E	AS	ON	DEF	EN:	SIVE	STA	TIS	TIC	5													
							T	ACKL	.ES			IN	ITERC	EPT	TION	IS							ST			MIS	SC
YEAR	TEAM	GP	GS	ΤK	S	Α	TFL	YDS	SK	YDS	QBH	NO	YDS	LG	TD	PD	FF	FR	TD	YDS	TK	S	Α	FF	FR	S	Α
2021	Packers	1	0	0	0	0	0	0	0.0	0.0	0	0	0	0	0	0	0	0	0	0	1	1	0	0	0	0	0
2023	Packers	2	1	4	3	1	0	0	0.0	0.0	0	0	0	0	0	0	0	0	0	0	2	2	0	0	0	0	0
NFL TO	OTALS	3	1	4	3	1	0	0	0.0	0.0	0	0	0	0	0	0	0	0	0	0	3	3	0	0	0	0	0

SINGLE-GAME HIGHS: DEFENSIVE

Total Tackles 12 vs. Dallas Cowboys, Nov 13, 2022 11 at Detroit Lions, Nov 23, 2023 Solo Tackles 7 at Pittsburgh Steelers, Nov 12, 2023

7 at Denver Broncos, Oct 22, 2023

...1 more at 7.

Sacks 0.5 at Tennessee Titans, Sep 22, 2024 0.5 at Minnesota Vikings, Dec 31, 2023 Passes Defensed

efensed 1 at Minnesota Vikings, Dec 31, 2023 or Loss 2 vs. Los Angeles Rams, Nov 05, 2023

1 at Carolina Panthers, Dec 24, 2023 ...2 more at 1.

Special Teams Tackles

2 vs. Detroit Lions, Sep 28, 2023 2 vs. Detroit Lions, Jan 08, 2023

...1 more at 2.

DATE OPPONENT	P/S	TK	S	Α	SK	YDS	INT	PD	FF	FR
09/06 at Eagles	S	6	3	3	0.0	0.0	0	0	0	0
09/15 Colts	S	4	3	1	0.0	0.0	0	1	0	0
09/22 at Titans	S	9	6	3	0.5	0.0	0	0	0	0
2024 TOTALS	3-3	19	12	7	0.5	0.0	0	1	0	0

Ht: 6-0 | Wt: 201 | Born: August 9, 1999 | NFL Games Played/Started: 52/49 | Acquired: UFA (NYG)-24

First name is pronounced ZAY-vier

Was one of only two NFL players (S Jordan Whitehead) to register 250-plus tackles (254), eight-plus interceptions (eight) and 25-plus passes defensed (26) over the past three seasons (2021-23).

Ranked No. 2 in the NFL (per STATS) among NFL safeties in passes defensed (26) over the past three seasons (2021-23) behind only Justin Simmons (27)

In 2023, was one of only four players in the league (Antoine Winfield Jr., Julian Love, Quincy Williams) to post 100-plus tackles (116), 10-plus passes defensed (11), a forced fumble (one) and a fumble recovery (two). Was the first Giant to hit those marks in a season since DB Terrell Thomas in 2010.

Was tied for the league lead among safeties with a career-high five INTs in 2021.

During his four seasons with the Giants, helped the defense rank No. 10 in the NFL over that span in opponent passer rating (89.0) and tied for No. 7 in TD passes allowed (91).

As a junior at Alabama in 2019, earned first-team All-Southeastern Conference honors from the coaches and media and was named a semifinalist for the Jim Thorpe Award, presented annually to the nation's top defensive back.

2024 SEASON: Has started all three contests and has posted 12 tackles (nine solo), a tackle for a loss, three passes defensed and a league-best three interceptions...Became only the third player in team history to post an interception in each of his first three games in a Green Bay uniform, joining LB John Anderson (1978) and DB Doyle Nix (1955)...Became the second Green Bay player since the 1970 merger to record an interception in each of the first three games of the season (Anderson, 1978)...Is the first NFL player to record an interception in each of his first three games with a team since 2012 (Cortland Finnegan with the St. Louis Rams)...At Philadelphia (Sept. 6): Played all 76 defensive snaps in his Packer debut, posting four tackles (three solo), a pass defensed and intercepted OB Jalen Hurts when he undercut a deep pass early in the first quarter, returning it 17 yards to the Philadelphia 19-yard line. It was his fourth interception in five regular-season games against the Eagles, the most he has against one team. Tied Dallas CB Trevon Diggs for the most interceptions against Philadelphia since 2020...Vs. Indianapolis (Sept. 15): Was one of three players to play all 56 defensive snaps, recording four tackles (three solo), a tackle for a loss, a pass defensed and picked off OB Anthony Richardson on an overthrow deep over the middle, returning it 18 yards to the Green Bay 31-yard line. On third-and-1 on the first play of the fourth quarter, tracked down RB Trey Sermon on an option play for a loss of 4 yards forcing a 50-yard field goal that missed wide left...At Tennessee (Sept. 22): One of two defenders to play all 54 defensive snaps, recording four tackles (three solo) and a pass defensed, and leaped into the air on a deep ball down the sideline to intercept QB Will Levis at the Green Bay 18-yard line with just over two minutes to play in the game. just over two minutes to play in the game.

POSTSEASON COMPARISON: DEFENSIVE - MINNESOTA VIKINGS

					AUKLES									MISC	
DATE	OPP	W/L	GP/GS	TOT	SOLO	ASST	SACK	YDS.	INT	TFL	PD	QBH	TD	FF	FR
1/15/23	NYG @ MIN	Ŵ	S	8	4	4	0.0	0.0	0	0	1	0	0	0	0
TOTALS		1/0	1/1	8	4	4	0.0	0.0	0	0	1	0	0	0	0

XAVII	ER MCKIN	INEY'S NFL	. RE	GU	LAR	-SE	ASC	DN D	EFI	ENSI	VE S	STA	TIS	TIC	S												
							TAC	KLES				IN	TERO	EPT	101	IS							ST			MI	SC
YEAR	TEAM	GP	GS	TK	S	Α	TFL	YDS	SK	YDS	QBH	NO	YDS	LG	TD	PD	FF	FR	TD	YDS	TK	S	Α	FF	FR	S	Α
2020	Giants	6	4	24	14	10	1	3	0.0	0.0	0	1	0	0	0	1	0	0	0	0	1	0	1	0	0	0	0
2021	Giants	17	16	93	59	34	1	2	0.0	0.0	0	5	64	41t	1	10	0	0	0	0	0	0	0	0	0	0	0
2022	Giants	9	9	44	28	16	2	8	1.0	8.0	1	0	0	0	0	5	1	0	0	0	1	1	0	0	0	0	0
2023	Giants	17	17	116	78	38	2	2	0.5	3.0	1	3	22	18	0	11	1	2	0	0	0	0	0	0	0	0	0
2024	Packers	3	3	12	9	3	1	4	0.0	0.0	0	3	35	18	0	3	0	0	0	0	1	1	0	0	0	0	0
NFL TO	OTALS	52	49	289	188	101	7	19	1.5	11.0	2	12	121	41t	1	30	2	2	0	0	3	2	1	0	0	0	0

XAVI	ER MCK	INNEY'S	NFL PO	OST	S	E/	ASO	N DE	FEI	NSIV	E ST	AT	ISTIC	cs													
							1	ACKL	.ES			IN	TERO	EPT	TION	IS							S 1			MIS	SC
YEAR	TEAM	GP	GS	TK	S	Α	TFL	YDS	SK	YDS	QBH	NO	YDS	LG	TD	PD	FF	FR	TD	YDS	ΤK	S	Α	FF	FR	S	Α
2022	Giants	2	2	16	8	8	1	1	1.0	6.0	0	0	0	0	0	2	1	0	0	0	0	0	0	0	0	0	0
NFL TO	OTALS	2	2	16	8	8	1	- 1	1.0	6.0	0	0	0	0	0	2	1	0	0	0	0	0	0	0	0	0	0

SINGLE-GAME HIGHS: DEFENSIVE

13 at Washington Commanders, Nov 19, 2023

10 at Philadelphia Eagles, Dec 25, 2023

...3 more at 10.

Solo Tackles 8 at Washington Commanders, Nov 19, 2023

8 at Dallas Cowboys, Nov 12, 2023 1.0 at Seattle Seahawks, Oct 30, 2022 0.5 at Philadelphia Eagles, Dec 25, 2023 Sacks

Passes Defensed 3 vs. Philadelphia Fagles, Jan 07, 2024

2 vs. New England Patriots, Nov 26, 2023

...7 more at 2.

Forced Fumbles 1 at Miami Dolphins, Oct 08, 2023

1 at Jacksonville Jaguars, Oct 23, 2022

DATE OPPONENT P/S TK S A SK YDS INT PD FF FR 4 3 1 0.0 0.0 4 3 1 0.0 0.0 S 0 0 09/06 at Eagles 1 1 0 0 09/15 Colts S 1 09/22 at Titans S 4 3 1 0.0 0.0 0 0 2024 TOTALS 3-3 12 9 3 0.0 0.0 3 3 0

Fumble Recoveries 1 vs. Green Bay Packers, Dec 11, 2023 1 at Washington Commanders, Nov 19, 2023

Tackles For Loss 1 vs. Indianapolis Colts, Sep 15, 2024

1 vs. Los Angeles Rams, Dec 31, 2023

..5 more at 1.

2 vs. Philadelphia Eagles, Jan 07, 2024 2 vs. Las Vegas Raiders, Nov 07, 2021 ...1 more at 2. Interceptions

Interception Return Yards 41 vs. Las Vegas Raiders, Nov 07, 2021 23 vs. Los Angeles Rams, Oct 17, 2021 **Special Teams Tackles**

1 vs. Chicago Bears, Oct 02, 2022 1 at Cincinnati Bengals, Nov 29, 2020

©	2024 GREEN BAY PACKERS	

Appeared in five games with one start for the Packers last season, posting 16 receptions for 218 yards (13.6 avg.) and a TD

along with three carries for 21 yards (7.0 avg.).
Made his first NFL start at Minnesota in Week 17 and posted a career-high six catches for a career-best 105 yards (17.5 avg.) and a TD, becoming the first Packer to post 100-plus receiving yards and a receiving TD in his first NFL start since WR Jarrett Boykin in 2013.

Was signed to Green Bay's active roster from Seattle's practice squad on Dec. 27, 2022.

Was selected by the Seahawks in the seventh round (No. 229 overall) of the 2022 NFL Draft, the first WR from Rutgers to be

drafted since Leonte Carroo (third round) by the Missim Dolphins in 2016.

Appeared in 56 games with 42 starts in five seasons at Rutgers (2017-21), finishing his career ranked No. 3 in school history in games played, No. 6 in receptions (164), tied for No. 8 in 100-yard receiving games (five) and No. 10 in receiving yards (2,011).

2024 SEASON: Has appeared in all three games, seeing time on offense and special teams...At Philadelphia (Sept. 6): Appeared on eight plays on offense and nine on special teams...Vs. Indianapolis (Sept. 15): Played 16 snaps on offense and seven on special teams...At Tennessee (Sept. 22): Appeared on 17 plays on offense and six on special teams.

REGULAR-SEASON COMPARISON: RECEIVING - MINNESOTA VIKINGS GP/GS OPP REC YDS GB @ MIN 12/31/23 105 17.5 **17.5** 37 TOTALS 1/0 1/1 105

BO MELTON'S NFL	REGULAR-SEA	SON RECEIVING	STATISTICS			
				RECEIVING		
DATE TEAM	GP G	S NO.	YDS.	AVG.	LG	TD
2023 Packers	5	1 16	218	13.6	37	1
2024 Packers	3	0 0	0	0.0	0	0
NFL TOTALS	8	1 16	218	13.6	37	1

BO M	IELTON'S NE	L POSTSEASON R	ECEIVING STA	TISTICS			
					RECEIVING		
DATE	TEAM	GP GS	NO.	YDS.	AVG.	LG	TD
2023	Packers	2 0	2	26	13.0	19t	1
NFL TO	OTALS	2 0	2	26	13.0	19t	1

SINGLE-GAME HIGHS: RUSHING/RECEIVING

Rush Attempts 2 vs. Indianapolis Colts, Sep 15, 2024 **Longest Receptions** 37 at Minnesota Vikings, Dec 31, 2023 28 at Minnesota Vikings, Dec 31, 2023 2 vs. Chicago Bears, Jan 07, 2024 1 at Minnesota Vikings, Dec 31, 2023 Rushing Yards 14 vs. Chicago Bears, Jan 07, 2024 Receiving TDs 1 at Minnesota Vikings, Dec 31, 2023 1 at Minnesota Vikings, Dec 31, 2023 8 vs. Indianapolis Colts, Sep 15, 2024 16 vs. Indianapolis Colts, Sep 15, 2024 Special Teams Tackles Most TDs Longest Runs 12 vs. Chicago Bears, Jan 07, 2024 Scrimmage Yards 105 at Minnesota Vikings, Dec 31, 2023 6 at Minnesota Vikings, Dec 31, 2023 Receptions 76 vs. Chicago Bears, Jan 07, 2024 5 vs. Chicago Bears, Jan 07, 2024 Receiving Yards 105 at Minnesota Vikings, Dec 31, 2023 62 vs. Chicago Bears, Jan 07, 2024

2024 GYG PEGILI AP SEASON (PACKEPS)

Receiving Average

17.5 at Minnesota Vikings, Dec 31, 2023

12.4 vs. Chicago Bears, Jan 07, 2024

				REC	EIVING				RU	SHING		
DATE	OPPONENT	P/S	NO.	YDS.	AVG.	LG	TD	NO.	YDS.	AVG.	LG	TD
09/06	at Eagles	P	0	0	0.0	0	0	0	0	0.0	0	0
09/15	Colts	P	0	0	0.0	0	0	2	8	4.0	16	0
09/22	at Titans	P	0	0	0.0	0	0	0	0	0.0	0	0
2024 TO	TALS	3-0	n	n	0.0	n	n	2	8	4 N	16	n

Ht: 6-3 | Wt: 308 | Born: June 4, 2001 | NFL Games Played/Started: 3/0 | Acquired: D5a-24

- Appeared in 59 games with 58 starts in his five seasons at Duke, opening games at three different spots on the offensive line (34 at right guard, 12 at center, 12 at right tackle).
- Earned second-team All-Atlantic Coast honors in 2023 and twice earned All-ACC honorable mention (2021-22) while also being a two-time team captain (2022-23)
- » Anchored an offensive line that helped the Blue Devils rank tied for No. 24 in the nation in sacks allowed per game in 2023
- (1.31, 17 sacks in 13 games). In 2022, helped clear the way for Duke to register a school-record 31 rushing TDs as the Blue Devils also ranked No. 1 in the ACC in sacks allowed (17).
- In 2019, became the first true freshman to start a season opener on the offensive line for Duke since Bryan Morgan in 2007. Selected by the Packers with the first of two picks in the fifth round (No. 163 overall) of the 2024 NFL Draft, becoming the first offensive lineman from Duke to be drafted by Green Bay. Was a three-year team captain and a three-time all-conference selection at Corinth Holders High School in Wendell, N.C.

2024 SEASON: Has appeared in all three games, seeing time on special teams...At Philadelphia (Sept. 6): Appeared on seven plays on special teams in his NFL debut...Vs. Indianapolis (Sept. 15): Played five snaps on special teams...At Tennessee (Sept. 22): Appeared on seven plays on special teams.

JACO	B MONK'S	NFL REG	BULAR-	SEASON STATISTICS
DATE	TEAM	GP	GS	
2024	Packers	3	0	
NFL TO	TALS	3	0	

Ht: 6-5 | Wt: 311 | Born: August 4, 2001 | NFL Games Played/Started: 2/0 | Acquired: D1-24

state playoffs (2016-18).

(Sept. 22): Inactive (shoulder).

- Appeared in 41 games with 37 starts at left tackle during his five seasons at the University of Arizona, starting all 33 games he played in over his final three seasons.
- Earned first-team All-Pacific-12 honors from *The Associated Press* and from the coaches in 2023, helping the Wildcats rank No. 20 in the nation in total offense (448.0 ypg), No. 8 in passing offense (308.3 ypg) and No. 18 in scoring offense (34.6

- ppg).
 Allowed only two sacks in 787 snaps of work in 2023 as he led the Arizona offensive line in total blocking grade (84.3), run-blocking grade (77.0) and pass-blocking grade (87.3), per Pro Football Focus.
 Helped the Wildcats post a 10-3 record in 2023, a nine-win improvement from 2021, the largest win improvement over two years in the history of the program.
 Started all 10 games he played in at LT during the 2022 season, taking home first-team AP All-Pac-12 recognition after allowing just one sack in 670 snaps of action and helping Arizona rank No. 6 in the nation in passing offense (318.4 ypg).
 Selected by the Packers in the first round (No. 25 overall) of the 2024 NFL Draft, the first offensive lineman from the University of Arizona to be picked in the first round since John Fina (No. 27 overall) by Buffalo in 1992.
 Earned all-state honors at Marana High School (Tucson, Ariz.), helping lead the team to three consecutive appearances in the

2024 SEASON: Has played in two games, seeing action on offense...At Philadelphia (Sept. 6): Rotated with Sean Rhyan at RG, appearing on 28 of 67 snaps as he played one out of every three series...Vs. Indianapolis (Sept. 15): Rotated with Rhyan at RG in the first half, playing two series (20 snaps) before sustaining a shoulder injury that sidelined him for the second half...At Tennessee

JORDAN MORGAN'S NFL REGULAR-SEASON STATISTICS GP DATE TEAM GS 2024 2 0 Packers **NFL TOTALS** 2 0

» Second-year player out of Fresno State, originally signed with the Carolina Panthers as an undrafted free agent in 2022.

 He spent his rookie season on the Panthers' practice squad and active roster, appearing in three games.
 In college, Mosby played in 58 games over five seasons with the Bulldogs (2017-21). As a senior, he led the team with 15.5 tackles for a loss, tied for the sixth most in a season in program history.

2024 SEASON: Has played in two games on special teams...Was inactive for one game...At Philadelphia (Sept. 6): Inactive...Vs. Indianapolis (Sept. 15): Made his Packers debut, appearing on eight special teams snaps...At Tennessee (Sept. 22): Played 17 snaps on special teams.

ARRON MOSBY'S NFL REGULAR-SEASON DEFENSIVE STATISTICS GS TK S A TFL YDS SK YDS QBH NO YDS LG TD PD FF FR TD YDS TK S A FF FR S YEAR TEAM GP 1 1 0 0 0 0 0 0 0 0 0 2022 Panthers 3 0 0 0.0 0.0 ololol 0 0 0 0 0 0 2024 Packers 2 0 0 0.0 0.0 0 1 1 0 NFL TOTALS 5 0 0.0 0.0 0 0 0 0 0 0 0 0 0 0 0

DATE OPPONENT	P/S	TK S A SK YDS INT PD FF FR
09/06 at Eagles		INACTIVE
09/15 Colts	P	0 0 0 0.0 0.0 0 0 0 0
09/22 at Titans	Р	0 0 0 0.0 0.0 0 0 0 0
2024 TOTALS	2-0	0 0 0 0.0 0.0 0 0 0

- Tied the franchise rookie record (Bubba Franks, 2000) for the most receptions by a tight end with 34 despite missing six contests due to injury last season.
- Finished with 352 receiving yards last season, good for No. 3 among rookie TEs in team history behind only Franks (363 in 2000) and Tucker Kraft (355 in 2023).
- » Ranked No. 3 in the NFL among rookie tight ends in receptions and yards per reception (min. 20 rec.) and No. 4 in receiving
- yards in 2023. Ranked No. 2 among Pacific-12 tight ends and No. 8 among tight ends in the Power Five in yards per reception (14.3) in 2021-22
- Set career highs in games played (13), games started (nine), receptions (22) and receiving yards (304) in 2021. Also blocked a punt and returned it 27 yards for a TD.
 Became the highest-drafted tight end out of Oregon State in school history and was the highest-drafted TE by Green Bay since
- Franks (first round, No. 14 overall) in 2000.

2024 SEASON: Has appeared in all three games with two starts and has posted two catches for 9 yards (4.5 avg.)...At Philadelphia (Sept. 6): Appeared on 17 plays on offense...Vs. Indianapolis (Sept. 15): Started and played 31 of 70 snaps, posting a 6-yard catch and helping to block for the Packers' 261 rushing yards on 53 carries (4.9 avg.), the highest rushing-yardage total in a game by Green Bay since Sept. 28, 2003, vs. Denver (262 yards)...At Tennessee (Sept. 22): Appeared on 35 of 63 offensive snaps and recorded a 3vard catch.

REGULAR-SEASON COMPARISON: RECEIVING - MINNESOTA VIKINGS

DATE OPP	W/L GP/GS	REC	YDS.	AVG.	TD	LG	TGTS	YAC
10/29/23 GB vs. MIN	L S	2	9	4.5	0	7	3	4
TOTALS	0/1 1/1	2	9	4.5	0	7	3	4

LUKE	MUSGRAV	E'S NFL REGUL	AR-S	SEASON RECEIV	ING STATIS	TICS		
						RECEIVING		
DATE	TEAM	GP	GS	NO.	YDS.	AVG.	LG	TD
2023	Packers	11	9	34	352	10.4	37	1
2024	Packers	3	2	2	9	4.5	6	0
NFL TO	OTALS	14	11	36	361	10.0	37	1

LUKE	LUKE MUSGRAVE'S NFL POSTSEASON RECEIVING STATISTICS										
						RECEIVING					
DATE	TEAM	GP	GS	NO.	YDS.	AVG.	LG	TD			
2023	Packers	2	1	6	66	11.0	38t	1			
NFL T	OTALS	2	1	6	66	11.0	38t	1			

SINGLE-GAME HIGHS: RECEIVING

Receptions 6 at Las Venas Baiders, Oct 09, 2023 Receiving TDs 1 vs. Los Angeles Rams, Nov 05, 2023 6 vs. New Orleans Saints, Sep 24, 2023 Most TDs 1 vs. Los Angeles Rams, Nov 05, 2023 Receiving Yards 64 at Pittsburgh Steelers, Nov 12, 2023 Scrimmane Yards 64 at Pittsburgh Steelers, Nov 12, 2023 51 vs. Los Angeles Rams, Nov 05, 2023 51 vs. Los Angeles Rams, Nov 05, 2023 Receiving Average 17.0 vs. Los Angeles Rams, Nov 05, 2023

16.7 at Chicago Bears, Sep 10, 2023 Longest Receptions 37 at Chicago Bears, Sep 10, 2023

36 at Pittsburgh Steelers, Nov 12, 2023

				REC	EIVING	RUSHING						
DATE	OPPONENT	P/S	NO.	YDS.	AVG.	LG	TD	NO.	YDS.	AVG.	LG	TD
09/06	at Eagles	S	0	0	0.0	0	0	0	0	0.0	0	0
09/15	Colts	S	1	6	6.0	6	0	0	0	0.0	0	0
09/22	at Titans	P	1	3	3.0	3	0	0	0	0.0	0	0
2024 TOT	ALS	3-2	2	9	4.5	6	0	0	0	0.0	0	0

Ht: 6-5 | Wt: 310 | Born: July 16, 1998 | NFL Games Played/Started: 43/43 | Acquired: D2-21

- Started all 34 games at center in 2022-23, one of only two offensive linemen on the Packers (G Jon Runyan) to open every game over that span.
- Was one of only six centers in the NFL (Jake Brendel, Mason Cole, Jason Kelce, Robert Hainsey, Luke Fortner) to start all 34 regular-season games over the past two seasons.

 Part of a line that allowed just 62 sacks in 2022-23, tied for No. 4 in the NFL over that span.

 Started all 17 games at center in 2022 and appeared on a team-high 1,047 offensive snaps.

- In 2021, joined Corey Linsley (2014) as the only rookies to start at center for the Packers in the season opener since the 1970
- Played in 31 games in three years (2018-20) at Ohio State and started his final 21 contests at center for the Buckeyes. Was a part of teams that only lost one game each season he played, won three Big Ten titles and appeared in back-to-back College Football Playoffs (2019-20).
- In 2020, earned second-team All-America honors from Sporting News and first-team All-Big Ten recognition from the coaches.

2024 SEASON: Has started all three games at C and has helped the offense rank No. 1 in the NFL in rushing (204.0 ypg) and explosive runs (17), No. 2 in yards per carry (5.51) and tied for No. 8 in sacks allowed (five)...At Philadelphia (Sept. 5): Started at C and played 65 of 67 snaps, missing the final two plays due to injury. Helped protect DB Jordan Love as he was sacked just once on the evening and cleared holes for Green Bay to register 163 rushing yards on just 21 carries (7.8 avg)...Vs. Indianapolis (Sept. 15): Started at C and played all 70 snaps. Was part of a line that did not allow a sack of QB Malik Willis and cleared the way for the Packers' 261 rushing yards on 53 carries (4.9 avg.), the highest rushing-yardage total in agme by Green Bay since Sept. 28, 2003, vs. Denver (262 yards)...At Tennessee (Sept. 22): Started at C and played all 63 snaps, helping to clear the way for the Packers' 188 rushing yards on 37 attempts (5.1 avg.), bringing their total over their past two games to 449 rushing yards, the most over a two-game span by Green Bay in a single season since Nov. 2-10, 2003 (502 yards).

JOSH	I MYERS'	NFL REGU	JLAR-S	EASON STATISTICS
DATE	TEAM	GP	GS	
2021	Packers	6	6	
2022	Packers	17	17	
2023	Packers	17	17	
2024	Packers	3	3	
NFL TO	DTALS	43	43	

JOSH	MYERS' N	IFL POST	SEASO	ON STATISTICS
DATE	TEAM	GP	GS	
2021	Packers	1	1	
2023	Packers	2	2	
NFL TO	OTALS	3	3	

Originally signed by the Titans as an undrafted free agent on May 10, 2024, but was released following training camp. In the preseason, he connected on 6 of 7 field goals and made both extra point attempts for Tennessee.

Appeared in 57 games during his collegiate career, playing his final season at N.C. State (2023) after three seasons (2020-22)

at Western Kentucky and two seasons at Iowa State (2018-19).

Scored 409 points overall, converting 71 of 91 field goal attempts and all 196 extra point attempts in his college career.

Named a first team all-district, all-region and all-state honoree as a senior at Desert Mountain (Scottsdale, Ariz.) High School.

2024 SEASON: Has played in all three games, connecting on 9 of 11 field-goal attempts (81.8 pct.) and making all six extra points...Of his 18 kickoffs, 13 have resulted in a touchback (72.2 pct.)...Is tied for No. 5 in the league in touchbacks...At Philadelphia (Sept. 6): Made three field goals (31, 23, 26) and both his extra points in his NFL debut. Connected on 31- and 23-yard FGs in the first quarter and added a 26-yard FG in the first quarter flosted five touchbacks on seven kickoffs...Vs. Indianapolis (Sept. 15): Connected on 3 of 4 FGs and his lone extra point, recording a 46-yard FG in the first quarter. Posted a touchback on each of his five kickoffs... At Tennessee (Sept. 22): Connected on all three field-goal attempts (21, 26, 47) and all three extra points. Made a career-long 47-yard FG in the fourth quarter. Posted three touchbacks on six kickoffs.

BRAY	BRAYDEN NARVESON'S NFL REGULAR-SEASON KICKING STATISTICS										
DATE	TEAM	GP	FGM	FGA	PCT.	LG	XP	XPA	PCT.	BLK	PTS
2024	Packers	3	9	11	81.8	47	6	6	100.0	0	33
NFL T	OTALS	3	9	11	81.8	47	6	6	100.0	0	33

BRAY	DEN NARV	ESON'S NE	L REGU	LAR-SEAS	ON FIEL	D-GOAL A	CCURAC	Y STATIS	TICS		
DATE	TEAM	1-19	PCT.	20-29	PCT.	30-39	PCT.	40-49	PCT.	50+	PCT.
2024	Packers	0-0	0.0	4-4	100.0	2-2	100.0	3-5	60.0	0-0	0.0
NFL TO	OTALS	0-0	0.0	4-4	100.0	2-2	100.0	3-5	60.0	0-0	0.0

SINGLE-GAME HIGHS: KICKER

Field Goals Made 3 at Tennessee Titans, Sep 22, 2024 3 vs. Indianapolis Colts, Sep 15, 2024 .. 1 more at 3. Field Goal Attempts 4 vs. Indianapolis Colts, Sep 15, 2024 4 at Philadelphia Eagles, Sep 06, 2024 Longest Field Goals Made 47 at Tennessee Titans, Sep 22, 2024 46 vs. Indianapolis Colts, Sep 15, 2024 **Longest Field Goal Attempts** 47 at Tennessee Titans, Sep 22, 2024 46 vs. Indianapolis Colts, Sep 15, 2024 3 at Tennessee Titans, Sep 22, 2024 PATe Made 2 at Philadelphia Eagles, Sep 06, 2024

PAT Attempts 3 at Tennessee Titans, Sep 22, 2024 2 at Philadelphia Eagles, Sep 06, 2024 **Points** 12 at Tennessee Titans, Sep 22, 2024 11 at Philadelphia Eagles, Sep 06, 2024 Kickoff Average 65.3 at Philadelphia Eagles, Sep 06, 2024 65.0 vs. Indianapolis Colts, Sep 15, 2024 Field Goal Percentage 75.0 vs. Indianapolis Colts, Sep 15, 2024 75.0 at Philadelphia Eagles, Sep 06, 2024 Touchbacks 5 vs. Indianapolis Colts, Sep 15, 2024 5 at Philadelphia Eagles, Sep 06, 2024

				FIELD GO	ALS			EXT	RA POINTS		
DATE	OPPONENT		FGM	FGA	PCT	LG	ХР	XPA	PCT	BLK	PTS
09/06	at Eagles	Р	3	4	75.0	31	2	2	100.0	0	11
09/15	Colts	Р	3	4	75.0	46	1	1	100.0	0	10
09/22	at Titans	Р	3	3	100.0	47	3	3	100.0	0	12
2024 T	OTALS	3	9	11	81.8	47	6	6	100.0	0	33

First name is pronounced KEY-shawn.

- ** First name is pronounced KEY-shawn.
 Became the fourth kick returner to be named first-team All-Pro by *The Associated Press* in back-to-back years (2022-23), joining Cordarrelle Patterson (2019-20), Devin Hester (2006-07) and Mel Gray (1990-91). Was the first Packer to earn a spot on the AP All-Pro team at KR since the position was added in 1976.
 * Was also named to the All-NFL and All-NFC teams as a kick returner by the Pro Football Writers of America in both 2022 and 2023, and in 2023 he was selected to the NFLPA Players' All-Pro team as a kick returner. Became just the second kick returner in franchise history to be selected to the All-NFL team by the PFWA (KR Roell Preston in 1998).
- In 2022-23, joined Al Carmichael (1956-57) as the only players in team history to lead the NFL in kickoff return yards in back-to-back seasons (min. 20 att.).
 Ranked No. 2 in the NFL with an average of 28.83 yards per kickoff return in 2022, the best single-season mark in franchise history among players with 30-plus kickoff returns.
 Spent the first three years of his career (2019-21) with the Raiders, appearing in 40 games with two starts.
 Played two years at the University of South Carolina after transferring from Arizona Western College (Yuma, Ariz.), where he

earned second-team All-America honors.

2024 SEASON: Has played in all three games with one start, recording 12 tackles (11 solo), two tackles for a loss, a sack and a pass defensed. ...Has returned one kickoff for 24 yards (24.0 avg.)... At Philadelphia (Sept. 6): Saw action on 52 defensive snaps, recording six tackles (one solo), his first career full sack, two tackles for a loss, two quarterback hits and a pass defensed. Brought down QB Jalen Hurts for a loss of 6 yards on first down near the end of the first half to help hold the Eagles to a field goal. Broke up a pass intended for WR Jahan Dotson early in the fourth quarter. Also appeared on 12 special teams snaps, returning one kickoff for 24 yards (24.0 avg.) in the fourth quarter...\s. Indianapolis (Sept. 15): Started and played 47 snaps on defense, recording three tackles (all solo). Also appeared on seven special teams plays...At Tennessee (Sept. 22): Recorded two tackles (both solo) on 40 defensive snaps. Also saw action on five special teams plays...At Tennessee snaps. Also saw action on five special teams plays.

REGULAR-SEASON COMPARISON: DEFENSIVE - MINNESOTA VIKINGS

				1	ACKLES									/IISC	
DATE	OPP	W/L	GP/GS	TOT	SOLO	ASST	SACK	YDS.	INT	TFL	PD	QBH	TD	FF	FR
9/22/19	OAK @ MIN	Ĺ	Р	0	0	0	0.0	0.0	0	0	0	0	0	0	0
9/11/22	GB @ MIN	L	Р	1	1	0	0.0	0.0	0	0	0	0	0	0	0
1/1/23	GB vs. MIN	W	Р	0	0	0	0.0	0.0	0	0	0	0	0	0	0
10/29/23	GB vs. MIN	L	S	5	4	1	0.0	0.0	0	0	2	0	0	0	0
12/31/23	GB @ MIN	W	S	11	7	4	0.5	4.0	0	1	1	1	0	0	0
TOTALS		2/3	5/2	17	12	5	0.5	4.0	0	- 1	3	- 1	0	0	0

DEGIII AD SEASON COMBADISON, KICK DETIIDNS - MINNESOTA VIKINGS

DATE	OPP	W/L	GP/GS	NO.	YDS.	AVG.	LG	TD
9/22/19	OAK @ MIN	Ĺ	Р	0	0	0	0	0
9/11/22	GB @ MIN	L	Р	0	0	0	0	0
1/1/23	GB vs. MIN	W	Р	1	105	105.0	105	1
10/29/23	GB vs. MIN	L	S	3	62	20.7	25	0
12/31/23	GB @ MIN	W	S	1	23	23.0	23	0
TOTALC		2/3	5/2		100	20 0	105	- 1

REGULAR-SEASON COMPARISON: PUNT RETURNS - MINNESOTA VIKINGS

DATE	OPP	W/L	GP/GS	NO.	YDS.	AVG.	LG	TD
9/22/19	OAK @ MIN	L	Р	0	0	0	0	0
9/11/22	GB @ MIN	L	Р	0	0	0	0	0
1/1/23	GB vs. MIN	W	Р	1	10	10.0	10	0
10/29/23	GB vs. MIN	L	S	1	6	6.0	6	0
12/31/23	GB @ MIN	W	S	0	0	0	0	0
TOTALS		2/3	5/2	2	16	8.0	10	0

	KEISEAN	NIXON'S NFL R	EGULAR-SEASON	DEFENSIVE ST	ATISTICS
--	---------	---------------	---------------	--------------	----------

							TA	CKLE	S			IN	TERC	EPT	101	IS							ST			MI	SC
YEAR	TEAM	GP	GS	TK	S	Α	TFL	YDS	SK	YDS	QBH	NO	YDS	LG	TD	PD	FF	FR	TD	YDS	TK	S	Α	FF	FR	S	Α
2019	Raiders	14	0	3	3	0	0	0	0.0	0.0	0	0	0	0	0	1	0	0	0	0	9	9	0	0	0	0	0
2020	Raiders	15	1	9	6	3	0	0	0.0	0.0	1	0	0	0	0	0	0	0	0	0	5	3	2	0	0	0	0
2021	Raiders	11	1	8	6	2	0	0	0.0	0.0	1	0	0	0	0	0	0	0	0	0	4	1	3	0	0	0	0
2022	Packers	17	4	17	14	3	1	2	0.0	0.0	0	1	1	1	0	2	1	0	0	0	6	4	2	0	0	0	0
2023	Packers	17	13	79	58	21	3	8	0.5	4.0	1	1	2	2	0	6	0	0	0	0	1	1	0	0	2	0	0
2024	Packers	3	1	12	11	1	2	9	1.0	6.0	2	0	0	0	0	1	0	0	0	0	0	0	0	0	0	0	0
NFL TO	DTALS	77	20	128	98	30	6	19	1.5	10.0	5	2	3	2	0	10	1	0	0	0	25	18	7	0	2	0	0

KEIS	KEISEAN NIXON'S NFL POSTSEASON DEFENSIVE STATISTICS																										
	TACKLES INTERCEPTIONS ST MISC														SC												
YEAR	TEAM	GP	GS T	K	S	Α	TFL	YDS	SK	YDS	QBH	NO	YDS	LG	TD	PD	FF	FR	TD	YDS	TK	S	Α	FF	FR	S	Α
2021	Raiders	1	0	0	0	0	0	0	0.0	0.0	0	0	0	0	0	0	0	0	0	0	2	0	2	0	0	0	0
2023	Packers	2	1 1	6	10	6	1	6	1.0	6.0	1	0	0	0	0	2	0	0	0	0	0	0	0	0	0	0	0
NFL TO	OTALS	3	1 1	6	10	6	- 1	6	1.0	6.0	- 1	0	0	0	0	2	0	0	0	0	2	0	2	0	0	0	0

KEIS	KEISEAN NIXON'S NFL REGULAR-SEASON RETURN STATISTICS													
			KICKOF	F RETURNS	8				PUNT RETI	JRNS				
DATE	TEAM	RET.	YDS.	AVG.	LG	TD	NO.	FC	YDS.	AVG.	LG	TD		
2019	Raiders	3	63	21.0	26	0	0	0	0	0.0	0	0		
2020	Raiders	3	21	7.0	18	0	0	0	0	0.0	0	0		
2021	Raiders	0	0	0.0	0	0	0	0	0	0.0	0	0		
2022	Packers	35	1,009	28.8	105t	1	11	0	140	12.7	24	0		
2023	Packers	30	782	26.1	51	0	14	1	95	6.8	34	0		
2024	Packers	1	24	24.0	24	0	0	0	0	0.0	0	0		
NFL TO	OTALS	72	1,899	26.4	105t	1	25	1	235	9.4	34	0		

KEIS	EAN NIXON	I'S NFL POS	TSEASO	N RETUR	N STAT	FISTIC:	S					
			KICKOFF	RETURNS					PUNT RETL	IRNS		
DATE	TEAM	RET.	YDS.	AVG.	LG	TD	NO.	FC	YDS.	AVG.	LG	TD
2021	Raiders	0	0	0.0	0	0	0	0	0	0.0	0	0
2023	Packers	2	97	48.5	73	0	0	0	0	0.0	0	0
NFL TO	OTALS	2	97	48.5	73	0	0	0	0	0.0	0	0

SINGLE-GAME HIGHS: DEFENSIVE

Total Tackles 11 at Minnesota Vikings, Dec 31, 2023

7 at Philadelphia Eagles, Sep 06, 2024 ..3 more at 7.

...3 more at 7. 7 at Minnesota Vikings, Dec 31, 2023 6 at Philadelphia Eagles, Sep 06, 2024 Solo Tackles

.3 more at 6.

1.0 at Philadelphia Eagles, Sep 06, 2024 0.5 at Minnesota Vikings, Dec 31, 2023 Sacks Passes Defensed

2 vs. Minnesota Vikings, Oct 29, 2023 1 at Philadelphia Eagles, Sep 06, 2024

..7 more at 1.

SINGLE-GAME HIGHS: SPECIAL TEAMS

Kickoff Return Yards

Longest Punt Return

Kickoff Returns 5 at Pittsburgh Steelers, Nov 12, 2023 Punt Returns 4 vs. Detroit Lions, Jan 08, 2023

5 vs. Detroit Lions, Sep 28, 2023 2 at Carolina Panthers, Dec 24, 2023

Forced Fumbles

Tackles For Loss

Interceptions

1 at Tampa Bay Buccaneers, Sep 25, 2022

2 at Philadelphia Eagles, Sep 06, 2024

1 at Minnesota Vikings, Dec 31, 2023

1 vs. Kansas City Chiefs, Dec 03, 2023

1 vs. Los Angeles Chargers, Nov 19, 2023

1 at Chicago Bears, Dec 04, 2022

3 more at 1

Special Teams Fumble Recoveries 1 at New York Giants, Dec 11, 2023

..3 more at 5. ...5 more at 2. 172 at Philadelphia Eagles, Nov 27, 2022 139 at Pittsburgh Steelers, Nov 12, 2023 Punt Return Average 9.5 vs. Detroit Lions, Jan 08, 2023

Kickoff Return Average 34.4 at Philadelphia Eagles, Nov 27, 2022 27.8 at Pittsburgh Steelers, Nov 12, 2023 Longest Kickoff Return 105t vs. Minnesota Vikings, Jan 01, 2023 93 at Miami Dolphins, Dec 25, 2022 Special Teams Tackles 3 at Los Angeles Chargers, Dec 22, 2019

Punt Return Yards 38 vs. Detroit Lions, Jan 08, 2023 2 at Washington Commanders, Oct 23, 2022 37 vs. Tennessee Titans, Nov 17, 2022 ...3 more at 2.

34 vs. Detroit Lions, Sep 28, 2023

2024 GXG REGULAR SEASON (PACKERS)

DATE OPPONENT	P/S	TK	S	Α	SK	YDS	INT	PD	FF	FR	
09/06 at Eagles	Р	7	6	1	1.0	6.0	0	1	0	0	
09/15 Colts	S	3	3	0	0.0	0.0	0	0	0	0	
09/22 at Titans	Р	2	2	0	0.0	0.0	0	0	0	0	
2024 TOTALS	3-1	12	11	1	1.0	6.0	0	1	0	0	

24 vs. Tennessee Titans, Nov 17, 2022

		,		RUS	SHING				REC	EIVING		
DATE	OPPONENT	P/S	NO.	YDS.	AVG.	LG	TD	NO.	YDS.	AVG.	LG	TD
09/06	at Eagles	P	0	0	0.0	0	0	0	0	0.0	0	0
09/15	Colts	S	0	0	0.0	0	0	0	0	0.0	0	0
09/22	at Titans	P	0	0	0.0	0	0	0	0	0.0	0	0
2024 TOT	ALS	3-1	0	0	0.0	0	0	0	0	0.0	0	0

- Name is pronounced kuh-TAWN oh-luh-DAPP-oh
- » Played in 46 games with 38 starts in five seasons (2019-23) at Oregon State, recording 248 tackles (145 solo), 151/2 tackles for
- a loss, 6½ sacks, five QB hurries, three INTs, 27 passes defensed, two forced fumbles and a fumble recovery.

 Earned first-team All-America honors from Pro Football Focus and first-team All-Pacific-12 recognition from The Associated
- Press in 2023.

 Started all 26 games over his final two seasons and finished No. 2 on the team in tackles in both of those seasons, including a career-best 80 tackles in 2022 on his way to earning first-team AP All-Pac-12 recognition.

 Selected by the Packers with the second of two picks in the fifth round (No. 169 overall) of the 2024 NFL Draft, becoming just the second Oregon State defensive back to be drafted by the Packers (DB Tim Smith, eighth round in 1980).

 Earned first-team all-state honors at Central Catholic High School (Portland Ore.), helping the Rams win a state title in 2017.

2024 SEASON: Has played in one game, seeing time on special teams...Was inactive (healthy scratch) for two games...At Philadelphia (Sept. 6): Made his NFL debut, appearing on six special teams snaps...Vs. Indianapolis (Sept. 15): Inactive (healthy scratch)...At Tennessee (Sept. 22): Inactive (healthy scratch).

KITAN OLADAPO'S NFL REGULAR-SEASON DEFENSIVE STATISTICS YEAR TEAM GS TK S A TFL YDS SK YDS QBH NO YDS LG TD PD FF FR TD YDS TK S A FF FR S A 0 0 0 0 0 0 0 2024 0 0 0 0 0 0 0.0 0.0 0 0 0 0 0 0 0 0 Packers 1 0 0 0 0 0.0 0.0 0 0 0 0 0 0 0 0 0 0 0 0 0 0 0 **NFL TOTALS** 1

DATE OPPONENT	P/S	TK S A SK YDS INT PD FF FR								
09/06 at Eagles	Р	0 0 0 0.0 0.0 0 0 0 0								
09/15 Colts										
09/22 at Titans		INACTIVE								
2024 TOTALS	1-0	0 0 0 0.0 0.0 0 0 0								

Ht: 6-3 | Wt: 245 | Born: April 12, 1995 | NFL Games Played/Started: 70/0 | Acquired: UFA (LAR)-23

Last name is pronounced OR-zick.

- Appeared in 67 regular-season games during his first four seasons in the league, handling snapping duties for all 17 contests for the Packers last season, for all 34 games for the Los Angeles Rams in 2021-22 and all 16 games for the Jacksonville
- Helped Rams K Matt Gay connect on 60 of 64 field goals in 2021-22, a 93.8 percentage that ranked No. 2 in the NFL over that
- Handled snapping duties for the Packers during both 2023 playoff contests and for the Rams for all four of their postseason
- games in 2021 as the team captured a world title with a win over the Cincinnati Bengals in Super Bowl LVI.
 As a rookie with Jacksonville in 2019, helped K Josh Lambo set a single-season team record for field goals made (33) and P As a tooke with a docksolvine in 2013, helped it 30sh Lambo set a single-season team record for held yoars made (33) and F Logan Cooke lead the NFL with a franchise-record net punting average of 44,5 yards. Played in 46 games with eight starts during his five seasons at Azusa Pacific (2013-15, 2017-18), seeing time at tight end and
- long snapper.

2024 SEASON: Has played in all three games, handling the snapping duties for all punts and placements...At Philadelphia (Sept. 6): Played 10 special teams snaps, handling the snapping duties for all punts and placements. Helped rockie K Brayden Narveson connect on three field goals (31, 23, 26) and two extra points in his NFL debut...Vs. Indianapolis (Sept. 15): Appeared on eight special teams snaps, handling the snapping duties for all punts and placements. Helped Narveson make three FGs (46, 42, 34) and his lone extra point. Also snapped for P Daniel Whelan, who placed a season-high three punts inside the 20...At Tennessee (Sept. 22): Played 13 special teams snaps, handling the snapping duties for all punts and placements. Helped Narveson connect on all three field goals (21, 26, 47) and all three extra points, including a career-long 47-yard FG in the fourth quarter. Also snapped for Whelan, who precorded a season-long nut of 63 vards. who recorded a season-long punt of 63 yards.

MATI	CORZECH'S	S NFL REGU	LAR-SEASON STATISTICS
DATE	TEAM	GP	
2019	Jaguars	16	
2021	Rams	17	
2022	Rams	17	
2023	Packers	17	
2024	Packers	3	
NFL TO	OTALS	70	

MATI	T ORZECH	'S NFL POSTS	EASON STATISTICS
DATE	TEAM	GP	
2021	Rams	4	
2023	Packers	2	
NFL TO	OTALS	6	

2027	JAG KEGGEAK S	LAGOIA (FAGE	LLILO)									
				REC	EIVING				RUS	SHING		
DATE	OPPONENT	P/S	NO.	YDS.	AVG.	LG	TD	NO.	YDS.	AVG.	LG	TD
09/06	at Eagles	P	0	0	0.0	0	0	0	0	0.0	0	0
09/15	Colts	P	0	0	0.0	0	0	0	0	0.0	0	0
09/22	at Titans	P	0	0	0.0	0	0	0	0	0.0	0	0
2024 TOT	TALS	3-0	0	0	0.0	0	0	0	0	0.0	0	0

Ht: 5-11 | Wt: 187 | Born: April 28, 2000 | NFL Games Played/Started: 19/14 | Acquired: D2b-23

AT A GLANC

- Set a franchise rookie record with 64 receptions in 2023, eclipsing WR Sterling Sharpe's mark of 55 catches in 1988
- Tied for the team lead with eight receiving TDs last season, the third most by a rookie in team history, and posted a team-best
- 793 receiving yards as he became the first rookie to lead the Packers in catches and receiving yards since Sharpe in 1988. Became the first rookie in NFL history to post 100-plus rushing yards (119), multiple rushing TDs (two), 60-plus receptions,
- Became the first rooke in NFL instory to post 100-pilot rushing yards (119), multiple rushing 105 (wd), ou-pilot receptions, 750-pilot receiving yards and eight-pilots receiving IDs.

 Was one of only three players in the NFL last season (Cowboys WR CeeDee Lamb, Raiders WR Jakobi Myers) to post eight-pilot receiving IDs and multiple rushing IDs and was just the third rookie WR in NFL history to hit those marks in a season (Ray Ramsey, 1947; Chase Claypool, 2020).

 Played three seasons at Michigan State (2020-22), finishing his career ranked No. 6 in school history in receptions (147) and tied for No. 7 in TD catches (18).

 Earned second-team All-Big Ten honors from the coaches as a receiver and third-team recognition as a kick/punt returner from
- the media in 2022
- Earned first-team All-America honors from the American Football Coaches Association as a junior in 2021 as an all-purpose player after leading the Big Ten in punt return TDs (two) and ranking No. 2 in the conference in all-purpose yards (128.8 ypg).

2024 SEASON: Has played in all three games with one start and has posted a team-high 10 catches for a team-best 197 yards (19.7 avg.) and a TD...Ranks No. 5 in the NFL in yards per catch. ..Has added 89 rushing yards and a TD on five carries (17.8 avg.) and is the only WR in NFL history (since 1950) to register 195-plus receiving yards and 85-plus rushing yards in the first three games of a season...Leads all NFL wide receivers with the 89 rushing yards, with four of his five attempts going for 15-plus yards (33-yard TD, 22-yard run, two 15-yard runs)...Al Philadelphia (Sept. 6): Played 48 snaps and led the team with a career-high 138 yards on four receptions (34.5 avg.), highlighted by a career-long 70-yard TD catch with 5:11 remaining in the third quarter. It marked his second TD of the night as he posted a career-long 33-yard TD run early in the second quarter, becoming the first Packer since the 1970 AFL-NFL merger and just the fifth NFL player since 1970 to register a TD catch of 70-plus yards and a TD run of 30-plus yards in the same game. Became the first NFL player to post a TD catch of 30-plus yards and a TD run of 30-plus yards in a season opener since Browns RB Jim Brown in 1963. Became the first NFL wide receiver to record a TD run of 30-plus yards in a season opener since Browns RB Jim Brown in 1963. Became the first MFL wide receiver to record a TD run of 30-plus yards in back-to-back seasons since Eagles WR DeSean Jackson and Jets WR Brad Smith in 2009-10. Became the first Green Bay WR to register 135-plus receiving yards and 30-plus rushing yards in a game since Max McGee at Philadelphia on Nov. 11, 1962. Became the first NFL wide receiver with 170-plus yards from scrimmage (171), a rushing TD and a receiving TD in the same game since Broncos WR Javon Walker at Pittsburgh on Nov. 5, 2006... Vs. Indianapolis (Sept. 15): Appeared on 39 snaps and posted two receptions for 9 yards (4.5 avg.) and 37 rushing yards on two attempts (18.5 avg.), becoming the first Green Bay WR since the 1970 merger to re

REGULAR-SEASON COMPARISON: RECEIVING - MINNESOTA VIKINGS

DATE	OPP	W/L	GP/GS	REC	YDS.	AVG.	TD	LG	TGTS	YAC
10/29/23	GB vs. MIN	L	S	4	83	20.8	0	34	6	23
12/31/23	GB @ MIN	W	S	6	89	14.8	2	33t	8	44
TOTALS		1/1	2/2	10	172	17.2	2	34	14	67

IAVDEN PEED	S NEL DECLILAD SEASON I	RUSHING/RECEIVING STATISTICS
JAIDEN REED	3 NFL REGULAR-SEASON I	RUSHING/RECEIVING STATISTICS

					REC	EIVING				RU	SHING		
DATE	TEAM	GP	GS	NO.	YDS.	AVG.	LG	TD	NO.	YDS.	AVG.	LG	TD
2023	Packers	16	13	64	793	12.4	59	8	11	119	10.8	32t	2
2024	Packers	3	1	10	197	19.7	70t	1	5	89	17.8	33t	1
NFL TO	OTALS	19	74	990	13.4	70t	9	16	208	13.0	33t	3	

JAYDEN REED'S NFL POSTSEASON RUSHING/RECEIVING STATISTICS

					REC	EIVING	RUSHING						
DATE	TEAM	GP	GS	NO.	YDS.	AVG.	LG	TD	NO.	YDS.	AVG.	LG	TD
2023	Packers	2	1	4	35	8.8	27	0	1	9	9.0	9	0
NFL TOTALS 2 1				4	35	8.8	27	0	1	9	9.0	9	0

JAYDEN REED'S NFL REGULAR-SEASON RETURN STATISTICS

				PUNT RE	TURNS		
DATE	TEAM	NO.	FC	YDS.	AVG.	LG	TD
2023	Packers	11	14	94	8.5	35	0
2024	Packers	3	5	15	5.0	12	0
NFL TO	OTALS	14	19	109	7.8	35	0

JAYE	JAYDEN REED'S NFL POSTSEASON RETURN STATISTICS											
	PUNT RETURNS											
DATE	TEAM	NO.	FC	YDS.	AVG.	LG	TD					
2023	Packers	2	4	16	8.0	12	0					
NFL T	OTALS	2	4	16	8.0	12	0					

SINGLE-GAME HIGHS: RUSHING/RECEIVING/RETURNS

Rush Attempts	4 at New York Giants, Dec 11, 2023 3 vs. Los Angeles Chargers, Nov 19, 2023	Longest Receptions	70t at Philadelphia Eagles, Sep 06, 2024 59 vs. Chicago Bears, Jan 07, 2024
Rushing Yards	46 vs. Los Angeles Chargers, Nov 19, 2023 38 at New York Giants, Dec 11, 2023	Receiving TDs	2 at Minnesota Vikings, Dec 31, 2023 2 at Atlanta Falcons, Sep 17, 2023
Longest Runs	33t at Philadelphia Eagles, Sep 06, 2024 32t vs. Los Angeles Chargers, Nov 19, 2023	Punt Return Yards	54 at Chicago Bears, Sep 10, 2023 22 vs. Los Angeles Rams, Nov 05, 2023
Rushing TDs	1 at New York Giants, Dec 11, 2023 1 vs. Los Angeles Chargers, Nov 19, 2023	Longest Punt Return	35 at Chicago Bears, Sep 10, 2023 22 vs. Los Angeles Rams, Nov 05, 2023
Receptions	8 at New York Giants, Dec 11, 2023 6 at Minnesota Vikings, Dec 31, 2023 1 more at 6.	Punt Returns	3 at Chicago Bears, Sep 10, 2023 2 at Tennessee Titans, Sep 22, 2024 2 more at 2.
Receiving Yards	138 at Philadelphia Eagles, Sep 06, 2024 112 vs. Chicago Bears, Jan 07, 2024	Most TDs	2 at Philadelphia Eagles, Sep 06, 2024 2 at Minnesota Vikings, Dec 31, 2023
Receiving Average	34.5 at Philadelphia Eagles, Sep 06, 2024 28.0 vs. Chicago Bears, Jan 07, 2024	Scrimmage Yards	1 more at 2. 171 at Philadelphia Eagles, Sep 06, 2024 112 vs. Chicago Bears, Jan 07, 2024

2024 GXG REGULAR SEASON (PACKERS)

				REC	EIVING				RU	SHING		
DATE	OPPONENT	P/S	NO.	YDS.	AVG.	LG	TD	NO.	YDS.	AVG.	LG	TD
09/06	at Eagles	Р	4	138	34.5	70t	1	1	33	33.0	33t	1
09/15	Colts	Р	2	9	4.5	9	0	2	37	18.5	22	0
09/22	at Titans	S	4	50	12.5	30	0	2	19	9.5	15	0
2024 TOT	ALS	3-1	10	197	19.7	70t	1	5	89	17.8	33t	1

43

Ht: 6-5 | Wt: 321 | Born: September 15, 2000 | NFL Games Played/Started: 16/3 | Acquired: D3-22

- » Played in 12 contests for the Packers in 2023, splitting time at right guard with Jon Runyan for the final four regular-season
- games and both playoff contests.

 Part of a line that did not allow a sack in the playoffs, the first time in franchise history that the Packers did not give up a sack

- Part of a line that did not allow a sack in true playous, the instrument manufacture in back-to-back games in a single postseason.
 Selected by the Packers in the third round (No. 92 overall) of the 2022 NFL Draft, becoming the first UCLA offensive lineman to be drafted by Green Bay since C Mike Flanagan (third round) in 1996.
 Started all 31 games he appeared in at LT during his three years at UCLA, helping the Bruins rank No. 2 in the Pac-12 with an average of 193.5 rushing yards per game from 2019-21.
 Earned first-team All-Pac-12 honors from the league's coaches and Phil Steele's College Football as a junior in 2021 as UCLA ranked No. 14 in the nation in rushing offense (215.1 ypg).

2024 SEASON: Has started all three games at RG and has helped the offense rank No. 1 in the NFL in rushing (204.0 ypg) and 2024 SEASON: Has started all three games at RG and has helped the offense rank No. 1 in the NFL in rushing (204.0 ypg) and explosive runs (17), No. 2 in yards per carry (5.51) and tied for No. 8 in sacks allowed (five). At Philadelphia (Sept. 6): Started at RG and played 42 of 67 snaps, rotating with Jordan Morgan at RG. Moved over to LG for the final two plays of the game after G Elgton Jenkins slid over to center in place of an injured Josh Myers. Helped protect OB Jordan Love as he was sacked just once on the evening and cleared holes for Green Bay to register 163 rushing yards on just 21 carries (7.8 avg.)...VS. Indianapolis (Sept. 15): Started at RG and played 50 of 70 snaps, appearing on offense on eight of 10 drives with Morgan rotating in for two in the first half. Was part of a line that did not allow a sack of OB Malik Willis and cleared the way for the Ackers' 261 rushing yards on 53 carries (4.9 avg.), the highest rushing-yardage total in a game by Green Bay since Sept. 28, 2003, vs. Denver (262 yards)...At Tennessee (Sept. 22): Started at RG and played all 63 snaps, helping to clear the way for the Packers' 188 rushing yards on 37 attempts (5.1 avg.), bringing their total over their past two games to 449 rushing yards, the most over a two-game span by Green Bay in a single season since Nov. 2-10, 2003 (502 yards).

SEAN	RHYAN'S	NFL REG	ULAR	-SEASON STATISTICS
DATE	TEAM	GP	GS	
2022	Packers	1	0	
2023	Packers	12	0	
2024	Packers	3	3	
NFL TO	OTALS	16	3	

SEAN	RHYAN'S	NFL POS	TSEAS	ON STATISTICS
DATE	TEAM	GP	GS	
2023	Packers	2	0	
NFL TO	OTALS	2	0	

Ht: 6-5 | Wt: 250 | Born: May 16, 2000 | NFL Games Played/Started: 20/1 | Acquired: W-23 (Min.)

- Played in all 17 games with one start for Green Bay as a rookie last season, posting four catches for 21 yards (5.3 avg.) and a
- Registered his first NFL touchdown catch vs. Kansas City in Week 13, capping off Green Bay's opening drive with a 1-yard TD
- grab from QB Jordan Love.
 Signed with the Minnesota Vikings as an undrafted free agent in May 2023 and was claimed off waivers by the Packers on Aug. 31, 2023.
- Among tight ends at Baylor, finished No. 1 in school history in receiving TDs (12), No. 2 in receptions (78) and No. 4 in receiving yards (785).
 Earned All-Big 12 honorable mention from the conference's coaches in 2022 after catching 31 passes for 255 yards (8.2 avg.)
- and three TDs.
- Caught nine TD passes in 2021, the most by a tight end in a season in school history.

2024 SEASON: Has appeared in all three games, seeing time on offense and special teams... At Philadelphia (Sept. 6): Appeared on one play on offense and eight on special teams... Vs. Indianapolis (Sept. 15): Played six snaps on offense and two on special teams... At Tennessee (Sept. 22): Appeared on two plays on offense and three on special teams.

REGULAR-SEASON COMPARISON: RECEIVING - MINNESOTA VIKINGS

DATE	OPP	W/L	GP/GS	REC	YDS.	AVG.	TD	LG	TGTS	YAC
10/29/23	GB vs. MIN	L	Р	0	0	0	0	0	0	0
12/31/23	GB @ MIN	W	Р	1	6	6.0	0	6	1	4
TOTALS		1/1	2/0	1	6	6.0	0	6	1	4

BEN SIMS' NFL REGULAR-SEASON RECEIVING STATISTICS											
						RECEIVING					
DATE	TEAM	GP	GS	NO.	YDS.	AVG.	LG	TD			
2023	Packers	17	1	4	21	5.3	12	1			
2024	Packers	3	0	0	0	0.0	0	0			
NFL TO	OTALS	20	1	4	21	5.3	12	1			

BEN:	SIMS' NFL PO	STSEASON R	ECE	IVING STATISTICS				
					REC	EIVING		
DATE	TEAM	GP	GS	NO.	YDS.	AVG.	LG	TD
2023	Packers	2	0	1	4	4.0	4	0
NFI T	OTALS	2	0	1	4	4.0	4	0

SINGLE-GAME HIGHS: RECEIVING

Receptions 1 at Minnesota Vikings, Dec 31, 2023 Receiving TDs 1 vs. Kansas City Chiefs, Dec 03, 2023 1 vs. Kansas City Chiefs, Dec 03, 2023 All-Purpose Yards 12 at Las Vegas Raiders, Oct 09, 2023 .2 more at 1. 6 at Minnesota Vikings, Dec 31, 2023 12 at Las Vegas Raiders, Oct 09, 2023 Most TDs Receiving Yards 1 vs. Kansas City Chiefs, Dec 03, 2023 6 at Minnesota Vikings, Dec 31, 2023

Longest Receptions 12 at Las Vegas Raiders, Oct 09, 2023 6 at Minnesota Vikings, Dec 31, 2023

				REC	EIVING				RUS	SHING		
DATE	OPPONENT	P/S	NO.	YDS.	AVG.	LG	TD	NO.	YDS.	AVG.	LG	TD
09/06	at Eagles	Р	0	0	0.0	0	0	0	0	0.0	0	0
09/15	Colts	P	0	0	0.0	0	0	0	0	0.0	0	0
09/22	at Titans	P	0	0	0.0	0	0	0	0	0.0	0	0
2024 TOT	ALS	3-0	0	0	0.0	0	0	0	0	0.0	0	0

AT A GLANC

- Was the only defensive player to appear in all 54 games for the Packers (including postseason) from 2021-23.
 In his first three seasons, recorded 103 tackles (51 solo), four tackles for a loss, a sack, four QB hits, four passes defensed and a blocked FG.
- Has appeared in three postseason contests with two starts.

 Set career highs in 2023 in games started (17), tackles (49) and solo tackles (22) while tying his career-best mark in tackles
- For a loss (two), OB hits (two) and passes defensed (two).

 Played in 45 games with 14 starts in four seasons at Florida (2017-20), recording 98 tackles (34 solo), 3½ sacks, 10 tackles for a loss, nine QB hurries, a pass defensed and a fumble recovery.

2024 SEASON: Has started all three games, recording six tackles (one solo)... At Philadelphia (Sept. 6): Started and played 40 snaps on defense, leading the defensive line with five tackles (one solo). Also appeared on 12 special teams snaps... Vs. Indianapolis (Sept. 15): Started and played 19 snaps on defense, recording an assisted tackle when he helped DL Kenny Clark stop RB Jonathan Taylor after a gain of only a yard on a run up the middle. Also appeared on eight special teams snaps...At Tennessee (Sept. 22): Started and played 15 snaps on defense and nine on special teams.

REGULAR-SEASON COMPARISON: DEFENSIVE - MINNESOTA VIKINGS

				1	ACKLES								1	/IISC	
DATE	OPP	W/L	GP/GS	TOT	SOLO	ASST	SACK	YDS.	INT	TFL	PD	QBH	TD	FF	FR
11/21/21	GB @ MIN	Ĺ	Р	2	1	1	0.0	0.0	0	0	0	0	0	0	0
1/2/22	GB vs. MIN	W	P	0	0	0	0.0	0.0	0	0	0	0	0	0	0
9/11/22	GB @ MIN	L	Р	1	0	1	0.0	0.0	0	0	0	0	0	0	0
1/1/23	GB vs. MIN	W	S	4	2	2	0.0	0.0	0	1	2	0	0	0	0
10/29/23	GB vs. MIN	L	S	9	4	5	0.0	0.0	0	2	0	0	0	0	0
12/31/23	GB @ MIN	W	S	1	0	1	0.0	0.0	0	0	0	1	0	0	0
TOTALS		3/3	6/3	17	7	10	0.0	0.0	0	3	2	1	0	0	0

T.J. 5	SLATON'S	NFL REGU	LAF	R-SE	AS	10	I DE	FEN	ISIV	E S	ΓΑΤΙ	STI	CS													
							TA	CKLE	S			IN	TERC	EPT	101	IS						5	T		MI	ISC
YEAR	TEAM	GP	GS	TK	S	Α	TFL	YDS	SK	YDS	QBH	NO	YDS	LG	TD	PD	FF	FR	TD	YDS	ΤK	S	\ FI	FFR	S	Α
2021	Packers	17	0	23	14	9	0	0	1.0	4.5	2	0	0	0	0	0	0	0	0	0	0	0 0) (0 0	0	0
2022	Packers	17	2	31	15	16	2	0	0.0	0.0	0	0	0	0	0	2	0	0	0	0	0	0 0) (0 0	0	0
2023	Packers	17	17	49	22	27	2	4	0.0	0.0	2	0	0	0	0	2	0	0	0	0	1	1 0) (0 (0	0	0
2024	Packers	3	3	6	1	5	0	0	0.0	0.0	0	0	0	0	0	0	0	0	0	0	0	0 0) (0 0	0	0
NFL TO	OTALS	54	22	109	52	57	4	4	1.0	4.5	4	0	0	0	0	4	0	0	0	0	1	1 () (0 0	0	0

T.J. 5	SLATON'S	NFL POST	SEA	SC	N	DI	EFE	NSI	/E S	TAT	ISTI	CS															
							T	ACKL	.ES			IN	TERC	EPT	TION	S							ST			MI	SC
YEAR	TEAM	GP	GS	TK	S	Α	TFL	YDS	SK	YDS	QBH	NO	YDS	LG	TD	PD	FF	FR	TD	YDS	ΤK	S	Α	FF	FR	S	Α
2021	Packers	1	0	1	1	0	1	2	0.0	0.0	0	0	0	0	0	0	0	0	0	0	0	0	0	0	0	0	0
2023	Packers	2	2	6	4	2	0	0	0.0	0.0	0	0	0	0	0	0	0	0	0	0	0	0	0	0	0	0	0
NFL TO	OTALS	3	2	7	5	2	1	2	0.0	0.0	0	0	0	0	0	0	0	0	0	0	0	0	0	0	0	0	0

SINGLE-GAME HIGHS: DEFENSIVE

Total Tackles	9 vs. Minnesota Vikings, Oct 29, 2023	Passes Defensed	2 vs. Minnesota Vikings, Jan 01, 2023
	8 at Pittsburgh Steelers, Nov 12, 2023		1 vs. Kansas City Chiefs, Dec 03, 2023
Solo Tackles	4 at Pittsburgh Steelers, Nov 12, 2023		1 more at 1.
	4 vs. Minnesota Vikings, Oct 29, 2023	Tackles For Loss	2 vs. Minnesota Vikings, Oct 29, 2023
Sacks	0.5 at Cincinnati Bengals, Oct 10, 2021		1 vs. Minnesota Vikings, Jan 01, 2023
	0.5 at San Francisco 49ers, Sep 26, 2021		1 more at 1.

DATE OPPONENT	P/S	TK S	S A	SK	YDS	INT	PD	FF	FR
09/06 at Eagles	S	5	1 4	0.0	0.0	0	0	0	0
09/15 Colts	S	1 (1 (0.0	0.0	0	0	0	0
09/22 at Titans	S	0 (0 0	0.0	0.0	0	0	0	0
2024 TOTALS	3-3	6	1 5	0.0	0.0	0	0	0	0

Ht: 6-5 | Wt: 265 | Born: November 17, 1992 | NFL Games Played/Started: 149/132 | Acquired: UFA (Was.)-19

AT A GLANCE

- Is tied for No. 1 in the NFL among defensive players in games played (149) since 2015.
- "With 43½ sacks as a Packer, passed Ezra Johnson for No. 6 on Green Bay's all-time list. His 43½ sacks since 2019 lead the
- Was one of only two NFL players (T.J. Watt) to register 65-plus sacks (66), five-plus interceptions (five) and five-plus forced fumbles (nine) from 2015-23.

- Was one of only 11 players in the NFL to post eight-plus sacks each of the last three seasons (2021-23).
 Is the only active player in the NFL with 30-plus tackles and four-plus sacks in each of the last nine seasons (2015-23).
 Played in 64 games with 50 starts for the Washington Redskins (2015-18), including starts in all 48 games over his final three seasons with the team.
- Played collegiately at Mississippi State from 2011-14. As a senior, earned first-team All-SEC honors from the league's coaches and became the first player in conference history to be named SEC Defensive Lineman of the Week for three consecutive

2024 SEASON: Has started all three contests, recording six tackles (five solo), two sacks (No. 2 on the team) and is tied for No. 3 on team with seven NextGenStat QB pressures (TruMedia)...At Philadelphia (Sept. 6): Played 54 defensive snaps, posting two tackles (one solo) and two NGS QB pressures (TruMedia). Both tackles came on QB Jalen Hurts, stopping him for no gain and teaming with CB Keisean Nixon to bring Hurts down for a loss of 3 yards. Vs. Indianapolis (Sept. 15): Saw action on 28 defensive snaps, recording a tackle (solo) and a NGS QB pressure...At Tennessee (Sept. 22): Played 33 defensive snaps, registering three tackles (all solo), two tackles for a loss, two QB hits, two sacks for a total loss of 17 yards and four NGS QB pressures. It was his 11th regular-secon game (sighth as a Packer) with two-plus sacks. season game (eighth as a Packer) with two-plus sacks.

REGULAR-SEASON COMPARISON: DEFENSIVE - MINNESOTA VIKINGS

					ACKLES									VII36	
DATE	OPP	W/L	GP/GS	TOT	SOLO	ASST	SACK	YDS.	INT	TFL	PD	QBH	TD	FF	FR
11/13/16	WAS vs. MIN	W	S	4	2	2	2.0	16.0	1	2	1	2	0	0	0
11/12/17	WAS vs. MIN	L	S	2	1	1	0.0	0.0	0	0	0	1	0	0	0
9/15/19	GB vs. MIN	W	S	4	3	1	0.0	0.0	1	0	1	3	0	0	0
12/23/19	GB @ MIN	W	S	4	1	3	0.5	2.0	0	0	0	1	0	0	0
9/13/20	GB @ MIN	W	S	0	0	0	0.0	0.0	0	0	0	0	0	0	0
11/1/20	GB vs. MIN	L	S	3	3	0	0.0	0.0	0	0	0	0	0	0	0
11/21/21	GB @ MIN	L	S	6	4	2	2.0	23.0	0	2	0	3	0	1	0
1/2/22	GB vs. MIN	W	S	4	3	1	1.0	5.0	0	2	1	1	0	0	0
9/11/22	GB @ MIN	L	S	3	2	1	0.0	0.0	0	0	0	2	0	0	0
1/1/23	GB vs. MIN	W	S	3	1	2	0.0	0.0	0	0	0	1	0	0	0
10/29/23	GB vs. MIN	L	S	5	2	3	2.0	9.0	0	1	1	4	0	1	0
12/31/23	GB @ MIN	W	S	1	1	0	1.0	8.0	0	0	0	3	0	1	0
TOTALS		7/5	12/12	39	23	16	8.5	63.0	2	7	4	21	0	3	0

PRESTON SMITH'S NFL REGULAR-SEASON DEFENSIVE STATISTICS

							TA	CKLE	S			IN	TERC	EPT	101	IS						S	T		MI	SC
YEAR	TEAM	GP	GS	TK	S	Α	TFL	YDS	SK	YDS	QBH	NO	YDS	LG	TD	PD	FF	FR	TD	YDS	TK	SA	FF	FR	S	Α
2015	Redskins	16	2	30	20	10	6	39	8.0	77.0	10	0	0	0	0	4	2	1	0	0	5	4 1	1	0	0	0
2016	Redskins	16	16	38	22	16	8	37	4.5	31.5	12	1	22	22	0	3	0	0	0	0	0	0 0	0	0	0	0
2017	Redskins	16	16	42	31	11	10	48	8.0	40.5	21	2	26	18	0	3	1	1	0	12	0	0 0	0	0	0	0
2018	Redskins	16	16	53	30	23	5	26	4.0	32.5	16	1	3	3	0	3	0	1	1	1	0	0 0	0	0	0	0
2019	Packers	16	16	75	42	33	11	69	12.0	88.0	29	1	5	5	0	3	1	0	0	0	0	0 0	0	0	0	0
2020	Packers	16	13	42	29	13	7	25	4.0	24.0	11	0	0	0	0	3	0	1	1	14	0	0 0	0	0	0	0
2021	Packers	16	16	38	25	13	9	55	9.0	65.0	17	0	0	0	0	2	2	1	0	6	0	0 0	0	0	0	0
2022	Packers	17	17	59	38	21	9	49	8.5	64.0	20	0	0	0	0	1	1	0	0	0	0	0 0	0	0	0	0
2023	Packers	17	17	48	28	20	4	30	8.0	44.0	21	0	0	0	0	4	2	0	0	0	0	0 0	0	0	0	0
2024	Packers	3	3	6	5	1	2	17	2.0	17.0	2	0	0	0	0	0	0	0	0	0	0	0 0	0	0	0	0
NFL TO	OTALS	149	132	431	270	161	71	395	68.0	483.5	159	5	56	22	0	26	9	5	2	33	5	4 1	1	0	0	0

PRESTON SMITH'S NFL POSTSEASON DEFENSIVE STATISTICS

							TA	CKLE	S			IN	TERC	EPT	TION	IS							ST		ı	MIS	SC
YEAR	TEAM	GP	GS 1	ΓK	S	Α	TFL	YDS	SK	YDS	QBH	NO	YDS	LG	TD	PD	FF	FR	TD	YDS	TK	S	A F	FF I	FR	S	Α
2015	Redskins	1	0	3	2	1	1	5	1.0	5.0	1	0	0	0	0	0	0	0	0	0	0	0	0	0	0	0	0
2019	Packers	2	2	7	4	3	1	6	2.0	6.0	3	0	0	0	0	0	0	0	0	0	0	0	0	0	0	0	0
2020	Packers	2	2	6	4	2	0	0	0.0	0.0	2	0	0	0	0	2	0	0	0	0	0	0	0	0	0	0	0
2021	Packers	1	1	9	6	3	0	0	0.0	0.0	0	0	0	0	0	0	0	0	0	0	0	0	0	0	0	0	0
2023	Packers	2	2	3	2	1	1	5	1.5	8.5	3	0	0	0	0	1	0	0	0	0	0	0	0	0	0	0	0
NFL TO	OTALS	8	7 2	28	18	10	3	16	4.5	19.5	9	0	0	0	0	3	0	0	0	0	0	0	0	0	0	0	0

SINGLE-GAME HIGHS: DEFENSIVE

Total Tackles 9 vs. Carolina Panthers, Nov 10, 2019 9 at Los Angeles Chargers, Nov 03, 2019 Solo Tackles 7 vs. Carolina Panthers, Nov 10, 2019

6 at Los Angeles Chargers, Nov 03, 2019

Sacks

...1 more at 6.
3.0 vs. Denver Broncos, Sep 22, 2019
3.0 at Philadelphia Eagles, Dec 26, 2015
1 at Detroit Lions, Nov 23, 2023

Passes Defensed

1 vs. Los Angeles Rams, Nov 05, 2023

...24 more at 1.

Forced Fumbles 1 at Minnesota Vikings, Dec 31, 2023

1 vs. Minnesota Vikings, Oct 29, 2023

...7 more at 1.

2024 GXG REGULAR SEASON (PACKERS)

DATE OPPONENT	P/S	TK S A SK YDS INT PD FF F
09/06 at Eagles	S	2 1 1 0.0 0.0 0 0 0
09/15 Colts	S	1 1 0 0.0 0.0 0 0 0
09/22 at Titans	S	3 3 0 2.0 17.0 0 0 0
2024 TOTALS	3-3	6 5 1 2.0 17.0 0 0 0

Fumble Recoveries 1 vs. Los Angeles Rams, Nov 28, 2021

1 vs. Chicago Bears, Nov 29, 2020

...3 more at 1. 2 at Tennessee Titans, Sep 22, 2024 Tackles For Loss 2 vs. Los Angeles Rams, Dec 19, 2022

Interceptions

...13 more at 2. 1 vs. Minnesota Vikings, Sep 15, 2019 1 vs. Houston Texans, Nov 18, 2018

...3 more at 1.

22 vs. Minnesota Vikings, Nov 13, 2016 18 vs. Arizona Cardinals, Dec 17, 2017 Interception Return Yards

AT A CLANCE

Was limited to three games with two starts last season as he recovered from ankle/knee injuries from the 2022 season and a hamstring injury suffered in Week 7 of the 2023 season.

Started the first nine games of the 2022 season before ankle/knee injuries ended his season.

Played in 16 games with 14 starts as a rookie and recorded a team-high 14 passes defensed, tied for No. 11 in the NFL and tied for No. 1 among NFL rookies in 2021.

For all NFL defensive backs targeted over 45 times in 2021, ranked No. 4 in the league in lowest completion percentage (49.5) when targeted (Stathead.com).

- Started at CB in all nine regular-season games as a junior at Georgia in 2020, earning first-team All-Southeastern Conference honors from The Associated Press after finishing tied for No. 2 in the conference and tied for No. 8 in the nation with four intercentions.
- Earned Class 4A honorable mention from the Atlanta Journal-Constitution as a senior at Eastside High School (Covington, Ga.) in 2016 after posting 20 tackles, two INTs and five passes defensed.

2024 SEASON: Has started all three contests, recording eight tackles (six solo)...At Philadelphia (Sept. 6): Played 67 defensive snaps, posting two tackles (one solo)...Vs. Indianapolis (Sept. 15): Saw action on 24 defensive snaps, recording a tackle (assist)...At Tennessee (Sept. 22): Played 53 of 54 defensive snaps and finished No. 3 on the team with a season-high five tackles (all solo). On second-and-15, came up on a screen play and tackled RB Tony Pollard for a 1-yard gain on a series that would result in a turnover on downs early in the third quarter, giving the Packers the ball at the Tennessee 36.

REGULAR-SEASON COMPARISON: DEFENSIVE - MINNESOTA VIKINGS

				1	TACKLES								- 1	MISC	
DATE	OPP	W/L	GP/GS	TOT	SOLO	ASST	SACK	YDS.	INT	TFL	PD	QBH	TD	FF	FR
11/21/21	GB @ MIN	Ĺ	S	4	3	1	0.0	0.0	0	0	0	0	0	0	0
1/2/22	GB vs. MIN	W	S	4	3	1	0.0	0.0	0	0	0	0	0	0	0
9/11/22	GB @ MIN	L	S	4	3	1	0.0	0.0	0	0	0	0	0	0	0
TOTALS		1/2	3/3	12	9	3	0.0	0.0	0	0	0	0	0	0	0

ERIC	STOKES'	NFL REGU	JLAR-	SE	AS	10	N DI	EFEN	ISI	/E S	TATI	ST	ICS														
							T/	CKLE	S			IN	TERC	EPT	TION	IS							ST		I	MIS	C
YEAR	TEAM	GP	GS	ГК	S	Α	TFL	YDS	SK	YDS	QBH	NO	YDS	LG	TD	PD	FF	FR	TD	YDS	TK	S	A F	FF	FR	S	Α
2021	Packers	16	14 5	55 4	43	12	0	0	0.0	0.0	0	1	0	0	0	14	0	0	0	0	0	0	0	0	0	0	0
2022	Packers	9	9 2	25 2	20	5	0	0	0.0	0.0	0	0	0	0	0	0	0	0	0	0	1	1	0	0	0	0	0
2023	Packers	3	2	6	5	1	1	0	0.0	0.0	0	0	0	0	0	0	0	0	0	0	0	0	0	0	0	0	0
2024	Packers	3	3	8	6	2	0	0	0.0	0.0	0	0	0	0	0	0	0	0	0	0	0	0	0	0	0	0	0
NFL TO	OTALS	31	28	94	74	20	- 1	0	0.0	0.0	0	1	0	0	0	14	0	0	0	0	1	1	0	0	0	0	0

ERIC	STOKES	' NFL PO	STSE/	\SC	N	D	EFE	NSI	/E \$	TAT	ISTI	CS															
							1	ACKL	.ES			IN	TERC	EPT	TION	S							ST			MIS	SC
YEAR	TEAM	GP	GS	TK	S	Α	TFL	YDS	SK	YDS	QBH	NO	YDS	LG	TD	PD	FF	FR	TD	YDS	ΤK	S	Α	FF	FR	S	Α
2021	Packers	1	1	4	3	1	0	0	0.0	0.0	0	0	0	0	0	0	0	0	0	0	0	0	0	0	0	0	0
NFL T	OTALS	1	1	4	3	1	0	0	0.0	0.0	0	0	0	0	0	0	0	0	0	0	0	0	0	0	0	0	0

SINGLE-GAME HIGHS: DEFENSIVE

Total Tackles 8 vs. Pittsburgh Steelers, Oct 03, 2021 Passes Defensed 2 vs. Los Angeles Rams, Nov 28, 2021 2 vs. Pittsburgh Steelers, Oct 03, 2021 2 vs. Pittsburgh Steelers, Oct 03, 2021 ... 1 more at 2. 7 at Baltimore Ravens, Dec 19, 2021 Interceptions 1 vs. Pittsburgh Steelers, Oct 03, 2021

DATE OPPONENT	P/S	TK S A	SK	YDS	INT	PD	FF	FR
09/06 at Eagles	S	2 1 1	0.0	0.0	0	0	0	0
09/15 Colts	S	101	0.0	0.0	0	0	0	0
09/22 at Titans	S	5 5 0	0.0	0.0	0	0	0	0
2024 TOTALS	3-3	862	0.0	0.0	0	0	0	0

Ht: 6-7 | Wt: 322 | Born: November 10, 1998 | NFL Games Played/Started: 2/0 | Acquired: FA-23

- Spent the entire 2023 season on Green Bay's practice squad.
 Originally signed by the Packers as an undrafted free agent on May 5, 2023.
 Appeared in 31 games with 28 starts in three seasons at UAB (2020-22), earning first-team All-Conference USA honors in his final season as he helped the Blazers rank No. 8 in the country in rushing offense with an average of 235.6 yards per game.
 Began his college career at the University of Florida (2017) and later went on to attend Garden City (Kan.) Community College in 2018 and Highland Community College (Freeport, III.) in 2019.
 Attended Booker T. Washington High School (Miami, Fla.) as a senior, where he helped the Tornadoes to a semifinal appearance in the 2016 FHSAA Class 4A state playoffs.

2024 SEASON: Has appeared in two games, seeing time on special teams...At Philadelphia (Sept. 6): Inactive (healthy scratch)...Vs. Indianapolis (Sept. 15): Made his NFL regular-season debut, appearing on five snaps on special teams...At Tennessee (Sept. 22): Played seven snaps on special teams.

KADE	EM TELFO	RT'S NFL	. REGU	LAR-SEASON STATISTICS
DATE	TFAM	GP	GS	
2024	Packers	2	0	
NFL TO	TALS	2	0	

Ht: 6-4 | Wt: 304 | Born: March 26, 1999 | NFL Games Played/Started: 29/25 | Acquired: D4b-22

- Has appeared in 29 games with 25 starts in his first two-plus NFL seasons, opening games at three different spots on the offensive line (20 at RT, four at LT, one at LG).

 Part of a line that has allowed 42 total sacks in the 25 games he has started, including 12 contests with one sack/zero sacks.
- » Started all 17 games at RT in 2023 and helped the Packers rank No. 3 in the NFL in sacks allowed (30) and No. 4 in sacks

- Started all 17 games at H1 in 2023 and helped the Packers rank No. 3 in the NFL in sacks allowed (30) and No. 4 in sacks allowed (30) and No. 4 in sacks allowed prassing play (4.9 pct.).
 Played in nine games with five starts as a rookie in 2022, opening four contests at LT and one at LG. Made his first NFL start at Washington in Week 7, becoming the first Green Bay rookie to start a game at LT since David Bakhtiari in 2013.

 Appeared in 48 games with 37 starts (23 at LT, 14 at C) over the course of four seasons at Wake Forest (2018-21), giving up just two sacks in 3,107 collegiate snaps.
 In 2021, earned second-team All-America honors from Phil Steele's College Football, The Athletic and the Football Writers Association of America and earned first-team All-Atlantic Coast Conference recognition from the coaches and media.

2024 SEASON: Has started all three games at RT and has helped the offense rank No. 1 in the NFL in rushing (204.0 ypg) and explosive runs (17), No. 2 in yards per carry (5.51) and tied for No. 8 in sacks allowed (five)... At Philadelphia (Sept. 6): Started at RT and played all 67 snaps. Helped protect QB Jordan Love as he was sacked just once on the evening and cleared holes for Green Bay to register 163 rushing yards on just 21 carries (7.8 avg.)... Vs. Indianapolis (Sept. 15): Started at RT and played all 70 snaps. Was part of a line that did not allow a sack of QB Malik Willis and cleared the way for the Packers' 261 rushing yards on 53 carries (4.9 avg.). the highest rushing-yardsep total in a game by Green Bay since Sept. 28, 203. w. Denver (262 yards)...Alt Tennessee (Sept. 22): Started at RT and played all 63 snaps, helping to clear the way for the Packers' 188 rushing yards on 37 attempts (5.1 avg.), bringing their total over their past two games to 449 rushing yards, the most over a two-game span by Green Bay in a single season since Nov. 2-10, 2003 (502 yards).

ZACH	TOM'S NE	L REGUL	AR-SE	ASON STATISTICS
DATE	TEAM	GP	GS	
2022	Packers	9	5	
2023	Packers	17	17	
2024	Packers	3	3	
NFL TO	OTALS	29	25	

ZACH	I TOM'S NE	L POSTS	EASON	N STATISTICS
DATE	TEAM	GP	GS	
2023	Packers	2	2	
NFL T	OTALS	2	2	

Led the team and ranked No. 7 among NFL rookies with nine passes defensed last season. Dating back to 2000, became the sixth Packer rookie to post nine-plus passes defensed and the first since CB Eric Stokes (14) in 2021.

Played in all 17 games with 12 starts and recorded 42 tackles (32 solo), nine passes defensed and a fumble recovery as a rookie. Also started both postseason contests and was tied for No. 4 on the team with 12 tackles (nine solo).

» Became the first Green Bay rookie to register two games (Weeks 9 and 11) with three-plus passes defensed since CB Casey Hayward (2012).

Played in 35 career games with 25 straight starts to finish his career at Kentucky (2020-22). In 2022, led the Wildcats and ranked No. 9 in the Southeastern Conference in passes defensed with 11.

2024 SEASON: Has played in two games, recording two tackles (both assists) and a pass defensed... Was inactive (ankle) for a game...At Philadelphia (Sept. 6): Appeared on nine snaps on defense and 16 on special teams...Vs. Indianapolis (Sept. 15): Played 32 snaps on defense, recording two tackles (both assists) and a pass defensed. Broke up a deep pass intended for WR Michael Pittman Jr. in the fourth quarter... At Tennessee (Sept. 22): Inactive (ankle).

REGULAR-SEASON COMPARISON: DEFENSIVE - MINNESOTA VIKINGS

				- 1	TACKLES									AISC .	
DATE	OPP	W/L	GP/GS	TOT	SOLO	ASST	SACK	YDS.	INT	TFL	PD	QBH	TD	FF	FR
10/29/23	GB vs. MIN	Ĺ	Р	0	0	0	0.0	0.0	0	0	0	0	0	0	0
12/31/23	GB @ MIN	W	S	4	1	3	0.0	0.0	0	0	0	0	0	0	0
TOTALS		1/1	2/1	4	1	3	0.0	0.0	0	0	0	0	0	0	0

CARR	RINGTON	VALENTIN	E'S N	IFL	. RE	GU	_AR-S	EAS	SON	DEF	ENS	SIVE	ST	ΆT	IST	IC	5									
							TACKL	ES			IN	TERC	EPT	TION	IS							ST			MI	SC
YEAR	TEAM	GP	GS	TK	S	A TF	L YDS	SK	YDS	QBH	NO	YDS	LG	TD	PD	FF	FR	TD	YDS	TK	S	Α	FF	FR	S	Α
2023	Packers	17	12	42	32 1	0	0 0	0.0	0.0	0	0	0	0	0	9	0	1	0	50	2	1	1	0	0	0	0
2024	Packers	2	0	2	0	2	0 0	0.0	0.0	0	0	0	0	0	1	0	0	0	0	0	0	0	0	0	0	0
NFL TO	OTALS	19	12	44	32 1	2	0 0	0.0	0.0	0	0	0	0	0	10	0	1	0	50	2	1	1	0	0	0	0

CARE	RINGTON	VALENTIN	E'S N	FL	. P	OST	SEAS	ON	DEF	ENS	IVE	ST/	ATI	STI	cs											
						1	TACKL	.ES			IN	TERC	EPT	ION	S							ST			MI	SC
YEAR	TEAM	GP	GS 1	ΓK	S	TFL	YDS	SK	YDS	QBH	NO	YDS	LG	TD	PD	FF	FR	D Y	YDS	ΤK	S	Α	FF	FR	S	Α
2023	Packers	2	2 1	12	9 3	0	0	0.0	0.0	0	0	0	0	0	0	0	0	0	0	0	0	0	0	0	0	0
NFL T	OTALS	2	2 1	12	9 3	0	0	0.0	0.0	0	0	0	0	0	0	0	0	0	0	0	0	0	0	0	0	0

Fumble Recoveries

Special Teams Tackles

SINGLE-GAME HIGHS: DEFENSIVE

Total Tackles 8 at Denver Broncos, Oct 22, 2023 5 vs. Tampa Bay Buccaneers, Dec 17, 2023 Solo Tackles 7 at Denver Broncos, Oct 22, 2023

4 vs. Tampa Bay Buccaneers, Dec 17, 2023 .2 more at 4.

3 vs. Los Angeles Chargers, Nov 19, 2023 Passes Defensed

3 vs. Los Angeles Rams, Nov 05, 2023

2024 GXG REGULAR SEASON (PACKERS)

DATE OPPONENT	P/S	TK S A SK YDS INT PD FF FR
09/06 at Eagles	Р	0 0 0 0.0 0.0 0 0 0
09/15 Colts	P	2 0 2 0.0 0.0 0 1 0 0
09/22 at Titans		INACTIVE/INJURY
2024 TOTALS	2-0	2 0 2 0.0 0.0 0 1 0 0

1 at New York Giants, Dec 11, 2023

2 vs. Minnesota Vikings, Oct 29, 2023

AT A GLANCE

"Saw action in all 17 games as a rookie, registering 32 tackles (24 solo), eight tackles for a loss (tied for No. 2 on the team), a pass defensed, four sacks and 10 quarterback hits (No. 5 on the team).

Became the first Packers rookie to post four-plus sacks and eight-plus tackles for a loss since LB Clay Matthews in 2009.

"Appeared in both postseason contests, recording five tackles (four solo), a sack, a tackle for a loss and a QB hit.

** Earned second-team All-Big Ten honors from the conference's coaches and media as a redshirt software in 2022, playing both and and tackle and recording 38 tackles (17 cals), a farm-high 11 tackles for a loss and 616 cacke (tied for team land)

both end and tackle and recording 38 tackles (17 solo), a team-high 11 tackles for a loss and 6½ sacks (tied for team lead).

Earned first-team all-state honors from the *Champaign News Gazette* as a senior in 2019 at Barrington (III.) High School after posting 67 tackles, eight tackles for a loss, 17 QB pressures, five sacks, a forced fumble and a blocked punt.

2024 SEASON: Has played in all three contests, recording four tackles (all solo), a sack, two tackles for a loss (tied for No. 2 on the team) and three NextGenStat QB pressure (TruMedia)...All Philadelphia (Sept. 6): Recorded two tackles (both solo) on 19 defensive snaps...Vs. Indianapolis (Sept. 15): Posted a tackle (solo), a tackle for a loss and a NGS QB pressure. With just over six minutes to play in the third quarter, worked down the line to drop RB Jonathan Taylor for a 3-yard loss on second-and-5. The Colts did not convert the ensuing third down and settled for a field goal...At Tennessee (Sept. 22): Played 22 defensive snaps and recorded a tackle (solo), a tackle for a loss, a QB hit, a sack and recovered a fumble on a sack by DL Kingsley Enagbare to give the Packers the ball at their own 47-yard line late in the third quarter. Sacked QB Will Levis for a loss of 4 yards on a third-and-3 to force a punt in the second quarter.

REGULAR-SEASON COMPARISON: DEFENSIVE - MINNESOTA VIKINGS

				1	ACKLES								I	/IISC	
DATE	OPP	W/L	GP/GS	TOT	SOLO	ASST	SACK	YDS.	INT	TFL	PD	QBH	TD	FF	FR
10/29/23	GB vs. MIN	Ĺ	Р	0	0	0	0.0	0.0	0	0	1	0	0	0	0
12/31/23	GB @ MIN	W	Р	2	1	1	0.0	0.0	0	0	0	0	0	0	0
TOTALS		1/1	2/0	2	1	1	0.0	0.0	0	0	1	0	0	0	0

LUKA	IS VAN N	IESS' NFL	REGU	IL/	\R-	SE	EAS	ON E	EFI	ENSI	VE S	TA	TIST	'IC	5												
							T	ACKL	ES			IN	TERC	EPT	101	IS							ST			MI	SC
YEAR	TEAM	GP	GS	TK	S	Α	TFL	YDS	SK	YDS	QBH	NO	YDS	LG	TD	PD	FF	FR	TD	YDS	TK	S	Α	FF	FR	S	Α
2023	Packers	17	0	32	24	8	8	40	4.0	31.0	10	0	0	0	0	1	0	0	0	0	0	0	0	0	0	0	0
2024	Packers	3	0	4	4	0	2	7	1.0	4.0	1	0	0	0	0	0	0	1	0	0	1	0	1	0	0	0	0
NFL TO	OTALS	20	0	36	28	8	10	47	5.0	35.0	11	0	0	0	0	1	0	1	0	0	1	0	1	0	0	0	0

LUKA	AS VAN NI	ESS' NFL P	OST	SE	AS	80	N D	EFE	NSI	VE S	TAT	IST	ICS														
							T	ACKL	ES			IN	TERC	EPT	TION	S							ST			MI	SC
YEAR	TEAM	GP	GS	ΤK	S	Α	TFL	YDS	SK	YDS	QBH	NO	YDS	LG	TD	PD	FF	FR	TD	YDS	TK	S	Α	FF	FR	S	Α
2023	Packers	2	0	5	4	1	1	5	1.0	5.0	- 1	0	0	0	0	0	0	0	0	0	0	0	0	0	0	0	0
NFL TO	OTALS	2	0	5	4	1	- 1	5	1.0	5.0	1	0	0	0	0	0	0	0	0	0	0	0	0	0	0	0	0

Fumble Recoveries

Tackles For Loss

SINGLE-GAME HIGHS: DEFENSIVE

Solo Tackles

Sacks

Total Tackles 4 vs. Tampa Bay Buccaneers, Dec 17, 2023

3 at Detroit Lions, Nov 23, 2023

...1 more at 3.

3 vs. Tampa Bay Buccaneers, Dec 17, 2023

3 at Detroit Lions, Nov 23, 2023 1.0 vs. Chicago Bears, Jan 07, 2024

1.0 vs. Tampa Bay Buccaneers, Dec 17, 2023

...2 more at 1.0.

Passes Defensed 1 vs. Minnesota Vikings, Oct 29, 2023

2024 GXG REGULAR SEASON (PACKERS)

DATE OPPONENT	P/S	TK S A SK YDS INT PD FF FR
09/06 at Eagles	Р	2 2 0 0.0 0.0 0 0 0 0
09/15 Colts	Р	1 1 0 0.0 0.0 0 0 0 0
09/22 at Titans	P	1 1 0 1.0 4.0 0 0 0 1
2024 TOTALS	3-0	4 4 0 1.0 4.0 0 0 0 1

1 at Tennessee Titans, Sep 22, 2024

1 vs. Tampa Bay Buccaneers, Dec 17, 2023

1 vs. Chicago Bears, Jan 07, 2024

...6 more at 1.

Special Teams Tackles 1 at Tennessee Titans, Sep 22, 2024

Is one of three Packers since the merger (1970) with 100-plus tackles in both of his first two NFL seasons (Nick Barnett, 2003-04; A.J. Hawk, 2006-07), per Stathead

Has led Green Bay in tackles for two straight seasons, tying for the third-longest streak for the Packers since 1975 (Nick Barnett, 2003-05; Blake Martinez, 2017-19).

Ranked No. 2 among NFL rookies with a team-best 119 total tackles in 2022, the fifth most by a Green Bay rookie since 1975 (Johnnie Gray, 123 in 1975 / Nick Barnett, 134 in 2003 / A.J. Hawk, 155 in 2006 / Rich Wingo, 166 in 1979).
 Earned All-Rookie team honors from the Pro Football Writers of America, the first Green Bay inside LB to be selected to the

Earnistic Hawk in 2006.

Started at LB in all 15 games as a senior in 2021, tying for No. 3 on the team with a career-high 67 tackles (39 solo) while adding 5½ tackles for a loss, 1½ sacks and 25 QB pressures. Was part of a Georgia defense that ranked No. 1 in the country in 2021 in points allowed (10.2 ppg), the top mark posted since Alabama (8.2 ppg) in 2011, and helped the Bulldogs win their first national championship since 1980.

2024 SEASON: Has started all three contests, leading the team with 23 tackles (16 solo), a half-sack, a QB hit, a tackle for a loss and a NextGenStat QB pressure...At Philadelphia (Sept. 6): Played all 76 defensive snaps and tied for the team lead in tackles (11) and solo tackles (seven). Five tackles were for gains of 3 yards or less, including bringing down RB Saquan Barkley for a loss of 2 yards with just under eight minutes to play in the fourth quarter. It marked the eighth 10-plus tackle game of his career during the regular season...Vs. Indianapolis (Sept. 15): Was one of three defenders to play all 56 snaps, leading the team with six tackles (all solo) ...At Tennessee (Sept. 22): One of two Packers to play all 54 defensive snaps, finishing No. 2 on the team with six tackles (three solo) and a QB hit, and registered a half-sack when he teamed with LB Isaiah McDuffie to chase down QB Will Levis on a fourth-and-2, giving Green Bay the ball at the Tennessee 36-yard line early in the third quarter. The ensuing drive resulted in a touchdown to put the Packers up. 27-7.

REGULAR-SEASON COMPARISON: DEFENSIVE - MINNESOTA VIKINGS

		TACKLES														
DATE	OPP	W/L	GP/GS	TOT	SOLO	ASST	SACK	YDS.	INT	TFL	PD	QBH	TD	FF	FR	
9/11/22	GB @ MIN	Ĺ	S	8	7	1	0.0	0.0	0	0	0	0	0	0	0	
1/1/23	GB vs. MIN	W	S	8	4	4	0.0	0.0	0	0	1	0	0	0	0	
10/29/23	GB vs. MIN	L	S	10	7	3	0.0	0.0	0	0	1	0	0	0	0	
12/31/23	GB @ MIN	W	S	6	2	4	1.0	10.0	0	1	0	2	0	0	0	
TOTALS		2/2	4/4	32	20	12	1.0	10.0	0	1	2	2	0	0	0	

QUAY WALKER'S NFL REGULAR-SEASON DEFENSIVE STATISTICS

					INTERCEPTIONS										ST										
YEAR	TEAM	GP	GS TK	S	Α	TFL	YDS	SK	YDS	QBH	NO	YDS	LG	TD	PD	FF	FR	TD	YDS	TK	S	A F	FF	R S	A
2022	Packers	17	16 119	73	46	5	8	1.5	13.5	4	0	0	0	0	7	3	1	0	63	2	2	0	0	0 0	0 (
2023	Packers	14	14 118	59	59	7	20	2.5	16.5	5	1	37	37t	1	3	0	0	0	0	0	0	0	0	0 0	0 (
2024	Packers	3	3 23	16	7	1	2	0.5	0.0	1	0	0	0	0	0	0	0	0	0	0	0	0	0	0 0	0 (
NFL T	OTALS	34	33 260	148	112	13	30	4.5	30.0	10	1	37	37t	1	10	3	1	0	63	2	2	0	0	0 0	0

OHAY WALKER'S N	FI POSTSFASON DE	FENSIVE STATISTICS

			TACKLES INTERCEPTIONS												ST			MI	SC								
YEAR	TEAM	GP	GS	TK	S	Α	TFL	YDS	SK	YDS	QBH	NO	YDS	LG	TD	PD	FF	FR	TD	YDS	ΤK	S	Α	FF	FR	S	Α
2023	Packers	2	2	20	9	11	1	0	0.0	0.0	0	0	0	0	0	0	0	0	0		0						
NFL TO	TALS	2	2	20	9 1	11	1	0	0.0	0.0	0	0	0	0	0	0	0	0	0	0	0	0	0	0	0	0	0

SINGLE-GAME HIGHS: DEFENSIVE

Total Tackles 19 vs. Detroit Lions, Sep 28, 2023 17 at Atlanta Falcons, Sep 17, 2023 Solo Tackles 10 vs. Detroit Lions, Sep 28, 2023 8 at Atlanta Falcons, Sep 17, 2023 Sacks

1.0 vs. Chicago Bears, Jan 07, 2024 1.0 at Minnesota Vikings, Dec 31, 2023

..1 more at 1.0. 2 vs. Los Angeles Rams, Dec 19, 2022 Passes Defensed 1 at Atlanta Falcons, Sep 17, 2023

...6 more at 1. Forced Fumbles 1 vs. Los Angeles Rams, Dec 19, 2022

1 at Buffalo Bills, Oct 30, 2022

...1 more at 1.

Fumble Recoveries Tackles For Loss

1 at Philadelphia Eagles, Nov 27, 2022 2 at Denver Broncos, Oct 22, 2023 1 at Philadelphia Eagles, Sep 06, 2024 .10 more at 1.

Interceptions 1 at Chicago Bears, Sep 10, 2023 Interception Return Yards Special Teams Tackles

37 at Chicago Bears, Sep 10, 2023 1 vs. Tennessee Titans, Nov 17, 2022 1 vs. New England Patriots, Oct 02, 2022

DATE OPPONENT	P/S	TK	S	Α	SK	YDS	INT	PD	FF	FR	
09/06 at Eagles	S	11	7	4	0.0	0.0	0	0	0	0	
09/15 Colts	S	6	6	0	0.0	0.0	0	0	0	0	
09/22 at Titans	S	6	3	3	0.5	0.0	0	0	0	0	
2024 TOTALS	3-3	23	16	7	0.5	0.0	0	0	0	0	

Ht: 6-6 | Wt: 324 | Born: February 13, 2000 | NFL Games Played/Started: 21/18 | Acquired: D7c-22

- Appeared in all 17 games with 15 starts at LT in 2023 and was part of a line that helped the Packers rank No. 3 in the NFL in sacks allowed (30) and No. 4 in sacks allowed per passing play (4.9 pct.).
 His 15 starts last season were the most by a Green Bay offensive lineman selected in the seventh round within his first two

- His 15 starts last season were the most by a Green Bay offensive lineman selected in the seventh round within his first two NFL seasons since T Mark Tauscher started all 16 games in his second season (2001).

 Selected by the Packers with the third of four picks in the seventh round (No. 249 overall) of the 2022 NFL Draft, becoming the first offensive lineman drafted by Green Bay out of Penn State since G Marco Rivera in 1996.

 Appeared in 36 games over four seasons at Penn State (2018-21), starting the final 32 contests at LT.

 Earned third-team All-Big Ten honors as a senior in 2021, helping the Nittany Lions feature a 3,000-yard passer (QB Sean Clifford, 3,107) and a 1,000-yard receiver (WR Jahan Dotson, 1,182) for only the second time in school history.

2024 SEASON: Has started all three games at LT and has helped the offense rank No. 1 in the NFL in rushing (204.0 ypg) and explosive runs (17), No. 2 in yards per carry (5.51) and tied for No. 8 in sacks allowed (five)... At Philadelphia (Sept. 6): Started at LT and played all 67 snaps. Helped protect 0B Jordan Love as he was sacked just once on the evening and cleared holes for Green Bay to register 163 rushing yards on just 21 carries (7.8 avg.)... Vs. Indianapolis (Sept. 15): Started at LT and played all 70 snaps. Was part of a line that did not allow a sack of 0B Malik Willis and cleared the way for the Packers' 261 rushing yards on 55 carries (4.9 avg.), the highest rushing-yardage total in a game by Green Bay since Sept. 28, 203. vs. Denver (262 yards)...Al Tennessee (Sept. 22): Started at LT and played all 63 snaps, helping to clear the way for the Packers' 188 rushing yards on 37 attempts (5.1 avg.), bringing their total over their past two games to 449 rushing yards, the most over a two-game span by Green Bay in a single season since Nov. 2-10, 2003 (502 yards).

RASH	IEED WAL	KER'S NFI	L REG	GULAR-SEASON STATISTICS
DATE	TEAM	GP	GS	
2022	Packers	1	0	
2023	Packers	17	15	
2024	Packers	3	3	
NFL TO	OTALS	21	18	

RASH	IEED WALF	(ER'S NF	L POST	SEASON STATISTICS
DATE	TEAM	GP	GS	
2023	Packers	2	2	
NFL TO	OTALS	2	2	

Ht: 6-4 | Wt: 208 | Born: May 12, 1999 | NFL Games Played/Started: 26/23 | Acquired: D2-22

AT A GLANC

- Posted a team-high 12 TD receptions in 2022-23, the fifth most by a Packer in his first two NFL seasons behind only Billy Howton (17), Greg Jennings (15), Don Hutson (14) and Sterling Sharpe (13).

 Led the team with seven TD catches in 2022, the fourth most in team history by a rookie behind only Howton (13 in 1952),
- Max McGee (nine in 1954) and Jayden Reed (eight in 2023).
- In 2022, became only the third player in franchise history to that point to post seven-plus receiving TDs and multiple rushing TDs in a season, joining Johnny "Blood" McNally (1931) and Don Hutson (1941).
 Posted eight TDs from scrimmage in Weeks 10-13 in 2022, tied for the most over a four-game span by a rookie WR in league little with the Modern State of th

- Posted eight TDs from scrimmage in weeks 10-13 in 2022, tied for the most over a four-game span by a rooke with neagonistory (Vikings WR Randy Moss, 1998).
 Finished his career at North Dakota State ranked No. 2 in school history (min. 50 rec.) in yards per reception (20.4 avg.) and yards per kickoff return (26.4 avg.), No. 8 in receiving yards (2,140) and No. 10 in receptions (105).
 Earned second-team All-America honors at wide receiver from *The Associated Press* as a senior in 2021 after leading the Bison with a career-high 43 catches for a career-best 801 yards (18.6 avg.) and seven TDs. Earned first-team *AP* All-America recognition at kickoff returner as a junior in 2020 after averaging 33.8 yards on 10 kickoff returns.

2024 SEASON: Has started all three games and has posted five catches for 80 yards (16.0 avg.) and a TD...At Philadelphia (Sept. 6): Started and played 42 of 67 snaps, posting three catches for 13 yards (4.3 avg.), highlighted by a 2-yard TD catch early in the second half...Vs. Indianapolis (Sept. 15): Started and appeared on 41 plays on offense...At Tennessee (Sept. 22): Started and played 34 of 63 snaps, leading the team with 67 yards receiving on two catches (33.5 avg.), posting a 37-yard grab down to the Tennessee 13 late in the first half on third-and-18 and a 30-yard leaping grab to the Tennessee 6 on third-and-6 on Green Bay's opening drive that helped set up a 0B Malik Willis TD run two plays later. Became the first Packer to register two third-down catches of 30-plus yards such plays 140 the post of the property of the propert each since WR Davante Adams did so at San Francisco on Nov. 5. 2020.

REGULAR-SEASON COMPARISON: RECEIVING/RUSHING - MINNESOTA VIKINGS

							RUSHING								
DATE	OPP	W/L	GP/GS	NO.	YDS.	AVG.	LG	TD	TGTS	YAC	NO.	YDS.	AVG.	LG	TD
9/11/22	GB @ MIN	Ĺ	S	2	34	17.0	25	0	4	20	1	7	7.0	7	0
1/1/23	GB vs. MIN	W	S	1	11	11.0	11	0	5	6	0	0	0	0	0
10/29/23	GB vs. MIN	L	S	3	33	11.0	17	0	8	9	0	0	0	0	0
TOTALS		1/2	3/3	6	78	13.0	25	0	17	35	1	7	7.0	7	0

CHRI	STIAN WA	TSON'S NFL R	EGUL	AR-SEA	SON RUS	HING/R	ECEIV	ING:	STATIST	TICS				
	RECEIVING RUSHING													
DATE	TEAM	GP	GS	NO.	YDS.	AVG.	LG	TD	NO.	YDS.	AVG.	LG	TD	
2022	Packers	14	11	41	611	14.9	63t	7	7	80	11.4	46t	2	
2023	Packers	9	9	28	422	15.1	77	5	4	11	2.8	13	0	
2024	Packers	3	3	5	80	16.0	37	1	0	0	0.0	0	0	
NFL TO	DTALS	26	23	74	1,113	15.0	77	13	11	91	8.3	46t	2	

CHRIS	CHRISTIAN WATSON'S NFL POSTSEASON RUSHING/RECEIVING STATISTICS												
RECEIVING RUSHING													
DATE	TEAM	GP	GS	NO.	YDS.	AVG.	LG	TD	NO.	YDS.	AVG.	LG	TD
2023	Packers	2	0	2	20	10.0	11	0	0	0	0.0	0	0
NFL TO	TALS	2	0	2	20	10.0	- 11	0	0	0	0.0	0	0

CHRI	STIAN WATS	CHRISTIAN WATSON'S NFL REGULAR-SEASON RETURN STATISTICS											
			KICKOFF	RETURNS									
DATE	TEAM	RET.	YDS.	AVG.	LG	TD							
2022	Packers	2	35	17.5	18	0							
2023	Packers	0	0	0.0	0	0							
2024	Packers	0	0	0.0	0	0							
NFL TO	DTALS	2	35	17.5	18	0							

SINGLE-GAME HIGHS: RUSHING/RECEIVING

2 vs. Kansas City Chiefs, Dec 03, 2023

2 vs. Detroit Lions, Jan 08, 2023 46 at Chicago Bears, Dec 04, 2022

Rushing Yards 15 vs. Kansas City Chiefs, Dec 03, 2023

...1 more at 15.

46t at Chicago Bears, Dec 04, 2022 15t vs. New England Patriots, Oct 02, 2022 Longest Runs

1 at Chicago Bears, Dec 04, 2022 Rushing TDs

1 vs. New England Patriots, Oct 02, 2022

Receptions 7 vs. Kansas City Chiefs, Dec 03, 2023

6 at Miami Dolphins, Dec 25, 2022

Receiving Yards 110 at Philadelphia Eagles, Nov 27, 2022 107 vs. Dallas Cowboys, Nov 13, 2022

30.3 at Las Vegas Raiders, Oct 09, 2023 Receiving Average 27.5 at Philadelphia Eagles, Nov 27, 2022 **Longest Receptions** 77 at Las Vegas Raiders, Oct 09, 2023

63t at Philadelphia Eagles, Nov 27, 2022 3 vs. Dallas Cowboys, Nov 13, 2022 Receiving TDs 2 vs. Kansas City Chiefs, Dec 03, 2023

...1 more at 2.

Scrimmage Yards 116 vs. Detroit Lions, Jan 08, 2023 110 at Philadelphia Eagles, Nov 27, 2022

		,		REC	EIVING			RUSHING					
DATE	OPPONENT	P/S	NO.	YDS.	AVG.	LG	TD	NO.	YDS.	AVG.	LG	TD	
09/06	at Eagles	S	3	13	4.3	6	1	0	0	0.0	0	0	
09/15	Colts	S	0	0	0.0	0	0	0	0	0.0	0	0	
09/22	at Titans	S	2	67	33.5	37	0	0	0	0.0	0	0	
2024 TOT	D24 TOTALS 3-3		5	80	16.0	37	1	0	0	0.0	0	0	

Averaged 46.2 yards per punt in 2023 in his first season with the Packers, the second-best single-season mark in team history

behind only Corey Bojorquez (46.5 avg. in 2021).
Posted 22 punts of 50-plus yards last season, tied for the third most in a season by a Green Bay punter since 2000 behind only

Jon Ryan (24 in 2006) and Justin Vogel (23 in 2017).

Became the first Irish-born player to play in the NFL since 1985 (Cardinals K Neil O'Donoghue).

Played for the D.C. Defenders in 2023, earning All-XFL honors after ranking No. 3 in the league in both punting average (45.6)

and punts inside the 20 (11).
Played in 47 games in five seasons (2017-21) at UC-Davis, finishing his career ranked No. 1 in school history in punting average (44.0) and punts inside the 20 (86).
Moved to California with his mother when he was 13 years old and earned All-Southern Section and All-DeAnza League honors in both of his final two years at Rancho Mirage (Calif.) High School.

2024 SEASON: Has played in all three games, punting 10 times for 457 yards (45.7-yard gross average, 39.3-yard net average)...Has posted four punts of 50-plus yards with a long of 63 yards...Has placed four punts inside the 20...Philadelphia (Sept. 6): Punted twice for a total of 74 yards (37.0-yard gross and net average), placing one punt inside the 20 and recording a long of 41 yards...Vs. Indianapolis (Sept. 15): Punted three times for 139 yards (46.3-yard gross and net average) with a long of 59 yards in the third quarter that pinned the Colts at their own 16. Placed a season-high five times for 244 yards, averaging 48.8 yards (36.0-yard net average). Recorded a season-long punt of 63 yards in the fourth quarter the second-longest punt of his career. fourth quarter, the second-longest punt of his career.

REGIII AR-SEASON COMPARISON: PUNTING - MINNESOTA VIKINGS

DATE	OPP	W/L	GP/GS	NO.	YDS.	AVG.	TB	120	LG
10/29/23	GB vs. MIN	L	Р	4	207	51.8	0	0	59
12/31/23	GB @ MIN	W	Р	2	99	49.5	0	0	54
TOTALS		1/1	2/0	6	306	51.0	0	0	59

DANI	EL WHELA	N'S NF	L REGU	LAR-SEA	SON PU	NTING S	STATIS'	TICS					
						OPP.		NET					
DATE	TEAM	GP	NO.	YDS.	AVG.	RET.	YDS.	YDS.	AVG.	TB	IN20	LG	BK
2023	Packers	17	57	2,634	46.2	23	270	2,264	39.7	5	18	68	0
2024	Packers	3	10	457	45.7	2	24	393	39.3	2	4	63	0
NFL TO	OTALS	20	67	3,091	46.1	25	294	2,657	39.7	7	22	68	0

DANI	EL WHELA	N'S NF	L POSTS	SEASON	PUNTIN	IG STAT	ISTICS						
						OPP.		NET					
DATE	TEAM	GP	NO.	YDS.	AVG.	RET.	YDS.	YDS.	AVG.	TB	IN20	LG	BK
2023	Packers	2	4	155	38.8	0	0	155	38.8	0	3	42	0
NFL T	OTALS	2	4	155	38.8	0	0	155	38.8	0	3	42	0

SINGLE-GAME HIGHS: PUNTER

Punte 5 at Tennessee Titans, Sep 22, 2024

5 vs. Detroit Lions, Sep 28, 2023

.1 more at 5.

Gross Punting Yards 259 vs. Detroit Lions, Sep 28, 2023 249 at Chicago Bears, Sep 10, 2023 Gross Punting Avg

51.8 vs. Minnesota Vikings, Oct 29, 2023 51.8 vs. Detroit Lions, Sep 28, 2023

Net Punting Yards

Longest Punts

Net Punting Avg

Inside the 20

46.4 vs. Detroit Lions, Sep 28, 2023 44.5 at Las Vegas Raiders, Oct 09, 2023 68 at Chicago Bears, Sep 10, 2023 63 at Tennessee Titans, Sep 22, 2024

4 at Detroit Lions, Nov 23, 2023 3 vs. Indianapolis Colts, Sep 15, 2024

PLAYERS

232 vs. Detroit Lions, Sep 28, 2023

193 at Chicago Bears, Sep 10, 2023

						OPP.		NET					
DATE	OPPONENT		NO.	YDS.	AVG.	RET.	YDS.	YDS.	AVG	TB	IN20	LG	BK
09/06	at Eagles	Р	2	74	37.0	0	0	74	37.0	0	1	41	0
09/15	Colts	Р	3	139	46.3	0	0	139	46.3	0	3	59	0
09/22	at Titans	Р	5	244	48.8	2	24	180	36.0	2	0	63	0
2024 T	OTALS	3	10	457	45.7	2	24	393	39.3	2	4	63	0

- » Ranked No. 3 on the team with 39 receptions for 581 yards (14.9 avg.) and four TDs in 2023, finishing No. 2 in the league in
- yards per catch among rookies.

 Posted a team-high 18 explosive receptions (16-plus yards), the most by a Packers rookie dating back to 2000 and tied for No.

- Posted a team-high 18 explosive receptions (16-plus yards), the most by a rackers rooke dating back to zovo and use no not a damong NFL rookies last season.
 Of his 39 receptions, 18 went for 16-plus yards, a 46.2 percentage that ranked No. 4 in the NFL among players with two-plus catches a game. Dating back to 2000, his 46.2 mark was the top percentage posted by a Packer with 30-plus receptions.
 Set the University of Virginia single-season school record for receiving yards with 1,203 yards on 57 catches (21.1 avg.) in 2021, surpassing WR Herman Moore's mark of 1,190 yards in 1990.
 His average of 21.1 yards per reception in 2021 led the Atlantic Coast Conference and ranked No. 5 in the country.
 Registered six 100-yard receiving games in 2021, tying WR Germane Crowell (1997) for the most in a season in school history. history.

2024 SEASON: Has appeared in all three games and has posted three receptions for 26 yards (8.7 avg.) and a TD...At Philadelphia (Sept. 6): Appeared on 31 plays on offense...Vs. Indianapolis (Sept. 15): Played 36 snaps and caught three passes for 26 yards (8.7 avg.), highlighted by a 14-yard TD grab from QB Malik Willis late in the first quarter, his fourth TD reception in his last four regular-season games...At Tennessee (Sept. 22): Appeared on 29 plays on offense.

DECILLAD SEASON COMPADISON, DECEIVING MINNESOTA VIKINGS

KEGGE	AIL-OLAGOIA	COMM	AILIOOIA	. IXEOLIVII40	- 141114141	OIA VIKINOS				
DATE	OPP	W/L	GP/GS	REC	YDS.	AVG.	TD	LG	TGTS	YAC
10/29/23	GB vs. MIN	L	Р	2	28	14.0	0	17	4	5
TOTALS		0/1	1/0	2	28	14.0	0	17	4	5

DONT	TAYVION W	ICKS' NFL REGU	LAR-	SEASON RECEIV	ING STATIST	ICS		
					REC	EIVING		
DATE	TEAM	GP (as	NO.	YDS.	AVG.	LG	TD
2023	Packers	15	6	39	581	14.9	35	4
2024	Packers	3	0	3	26	8.7	14t	1
NFL TO	OTALS	18	6	42	607	14.5	35	5

DON	TAYVION WIC	KS' NFL POSTS	EASON RECEIV	ING STATISTIC	s		
					RECEIVING		
DATE	TEAM	GP G	NO.	YDS.	AVG.	LG	TD
2023	Packers	2	2 2	25	12.5	20t	1
NFL T	OTALS	2	2 2	25	12.5	20t	1

SINGLE-GAME HIGHS: RUSHING/RECEIVING

Longest Runs 1 at Denver Broncos, Oct 22, 2023 Receptions 6 vs. Chicago Bears, Jan 07, 2024 6 vs. Tampa Bay Buccaneers, Dec 17, 2023 Receiving Yards 97 vs. Tampa Bay Buccaneers, Dec 17, 2023 91 vs. Los Angeles Chargers, Nov 19, 2023

30.3 vs. Los Angeles Chargers, Nov 19, 2023 Receiving Average

17.0 at Pittsburgh Steelers, Nov 12, 2023

Longest Receptions 35 vs. Los Angeles Chargers, Nov 19, 2023 32 at Pittsburgh Steelers, Nov 12, 2023

1 more at 32

2 vs. Chicago Bears, Jan 07, 2024 1 at Carolina Panthers, Dec 24, 2023 Receiving TDs ...1 more at 1.

2 vs. Chicago Bears, Jan 07, 2024

1 vs. Indianapolis Colts, Sep 15, 2024 .2 more at 1

Scrimmage Yards 97 vs. Tampa Bay Buccaneers, Dec 17, 2023 91 vs. Los Angeles Chargers, Nov 19, 2023

2024 GXG REGULAR SEASON (PACKERS)

				REC	EIVING				RU	SHING		
DATE	OPPONENT	P/S	NO.	YDS.	AVG.	LG	TD	NO.	YDS.	AVG.	LG	TD
09/06	at Eagles	Р	0	0	0.0	0	0	0	0	0.0	0	0
09/15	Colts	P	3	26	8.7	14t	1	0	0	0.0	0	0
09/22	at Titans	Р	0	0	0.0	0	0	0	0	0.0	0	0
2024 TOT	024 TOTALS 3-0		3	26	8.7	14t	1	0	0	0.0	0	0

Most TDs

Ht: 5-11 | Wt: 200 | Born: July 28, 2001 | NFL Games Played/Started: 3/0 | Acquired: D4-24

Played four seasons at Fresno State (2019-22) and one season at Oregon (2023).
 Overall, saw action in 52 games with 45 starts in five seasons (2019-23), recording 307 tackles (214 solo), 16 tackles for a loss, 5½ sacks, four QB hurries, four interceptions, 16 passes defensed, four forced fumbles and five fumble recoveries.

Was selected to an all-conference team in each of his final four seasons in college.

Earned second-team All-Pacific-12 honors from the coaches and third-team All-Pac-12 recognition from Phil Steele's College Football in 2023 after leading the Ducks with 82 tackles (49 solo) and recording a career-high 4½ sacks (No. 2 on the team

and No. 1 among Pac-12 defensive backs).

Selected by the Packers in the fourth round (No. 111 overall) of the 2024 NFL Draft, becoming the first University of Oregon defensive player to be drafted by Green Bay since DE Emery Barnes (18th round, No. 207 overall) in 1954.

Was named the CIF-Central Coast Section All-Around Player of the Year and the West Catholic Athletic League Player of the Year in 2018 at St. Francis High School (Mountain View, Calif.).

2024 SEASON: Has played in all three games, recording two tackles (both solo), an interception and a pass defensed...On special teams, has posted a tackle on kickoff coverage and recovered an onside kick... At Philadelphia (Sept. 6): Made his NFL debut, seeing action on 16 special teams snaps...Vs. Indianapolis (Sept. 15): Played 20 snaps on defense, recording two tackles (both solo), an interception and a pass defensed. Snagged his first career interception on a Hall Mary attempt by 0B Anthony Richardson to seal the victory for Green Bay. Became the first Packer to register an INT within his first two NFL games since S Jerron McMillian in 2012. Also contributed on special teams, playing 11 snaps and recovering an onside-kick attempt by the Colts late in the fourth quarter...At Tennessee (Sept. 22): Played 13 special teams snaps, posting a tackle on kickoff coverage. Also saw action on four defensive snaps.

EVAN WILLIAMS' NFL REGULAR-SEASON YFAR TFAM GP GS TK S A TFL YDS SK YDS QBH NO YDS LG TD PD FF FR TD YDS TK S A FF FR 2024 Packers 3 0 2 2 0 0 0.0 0.0 0 1 1 1 0 1 0 0 0 0 1 1 0 0 0 0 0 2 2 0 1 3 0 0.0 0.0 0 1 1 0 1 0 0 0 1 1 0 0 0 0 0 NEL TOTALS

SINGLE-GAME HIGHS: DEFENSIVE

Total Tackles 2 vs. Indianapolis Colts, Sep 15, 2024 Solo Tackles 2 vs. Indianapolis Colts, Sep 15, 2024 Passes Defensed 1 vs. Indianapolis Colts, Sep 15, 2024 Interceptions 1 vs. Indianapolis Colts, Sep 15, 2024

			-	٠-			-,			
DATE OPPONENT	P/S	TK	S	Α	SK	YDS	INT	PD	FF	FR
09/06 at Eagles	Р	0	0	0	0.0	0.0	0	0	0	0
09/15 Colts	P	2	2	0	0.0	0.0	- 1	1	0	0
09/22 at Titans	P	0	0	0	0.0	0.0	0	0	0	0
2024 TOTALS	3-0	2	2	0	0.0	0.0	1	1	0	0

Appeared in 11 regular-season games with three starts for the Tennessee Titans in 2022-23. Originally selected by the Titans in the third round (No. 86 overall) of the 2022 NFL Draft.

Appeared in 38 games with 23 starts in four total collegiate seasons, playing two seasons at Liberty University (2020-21) after

Appeared in 38 games with 23 starts in four total collegiate seasons, playing two seasons at Liberty University (2020-21) after starting his collegiate acreer at Auburn (2017-18). In his four collegiate seasons, completed 388 of 618 passes (62.8 pct.) for 5,191 yards and 48 TDs with 18 interceptions. He also rushed for 2,131 yards and 29 TDs on 366 career rushing attempts (5.8 avg.). His 74 total passing and rushing TDs in 2020-21 ranked No. 1 among all FBS players. In his final season at Liberty University in 2021, completed 207 of 339 passes (61.1 pct.) for 2,862 yards and 27 touchdowns to go along with 197 rushing attempts for 878 yards (4.5 avg.) and 13 TDs.

Named the 2021 Bobby Bowden Trophy winner, which is presented annually to "a college football player who epitomizes a student-athlete of faith and conducts himself as an exemplary model in the classroom, on the field, on the campus and in the

community

2024 SEASON: Has played in all three games with two starts, connecting on 25 of 34 passes (73.5 pct.) for 324 yards and two TDs with no INTs for a 122.6 rating...Ranks No. 2 on the team and No. 6 among NFL quarterbacks with 114 rushing yards and a TD on 12 carries (9.5 avg.)...Ranks No. 3 in the NFL with a 127.1 passer rating on third down (12 of 17 for 190 yards and a TD) and leads the NFL in yards per attempt (11.18) on third down....Is the first QB since the 1970 merger to post a 120-plus passer rating and 40-plus rushing yards in both of his first two starts with a team...Is only the fifth QB since the merger with a 120-plus passer rating in both of his first two starts with a team, joining Brad Johnson (1999 with Washington), Jeff George (1994 with Atlanta), Jim Plunkett (1980 with the Qbakland Raiders) and John Hadd (1973 with the Los Angeles Rams)...At Philadelphia (Sept. 6): Took over for an injured Jordan Love (knee) for the final two plays of the game in his Green Bay debut and had one passing attempt...Vs. Indianapolis (Sept. 15): Made his first start in a Green Bay uniform with Love (knee) sidelined, connecting on 19 of 14 passes (pct.) for 122 yards and a TD with no INTs for a 126.8 rating. Late in the first quarter, threw his first TD pass in the NFL when he found WR Dontayvion Wicks for a 14-yard score. Completed 7 of 8 passes (87.5 pct.) for 94 yards and a TD for a 155.2 rating, on third down, including a 39-yard completion to WR Romeo Doubs to the Indianapolis 16 early in the fourth quarter on third-and-5. Added 41 rushing yards on six carries (6.8 avg.), highlighted by runs of 19 and 12 yards... Alt Tennessee (Sept. 22): Started for the second straight week in place of an injured Love (knee), posting a career-high 202 passing yards and a TD on 13-of-19 passing (68.4 pct.) along with a career-best 73 rushing yards and a TD on six carries (12.2 avg.). Became just the fourth QB in NFL history to post 200-plus passing yards, a passing TD, no INTs and a 120-plus passer rating along with 70-plus rus

MALI	K WILLIS	NFL REGU	JLAF	R-SEA	SON F	PASSI	NG/F	RUSHI	NG	STA	ΓIS	TICS	•						
	PASSING														RUS	SHING			
DATE	TEAM	GP	GS	ATT.	CMP.	PCT.	YDS	AVG.	TD	INT.	LG	SK	LST	RATE	NO.	YDS.	AVG.	LG	TD
2022	Titans	8	3	61	31	50.8	276	4.5	0	3	48	10	49	42.8	27	123	4.6	17	1
2023	Titans	3	0	5	4	80.0	74	14.8	0	0	48	4	30	118.8	5	21	4.2	11	0
2024	Packers	3	2	34	25	73.5	324	9.5	2	0	39	4	16	122.7	12	114	9.5	29	1
TOTAL	.S	14	5	100	60	60.0	674	6.7	2	3	48	18	95	74.3	44	258	5.9	29	2

SINGLE CAME HIGHS, OHADTEDDACK

SINGLE-GAME HI	GHJ: QUARTERBACK		
Pass Attempts	23 vs. Houston Texans, Dec 24, 2022	Passer Rating	120.9 at Tennessee Titans, Sep 22, 2024
	19 at Tennessee Titans, Sep 22, 2024		49.0 at Kansas City Chiefs, Nov 06, 2022
Pass Completions	14 vs. Houston Texans, Dec 24, 2022	Rush Attempts	8 at Kansas City Chiefs, Nov 06, 2022
	13 at Tennessee Titans, Sep 22, 2024		7 vs. Houston Texans, Dec 24, 2022
Yards Passing	202 at Tennessee Titans, Sep 22, 2024	Rushing Yards	73 at Tennessee Titans, Sep 22, 2024
	122 vs. Indianapolis Colts, Sep 15, 2024		43 vs. Houston Texans, Dec 24, 2022
TD Passes	1 at Tennessee Titans, Sep 22, 2024	Rushing Average	6.1 vs. Houston Texans, Dec 24, 2022
	1 vs. Indianapolis Colts, Sep 15, 2024		5.0 at Kansas City Chiefs, Nov 06, 2022
Long Passes	48 vs. Baltimore Ravens, Oct 15, 2023	Longest Runs	29 at Tennessee Titans, Sep 22, 2024
	48 at Kansas City Chiefs, Nov 06, 2022		20 at Tennessee Titans, Sep 22, 2024
Completion Percentage	68.4 at Tennessee Titans, Sep 22, 2024	Rushing TDs	1 vs. Houston Texans, Dec 24, 2022
	60.9 vs. Houston Tevans, Dec 24, 2022		

2024 GYG REGIII AR SEASON (PACKERS)

							P/	ASSING	ì						RUSHI	NG	
DATE	OPPONENT	P/S	ATT	CMP	YDS	PCT	Y/A	Y/C	TD	INT	LG	SK/YD	RATE	ATT	YDS	LG	TD
09/06	at Eagles	Р	1	0	0	0.0	0.0	0.0	0	0	0	1/4	39.6	0	0	0	0
09/15	Colts	S	14	12	122	85.7	8.7	10.2	1	0	39	0/0	126.8	6	41	19	0
09/22	at Titans	S	19	13	202	68.4	10.6	15.5	1	0	37	3/12	120.9	6	73	29	1
2024 1	OTALS	3-2	34	25	324	73.5	9.5	13.0	2	0	39	4/16	122.7	12	114	29	1

Played in seven games for the Packers as a rookie last season, posting 85 rushing yards on 14 carries (6.1 avg.) while adding four receptions for 23 yards (5.8 avg.)

Rushed for a career-best 43 yards on four carries (10.8 avg.) vs. the L.A. Rams in Week 9, including a career-long 31-yard run late in the fourth quarter, the longest run by a rookie RB for the Packers since Aaron Jones' 46-yarder vs. New Orleans on Oct.

Led Fort Valley State with 1,371 rushing yards and 17 TDs on 209 carries (6.6 avg.) in 2022 on his way to being named the Southern Intercollegiate Athletic Conference Player of the Year and the conference's Offensive Player of the Year. Started all 17 games he appeared in at Fort Valley State (2021-22), rushing for 2,206 yards and 24 TDs on 356 carries (6.2 avg.) along with 35 receptions for 330 yards (9.4 avg.) and two TDs after beginning his career at Johnson C. Smith University n 2019

Was named the CIAA Freshman of the Year at Johnson C. Smith in 2019 after leading the team with 1,040 yards and 13 TDs on 159 carries (6.5 avg.).

2024 SEASON: Has appeared in all three games and has rushed for 105 yards on 21 carries (5.0 avg.) while adding four catches for 2024 SeASON: Tabs appeared in an three garnes and has fushed for 10 yards on 21 carries (3.0 avg.), while adoing four catches for 37 yards (9.3 avg.) and a 1D...At Philadelphia (Sept. 6): Rushed for 46 yards on just four carries (11.5 avg.), posting runs of 14 and 18 yards on Green Bay's second-quarter drive that was capped off with WR Jayden Reed's 33-yard TD run. Added two catches for 2 yards (1.0 avg.)... Vs. Indianapolis (Sept. 15): Played 13 snaps and posted 9 rushing yards on five carries (1.8 avg.). "At Tennessee (Sept. 22): Appeared on a career-high 26 offensive plays, rushing for a career-high 50 yards on 12 carries (4.5 avg.) while adding a career-best 35 receiving yards on two catches (17.5 avg.), highlighted by a 30-yard TD catch on a screen pass on the opening drive of the second half for his first career NFL touchdown.

EMAN	EMANUEL WILSON'S NFL REGULAR-SEASON RUSHING/RECEIVING STATISTICS														
				REC	EIVING										
DATE	TEAM	GP	GS	NO.	YDS.	AVG.	LG	TD	NO.	YDS.	AVG.	LG	TD		
2023	Packers	7	0	14	85	6.1	31	0	4	23	5.8	9	0		
2024	Packers	3	0	21	105	5.0	18	0	4	37	9.3	30t	- 1		
NFL TO	FL TOTALS 10 0				190	5.4	31	0	8	60	7.5	30t	1		

EMAN	EMANUEL WILSON'S NFL POSTSEASON RUSHING/RECEIVING STATISTICS													
				REC	EIVING									
DATE	TEAM	GP	GS	NO.	YDS.	NO.	YDS.	AVG.	LG	TD				
2023					36	3.0	8	0	1	11	11.0	11	0	
NFL TO	FL TOTALS 2 0			12	36	3.0	8	0	1	11	11.0	11	0	

SINGLE-GAME HIGHS: RUSHING/RECEIVING

Rush Attempts 12 at Tennessee Titans, Sep 22, 2024 5 vs. Indianapolis Colts, Sep 15, 2024 Rushing Yards 50 at Tennessee Titans, Sep 22, 2024 46 at Philadelphia Eagles, Sep 06, 2024 Rushing Average 4.2 at Tennessee Titans, Sep 22, 2024 Longest Runs 31 vs. Los Angeles Rams, Nov 05, 2023 18 at Philadelphia Eagles, Sep 06, 2024 2 at Tennessee Titans, Sep 22, 2024 Recentions

2 at Philadelphia Eagles, Sep 06, 2024 ...1 more at 2.

35 at Tennessee Titans, Sep 22, 2024 Receiving Yards 9 vs. Los Angeles Chargers, Nov 19, 2023

30t at Tennessee Titans, Sep 22, 2024 **Longest Receptions** 9 vs. Los Angeles Chargers, Nov 19, 2023 Receiving TDs 1 at Tennessee Titans, Sep 22, 2024 Most TDs 1 at Tennessee Titans, Sep 22, 2024 Scrimmage Yards 85 at Tennessee Titans, Sep 22, 2024

48 at Philadelphia Eagles, Sep 06, 2024

				RU	SHING				REC	EIVING		
DATE	OPPONENT	P/S	NO.	YDS.	AVG.	LG	TD	NO.	YDS.	AVG.	LG	TD
09/06	at Eagles	Р	4	46	11.5	18	0	2	2	1.0	2	0
09/15	Colts	P	5	9	1.8	4	0	0	0	0.0	0	0
09/22	at Titans	P	12	50	4.2	10	0	2	35	17.5	30t	1
2024 TOT	24 TOTALS 3-0		21	105	5.0	18	0	4	37	9.3	30t	1

- In his first seven seasons in the NFL, appeared in 108 regular-season games with 27 starts for the Minnesota Vikings (2017-20), Philadelphia Eagles (2021), Houston Texans (2021) and Packers (2022-23), recording 278 tackles (147 solo), nine sacks, four interceptions, nine passes defensed, two forced fumbles and three fumble recoveries.

- Has played in six postseason contests with two starts, recording 13 tackles (five solo), a QB hit and two special teams tackles. Ranks No. 4 in the NFL with 24 special teams tackles over the past two seasons (2022-23), per TruMedia. Posted 50 special teams tackles from 2017-23, tied for No. 7 in the NFL among linebackers over that span (TruMedia). Started a career-high 15 games for the Vikings in 2020 and posted career bests in tackles (121), sacks (three) and INTs (three), the only player in the NFL to register 100-plus tackles, three-plus sacks and three-plus INTs in 2020.

2024 SEASON: Has played in all three games with two starts, recording six tackles (five solo), two tackles for a loss, an interception, a pass defensed and a forced fumble...Is tied for No. 1 on the team in special teams tackles with two...At Philadelphia (Sept. 6): Made his first start as a Packer and played 15 snaps on defense, recording four tackles (three solo) and two tackles for a loss. Made his first start as a Packer and played 15 snaps on detense, recording four tackles (three solo) and two tackles for a loss. Brought down RB Saquon Barkley for a loss of 5 yards on the Eagles' first play from scrimmage. Tackled Barkley again for a loss of a yard on a run up the middle in the second quarter. Also played a team-high 24 special teams snaps...Vs. Indianapolis (Sept. 15): Played eight snaps on defense, recording a solo tackle, an interception, a pass defensed and a forced fumble. Forced RB Jonathan Taylor to fumble the ball out of bounds after a catch-and-run late in the third quarter. On the Colts' next drive early in the fourth quarter, intercepted QB Anthony Richardson's pass intended for WR Michael Pittman Jr. over the middle for his first INT as a Packer. Also played a team-high 17 special teams snaps...At Tennessee (Sept. 22): Started and played eight snaps on defense, posting a solo tackle. Also appeared on a team-high 21 special teams snaps and recorded a season-high two tackles, one on kickoff coverage and one on punt coverage

REGULAR-SEASON COMPARISON: DEFENSIVE - MINNESOTA VIKINGS

				- 1	TACKLES								- 1	NISC	
DATE	OPP	W/L	GP/GS	TOT	SOLO	ASST	SACK	YDS.	INT	TFL	PD	QBH	TD	FF	FR
1/1/23	GB vs. MIN	Ŵ	Р	1	0	1	0.0	0.0	0	0	0	0	0	0	0
10/29/23		L	Р	0	0	0	0.0	0.0	0	0	0	0	0	0	0
12/31/23	GB @ MIN	W	Р	4	1	3	0.0	0.0	0	0	0	0	0	0	0
TOTALS		2/1	3/0	5	1	4	0.0	0.0	0	0	0	0	0	0	0

ERIC	WILSON'S	NFL REGU	JLA	R-S	EAS	ON	DE	FEN	SIV	E ST	TATI	STI	CS														
							TAC	KLES				IN.	TERC	EPT	ION	IS							ST			MI	SC
YEAR	TEAM	GP	GS	TK	S	Α	TFL	YDS	SK	YDS	QBH	NO	YDS	LG	TD	PD	FF	FR	TD	YDS	TK	S	Α	FF	FR	S	Α
2017	Vikings	16	0	0	0	0	0	0	0.0	0.0	0	0	0	0	0	0	0	0	0	0	8	5	3	1	0	0	0
2018	Vikings	16	4	32	23	9	4	18	2.0	13.0	5	0	0	0	0	0	0	0	0	0	10	8	2	0	0	0	0
2019	Vikings	16	6	57	32	25	6	28	3.0	24.0	5	0	0	0	0	0	0	0	0	0	5	4	1	0	1	0	0
2020	Vikings	16	15	121	62	59	8	36	3.0	14.5	9	3	23	16	0	8	1	2	0	7	1	0	1	0	0	0	0
2021	Eagles	7	2	43	18	25	1	3	0.0	0.0	1	1	7	7	0	1	0	0	0	0	0	0	0	0	0	0	0
2021	Texans	7	0	1	1	0	0	0	0.0	0.0	0	0	0	0	0	0	0	0	0	0	2	1	1	0	0	0	0
2021	TOTAL	14	2	44	19	25	1	3	0.0	0.0	1	1	7	7	0	1	0	0	0	0	2	1	1	0	0	0	0
2022	Packers	13	0	4	2	2	1	2	1.0	2.0	0	0	0	0	0	0	0	0	0	0	13	7	6	0	0	0	0
2023	Packers	17	0	20	9	11	0	0	0.0	0.0	1	0	0	0	0	0	0	0	0	0	11	7	4	0	0	0	0
2024	Packers	3	2	6	5	1	2	6	0.0	0.0	0	1	0	0	0	1	1	0	0	0	2	1	1	0	0	0	0
NFL TO	OTALS	111	29	284	152	132	22	93	9.0	53.5	21	5	30	16	0	10	2	2	0	7	52	33	19	1	1	0	0

ERIC	WILSON'	S NFL POST	rse.	45	ON	D	EFE	NSI	VE :	STAT	TIST	ICS															
							T	ACKL	ES			IN	TERC	EPT	101	IS							\$1			MI	SC
YEAR	TEAM	GP	GS	TK	S	Α	TFL	YDS	SK	YDS	QBH	NO	YDS	LG	TD	PD	FF	FR	TD	YDS	TK	S	Α	FF	FR	S	Α
2017	Vikings	2	0	0	0	0	0	0	0.0	0.0	0	0	0	0	0	0	0	0	0	0	1	0	1	0	0	0	0
2019	Vikings	2	2	13	9	4	0	0	0.0	0.0	1	0	0	0	0	0	0	0	0	0	0	0	0	0	0	0	0
2023	Packers	2	0	5	4	1	0	0	0.0	0.0	0	0	0	0	0	0	0	0	0	0	1	1	0	0	1	0	0
NFL TO	OTALS	6	2	18	13	5	0	0	0.0	0.0	1	0	0	0	0	0	0	0	0	0	2	1	1	0	1	0	0

SINGLE-GAME HIGHS: DEFENSIVE

13 vs. Detroit Lions, Nov 08, 2020

12 vs. Chicago Bears, Dec 29, 2019

Solo Tackles 8 vs. Detroit Lions, Nov 08, 2020 7 vs. Chicago Bears, Dec 29, 2019

...1 more at 7. 2.0 vs. Oakland Raiders, Sep 22, 2019 1.0 at Buffalo Bills, Oct 30, 2022 Sacks

...5 more at 1.0.

Passes Defensed 2 at New Orleans Saints, Dec 25, 2020 1 vs. Indianapolis Colts, Sep 15, 2024

.7 more at 1.

Forced Fumbles 1 vs. Green Bay Packers, Sep 13, 2020 1 at Green Bay Packers, Nov 01, 2020 **Fumble Recoveries**

1 vs. Atlanta Falcons, Oct 18, 2020 Tackles For Loss

3 at Detroit Lions, Dec 23, 2018 2 at Philadelphia Eagles, Sep 06, 2024

...4 more at 2.

DATE OPP	ONENT	P/S	TK	S	A	SK	YDS	INT	PD	FF	FR
09/06 at Ea	agles	S	4	3	1	0.0	0.0	0	0	0	0
09/15 Colt	S						0.0				
09/22 at Ti	tans	S	1	1	0	0.0	0.0	0	0	0	0
2024 TOTA	\LS	3-2	6	5	1	0.0	0.0	1	1	1	0

Interceptions 1 vs. Indianapolis Colts, Sep 15, 2024 1 vs. Kansas City Chiefs, Oct 03, 2021

...3 more at 1.

16 vs. Detroit Lions, Nov 08, 2020

7 vs. Kansas City Chiefs, Oct 03, 2021

Interception Return Yards

Special Teams Tackles

...1 more at 7. 3 at Detroit Lions, Nov 06, 2022

2 at Tennessee Titans, Sep 22, 2024

...9 more at 2.

Special Teams Forced Fumbles 1 vs. Cincinnati Bengals, Dec 17, 2017 Special Teams Fumble Recoveries 1 vs. Denver Broncos, Nov 17, 2019 Longest Opp Fumble Return

4 at Green Bay Packers, Nov 01, 2020 3 vs. Atlanta Falcons, Oct 18, 2020

DATE OPPONENT	P/S	TK	S	Α	SK	YDS	INT	PD	FF	FR
09/06 at Eagles	S	4	3	1	0.0	0.0	0	0	0	0
09/15 Colts	Р	1	1	0	0.0	0.0	- 1	1	1	0
09/22 at Titans										
2024 TOTALS	3-2	6	5	1	0.0	0.0	1	1	1	0

AT A GLANCE

- Played in all 17 regular-season games as a rookie and registered 17 tackles (10 solo), a half-sack, a tackle for a loss and two OB hits.
- » Appeared in both 2023 postseason contests, recording three tackles (one solo) and a QB hit on defense and adding a blocked field goal on special teams.
- Appeared in 40 games with 36 starts in four seasons with Auburn, finishing his career with 152 tackles (91 solo), 30 tackles for a less 15 sacks 23 OR hydries six passes defensed three forced fumbles and three fumble recoveries.
- for a loss, 15 sacks, 23 QB hurries, six passes defensed, three forced fumbles and three fumble recoveries.

 Earned first-team all-state honors at Archer High School (Lawrenceville, Ga.), where he helped the Tigers advance to the Class 7A state semifinals.

2024 SEASON: Has played in one game on special teams...Was inactive (healthy scratch) for two games...At Philadelphia (Sept. 6): Played two snaps on special teams...Vs. Indianapolis (Sept. 15): Inactive (healthy scratch)...At Tennessee (Sept. 22): Inactive (healthy scratch).

REGULAR-SEASON COMPARISON: DEFENSIVE - MINNESOTA VIKINGS

				- 1	TACKLES									MISC	
DATE	OPP	W/L	GP/GS	TOT	SOLO	ASST	SACK	YDS.	INT	TFL	PD	QBH	TD	FF	FR
10/29/23	3 GB vs. MIN	Ĺ	Р	1	0	1	0.0	0.0	0	0	0	0	0	0	0
12/31/23	3 GB @ MIN	W	Р	1	0	1	0.5	5.0	0	0	0	1	0	0	0
TOTALS		1/1	2/0	2	0	2	0.5	5.0	0	0	0	1	0	0	0

COLE	Y WOOD	EN'S NFL F	REGUL	AR	-SI	EAS	ON E	EFI	ENSI	VE S	TA	TIST	'IC	5												
						T.	ACKL	ES			IN	TERC	EPT	TION	S							ST			MI	SC
YEAR	TEAM	GP	GS TI	(5	A	TFL	YDS	SK	YDS	QBH	NO	YDS	LG	TD	PD	FF	FR	TD	YDS	TK	S	Α	FF	FR	S	Α
2023	Packers	17	0 1	7 10	7	1	2	0.5	5.0	2	0	0	0	0	0	0	0	0	0	0	0	0	0	0	0	0
2024	Packers	1	0) (0 (0	0	0	0.0	0.0	0	0	0	0	0	0	0	0	0	0	0	0	0	0	0	0	0
NFL TO	OTALS	18	0 1	7 10	7	1	2	0.5	5.0	2	0	0	0	0	0	0	0	0	0	0	0	0	0	0	0	0

COLE	Y WOOD	EN'S NF	L POS	TSE	Α	SC	ON C	EFE	NSI	VE S	TAT	IST	ICS														
							1	ACKL	FS			IN	TFR	:FPT	TION	IS							ST			MIS	sc.
YEAR	TEAM	GF	GS	TK	S	Α	TFL		SK	YDS	QBH	NO	YDS	LG	TD	PD	FF	FR	TD	YDS	TK	S	A	FF	FR	S	A
2023	Packers	2	. 0	3	1	2	0	0	0.0	0.0	1	0	0	0	0	0	0	0	0	0	0	0	0	0	0	0	0
NFL TO	OTALS	2	. 0	3	1	2	0	0	0.0	0.0	1	0	0	0	0	0	0	0	0	0	0	0	0	0	0	0	0

Tackles For Loss

1 vs. Detroit Lions, Sep 28, 2023

SINGLE-GAME HIGHS: DEFENSIVE

Total Tackles 4 vs. Detroit Lions, Sep 28, 2023 3 at Denver Broncos, Oct 22, 2023 Solo Tackles 2 at New York Giants. Dec 11, 2023

2 at New York Giants, Dec 11, 2023 2 at Denver Broncos, Oct 22, 2023

...1 more at 2.

ZUZ- GAG KEGG											
DATE OPPONENT	P/S	TK	S	A	SK	YDS	INT	PD	FF	FR	
09/06 at Eagles	Р	0	0	0	0.0	0.0	0	0	0	0	
09/15 Colts					- 1	NACT	IVE				
09/22 at Titans					- 1	NACT	IVE				
2024 TOTALS	1-0	0	0	0	0.0	0.0	0	0	0	0	

Ht: 6-3 | Wt: 304 | Born: March 31, 1998 | NFL Games Played/Started: 36/5 | Acquired: D1b-22

- Set career marks for games played (17), games started (five), tackles (36), solo tackles (18), tackles for a loss (six, tied for No. 4 on the team), sacks (5½, No. 4 on the team) and QB hits (11, No. 4 on the team), and registered his first career fumble
- Appeared in 16 games as a rookie in 2022 and recorded 15 tackles (eight solo), 1½ sacks, three QB hits, a pass defensed and a forced fumble
- Was one of only two rookie defensive linemen (Dallas DE Sam Williams) to record at least one sack, one forced fumble and three QB hits in 2022 (Stathead.com).
- Earned second-team All-America honors from The Associated Press, first-team All-SEC recognition from the coaches and
- Earlied Second-team AP All-SEC honors in 2021.

 Attended Towers High School (Decatur, Ga.) and earned Class 3A all-state honors as a senior in 2016 from the *Atlanta Journal-Constitution* and the Georgia Sportswriters Association.

2024 SEASON: Has played in all three games, recording seven tackles (six solo), five tackles for a loss, three sacks, five quarterback hits and a fumble recovery...Ranks No. 1 on the team in tackles for a loss, sacks and QB hits...Is tied for No. 8 in the NFL in sacks...At Philadelphia (Sept. 6): Played 36 snaps on defense, recording a solo tackle, a tackle for a loss and a fumble recovery. Recovered a fumbled snap by QB Jalen Hurts in the first quarter that gave Green Bay the all at the Philadelphia 13 and the drive resulted in a field goal to extend the lead. Brought down RB Saquon Barkley for a loss of 3 yards on a run up the middle in the fourth quarter...Vs. Indianapolis (Sept. 15): Appeared on 25 defensive snaps, recording two tackles (both solo), two tackles for a loss, a sack and two QB hits. Tackled RB Jonathan Taylor for a loss of a yard on a run up the middle in the second quarter. Sacked QB Anthony Richardson for a loss of 6 yards on second-and-10 and the Colts turned it over on downs two plays later...At Tennessee (Sept. 22): Played 26 defensive snaps, tying his career high in total tackles (four) and tackles for a loss (two) and set new career high in total tackles (four) and tackles for a loss (two) and set new career highs in sacks (two) and 08 hits (three). Became the first Green Bay defensive lineman with two-plus sacks and three-plus 08 hits in a game since DL Kenny Clark at the L.A. Rams on Oct. 28, 2018. Sacked QB Will Levis for a loss of 5 yards on a first-down play in the third quarter, leading to a Tennessee punt three plays later. Brought down Levis again for a loss of 5 yards on second-and-8 in the fourth quarter, another drive that ended in a punt two plays later.

REGULAR-SEASON COMPARISON: DEFENSIVE - MINNESOTA VIKINGS

				1	ACKLES								I I	/IISC	
DATE	OPP	W/L	GP/GS	TOT	SOLO	ASST	SACK	YDS.	INT	TFL	PD	QBH	TD	FF	FR
9/11/22	GB @ MIN	Ĺ	Р	1	0	1	0.0	0.0	0	0	0	0	0	0	0
1/1/23	GB vs. MIN	W	Р	1	1	0	0.0	0.0	0	0	0	0	0	0	0
10/29/23	GB vs. MIN	L	Р	1	1	0	0.0	0.0	0	0	0	1	0	0	1
12/31/23	GB @ MIN	W	Р	2	0	2	0.5	4.0	0	0	0	2	0	0	0
TOTALS		2/2	4/0	5	2	3	0.5	4.0	0	0	0	3	0	0	1

1	DEVO	NTE WY	ATT'S N	FL RE	JUL	.AR	- S	EAS	ON I	DEFE	NSI	VE S	TA	TIST	IC:	5												
ľ									401/1	F0				TED	ne pr	-101	10							0.				
								, 1	ACKL	.E8			IN	TERC	EP	IUI	12							S	!		MIS	5 G
	YEAR	TEAM	G	P GS	TK	S	Α	TFL	YDS	SK	YDS	QBH	NO	YDS	LG	TD	PD	FF	FR	TD	YDS	TK	S	Α	FF	FR	S	Α
	2022	Packers	1	6 (15	8	7	0	0	1.5	6.5	3	0	0	0	0	1	1	0	0	0	0	0	0	0	0	0	0
	2023	Packers	1	7 5	36	18	18	6	37	5.5	35.5	11	0	0	0	0	0	0	1	0	0	0	0	0	0	0	0	0
	2024	Packers		3 (7	6	1	5	20	3.0	16.0	5	0	0	0	0	0	0	1	0	0	0	0	0	0	0	0	0
	NFL TO	OTALS	3	6 5	58	32	26	11	57	10.0	58.0	19	0	0	0	0	1	1	2	0	0	0	0	0	0	0	0	0

DEV	ONTE WY	ATT'S NFL	POS	TS	EΑ	S	ON	DEF	ENS	IVE	STA	TIS	TICS	•													
							T	ACKL	.ES			IN	TERC	EPT	ION	IS							S 1			MIS	SC
YEAR	TEAM	GP	GS	ΤK	S	Α	TFL	YDS	SK	YDS	QBH	NO	YDS	LG	TD	PD	FF	FR	TD	YDS	ΤK	S	Α	FF	FR	S	Α
2023	Packers	2	1	2	2	0	0	0	0.0	0.0	0	0	0	0	0	0	0	0	0	0	0	0	0	0	0	0	0
NFL T	OTALS	2	1	2	2	0	0	0	0.0	0.0	0	0	0	0	0	0	0	0	0	0	0	0	0	0	0	0	0

SINGLE-GAME HIGHS: DEFENSIVE

Total Tackles 4 at Tennessee Titans, Sep 22, 2024 4 at New York Giants, Dec 11, 2023 1 more at 4 Solo Tackles 4 at New York Giants, Dec 11, 2023

3 at Tennessee Titans, Sep 22, 2024 .2 more at 3.

2.0 at Tennessee Titans, Sep 22, 2024 1.5 at Chicago Bears, Sep 10, 2023 Passes Defensed 1 at Detroit Lions, Nov 06, 2022

Forced Fumbles 1 vs. Detroit Lions, Jan 08, 2023 1 vs. Minnesota Vikings, Oct 29, 2023 Fumble Recoveries 2 at Tennessee Titans, Sep 22, 2024 Tackles For Loss 2 vs. Indianapolis Colts, Sep 15, 2024

...2 more at 2

DATE OPPONENT	P/S	TK S A SK YDS INT PD FF FF	2
09/06 at Eagles	P	1 1 0 0.0 0.0 0 0 0	1
09/15 Colts	P	2 2 0 1.0 6.0 0 0 0)
09/22 at Titans	P	4 3 1 2.0 10.0 0 0 0)
2024 TOTALS	3-0	7 6 1 3.0 16.0 0 0 0	١