


WEEKLY MEDIA INFORMATION PACKET

GREEN BAY PACKERS AT CHICAGO BEARS

WEEK 1

SUNDAY, SEPT. 10, 2023 3:25 P.M. CT SOLDIER FIELD



Packers Communications • Lambeau Field Atrium • 1265 Lombardi Avenue • Green Bay, WI 54304 920/569-7500 • 920/569-7201 fax

Jason Wahlers, Sarah Quick, Tom Fanning, Nathan LoCascio

VOL. XXV; NO. 5

PACKERS OPEN THE SEASON AT THE BEARS

The Green Bay Packers take a short trip to Chicago to take on the rival Bears in Week 1 at Soldier Field. It is a matchup of the two winningnest teams in NFL history during the regular season (Green Bay: 790 / Chicago: 786).



- It is the fifth straight year and the ninth time in the last 11 seasons Green Bay has started the season on the road.
- Green Bay is the only team in the NFL to open the season on the road each of the last five years (2019-23).
- It is the fifth time in the last six years that Green Bay has opened the season with an NFC North opponent.
- It will be the fifth time the Packers have opened the season in Chicago (1979, 1981, 2015, 2019).
- It is only the second time (2006) in the history of the series that the teams have met in the season opener and the season finale.
- Including a 2010 playoff victory at Chicago, Green Bay has won 24 of the last 29 meetings between the rivals at Soldier Field, including 12 of the last 13.
- Eight of the last 11 games between the two clubs at Soldier Field have been decided by single digits.
- Overall, the Packers have won eight straight games against the Bears and 12 of the last 13. The eight straight wins by Green Bay is the second longest streak by the Packers in the history of the series (10 straight from 1994-98).
- Week 2 sees Green Bay traveling to take on the Atlanta Falcons, marking the first time since 2016 that the Packers have opened the season with back-to-back road contests.

NEW WEEK 1 STARTER

This will be the second career start for QB **Jordan Love**, but his first Week 1 start. He will become only the third quarterback to start a season-opener for the Packers since Week 1 of 1993, following Aaron Rodgers and Pro Football Hall of Famer Brett Favre. During the Super Bowl era (1966-present), Green Bay is the only NFL team to start no more than two quarterbacks in season-openers over a stretch of 30 years. Below is a list of quarterbacks in their first Week 1 start for the Packers dating back to 1970:

Aaron Rodgers - 2008 - MIN - 18-22 - 178 - 1 TD - 0 INT - 115.5 Brett Favre - 1993 - LAR - 19-29 - 264 - 2 TDs - 1 INT - 103.2 Anthony Diweg - 1990 - LAR - 20-32 - 248 - 3 TDs - 0 INT - 117.7 Don Majkowski - 1989 - TB - 17-27 - 220 - 1 TD - 3 INTs - 61.3 Randy Wright - 1986 - HOU - 10-23 - 155 - 0 TD - 1 INT - 48.3 David Whitehurst - 1978 - DET - 3-9 - 31 - 0 TD - 0 INT - 48.3 David Whitehurst - 1978 - DET - 3-9 - 31 - 0 TD - 0 INT - 44.2 Lynn Dickey - 1976 - 5F - 14-36 - 149 - 0 TD - 0 INT - 51.7 John Hadl - 1975 - DET - 11-31 - 153 - 0 TD - 2 INT - 25.3 Jerry Tagge - 1974 - MIN - 9-20 - 102 - 0 TD - 3 INT - 21.3 Scott Hunter - 1972 - CLE - 7-17 - 150 - 2 TD - 0 INT - 112.4 Zeke Bratkowski - 1971 - NYG - 6-10 - 66 - 1 TD - 0 INT - 112.9

WITH THE CALL

FOX Sports, now in its 30th season as an NFL network television partner, will broadcast the game.

REGULAR-SEASON GAME 1

- Play-by-play man Kevin Burkhardt joins analyst Greg Olsen and sideline reporters Erin Andrews and Tom Rinaldi.
- The game is also available through NFL Sunday Ticket by YouTube.
- Sports USA Radio will be broadcasting to a national audience with Larry Kahn (play-by-play) and James White (analyst) on the call.
- All Packers games can be heard on the Packers Radio Network, which is made up of 51 stations in Wisconsin, Michigan, Minnesota, Illinois and North and South Dakota. 97.3 The Game - WRNW-Milwaukee begins its second season as the flagship station of the Packers Radio Network. For a map and full listing of radio affiliates, go to packers.com/video/radio-network. Wayne Larrivee (play-by-play) and two-time Packers Pro Bowler Larry McCarren (analyst) call the action. McCarren first joined the team's broadcasts in 1995 and enters his 29th season calling Packers games. After originally being paired together in 1999, McCarren and Larrivee enter their 25th season of broadcasts together. They surpassed Jim Irwin and Max McGee for the most regular-season and postseason games broadcast for the Packers with 313 at the 2018 season opener against Chicago.
- The broadcast is also available on Sirius Satellite Radio (WTMJ feed).

REGULAR SEASON			
Date	Opponent	Time (CT)	TV
Sun., Sept. 10	at Chicago Bears	3:25 p.m.	FOX
Sun., Sept. 17	at Atlanta Falcons	12 p.m.	FOX
Sun., Sept. 24	NEW ORLEANS SAINTS	12 p.m.	FOX
Thu., Sept. 28	DETROIT LIONS (Gold Pkg.)	7:15 p.m. Prime	Video
Mon., Oct. 9	at Las Vegas Raiders	7:15 p.m.	ESPN
Sun., Oct. 15	BYE		
Sun., Oct. 22	at Denver Broncos	*3:25 p.m.	CBS
Sun., Oct. 29	MINNESOTA VIKINGS	*12 p.m.	FOX
Sun., Nov. 5	LOS ANGELES RAMS	*12 p.m.	FOX
Sun., Nov. 12	at Pittsburgh Steelers	*12 p.m.	CBS
Sun., Nov. 19	LOS ANGELES CHARGERS (Gold Pkg.)	*12 p.m.	FOX
Thu., Nov. 23	at Detroit Lions	11:30 a.m.	FOX
Sun., Dec. 3	KANSAS CITY CHIEFS	*7:20 p.m.	NBC
Mon., Dec. 11	at New York Giants	*7:15 p.m.	ABC
Sun., Dec. 17	TAMPA BAY BUCCANEERS	*12 p.m.	FOX
Sun., Dec. 24	at Carolina Panthers	*12 p.m.	FOX
Sun., Dec. 31	at Minnesota Vikings	*7:20 p.m.	NBC
Sat./Sun., Jan. 6/7	CHICAGO BEARS	TBD	TBD
*—Start time and b	*-Start time and broadcast may shift due to NFL flexible scheduling		
NFL POSTSEASON DATES			
Jan. 13-14	AFC and NFC Wild Card Playoffs	5	
lan 20-21	AEC and NEC Divisional Playoffs		

Jan. 13-14	ALC and MIC WIIG Cald Flayons
Jan. 20-21	AFC and NFC Divisional Playoffs
Jan. 28	AFC and NFC Championship Games
Feb. 11	Super Bowl LVII, State Farm Stadium, Glendale, Ariz.

HEAD COACH MATT LAFLEUR

LAFLEUR LEADS THE PACK

Head Coach **Matt LaFleur** (Ia-flew-er) has led the Packers to three straight NFC North titles, is the only coach in franchise history to post 10-plus wins in each of his first three seasons with the team and is the only coach in NFL history to win at least 12 games (13) in each of his first three seasons as an NFL head coach (Elias Sports Bureau).

 Dating back to 2019, the Packers have the third-best regular-season record in the NFL and the best in the NFC:

	Regular-Season
Team	Record (Since 2019)
1. Kansas City	51-14 (.785)
2. Buffalo	47-18 (.723)
3. Green Bay	47-19 (.712)
4. Baltimore	43-23 (.652)
5. San Francisco	42-24 (.636)

Per Elias, LaFleur has recorded the second-most wins in NFL history by a head coach in his first four seasons in the league:

Head Coach	Wins In First Four Seasons
1. George Seifert	52 (1989-92)
2. Matt LaFleur	47 (2019-22)

- LaFleur has guided the Packers to a 27-6 record at home (.818) in the regular season, the top home mark in the NFL since 2019 (No. 2 is Kansas City, 25-8, .758).
- LaFleur (23-2) tied Guy Chamberlin (23-1-1) for the most wins in NFL history by a head coach in his first 25 regular-season home games (Elias).
- 2019-21 was the first time Green Bay won seven-plus games in three straight seasons at Lambeau Field since doing it in three straight years from 2010-12.
- Green Bay is 15-0 in the month of December under LaFleur, marking the longest winning streak by a head coach at the start of his career in the month of December (Elias).
- The Packers are 18-2 during the regular season in December/January under LaFleur, a .900 winning percntage that ranks No. 1 in the NFL since 2019 (Kansas City is No. 2 at 19-3, .864).
- From Week 14 of 2019 to Week 17 of 2022, Green Bay won 10 straight at Lambeau Field in December/ January, the longest home winning streak in those months by the Packers since 2008-13 (13 games).
- The Packers are 22-11 in one-score games under LaFleur, a .667 winning percentage that ranks No. 2 in the NFL since 2019 (Kansas City, is No. 1 at 25-11, .694).
- LaFleur (39-10, .796, 2019-21) passed Seifert (38-10, .791, 1989-91) for the most wins by an NFL head coach in his first three seasons in the league (per Elias).
- LaFleur's 39 wins from 2019-21 tied for the second most by a coach over any three-season span in league history behind only Mike Ditka's 40 wins with Chicago from 1985-87 (Elias).
- LaFleur is the only head coach in NFL history to post 13-plus wins in three straight seasons (Elias).
- LaFleur tied Seifert for the third fastest to 40 wins by a head coach in NFL history (51 games) behind only Paul Brown (47) and Chuck Knox (50).
- LaFleur (33) tied for the second-most wins by a head coach in his first 40 regular-season games (Chamberlin, 34; Brown, 33).
- LaFleur reached 30 wins in his first 37 games as a head coach, tied for the third fastest in NFL history (Brown, 37) to reach the 30-win mark (Elias), trailing Seifert (36) and Chamberlin (35).
- LaFleur led Green Bay to a 20-5 record in his first 25 regular-season games, which tied for No. 4 in NFL history for the most wins by a head coach in his first 25 regular-season games (Elias).
- According to Elias, LaFleur was the sixth head coach since 1970 to lead his team to the conference champi-

onship game in both of his first two seasons as a head coach (2019-20), joining Jim Harbaugh (2011-12), Rex Ryan (2009-10), Barry Switzer (1994-95), Seifert (1989-90) and Don McCafferty (1970-71). LaFleur became just the **second NFL head coach** since

PF SH

- LaFleur became just the second NFL head coach since the league went to a divisional format in 1967 to win 13-plus games and a division title in both of his first two seasons (2019-20), joining Seifert (1989-90).
- LaFleur (26) posted the second-most wins in NFL history by a coach in his first two seasons (2019-20) behind only Seifert (28 in 1989-90).
- LaFleur guided the Packers to 26 wins in 2019-20 after the Packers won 13 games in 2017-18. That was the biggest two-season win improvement by a head coach in franchise history from the two seasons prior to him taking over, eclipsing the previous mark held by Vince Lombardi (15 victories in 1959-60 after the Packers won four games in 1957-58).
- LaFleur led the biggest one-year win improvement in franchise history in 2019:

Seasons	Win Improvement
1. 2018 (6) to 2019 (13)	+7
2t. 1928 (6) to 1929 (12)	+6
2t. 1958 (1) to 1959 (7)	+6
2t. 1971 (4) to 1972 (10)	+6
2t. 1988 (4) to 1989 (10)	+6

 LaFleur is 18-6 (.750) against the NFC North, giving him the best record in the NFC North/Central (min. 10 games) according to Elias:

Coach	NFC North/Central Record
1. Matt LaFleur	18-6 (.750)
Mike Ditka	58-25 (.699)
Bud Grant	80-36-3 (.688)
4. Mike McCarthy	51-23-2 (.684)
5. Jim Caldwell	16-8 (.667)

- The Packers' .750 winning percentage in division games is tied for No. 2 in the NFL since 2019 (Buffalo, 18-6, .750 / Kansas City, 20-3, .870).
- 18-6, .750 / Kansas City, 20-3, .870).
 Green Bay is 10-2 (.833) in division games at home, No. 2 in the NFL since 2019 (Dallas, 11-1, .917).
- a the NFL since 2019 (Dallas, 11-1, 917).
 LaFleur's winning percentage of .917 (11-1) against division opponents in 2019-20 tied for the second best by a coach in his first two seasons as head coach, dating back to 1970 (Mike Tomlin, 11-1, .917 in 2007-08 / Mariucci, 15-1, .938 in 1997-98).
- Among head coaches who began their career since 1970, LaFleur was the first one to win his first seven road divisional games (Elias).
- LaFleur is the only coach in NFL history (Elias) to win his first eight games against the Bears (Dennis Green won his first six for Minnesota in 1992-94).
- Under LaFleur, Green Bay is 42-6 when forcing at least one turnover, an .875 winning percentage that ranks No. 1 in the NFL since 2019 (TruMedia):

Record When Forcing At Lea		
Team	One Turnover (Since 2019)	
1. Green Bay	42-6 (.875)	
2. Kansas City	43-8 (.843)	
3. Buffalo	40-12 (.769)	
4. San Francisco	37-13 (.740)	
5. Baltimore	38-15 (.717)	

- The Packers posted at least one takeaway in 10 consecutive games (Weeks 7-13, 15-17), the longest single-season streak by Green Bay since 2015 (10).
- Under LaFleur, Green Bay is 11-0 when finishing with a turnover margin of plus-3 or better.



Two years after he co-founded the Packers with Curly Lambeau, George Calhoun began writing a piece called The Dope Sheet, which served as the official press release from 1921-24.

KICKOFF WEEKEND

- Green Bay's 58 Kickoff Weekend wins are the most in the NFL. The Chicago Bears rank No. 2 with 56 wins on Kickoff Weekend.
- Green Bay has won 11 of its past 16 Kickoff Weekend games dating back to 2007.
- The Packers⁷ .595 winning percentage (58-41-3) in season-opening games ranks No. 3 in the NFL:

Team Kickof	f-Weekend Record	Win Pct.
1. Denver	40-22-1	.645
2. Dallas	39-23-1	.629
3. Green Bay	58-41-3	.586
4. Minnesota	35-26-1	.574
5. Chicago	56-42-5	.571

- Prior to losing the last two years, the Packers had won six consecutive Kickoff Weekend games (2015-20), the longest streak in team history.
- Under Head Coach Matt LaFleur, Green Bay has won two of four games on Kickoff Weekend.
- Dating back to 2008, the five times the Packers have lost the season opener, they won in Week 2, including each of the last two seasons (2012, 2013, 2014, 2021, 2022).
- CB Jaire Alexander registered a sack, an interception and a safety in Week 1 of 2020 against Minnesota. He was the fifth NFL player to record a sack, interception and a safety in a single game since 2000.

THE FIRST MONTH

Green Bay has been one of the most successful teams in the league early in the season.

From 2008-22, the Packers finished the month of September with a record at or above .500 in 13 of 14 seasons, including each of the last eight (2015-22):

Season	September Record	Winning Pct.
2022	2-1	.667
2021	2-1	.667
2020	3-0	1.000
2019	3-1	.750
2018	2-1-1	.625
2017	3-1	.750
2016	2-1	.667
2015	3-0	1.000
2014	2-2	.500
2013	1-2	.333
2012	2-2	.500
2011	3-0	1.000
2010	2-1	.667
2009	2-1	.667
2008	2-2	.500

Dating back to 2019, Green Bay is tied for No. 1 in the NFL in September winning percentage:

	September	
Season Re	cord (Since 2019)	Winning Pct.
1t. Green Bay	10-3	.769
1t. Buffalo	10-3	.769
1t. Kansas City	/ 10-3	.769
1t. L.A. Rams	10-3	.769
5. Chicago	9-4	.692

Over the past 10 years (2013-22), the Packers have the third-best opening-month record in the NFL:

Team	September Record (Since 2013)
1. Kansas City	25-8-0 (.758)
2. New Englan	d 24-10-0 (.706)
3. Green Bay	23-10-1 (.691)
4. Denver	21-11-0 (.656)
5. L.A. Rams	21-12-0 (.636)

3

Green Bay is tied for No. 4 in the NFL in points per game in the month of September over the last 10 years (2013-22):

Team	Points So	cored in Sept. (2013-22)	
1. Kansas C	ity	29.4	
2. Atlanta		26.7	
Baltimor	e	26.5	
4t. Green B	ay	25.8	
4t. New En	gland	25.8	

PACKERS IN SEASON OPENERS

Below are Packers players' single-game highs in season openers:

RB Aaron Jones (min.Att.16Rush. Yds.66Yards/Att.9.8Rush. TDs1	at MIN, 9/13/20 at MIN, 9/13/20 at MIN, 9/11/22 at MIN, 9/13/20
RB AJ Dillon (min. five Att.10Rush. Yds.45Yards/Att.4.5Rush. TDs1	carries) at MIN, 9/11/22 at MIN, 9/11/22 at MIN, 9/11/22 at MIN, 9/11/22
WR Romeo DoubsRec.4Rec. Yds.37Yards/Rec.9.3	at MIN, 9/11/22 at MIN, 9/11/22 at MIN, 9/11/22
CB Jaire AlexanderSacks1.0Interceptions1Tackles6Solo Tackles4Passes Defensed2	at MIN, 9/13/20 at MIN, 9/13/20 at CHI, 9/5/19 at MIN, 9/13/20; at MIN 9/11/22 at CHI, 9/5/19
CB Rasul DouglasInterceptions1Tackles4Solo Tackles4Passes Defensed2	vs. ATL, 9/6/18 at MIN, 9/11/22 at MIN, 9/11/22 vs. LV, 9/13/20
S Darnell SavageTackles5Solo Tackles3Passes Defensed1	at MIN, 9/13/20 at CHI, 9/5/19; at MIN, 9/13/20 at CHI, 9/5/19
DL Kenny Clark Tackles8Solo Tackles3Sacks0.5	at CHI, 9/5/19 at CHI, 9/5/19; at NO, 9/12/21; at CHI, 9/5/19 at CHI, 9/5/19 vs. CHI, 9/9/18 vs. SEA, 9/10/17
Fumble Recoveries 1 Passes Defensed 1	vs. CHI, 9/9/18 vs. SEA, 9/10/17
LB Preston SmithSacks1.5Tackles8Solo Tackles4Forced Fumbles1Fumble Recoveries1	at CHI, 9/5/19 at CHI, 9/5/19 vs. PHI, 9/10/17; at NO, 9/12/21 vs. MIA, 9/13/15 vs. MIA, 9/13/15
LB Rashan GarySacks1.0Tackles7Solo Tackles3	at MIN, 9/11/22 at MIN, 9/11/22 at MIN, 9/11/22
LB De'Vondre CampbTackles11Solo Tackles6Passes Defensed1	<u>lell</u> at MIN, 9/11/22 at MIN, 9/8/19 at CHI, 9/10/17
LB Justin HollinsSacks2Tackles8Solo Tackles6Forced Fumble1Fumble Recovery1	vs. CHI, 9/12/21 vs. CHI, 9/12/21 vs. CHI, 9/12/21 vs. CHI, 9/12/21 vs. BUF, 9/12/21 vs. BUF, 9/8/22
S Jonathan OwensTackles15Solo Tackles11Passes Defensed1	vs. IND, 9/11/22 vs. IND, 9/11/22 vs. IND, 9/11/22
LB Quay WalkerTackles8Solo Tackles7	at MIN, 9/11/22 at MIN, 9/11/22

THE DOPE ON THIS WEEK'S **OPPONENT:**



Packers at Chicago: All-time, regular season: 104-94-6 All-time, postseason: 1-1 All-time, at Chicago (regular season): 52-52-2 Streaks: Green Bay has won the last eight games played.

Last meeting, regular season: Dec. 4, 2022, Soldier Field, Packers won, 28-19

COACHES CAPSULES

Matt LaFleur: 47-19-0, .712; (2-3 postseason); 5th NFL season

Matt Eberflus: 3-14-0, .176; (0-0 postseason); 2nd NFL season

Head to Head: LaFleur 2-0 vs. Eberflus vs. Opponent: LaFleur 8-0 vs. Bears; Eberflus 0-2 vs. Packers

MATT LaFLEUR...In his fifth season as the Packers' 15th head coach.

- Enters his 15th season in the NFL, having previously served as an offensive coordinator for two seasons (Los Angeles Rams, 2017; Tennessee Titans, 2018), a quarterbacks coach for six seasons (Washington Redskins, 2010-13; Atlanta Falcons, 2015-16), and an offensive assistant for two seasons (Houston Texans, 2008-09)
- In his first four seasons leading the Packers, has authored one of the greatest starts to a head-coaching career in NFL history. Per the Elias Sports Bureau, his 47 wins are the second most in league history by a head coach in his first four seasons in the NFL, trailing only George Seifert (52 in 1989-92). Green Bay's 47-19 regular-season record since 2019 ranks No. 3 in the NFL and No. 1 in the NFC.
- Became the first coach in NFL history to post 13-plus wins in three straight seasons and his 39 wins from 2019-21 passed Seifert (38) for the most wins by an NFL head coach in his first three seasons in the league (Flica) this 20 wins are also aid for the serond most by (Elias). His 39 wins are also tied for the second most by a coach over any three-season span in league history, trailing only Andy Reid's 40 wins with the Kansas City Chiefs from 2020-22 and Mike Ditka's 40 wins with the Chicago Bears from 1985-87 (Elias).
- ▶ Guided the Packers to a 27-6 record (.818) in the regular season from 2019-22 at Lambeau Field, the top home mark in the NFL since 2019. His .750 win percentage (18-6 record) against NFC North opponents in his first four seasons also ranks as the best in the history of the NFC North/Central (min. 10 games).
- In his first season leading the Packers in 2019, became the first coach in club history to lead the team to the playoffs in his debut season. Also led the largest oneyear win improvement in team history (plus-seven wins)

MATT EBERFLUS...In his second season as the Bears' 17th head coach.

- Enters his 15th season in the NFL, having previously spent time with the Cleveland Browns (2009-10), Dallas Cowboys (2011-17) and Indianapolis Colts (2018-21).
- Under Eberflus, the Colts were the only NFL defensive unit to be ranked in the top 10 in scoring, run defense and takeaways in both 2020 and 2021.
- Finished third in the voting for the 2018 Associated Press NFL Assistant Coach of the Year after helping the Colts defense improve from 30th in the NFL in scoring and total yards in 2017 to 10th in scoring and 11th in total yards in his first season as defensive coordinator in 2018.
- Spent 17 years as a college coach in various roles at Toledo (1992-2000) and Missouri (2001-08).

THE PACKERS-BEARS SERIES

- These two franchises have met 206 times (regular season and postseason), which is the most in NFL history. Green Bay's 104 regular-season wins over Chicago are
- The teams have only met twice in the postseason with the most recent meeting following the 2010 season. The Packers beat the Bears, 21-14, at Soldier Field to

earn a berth in Super Bowl XLV.

- With two wins over the Bears in 2017, Green Bay took and maintained the advantage in the series for the first time since leading 11-10-4 following the 1932 season.
- Green Bay is undefeated (8-0) against Chicago since Þ head coach Matt LaFleur took over prior to the 2019 season (2019-22).

NOTABLE CONNECTIONS

Packers players with connections to Illinois include: G/T Royce Newman (Nashville), Jayden Reed (Naperville), and Royce Newman (Nashville), Jayden Keed (Naperville), and Lukas Van Ness (Barrington)...Packers QB Sean Clifford was born in Barrington, III. ...Bears LB T.J. Edwards (2015-18) and LB Jack Sanborn (2018-21) attended the University of Wisconsin...Bears WR Equanimeous St. Brown was drafted by the Packers in the sixth round (No. 207 overall) of the 2018 NFL Draft and played for the team in 2018 and 2020-21...Bears TE Robert Tonyan and TE Marcedes Lewis both spent the last five seasons (2018-TE Marcedes Lewis both spent the last five seasons (2018with the Packers...Bears OL Lucas Patrick entered the NFL as an undrafted free agent with the Packers and played in Green Bay from 2016-21...Packers offensive line coach Luke Butkus served as an offensive assistant/ assistant offensive line coach for the Bears from 2007-09 and was an offensive line coach at the University of Illinois in 2012 and from 2016-18...Butkus, who attended Bloom Trail (III.) High School, also signed as a rookie free agent with the Bears in 2002 and is the nephew of Hall of Fame linebacker Dick Butkus...Packers defensive coordinator Inebacker Dick Butkus...Packers derensive coordinator Joe Barry was born in Murphysboro, III. ...Packers pass-ing game coordinator (defense) Greg Williams is from Bolingbrook, III., and attended Bolingbrook (III.) High School...Williams entered the NFL as an undrafted free agent with the Bears in 1998 and also played for the Chicago Rush of the AFL from 2004-05...Packers senior analyst Tim Lester was born in Wheaton, III. ...Lester also served as offensive coordinator (2002-03), and later as head coach (2008-12), at Elmhurst (III.) College...Packers tight ends coach John Dunn was a football assistant for the Bears in 2016 and an offensive assistant for the team in 2017...Bears offensive coordinator Luke Getsy was with the Packers as an offensive QC coach from 2014-15, With the Packer's as an oriensive QC coach from 2014-15, WRs coach from 2016-17, QBs coach in 2019 and the pass game coordinator/QBs coach from 2020-21...Bears assistant tight ends coach Tim Zetts was an offensive QC coach for Green Bay in 2021...Bears assistant QBs/ WRs coach Omar Young was an offensive QC coach for Green Bay from 2017-18...Packers defensive QC coach Justin Hood was a graduate assistant at the University of Illinois from 2013-14...Packers head coach Matt LaFleur and Bears offensive line coach Chris Morgan coached on the staff together in Washington from 2011-13 and Atlanta from 2015-16...LaFleur also coached with Bears special teams coordinator Richard Hightower in Houston in 2008 and in Washington from 2010-13...Bears CBs/ passing game coordinator Jon Hoke was also on Houston's staff in 2008 with LaFleur and Hightower...Packers special teams coordinator Rich Bisaccia and Bears head coach Matt Eberflus coached together on the staff in Dallas from 2013-17...Bisaccia was also on staff with Bears offensive QC coach Zach Cable for the Raiders in 2018-21...Packers pass rush specialist Jason Rebrovich was the assistant defensive line/defensive line coach for the Jaguars when Bears Yannick Ngakoue played for Jacksonville (2017-10). Pacifical and a second provide the Girco data 19)...Packers player personnel executive Lee Gissendaner played wide receiver at Northwestern from 1990-93... Packers president/CEO Mark Murphy was the athletic director at Northwestern from 2003-07...Packers DL T.J. Slaton and Bears RB Khalil Herbert are former high school teammates at American Heritage (Fla.) HS...Former col-lege teammates include: Packers C/G Josh Myers and Bears QB Justin Fields (Ohio State); Packers S Darnell Savage, Bears WR DJ Moore and DL Yannick Ngakoue (Maryland); Packers QB Sean Clifford, T Rasheed Walker and Bears DB Jaguan Brisker (Penn State); Packers T Yosh Nijman and LB Tremaine Edmunds (Virginia Tech).

LAST MEETING, REGULAR SEASON Dec. 4, 2022, Soldier Field, Packers won, 28-19

- ► Packers QB Aaron Rodgers led three scoring drives in the fourth quarter that resulted in 18 points for Green Bay. Packers WR Christian Watson had two touchdowns (one
- ►
- rushing and one receiving). Packers CB Keisean Nixon intercepted Bears QB Justin Fields on the final drive of the game to seal the victory.
- Fields was Chicago's leading passer and rusher, complet-ing 20 of 25 passes for 254 yards and two interceptions while rushing for 71 yards on six attempts.

COACHING-STAFF CHANGES

HE DOPE SH

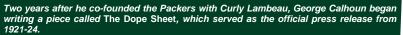
Throughout the offseason, Head Coach **Matt LaFleur** saw some departures from the coaching staff and used a combination of promotions and new hires to fill those roles.

- Rich Bisaccia was promoted to assistant head coach/ special teams coordinator. This will be the 12th season that he has held the title of associate head coach or assistant head coach in the NFL. Bisaccia has 40 years of coaching experience, including 21 seasons in the NFL as a special teams coordinator with the Packers (2022), Oakland/Las Vegas Raiders (2018-21), Dallas Cowboys (2013-17), San Diego Chargers (2011-12) and Tampa Bay Buccaneers (2002-10). Last year he helped Keisean Nixon earn first-team All-Pro honors from The Associated Press. Nixon was the first Packer kick returner to earn a spot on the AP All-Pro team since it added the position in 1976. Nixon (1,009) was the third player in team history to lead the NFL in kickoff return yards (Al Carmichael in 1956 and 1957, Dave Hampton in 1971).
- Greg Williams joins Green Bay as the passing game coordinator (defense). He brings 19 years of coaching experience to the Packers, including 14 seasons in the NFL. He spent the past four seasons as the cornerbacks coach for the Arizona Cardinals. In 2022, Williams guided a cornerback group that helped Arizona rank No. 2 in the league in yards allowed per completion (10.10), the top single-season mark by the Cardinals since the 1970 AFL-NFL merger. Prior to his time in Arizona, Williams was the defensive backs coach for the Denver Broncos (2018) and Indianapolis Colts (2016-17). His first NFL coaching experience was working seven seasons with the San Diego Chargers, first as assistant linebackers coach (2009-12) and then as assistant secondary coach (2013-15). The former wide receiver and defensive back at the University of North Carolina (1994-97) spent time in training camp with the Chicago Bears and New York Giants while also playing two seasons (1999-2000) with the Amsterdam Admirals of NFL Europe, one year with the San Francisco Demons of the XFL (2001) and five years in the Arena Football League with the Indiana Firebirds (2001-03) and Chicago Rush (2004-05). Williams began his coaching career at Arizona State as an intern in 2003 and worked as an assistant coach at the College of DuPage for two seasons (2004-05). He then spent two years (2006-07) as Arkansas Tech's defensive backs coach and recruiting coordinator before working as a graduate assistant for the 2008 season at the University of Pittsburgh.
- Ryan Downard is entering his sixth season in Green Bay and first as defensive backs coach after serving as the safeties coach last season, as the assistant defensive backs coach from 2019-21 and defensive quality control coach in 2018. In 2022, the Packers ranked No. 6 in the NFL in passing defense (197.0 ypg) and tied for No. 4 in interceptions (17). He came to Green Bay after working at Bowling Green for two seasons, serving as the safeties coach in 2017 and the director of football operations in 2016. From 2014-15, Downard was a defensive coaching assistant with the Cleveland Browns, assisting with the defensive line in 2014 and the defensive backs in 2015. Prior to his two seasons with the Browns, he served as a graduate assistant at Texas Tech and Toledo. Downard played defensive back at Eastern Michigan, where he earned honorable mention Freshman All-America recognition from Scout.com in 2007 after ranking No. 2 in the country among freshmen with six INTs.
- Jason Rebrovich was promoted to pass rush specialist after originally joining the Packers to coach the outside linebackers in 2022. He was part of a coaching staff that helped Green Bay finish No. 6 in passing defense (197.0 ygg) and No. 8 in opponent third-down

percentage (37.63) last season. Rebrovich has 21 years of coaching experience, including nine seasons in the NFL (Jacksonville Jaguars, 2017-20 / Buffalo Bills, 2013-16). In 2019, Rebrovich oversaw the development of DE Josh Allen, who led all NFL rookies and broke the single-season franchise record for rookies with 10.5 sacks on his way to earning All-Rookie honors from the PFWA. In 2017, the Jaguars ranked No. 2 in the league with 55 sacks, the second most in a season in team history, as three defensive linemen earned Pro Bowl honors (Calais Campbell, Yannick Ngakoue, Malik Jackson). Prior to entering the NFL coaching ranks, Rebrovich spent 12 seasons coaching at the collegiate level at Syracuse (2011-12), SUNY Cortland (2008-10, 2001-03), Ferris State (2005-07) and Concord (2004).

- Tim Lester joins the Packers as a senior analyst. He comes to Green Bay after spending the last six seasons (2017-22) as the head coach at Western Michigan, where he also was a four-year starter at guarterback from 1996-99 and coached quarterbacks in 2005-06. Prior to being the head coach at his alma mater, he coached guarterbacks at Purdue in 2016. From 2013-15, he coached the same position at Syracuse, including doubling as the offensive coordinator during his last two seasons. He went to the Orange after being the head coach at Division III Elmhurst College from 2008-2012, posting a 33-19 record for a .635 winning percentage, the second highest in school history. Lester also served as an assistant at North Central College (2007) and Elmhurst (2002-03). He was the head coach at Division II Saint Joseph's College in 2004, receiving Independent Football Alliance Coach of the Year honors.
- **Rob Grosso** comes to Green Bay as an offensive quality control assistant after working as a defensive quality control coach for the Arizona Cardinals from 2019-22. Prior to working for the Cardinals, he was the assistant to the head coach under Vance Joseph for the Denver Broncos in 2018. With the Broncos, Grosso also assisted with the team's outside linebackers and special teams. He was elevated to that position after serving as an operations intern with the Broncos during the 2017 season. Grosso worked with the Arizona Rattlers of the Indoor Football League during the 2017 season as a coaching/player personnel intern. He got his start in the NFL with Denver for two years (2015-16) as a training camp operations intern before working as a volunteer assistant scout with the Saskatchewan Rough Riders (2016-17) of the Canadian Football League and as a scout for Sports Info Solutions (2016). The former wide receiver at John Carroll University (2011-13) helped with his alma mater's wide receivers for two seasons as a student coaching/recruiting assistant following his playing days.
- ► Kyle Wilber joins the Packers as a special teams qaulity control coach. He played linebacker, defensive end and was a key special-teams contributor in the NFL for 10 seasons (2012-21), appearing in 135 games with 17 starts in the regular season and playing in four post-season contests. He originally was a fourth-round pick (No. 113 overall) by the Dallas Cowboys in the 2012 NFL Draft out of Wake Forest. After six seasons with the Oakland/Las Vegas Raiders (2018-21). Over his

career, Wilber registered 105 tackles (71 solo), six tackles for a loss, 3.5 sacks, seven QB hits, four passes defensed, a forced fumble and four fumble recoveries on defense. On special teams, he recorded 58 tackles, two forced fumbles and two fumble recoveries.





THE DOPE SHEET

OFFSEASON MOVES

Packers General Manager **Brian Gutekunst** and his staff have made numerous moves that have helped Green Bay to a 47-19 record over the last four seasons, three division titles and appearances in two NFC title games. This offseason, Gutekunst and his staff had decisions and moves to make with the roster.

- The Packers and Jets agreed to a trade that sent QB Aaron Rodgers, a first-round selection (No. 15) and a fifth-round choice (No. 170) in 2023 to New York for a first-round selection (No. 13), a second-round pick (No. 42) and a sixth-round selection (No. 207) in 2023 and a conditional second-round choice in 2024.
- Green Bay signed QB Jordan Love to a contract extension. He has appeared in 10 games with one start for the Packers after originally being selected by Green Bay in the first round (No. 26 overall) of the 2020 NFL Draft out of Utah State. Love played in four games last season, completing 14 of 21 passes (66.7 pct) for 195 yards and a TD and a passer rating of 112.2. He entered the Week 12 game at Philadelphia in the fourth quarter last season, connecting on 6 of 9 passes (66.7 pct.) for 113 yards and a 63-yard TD for a 146.8 rating.
- Late in the 2023 season, Green Bay signed G/T Elgton Jenkins to a contract extension. Last year, he earned his second trip to the Pro Bowl (2020) in just his fourth season in the league. According to Stathead.com, Jenkins was the 11th Packers offensive linemen to be named to multiple Pro Bowls. Jenkins was part of a line that helped the Packers rank No. 7 in the NFL in sacks allowed (32), including just 17 in Weeks 7-18, tied for the third fewest in the league over that span.
- CB Keisean Nixon re-signed after his first season with Green Bay that saw him be named first-team All-Pro by The Associated Press. He was the first Packer kick returner to earn a spot on the AP All-Pro team since it added the position in 1976. He was also named to the All-NFL and All-NFC teams by the Pro Football Writers of America as a kick returner, becoming just the second kick returner in franchise history to be selected to the All-NFL teams by the PFWA (KR Roell Preston in 1998). Nixon finished the 2022 season leading the NFL with 1,009 kickoff return yards and a kickoff return average of 28.8 (min. 25 att.). His kickoff return average ranks No. 1 in team history for a single season (min. 30 returns). Nixon was just the third player in team history to lead the NFL in kickoff return yards (Al Carmichael in 1956 and 1957, Dave Hampton in 1971).
- Among the other players Green Bay re-signed this offseason were S **Rudy Ford**, LB Justin Hollins, S **Dallin Leavitt**, LB **Firc Wilson** and TE **Tyler Davis**. Ford appeared in all 17 games with a career-best six starts in his first season in Green Bay, recording 40 tackles (29 solo), a career-high three interceptions (No. 3 on the team), a forced fumble, a fumble recovery and three passes defensed. He led the team with a career-best 87 yards on INT returns, which tied for No. 7 in the NFL. Hollins, a fifth-year player out of the University of Oregon, played in six games for Green Bay last season after he was claimed off waivers from the Los Angeles Rams on Nov. 24, 2022. In those six contests for the Packers, he posted nine tackles (four solo), 2.5 sacks, four QB hits and three tackles for a loss. Leavitt joined the Packers, just before the 2022 training camp and went on to play in all 17 games for Green Bay. He tied for No. 1 on the team with a career-high 13 special teams tackles. Wilson, a seventh-year player out of the University of Cincinnati, was signed by the Packers and tied for the team lead with 13 special teams tackles. Davis, who signed with the Packers off the Indianapolis Colts' practice squad on Oct. 4, 2022. He went on to play in 31 games for the Packers and tied for the team lead with 13 special teams tackles. Davis, who signed with the Packers off the Indianapolis Colts' practice squad on Sept. 28, 2021, has played in 31 regular-season games with one start and appeared in one postseason contest for Green Bay
- The Packers retained restricted free agent T Yosh Nijman, who played in all 50 games from 2020-22 with 21 starts, opening 11 games at right tackle and 10 at left tackle.
- Green Bay also added S Tarvarius Moore, LS Matt Orzech and S Jonathan Owens. Moore, a sixth-year player, was originally drafted by the San Francisco 49ers in the third round (No. 95 overall) of the 2018 NFL Draft out of Southern Mississippi. He played in 61 regular-season games with 13 starts during the regular season and appeared in six postseason contests. Orzech, a fourth-year player, saw action in 34

regular-season games and four postseason contests for the Rams over the last two seasons (2021-22). Owens is a fifth-year player that played in 31 games with 19 starts for the Houston Texans from 2019-22. Last season, he set career marks across the board with 17 games started, 125 tackles (No. 2 on the team), 84 solo tackles (No. 2 on the team), a sack, a QB hit and four passes defensed.

- Tour passes defensed. The Packers also added a couple players from other professional football leagues this offseason. Green Bay signed QB Alex McGough, who played for the Birmingham Stallions of the United States Football League, earning league MVP honors and leading his team to the USFL title, and P Daniel Whelan, who played for the D.C. Defenders in 2023, earning All-XFL honors after ranking No. 3 in the league in both punting average (45.6) and punts inside the 20 (11).
- The Packers were allocated DL Kenneth Odumegwu from Nigeria as part of the NFL International Player Pathway program. He is from Anambra State in Nigeria and was converted to football via Educational Basketball. Odumegwu attended Osi Umenyiora's NFL Africa Touchdown Camp in Accra, Ghana, where he was named defensive Most Valuable Player.

MEET THE DRAFT PICKS

Training-camp storylines always hover around new players and just how they figure into the depth chart. The Packers added a 13-man draft class.

- LB Lukas Van Ness (No. 13 overall) was selected by the Packers in the first round out of lowa after earning second-team All-Big Ten honors from the conference's coaches and media as a redshirt sophomore in 2022.
- Green Bay had two picks in the second round, first selecting TE Luke Musgrave (No. 42 overall) out of Oregon State and then WR Jayden Reed (No. 50 overall) out of Michigan State. According to State Pass, Musgrave ranked No. 2 among Pacific-12 tight ends and No. 8 among tight ends in the Power Five in yards per reception (14.3) from 2021-22. Reed earned first-team All-America honors from the American Football Coaches Association as a junior in 2021 as an all-purpose player after leading the Big Ten in punt return Tbs (two) and ranking No. 2 in the conference in all-purpose yards (128.8 ypg).
- TE Tucker Kraft was drafted by the Packers in the third round (No. 78 overall) out of South Dakota State after earning numerous All-America honors (third-team in 2022; first- and second-team in 2021) and first-team All-Missouri Valley Football Conference (MVFC) honors in each of his last two seasons.
 In the fourth round, the Packers selected DL Colby
- In the fourth round, the Packers selected DL Colby Wooden (No. 116 overall) out of Auburn. He earned third-team All-Southeastern Conference honors from Phil Steele's College Football as a senior in 2022 after recording career highs in sacks (six), tackles for a loss (11.5) and QB hits (10).
- ▶ Green Bay had two picks in the fifth round, selecting QB Sean Clifford (No. 149 overall) out of Penn State and WR Dontayvion Wicks (No. 159 overall) from the University of Virginia. Clifford finished as the school's all-time leader in completion percentage (61.4), completions (833), passing yards (10,661), total yards (11,734), passing touchdowns (86), pass attempts (1,356) and wins as a starting quarterback (32). Wicks set the UVA's single-season school record for receiving yards with 1,203 yards on 57 catches (21.1 avg.) in 2021.
- The sixth round contained two picks for the Packers in DL Karl Brooks (No. 179 overall) from Bowling Green and K Anders Carlson (No. 207 overall) from Auburn. Brooks finished with 27.5 career sacks to rank No. 3 all-time in program history and Carlson ranked No. 2 in school history in scoring (410) and field goals made (79) and No. 3 in extra points made (173).
- The seventh round brought four new players to Green Bay. First was CB Carrington Valentine (No. 232 overall) who led the University of Kentucky and ranked No. 9 in the SEC in passes defensed (11) in 2022. The Packers then took RB Lew Nichols (No. 235 overall), who finished his career ranked No. 6 on Central Michigan's all-time rushing list with 3,061 yards. With the No. 242 overall pick, Green Bay selected S Anthony Johnson Jr., who finished his career at Iowa State by starting the final 53 games. The Packers used their final pick of the draft on WR Grant DuBose after he finished his career at Charlotte ranked No. 4 in school history with 1,684 receiving yards in just two seasons and No. 2 all-time in receiving yards per game (70.2).

6

A LOOK AT THE SCHEDULE

The Green Bay Packers' 2023 NFL schedule will feature 17 regular-season games and three preseason games. It is highlighted by five prime-time contests (subject to flexible scheduling) on the original schedule for the 10th straight year (2014-23).

- ▶ With the three-game preseason schedule implemented for the 2021 season, the Packers will alternate between hosting one and two preseason games each year. This year, Green Bay opened at the Cincinnati Bengals before returning home to face the New England Patriots and then the Seattle Seahawks. Both home games had a charitable aspect to them, with the first contest designated as the Play Football Game and the second game as the Packers Give Back Game.
- ▶ The Packers will open the regular season at the Chicago Bears, marking the fifth straight year and the ninth time in the last 11 seasons that Green Bay has started the season on the road. Green Bay is the only team in the NFL to open the season on the road each of the last five years (2019-23). It is also the fourth time in the last five years that the Packers have opened the season on the road against a division opponent.
- Week 2 sees Green Bay traveling to take on the Atlanta Falcons, marking the first time since 2016 that the Packers have opened the season with back-to-back road contests.
- Green Bay will have its home opener at Lambeau Field in Week 3 against the New Orleans Saints.
- The Packers stay at home for a short week to host the Detroit Lions on a Thursday for the first time.
- Week 5 has the Packers visiting Las Vegas for the first time to play the Raiders on Monday Night Football. It marks the 31st straight season (1992-2023) that Green Bay will play on MNF.
- ▶ The Packers will be on the bye in Week 6, marking the first Week 6 bye for Green Bay since 2006.
- After the bye week, the Packers travel back out west to face the Denver Broncos. It is the first time since 2011 that Green Bay will play road games on each side of the bve week.
- In Week 8, the Packers will host Minnesota in the first of four scheduled noon (CT) games in a row, with three of them at home.
- ▶ In Week 9, Lambeau Field will welcome the Los Angeles Rams, marking the first time the Rams have played in Green Bay in three consecutive seasons.
- After a trip to play the Pittsburgh Steelers in Week 10, the Packers return home to take on the Los Angeles Chargers in Week 11. Including Super Bowl XLV, six of the last eight games between the Packers and Steelers have been decided by seven points or less. Green Bay holds a 10-2 (.833) record against the Chargers, including a 4-1 mark at home
- Week 12 will be another short week for the Packers as they will play at the Lions on Thanksgiving. It is the first time Green Bay has played on the holiday since they hosted the Bears in 2015 and the first time at Detroit since 2013. According to the Elias Sports Bureau, the two Thursday games against Detroit mark just the :

second time that two teams have squared off multiple times on a Thursday in the same season (1926 Chicago Bears/Chicago Cardinals).

- The month of December starts with the first of three ► prime-time matchups for Green Bay, which would be the most played by the Packers in a single season in the month of December. After the Packers host the Kansas City Chiefs on Sunday night in Week 13, they will travel to take on the New York Giants on MNF in Week 14. It is just the second time (2019) that Green Bay has multiple Thursday games and multiple Monday games.
- In Week 15, the Packers return to Lambeau to play Tampa Bay in what is the second-latest visit by the Buccaneers (Week 17 in 2000).
- After two straight seasons of playing on Christmas, Green Bay visits the Carolina Panthers in Week 16 on Christmas Eve. Each of the last four games and six of the last seven games between the two have been decided by eight points or less.
- For the third straight season and the fourth time in the last five, the Packers will finish the regular season with back-to-back NFC North contests. They will travel a state over to take on the Vikings in a prime-time matchup on New Year's Eve in Week 17 and then return home to face the Bears in the season finale on either Jan. 6 or 7.

A CLOSER LOOK AT THE 2023 OPPONENTS:

		Last Overall	Last Lambeau Field
Home Games	'22 Record	Meeting/Result	Meeting/Result
Saints	7-10	9/12/21, L, 38-3	10/22/17, L, 26-17
Lions	9-8	1/8/23, L, 20-16	1/8/23, L, 20-16
Vikings	13-4	1/1/23, W, 41-17	1/1/23, W, 41-17
Rams	5-12	12/19/22, W, 24-12	12/19/22, W, 24-12
Chargers	10-7	11/3/19, L, 26-11	10/18/15, W, 27-20
Chiefs	14-3	11/7/21, L, 13-7	9/28/15, W, 38-28
Buccaneers	8-9	9/25/22, W, 14-12	*1/24/21, L, 31-26
Bears	3-14	12/4/22, W, 28-19	9/18/22, W, 27-10
Totals	69-67	(.507)	

Last Overall Road Games '22 Record Meeting/Result 3-14 12/4/22, W, 28-19 Bears Falcons 7-10 10/5/20, W, 30-16 Raiders 6-11 10/20/19, W, 42-24 9/22/19, W, 27-16 Broncos 5-12 10/3/21, W, 27-17 Steelers 9-8 9-8 1/8/23, L, 20-16 Lions Giants 9-7 10/9/22, L, 27-22 Panthers 7-10 12/19/20, W, 24-16 1/1/23, W, 41-17 Vikings 13-4 Totals 68-84 (.447)137-151 (.476) Overall + - NFC Wild Card Playoff ^ - NFC Divisional Playoff

Last Meeting at Site/Result

12/4/22, W, 28-19 9/17/17, L, 34-23 12/20/15, W, 30-20 11/1/15, L, 29-10 11/26/17, L, 31-28 11/6/22.1.15-9 12/1/19, W, 31-13 12/17/17, L, 31-24 9/11/22, L, 23-7

NOTES ON THE 2022 OFFENSE

DOPE SH

- The Packers ranked No. 5 in the NFL in average time of possession (31.23) in 2022.
- Green Bay gave up 32 sacks, the seventh fewest in the NFL in 2022 (Tampa Bay was No. 1 with 22). The Packers finished the season strong, allowing 17 sacks from Weeks 7-18, tied for the third fewest in the NFL over that span.
- The Packers finished No. 7 in sacks allowed per pass attempt (5.68 pct.).
- According to TruMedia, the Green Bay offense allowed a pressure rate (pct. of offensive dropbacks where QB was sacked, under duress or hit) of 5.3 pct. in 2022, the eighth lowest in the NFL.
- The 11 TD receptions by rookies during the 2022 retular season were the third most for a single season in team history (12 in 1954 and 13 in 1952).
- WRs Romeo Doubs (42, three) and Christian Watson (41, seven) became the third rookie WR duo in NFL history to each have 40-plus receptions and three-plus TD receptions (Bill Groman, Charley Hennigan, 1960 / Darrin Chiaverini, Kevin Johnson, 1999).
- Watson was the only NFL player to have seven-plus receiving TDs (seven) and multiple rushing TDs (two) in the 2022 regular season.
- According to Elias, Watson was the second rookie in NFL history to post seven-plus receiving TDs and multiple rushing TDs (Chase Claypool, 2020).
- Watson joined Johnny (Blood) McNally (1931) and Don Hutson (1941) as the only Packers with seven-plus receiving TDs and multiple rushing TDs in a season.
- Watson posted the third-most TD receptions by a Packer rookie in team history:

eiving TDs
13
9
7
6
6

Watson and Doubs both finished in the top 10 among NFL rookies in TD receptions in 2022:

Rookie	Receiving TDs
1t. Christian Watson, GB	7
1t. Jahan Dotson, WAS	7
3t. Drake London, ATL	4
3t. Chris Olave, NO	4
3t. George Pickens, PIT	4
3t. Garrett Wilson, NYJ	4
7t. Romeo Doubs, GB, four oth	ners 3

- The only other time the Packers had two rookies with three-plus TD catches was in 1951 (Carlton Elliott and Ray Pelfrey each had five).
- Doubs (t-No. 6, 42) and Watson (t-No. 8, 41) both finished in the top 10 among NFL rookies in receptions in 2022.
- Watson (No. 5, 611) and Doubs (No. 10, 425) also both ranked in the top 10 among NFL rookies in receiving yards this season.

- Watson became just the fourth NFL wide receiver since the 1970 AFL-NFL merger to post 40-plus receptions, 600-plus receiving yards, seven-plus receiving TDs and multiple rushing TDs in a season (Claypool and Tyreek Hill in 2020 / Jerry Rice 1994).
- Watson posted three 100-yard receiving games in 2022, the most by a Green Bay rookie in a season since Billy Howton (five) in 1952. It also tied for the most among NFL rookies in 2022 (Olave and Wilson).
- All three of Watson's 100-yard receiving games during the 2022 regular season came on five or fewer receptions, the most by a Packer since Greg Jennings had four in 2009.
- Watson (Weeks 10-13) joined Randy Moss (1998) as the only NFL rookie WRs with eight scrimmage TDs over a four-game span, per Elias.
- Watson became the sixth rookie in the Super Bowl era with at least eight scrimmage touchdowns in a four-game span (Weeks 10-13), joining Moss and RBs Eric Dickerson (1983), Edgerrin James (1999), Mike Anderson and Clinton Portis (2002).
- Watson became the third rookie in the Super Bowl era with at least seven TD receptions in a four-game span (Weeks 10-13), joining Moss (eight in 1998) and Odell Beckham Jr. (seven TD receptions in 2014).
- Watson became the first Packers rookie to record a TD reception in four straight games (Weeks 10-13) since Howton (five) in 1952.
- Watson ranked No. 4 in the league in yards after the catch per reception (6.73) for the 2022 season (min. 36 rec.).
- Watson finished No. 6 in the NFL in average yards per target (13.8) in 2022 (min. 36 rec.).

IN THE LEAGUE RANKINGS 2022 REGULAR SEASON

GREEN BAY (Team)

CategoryNFC	NFL
Turnover Margin (+2) 6t	12t
Points Scored (21.8)	14
Points Allowed (21.8) 9t	15t
Total Offense (337.9) 8	17
Rushing (124.3) 10	15
Passing (213.6)9	17
Total Defense (336.5)7	17
vs. Rush (139.5)12	26
vs. Pass (197.0) 4	6
Third-Down Offense (39.5%)9	17
Third-Down Defense (37.6%)4	8
Red-Zone Offense (51.9%) 14	24
Red-Zone Defense (53.7%)7	13
GREEN BAY (Individual)	
CategoryNFC	NFL
Passing: Aa. Rodgers (91.1) 8t	15t
Rushing: A. Jones (1,121)5	9
Rec.: Lazard (60)	51t
Rec. Yds.: Lazard (788)16	38
INTs: Alexander (5) 3t	5t

Sacks: Smith (8.5) 16t

27t

THE DOPE SHEET

MORE NOTES ON THE 2022 OFFENSE

- The Packers posted 175-plus rushing yards in five games during the 2022 regular season, tied for No. 3 in the NFL behind only Chicago (eight) and Baltimore (seven). It was the most by Green Bay in a season since 2013.
- RB Aaron Jones registered a career high 1,121 rushing yards in 2022 (No. 9 in the NFL), marking his third career 1,000-yard season and third in the last four seasons (2019-20) to tie John Brockington (three, 1971-73) for the third-most 1,000-yard rushing seasons in franchise history (Jim Taylor, five, 1960-64 / Ahman Green, six, 2000-04 and 2006). According to Stathead. com, only five NFL players had three-plus 1,000-yard rushing seasons from 2019-22 (Josh Jacobs and Derrick Henry, three / Nick Chubb and Dalvin Cook, four).
- Jones has posted three 1,000-yard rushing seasons (2019-20, 2022) on fewer than 250 carries, tied for the second most in NFL history behind only Taylor (four).
- Jones set a career high with 59 receptions during the 2022 season and was one of four RBs in the league (Austin Ekeler, Christian McCaffrey, Jerick McKinnon) with 50-plus receptions and five-plus receiving TDs, the most by Green Bay RB since Green had 57 in 2002.
- Jones joined Ekeler as the only NFL running backs with 50-plus receptions and five-plus receiving TDs in both 2021 and 2022. Jones is the only RB in team history to do it in back-to-back seasons.
- According to Stathead.com, the 59 receptions by Jones tied for the seventh most in a single season by a Packer running back and were the most since Green posted 62 in 2001.
- Jones and McCaffrey were the only players in the NFL for the 2022 season with 1,100-plus rushing yards, 55-plus receptions and five-plus receiving TDs. Jones became the first player in team history to hit all those marks in the same season.
- Jones finished the 2022 season No. 2 among running backs in yards per carry (min. 100 att.):

<u>Player</u>	Rushing Avg.
1. Khalil Herbert, CHI	5.67
2. Aaron Jones, GB	5.26
3. Tony Pollard, DAL	5.22
4. Travis Etienne, JAX	5.11
5. Nick Chubb, CLE	5.05

Among running backs with 850-plus carries, Jones ranks No. 4 in league history in rushing average:

<u>Player</u>	Rushing Avg.	(min. 850 carries)
1. Jamaal Charle	s, KC/DEN/JAC	5.38
2. Nick Chubb,	CLE	5.24
3. Jim Brown, CLE		5.22
4. Aaron Jones	, GB	5.11
5. Gale Sayers,	CHI	5.00
6. Barry Sander	s, DET	4.99

- Jones is one of three NFL players with 5,000-plus rushing yards, 60-plus scrimmage TDs and an average of 5.0-plus yards per carry in the first six seasons of their career (Jim Brown, 1957-62; Adrian Peterson, 2007-12).
- Jones is the seventh player in NFL history with 40-plus rushing TDs (43) and 15-plus receiving TDs (17) in his first six NFL seasons.
- Jones ranks No. 3 on the Packers' all-time rushing list:

Packers	Rushing Yards
1. Ahman Green	8,322
2. Jim Taylor	8,207
3. Aaron Jones	5,284
4. John Brockington	5,024

Jones is the only NFL player with at least 30 rushing touchdowns (31) and 15 receiving touchdowns (16) since 2019. Jones posted three games with 130-plus rushing yards during the 2022 season, tied for No. 2 in the NFL:

Gar	Games With 130-Plus	
Player	Rushing Yards	
1. Josh Jacobs, LV	5	
2t. Aaron Jones, GB	3	
2t. Saquon Barkley, NYG	G 3	
2t. Justin Fields, CHI	3	
2t. Miles Sanders, PHI	3	

- Dating back to 1950, the three games of 130-plus rushing yards by Jones tied for the third most by a Packer in a single regular season, trailing Taylor (four in 1962) and Green (seven in 2003), according to Stathead.com.
- Jones tied for No. 4 in the NFL in 2022 with five 100yard rushing games (Stathead.com).
- In Week 15, Jones (90 rushing yards, 36 receiving yards, one TD) and RB AJ Dillon (36 rushing yards, 35 receiving yards, career-high-tying two TDs) became the first Green Bay RB tandem to each post 35-plus rushing yards/35-plus receiving yards and a TD in the same game since Elijah Pitts and Taylor did so vs. Minnesota on Nov. 6, 1966.
- For the second straight season and the fourth time in franchise history, a RB tandem (Jones and Dillon) both registered 650-plus rushing yards and seven scrimmage TDs in the same season:

	e	5 50 -P	lus Rush Yard	ls/Seven
RB Tan	dem S	crim.	TDs Each In /	A Season
Aaron .	lones/AJ Dillo	n	2022	
Aaron .	lones/AJ Dillo	n	2021	
Jim Tay	lor/Tom Mod	re	1963	
Paul Ho	ornung/Jim Ta	iylor	1960	

- Dillon posted six rushing TDs in Weeks 12-18, tied for No. 1 in the league over that span.
- Dillon had a rushing TD in five consecutive games (Weeks 12-13, 15-17), tied for the fourth-longest streak in team history.
- Jones and Dillon were the only RB tandem with 700plus rushing yards and five scrimmage TDs each during both the 2021 and 2022 seasons (Stathead.com).

2022 GENERAL NOTES

- After having 15 players appear in every game in 2021, Green Bay had 26 players play in every game in 2022, tied with Minnesota for the third most in the NFL (Philadelphia, 27 / Jacksonville, 30). Dating back to 2000, it was the fourth-most Packers to appear in every game behind the 28 that played in 2000, 2014 and 2019).
- The Packers tied for No. 10 in the league (89) for the least amount of penalties in 2022. Under LaFleur, the Packers have never ranked lower then No. 11 (No. 1 in 2021, 69 / t-No. 11 in 2020, 84 / t-No. 9 in 2019, 100).
- From 2019-22, Green Bay ranked No. 4 in the NFL with 342 penalties.
- Since the league went to a 16-game schedule in 1978, below are the best four-year marks by the Packers for penalties (excluding the windows that include 1982 because the strike-shortened year skews the numbers):

	Fewest Penalties Over A
Years	Four-Year Span (Since 1978)
1. 2019-22	342
2t. 1992-95	343
2t. 2010-13	343

For the fourth straight season, Green Bay finished on the postive side of of the turnover margin (plus-two, t-No. 12 in the NFL in 2022). Since 2019, the Packers rank No. 2 in the NFL in turnover margin (plus-34).

NOTES ON THE 2022 DEFENSE

- The Packers allowed 20 or fewer points in each of the final five games of the 2022 season, Green Bay's longest streak since a five-game streak to end the 2019 season.
- Green Bay was one of four teams (Baltimore, Kansas City, N.Y. Jets) to hold 16 opponents under 30 points during the 2022 regular season. It was also a franchise single-season record.
- The Packers' defense finished the 2022 season No. 5 in the NFL in goal-to-go percentage (63.64), No. 8 in third-down percentage (37.63) and No. 10 in first downs/game (18.9).
- Green Bay finished near the top of the league in a few passing-defense categories in 2022:

Team Pass	ing Yards Allowed Per Game
 Philadelphia 	179.8
New Orleans	184.4
3. N.Y. Jets	189.4
Washington	191.3
5. Cleveland	196.2
6. Green Bay	197.0
Team	Interception-Rate Pct.
1. Pittsburgh	3.69
2. Green Bay	3.56
3 San Francisco	3 37
4. New England	3.19
5. Houston	3.07
Teem	Intercentions
<u>Team</u> 1t. Pittsburgh	Interceptions 20
1t. San Francisco	20
	20
3. New England	19
4t. Green Bay	17
4t. Philadelphia	17
4t. Buffalo	17

- Green Bay had 351 return yards on INTs in 2022, No. 2 in the NFL (New England, 383) and the most in a season by the Packers since 2014 (396 yards).
- The Packers posted a season-high four takeaways in Week 17, matching their total from Week 16 at Miami, as they posted back-to-back games with four-plus takeaways for the first time since 2016 (Weeks 14-15). Weeks 14-15 of 2016 was also the last time Green Bay registered three-plus INTs in consecutive games. Green Bay finished tied for No. 11 in the NFL with 24 takeaways in 2022.
- Green Bay scored 28 points off of takeaways in Week 17 of 2022, its most in a game since Oct. 9, 2005, vs. New Orleans (31 points).
- The Packers finished No. 7 in the NFL with 79 takeaway points for the 2022 season (Stats Pass). It marked the fourth straight season Green Bay ranked in the top 10 in takeaway points (No. 9 with 87 in 2019, No. 5 with 93 in 2020 and No. 4 with 102 in 2021).
- Under LaFleur (2019-22), the Packers are 29-3 (.906) when posting seven-plus points off of takeaways.
- The Packers' 12 takeaways during their four-game winning streak (Weeks 13, 15-17) were the most by Green Bay in a four-game span in a season since 2016 (13 in Weeks 14-17).
- In Weeks 7-18, the Packers had 20 takeaways, No. 3 in the NFL over that span (San Francisco, No. 2 with 23 / Dallas, No. 1 with 26).
- Green Bay's defense led the league in fourth-quarter interceptions in 2022:

	Fourth-Quarter
Team	Interceptions
1. Green Bay	11
2. Dallas	10
3t. Buffalo	9
3t. Miami	9

10

- Green Bay's 11 fourth-quarter INTs in 2022 also tied for the most by the Packers in a season dating back to 2000 (2008). It was also the most fourth-quarter INTs by an NFL team since the 2018 Chicago Bears (11).
- Green Bay recorded an INT on each of the Dolphins' final three drives in Week 16, a feat not done by the Packers since Sept. 24, 2000, at Arizona.
- CBs Jaire Alexander (t-No. 5, five) and Rasul Douglas (t-No. 11, four) were the only CB combo in the league in 2022 to each have four-plus INTs. It was the first time since 2011 (four players) that the Packers had multiple players with four-plus INTs.
- Alexander and Douglas were both tied for the most fourth-quarter INTs in the NFL last season:

Fourth-Quarter		
Player	Interceptions	
1t. Jaire Alexander, GB	4	
1t. Rasul Douglas, GB	4	
1t. DaRon Bland, DAL	4	
4t. Four Players	3	

Dating back to 2021, Douglas leads the league in fourth-quarter INTs:

Player	Fourth-Quarter INTs (Since 2021)
1. Rasul Douglas, GB	6
2t. C.J. Gardner-Johnson, PHI	5
2t. Jordan Poyer, BUF	5
2t. Justin Simmons, DEN	5
2t. L'Jarius Sneed, KC	5
6t. Jaire Alexander, GB, seve	n others 4

- Douglas had four-plus INTs in both of the last two seasons (2021-22), becoming the first Packer to accomplish the feat since CB Tramon Williams in 2010-11. Douglas is one of six NFL defensive backs with at least four interceptions in each of the past two seasons.
- In 2022, Douglas set career highs in tackles (76) and solo tackles (53), and tied his career high from the 2021 season with 13 passes defensed.
- Alexander tied for No. 2 in the NFL last season with two INT returns of 20-plus yards (Stats Pass).
- LB Preston Smith recorded team highs in sacks (8.5) and QB hits (20) during the 2022 regular season. According to TruMedia, Smith tied for No. 10 among linebackers in QB hits.
- Smith posted his fifth season with eight-plus sacks, tied for the seventh most in the NFL since 2015.
- Smith entered the league in 2015 and has posted fourplus sacks in each of his first eight seasons. According to Stathead.com) Smith is one of six players to record four-plus sacks in every season from 2015-22 (Aaron Donald, Carlos Dunlap, Justin Houston, Cameron Jordan, Khalil Mack).
- LB Quay Walker led the Packers with 119 total tackles, the fifth most by a Green Bay rookie since 1975 (Johnnie Gray, 123 in 1975 / Nick Barnett, 134 in 2003 / A.J. Hawk, 155 in 2006 / Rich Wingo, 166 in 1979). Walker finished No. 2 among NFL rookies in tackles and posted five-plus tackles in 16 games, tied for the most among rookies in 2022.
- Walker led the team, was No. 2 among rookies and was tied for No. 6 in the NFL in 2022 with three forced fumbles.
- S Darnell Savage posted the first INT return for a TD in his career (75-yarder in the first quarter) in Week 17. It was the longest INT return TD by a Packer since CB Casey Hayward's 82-yarder vs. Chicago on Nov. 9, 2014.

SPECIAL TEAMS NOTES

- The Packers ranked No. 3 in the NFL in average starting field position after kickoffs (26.7) for the 2022 season.
- Green Bay led the league in a couple of kickoff-return stats in 2022:

_	
Team	Kickoff Return Yards
1. Green Bay	1,205
Indianapolis	1,197
Chicago	996
Cleveland	943
5. Minnesota	920

Team	Kickoff Return Average	
1. Green Bay	25.6	
Indianapolis	27.8	
Chicago	26.2	
4. Detroit	26.1	
5. Minnesota	920	

- The Packers posted a kickoff return for a TD and an interception return for a TD in the same game (Week 17) for only the second time in franchise history (Oct. 30, 1967, at St. Louis; Herb Adderley INT TD and Travis Williams KR TD). Green Bay became the first NFL team to have both in a first quarter since Tampa Bay did so vs. Atlanta on Dec. 16, 2007.
- According to the Elias Sports Bureau, in Week 17 the Packers became the first team in NFL history to have a kickoff return TD of 105-plus yards and an INT return TD of 75-plus yards in the same game.
- CB Keisean Nixon finished the 2022 season leading the NFL in kickoff return yards and kickoff return average (min. 25 att.):

<u>Player</u> 1. Keisean Nixon, GB	Kickoff Return Yards 1,009 (35 returns)
2. Kene Nwangwu, MIN	920 (35 returns)
3. Jerome Ford, CLE	723 (30 returns)
4. Dallas Flowers, IND	715 (23 returns)
5. Marcus Jones, NE	645 (27 returns)

	Kickoff Return Average	
Player	(Min. 25 Returns)	
1. Keisean Nixon, GB	28.8 (35 returns)	
2. Kene Nwangwu, MIN	26.3 (35 returns)	
3. Jerome Ford, CLE	24.1 (30 returns)	
4. Marcus Jones, NE	23.9 (27 returns)	

- Nixon became just the third player in team history to lead the NFL in kickoff return yards (Al Carmichael in 1956 and 1957, Dave Hampton in 1971).
- Nixon became the fourth player since the 1970 AFL-NFL merger to post 1,000-plus yards on 35 or fewer kickoff returns, joining Cordarrelle Patterson (2015, 2020), Joe McKnight (2011) and Alvin Haymond (1970).
- Nixon finished No. 1 in team history in single-season kickoff return average (min. 30 returns):

Kickoff Return Average	
Packer	(Min. 30 Returns)
1. Keisean Nixon, 2022	28.8 (35 returns)
2. Dave Hampton, 1971	28.6 (46 returns)
3. Al Carmichael, 1956	28.1 (33 returns)
4. Randall Cobb, 2011	27.7 (34 returns)

- Nixon posted a career-long 105-yard kickoff return for a TD in Week 17, the first kickoff return TD by a Packer since WR Randall Cobb's 108-yarder on Sept. 8, 2011, vs. New Orleans. Nixon's 105-yard TD return was the third-longest kickoff return in team history behind Cobb's 108-yarder and Carmichael's 106-yard TD vs. Chicago on Oct. 7, 1956.
- According to Elias, Nixon was the only Packer to post a 90-plus-yard kickoff return in back-to-back games over the last 45 seasons and became only the third NFL player to accomplish that feat in back-to-back games in the same season over that time span (Tony Horne, 1999; Byron Hanspard, 1997).
- Nixon posted seven consecutive games with 90-plus kickoff return yards on five or fewer returns (Weeks 10-13, 15-17) the second-longest streak in NFL history:

	90-Plus Kickoff Return Yards
Player	On Five Or Fewer Returns
1. Glyn Milburn	, DET, 1996 8
2. Keisean Nixo	n, GB, 2022 7
3t. Josh Cribbs,	CLE, 2007 6
3t. Tamarick Va	iover, KC, 1996-97 6
5t. Three other	5 5

- In 2022, Nixon posted a league-best six games with 100-plus yards on kickoff returns, tying Hampton (1971) for the most in a season by a Packer (since 1950). Nixon's six were the most by an NFL player since 2013 (Patterson, eight; Devin Hester, six).
- Nixon led the league with five kickoff returns of 50-plus yards on the season (no other player had more than two), the most by a Packer in a season since 2000 and the most by an NFL player since Jets WR Andre Roberts in 2018 (six). All five of Nixon's returns came in Weeks 12-18.
- According to Stathead, Nixon's streak of four consecutive games with 100-plus yards on kickoff returns (Weeks 10-13) tied for the longest by a Packer (WR Steve Odom, four straight, 1975) since 1941.
- Nixon posted a kickoff return of 30-plus yards in seven straight games (Weeks 11-13, 15-18), the longest streak by a Packer dating back to 2000 and the longest in the NFL since Andre Roberts (seven straight) in 2018.
- Nixon tied for No. 4 in the NFL with 21 kickoff returns of 20-plus yards during the 2022 season (Stats Pass).

THE COLD MONTHS

- Green Bay was 4-1 (.800) in December/January in 2022, making it one of eight NFL teams with one or fewer losses in those months in the regular season.
- The Packers are 18-2 during the regular season in December/January under Head Coach Matt LaFleur, a .900 winning percentage that ranks No. 1 in the NFL since 2019 (Kansas City is No. 2 at 19-3, .864).
- Since 2010, the Packers own the league's best regularseason record in December and January at 47-16 (.746).
- The Packers won 15 consecutive games in December (Week 13 of 2019 - Week 16 of 2022), the secondlongest such streak in NFL history. The only team with a longer streak of December wins was the Chargers, who won 18 straight in the calendar's final month in 2006-2009 (Elias Sports Bureau).
- Green Bay is 10-1 (.909) at Lambeau Field under LaFleur in December/January, tied for No. 1 in the NFL (Kansas City) in those months since 2019. In those 11 contests, Green Bay scored 29.3 points per game (No. 2 in NFL) and allowed 16.8 points per game (No. 5 in NFL).

2022 HONORS

PRO BOWL

THE DOPE SHE

- CB Jaire Alexander was named to the Pro Bowl Games for the 2022 season.
- Alexander earned his second Pro Bowl honor (2020) in his fifth NFL season, becoming the 13th defensive back in franchise history to be named to multiple Pro Bowls.
- According to Stathead.com, he is the sixth Packer defensive back to earn multiple Pro Bowl honors in the first five years of his career and the first since S Nick Collins (2008-09).
- G/T Elgton Jenkins was named to the Pro Bowl as a replacement for Philadelphia Eagles G Landon Dickerson, who was particpating in the Super Bowl
- Jenkins earned his second trip to the Pro Bowl (2020) in just his fourth season in the league.

ALL-PROS

- CB Keisean Nixon was selected first-team All-Pro by The Associated Press, becoming the first Packer kick returner to earn a spot on the AP All-Pro team since it added the position in 1976.
- Nixon received 44 of 50 first-place votes for kickoff returner. His 136 total points bested Minnesota's Kene Nwangwu, who made the second team with 27 points.
- Alexander was named second-team All-Pro by the AP, marking his second selection to AP's second team (2020).
- Alexander (62 points) received 16 first-place votes, finishing third at corner behind Sauce Gardner (136,
- Alay and Patrick Surtain (79, 20).
 Alexander joined Charles Woodson (four) and Herb Adderley (seven) as the only Packers cornerbacks to be named to multiple AP All-Pro teams.

ALL-NFL, ALL-NFC AND ALL-ROOKIE

- Nixon was named to the All-NFL and All-NFC teams by the Pro Footbal Writers of America as a kick returner, becoming just the second kick returner in franchise his tory to be selected to the All-NFL teams by the PFWA (KR Roell Preston in 1998)
- Alexander was named to the PFWA's All-NFC team for
- the second time in his career (2020). LB **Quay Walker** was named to the PFWA's All-Rookie team, the first Packer rookie to be selected to the team since 2019. Dating back to 1974, Walker is the eighth Packers LB to make the team, joining John Anderson (1978), Brian Noble (1985), Wayne Simmons (1993), Na'il Diggs (2000), Nick Barnett (2003), A.J. Hawk (2006) and Clay Matthews (2009).

JONES NOMINATED FOR TWO AWARDS

- RB Aaron Jones was named as one of eight finalists for the 2022 Art Rooney Sportsmanship Award. The award is presented each year to an NFL player who best demonstrates the qualities of on-field sportsman-ship, including fair play, respect for the game and opponents, and integrity in competition.
 It marked Jones' first year as a finalist but second year as the Packers' nominee
- as the Packers' nominee.
- A panel of former players from the NFL Legends Community (Warrick Dunn, Larry Fitzgerald, Curtis Martin and Leonard Wheeler) selected the eight finalists from the 32 NFL club nominees.
- For the second consecutive year, Jones was the team's nominee for the NFL's Walter Payton Man of the Year Award. Considered one of the league's most prestigious honors, the award recognizes an NFL player for outstanding community service activities off the field, as well as excellence on the field.
- All 32 team winners were highlighted as nominees and recognized for their important work during the weekend leading up to Super Bowl LVII. The 2022 Walter Payton NFL Man of the Year was announced during NFL Honors, a prime-time awards special that aired the Thursday before Super Bowl LVII, on NBC. All 32 nominees received up to a \$40,000 donation in their name to their charity of choice. The winner of the Walter Payton NFL Man of the Year award received a \$250,000 donation to the charity of his choice.
- Jones has been a constant presence in the community dating back to his time in high school and college, and especially since coming to Green Bay in 2017. Having grown up with two parents in the U.S. Army and with other loved ones who have served, causes affiliated with the military are particularly important to Jones. 12

During his time in Green Bay, he's been a big part of the Packers' Salute to Service efforts, from sending videos to veterans to speaking to youth at military academies and taking part in events like the team's Huddle for Heroes aimed at honoring veterans. He's visited servicemembers in the hospital and visited military bases.

- Jones also has been involved with numerous programs and charities that benefit kids including events at the Boys & Girls Club, both in Green Bay and in Milwaukee, and he hosts football camps during the offseason in El Paso and Wisconsin. Jones also visits children in the hospital or those who are facing health issues, whether in person or over video chat, and has highlighted them and their courage through the My Cause My Cleats campaign.
- campaign. He has taken his community involvement to the next level in recent years by building upon the work of his foundation, the A&A All the Way Foundation, with his twin brother, Alvin. The A&A All the Way Foundation is dedicated to making an impact in the lives of children through charitable giving and action and executes events that inspire, educate and promote unity and diversity across multiple communities diversity across multiple communities.

PLAYERS OF THE WEEK/MONTH

- Nixon was named NFC Special Teams Player of the Week for games played in Week 17.
- Nixon recorded a 105-yard kickoff return for a touch-down in the Packers' 41-17 win over Minnesota. It marked the longest kickoff-return TD in the NFL last season.
- It was Nixon's first career Special Teams Player of the Week award
- It was the 17th time a Packers returner had been named Special Teams Player of the Week and the first since WR Trevor Davis in Week 14 of 2017.
- Nixon was the fourth former South Carolina cornerback to win a Player of the Week award and the first since Johnathan Joseph was named Defensive Player
- of the Week in Week 6 of the 2017 season. WR Christian Watson was named NFL Offensive Rookie of the Month for November.
- Watson registered 14 receptions for 289 yards (20.6 avg.) and six TDs in the month of November, the most touchdown receptions among all players that month.
- Watson was the third Green Bay rookie to win Offensive Rookie of the Month honors, joining running backs Samkon Gado (November 2005) and Eddie Lacy (October 2013)
- Watson became the second former North Dakota State player to win a Rookie of the Month award, joining QB Carson Wentz (September 2016).
- Watson was named Pepsi NFL Rookie of the Week for Week 10 after recording four receptions for 107 yards (26.8 avg.) and three touchdowns.
- Watson was the fourth Packers wide receiver to win the honor, joining Greg Jennings (Week 3, 2006), James Jones (Week 8, 2007) and Romeo Doubs (Week 3, 2022)
- P Pat O'Donnell was named NFC Special Teams Player of the Week for games played in Week 3. O'Donnell punted seven times with a 48.4-yard average (44.7 net) and placed a career-high five punts inside the 20-yard line in the Packers' win over Tampa Bay.
- This was O'Donnell's first career Special Teams Player of the Week award and he joined Craig Hentrich (Week 11, 1994) and Tim Masthay (Week 8, 2010; Week 13, 2011; Week 2, 2012) as the third Packers punter to earn the honor.
- WR Romeo Doubs was named Pepsi NFL Rookie of the Week for Week 3. Doubs posted eight receptions on eight targets for 73 yards (9.1 avg.) and his first career TD.
- Doubs was the first player out of the University of Nevada to be named Rookie of the Week.
- Jones was voted the FedEx Ground NFL Player of the Week for Week 2 via fan vote.
- It was the fifth time Jones won the award, tying RB Ahman Green for the most Ground awards by a Packer.
- Since 2017, when Jones entered the league, he is tied for fourth-most Ground wins with Alvin Kamara and Joe Mixon. Only Derrick Henry (15), Dalvin Cook (six) and Jonathan Taylor (six) have more in that timeframe.

THE DOPE SHEET

CONSECUTIVE-SELLOUT STREAK

Due to health-and-safety concerns, the Packers made the decision to first not have fans at home games and then to sell a limited number tickets to a few home games in 2020 due to the pandemic, which put a pause to the franchise's sellout streak. The Packers were happy to welcome back full crowds for the 2021 season and after Week 18 against the Detroit Lions in 2022, the sellout streak moved to 365 regular-season games at Lambeau Field (not including replacement games).

- The league's longest-tenured stadium, Lambeau Field is hosting its 66th season of football in 2022. For the victory over Seattle in the Divisional round of the 2019 playoffs, 78,998 Packers fans filled Lambeau Field for the second-highest paid attendance in stadium history (79,704 in the Divisional round of the 2014 playoffs versus Dallas).
- Across American professional sports, only Boston's Fenway Park (1912) and Chicago's Wrigley Field (1914) have longer tenures.

BREAKING DOWN THE ROSTER

The Packers have a 53-man roster that is composed of 25 offensive players, 25 defensive players and three specialists.

- Of the 53 players on Green Bay's roster, 40 of them (75.5 percent) were draft picks, including 35 selected by the Packers (66.0 percent).
- Green Bay has eight players that were drafted in the first round and all were selected by the Packers.
- Green Bay has 13 players on the roster that began their careers as undrafted free agents, including five who originally signed with Green Bay.
- 41.5 percent of the players (22 of 53) on Green Bay's roster entered the league as a sixth-round or seventhround pick or as an undrafted player.
- Of the 53 players on the roster, 48 of them (90.6 percent) are 28 years old or younger (as of Sept. 10) and 24 players (45.3 percent) are 24 years old or younger.

PRONUNCIATION GUIDE

PLAYERS

Jaire Alexander	ji-air
David Bakhtiari	bock-tee-R-ee
Corey Ballentine	BAL-en-tine
Keshawn Banks	KEY-shawn
De'Vondre Campbell	duh-VONN-dray
Anders Carlson	ON-ders
Josiah Deguara	duh-gwa-ruh
Romeo Doubs	DOBBS
Rasul Douglas	rah-sool
Kingsley Enagbare	ee-nag-BAR-ee
Innis Gaines	IN-iss
Broughton Hatcher	BRAW-ton
Elgton Jenkins	EL-ton
Dallin Leavitt	DAL-in LEV-it
Alex McGough	ma-goo
Tarvarius Moore	tuh-VAIR-ee-us
Yosh Nijman	. (rhymes with Josh) NY-man
Keisean Nixon	KEY-shawn
Kenneth Odumegwu	oh-doo-MAY-goo
Matt Orzech	0R-zick

- Of the 53 players on the roster, 42 of them (79.2 percent) played collegiately in the "Power Five" conferences (ACC, Big 10, Big 12, Pac-12 and SEC).
- The conference most represented on the roster is the SEC with 15 players while the Big Ten ranks No. 2 with 11 players.

GREEN BAY'S ROSTER	
BY AGE (as of Sept. 10) 21-24 25-28 29-32 33-plus	24 players 24 players 5 players 0 players
BY EXPERIENCE R-1 2-3 4-5 6-9 10-plus	17 players 14 players 13 players 8 players 1 players
BY DRAFT ROUND 1st 2nd/3rd 4th/5th 6th/7th Undrafted	8 players 11 players 12 players 9 players 13 players
BY COLLEGIATE CONFERENCE SEC Big Ten ACC Big 12 Pac-12 Mountain West NCAA Division I FCS NCAA Division II/III Conference USA MAC American Independents Sun Belt *playes credited with last college they playt	15 players 11 players 6 players 4 players 3 players 3 players 1 players 1 players 0 players 0 players 0 players 0 players 0 players

COACHES/FRONT OFFICE

Rich Bisacciabis-SOTCH-ee-uh
Tom ClementsKLEMM-ints
Wendel DavisWEN-del
Ryan Downard DOWN-erd
Ramsen Golpashin
Rob Grosso GROW-so
Matt LaFleurla-flew-er
Mark Lovat
Ryan Mahaffey muh-HAFF-ee
Kirk Olivadottiah-luh-vuh-DOT-ee
Jason Rebrovichreb-row-vitch
Adam Stenavich STEN-uh-vitch

BRIAN GUTEKUNST INTERVIEWS

One-on-one interviews with Gutekunst should be arranged through Jason Wahlers (920-569-7210).

MATT LaFLEUR PRESS CONFERENCES

- During the regular season, LaFleur generally will be available in-person to media in the media auditorium on Monday, Wednesday, Thursday, Friday and after games.
- One-on-one interviews with LaFleur should be arranged through Jason Wahlers (920-569-7210).

PLAYER INTERVIEWS

E DOPE SH

- During the regular season, players on the active roster will be availble in-person to media in the locker room generally on Monday, Wednesday, Thursday, Friday and following games.
- All interviews with players on the practice squad or injured reserve need to be requested and approved through the communications department.
- At the conclusion of all games, players will be made available following the NFL's standard "cooling-off" period.
- Any requests to interview players other than on the aforementioned days should be directed to a member of the Packers' communications department.

ASSISTANT COACH AVAILABILITY

- Coordinators Adam Stenavich (offense), Joe Barry (defense) and Rich Bisaccia (special teams) – will continue to serve as primary spokesmen in their respective areas.
- During the regular season, coordinators will be available in-person to a limited number of media in the media auditorium once a week. Offensive and defensive position coaches generally will be available inperson. Specific availability will be included in our weekly advisory.
- Following games, LaFleur will be the only coach available to the media.
- Position coaches are available for questions on specific players and their position group only. Broader interview topics need to be directed to the respective coordinators.
- No assistant coach should be contacted directly by telephone (at his desk, home or on his cell phone), or by email. All interviews must be arranged through the communications department.
- Sarah Quick (920-569-7213) serves as the primary contact for assistant coaches. In her absence, feel free to contact another member of the communications staff.

PRACTICE ACCESS, PHOTOGRAPHY AND SOCIAL-MEDIA GUIDELINES

- During the regular season, practices will be open to local media who regularly cover the team for designated periods during the beginning of each session. Also as in prior years, photo/video opportunities will be limited to the beginning portions of practice.
- The team reserves the right to limit photography/ video to certain periods for competitive reasons. This restriction applies to both training-camp and regularseason practices.
- During practice periods in which B-roll and still photography are NOT permitted, the media may not utilize camera phones, either. The communications staff will alert the media of the permissible "shooting" periods before and during each practice.
- Video of practice or press conferences by an individual

or media outlet can be posted on social-media sites in compliance with the NFL online-content policy.

- No live-streaming or live broadcast of practice or press conferences or open locker room is permitted by an individual or media outlet at any time on any platform.
- NO entries about specific schemes, personnel groupings or anything that might be related in any way to game planning. If you have ANY questions about this, please ask a member of the Packers' communications staff before posting.
- NO entries regarding "football communications," including specific exchanges between coaches and players that might be overheard. Acknowledgement that the conversation occurred is acceptable, but we ask that the details of the conversation be withheld.
- NO detailed speculation as to the potential nature or severity of an injury. Once again, acknowledging that an injury occurred and providing general details (i.e., "right leg ..." or "left wrist ...") is permitted, but anything beyond that would be purely speculative and possibly inaccurate.
- Media are NOT permitted to photograph or shoot b-roll of injured players rehabbing on the practice field.
- Photographers (video and still) are asked to avoid filming, photographing, printing and/or airing any shots of any injury situation, while the injury occurs, while trainers attend to/treat the injured player, and while the player is leaving the field, either on his own or with aid. This includes minor injuries.
- Tripods are not allowed to be used while filming from the sideline.

NFL ONLINE-CONTENT POLICY

Accredited Organizations may supplement its traditional media distribution platform (e.g., newspaper, television, radio) with other new media distribution platforms that it controls (e.g., websites, official social media accounts, applications, podcasts), provided that, with respect to such new media distribution platforms: (i) any use of film or video or digital still images is limited to a reasonable amount or number (as applicable), and used only to illustrate or support news and editorial coverage of the Game or Event (as opposed to use in connection with or on commercial products (e.g., apparel, posters, commemorative programs, or other types of souvenir or other merchandise, or sponsored content) purposes; (ii) any use of film or video or digital still images is not used to create Simulated Video of game action; (iii) no video of game action is used (except that, if the Accredited Organization is a television broadcaster, Game or Event highlights may be shown as part of a single, non-archived, online "simulcast" of any regularly scheduled television news programming the Accredited Organization may broadcast, provided it adheres to the limits on such broadcasts set forth below); and (iv) use of non-game audio and video content obtained as a result of credentialed card access (e.g., press conferences, training camp, practice and/or interviews at NFL venues or events): (1) must be limited to 90 seconds maximum per day (180 seconds maximum -- 90 seconds per Member Club -- in two-Member Club markets), (2) may not be posted or streamed "live" or in real time in any form or medium and may not be archived (i.e., made available for on-demand public access for more than 24 hours after posting, etc.), (3) may appear only in an editorial context (i.e., no sponsorship, merchandising or advertising integrated with or around the content, including digital advertising, etc.), and (4) must be accompanied by links back to NFL.com and to the applicable Member Club's web site.

THE DOPE SHEET

INJURY INFORMATION

All injury information will be issued by Head Coach Matt LaFleur. Please do not address injury questions to another coach or staff member.

CELL PHONES

The team does not tolerate cell-phone distractions at practice. Please set all phones to off or vibrate. Phone conversations are strongly discouraged, but if necessary, should be conducted well away from the field.

POOL REPORTER

As assigned by the Professional Football Writers of America (PFWA), the Green Bay pool reporter for this season is Rob Demovsky of ESPN.com.

MISCELLANEOUS

- All items brought to practice (cameras, bags, tripods, equipment, etc.) should be stored against the wall, away from the field, for safety reasons.
- Food is not allowed during practice.
- Any equipment not stored should be held at all times; when avoiding oncoming action, it is important that anything in your possession moves as you move.
- No players or coaches may be actively engaged in conversation or interviewed while practice is in progress.

CREDENTIALS

All credential requests may be requested through Sarah Quick, assistant director of communications, via email: quicks@packers.com. Credentials will not be mailed, unless the requesting outlet provides a FedEx or UPS number, and if scheduled in advance, should be picked up in person at the Packers' corporate offices, located in the Lambeau Field Atrium. Credentials not obtained prior to gameday will be left at Media Will Call on the south side of the stadium near the Invisalign Gate. Media Will Call opens three hours prior to kickoff.

PHOTO CREDENTIALS

Photo credentials will not be issued to freelance photographers unless on a specific assignment from an accredited organization. Credentials are not provided to "grips" due to space limitations.

STADIUM ACCESS

Please enter through the loading dock/security entrance with your 2023 non-gameday credential. Those with a simplex card can enter through the media workroom entrance. Please email Sarah Quick (quicks@packers.com) if a day pass is needed.

GAME-CREDENTIAL DEADLINES

- Following are credential application deadlines for the Packers' regular-season games. All written requests should be directed to Sarah Quick via email at quicks@ packers.com.
- ▶ at Atlanta Falcons Monday, Sept. 11 by 10 a.m.
- vs. New Orleans Saints Wednesday, Sept. 20 by 5 p.m.
- vs. Detroit Lions Monday, Sept. 25 by 5 p.m.
- ▶ at Las Vegas Raiders Monday, Oct. 2 by 10 a.m.
- ▶ at Denver Broncos Monday, Oct. 16 by 10 a.m.
- vs. Minnesota Vikings Wednesday, Oct. 25 by 5 p.m.
- vs. Los Angeles Rams Wednesday, Nov. 1 by 5 p.m.
- ▶ at Pittsburgh Steelers Monday, Nov. 6 by 10 a.m.
- ▶ vs. Los Angeles Chargers Wednesday, Nov. 15 by 5 p.m.
- ▶ at Detroit Lions Friday, Nov. 17 by noon.
- vs. Kansas City Chiefs Wednesday, Nov. 29 by 5 p.m.
- at New York Giants Monday, Dec. 4 by 10 a.m.
- ▶ vs. Tampa Bay Buccaneers Wednesday, Dec. 13 by 5 p.m.
- at Carolina Panthers Monday, Dec. 18 by 10 a.m.
- at Minnesota Vikings Monday, Dec. 25 by 10 a.m.
- vs. Chicago Bears Wednesday, Dec. 3 by 5 p.m.

CURRENT ALPHA ROSTER

NAME PODE NT WT DBIE DATE DATE DATE DATE 23 Ascander, June C5 - 2061 Accinery Charolow Charolow No. D1-16 33 Adderson, Zayne S S - 2061 Accinery Sam Mate, O.C., Datil. W.23 (But.). 44 Brooks, Karl L6 S - 226 SAZ2000 R Mumescia Fort Myers, Fia. FA-21 7 Carlson, Anders K K - 5719 Fort Myers, Fia. FA-21 7 Carlson, Anders K - 65 218 Fort Myers, Fia. FA-21 7 Carlson, Anders K - 65 228 Fort Myers, Fia. FA-21 7 Carlson, Marter D - 62 23 Carlson, Marter Dicus, Finantia Dicus, Finan	2023 Green Bay Packers ALPHABETICAL ROSTER (as of 9/5/2023)													
23 Alceander, Jaine CB 501 Ford Ford Birgham Young Starbury Park, Ulan Other Other 69 Barkhian, David T F-4 310 90011991 11 Colorado San Mateo, Calif. D4-13 69 Campbell, DeVionte LB 8-4 San Mateo, Calif. D4-13 71 Cariston, Andres K 6-2 San Mateo, Calif. D4-23 71 Cariston, Andres K 6-2 San Mateo, Calif. D6-2-3 72 Cariston, Andres K 6-2 San Mateo, Calif. D5-2-3 73 Cariston, Andres K 6-2 San Mateo, Calif. D5-2-3 74 Doluto, Romeo WR 6-2 4-7 San Mateo, Calif. D4-2 74 Doluto, Romeo WR 6-2 4-7 San Mateo, Calif. D4-2 74 Holins, Justin B 6-2 San Mateo, Calif. D4-2 San Mateo, Calif. D4-2 75 Mand	NO.	NAME	POS	HT	WT	DOB			HOMETOWN	HOW ACQ				
69 Bakhtain, David T 6-3 90 Sam Maley, Calif. De1-3 91 99 Granpbell, DeVondre IK = 4-232 7/11993 R Minnesota Fort Myers, Ra. FA-21 17 Cartson, Anders K = 5-23 8 Montesota Fort Myers, Ra. FA-21 17 Cartson, Anders K = 5-23 8 Montesota Disc.23 Disc.23 17 Cartson, Anders K = 4-230 J0/2000 R Forda Forda<														
94 Brooks, Karl DL 6-3 296 Structure Display Balance Display 95 Carabok, Anders K 6-5 219 6/16/1998 R Auturn Colorado Springs, Colo. Dis-23 97 Clark, Kerny D. 6-3 14 10/1998 R Auturn Colorado Springs, Colo. Dis-23 97 Clark, Kernet B. 4-23 10/1499 R Fordia Stockinge, Calif. Dis-23 97 Dougs, Romeal W 2-2 249 11/10/1497 4 Concinental Folson, Calif. Dis-20 97 Dougs, Romeal W 2-2 249 11/12/1090 R Mississipi Stock Carolina Attack S.J. Dis-22 Conc. Dis-23 Stock Carolina Attack S.J. Dis-22 Conc. Dis-23 Stock Carolina Attack S.J. Dis-22 Dis-22 Stock Carolina Attack S.J. Dis-23 Stock Carolina Dis-23 Dis-23 Dis-23 Dis-23 </td <td>39</td> <td></td> <td>S</td> <td>6-2</td> <td>206</td> <td>1/3/1997</td> <td>1</td> <td>Brigham Young</td> <td>Stansbury Park, Utah</td> <td>W-23 (Buf.)</td>	39		S	6-2	206	1/3/1997	1	Brigham Young	Stansbury Park, Utah	W-23 (Buf.)				
99 Campbell, De Vonder LB 6-4 232 7/17/1993 6 Munescia Fort Myers, Ra. F.A-21 71 Carlson, Anders K. 6 5 219 K1741998 6 Auburn Colorado, Springs, Colo. OB-23 72 Carlson, Sinith E. 22 218 71/41998 8 PCLA Rialto, Calif. D1-16 75 Cox Jr., Brenton LB 6-4 220 1/30/2000 R Fonda Stockhridge, Ga. FA-23 71 Douts, Rome WR 6-0 247 32/1998 4 Boston College Cirkon, Mass. D2-20 72 Douts, Rome WR 6-247 32/1998 4 Boston College Cirkon, Mass. D2-22 74 Holins, Knigsby LS 6-248 11/22/0109 South Carolina Attaunt. New Hope, Aa. FA-23 74 Holins, Justin LB 6-5 248 11/22/0109 South Carolina Attaunt. New Hope, Aa. FA-23 74 Jenniss, Antony S 6-02 05 122/1998 R Moss State Cirkon, Mass. W-22 (LAR) 74 Jenniss, Antony S 6-20 05 11/22/1098 Maiora Attau	69	Bakhtiari, David	Т	6-4	310	9/30/1991	11	Colorado	San Mateo, Calif.	D4a-13				
17 Carlson, Anders K 6-5 219 6/16/1989 R Auburn Colorado Springs, Colo. DB-23 70 Cark, Korn DL 6-3 141 10/1995 Cark, Korn DL 6-2 10 10 5-2-3 5-2-3 5-2-3 5-2-3 5-2-3 5-2-3 5-2-3 5-2-3 5-2-3 5-2-3 5-2-3 5-2-3 5-2-3 5-2-3 5-2-3 5-2-3 5-2-3 5-2-3 5-2-3 5-2-3 5-2-3 5-2-3 5-2-3 5-2-3 5-2-3 5-2-3 5-2-3 5-2-3 5-2-3 5-2-3 5-2-3 5-2-3 5-2-3 5-2-3 5-2-3 5-2-3 5-2-3 5-2-3 5-2-3 5-2-3 5-2-3 5-2-3 5-2-3 5-2-3 5-2-3 5-2-3 5-2-3 5-2-3 5-2-3 5-2-3 5-2-3 5-2-3 5-2-3 5-2-3 5-2-3 5-2-3 5-2-3 5-2-3 5-2-3 5-2-3 5-2-3 5-2-3 5-2-3 5-2-3 5-2-3 5-2-3	94	Brooks, Karl	DL	6-3	296	5/8/2000	R	Bowling Green	Lansing, Mich.	D6a-23				
97 Clark, Kenny DL 6-3 314 104/1995 6 UCLA Ratio, Calif. D1-16 57 Gox Jr., Brenton LB 6-4 250 7100/2000 R Pennstate Cincinnati Fide.co. Gal. A-23 28 Dilon, AJ BB 6-0 244 712/1984 4 Boston College Groton, Mass. D2-20 29 Douglas, Resul D8 6-2 204 413/2000 Newada Los Angeles, Calif. D4-22 20 Fortf, Rudy S 6-2 210 171/1984 7. McImpan Parares Fide.co. D4-22 20 Fortf, Rudy S 6-1 220 Fortf, Rudy S 6-1 250 171/1984 7. Multrm Parase Fide.co. D1-1-19 171/199 7. Multrm Parase Fide.co. D1-1-19 D1-1-19 D1-1-19 D1-1-19 D1-1-19 D1-1-19 D1-1-19 D1-1-19 D1-1-19	59	Campbell, De'Vondre	LB	6-4	232	7/1/1993	8	Minnesota	Fort Myers, Fla.	FA-21				
8 Clifford, Sean DB 6-2 218 7/14/1998 Penn State Cincinnati Obion DB 20 Dillon, AL RB 6-2 238 2/14/1997 4 Cincinnati Folson, Calit. D3-20 20 Dillon, AL RB 6-2 218 4/13/2000 2 Nevada Los Angeles, Calit. D4-23 20 Dougis, Romeo WR 6-2 208 4/13/2000 2 South Carolina Attanta, Ga. D5-22 20 Ford, Rudy S 6-2 201 1/1/1994 Auburn New Hope, Ala. DF-22 27 Gary, Rashan LB 6-5 277 12/21997 S Michigan Paramus, N.J. D1-1-19 36 Johnson JL, Anthony S 6-2 205 12/21999 R rows State S.J. Petersburg, Fa. D7-23 37 Johnson JL, Anthony S 6-2 205 12/21999 R rows State S.J. Petersburg, Fa. D7-23 38 Johnson JL, Anthony S 6-2 205 11/2/2000 R South Carolina JL. D.S. 39 <	17	Carlson, Anders	K	6-5	219	6/16/1998	R	Auburn	Colorado Springs, Colo.	D6b-23				
57 Cox, Jr., Brenton LB 64.4 250 1302000 R Florida Stockhridge, Ga. FA-23 28 Dilon, AJ. RB 6-0.247 572/1986 4 Boston College Groton, Mass. D-2-20 29 Douglas, Rasul CB 6-2.208 2204 4/13/2000 Newst Virginia East Orange, N.J. FA-22 20 Ford, Rudy S 6-0.210 11/1/1994 7 West Virginia Faarmas, N.J. D1a-19 21 Gary, Rashan LB 6-2.213 31/1/1094 7 Mubina Paramas, N.J. D1a-19 22 Gary, Rashan LB 6-2.213 31/2000 R Mississippl Jaktoson, Miss. FA-23 74 Heith, Malik WR 6-2.213 31/2000 R Mississippl Iautas Lautas, Data D1a-19 3 Johnson, Lin, Anthony, So-0.206 2018 Stoch Data	97	Clark, Kenny	DL	6-3	314	10/4/1995	8	UCLA	Rialto, Calif.	D1-16				
Bit Deguara. Josiah TE: 6-2 238 2/14/1997 4 Cincinnati Folsom, Calif. D3-20 20 Dilon, A R8: 60-247 5/2/1984 Boston College Gron, Mass. D2-20 21 Dubuls, Romeo WR 6-2 204 4/13/2000 2 Nevrada Los Angeles, Calif. D4-22 20 Dubug, Romeo WR 6-2 204 1/13/2000 2 South Carolina Atlanta, Ga. D5-22 20 Ford, Rudy S. 6-2 201 1/11/1994 Auburn New Hope, Ala. FA-22 22 Gary, Rashan LB 6-5 277 12/2/1997 Michigan Paramus, N.J. D11-19 31 Janes, Arnon RB 5-2 348 1/15/1996 5 Mississippi State Clarkstale, Miss. D2-19 33 Janes, Arnon RB 5-2 921 1/2/2009 Forset, Future Teras-El Paso El Paso, Terasa D5-17 21 Janes, Arnon RB 5-2 921 1/2/2000 South Dakota State Batkins, Ind. FA-22 33 Janes, Arnon RB 5-2 921 1/1/2/2000 Nova State Batking. D6-12-21	8	Clifford, Sean	QB	6-2	218	7/14/1998	R	Penn State	Cincinnati, Ohio	D5a-23				
28 Dilin, Al. RB 6:0 24/2 6:21/96 4 esctor College Critorio, Mass. Dilin, Al. Dilin, Al.<	57	Cox Jr., Brenton	LB	6-4	250	1/30/2000	R	Florida	Stockbridge, Ga.	FA-23				
87 Doubs, Romeo WF 6-2 204 (13/2000) 2 Newada Los Angeles, Calif. D+4-2 55 Enagbare, Kingsley LB 6-4 256 118/2000 2 South Carolina Atlanta, Ga. D5-2 26 Gary, Rashan LB 6-5 271 (27/1997) 5 Michigan Paramus, N.J. D11-19 31 Heath, Maik WR 5-2 131 (32/1997) 5 Missispip State Carkstale, Miss. D-2-19 35 Johnson, Jr., Anthony S. 6-0 205 12/2/1999 Texas-El Paso El Paso, Texas D55-17 7 Jones, Caleb T 6-2 591 11/2/20109 2 Indiana Indianapolis, Ind. FA-22 35 Kraft, Tucter TE<6-2 591 11/2/20109	81	Deguara, Josiah	TE	6-2	238	2/14/1997	4	Cincinnati	Folsom, Calif.	D3-20				
29 Douglas, Rasul CB 6-2 208 Explane, Ringle IB, 6-4 First Auburn East Orange, N.J. FA2 20 Ford, Rudy S. 6-0 210 11/11/1994 7 Auburn New Hope, Ala. FA2 21 Gary, Rasul LB, 6-2 213 31/2000 R Mississippi Jackson, Miss. FA2 23 Johnson, J., Anthory, S. 6-2081 21/29169 5 Oregon Arrington, Texas UP 21/2 Johnson, J., Anthory, S. 6-2081 21/2999 Iokassippi State S1. Febresburg, Flane D7-23 33 Johnson, Jones, Aaron RB 5-9 208 12/2/1994 7 Texas-El Paso El Paso, Texas D5-17 2 Jones, Caleth T. 6-9 208 12/2/1994 Uata State Datinadaryolis, Ind. R-22 10. Low, Jordan D8 6-2105 201/2/1994 Uata State Backersfield, Calitl. D1-20 25 MoUfine, Isaia LE 272 7/2/1999 Boston College Burlano, Nr. D6-21	28	Dillon, AJ					4	Boston College	Groton, Mass.	D2-20				
55 Engbare, Kingsley LB 6-4 258 11/82/000 2 South Carolina Attanta, Ga. D5-22 52 Gary, Rashan LB 6-5 271 12/3/1997 5 Michigan Paramus, N.J. D1a-19 18 Heath, Malk WR 6-5 213 32/1000 RM sissippi Jackson, Miss. FA-23 47 Hollins, Justin LB 6-5 213 21/2000 R Missippi Jackson, Miss. D2-19 36 Johnson, Jr., Anthony, S 6-0 212/19/199 T Texas-EP Paso Texas D5-17 71 Jones, Caleb T 6-9 220 /10/1999 Litah State Bakersfield, Calif. D1-20. 58 Kndt, Tucker T 6-6 230 /20/200 Rootin College Buffalo, N.Y. D6h-21 58 McDuffie, Isainh LB 6-1 227 /727 /19/99 Mississippi Massissippi Massissippi Massissippi Massissippi Massissippi Massissippi	87	Doubs, Romeo	WR	6-2	204	4/13/2000	2	Nevada	Los Angeles, Calif.	D4a-22				
20 Ford, Rudy S. 6.0 210 11/1/1994 7 Auburn New Hope, Ala. FA-22 Gary, Rashan LB 6.6 271 72/37097 Michiopan Paranus, N.J. D1a-19 18 Heath, Maik WR 6.2 241 3/31/2000 R Mississippi State Clarksdale, Miss. W-22 (LAR) 74 Jenkins, Elgion G.T 6.5 248 11/57/966 Oregon Arlington, Fasas W-22 (LAR) 33 Jones, Aaron RB 5.9 208 12/21994 T texas-El Paso El Paso, Texas D7c-23 34 Jones, Aaron RB 5.9 208 11/2/1994 T texas-El Paso El Paso, Texas D5b-17 2 Jones, Caleb T. 6.9 370 2/10/1994 5 Utals State Bakersfield, Calif. D1-20 35 Kraft, Tucker TE 6.5 310 7/61/9199 B ostor College Dirlaio, N. D6b-21 36 McOuting, Losh G C 6.5 310 7/61/9199 B ostor College Dirlaio, N. D42-21 7 Myers, Josh T C 4.7 2314 12/19/994 Virginia Tech Maglewood, N.J.<	29	Douglas, Rasul	CB	6-2	209	8/29/1994	7	West Virginia	East Orange, N.J.	FA-21 (PS-Ari.)				
Size Gary, Rashan LB 6-9 271 (20/1997) 5 Michigan Paramus, N.J. D1a-19 A Healt, Malik KR 6-2 213 (37)(2000 R Kissispip Lackson, Miss. FA-23 47 Hollins, Justin LB 6-5 214 (17)(1996 Sissippi Clarksdale, Miss. D2-19 36 Johnson, Jr., Anthony, S. 6-0 205 (12)/(1999) Ivas State St. Petersburg, Fa. D7C-23 33 Jones, Arann RS 6-9 208 (12)/(1994) TVasasci Paso D5D-17 72 Jones, Caleb T 6-6 3259 (17)/(2000) R Dorbaloka State D4-20 D3-23 6 Lawvit, Dallin S 5-10 158 Staff (1998) LUtah State Batersfield (2a) D1-20 D8-21 D3-22 D3-23 D3-22 D3-22 <t< td=""><td>55</td><td>Enagbare, Kingsley</td><td>LB</td><td>6-4</td><td>258</td><td>1/18/2000</td><td>2</td><td>South Carolina</td><td>Atlanta, Ga.</td><td></td></t<>	55	Enagbare, Kingsley	LB	6-4	258	1/18/2000	2	South Carolina	Atlanta, Ga.					
18 Heath, Malik WR 6-2 213 3/1/2000 R Mississippi Jackson, Miss. F-23 74 Hollins, Justin LB 6-2 241 J/S/1966 5 Oregon Anington, Texas W-22 (JAR) 74 Jenkins, Eigton G/T 6-5 311 1/2/1998 F Mississippi State Clarksdale, Miss. F-23 33 Jones, Aaron RB 5-4 208 1/2/1994 T Txeas-El Paso El Paso, Texas D/C-23 34 Jones, Aaron RB 5-4 208 1/2/1994 T Txeas-El Paso El Paso, Texas D/C-23 35 Kardt, Tucker TE 6-3 259 11/3/2000 R Suth Dakota State Timobrilade, S.D. D/2-23 36 Mourgins, Issiah LB 6-4 227 72/11/997 South Dakota State Mississiph Massivph D/2-21 37 Miyers, Josh C/G 6-5 310 8/17/1997 Mississiph Massivph Massivhile, Mis Massivph <		Ford, Rudy	S	6-0	210	11/1/1994		Auburn	New Hope, Ala.	FA-22				
47 Hollins, Justin LB 6.5 248 1/15/196 G Oregon Arlington, Texas W-22 (LAR) 36 Johnson, Jr., Anthony S. 6-0.205 1/22/1999 R Iowas State St. Petersburg, Fla. D7c-23 31 Jones, Aron R. 5-0.205 1/22/1994 T T Exaster D15-17 72 Jones, Caleb T 6-9.206 1/22/1944 T T D14 Dres, Lordon D8 A-22 6 Lawrit, Dallin S 6-10158 B/21098 Litlah State Bendr, Ore. D1-20- D14-20- D14-20- 80 Musgrave, Luke TE 6-6 233 P/21098 J Mississippi Nashville, III. D2-21 70 Nerman, Royce G/7 6-5 310 P/16/1998 Oregon State Bend, Ore. D2-21 70 Nigram, Yosh G 7-314 1/21/2197 Mississippi Nashville, III. D2-21 71 Myers, Johnthan		Gary, Rashan					5	Michigan	Paramus, N.J.					
74 Jenkins, Ejqton G/T 6-5 Mississippi State Clarkscale, Miss. D2-19 33 Jones, Aaron RB 5-9 208 1/2/1999 R New State D7-C-23 33 Jones, Aaron RB 5-9 207 Texas-El Paso El Paso, Texas D5-17 Jones, Caleb T 6-9 370 20/1099 2 Indiana Indiana Indiana Indiana Indiana District Response D5-17 5 Kraft, Tucker TE 6-9 370 Mississippi Niashrille, Rishi D5-119 S6/17999 B sorth Colloga District Response Distristre Response Dis		Heath, Malik	WR					Mississippi	Jackson, Miss.	FA-23				
36 Johnson Jr., Anthomy S. 6-0. 205 12/2/1999 R Iowa State St. Petersburg, Fia. D7c-23 31 Jones, Caleb T 6-9 208 12/2/1994 7 Texas: F1Paso DEb-17 72 Jones, Caleb T 6-9 370 2/10/1999 2 Indiana Indianapolis, Ind. FA-22 85 Kraft, Tucker TE 6-5 259 11/3/2000 R Subth Dakota State Periadinal, Orc. FA-22 80 McDuffie, Isalah LB 6-1 227 7/2/1/998 4 Utah State Pend, Orc. D2-62, Jones, Jones, Caleb D2-21 80 Musgrave, Luke TE 6-6 5310 7/16/1998 4 Virginal Tech Mainshuig, Ohio D2-21 70 Newman, Royce G/T 6-5 310 0/17/1997 4 Ausse Parcific Mainshuig, Ohio D2-21 71 Miyama, Nosh C 6-1 324 5/47/2/1995 4 Ausse Parcific Mentle, Calif. UFA (LAR)-23 71 River, Jone G -6 532 9/15/2000 7 Michigan State Mentle, Calif. UFA (LAR)-23 73 River, Jone G -6 53 20 1/16/200 7 Michigan State Nathigan State		Hollins, Justin						Oregon	Arlington, Texas	W-22 (LAR)				
33 Jones, Aaron RB 5-9 208 1/2/1994 7 Texas-El Paso El Paso Texas Disb. 1/1 2 Jones, Caleb T 6+9 370 2/10/1999 2 Indiana Dine Indiana Dine FA-22 85 Kraft, Tucker TE 6+9 370 2/10/1994 5 Utah State Timber Lake, S.D. D-3/23 10 Love, Jordan OB 6-1 227 7/21/1999 3 Boston College Burdia, N.Y. D6b-21 84 Musprave, Luke TE 6-6 253 9/71/1997 3 Mississippi Nastville, III. D4-21 71 Myers, Josh C/G 6-5 310 0/71/61/1997 3 Mississippi Nastville, III. D4-21 73 Mijman, Yosh T 6-7 312 4/71/1997 A Ausa Pacific Markine, Mush FA-22 20 Nizon, Keisan DB 5-1120 7/22/1995 Missouri Western State Nastville, III. D4-21 7 Riyan, Sean G 6-5 321 9/7/200	74			6-5	311	12/26/1995	5	Mississippi State	Clarksdale, Miss.	D2-19				
72 Jones, Caleb T 6-9 370 2/10/1999 Indiana Indianapolis, Ind. FA-22 6 Leavitt, Dallin S - 510 195 86/1098 Utah State Portland, Ore, FA-22 10 Love, Jordan OB 6-4 219 11/2/1098 Utah State Portland, Ore, D2-2 8 Musgrave, Luke TE 6-6 530 7/16/1998 O Thio State Bend, Ore, D2-2 70 Newman, Royce G/T 6-5 310 7/16/1998 O Mios State Bend, Ore, D2-2 71 Nijman, Novsh T 6-7 314 1/2/1996 A Virginia Tech Majelevood, N.J. FA-19 72 Orceh, Matt LS 6-3 245 4/17/2/1995 A vazae Pacific Merifee, Calif. UFA (LAR)-23 75 Bhyan, Sean G 6-5 325 1/16/2000 R Michigan State Naperville, III. D2-23 75 Bhyan, Sean G 6-4 307 8 0/0797 Michigan Pari Juan Capistrano, Calif. D4-23 76 Bhyan, Sean G 6-4 307 8 0/0797		Johnson Jr., Anthony	S							D7c-23				
72 Jones, Caleb T 6-9 370 2/10/1999 Indiana Indianapolis, Ind. FA-22 6 Leavitt, Dallin S - 510 195 86/1098 Utah State Portland, Ore, FA-22 10 Love, Jordan OB 6-4 219 11/2/1098 Utah State Portland, Ore, D2-2 8 Musgrave, Luke TE 6-6 530 7/16/1998 O Thio State Bend, Ore, D2-2 70 Newman, Royce G/T 6-5 310 7/16/1998 O Mios State Bend, Ore, D2-2 71 Nijman, Novsh T 6-7 314 1/2/1996 A Virginia Tech Majelevood, N.J. FA-19 72 Orceh, Matt LS 6-3 245 4/17/2/1995 A vazae Pacific Merifee, Calif. UFA (LAR)-23 75 Bhyan, Sean G 6-5 325 1/16/2000 R Michigan State Naperville, III. D2-23 75 Bhyan, Sean G 6-4 307 8 0/0797 Michigan Pari Juan Capistrano, Calif. D4-23 76 Bhyan, Sean G 6-4 307 8 0/0797	33	Jones, Aaron	RB	5-9	208	12/2/1994	7	Texas-El Paso	El Paso, Texas	D5b-17				
85 Kraft, Tucker TE 6-5 (25) 11/2/2000 R South Dakota State Timber Lake, S.D. D3-23 10 Love, Jordan 08 6-4 (22) T/11/990 3 Boston College Burdinol, NY. D6-21 26 McDuffe, Isaiah LB 6-1 (227, 727, 11/990 3 Boston College Burdinol, NY. D6-21 27 Myers, Josh C/G 6-3 (310, 71/1997) 3 Mississippi Nashurg, Num, Royce G/T 6-3 (310, 71/1997) 3 Mississippi Nashurg, Num, Royce G/T 6-7 (230, 627, 11/1997) 3 Mississippi Nashurg, Num, Royce G/T 6-7 (230, 627, 11/1997) 4 Nissouri Western St.L. Juis, Mo. FA-22 20 Overs, Joanthan S 5-112 (10, 72, 720) 2 Ufray (140, 11/1, 11/19) 4 Michigan Philadelphia, Pa. D1-19 21 Rivan, Sean G 5-112 (10, 72, 72, 72) 4 Michigan Philadelphia, Pa. D1-20 D2-22 7 Rivan, Jon G 6-43	72		Т				2	Indiana						
6 Leavitt, Dallin S 5-10195 28/21994 5 Utah State Portland, Ore. FA-22 58 McDuffie, Isaiah LB 6-12191 1/12998 4 Utah State Bakarsfield, Calif. D1-20 58 Musgrave, Luke TE 6-6 253 9/2/2000 R Oregon State Bend, Ore. D2a-23 7 Myers, Josh C/G 6-5 310 9/7/1995 A Mississippi Mashville, III. D4-21 7 Nixon, Keisean CB 5-1120 7/2/1995 A Xusa Pacific Manificution FA-22 24 Orzech, Matt LS 5-3 254 1/12995 A Xusa Pacific Manificution FA-23 34 Owens, Jonathan S 5-11187 1/2/20000 R Missioan/Western S1. Louis, Mo. FA-23 35 Brityan, Sean G 6-5 250 5/16/2000 R Baylor San Autonio, Taka W2-23 (Min.)			TE				R	South Dakota State						
10 Love, Jordan 0B 6-1 227 Austration Dite State Bend, Ore. Dite Dite State Bend, Ore. Dite State Mamisburg, Ohio Dite Dite State Mamisburg, Ohio Dite Dit														
58 McDuffie, Isaiah LB 6-1 227 7/21/1999 3 Deston College Buffalo, N.Y. DEb-21 71 Myers, Josh C/G 6-5 310 7/16/1998 3 Ohio State Band, Ore. D2a-23 70 Newman, Royce 6/7 6-7 314 1/21/1996 4 Wingina Tech Maphile, III. D4-21 71 Ningan, Yosh T 6-7 314 1/21/1995 4 Xurginia Tech Maphile, III. D4-21 71 Ningan, Yosh T 6-7 314 Yurginia Tech Maphile, III. D4-21 72 Orzech, Matt LS 6-3 224 YIPA Michigan State Maphile, III. D2-23 34 Ovens, Jonath and S 5-11187 YiPA(20000 R Michigan State Napidan Baar Juan Capistrano, Calif. D3-22 75 Ruryan, Jon G 6-43 23019/197 5 Maryland Bearyle Baar Juan Capistrano, Calif.														
88 Musgrave, Luke TE 6-6 230 9/2/2000 R Oregon State Bend, Ore. D2a-23 70 Newman, Royce 67 6-5 310 7/17/1997 3 Mississippi Mashville, III. D4-21 73 Mijman, Yosh T 6-7 314 1/2/1996 4 Virginia Tech Maglewood, N.J. FA-19 28 Nixor, Kesean CB 5-10200 62/211997 5 South Carolina Compto, Calif. FA-22 42 Overs, Joanthan S 5-11210 7/2/21995 5 Missouri Western St.Louis, Moo. FA-23 75 Riyan, Jon G 6-45 207 7/01997 4 Michigan Philadelphia, Pa. D6a-20 76 Savage, Darnell S 6-1193 7/01997 5 Maryland Bear, Del. D1b-19 83 Sitaton, T.J. D. 6-4330 10/311997 3 Florida State State Del. D1b-19 <														
71 Myers, Josh C/G 6-5 310 P/16/1997 3 Ohio State Miansburg, Ohio D2-21 70 Newman, Royce G/T 6-5 310 8/171997 3 Mississippi Nashville, III. D4-21 73 Nijman, Yosh T 6-7 314 1/2/1996 4 Virginia Tech Maplewood, N.J. FA-19 72 Orzech, Matt LS 6-3 25 South Carolina Compton, Calif. FA-22 74 Ovens, Jonathan S 5-1120 7/22/1995 5 Misouri Western St. Louis, Mo. FA-23 75 Rhyan, Sean G 6-5 321 9/15/2000 2 UCLA San Antonio, Texas W-23 (Min.) 76 Runyan, Jon G 6-4 307 8/8/1997 4 Michigan Phildelphia, Pa. D6a-20 76 Runyan, Jon LG 4-30 8/2/6/1999 4 Michigan Phildelphia, Pa. D6a-20 Siston, T.J. <t< td=""><td></td><td></td><td></td><td></td><td></td><td></td><td></td><td></td><td></td><td></td></t<>														
70 Newman, Royce 6.7 6.15 310 Mississippi Nashville, III D4-21 73 Nijman, Yosh T 6-7 314 1/2/1996 4 Wirginia Tech Maplewood, N.J. FA-19 25 Nixon, Keisean CB 5-10 00 6/211997 5 South Carolina Compton, Calif. UFA (LAR)-23 42 Overs, Jonathan S 5-11210 7/221995 5 Missouri Western St. Louis, Mo. FA-23 76 Ruyan, Jon G 6-4 307 8/8/1997 4 Michigan Shate Naperville, III. D2-22 76 Runyan, Jon G 6-4 307 8/8/1997 4 Michigan Shate Date D10-19 70 Sims, Ben TE 6-5 250 1/7/1992 Mississippi State Stone Mick 4/48,174 70 Simth, Ferston B 5-265 1/7/1992 Mississippi State Stone Mick 4/48,174 7														
73 Nijman, Yosin T 6-7 7.34 1/2/1996 4 Virginia Tech Maplewood, N.J. FA-19 25 Nixon, Keisean GB 5-10 200 6/22/1997 5 South Carolina Compton, Calif. FA-22 24 Orzech, Matt LS 6-3 245 4/12/1995 4 Acusa Pacific Menice, Calif. UFA (LAR)-23 34 Owens, Jonathan S 5-11 137 4/28/2000 R Michigan State Naperville, III. D2b-23 75 Rinyan, Jon G 6-4307 8/19/97 5 Maryland Bear, Det. D1b-19 80 Sims, Ben TE 6-5 250 5/16/2000 R Baylor San Antonio, Texas W-23 (Min.) 91 Simith, Preston LB 6-5 250 5/16/2000 R Baylor San Antonio, Texas W-23 (Min.) 90 Tom, Zach OL 6-4304 3/26/1999 Nekafores Baylor Davis, Texas D4-22 90			G/T	6-5	310	8/17/1997								
25 Nixon, Keissan CB 5-10 200 6/22/1997 5 South Carolina Compton, Calif. FA-22 42 Orzech, Matt LS 6-3 245 4/12/1995 4 Azusa Pacific Menifee, Calif. UFA (LAR)-23 42 Overs, Jonathan S 5-11 210 7/22/1995 4 Missouri Western St. Louis, Mo. FA-23 76 Rhyan, Sean 6 6-5 321 9/15/2000 2 UCLA San Juan Capistrano, Calif. D/3-22 76 Ruyan, Jon 6 6-4 307 8/3/01/997 4 Michigan Philadelphia, D D/1-19 80 Sims, Ben TE 6-5 520 5/16/2000 R Baylor San Antonio, Texas W-23 (Min.) 91 Smith, Preston El 6-5 260 5/16/2000 R Mississipi State Stone Mountain, Ga. UFA (Was.)-19 90 Toure, Zamori WR 6-1 191 3/24/1989 Veletricka Poirtad. D/7-22 91 Walker, Rasheed T 6-6 324 2/13/2000 Penn5late Waldorf, Mol.														
42 Orzach, Matt LS 6-3 245 4/12/1985 4 Azusa Pacific Mentife, Calif. UFA (LAR)-23 34 Owens, Jonathan S 5-11 210 7/22/1995 5 Missouri Western St. Louis, Mo. FA-23 75 Rhyan, Sean G 6-5 321 9/15/2000 2 UCLA San Juan Capitrano, Calif. D2-23 76 Runyan, Jon G 6-4 307 3/14970 A Michigan Philadelphia, Pa. D6a-20 76 Runyan, Jon G 6-4 307 3/19707 A Michigan Philadelphia, Pa. D6a-20 76 Runyan, Jon G 6-4 304 3/26/1992 Mississippi State Staton, Fa. D1b-19 80 Sitton, T.J. D1 6-4 304 3/26/1992 Wake Forest Baton Rouge, La. D4b-22 70 Tour, Zach D1 6-4 304 3/26/1999 Valverska Portland, Ore. D74-22 71 Valentine, Carrington B 6-5 272 7/6/2001 <td< td=""><td></td><td></td><td>CB</td><td></td><td></td><td></td><td>5</td><td></td><td></td><td></td></td<>			CB				5							
34 Owens, Jonathan S 5-11 210 7/22/1985 5 Missouri Western St. Louis, Mo. FA-23 11 Reed, Jayden WR 5-11 187 4/28/2000 R Michigan State Naperville, III. D2b-23 76 Rhyan, Jon G 6-45 307 4 Michigan State Naperville, III. D2b-23 76 Svage, Darnell 5 5-11 198 5-11 198 Miraly 370/1997 4 Michigan Philadelphia, Pa. D6a-20 80 Staton, T.J. DL 6-4 301 073(1997 A Miraly and Particity and Parity and Parity and Particity and Particity and Particity and Pari								Azusa Pacific						
11 Red, Jayden WR 5-11 187 4/28/2000 R Michigan State Naperville, III. D2b-23 75 Rhyan, Sean G 6-5 321 9/15/2000 2 UCLA San Juan Capistrano, Calif. D3-22 76 Ruryan, Jon G 6-4 307 8/8/1997 4 Michigan Philadelphia, Pa. D6a-20 76 Sims, Ben TE 6-5 205 5/16/2000 R Baylor San Antonio, Texas W-23 (Min.) 91 Smith, Preston LB 6-5 265 1/1/7/11992 9 Mississippi State Stone Mountain, Ga. UFA (Was.)-19 50 Tour, Zach OL 6-4 304 3/26/1999 2 Wake Forest Baton Rouge, La. D4b-22 70 Valentine, Carrington CB 6-19 9/9/2001 R Iowa Batrington, III. D1-23 71 Valentine, Carrington CB 6-5 272 7/8/2001 R Iowa Batrington, III. D1-22 74 Walker, Rasheed T 6-6 324 2/13/2000 2 Penn State Waidorf, Md. D7-c-22 9 Watsen, Daniel P 6-5 216 6/16/2001 R Virginia<														
75 Rhyan, Sean G 6-5-321 9/15/2000 2 UCLA San Juan Capistrano, Calif. D3-22 76 Runyan, Jon G 6-4 307 8/8/1997 4 Michigan Philadelphia, Pa. D6a-20 26 Savage, Darnell 5-11 187 7/30/1997 5 Maryland Bear, Del. D1b-19 89 Silaton, T.J. DL 6-4 301 0/0/1992 Wake Forest Baton Mountain, Ga. UFA (Was.)-19 50 Tom, Zach OL 6-4 304 3/24/1999 2 Nake Forest Baton Mountain, Ga. UFA (Was.)-19 50 Tom, Zach OL 6-4 304 3/24/1999 2 Nake Forest Baton Mountain, Ga. UFA (2a) 70 Valkerine, Carrington CB 6-5 272 7/6/2001 R Kentucky Cincinati, Ohio D7a-23 70 Walker, Rasheed T 6-6 324 2/13/2000 2 Penn State Waldor, Md.														
76 Ruryan, Jon G 6.4 307 8//1997 4 Michigan Philadelphia, Pa. D6a-20 26 Savage, Darnell S 5.11 197/30/1997 5 Maryland Bear, Del. D1b-19 Bear, Del. D1b-19 37 Simis, Ben TE 6-5 250 5/16/2000 R Baylor San Antonio, Fexas W-23 (Min.) 38 Simis, Ben LE 6-5 265 1/1/1/1992 9 Mississippi State Stone Mountain, Ga. UFA (Was.)-19 50 Tom, Zach OL 6-4 304 3/26/1998 2 Waker Forest Baton Rouge, La. D40-22 30 Van Ness, Lukas LB 6-5 272 7/6/2001 R Kenucky Cincinnati, Orio D7a-23 9 Valson, Christian WR 6-4 210/2/1999 1 North Dakota State Tampa, Fla. D2-22 9 Watson, Christian WR 6-16/2/2001 R Virginia Plaquemine														
26 Savage, Darnell S 5-11 198 7/30/1997 5 Maryland Bear, Del. D1b-19 89 Sims, Ben TE 6-5 250 5/16/2000 R Baylor Santonio, Texas W-23 (Min.) 91 Smith, Preston LB 6-5 255 11/17/1992 9 Mississippi State Stone Mountain, Ga. UFA (Was.)-19 50 Tom, Zach OL 6-4 304 3/26/1999 2 Wake Forest Baton Rouge, La. D4b-22 37 Valentine, Carrington CB 6-0 189 9/9/2001 R Kentucky Cincinati, Ohio D7a-23 7 Valentine, Carrington CB 6-4 241 5/8/2000 2 Georgia Cordele, Ga. D1a-22 9 Watson, Christan WR 6-4 241 5/8/2000 2 Georgia Cordele, Ga. D1a-22 D2 22 19 Whelan, Daniel P 6-5 10 10/120 10 D2/32														
89 Sims, Ben TE 6-5 250 5/16/2000 R Baylor San Antonio, Texas W-23 (Min.) 93 Siaton, T.J. DL 6-4 330 10/3/1997 3 Florida Plantation, Fla. D5a-21 93 Smith, Preston DL 6-4 304 3/26/1999 2 Wake Forest Baton Rouge, La. D4/-22 70 Toure, Samori WR 6-1 191 3/24/1998 2 Nebraska Portland, Ore. D7d-22 90 Van Ness, Lukas LB 6-5 272 7/6/2001 R Kentucky Cincinnati, Ohio D7a-23 90 Van Ness, Lukas LB 6-4 241 5/8/2000 2 Penn State Waldorf, Md. D7c-22 9 Walker, Rasheed T 6-6 224 1/3/2000 2 Penn State Tampa, Fla. D2-22 9 Walker, Rasheed T 6-6 224 1/3/21/1999 1 UC Davis Rancho							5							
93 Slaton, T.J. DL 6-4 330 10/3/1997 3 Florida Plantation, Fia. D5a-21 91 Smith, Preston LB 6-5 265 11/17/1992 9 Mississippi State Stone Mountain, Ga. UFA (Was.)-19 91 Smith, Preston LB 6-5 265 11/17/1992 9 Wake Forest Baton Rouge, La. D4b-22 83 Toure, Samori WR 6-1 199 9/9/2001 R Kentucky Cincinati, Ohio D7a-22 97 Valentine, Carrington CB 6-0 189 9/9/2001 R Kentucky Cincinati, Ohio D7a-22 90 Valson, Christan LB 6-4 241 5/8/2000 2 Georgia Cordele, Ga. D1a-22 19 Whelan, Daniel P 6-5 16 2/10/1999 North Dakota State Tampa, Fla. D2-22 19 Whelan, Daniel P 6-5 126 5/8/1999 Rort Valey State Hunters														
91 Smith, Preston LB 6-5 265 11/17/1992 9 Mississippi State Stone Mountain, Ga. UFA (Was.)-19 50 Toure, Samori OL 6-4 304 3/26/1999 2 Wake Forest Baton Rouge, La. D4b-22 37 Valentine, Carrington CB 6-0 189 9/9/2001 R Kentucky Cincinnati, Ohio D7a-23 90 Van Ness, Lukas LB 6-5 272 7/6/2001 R Kentucky Cincinnati, Ohio D7a-23 63 Walker, Rasheed T 6-6 324 1/3/2000 2 Peorgia Cordele, Ga. D1a-22 9 Watson, Christian WR 6-4 208 5/12/1999 1 UC Davis Rancho Mirage, Calif. FA-23 13 Wilson, Eric LB 6-1 206 6/6/1994 7 Cincinnati Retford, Mich. FA-22 PS-N0 96 Wooden, Colby DL 6-4 273 12/2/1997														
50 Tom, Zach OL 6-4 304 3/26/1999 2 Wake Forest Baton Rouge, La. D4b-22 83 Toure, Samori WR 6-1 191 3/24/1998 2 Nebraska Portland, Ore. D7d-22 90 Valentine, Carrington, CB 6-0 189 9/9/2001 R Kentucky Cincinnait, Ohio D7a-23 90 Van Ness, Lukas LB 6-5 272 7/6/2001 R Idemucky Direct D1-23 90 Van Rest, Rasheed T 6-6 324 2/13/2000 2 Georgia Cordele, Ga. D1a-22 9 Watson, Christian WR 6-4 208 5/12/1999 2 North Dakota State Tampa, Fla. D2-22 19 Whelan, Daniel P 6-5 102 6/16/2001 R Virginia Plaquemine, La. D5b-23 31 Wilcson, Eric LB 6-1 230 9/2/2010 R Auburn Lawrenceville, Ga. D4-23 95 Wyatt, Devonte DL 6-4 252 9/2/31/22/1000														
83 Toure, Samori WR 6-1 191 3/24/1998 2 Nebraska Portland, Öre. D7d-22 37 Valentine, Carrington CB 6-0 189 9/9/2001 R Kentucky Cincinnati, Ohio D7a-23 9 Van Ness, Lukas LB 6-4 227 7/6/2001 R Iowa Barrington, III. D1-23 63 Walker, Rasheed T 6-6 324 2/13/2000 2 Georgia Cordele, Ga. D1a-22 9 Watson, Christian WR 6-4 208 5/12/1999 North Dakota State Tampa, Fla. D2-22 19 Whetan, Daniel P 6-5 216 2/10/1999 1 UC Davis Rancho Mirage, Calif. FA-23 13 Wilson, Eric LB 6-1 203 9/26/1994 7 Cincinnati Redford, Mich. FA-22 (PS-N0) 96 Wooden, Colby DL 6-4 252 4/2/1997 4 Georgia Tech														
37 Valentine, Carrington CB 6-0 189 9/9/2001 R Kentucky Cincinnati, Ohio D7a-23 90 Van Ness, Lukas LB 6-5 272 7/6/2001 R Iowa Barrington, III. D1-23 63 Walker, Quay LB 6-4 241 5/8/2000 2 Georgia Cordele, Ga. D1a-22 63 Walker, Rasheed T 6-6 324 2/13/2000 2 Penn State Waldorf, Md. D7c-22 9 Watson, Christian WR 6-4 208 5/12/1999 1 UC Davis Rancho Mirage, Calif. FA-23 13 Wicks, Dontayvion WR 6-1 226 5/8/1999 R Fort Valley State Huntersville, N.C. FA-23 45 Wilson, Eric LB 6-1 226 5/8/1999 R Cort Valley State Huntersville, N.C. FA-23 95 Wyatt, Devonte DL 6-3 304 3/31/1998 2 Georgia Decatur, Ga. D1-22 94 Batcher, Broughton LS														
90 Van Ness, Lukas LB 6-5 272 7/6/2001 R Iowa Barrington, III. D1-23 7 Walker, Quay LB 6-4 241 5/8/2000 2 Georgia Cordele, Ga. D1a-22 6 Walker, Rasheed T 6-6 324 2/13/2000 2 Penn State Waldorf, Md. D7c-22 9 Watson, Christian WR 6-4 208 5/12/1999 2 North Dakota State Tampa, Fla. D2-22 19 Whelan, Daniel P 6-5 216 5/8/1999 R Fort Valley State Huntersville, N.C. FA-23 31 Witson, Eric LB 6-1 230 9/26/1994 7 Cincinnati Redford, Mich. FA-22 (PS-N0) 06 Wooden, Colby DL 6-4 252 4/2/1997 4 Georgia Tech Bellmore, N.Y. FA-21 (PS-N0) 39 Goodson, Tyler RB 5-9 197 1/1/10/2000														
7 Walker, Quay LB 6-4 241 5/8/2000 2 Georgia Cordele, Ga. D1a-22 63 Walker, Rasheed T 6-6 324 2/13/2000 2 Penn State Waldorf, Md. D7c-22 9 Watson, Christian WR 6-4 208 5/12/19/1999 2 North Dakota State Tampa, Fla. D2-22 19 Whelan, Daniel P 6-5 216 2/10/1999 1 UC Davis Rancho Mirage, Calif. FA-23 31 Wilson, Emanuel RB 5-10 226 5/8/1999 R Fort Valley State Huntersville, N.C. FA-23 95 Wyatt, Devonte DL 6-4 273 12/21/2000 R Auburn Lawrenceville, Ga. D4-23 95 Wyatt, Devonte DL 6-4 252 4/2/1997 4 Georgia Tech Bellmore, N.Y. FA-21 (PS-Ind.) 94 Davis, Tyler T E 6-4 252 4/2/1997 4 <td></td>														
63 Walker, Rasheed T 6-6 324 2/13/2000 2 Penn State Waldorf, Md. D7c-22 9 Watson, Christian WR 6-4 208 5/12/1999 2 North Dakota State Tampa, Fla. D2-22 13 Wicks, Dontayvion WR 6-1 206 6/16/2001 R Virginia Plaquemine, La. D5b-23 31 Wicks, Dontayvion WR 6-1 226 6/16/2001 R Virginia Plaquemine, La. D5b-23 45 Wilson, Eric LB 6-1 230 9/26/1994 7 Cincinnati Redford, Mich. FA-23 95 Wyatt, Devonte DL 6-4 273 12/21/2000 R Auburn Lawrenceville, Ga. D4-23 95 Wyatt, Devonte DL 6-3 204 3/31/1998 2 Georgia Tech Bellmore, N.Y. FA-21 (PS-Ind.) 96 Goodson, Tyler RB 5-9 197<11/10/2000														
9 Watson, Christian WR 6-4 208 5/12/1999 2 North Dakota State Tampa, Fla. D2-22 19 Winelan, Daniel P 6-5 216 2/10/1999 1 UC Davis Rancho Mirage, Calif. FA-23 31 Wicks, Dontayion WR 6-1 206 61/6/2001 R Virginia Plaquemine, La. D5b-23 31 Wilson, Emanuel RB 5-10 226 5/8/1999 R Fort Valley State Huntersville, N.C. FA-23 45 Wilson, Eric LB 6-1 230 92/6/1994 7 Cincinnati Redford, Mich. FA-22 (PS-N0) 95 Wyatt, Devonte DL 6-4 252 4/2/1997 4 Georgia Decatur, Ga. D1b-22 19 Goodson, Tyler RB 5 197 1/1/0/2000 1 lowa Suwanee, Ga. FA-21 (PS-10.) 30 Moore, Tarvarius S 6.1 200 8/16/1996 Sou														
19 Whelan, Daniel P 6-5 216 2/10/1999 1 UC Davis Rancho Mirage, Calif. FA-23 13 Wicks, Dontayvion WR 6-1 206 6/16/2001 R Virginia Plaquemine, La. D5b-23 45 Wilson, Ernic LB 6-1 206 9/2/999 R Fort Valley State Huntersville, N.C. FA-23 45 Wilson, Erric LB 6-1 230 9/26/1994 7 Cincinnati Redford, Mich. FA-23 95 Wyatt, Devonte DL 6-4 273 12/21/2000 R Auburn Lawrenceville, Ga. D4-23 95 Wyatt, Devonte DL 6-3 304 3/3/1998 2 Georgia Tech Bellmore, N.Y. FA-21 (PS-Ind.) 96 Godson, Tyler RB 5-9 197<11/10/2000														
13 Wicks, Dontayvion WR 6-1 206 6/16/2001 R Virginia Plaquemine, La. D5b-23 31 Wilson, Emanuel RB 5-10 226 5/6/1999 R Fort Valley State Huntersville, N.C. FA-23 45 Wilson, Eric LB 6-1 230 9/26/1994 7 Cincinnati Redford, Mich. FA-22 (PS-N0) 96 Wooden, Colby DL 6-4 273 12/21/2000 R Auburn Lawrenceville, Ga. D4-23 95 Wyatt, Devonte DL 6-3 304 3/31/1998 2 Georgia Decatur, Ga. D1b-22 Injured Reserve (6) Goodson, Tyler TE 6-4 252 4/2/1997 4 Georgia Tech Bellmore, N.Y. FA-21 (PS-Ind.) 30 Goodson, Tyler R S -9 197 11/10/2000 1 Iowa Suwanee, Ga. FA-23 30 Moore, Tarvarius S -6 6-1208 <														
31 Wilson, Emanuel R 5-10 226 5/8/1999 R Fort Valley State Huntersville, N.C. FA-23 45 Wilson, Eric LB 6-1 230 9/26/1994 7 Cincinnati Redford, Mich. FA-22 (PS-N0) 95 Woaten, Colby DL 6-3 304 3/31/1998 2 Georgia Decatur, Ga. D1-22 Injured Reserve (6) 6 304 3/31/1998 2 Georgia Tech Bellmore, N.Y. FA-21 (PS-Ind.) 39 Goodson, Tyler RB 5-9 197 11/10/2000 I Iowa Suwanee, Ga. FA-23 30 Moore, Tarvarius S 6-1 200 8/16/1996 6 Southern Mississippi Quitman, Miss. UFA (SF)-23 30 Moore, Tarvarius S 6-1 200 8/16/1996 6 Southern Mississippi Quitman, Miss. UFA (SF)-23 31 Michols, Lew RB 5-10 220 8/16/2001 R Central Michigan Detroit, Mich. D7b-23 32 Nichols, Lew RB 5-314 9/1/1999 Virginia Tech Crozet, Va.<														
45 Wilson, Eric LB 6-1 230 9/26/1994 7 Cincinnati Redford, Mich. FA-22 (PS-N0) 96 Wooden, Colby DL 6-4 273 12/21/2000 R Auburn Lawrenceville, Ga. D4-23 95 Wyatt, Devonte DL 6-3 304 3/31/1998 2 Georgia Decatur, Ga. D1b-22 Injured Reserve (6) 64 Davis, Tyler TE 6-4 252 4/2/1997 4 Georgia Tech Bellmore, N.Y. FA-21 (PS-Ind.) 9 Goodson, Tyler RB 5-9 197 11/10/2000 1 Iowa Suwanee, Ga. FA-22 43 Hatcher, Broughton LS 6-4 242 9/25/1999 R Old Dominion Pageland, S.C. FA-23 30 Moore, Tarvarius S 6-1 200 8/16/1996 6 Southern Mississippi Outman, Miss. UFA (SF)-23 31 Nichols, Lew T 6-8 253 11/10/1999														
96 Wooden, Colby Wyatt, Devonte DL 6-4 273 12/21/2000 R Auburn Lawrenceville, Ga. D4-23 95 Wyatt, Devonte DL 6-3 304 3/31/1998 2 Georgia Decatur, Ga. D1b-22 Injured Reserve (6) 84 Davis, Tyler TE 6-4 252 4/2/1997 4 Georgia Tech Bellmore, N.Y. FA-21 (PS-Ind.) 96 Goodson, Tyler TE 6-4 242 9/25/1999 R Old Dominion Pageland, S.C. FA-22 4 Hatcher, Broughton LS 6-4 242 9/25/1999 R Old Dominion Pageland, S.C. FA-23 30 Moore, Tarvarius S 6-1 200 8/16/2001 R Central Michigan Detroit, Mich. D7b-23 78 Tenuta, Luke T 6-8 253 11/10/1998 1 Nebraska Aurora, Neb. FA-23 9 Allen, Austin TE 6-8 253 11/1/1999 </td <td></td>														
95 Wyatt, Devonte DL 6-3 304 3/31/1998 2 Georgia Decatur, Ga. D1b-22 Injured Reserve (6) 84 Davis, Tyler TE 6-4 252 4/2/1997 4 Georgia Tech Bellmore, N.Y. FA-21 (PS-Ind.) 39 Goodson, Tyler RB 5-9 197 1/1/0/2000 1 lowa Suwanee, Ga. FA-21 FA-23 30 Moore, Tarvarius S 6-1 200 8/16/1996 6 Southern Mississippi Quitman, Miss. UFA (SF)-23 32 Nichols, Lew RB 5-10 220 8/16/2001 R Central Michigan Detroit, Mich. D7b-23 78 Tenuta, Luke T 6-8 253 11/10/1999 2 Virginia Tech Crozet, Va. W-22 (Ind.) Practice Squad (17)														
Injured Reserve (6) Factor Bellmore, N.Y. FA-21 (PS-Ind.) 84 Davis, Tyler TE 6-4 252 4/2/1997 4 Georgia Tech Bellmore, N.Y. FA-21 (PS-Ind.) 95 Goodson, Tyler RB 5-9 197 11/10/2000 1 Iowa Suwanee, Ga. FA-22 43 Hatcher, Broughton LS 6-4 242 9/25/1999 R Old Dominion Pageland, S.C. FA-23 30 Moore, Tarvarius S 6-1 200 8/16/1996 Southern Mississippi Outman, Miss. UFA (SF)-23 31 Nichols, Lew T 6-8 314 9/1/1999 2 Virginia Tech Crozet, Va. W-22 (Ind.) Practice Squad (17) 49 Allen, Austin TE 6-8 253 11/10/1998 1 Nebraska Aurora, Neb. FA-23 51 Banks, Keshawn LB 6-3 251 12/21/1999 R San Diego State Rio Rancho, N.M. FA-23 </td <td></td>														
84 Davis, Tyler TE 6-4 252 4/2/1997 4 Georgia Tech Bellmore, N.Y. FA-21 (PS-Ind.) 39 Goodson, Tyler RB 5-9 197 11/10/2000 1 Iowa Suwanee, Ga. FA-22 34 Hatcher, Broughton LS 6-4 242 9/25/1999 R Old Dominion Pageland, S.C. FA-23 30 Moore, Tarvarius S 6-1 200 8/16/1996 6 Southern Mississippi Outman, Miss. UFA (SF)-23 32 Nichols, Lew RB 5-10 220 8/16/2001 R Central Michigan Detroit, Mich. D7b-23 78 Tenuta, Luke T 6-8 253 11/10/1999 2 Virgin Tech Crozet, Va. W-22 (Ind.) Practice Squad (17) 9 Allen, Austin TE 6-8 253 11/10/1998 Nebraska Aurora, Neb. FA-23 80 DuBose, Grant LB 6-3 251			52	50	001	2, 0 1, 1000	-	200.9.4		2.0				
84 Davis, Tyler TE 6-4 252 4/2/1997 4 Georgia Tech Bellmore, N.Y. FA-21 (PS-Ind.) 39 Goodson, Tyler RB 5-9 197 11/10/2000 1 Iowa Suwanee, Ga. FA-22 34 Hatcher, Broughton LS 6-4 242 9/25/1999 R Old Dominion Pageland, S.C. FA-23 30 Moore, Tarvarius S 6-1 200 8/16/1996 6 Southern Mississippi Outman, Miss. UFA (SF)-23 32 Nichols, Lew RB 5-10 220 8/16/2001 R Central Michigan Detroit, Mich. D7b-23 78 Tenuta, Luke T 6-8 253 11/10/1999 2 Virgin Tech Crozet, Va. W-22 (Ind.) Practice Squad (17) 9 Allen, Austin TE 6-8 253 11/10/1998 Nebraska Aurora, Neb. FA-23 80 DuBose, Grant LB 6-3 251	Injure	d Reserve (6)						•						
39 Goodson, Tyler RB 5-9 197 11/10/2000 1 Iowa Suwanee, Ga. FA-22 43 Hatcher, Broughton LS 6-4 242 9/25/1999 R Old Dominion Pageland, S.C. FA-23 43 Moore, Tarvarius S 6-1 200 8/16/2001 R Central Michigan Dutman, Miss. UFA (SF)-23 20 Nichols, Lew RB 5-10 220 8/16/2001 R Central Michigan Detroit, Mich. D7b-23 78 Tenuta, Luke T 6-8 314 9/1/1999 2 Virginia Tech Crozet, Va. W-22 (Ind.) Practice Squad (17) 49 Allen, Austin TE 6-8 253 11/10/1998 1 Nebraska Aurora, Neb. FA-23 50 Ballentine, Corey CB 5-11 12/11/1999 R San Diego State Rio Rancho, N.M. FA-23 51 Ballentine, Corey CB 6-3 251 <t< td=""><td></td><td></td><td>TF</td><td>6-4</td><td>252</td><td>4/2/1997</td><td>4</td><td>Georgia Tech</td><td>Bellmore NY</td><td>FA-21 (PS-Ind)</td></t<>			TF	6-4	252	4/2/1997	4	Georgia Tech	Bellmore NY	FA-21 (PS-Ind)				
43 Hatcher, Broughton LS 6-4 242 9/25/1999 R Old Dominion Pageland, S.C. FA-23 30 Moore, Tarvarius S 6-1 200 8/16/1996 6 Southern Mississippi Outman, Miss. UFA (SF)-23 31 Nichols, Lew RB 5-10 202 8/16/2001 R Central Michigan Detroit, Mich. D7b-23 78 Tenuta, Luke T 6-8 314 9/1/1999 2 Virginia Tech Crozet, Va. W-22 (Ind.) Practice Squad (17) 49 Allen, Austin TE 6-8 253 11/10/1998 1 Nebraska Aurora, Neb. FA-23 50 Ballentine, Corey CB 5-1 12/21/1999 R San Diego State Rio Rancho, N.M. FA-23 60 DuBose, Grant WR 6-2 201 6/20/2001 R Charlotte Montgomery, Ala. D7b-22 38 Gaines, Innis S 6-1 202														
30 Moore, Tarvarius S 6-1 200 8/16/1996 6 Southern Mississippi Quitman, Miss. UFA (SF)-23 32 Nichols, Lew RB 5-10 220 8/16/2001 R Central Michigan Detroit, Mich. D7b-23 78 Tenuta, Luke T 6-8 314 9/1/1999 2 Virgina Tech Crozet, Va. W-22 (Ind.) Practice Squad (17) . . Nebraska Aurora, Neb. FA-23 35 Ballentine, Corey CB 5-11 196 4/13/1996 5 Washburn Tecumseh, Kan. FA-23 51 Banks, Keshawn LB 6-3 251 12/21/1999 R San Diego State Montgomery, Ala. D7b-22 51 Banks, Keshawn LB 6-3 38 9/29/1998 2 Marin (FIa.) Fort Lauderdale, Fla. D7b-22 38 Gaines, Innis S 6-1 202 8/29/1998 2 TCU Beaumont, Texas FA-21														
32 Nichols, Lew RB 5-10 220 8/16/2001 R Central Michigan Detroit, Mich. D7b-23 78 Tenuta, Luke T 6-8 314 9/1/1999 2 Virginia Tech Crozet, Va. W-22 (Ind.) Practice Squad (17) 49 Allen, Austin TE 6-8 253 11/10/1998 1 Nebraska Aurora, Neb. FA-23 35 Ballentine, Corey CB 5-11 196 4/13/1996 5 Washburn Tecumseh, Kan. FA-23 86 DuBose, Grant LB 6-2 251 12/21/199 R San Diego State Rio Rancho, N.M. FA-23 86 DuBose, Grant WR 6-2 201 6/20/2001 R Charlotte Montgomery, Ala. D7d-23 89 Ford, Jonathan DL 6-5 338 9/29/1998 2 TCU Beaumont, Texas FA-21 20 McGough, Alex D8 5 18/11/19/1995														
78 Tenuta, Luke T 6-8 314 9/1/1999 2 Virginia Tech Crozet, Va. W-22 (Ind.) Practice Squad (17) 49 Allen, Austin T 6-8 253 11/10/1998 1 Nebraska Aurora, Neb. FA-23 35 Ballentine, Corey CB 5-11 196 4/13/1996 5 Washburn Tecumseh, Kan. FA-23 51 Banks, Keshawn LB 6-3 251 12/21/1999 R San Diego State Rio Rancho, N.M. FA-23 80 DuBose, Grant WR 6-2 201 6/20/2001 R Charlotte Montgomery, Ala. D7d-23 99 Ford, Jonathan DL 6-5 38 9/29/1998 2 TCU Montgomery, Ala. D7d-23 80 Gaines, Innis S 6-1 202 29/29/1998 2 TCU Beaumont, Texas FA-21 80 Melton, Bo WR 5-11 202 8/29/1999 1 <td< td=""><td></td><td></td><td></td><td></td><td></td><td></td><td></td><td></td><td></td><td></td></td<>														
Practice Squad (17) Practice Squad (17) 9 Allen, Austin TE 6-8 253 11/10/1998 1 Nebraska Aurora, Neb. FA-23 35 Ballentine, Corey CB 5-11 196 4/13/1996 5 Washburn Tecumseh, Kan. FA-23 51 Banks, Keshawn LB 6-3 251 12/21/1999 R San Diego State Nio Rancho, N.M. FA-23 90 Ford, Jonathan DL 6-5 338 9/29/1998 2 Miami (Fla.) Fort Lauderdale, Fla. D7b-22 38 Gaines, Innis S 6-1 202 8/29/1998 2 TCU Beaumont, Texas FA-21 2 McGough, Alex OB 6-3 214 11/19/1995 1 Florida International Tampa, Fla. FA-23 2 McGough, Alex OB 6-3 250 4/13/1999 1 Rutgers Egg Harbor City, N.J. FA-22 (PS-Sea.) 33 Mosby, Arron LB														
49 Allen, Austin TE 6-8 253 11/10/1998 1 Nebraska Aurora, Neb. FA-23 35 Ballentine, Corey CB 5-11 196 5 Washburn Tecumseh, Kan. FA-23 36 Balles, Keshawn LB 6-2 251 12/21/199 R San Diego State Rio Rancho, N.M. FA-23 86 DuBose, Grant WR 6-2 201 6/20/2001 R Charlotte Montgomery, Ala. D7d-23 99 Ford, Jonathan DL 6-5 338 9/29/1998 2 Miami (Fla.) Fort Lauderdale, Fla. D7b-22 38 Gaines, Innis S 6-1 202 8/29/1998 2 TCU Beaumont, Texas FA-23 80 Melton, Bo WR 5-1 18/16/19/1995 1 Florida International Tampa, Fla. FA-23 50 Modey, Arron LB 6-3 250 4/13/1999 1 Rutgers Egg Harbor City, N.J. <t< td=""><td>10</td><td>ionuta, Lano</td><td>'</td><td>0-0</td><td>014</td><td>3/1/1000</td><td>4</td><td>virginia 16611</td><td>010201, Va.</td><td>vv 22 (mu.)</td></t<>	10	ionuta, Lano	'	0-0	014	3/1/1000	4	virginia 16611	010201, Va.	vv 22 (mu.)				
49 Allen, Austin TE 6-8 253 11/10/1998 1 Nebraska Aurora, Neb. FA-23 35 Ballentine, Corey CB 5-11 196 5 Washburn Tecumseh, Kan. FA-23 36 Balles, Keshawn LB 6-2 251 12/21/199 R San Diego State Rio Rancho, N.M. FA-23 86 DuBose, Grant WR 6-2 201 6/20/2001 R Charlotte Montgomery, Ala. D7d-23 99 Ford, Jonathan DL 6-5 338 9/29/1998 2 Miami (Fla.) Fort Lauderdale, Fla. D7b-22 38 Gaines, Innis S 6-1 202 8/29/1998 2 TCU Beaumont, Texas FA-23 80 Melton, Bo WR 5-1 18/16/19/1995 1 Florida International Tampa, Fla. FA-23 50 Modey, Arron LB 6-3 250 4/13/1999 1 Rutgers Egg Harbor City, N.J. <t< td=""><td>Practi</td><td>(17) heuns an</td><td></td><td></td><td></td><td></td><td></td><td></td><td></td><td></td></t<>	Practi	(17) heuns an												
35 Ballentine, Corey CB 5-11 196 4/13/1996 5 Washburn Tecumseh, Kan. FA-22 51 Banks, Keshawn LB 6-3 251 12/21/1999 R San Diego State Montgomery, Ala. D74-23 60 DuBose, Grant WR 6-2 201 6/20/201 R Charlotte Montgomery, Ala. D76-23 99 Ford, Jonathan DL 6-5 338 9/29/1998 2 Miami (Fla.) Fort Lauderdale, Fla. D7b-22 38 Gaines, Innis S 6-1 202 8/29/1998 2 TCU Beaumont, Texas FA-21 2 McGough, Alex OB 6-3 214 11/19/1995 1 Florida International Tampa, Fla. FA-23 80 Melton, Bo WR 5-11 189 5/18/1999 1 Rutgers Egg Harbor City, N.J. FA-22 (PS-Sea.) 53 Mosby, Arron LB 6-3 250 11/29/2000 R <td< td=""><td></td><td></td><td>TE</td><td>6-0</td><td>252</td><td>11/10/1000</td><td>1</td><td>Nebracka</td><td>Aurora Nab</td><td>EA-23</td></td<>			TE	6-0	252	11/10/1000	1	Nebracka	Aurora Nab	EA-23				
51 Banks, Keshawn LB 6-3 251 12/21/1999 R San Diego State Rio Rancho, N.M. FA-23 86 DuBose, Grant WR 6-2 201 6/20/2001 R Charlotte Montgomery, Ala. D7d-23 99 Ford, Jonathan DL 6-5 38 9/29/1998 2 Miami (Fla.) Fort Lauderdale, Fla. D7b-22 36 Gaines, Innis S 6-1 202 8/29/1998 2 Miami (Fla.) Fort Lauderdale, Fla. D7b-22 2 McGough, Alex QB 6-3 214 11/19/1995 1 Florida International Tampa, Fla. FA-21 2 McGough, Alex QB 6-3 250 4/13/1999 1 Rutgers Egg Harbor City, N.J. FA-22 (PS-Sea.) 53 Mosby, Arron LB 6-3 250 4/13/1999 2 Fresno State Sanger, Calif. W-23 (Car.) 50 Odumegwu, Kenneth LB 6-5 259 11/29/2000														
86 DuBose, Grant WR 6-2 201 6/20/2001 R Charlotte Montgomery, Ala. D7d-23 99 Ford, Jonathan DL 6-5 338 9/29/1998 2 Miami (Fla.) Fort Lauderdale, Fla. D7b-22 38 Gaines, Innis S 6-1 202 8/29/1998 2 TCU Beaumont, Texas FA-21 2 McGough, Alex QB 6-3 214 11/19/1995 1 Florida International Tampa, Fla. FA-23 80 Melton, Bo WR 5-1 189 5/18/1999 1 Rutgers Egg Harbor City, N.J. FA-23 (Car.) 53 Mosby, Arron LB 6-3 250 4/13/1999 2 Fresno State Sanger, Calif. W-23 (Car.) 56 Odumegwu, Kenneth LB 6-6 259 11/29/2000 R NFL International Lagos, Nigeria FA-23 44 Parason, Henry FB 6-2 249 11/23/1999 R														
99 Ford, Jonathan DL 6-5 338 9/29/1998 2 Miami (Fla.) Fort Lauderdale, Fla. D7b-22 38 Gaines, Innis S 6-1 202 29/29/1998 2 TCU Beaumont, Texas FA-21 2 McGough, Alex OB 6-3 214 11/3/19195 1 Florida International Tampa, Fla. FA-23 80 Melton, Bo WR 5-11 189 5/18/1999 1 Rutgers Egg Harbor City, N.J. FA-22 (PS-Sea.) 53 Mosby, Arron LB 6-3 250 4/13/1999 2 Fresno State Sanger, Calif. W-23 (Car.) 56 Odumegwu, Kenneth LB 6-2 249 11/23/2000 R NFL International Lagos, Nigeria FA-23 44 Pearson, Henry FB 6-2 249 11/23/1999 R Apalachian State Paramus, N.J. FA-23														
38 Gaines, Innis S 6-1 202 8/29/1998 2 TCU Beaumont, Texas FA-21 2 McGough, Alex QB 6-3 214 11/19/1995 1 Florida International Tampa, Fla. FA-23 80 Melton, Bo WR 5-11 189 51/18/1999 1 Rutgers Egg Harbor City, N.J. FA-22 (PS-Sea.) 53 Mosby, Arron LB 6-3 250 4/13/1999 2 Fresno State Sanger, Calif. W-23 (Car.) 6 Odumegwu, Kenneth LB 6-6 259 11/29/2000 R NFL International Lagos, Nigeria FA-23 44 Pearson, Henry FB 6-2 249 11/23/1999 R Appalachian State Paramus, N.J. FA-23														
2 McGough, Alex QB 6-3 214 11/19/1995 1 Florida International Tampa, Fla. FA-23 80 Melton, Bo WR 5-11 189 5/18/1999 1 Rutgers Egg Harbor City, N.J. FA-22 (PS-Sea.) 53 Mosby, Arron LB 6-3 250 4/13/1999 2 Fresno State Sanger, Calif. W-23 (Car.) 60 Odumegwu, Kenneth LB 6-2 259 11/29/2000 R NFL International Lagos, Nigeria FA-23 44 Pearson, Henry FB 6-2 249 11/23/1999 R Appalachian State Paramus, N.J. FA-23														
80 Melton, Bo WR 5-11 189 5/18/1999 1 Rutgers Egg Harbor City, N.J. FA-22 (PS-Sea.) 53 Mosby, Arron LB 6-3 250 4/13/1999 2 Fresno State Sanger, Calif. W-23 (Car.) 56 Odumegwu, Kenneth LB 6-6 259 11/29/2000 R NFL International Lagos, Nigeria FA-23 44 Pearson, Henry FB 6-2 249 11/23/1999 R Appalachian State Paramus, N.J. FA-23														
53 Mosby, Arron LB 6-3 250 4/13/1999 2 Fresno State Sanger, Calif. W-23 (Car.) 56 Odumegwu, Kenneth LB 6-6 259 11/29/2000 R NFL International Lagos, Nigeria FA-23 44 Pearson, Henry FB 6-2 249 11/23/1999 R Appalachian State Paramus, N.J. FA-23														
56 Odumegwu, Kenneth LB 6-6 259 11/29/2000 R NFL International Lagos, Nigeria FA-23 44 Pearson, Henry FB 6-2 249 11/23/1999 R Appalachian State Paramus, N.J. FA-23														
44 Pearson, Henry FB 6-2 249 11/23/1999 R Appalachian State Paramus, N.J. FA-23														
48 Sapp III, Benny S 5-11 200 6/27/2000 K Northern Iowa Eden Prairie, Minn. FA-23														
	40	Sapp III, Benny	5	0-11	200	0/27/2000	к	Northern Iowa	Euen Prairie, Minn.	r'A-23				

RRENT ALPHA ROSTER CU DL 6-4 307 8/6/1996 1 RB 6-1 217 4/29/1998 3 98 27 Crete, III. Slayton, Chris Syracuse W-22 (SF) Taylor, Patrick Memphis Humble, Texas FA-20 77 Telfort, Kadeem T 6-7 322 11/10/1998 R UAB Miami, Fla. FA-23 43 Thomas, Kiondre CB 6-0 185 2/7/1998 Kansas State Fort Smith, Ark. FA-22 1 54 Welch, Kristian LB 6-3 240 5/24/1998 4 Iowa Iola, Wis. FA-23 Reserve/PUP (1) Stokes, Eric CB 6-1 194 3/1/1999 3 21 Covington, Ga. D1-21 Georgia

CURRENT NUMERIC ROSTER

2023 Green Bay Packers NUMERICAL ROSTER (as of 9/5/2023)												
NO.	NAME	POS	HT	WT	DOB	EXP	COLLEGE	HOMETOWN	HOW ACQ			
6	Dallin Leavitt				8/8/1994	5	Utah State	Portland, Ore.	FA-22			
7	Quay Walker				5/8/2000	2	Georgia	Cordele, Ga.	D1a-22			
8 9	Sean Clifford Christian Watson				7/14/1998 5/12/1999	R 2	Penn State North Dakota State	Cincinnati, Ohio Tampa, Fla.	D5a-23 D2-22			
10	Jordan Love				11/2/1998	4	Utah State	Bakersfield, Calif.	D2-22 D1-20			
11	Jayden Reed				4/28/2000	R	Michigan State	Naperville, III.	D2b-23			
13	Dontayvion Wicks				6/16/2001	R	Virginia	Plaquemine, La.	D5b-23			
17	Anders Carlson	Κ			6/16/1998	R	Auburn	Colorado Springs, Colo.	D6b-23			
18	Malik Heath				3/31/2000	R	Mississippi	Jackson, Miss.	FA-23			
<u>19</u> 20	Daniel Whelan Rudy Ford	P S			2/10/1999 11/1/1994	1 7	UC Davis Auburn	Rancho Mirage, Calif. New Hope, Ala.	FA-23 FA-22			
23	Jaire Alexander				2/9/1997	6	Louisville	Charlotte, N.C.	D1-18			
25	Keisean Nixon				6/22/1997		South Carolina	Compton, Calif.	FA-22			
26	Darnell Savage	S	5-11	198	7/30/1997	5	Maryland	Bear, Del.	D1b-19			
28	AJ Dillon	RB			5/2/1998	4	Boston College	Groton, Mass.	D2-20			
29	Rasul Douglas	CB			8/29/1994 5/8/1999	7	West Virginia	East Orange, N.J.	FA-21 (PS-Ari.)			
31 33	Emanuel Wilson Aaron Jones				5/8/1999	R 7	Fort Valley State Texas-El Paso	Huntersville, N.C. El Paso, Texas	FA-23 D5b-17			
34	Jonathan Owens				7/22/1995	5	Missouri Western	St. Louis, Mo.	FA-23			
36	Anthony Johnson Jr.				12/2/1999	Ř	Iowa State	St. Petersburg, Fla.	D7c-23			
37	Carrington Valentine	CB			9/9/2001	R	Kentucky	Cincinnati, Ohio	D7a-23			
39	Zayne Anderson	S			1/3/1997	1	Brigham Young	Stansbury Park, Utah	W-23 (Buf.)			
42	Matt Orzech	LS			4/12/1995	4	Azusa Pacific	Menifee, Calif.	UFA (LAR)-23			
45 47	Eric Wilson Justin Hollins	LB			9/26/1994 1/15/1996	7 5	Cincinnati Oregon	Redford, Mich. Arlington, Texas	FA-22 (PS-NO) W-22 (LAR)			
50	Zach Tom	OL			3/26/1999	2	Wake Forest	Baton Rouge, La.	D4b-22			
52	Rashan Gary				12/3/1997	5	Michigan	Paramus, N.J.	D1a-19			
55	Kingsley Enagbare		6-4	258	1/18/2000		South Carolina	Atlanta, Ga.	D5-22			
57	Brenton Cox Jr.	LB			1/30/2000		Florida	Stockbridge, Ga.	FA-23			
58	Isaiah McDuffie	LB			7/21/1999		Boston College	Buffalo, N.Y.	D6b-21			
59 63	De'Vondre Campbell Rasheed Walker	LB T			7/1/1993 2/13/2000	8 2	Minnesota Penn State	Fort Myers, Fla. Waldorf, Md.	FA-21 D7c-22			
69	David Bakhtiari	Ť			9/30/1991	11	Colorado	San Mateo. Calif.	D4a-13			
70	Royce Newman				8/17/1997	3	Mississippi	Nashville, III.	D4-21			
71	Josh Myers		6-5	310	7/16/1998	3	Ohio State	Miamisburg, Ohio	D2-21			
72	Caleb Jones	Т			2/10/1999	2	Indiana	Indianapolis, Ind.	FA-22			
73 74	Yosh Nijman	Т			1/2/1996 12/26/1995	4	Virginia Tech	Maplewood, N.J. Clarksdale, Miss.	FA-19 D2-19			
74	Elgton Jenkins Sean Rhyan	G			9/15/2000		Mississippi State UCLA	San Juan Capistrano, Calif.	D2-19 D3-22			
76	Jon Runyan	G			8/8/1997	4	Michigan	Philadelphia, Pa.	D6a-20			
81	Josiah Deguara	TE			2/14/1997	4	Cincinnati	Folsom, Calif.	D3-20			
83	Samori Toure				3/24/1998	2	Nebraska	Portland, Ore.	D7d-22			
85	Tucker Kraft				11/3/2000		South Dakota State	Timber Lake, S.D.	D3-23			
87 88	Romeo Doubs Luke Musgrave				4/13/2000 9/2/2000	2 R	Nevada Oregon State	Los Angeles, Calif. Bend, Ore.	D4a-22 D2a-23			
89	Ben Sims	TE			5/16/2000		Baylor	San Antonio, Texas	W-23 (Min.)			
90	Lukas Van Ness				7/6/2001	R	lowa	Barrington, III.	D1-23			
91	Preston Smith				11/17/1992		Mississippi State	Stone Mountain, Ga.	UFA (Was.)-19			
93	T.J. Slaton				10/3/1997		Florida	Plantation, Fla.	D5a-21			
94	Karl Brooks	DL			5/8/2000	R	Bowling Green	Lansing, Mich.	D6a-23			
95 96	Devonte Wyatt Colby Wooden	DL			3/31/1998 12/21/2000	2	Georgia Auburn	Decatur, Ga. Lawrenceville, Ga.	D1b-22 D4-23			
97	Kenny Clark				10/4/1995		UCLA	Rialto, Calif.	D4-23			
				• · ·		-						
	Reserve (6)											
30	Tarvarius Moore	S			8/16/1996	6	Southern Mississippi	Quitman, Miss.	UFA (SF)-23			
32	Lew Nichols				8/16/2001 11/10/2000	R	Central Michigan	Detroit, Mich.	D7b-23			
39 43	Tyler Goodson Broughton Hatcher				9/25/1999		lowa Old Dominion	Suwanee, Ga. Pageland, S.C.	FA-22 FA-23			
78	Luke Tenuta	T			9/1/1999	2	Virginia Tech	Crozet, Va.	W-22 (Ind.)			
84	Tyler Davis	TE			4/2/1997	4	Georgia Tech	Bellmore, N.Y.	FA-21 (PS-Ind.)			
Practic	e Squad (17)											
2	Alex McGough	QB	6-3	214	11/19/1995	1	Florida International	Tampa, Fla.	FA-23			
27	Patrick Taylor				4/29/1998		Memphis	Humble, Texas	FA-20			
35	Corey Ballentine				4/13/1996		Washburn	Tecumseh, Kan.	FA-22			
38 43	Innis Gaines Kiondre Thomas				8/29/1998 2/7/1998	2 1	TCU Kansas State	Beaumont, Texas	FA-21			
43	Henry Pearson				11/23/1998		Appalachian State	Fort Smith, Ark. Paramus, N.J.	FA-22 FA-23			
44	Benny Sapp III				6/27/2000		Northern Iowa	Eden Prairie, Minn.	FA-23			
49	Austin Allen	ΤE	6-8	253	11/10/1998	1	Nebraska	Aurora, Neb.	FA-23			
51	Keshawn Banks				12/21/1999		San Diego State	Rio Rancho, N.M.	FA-23			
53	Arron Mosby				4/13/1999		Fresno State	Sanger, Calif.	W-23 (Car.)			
54 56	Kristian Welch Kenneth Odumegwu	LB			5/24/1998		lowa NFL International	Iola, Wis. Lagos, Nigeria	FA-23 FA-23			
50	Konneth OutmeyWu	LD	0-0	209	11/23/2000	- 11	MIL INGHIAUUIIAI	∟ayus, mycna	FA-23			

		. 1	C	UR	REN	ΓN	UMERIC	ROSTER	
77	Kadeem Telfort	Т	6-7	322	11/10/1998	R	UAB	Miami, Fla.	FA-23
80	Bo Melton	WR	5-11	189	5/18/1999	1	Rutgers	Egg Harbor City, N.J.	FA-22 (PS-Sea.)
86	Grant DuBose	WR	6-2	201	6/20/2001	R	Charlotte	Montgomery, Ala.	D7d-23
98	Chris Slayton	DL	6-4	307	8/6/1996	1	Syracuse	Crete, III.	W-22 (SF)
99	Jonathan Ford	DL	6-5	338	9/29/1998	2	Miami (Fla.)	Fort Lauderdale, Fla.	D7b-22
Reser 21	ve/PUP (1) Eric Stokes	CB	6-1	194	3/1/1999	3	Georgia	Covington, Ga.	D1-21

	-	CUR	RE	NT	PO	SIT	IONAL F	ROSTER	
NO.	NAME	POS.	HT.	WT.	AGE	EXP.	COLLEGE	HOMETOWN	HOW ACQ.
B Cultord. Sean OB 6.4 219 24 Value Distate Distate Distate 6 Cultord. Sean OB 6.4 219 24 4 Utal State Ballon, AJ 7 Wilson, Enanuel RB 5-10 226 24 R fort Valley State Huntersville, NL. 11 Mison, Enanuel RB 5-10 226 2 Nort Diabata State Naperville, III. 11 Reed, Jayden WR 6-11 206 2 Nort Diabata State Naperville, III. 1 11 Reed, Jayden WR 6-1 206 2 Nort Diabata State Naperville, III. 1 11 Reed, Jayden WR 6-1 206 2 Nort Diabata State Naperville, III. 1 1 11 Reed, Jayden WR 6-2 201 2 Nort Diabata State Naperville, III. 1 1 1 1 1 1 1 1 1									
					24	4	Utah State		D5a-23 D1-20
0.0	Dillon Al	DD	6.0	247				Croton Mass	D2-20
									FA-23
		RB	5-9	208			Texas-El Paso		D5b-17
9	Watson Christian	WB	6-4	208				Tamna Ela	D2-22
11	Reed, Jayden	WR	5-11	187	23	R	Michigan State	Naperville, III.	D2b-23
									D5b-23
									FA-23 D7d-22
									D/u-22 D4a-22
		тг	6.0	000				51 0.17	50.00
									D3-20 D3-23
		TE	6-6	253	23				D2a-23
89		TE	6-5	250			Baylor	San Antonio, Texas	W-23 (Min.)
50	Tom Zach	01	6-4	304				Baton Bourge La	D4b-22
									D7c-22
									D4a-13
									D4-21 D2-21
									FA-22
73		Т	6-7	314	27	4			FA-19
									D2-19
									D3-22 D6a-20
							ERS (10)		
									D1a-22
									FA-22 (PS-NO) W-22 (LAR)
						5			D1a-19
									D5-22
									FA-23 D6b-21
									FA-21
90	Van Ness, Lukas						lowa	Barrington, III.	D1-23
91	Smith, Preston	LB	6-5	265				Stone Mountain, Ga.	UFA (Was.)-19
6	Leavitt, Dallin	S	5-10	195		5		Portland, Ore.	FA-22
20	Ford, Rudy						Auburn	New Hope, Ala.	FA-22
									D1-18
									FA-22 D1b-19
		CB				7			FA-21 (PS-Ari.)
	Owens, Jonathan						Missouri Western	St. Louis, Mo.	FA-23
									D7c-23
					26	1			D7a-23 W-23 (Buf.)
	01.1 T.	D'		000					
									D5a-21 D6a-23
									D6a-23 D1b-22
96	Wooden, Colby	DL	6-4			R	Auburn	Lawrenceville, Ga.	D4-23
97	Clark, Kenny	DL	6-3	314		-		Rialto, Calif.	D1-16
17	Carlson, Anders	К	6-5	219				Colorado Springs, Colo.	D6b-23
19	Whelan, Daniel	Р	6-5	216	24	1	UC Davis	Rancho Mirage, Calif.	FA-23
42	Orzech, Matt	LS	6-3	245	28	4	Azusa Pacific	Menifee, Calif.	UFA (LAR)-23

CURRENT HOW BUILT

		CONTRE			
YEAR	DRAFTEES (35)	FREE AGENTS (11)	COLLEGE FREE AGENTS (2)	TRADES/WAIVERS (3)	PRACTICE SQUAD (2)
2013	T David Bakhtiari (4a)				
2016	DL Kenny Clark (1)				
2017	RB Aaron Jones (5b)				
2018	CB Jaire Alexander (1)				
2019	LB Rashan Gary (1a) S Darnell Savage (1b) G/T Elgton Jenkins (2)	LB Preston Smith (UFA Was19)	T Yosh Nijman (FA-19)		
2020	QB Jordan Love (1) RB AJ Dillon (2) TE Josiah Deguara (3) G Jon Runyan (6a)				
2021	C/G Josh Myers (2) G/T Royce Newman (4) DL T.J. Slaton (5a) LB Isaiah McDuffie (6b)	LB De'Vondre Campbell (FA-21)			CB Rasul Douglas (FA-21 PS-Ari.)
2022	LB Duay Walker (1a) DL Devonte Wyatt (1b) WR Christian Watson (2) G Sean Rhyan (3) WR Romeo Doubs (4a) OL Zach Tom (4b) LB Kingsley Enagbare (5) T Rasheed Walker (7c) WR Samori Churer (7d)	S Rudy Ford (FA-22) S Dallin Leavitt (FA-22) CB Keisean Nixon (FA-22)	T Caleb Jones (FA-22)	LB Justin Hollins (W-22 LAR)	LB Eric Wilson (FA-22 PS-NO)
2023	LB Lukas Van Ness (1) TE Luka Musgrave (2a) WR Jayden Reed (2b) TE Tucker Kraft (3) DL Colby Wooden (4) dB Sean Clifford (5a) WR Dontsyvion Wicks (5b) DL Karl Brooks (6a) K Anders Carlson (6b) CB Carrington Valentine (7a) S Anthony Johnson Jr. (7c)	LB Brenton Cox Jr. (FA-23) WR Malk Heath (FA-23) LS Matt Orzach (UFA LAR -23) S Jonathan Owner (FA-23) P Daniel Whelan (FA-23) RB Emanuel Wilson (FA-23)		S Zayne Anderson (W-23 Buf.) TE Ben Sims (W-23 Min.)	

DEPTH CHART

OFFENSE

Unofficial, Sept. 5, 2023

				OFFENSE		
WR:	9	Christian Watson	<u>18</u>	Malik Heath		
WR:	87	Romeo Doubs	<u>13</u>	Dontayvion Wicks		
LT:	69	David Bakhtiari	73	Yosh Nijman		
LG:	74	Elgton Jenkins	75	Sean Rhyan		
C:	71	Josh Myers	76	Jon Runyan		
RG:	76	Jon Runyan	70	Royce Newman		
RT:	50	Zach Tom	63	Rasheed Walker	72	Caleb Jones
TE:	<u>88</u>	Luke Musgrave	81	Josiah Deguara	<u>85</u>	Tucker Kraft
					<u>89</u>	Ben Sims
WR:	<u>11</u>	Jayden Reed	83	Samori Toure		
QB:	10	Jordan Love	<u>8</u>	Sean Clifford		
RB:	33	Aaron Jones	28	AJ Dillon	<u>31</u>	Emanuel Wilson
				DEFENSE		
DE:	97	Kenny Clark	<u>96</u>	Colby Wooden		
NT:	93	T.J. Slaton	<u>94</u>	Karl Brooks		
DE:	95	Devonte Wyatt	<u>94</u>	Karl Brooks		
OLB:	91	Preston Smith	<u>90</u>	Lukas Van Ness	47	Justin Hollins
ILB:	59	De'Vondre Campbell	58	Isaiah McDuffie		
ILB:	7	Quay Walker	45	Eric Wilson		
OLB:	52	Rashan Gary	55	Kingsley Enagbare	<u>57</u>	Brenton Cox Jr.
CB:	23	Jaire Alexander	25	Keisean Nixon		
CB:	29	Rasul Douglas	<u>37</u>	Carrington Valentine		
S:	26	Darnell Savage	34	Jonathan Owens	6	Dallin Leavitt
S:	20	Rudy Ford	<u>36</u>	Anthony Johnson Jr.	39	Zayne Anderson
			SP	ECIAL TEAMS		
К:	<u>17</u>	Anders Carlson				
P:	19	Daniel Whelan				

PR:	25	Keisean Nixon	<u>11</u>	Jayden Reed
KR:	25	Keisean Nixon	<u>11</u>	Jayden Reed
LS:	42	Matt Orzech		

Rookies are underlined

19 Daniel Whelan

H:

COACH LOCATIONS AT LAMBEAU FIELD

Coaches' Box: Joe Barry (defensive coordinator), Ryan Downard (defensive backs), Ryan Mahaffey (assistant offensive line), Connor Lewis (assistant quarterbacks), Tim Lester (senior analyst), Wendel Davis (defensive quality control), Ramsen Golpashin (offensive quality control), Rob Grosso (offensive quality control), Justin Hood (defensive quality control) and Quinshon Odom (coaching assistant - minority fellowship).

Sideline: Rich Bisaccia (assistant head coach/special teams coordinator), Adam Stenavich (offensive coordinator), Chris Gizzi (strength & conditioning coordinator), Greg Williams (passing game coordinator- defense), Jerry Montgomery (defensive line/running game coordinator), Jason Vrable (wide receivers/passing game coordinator), Luke Butkus (offensive line), Tom Clements (quarterbacks), John Dunn (tight ends), Kirk Olivadotti (inside linebackers), Jason Rebrovich (pass rush specialist), Ben Sirmans (running backs), Byron Storer (assistant special teams), Kyle Wilber (special teams quality control), Thadeus Jackson (strength & conditioning assistant).

*Locations may vary in away stadiums

ROSTER/TRANSACTIONS

DATE 1/3	POS. TE	Austin Allen	TRANSACTION Signed to practice squad	8/1 8/2
1/3	K	Matt Ammendola	Signed to practice squad	8/2
1/10	CB	Tyrell Ford	Signed	8/3
1/10	Κ	Parker White	Signed	0.10
1/10	TE	Austin Allen	Signed	8/6
1/10	WR	Jeff Cotton	Signed	8/7 8/21
I/10 I/10	QB	Jean Delance Danny Etling	Signed Signed	8/21
1/10	CB	Benjie Franklin	Signed	8/22
1/10	RB	Tyler Goodson	Signed	8/22
1/10	TE	Nick Guggemos	Signed	8/28
/10	LB	La'Darius Hamilton	Signed	8/29
/10	DL	Chris Slayton	Signed	8/29
/10	CB	Kiondre Thomas	Signed	8/29
I/10 3/15	S TE	James Wiggins Tyler Davis	Signed Re-signed	8/29
3/15	CB	Keisean Nixon	Re-signed	8/29
8/17	S	Tarvarius Moore	Signed	8/29
3/17	LS	Matt Orzech	Signed	8/29
3/20	CB	Corey Ballentine	Re-signed	8/29
3/20	S	Rudy Ford	Re-signed	8/29
3/23	LB	Justin Hollins	Re-signed	8/29
3/27	LB	Eric Wilson	Re-signed	8/29
1/4 1/26	S OB	Dallin Leavitt Aaron Rodgers	Re-signed Traded to the New York Jets	8/29
#/20 5/3	QB	Jordan Love	Signed contract extension	8/29
5/5	LB	Keshawn Banks	Signed	8/29
5/5	DL	Karl Brooks	Signed	8/29
5/5	Κ	Anders Carlson	Signed	8/29
5/5	QB	Sean Clifford	Signed	8/29
5/5	LB	Brenton Cox Jr.	Signed	8/29
5/5 5/5	GWR	Chuck Filiaga	Signed	8/29
5/5 5/5	S	Malik Heath Anthony Johnson Jr.	Signed Signed	8/29
5/5	DI	Jason Lewan	Signed	8/29
5/5	TE	Camren McDonald	Signed	8/29
5/5	RB	Lew Nichols	Signed	8/29
5/5	LB	Kenneth Odumegwu	Allocated as part of the NFL International	8/29
	FB	U	Player Pathway program	8/29
5/5 5/5	LB	Henry Pearson Jimmy Phillips Jr.	Signed Signed	8/29
5/5	S	Benny Sapp III	Signed	8/29
5/5	T	Kadeem Telfort	Signed	8/29
5/5	CB	Carrington Valentine	Signed	8/29
5/5	WR	Duece Watts	Signed	8/29
5/5	WR	Dontayvion Wicks	Signed	8/29
5/5	DL	Colby Wooden	Signed	8/29
5/8 5/8	LS WR	Jack Coco	Released	8/29
5/8	LS	Grant DuBose Broughton Hatcher	Signed Signed	8/30
5/8	CB	William Hooper	Signed	8/30
5/8	DL	Antonio Moultrie	Signed	8/30
5/12	S	Jonathan Owens	Signed	8/30
5/15	S	James Wiggins	Released	8/30 8/30
5/17	CB	Benjie Franklin	Released	8/30
5/17	TE	Tucker Kraft	Signed Claimed off waivers from the Miami	8/30
5/17	С	DJ Scaife	Dolphins	8/30
5/17	Ρ	Daniel Whelan	Signed	8/30
5/22	Κ	Parker White	Released	8/30
5/22	RB	Emanuel Wilson	Signed	8/3
5/23	WR	Jadakis Bonds	Signed	8/3
5/23	TE	Nick Guggemos	Released	8/3
5/27 7/19	LB OB	Lukas Van Ness	Signed Signed	8/3
7/19	TF	Alex McGough Luke Musgrave	Signed	8/3
7/19	C	DJ Scaife	Released	8/3
7/20	WR	Jayden Reed	Signed	8/3
7/26	WR	Cody Chrest	Signed	8/3
7/26	WR	Jeff Cotton	Waived/injured	8/3
	LB	Jonathan Garvin	Released	0/0-
		James Empey	Claimed off waivers from the Tennessee	8/3
	С	James Empey		0/0-
7/28 7/31 8/1	CG	Chuck Filiaga	Titans Released	8/31 9/1

8/1	WR	Dre Miller	Signed
8/2	С	Cole Schneider	Signed
8/2	LB	La'Darius Hamilton	Released
8/3	LB	Arron Mosby	Claimed off waivers from the Carolina Panthers
8/6	QB RB	Danny Etling Nate McCrary	Released Signed
8/21	TF	Tyler Davis	Placed on injured reserve
8/21	LB	Marvin Pierre	Signed
8/22	CB	Elijah Hamilton	Signed
8/22	C/G	Jake Hanson	Waived/injured
8/28 8/29	P TE	Pat O'Donnell	Released
8/29	CB		Released
8/29	LB		Released
8/29	WR		Released
8/29	WR		Released
8/29	T		Released
8/29	WR		Released
8/29	C	James Empey	Released
8/29 8/29	CB S	Tyrell Ford Innis Gaines	Released
8/29	RB		Waived/injured
8/29	CB		Released
8/29	LS	Broughton Hatcher	Waived/injured
8/29	CB	William Hooper	Released
8/29	CB	Shemar Jean-Charles	
	DL		Released
8/29 8/29	RB QB		Released Released
8/29	WR		Released
8/29	WR	Dre Miller	Released
8/29	S	Tarvarius Moore	Placed on injured reserve
8/29	LB	Arron Mosby	Released
8/29	DL	Antonio Moultrie	Released
8/29	RB	Lew Nichols	Waived/injured
8/29 8/29	LB		Released Released
8/29	FB		Released
8/29	LB	Jimmy Phillips Jr.	Released
8/29	LB	Marvin Pierre	Released
8/29	S	Benny Sapp III	Released
8/29	C		Released
8/29	DL	Chris Slayton	Released
8/29	CB	Eric Stokes	Placed on reserve/physically unable to perform
8/29	RB	Patrick Taylor	Released
8/29	T	Kadeem Telfort	Released
8/29	CB	Kiondre Thomas	Released
8/29	WR		Released
8/30	TE	Austin Allen	Signed to practice squad
8/30 8/30	CB LB	Corey Ballentine Keshawn Banks	Signed to practice squad Signed to practice squad
8/30	LB		Released
8/30	WR	Grant DuBose	Signed to practice squad
8/30	С	James Empey	Signed to practice squad
8/30	DL	Jonathan Ford	Released
8/30	S	Innis Gaines	Signed to practice squad
8/30	QB	Alex McGough Bo Melton	Signed to practice squad
8/30 8/30	WR I B	Bo Melton Arron Mosby	Signed to practice squad Signed to practice squad
8/30	LB	Kenneth Odumegwu	Signed to practice squad
8/30	FB	Henry Pearson	Signed to practice squad
8/30	S		Signed to practice squad
8/30	DL	Chris Slayton	Signed to practice squad
8/30	RB		Signed to practice squad
8/30	T	Kadeem Telfort	Signed to practice squad
8/30 8/31	CB		Signed to practice squad Claimed off waivers from the Buffalo Bills
8/31	LS	Matt Orzech	Signed
8/31	TE	Ben Sims	Claimed off waivers from the Minnesota
			Vikings
8/31	T		Placed on injured reserve
8/31	LB	Kristian Welch	Signed to practice squad
9/1	DL	Jonathan Ford	Signed to practice squad
9/1	С	James Empey	Released from practice squad

Allen, Austin - TE 1/10/23 Signed 8/29/23 Released 8/30/23 Signed to practice squad

Anderson, Zayne - S 8/31/23 Claimed off waivers from the Buffalo Bills

Ballentine, Corey - CB 3/20/23 Re-signed 8/29/23 Released 8/30/23 Signed to practice squad

Banks, Keshawn - LB 5/5/23 Signed 8/29/23 Released 8/30/23 Signed to practice squad

Bonds, Jadakis - WR 5/23/23 Signed 8/29/23 Released

Brooks, Karl - DL 5/5/23 Signed

Carlson, Anders - K 5/5/23 Signed

Carpenter, Tariq - LB 8/30/23 Released

Chrest, Cody - WR 7/26/23 Signed 8/29/23 Released

Clifford, Sean - QB 5/5/23 Signed

Coco, Jack - LS 5/8/23 Released

Cotton, Jeff - WR 1/10/23 Signed 7/26/23 Waived/injured

Cox Jr., Brenton - LB 5/5/23 Signed

Davis, Tyler - TE 3/15/23 Re-signed 8/21/23 Placed on injured reserve

Delance, Jean - T 1/10/23 Signed 8/29/23 Released

DuBose, Grant - WR 5/8/23 Signed 8/29/23 Released 8/30/23 Signed to practice squad

Empey, James - C 7/31/23 Signed 8/29/23 Released 8/30/23 Signed to practice squad 9/1/23 Released from practice squad Etling, Danny - QB 1/10/23 Signed 8/6/23 Released

Filiaga, Chuck - G 5/5/23 Signed 8/1/23 Released

Ford, Jonathan - DL 8/30/23 Released 9/1/23 Signed to practice squad

Ford, Rudy - S 3/20/23 Re-signed

Ford, Tyrell - CB 1/10/23 Signed 8/29/23 Released

Franklin, Benjie - CB 1/10/23 Signed 5/17/23 Released

Gaines, Innis - S 8/29/23 Released 8/30/23 Signed to practice squad

Garvin, Jonathan - LB 7/28/23 Released

Goodson, Tyler - RB 1/10/23 Signed 8/29/23 Waived/injured

Guggemos, Nick - TE 1/10/23 Signed 5/23/23 Released

Hamilton, Elijah - CB 8/22/23 Signed 8/29/23 Released

Hamilton, La'Darius - LB 1/10/23 Signed 8/2/23 Released

Hanson, Jake - C/G 8/22/23 Waived/injured

Hatcher, Broughton - LS 5/8/23 Signed 8/29/23 Waived/injured

Heath, Malik - WR 5/5/23 Signed

Hollins, Justin - LB 3/23/23 Re-signed

Hooper, William - CB 5/8/23 Signed 8/29/23 Released

Jean-Charles, Shemar - CB 8/29/23 Released

Johnson Jr., Anthony - S 5/5/23 Signed

Kraft, Tucker - TE 5/17/23 Signed

Leavitt, Dallin - S 4/4/23 Re-signed Lewan, Jason - DL 5/5/23 Signed 8/29/23 Released

Love, Jordan - QB 5/3/23 Signed contract extension

McCrary, Nate - RB 8/7/23 Signed 8/29/23 Released

McDonald, Camren - TE 5/5/23 Signed 8/1/23 Released

McGough, Alex - QB 7/19/23 Signed 8/29/23 Released 8/30/23 Signed to practice squad

Melton, Bo - WR 8/29/23 Released 8/30/23 Signed to practice squad

Miller, Dre - WR 8/1/23 Signed 8/29/23 Released

Moore, Tarvarius - S 3/17/23 Signed 8/29/23 Placed on injured reserve

Mosby, Arron - LB 8/3/23 Claimed off waivers from the Carolina Panthers 8/29/23 Released 8/30/23 Signed to practice squad

Moultrie, Antonio - DL 5/8/23 Signed 8/29/23 Released

Musgrave, Luke - TE 7/19/23 Signed

Nichols, Lew - RB 5/5/23 Signed 8/29/23 Waived/injured

Nixon, Keisean - CB 3/15/23 Re-signed

O'Donnell, Pat - P 8/28/23 Released

Odumegwu, Kenneth - LB 5/5/23 Allocated as part of the NFL International Player Pathway program 8/29/23 Released 8/30/23 Signed to practice squad

Orzech, Matt - LS 3/17/23 Signed 8/29/23 Released 8/31/23 Signed

TRANSACTIONS BY PLAYER

Pearson, Henry - FB 5/5/23 Signed 8/29/23 Released 8/30/23 Signed to practice squad

Phillips Jr., Jimmy - LB 5/5/23 Signed 8/29/23 Released

Pierre, Marvin - LB 8/21/23 Signed 8/29/23 Released

Reed, Jayden - WR 7/20/23 Signed

Rodgers, Aaron - QB 4/26/23 Traded to the New York Jets

Sapp III, Benny - S

5/5/23 Signed 8/29/23 Released 8/30/23 Signed to practice squad

Scaife, DJ - C

5/17/23 Claimed off waivers from the Miami Dolphins 7/19/23 Released

Schneider, Cole - C 8/2/23 Signed 8/29/23 Released

Sims, Ben - TE

8/31/23 Claimed off waivers from the Minnesota Vikings

Slayton, Chris - DL

1/10/23 Signed 8/29/23 Released 8/30/23 Signed to practice

squad

Stokes, Eric - CB

8/29/23 Placed on reserve/physically unable to perform

Taylor, Patrick - RB

8/29/23 Released 8/30/23 Signed to practice squad

Telfort, Kadeem - T

5/5/23 Signed 8/29/23 Released

8/30/23 Signed to practice

squad

Tenuta. Luke - T

8/31/23 Placed on injured reserve

Thomas, Kiondre - CB

1/10/23 Signed 8/29/23 Released

8/30/23 Signed to practice squad

Valentine, Carrington - CB 5/5/23 Signed

Van Ness, Lukas - LB 6/27/23 Signed

Watts, Duece - WR 5/5/23 Signed 8/29/23 Released

Welch, Kristian - LB 8/31/23 Signed to practice squad

Whelan, Daniel - P 5/17/23 Signed

White, Parker - K 1/10/23 Signed 5/22/23 Released

Wicks, Dontayvion - WR 5/5/23 Signed

Wiggins, James - S 1/10/23 Signed 5/15/23 Released

Wilson, Emanuel - RB 5/22/23 Signed

Wilson, Eric - LB 3/23/23 Re-signed

Wooden, Colby - DL 5/5/23 Signed

TEAM STATS

GREEN BAY PACK	KERS /	PRES	EASO	N WE	EK 4 /	THRO	UGH	SATU	RDA	<mark>y, augi</mark>	<u>JST 26, 2023</u>							
WON 2, LOST 1						M	TT LA	FLEUR	(3 G	AMES)	RUSHING	NO.		YDS		VG	LON	
	W	36-19		at	Cincinr				· ·	1.243	E. Wilson	38		223		i.9	80t	
08/19		17-21			w Engl					1.650	A. Dillon	13		63		.8	14	
		19-15			attle	unu				2.105	P. Taylor	16		55		3.4	13	
0/20										.,	S. Clifford	7		38 37		5.4	14 11	
		202	3 TEA	M ST	ATISTI	CS					N. McCrary	11		37		3.4 5.4	11	
								GB	()PP.	J. Love	5			-			
FIRST DOWNS								67		45	J. Reed	1		9 6		9.0 6.0	9 6	
Rush								27		16	A. Jones	3		2).7	4	
Pass								32		23	T. Goodson			2			4	
Pena								8		6	A. McGough	5 100		466).2 .7	5 80t	
	d Down-							18/41		5/38	TEAM						33	
	d Down						4	13.9%	39	9.5%	OPPONENTS	57		236	4	.1	33	
	th Dowr							2/5		1/2	RECEIVING	TAR	N).	YDS	AVG	L	DN
	th Dowr	n Efficie	ency					0.0%	50	0.0%	M. Heath	16	13	2	146	12.2	2	25
FOTAL NET YARDS								1,119		798	P. Taylor	9	7	,	21	3.0		8
	Per Gar	me						373.0	2	66.0	L. Musgrave	8	5	5	36	7.2	1	11
	I Plays							196		171	S. Toure	9	5	i	72	14.4	2	28
	Per Pla	у						5.7		4.7	R. Doubs	4	4	ļ.	73	18.3	4	42
NET YARDS RUSHI								466		236	J. Reed	7	4	Ļ .	46	11.5	1	19
	Per Gar							155.3		78.7	E. Wilson	4	4	ļ.	24	6.0	1	11
	Rushe:							100		57	G. DuBose	5	3	3	35	11.7	2	21
	Per Ru	sh						4.7		4.1	T. Kraft	6	3	3	11	3.7		9
NET YARDS PASSIN								653		562	C. Watson	6	3	3	12	4.0		7
	Per Gar							217.7		87.3	D. Wicks	4	3	3	68	22.7	4	47
	ed/Yard							1/0		3/28	J. Bonds	2	2	2	60	30.0	5	52
	s Yards							653		590	C. Chrest	2	2	2	14	7.0		8
	npts/Co		ons					95/66		1/62	T. Davis	2	2	2	9	4.5		5t
	of Com						e e	9.5%	55	5.9%	A. Allen	2	1		1	1.0		1
	Intercep	oted						2		3	J. Deguara	2	1		0	0.0		0
PUNTS/AVERAGE							11	/47.6	15/		T. Goodson	1	1		9	9.0		9
	Punting	Averag	le					41.4		42.5	A. Jones	1	1		6	6.0		6
PUNT RETURN/AVG								8/3.6		10.5	J. Love	1	1		-2	-2.0		-2
KICKOFF RETURN/A								/23.1		23.4	B. Melton	1	1		3	3.0		3
NTERCEPTION RET		VG.						/12.0		22.5	D. Watts	2	1		9	9.0		9
PENALTIES/YARDS							2	3/181	22	/220	TEAM	94	6	6	653	9.9	Ę	52
FUMBLES/BALL LO Fouchdowns	51							2/2 9		1/1 6	OPPONENTS	109	6	2	590	9.5	4	4:
Rush	ning							5		3	INTERCEPTIONS	NO.		YDS	A	VG	LON	G
Pass	ing							4		2	C. Valentine	1		17	10	7.0	17	1
Retu	rns							0		1	B. Sapp III	1		13	13	3.0	13	
XTRA POINTS/ATT	EMPTS							6/9		5/5	D. Leavitt	1		6	6	6.0	6	
WO POINT CONVE	RSION/	ATT.						0/0		1/1	TEAM	3		36	12	2.0	17	
IELD GOALS/ATTE	MPTS							4/4		4/4	OPPONENTS	2		45	2	2.5	43t	
AVG. TIME OF POS	SESSIO	N						33:16	2	6:44	PUNTING	NO.	YDS	AVG	NET	TB	IN	
SCORE BY PERIODS	S		Q1	0	2	Q3	Q4		OT	PTS	D. Whelan	6	274	45.7	37.7	1	3	7
TEAM			17	3	13	9	13		0	72	P. O'Donnell	4	202	50.5	47.0	0	2	
OPPONENTS			10	2	27	10	8	1	0	55	TEAM	10	476	47.6	41.4	1	5	
SCORING		TD	RU	PA	RT	K-PAT	FG	2PT	S	PTS	OPPONENTS	15	706	47.1	42.5	2	5	
. Carlson		0	0	0	0	6/9	4/4	0	0	18	PUNT RETURNS	RET	F	С	YDS	AVG	L	0
. Wilson		2	2	0	0	0/0	0/0	0	0	12	S. Toure	5	1		20	4.0		11
 Davis 		1	0	1	0	0/0	0/0	0	0	6	J. Reed	2	3	3	6	3.0		6
R. Doubs		1	0	1	0	0/0	0/0	0	0	6	C. Chrest	1	Ő		3	3.0		3
F. Goodson		1	1	0	0	0/0	0/0	0	0	6	TEAM	8	4	ļ	29	3.6	1	11
N. McCrary		1	1	0	0	0/0	0/0	0	0	6	OPPONENTS	4	4	ļ	42	10.5		21
Dood		1	0	1	0	0/0	0/0	0	0	6								

N. McCrary 0/0 0/0 J. Reed 0 0/0 0/0 0/0 0/0 Ö P. Taylor 0/0 C. Watson 0/0 TEAM 6/9 4/4 OPPONENTS 5/5 4/4

2-Pt Conv: TM 0-0, OPP 1-1

SACKS: K. Enagbare 2.0, K. Nixon 1.0, TM 3.0, OPP 1.0 FUM/LOST: J. Myers 1/1, A. McGough 1/1, TM 2/2, OPP 1/1

1 Li un					-		
OPPONENTS	15	706 47	1 42.5	2	5	65	0
PUNT RETURNS	RET	FC	YDS	AVG	LOI	IG	TD
S. Toure	5	1	20	4.0	11		0
J. Reed	2	3	6	3.0	6		0
C. Chrest	1	0	3	3.0	3		0
TEAM	8	4	29	3.6	11		0
OPPONENTS	4	4	42	10.5	21		0
KICKOFF RETURNS	NO.	YDS	A	VG	LONG		TD
S. Toure	4	91	2	2.8	44		0
T. Goodson	3	71	2	3.7	28		0
TEAM	7	162	2	3.1	44		0
OPPONENTS	9	211	2	3.4	28		0
FIELD GOALS	1-19	20-2	9 30)-39	40-49		50+
A. Carlson	0/0	0/0	()/0	2/2		2/2
TEAM	0/0	0/0	()/0	2/2		2/2
OPPONENTS	0/0	0/0	2	2/2	1/1		1/1

A. Carlson: (45G) (52G) (43G, 57G) OPP: (38G, 51G, 39G, 43G)

									,				
PASSING	ATT	CMP	YDS	CMP%	YDS/ATT	TD	TD%	INT	INT%	LONG	SACK	LOST	RATING
S. Clifford	57	41	391	71.9	6.9	1	1.8	2	3.5	47	0	0	81.8
J. Love	33	21	193	63.6	5.8	3	9.1	0	0.0	42	0	0	109.8
A. McGough	5	4	69	80.0	13.8	0	0.0	0	0.0	52	1	0	118.8
TEAM	95	66	653	69.5	6.9	4	4.2	2	2.1	52	1	0	93.9
OPPONENTS	111	62	590	55.9	5.3	2	1.8	3	2.7	42t	3	28	65.5

Ö

5 3

DEFENSIVE STATS

		2023 F	PRESEAS		I BAY P. Ough V	ACKERS DEFENSIVE : VEEK 4)	STATS				
POS.	PLAYER	TKL.	AST.	COMB	TFL	SACKS/SK. YDS.	PR	FR	FF	INT./YDS.	PD
LB	J. Phillips Jr.	12	3	15	0	0.0/0.0	1	0	0	0/0	2
CB	C. Valentine	9	0	9	0	0.0/0.0	0	0	0	1/17	6
СВ	S. Jean-Charles	6	1	7	1	0.0/0.0	0	0	0	0/0	1
LB	I. McDuffie	5	2	7	0	0.0/0.0	2	0	0	0/0	0
S	A. Johnson Jr.	3	4	7	0	0.0/0.0	0	0	0	0/0	2
LB	E. Wilson	3	4	7	0	0.0/0.0	0	0	0	0/0	0
LB	T. Carpenter	5	1	6	1	0.0/0.0	0	0	0	0/0	1
S	D. Leavitt	5	1	6	0	0.0/0.0	0	0	0	1/6	1
DL	C. Wooden	1	5	6	0	0.0/0.0	1	0	0	0/0	1
LB	K. Banks	5	0	5	1	0.0/0.0	0	0	0	0/0	1
S	T. Moore	3	2	5	0	0.0/0.0	0	0	0	0/0	0
S	B. Sapp III	3	2	5	0	0.0/0.0	0	0	0	1/13	3
CB	R. Douglas	3	1	4	0	0.0/0.0	0	0	0	0/0	0
LB	K. Enagbare	3	1	4	1	2.0/20.0	2	1	1	0/0	0
СВ	K. Thomas	3	1	4	0	0.0/0.0	0	0	0	0/0	1
LB	Q. Walker	3	1	4	0	0.0/0.0	0	0	0	0/0	0
СВ	C. Ballentine	3	0	3	1	0.0/0.0	0	0	0	0/0	1
CB	T. Ford	3	0	3	0	0.0/0.0	0	0	0	0/0	0
LB	B. Cox Jr.	2	1	3	1	0.0/0.0	1	0	0	0/0	2
DL	K. Brooks	2	0	2	1	0.0/0.0	3	0	0	0/0	1
S	R. Ford	2	0	2	1	0.0/0.0	0	0	0	0/0	0
CB	W. Hooper	2	0	2	0	0.0/0.0	0	0	0	0/0	3
DL	A. Moultrie	2	0	2	0	0.0/0.0	0	0	0	0/0	0
S	J. Owens	2	0	2	0	0.0/0.0	0	0	0	0/0	1
DL	T. Slaton	2	0	2	0	0.0/0.0	1	0	0	0/0	0
LB	L. Van Ness	2	0	2	0	0.0/0.0	0	0	0	0/0	0
LB	J. Hollins	0	2	2	0	0.0/0.0	3	0	0	0/0	0
DL	K. Clark	1	0	1	1	0.0/0.0	1	0	0	0/0	0
DL	J. Ford	1	0	1	0	0.0/0.0	0	0	0	0/0	0
CB	E. Hamilton	1	0	1	0	0.0/0.0	0	0	0	0/0	0
CB	K. Nixon	1	0	1	1	1.0/8.0	1	0	0	0/0	0
LB	M. Pierre	1	0	1	0	0.0/0.0	0	0	0	0/0	0
S	D. Savage	1	0	1	0	0.0/0.0	0	0	0	0/0	0
DL	C. Slayton	1	0	1	0	0.0/0.0	0	0	0	0/0	0
DL	D. Wyatt	1	0	1	0	0.0/0.0	0	0	0	0/0	0
	TOTALS	102	32	134	10	3.0/28.0	16	1	1	3/36	27
	DEFE	NSIVE SCORES	S								

INT (0) FR (0)

Safety (0)

SPECIAL TEAMS BIG PLAYS

FR (0)

PRESEASON DEFENSIVE AND SPECIAL TEAMS STATISTICS ARE BASED ON PRESS BOX STATISTICS.

SPECIAL TEAMS TACKLES

(AS OF SEP 5, 2023, 1:18 PM CDT) 2023 : PRESEASON					PRESEASON			
PLAYER	TACKLES	SOLO	ASSISTS	FOR FUMBLES	FUMBLE REC	BLKD FG	BLKD PAT	BLKD PUNT
Kingsley Enagbare	3	3	0	0	0	0	0	0
Anthony Johnson Jr.	2	2	0	0	0	0	0	0
Dallin Leavitt	2	2	0	0	0	0	0	0
Corey Ballentine	1	1	0	0	0	0	0	0
William Hooper	1	1	0	0	0	0	0	0
Bo Melton	1	1	0	0	0	0	0	0
Arron Mosby	1	1	0	0	0	0	0	0
Henry Pearson	1	1	0	0	0	0	0	0
Eric Wilson	1	1	0	0	0	0	0	0
Dre Miller	1	0	1	0	0	0	0	0
2023 TOTALS	14	13	1	0	0	0	0	0



PRESEASON WEEK 1 Green Bay Packers 36, Cincinnati Bengals 19

64,243 18 Paycor Stadium 18 Aug 11, 2023

. 7

3

14 13



Green Bay Packers Cincinnati Bengals

Cir	Cincinnati Bengals Starters					
OFFE	NSE		DEFEN	ISE		
WR	17	S. Morgan	LDE	96	C. Sample	
LT	70	D. Smith	DT	95	Z. Carter	
LG	74	M. Scharping	DT	72	D. Davis	
С	63	T. Hill	NT	97	J. Tufele	
RG	61	C. Ford	RDE	58	J. Ossai	
RT	79	J. Carman	LB	51	M. Bailey	
TE	86	D. Asiasi	LB	59	A. Davis-Gaither	
WR	11	T. Taylor	CB	20	D. Turner II	
WR	16	T. Irwin	CB	24	S. Jones IV	
QB	6	J. Browning	S	27	J. Battle	
HB	25	C. Evans	S	23	D. Hill	

Green Bay Packers Starters								
OFFE	OFFENSE DEFENSE							
WR	9	C. Watson	NT	93	T. Slaton			
TE	88	L. Musgrave	DE	95	D. Wyatt			
LT	73	Y. Nijman	OLB	47	J. Hollins			
LG	74	E. Jenkins	ILB	7	Q. Walker			
С	71	J. Myers	ILB	59	D. Campbell			
RG	76	J. Runyan	OLB	91	P. Smith			
RT	50	Z. Tom	CB	29	R. Douglas			
TE	85	T. Kraft	CB	25	K. Nixon			
WR	87	R. Doubs	CB	37	C. Valentine			
QB	10	J. Love	S	26	D. Savage			
RB	33	A. Jones	S	34	J. Owens			

6 0

9 3

SCORING DRIVES

TEAM	QTR	TIME	SCORING PLAY	GB	CIN	
Packers	1	07:19	R.Doubs 9 yd. pass from J.Love (A.Carlson kick) (7-43, 3:52)	7	0	
Bengals	1	03:06	E.McPherson 38 yd. Field Goal (8-57, 4:13)	7	3	
Packers	2	14:05	T.Goodson 1 yd. run (A.Carlson kick) (8-79, 4:01)	14	3	
Bengals	2	11:13	E.McPherson 51 yd. Field Goal (6-47, 2:52)	14	6	
Bengals	2	09:16	T.Anderson 43 yd. interception return (E.McPherson kick)	14	13	
Bengals	2	01:37	E.McPherson 39 yd. Field Goal (9-38, 3:12)	14	16	
Packers	2	00:22	T.Davis 5 yd. pass from S.Clifford (A.Carlson kick) (4-66, 0:25)	21	16	
Packers	3	07:59	A.Carlson 45 yd. Field Goal (4-4, 1:40)	24	16	
Bengals	3	03:21	E.McPherson 43 yd. Field Goal (9-50, 4:38)	24	19	
Packers	3	02:14	Em.Wilson 11 yd. run (kick failed, wr) (3-47, 1:07)	30	19	
Packers	4	09:06	Em.Wilson 80 yd. run (kick failed, wr) (1-80, 0:12)	36	19	

PASSING

GREEN BAY PACKERS

PASSING	ATT CP YDS SK/YD TD LG INT RTG
Sean Clifford	26 20 208 0/0 1 47 2 80.3
Jordan Love	10 7 46 0/0 1 12 0 112.9
Alex McGough	0 0 0 1/0 0 0 0.0
TOTAL	36 27 254 1/0 2 47 2 89.4

RUSHING	ATT	YDS	AVG	LG	TD
Emanuel Wilson	6	111	18.5	80t	2
Sean Clifford	2	27	13.5	14	0
Patrick Taylor	6	19	3.2	13	0
AJ Dillon	2	14	7.0	11	0
Nate McCrary	4	13	3.3	5	0
Tyler Goodson	3	2	0.7	4	1
Alex McGough	3	-3	-1.0	-1	0
TOTAL	26	183	7.0	80t	3
RECEIVING	NO	YDS	AVG	LG	TD
Patrick Taylor	5	8	1.6	8	0
Dontayvion Wicks	3	68	22.7	47	0
Samori Toure	3	56	18.7	28	0
Malik Heath	3	36	12.0	15	0
Romeo Doubs	3 2 2 2 2 2	21	10.5	12	1
Jayden Reed	2	20	10.0	15	0
Tyler Davis	2	9	4.5	5t	1
Christian Watson	2	6	3.0	7	0
Tyler Goodson	1	9	9.0	9	0
Luke Musgrave	1	8	8.0	8	0
Aaron Jones	1	6	6.0	6	0
Tucker Kraft	1	4	4.0	4	0
Bo Melton	1	3	3.0	3	0
TOTAL	27	254	9.4	47	2
TOP DEFENSE	TOT S	OLO A	ST SCK	YDS	INT
Carrington Valentine	4	4	0 0.0	0.0	1
Tarvarius Moore	4	3	1 0.0	0.0	0
Corey Ballentine	3	3	0 0.0	0.0	0
FIELD GOALS	FGM/F	GA PI	ERCENT	RESU	JLTS
Anders Carlson		1-1	100.0		(45)
TOTAL		1-1	100.0		,

Trevor Siemian	28 15 12	1 0/0 0	24 1 49.9	
Jake Browning	17 10 9	5 1/8 0	32 1 49.9	
TOTAL	45 25 21	6 1/8 0	32 2 49.9	
RUSHING	ATT	DS AVG	LG TD	
RUSHING	AII	IDS AVG	LG ID	

CINCINNATI BENGALS ATT CP YDS SK/YD TD LG INT RTG

RUSHING	AII	YDS	AVG	LG	ID
Chris Evans	7	49	7.0	33	0
Chase Brown	8	12	1.5	6	0
Jake Browning	2	5	2.5	6	0
TOTAL	17	66	3.9	33	0

RECEIVING	NO	YDS	AVG	LG	TD
Kwamie Lassiter II	6	33	5.5	10	0
Andrei Iosivas	4	50	12.5	24	0
Tanner Hudson	4	29	7.3	16	0
Chase Brown	3	33	11.0	21	0
Shedrick Jackson	2	14	7.0	11	0
Mac Hippenhammer	2	11	5.5	7	0
Charlie Jones	2	11	5.5	7	0
Trenton Irwin	1	32	32.0	32	0
Nick Bowers	1	3	3.0	3	0
TOTAL	25	216	8.6	32	0

TOP DEFENSE	TOT	SOLO	AST	SCK	YDS	INT
Allan George	5	4	1	0.0	0.0	0
Jay Tufele	5	2	3	0.0	0.0	0
Keandre Jones	4	4	0	0.0	0.0	0
FIELD GOALS	FGM/F	GA PER	RCENT		RESU	JLTS
Evan McPherson		4-4	100.0	(38,	51, 39	, 43)
TOTAL		4-4	100.0	1		. ,

Team Statistics	Packers	Bengals
First Downs	21	12
3rd-Down Eff. (Made/Att/Pct)	5/13/38%	4/15/27%
4th-Down Eff. (Made/Att/Pct)	0/1/0%	0/1/0%
Total Net Yards	437	274
Total Plays	63	63
Yards Per Play	6.9	4.3
Rushes/Net Yards	26/183	17/66
Net Passing	254	208
Pass Attempts/Completions	36/27	45/25
Had Intercepted	2	2
Sacked/Yards Lost	1/0	1/8
Punts/Average	3/48.3	5/44.8
Penalties/Yards	7/70	10/95
Fumbles/Lost	1/1	0/0
Possession Time	30:50	29:10



PRESEASON WEEK 2

New England Patriots 21, Green Bay Packers 17 71,650 🕞 Lambeau Field 🕞 Aug 19, 2023

7 10



New England Patriots Green Bay Packers

Ne	New England Patriots Starters										
OFFEI	NSE		DEF	ENSE							
WR	7	J. Smith-Schuster	LB	9	M. Judon						
WR	1	D. Parker	DL	90	C. Barmore						
LT	77	T. Brown	DL	92	D. Godchaux						
LG	68	A. Mafi	DL	91	D. Wise Jr.						
С	60	D. Andrews	LB	48	J. Tavai						
RG	74	R. Reiff	LB	3	M. Wilson Sr.						
RT	62	S. Sow	DB	5	J. Peppers						
TE	85	H. Henry	CB	13	J. Jones						
RB	38	R. Stevenson	CB	6	C. Gonzalez						
WR	84	K. Bourne	S	21	A. Phillips						
QB	10	M. Jones	S	23	K. Dugger						

Green Bay Packers Starters										
OFFEI	NSE		DEFEN	SE						
WR	9	C. Watson	DE	95	D. Wyatt					
LT	63	R. Walker	NT	93	T. Slaton					
LG	74	E. Jenkins	DE	96	C. Wooden					
С	71	J. Myers	OLB	91	P. Smith					
RG	76	J. Runyan	ILB	7	Q. Walker					
RT	50	Z. Tom	OLB	55	K. Enagbare					
TE	88	L. Musgrave	CB	29	R. Douglas					
WR	87	R. Doubs	CB	25	K. Nixon					
QB	10	J. Love	CB	37	C. Valentine					
FB	81	J. Deguara	S	26	D. Savage					
RB	33	A. Jones	S	20	R. Ford					

0 0

7 0

SCORING DRIVES

TEAM	QTR	TIME	SCORING PLAY	NE	GB
Patriots	1	10:19	R.Stevenson 1 yd. run (N.Folk kick) (5-18, 2:30)	7	0
Packers	1	01:43	J.Reed 19 yd. pass from J.Love (A.Carlson kick) (5-93, 2:04)	7	7
Packers	2	09:46	P.Taylor 8 yd. run (A.Carlson kick) (8-62, 4:30)	7	13
Patriots	2	00:56	K.Boutte 42 yd. pass from B.Zappe (C.Ryland kick) (7-85, 2:01)	14	14
Packers	2	00:01	A.Carlson 52 vd. Field Goal (8-57, 0:55)	14	17
Patriots	3	00:00	B.Zappe 6 yd. run (N.Folk kick) (17-88, 8:49)	21	17

NEW ENGLAND PATRIOTS

NEW EN	GLAND	PAT	RIO	TS			GREEN BAY PACKERS						
PASSING		P YDS S					PASSING			/YD TD LO		RTG	
Bailey Zappe) 117	0/0			77.3	Sean Clifford	19 13		0/0 0 25		89.1	
Mac Jones		5 52	2/20			81.7	Jordan Love	8 5		0/0 1 42		137.5	
TOTAL	31 1	6 169	2/20	14	2t 0	78.6	TOTAL	27 18	221	0/0 1 42	01	04.1	
RUSHING	AT			AVG	LG	TD	RUSHING	ATT			LG	TD	
Kevin Harris	10			3.1	7	0	Emanuel Wilson	15			14	0	
J.J. Taylor		1 2		7.3	15	0	AJ Dillon	6			5	0	
Rhamondre Stevenson			7	6.8	23	1	Patrick Taylor	4			8t	1	
Bailey Zappe	2	2	5	2.5	6t	1	Jordan Love	2	11	5.5	11	0	
Mac Jones			4	4.0	4	0	Aaron Jones	1			6	0	
TOTAL	21	9	6	4.6	23	2	Sean Clifford	1	2		2	0	
							TOTAL	29	119	4.1	14	1	
RECEIVING	NO	YDS	S A	VG	LG	TD	RECEIVING	NO	YDS	AVG	LG	TD	
Kendrick Bourne	3	34	1 1	1.3	17	0	Malik Heath	5	75	15.0	25	0	
J.J. Taylor	3	27	7	9.0	14	0	Romeo Doubs	2	52	26.0	42	0	
Kayshon Boutte	2	49	92	4.5	42t	1	Grant DuBose	2	27	13.5	21	0	
Demario Douglas	2	17	7	8.5	15	0	Emanuel Wilson	2	15	7.5	11	0	
Anthony Firkser	2	13	3	6.5	7	0	Luke Musgrave	2	13	6.5	10	0	
Thyrick Pitts	1	13	31	3.0	13	0	Javden Reed	1	19	19.0	19t	1	
Kevin Harris	1	ç	9	9.0	9	0	Duece Watts	1	9	9.0	9	0	
Raleigh Webb	1	6	3	6.0	6	0	Cody Chrest	1	6	6.0	6	0	
JuJu Smith-Schuster	1	1	1	1.0	1	0	Patrick Taylor	1	5	5.0	5	0	
TOTAL	16	169) 1	0.6	42t	1	Josiah Deguara	1	0	0.0	0	0	
							TOTAL	18	221	12.3	42	1	
TOP DEFENSE	TOT	SOLO	AST	SCK	YDS	INT	TOP DEFENSE	тот	SOLO /	AST SCK	YDS	INT	
Sam Roberts	6	5	1	0.0	0.0	0	Jimmy Phillips Jr.	6	5	1 0.0	0.0	0	
Christian Gonzalez	4	4	0	0.0	0.0	0	Anthony Johnson Jr.	4	1	3 0.0	0.0	0	
Jahlani Tavai	4	4	0	0.0	0.0	0	Rasul Douglas	3	2	1 0.0	0.0	0	
FIELD GOALS		/FGA	PERC	ENT	RESI	JLTS	FIELD GOALS	FGM	/FGA F	PERCENT	RES	ULTS	
	No Field G	oals					Anders Carlson		1-1	100.0		(52)	
							TOTAL		1-1	100.0		. ,	

Team Statistics	Patriots	Packers
First Downs	19	23
3rd-Down Eff. (Made/Att/Pct)	5/9/56%	4/10/40%
4th-Down Eff. (Made/Att/Pct)	1/1/100%	1/1/100%
Total Net Yards	245	340
Total Plays	54	56
Yards Per Play	4.5	6.1
Rushes/Net Yards	21/96	29/119
Net Passing	149	221
Pass Attempts/Completions	31/16	27/18
Had Intercepted	0	0
Sacked/Yards Lost	2/20	0/0
Punts/Average	3/50.7	3/35.3
Penalties/Yards	7/76	11/85
Fumbles/Lost	1/1	1/1
Possession Time	23:29	26:02



PRESEASON WEEK 3

Green Bay Packers 19, Seattle Seahawks 15 72,105 🔄 Lambeau Field 💽 Aug 26, 2023

...... 0

7 9



Seattle Seahawks .. Green Bay Packers

Se	Seattle Seahawks Starters										
OFFE	NSE		DEFEN	SE							
WR	17	M. Landers	LB	92	T. Smith						
LT	78	S. Forsythe	DE	77	M. Gotel						
LG	75	G. Eiland	DE	95	M. Adams						
С	51	0. Oluwatimi	OLB	58	D. Hall						
RG	70	A. Bradford	ILB	57	P. O'Connell						
RT	74	J. Curhan	ILB	0	D. Bush						
TE	84	C. Parkinson	LCB	30	M. Jackson						
WR	19	J. Bobo	RCB	22	T. Brown						
QB	2	D. Lock	CB	23	A. Burns						
RB	31	D. Dallas	SS	35	J. Blount						
RB	26	Z. Charbonnet	FS	8	C. Bryant						

Gre	Green Bay Packers Starters										
OFFE	NSE		DEFEN	SE							
WR	11	J. Reed	DE	97	K. Clark						
TE	88	L. Musgrave	NT	93	T. Slaton						
LT	63	R. Walker	OLB	91	P. Smith						
LG	74	E. Jenkins	ILB	58	I. McDuffie						
С	71	J. Myers	ILB	7	Q. Walker						
RG	76	J. Runyan	OLB	90	L. Van Ness						
RT	50	Z. Tom	CB	29	R. Douglas						
WR	18	M. Heath	CB	25	K. Nixon						
WR	9	C. Watson	CB	37	C. Valentine						
QB	10	J. Love	S	26	D. Savage						
RB	28	A. Dillon	S	20	R. Ford						

8 7

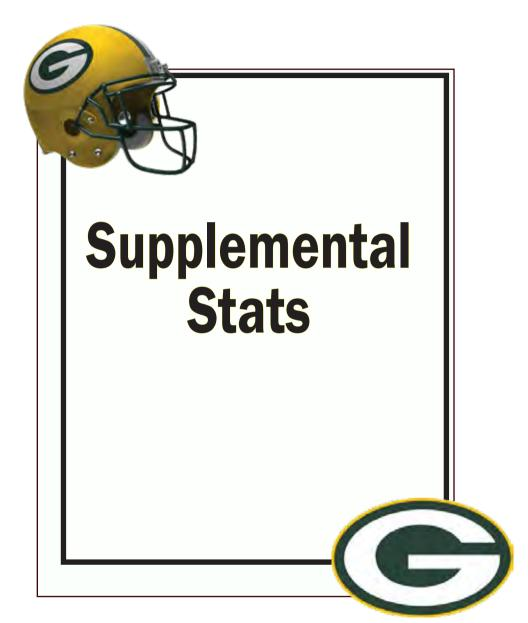
0 0

SCORING DRIVES

TEAM	QTR	TIME	SCORING PLAY	SEA	GB					
Packers	1	09:54	A.Carlson 43 yd. Field Goal (11-50, 5:06)	0	3					
Packers	2	12:00	C.Watson 6 vd. pass from J.Love (kick blocked) (15-80, 4:54)	0	9					
Seahawks	2	02:46	J.Bobo 18 yd. pass from D.Lock (J.Myers kick) (5-61, 1:56)	7	9					
Packers	2	00:14	A.Carlson 57 yd. Field Goal (9-36, 2:32)	7	12					
Seahawks	4	06:38	S.Thompson 1 yd. run (D.Lock-S.Thompson pass) (10-89, 5:07)	15	12					
Packers	4	01:56	N.McCrary 1 vd. run (A.Carlson kick) (9-75, 4:42)	15	19					

	FLE SEA					GREEN						
PASSING	ATT CP	YDS SK			RTG	PASSING	ATT CP	YDS SK/	YD TD LG	INT	RTG	
Drew Lock	25 16		0/0 1 3		93.8	Alex McGough	54		0/0 0 52		18.8	
Holton Ahlers	10 5		0/0 0 2		27.1	Jordan Love	15 9		0/0 115		91.8	
TOTAL	35 21	205	0/0 1 3	3 1	74.1	Sean Clifford	12 8		0/0 014		73.6	
						TOTAL	32 21	178	0/0 1 52	0	90.4	
RUSHING	ATT	YDS	AVG	LG	TD	RUSHING	ATT	YDS	AVG	LG	TD	
DeeJay Dallas	4	43	10.8	27	0	Emanuel Wilson	17		2.9	17	0	
SaRodorick Thompson Jr		17	2.4	11	1	Nate McCrary	7		3.4	11	1	
Holton Ahlers	2	8	4.0	5	ò	Patrick Taylor	6		4.0	8	ò	
Drew Lock	3	5	1.7	6	Ő	AJ Dillon	5		4.8	14	Ő	
Zach Charbonnet	3	1	0.3	1	ŏ	Jordan Love	3		7.0	11	õ	
TOTAL	19	74	3.9	27	1	Sean Clifford	4		2.3	10	ŏ	
TOTAL	15	14	0.5	21		Jayden Reed	1		9.0	9	õ	
						Alex McGough	2		2.0	5	Ő	
						TOTAL	45		3.6	17	ĭ	
						TOTAL		104	0.0			
RECEIVING	NO	YDS	AVG	LG	TD	RECEIVING	NO	YDS	AVG	LG	TD	
Easop Winston Jr.	3	74	24.7	33	0	Malik Heath	4	35	8.8	15	0	
SaRodorick Thompson Jr		16	5.3	11	0	Jadakis Bonds	2	60	30.0	52	0	
Colby Parkinson	3	11	3.7	10	0	Samori Toure	2	16	8.0	14	0	
Jake Bobo	2	27	13.5	18t	1	Luke Musgrave	2	15	7.5	11	0	
Matt Landers	2	10	5.0	6	0	Emanuel Wilson	2	9	4.5	10	0	
Tyjon Lindsey	1	24	24.0	24	0	Tucker Kraft	2	7	3.5	9	0	
Wayne Taulapapa	1	11	11.0	11	0	Cody Chrest	1	8	8.0	8	0	
Tyler Mabry	1	7	7.0	7	0	Grant DuBose	1	8	8.0	8	0	
Zach Charbonnet	1	6	6.0	6	0	Patrick Taylor	1	8	8.0	8	0	
Griffin Hebert	1	6	6.0	6	0	Jayden Reed	1	7	7.0	7	0	
Cade Johnson	1	6	6.0	6	0	Christian Watson	1	6	6.0	6t	1	
Sal Cannella	1	5	5.0	5	0	Austin Allen	1	1	1.0	1	0	
DeeJay Dallas	1	2	2.0	2	0	Jordan Love	1	-2	-2.0	-2	0	
TOTAL	21	205	9.8	33	1	TOTAL	21	178	8.5	52	1	
TOP DEFENSE	тот	SOLO A	ST SCK	YDS	INT	TOP DEFENSE	тот	SOLO A	ST SCK	YDS	INT	
Jon Rhattigan	11	6	5 0.0	0.0	0	Jimmy Phillips Jr.	7	6	1 0.0	0.0	0	
Michael Jackson	7	5	2 0.0	0.0	Ő	Isaiah McDuffie	5	3	2 0.0	0.0	Ő	
Jerrick Reed	6	5	1 0.0	0.0	Õ	Tariq Carpenter	4	3	1 0.0	0.0	Õ	
FIELD GOALS	FGM		ERCENT	RESI	н те	FIELD GOALS	FGM		RCENT	DECI	ULTS	
FIELD GUALS	No Field Go		CHUENI	nESI	1112		FGIVI	2-2	100.0			
	NO LIEIU GU	ais				Anders Carlson		2-2	100.0	(43	8, 57)	
						TOTAL		2-2	100.0			

Team Statistics	Seahawks	Packers
First Downs	14	23
3rd-Down Eff. (Made/Att/Pct)	6/14/43%	9/18/50%
4th-Down Eff. (Made/Att/Pct)	0/0/0%	1/3/33%
Total Net Yards	279	342
Total Plays	54	77
Yards Per Play	5.2	4.4
Rushes/Net Yards	19/74	45/164
Net Passing	205	178
Pass Attempts/Completions	35/21	32/21
Had Intercepted	1	0
Sacked/Yards Lost	0/0	0/0
Punts/Average	7/47.1	4/56.0
Penalties/Yards	5/49	5/26
Fumbles/Lost	0/0	0/0
Possession Time	22:36	37:24



TEAM STATS

					H	EAD CO	ACH: M	IATT L		
WON 8, LOST 9										AMES)
09/11 L 09/18 W	7-23 27-10				at Min Chicag	nesota			66	,959 ,350
09/25 W	14-12					ipa Bay			69	,197
10/02 W	27-24 ((OT)		1	New E	ngland			78	,317
10/09 L	22-27			N.Y. Giants N.Y. Jets					61	,024
10/16 L 10/23 L	10-27 21-23				N.Y.J at Wa	60	,343 ,427			
10/20 L	17-27			at Washington at Buffalo					70	.863
11/06 L	9-15				at Det	roit				,379
11/13 W 11/17 L	31-28 ((OT)			Dallas					,433
11/17 L 11/27 L	17-27 33-40				Tenne	ssee ladelphia			60	,506 ,879
12/04 W	28-19				at Chi	cado	1		61	,079
12/19 W	24-12				L.A. R				77	,233 ,269 ,328
12/25 W	26-20				at Mia				66	,328
01/01 W 01/08 L	41-17 16-20				Minne Detroi				78	,190 ,191
U1/06 L	10-20	201	22 TEA			-			/0	,191
		20/	22 TEA	IM 21	A1121	169		GB	C	PP.
FIRST DOWNS								334		321
Rush								116		129
Pass Pena								186 32		163 29
	i Down-N	<i>N</i> ade	/Att				7	9/200	73	194
Third	i Down E	fficie	ncy				3	9.5%	37	.6%
	th Down-							12/31	1	1/19
TOTAL NET YARDS	th Down	ETTIC	ency					8.7% 5.745		.9% 721
	Per Gam	ie						337.9		36.5
Total	Plays							1,051		991
Avg.	Per Play							5.5		5.8
NET YARDS RUSHI	NG Per Gam							2,113 124.3		372 39.5
	Rushes							456		479
	Per Rusi	h						4.6		5.0
NET YARDS PASSI							:	3,632		349
	Per Gam ed/Yards							213.6 2/258		97.0 '204
	s Yards	LUS	L					3,890		553
	npts/Con	nplet	ions					3/364	478	
	of Compl		1			65	.7%			
PUNTS/AVERAGE	Intercept	ed				12 / 44.5	60/4	17		
	Punting A	vera	ne				52	38.9		40.3 40.4
PUNT RETURN/AVG	i.		90				3	5/9.0		/9.5
KICKOFF RETURN/								/25.6	61/2	
INTERCEPTION RET	URN/AV	G.						/20.6 9/747		/7.8
PENALTIES/YARDS FUMBLES/BALL LO	T2							9/ <i>141</i> 25/10	100	19/7
TOUCHDOWNS								42		42
Rush								12		18
Pass								27 3		22 2
Retu EXTRA POINTS/ATT	THS FMPTS							37/39	3	6/40 2
TWO POINT CONVE	RSION/A	TT.						2/3		1/2
FIELD GOALS/ATTE AVG. TIME OF POS								25/29		7/34
			04			0.0		31:24		B:36
SCORE BY PERIOD	5		01 80	11	8	03 75	04 91		0T 6	PTS 370
OPPONENTS			79	11		89	84		ŏ	371
SCORING		TD	RU	PA	RT	K-PAT	FG	2PT	S	PTS
Mason Crosby		0 9	0	0 7	0		25/29	0	0 0	112
Christian Watson Aaron Jones		9 7	2 2	5	0	0/0 0/0	0/0 0/0	0 1	0	54 44
AJ Dillon		7	7	0	0	0/0	0/0	0	0	42
Allen Lazard		6 3	0	6	Ó	0/0	0/0	0	0	36
		0	3	0	0/0	0/0	0	0		
Romeo Doubs										18
Romeo Doubs Marcedes Lewis		2	0	2	0	0/0	0/0	1	0	14
Romeo Doubs Marcedes Lewis Robert Tonyan	I		0	2 2 0	0 0 1	0/0	0/0	1 0 0	0 0 0	14 12
Romeo Doubs Marcedes Lewis Robert Tonyan De'Vondre Campbel Randall Cobb	I	2 2 1 1	0 0 0	2 0 1	0 1 0	0/0 0/0 0/0	0/0 0/0 0/0	0 0 0	0 0 0	14 12 6 6
Romeo Doubs Marcedes Lewis Robert Tonyan De'Vondre Campbel	I	2 2 1	0	2 0	0	0/0 0/0	0/0 0/0	0 0	0	14 12 6

Keisean Nixon	1	0	0	1	0/0	0/0	0	U	6		
Aaron Rodgers	1	1	0	0	0/0	0/0	0	0	6		
Darnell Savage	1	0	0	1	0/0	0/0	0	0	6		
Samori Toure	1	0	1	0	0/0	0/0	0	0	6		
Josiah Deguara	0	0	0	0	0/0	0/0	0	1	2		
TEAM	42	12	27	3	37/39	25/29	2	1	370		
OPPONENTS	43	18	22	3	36/40	27/34	1	0	371		
2-Pt Conv: Marcedes Lewis 1, Aaron Jones 1, TM 2-3, OPP 1-2 SACKS: Preston Smith 8.5, Rashan Gary 6.0, Kenny Clark 4.0, Kingsley Enagbare											
	3.0, Justin Hollins 2.5, Jarran Reed 2.5, Devonte Wyatt 1.5, Quay Walker 1.5, Eric Wilson 1.0, Adrian Amos 1.0, Krys Barnes 1.0, Rasul Douglas 1.0, Dean Lowry 0.5,										

TM 34.0, OPP 32.0 FUNALOST: Aaron Rodgers 8/4, Aaron Jones 5/3, Amari Rodgers 5/2, Romeo Doubs 2/1, Rasul Douglas 1/0, Randall Cobb 1/0, Samori Toure 1/0, AJ Dillon 1/0, Josh Myers 1/0, TM 25/10, OPP 19/7

Aaron Jones 213 1,121 5.3 36 Aron Rodgers 34 94 2.8 18 Christan Watson 7 80 11.4 461 Patrick Taylor 10 31 3.1 6 Romeo Doubs 1 11 11.0 11 Kyin Hill 1 7 7.0 7 Alen Lazard 2 0 0.0 1 Jordan Low 1 - 1.0 0 0 Jordan Low 1 - 1.0 0 0 0 Jordan Low 1 - 0 0 0 0 1 Jordan Low 1 - 1.0 0 0 0 0 1 Jordan Low 1 1.0 0 0.0 0 0 0 0 0 0 0 0 0 0 0 0 0 0 0 0 0 <								
Aaron Rodgers 34 94 2.8 18 Christian Watson 7 80 11.4 461 Patrick Taylor 10 31 3.1 6 Romeo Doubs 1 11 11.0 11 Kyin Hill 1 7 7.0 7 Jordan Low 1 -1 0.0 0 Jordan Low 1 -1 -0 0.0 0 Jordan Low 1 -1 -0 0.0 0 Jordan Low -1 -0 0.0 0 1 Jordan Low -1 -0 0.0 0 1 Aron Jones 72 59 395 6.7 30 Romeo Doubs 67 42 425 10.1 26 Christan Watson 66 41 61 14 96 Randal Cobb 50 34 417 12.3 40 Josiah Deguara 15 13		NO.	YDS	A	/G	LONG		TD
Aaron Rodgers 34 94 2.8 18 Christian Watson 7 80 11.4 461 Patrick Taylor 10 31 3.1 6 Romeo Doubs 1 11 11.0 11 Kjin Hill 1 7 7.0 7 Allen Lazard 2 0 0.0 1 Jordan Low 1 -1 -0.0 0 Jordan Low 1 -1 -0.0 0 Jordan Low -1 -1.0 -1.0 -1.0 Jordan Low 1 -1 0.0 0 1.0 Jordan Low 1 1.4 8.6 -1.0 -1.0 Aron Jones 72 59 395 6.7 30 Romeo Doubs 67 42 425 10.1 24.0 Aron Jones 72 51 13 14 8.6 52.5 Josiah Deguara 15 15 15		213	1,121	5.	.3	36		2 7 1
Christian Watson 7 80 11.4 46t Romeo Doubs 1 11 11.0 11 Romeo Doubs 1 11 11.0 11 Allen Lazard 2 0 0.0 1 Jordan Love 1 -1 -1.0 -1 Jordan Low 1 0.0 0.0 10 Allen Lazard 100 60 788 13.1 47 Aaron Jones 72 59 36.7 30 Robert Tonyan 67 53 470 8.9 24 Romeo Doubs 67 42 425 10.1 26 15.3 11.4 8.8 25 Samori Toure 10 5 84 50 12.5 22 Al Dillon 43			94	2	.8			1
Rome Doubs 1 11 11.0 11 Allen Lazard 2 0 0.0 1 Allen Lazard 2 0 0.0 1 Jordan Love 1 -1 -1.0 -1 TEAM 456 2.113 4.6 461 OPPONENTS 479 2.372 5.0 551 Receiver 7 53 470 8.9 24 Auron Jones 72 59 56 7 30 Robert Tonyan 67 53 470 8.9 24 Romeo Doubs 67 52 470 12.5 30 Apbilon 43 28 206 7.4 17 53 Samori Toure 10 5 84 450 12.5 22 Amari Rodgers 8 4 50 12.5 22 Amari Rodgers 7 4 26 6.5 23 Jovian Mintre	Christian Watson			11	.4	46t		2
Kylin Hill 1 7 7.0 7 Dalin Leaxit 1 0 0.0 1 Dalin Leavitt 1 0 0.0 1 Jordan Low 1 -1.0 -1.0 1 TEAM 456 2.113 4.6 461 OPPONENTS 479 2.372 5.0 551 HECEUNIG TAR NO. YDS AVG LONK Allen Lazard 100 60 768 13.1 47 Aaron Jones 72 59 395 6.7 30 Rome Doubs 67 42 425 10.1 26 Christan Watson 66 41 611 14.9 631 Samori Toure 10 5 82 16.4 371 Samori Toure 10 5 82 16.4 322 Josiah Deguara 15 13 114 8.8 371 Jara Alexender 4	Patrick Taylor					6		2 0 0
Alfen Lazard 2 0 0.0 1 Jordan Love 1 -1 -1.0 -1 TEAM 4.56 2.113 4.6 461 OPPONENTS 479 2.372 5.0 551 BECENING TAP 92.372 5.0 551 Hen Lazard 100 60 788 13.1 47 Aaron Jones 77 53 354 70 8.3 24 Romeo Doubs 67 422 425 10.1 26 7.4 74 25 7.4 74 75 347 8.3 24 7.4 7.4 7.4 7.4 7.4 7.4 7.4 7.4 7.4 7.4 7.4 7.4 7.4 7.5 3.5 3.5 3.5 3.5 3.5 3.5 3.5 3.5 3.5 3.5 3.5 3.5 3.5 3.5 3.5 3.5 3.5 3.5 3.5 3.5 3.5 3.		1	11	11	.0	11		0
Dallin Leavitt 1 0 0.0 0 Jordan Love 1 -1 -1.0 -1 TEAM 455 2.113 4.6 461 DPPONENTS 479 2.32 5.0 551 EECE/UNG TAR MO. YDS AVG LONK Aton Jones 72 5.9 395 6.7 30 Romeo Doubs 67 42 425 10.1 26 Christian Watson 66 41 611 14.9 631 Christian Watson 66 41 611 14.9 631 Josiah Deguara 15 13 114 8.8 25 Samori Toure 10 5 82 16.4 371 Amari Rodgers 8 4 50 12.5 22 Marcedes Lewis 7 6 66 11.0 31 Jyren Davis 7 4 26 6.5 22				0	0			Ő
Jordan Love 1 -1 -1.0 -1 TEAM 4.56 2.113 4.6 461 DPPONENTS 479 2.372 5.0 551 Allen Lazard 100 60. 788 13.1 4.6 Allen Lazard 100 67 53 470 8.9 24 Robert Tonyan 67 53 470 8.9 24 Romeo Doubs 67 42 425 10.1 26 Sammy Watson 66 41 611 14.9 631 Anali Rodgers 8 4 50 12.5 22 Josiah Deguara 15 13 114 8.8 25 Samori Toure 10 5 82 16.4 371 Amari Rodgers 7 4 26 6.5 23 Jowan Winfree 4 1 17 17.0 17 Parke Exitsin 5 59 314.3 353 </td <td>Dallin Leavitt</td> <td></td> <td></td> <td>0.</td> <td>.0</td> <td>0</td> <td></td> <td>ŏ</td>	Dallin Leavitt			0.	.0	0		ŏ
OPPOLENTS 479 2.372 5.0 551 BEGENING TAB NO. YDS AVR LONE Alen Lazad 100 60 YDS 13.1 4 Aaron Jones 77 53 355 470 8.3 24 Romeo Doubn 67 422 425 10.1 26 Christan Watson 66 41 611 14.9 631 Randall Cobb 50 34 417 12.3 40 AD Dilon 43 28 206 7.4 17 Samory Tause Samory Toure 10 5 82 16.4 371 Amari Rodgers 8 4 50 12.5 22 Marcedes Lewis 7 6 66 10.0 31 353 13.3 341 Dravid Bakhtari 1 0 0 0.0 0.0 34 Dravid Bakhtari 1 0 0 0.0 34<	Jordan Love			-1	.0	-1		0
RECEIVING TAR HD. YDS AVC LONG Allen Lazard 100 60 788 13.1 47 Allen Lazard 100 67 783 13.1 47 Robert Tomyan 67 59 395 6.5 34 Robert Tomyan 67 42 475 10.1 26 Christlan Watson 66 41 611 14.9 631 Randall Cobb 50 34 417 12.3 40 Josiah Deguara 15 13 114 8.8 25 Samon Foure 10 5 82 16.4 371 Maredes Lewis 7 6 66 11.0 31 Juvann Winfree 4 1 17 17.0 17 Patrick Taylor 1 1 0.0 0 631 DPPOMetris 499 314 3,553 11.3 29 Rawin Monglas 286			2,113	4		46t		12
Allen Lazard 100 60 788 13.1 47 Atorn Jones 72 59 395 6.7 30 Robert Tonyan 67 53 470 8.9 24 Romen Doubs 67 42 425 10.1 26 Christian Watson 66 41 611 14.9 631 Randall Cobb 50 34 417 12.3 40 Al Dillon 43 28 206 7.4 17 53 Samori Toure 10 5 82 16.4 371 Amari Rodgers Samori Toure 10 5 82 16.4 371 Amari Rodgers 6 65 12.5 22 Marcedes Lewis 7 6 66 11.0 17 10 10 10 10 10 10 10 10 10 10 11 10 10 10 10 10 12.5 221								18
Aaron Jones 72 59 395 6.7 30 Romen Doubs 67 53 470 8.9 24 Romen Doubs 67 53 470 8.9 24 Romen Doubs 66 41 611 14.9 631 Randal Cobb 50 34 417 12.3 40 Josiah Deguara 15 13 14.8 355 Josiah Deguara 15 13 12.5 22 Jatracoles lewis 7 6 66 61 0.3 35 Juano Minfree 4 1 17 17.0 17 Patrockic lewis 7 6 66 11.0 31 Juano Minfree 4 1 17 17.0 17 Patrockic Lavior 1 1 17 17.0 17 24 66 53 31 20 20 23 31 23 24 24 24 24 25 314 3		TAR	NO.	YDS 799	AVG 12.1		G	TD
Robert Tonyan 67 53 470 8.9 24 Romeo Doubs 67 42 470 8.9 24 Christan Watson 66 41 611 14.9 631 Randall Cobb 50 34 417 12.3 40 AJ Dillon 43 28 206 7.4 17 Sammy Watkins 22 13 206 15.8 55 Josiah Deguara 15 13 114 8.8 227.1 Samori Toure 10 5 82 16.4 21.2 Javaan Winfree 4 1 17 17.0 17 Patrak Taylor 1 0 0 0 0 Jaire Alexander 5 59 11.8 29 7 Astrophysic 459 314 3,553 11.3 841 DerVonker Campbell 2 77 38.5 631 20 Darnell Savage 1			59	395	67			6
Rome Doubs 67 42 425 10.1 26 Christan Watson 66 41 611 14.9 631 Randall Cobb 50 34 417 12.3 40 Al Dillon 43 28 206 7.4 15 Sammy Watkins 22 13 206 7.4 15 Samori Toure 15 15 14 8.8 57 Samori Toure 16 66 12.5 22 Marcobes Lewis 7 4 66 10.3 31 Marcobes Lewis 7 4 66 10.7 17 Patrok Taylor 1 1 17 17.0 17 Patrok Taylor 1 1 13 841 20 28 Rawall Douglas 4 20 77 35.5 63 11 84 HTERCEFTIONS ND YOS AVG 100 1 100 <td< td=""><td></td><td>67</td><td>53</td><td>470</td><td>8.9</td><td>24</td><td></td><td>2</td></td<>		67	53	470	8.9	24		2
Randal Cobb 50 34 417 12.3 40 AD Dilon 43 28 206 7.4 17 Sammy Watkins 22 13 206 7.4 17 Sammy Watkins 22 13 206 7.4 17 Samon Toure 10 5 82 16.4 371 Marcedes Lewis 7 6 65 11.0 31 Tyler Davis 7 4 26 6.5 23 Juwann Winfree 4 1 17 7.6 66 Darick Rayfort 1 0 0.0 0 0 Darick Rayfort 1 0 0.0 0 0 Jaire Alexander 5 59 11.8 29 Rasi Raul Douglas 4 26 6.5 22 1 Adrian Anos 1 2 7.0 7.5 7.5 Raul Douglas 1 1 1	Romeo Doubs	67				26		5 2 3 7 1
AL Dition 43 28 206 7.4 17 Sammy Watkins 22 13 206 15.8 55 Josiah Deguara 15 13 114 8.8 25 Samori Toure 10 5 82 16.4 371 Amari Rodgers 8 4 50 12.5 22 Marcedes Lewis 7 6 66 11.0 31 Tyler Davis 7 4 26 6.5 23 Juvann Winfree 4 1 17 17.0 17 Patrick Taylor 1 1 17 17.0 17 David Bakhtant 1 0 0 0.0 0.0 Derbondre Campbell 2 77 38.5 631 Darnell Savage Darnell Savage 1 75.0 75.0 75.1 Adria Annos Advin Annos 1 1.0 1 1.0 1 TEAM 17		66	41	611	14.9	631		7
Sammy Watkins 22 13 206 15.8 55 Samori Toure 10 5 82 16.4 371 Amari Rodgers 8 4 50 12.5 22 Marcedes Lewis 7 6 66 11.0 31 Tyler Davis 7 4 26 6.5 23 Juwann Winfree 4 1 17 17.0 17 Patrick Taylor 1 0 0.0 0 0 0 David Bakhtari 1 0 0.0 0 0 0 TEAM 540 364 3.893 11.3 841 0 DPPORENTS 459 314 3.553 11.3 841 0 Atrian Anos 1 2 6.5 22 1 1 1 1 1 1 1 1 1 1 1 1 1 1 1 1 1 1					7.4			0
Josain Deguara 15 13 114 8.8 25 Samori Toure 10 5 82 16.4 37t Amari Rodgers 8 4 50 12.5 22 Marcedes Lewis 7 6 66 11.0 31 Tyler Davis 7 4 26 6.5 23 Juvann Winfree 4 1 17 17.0 17 Patrick Taylor 1 1 17 17.0 17 David Bakhtan 1 0 0.0 0.0 0 134 Der Montre Campbell 20 77 38.5 63t 10.7 Dariell Savage 1 1.0 1 1.0 1 Der Vondre Campbell 2 77 38.5 63t 10.2 Darnell Savage 1 1.0 1 1.0 1 1.0 TEAM 17 351 20.6 75t 2.0 1	Sammy Watkins	22			15.8	55		Ő
Samon Toure 10 5 82 16.4 371 Mare Rodgers 8 4 50 12.5 22 Maredes Lewis 7 6 66 11.0 31 Tyler Davis 7 4 26 6.5 23 Juwan Winfree 4 1 17 17.0 17 Patrick Taylor 1 1 17.0 17 Patrick Taylor 1 1 17.0 17 Patrick Taylor 1 0 17.0 17 Patrick Taylor 1 1 17.0 17 Patrick Taylor 1 0 17.0 17 Patrick Taylor 13 13.3 84 10 13 24 26 22 13 24 26 13 13 129 29 34 16 14 13 129 140 14 14 14 17 15 1.0 14 14 14 16 17 1	Josiah Deguara	15	13	114	8.8	25		ŏ
Amari Rodgers 8 4 50 12.5 22 Marcedes Lewis 7 6 66 11.0 31 Tyler Davis 7 4 26 6.5 23 Juwann Winfree 4 1 17 17.0 17 Patrick Taylor 1 1 17 17.0 17 David Bakhtari 1 0 0.0 10.7 631 DPPOMENTS 459 314 3,553 11.3 841 DPTEAM ND. VDS AVG LONG 1 Jaire Alexander 5 59 11.8 29 344 26 6.5 22 Raul Douglas 4 26 6.5 22 1 1.0 1 1.0 1 1.0 1 1.0 1 1.0 1.0 1.0 1.0 1.0 1.0 1.0 1.0 1.0 1.0 1.0 1.0 1.0 1.0 1.0	Samori Toure		5		16.4			1
Tyler Davis 7 4 26 6.5 23 Juvann Winfree 4 1 17 17.0 17 Patrick Taylor 1 1 17 17.0 17 Patrick Taylor 1 1 17 17.0 17 Patrick Taylor 1 1 0 0.0 0 0 TEAM 540 3644 3.890 10.7 631 0 Devonter 459 314 3.553 11.3 841 29 Jaire Alexander 5 59 314 29 34 29 Devondre Campbell 2 77 38.5 631 0 1 Darnell Savage 1 75.0 751 34 36 751 Adran Anos 1 1 0 1 1.0 1 TEAM 17 351 220.6 751 36 Adran Anos 0 0 0	Amari Rodgers		4			22		0
Júvana Winfree 4 1 17 17.0 17 Patrick Taylor 1 1 17 17.0 17 Patrick Taylor 1 1 17 17.0 17 Patrick Taylor 1 0 0 0 0 TEAM 540 364 384 3890 10.7 631 DPPONENTS 459 314 3,553 11.3 841 INTERCEPTIONS ND YDS AVC 10.6 1 Jaire Alexander 5 26 15 5 22 Raul Douglas 4 7 735.5 631 10 Datell Savage 1 7.5 75.0 751 751 OPPONENTS 13 129 9.9 401 11 10 1 TEAM 17 51 20.6 751 0 1 1 DPPONENTS 13 129 9.9 401 1		7				31		2 0
Patrick Taylor 1 1 17 17.0 17 David Bakhlari 1 0 0.0 0 0 TEAM 540 364 3,890 10.7 631 DPPONENTS 459 314 3,553 11.3 841 INTERCEPTIONS ND YES AVG LONG Jaira Abrander 4 26 6 5 22 Raw Ford 3 87 29.0 34 24 De Vondre Campbell 2 77 38.5 631 20 Darnell Savage 1 1 1 1.0 1 1.0 1 TEAM 17 351 20.6 751 34 34 36 34 36 36 36 36 36 36 37 37 37 39 401 37 36 36 36 36 36 36 36 36 36 36 36 3	Juwann Winfree	4		17	17.0	23		0
David Bakhtari 1 0 0 0.0 0 TEAM 540 364 364 364 364 364 DPPONENTS 459 314 3,553 11.3 841 INTERCEPTIONS ND. YDS AVG LONG S353 Jaire Alexander 5 26 6.5 22 S344 Baul Douglas 4 87 29.0 34 S353 Dariell Savage 1 275 75.0 751 Adrian Amos 1 1.0 1 1.0 1 TEAM 17 351 20.6 751 263 Adrian Amos 1 1.0 1 1.0 1 TEAM 17 351 20.6 751 264 OPPONENTS 13 129 9.9 401 ELMBLES FUM ET FE REC Aaron Rodgers 5 3 0 2 1					17.0			ŏ
OPPONENTS 459 314 3,553 11.3 841 NITERCEFTIONS ND. YDR AVC LONG YDR Raul Robander 59 514 3,553 11.3 841 NITERCEFTIONS ND. YDR AVC LONG YDR Raul Robander 59 517 50 34 YDR YDR Raul Robander 1 26 6.5 22 XDR YDR	David Bakhtiari			0	0.0			ō
INTERCEPTIONS NO. YES. AVC. LONG Jaist Abcander 4 26 6.5 22 Jaist Abcander 4 26 6.5 22 Jaist Abcander 4 26 6.5 22 Jaist Onder Campbell 2 77 38.5 631 De Vondre Campbell 2 77 38.5 631 Darvell Savage 1 75.0 751. Adrian Annos 1 1.0 1 Cessan Mixon 1 1 1.0 1 1.0 1 TEAM 17 351 20.6 751. OPPONENTS 13 129 9.9 401 EUMSLES FUM LST FF REC Aaron Jones 5 0 0 Aaron Jones 20 0 1 3.5 3.6 3.5 3.6 3.5 3.6 3.5 3.6 3.6 3.6 3.5 3.6 3.6 3.6 3.6 3.6				3,890	10.7			27
Jaire Akzander 5 59 11.8 29 Ravi Douglas 4 26 6.5 22 Rudy Ford 3 87 29.0 34 DeVondre Campbell 277 38.5 631 Darnell Savage 1 75 75.0 751 Adrian Amos 1 26.0 26.0 26 Keissan Nixon 1 1 1.0 1 TEAM 17 351 20.6 751 OPPOMENTS 13 129 9.9 401 HMBLES FUM LST FF REC Aaron Anolgers 8 4 0 0 Aaron Jones 5 3 0 2 Aaron Jones 5 2 0 1 Bawel Douglas 1 0 0 0 Samori Toure 1 0 0 0 1 Radul Dolgias 1 0 0 1			314					22
Rasil Douglas 4 26 6.5 22 Ruby Ford 3 87 29.0 34 De Vondre Campbell 2 77 38.5 631 Darell Savage 1 75 75.0 751. Darell Savage 1 75 75.0 751. Adrian Annos 1 1 1.0 1 TEAM 17 351 20.6 751. OPPONENTS 13 129 9.9 401 FLIMBLES FUM LST FF REC Aaron Andres 5 3 0 2 Aaron Andres 5 3 0 2 Aaron Andres 5 2.0 1 3 Samori Toure 1 0 0 2 Adrian Anos 0 0 1 2 Jon Runyan 0 0 1 1 Jon Runyan 0 0 1 1		NO.	YDS	A	/g	LONG		TD
Budy Ford 3 87 29.0 34 DeVondre Campbell 2 77 38.5 631 Darnell Savage 1 75 75.0 751 Darnell Savage 1 26 26.0 26 Adrian Amos 1 20.6 751 0 TEAM 17 351 20.6 751 OPPONENTS 13 129 9.9 401 FUMBLES FUM LST FF REC Aaron Adgers 8 4 0 0 2 Aaron Adgers 5 2 0 1 0 Samori Toures 1 0 1 0 0 Samori Toures 1 0 0 1 0 0 Samori Toures 1 0 0 0 1 0 2 Adrian Amos 0 0 0 1 0 1 0 2 Adria		4	26	6	.o 5	29		0
De Vondre Campbell 2 77 38.5 63t Darnell Savage 1 75 75.0 751. Adrian Annos 1 26 26.0 26 Keissan Nixon 1 1 1.0 1 TEAM 17 351 20.6 751. OPPONENTS 13 129 9.9 40t FLIMBUES FUM LST FF REC Aaron Rodgers 8 4 0 0 Aaron Rodgers 5 3 0 2 Amari Rodgers 5 2 0 1 Samori Toure 1 0 0 0 Jon Runyan 0 0 0 1 Jon Runyan 0 0 1 1 Adrian Anos 0 0 1 1 Jon Runyan 0 0 1 1 DPPONENTS 19 7 0 5	Rudy Ford	3		29	0			ŏ
Adrian Annos 1 26 26.0 26 Keissan Nixon 1 1.0 1 1.0 1 TEAM 17 351 20.6 751 0.0 1 DPPONENTS 13 129 9.9 401 1 1.0 1 EUMBLES FUM LST FF REC 1.0 1 Aaron Rodgers 5 3 0 0 1.0 1.0 Amari Rodgers 5 2 0 1 0 1.0 1.0 3.0 2.0 1.0 1.0 3.0 3.0 3.0 3.0 3.0 3.0 3.0 3.0 3.0 3.0 3.0 3.0 3.0 3.0 3.0 3.0 3.0 3.0 3.0 3.0 3.0 3.0 3.0 3.0 3.0 3.0 3.0 3.0 3.0 3.0 3.0 3.0 3.0 3.0 3.0 3.0 3.0 3.0 3.0 <td>De'Vondre Campbell</td> <td>2</td> <td>77</td> <td>38</td> <td>1.5</td> <td>63t</td> <td></td> <td>1</td>	De'Vondre Campbell	2	77	38	1.5	63t		1
Keissan Nixon 1 1 1.0 1 TEAM 17 351 20.6 751 OPPONENTS 13 129 9.9 401 FUMBLES FUM LST FF REC Aaron Rodgers 8 4 0 0 Aaron Rodgers 5 3 0 2 Aaron Rodgers 5 2 0 1 Bamari Rougers 5 2 0 1 Samori Toure 1 0 0 0 Samori Toure 1 0 0 0 Adran Anos 0 0 0 1 Jon Runyan 0 0 0 1 Samori Toure 1 0 0 1 Jon Runyan 0 0 0 1 Jon Runyan 0 0 0 1 Eigton Jenkins 0 0 0 1 Eigton Jenkins<			75	75	i.0	75t		1
TEAM 17 351 20.6 751 OPPONENTS 13 129 9.9 401 FLIMELES FLIM LST FF REC Aaron Rodgers 8 4 0 0 Aaron Rodgers 5 3 0 2 Amon Rodgers 5 2 0 1 Bameo Doubs 2 1 0 1 Samon Toures 5 2 0 1 Samon Toures 1 0 1 0 Additions 1 0 0 0 0 Additions 0 0 0 1 1 Jon Runyan 0 0 0 1 1 Adrian Amos 0 0 0 1 1 Each Tom 0 0 1 1 1 1 Each Tom 0 0 1 1 1 1 1 2 <td></td> <td></td> <td></td> <td></td> <td></td> <td></td> <td></td> <td>0</td>								0
ÖPPONENTS 13 129 9.9 401 FUMELES FUM LST FF REC Aaron Rodgers 8 4 0 0 Aaron Rodgers 5 3 0 2 Aaron Rodgers 5 3 0 2 Aaron Rodgers 5 2 0 1 Bomeo Doubs 2 1 0 1 Samori Toure 1 0 0 2 Josh Myris 1 0 0 2 John Runya 0 0 0 1 Aublion 0 0 0 1 Randall Cobh 1 0 0 1 Isaiah McDuffie 0 0 0 1 Eigton Jenkins 0 0 1 1 PUNTING NO VDS AVC NET TB Pat UDonnell 52 2,313 44.5 38.9 1 <td></td> <td></td> <td></td> <td></td> <td></td> <td></td> <td></td> <td>2</td>								2
Aaron Rodgers 8 4 0 0 Aaron Jones 5 3 0 2 Amari Rodgers 5 2 0 1 Romeo Doubs 2 1 0 1 Samori Toure 1 0 0 0 Rasul Douglas 1 0 0 0 Josh Myers 1 0 0 0 Adrian Amos 0 0 0 1 Jon Runyan 0 0 0 1 Zach Tom 0 0 0 1 Eigton Jenkins 0 0 0 1 Eigton Jenkins 0 0 0 1 Pat O'Donnell 52 2,313 44.5 38.9 1 24 72 OPPONENTS 19 7 0 5 10 12.7 24 Pat O'Donnell 52 2,313 44.5 38.9 1<24	OPPONENTS			9.	.0			2
Aaron Rodgers 8 4 0 0 Aaron Jones 5 3 0 2 Amari Rodgers 5 2 0 1 Romeo Doubs 2 1 0 1 Samori Toure 1 0 0 0 Rasul Douglas 1 0 0 0 Josh Myers 1 0 0 0 Adrian Amos 0 0 0 1 Jon Runyan 0 0 0 1 Zach Tom 0 0 0 1 Eigton Jenkins 0 0 0 1 Eigton Jenkins 0 0 0 1 Pat O'Donnell 52 2,313 44.5 38.9 1 24 72 OPPONENTS 19 7 0 5 10 12.7 24 Pat O'Donnell 52 2,313 44.5 38.9 1<24	FUMBLES	EUM	1.91		c	DEC		TD
Amari Rodgers 5 2 0 1 Rameo Doubs 2 1 0 1 Samori Toure 1 0 0 0 Rasul Douglas 1 0 0 0 Josh Myers 1 0 0 0 Josh Myers 1 0 0 0 Adrian Amos 0 0 0 1 Jon Runyan 0 0 0 1 Randall Cobb 1 0 0 1 Isaiah McDuffie 0 0 0 1 Eigton Jenkins 0 0 0 1 Pat O'Donnell 52 2,313 44.5 38.9 1 24 72 OPPONENTS 19 7 0 5 10 12.7 24 72 OPPONENTS 19 7 0 5 10 12.4 72 OPPONENTS 60 2,779		8	4		j	0		0
Samori Toure 1 0 0 0 Ravil Douglas 1 0 1 0 0 Jash Myers 1 0 0 0 0 Josh Myers 1 0 0 0 0 Adrian Arnos 0 0 0 1 Josh Myers Jon Runyan 0 0 0 1 Izach Tom 0 0 1 Randall Cobb 1 0 0 0 1 Izach Tom Izach Tom 0 0 1 Izach Tom	Aaron Jones	5	3	9	2	2		0
Samori Toure 1 0 0 0 Ravil Douglas 1 0 1 0 0 Jash Myers 1 0 0 0 0 Josh Myers 1 0 0 0 0 Adrian Arnos 0 0 0 1 Josh Myers Jon Runyan 0 0 0 1 Izach Tom 0 0 1 Randall Cobb 1 0 0 0 1 Izach Tom Izach Tom 0 0 1 Izach Tom	Amari Rodgers	5	2			1		0
Rasul Douglas 1 0 1 0 Josh Myers 1 0 0 0 Al Dillon 1 0 0 0 Aldrian Arnos 0 0 0 1 Jon Runyan 0 0 0 1 Zach Tom 0 0 0 1 Randall Cobb 1 0 0 1 Isalah McDuffie 0 0 0 1 Eigton Jerrikms 0 0 0 1 TEAM 25 10 1 12 OPPONENTS 19 7 0 5 PUNTING 0 2.313 44.5 38.9 1 24 72 TEAM 52 2.313 45.5 38.9 1 24 72 OPPONENTS 60 2.779 45.3 40.4 2 19 68 PUNT ING FE FE YB AVC<		1	ó	ì	5	ò		Ő
Josh Myerš 1 0 0 0 Adrian Arnos 0 0 0 1 Jon Runyan 0 0 0 1 Jon Runyan 0 0 0 1 Zach Tom 0 0 0 1 Randall Cobb 1 0 0 1 Isaiah McDuffie 0 0 0 1 Ejdon Jenkins 0 0 0 1 PEMETINIK NO VIDE AVID NE NE NE Pat O'Donnell 52 2,313 44.5 38.9 1 24 72 OPPONENTS 60 2,779 45.3 40.4 2 19 68 PUNT RETURINS ET FC VOS AVG LONE Conce Keisaan Nixon 11 0 140 12.7 24 72 OPPONENTS 20 15 15 75 745 40.4	Rasul Douglas	1	0		1	0		0
Adrian Amos 0 0 0 1 Jon Runyan 0 0 0 1 Zach Trom 0 0 0 1 Randall Cobb 1 0 0 1 Isalah McDuffie 0 0 0 1 Isalah McDuffie 0 0 0 1 TEAM 25 10 1 12 OPPONENTS 19 7 0 5 PUITING NO VIX6 AVG NET TB N LC Pat ODomell 52 2,313 44.5 38.9 1 24 72 OPPONENTS 60 2,779 45.3 40.4 2 19 68 PUINT RETURNS RET FC VOS AVG LONE Keisaan Nixon 11 0 140 12.7 24 Amari Rodgers 20 15 139 7.0 20 15 TE <td>Josh Myers</td> <td>1</td> <td>0</td> <td>(</td> <td>)</td> <td>0</td> <td></td> <td>0</td>	Josh Myers	1	0	()	0		0
Jon Runyan 0 0 0 1 Zach Tom 0 0 0 1 Randall Cobb 1 0 0 1 Isalah McDuffie 0 0 0 1 Eigton Jenkins 0 0 0 1 TEAM 25 10 1 12 OPPONENTS 19 7 0 5 Pluttink NO VDS Avic NET TB N LG Pat O Donnell 52 2.313 44.5 38.9 1 24 72 DPONENTS 60 2.779 46.3 40.4 2 19 68 PUNT HELURNS RET FC YDS Avic LONC Keissan Nixon 11 0 140 12.7 24 Arradall Cobb 4 137 6.0 24 70 25 OPPONENTS 20 18 16 316					2	2		0
Zach Tom 0 0 0 1 Randall Cobb 1 0 0 1 Isalah McDuffie 0 0 1 1 Egton Jenkins 0 0 1 1 TEAM 25 10 1 12 OPPONENTS 19 7 0 5 PUNTING NO YTS AV6 NET TB NV LC Pat O Donnell 52 2,313 44.5 38.9 1 24 72 TEAM 52 2,313 44.5 38.9 1 24 72 OPPONENTS 60 2,779 45.3 40.4 2 19 68 PUNT RETURNS RET FC YOS AVC LONE Concertain Keisaan Nixon 11 0 140 12.7 24 AV TEAM 35 16 316 9.0 24 72 R		0	0		1	1		0 0
Randall Cobb 1 0 0 1 Isalah MCDUMFie 0 0 0 1 Eigton Jenkins 0 0 0 1 TEAM 25 10 1 12 OPPONENTS 19 7 0 5 PUNTING NO NO 1 24 72 TEAM 52 2.313 44.5 38.9 1 24 72 TEAM 52 2.313 44.5 38.9 1 24 72 TEAM 52 2.313 44.5 38.9 1 24 72 TEAM 52 2.313 45.5 38.9 1 24 72 TEAM 52 2.313 45.5 38.9 1 24 72 PONT INS 70 3.5 8.00 2.779 46.3 40.4 2 19 68 OPPONENTS 20 15 139		ő	0	ì	5	i		Ő
Eigton.Jankins 0 0 1 TEAM 25 10 1 12 OPPONENTS 19 7 0 5 PUNTING NO VIC Auf. 38.9 1 24 72 PA 0'Donnell 52 2.313 44.5 38.9 1 24 72 PA 0'Donnell 52 2.313 44.5 38.9 1 24 72 DPONENTS 60 2.779 46.3 40.4 2 72 PUNT INC RET FC YDS Avg. LONC Kissan Nixon 11 0 1.40 12.7 24 72 PUNT INCS RET FC YDS Avg. LONC Kissan Nixon 11 0 1.40 12.7 24 Amari Rodgers 20 15 139 7.0 20 Randall Cobe 4 1 39 23 15 TEAM 24 24 00	Randall Cobb	1	Ó	()	1		0
TEAM 25 10 1 12 OPPONENTS 19 7 0 5 DURTING NO. YDS. AVC. NET TB IN LG Pat UDonnell 52 2,313 44.5 38.9 1 24 72 TEAM 52 2,313 44.5 38.9 1 24 72 TEAM 52 2,313 44.5 38.9 1 24 72 OPPONENTS 60 2,779 45.3 40.4 2 19 68 PUINT RETURNS RET FC YOS AVC OVE 24 72 TEAM 35 16 316 0.0 20 20 15 15 TC Amari Rodgers 20 18 190 9.5 29 VICKOF RETURNS 20 18 190 24 72 16 AVC ONG Keisaan Nicon 35 10.09 28.8			0	()	1		0
OPPONENTS 19 7 0 5 PUNTING NO. YDS AVG. NET TB IN. EG Pat (Donnel) 52 2,313 44.5 38.9 1 24 72 TEAM 52 2,313 44.5 38.9 1 24 72 DPPONENTS 60 2,779 45.3 34.9 1 24 72 DPMT REFURNS RET FC YDS AVC LONG Kelsan Nixon 11 0 140 12.7 24.3 15 Anard Rodgers 20 15 137 7.0 20 13 15.5 15 15 15 15 15 15 15 15 15 15 15 15 15 15 15 15 15 15 15 16 10.0 24 0PONENTS 20 18 190 9.5 29 19.5 21 15 16 10.0 0.0 0 10.0 0.0<	Elgton Jenkins							0
PUNTING NO. YDS AVC. NET TB IN LG Pat D'Donnell 52 2,313 44.5 38.9 1 24 72 TEAM 52 2,313 44.5 38.9 1 24 72 TEAM 52 2,313 44.5 38.9 1 24 72 OPPONENTS 60 2,779 45.3 40.4 2 19 68 PUNT RETURNS RET FC YOS AVC LONE Const Keissan Nixon 11 0 140 12.7 24 Amari Rodgers 20 15 139 7.0 20 Randal Cobb 4 1 37 9.3 15 TEAM 35 16 316 9.0 24 29 VECKDER RETURNS NO YOS AVC LONE Keisaan Nixon 35 1.09 28.8 1051 Amari Rodgers 20 18 190								0
OPPOINTINS DU 2/17 40.3 40.4 2 19 08 PUINT RETURNS PET FC YOS AVG LONIS CONS Keissan Nixon 11 0 140 12.7 24 Amari Rodgers 20 15 139 7.0 20 Randall Cobb 4 1 37 9.3 15 TEAM 35 16 316 9.0 24 OPPONENTS 20 18 190 9.5 29 NICKOFF RETURNS NO YOS AVG LONG Keissan Nixon 35 1.009 28.8 1051 Keissan Nixon 35 1.009 28.8 1051 Arraf Rodgers 6 122 20.5 34 Romeo Doubs 2 35 17.5 18 USIA Depointerurat 0 0 0 0 0 Corey Ballentine 1 0 0 0 0 1						-		B
OPPOINTINS DU 2/17 40.3 40.4 2 19 08 PUINT RETURNS PET FC YOS AVG LONIS CONS Keissan Nixon 11 0 140 12.7 24 Amari Rodgers 20 15 139 7.0 20 Randall Cobb 4 1 37 9.3 15 TEAM 35 16 316 9.0 24 OPPONENTS 20 18 190 9.5 29 NICKOFF RETURNS NO YOS AVG LONG Keissan Nixon 35 1.009 28.8 1051 Keissan Nixon 35 1.009 28.8 1051 Arraf Rodgers 6 122 20.5 34 Romeo Doubs 2 35 17.5 18 USIA Depointerurat 0 0 0 0 0 Corey Ballentine 1 0 0 0 0 1		52 2	105 AVG 2.313 44.5	38.9	1	24	72	2
OPPOINTINS DU 2/17 40.3 40.4 2 19 08 PUINT RETURNS PET FC YOS AVG LONIS CONS Keissan Nixon 11 0 140 12.7 24 Amari Rodgers 20 15 139 7.0 20 Randall Cobb 4 1 37 9.3 15 TEAM 35 16 316 9.0 24 OPPONENTS 20 18 190 9.5 29 NICKOFF RETURNS NO YOS AVG LONG Keissan Nixon 35 1.009 28.8 1051 Keissan Nixon 35 1.009 28.8 1051 Arraf Rodgers 6 122 20.5 34 Romeo Doubs 2 35 17.5 18 USIA Depointerurat 0 0 0 0 0 Corey Ballentine 1 0 0 0 0 1	TEAM	52 2	,313 44.5	i 38.9			72	2
Keissan Nixon 11 0 140 12.7 24 Amari Rodgers 20 15 139 7.0 20 Randall Cobb 4 1 37 9.3 15 TEAM 35 16 316 9.0 24 OPPONENTS 20 18 190 9.5 29 KICKOFF RETURNS NO YDS AVC LONG Keisaan Nixon 35 1,002 28.8 1051 KRISAN MUSON 2 35 17.5 18 105 JDS JDS JDS Armari Rodgers 6 12.2 20.3 34 RomeD Doubs 2 35 17.5 18 JDS JDS <td< td=""><td>OPPONENTS</td><td>60 2</td><td>,779 46.3</td><td>8 40.4</td><td>2</td><td>19</td><td>68</td><td>0</td></td<>	OPPONENTS	60 2	,779 46.3	8 40.4	2	19	68	0
Amari Rodgers 20 15 139 7.0 20 Randall Cobb 4 1 37 9.3 15 TEAM 35 16 316 9.0 24 DPPONENTS 20 18 190 9.5 29 KCKOFF RETURNS NO. YOS AVG LONC YOS Keissan Nixon 35 1.009 28.8 1051 Amari Rodgers 6 12.2 20.3 34 Romeo Doubs 2 39 19.5 21 Christian Watson 2 35 17.5 18 Josiah Deguara 1 0 0.0 0 Corey Ballemithe 1 0 0.0 0 Corey Ballemithe 1 0 0.0 0 0 0 0 0 DPPONENTS 61 1.415 23.2 42 4 4 4 4 4 4 4 4 4 4 4 4	PUNT RETURNS	RET	FC	YDS	AVG	LON	G	TD
Randall Cobb 4 1 37 9.3 15 TEAM 35 16 316 9.0 24 OPPONENTS 20 18 190 9.5 29 NICKOFF RETURNS NO YDS AVC LONG Kickickickickickickickickickickickickicki								0
TEAM 35 16 316 9.0 24 OPPONENTS 20 18 190 9.5 29 KCKOFF RETURNS ND. YDS AVG LONG Constraints Keissan Nixon 35 1.009 28.8 1051 AMG Constraints AVG Constraints AVG Constraints Constraints					7.0	20		0
OPPONENTS 20 18 190 9.5 29 NUCKOFF RETURNS ND YDS AVE LONG Keissan Nikon 35 1,009 28.8 1051 Komeo Doubs 2 35 17.5 18 Greistan Watson 2 35 17.5 18 Josiah Deguara 1 0 0.0 0 Corey Ballentine 47 1,205 25.6 1051 TEAM 47 1,205 25.6 1051 DPPONENTS 61 1,415 23.2 42 HELD GOLS 1-19 20-28 30-39.8 40-49 5 Mason Crosby 0/0 10/10 8/8 6/7 1	TEAM		16		9.3	24		0
Keisaan Nixon 35 1,009 28.8 1051 Amari Rodgers 6 122 20.3 34 Romeo Doubs 2 39 19.5 21 Christian Watson 2 35 17.5 18 Josiah Deguara 1 0 0.0 0 Corey Ballemine 1 0 0.0 0 TEAM 47 1,205 25.6 1051 DPPONENTS 61 1,415 23.2 42 FIELD GOALS 1-19 2029 30-39 40-49 5 Mason Crosby 0/0 10/10 8/8 6/7 1	OPPONENTS				9.5			0
Keisaan Nixon 35 1,009 28.8 1051 Amari Rodgers 6 122 20.3 34 Romeo Doubs 2 39 19.5 21 Christian Watson 2 35 17.5 18 Josiah Deguara 1 0 0.0 0 Corey Ballemine 1 0 0.0 0 TEAM 47 1,205 25.6 1051 DPPONENTS 61 1,415 23.2 42 FIELD GOALS 1-19 2029 30-39 40-49 5 Mason Crosby 0/0 10/10 8/8 6/7 1	KICKOFF BETLIBNS	NO	VDC	A1	10	LONG		TD
Amari Rodgers 6 122 20.3 34 Romeo Doubos 2 39 19.5 21 Christian Watson 2 35 17.5 18 Josiah Deguara 1 0 0.0 0 Corey Ballentine 1 0 0.0 0 TEAM 47 1.205 25.6 10si OPPONENTS 61 1.415 23.2 42 Mason Crosby 0/0 10/10 8/8 6/7 1 TEAM 0/0 10/10 8/8 6/7 1	Keisean Nixon	35	1,009	28	.8	105t		1
Christian Watson 2 35 17.5 18 Josiah Deguara 1 0 0.0 0 Corey Ballentine 1 0 0.0 0 Corey Ballentine 1 0 0.0 0 DPDNENTS 61 1.415 23.2 42 FIELD GOALS 1-19 28-29 38-39 40-49 5 Mason Crosby 0/0 10/10 8/8 6/7 1	Amari Rodgers	6	122	20	1.3	34		0
Josiah Deguara 1 0 0.0 0 Corey Ballentine 1 0 0.0 0 TEAM 47 1.205 25.6 1051 OPPONENTS 61 1.415 23.2 42 FIELD GOALS 1-19 20-29 30-39 40-49 5 Mason Crosby 0/0 10/10 8/8 6/7 1 TEAM 0/0 10/10 8/8 6/7 1	Romeo Doubs	2		19	1.5			0
Corey Ballentine 1 0 0.0 0 TEAM 47 1,205 25.6 1051 OPPONENTS 61 1,415 23.2 42 FIELD GOALS 1-19 20-29 30-39 40-49 5 Mason Crosby 0/0 10/10 8/8 6/7 1 TEAM 0/0 10/10 8/8 6/7 1								0
TEAM 47 1,205 25.6 1051 OPPONENTS 61 1,415 23.2 42 FIELD GOALS 1-19 20-29 30-39 40-49 5 Mason Crosby 0/0 10/10 8/8 6/7 1 TEAM 0/0 10/10 8/8 6/7 1	JUSIAII DEGUARA		0					0
OPPONENTS 61 1,415 23.2 42 FIELD GOALS 1-19 20-29 30-39 40-49 5 Mason Crosby 0/0 10/10 8/8 6/7 1 TEAM 0/0 10/10 8/8 6/7 1	TEAM		1.205	25	.6			1
Mason Crosby 0/0 10/10 8/8 6/7 1 TEAM 0/0 10/10 8/8 6/7 1			1,415	23	.2			Ō
Mason Crosby 0/0 10/10 8/8 6/7 1 TEAM 0/0 10/10 8/8 6/7 1		1-19	20-29	30-	39	40-49		50+
TEAM 0/0 10/10 8/8 6/7 1	FIELD GOALS					10 10		
OPPONENTS 1/1 6/6 10/10 7/12 3	Mason Crosby	0/0	10/10	8/	8	6/7		1/4
	Mason Crosby TEAM	0/0	10/10	8/	8	6/7		1/4 1/4 3/5

PASSING	ATT	CMP	YDS	CMP%	YDS/ATT	TD	TD%	INT	INT%	LONG	SACK	LOST	RATING
Aaron Rodgers	542	350	3,695	64.6	6.8	26	4.8	12	2.2	58t	32	258	91.1
Jordan Love	21	14	195	66.7	9.3	1	4.8	0	0.0	63t	0	0	112.2
TEAM	563	364	3,890	64.7	6.9	27	4.8	12	2.1	63t	32	258	91.9
OPPONENTS	478	314	3,553	65.7	7.4	22	4.6	17	3.6	84t	34	204	88.3

DEFENSIVE STATS

(THROUGH WEEK 18)												
PLAYER	TKL.	AST.	COMB	TFL	SACKS/SK. YDS.	QBH	FR	FF	INT./YDS.	PD		
Q. Walker	73	46	119	5	1.5/13.5	4	1	3	0/0	7		
A. Amos	71	26	97	7	1.0/2.0	2	1	0	1/26	5		
D. Campbell	56	40	96	6	0.0/0.0	1	0	0	2/77	3		
R. Douglas	63	13	76	4	1.0/0.0	1	0	1	4/26	13		
P. Smith	38	21	59	9	8.5/64.0	20	0	1	0/0	1		
D. Savage	42	15	57	2	0.0/0.0	0	1	0	1/75	5		
J. Alexander	43	13	56	4	0.0/0.0	0	0	0	5/58	14		
K. Clark	27	26	53	5	4.0/24.0	10	1	1	0/0	0		
J. Reed	29	23	52	5	2.5/20.5	14	2	1	0/0	0		
D. Lowry	23	20	43	1	0.5/3.0	5	0	0	0/0	1		
R. Ford	29	11	40	0	0.0/0.0	0	1	1	3/87	3		
R. Gary	21	11	32	7	6.0/45.0	12	1	1	0/0	1		
K. Enagbare	18	13	31	5	3.0/8.0	8	0	0	0/0	3		
T. Slaton	15	16	31	2	0.0/0.0	0	0	0	0/0	2		
I. McDuffie	19	11	30	0	0.0/0.0	0	0	0	0/0	0		
K. Barnes	17	12	29	0	1.0/0.0	1	0	0	0/0	0		
E. Stokes	20	5	25	0	0.0/0.0	0	0	0	0/0	0		
K. Nixon	14	3	17	1	0.0/0.0	0	0	1	1/1	2		
D. Wyatt	8	7	15	0	1.5/6.5	3	0	1	0/0	1		
J. Hollins	4	5	9	3	2.5/15.5	4	0	0	0/0	0		
J. Garvin	0	8	8	0	0.0/0.0	2	0	0	0/0	2		
E. Wilson	2	2	4	1	1.0/2.0	0	0	0	0/0	0		
I. Gaines	3	0	3	0	0.0/0.0	0	0	0	0/0	0		
J. Deguara	1	0	1	1	0.0/0.0	0	0	0	0/0	0		
C. Ballentine	0	1	1	0	0.0/0.0	0	0	0	0/0	0		
L. Hamilton	0	1	1	0	0.0/0.0	0	0	0	0/0	0		
TOTALS	636	349	985	68	34.0/204.0	87	8	11	17/350	63		

2022 REGULAR SEASON GREEN BAY PACKERS DEFENSIVE STATS (THROUGH WEEK 18)

DEFENSIVE SCORES

INT (2) (13:42) (Shotgun) T.Heinicke pass short right intended for J.McKissic INTERCEPTED by D.Campbell [R.Gary] at GB 37. D.Campbell for 63 yards. @ WAS (10/23/22) (5:33) (Shotgun) K.Cousins pass short middle intended for T.Hockenson INTERCEPTED by D.Savage (R.Douglas) at GB 25. D.Savage for 75 yards. vs. MIN (01/01/23)

FR (0)

Safety (1) (:15) (Punt formation) J.Gillan left end ran ob in End Zone for -3 yards, SAFETY (J.Deguara). Penalty on NYG-J.Pinnock, Offensive Holding, declined. vs. NYG (10/09/22) SPECIAL TEAMS BIG PLAYS

FR (0)

TD (1) G.Joseph kicks 70 yards from MIN 35 to GB -5. K.Nixon for 105 yards. vs. MIN

(01/01/23)

REGULAR SEASON DEFENSIVE AND SPECIAL TEAMS STATISTICS ARE BASED ON PRESS BOX STATISTICS.

SPECIAL TEAMS STATS

	2022 RE	GULA	R SEASC	ON SPECIAL	TEAMS STA	TS		
PLAYER	TACKLES	SOLO	ASSISTS	FOR FUMBLES	FUMBLE REC	BLKD FG	BLKD PAT	BLKD PUNT
Isaiah McDuffie	13	8	5	0	1	0	0	0
Dallin Leavitt	13	7	6	0	0	0	0	0
Eric Wilson	13	7	6	0	0	0	0	0
Tyler Davis	10	6	4	0	0	0	0	0
Rasul Douglas	9	6	3	0	0	0	0	0
Tariq Carpenter	8	6	2	0	0	0	0	0
Keisean Nixon	6	4	2	0	0	0	0	0
Adrian Amos	5	2	3	0	0	0	0	0
Corey Ballentine	4	4	0	1	0	0	0	0
Rudy Ford	4	2	2	0	0	0	0	0
Tipa Galeai	4	2	2	0	0	0	0	0
Innis Gaines	3	2	1	0	0	0	0	0
Shemar Jean-Charles	3	2	1	0	0	0	0	0
Quay Walker	2	2	0	0	0	0	0	0
Johnathan Abram	2	1	1	0	0	0	0	0
Patrick Taylor	2	1	1	0	0	0	0	0
Darnell Savage	1	1	0	0	0	0	0	0
Eric Stokes	1	1	0	0	0	0	0	0
Micah Abernathy	1	0	1	0	0	0	0	0
Ramiz Ahmed	1	0	1	0	0	0	0	0
Jack Coco	1	0	1	0	0	0	0	0
Dean Lowry	0	0	0	0	0	1	0	0
Amari Rodgers	0	0	0	0	1	0	0	0
2022 TOTALS	106	64	42	1	2	1	0	0
OPPONENTS	94	68	26	2	3	1	1	2

OFFENSE - TEAM STATS - GAME-BY-GAME

	00/11	09/18	09/25									FFENS		12/19	12/25	01/01	01/00	
	09/11 @	09/18	09/25 @	10/02	10/09	10/16	10/23 @	10/30 @	11/06 @	11/13	11/17	11/27 @	12/04 @	12/19	12/25 @	01/01	01/08	
	MIN	CHI	TB	NE	NYG	NYJ	WAS	BUF	DET	DAL	TEN	PHI	CHI	LAR	MIA	MIN	DET	Totals
FIRST DOWNS	IVIIIV	0111	10	146	NIG	NITO	11710	001	DET	DAL	1214		0111	L/III	IVII/ (IVIIII	DET	Totals
Total	21	26	14	24	22	15	16	21	19	20	15	19	21	27	17	20	17	334
Rushing	8	13	3	10	5	3	2	12	6	9	4	5	8	9	4	9	6	116
Passing	13	10	11	12	15	9	10	8	11	8	11	12	11	15	11	10	9	186
Penalty	0	3	0	2	2	3	4	1	2	3	0	2	2	3	2	1	2	32
THIRD DOWNS																		
Attempts	9	9	15	14	10	16	6	12	15	13	14	7	13	9	14	12	12	200
Converted	3	5	6	6	4	4	0	6	8	6	7	1	6	4	2	7	4	79
Percentage	33.3%	55.6%	40.0%	42.9%	40.0%	25.0%	0.0%	50.0%	53.3%	46.2%	50.0%	14.3%	46.2%	44.4%	14.3%	58.3%	33.3%	39.5%
FOURTH DOWNS																		
Attempts	2	0	0	1	1	4	1	2	4	1	2	1	2	2	5	1	2	31
Converted	0	0	0	1	0	1	0	0	1	1	0	1	1	2	3	0	1	12
Percentage	0.0%	0	0	100.0%	0.0%	25.0%	0.0%	0.0%	25.0%	100.0%	0.0%	100.0%	50.0%	100.0%	60.0%	0.0%	50.0%	38.7%
TOT. OFFENSE																		
Net Yards	338	414	315	443	301	278	232	398	389	415	271	342	357	345	301	315	291	5,745
Plays	61 5.5	66 6.3	61 5.2	71 6.2	61 4.9	69 4.0	47 4.9	63 6.3	69 5.6	61 6.8	59 4.6	49 7.0	63 5.7	68 5.1	65 4.6	61 5.2	57 5.1	1,051 5.5
Avg./Play	5.5	0.3	J.Z	0.2	4.9	4.0	4.9	0.3	5.0	0.0	4.0	1.0	5.7	0.1	4.0	IJ.Z	0.1	5.5
RUSHING Not Varda	111	203	67	199	94	60	38	208	106	207	56	106	175	138	79	163	103	2.113
Net Yards Rush. Att.	18	203	25	35	94 20	20	38 12	208	25	207 39	56 19	21	32	35	79 25	33	28	456
Avg./Att.	6.2	5.3	2.7	5.7	4.7	3.0	3.2	6.7	4.2	5.3	2.9	5.0	5.5	3.9	3.2	4.9	3.7	4.6
PASSING	5.2	2.0				2.0								2.0				
Net Yards	227	211	248	244	207	218	194	190	283	208	215	236	182	207	222	152	188	3,632
Attempts	39	25	35	35	39	45	35	30	43	20	39	25	31	30	38	27	27	563
Completions	26	19	27	21	25	28	23	19	23	14	24	17	18	22	24	17	17	364
Intercepted	1	0	1	1	0	0	0	1	3	0	0	2	0	1	1	0	1	12
Gross Yards	260	234	255	251	222	254	194	203	291	224	227	253	182	229	238	168	205	3,890
Sacked	4.0	3.0	1.0	1.0	2.0	4.0	0.0	2.0	1.0	2.0	1.0	3.0	0.0	3.0	2.0	1.0	2.0	32.0
Yards Lost	33	23	7	7	15	36	0	13	8	16	12	17	0	22	16	16	17	258
ADVANCES																		
Rushes	18	38	25	35	20	20	12	31	25	39	19	21	32	35	25	33	28	456
Completions	26	19	27	21	25	28	23	19	23	14	24	17	18	22	24	17	17	364
Totals	44	57	52	56	45	48	35	50	48	53	43	38	50	57	49	50	45	820
Total Drives	11	9	12	14	9	13	10	9	9	12	10	11	10	9	11	11	9	179
PENALTIES	2	3	8	4	7	7	9	8	8	6	5	4	2	4	5	3	4	89
Number	10	25	8 65	4 40	37	42	9 69	8 58	81	ю 40	э 40	4 35	20	4 80	5 40	30	4 35	69 747
Yards	10	20	00	40	37	42	09	00	01	40	40	30	20	00	40	30	30	141
FUMBLES Number	1	3	2	2	2	2	3	0	2	3	1	0	0	2	1	0	1	25
Lost	1	1	1	1	0	1	1	0	0	2	0	0	0	1	0	0	1	10
					0			0	0	2	0	0	0		0	0		10
PUNTING Yards	179	122	339	210	124	244	208	89	31	160	189	83	134	37	46	81	37	2.313
Punts	4	2	7	5	3	6	200	2	1	4	4	2	3	1	1	3	1	54
Net Avg.	43.0	51.0	44.7	32.2	41.3	30.0	40.0	36.0	31.0	37.3	44.3	41.5	38.7	29.0	46.0	20.3	37.0	38.9
Gross Avg.	44.8	61.0	48.4	42.0	41.3	40.7	41.6	44.5	31.0	40.0	47.3	41.5	44.7	37.0	46.0	27.0	37.0	42.8
SCORING																		
Points	7	27	14	27	22	10	21	17	9	31	17	33	28	24	26	41	16	370
Q1	0	3	7	0	10	0	7	0	0	0	6	14	0	3	10	14	6	80
Q2	0	21	7	7	10	3	7	7	0	14	0	6	10	7	3	13	3	118
Q3	7	0	0	10	0	7	0	3	6	0	11	3	0	14	7	0	7	75
Q4	0	3	0	7	2	0	7	7	3	14	0	10	18	0	6	14	0	91
OT	0	0	0	3	0	0	0	0	0	3	0	0	0	0	0	0	0	6
TD Rushing	1	1	0	1	0	0	0	0 2	0	1	0	1	2	2	1	2	0	12
TD Passing	0	2 0	2 0	2 0	2 0	1 0	2 0	2	1 0	3 0	2 0	3 0	1 0	1	1 0	1	1 0	27 1
TD KO Returns	0	0	0	0	0	0	0	0	0	0	0	0	0	0	0	0	0	1
TD Punt Returns TD Sp. Teams	0	0	0	0	0	0	0	0	0	0	0	0	0	0	0	0	0	0
TD Def. Returns	0	0	0	0	0	0	1	0	0	0	0	0	0	0	0	1	0	2
FG Attempts	0	2	0	2	2	2	0	2	1	2	1	2	2	1	4	2	4	29
FG Made	Ő	2	Ő	2	2	1	Ő	1	1	1	1	2	2	1	4	2	3	25
Safety	Ő	0	Ő	0	1	0	Ő	0	0 0	0 0	0	0	0	0	0	0	Ő	1
2-Pt Attempts	0	0	0	0	Ó	0	0	0	1	0	1	0	1	0	0	0	0	3
2-Pt Made	0	0	0	0	0	0	0	0	0	0	1	0	1	0	0	0	0	2
TOP	28:37	37:15	33:25	36:49	27:49	31:12	22:53	33:48	34:42	35:55	27:32	24:26	32:28	37:19	32:00	34:04	32:15	31:54
	-		_		-	-	_		_		_		_		-		_	

DEFENSE - TEAM STATS - GAME-BY-GAME

			0000	DEC		0540		0//55	0.041		0.4.8.4	DEFE	NOF					
	09/11	09/18	2022 09/25	2 REG 10/02	10/09	5EAS 10/16		10/30	S GAN 11/06	11/13	-GAMI 11/17	11/27	12/04	12/19	12/25	01/01	01/08	
	@	09/18	09/25 @	10/02	10/09	10/16	@	@	@	11/13	11/17	@	@	12/19	@	01/01	01/08	
	MIN	CHI	TB	NE	NYG	NYJ	WAS	BUF	DET	DAL	TEN	PHI	CHI	LAR	MIA	MIN	DET	Totals
FIRST DOWNS		•											••••					
Total	19	11	19	17	24	14	22	20	19	24	21	29	15	13	15	18	21	321
Rushing	7	9	1	10	8	9	8	9	5	10	5	21	7	4	5	4	7	129
Passing	12	2	15	6	12	4	11	8	10	13	15	6	8	6	10	13	12	163
Penalty	0	0	3	1	4	1	3	3	4	1	1	2	0	3	0	1	2	29
THIRD DOWNS																		
Attempts	13	7	11	11	11	11	16	7	11	15	13	15	11	11	7	12	12	194
Converted	4	1	2	3	6	1	7	2	6	5	7	8	6	4	2	5	4	73
Percentage	30.0%	14.3%	10.2%	21.3%	04.0%	9.1%	43.0%	20.0%	54.5%	33.3%	03.0%	03.3%	54.5%	30.4%	20.0%	41.7%	33.3%	31.0%
FOURTH DOWNS	1	4	1	0	1	0	0	0	2	3	2	3	0	0	1	2	2	19
Attempts	1	1	1	0	0	0	0	0	0	2	2	2	0	0	1	1	2	11
Converted Percentage	100.0%		100.0%		0.0%	0	0	0			50.0%		0		100.0%			
TOT. OFFENSE	100.070	0.070	100.070		0.070			0	0.070	00.1 /0	00.070	00.1 /0		0	100.070	00.070	100.07	01.370
Net Yards	395	228	285	271	338	278	364	369	254	421	408	500	409	156	376	346	323	5.721
Plays	61	41	59	58	59	53	72	54	57	79	64	79	50	43	45	57	60	991
Avg./Play	6.5	5.6	4.8	4.7	5.7	5.2	5.1	6.8	4.5	5.3	6.4	6.3	8.2	3.6	8.4	6.1	5.4	5.8
RUSHING		_																
Net Yards	126	180	34	167	125	179	166	153	117	159	88	363	155	72	82	102	104	2,372
Rush. Att.	28	27	14	33	31	33	38	27	31	31	32	49	25	17	18	20	25	479
Avg./Att.	4.5	6.7	2.4	5.1	4.0	5.4	4.4	5.7	3.8	5.1	2.8	7.4	6.2	4.2	4.6	5.1	4.2	5.0
PASSING																		
Net Yards	269	48	251	104	213	99	198	216	137	262	320	137	254	84	294	244	219	3,349
Attempts	32	11	42	21	27	18	33	25	26	46	29	28	25	21	25	35	34	478
Completions	23 0	7	31 0	15 0	21 0	10 0	20 1	13 2	14 1	27 2	24 1	16 0	20 2	12 1	16 3	22 3	23 0	314 17
Intercepted Gross Yards	277	70	271	136	217	110	201	218	137	265	337	153	254	111	310	262	224	3.553
Sacked	1.0	3.0	3.0	4.0	1.0	2.0	1.0	2.0	0.0	2.0	3.0	2.0	0.0	5.0	2.0	2.02	1.0	34.0
Yards Lost	8	22	20	32	4	11	3	2	0	3	17	16	0	27	16	18	5	204
ADVANCES	-									-			-					
Rushes	28	27	14	33	31	33	38	27	31	31	32	49	25	17	18	20	25	479
Completions	23	7	31	15	21	10	20	13	14	27	24	16	20	12	16	22	23	314
Totals	51	34	45	48	52	43	58	40	45	58	56	65	45	29	34	42	48	793
Total Drives	10	9	12	11	8	12	11	10	9	13	10	11	10	8	11	11	10	176
PENALTIES				_		_	_		_				_				_	
Number	3	7	6	7	6	7	7	4	7	9	2	3	5	8	8	6	5	100
Yards	20	50	40	75	63	79	54	35	62	83	19	25	63	76	62	35	75	916
FUMBLES	0	4	3	4		0	0	4	0	4	0	2	-	4	3	2	1	10
Number	0	1 0	3	1	1 0	0 0	0	1 0	0	1	0	2	1	1	3	3 1	0	19 7
Lost	0	0	2	1	0	U	0	U	0	U	0	1	1	U		-	0	'
PUNTING Yards	232	198	297	314	100	268	192	73	136	246	152	52	39	151	46	95	188	2.779
Punts	5	4	6	7	2	6	4	2	3	5	3	1	1	4	1	2	4	60
Net Avg.	44.0	44.5	46.0	37.6	44.5	41.0	44.0	35.0	42.0	42.8	36.7	52.0	24.0	28.8	44.0	35.0	37.5	40.4
Gross Avg.	46.4	49.5	49.5	44.9	50.0	44.7	48.0	36.5	45.3	49.2	50.7	52.0	39.0	37.8	46.0	47.5	47.0	46.3
SCORING																		
Points	23	10	12	24	27	27	23	27	15	28	27	40	19	12	20	17	20	371
Q1	7	7	3	3	3	0	3	7	0	0	7	13	10	0	10	3	3	79
Q2	10	0	0	7	7	3	7	17	8	14	7	14	6	6	10	0	3	119
Q3	3 3	3 0	3	7 7	3 14	14 10	10 3	3 0	0 7	14 0	6 7	7 6	3 0	6 0	0 0	0 14	7 7	89 84
Q4 OT	3	0	6 0	0	14 0	10 0	3	0	0	0	0	6	0	0	0	14	0	84 0
TD Rushing	0	1	0	1	3	2	0	1	0	1	1	3	2	0	1	0	2	18
TD Passing	2	ó	1	1	0	Ő	2	2	2	3	3	2	Ó	1	1	2	Ó	22
TD KO Returns	Ō	ŏ	Ó	ò	Ő	Ő	Ō	Ō	Ō	Ő	ŏ	Ō	ŏ	ò	ò	Ō	ŏ	Ō
TD Punt Returns	0	0	0	0	0	0	0	0	0	0	0	0	0	0	0	0	0	0
TD Sp. Teams	0	0	0	0	0	1	0	0	0	0	0	0	0	0	0	0	0	1
TD Def. Returns	0	0	0	1	0	0	0	0	0	0	0	0	0	0	0	0	0	1
FG Attempts	3	1	2	1	2	3	4	2	0	0	0	2	3	2	3	3	3	34
FG Made	3	1	2	1	2	2	3	2	0	0	0	2	2	2	2	1	2	27
Safety	0	0	0	0	0	0	0	0	0	0	0	0	0	0	0	0	0	0
2-Pt Attempts	0	0	1 0	0	0	0	0 0	0 0	1	0	0 0	0	0 0	0	0 0	0	0 0	2
2-Pt Made TOP		22:45													28:00	25:56		1 29:05
INC	01.20	22.4J	20.00	00.11	92.11	LU.40	51.07	20.12	20.10	50.59	52.20	00.04	21.02	22.41	20.00	20.00	21.43	20.00

SACKS / QB HITS / PASSES DEFENSED

2022 REGULAR SEASON

				QUARTERBACK SACKS
DATE	OPPONENT	SACKS	YARDS	PLAYERS
09/11	at Minnesota	1.0	8	Rashan Gary 1.0-8.0
09/18	Chicago	3.0	22	Preston Smith 2.0-15.0, Rashan Gary 1.0-7.0
09/25	at Tampa Bay	3.0	20	Kenny Clark 2.0-14.0, Rashan Gary 1.0-6.0
10/02	New England	4.0	32	Rashan Gary 2.0-17.0, Jarran Reed 1.0-9.0, Dean Lowry 0.5-3.0, Preston Smith 0.5-3.0
10/09	N.Y. Giants	1.0	4	Preston Smith 1.0-4.0
10/16	N.Y. Jets	2.0	11	Kingsley Enagbare 1.0-4.0, Rashan Gary 1.0-7.0
10/23	at Washington	1.0	3	Kingsley Enagbare 1.0-3.0
10/30	at Buffalo	2.0	2	Rasul Douglas 1.0-0.0, Eric Wilson 1.0-2.0
11/06	at Detroit	0.0	0	
11/13	Dallas	2.0	3	Adrian Amos 1.0-2.0, Kenny Clark 1.0-1.0
11/17	Tennessee	3.0	17	Preston Smith 1.5-12.5, Krys Barnes 1.0-0.0, Quay Walker 0.5-4.5
11/27	at Philadelphia	2.0	16	Justin Hollins 1.0-5.0, Jarran Reed 0.5-5.5, Preston Smith 0.5-5.5
12/04	at Chicago	0.0	0	
12/19	L.A. Rams	5.0	27	Preston Smith 2.0-14.0, Kingsley Enagbare 1.0-1.0, Quay Walker 1.0-9.0, Justin Hollins 0.5-1.5, Devonte Wyatt 0.5-1.5
12/25	at Miami	2.0	16	Jarran Reed 1.0-6.0, Preston Smith 1.0-10.0
01/01	Minnesota	2.0	18	Kenny Clark 1.0-9.0, Justin Hollins 1.0-9.0
01/08	Detroit	1.0	5	Devonte Wyatt 1.0-5.0
TOTAL	S	34.0	204	PRESTON SMITH 8.5-64.0, RASHAN GARY 6.0-45.0, KENNY CLARK 4.0-24.0, KINGSLEY ENAGBARE 3.0-8.0, JARRAN REED 2.5-20.5, JUSTIN HOLLINS 2.5-15.5, QUAY WALKER 1.5-13.5, DEVONTE WYATT 1.5-6, Addina Mors 1.0-2.0, ERIC WILSON 1.0-2.0, KRYS BARNES 1.0-0.0, RASUL DOUGLAS 1.0-0.0, DEAN LOWRY 0.5-3.0

			QUARTERBACK HITS
DATE	OPPONENT	QBH	PLAYERS
09/11	at Minnesota	8	Kenny Clark 2, Rashan Gary 2, Dean Lowry 2, Preston Smith 2
09/18	Chicago	5	Preston Smith 3, Kenny Clark 1, Rashan Gary 1
09/25	at Tampa Bay	4	Kenny Clark 2, Adrian Amos 1, Rashan Gary 1
10/02	New England	6	Rashan Gary 2, Jonathan Garvin 1, Dean Lowry 1, Jarran Reed 1, Preston Smith 1
10/09	N.Y. Giants	4	Preston Smith 3, Adrian Amos 1
10/16	N.Y. Jets	2	Kingsley Enagbare 1, Rashan Gary 1
10/23	at Washington	9	Rashan Gary 4, Kingsley Enagbare 2, Quay Walker 2, De'Vondre Campbell 1
10/30	at Buffalo	3	Jarran Reed 2, Rasul Douglas 1
11/06	at Detroit	3	Jonathan Garvin 1, Rashan Gary 1, Jarran Reed 1
11/13	Dallas	6	Jarran Reed 3, Kenny Clark 1, Kingsley Enagbare 1, Preston Smith 1
11/17	Tennessee	5	Preston Smith 2, Krys Barnes 1, Dean Lowry 1, Quay Walker 1
11/27	at Philadelphia	3	Justin Hollins 1, Jarran Reed 1, Preston Smith 1
12/04	at Chicago	3	Kenny Clark 1, Dean Lowry 1, Jarran Reed 1
12/19	L.A. Rams	9	Preston Smith 4, Kenny Clark 1, Kingsley Enagbare 1, Justin Hollins 1, Quay Walker 1, Devonte Wyatt 1
12/25	at Miami	6	Jarran Reed 2, Preston Smith 2, Kingsley Enagbare 1, Devonte Wyatt 1
01/01	Minnesota	8	Kingsley Enagbare 2, Justin Hollins 2, Jarran Reed 2, Kenny Clark 1, Preston Smith 1
01/08	Detroit	3	Kenny Clark 1, Jarran Reed 1, Devonte Wyatt 1
TOTAL	S	87	PRESTON SMITH 20, JARNAN REED 14, RASHAN GARY 12, KENNY CLARK 10, KINGSLEY ENAGBARE 8, DEAN Lowry 5, Ouay Walker 4, Justin Hollins 4, Devonte Wyatt 3, Adrian Amos 2, Jonathan Garvin 2, Krys Barnes 1, Devondre Campbell 1, Rasul Douglas 1

			PASSES DEFENSED
DATE	OPPONENT	PD	PLAYERS
09/11	at Minnesota	1	Adrian Amos 1
09/18	Chicago	2	Jaire Alexander 1, Quay Walker 1
09/25	at Tampa Bay	3	Rasul Douglas 2, De'Vondre Campbell 1
10/02	New England	0	
10/09	N.Y. Giants	1	Jonathan Garvin 1
10/16	N.Y. Jets	5	Jaire Alexander 3, Dean Lowry 1, Darnell Savage 1
10/23	at Washington	6	Rasul Douglas 3, Adrian Amos 1, De'Vondre Campbell 1, Quay Walker 1
10/30	at Buffalo	6	Jaire Alexander 4, Rasul Douglas 1, Rashan Gary 1
11/06	at Detroit	4	Jaire Alexander 1, Keisean Nixon 1, Preston Smith 1, Devonte Wyatt 1
11/13	Dallas	6	Rudy Ford 2, Jaire Alexander 1, Jonathan Garvin 1, Darnell Savage 1, Quay Walker 1
11/17	Tennessee	1	Rasul Douglas 1
11/27	at Philadelphia	3	Jaire Alexander 1, Rasul Douglas 1, Kingsley Enagbare 1
12/04	at Chicago	2	Jaire Alexander 1, Keisean Nixon 1
12/19	L.A. Rams	5	Quay Walker 2, Adrian Amos 1, Rasul Douglas 1, Kingsley Enagbare 1
12/25	at Miami	6	Rasul Douglas 2, Jaire Alexander 1, De'Vondre Campbell 1, Kingsley Enagbare 1, Quay Walker 1
01/01	Minnesota	10	Adrian Amos 2, Rasul Douglas 2, T.J. Slaton 2, Jaire Alexander 1, Rudy Ford 1, Darnell Savage 1, Quay Walker 1
01/08	Detroit	2	Darnell Savage 2
TOTAL	S	63	JAIRE ALEXANDER 1A, RASUL DOUGLAS 13, QUAY WAIKER 7, ADRIAN AMOS 5, DARNELL SAVAGE 5, De'Vondre Campbell 3, Kingsley Enagbare 3, Rudy Ford 3, Jonathan Garvin 2, T.J. Slaton 2, Keisean Nixon 2, Dean Lowry 1, Preston Smith 1, Rashan Garv 1, Devorte Wyatt 1

INTE	RC	EPTIONS REGULAR SEASON
INTERCEPTIONS		(AS OF FEB 7, 2023, 2:34 PM PST) 2022 : REGULAR SEASON
PACKERS INTERCEPTIONS		
PLAYERS	TIMES	WHERE/WHEN
Jaire Alexander	5	1 Chicago - (9/18); 1 at Buffalo - (10/30); 1 at Detroit - (11/6); 1 at Chicago - (12/4); 1 at Miami - (12/25)
Rasul Douglas	4	1 at Buffalo - (10/30); 1 Tennessee - (11/17); 1 L.A. Rams - (12/19); 1 at Miami - (12/25)
Rudy Ford	3	2 Dallas - (11/13); 1 Minnesota - (1/1)
De'Vondre Campbell	2	1 at Washington - (10/23); 1 at Miami - (12/25)
Adrian Amos	1	1 Minnesota - (1/1)
Darnell Savage	1	1 Minnesota - (1/1)
Keisean Nixon	1	1 at Chicago - (12/4)
2022 TOTALS	17	

1	UMBL	ES R	EGULAR	SEAS	ON
	()	AS OF FEE	3 7, 2023, 2:34 PM	PST)	2022 : REGULAR SEASON
PLAYER AJ Dillon	FUMBLES 1	LOST O	OWN RECOVERED 2	OWN REC YARDS 0	FUMBLED GAMES 0 - vs Chicago (9/18); 0 - at Detroit (11/6); 0 - at Miami (12/05);
Aaron Rodgers	8	4	0	6	(12/25); 1 - at Minnesota (9/11); 1 - vs Chicago (9/18); 0 - vs N.Y. Giants (10/9); 1 - vs N.Y. Jets (10/16); 0 - at Washington (10/23); 1 - vs Dallas (11/13); 0 - at Miami (12/25);
Josh Myers	1	0	0	-13	0 - vs Chicago (9/18);
Amari Rodgers	5	2	1	0	0 - vs Chicago (9/18); 0 - vs N.Y. Giants (10/9); 1 - at Washington (10/23); 1 - vs Dallas (11/13);
Rasul Douglas	1	0	0	0	0 - at Chicago (12/4); 0 - vs L.A. Rams (12/19);
Aaron Jones	5	3	2	0	1 - at Tampa Bay (9/25); 0 - vs N.Y. Jets (10/16); 0 - vs Dallas (11/13); 0 - vs Tennessee (11/17); 1 - vs L.A. Rams (12/19); 1 - vs Detroit (1/8);
Samori Toure	1	0	0	11	0 - at Washington (10/23); 0 - at Detroit (11/6);
Romeo Doubs	2	1	1	0	0 - at Tampa Bay (9/25); 1 - vs New England (10/2);
Elgton Jenkins	0	0	1	0	0 - vs New England (10/2);
Randall Cobb	1	0	1	0	0 - vs New England (10/2); 0 - vs Tennessee (11/17);
Jon Runyan	0	0	1	0	0 - vs N.Y. Giants (10/9);
Isaiah McDuffie	0	0	1	0	0 - vs N.Y. Giants (10/9);
Zach Tom	0	0	1	-2	0 - at Washington (10/23);
Adrian Amos	0	0	1	-1	0 - vs L.A. Rams (12/19);
2022 TOTALS	25	10	12	1	

INDIVIDUAL GXG STATS: PASSING

	-	2022	ncuUL	An SEAS		VIDUAL (AN/IE-	BY-GAME	21412				
PASSING:						JOF	RDAN L	OVE					
DATE OPP.	ATT	СМР	YDS	CMP%	Y/A	Y/C	TD	TD%	INT	INT%	LG	SK/YD	RATE
09/11 at Minnesota	5	4	65	80.0%	13.0	16.3	0	0.0%	0	0.0%	25	0/0	118.8
09/18 Chicago						DID NOT	PLAY (NO	N-INJURY)					
09/25 at Tampa Bay	1					DID NOT	PLAY (NO	N-INJURY)					
10/02 New England						DID NOT	PLAY (NO	N-INJURY)					
10/09 N.Y. Giants						DID NOT	PLAY (NO	N-INJURY)					
10/16 N.Y. Jets	4	2	8	50.0%	2.0	4.0	0	0.0%	0	0.0%	8	0/0	56.2
10/23 at Washingto	n	DID NOT PLAY (NON-INJURY)											
10/30 at Buffalo						DID NOT	PLAY (NO	N-INJURY)					
11/06 at Detroit						DID NOT	PLAY (NO	N-INJURY)					
11/13 Dallas						DID NOT	PLAY (NO	N-INJURY)					
11/17 Tennessee						DID NOT	PLAY (NO	N-INJURY)					
11/27 at Philadelphi	ia 9	6	113	66.7%	12.6	18.8	1	11.1%	0	0.0%	63t	0/0	146.8
12/04 at Chicago						DID NOT	PLAY (NO	N-INJURY)					
12/19 L.A. Rams						DID NOT	PLAY (NO	N-INJURY)					
12/25 at Miami						DID NOT	PLAY (NO	N-INJURY)					
01/01 Minnesota	3	2	9	66.7%	3.0	4.5	0	0.0%	0	0.0%	5	0/0	70.1
01/08 Detroit				DID NOT PLAY (NON-INJURY)									
TOTALS	21	14	195	66.7%	9.3	13.9	1	4.8%	0	0.0%	63t	0/0	112.3
CAREER TOTALS	83	50	606	60.2%	7.3	0.0	3	3.6%	3	3.6%	63t	3/23	79.7

PASSIN	NG:						AAR	ON RO	DGERS					
DATE (OPP.	ATT	CMP	YDS	CMP%	Y/A	Y/C	TD	TD%	INT	INT%	LG	SK/YD	RATE
09/11 a	at Minnesota	34	22	195	64.7%	5.7	8.9	0	0.0%	1	2.9%	23	4/33	67.6
09/18 C	Chicago	25	19	234	76.0%	9.4	12.3	2	8.0%	0	0.0%	55	3/23	131.1
09/25 a	at Tampa Bay	35	27	255	77.1%	7.3	9.4	2	5.7%	1	2.9%	40	1/7	103.9
10/02 N	New England	35	21	251	60.0%	7.2	12.0	2	5.7%	1	2.9%	32	1/7	89.1
10/09 N	N.Y. Giants	39	25	222	64.1%	5.7	8.9	2	5.1%	0	0.0%	35	2/15	96.3
10/16 N	N.Y. Jets	41	26	246	63.4%	6.0	9.5	1	2.4%	0	0.0%	35	4/36	88.1
10/23 a	at Washington	35	23	194	65.7%	5.5	8.4	2	5.7%	0	0.0%	28	0/0	99.0
10/30 a	at Buffalo	30	19	203	63.3%	6.8	10.7	2	6.7%	1	3.3%	37t	2/13	91.4
11/06 a	at Detroit	43	23	291	53.5%	6.8	12.7	1	2.3%	3	7.0%	47	1/8	53.5
11/13 C	Dallas	20	14	224	70.0%	11.2	16.0	3	15.0%	0	0.0%	58t	2/16	146.7
11/17 T	Fennessee	39	24	227	61.5%	5.8	9.5	2	5.1%	0	0.0%	28	1/12	94.7
11/27 a	at Philadelphia	16	11	140	68.8%	8.8	12.7	2	12.5%	2	12.5%	30	3/17	95.8
12/04 a	at Chicago	31	18	182	58.1%	5.9	10.1	1	3.2%	0	0.0%	21	0/0	85.7
12/19 L	.A. Rams	30	22	229	73.3%	7.6	10.4	1	3.3%	1	3.3%	25	3/22	92.2
12/25 a	at Miami	38	24	238	63.2%	6.3	9.9	1	2.6%	1	2.6%	42	2/16	78.6
01/01 N	Vinnesota	24	15	159	62.5%	6.6	10.6	1	4.2%	0	0.0%	24	1/16	95.7
01/08 E	Detroit	27	17	205	63.0%	7.6	12.1	1	3.7%	1	3.7%	45	2/17	83.1
TOTALS	S	542	350	3,695	64.6%	6.8	10.6	26	4.8%	12	2.2%	58t	32/258	91.1
CAREEI	R TOTALS	7,660	5,001	59,055	65.3%	7.7	0.0	475	6.2%	105	1.4%	93t	530/3,596	103.6

INDIVIDUAL GXG STATS: RUSHING

		2022	REGU	LAR SE	ASON	INDIV	DUAL	GAME-	BY-GA	ME ST	ATS				
RUSHING:		AJ	DILLO	DN			RON	/IEO DO	UBS			K)	LIN HI	LL	
DATE OPP.	NO.	YDS	AVG	LG	TD	NO.	YDS	AVG	LG	TD	NO.	YDS	AVG	LG	TD
09/11 at Minnesota	10	45	4.5	14	1	1	11	11.0	11	0		R	ESERVE/PU	Р	
09/18 Chicago	18	61	3.4	11	0	0	0	0.0		0		R	ESERVE/PU	Р	
09/25 at Tampa Bay	12	32	2.7	7	0	0	0	0.0		0		R	ESERVE/PU	Р	
10/02 New England	17	73	4.3	13	0	0	0	0.0		0		R	ESERVE/PU	Р	
10/09 N.Y. Giants	6	34	5.7	11	0	0	0	0.0		0		R	ESERVE/PU	Р	
10/16 N.Y. Jets	10	41	4.1	19	0	0	0	0.0		0		R	ESERVE/PU	Р	
10/23 at Washington	4	15	3.8	7	0	0	0	0.0		0		R	ESERVE/PU	Р	
10/30 at Buffalo	10	54	5.4	27	0	0	0	0.0		0		R	ESERVE/PU	Р	
11/06 at Detroit	11	34	3.1	9	0	0	0	0.0		0	1	7	7.0	7	0
11/13 Dallas	13	65	5.0	17	0		GAME	INACTIVE/I	NJURY		0	0	0.0		0
11/17 Tennessee	6	13	2.2	5	0		GAME	INACTIVE/I	NJURY			NC	T ON ROST	ER	
11/27 at Philadelphia	8	64	8.0	20t	1		GAME	INACTIVE/I	NJURY			NC	T ON ROST	ER	
12/04 at Chicago	18	93	5.2	21t	1		GAME	INACTIVE/I	NJURY			NC	T ON ROST	ER	
12/19 L.A. Rams	11	36	3.3	8t	2	0	0	0.0		0		NC	T ON ROST	ER	
12/25 at Miami	11	36	3.3	11	1	0	0	0.0		0		NC	T ON ROST	ER	
01/01 Minnesota	12	41	3.4	10	1	0	0	0.0		0		NC	T ON ROST	ER	
01/08 Detroit	9	33	3.7	9	0	0	0	0.0		0		NC	T ON ROST	ER	
TOTALS	186	770	4.1	27	7	1 11 11.0 11 0						7	7.0	7	0
CAREER TOTALS	419	1,815	4.3	36	14	1 11 11.0 11 0 11 31						2.8	8	0	

RUSHING:		AAR	ON JO	NES			ALL	EN LAZ	ARD			JOF	RDAN L	OVE	
DATE OPP.	NO.	YDS	AVG	LG	TD	NO.	YDS	AVG	LG	TD	NO.	YDS	AVG	LG	TD
09/11 at Minnesota	5	49	9.8	29	0		GAME	INACTIVE/I	NJURY		0	0	0.0		0
09/18 Chicago	15	132	8.8	36	1	0	0	0.0		0		DID NOT	PLAY (NON	I-INJURY)	
09/25 at Tampa Bay	12	36	3.0	10	0	0	0	0.0		0		DID NOT	PLAY (NON	I-INJURY)	
10/02 New England	16	110	6.9	20	0	0	0	0.0		0		DID NOT	PLAY (NON	I-INJURY)	
10/09 N.Y. Giants	13	63	4.8	11	0	0	0	0.0		0		DID NOT	PLAY (NON	I-INJURY)	
10/16 N.Y. Jets	9	19	2.1	7	0	0	0	0.0		0	0	0	0.0		0
10/23 at Washington	8	23	2.9	8	0	0	0	0.0		0		DID NOT	PLAY (NON	I-INJURY)	
10/30 at Buffalo	20	143	7.2	32	0		GAME	INACTIVE/I	NJURY			DID NOT	PLAY (NON	I-INJURY)	
11/06 at Detroit	9	25	2.8	9	0	0	0	0.0		0		DID NOT	PLAY (NON	I-INJURY)	
11/13 Dallas	24	138	5.8	30	1	0	0	0.0		0		DID NOT	PLAY (NON	I-INJURY)	
11/17 Tennessee	12	40	3.3	14	0	0	0	0.0		0		DID NOT	PLAY (NON	I-INJURY)	
11/27 at Philadelphia	12	43	3.6	10	0	0	0	0.0		0	0	0	0.0		0
12/04 at Chicago	9	26	2.9	11	0	0	0	0.0		0		DID NOT	PLAY (NON	I-INJURY)	
12/19 L.A. Rams	17	90	5.3	14	0	0	0	0.0		0		DID NOT	PLAY (NON	I-INJURY)	
12/25 at Miami	6	25	4.2	18	0	0	0	0.0		0		DID NOT	PLAY (NON	I-INJURY)	
01/01 Minnesota	14	111	7.9	31	0	0	0	0.0		0	1	-1	-1.0	-1	0
01/08 Detroit	12	48	4.0	17	0	2	0	0.0	1	0		DID NOT	PLAY (NON	I-INJURY)	
TOTALS	213	1,121	5.3	36	2	2	0	0.0	1	0	1	-1	-1.0	-1	0
CAREER TOTALS	1,035	5,284	5.1	77t	43	8	70	8.8	21	0	13	26	2.0	10	0

RUSH	IING:		AARO	N ROD	GERS			PATR	ICK TA	YLOR		(CHRIS	TIAN W	ATSON	1
DATE	OPP.	NO.	YDS	AVG	LG	TD	NO.	YDS	AVG	LG	TD	NO.	YDS	AVG	LG	TD
09/11	at Minnesota	1	-1	-1.0	-1	0		PR/	ACTICE SQL	UAD		1	7	7.0	7	0
09/18	Chicago	5	10	2.0	7	0		PR	ACTICE SQI	UAD		0	0	0.0		0
09/25	at Tampa Bay	1	-1	-1.0	-1	0	0	0	0.0		0		GAME	INACTIVE/I	NJURY	
10/02	New England	1	1	1.0	1	0	0	0	0.0		0	1	15	15.0	15t	1
10/09	N.Y. Giants	0	0	0.0		0	0	0	0.0		0	1	-3	-3.0	-3	0
10/16	N.Y. Jets	1	0	0.0		0	0	0	0.0		0		GAME	INACTIVE/I	NJURY	
10/23	at Washington	0	0	0.0		0	0	0	0.0		0		GAME	INACTIVE/I	NJURY	
10/30	at Buffalo	1	11	11.0	11	0	0	0	0.0		0	0	0	0.0		0
11/06	at Detroit	4	40	10.0	18	0		PR	ACTICE SQI	UAD		0	0	0.0		0
11/13	Dallas	2	4	2.0	7	0		PRA	ACTICE SQL	UAD		0	0	0.0		0
11/17	Tennessee	0	0	0.0		0	0	0	0.0		0	1	3	3.0	3	0
11/27	at Philadelphia	1	-1	-1.0	-1	0		PR	ACTICE SQL	UAD		0	0	0.0		0
12/04	at Chicago	3	4	1.3	6	0		PRA	ACTICE SQL	UAD		1	46	46.0	46t	1
12/19	L.A. Rams	3	-3	-1.0	-1	0	4	15	3.8	6	0	0	0	0.0		0
12/25	at Miami	7	18	2.6	12	0	0	0	0.0		0	0	0	0.0		0
01/01	Minnesota	1	2	2.0	2t	1	5	10	2.0	3	0	0	0	0.0		0
01/08	Detroit	3	10	3.3	6	0	0	0	0.0		0	2	12	6.0	6	0
TOTA	LS	34	94	2.8	18	1	9	25	2.8	6	0	7	80	11.4	46t	2
CARE	ER TOTALS	719	3,466	4.8	35	35	33	120	3.6	12	1	7	80	11.4	46t	2

INDIVIDUAL GXG STATS: RECEIVING

		20	22 REG	ULAR S	SEASON	INDIV	IDUAL (GAME-B	Y-GAN	IE STAT	S				
RECEIVING:		RAN	DALL C	OBB			TY	ER DA	VIS			JOSI/	AH DEG	JARA	
DATE OPP.	NO.	YDS	AVG	LG	TD	NO.	YDS	AVG	LG	TD	NO.	YDS	AVG	LG	TD
09/11 at Minnesota	2	14	7.0	8	0	1	3	3.0	3	0	2	28	14.0	15	0
09/18 Chicago	3	37	12.3	20	0	0	0	0.0		0	0	0	0.0		0
09/25 at Tampa Bay	2	57	28.5	40	0	2	26	13.0	23	0	0	0	0.0		0
10/02 New England	3	42	14.0	24	0	0	0	0.0		0	0	0	0.0		0
10/09 N.Y. Giants	7	99	14.1	35	0	1	-3	-3.0	-3	0	2	19	9.5	12	0
10/16 N.Y. Jets	1	8	8.0	8	0	0	0	0.0		0	1	9	9.0	9	0
10/23 at Washington		INJU	JRED RESE	RVE		0	0	0.0		0	0	0	0.0		0
10/30 at Buffalo		INJU	JRED RESE	RVE		0	0	0.0		0	1	9	9.0	9	0
11/06 at Detroit		INJU	JRED RESE	RVE		0	0	0.0		0	5	41	8.2	25	0
11/13 Dallas		INJU	JRED RESE	RVE		0	0	0.0		0	0	0	0.0		0
11/17 Tennessee	6	73	12.2	28	0	0	0	0.0		0	0	0	0.0		0
11/27 at Philadelphia	2	19	9.5	11t	1	0	0	0.0		0	0	0	0.0		0
12/04 at Chicago	0	0	0.0		0	0	0	0.0		0	0	0	0.0		0
12/19 L.A. Rams	3	32	10.7	14	0	0	0	0.0		0	0	0	0.0		0
12/25 at Miami	1	5	5.0	5	0	0	0	0.0		0	1	4	4.0	4	0
01/01 Minnesota	2	20	10.0	11	0	0	0	0.0		0	1	4	4.0	4	0
01/08 Detroit	2	11	5.5	7	0	0	0	0.0		0	0	0	0.0		0
TOTALS	34	417	12.3	40	1	4	26	6.5	23	0	13	114	8.8	25	0
CAREER TOTALS	625	7,585	12.1	75t	53	8	61	7.6	23	0	39	371	9.5	62t	2

RECE	IVING:		A	J DILLO	N			ROM	/IEO DO	UBS			AAR	ON JOI	NES	
DATE	OPP.	NO.	YDS	AVG	LG	TD	NO.	YDS	AVG	LG	TD	NO.	YDS	AVG	LG	TD
09/11	at Minnesota	5	46	9.2	12	0	4	37	9.3	23	0	3	27	9.0	22	0
09/18	Chicago	1	6	6.0	6	0	2	27	13.5	20	0	3	38	12.7	15	1
09/25	at Tampa Bay	2	6	3.0	7	0	8	73	9.1	21	1	3	11	3.7	8	0
10/02	New England	1	11	11.0	11	0	5	47	9.4	16	1	3	5	1.7	4	0
10/09	N.Y. Giants	0	0	0.0		0	3	29	9.7	22	0	2	17	8.5	9	0
10/16	N.Y. Jets	4	11	2.8	7	0	4	21	5.3	8	0	3	25	8.3	14	0
10/23	at Washington	0	0	0.0		0	0	0	0.0		0	9	53	5.9	21t	2
10/30	at Buffalo	1	9	9.0	9	0	4	62	15.5	26	1	4	14	3.5	7	0
11/06	at Detroit	2	10	5.0	7	0	1	18	18.0	18	0	2	20	10.0	15	0
11/13	Dallas	0	0	0.0		0		GAME	INACTIVE/I	NJURY		2	18	9.0	11	0
11/17	Tennessee	1	10	10.0	10	0		GAME	INACTIVE/I	NJURY		6	20	3.3	11	0
11/27	at Philadelphia	3	24	8.0	11	0		GAME	INACTIVE/I	NJURY		3	56	18.7	30	1
12/04	at Chicago	3	26	8.7	11	0		GAME	INACTIVE/I	NJURY		5	24	4.8	9	0
12/19	L.A. Rams	3	35	11.7	17	0	5	55	11.0	23	0	4	36	9.0	25	1
12/25	at Miami	2	12	6.0	7	0	3	36	12.0	22	0	2	9	4.5	7	0
01/01	Minnesota	0	0	0.0		0	3	20	6.7	11	0	2	2	1.0	1	0
01/08	Detroit	0	0	0.0		0	0	0	0.0		0	3	20	6.7	8	0
TOTA	LS	28	206	7.4	17	0	42	425	10.1	26	3	59	395	6.7	30	5
CARE	ER TOTALS	64	540	8.4	50	2	42	425	10.1	26	3	242	1,843	7.6	67t	17

RECEIVIN	NG:		ALLI	EN LAZ	ARD			MARC	EDES L	EWIS			AMA	RI RODO	GERS	
DATE OF	PP.	NO.	YDS	AVG	LG	TD	NO.	YDS	AVG	LG	TD	NO.	YDS	AVG	LG	TD
09/11 at I	Minnesota		GAME I	NACTIVE/II	VJURY		0	0	0.0		0	0	0	0.0		0
09/18 Chi	icago	2	13	6.5	8	1	0	0	0.0		0	0	0	0.0		0
09/25 at	Tampa Bay	4	45	11.3	26	1	0	0	0.0		0	0	0	0.0		0
10/02 Ne	w England	6	116	19.3	32	0	0	0	0.0		0	0	0	0.0		0
10/09 N.Y	Y. Giants	4	35	8.8	17	1	1	2	2.0	2t	1	0	0	0.0		0
10/16 N.Y	Y. Jets	4	76	19.0	35	1	0	0	0.0		0	1	14	14.0	14	0
10/23 at 1	Washington	6	55	9.2	17	0	0	0	0.0		0	2	14	7.0	11	0
10/30 at I	Buffalo		GAME I	NACTIVE/II	VJURY		0	0	0.0		0	1	22	22.0	22	0
11/06 at I	Detroit	4	87	21.8	47	1	1	19	19.0	19	0	0	0	0.0		0
11/13 Da	illas	3	45	15.0	36	0	1	-1	-1.0	-1	0	0	0	0.0		0
11/17 Ter	nnessee	5	57	11.4	23	0	0	0	0.0		0			Texans		
11/27 at I	Philadelphia	2	24	12.0	17	0	0	0	0.0		0			Texans		
12/04 at 0	Chicago	5	67	13.4	21	0	0	0	0.0		0			Texans		
12/19 L.A	A. Rams	1	7	7.0	7	0	1	14	14.0	14	0			Texans		
12/25 at I	Miami	5	61	12.2	42	0	2	32	16.0	31	1			Texans		
01/01 Mi	nnesota	5	59	11.8	16	0	0	0	0.0		0			Texans		
01/08 De	troit	4	41	10.3	15	1	0	0	0.0		0			Texans		
TOTALS		60	788	13.1	47	6	6	66	11.0	31	2	4	50	12.5	22	0
CAREER	TOTALS	169	2,236	13.2	72	20	432	5,084	11.8	63t	39	20	249	12.5	37	1

INDIVIDUAL GXG STATS: RECEIVING

RECE	IVING:		PATE	RICK TA	YLOR			ROBE	RT TO	NYAN			SAN	IORI TO	URE	
DATE	OPP.	NO.	YDS	AVG	LG	TD	NO.	YDS	AVG	LG	TD	NO.	YDS	AVG	LG	TD
09/11	at Minnesota		PR	ACTICE SQL	IAD		3	36	12.0	23	0			INACTIVE		
09/18	Chicago		PR	ACTICE SQL	IAD		2	11	5.5	9	0			INACTIVE		
09/25	at Tampa Bay	0	0	0.0		0	6	37	6.2	9	0			INACTIVE		
10/02	New England	0	0	0.0		0	2	22	11.0	20t	1			INACTIVE		
10/09	N.Y. Giants	0	0	0.0		0	4	23	5.8	14	0			INACTIVE		
10/16	N.Y. Jets	0	0	0.0		0	10	90	9.0	16	0			INACTIVE		
10/23	at Washington	0	0	0.0		0	3	32	10.7	21	0	1	4	4.0	4	0
10/30	at Buffalo	0	0	0.0		0	5	35	7.0	15	0	1	37	37.0	37t	1
11/06	at Detroit		PR	ACTICE SQL	IAD		3	29	9.7	17	0	2	34	17.0	32	0
11/13	Dallas		PR	ACTICE SQL	IAD		1	8	8.0	8	0	0	0	0.0		0
11/17	Tennessee	0	0	0.0		0	2	19	9.5	10	0	0	0	0.0		0
11/27	at Philadelphia		PR	ACTICE SQL	IAD		3	20	6.7	17	0	0	0	0.0		0
12/04	at Chicago		PR	ACTICE SQL	IAD		1	10	10.0	10	0	1	7	7.0	7	0
12/19	L.A. Rams	0	0	0.0		0	1	4	4.0	4	0	0	0	0.0		0
12/25	at Miami	1	17	17.0	17	0	1	13	13.0	13	0	0	0	0.0		0
01/01	Minnesota	0	0	0.0		0	3	52	17.3	24	1	0	0	0.0		0
01/08	Detroit	0	0	0.0		0	3	29	9.7	20	0	0	0	0.0		0
TOTA	LS	1	17	17.0	17	0	53	470	8.9	24	2	5	82	16.4	37t	1
CARE	ER TOTALS	3	20	6.7	17	0	137	1,437	10.5	54t	17	5	82	16.4	37t	1

RECE	IVING:		SAM	NY WAT	KINS			CHRIS	TIAN W	ATSON	
DATE	OPP.	NO.	YDS	AVG	LG	TD	NO.	YDS	AVG	LG	TD
09/11	at Minnesota	3	18	6.0	9	0	2	34	17.0	25	0
09/18	Chicago	3	93	31.0	55	0	3	9	3.0	9	0
09/25	at Tampa Bay		INJL	JRED RESE	RVE			GAME	INACTIVE/I	NJURY	
10/02	New England		INJL	JRED RESE	RVE		1	8	8.0	8	0
10/09	N.Y. Giants		INJL	JRED RESE	RVE		1	1	1.0	1	0
10/16	N.Y. Jets		INJL	JRED RESE	RVE			GAME	INACTIVE/I	NJURY	
10/23	at Washington	2	36	18.0	28	0		GAME	INACTIVE/I	NJURY	
10/30	at Buffalo	1	3	3.0	3	0	1	12	12.0	12	0
11/06	at Detroit	1	9	9.0	9	0	2	24	12.0	18	0
11/13	Dallas	3	47	15.7	23	0	4	107	26.8	58t	3
11/17	Tennessee	0	0	0.0		0	4	48	12.0	18	2
11/27	at Philadelphia	0	0	0.0		0	4	110	27.5	63t	1
12/04	at Chicago	0	0	0.0		0	3	48	16.0	19	1
12/19	L.A. Rams			Ravens			4	46	11.5	15	0
12/25	at Miami			Ravens			6	49	8.2	20	0
01/01	Minnesota			Ravens			1	11	11.0	11	0
01/08	Detroit			Ravens			5	104	20.8	45	0
TOTA	LS	13	206	15.8	55	0	41	611	14.9	63t	7
CARE	ER TOTALS	364	5,384	14.8	84	34	41	611	14.9	63t	7

				2	022 F	REGUL	AR SI	EASO	N IND	IVIDL	JAL D	EFEN	SIVE	GAME	-BY-	GAME	STAT	rs							
						JAIF	IE AL	EXAN	DER									A	DRIAN	I AMO	IS				
DATE	OPP.	S	A	TK	TFL	TFLY	SK	SKY	INT	FR	FF	PR	PD	S	A	TK	TFL	TFLY	SK	SKY	INT	FR	FF	PR	PD
09/11	at Minnesota	4	1	5	0	0	0.0	0.0	0	0	0	0	0	2	1	3	0	0	0.0	0.0	0	0	0	0	1
09/18	Chicago	2	1	3	1	3	0.0	0.0	1	0	0	0	1	3	2	5	0	0	0.0	0.0	0	0	0	0	0
09/25	at Tampa Bay	0	0	0	0	0	0.0	0.0	0	0	0	0	0	1	2	3	1	3	0.0	0.0	0	0	0	1	0
10/02	New England					GAME	INAC	TIVE/IN	JURY					2	0	2	1	2	0.0	0.0	0	0	0	0	0
10/09	N.Y. Giants	4	1	5	1	4	0.0	0.0	0	0	0	0	0	3	0	3	0	0	0.0	0.0	0	0	0	1	0
10/16	N.Y. Jets	3	0	3	0	0	0.0	0.0	0	0	0	0	3	4	2	6	1	0	0.0	0.0	0	0	0	0	0
10/23	at Washington	2	1	3	0	0	0.0	0.0	0	0	0	0	0	4	5	9	0	0	0.0	0.0	0	0	0	0	1
10/30	at Buffalo	0	1	1	0	0	0.0	0.0	1	0	0	0	4	4	1	5	0	0	0.0	0.0	0	0	0	0	0
11/06	at Detroit	2	0	2	0	0	0.0	0.0	1	0	0	0	1	3	0	3	0	0	0.0	0.0	0	0	0	0	0
11/13	Dallas	7	2	9	0	0	0.0	0.0	0	0	0	0	1	8	1	9	1	2	1.0	2.0	0	0	0	0	0
11/17	Tennessee	2	2	4	0	0	0.0	0.0	0	0	0	0	0	5	4	9	0	0	0.0	0.0	0	0	0	0	0
11/27	at Philadelphia	4	2	6	0	0	0.0	0.0	0	0	0	0	1	5	4	9	0	0	0.0	0.0	0	0	0	0	0
12/04	at Chicago	6	1	7	2	4	0.0	0.0	1	0	0	0	1	4	0	4	1	2	0.0	0.0	0	0	0	0	0
12/19	L.A. Rams	1	0	1	0	0	0.0	0.0	0	0	0	0	0	2	0	2	1	4	0.0	0.0	0	1	0	0	1
12/25	at Miami	4	0	4	0	0	0.0	0.0	1	0	0	0	1	9	2	11	0	0	0.0	0.0	0	0	0	0	0
01/01	Minnesota	0	0	0	0	0	0.0	0.0	0	0	0	0	1	7	1	8	1	0	0.0	0.0	1	0	0	0	2
01/08	Detroit	2	1	3	0	0	0.0	0.0	0	0	0	0	0	5	1	6	0	0	0.0	0.0	0	0	0	0	0
TOTAL	S	43	13	56	4	11	0.0	0.0	5	0	0	0	14	71	26	97	7	13	1.0	2.0	1	1	0	2	5
CAREE	R TOTALS	194	65	259	11	48	1.5	7.0	10	1	2	2	68	519	146	665	30	69	6.0	27.0	10	5	3	8	47

						COR	EY BA	LLEN	TINE									K	RYS E	BARNE	S				
DATE	OPP.	S	A	TK	TFL	TFLY	SK	SKY	INT	FR	FF	PR	PD	S	A	ТК	TFL	TFLY	SK	SKY	INT	FR	FF	PR	PD
09/11	at Minnesota					N	OT ON	ROSTE	R					0	0	0	0	0	0.0	0.0	0	0	0	0	0
09/18	Chicago					N	OT ON	ROSTE	R									IN.	JURED	RESER	IVE				
09/25	at Tampa Bay					N	OT ON	ROSTE	R									IN.	JURED	RESER	IVE				
10/02	New England					PI	RACTIC	E SQUA	D									IN.	JURED	RESER	IVE				
10/09	N.Y. Giants					PI	RACTIC	E SQUA	D									IN.	JURED	RESER	IVE				
10/16	N.Y. Jets					PI	RACTIC	E SQUA	D									IN.	JURED	RESER	IVE				
10/23	at Washington					PI	RACTIC	E SQUA	D									IN.	JURED	RESER	IVE				
10/30	at Buffalo					PI	RACTIC	E SQUA	D									IN.	JURED	RESER	IVE				
11/06	at Detroit					PI	RACTIC	E SQUA	D					4	4	8	0	0	0.0	0.0	0	0	0	0	0
11/13	Dallas	0	0	0	0	0	0.0	0.0	0	0	0	0	0					GAM	E INAC	TIVE/IN	UURY				
11/17	Tennessee	0	0	0	0	0	0.0	0.0	0	0	0	0	0	5	7	12	0	0	1.0	0.0	0	0	0	1	0
11/27	at Philadelphia	0	0	0	0	0	0.0	0.0	0	0	0	0	0	5	1	6	0	0	0.0	0.0	0	0	0	0	0
12/04	at Chicago	0	0	0	0	0	0.0	0.0	0	0	0	0	0						INAC	CTIVE					
12/19	L.A. Rams	0	0	0	0	0	0.0	0.0	0	0	0	0	0						INAC	CTIVE					
12/25	at Miami	0	0	0	0	0	0.0	0.0	0	0	0	0	0	0	0	0	0	0	0.0	0.0	0	0	0	0	0
01/01	Minnesota	0	1	1	0	0	0.0	0.0	0	0	0	0	0						INAC	CTIVE					
01/08	Detroit	0	0	0	0	0	0.0	0.0	0	0	0	0	0	3	0	3	0	0	0.0	0.0	0	0	0	0	0
TOTAL	S	0	1	1	0	0	0.0	0.0	0	0	0	0	0	17	12	29	0	0	1.0	0.0	0	0	0	1	0
CAREE	R TOTALS	28	8	36	0	0	0.0	0.0	0	0	0	1	2	120	66	186	9	28	3.0	13.0	0	1	1	3	4

						DE'VO	NDRE	CAM	PBEL	L								K	ENNY	' CLAR	K				
DATE	OPP.	S	A	TK	TFL	TFLY	SK	SKY	INT	FR	FF	PR	PD	S	A	TK	TFL	TFLY	SK	SKY	INT	FR	FF	PR	PD
09/11	at Minnesota	5	6	11	1	0	0.0	0.0	0	0	0	0	0	3	1	4	1	0	0.0	0.0	0	0	0	2	0
09/18	Chicago	2	2	4	0	0	0.0	0.0	0	0	0	0	0	0	1	1	0	0	0.0	0.0	0	0	0	1	0
09/25	at Tampa Bay	8	6	14	1	1	0.0	0.0	0	0	0	0	1	3	1	4	2	14	2.0	14.0	0	0	0	2	0
10/02	New England	6	1	7	0	0	0.0	0.0	0	0	0	0	0	2	4	6	0	0	0.0	0.0	0	0	0	0	0
10/09	N.Y. Giants	5	0	5	1	1	0.0	0.0	0	0	0	0	0	2	1	3	0	0	0.0	0.0	0	0	0	0	0
10/16	N.Y. Jets	3	5	8	0	0	0.0	0.0	0	0	0	0	0	0	3	3	0	0	0.0	0.0	0	0	0	0	0
10/23	at Washington	7	5	12	3	5	0.0	0.0	1	0	0	1	1	1	1	2	0	0	0.0	0.0	0	0	0	0	0
10/30	at Buffalo	2	1	3	0	0	0.0	0.0	0	0	0	0	0	1	3	4	0	0	0.0	0.0	0	0	0	0	0
11/06	at Detroit					GAM	E INAC	TIVE/IN	JURY					4	3	7	0	0	0.0	0.0	0	0	0	0	0
11/13	Dallas					GAM	E INAC	TIVE/IN	JURY					2	2	4	1	1	1.0	1.0	0	0	0	1	0
11/17	Tennessee					GAM	E INAC	TIVE/IN	JURY					2	1	3	0	0	0.0	0.0	0	0	0	0	0
11/27	at Philadelphia					GAM	E INAC	TIVE/IN	JURY					1	0	1	0	0	0.0	0.0	0	0	0	0	0
12/04	at Chicago	6	4	10	0	0	0.0	0.0	0	0	0	0	0	2	1	3	0	0	0.0	0.0	0	0	0	1	0
12/19	L.A. Rams	2	2	4	0	0	0.0	0.0	0	0	0	0	0	2	0	2	1	2	0.0	0.0	0	0	0	1	0
12/25	at Miami	1	2	3	0	0	0.0	0.0	1	0	0	0	1	0	1	1	0	0	0.0	0.0	0	0	0	0	0
01/01	Minnesota	5	3	8	0	0	0.0	0.0	0	0	0	0	0	1	3	4	0	0	1.0	9.0	0	1	1	1	0
01/08	Detroit	4	3	7	0	0	0.0	0.0	0	0	0	0	0	1	0	1	0	0	0.0	0.0	0	0	0	1	0
TOTAL	TOTALS 56 40 96 6 7 0.0 0.0 2 0 0 1										3	27	26	53	5	17	4.0	24.0	0	1	1	10	0		
CAREE	R TOTALS	460	243	703	37	131	9.5	69.5	7	2	8	20	27	233	183	416	43	172	26.5	188.0	0	6	5	74	6

			JOSIAH DEGUARA															RAS	UL D	OUGI	AS				
DATE	OPP.	S	A	TK	TFL	TFLY	SK	SKY	INT	FR	FF	PR	PD	S	A	TK	TFL	TFLY	SK	SKY	INT	FR	FF	PR	PD
09/11	at Minnesota	0	0	0	0	0	0.0	0.0	0	0	0	0	0	4	0	4	0	0	0.0	0.0	0	0	0	0	0
09/18	Chicago	0	0	0	0	0	0.0	0.0	0	0	0	0	0	2	0	2	1	4	0.0	0.0	0	0	0	0	0
09/25	at Tampa Bay	0	0	0	0	0	0.0	0.0	0	0	0	0	0	8	0	8	0	0	0.0	0.0	0	0	0	0	2
10/02	New England	0	0	0	0	0	0.0	0.0	0	0	0	0	0	2	1	3	1	1	0.0	0.0	0	0	0	0	0
10/09	N.Y. Giants	1	0	1	1	3	0.0	0.0	0	0	0	0	0	1	0	1	0	0	0.0	0.0	0	0	0	0	0
10/16	N.Y. Jets	0	0	0	0	0	0.0	0.0	0	0	0	0	0	2	0	2	0	0	0.0	0.0	0	0	0	0	0
10/23	at Washington	0	0	0	0	0	0.0	0.0	0	0	0	0	0	5	5	10	0	0	0.0	0.0	0	0	0	0	3
10/30	at Buffalo	0	0	0	0	0	0.0	0.0	0	0	0	0	0	5	0	5	0	0	1.0	0.0	1	0	0	1	1
11/06	at Detroit	0	0	0	0	0	0.0	0.0	0	0	0	0	0	4	1	5	0	0	0.0	0.0	0	0	0	0	0
11/13	Dallas	0	0	0	0	0	0.0	0.0	0	0	0	0	0	2	0	2	0	0	0.0	0.0	0	0	0	0	0
11/17	Tennessee	0	0	0	0	0	0.0	0.0	0	0	0	0	0	3	1	4	1	1	0.0	0.0	1	0	0	0	1
11/27	at Philadelphia	0	0	0	0	0	0.0	0.0	0	0	0	0	0	6	2	8	0	0	0.0	0.0	0	0	0	0	1
12/04	at Chicago	0	0	0	0	0	0.0	0.0	0	0	0	0	0	3	2	5	1	1	0.0	0.0	0	0	1	0	0
12/19	L.A. Rams	0	0	0	0	0	0.0	0.0	0	0	0	0	0	6	0	6	0	0	0.0	0.0	1	0	0	0	1
12/25	at Miami	0	0	0	0	0	0.0	0.0	0	0	0	0	0	3	0	3	0	0	0.0	0.0	1	0	0	0	2
01/01	Minnesota	0	0	0	0	0	0.0	0.0	0	0	0	0	0	3	0	3	0	0	0.0	0.0	0	0	0	0	2
01/08	Detroit	0	0	0	0	0	0.0	0.0	0	0	0	0	0	4	1	5	0	0	0.0	0.0	0	0	0	0	0
TOTAL	S	1	0	1	1	3	0.0	0.0	0	0	0	0	0	63	13	76	4	7	1.0	0.0	4	0	1	1	13
CAREE	R TOTALS	1	0	1	1	3	0.0	0.0	0	0	0	0	0	255	51	306	15	31	1.0	0.0	14	0	2	2	60

						KINGS	SLEY	ENAG	BARE									F	RUDY	FORD)				
DATE	OPP.	8	A	TK	TFL	TFLY	SK	SKY	INT	FR	FF	PR	PD	S	A	TK	TFL	TFLY	SK	SKY	INT	FR	FF	PR	PD
09/11	at Minnesota	2	0	2	0	0	0.0	0.0	0	0	0	0	0	0	0	0	0	0	0.0	0.0	0	0	0	0	0
09/18	Chicago	0	0	0	0	0	0.0	0.0	0	0	0	0	0	0	0	0	0	0	0.0	0.0	0	0	0	0	0
09/25	at Tampa Bay	0	0	0	0	0	0.0	0.0	0	0	0	0	0	0	0	0	0	0	0.0	0.0	0	0	0	0	0
10/02	New England	0	0	0	0	0	0.0	0.0	0	0	0	0	0	6	1	7	0	0	0.0	0.0	0	0	0	0	0
10/09	N.Y. Giants	1	0	1	0	0	0.0	0.0	0	0	0	0	0	0	0	0	0	0	0.0	0.0	0	0	0	0	0
10/16	N.Y. Jets	2	0	2	1	4	1.0	4.0	0	0	0	1	0	2	0	2	0	0	0.0	0.0	0	0	0	0	0
10/23	at Washington	1	2	3	1	3	1.0	3.0	0	0	0	2	0	2	2	4	0	0	0.0	0.0	0	0	0	0	0
10/30	at Buffalo	2	0	2	2	9	0.0	0.0	0	0	0	0	0	0	0	0	0	0	0.0	0.0	0	0	0	0	0
11/06	at Detroit	1	0	1	0	0	0.0	0.0	0	0	0	0	0	0	1	1	0	0	0.0	0.0	0	0	0	0	0
11/13	Dallas	3	2	5	0	0	0.0	0.0	0	0	0	1	0	4	0	4	0	0	0.0	0.0	2	0	0	0	2
11/17	Tennessee	0	1	1	0	0	0.0	0.0	0	0	0	0	0	3	0	3	0	0	0.0	0.0	0	0	0	0	0
11/27	at Philadelphia	3	4	7	0	0	0.0	0.0	0	0	0	0	1	6	3	9	0	0	0.0	0.0	0	0	1	0	0
12/04	at Chicago	1	1	2	0	0	0.0	0.0	0	0	0	0	0	2	0	2	0	0	0.0	0.0	0	1	0	0	0
12/19	L.A. Rams	2	0	2	1	1	1.0	1.0	0	0	0	1	1	1	0	1	0	0	0.0	0.0	0	0	0	0	0
12/25	at Miami	0	1	1	0	0	0.0	0.0	0	0	0	1	1	0	1	1	0	0	0.0	0.0	0	0	0	0	0
01/01	Minnesota	0	1	1	0	0	0.0	0.0	0	0	0	2	0	1	2	3	0	0	0.0	0.0	1	0	0	0	1
01/08	Detroit	0	1	1	0	0	0.0	0.0	0	0	0	0	0	2	1	3	0	0	0.0	0.0	0	0	0	0	0
TOTAL	S	18	13	31	5	17	3.0	8.0	0	0	0	8	3	29	11	40	0	0	0.0	0.0	3	1	1	0	3
CAREE	R TOTALS	18	13	31	5	17	3.0	8.0	0	0	0	8	3	72	28	100	2	2	0.5	2.5	4	1	1	2	6

						IN	INIS (GAINE	S									JON	ATHA	N GAI	RVIN				
DATE	OPP.	S	A	TK	TFL	TFLY	SK	SKY	INT	FR	FF	PR	PD	S	A	TK	TFL	TFLY	SK	SKY	INT	FR	FF	PR	PD
09/11	at Minnesota					N	OT ON	ROSTE	R					0	0	0	0	0	0.0	0.0	0	0	0	0	0
09/18	Chicago					N	OT ON	ROSTE	R					0	0	0	0	0	0.0	0.0	0	0	0	0	0
09/25	at Tampa Bay					N	OT ON	ROSTE	R					0	0	0	0	0	0.0	0.0	0	0	0	0	0
10/02	New England					N	OT ON	ROSTE	R					0	0	0	0	0	0.0	0.0	0	0	0	1	0
10/09	N.Y. Giants					N	OT ON	ROSTE	R					0	0	0	0	0	0.0	0.0	0	0	0	0	1
10/16	N.Y. Jets					N	OT ON	ROSTE	R					0	2	2	0	0	0.0	0.0	0	0	0	0	0
10/23	at Washington					PF	RACTIC	E SQUA	D										INAC	TIVE					
10/30	at Buffalo					PF	RACTIC	E SQUA	D										INAC	TIVE					
11/06	at Detroit					PF	RACTIC	E SQUA	D					0	1	1	0	0	0.0	0.0	0	0	0	1	0
11/13	Dallas					PF	RACTIC	E SQUA	D					0	1	1	0	0	0.0	0.0	0	0	0	0	1
11/17	Tennessee					PF	RACTIC	E SQUA	D					0	2	2	0	0	0.0	0.0	0	0	0	0	0
11/27	at Philadelphia	0	0	0	0	0	0.0	0.0	0	0	0	0	0	0	0	0	0	0	0.0	0.0	0	0	0	0	0
12/04	at Chicago	0	0	0	0	0	0.0	0.0	0	0	0	0	0	0	1	1	0	0	0.0	0.0	0	0	0	0	0
12/19	L.A. Rams	0	0	0	0	0	0.0	0.0	0	0	0	0	0	0	0	0	0	0	0.0	0.0	0	0	0	0	0
12/25	at Miami	1	0	1	0	0	0.0	0.0	0	0	0	0	0						INAC	TIVE					
01/01	Minnesota	1	0	1	0	0	0.0	0.0	0	0	0	0	0	0	1	1	0	0	0.0	0.0	0	0	0	0	0
01/08	Detroit	1	0	1	0	0	0.0	0.0	0	0	0	0	0	0	0	0	0	0	0.0	0.0	0	0	0	0	0
TOTAL	S	3	0	3	0	0	0.0	0.0	0	0	0	0	0	0	8	8	0	0	0.0	0.0	0	0	0	2	2
CAREE	R TOTALS	3	0	3	0	0	0.0	0.0	0	0	0	0	0	17	15	32	1	4	1.5	7.5	0	0	0	7	2

						R	ASHA	N GAR	Y									JU	STIN H	HOLLI	NS				
DATE	OPP.	S	A	TK	TFL	TFLY	SK	SKY	INT	FR	FF	PR	PD	8	A	TK	TFL	TFLY	SK	SKY	INT	FR	FF	PR	PD
09/11	at Minnesota	3	4	7	1	8	1.0	8.0	0	0	0	2	0						Ra	ms					
09/18	Chicago	2	0	2	2	12	1.0	7.0	0	0	0	1	0						Ra	ms					
09/25	at Tampa Bay	2	1	3	1	6	1.0	6.0	0	0	0	1	0						Ra	ms					
10/02	New England	4	3	7	1	8	2.0	17.0	0	1	1	2	0						Ra	ms					
10/09	N.Y. Giants	3	0	3	0	0	0.0	0.0	0	0	0	0	0						Ra	ms					
10/16	N.Y. Jets																		Ra	ms					
10/23	at Washington 0 2 2 0 0 0 0.0 0.0 0 0 4												0						Ra	ms					
10/30	at Buffalo	1																	Ra	ms					
11/06	at Detroit	2	1	3	0	0	0.0	0.0	0	0	0	1	0						Ra	ms					
11/13	Dallas					IN	JURED	RESER	VE										Ra	ms					
11/17	Tennessee					IN	IJURED	RESER	VΕ										Ra	ms					
11/27	at Philadelphia					IN	IJURED	RESER	VΕ					2	0	2	2	5	1.0	5.0	0	0	0	1	0
12/04	at Chicago					IN	IJURED	RESER	VΕ					0	1	1	0	0	0.0	0.0	0	0	0	0	0
12/19	L.A. Rams					IN	IJURED	RESER	VΕ					1	1	2	0	0	0.5	1.5	0	0	0	1	0
12/25	at Miami					IN	IJURED	RESER	VΕ					0	3	3	0	0	0.0	0.0	0	0	0	0	0
01/01	01/01 Minnesota INJURED RESERVE													1	0	1	1	9	1.0	9.0	0	0	0	2	0
01/08	18 Detroit INJURED RESERVE												0	0	0	0	0	0.0	0.0	0	0	0	0	0	
TOTAL	S	21	11	32	7	41	6.0	45.0	0	1	1	12	1	4	5	9	3	14	2.5	15.5	0	0	0	4	0
CAREE	AREER TOTALS 81 63 144 23 136 22.5 160.0 0 4 3 58										2	60	41	101	9	55	9.5	89.5	0	1	3	15	3		

						[DEAN	LOWR	Y									ISA	AH N	ICDUI	FFIE				
DATE	OPP.	S	A	ТК	TFL	TFLY	SK	SKY	INT	FR	FF	PR	PD	S	A	ТК	TFL	TFLY	SK	SKY	INT	FR	FF	PR	PD
09/11	at Minnesota	2	1	3	0	0	0.0	0.0	0	0	0	2	0	1	0	1	0	0	0.0	0.0	0	0	0	0	0
09/18	Chicago	4	1	5	0	0	0.0	0.0	0	0	0	0	0	0	0	0	0	0	0.0	0.0	0	0	0	0	0
09/25	at Tampa Bay	1	2	3	0	0	0.0	0.0	0	0	0	0	0	0	0	0	0	0	0.0	0.0	0	0	0	0	0
10/02	New England	2	3	5	0	0	0.5	3.0	0	0	0	1	0	0	0	0	0	0	0.0	0.0	0	0	0	0	0
10/09	N.Y. Giants	2	1	3	0	0	0.0	0.0	0	0	0	0	0	0	0	0	0	0	0.0	0.0	0	0	0	0	0
10/16	N.Y. Jets	2	0	2	0	0	0.0	0.0	0	0	0	0	1	0	0	0	0	0	0.0	0.0	0	0	0	0	0
10/23	at Washington	1	3	4	0	0	0.0	0.0	0	0	0	0	0	0	0	0	0	0	0.0	0.0	0	0	0	0	0
10/30	at Buffalo	1	1	2	0	0	0.0	0.0	0	0	0	0	0	3	1	4	0	0	0.0	0.0	0	0	0	0	0
11/06	at Detroit	2	1	3	1	2	0.0	0.0	0	0	0	0	0	2	2	4	0	0	0.0	0.0	0	0	0	0	0
11/13	Dallas	1	3	4	0	0	0.0	0.0	0	0	0	0	0	7	5	12	0	0	0.0	0.0	0	0	0	0	0
11/17	Tennessee	2	2	4	0	0	0.0	0.0	0	0	0	1	0	1	0	1	0	0	0.0	0.0	0	0	0	0	0
11/27	at Philadelphia	1	1	2	0	0	0.0	0.0	0	0	0	0	0	2	1	3	0	0	0.0	0.0	0	0	0	0	0
12/04	at Chicago	2	1	3	0	0	0.0	0.0	0	0	0	1	0	0	0	0	0	0	0.0	0.0	0	0	0	0	0
12/19	L.A. Rams	0	0	0	0	0	0.0	0.0	0	0	0	0	0	0	0	0	0	0	0.0	0.0	0	0	0	0	0
12/25	at Miami	0	0	0	0	0	0.0	0.0	0	0	0	0	0	0	0	0	0	0	0.0	0.0	0	0	0	0	0
01/01	Minnesota					11	JURED	RESER	VE					2	2	4	0	0	0.0	0.0	0	0	0	0	0
01/08	Detroit					11	IJURED	RESER	VE					1	0	1	0	0	0.0	0.0	0	0	0	0	0
TOTAL	S	23	20	43	1	2	0.5	3.0	0	0	0	5	1	19	11	30	0	0	0.0	0.0	0	0	0	0	0
CAREE	R TOTALS	163	125	288	27	138	15.5	127.0	1	4	1	38	16	19	11	30	0	0	0.0	0.0	0	0	0	0	0

						KE	ISEAI	NIX	DN									J	ARRA	N REEI	כ				
DATE	OPP.	8	A	TK	TFL	TFLY	SK	SKY	INT	FR	FF	PR	PD	8	A	TK	TFL	TFLY	SK	SKY	INT	FR	FF	PR	PD
09/11	at Minnesota	1	0	1	0	0	0.0	0.0	0	0	0	0	0	3	1	4	1	0	0.0	0.0	0	0	0	0	0
09/18	Chicago	0	0	0	0	0	0.0	0.0	0	0	0	0	0	2	1	3	0	0	0.0	0.0	0	0	0	0	0
09/25	at Tampa Bay	5	1	6	0	0	0.0	0.0	0	0	1	0	0	1	0	1	0	0	0.0	0.0	0	1	0	0	0
10/02	New England	0	0	0	0	0	0.0	0.0	0	0	0	0	0	4	4	8	1	9	1.0	9.0	0	0	0	1	0
10/09	N.Y. Giants	0	0	0	0	0	0.0	0.0	0	0	0	0	0	2	1	3	1	0	0.0	0.0	0	0	0	0	0
10/16	N.Y. Jets	0	0	0	0	0	0.0	0.0	0	0	0	0	0	3	1	4	0	0	0.0	0.0	0	0	0	0	0
10/23	at Washington	0	0	0	0	0	0.0	0.0	0	0	0	0	0	2	1	3	1	1	0.0	0.0	0	0	0	0	0
10/30	at Buffalo	0	0	0	0	0	0.0	0.0	0	0	0	0	0	2	1	3	0	0	0.0	0.0	0	0	0	2	0
11/06	at Detroit	1	1	2	0	0	0.0	0.0	0	0	0	0	1	0	2	2	0	0	0.0	0.0	0	0	0	1	0
11/13	Dallas	0	0	0	0	0	0.0	0.0	0	0	0	0	0	1	1	2	0	0	0.0	0.0	0	0	0	3	0
11/17	Tennessee	1	0	1	0	0	0.0	0.0	0	0	0	0	0	3	2	5	0	0	0.0	0.0	0	0	0	0	0
11/27	at Philadelphia	3	0	3	1	2	0.0	0.0	0	0	0	0	0	0	2	2	0	0	0.5	5.5	0	0	0	1	0
12/04	at Chicago	0	1	1	0	0	0.0	0.0	1	0	0	0	1	0	1	1	0	0	0.0	0.0	0	0	0	1	0
12/19	L.A. Rams	3	0	3	0	0	0.0	0.0	0	0	0	0	0	1	0	1	0	0	0.0	0.0	0	0	0	0	0
12/25	at Miami	0	0	0	0	0	0.0	0.0	0	0	0	0	0	4	2	6	1	6	1.0	6.0	0	1	1	2	0
01/01	Minnesota	0	0	0	0	0	0.0	0.0	0	0	0	0	0	0	2	2	0	0	0.0	0.0	0	0	0	2	0
01/08	Detroit	0	0	0	0	0	0.0	0.0	0	0	0	0	0	1	1	2	0	0	0.0	0.0	0	0	0	1	0
TOTAL	.S	14	3	17	1	2	0.0	0.0	1	0	1	0	2	29	23	52	5	16	2.5	20.5	0	2	1	14	0
CAREE	R TOTALS	29	8	37	1	2	0.0	0.0	1	0	1	2	3	152	137	289	29	141	27.0	175.5	0	5	6	84	7

						DAF	NELI	SAV	AGE									Т	.J. S	ATO	N				
DATE	OPP.	S	A	TK	TFL	TFLY	SK	SKY	INT	FR	FF	PR	PD	S	A	TK	TFL	TFLY	SK	SKY	INT	FR	FF	PR	PD
09/11	at Minnesota	2	0	2	0	0	0.0	0.0	0	0	0	0	0	0	1	1	0	0	0.0	0.0	0	0	0	0	0
09/18	Chicago	6	0	6	0	0	0.0	0.0	0	0	0	0	0	0	0	0	0	0	0.0	0.0	0	0	0	0	0
09/25	at Tampa Bay	1	0	1	0	0	0.0	0.0	0	1	0	0	0	0	0	0	0	0	0.0	0.0	0	0	0	0	0
10/02	New England	2	2	4	1	2	0.0	0.0	0	0	0	0	0	1	0	1	0	0	0.0	0.0	0	0	0	0	0
10/09	N.Y. Giants	3	0	3	0	0	0.0	0.0	0	0	0	0	0	2	2	4	0	0	0.0	0.0	0	0	0	0	0
10/16	N.Y. Jets	3	0	3	0	0	0.0	0.0	0	0	0	0	1	0	1	1	0	0	0.0	0.0	0	0	0	0	0
10/23	at Washington	0	4	4	0	0	0.0	0.0	0	0	0	0	0	0	3	3	0	0	0.0	0.0	0	0	0	0	0
10/30	at Buffalo	4	0	4	0	0	0.0	0.0	0	0	0	0	0	0	2	2	0	0	0.0	0.0	0	0	0	0	0
11/06	at Detroit	3	1	4	0	0	0.0	0.0	0	0	0	0	0	1	0	1	0	0	0.0	0.0	0	0	0	0	0
11/13	Dallas	6	2	8	0	0	0.0	0.0	0	0	0	0	1	0	0	0	0	0	0.0	0.0	0	0	0	0	0
11/17	Tennessee	2	1	3	0	0	0.0	0.0	0	0	0	0	0	2	0	2	0	0	0.0	0.0	0	0	0	0	0
11/27	at Philadelphia	0	0	0	0	0	0.0	0.0	0	0	0	0	0	1	2	3	0	0	0.0	0.0	0	0	0	0	0
12/04	at Chicago					GAM	E INAC	TIVE/IN	JURY					1	0	1	0	0	0.0	0.0	0	0	0	0	0
12/19	L.A. Rams	1	0	1	0	0	0.0	0.0	0	0	0	0	0	1	1	2	0	0	0.0	0.0	0	0	0	0	0
12/25	at Miami	1	0	1	0	0	0.0	0.0	0	0	0	0	0	2	1	3	1	0	0.0	0.0	0	0	0	0	0
01/01	Minnesota	1	1	2	0	0	0.0	0.0	1	0	0	0	1	2	2	4	1	0	0.0	0.0	0	0	0	0	2
01/08	Detroit	7	4	11	1	4	0.0	0.0	0	0	0	0	2	2	1	3	0	0	0.0	0.0	0	0	0	0	0
TOTAL	S	42	15	57	2	6	0.0	0.0	1	1	0	0	5	15	16	31	2	0	0.0	0.0	0	0	0	0	2
CAREE	R TOTALS	187	69	256	8	23	1.0	10.0	9	2	2	3	33	29	25	54	2	0	1.0	4.5	0	0	0	2	2

						PF	ESTO	N SMI	TH									E	RIC S	токе	s				
DATE	OPP.	S	A	TK	TFL	TFLY	SK	SKY	INT	FR	FF	PR	PD	S	A	TK	TFL	TFLY	SK	SKY	INT	FR	FF	PR	PD
09/11	at Minnesota	2	1	3	0	0	0.0	0.0	0	0	0	2	0	3	1	4	0	0	0.0	0.0	0	0	0	0	0
09/18	Chicago	4	3	7	2	15	2.0	15.0	0	0	0	3	0	1	1	2	0	0	0.0	0.0	0	0	0	0	0
09/25	at Tampa Bay	0	0	0	0	0	0.0	0.0	0	0	0	0	0	1	0	1	0	0	0.0	0.0	0	0	0	0	0
10/02	New England	1	2	3	0	0	0.5	3.0	0	0	0	1	0	5	0	5	0	0	0.0	0.0	0	0	0	0	0
10/09	N.Y. Giants	3	1	4	1	4	1.0	4.0	0	0	0	3	0	5	1	6	0	0	0.0	0.0	0	0	0	0	0
10/16	N.Y. Jets	2	0	2	0	0	0.0	0.0	0	0	0	0	0	3									0	0	0
10/23	at Washington	2	2	4	1	3	0.0	0.0	0	0	0	0	0	2	1 3 0 0 0.0 0.0 0 0								0	0	0
10/30	at Buffalo	4	1	5	1	4	0.0	0.0	0	0	0	0	0	0										0	
11/06	at Detroit	0	1	1	0	0	0.0	0.0	0	0	0	0	1	0	1	1	0	0	0.0	0.0	0	0	0	0	0
11/13	Dallas	2	0	2	0	0	0.0	0.0	0	0	0	1	0					IN.	IURED	RESER	VE				
11/17	Tennessee	2	3	5	1	8	1.5	12.5	0	0	0	2	0					IN.	IURED	RESER	IVE				
11/27	at Philadelphia	3	3	6	1	1	0.5	5.5	0	0	0	1	0					IN.	IURED	RESER	VE				
12/04	at Chicago	4	1	5	0	0	0.0	0.0	0	0	0	0	0					IN.	IURED	RESER	IVE				
12/19	L.A. Rams	2	1	3	2	14	2.0	14.0	0	0	0	4	0					IN.	IURED	RESER	VE				
12/25	at Miami	5	0	5	0	0	1.0	10.0	0	0	1	2	0 INJURED RESERVE												
01/01	Minnesota	1	2	3	0	0	0.0	0.0	0	0	0	1	0					IN.	IURED	RESER	VE				
01/08 Detroit 1 0 1 0 0 0.0 0.0 0 0 0 0 0 0 0 0 0 0												IURED	RESER	IVE											
TOTAL	S	38	21	59	9	49	8.5	64.0	0	0	1	20	1	20	5	25	0	0	0.0	0.0	0	0	0	0	0
CAREE	R TOTALS	237	140	377	65	348	58.0	422.5	5	5	7	136	22	63	17	80	0	0	0.0	0.0	1	0	0	0	14

						QL	JAY V	VALKE	R									E	RIC W	ILSOI	N				
DATE	OPP.	S	A	ТК	TFL	TFLY	SK	SKY	INT	FR	FF	PR	PD	S	A	TK	TFL	TFLY	SK	SKY	INT	FR	FF	PR	PD
09/11	at Minnesota	7	1	8	0	0	0.0	0.0	0	0	0	0	0						Sai	ints					
09/18	Chicago	3	2	5	0	0	0.0	0.0	0	0	0	0	1						Sai	ints					
09/25	at Tampa Bay	3	2	5	0	0	0.0	0.0	0	0	1	0	0						Sai	ints					
10/02	New England	4	2	6	1	2	0.0	0.0	0	0	0	0	0						Sai	ints					
10/09	N.Y. Giants	5	3	8	0	0	0.0	0.0	0	0	0	0	0	0	0	0	0	0	0.0	0.0	0	0	0	0	0
10/16	N.Y. Jets	3	3	6	0	0	0.0	0.0	0	0	0	0	0	0	0	0	0	0	0.0	0.0	0	0	0	0	0
10/23	at Washington	6	7	13	0	0	0.0	0.0	0	0	0	2	1	0	0	0	0	0	0.0	0.0	0	0	0	0	0
10/30	at Buffalo	4	1	5	0	0	0.0	0.0	0	0	1	0	0	2	1	3	1	2	1.0	2.0	0	0	0	0	0
11/06	at Detroit	4	1	5	1	2	0.0	0.0	0	0	0	0	0	0	0	0	0	0	0.0	0.0	0	0	0	0	0
11/13	Dallas	4	4	8	1	2	0.0	0.0	0	0	0	0	1	0	0	0	0	0	0.0	0.0	0	0	0	0	0
11/17	Tennessee	7	4	11	1	0	0.5	4.5	0	0	0	1	0	0	0	0	0	0	0.0	0.0	0	0	0	0	0
11/27	at Philadelphia	4	7	11	0	0	0.0	0.0	0	1	0	0	0	0	0	0	0	0	0.0	0.0	0	0	0	0	0
12/04	at Chicago	3	4	7	0	0	0.0	0.0	0	0	0	0	0	0	0	0	0	0	0.0	0.0	0	0	0	0	0
12/19	L.A. Rams	5	0	5	1	2	1.0	9.0	0	0	1	1	2	0	0	0	0	0	0.0	0.0	0	0	0	0	0
12/25	at Miami	0	1	1	0	0	0.0	0.0	0	0	0	0	1	0	0	0	0	0	0.0	0.0	0	0	0	0	0
01/01	Minnesota	4	4	8	0	0	0.0	0.0	0	0	0	0	1	0	1	1	0	0	0.0	0.0	0	0	0	0	0
01/08	Detroit	7	0	7	0	0	0.0	0.0	0	0	0	0	0	0	0	0	0	0	0.0	0.0	0	0	0	0	0
TOTAL	S	73	46	119	5	8	1.5	13.5	0	1	3	4	7	2	2	4	1	2	1.0	2.0	0	0	0	0	0
CAREE	R TOTALS	73	46	119	5	8	1.5	13.5	0	1	3	4	7	138	120	258	20	87	9.0	53.5	4	2	1	20	9

						DE\	/ONT	E WY	ATT				
DATE	OPP.	8	A	TK	TFL	TFLY	SK	SKY	INT	FR	FF	PR	PD
09/11	at Minnesota	0	1	1	0	0	0.0	0.0	0	0	0	0	0
09/18	Chicago	0	0	0	0	0	0.0	0.0	0	0	0	0	0
09/25	at Tampa Bay	0	0	0	0	0	0.0	0.0	0	0	0	0	0
10/02	0/02 New England		0	1	0	0	0.0	0.0	0	0	0	0	0
10/09	N.Y. Giants					GAM	INAC	TIVE/IN	JURY				
10/16	N.Y. Jets	0	0	0	0	0	0.0	0.0	0	0	0	0	0
10/23	at Washington	2	0	2	0	0	0.0	0.0	0	0	0	0	0
10/30	at Buffalo	0	0	0	0	0	0.0	0.0	0	0	0	0	0
11/06	at Detroit	0	2	2	0	0	0.0	0.0	0	0	0	0	1
11/13	Dallas	1	0	1	0	0	0.0	0.0	0	0	0	0	0
11/17	Tennessee	0	1	1	0	0	0.0	0.0	0	0	0	0	0
11/27	at Philadelphia	1	0	1	0	0	0.0	0.0	0	0	0	0	0
12/04	at Chicago	0	1	1	0	0	0.0	0.0	0	0	0	0	0
12/19	L.A. Rams	1	1	2	0	0	0.5	1.5	0	0	0	1	0
12/25 at Miami		0	1	1	0	0	0.0	0.0	0	0	0	1	0
01/01 Minnesota		1	0	1	0	0	0.0	0.0	0	0	0	0	0
01/08	01/08 Detroit		0	1	0	0	1.0	5.0	0	0	1	1	0
TOTAL	S	8	7	15	0	0	1.5	6.5	0	0	1	3	1
CAREE	R TOTALS	8	7	15	0	0	1.5	6.5	0	0	1	3	1

INDIVIDUAL GXG STATS: FIELD GOALS

		202	2 REGULA	R SEASC)N INDIVI	DUAL GA	ME-BY-G	AME STAT	ſS		
FIELD	OGOALS:					MASON	CROSBY				
DATE	OPP.	0-19	20-29	30-39	40-49	50+	TOTAL	FGM	FGA	PCT	LG
09/11	at Minnesota	0/0	0/0	0/0	0/0	0/0	0/0	0	0	0.0%	0
09/18	Chicago	0/0	1/1	0/0	1/1	0/0	2/2	2	2	100.0%	40
09/25	at Tampa Bay	0/0	0/0	0/0	0/0	0/0	0/0	0	0	0.0%	0
10/02	New England	0/0	0/0	2/2	0/0	0/0	2/2	2	2	100.0%	38
10/09	N.Y. Giants	0/0	0/0	0/0	2/2	0/0	2/2	2	2	100.0%	48
10/16	N.Y. Jets	0/0	1/1	0/0	0/1	0/0	1/2	1	2	50.0%	29
10/23	at Washington	0/0	0/0	0/0	0/0	0/0	0/0	0	0	0.0%	0
10/30	at Buffalo	0/0	0/0	1/1	0/0	0/1	1/2	1	2	50.0%	38
11/06	at Detroit	0/0	1/1	0/0	0/0	0/0	1/1	1	1	100.0%	25
11/13	Dallas	0/0	1/1	0/0	0/0	0/1	1/2	1	2	50.0%	28
11/17	Tennessee	0/0	0/0	1/1	0/0	0/0	1/1	1	1	100.0%	39
11/27	at Philadelphia	0/0	1/1	1/1	0/0	0/0	2/2	2	2	100.0%	33
12/04	at Chicago	0/0	1/1	1/1	0/0	0/0	2/2	2	2	100.0%	32
12/19	L.A. Rams	0/0	0/0	1/1	0/0	0/0	1/1	1	1	100.0%	34
12/25	at Miami	0/0	2/2	1/1	1/1	0/0	4/4	4	4	100.0%	46
01/01	Minnesota	0/0	1/1	0/0	0/0	1/1	2/2	2	2	100.0%	56
01/08	Detroit	0/0	1/1	0/0	2/2	0/1	3/4	3	4	75.0%	49
TOTA	LS	0/0	10/10	8/8	6/7	1/4	25/29	25	29	86.2%	56

INDIVIDUAL GXG STATS: PUNTING

		2022	REGULAR SI	EASON INDI	VIDUAL GA	ME-BY-GAN	IE STATS		
PUN	FING:				PAT O'D	ONNELL			
DATE	OPP.	NO.	YDS	AVG	ТВ	IN 20	LG	NET	BLK
09/11	at Minnesota	4	179	44.8	0	3	53	43.0	0
09/18	Chicago	2	122	61.0	1	1	72	51.0	0
09/25	at Tampa Bay	7	339	48.4	0	5	63	44.7	0
10/02	New England	5	210	42.0	0	2	48	32.2	0
10/09	N.Y. Giants	3	124	41.3	0	1	50	41.3	0
10/16	N.Y. Jets	5	244	48.8	0	2	62	35.0	1
10/23	at Washington	5	208	41.6	0	2	55	40.0	0
10/30	at Buffalo	2	89	44.5	0	0	46	36.0	0
11/06	at Detroit	1	31	31.0	0	1	31	31.0	0
11/13	Dallas	4	160	40.0	0	3	42	37.3	0
11/17	Tennessee	4	189	47.3	0	1	55	44.3	0
11/27	at Philadelphia	2	83	41.5	0	1	42	41.5	0
12/04	at Chicago	3	134	44.7	0	0	52	38.7	0
12/19	L.A. Rams	1	37	37.0	0	1	37	29.0	0
12/25	at Miami	1	46	46.0	0	0	46	46.0	0
01/01	Minnesota	2	81	40.5	0	1	43	27.0	1
01/08	Detroit	1	37	37.0	0	0	37	37.0	0
TOTA	LS	52	2,313	44.5	1	24	72	38.9	2

INDIVIDUAL GXG STATS: KICKOFF RETURNS

			20	22 RE	GULA	R SE/	ASON	INDI	VIDUA	L GAN	/IE-B\	/-GAN	IE ST.	ATS					
KICK	OFF RETURNS:		COR	EY BA	LLEN [.]	TINE			108	SIAH D	EGU/	ARA			R	OMEO	DOU	BS	
DAT																			
E	OPP.	NO.	YDS	AVG	LG	FC	TD	NO.	YDS	AVG	LG	FC	TD	NO.	YDS	AVG	LG	FC	TD
09/11	at Minnesota			NOT ON	ROSTER			0	0	0.0	0	0	0	0	0	0.0	0	0	0
09/18	Chicago			NOT ON	ROSTER			0	0	0.0	0	0	0	0	0	0.0	0	0	0
09/25	at Tampa Bay			NOT ON	ROSTER			0	0	0.0	0	0	0	0	0	0.0	0	0	0
10/02	New England			PRACTIC	E SQUAD			0	0	0.0	0	0	0	0	0	0.0	0	0	0
10/09	N.Y. Giants			PRACTIC	E SQUAD			0	0	0.0	0	0	0	0	0	0.0	0	0	0
10/16	N.Y. Jets			PRACTIC	E SQUAD			0	0	0.0	0	0	0	0	0	0.0	0	0	0
10/23	at Washington			PRACTIC	E SQUAD			0	0	0.0	0	0	0	0	0	0.0	0	0	0
10/30	at Buffalo			PRACTIC	E SQUAD			0	0	0.0	0	0	0	0	0	0.0	0	0	0
11/06	at Detroit			PRACTIC	E SQUAD			0	0	0.0	0	0	0	0	0	0.0	0	0	0
11/13	Dallas	0	0	0.0	0	0	0	0	0	0.0	0	0	0		GA	ME INACT	TVE/INJU	IRY	
11/17	Tennessee	0	0	0.0	0	0	0	0	0	0.0	0	0	0		GA	ME INACT	TVE/INJU	IRY	
11/27	at Philadelphia	0	0	0.0	0	0	0	0	0	0.0	0	0	0		GA	ME INACT	TVE/INJU	JRY	
12/04	at Chicago	0	0	0.0	0	0	0	0	0	0.0	0	0	0		GA	ME INACT	TVE/INJU	IRY	
12/19	L.A. Rams	1	0	0.0	0	0	0	0	0	0.0	0	0	0	0	0	0.0	0	0	0
12/25	at Miami	0	0	0.0	0	0	0	1	0	0.0	0	0	0	2	39	19.5	21	0	0
01/01	Minnesota	0	0	0.0	0	0	0	0	0	0.0	0	0	0	0	0	0.0	0	0	0
01/08	Detroit	0	0	0.0	0	0	0	0	0	0.0	0	0	0	0	0	0.0	0	0	0
TOTA	LS	1	0	0.0	0	0	0	1	0	0.0	0	0	0	2	39	19.5	21	0	0

KICKOF	FF RETURNS:		KE	ISEAN	NIXO	Ν			AIV	IARI R	ODGE	RS			CHR	ISTIAN	I WA1	rson	
DATE (OPP.	NO.	YDS	AVG	LG	FC	TD	NO.	YDS	AVG	LG	FC	TD	NO.	YDS	AVG	LG	FC	TD
09/11 a	at Minnesota	0	0	0.0	0	0	0	1	14	14.0	14	0	0	0	0	0.0	0	0	0
09/18 (Chicago	0	0	0.0	0	0	0	1	24	24.0	24	0	0	0	0	0.0	0	0	0
09/25 a	at Tampa Bay	0	0	0.0	0	0	0	0	0	0.0	0	0	0		GA	ME INACT	IVE/INJL	JRY	
10/02	New England	0	0	0.0	0	0	0	3	66	22.0	34	0	0	0	0	0.0	0	0	0
10/09	N.Y. Giants	0	0	0.0	0	0	0	1	18	18.0	18	0	0	2	35	17.5	18	0	0
10/16	N.Y. Jets	1	32	32.0	32	0	0	0	0	0.0	0	0	0		GA	ME INACT	IVE/INJL	JRY	
10/23 a	at Washington	0	0	0.0	0	0	0	0	0	0.0	0	0	0		GA	IME INACT	IVE/INJL	JRY	
10/30 a	at Buffalo	4	67	16.8	20	0	0	0	0	0.0	0	0	0	0	0	0.0	0	0	0
11/06 a	at Detroit	1	33	33.0	33	0	0	0	0	0.0	0	0	0	0	0	0.0	0	0	0
11/13 [Dallas	5	103	20.6	26	0	0	0	0	0.0	0	0	0	0	0	0.0	0	0	0
11/17]	Tennessee	5	108	21.6	32	0	0			Tex	ans			0	0	0.0	0	0	0
11/27 a	at Philadelphia	5	172	34.4	53	0	0			Tex	ans			0	0	0.0	0	0	0
12/04 a	at Chicago	4	102	25.5	35	0	0			Tex	ans			0	0	0.0	0	0	0
12/19 L	L.A. Rams	3	95	31.7	52	0	0	Texans						0	0	0.0	0	0	0
12/25 a	at Miami	2	113	56.5	93	0	0			Tex	ans			0	0	0.0	0	0	0
01/01	Minnesota	1	105	105.0	105t	0	1			Tex	ans			0	0	0.0	0	0	0
01/08 E	Detroit	4	79	19.8	30	0	0			Tex	ans			0	0	0.0	0	0	0
TOTAL	S	35	1009	28.8	105t	0	1	6	122	20.3	34	0	0	2	35	17.5	18	0	0

INDIVIDUAL GXG STATS: PUNT RETURNS

		20	22 RE	GULA	R SE	ASON	INDI	VIDUA	L GAI	VIE-B'	Y-GAN	IE ST.	ATS					
PUNT RETURNS:		R/	ANDAL	L CO	BB			K	EISEAN	NIX N	ON			AIV	IARI R	ODGE	RS	
DATE OPP.	NO.	YDS	AVG	LG	FC	TD	NO.	YDS	AVG	LG	FC	TD	NO.	YDS	AVG	LG	FC	TD
09/11 at Minnesota	0	0	0.0	0	0	0	0	0	0.0	0	0	0	1	12	12.0	12	4	0
09/18 Chicago	0	0	0.0	0	0	0	0	0	0.0	0	0	0	3	20	6.7	20	1	0
09/25 at Tampa Bay	0	0	0.0	0	0	0	0	0	0.0	0	0	0	2	21	10.5	14	3	0
10/02 New England	0	0	0.0	0	0	0	0	0	0.0	0	0	0	2	11	5.5	7	2	0
10/09 N.Y. Giants	0	0	0.0	0	0	0	0	0	0.0	0	0	0	1	11	11.0	11	1	0
10/16 N.Y. Jets	0	0	0.0	0	0	0	0	0	0.0	0	0	0	5	22	4.4	8	0	0
10/23 at Washington			INJURED	RESERVI	E		0	0	0.0	0	0	0	2	16	8.0	16	1	0
10/30 at Buffalo			INJURED	RESERVI	F		0	0	0.0	0	0	0	1	3	3.0	3	1	0
11/06 at Detroit			INJURED	RESERVI	E		0	0	0.0	0	0	0	1	10	10.0	10	1	0
11/13 Dallas			INJURED	RESERVI	E		2	19	9.5	13	0	0	2	13	6.5	11	1	0
11/17 Tennessee	1	5	5.0	5	0	0	2	37	18.5	24	0	0			Tex	ans		
11/27 at Philadelphia	0	0	0.0	0	0	0	0	0	0.0	0	0	0			Tex	ans		
12/04 at Chicago	1	15	15.0	15	0	0	0	0	0.0	0	0	0			Tex	ans		
12/19 L.A. Rams	0	0	0.0	0	1	0	2	36	18.0	19	0	0			Tex	ans		
12/25 at Miami	1	2	2.0	2	0	0	0	0	0.0	0	0	0			Tex	ans		
01/01 Minnesota	1	15	15.0	15	0	0	1	10	10.0	10	0	0			Tex	ans		
01/08 Detroit	0	0	0.0	0	0	0	4	38	9.5	16	0	0			Tex	ans		
TOTALS	4	37	9.3	15	1	0	11	140	12.7	24	0	0	20	139	7.0	20	15	0

INDIVIDUAL SINGLE-GAME HIGHS

2022 REGULAR SEASON PACKERS INDIVIDUAL SINGLE-GA	ME HI	GHS		
Touchdowns	3	Christian Watson	vs. Cowboys	11/13
Passes Attempted	43	Aaron Rodgers	at Lions	11/06
Passes Completed	27	Aaron Rodgers	at Buccaneers	09/25
Completion Percentage	77.1	Aaron Rodgers	at Buccaneers	09/25
Passing Yards	291	Aaron Rodgers	at Lions	11/06
Yards Per Attempt	13.0	Jordan Love	at Vikings	09/11
Touchdown Passes	3	Aaron Rodgers	vs. Cowboys	11/13
Pass Receptions	10	Robert Tonyan	vs. Jets	10/16
Receiving Yards	116	Allen Lazard	vs. Patriots	10/02
Touchdown Receptions	3	Christian Watson	vs. Cowboys	11/13
Rushing Yards	143	Aaron Jones	at Bills	10/30
Rushing Attempts	24	Aaron Jones	vs. Cowboys	11/13
Rushing Average	8.8	Aaron Jones	vs. Bears	09/18
Rushing Touchdowns	2	AJ Dillon	vs. Rams	12/19
Yards From Scrimmage	170	Aaron Jones	vs. Bears	09/18
Combined Net Yards	172	Keisean Nixon	at Eagles	11/27
Interceptions Made	2	Rudy Ford	vs. Cowboys	11/13
Interceptions Thrown	3	Aaron Rodgers	at Lions	11/06
INT Return Yards	75	Darnell Savage	vs. Vikings	01/01
Tackles	14	De'Vondre Campbell	at Buccaneers	09/25
Sacks	2.0	Preston Smith	vs. Rams	12/19
		Rashan Gary	vs. Patriots	10/02
		Kenny Clark	at Buccaneers	09/25
		Preston Smith	vs. Bears	09/18
Punts	7	Pat O'Donnell	at Buccaneers	09/25
Punts Inside the 20	5	Pat O'Donnell	at Buccaneers	09/25
Punting Average	61.0	Pat O'Donnell	vs. Bears	09/18
Punt Returns	5	Amari Rodgers	vs. Jets	10/16
Punt Return Yards	38	Keisean Nixon	vs. Lions	01/08
Kickoff Returns	5	Keisean Nixon	at Eagles	11/27
		Keisean Nixon	vs. Titans	11/17
		Keisean Nixon	vs. Cowboys	11/13
Kickoff Return Yards	172	Keisean Nixon	at Eagles	11/27
Field Goals Attempted	4	Mason Crosby	vs. Lions	01/08
		Mason Crosby	at Dolphins	12/25
Field Goals Made	4	Mason Crosby	at Dolphins	12/25

2022 REGULAR SEASON GREEN BAY PACKERS LONGEST	PLAYS			
Run From Scrimmage	46	Christian Watson	at Bears	12/04
Touchdown Run	46	Christian Watson	at Bears	12/04
Passing Long	63	Jordan Love	at Eagles	11/27
Touchdown Pass Long	63	Jordan Love	at Eagles	11/27
Pass Reception	63	Christian Watson	at Eagles	11/27
Touchdown Reception	63	Christian Watson	at Eagles	11/27
Interception Return	75	Darnell Savage	vs. Vikings	01/01
Longest INT Return for TD	75	Darnell Savage	vs. Vikings	01/01
Longest Own Fumble Return	11	Samori Toure	at Commande	rs 10/23
Longest Opponent's Fumble Return	63	Quay Walker	at Eagles	11/27
Punt Return	24	Keisean Nixon	vs. Titans	11/17
Kickoff Return	105	Keisean Nixon	vs. Vikings	01/01
Punt	72	Pat O'Donnell	vs. Bears	09/18
Field Goal	56	Mason Crosby	vs. Vikings	01/01
Field Goal Attempt	56	Mason Crosby	vs. Vikings	01/01

SCORING DRIVES

				10 2022	nEGULA	SEASON SC		120		
DATE	OPPONENT	ACQUIRED	DRIVE	PLAYS	VADDS	Q TIME	FIRST DOWNS	SCORING PLAY	GB	OPP
09/11	at Minnesota	Kickoff	GB 25	7	75	Q3 4:30	4	A. Dillon: 2-yard run	7	20
09/18	Chicago	Kickoff	GB 25	13	53	Q1 6:27	4	M. Crosby: 40-yard FG	3	0
		Kickoff Punt	GB 25 GB 46	9 9	75 54	Q1 4:43 Q2 5:35	5 4	Q2: A. Jones: 15-yard run A. Jones: 8-yard pass from A.	10 17	7 7
		Punt	GB 33	9 7	67	Q2 3:35 Q2 2:38	4	Rodgers	24	7
		Downs	GB 1	10	89	Q4 5:39	3	A. Lazard: 5-yard pass from A.	27	10
		Donno	45.			a 10.00	0	Rodgers M. Crosby: 28-yard FG	2.	
09/25	at Tampa Bay	Kickoff	GB 25	10	75	Q1 6:04	4	R. Doubs: 5-yard pass from A.	7	3
		Punt	GB 29	12	71	Q1 6:49	5	Rodgers	14	3
								Q2: A. Lazard: 6-yard pass from A. Rodgers		
10/02	New England	Punt	50	6	50	Q1 3:03	4	Q2: C. Watson: 15-yard run	7	3
		Kickoff	yard	10	81	Q3 5:40	4	R. Tonyan: 20-yard pass from A.	14	10
		Kickoff	line	8	59	Q3 4:47	3	Rodgers	17	17
		Kickoff	GB 19	9	75	Q4 5:00	4	M. Crosby: 38-yard FG	24	24 24
		Punt	GB 21 GB 25	12	77	OT 6:47	4	R. Doubs: 13-yard pass from A. Redgers	27	24
			GB 20 GB 10					Rodgers M. Crosby: 31-yard FG		
10/09	N.Y. Giants	Kickoff	GB 24	9	49	Q1 3:55	2	M. Crosby: 46-yard FG	3	0
		Punt	GB 40	5	60	Q1 2:15	3	A. Lazard: 4-yard pass from A.	10	0
		Kickoff	GB 25	13	75	Q1 7:44	6	Rodgers	17	3
		Kickoff	GB 25	8	45	Q2 1:15	3	Q2: M. Lewis: 2-yard pass from A.	20	10
								Rodgers		
								M. Crosby: 48-yard FG		
10/16	N.Y. Jets	Missed FG	GB 43	6	46	Q2 0:31	3	M. Crosby: 29-yard FG	3	3
		Kickoff	GB 25	6	75	Q3 3:08	4	A. Lazard: 25-yard pass from A. Rodgers	10	17
10/23	at Washington	Punt	WAS	7	42	Q1 4:22	4	A. Jones: 4-yard pass from A.	7	0
		Kickoff	42	8	75	Q4 3:14	5	Rodgers	21	23
			GB 25					A. Jones: 21-yard pass from A. Rodgers		
10/30	at Buffalo	Kickoff	GB 20	12	80	Q2 8:38	6	R. Doubs: 19-yard pass from A.	7	14
		Kickoff	GB 8	8	72	Q3 4:40	3	Rodgers	10	24
		Interception	GB 5	8	95	Q4 3:33	4	M. Crosby: 38-yard FG	17	27
								S. Toure: 37-yard pass from A.		
								Rodgers		
11/06	at Detroit	Punt	GB 46	7	54	Q3 3:22	3	A. Lazard: 20-yard pass from A.	6	8
		Kickoff	GB 25	14	68	Q4 8:15	5	Rodgers M. Crosby: 25-yard FG	9	15
11/13	Dallas	Interception	GB 33	3	67	Q2 2:03	1	C. Watson: 58-yard pass from A.	7	7
11/13	Dallas	Interception	DAL	3	24	Q2 0:38	2	Rodgers	14	7
		Kickoff	24	9	76	Q3 4:24	3	A. Jones: 12-yard run	21	28
		Punt	GB 24	10	89	Q4 6:28	5	Q4: C. Watson: 39-yard pass from A.	28	28
		Downs	GB 11	6	55	OT 3:09	2	Rodgers	31	28
			GB 35					C. Watson: 7-yard pass from A.		
								Rodgers		
	_							M. Crosby: 28-yard FG		
11/17	Tennessee	Punt	GB 22	11	78	Q1 7:01	5	C. Watson: 14-yard pass from A.	6	7
		Kickoff Kickoff	GB 28	13 7	51 69	Q3 6:35 Q3 3:13	4 3	Rodgers	9 17	14 20
		NICKUII	GB 31	1	69	usjs.15	3	M. Crosby: 39-yard FG C. Watson: 8-yard pass from A.	17	20
								Rodgers		
11/27	at Philadelphia	Kickoff	GB 41	4	59	Q1 2:22	3	A. Dillon: 20-yard run	7	13
		Downs	PHI 37		37	Q1 1:51	2	R. Cobb: 11-yard pass from A.	14	13
		Fumble	PHI 13		13	Q2 0:57	1	Rodgers	20	20
		Kickoff	GB 25	10	64	Q3 5:16	5	A. Jones: 23-yard pass from A.	23	34
		Kickoff	GB 25	4	75	Q4 2:11	2	Rodgers	30	37
		Kickoff	GB 47	7	38	Q4 1:08	2	M. Crosby: 29-yard FG C. Watson: 63-yard pass from J.	33	40
								C. watson: 63-yard pass from J. Love		
								M. Crosby: 33-yard FG		
12/04	at Chicago	Kickoff	GB 30	13	64	Q1 7:38	4	Q2: M. Crosby: 24-yard FG	3	10
	~	Kickoff	GB 25	13	75	Q2 5:52	5	C. Watson: 14-yard pass from A.	10	16
		Kickoff	GB 18	4	82	Q3 2:09	4	Rodgers	17	19
		Missed FG	GB 30	13	56	Q4 6:51	4	Q4: A. Dillon: 21-yard run	20	19
		Interception	GB 32	3	68	Q4 1:01	2	M. Crosby: 32-yard FG	28	19
								C. Watson: 46-yard run		

		Kickoff	GB 26	11	74	Q1 6:14 Q2 6:15	5	M. Crosby: 34-yard FG A. Dillon: 8-yard run	10	3
		Kickoff Punt	GB 32 LAR 35	11 6	68 35	Q3 6:56 Q3 3:02	7 3	A. Dillon: 1-yard run A. Jones: 7-yard pass from A. Rodgers	17 24	6 6
2/25	at Miami	Kickoff	MIA 9	4	-9	Q1 1:44	0	M. Crosby: 36-yard FG	3	3
		Kickoff	GB 46	10	54	Q1 4:58	4	M. Lewis: 1-yard pass from A.	10	10
		Fumble	MIA	8	21	Q2 1:53	1	Rodgers	13	20
		Kickoff	49	11	78	Q3 7:07	5	M. Crosby: 46-yard FG	20	20
		Interception	GB 22	6	4	Q4 2:14	1	A. Dillon: 1-yard run	23	20
		Interception	MIA	9	56	Q4 4:00	3	M. Crosby: 28-yard FG	26	20
			14 GB 36					M. Crosby: 26-yard FG		
01/01	Minnesota	Kickoff	0	0	0	Q1 0:13	0	K. Nixon: 105-yard run	7	3
		Missed FG	GB 36	14	56	Q1 6:49	4	Q2: M. Crosby: 26-yard FG	17	3
		Interception	GB 40	5	60	Q2 3:11	2	R. Tonyan: 21-yard pass from A.	24	3
		Missed FG	GB 40	4	23	Q2 0:36	1	Rodgers	27	3
		Fumble	GB 24	12	76	Q3 7:12	7	M. Crosby: 56-yard FG	34	3
		Interception	MIN 45	8	45	Q4 5:15	3	Q4: A. Dillon: 2-yard run A. Rodgers: 2-yard run	41	3
1/08	Detroit	Kickoff	GB 21	7	75	Q1 3:39	3	M. Crosby: 22-yard FG	3	0
		Kickoff	GB 33	8	36	Q1 5:06	2	M. Crosby: 49-yard FG	6	3
		Punt	GB 45	7	25	Q1 2:21	1	Q2: M. Crosby: 48-yard FG	9	3
		Kickoff	GB 17	9	83	Q3 4:48	4	A. Lazard: 13-yard pass from A. Rodgers	16	1;
	AVG			8.2	58.3	4:15	3.4			

	DRIVE CHARTS - OPENING DRIVES																
						202	2 RE	GULAR	SEAS	DN							
					PACK								OPPO				
				ST HAL	Î.			ND HAL				ST HALF	1		1	ND HAL	1
DATE	OPPONENT	PLAYS	YDS	TIME	RESULT	PLAYS	YDS	TIME	RESULT	PLAYS	YDS	TIME	RESULT	PLAYS	YDS	TIME	RESULT
09/11	at Minnesota	5	13	1:49	Punt	5	15	2:54	FUM	10	78	5:43	TD	4	-5	2:20	FG
09/18	Chicago	13	53	6:27	FG	6	55	3:47	FUM	7	71	3:56	TD	3	7	2:00	Punt
09/25	at Tampa Bay	10	75	6:04	TD	4	7	2:14	Punt	10	48	5:55	FG	5	29	1:28	FUM
10/02	New England	2	25	0:53	FUM	10	81	5:40	TD	10	56	5:15	FG	7	75	4:28	TD
10/09	N.Y. Giants	9	49	3:55	FG	7	46	4:42	Punt	3	6	1:37	Punt	11	56	7:03	FG
10/16	N.Y. Jets	3	1	0:57	Punt	6	11	3:34	Punt	3	9	1:35	Punt	3	1	1:05	Punt
10/23	at Washington	5	17	2:54	Punt	5	22	2:53	Punt	3	0	1:06	Punt	5	74	3:11	TD
10/30	at Buffalo	9	34	5:15	Downs	8	72	4:40	FG	3	6	0:58	Punt	8	51	4:21	FG
11/06	at Detroit	13	88	6:32	INT	6	23	3:08	Punt	9	55	4:09	Downs	3	22	1:46	INT
11/13	Dallas	10	48	4:47	Miss FG	6	23	4:21	Punt	3	1	0:45	Punt	3	7	2:10	Punt
11/17	Tennessee	3	4	1:29	Punt	13	51	6:35	FG	8	83	4:29	TD	6	91	3:08	TD
11/27	at Philadelphia	3	6	0:56	INT	3	-2	2:18	Punt	10	75	3:41	TD	11	86	5:23	TD
12/04	at Chicago	6	14	3:44	Punt	3	9	1:44	Punt	11	53	5:37	FG	3	1	2:25	Punt
12/19	L.A. Rams	12	52	6:14	FG	11	68	6:56	TD	7	20	4:21	Punt	3	0	2:31	Punt
12/25	at Miami	4	-9	1:44	FG	11	78	7:07	TD	8	52	3:50	FG	10	45	5:28	Miss FG
01/01	Minnesota	3	7	1:36	BK, Downs	5	16	2:20	Punt	3	6	1:34	Punt	9	60	5:34	FUM
01/08	Detroit	7	75	3:39	FG	8	41	3:41	Miss FG	3	4	0:54	Punt	3	8	1:47	Punt

2022 GREEN BAY PACKERS

		20	22 REGI	JLAR SE		REEN B. IROUGH		(ERS DR 18)	IVES EN	IDED BY				
DATE	TEAMS	DRIVES	3/0UT	TD	FGA	FGM	PNT	DWN	TRN	SAF	CLK	POINTS	PTS/DRV	EFF
9/11	Green Bay	11	3	1	0	0	4	2	2	0	2	7	0.64	0.091
	at Minnesota	10	2	2	3	3	5	0	0	0	0	23	2.30	0.500
9/18	Green Bay	9	1	3	2	2	2	0	1	0	1	27	3.00	0.556
	Chicago	9	6	1	1	1	4	1	1	0	1	10	1.11	0.222
9/25	Green Bay	12	7	2	0	0	7	0	2	0	1	14	1.17	0.167
	at Tampa Bay	12	5	1	2	2	6	0	2	0	1	12	1.00	0.250
10/2	Green Bay	14	5	3	2	2	5	0	2	0	2	27	1.93	0.357
	New England	11	4	2	1	1	7	0	1	0	0	17	1.55	0.273
10/9	Green Bay	9	3	2	2	2	3	1	0	1	1	20	2.22	0.444
	N.Y. Giants	8	2	3	2	2	2	0	0	0	0	27	3.38	0.750
10/16	Green Bay	13	5	1	2	1	6	3	1	0	0	10	0.77	0.154
	N.Y. Jets	12	6	2	3	2	6	0	0	0	1	20	1.67	0.333
10/23	Green Bay	10	3	2	0	0	5	1	0	0	2	14	1.40	0.200
	at Washington	11	3	2	4	3	4	0	1	0	0	23	2.09	0.455
10/30	Green Bay	9	2	2	2	1	2	2	1	0	0	17	1.89	0.333
	at Buffalo	10	2	3	2	2	2	0	2	0	1	27	2.70	0.500
11/6	Green Bay	9	2	1	1	1	1	2	3	0	1	9	1.00	0.222
	at Detroit	9	3	2	0	0	3	2	1	0	1	15	1.67	0.222
11/13	Green Bay	12	3	4	2	1	4	0	1	0	0	31	2.58	0.417
	Dallas	13	5	4	0	0	5	1	2	0	1	28	2.15	0.308
11/17	Green Bay	10	5	2	1	1	4	2	0	0	1	17	1.70	0.300
	Tennessee	10	3	4	0	0	3	1	1	0	1	27	2.70	0.400
11/27	Green Bay	11	3	4	2	2	2	0	2	0	1	33	3.00	0.545
	at Philadelphia	11	2	5	2	2	1	1	1	0	1	40	3.64	0.636
12/4	Green Bay	10	3	3	2	2	3	1	0	0	1	28	2.80	0.500
	at Chicago	10	2	2	3	2	1	0	3	0	1	19	1.90	0.400
12/19	Green Bay	9	1	3	1	1	1	0	2	0	2	24	2.67	0.444
	L.A. Rams	8	3	1	2	2	4	0	1	0	0	12	1.50	0.375
12/25	Green Bay	11	3	2	4	4	1	2	1	0	1	26	2.36	0.545
	at Miami	11	3	2	3	2	1	0	4	0	0	20	1.82	0.364
1/1	Green Bay	11	2	3	2	2	3	1	0	0	1	27	2.45	0.545
	Minnesota	11	4	2	3	1	2	0	4	0	0	17	1.55	0.273
1/8	Green Bay	9	1	1	4	3	1	1	2	0	0	16	1.78	0.444
	Detroit	10	4	2	3	2	4	0	0	0	1	20	2.00	0.400
TOTALS	PACKERS	179	52	39	29	25	54	18	20	1	17	347	1.94	0.363
	OPPONENTS	176	59	40	34	27	60	6	24	0	10	357	2.03	0.386

DRIVE EFFICIENCY - GAME-BY-GAME

YARDS GAINED BY DOWN

	FAGRENS 2022 NEUDLAN SEASON								TANU	0 U/	INCL	1101	0000	N											
	PACKERS 1ST DOWN 2ND DOWN 3RD DOWN 4TH DO													0	PPON	IENT									
		18	ST DO\	ΝN	2N	D DO	WN	3R	D D(OWN	41	TH D	OWN	15	ST DO	WN	2N	D DO	WN	3R	D DO	WN	4T	H D	OWN
Date	Opponent	Att	Yds	Avg	Att	Yds	Avg	Att	Yds	Avg	Att	Yds	Avg	Att	Yds	Avg	Att	Yds	Avg	Att	Yds	Avg	Att	Yds	: Avg
09/11	at Minnesota	30	146	4.9	20	173	8.7	9	19	2.1	2	0	0.0	27	232	8.6	20	100	5.0	13	58	4.5	1	5	5.0
09/18	Chicago	32	163	5.1	25	212	8.5	9	39	4.3	0	0	0.0	19	97	5.1	14	98	7.0	7	61	8.7	1	0	0.0
09/25	at Tampa Bay	26	132	5.1	20	122	6.1	15	64	4.3	0	0	0.0	28	161	5.8	19	106	5.6	11	14	1.3	1	4	4.0
10/02	New England	34	201	5.9	22	136	6.2	14	89	6.4	1	17	17.0	26	116	4.5	21	131	6.2	11	24	2.2	0	0	0.0
10/09	N.Y. Giants	29	141	4.9	21	102	4.9	10	58	5.8	1	0	0.0	27	110	4.1	20	173	8.7	11	58	5.3	0	0	0.0
10/16	N.Y. Jets	27	151	5.6	22	86	3.9	16	56	3.5	4	3	0.8	24	178	7.4	18	86	4.8	11	14	1.3	0	0	0.0
10/23	at Washington	24	145	6.0	16	71	4.4	6	16	2.7	1	0	0.0	30	145	4.8	26	137	5.3	16	82	5.1	0	0	0.0
10/30	at Buffalo	27	149	5.5	22	171	7.8	12	79	6.6	2	-1	-0.5	25	150	6.0	22	185	8.4	7	34	4.9	0	0	0.0
11/06	at Detroit	27	87	3.2	23	111	4.8	15	159	10.6	4	32	8.0	25	130	5.2	19	64	3.4	11	61	5.5	2	0	0.0
11/13	Dallas	26	90	3.5	21	189	9.0	13	97	7.5	1	39	39.0	33	163	4.9	28	210	7.5	15	61	4.1	3	2	0.7
11/17	Tennessee	23	72	3.1	20	106	5.3	14	93	6.6	2	0	0.0	27	162	6.0	22	147	6.7	13	100	7.7	2	-1	-0.5
11/27	at Philadelphia	26	185	7.1	15	149	9.9	7	-3	-0.4	1	21	21.0	33	155	4.7	28	170	6.1	15	169	11.3	3	6	2.0
12/04	at Chicago	26	139	5.3	22	147	6.7	13	57	4.4	2	14	7.0	23	179	7.8	16	139	8.7	11	91	8.3	0	0	0.0
12/19	L.A. Rams	33	154	4.7	24	157	6.5	9	27	3.0	2	7	3.5	18	64	3.6	14	42	3.0	11	50	4.5	0	0	0.0
12/25	at Miami	26	162	6.2	20	73	3.7	14	53	3.8	4	13	3.3	23	270	11.7	14	63	4.5	7	34	4.9	1	9	9.0
01/01	Minnesota	27	137	5.1	21	120	5.7	12	74	6.2	1	-16	-16.0	26	193	7.4	17	37	2.2	12	79	6.6	2	37	18.5
01/08	Detroit	23	146	6.3	20	123	6.2	12	21	1.8	2	1	0.5	28	171	6.1	19	93	4.9	12	47	3.9	2	12	6.0
	TOTALS	466	2,400	5.2	354	2,248	6.4	200	998	5.0	30	130	4.3	442	2,676	6.1	337	1,981	5.9	194	1,037	5.3	18	74	4.1

	THIRD-DOWN EFFICIENCY											
			PACKE	RS 2022 R	EGULAR S	EASON THI	RD-DOWN	EFFICIEN	CY			
					P	ACKERS						
Date	Opponent	3rd & 1	3rd & 2	3rd & 3	3rd & 4	3rd & 5	3rd & 6	3rd & 7	3rd & 8	3rd & 9	3rd & 10+	Total
09/11	at Minnesota	1/2	0 / 0	0 / 0	1/1	1/1	0/0	0/4	0/1	0/0	0/0	3/9
09/18	Chicago	0 / 0	1/1	0 / 0	1/1	0/0	0/0	1/1	1/1	0/0	1/5	5/9
09/25	at Tampa Bay	1/1	0/2	1/2	1/2	0/3	1/1	1/2	1/1	0/0	0/1	6 / 15
10/02	New England	1/1	1/2	2/3	0/1	0/0	1/1	0/1	0/2	0/2	1/1	6 / 14
10/09	N.Y. Giants	0/1	1/1	0 / 0	2/2	0/1	0/0	0/0	1/2	0/0	0/3	4 / 10
10/16	N.Y. Jets	1/3	1/2	0 / 1	1/2	0/1	0 / 0	1/1	0 / 2	0/2	0 / 2	4 / 16
10/23	at Washington	0 / 0	0/1	0 / 0	0/1	0 / 0	0 / 0	0/0	0 / 0	0/0	0/4	0/6
10/30	at Buffalo	2/2	2/2	0 / 0	1/1	1/1	0 / 0	0/2	0 / 0	0/0	0/4	6 / 12
11/06	at Detroit	2/3	0 / 0	0/1	1/1	1/2	0/0	1/1	0/1	0/0	3/6	8 / 15
11/13	Dallas	2/3	3 / 4	1/2	0 / 2	0/1	0 / 0	0/1	0 / 0	0 / 0	0/0	6 / 13
11/17	Tennessee	2/2	1/1	1/2	0 / 0	0 / 0	0 / 2	0/1	0 / 0	1/1	2/5	7 / 14
11/27	at Philadelphia	0 / 0	0 / 0	0 / 0	0/3	1/2	0 / 0	0/1	0/1	0/0	0/0	1/7
12/04	at Chicago	2/3	0 / 0	1/2	1/1	0 / 2	0/0	1/2	1/1	0/0	0/2	6 / 13
12/19	L.A. Rams	1/1	1/2	1/2	0 / 0	1/2	0 / 0	0 / 0	0 / 0	0/1	0 / 1	4/9
12/25	at Miami	0/1	0/1	0/1	0 / 0	0 / 2	0/0	0/0	1/2	1/1	0/6	2/14
01/01	Minnesota	2/3	1/1	0 / 2	0 / 1	1/1	1/1	0 / 0	0 / 0	0/1	2/2	7 / 12
01/08	Detroit	1/2	1/1	1/1	1/2	0/2	0/1	0/1	0/0	0/0	0/2	4 / 12
	TOTALS	18 / 28	13 / 21	8 / 19	10 / 21	6 / 21	3 / 6	5 / 18	5 / 14	2 / 8	9 / 44	79 / 200
		64.3%	61.9%	42.1%	47.6%	28.6%	50.0%	27.8%	35.7%	25.0%	20.5%	39.5%
		3RD & 1	-3: 39 / 68	= 57.4%	3RD & 4	-6: 19 / 48	= 39.6%	3RD	& 7-10+:	21 / 84 = 2	5.0%	

OPPONENT 2022 REGULAR SEASON THIRD-DOWN EFFICIENCY												
					OP	PONENT						
Date	Opponent	3rd & 1	3rd & 2	3rd & 3	3rd & 4	3rd & 5	3rd & 6	3rd & 7	3rd & 8	3rd & 9	3rd & 10+	Total
09/11	at Minnesota	2/2	0/2	0 / 0	0/0	1/1	0/1	1/2	0/1	0/1	0/3	4 / 13
09/18	Chicago	0 / 0	0/1	0 / 0	0/0	1/1	0/1	0 / 0	0 / 0	0 / 0	0/4	1/7
09/25	at Tampa Bay	2/3	0 / 0	0 / 0	0 / 0	0/1	0 / 0	0/1	0 / 0	0/1	0/5	2/11
10/02	New England	1/1	0 / 0	2/3	0 / 0	0/1	0 / 0	0 / 0	0 / 2	0 / 0	0/4	3/11
10/09	N.Y. Giants	0 / 0	0 / 0	2/2	2/3	0 / 0	0 / 0	0/1	0/1	1/1	1/3	6/11
10/16	N.Y. Jets	1/3	0/1	0 / 0	0 / 0	0 / 0	0/3	0 / 0	0 / 0	0 / 1	0/3	1/11
10/23	at Washington	2/2	1/2	0/3	0 / 0	0 / 2	0/1	0 / 2	2/2	1/1	1/1	7 / 16
10/30	at Buffalo	1/1	0 / 0	0/1	0/1	0 / 0	0 / 0	0/1	0 / 0	0/1	1/2	2/7
11/06	at Detroit	2/3	0 / 0	1/2	1/1	0 / 0	1/1	0 / 0	0/1	1/1	0/2	6/11
11/13	Dallas	3/3	0 / 0	0/1	0/1	0 / 0	1/4	0/1	0 / 0	1/3	0/2	5 / 15
11/17	Tennessee	2/3	1/1	1/1	0 / 0	0/1	0 / 0	2/3	0 / 0	1/1	0/3	7 / 13
11/27	at Philadelphia	0/1	1/1	1/1	2/2	0 / 0	2/2	0 / 2	0 / 2	0/1	2/3	8 / 15
12/04	at Chicago	2/3	0 / 0	0 / 0	0 / 0	2/4	0 / 0	1/1	0 / 0	0/1	1/2	6/11
12/19	L.A. Rams	0 / 0	0 / 0	0 / 0	1/1	0 / 0	0 / 0	0/1	1/1	0 / 1	2/7	4 / 11
12/25	at Miami	0 / 0	0 / 0	0/1	0/0	0 / 0	0 / 0	1/1	0 / 2	0 / 0	1/3	2/7
01/01	Minnesota	0/1	0 / 0	1/2	1/3	1/1	0 / 0	1/1	0 / 0	0 / 0	1/4	5 / 12
01/08	Detroit	1/1	0 / 0	0 / 2	0/1	1/2	1/2	0 / 0	0/1	0/1	1/2	4 / 12
	TOTALS	19 / 27	3 / 8	8 / 19	7 / 13	6 / 14	5 / 15	6 / 17	3 / 13	5 / 15	11 / 53	73 / 194
		70.4%	37.5%	42.1%	53.8%	42.9%	33.3%	35.3%	23.1%	33.3%	20.8%	37.6%
		3RD & 1	-3: 30 / 54	= 55.6%	3RD & 4	-6: 18 / 42	= 42.9%	3RD	& 7-10+:	25 / 98 = 2	5.5%	

	FOORTH-DOWN EFFICIENCY												
				2022 REG	ULAR SEA	ASON FOU	RTH-DOW	N EFFICIE	NCY				
				PACI	KERS					OPPO	NENT		
Date	Opponent	4th & 1	4th & 2	4th & 3	4th & 4	4th & 5+	Total	4th & 1	4th & 2	4th & 3	4th & 4	4th & 5+	Total
09/11	at Minnesota	0/2	0/0	0 / 0	0/0	0/0	0/2	1/1	0 / 0	0 / 0	0/0	0 / 0	1/1
09/18	Chicago	0/0	0 / 0	0 / 0	0 / 0	0 / 0	0/0	0/1	0 / 0	0 / 0	0/0	0 / 0	0/1
09/25	at Tampa Bay	0/0	0 / 0	0 / 0	0/0	0/0	0/0	1/1	0 / 0	0 / 0	0/0	0 / 0	1/1
10/02	New England	1/1	0 / 0	0 / 0	0 / 0	0 / 0	1/1	0/0	0 / 0	0 / 0	0/0	0 / 0	0/0
10/09	N.Y. Giants	0/1	0/0	0/0	0/0	0/0	0/1	0/0	0 / 0	0 / 0	0/0	0/1	0/1
10/16	N.Y. Jets	1/1	0/1	0/1	0 / 0	0/1	1/4	0/0	0 / 0	0 / 0	0 / 0	0 / 0	0/0
10/23	at Washington	0/1	0 / 0	0 / 0	0/0	0/0	0/1	0/0	0 / 0	0 / 0	0/0	0 / 0	0/0
10/30	at Buffalo	0/1	0 / 0	0/1	0 / 0	0 / 0	0/2	0/0	0 / 0	0 / 0	0/0	0 / 0	0/0
11/06	at Detroit	0/1	1/1	0/1	0/0	0/1	1/4	0/1	0 / 0	0/1	0/0	0 / 0	0/2
11/13	Dallas	0/0	0/0	0 / 0	0/0	1/1	1/1	2/2	0 / 0	0/1	0/0	0 / 0	2/3
11/17	Tennessee	0/1	0 / 0	0/1	0/0	0/0	0/2	1/2	0 / 0	0 / 0	0/0	0 / 0	1/2
11/27	at Philadelphia	0 / 0	0 / 0	0 / 0	0 / 0	1/1	1/1	1/2	1/1	0 / 0	0/0	0 / 0	2/3
12/04	at Chicago	0 / 0	0 / 0	0 / 0	1/1	0/1	1/2	0/0	0 / 0	0 / 0	0/0	0 / 0	0/0
12/19	L.A. Rams	0/0	1/1	1/1	0/0	0 / 0	2/2	0/0	0 / 0	0 / 0	0/0	0 / 0	0/0
12/25	at Miami	3/4	0/1	0 / 0	0 / 0	0/0	3 / 5	1/1	0 / 0	0 / 0	0/0	0 / 0	1/1
01/01	Minnesota	0/1	0 / 0	0 / 0	0 / 0	0 / 0	0/1	0/0	0 / 1	1/1	0 / 0	0 / 0	1/2
01/08	Detroit	1/2	0 / 0	0 / 0	0/0	0 / 0	1/2	1/1	1/1	0 / 0	0/0	0 / 0	2/2
	TOTALS	6 / 16	2 / 4	1/5	1/1	2 / 5	12 / 31	8 / 12	2/3	1/3	0 / 0	0 / 1	11 / 19
		37.5%	50.0%	20.0%	100.0%	40.0%	38.7%	66.7%	66.7%	33.3%	0.0%	0.0%	57.9%

FOURTH-DOWN FEFICIENCY

		INSIDE THE 20)
DATE	OPPONENT	OFFENSE	DEFENSE
09/11	at Minnesota	Downs TD - Run	TD - Pass FG - 28 yards
09/18	Chicago	Downs FG - 40 yards TD - Run TD - Pass TD - Pass FG - 28 yards	FG - 29 ýards TD - Run Downs
09/25	at Tampa Bay	TD - Pass TD - Pass Fumble	TD - Pass
10/02	New England	TD - Run TD - Pass TD - Pass FG - 31 yards	FG - 37 yards TD - Run
10/09	N.Y. Giants	TD - Pass TD - Pass Downs	TD - Run FG - 37 yards TD - Run TD - Run
10/16	N.Y. Jets	FG - 29 yards	FG - 32 yards FG - 23 yards
10/23	at Washington	TD - Pass	FG - 22 yards TD - Pass FG - 31 yards FG - 19 yards
10/30	at Buffalo	TD - Pass FG - 38 yards	TD - Pass TD - Run FG - 38 yards Interception
11/06	at Detroit	Interception Interception FG - 25 yards Downs	Downs TD - Pass TD - Pass
11/13	Dallas	TD - Run TD - Pass FG - 28 yards	TD - Pass Interception TD - Pass TD - Run
11/17	Tennessee	TD - Pass FG - 39 yards TD - Pass	TD - Pass Downs TD - Run TD - Pass TD - Pass End of Game
11/27	at Philadelphia	TD - Pass TD - Pass FG - 29 yards FG - 33 yards	TD - Run TD - Run TD - Run TD - Pass FG - 31 yards
12/04	at Chicago	FG - 24 yards TD - Pass FG - 32 yards	TD - Run FG - 28 yards
12/19	L.A. Rams	FG - 34 yards TD - Run TD - Run TD - Pass End of Game	FG - 33 yards TD - Pass
12/25	at Miami	FG - 36 yards TD - Pass TD - Run FG - 28 yards FG - 26 yards	TD - Run FG - 34 yards
01/01	Minnesota	FG - 26 yards TD - Run TD - Run	FG - 21 yards Fumble TD - Pass
01/08	Detroit	FG - 22 yards TD - Pass	FG - 37 yards FG - 33 yards TD - Run TD - Run End of Game

	OFFENSE	DEFENSE
Inside the 20	54	54
Scores	46	46
Touchdowns	28	29
Field Goals	18	17
Total Points in 20	249	250
Fumbles	1	1
Interceptions	2	2
Missed Field Goals	0	0
Lost on Downs	4	3
End of Half/Game	1	2
TDs Outside	12	11
Red-Zone Percentage	51.9	53.7

		GOAL-TO-GO SITUA	TIONS
DATE	OPPONENT	OFFENSE	DEFENSE
09/11	at Minnesota	Lost on Downs	Field Goal - 29 yards
09/18	Chicago	NONE	Lost on Downs
09/25	at Tampa Bay	TD - Pass Fumble	TD - Pass
10/02	New England	NONE	TD - Run
10/09	N.Y. Giants	TD - Pass	TD - Run TD - Run TD - Run
10/16	N.Y. Jets	NONE	Field Goal - 23 yards
10/23	at Washington	TD - Pass	Field Goal - 22 yards Field Goal - 19 yards
10/30	at Buffalo	NONE	TD - Pass Interception
11/06	at Detroit	Interception Interception	TD - Pass TD - Pass
11/13	Dallas	TD - Pass Field Goal - 28 yards	TD - Pass Interception TD - Pass
11/17	Tennessee	TD - Pass	TD - Run TD - Pass End of Game
11/27	at Philadelphia	NONE	TD - Run TD - Run TD - Pass
12/04	at Chicago	NONE	TD - Run Field Goal - 28 yards
12/19	L.A. Rams	Field Goal - 34 yards TD - Run TD - Pass End of Game	TD - Pass
12/25	at Miami	Field Goal - 36 yards TD - Pass TD - Run Field Goal - 28 yards	TD - Run Field Goal - 34 yards
01/01	Minnesota	Field Goal - 26 yards TD - Run TD - Run	Field Goal - 21 yards TD - Pass

TD - Run TD - Run End of Game

	OFFENSE	DEFENSE
Goal-To-Go Situations	22	33
Scores	17	28
Touchdowns	11	21
Field Goals	6	7
Total Points	96	165
Fumbles	1	0
Interceptions	2	2
Missed Field Goals	0	0
Missed Field Goals (G2G)	0	0
Lost on Downs	1	1
End of Half/Game	1	2
Goal-to-Go Percentage	50.0	63.6

01/08

Detroit

Field Goal - 22 yards

BIG PLAYS OF 20+ YARDS

DATE	OPPONENT	QTR	PACKERS PLAYER	RUN	I PASS	DOWN	RESULT	QTR	OPP. PLAYER	RUN	PASS	DOWN	RESU
19/11	at MIN	2	Aaron Rodgers -> Robert Tonyan		23	1-10-GB 20	Downs	1	Kirk Cousins -> Justin Jefferson		20	3-5-MIN 39	TD
		2	Aaron Rodgers -> Aaron Jones		22	2-7-GB 46	Downs	1	Kirk Cousins -> Justin Jefferson		22	2-5-GB 36	TE
		3	Aaron Jones run	29		2-6-GB 29	TD	2	Kirk Cousins -> Justin Jefferson		64	1-10-MIN 23	FC
		4	Aaron Rodgers -> Romeo Doubs	20	23	2-19-GB 22	Punt	2	Kirk Cousins -> Justin Jefferson		36t	1-10-GB 36	т
		4	Jordan Love -> Christian Watson		25	2-10-GB 48	Game	4	Kirk Cousins -> Adam Thielen		22	1-10-MIN 16	
		4	Jordan Love -> Ginistian watson		20	2-10-00 40	Game	4	Kirk Cousins -> Justin Jefferson		21	3-7-MIN 41	FC
9/18	CHI	1	Aaron Rodgers -> Sammy Watkins		24	1-10-CHI 38	TD	1	Justin Fields -> Equanimeous St. Brown		30	2-10-CHI 45	TI
		2	Aaron Rodgers -> Romeo Doubs		20	2-28-CHI 42	TD	4	David Montgomery run	28		2-20-CHI 25	Dov
		2	Aaron Rodgers -> Randall Cobb		20	2-7-CHI 34	TD	4	Khalil Herbert run	27		1-10-GB 47	Dov
		3	Aaron Jones run	36		1-10-GB 26	FUM						
		4	Aaron Rodgers -> Sammy Watkins		55	2-11-GB 12	FG						
9/25	at TB	1	Aaron Rodgers -> Romeo Doubs		21	2-2-GB 46	TD	1	Tom Brady -> Breshad Perriman		24	1-10-TB 25	Ð
		2	Aaron Rodgers -> Tyler Davis		23	3-1-TB 29	TD	4	Tom Brady -> Jaelon Darden		25	1-10-TB 25	Pu
		2	Aaron Rodgers -> Randall Cobb		40	1-10-GB 38	FUM	<u>۱</u> .	rom brady y basion bardon		20	1 10 10 20	
		4	Aaron Rodgers -> Allen Lazard		26	2-4-GB 32	Punt						
0/02	NE	1	Aaron Rodgers -> Allen Lazard		24	1-10-GB 25	FUM	1	Brian Hoyer -> Nelson Agholor		27	2-4-GB 46	F
		1	Aaron Jones run	20		2-5-GB 25	Punt	3	Bailey Zappe -> DeVante Parker		25t	1-15-GB 25	Т
		3	Aaron Rodgers -> Allen Lazard		32	3-10-GB 19	TD	4	Bailey Zappe -> Nelson Agholor		21	2-8-GB 30	Т
		3	Aaron Rodgers -> Robert Tonyan		20t	2-19-NE 20	TD						
		4	Aaron Rodgers -> Randall Cobb		24	3-6-GB 29	TD						
		5	Aaron Rodgers -> Allen Lazard		22	2-7-GB 13	FG						
0/09	NYG	1	Aaron Rodgers -> Randall Cobb		35	3-8-GB 26	FG	1	Daniel Jones -> Darius Slayton		26	1-10-NYG 24	FI
		1	Aaron Rodgers -> Romeo Doubs		22	2-6-GB 44	TD	2	Saquon Barkley run	40	-	2-7-NYG 22	т
		2	Aaron Rodgers -> Randall Cobb		20	1-10-NYG 49	FG	4	Daniel Jones -> Saquon Barkley		41	2-10-NYG 40	
0/10	MIV I	-								_			
0/16	NYJ	1	Aaron Rodgers -> Allen Lazard		35	3-7-GB 30	Miss FG		Zach Wilson -> Corey Davis		41	1-10-NYJ 39	T
		3	Aaron Rodgers -> Allen Lazard		25t	1-10-NYJ 25	TD	3	Braxton Berrios run	20t		1-10-GB 20	Т
								4	Breece Hall run	34t		1-10-GB 34	Т
								4	Michael Carter run	25		1-10-GB 38	F
)/23	at WAS	4	Aaron Rodgers -> Aaron Jones		21t	1-10-WAS 21	TD	2	Antonio Gibson run	20		2-10-WAS 30	T
		4	Aaron Rodgers -> Sammy Watkins		28	1-10-GB 18	Game	2	Brian Robinson Jr. run	24		1-10-GB 35	T
			naton nougoto y cunnity fratano		20	1 10 05 10	damo	3	Taylor Heinicke -> Terry McLaurin		37t	1-10-GB 37	T
								4	Taylor Heinicke -> Curtis Samuel		26	3-8-WAS 39	Ð
								-			20		
0/30	at BUF	3	Aaron Jones run	32		1-5-GB 13	FG	1	Devin Singletary run	30		1-10-GB 47	TI
		3	AJ Dillon run	27		2-10-BUF 44	FG	1	Josh Allen run	20		3-14-GB 21	TI
		4	Aaron Rodgers -> Romeo Doubs		26	1-10-GB 26	TD	2	Josh Allen -> Stefon Diggs		26t	2-1-GB 26	Т
		4	Aaron Rodgers -> Samori Toure		37t	2-10-BUF 37	TD	2	Josh Allen -> Stefon Diggs		53	1-10-BUF 20	F
		4	Aaron Rodgers -> Amari Rodgers		22	3-5-GB 41	Miss FG	3	Josh Allen -> Gabe Davis		29	2-10-BUF 35	FI
								4	Josh Allen -> James Cook		41	2-14-GB 48	IN
1/06	at DET	1	Aaron Rodgers -> Allen Lazard		47	3-10-DET 48	INT	1	Jared Goff -> D'Andre Swift		20	1-10-GB 36	Dov
,,,,,,,,,,,,,,,,,,,,,,,,,,,,,,,,,,,,,,,	at DE1	2	Aaron Bodgers -> Josiah Deguara		25	2-3-GB 19	Downs	3	Jared Goff -> Amon-Ba St. Brown		25	3-6-GB 41	TI
		3	Aaron Rodgers -> Allen Lazard		20t	2-3-DET 20	TD	1	Sarea don -> Amon ha oc brown		23	5 0 00 41	
		4	Aaron Rodgers -> Samori Toure		32	4-2-DFT 49	Downs						
1/13	DAL	2			52 58t	3-1-GB 42	TD	1	Dak Prescott -> CeeDee Lamb		21	1-10-DAL 39	T
1/13	DAL		Aaron Rodgers -> Christian Watson					L * .					
		3	Aaron Rodgers -> Sammy Watkins		23	2-22-GB 29	Punt	2	Dak Prescott -> Michael Gallup		23	3-1-GB 28	TI
		4	Aaron Rodgers -> Christian Watson		39t	4-7-DAL 39	TD	3	Dak Prescott -> CeeDee Lamb		30	2-8-GB 43	TI
		4	Aaron Jones run	30		2-6-DAL 48	TD	3	Dak Prescott -> CeeDee Lamb		35t	1-10-GB 35	TI
		5	Aaron Rodgers -> Allen Lazard		36	3-1-GB 44	FG						
1/17	TEN	1	Aaron Rodgers -> Randall Cobb		24	2-9-GB 36	TD	1	Ryan Tannehill -> Treylon Burks		43	3-7-TEN 20	T
		3	Aaron Rodgers -> Randall Cobb		28	2-7-GB 34	TD	3	Ryan Tannehill -> Chig Okonkwo		31	2-7-TEN 12	Т
		3	Aaron Rodgers -> Allen Lazard		23	3-3-TEN 31	TD	3	Ryan Tannehill -> Derrick Henry		42	2-4-TEN 49	T
		Ŭ	naton nougoro y niton cataro		20	0012001		3	Ryan Tannehill -> Robert Woods		32	2-7-TEN 40	Ť
									Ryan Tannehill -> Treylon Burks		32 51	2-7-TEN 40 1-10-TEN 44	Ga
		_						4			31		
1/27	at PHI	1	Aaron Rodgers -> Aaron Jones		30	2-11-50	TD	1	Jalen Hurts run	24		3-10-PHI 25	TI
		1	AJ Dillon run	20t		1-10-PHI 20	TD	1	Jalen Hurts run	28		3-6-GB 34	Т
		1	Aaron Rodgers -> Christian Watson		21	4-5-PHI 32	TD	1	Jalen Hurts -> A.J. Brown		23	2-11-PHI 24	Т
		2	Aaron Rodgers -> Aaron Jones		23t	2-20-PHI 23	TD	1	Jalen Hurts run	42		3-2-GB 45	TI
		4	Jordan Love -> Christian Watson		63t	1-10-GB 37	TD	2	Jalen Hurts -> Quez Watkins		30t	2-10-GB 30	TI
								3	Miles Sanders run	21		2-10-PHI 14	TI
								3	Miles Sanders run	28		2-2-PHI 43	TI
2/04	at CHI	1	Aaron Rodgers -> Allen Lazard		20	2-10-GB 30	FG	1	Justin Fields -> Equanimeous St. Brown		24	1-10-CHI 37	FI
		2	Aaron Rodgers -> Allen Lazard		20	1-10-GB 40	Downs		Justin Fields run	55t	-7	2-10-CHI 45	T
		4	Aaron Rougers -> Allen Lazaru AJ Dillon run	21t	21	1-10-GB 40 1-10-CHI 21	TD	2	Justin Fields -> Equanimeous St. Brown	001	56	2-10-CHI 45 1-10-CHI 37	T
		4	AJ Dillon run Christian Watson run	21t 46t		2-7-CHI 46	TD	2	Justin Fields -> Equanimeous St. Brown Justin Fields -> Cole Kmet		56 24	3-10-CHI 37	F
		4	Ginistian Walson run	401		2-7-0HI 40	IU				24		
								3	Darrynton Evans run	21		3-7-GB 30	F
								4	Justin Fields -> N'Keal Harry		49	1-10-CHI 23	MIS
2/19	LAR		Aaron Rodgers -> Aaron Jones		25	2-4-GB 19	Half		NONE				
		4	Aaron Rodgers -> Romeo Doubs		23	1-10-GB 28	Game						
2/25	at MIA	1	Aaron Rodgers -> Christian Watson		20	2-4-MIA 37	TD	1	Tua Tagovailoa -> Jaylen Waddle		84t	1-10-MIA 16	Т
		1	Aaron Rodgers -> Allen Lazard		42	1-10-GB 12	Downs	2	Tua Tagovailoa -> Mike Gesicki		24	1-20-MIA 28	Т
		3	Aaron Rodgers -> Marcedes Lewis		31	1-10-MIA 38	TD	2	Tua Tagovailoa -> Tyreek Hill		52	1-15-MIA 47	т
		4	Aaron Rodgers -> Romeo Doubs		22	2-9-GB 37	FG	3	Tua Tagovailoa -> Jaylen Waddle		24	2-9-MIA 44	Mis
101					22								
1/01	MIN	2	Aaron Jones run	31		3-1-GB 49	TD	4	Kirk Cousins -> Jalen Nailor		47t	1-10-GB 47	T
		2	Aaron Rodgers -> Robert Tonyan		21t	2-11-MIN 21	TD	4	Nick Mullens -> Jalen Nailor		37	4-3-MIN 28	Т
		4	Aaron Rodgers -> Robert Tonyan		24	2-9-MIN 33	TD						
	DET	1	Aaron Rodgers -> Christian Watson		27	2-5-GB 48	FG	3	Jared Goff -> Kalif Raymond		43	1-10-GB 44	Т
/08					20	3-4-DET 49	FG	1					
/08		2	Aaron Rodgers -> Robert Tonyan										

BIG PLAYS: RUSH 10+, RECEPTIONS 20+, RETURNS 30+

DATE	OPPONENT	GAIN	RUSHE PLAYER	S OTP	RESULT	GAIM	RECEPTION	S QTR	RESULT	GAIN	RETURNS PLAYER	0TB	RESULT
09/11	at Minnesota	10	Aaron Jones	1	Punt	23	Robert Tonyan	2'	Downs	UAIN	rtaith	um	HLOULT
5/11	at mininesota	14	AJ Dillon	3	Fumble	22	Aaron Jones	2	Downs				
		29	Aaron Jones	3'	TD	23	Romeo Doubs	4	Punt				
		11		3'	тр	25		4	Game				
			AJ Dillon			25	Christian Watson	4	Game				
		11	Romeo Doubs	3	TD							_	
09/18	Chicago	15t	Aaron Jones	2	TD	24	Sammy Watkins	1	TD				
		14	Aaron Jones	2	TD	20	Romeo Doubs	2	TD				
		36	Aaron Jones	3'	Fumble	20	Randall Cobb	2	TD				
		11	AJ Dillon	3'	Fumble	55	Sammy Watkins	4	FG				
		18	Aaron Jones	4	FG								
09/25	at Tampa Bay	10	Aaron Jones	1	TD	21	Romeo Doubs	1	TD				
						23	Tyler Davis	2	TD				
						40	Randall Cobb	2	Fumble				
						26	Allen Lazard	4	Punt				
10/02	New England	20	Aaron Jones	1	Punt	24	Allen Lazard	1	Fumble	34	Amari Rodgers (KR)	2	Half
10/02	non England	10	Aaron Jones	1	TD	32	Allen Lazard	3'	TD		randar riodgoro (ran)	1	
		10	Aaron Jones	2	TD	20t	Robert Tonyan	3'	TD				
		15t	Christian Watson	2'	TD	24	Randall Cobb	4	TD				
		12	Aaron Jones	3'	TD	22	Allen Lazard	5	FG				
		17	Aaron Jones	3'	TD								
		13	AJ Dillon	4	TD								
10/09	N.Y. Giants	11	Aaron Jones	2	FG	35	Randall Cobb	1	FG				
		11	AJ Dillon	3	Punt	22	Romeo Doubs	1	TD				
						20	Randall Cobb	2	FG				
10/16	N.Y. Jets	19	AJ Dillon	3	Blocked Punt	35	Allen Lazard	1	Miss FG	32	Keisean Nixon (KR)	3	Blocked Pu
													t
						25t	Allen Lazard	3	TD				
10/23	at Washington					21t	Aaron Jones	4	TD	63t	De'Vondre Campbell (INT)	2	INT
						28	Sammy Watkins	4	Game				
10/30	at Buffalo	13	Aaron Jones	2	TD	26	Romeo Doubs	4'	TD				
		11	Aaron Jones	2	Punt	37t	Samori Toure	4'	TD				
		32	Aaron Jones	3'	FG	22	Amari Rodgers	4	Miss FG				
		11	Aaron Jones	3'	FG		Anan nougers	1.	initio i d				
		27	AJ Dillon	3'	FG								
		11	Aaron Rodgers	4	TD							_	
11/06	at Detroit	16	Aaron Rodgers	1	INT	47	Allen Lazard	1	INT	33	Keisean Nixon (KR)	3	Punt
		18	Aaron Rodgers	4	FG	25	Josiah Deguara	2	Downs				
						20t	Allen Lazard	3	TD				
						32	Samori Toure	4	Downs				
11/13	Dallas	17	Aaron Jones	1	Punt	58t	Christian Watson	2	TD	34	Rudy Ford (INT)	2	INT
		12t	Aaron Jones	2	TD	23	Sammy Watkins	3	Punt	34	Rudy Ford (INT)	2	INT
		17	AJ Dillon	4'	TD	39t	Christian Watson	4	TD				
		30	Aaron Jones	4	TD	36	Allen Lazard	5	FG				
11/17	Tennessee	14	Aaron Jones	3	FG	24	Randall Cobb	1	TD	32	Keisean Nixon (KR)	3	TD
, 11				ľ		28	Randall Cobb	3'	TD			Ĭ	
						23	Allen Lazard	3	TD				
11/07	at Dhile data t	10	Aaron Jan	1'	TD				TD	20	Kaiaaan Niyan (KD)	4	TD
11/27	at Philadelphia	10	Aaron Jones			30	Aaron Jones	1		38	Keisean Nixon (KR)	1	
		20t	AJ Dillon	1'	TD	21	Christian Watson	1	TD	63	Quay Walker (FR)	2	Fumble
		12	AJ Dillon	2	INT	23t	Aaron Jones	2	TD	52	Keisean Nixon (KR)	3	Punt
		10	AJ Dillon	3	FG	63t	Christian Watson	4	TD	53	Keisean Nixon (KR)	4	FG
12/04	at Chicago	16	AJ Dillon	2'	TD	20	Allen Lazard	1	FG	35	Keisean Nixon (KR)	1	FG
		11	Aaron Jones	2'	TD	21	Allen Lazard	2	Downs				
		21t	AJ Dillon	4	TD								
		46t	Christian Watson	4	TD								
12/19	L.A. Rams	10	Aaron Jones	1	FG	25	Aaron Jones	2	Half	52	Keisean Nixon (KR)	3	Punt
		13	Aaron Jones	4	Fumble	23	Romeo Doubs	4	Game				
		14	Aaron Jones	4	Game	1		·					
12/25	at Miami	12	Aaron Rodgers	1	TD	20	Christian Watson	1	TD	93	Kaisaan Niyon (KP)	1	FG
12/20	at midill		-	3	TD	42		1	Downs	55	Keisean Nixon (KR)	1'	
			AJ Dillon				Allen Lazard						
		18	Aaron Jones	4	FG	31	Marcedes Lewis	3	TD				
						22	Romeo Doubs	4	FG			_	
01/01	Minnesota	14	Aaron Jones	1	Downs	21t	Robert Tonyan	2	TD		Keisean Nixon (KR)	1	TD
		11	Aaron Jones	2	FG	24	Robert Tonyan	4	TD	75t	Darnell Savage (INT)	1	INT
		31	Aaron Jones	2	TD			1					
		10	AJ Dillon	3	TD			1					
01/08	Detroit	17		3	Miss FG	27	Christian Watson	1	FG	30	Keisean Nixon (KR)	1	FG
01/08	Detroit		Aaron Jones	3	Miss FG	27 20	Christian Watson Robert Tonyan	1 2	FG FG	30	Keisean Nixon (KR)	1	FG

' - result within the same drive

BIG-YARDAGE GAMES

2022 REGULAR SEASON BIG-YARDAGE GAMES 100-YARD PASS RECEIVERS

		TOO TAILD TAOO HEOLIN	LIIU				
DATE	OPPONENT	PLAYER	REC.	YDS.	AVG.	LG	TD
10/2	vs. New England	Allen Lazard	6	116	19.3	32	0
11/13	vs. Dallas	Christian Watson	4	107	26.8	58t	3
11/27	at Philadelphia	Christian Watson	4	110	27.5	63t	1
1/8	vs. Detroit	Christian Watson	5	104	20.8	45	0

100-YARD RUSHERS

DATE	OPPONENT	PLAYER	ATT.	YDS.	AVG.	LG	TD
9/18	vs. Chicago	Aaron Jones	15	132	8.8	36	1
10/2	vs. New England	Aaron Jones	16	110	6.9	20	0
10/30	at Buffalo	Aaron Jones	20	143	7.2	32	0
11/13	vs. Dallas	Aaron Jones	24	138	5.8	30	1
1/1	vs. Minnesota	Aaron Jones	14	111	7.9	31	0

2022 OPPONENTS BIG-YARDAGE GAMES 100-YARD PASS RECEIVERS

		TOO THILD THOO HEOLIN	- Ento				
DATE	OPPONENT	PLAYER	REC.	YDS.	AVG.	LG	TD
9/11	at Minnesota	Justin Jefferson	9	184	20.4	64	2
10/30	at Buffalo	Stefon Diggs	6	108	18.0	53	1
11/13	vs. Dallas	CeeDee Lamb	11	150	13.6	35t	2
11/17	vs. Tennessee	Treylon Burks	7	111	15.9	51	0
12/25	at Miami	Tyreek Hill	4	103	25.8	52	0
12/25	at Miami	Jaylen Waddle	5	143	28.6	84t	1

100-YARD RUSHERS

DATE	OPPONENT	PLAYER	ATT.	YDS.	AVG.	LG	TD
9/18	vs. Chicago	David Montgomery	15	122	8.1	28	0
10/16	vs. N.Y. Jets	Breece Hall	20	116	5.8	34t	1
11/13	vs. Dallas	Tony Pollard	22	115	5.2	14	1
11/27	at Philadelphia	Jalen Hurts	17	157	9.2	42	0
11/27	at Philadelphia	Miles Sanders	21	143	6.8	28	2

		300-YARD PASSERS					
DATE	OPPONENT	PLAYER	ATT.	YDS.	COMP.	LG	TD
11/17	vs. Tennessee	Ryan Tannehill	27	333	22	51	2
12/25	at Miami	Tua Tagovailoa	25	310	16	84t	1

COMPLETIONS BY DISTANCE

			2	2022 REGU	ILAR SEAS	SON			
DATE	OPPONENT	QUARTERBACK	LOSS	0-9	10-19	20-29	30-39	40-49	50+
09/11	at Minnesota	Love			3	1			
09/11	at minnesota	Rodgers		17	2	3			
09/18	Chicago	Rodgers	1	11 (2)	3	3			1
09/25	at Tampa Bay	Rodgers	2	19 (2)	2	3		1	
10/02	New England	Rodgers		10	6 (1)	4 (1)	1		
10/09	N.Y. Giants	Rodgers	3	15 (2)	4	2	1		
10/16	N.Y. Jets	Rodgers		18	6		1	1 (1)	
10/16	N.Y. Jels	Love		2					
10/23	at Washington	Rodgers	3	12 (1)	6	2 (1)			
10/30	at Buffalo	Rodgers		12	4 (1)	2	1 (1)		
11/06	at Detroit	Rodgers		13	6	2 (1)	1	1	
11/13	Dallas	Rodgers	1	7 (1)	2	1	2 (1)		1 (1)
11/17	Tennessee	Rodgers	1	13 (1)	7 (1)	3			
11/27	at Philadelphia	Love		3	2				1 (1)
11/21	at Filliduelpilla	Rodgers	1	3	3 (1)	3 (1)	1		
12/04	at Chicago	Rodgers		9	7 (1)	2			
12/19	L.A. Rams	Rodgers		9 (1)	11	2			
12/25	at Miami	Rodgers	2	12 (1)	6	2	1	1	
01/01	Minnesota	Rodgers		7	6	2 (1)			
01/01	Minnesota	Love		2					
01/08	Detroit	Rodgers		10	4 (1)	2		1	
ы	AYER TOTALS	Love		7	5	1			1 (1)
PL	ATEN TUTALS	Rodgers	14	197 (11)	85 (6)	38 (5)	9 (2)	5 (1)	2 (1)
		TEAM TOTALS	14	204 (11)	90 (6)	39 (5)	9 (2)	5 (1)	3 (2)

WEEKLY INDIVIDUAL STATISTICAL LEADERS

		SCORIN	G	PASSING YA	RDS	CARRIE	s	RUSHING Y	ARDS	BECEPTION	IS	RECEIVING	ARDS	TACKLES		SOLO TACKLES	Т	SACKS	
DATE	OPPONENT			PLAYER		PLAYER	-	PLAYER	NO.			PLAYER			0. PL/		P		NO
09/11	at Vikings	A. Dillon		A. Rodgers		A. Dillon		A. Jones	49	A. Dillon		A. Dillon			_				1.0
09/18	Bears	A. Jones	12	A. Rodgers	234	A. Dillon	18	A. Jones	132	C. Watson R. Cobb A. Jones S. Watkins	3	S. Watkins	93	P. Smith	7 D.S	Savage 6	P.	Smith	2.0
09/25	at Buccaneers	A. Lazard R. Doubs	6	A. Rodgers		A. Dillon A. Jones		A. Jones	36	R. Doubs	8	R. Doubs	73	D. Campbell 1		Campbell 8 Douglas	K.	Clark	2.0
10/02	Patriots	M. Crosby	9	A. Rodgers		A. Dillon		A. Jones		A. Lazard		A. Lazard			R. 6	Ford		Gary	2.0
10/09	Giants	M. Crosby	8	A. Rodgers	222	A. Jones	13	A. Jones	63	R. Cobb	7	R. Cobb	99	Q. Walker	E. 5	Walker 5 Stokes Campbell	Ρ.	Smith	1.0
10/16	Jets	A. Lazard	6	A. Rodgers	246	A. Dillon	10	A. Dillon	41	R. Tonyan	10	R. Tonyan	90	D. Campbell	8 A. A R. (Amos 4 Gary		. Gary Enagbare	1.0
10/23	at Commanders	A. Jones	12	A. Rodgers	194	A. Jones	8	A. Jones	23	A. Jones	9	A. Lazard	55	Q. Walker 1	3 D. (Campbell 7	K.	Enagbare	1.0
10/30	at Bills	R. Doubs S. Toure	6	A. Rodgers	203	A. Jones	20	A. Jones	143	R. Tonyan	5	R. Doubs		R. Douglas 4 A. Amos P. Smith Q. Walker	5 R. (Douglas 5		Douglas Wilson	1.0
11/06	at Lions	A. Lazard	6	A. Rodgers	291	A. Dillon	11	A. Rodgers	40	J. Deguara	5	A. Lazard	87	K. Barnes 8	K. 0 R. 1	Barnes 4 Clark Douglas Walker	-		
11/13	Cowboys	C. Watson	18	A. Rodgers	224	A. Jones	24	A. Jones	138	C. Watson	4	C. Watson	107	I. McDuffie 1	2 A. A	Amos 8		Amos Clark	1.0
11/17	Titans	C. Watson	12	A. Rodgers	227	A. Jones	12	A. Jones	40	A. Jones R. Cobb	6	R. Cobb	73	K. Barnes 1	2 Q. I	Walker 7	Ρ.	Smith	1.5
11/27	at Eagles	M. Crosby	9	A. Rodgers	140	A. Jones	12	A. Dillon	64	C. Watson	4	C. Watson	110	Q. Walker 1	1 R. F R. I	Ford 6 Douglas	J.	Hollins	1.0
12/04	at Bears	C. Watson	12	A. Rodgers	182	A. Dillon	18	A. Dillon	93	A. Jones A. Lazard	5	A. Lazard	67	D. Campbell 1		Campbell 6 Alexander			
12/19	Rams	A. Dillon	12	A. Rodgers	229	A. Jones	17	A. Jones	90	R. Doubs	5	R. Doubs	55	R. Douglas	6 R. C	Douglas 6	Ρ.	Smith	2.0
12/25	at Dolphins	M. Crosby	14	A. Rodgers	238	A. Dillon	11	A. Dillon	36	C. Watson	6	A. Lazard	61	A. Amos 1	1 A. A	Amos 9		Reed Smith	1.0
01/01	Vikings	M. Crosby				A. Jones			111	A. Lazard		A. Lazard		D. Campbell Q. Walker	8 A. /		J.	Hollins	1.0
01/08	Lions	M. Crosby	10	A. Rodgers	205	A. Jones	12	A. Jones	48	C. Watson	5	C. Watson	104		Q. 1	Walker	D.	Wyatt	1.0
MOST TI (INCLUD)		M. CROSBY	6	A. RODGER	s 17	A. JONES	10	A. JONES	12	C. WATSON	5	A. LAZARD	6	D. CAMPBELL Q. WALKER	D. (WALKER 5 CAMPBELL DOUGLAS	P.	SMITH	5

								OPPOI	NENT	TS									
		SCORING		PASSING YA		CARRIES		RUSHING YAR		RECEPTIONS	_	RECEIVING YARD		TACKLES		SOLO TACK			
DATE	OPPONENT	PLAYER	NO.	PLAYER	NO.	PLAYER		PLAYER	NO.	PLAYER	NO.	PLAYER NO).	PLAYER				PLAYER	NO.
09/11	at Vikings	J. Jefferson	12	K. Cousins		D. Cook		D. Cook		J. Jefferson	-			J. Hicks		J. Hicks	-	J. Hicks D. Hunter Z. Smith D. Wonnum	1.0
09/18	Bears	J. Fields	6	J. Fields	70	D. Montgomery	15	D. Montgomery		D. Montgomery E. St. Brown	2	E. St. Brown 3		N. Morrow R. Smith	11	N. Morrow J. Brisker	7	T. Gipson	2.0
09/25	at Buccaneers	R. Gage Jr. R. Succop	6	T. Brady	271	L. Fournette	12	L. Fournette	35	R. Gage Jr.	12	R. Gage Jr. 8	7	M. Edwards	13	M. Edwards	9	L. Hall	1.0
10/02	Patriots	D. Harris D. Parker J. Jones N. Folk	6	B. Zappe	99	D. Harris	18	D. Harris	86	R. Stevenson	4	N. Agholor 4	6,	J. Bentley	10	A. Phillips D. McCourty	6	M. Judon	1.0
10/09	Giants	G. Gano	9	D. Jones	217	S. Barkley	13	S. Barkley	70	D. Slayton	6	D. Slayton 7	9	A. Jackson	7	A. Jackson J. Love	5	D. Lawrence II O. Ximines	1.0
10/16	Jets	G. Zuerlein	9	Z. Wilson	110	B. Hall	20	B. Hall		C. Davis C. Uzomah B. Hall	2	C. Davis 5	2	Q. Williams	14	Q. Williams	8	Q. Williams	2.0
10/23	at Commanders	J. Slye	11	T. Heinicke	201	B. Robinson Jr.	20	B. Robinson Jr.		T. McLaurin C. Samuel	5	T. McLaurin 7	3	C. Holcomb	9	C. Holcomb K. Curl	5		
10/30	at Bills	T. Bass	9	J. Allen	218	D. Singletary	14	D. Singletary	67	S. Diggs	6	S. Diggs 10	18	T. Edmunds	16	T. Edmunds	13	G. Rousseau T. Settle	1.0
11/06	at Lions	S. Zylstra J. Mitchell	6	J. Goff	137	J. Williams	24	J. Williams	81	A. St. Brown	4	A. St. Brown 5	5	D. Barnes	12	K. Joseph D. Elliott J. Okudah	5	D. Barnes	1.0
11/13	Cowboys	C. Lamb	12	D. Prescott	265	T. Pollard	22	T. Pollard	115	C. Lamb	11	C. Lamb 15	iO	D. Wilson	9	M. Parsons	6	D. Lawrence S. Williams	1.0
11/17	Titans	A. Hooper	12	R. Tannehill	333	D. Henry	28	D. Henry	87	T. Burks	7	T. Burks 11	1	D. Long Jr.		D. Long Jr. K. Byard J. Kalu	6	J. Simmons	1.0
11/27	at Eagles	M. Sanders	12	J. Hurts	153	M. Sanders	21	J. Hurts		D. Smith A. Brown	4	D. Smith 5	0	T. Edwards	7	D. Slay	4	J. Sweat F. Cox	1.0
12/04	at Bears	C. Santos	7	J. Fields	254	D. Montgomery	14	J. Fields	71	C. Kmet	6	E. St. Brown 8	5	J. Sanborn	10	J. Sanborn	8		
12/19	Rams	T. Higbee M. Gay	6	B. Mayfield	111	C. Akers	12	C. Akers	65	T. Higbee	4	C. Akers 3	5	N. Scott	8	N. Scott	7	L. Floyd	2.0
12/25	at Dolphins	J. Sanders	8	T. Tagovailo	a310	J. Wilson Jr.	9	R. Mostert	45	J. Waddle	5	J. Waddle 14		J. Holland E. Roberts	7	J. Holland	7	E. Roberts E. Rowe	1.0
01/01	Vikings	K. Osborn J. Nailor	6	K. Cousins	205	D. Cook	9	A. Mattison		K. Osborn T. Hockenson	7	J. Nailor 8	9	C. Bynum	9	C. Bynum P. Peterson	4	D. Tomlinson	1.0
01/08	Lions	J. Williams	12	J. Goff	224	J. Williams	16	J. Williams	72	D. Swift	7	K. Raymond 6	6	A. Anzalone	8	M. Hughes J. Jacobs K. Joseph	5	A. Hutchinson	2.0

TURNOVER CHART

		2022 REGULAR SEASON - DEFENSIVE TAKEAWAYS				
DATE	OPPONENT	TAKEAWAY	QTR.	SCORE	YD-LINE	RESULT
09/11	at Minnesota	None				
09/18	Chicago	J. Alexander INT (J. Fields)	4	27-10	CHI-39	EOG
09/25	at Tampa Bay	D. Savage FR (Q. Walker FF)	2	14-3	GB-25	Punt
		J. Reed FR (K. Nixon FF)	3	14-3	GB-49	Punt
10/02	New England	R. Gary FR (R. Gary FF)	2	7-3	GB-31	INT
10/09	N.Y. Giants	None				
10/16	N.Y. Jets	None				
10/23	at Washington	D. Campbell INT (T. Heinicke)	2	14-3	GB-37	TD
10/30	at Buffalo	R. Douglas INT (J. Allen)	4	10-27	GB-47	INT
		J. Alexander INT (J. Allen)	4	10-27	GB-3	TD
11/06	at Detroit	J. Alexander INT (J. Goff)	3	0-8	GB-48	INT
11/13	Dallas	R. Ford INT (D. Prescott)	2	0-7	GB-(-1)	TD
		R. Ford INT (D. Prescott)	2	7-7	GB-42	TD
11/17	Tennessee	R. Douglas INT (R. Tannehill)	4	17-27	GB-12	Punt
11/27	at Philadelphia	Q. Walker FR (R. Ford FF)	2	14-20	GB-24	TD
12/04	at Chicago	R. Ford FR (R. Douglas FF)	2	3-10	GB-39	Downs
		J. Alexander INT (J. Fields)	4	20-19	GB-28	TD
		K. Nixon INT (J. Fields)	4	28-19	GB-5	EOG
	L.A. Rams	R. Douglas INT (B. Mayfield)	4	24-12	LA-33	Fumble
12/25	at Miami	J. Reed FR (J. Reed FF)	2	10-20	MIA-49	FG
		J. Alexander INT (T. Tagovailoa)	4	20-20	MIA-37	FG
		D. Campbell INT (T. Tagovailoa)	4	23-20	GB-22	FG
		R. Douglas INT (T. Tagovailoa)	4	26-20	MIA-44	EOG
01/01	Minnesota	D. Savage INT (K. Cousins)	1	14-3	GB-25	TD
		A. Amos INT (K. Cousins)	2	17-3	GB-14	TD
		K. Clark FR (K. Clark FF)	3 4	27-3 34-3	GB-24 GB-36	TD TD
		R. Ford INT (K. Cousins)	4	34-3	GD-30	IU
J1/08	Detroit	None				

		2022 REGULAR SEASON - OFFENSIVE GIVEAWAYS				
DATE	OPPONENT	TAKEAWAY	QTR.	SCORE	YD-LINE	RESULT
09/11	at Minnesota	A. Rodgers INT (H. Smith)	2	0-17	MIN-30	Punt
		A. Rodgers fumble (J. Hicks FF; D. Tomlinson FR)	3	0-17	GB-33	FG
09/18	Chicago	A. Rodgers fumble (M. Pennel Jr. FR)	3	24-7	CHI-31	FG
09/25	at Tampa Bay	A. Jones fumble (V. Vea FF; L. Ryan FR: touchback)	2	14-3	TB-0	Fumble
		A. Rodgers INT (L. Ryan)	3	14-3	GB-47	FG
10/02	New England	R. Doubs fumble (J. Jones FF; J. Jones FR)	1	0-3	GB-49	Punt
		A. Rodgers INT (J. Jones)	2	7-10	GB-40	TD
10/09	N.Y. Giants	None				
10/16	N.Y. Jets	A. Rodgers fumble (L. Joyner FR)	2	0-0	GB-34	FG
10/23	at Washington	None				
10/30	at Buffalo	A. Rodgers INT (M. Milano)	4	10-27	GB-44	INT
11/06	at Detroit	A. Rodgers INT (K. Joseph: touchback)	1	0-0	DET-(-5)	Punt
		A. Rodgers INT (A. Hutchinson: touchback)	2	0-0	End Zone	Punt
		A. Rodgers INT (K. Joseph)	3	0-8	DET-3	Punt
11/13	Dallas	A. Rodgers fumble (D. Lawrence FF; J. Kearse FR)	2	0-7	GB-10	INT
11/17	Tennessee	None				
11/27	at Philadelphia	A. Rodgers INT (J. Scott)	1	0-7	GB-29	TD
		A. Rodgers INT (R. Blankenship)	2	14-20	PHI-18	Fumble
12/04	at Chicago	None				
12/19	L.A. Rams	A. Rodgers INT (T. Rapp)	1	3-0	LA-14	FG
		A. Jones fumble (J. Ramsey FF; J. Ramsey FR)	4	24-12	LA-18	Punt
12/25	at Miami	A. Rodgers INT (K. Kohou: touchback)	4	20-20	MIA-(-1)	INT
01/01	Minnesota	None				
01/08	Detroit	A. Jones fumble (J. Cominsky FF; W. Harris FR)	2	9-3	DET-15	FG
		A. Rodgers INT (K. Joseph)	4	16-20	DET-32	EOG

2022 REGULAR SEASON - SPECIAL TEAMS/MISC GIVEAWAYS							
DATE OPPONENT	TAKEAWAY	QTR.	SCORE	YD-LINE	RESULT		
10/23 at Washington	A. Rodgers; P. Butler FR		7-0	GB-17	FG		
11/13 Dallas	A. Rodgers fumble (C. Goodwin FF; S. McKeon FR)	3	14-14	GB-45	TD		

2022 REGULAR SEASON - TURNOVERS							
Offense:	20 Giveaways 31 Points (2 TD, 6 FG)	Ratio +2 (24 takes, 22 gives)					
Defense:	24 Takeaways 79 Points (10 TD, 3 FG)						
Special Teams:	2 Giveaways 10 Points (1 TD, 1 FG)	Points Off Turnovers Ratio					
	0 Takeaways 0 Points (0 TD, 0 FG)	+38 (79 scored, 41 allowed)					

TAKEAWAY/GIVEAWAY CHART

				POINTS			
		GB +/-	GB	OFF	GB	POINTS OFF	POINTS OFF
DATE	OPPONENT	RATIO	TAKES	TAKES	GIVES	GIVES	TO RATIO
09/11	at Minnesota	-2	0 (0 FUM, 0 INT)	0	2 (1 FUM, 1 INT)	3	-3
09/18	Chicago	0	1 (0 FUM, 1 INT)	0	1 (1 FUM, 0 INT)	3	-3
09/25	at Tampa Bay	0	2 (2 FUM, 0 INT)	0	2 (1 FUM, 1 INT)	3	-3
10/02	New England	-1	1 (1 FUM, 0 INT)	0	2 (1 FUM, 1 INT)	7	-7
10/09	N.Y. Giants	0	0 (0 FUM, 0 INT)	0	0 (0 FUM, 0 INT)	0	0
10/16	N.Y. Jets	-1	0 (0 FUM, 0 INT)	0	1 (1 FUM, 0 INT)	3	-3
10/23	at Washington	0	1 (0 FUM, 1 INT)	7	1 (1 FUM, 0 INT)	3	+4
10/30	at Buffalo	+1	2 (0 FUM, 2 INT)	7	1 (0 FUM, 1 INT)	0	+7
11/06	at Detroit	-2	1 (0 FUM, 1 INT)	0	3 (0 FUM, 3 INT)	0	0
11/13	Dallas	0	2 (0 FUM, 2 INT)	14	2 (2 FUM, 0 INT)	7	+7
11/17	Tennessee	+1	1 (0 FUM, 1 INT)	0	0 (0 FUM, 0 INT)	0	0
11/27	at Philadelphia	-1	1 (1 FUM, 0 INT)	6	2 (0 FUM, 2 INT)	6	0
12/04	at Chicago	+3	3 (1 FUM, 2 INT)	8	0 (0 FUM, 0 INT)	0	+8
12/19	L.A. Rams	-1	1 (0 FUM, 1 INT)	0	2 (1 FUM, 1 INT)	3	-3
12/25	at Miami	+3	4 (1 FUM, 3 INT)	9	1 (0 FUM, 1 INT)	0	+9
01/01	Minnesota	+4	4 (1 FUM, 3 INT)	28	0 (0 FUM, 0 INT)	0	+28
01/08	Detroit	-2	0 (0 FUM, 0 INT)	0	2 (1 FUM, 1 INT)	3	-3
	TOTALS	+2	24 (7 FUM, 17 INT)	79	22 (10 FUM, 12 INT)	41	+38

TEAM HIGHS AND LOWS

IGH	DATE	OPPONENT	(THROUGH WEEK 18) CATEGORY	OPPONENT	DATE	LOV
41 21	1/1	vs. Minnesota	Points	at Minnesota	9/11	7
21	9/18	vs. Chicago	Points in a Quarter	at Minnesota	9/11	Ó
				vs. Chicago at Tampa Bay	9/18 9/25	
				vs. New England	10/2	
				vs NV Giants	10/9	
				vs. N.Y. Giants vs. N.Y. Jets	10/16	
				9 more at 0.		
27	1/1	vs. Minnesota	Points in a Half	at Minnesota	9/11	0
				at Tampa Bay	9/25	
-				at Detroit	11/6	L .
5	1/1	vs. Minnesota	Total Touchdowns	at Minnesota	9/11	1
				vs. N.Y. Jets at Detroit	10/16 11/6	
				vs. Detroit	1/8	
71	10/2	vs. New England	Total Plays	at Washington	10/23	47
71 43	10/2	vs. New England	Total Net Yards	at Washington	10/23	47 232 14
27	12/19	vs. L.A. Rams	Total First Downs	at Tampa Bay	9/25	14
13	9/18	vs. Chicago	First Downs Rushing	at Washington	10/23	2
15	10/9	vs. N.Y. Giants	First Downs Passing	at Buffalo	10/30	8
				vs. Dallas	11/13	
4	10/23	at Washington	First-Down Penalties	at Minnesota	9/11	0
				at Tampa Bay	9/25	
20/	1/1	Minnacata	Third-Down Efficiency	vs. Tennessee at Washington	11/17 10/23	0.09
.3%	11/27	vs. Minnesota at Philadelphia			10/23	0.0%
208	10/30	at Buffalo	Average Yards Per Play Total Net Yards Rushing	vs. N.Y. Jets at Washington	10/16	38
39	11/13	vs. Dallas	Rushing Attempts	at Washington	10/23	12
5.7	10/30	at Buffalo	Rushing Average Yards	at Tampa Bay	9/25	12
5.7 2	12/4	at Chicago	Rushing Touchdowns	at Tampa Bay	9/25	0
			• • •	vs. N.Y. Giants	10/9	
				vs. N.Y. Giants vs. N.Y. Jets	10/16	
				at Washington	10/23	
				at Buffalo	10/30	
				at Detroit	11/6	
00	44/0	et Detroit	Total Nat Yanda Dagalan	2 more at 0.	4.14	45
83	11/6	at Detroit	Total Net Yards Passing	vs. Minnesota	1/1	152
45 28	10/16	vs. N.Y. Jets vs. N.Y. Jets	Passing Attempts Passing Completions	vs. Dallas vs. Dallas	11/13 11/13	20
3	11/13	vs. Dallas	Passing Completions	at Minnesota	9/11	0
35	11/13	vs. Dallas	Passing Touchdowns Passing Yards Average	vs N V lets	10/16	44
9.5 3	11/6	at Detroit	Passes Thrown for Interception	vs. N.Y. Jets vs. Chicago vs. N.Y. Giants vs. N.Y. Jets	9/18	4.4
•	1	at botton		vs. N.Y. Giants	10/9	ľ
				vs. N.Y. Jets	10/16	
				at Washington	10/23	
				vs. Dallas	11/13	
				vs. Tennessee	11/17	
	0/44	at Minana ta	Times Orabad	2 more at 0.	40/00	
4	9/11	at Minnesota	Times Sacked	at Washington at Chicago	10/23 12/4	0
4	9/11	at Minnesota	QB Sacks	at Washington	10/23	0
-	3/11	at minicoota	QD OUDRO	at Chicago	12/4	ľ
36	10/16	vs. N.Y. Jets	Sack Yards Lost	at Washington	10/23	0
				at Chicago	12/4	
7	9/25	at Tampa Bay	Total Punts	at Detroit	11/6	1
				vs. L.A. Rams at Miami	12/19	
				at Miami	12/25	
20	0/05	at Tampa Davi	Total Dust Vauda	vs. Detroit	1/8	
39 51	9/25 9/18	at Tampa Bay vs. Chicago	Total Punt Yards Punt Gross Average Yards	at Detroit vs. Minnesota	11/6	31 27
51 51	9/18	vs. Chicago	Punt Gross Average Yards Punt Net Average Yards	vs. Minnesota	1/1	20.3
5	10/16	vs. N.Y. Jets	Punt Returns	at Philadelphia	11/27	20.
12	11/17	vs. Tennessee	Punt Returns Punt Return Yards	at Philadelphia	11/27	Ö
*2 8.0	12/19	vs. L.A. Rams	Punt Return Yards Average	at Philadelphia	11/27	0.0
5	11/13	vs. Dallas	Kickoff Returns	at Tampa Bay	9/25	0
				at Washington	10/23	
72	11/27	at Philadelphia	Kickoff Return Yards	at Tampa Bay	9/25	0
	10/00			at Washington	10/23	
9	10/23	at Washington	Total Penalties	at Minnesota	9/11	2
31	11/6	at Detroit	Penalty Yards	at Chicago at Minnesota	12/4 9/11	10
3	9/18	vs. Chicago	Total Fumbles	at Buffalo	10/30	
J	3/10	vs. onicayo	TUIAI FUIIDIES	at Philadelphia	11/27	۰ I
				at Chicago	12/4	
				vs. Minnesota	1/1	
2	11/13	vs. Dallas	Fumbles Lost	vs. N.Y. Giants	10/9	0
				at Buffalo	10/30	
				at Detroit	11/6	
				vs. Tennessee	11/17	
				at Philadelphia	11/27	
				at Chicago	12/4	
	40/10		Time of D	2 more at 0.	40.000	
7:19	12/19	vs. L.A. Rams	Time of Possession	at Washington	10/23	22:5
3	11/6	at Detroit	Turnovers	vs. N.Y. Giants	10/9	0
				vs. Tennessee at Chicago	11/17 12/4	
				ai Ullicayu	12/4	
				vs. Minnesota	1/1	

TEAM HIGHS AND LOWS

		2022 RE	GULAR SEASON GREEN BAY PACKERS DEFENSIVE HIGHS AN (Through week 18)	DLOWS		
HIGH 40	DATE 11/27	OPPONENT at Philadelphia	CATEGORY Points	OPPONENT vs. Chicago	DATE 9/18	LOW 10
17	10/30	at Buffalo	Points in a Quarter	vs. Chicaĝo at Tampa Bay vs. N.Y. Jets at Buffalo at Detroit vs. Dallas 4 more at 0.	9/18 9/25 10/16 10/30 11/6 11/13	0
27 5	11/27 11/27	at Philadelphia at Philadelphia	Points in a Half Total Touchdowns	at Miami vs. Chicago at Tampa Bay vs. L.A. Rams	12/25 9/18 9/25 12/19	0
79 500	11/13 11/27	vs. Dallas at Philadelphia	Total Plays Total Net Yards	vs. Chicago vs. L.A. Rams	9/18 12/19	41
29 21	11/27 11/27	at Philadelphia	Total First Downs	vs. Chicago	9/18 9/25	11
15	9/25	at Philadelphia at Tampa Bay	First Downs Rushing First Downs Passing	at Tampa Bay vs. Chicago	9/18	1 2
4	10/9	vs. N.Y. Giants	First-Down Penalties	at Minnesota vs. Chicago at Chicago at Miami	9/11 9/18 12/4 12/25	0
54.6% 8.4	10/9	vs. N.Y. Giants at Miami	Third-Down Efficiency Average Yards Per Play	vs. N.Y. Jets vs. L.A. Rams	10/16 12/19	9.1% 3.6
363	12/25 11/27	at Philadelphia	Total Net Yards Rushing	at Tampa Bay	9/25	34
49 7.4	11/27 11/27	at Philadelphia at Philadelphia	Rushing Attempts Rushing Average Yards	at Tampa Bay at Tampa Bay	9/25 9/25	14 2.4
3	10/9	vs. N.Y. Giants	Rushing Touchdowns	at Minnesota at Tampa Bay at Washington at Detroit vs. L.A. Rams vs. Minnesota	9/11 9/25 10/23 11/6 12/19 1/1	0
320 46	11/17 11/13	vs. Tennessee vs. Dallas	Total Net Yards Passing Passing Attempts	vs. Chicago vs. Chicago	9/18 9/18	48
31 3	9/25	at Tampa Bay	Passing Completions	vs. Chicago	9/18	17
3	11/13	vs. Dallas at Miami	Passing Touchdowns Passing Yards Average	vs. Chicaĝo vs. N.Y. Giants vs. N.Y. Jets at Chicago vs. Detroit	9/18 10/9 10/16 12/4 1/8 12/19	0
3	12/25	at Miami	Passes Thrown for Interception	vs. L.A. Rams at Minnesota at Tampa Bay vs. New England vs. N.Y. Giants vs. N.Y. Jets at Philadelphia 1 more at 0.	9/11 9/25 10/2 10/9 10/16 11/27	3.2 0
5	12/19	vs. L.A. Rams	Times Sacked	at Detroit	11/6	0
5	12/19	vs. L.A. Rams	QB Sacks	at Chicago at Detroit	12/4	0
32	10/2	vs. New England	Sack Yards Lost	at Chicago at Detroit	12/4 11/6	0
7	10/2	vs. New England	Total Punts	at Chicago at Philadelphia at Chicago at Miami	12/4 11/27 12/4 12/25	1
314	10/2	vs. New England at Philadelphia	Total Punt Yards Punt Gross Average Yards	at Chicago at Buffalo	12/4 10/30	39
52 52	11/27 11/27	at Philadelphia	Punt Net Average Yards	at Chicago	12/4	36.5
3	9/25	at Tampa Bay	Punt Returns	vs. Chicago at Detroit at Philadelphia at Miami vs. Detroit	9/18 11/6 11/27 12/25 1/8	0
49	10/2	vs. New England	Punt Return Yards	vs. Chicago vs. N.Y. Giants at Detroit at Philadelphia at Miami vs. Minnesota 1 more at 0.	9/18 10/9 11/6 11/27 12/25 1/1	0
24.5	10/2	vs. New England	Punt Return Yards Average	vs. Chicago vs. N.Y. Giants at Detroit at Philadelphia at Miami vs. Minnesota 1 more at 0.0.	9/18 10/9 11/6 11/27 12/25 1/1	0.0
7	12/25	at Miami	Kickoff Returns	at Minnesota at Tampa Bay vs. N.Y. Jets	9/11 9/25 10/16	1
142 9	12/4 11/13	at Chicago vs. Dallas	Kickoff Return Yards Total Penalties	at Tampa Bay vs. Tennessee	9/25 11/17	20 2 19
83 3	11/13 9/25	vs. Dallas at Tampa Bay	Penalty Yards Total Fumbles	vs. Tennessee at Minnesota	11/17 9/11	19
3	5/25	at fallipa bay	rutai rumutes	vs. N.Y. Jets at Washington at Detroit vs. Tennessee	10/16 10/23 11/6 11/17	0
2	9/25	at Tampa Bay	Fumbles Lost	at Minnesota vs. Chicago vs. N.Y. Giants vs. N.Y. Jets at Washington at Buffalo 5 more at 0.	9/11 9/18 10/9 10/16 10/23 10/30	0
37:07 4	10/23 12/25	at Washington at Miami	Time of Possession Turnovers	vs. L.A. Rams at Minnesota vs. N.Y. Giants vs. N.Y. Jets vs. Detroit	12/19 9/11 10/9 10/16 1/8	22:41 0
78,433	11/13	vs. Dallas	Attendance	at Washington	10/23	60,427

INDIVIDUAL SINGLE-GAME HIGHS

Touchdowns	3	Christian Watson	vs. Cowboys	11/13	2	Jamaal Williams	vs. Lions	01/
						Miles Sanders	at Eagles	11/
						Austin Hooper	vs. Titans	11/
						CeeDee Lamb	vs. Cowboys	11/
						Justin Jefferson	at Vikings	09/
Passes Attempted	43	Aaron Rodgers	at Lions	11/06	46	Dak Prescott	vs. Cowboys	11
Passes Completed	27	Aaron Rodgers	at Buccaneers	09/25	31	Tom Brady	at Buccaneers	09
Completion Percentage	77.1	Aaron Rodgers	at Buccaneers	09/25	81.4	Ryan Tannehill	vs. Titans	11
Passing Yards	291	Aaron Rodgers	at Lions	11/06	333	Ryan Tannehill	vs. Titans	11
Yards Per Attempt	13.0	Jordan Love	at Vikings	09/11	12.4	Tua Tagovailoa	at Dolphins	12
Touchdown Passes	3	Aaron Rodgers	vs. Cowboys	11/13	3	Dak Prescott	vs. Cowboys	11
Pass Receptions	10	Robert Tonyan	vs. Jets	10/16	12	Russell Gage Jr.	at Buccaneers	09
Receiving Yards	116	Allen Lazard	vs. Patriots	10/02	184	Justin Jefferson	at Vikings	09
Touchdown Receptions	3	Christian Watson	vs. Cowboys	11/13	2	Austin Hooper	vs. Titans	11
						CeeDee Lamb	vs. Cowboys	11
						Justin Jefferson	at Vikings	09
Rushing Yards	143	Aaron Jones	at Bills	10/30	157	Jalen Hurts	at Eagles	11
Rushing Attempts	24	Aaron Jones	vs. Cowboys	11/13	28	Derrick Henry	vs. Titans	11
Rushing Average	8.8	Aaron Jones	vs. Bears	09/18	9.2	Jalen Hurts	at Eagles	11
Rushing Touchdowns	2	AJ Dillon	vs. Rams	12/19	2	Jamaal Williams	vs. Lions	01
		76 511011	TO. Hano	12/10	-	Miles Sanders	at Eagles	11
Yards From Scrimmage	170	Aaron Jones	vs. Bears	09/18	184	Justin Jefferson	at Vikings	09
Combined Net Yards	170	Keisean Nixon	at Eagles	11/27	184	Justin Jefferson	at Vikings	09
Interceptions Made	2	Rudy Ford	vs. Cowboys	11/13	2	Kerby Joseph	at Lions	11
Interceptions Thrown	3	Aaron Rodgers	at Lions	11/06	3	Kirk Cousins	vs. Vikings	01
interceptions intown	5	Aaron nougers	at LIUIIS	11/00	3	Tua Tagovailoa	at Dolphins	12
INT Return Yards	75	Darnell Savage	vs. Vikings	01/01	40	Jack Jones	vs. Patriots	12
Tackles	14	De'Vondre Campbell	at Buccaneers	09/25	16	Tremaine Edmunds	at Bills	10
Sacks	2.0	Preston Smith	vs. Rams	12/19	2.0	Aidan Hutchinson	vs. Lions	01
Odurs	2.0				2.0			12
		Rashan Gary	vs. Patriots at Buccaneers	10/02 09/25		Leonard Floyd Quinnen Williams	vs. Rams vs. Jets	12
		Kenny Clark						
		Preston Smith	vs. Bears	09/18	-	Trevis Gipson	vs. Bears	09
Punts	7	Pat O'Donnell	at Buccaneers	09/25	7	Jake Bailey	vs. Patriots	10
Punts Inside the 20	5	Pat O'Donnell	at Buccaneers	09/25	3	Bryan Anger	vs. Cowboys	11
						Tress Way	at Commanders	
						Ryan Wright	at Vikings	09
Punting Average	61.0	Pat O'Donnell	vs. Bears	09/18	52.0	Arryn Siposs	at Eagles	11,
Punt Returns	5	Amari Rodgers	vs. Jets	10/16	3	Braxton Berrios	vs. Jets	10
						Jaelon Darden	at Buccaneers	09
Punt Return Yards	38	Keisean Nixon	vs. Lions	01/08	49	Marcus Jones	vs. Patriots	10
Kickoff Returns	5	Keisean Nixon	at Eagles	11/27	6	Raheem Mostert	at Dolphins	12
		Keisean Nixon	vs. Titans	11/17				
		Keisean Nixon	vs. Cowboys	11/13				
Kickoff Return Yards	172	Keisean Nixon	at Eagles	11/27	141	Kene Nwangwu	vs. Vikings	01
Field Goals Attempted	4	Mason Crosby	vs. Lions	01/08	4	Joey Slye	at Commanders	10
		Mason Crosby	at Dolphins	12/25				
Field Goals Made	4	Mason Crosby	at Dolphins	12/25	3	Joey Slye	at Commanders	10
						Greg Joseph	at Vikings	09

2022 REGULAR SEASON GREEN	2022 REGULAR SEASON GREEN BAY PACKERS LONGEST PLAYS							
Run From Scrimmage	46	Christian Watson	at Bears	12/04	55	Justin Fields	at Bears	12/04
Touchdown Run	46	Christian Watson	at Bears	12/04	55	Justin Fields	at Bears	12/04
Passing Long	63	Jordan Love	at Eagles	11/27	84	Tua Tagovailoa	at Dolphins	12/25
Touchdown Pass Long	63	Jordan Love	at Eagles	11/27	84	Tua Tagovailoa	at Dolphins	12/25
Pass Reception	63	Christian Watson	at Eagles	11/27	84	Jaylen Waddle	at Dolphins	12/25
Touchdown Reception	63	Christian Watson	at Eagles	11/27	84	Jaylen Waddle	at Dolphins	12/25
Interception Return	75	Darnell Savage	vs. Vikings	01/01	40	Jack Jones	vs. Patriots	10/02
Longest INT Return for TD	75	Darnell Savage	vs. Vikings	01/01	40	Jack Jones	vs. Patriots	10/02
Longest Own Fumble Return	11	Samori Toure	at Commanders	10/23	7	Dalvin Cook	vs. Vikings	01/01
Longest Opponent's Fumble	63	Quay Walker	at Eagles	11/27	12	Jalen Ramsey	vs. Rams	12/19
Return								
Punt Return	24	Keisean Nixon	vs. Titans	11/17	29	Marcus Jones	vs. Patriots	10/02
Kickoff Return	105	Keisean Nixon	vs. Vikings	01/01	42	Velus Jones Jr.	at Bears	12/04
Punt	72	Pat O'Donnell	vs. Bears	09/18	68	Tress Way	at Commanders	10/23
Field Goal	56	Mason Crosby	vs. Vikings	01/01	56	Greg Joseph	at Vikings	09/11
Field Goal Attempt	56	Mason Crosby	vs. Vikings	01/01	56	Greg Joseph	at Vikings	09/11

THE LAST TIME

BY PACKERS

BY OPPONENT

BT PAUKERS		BY UPPUNENT
	PASSING	
* Never Has Happened *	500+ YARDS PASSING	503 yards, Philip Rivers vs. San Diego, 10/18/15
43 att., Aaron Rodgers @ Detroit, 11/06/22	40+ PASS ATTEMPTS	46 att., Dak Prescott vs. Dallas, 11/13/22
55 att., Aaron Rodgers @ Detroit, 12/29/19	50+ PASS ATTEMPTS	53 att., Mitchell Trubisky vs. Chicago, 12/15/19
429 yards, Aaron Rodgers vs. Oakland, 10/20/19	400+ YARDS PASSING	463 yards, Dak Prescott @ Dallas, 10/06/19
341 yards, Aaron Rodgers vs. Chicago, 12/12/21	300+ YARDS PASSING	310 yards, Tua Tagovailoa @ Miami, 12/25/22
* Never Has Happened *	SEVEN TOUCHDOWN PASSES	* Never Has Happened *
6 tds, Aaron Rodgers (1, 4, 73, 40, 56, 18) vs. Chicago, 11/09/14	SIX TOUCHDOWN PASSES	6 tds, Tommy Kramer (23, 13, 36, 2, 17, 7) @ Minnesota, 09/28/86
5 tds, Aaron Rodgers vs. Oakland, 10/20/19	FIVE TOUCHDOWN PASSES	5 tds, Jameis Winston @ New Orleans, 09/12/21
4 tds, Aaron Rodgers: (2, 38, 23, 3) vs. Chicago, 12/12/21	FOUR TOUCHDOWN PASSES	4 tds, Kirk Cousins: (14, 3, 75, 22) vs. Minnesota, 09/16/18
3 tds, Aaron Rodgers: (58, 39, 7) vs. Dallas, 11/13/22	THREE TOUCHDOWN PASSES	3 tds, Dak Prescott: (3, 5, 35) vs. Dallas, 11/13/22
* Never Has Happened *	SEVEN INTERCEPTIONS THROWN	* Never Has Happened *
6, Tom O'Malley vs. Detroit, 09/17/50	SIX INTERCEPTIONS THROWN	6, Don Horn vs. Denver, 09/26/71
5 ints, Brett Favre @ Cincinnati, 10/30/05	FIVE INTERCEPTIONS THROWN	5 ints, Russell Wilson vs. Seattle, 12/11/16
4 ints, Brett Favre vs. Chicago, 12/25/05	FOUR INTERCEPTIONS THROWN	4 ints, Baker Mayfield vs. Cleveland, 12/25/21
3 ints, Aaron Rodgers @ Detroit, 11/06/22	THREE INTERCEPTIONS THROWN	3 ints, Kirk Cousins vs. Minnesota, 01/01/23
2 ints, Aaron Rodgers @ Philadelphia, 11/27/22	TWO INTERCEPTIONS THROWN	2 ints, Justin Fields @ Chicago, 12/04/22
	RUSHING	
* Never Has Happened *	300+ YARDS RUSHING	* Never Has Happened *
218 yards, Ahman Green vs. Denver, 12/28/03	200+ YARDS RUSHING	210 yards, Adrian Peterson vs. Minnesota, 12/02/12
168 yards, Aaron Jones vs. Detroit, 09/20/20	150-199 YARDS RUSHING	157 yards, Jalen Hurts @ Philadelphia, 11/27/22
111 yards, Aaron Jones vs. Minnesota, 01/01/23	100+ YARDS RUSHING	157 yards/143 yards, Jalen Hurts/Miles Sanders @ Philadelphia, 11/27/22
111 yards, Aaron Jones vs. Minnesota, 01/01/23	100-149 YARDS RUSHING	143 yards, Miles Sanders @ Philadelphia, 11/27/22
106 yards/106 yards, DeShawn Wynn/Ryan Grant vs. Detroit, 12/28/08	TWO 100-YARD RUSHERS	157 yards/143 yards, Jalen Hurts/Miles Sanders @ Philadelphia, 11/27/22
111 yards, Aaron Jones vs. Minnesota, 01/01/23	75+ YARDS RUSHING	157 yards/143 yards, Jalen Hurts/Miles Sanders @ Philadelphia, 11/27/22
64 yards, AJ Dillon @ Philadelphia, 11/27/22	50-74 YARDS RUSHING	72 yards, Jamaal Williams vs. Detroit, 01/08/23
* Never Has Happened *	FIVE TOUCHDOWNS RUSHING	* Never Has Happened *
4 tds, Aaron Jones: (18, 3, 5, 1) @ Dallas, 10/06/19	FOUR TOUCHDOWNS RUSHING	4 tds, DeAngelo Williams: (1, 1, 1, 1) vs. Carolina, 11/30/08
3 tds, Aaron Jones: (5, 1, 13) vs. Carolina, 11/10/19	THREE TOUCHDOWNS RUSHING	3 tds, Dalvin Cook: (21, 1, 1) vs. Minnesota, 11/01/20
2 tds, AJ Dillon: (8, 1) vs. L.A. Rams, 12/19/22	TWO TOUCHDOWNS RUSHING	2 tds, Jamaal Williams: (1, 1) vs. Detroit, 01/08/23
Brandon Jackson: (6, 4)/Ryan Grant: (3, 56) vs. Seattle, 12/27/09	TWO PLAYERS WITH TWO TDS RUSHING	Tony Dorsett (9, 33)/Robert Newhouse (14, 3) vs. Dallas, 11/12/78
1 td, Edgar Bennett (3, 1, 13)/Reggie Cobb (9)/ Brett Favre (36) @ Chicago, 10/31/94	THREE PLAYERS WITH ONE TD RUSHING	1 td, Alfred Anderson (8)/Ted Brown (12)/Darrin Nelson (12) vs. Minnesota, 12/07/86
31 att., Ryan Grant vs. Indianapolis, 10/19/08	30+ RUSHING ATTEMPTS	30 att., Dalvin Cook vs. Minnesota, 11/01/20
* Never Has Happened *	40+ RUSHING ATTEMPTS	40 att., Shaun Alexander @ Seattle, 11/27/06
* Never Has Happened *	400+ YARDS RUSHING (TEAM)	* Never Has Happened *
303 yards, Green Bay 37, Baltimore Colts 14 @ Green Bay, 10/18/53	300+ YARDS RUSHING (TEAM)	363 yards, Philadelphia 40, Green Bay 33 @ Philadelphia, 11/27/22
207 yards, Green Bay 31, Dallas 28 vs. Dallas, 11/13/22	200+ YARDS RUSHING (TEAM)	363 yards, Philadelphia 40, Green Bay 33 @ Philadelphia, 11/27/22
	RECEIVING	
123 yards/115 yards, Marquez Valdes- Scantling/Davante Adams @ Minnesota, 11/21/21	TWO 100-YARD RECEIVERS	143 yards/103 yards, Jaylen Waddle/Tyreek Hill @ Miami, 12/25/22
104 yards, Christian Watson vs. Detroit, 01/08/23	100+ YARDS RECEIVING	143 yards/103 yards, Jaylen Waddle/Tyreek Hill @ Miami, 12/25/22
206 yards, Davante Adams @ Cincinnati, 10/10/21	200+ YARDS RECEIVING	226 yards, Amari Cooper @ Dallas, 10/06/19
* Never Has Happened *	300+ YARDS RECEIVING	* Never Has Happened *
* Never Has Happened *	FIVE TOUCHDOWN RECEPTIONS	* Never Has Happened *

	THE LAST TIME	
4 tds, Sterling Sharpe (1, 36, 30, 5) @ Dallas, 11/24/94	FOUR TOUCHDOWN RECEPTIONS	* Never Has Happened *
3 tds, Christian Watson: (58, 39, 7) vs. Dallas, 11/13/22	THREE TOUCHDOWN RECEPTIONS	3 tds, Vincent Jackson: (23, 5, 29) @ San Diego, 11/06/11
2 tds, Christian Watson: (14, 8) vs. Tennessee, 11/17/22	TWO TOUCHDOWN RECEPTIONS	2 tds, Austin Hooper: (3, 16) vs. Tennessee, 11/17/22
Randall Cobb: (22, 3)/Jordy Nelson: (3, 11) @ Chicago, 09/28/14	TWO PLAYERS WITH TWO TD RECEPTIONS	Hassan Jones (36, 17)/Steven Jordan (23, 2) @ Minnesota, 09/28/86
206 yards, Davante Adams @ Cincinnati, 10/10/21	150+ YARDS RECEIVING	150 yards, CeeDee Lamb vs. Dallas, 11/13/22
10 , Robert Tonyan vs. N.Y. Jets, 10/16/22	10 OR MORE RECEPTIONS	11 , CeeDee Lamb vs. Dallas, 11/13/22
	COMBINED YARDS	
103 yards/344 yards, Aaron Jones/Aaron Rodgers @ Cincinnati, 10/10/21	100-YARD RUSHER AND 300-YARD PASSER	108 yards/307 yards, Christian McCaffrey/Kyle Allen vs. Carolina, 11/10/19
121 yards/341 yards, Davante Adams/Aaron Rodgers vs. Chicago, 12/12/21	100-YARD RECEIVER AND 300-YARD PASSER	143/103 yards/310 yards, Jaylen Waddle/Tyreek Hill/Tua Tagovailoa @ Miami, 12/25/22
138 yards/107 yards, Aaron Jones/Christian Watson vs. Dallas, 11/13/22	100-YARD RUSHER AND 100-YARD RECEIVER	115 yards/150 yards, Tony Pollard/CeeDee Lamb vs. Dallas, 11/13/22
103 yards/344 yards/206 yards, Aaron Jones/Aaron Rodgers Davante Adams @ Cincinnati, 10/10/21	100-YARD RUSHER, 300-YARD PASSER, 100-YARD RECEIVER	108 yards/307 yards/120 yards, Christian McCaffrey/Kyle Allen DJ Moore vs. Carolina, 11/10/19
132 yards/178/128 yards, James Starks/James Jones/Randall Cobb vs. Washington, 09/15/13	100-YARD RUSHER/TWO 100-YARD RECEIVERS	137 yards/116/102 yards, Rob Kelley/Pierre Garcon/Jamison Crowder @ Washington, 11/20/16
123/115 yards/385 yards, Marquez Valdes- Scantling/Davante Adams/Aaron Rodgers @ Minnesota, 11/21/21	TWO 100-YARD RECEIVERS/300-YARD PASSER	143/103 yards/310 yards, Jaylen Waddle/Tyreek Hill/Tua Tagovailoa @ Miami, 12/25/22
	DEFENSE	
75 yards, Darnell Savage: (5:33) (Shotgun) 8-K-Cousins pass short middle intended for 87-T Hockenson INTERCEPTED by 26-D Savage (29-R:Douglas) at 68 25: 26-D Savage for 75 yards, TOUCHDOWN. vs. Minnesota, 01/01/23	INTERCEPTED PASS RETURNED FOR A TOUCHDOWN	40 yards, Jack Jones: (:22) (No Huddle, Shotgun) 12- A.Rodgers pass short right intended for 13-A.Lazard INTERCEPTED by 13-Ja.Jones at GB 40. 13-Ja.Jones for 40 yards, TOUCHDOWM. vs. New England, 10/02/22
14 yards, Preston Smith: (3:20) (Shotgun) 10-M.Trubisky sacked at CHI 11 for -7 yards (55-25mith). FUNBLES (55- Zsmith) (52-25mith), RECOVERD by G8-91-9 Smith at CHI 14. 91-P. Smith for 14 yards, TOUCHDOWN. vs. Chicago, 11/29/20	FUMBLE RETURNED FOR A TOUCHDOWN	15 yards, Desmond Trufant: (14:17) (Shotgun) 12- ARodgers sacked at 68 21 for -9 yards (44-V.Bassley), FUMBLES, (44-V.Bassley), FOVMEED yAT-2:10 Trufant 615, 21-0 Trufant for 15 yards, TOUCHROWN. The Replay Official reviewed the backward pass ruling, and the play- Uphed. The ruling on the field stands. @ Altanta, 09/17/17
Josiah Deguara: (:15) (Punt formation) 6-J. Gillan left end ran ob in End Zone for -3 yards, SAFETY (81-J.Deguara). Penalty on NYG-27-J.Pinnock, Offensive Holding, declined. vS. N.Y. Giants, 1/0/9/22	SAFETY SCORED	Mark Barron: (2:54) 33-A.Jones up the middle tackled in End Zone for -1 yards, SAFETY (26-M.Barron). @ L.A. Rams, 10/28/18
Green Bay 17, Seattle 0 vs. Seattle, 11/14/21	SHUTOUT	Detroit 31, Green Bay 0 vs. Detroit, 12/30/18
* Never Has Happened *	SIX-SACK GAME	* Never Has Happened *
5.0 sk, Vonnie Holliday vs. Buffalo, 12/22/02	FIVE-SACK GAME	5.0 sk, Antwan Odom vs. Cincinnati, 09/20/09
4.0 sk, Kabeer Gbaja-Biamila @ Chicago, 01/02/05	FOUR-SACK GAME	4.0 sk, Chris Clemons @ Seattle, 09/24/12
3.0 sk, Za'Darius Smith vs. Atlanta, 10/05/20	THREE-SACK GAME	3.0 sk, Ezekiel Ansah @ Detroit, 12/31/17
2.0 sk, Preston Smith vs. L.A. Rams, 12/19/22	TWO-SACK GAME	2.0 sk, Aidan Hutchinson vs. Detroit, 01/08/23
* Never Has Happened *	TWO INTERCEPTIONS BY TEAMMATES	Deltha O'Neal: (0, 21)/Odell Thurman: (0, 10) @ Cincinnati, 10/30/05
2 fr, Morgan Burnett @ Detroit, 11/28/13	TWO OPPONENT FUMBLE RECOVERIES	2 fr, Eric Kendricks @ Minnesota, 12/23/19
75t yards, Darnell Savage vs. Minnesota, 01/01/23	70+ YARD INTERCEPTION RETURN	75t yards, William Jackson III vs. Cincinnati, 09/24/17
2 ints, Rudy Ford vs. Dallas, 11/13/22	TWO INTERCEPTIONS	2 ints, Kerby Joseph @ Detroit, 11/06/22
3 ints, Tom Flynn vs. Detroit, 10/28/84	THREE INTERCEPTIONS	3 ints, Vencie Glenn @ Minnesota, 12/27/92
4 ints, Willie Buchanon @ San Diego, 09/24/78	FOUR INTERCEPTIONS	* Never Has Happened *
24 yards, Detroit 40, Green Bay 10 @ Detroit, 11/28/13	LESS THAN 25 RUSHING YARDS	16 yards, Green Bay 20, Tampa Bay 3 @ Tampa Bay, 12/21/14
38 yards, Washington 23, Green Bay 21 @ Washington, 10/23/22	LESS THAN 50 RUSHING YARDS	34 yards, Green Bay 14, Tampa Bay 12 @ Tampa Bay, 09/25/22
82 yards, Green Bay 26, Miami 20 @ Miami, 12/25/22	LESS THAN 100 RUSHING YARDS	79 yards, Green Bay 26, Miami 20 @ Miami, 12/25/22
* Never Has Happened *	LESS THAN 50 NET PASSING YARDS	48 yards, Green Bay 27, Chicago 10 vs. Chicago, 09/18/22
96 yards, Green Bay 24, Carolina 16 vs. Carolina, 12/19/20	LESS THAN 100 NET PASSING YARDS	84 yards, Green Bay 24, L.A. Rams 12 vs. L.A. Rams, 12/19/22
96 yards, Green Bay 24, Carolina 16 vs. Carolina, 12/19/20	LESS THAN 150 NET PASSING YARDS	84 yards, Green Bay 24, L.A. Rams 12 vs. L.A. Rams, 12/19/22
139 yards, Green Bay 23, Minnesota 10 @ Minnesota, 12/23/19	LESS THAN 150 YARDS NET OFFENSE	140 yards, Denver 29, Green Bay 10 @ Denver, 11/01/15

THE LAST TIME

	THE LAST TIME	
156 yards, Green Bay 24, L.A. Rams 12 vs. L.A. Rams, 12/19/22	LESS THAN 200 YARDS NET OFFENSE	198 yards, San Francisco 37, Green Bay 8 @ San Francisco, 11/24/19
156 yards, Green Bay 24, L.A. Rams 12 vs. L.A. Rams, 12/19/22	LESS THAN 300 YARDS NET OFFENSE	291 yards, Detroit 20, Green Bay 16 vs. Detroit, 01/08/23
4 to, Green Bay 41, Minnesota 17 vs. Minnesota, 01/01/23	FORCED THREE-PLUS TURNOVERS	3 to, Detroit 15, Green Bay 9 @ Detroit, 11/06/22
4 to, Indianapolis 34, Green Bay 31 @ Indianapolis, 11/22/20	FORCED FOUR-PLUS TURNOVERS	4 to, Green Bay 41, Minnesota 17 vs. Minnesota, 01/01/23
5 to, Baltimore 23, Green Bay 0 vs. Baltimore, 11/19/17	FORCED FIVE-PLUS TURNOVERS	6 to, Green Bay 38, Seattle 10 vs. Seattle, 12/11/16
2 to, Detroit 20, Green Bay 16 vs. Detroit, 01/08/23	AT LEAST ONE TURNOVER	4 to, Green Bay 41, Minnesota 17 vs. Minnesota, 01/01/23
	SPECIAL TEAMS	
105 yards, Keisean Nixon: 1-6.Joseph kicks 70 yards from MIN 35 to GB -5. 25-K.Nixon for 105 yards, TOUCHDOWN. VS. Minnesota, 01/01/23	KICKOFF RETURNED FOR A TOUCHDOWN	99 yards, Andre Roberts: 2-M.Crosby kicks 64 yards from GB 35 to NYJ 1. 19-A.Roberts for 99 yards, TOUCHDOWN. @ N.Y. Jets, 12/23/18
55 yards, Micah Hyde: (5:04) 6-S.Martin punts 45 yards to B8 45, Center-48-D.Muhlbach. 33-M.Hyde for 55 yards, TOUCHDOWN. vs. Detroit, 12/28/14	PUNT RETURNED FOR A TOUCHDOWN	97 yards, Jakeem Grant Sr.: (1:54) 7-C.Bojorquez punts 47 yards to CHI 3, Center-46-S.Wirtel. 17-J.Grant for 97 yards, TOUCHDOWN. vs. Chicago, 12/12/21
57 yards, Willie Buchanon (Chester Marcol, Kicker) @ New Orleans, 12/17/72	BLOCKED FIELD GOAL RETURNED FOR A TOUCHDOWN	Quinnen Williams: (15:00) 2-M.Crosby 47 yard field goal is BLOCKED (95-Q.Williams), Center-56-J.Coco, Holder-16- P.O'Donnell. vs. N.Y. Jets, 10/16/22
Geronimo Allison: (7:33) 6-M.Wile punt is BLOCKED by 81- G.Allison, Center-47-K.McDermott, RECOVERED by GB-37- J.Jackson at MIN -1. TOUCHDOWN. vs. Minnesota, 09/16/18	BLOCKED PUNT RETURNED FOR A TOUCHDOWN	Micheal Clemons: (5:52) 16-P.0 Donnell punt is BLOCKED by 72-M.Clemons, Center-56-J.Coco, RECOVERED by NV-39- W.Parks at GB 20. 39-W.Parks for 20 yards, TOUCHDOWN, VS. N.Y. Jets, 10/16/22
56 yards, Mason Crosby: (:04) 2-M.Crosby 56 yard field goal is GOOD, Center-56-J.Coco, Holder-16-P.O'Donnell. VS. Minnesota, 01/01/23	MADE FIELD GOAL OF 50 YARDS OR LONGER	55 yards, Matt Gay: (:51) 8-M.Gay 55 yard field goal is GOOD, Center-42-M.Orzech, Holder-11-R.Dixon. vS. L.A. Rams, 12/19/22
47 yards, Mason Crosby: (15:00) 2-M.Crosby 47 yard field goal is BLOCKED (95-0.Williams), Center-56-J.Coco, Holder-16- P.O'Donnell. vs. N.Y. Jets, 10/16/22	BLOCKED FIELD GOAL	40 yards, Cairo Santos: (11:44) 2-C.Santos 40 yard field goal is BLOCKED (94-D.Lowry), Center-48-P.Scales, Holder-16- T.Gill. @ Chicago, 12/04/22
Pat O'Donnell: (11:59) 16-P.O'Donnell punt is BLOCKED by 44-J.Metellus, Center-56-J.Coco, recovered by GB-6-D.Leavitt at GB 4. 6-D.Leavitt to GB 1 for -3 yards (91-P.Jones). VS. Minnesota, 01/01/23	BLOCKED PUNT	Matt Wile: (7:33) 6-M. Wile punt is BLOCKED by 81-G. Allison, Center-47-K.McDermott, RECOVERED by GB-37-J.Jackson at MIN -1. TOUCHDOWN, vs. Minnesota, 09/16/18
Green Bay 40, Tennessee 14 VS. Tennessee, 12/27/20	NO PUNTS	Green Bay 24, Washington 10 vs. Washington, 10/24/21
Mason Crosby: 2-M.Crosby extra point is No Good, Wide Right, Center-56-J.Coco, Holder-16-P.O'Donnell. @ Philadelphia, 11/27/22	MISSED POINT AFTER TOUCHDOWN ATTEMPT	Matt Gay: 8-M.Gay extra point is No Good, Wide Right, Center-42-M.Orzech, Holder-11-R.Dixon. VS. L.A. Rams, 12/19/22
Dan Bailey [Tony Brown blocked]: 5-D.Bailey extra point is Blocked (28-T.Brown), Center-S8-A.Cutting, Holder-2- B.Colquitt. vs. Minnesota, 09/15/19	POINT AFTER TOUCHDOWN ATTEMPT BLOCKED	Mason Crosby [Denico Autry blocked]: 2-M.Crosby extra point is Biocked (96-D.Autry), Center-56-J.Coco, Holder-16- P.O'Donnell. DEFENSIVE TWO-POINT ATTEMPT. 53-D.Cole recovered the blocked kick. ATTEMPT FAILS. vs. Tennessee, 11/17/22
Jermaine Whitehead: 2-M.Crosby kicks onside 14 yards from 38 35 to 68 49. RECOVERED by GB-35-J.Whitehead. @ Detroit, 12/31/17	SUCCESSFUL ONSIDE KICK	Khalil Herbert: 2-C.Santos kicks onside 19 yards from CHI 35 to GB 46. RECOVERED by CHI-24-K.Herbert. VS. Chicago, 12/12/21
4 fg, Mason Crosby: (36, 46, 28, 26) @ Miami, 12/25/22	FOUR FIELD GOALS	4 fg, Rodrigo Blankenship: (37, 32, 43, 39) @ Indianapolis, 11/22/20
5 fg, Mason Crosby: (37, 40, 31, 48, 36) vs. Minnesota, 09/16/18	FIVE FIELD GOALS	5 fg, Matt Prater: (26, 22, 41, 51, 54) vs. Detroit, 10/14/19
* Never Has Happened *	SIX FIELD GOALS	* Never Has Happened *
56 yards, Mason Crosby: (:04) 2-M.Crosby 56 yard field goal is GOOD, Center-56-J.Coco, Holder-16-P.O'Donnell. VS. Minnesota, 01/01/23	50-59 YARD FIELD GOAL	55 yards, Matt Gay: (:51) 8-M.Gay 55 yard field goal is GOOD, Center-42-M.Orzech, Holder-11-R.Dixon. VS. L.A. Rams, 12/19/22
* Never Has Happened *	60+ YARD FIELD GOAL	63 yards, David Akers: (:02) 2-D.Akers 63 yard field goal is GOOD, Center-86-B.Jennings, Holder-4-A.Lee. vS. San Francisco, 09/09/12
3 fg, Mason Crosby: (22, 49, 48) vs. Detroit, 01/08/23	THREE FIELD GOALS	3 fg, Joey Slye: (22, 31, 19) @ Washington, 10/23/22
65 yards, Trevor Davis @ Cleveland, 12/10/17	50-69 YARD PUNT RETURN	62t yards, Devin Hester @ Chicago, 09/27/10
75t yards, Micah Hyde vs. Philadelphia, 11/16/14	70-89 YARD PUNT RETURN	73t yards, Jalen Reagor vs. Philadelphia, 12/06/20
93t yards, Micah Hyde @ Minnesota, 10/27/13	90+ YARD PUNT RETURN	97t yards, Jakeem Grant Sr. vs. Chicago, 12/12/21
52 yds, Pat O'Donnell vs. N.Y. Jets, 10/16/22	60-69 YARD PUNT	68 yds, Tress Way @ Washington, 10/23/22
72 yds, Pat O'Donnell vs. Chicago, 09/18/22	70+ YARD PUNT	73 yds, Jon Ryan @ Seattle, 09/24/12
10 punts, Jon Ryan vs. New England, 11/19/06	PUNTED 10+ TIMES	10 punts, Chris Kluwe vs. Minnesota, 12/21/06
52 yards, Keisean Nixon vs. L.A. Rams, 12/19/22	50-69 YARD KICKOFF RETURN	68 yards, Trenton Cannon @ San Francisco, 09/26/21
70 yards, Jeff Janis @ Minnesota, 11/22/15	70-89 YARD KICKOFF RETURN	71 yards, Jamal Agnew @ Detroit, 12/13/20

	THE LAST TIME	
05t yards, Keisean Nixon vs. Minnesota, 01/01/23	90+ YARD KICKOFF RETURN TEAM/MISCELLANEOUS	99t yards, Andre Roberts @ N.Y. Jets, 12/23/18
115 yards, Dallas 421, Green Bay 415 vs. Dallas, 1/13/22	400+ TOTAL YARDS OF OFFENSE	409 yards, Chicago 409, Green Bay 357 @ Chicago, 12/04/22
522 yards, Green Bay 522, Minnesota 382 @ Ainnesota, 09/13/20	500+ TOTAL YARDS OF OFFENSE	500 yards, Philadelphia 500, Green Bay 342 @ Philadelphia, 11/27/22
FT: (5:33) (Shotgun) K Cousins pass short middle intended for Hockenson INTERCEPTED by D Savage (R Douglas) at 68 25. Savage for 73 yarks, TOUCHOOWN DEF: (2:48) (Shotgun) Rodgers pass deep right to R Tonyan for 21 yards, OUCHOWN.DEF: (5:30) A Rolong thatched for 2 yards, OUCHOWN.DEF: (5:31) A Rodgers scrambles right end for 2 ands, TOUCHOOWN.DEF: G.Joseph kick 70 yards from MIN 35 o 68 -5. K.Nixon for 105 yards, TOUCHOOWN, VS. Alinnesota, 01/01/23	TOUCHDOWN ON OFFENSE, DEFENSE AND SPECIAL TEAMS	ST: (4:20) (Sholgun) J.Freeman pass short right to S.Stroughter for 7 yards, TOUCHOUWN ST: (8:20) (Sholgun) J.Freeman pass short right to D.Ward for 6 yards, TOUCHOOWNST: (11:44) (Shotgun) J.Freeman pass short left to K.Winslow for 7 yards, TOUCHOUWD DEF: (5:2) (Sholgun) A.Rodgers pass deep left intended for D.Driver INTERCEPTED by T.Jackson at (8 35, T.Jackson for 35 yards, TOUCHOOWN OF: (1:20) (Point formation) J.Kapinos punt is BLOCKED by G.Hayes, Center- B.Goode, RECOVERED by T-B. Raber at G8 31. R. Barber for 31 yards, TOUCHOWN. @ Tampa Bay, 11/08/09
Aaron Rodgers: TWO-POINT CONVERSION ATTEMPT. 12- LRodgers pass to 89-M.Lewis is complete. ATTEMPT JUCCEEDS. @ Chicago, 12/04/22	MADE TWO-POINT CONVERSION	Jamaal Williams: (Run formation) TWO-POINT CONVERSION ATTEMPT. 30-Ja. Williams rushes left end. ATTEMPT SUCCEEDS. @ Detroit, 11/06/22
Aaron Rodgers: (Pass formation) TWO-POINT CONVERSION ITTEMPT. 12-A.Rodgers pass to 13-A.Lazard is incomplete. ITTEMPT FAILS. @ Detroit, 11/06/22	FAILED TWO-POINT CONVERSION	Tom Brady: TWO-POINT CONVERSION ATTEMPT. 12-T.Brady pass to 17-R.Gage is incomplete. ATTEMPT FAILS. @ Tampa Bay, 09/25/22
Green Bay 53, Philadelphia 20 vs. Philadelphia, 11/16/14	50+ POINTS	New Orleans 51, Green Bay 29 @ New Orleans, 11/24/08
Green Bay 41, Minnesota 17 VS. Minnesota, 01/01/23	40+ POINTS	Philadelphia 40, Green Bay 33 @ Philadelphia, 11/27/22
ireen Bay 31, Dallas 28 vs. Dallas, 11/13/22	OVERTIME WIN	Indianapolis 34, Green Bay 31 @ Indianapolis, 11/22/20
ndianapolis 34, Green Bay 31 @ Indianapolis, 11/22/20	OVERTIME LOSS	Green Bay 31, Dallas 28 vs. Dallas, 11/13/22
Ainnesota 29, Green Bay 29 vs. Minnesota, 09/16/18	OVERTIME TIE	Minnesota 29, Green Bay 29 vs. Minnesota, 09/16/18
reen Bay 21, Carolina 0 vs. Carolina, 10/19/14	20 FIRST-QUARTER POINTS	Tennessee 21, Green Bay 0 @ Tennessee, 11/13/16
ireen Bay 21, Chicago 0 vs. Chicago, 09/18/22	20 SECOND-QUARTER POINTS	Chicago 24, Green Bay 21 VS. Chicago, 12/12/21
ireen Bay 20, Minnesota 0 @ Minnesota, 10/23/11	20 THIRD-QUARTER POINTS	Arizona 21, Green Bay 8 @ Arizona, 12/27/15
ireen Bay 21, Chicago 3 vs. Chicago, 09/09/18	20 FOURTH-QUARTER POINTS	Minnesota 24, Green Bay 14 @ Minnesota, 09/13/20
ireen Bay 17, Seattle 0 vs. Seattle, 11/14/21	SHUTOUT AT HOME	Detroit 31, Green Bay 0 vs. Detroit, 12/30/18
ireen Bay 9, N.Y. Jets 0 @ N.Y. Jets, 10/31/10	SHUTOUT ON THE ROAD	* Never Has Happened *
ireen Bay 31, Dallas 28 vs. Dallas, 11/13/22	OVERTIME WIN AT HOME	Miami 23, Green Bay 20 vs. Miami, 10/17/10
areen Bay 25, Cincinnati 22 @ Cincinnati, 10/10/21	OVERTIME WIN ON THE ROAD	Indianapolis 34, Green Bay 31 @ Indianapolis, 11/22/20
2 pen, Green Bay 31, Detroit 24 @ Detroit, 12/13/20	10 PENALTIES	11 pen, Green Bay 34, Dallas 24 @ Dallas, 10/06/19
) pen, Detroit 37, Green Bay 30 @ Detroit, 01/09/22	NO PENALTIES	0 pen, Tampa Bay 38, Green Bay 10 @ Tampa Bay, 10/18/20
) to, Green Bay 41, Minnesota 17 vs. Minnesota,)1/01/23	NO TURNOVERS	0 to, Detroit 20, Green Bay 16 vs. Detroit, 01/08/23
i td, Green Bay 24, L.A. Rams 12 433) (Shotgun) A.Dillon up the middle for 8 yards, OUCHDOWN. 8/09) A.Dillon right tackle for 1 yard, TOUCHDOWN. 236) (Shotgun) A.Rodgers pass short left to J.Jones for 7 yards, TOUCHDOWN. vs. L.A. Rams, 2/19/22	THREE TOTAL TOUCHDOWNS	3 td, Bulfalo 27, Green Bay 17 (3:40) J.Allen pass short left to D.Khox for 1 yard, DUCHDOWM. (15:00) (Shotgun) J.Allen pass deep roluchDOWM [J.Red], for 26 yards, TOUCHDOWM [J.Red], (2:00) I.McKenze left end for 7 yards, TOUCHDOWN. 68 buffano, 1 yards, TOUCHDOWN. 68 buffano, 1 yards,
Itd, Philadelphia 40, Green Bay 33 6:51) A Dilion left guard for 20 yards, 00CHDOWN. 3:16) A Rodgers pass short middle to R.Cobb for 11 ards, TOUCHDOWN. 7:80) (Shofgun) A Rodgers pass deep middle to J.Jones for 23 yards, TOUCHDOWN. 9:10) J.Love pass Shoft Tidle to C.Watson for 63 ards, TOUCHDOWN. @ Philadelphia, 11/27/22	FOUR TOTAL TOUCHDOWNS	4 td, Tennessee 27, Green Bay 17 (10:36) (Shotgun) R.Tannehill pass short left to D.Hilliard for 14 yards, TOUCHDOWN. (:36) D.Henry left tackle for 4 yards, TOUCHDOWN. (5:21) (Shotgun) D.Henry pass short middle to A.Hooper for 3 yards, TOUCHDOWN. (15:00) (Shotgun) R.Tannehill pass deep middle to A.Hooper for 16 yards, TOUCHDOWN.
l1:16 TOP, Green Bay 43, Minnesota 34 @ /linnesota, 09/13/20	OVER 40:00 TIME OF POSSESSION (NON-OT)	40:26 TOP, Detroit 40, Green Bay 10 @ Detroit, 11/28/13
Chicago, 12/04/22	NO SACKS/NO INTERCEPTIONS ALLOWED	@ New Orleans, 09/12/21
7, 7, 14, 7 Points), Green Bay 35, Detroit 17 vs. Detroit, 09/20/21	SCORE TOUCHDOWN IN EACH QUARTER	(7, 7, 6, 7 Points), Tennessee 27, Green Bay 17 vs. Tennessee, 11/17/22
31 (first half), Green Bay 34, Detroit 27 vs. Detroit, 19/25/16	30 ONE-HALF POINTS	35 (first half), Tennessee 47, Green Bay 25 @ Tennessee, 11/13/16

TRANSACTIONS BY DATE

			The manual of the
DATE		PLAYER	TRANSACTION
1/25	QB	Kurt Benkert	Signed
1/25	WR	Chris Blair	Signed
1/25 1/25	CB QB	Kabion Ento	Signed
1/25	S	Danny Etling Innis Gaines	Signed Signed
1/25	LB	La'Darius Hamilton	Signed
1/25	C	Michal Menet	Signed
1/25	K	JJ Molson	Signed
1/25	T/G	Cole Van Lanen	Signed
1/25	LB	Ray Wilborn	Signed
1/26	WR	Rico Gafford	Signed
1/26	CB	Kiondre Thomas	Signed
1/27	DL	Jack Heflin	Signed
2/7	TE	Alizé Mack	Signed
2/22	К	Dominik Eberle	Signed
3/14	LB	Za'Darius Smith	Released
3/14	G/T	Billy Turner	Released
3/14	LB	Preston Smith	Signed contract extension
3/15	QB	Aaron Rodgers	Signed contract extension
3/17	LB	De'Vondre Campbell	Re-signed
3/18	P	Pat O'Donnell	Signed
3/18	WR	Davante Adams	Traded to the Las Vegas Raiders in exchange for a 2022 first-round pick and a second-round pick
3/21	CB	Rasul Douglas	Re-signed
3/21	TE	Robert Tonyan	Re-signed
3/23	DL	Jarran Reed	Signed
3/26	CB	Keisean Nixon	Signed
4/14	WR	Sammy Watkins	Signed
5/6	RB	BJ Baylor	Signed
5/6	LB	Caliph Brice	Signed
5/6	LB	Ellis Brooks	Signed
5/6	DL	Akial Byers	Signed
5/6 5/6	S WR	Tariq Carpenter	Signed Signed
5/6	LB	Danny Davis Kingsley Enagbare	Signed
5/6	DL	Jonathan Ford	Signed
5/6	RB	Tyler Goodson	Signed
5/6	T	Jahmir Johnson	Signed
5/6	T	Caleb Jones	Signed
5/6	LB	Chauncey Manac	Signed
5/6	G	George Moore	Signed
5/6	DL	Hauati Pututau	Signed
5/6	T/G	Sean Rhyan	Signed
5/6	С	Cole Schneider	Signed
5/6	S	Tre Sterling	Signed
5/6	CB	Raleigh Texada	Signed
5/6	WR	Samori Toure	Signed
5/6	LB	Quay Walker	Signed
5/6	DL	Devonte Wyatt	Signed
5/9	LB	Kobe Jones	Signed
5/9	T	Rasheed Walker	Signed
5/12	WR	Chris Blair	Released
5/12 5/18	TE T	Eli Wolf Jahmir Johnson	Claimed off waivers from the Indianapolis Colts Released
5/18	CB	Jaire Alexander	Signed contract extension
5/18	LS	Jack Coco	Signed
5/18	T	Yosh Nijman	Re-signed
5/20	ĸ	JJ Molson	Released
5/25	DL	Chris Slayton	Claimed off waivers from the San Francisco 49ers
5/26	WR	Romeo Doubs	Signed
5/26	OL	Zach Tom	Signed
6/13 6/14	WR K	Allen Lazard Gabe Brkic	Re-signed Claimed off waivers from the Minnesota Vikings
6/14	К	Dominik Eberle	Released
6/17	QB	Kurt Benkert	Released
7/20	WR	Christian Watson	Signed
		Sal Cannella	Signed
	TE		
7/21	TE	Eli Wolf	Released
7/21 7/22 7/25			Released Signed

Me	-	DATE	
7/26	WR	Osirus Mitchell	Signed
7/26	DL	Hauati Pututau	Released
7/26	S	Tre Sterling	Released
7/26	CB	Raleigh Texada	Released
7/26	CB	Donte Vaughn	Signed
7/27	LB	Caliph Brice	Released
7/28	WR	Ishmael Hyman	Signed
8/10	S	Micah Abernathy	Signed
8/10	WR	Osirus Mitchell	Released
8/10	RB	Dexter Williams	Signed
8/10	LS	Steven Wirtel	Released
8/14 8/14	K	Ramiz Ahmed Gabe Brkic	Signed Released
8/15	C	Cole Schneider	Released
8/15	CB	Donte Vaughn	Released
8/16	RB	BJ Baylor	Released
8/16	TE	Nate Becker	Claimed off waivers from the Carolina Panthers
8/16	LB	Ellis Brooks	Released
8/16	TE	Dominique Dafney	Released
8/16	G	George Moore	Released
8/16	LB	Randy Ramsey	Released
8/17	S	De'Vante Cross	Signed
8/17	WR	Malik Taylor	Released
8/18 8/21	WR C	Travis Fulgham	Claimed off waivers from the Denver Broncos
		Ty Clary	Released
8/21 8/23	LB WR	Chauncey Manac Danny Davis	Released Released
8/23	RB	Kylin Hill	Placed on reserve/PUP list
8/23	S	Vernon Scott	Released
8/24	T/G	Cole Van Lanen	Traded to the Jacksonville Jaguars
8/28	LB	Ty Summers	Released
8/30	K	Ramiz Ahmed	Released
8/30	TE	Nate Becker	Waived/Injured
8/30	DL	Akial Byers	Waived/Injured
8/30	TE	Sal Cannella	Released
8/30	S	De'Vante Cross	Released
8/30	S	Shawn Davis	Waived/Injured
8/30	CB	Kabion Ento	Released
8/30	QB	Danny Etling	Released
8/30	WR	Travis Fulgham	Released
8/30	CB S	Rico Gafford	Released
8/30 8/30	RB	Innis Gaines Tyler Goodson	Waived/Injured Released
8/30	LB	La'Darius Hamilton	Released
8/30	DL	Jack Heflin	Released
8/30	WR	Ishmael Hyman	Waived/Injured
8/30	Т	Caleb Jones	Released
8/30	LB	Kobe Jones	Released
8/30	TE	Alizé Mack	Waived/Injured
8/30	C	Michal Menet	Released
8/30	DL	Chris Slayton	Released
8/30	RB	Patrick Taylor	Released
8/30	CB	Kiondre Thomas	Released
8/30	LB	Ray Wilborn	Released
8/30	RB	Dexter Williams	Released
8/30	WR	Juwann Winfree	Released
8/31	S	Micah Abernathy	Released
8/31	QB	Danny Etling	Signed to practice squad
8/31	S	Rudy Ford	Signed
8/31	WR	Travis Fulgham	Signed to practice squad
8/31	CB	Rico Gafford	Signed to practice squad
8/31 8/31	RB LB	Tyler Goodson La'Darius Hamilton	Signed to practice squad Signed to practice squad
8/31	DL	Jack Heflin	Signed to practice squad
8/31	T	Caleb Jones	Signed to practice squad
8/31	LB	Kobe Jones	Signed to practice squad
8/31	DL	Chris Slayton	Signed to practice squad
8/31	RB	Patrick Taylor	Signed to practice squad
8/31	CB	Kiondre Thomas	Signed to practice squad
8/31	LB	Ray Wilborn	Signed to practice squad
9/1	TE	Shaun Beyer	Signed to practice squad
9/1	CB	Benjie Franklin	Signed to practice squad
9/1	WR	Juwann Winfree	Signed to practice squad

TRANSACTIONS BY DATE

9/2	S	Micah Abernathy	Signed to practice squad
9/2	CB	Rico Gafford	Released from practice squad
9/5	К	Ramiz Ahmed	Signed to practice squad
9/11	S	Micah Abernathy	Elevated from the practice squad to the active roster for gameday
9/11	WR	Juwann Winfree	Elevated from the practice squad to the active roster for gameday
9/13	LB	Krys Barnes	Placed on injured reserve
9/13	Т	Caleb Jones	Signed to active roster from practice squad
9/14	S	Mike Brown	Signed to practice squad
9/17	RB	Patrick Taylor	Elevated from the practice squad to the active roster for gameday
9/20	WR	Travis Fulgham	Released from practice squad
9/20	LB	DQ Thomas	Signed to practice squad
9/22	S	Mike Brown	Released from practice squad
9/22	WR	Travis Fulgham	Signed to practice squad
9/24	RB	Patrick Taylor	Signed to active roster from practice squad
9/24	WR	Sammy Watkins	Placed on injured reserve
9/24	WR	Juwann Winfree	Elevated from the practice squad to the active roster for gameday
9/28	CB	Corey Ballentine	Signed to practice squad
10/1	Т	Caleb Jones	Placed on reserve/non-football illness
10/1	CB	Kiondre Thomas	Elevated from the practice squad to the active roster for gameday
10/4	LB	Eric Wilson	Signed off the New Orleans Saints' practice squad
10/15	LB	Tipa Galeai	Placed on injured reserve
10/15	WR	Juwann Winfree	Elevated from the practice squad to the active roster for gameday
10/18	CB	Benjie Franklin	Released from practice squad
10/18		Innis Gaines	Signed to practice squad
10/18	Т	Luke Tenuta	Claimed off waivers from the Indianapolis Colts
10/18	LB	Ray Wilborn	Released from practice squad
10/19	WR	Kawaan Baker	Signed to practice squad
10/22	WR	Randall Cobb	Placed on injured reserve
10/22	LB	La'Darius Hamilton	Elevated from the practice squad to the active roster for gameday
10/22	C/G	Jake Hanson	Placed on injured reserve
10/22		Sammy Watkins	Activated off injured reserve
10/25	TE	Josh Babicz	Signed to practice squad
10/25	TE	Shaun Beyer	Released from practice squad
10/29		Innis Gaines	Elevated from the practice squad to the active roster for gameday
10/29	LB	Kobe Jones	Elevated from the practice squad to the active roster for gameday
11/1	LB	Kobe Jones	Released from practice squad
11/1	RB	Patrick Taylor	Released
11/2	RB	Kylin Hill	Activated off reserve/physically unable to perform
11/3	RB	Patrick Taylor	Signed to practice squad
11/5	LB	Krys Barnes	Activated off injured reserve
11/8	WR	Kawaan Baker	Released from practice squad
11/9	WR	Jeff Cotton	Signed to practice squad
11/9	LB	Rashan Gary	Placed on injured reserve

11/10	S	Johnathan Abram	Claimed off waivers from the Las Vegas Raiders
11/12	K	Ramiz Ahmed	Elevated from the practice squad to the active roster for gameday
11/12	CB	Corey Ballentine	Signed to active roster from practice squad
11/12	LB	La'Darius Hamilton	Elevated from the practice squad to the active roster for gameday
11/12		Eric Stokes	Placed on injured reserve
11/15		Kylin Hill	Released
11/15		Amari Rodgers	Released
11/15		Patrick Taylor	Signed to active roster from practice squad
11/15		Tim Ward	Signed to practice squad
11/15		Dede Westbrook	Signed to practice squad
11/17		Randall Cobb	Activated off injured reserve
11/17		La'Darius Hamilton	Elevated from the practice squad to the active roster for gameday
11/23		Patrick Taylor	Released
11/24		Justin Hollins	Claimed off waivers from the Los Angeles Rams
11/25		Josh Babicz	Released from practice squad
11/25	.,	Sean Rhyan	Placed on reserve/suspended
11/25		Patrick Taylor	Signed to practice squad
11/26		Innis Gaines	Elevated from the practice squad to the active roster for gameday
11/26		Patrick Taylor	Elevated from the practice squad to the active roster for gameday
11/29	-	Johnathan Abram	Released
11/29	-	Innis Gaines	Signed to active roster from practice squad
11/29	TE	Nick Guggemos	Signed to practice squad
12/3	S	Micah Abernathy	Elevated from the practice squad to the active roster for gameday
12/3	RB	Patrick Taylor	Elevated from the practice squad to the active roster for gameday
12/13		Jean Delance	Signed to practice squad
12/13		Jack Heflin	Released from practice squad
12/13		Michal Menet	Signed to practice squad
12/13		Dede Westbrook	Released from practice squad
12/14		Caleb Jones	Activated off reserve/non-football illness
12/19		Patrick Taylor	Signed to active roster from practice squad
12/19		Sammy Watkins	Released
12/23		Elgton Jenkins	Signed contract extension
12/27		Tipa Galeai	Released from injured reserve
12/27		Dean Lowry	Placed on injured reserve
12/27		Bo Melton	Signed off the Seattle Seahawks' practice squad
12/31	S	Micah Abernathy	Signed to Atlanta Falcons active roster
12/31		Ramiz Ahmed	Elevated from the practice squad to the active roster for gameday
12/31		Tyler Goodson	Elevated from the practice squad to the active roster for gameday
1/3	TE	Austin Allen	Signed to practice squad
1/3	Κ	Matt Ammendola	Signed to practice squad

TRANSACTIONS BY PLAYER

Abernathy, Micah - S

8/10/22 Signed 8/31/22 Released 9/2/22 Signed to practice squad 9/11/22 Elevated from the practice squad to the active roster for gameday 12/3/22 Elevated from the practice squad to the active roster for gameday 12/31/22 Signed to Atlanta Falcons' active roster

Abram, Johnathan - S

11/10/22 Claimed off waivers from the Las Vegas Raiders 11/29/22 Released

Adams, Davante - WR

3/18/22 Traded to the Las Vegas Raiders in exchange for a 2022 first-round pick and a second-round pick

Ahmed, Ramiz - K

8/14/22 Signed 8/30/22 Released 9/5/22 Signed to practice squad 11/12/22 Elevated from the practice squad to the active roster for gameday 12/31/22 Elevated from the practice squad to the active roster for gameday

Alexander, Jaire - CB 5/18/22 Signed contract extension

Allen, Austin - TE 1/3/23 Signed to practice squad 1/10/23 Signed

Ammendola, Matt - K 1/3/23 Signed to practice squad

Babicz, Josh - TE 10/25/22 Signed to practice squad 11/25/22 Released from practice squad

Baker, Kawaan - WR 10/19/22 Signed to practice squad 11/8/22 Released from practice squad

Ballentine, Corey - CB 9/28/22 Signed to practice squad 11/12/22 Signed to active roster from practice squad

Barnes, Krys - LB 9/13/22 Placed on injured reserve 11/5/22 Activated off injured reserve

Baylor, BJ - RB 5/6/22 Signed 8/16/22 Released

Becker, Nate - TE 8/16/22 Claimed off waivers from Davis, Shawn - S the Carolina Panthers 8/30/22 Waived/Injured

Benkert, Kurt - QB 1/25/22 Signed 6/17/22 Released

Beyer, Shaun - TE 9/1/22 Signed to practice squad 10/25/22 Released from practice squad

Blair, Chris - WR 1/25/22 Signed 5/12/22 Released

Brice, Caliph - LB 5/6/22 Signed 7/27/22 Released

Brkic, Gabe - K 6/14/22 Claimed off waivers from the Minnesota Vikings 8/14/22 Released

Brooks, Ellis - LB 5/6/22 Signed 8/16/22 Released

Brown, Mike - S 9/14/22 Signed to practice squad 9/22/22 Released from practice herins

Bvers, Akial - DL 5/6/22 Signed 8/30/22 Waived/Injured

Campbell, De'Vondre - LB 3/17/22 Re-signed

Cannella, Sal - TE 7/21/22 Signed 8/30/22 Released

Carpenter, Tariq - S 5/6/22 Signed

Clary, Ty - C 7/26/22 Signed 8/21/22 Released

Cobb. Randall - WR 10/22/22 Placed on injured reserve 11/17/22 Activated off injured reserve

Coco, Jack - LS 5/18/22 Signed

Cotton, Jeff - WR 11/9/22 Signed to practice squad 1/10/23 Signed

Cross, De'Vante - S 8/17/22 Signed 8/30/22 Released

Dafney, Dominique - TE 8/16/22 Released

Davis, Danny - WR 5/6/22 Signed 8/23/22 Released

8/30/22 Waived/Injured

Delance, Jean - T 12/13/22 Signed to practice squad 1/10/23 Signed

Doubs, Romeo - WR 5/26/22 Signed

Douglas, Rasul - CB 3/21/22 Re-signed

Eberle, Dominik - K 2/22/22 Signed 6/14/22 Released

Enagbare, Kingsley - LB 5/6/22 Signed

Ento, Kabion - CB 1/25/22 Signed 8/30/22 Released

Etling, Danny - QB 1/25/22 Signed

8/30/22 Released 8/31/22 Signed to practice squad 1/10/23 Signed

Ford, Jonathan - DL 5/6/22 Signed

Ford, Rudy - S 8/31/22 Signed

Ford, Tyrell - CB 1/10/23 Signed

Franklin, Beniie - CB

9/1/22 Signed to practice squad 10/18/22 Released from practice squad 1/10/23 Signed

Fulgham, Travis - WR

8/18/22 Claimed off waivers from the Denver Broncos 8/30/22 Released 8/31/22 Signed to practice squad 9/20/22 Released from practice

squad 9/22/22 Signed to practice squad

Gafford, Rico - WR

1/26/22 Signed 8/30/22 Released 8/31/22 Signed to practice squad 9/2/22 Released from practice squad

Gaines, Innis - S 1/25/22 Signed 8/30/22 Waived/Injured 10/18/22 Signed to practice squad 10/29/22 Elevated from the practice squad to the active roster for gameday 11/26/22 Elevated from the practice squad to the active roster for gameday 11/29/22 Signed to active roster from practice squad

Galeai, Tipa - LB

10/15/22 Placed on injured reserve 12/27/22 Released from injured reserve

Gary, Ras 11/9/22	h an - LB Placed on injured reserve
Goodson, 5/6/22 8/30/22 8/31/22	Tyler - RB Signed Released Signed to practice squad
12/31/22	Elevated from the prac- tice squad to the active roster for gameday Signed
	-
Guggemo: 11/29/22	s, Nick - TE Signed to practice squad
1/10/23	Signed
Hamilton,	
1/25/22	Signed
8/30/22	Released
8/31/22	Signed to practice squad
10/22/22	Elevated from the prac- tice squad to the active roster for gameday
11/12/22	Elevated from the prac- tice squad to the active roster for gameday
11/17/22	Elevated from the prac- tice squad to the active roster for gameday
1/10/23	Signed
Hanson, Ja 10/22/22	ake - C/G Placed on injured
10/22/22	reserve
Heflin, Jac	k - DI
1/27/22	Signed
8/30/22	Released
8/31/22	Signed to practice squad
12/13/22	Released from practice squad
Hill, Kylin	- RB
8/23/22	Placed on reserve/PUP
8/23/22 11/2/22	Activated off reserve/
11/15/22	PUP Released

Hollins, Justin - LB 11/24/22 Claimed off waivers from the Los Angeles Rams

Hyman, Ishmael - WR 7/28/22 Signed 8/30/22 Waived/Injured

Jenkins, Elgton - G/T 12/23/22 Signed contract extension

Johnson, Jahmir - T 5/6/22 Signed 5/18/22 Released Jones, Caleb - T 5/6/22 Signed 8/30/22 Released 8/31/22 Signed to practice squad 9/13/22 Signed to active roster from practice squad 10/1/22 Placed on reserve/ non-football illness 12/14/22 Activated off reserve/ non-football illness Jones, Kobe - LB 5/9/22 Signed 8/30/22 Released 8/31/22 Signed to practice squad 10/29/22 Elevated from the practice squad to the active roster for gameday 11/1/22 Released from practice squad Lazard. Allen - WR 6/13/22 Re-signed Leavitt. Dallin - S 7/25/22 Signed Lowry, Dean - DL 12/27/22 Placed on injured reserve Mack, Alizé - TE 2/7/22 Signed 8/30/22 Waived/Injured Manac, Chauncey - LB 5/6/22 Signed 8/21/22 Released

Melton, Bo - WR 12/27/22 Signed off the Seattle Seahawks' practice squad

Menet, Michal - C 1/25/22 Signed 8/30/22 Released 12/13/22 Signed to practice squad

Mitchell, Osirus - WR 7/26/22 Signed 8/10/22 Released

Molson, JJ - K 1/25/22 Signed 5/20/22 Released

Moore, George - G 5/6/22 Signed 8/16/22 Released

Nijman, Yosh - T 5/18/22 Re-signed

Nixon, Keisean - CB 3/26/22 Signed

O'Donnell, Pat - P 3/18/22 Signed

Pututau, Hauati - DL 5/6/22 Signed 7/26/22 Released Ramsey, Randy - LB 8/16/22 Released Reed, Jarran - DL 3/23/22 Signed Rhyan, Sean - T/G 5/6/22 Signed 11/25/22 Placed on reserve/sus-

11/25/22 Placed on reserve/suspended

Rodgers, Aaron - QB 3/15/22 Signed contract extension

Rodgers, Amari - WR 11/15/22 Released

Schneider, Cole - C 5/6/22 Signed 8/15/22 Released

Scott, Vernon - S 8/23/22 Released

Slayton, Chris - DL 5/25/22 Claimed off waivers from the San Francisco 49ers 8/30/22 Released 8/31/22 Signed to practice squad 1/10/23 Signed

Smith, Preston - LB 3/14/22 Signed contract extension

Smith, Za'Darius - LB 3/14/22 Released

Sterling, Tre - S 5/6/22 Signed 7/26/22 Released

Stokes, Eric - CB 11/12/22 Placed on injured reserve

Summers, Ty - LB 8/28/22 Released

Taylor, Malik - WR 8/17/22 Released

Taylor, Patrick - RB 8/30/22 Released 8/31/22 Signed to practice squad 9/17/22 Elevated from the practice squad to the active roster for gameday 9/24/22 Signed to active roster from practice squad 11/1/22 Released 11/3/22 Signed to practice squad 11/15/22 Signed to active roster from practice squad 11/23/22 Released 11/25/22 Signed to practice squad 11/26/22 Elevated from the practice squad to the active roster for gameday 12/3/22 Elevated from the practice squad to the active roster for gameday 12/19/22 Signed to active roster from practice squad

Tenuta, Luke - T

10/18/22 Claimed off waivers from the Indianapolis Colts

Texada, Raleigh - CB 5/6/22 Signed 7/26/22 Released

Thomas, DQ - LB

1/26/22 Signed 9/20/22 Signed to practice squad

Thomas, Kiondre - CB

1/26/22 Signed 8/30/22 Released 8/31/22 Signed to practice squad 10/1/22 Elevated from the practice squad to the active roster for gameday 1/10/23 Signed

Tom, Zach - OL 5/26/22 Signed

Tonyan, Robert - TE 3/21/22 Re-signed

Toure, Samori - WR 5/6/22 Signed

Turner, Billy - G/T 3/14/22 Released

Van Lanen, Cole - T/G 1/25/22 Signed 8/24/22 Traded to the

Jacksonville Jaguars

Vaughn, Donte - CB 7/26/22 Signed

8/15/22 Released

Walker, Quay - LB 5/6/22 Signed

Walker, Rasheed - T 5/9/22 Signed

Ward, Tim - LB 11/15/22 Signed to practice

squad

Watkins, Sammy - WR

4/14/22 Signed 9/24/22 Placed on injured reserve 10/22/22 Activated off injured reserve 12/19/22 Released

Watson, Christian - WR 7/20/22 Signed

Westbrook, Dede - WR

11/15/22 Signed to practice squad 12/13/22 Released from practice squad

White, Parker - K 1/10/23 Signed

Wiggins, James - S 1/10/23 Signed

Wilborn, Ray - LB

1/25/22 Signed 8/30/22 Released 8/31/22 Signed to practice squad 10/18/22 Released from practice squad

Williams, Dexter - RB

8/10/22 Signed 8/30/22 Released

Wilson, Eric - LB

10/4/22 Signed off the New Orleans Saints' practice squad

Winfree, Juwann - WR

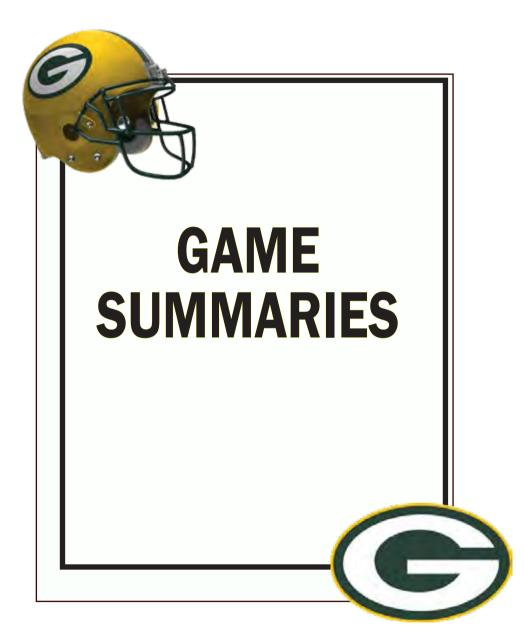
8/30/22 Released 9/1/22 Signed to practice squad

- 9/11/22 Elevated from the practice squad to the active roster for gameday
- 9/24/22 Elevated from the practice squad to the active roster for gameday
- 10/15/22 Elevated from the practice squad to the active roster for gameday
- Wirtel, Steven LS 8/10/22 Released

Wolf, Eli - TE

5/12/22 Claimed off waivers from the Indianapolis Colts 7/22/22 Released

Wyatt, Devonte - DL 5/6/22 Signed





OFF TE LT LG C RG RT WR WR WR QB

НВ

WEEK 1

Minnesota Vikings 23, Green Bay Packers 7 66.959 ≽ U.S. Bank Stadium ≽ Sep 11, 2022



Green Bay Packers		0	0	7	0	-
Minnesota Vikings			10	3	3	-
Minnesota Vikings	Starters	Green	Bay F	ackers	Start	ers
000000	DEFENDE	OFFF HOF			DECEMOR	

NSE		DEFENSE			OFFEN	SE		DEFENS	E	
86	J. Mundt	OLB	99	D. Hunter	WR	11	S. Watkins	DE	94	D. Lowry
71	C. Darrisaw	DE	93	J. Bullard	LT	73	Y. Nijman	NT	97	K. Clark
72	E. Cleveland	NT	97	H. Phillips	LG	76	J. Runyan	DE	90	J. Reed
56	G. Bradbury	DE	94	D. Tomlinson	C	71	J. Myers	OLB	91	P. Smith
67	E. Ingram	OLB	55	Z. Smith	RG	67	J. Hanson	ILB	59	D. Campbell
75	B. O'Neill	WLB	58	J. Hicks	RT	70	R. Newman	ILB	7	Q. Walker
17	K. Osborn	MLB	54	E. Kendricks	TE	89	M. Lewis	OLB	52	R. Gary
18	J. Jefferson	CB	3	C. Dantzler Sr.	TE	85	R. Tonyan	CB	23	J. Alexander
19	A. Thielen	CB	7	P. Peterson	WR	9	C. Watson	CB	21	E. Stokes
8	K. Cousins	S	22	H. Smith	QB	12	A. Rodgers	S	31	A. Amos
4	D Cook	S	24	C Bynum	BB	33	A Jones	S	26	D Savage

SCORING DRIVES

TEAM Vikings Vikings Vikings Vikings Packers Vikings	0TR 1 2 2 3 3 4 GRE	TIME 09:17 03:54 00:35 09:46 05:16 06:48	J.Jet G.Jo J.Jet G.Jo A.Dil G.Jo	seph 2 fersor seph 8	5 yd 8 yd. 36 y 6 yd. 7d. ru	. Field G d. pass . Field G in (M.Ci	ioal (i from ioal (i	8-89, K.Co 45,	4:04 ousin 2:20	l) s (G.Jose	h kick) (10-78, 5:43) ph kick) (7-74, 2:23)					GB 0 0 0	MIN 7 10 17
Vikings Vikings Vikings Packers	2 2 3 3 4	03:54 00:35 09:46 05:16 06:48	G.Jo J.Jet G.Jo A.Dii G.Jo	seph 2 fersor seph 8 lon 2	28 yd. 36 y 66 yd. /d. ru	. Field G d. pass . Field G in (M.Ci	ioal (i from ioal (i	8-89, K.Co 45,	4:04 ousin 2:20	l) s (G.Jose						0	10
Vikings Vikings Packers	2 3 3 4	00:35 09:46 05:16 06:48	J.Jet G.Jo A.Dii G.Jo	fersor seph § lon 2	i 36 y i6 yd. /d. ru	d. pass . Field G in (M.Ci	from ioal (4	K.Co 45,	ousin 2:20	s (G.Jose	ph kick) (7-74, 2:23)					-	
Vikings Packers	3 3 4	09:46 05:16 06:48	G.Jo A.Dii G.Jo	seph 5 Ion 2	i6 yd. /d. ru	Field G in (M.C	ioal (4	45,	2:20		ph kick) (7-74, 2:23)					0	17
Packers	3 4	05:16 06:48	A.Dil G.Jo	lon 2	/d. ru	in (M.Ci)							
	4	06:48	G.Jo				rosby	kick)	17-							0	20
Vikings				seph 2	by 69				/ (/-/	75, 4:30)						7	20
	GRE	EN E				Field G	ioal (12-74	4, 5:0	14)						7	23
			BAY	PA	C	KER	S				MINE	NESOTA	νικι	NGS	;		
PASSING			ATT	CP 1	/DS	SK/YD	TD	LG	INT	RTG	PASSING	ATT C	P YDS S	K/YD 1	DLC	G INT	RTG
Aaron Rodgers			34	22	195	4/33	0	23	1	67.6	Kirk Cousins	32 2	3 277	1/8	2 64	1 0	118.9
Jordan Love			5	4	65	0/0	0	25	0	118.8	TOTAL	32 2	3 277	1/8	2 64	1 0	118.9
TOTAL			39	26	260	4/33	0	25	1	74.7							
						-											
RUSHING				TT	YD		AVG		LG	TD	RUSHING	ATT			VG	LG	TD
Aaron Jones				5		19	9.8		29	0	Dalvin Cook	20			1.5	16	0
AJ Dillon				10		15	4.5		14	1	Alexander Mattison	8			1.5	10	0
Romeo Doubs				1			11.0		11	0	TOTAL	28	126	. 4	1.5	16	0
Christian Watson				1		7 •1	7.0		7	0							
Aaron Rodgers							-1.0		-1	1							
TOTAL				18	11	1	6.2		29	1							
RECEIVING			1	10	YD		AVG		LG	TD	RECEIVING	NO	YDS		/G	LG	TD
AJ Dillon				5	4		9.2		12	0	Justin Jefferson	9	184).4	64	2
Romeo Doubs				4	3		9.3		23	0	Adam Thielen	3	36		2.0	22	0
Robert Tonyan				3	3		12.0		23	0	Dalvin Cook	3	18		6.0	10	0
Aaron Jones				3	2		9.0		22	0	Johnny Mundt	3	17		5.7	12	0
Sammy Watkins				3	18		6.0		9	0	K.J. Osborn	3	14		1.7	7	0
Christian Watson				2	3		17.0		25	0	C.J. Ham	1	6		6.0	6	0
Josiah Deguara				2	2	-	14.0		15	0	Ben Ellefson	1	2		2.0	2	0
Randall Cobb				2	1		7.0		8	0	TOTAL	23	277	12	.0	64	2
Juwann Winfree				1	1		17.0		17	0							
Tyler Davis				1		3	3.0		3	0							
TOTAL				26	26	U	10.0		25	0							
TOP DEFENSE			TO		OLO	AST	SC		YDS	INT	TOP DEFENSE	TOT	SOLO	AST	SCK	YDS	
De'Vondre Campl	bell		1		5	6	0.		0.0	0	Jordan Hicks	14	9	5	1.0	11.0	
Quay Walker				В	7	1	0.		0.0	0	Harrison Smith	7	5	2	0.0	0.0	
Rashan Gary				7	3	4	1.	0	8.0	0	Camryn Bynum	7	4	3	0.0	0.0) 0
FIELD GOALS		N	l o Field	GM/F Goals	GA	PER	CENT	r	RE	SULTS	FIELD GOALS Greg Joseph TOTAL	FGM	/FGA F 3-3 3-3	ERCEN 100.0 100.0) 2		SULTS 66, 296

MINNEAPOLIS (AP) — Having boldly stated before the season his goal to be the best receiver in the league, Minnesota's Justin Jefferson can already stake a claim to this subjective yet coveted status. Jefferson posted 184 stake a claim to this subjective yet covered status, admersion posted to receiving yards and two touchdowns in a record-setting first half, giving new Vikings coach Kevin O Connella 23-7 win in his first game Sunday. After accumulating the most receiving yards (3,016) in a player's first two years in the RFL, Jefferson set an all-time Vikings receiving record with 158 yards in the first half. Kirk Cousins completed 23 of 32 passes for 277 yards without a turnover. O Connell, who served as offensive coordinator of the Super Bowl champion Los Angeles Rams last season, had Jefferson moving all over the formation to be keep him aver, from other December 2016. over the formation to help keep him away from star Packers cornerback Jaire Alexander. Aaron Rodgers went 22 for 34 for 195 yards, and Matt LaFleur blamed himself for Aaron Jones only getting five carries and three catches. Rodgers even had his NFL-record streak against division opponents of 38 touchdown passes without an interception stopped near the end of the second quarter when his see-what-happens heave was picked off by Harrison Smith. The last one was snagged by Detroit's Amani Oruwariye on Dec. 29, 2019.

Team Statistics	Packers	Vikings
First Downs	21	19
3rd-Down Eff. (Made/Att/Pct)	3/9/33%	4/13/31%
4th-Down Eff. (Made/Att/Pct)	0/2/0%	1/1/100%
Total Net Yards	338	395
Total Plays	61	61
Yards Per Play	5.5	6.5
Rushes/Net Yards	18/111	28/126
Net Passing	227	269
Pass Attempts/Completions	39/26	32/23
Had Intercepted	1	0
Sacked/Yards Lost	4/33	1/8
Punts/Average	4/44.8	5/46.4
Penalties/Yards	2/10	3/20
Fumbles/Lost	1/1	0/0
Possession Time	28:37	31:23



WEEK 2 Green Bay Packers 27, Chicago Bears 10 78,350 (C) Lambeau Field (C) Sep 18, 2022

7

3

0

21

3

ō



Chicago Bears Green Bay Packers Chicago Bears Starters

Ch	lica	go Bears S	tarters	5		G	Green Bay Packers Starters							
OFFEN	SE		DEFEN	ISE		OFI	ENSE		DE	FENSE				
WR	11	D. Mooney	DE	94	R. Quinn	WR	13	A. Lazard	DE	1	94	D. Lowry		
LT	70	B. Jones	DT	93	J. Jones	LT	73	Y. Nijman	NT		97	K. Clark		
LG	65	C. Whitehair	DT	90	A. Blackson	LG	76	J. Runyan	OL	B !	91	P. Smith		
С	67	S. Mustipher	DE	55	A. Muhammad	C	71	J. Myers	ILI	3 1	59	D. Campbell		
RG	76	T. Jenkins	LB	53	N. Morrow	RG	70	R. Newman	ILE	3 1	7	Q. Walker		
RT	75	L. Borom	LB	58	R. Smith	RT	74	E. Jenkins	OL	B :	52	R. Gary		
TE	85	C. Kmet	CB	22	K. Vildor	TE	89	M. Lewis	CE		23	J. Alexander		
WR	19	E. St. Brown	CB	33	J. Johnson	WR	11	S. Watkins	CB		21	E. Stokes		
WR	18	D. Pettis	CB	6	K. Gordon	WR	18	R. Cobb	CE		29	R. Douglas		
QB	1	J. Fields	S	4	E. Jackson	QB	12	A. Rodgers	S	:	31	A. Amos		
RB	32	D. Montgomery	S	9	J. Brisker	RB	33	A. Jones	S	1	26	D. Savage		

SCORING DRIVES

QTR	TIME	SCORING PLAY	CHI	GB
1	08:33	M.Crosby 40 yd. Field Goal (13-53, 6:27)	0	3
1	04:37	J.Fields 3 yd. run (C.Santos kick) (7-71, 3:56)	7	3
2	14:54	A.Jones 15 vd. run (M.Crosby kick) (9-75, 4:43)	7	10
2	04:36	A.Jones 8 yd. pass from A.Rodgers (M.Crosby kick) (9-54, 5:35)	7	17
2	00:32	A.Lazard 5 vd. pass from A.Rodgers (M.Crosby kick) (7-67, 2:38)	7	24
3	05:11	C.Santos 44 vd. Field Goal (7-43, 4:02)	10	24
4	02:28	M.Crosby 28 yd. Field Goal (10-89, 5:39)	10	27
	1 1 2 2 2 3	1 08:33 1 04:37 2 14:54 2 04:36 2 00:32 3 05:11	08:33 M.Crosby 40 yd. Field Goal (13-53, 6:27) 1 04:37 J.Fields 3 yd. run (C.Santos kick) (7-71, 3:56) 2 14:54 A.Jones 15 yd. run (M.Crosby kick) (9-75, 4:43) 04:36 A.Jones 8 yd. pass from A.Rodgers (M.Crosby kick) (9-54, 5:35) 00:32 A.Lazard 5 yd. znas from A.Rodgers (M.Crosby kick) (7-67, 2:38) 3 05:11 C.Santos 44 yd. Field Goal (7-43, 4:02)	1 08:33 M.Crosby 40 yd. Field Goal (13-53, 6:27) 0 0 1 04:37 J.Field S 3yd. run (C.Santos kick) (7-71, 3:56) 7 2 14:54 A.Jones 15 yd. run (M.Crosby kick) (9:75, 4:43) 7 2 04:36 A.Jones 8 yd. pass from A.Rodgers (M.Crosby kick) (9:64, 5:35) 7 2 04:36 A.Janes 8 yd. pass from A.Rodgers (M.Crosby kick) (7:67, 2:38) 7 3 06:11 C.Santos 44 yd. Field Goal (7:43, 4:02) 10

CHIC	AGO B	EARS				GREE	N BAY	PACK	ERS		
PASSING	ATT CP	YDS SK/	'D TD	LG INT	RTG	PASSING	ATT (P YDS S	K/YD TD	LG INT	RTG
Justin Fields	11 7	70 3/2	22 0	30 1	43.8	Aaron Rodgers	25	9 234	3/23 2	55 0	131.1
TOTAL	11 7	70 3/	22 0	30 1	43.8	TOTAL	25	19 234	3/23 2	55 0	131.1
RUSHING	ATT	YDS	AVG	LG	TD	RUSHING	AT	T YDS	S AVG	LG	TD
David Montgomery	15	122	8.1	28	0	Aaron Jones	1	5 132	2 8.8	36	1
Khalil Herbert	4	38	9.5	27	0	AJ Dillon	1			11	0
Justin Fields	8	20	2.5	7	1	Aaron Rodgers		5 10) 2.0	7	0
TOTAL	27	180	6.7	28	1	TOTAL	3	8 203	5.3	36	1
RECEIVING	NO	YDS	AVG	LG	TD	RECEIVING	N) YDS	AVG	LG	TD
Equanimeous St. Brown	2	39	19.5	30	0	Sammy Watkins	:	3 93	31.0	55	0
David Montgomery	2	14	7.0	7	0	Aaron Jones	:	3 38	12.7	15	1
Ryan Griffin	1	18	18.0	18	0	Randall Cobb	:	3 37	12.3	20	0
Khalil Herbert	1	3	3.0	3	0	Christian Watson		39	3.0	9	0
Darnell Mooney	1	-4	-4.0	-4	0	Romeo Doubs		2 27	13.5	20	0
TOTAL	7	70	10.0	30	0	Allen Lazard		2 13	6.5	8	1
						Robert Tonyan	:	2 11	5.5	9	0
						AJ Dillon				6	0
						TOTAL	1	234	12.3	55	2
TOP DEFENSE	тот	SOLO AS	T SCH	YDS	INT	TOP DEFENSE	тот	SOLO	AST SC	K YDS	S INT
Nicholas Morrow	11	7	4 0.0	0.0	0	Preston Smith	7	4	3 2	.0 15.0	0 0
Roquan Smith	11	5	6 0.0	0.0	0	Darnell Savage	6	6	0 0	.0 0.0	0 0
Jaquan Brisker	10	7	3 0.0	0.0	0	Dean Lowry	5	4	1 0	.0 0.0	0 0
FIELD GOALS Cairo Santos TOTAL	FGM/	FGA P 1-1 1-1	ERCENT 100.0 100.0	RES	ULTS 44G	FIELD GOALS Mason Crosby TOTAL	FC	iM/FGA 2-2 2-2	PERCEN 100.0 100.0) 40	E SULTS DG, 28G

GREEN BAY, Wis. (AP) — Aaron Jones made sure the Green Bay Packers' promise to get him the ball more often paid off. Jones rushed for 132 yards and a touchdown and caught a scoring pass from Aaron Rodgers, who continued his domination of the Chicago Bears by leading Green Bay to a 27-10 victory on Sunday night. Jones came through, gaining 8.8 yards per rush and leading the Packers' 203-yard ground attack. He had 15 carries as well as three catches for 38 yards. Green Bay beat the Bears for a seventh straight time, matching its second-longest win streak in the 205-game history of the NFL's oldest rushyr. The Packers built a 247-haltime lead by dominating the second quarter, then made a goal-line stand in the fourth quarter to thwart a Bears comeback attempt. The Packers outscored the Bears, 21-0, in the second quarter, Jones scored twice, both times catching pitches from Rodgers in the backfield and reaching the end zone. Jones' second score was Rodgers' 450th career touchdown pass. The only other players to reach that mark are Tom Brady. Drew Brees, Peyton Manning and Brett Favre.

Team Statistics	Bears	Packers
First Downs	11	26
3rd-Down Eff. (Made/Att/Pct)	1/7/14%	5/9/56%
4th-Down Eff. (Made/Att/Pct)	0/1/0%	0/0/0%
Total Net Yards	228	414
Total Plays	41	66
Yards Per Play	5.6	6.3
Rushes/Net Yards	27/180	38/203
Net Passing	48	211
Pass Attempts/Completions	11/7	25/19
Had Intercepted	1	0
Sacked/Yards Lost	3/22	3/23
Punts/Average	4/49.5	2/61.0
Penalties/Yards	7/50	3/25
Fumbles/Lost	1/0	3/1
Possession Time	22:45	37:15



WEEK 3 Green Bay Packers 14, Tampa Bay Buccaneers 12 69,197 🔊 Raymond James Stadium 🔊 Sep 25, 2022



													7		7		0 3		0 6	-	1 1			
			Bucca										Gre	en	Bay	Pac	-	St	-	ers		2		
OFFE				DEFE		-			-				OFFENS					DEFE						_
WR	17	R. Gage Jr.		OLB	58	3	S. Barrett						WR	13	A. Lazard			DE	94	D. L	.owry			
TE	41	K. Kieft		DL	92	2	W. Gholst	on					LT	69	D. Bakhtia	ri		NT	97	K. (Clark			
LT	73	B. Walton		DL	56	3	R. Nuñez-	Roches	s				LG	76	J. Runyar			DE	90	J. F	leed			
LG	67	L. Goedeke		NT	50)	V. Vea						C	71	J. Myers			OLB	91	P. 5	Smith			
С	70	R. Hainsey		OLB	9		J. Tryon-S	Shoyin	(a				RG	70	R. Newma			ILB	59		Campbe	1		
RG	69	S. Mason		ILB	45		D. White						RT	74	E. Jenkins			OLB	52	R. (
RT	78	T. Wirfs		ILB	54		L. David						TE	89	M. Lewis			CB	23		lexande	31		
WR	16	B. Perriman		CB	35		J. Dean						TE	85	R. Tonyar			CB	21		tokes			
WR	10	S. Miller		CB	24		C. Davis I						WR	87	R. Doubs			CB	29		Douglas			
QB	12	T. Brady		S	3		A. Winfiel						QB	12	A. Rodger	S		S	31		Amos			
RB	7	L. Fournette		S	33	2	M. Edwar	1S					RB	33	A. Jones			S	26	D. 8	Savage			
									S	<u>C(</u>	DRIN		DRI	VE:	<u>s</u>									
TEAN	1	Q1	'R TIME		SCOF	RING	PLAY																GB	TB
Bucc	aneers	1	09:05	,	R.Su	cop	45 yd. F	ield (Goal	(10-4	18, 5:55)											0	3
Pack	ers	1	03:01		R.Do	ubs f	5 vd. pas	s fro	m A I	Rodr	ers (M.	Crosby	kick) (1	0-75	6:04)								7	3
Pack		2	08:44	l I							ers (M.												14	3
	aneers	2										GIUSDy	KICK) (2-71,	0.43)								14	6
							45 yd. F																	-
Bucc	aneers	4	00:14	ł	R.Ga	ge 1	yd. pass	from	II.BI	rady	(pass fa	illed) (1	3-89, 2	:50)									14	12
		GRE	EN BA	١Y	P/	۱C	KER	s							TAM	PA B	ΔΥΙ	BUC	C.A	NE	ER	s		
PAS	SING	-					SK/YD		16	INT	BTG		PASSI					TT CP		SK/YD		LG	INT	BTG
	n Rodae	-		35		255	1/7			1	103.9		Tom B					42 31		3/20		25	0	98.4
		15					.,	-															-	
TOT	AL			35	27	255	1/7	2	40	1	103.9		TOTAL				4	42 31	271	3/20	1	25	0	98.4
RUS	HING			,	ATT	Y	DS	AVG		LG	TD		RUSHI	NG				ATT	YI	os	AVG		G	TD
	n Jones				12		36	3.0		10	0		Leonar		motto			12		35	2.9		6	0
											0												0	
AJ D	ilion				12		32	2.7		7	0		Bresha	a Perr	iman			1		0	0.0		U	0

TEAM	QTR	TIME	SCORING PLAY	GB	TB
Buccaneers	1	09:05	R.Succop 45 yd. Field Goal (10-48, 5:55)	0	3
Packers	1	03:01	R.Doubs 5 yd. pass from A.Rodgers (M.Crosby kick) (10-75, 6:04)	7	3
Packers	2	08:44	A.Lazard 6 yd. pass from A.Rodgers (M.Crosby kick) (12-71, 6:49)	14	3
Buccaneers	3	06:22	R.Succop 45 yd. Field Goal (5-20, 1:30)	14	6
Buccaneers	4	00:14	R.Gage 1 yd. pass from T.Brady (pass failed) (13-89, 2:50)	14	12

GREEN BAY PACKERS							TAMPA BAY BUCCANEERS						
PASSING	ATT C	P YDS	SK/YD	TD L	G INT	RTG	PASSING	ATT C	P YDS :	SK/YD TD	LG IN	T RTG	
Aaron Rodgers	35 2	7 255	1/7	24	D 1	103.9	Tom Brady	42 3	1 271	3/20 1	25	0 98.4	
TOTAL	35 2	7 255	1/7	24	01	103.9	TOTAL	42 3	1 271	3/20 1	25	0 98.4	
RUSHING	AT	r yd	S	AVG	LG	TD	RUSHING	AT	YDS	S AVG	LG	TD	
Aaron Jones	12	2 3	36	3.0	10	0	Leonard Fournette	12	3	5 2.9	6	0	
AJ Dillon	12	2 3	32	2.7	7	0	Breshad Perriman		(D 0.0	0	0	
Aaron Rodgers	1	ı .	-1	-1.0	-1	0	Tom Brady		-	1 -1.0	-1	0	
TOTAL	25	56	67	2.7	10	0	TOTAL	14	34	4 2.4	6	0	
RECEIVING	NO	YD	s i	AVG	LG	TD	RECEIVING	NO	YDS	AVG	LG	TD	
Romeo Doubs	8	7	3	9.1	21	1	Russell Gage Jr.	12	87	7.3	15	1	
Robert Tonyan	6	3	7	6.2	9	0	Cameron Brate	5	52	10.4	19	0	
Allen Lazard	4	4	5 '	11.3	26	1	Leonard Fournette	5	35	7.0	17	0	
Aaron Jones	3	1	1	3.7	8	0	Breshad Perriman	3	44	14.7	24	0	
Randall Cobb	2	5	7 2	28.5	40	0	Cole Beasley	3	12	4.0	5	0	
Tyler Davis	2		6 '	13.0	23	0	Jaelon Darden	1	25	25.0	25	0	
AJ Dillon	2		6	3.0	7	0	Kyle Rudolph	1	12	12.0	12	0	
TOTAL	27	25	5	9.4	40	2	Scotty Miller	1	4		4	0	
							TOTAL	31	271	8.7	25	1	
TOP DEFENSE	тот	SOLO	AST	SCK	YDS	INT	TOP DEFENSE	тот	SOLO	AST S	CK YD	S INT	
De'Vondre Campbell	14	8	6	0.0	0.0	0	Mike Edwards	13	9	4 0	.0 0.	0 0	
Rasul Douglas	8	8	0	0.0	0.0	0	Lavonte David	7	3	4 C	0.0	0 0	
Keisean Nixon	6	5	1	0.0	0.0	0	Antoine Winfield Jr.	6	6	0 0	0.0 0.0	D 0	
FIELD GOALS	FG	M/FGA	PER	CENT	RE	SULTS	FIELD GOALS	FG	W/FGA	PERCEN	T R	ESULTS	
	No Field Go	als					Ryan Succop		2-2	100.	0 4	5G, 45G	
							TOTAL		2-2	100.	0		

TAMPA, Fla. (AP) — Aaron Rodgers and the Green Bay Packers did just enough to beat Tom Brady and the short-handed Tampa Bay Buccaneers. The NFL MVP threw for 255 yards and two touchdowns, and the Packers withstood a late rally led by Brady to hold off the Buss for a 14-12 victory in the first meeting between the teams since Tampa Bay won the NFC title game two seasons aboo. Rodgers tossed TD passes of 5 yards to Romeo Doubs and 6 yards to Allen Lazard on his team's first two possessions, while the Bucs' offense sputtered much of the day without star receivers Mike Evans, Chris Godwin and Julio Jones. Tampa Bay's bid to force overtime with a two-point conversion was thwarted, first by a delay-of-game penalty and then an incomplete pass that was tipped by Packers linebacker De Vondre Campbell, who also had 14 tackles.

Team Statistics	Packers Bu	ccaneers
3rd-Down Eff. (Made/Att/Pct)	6/15/40%	2/11/18%
4th-Down Eff. (Made/Att/Pct)	0/0/0%	1/1/100%
Total Net Yards	315	285
Total Plays	61	59
Yards Per Play	5.2	4.8
Rushes/Net Yards	25/67	14/34
Net Passing	248	251
Pass Attempts/Completions	35/27	42/31
Had Intercepted	1	0
Sacked/Yards Lost	1/7	3/20
Punts/Average	7/48.4	6/49.5
Penalties/Yards	8/65	6/40
Fumbles/Lost	2/1	3/2
Possession Time	33:25	26:35



WEEK 4 Green Bay Packers 27, New England Patriots 24 (OT) 78,317 🕞 Lambeau Field 🕞 Oct 2, 2022

.

.....

.....



		'atriots kers										7		7 10		7	0		_	24 27	
	-	Ingland									Gre	-	Bav	Pack	ers		-			21	
OFFEN	SE			DEFE	NSE						OFFENSE					DEFE	NSE				
WR LT LG C	83 77 69 60	L. Humphrey T. Brown C. Strange D. Andrews		DL DL DL LB	91 92 90 9	D. Wis D. God C. Barr M. Jud	chaux nore			L	WR LT LG C	13 69 76 71	A. Lazar D. Bakh J. Runy J. Mven	tiari an		DE NT OLB ILB	94 97 91 59	K. C P. S	.owry Clark Smith Campbell		
RG RT TE	71 76 81	M. Onwenu I. Wynn J. Smith		LB LB CB	8 30 31	J. Bent M. Wil J. Jone	ley son Sr. s			F	RG RT TE	70 74 89	R. Newr E. Jenki M. Lewi	nan ns s		ILB OLB CB	7 52 29	Q. V R. 0 R. 0	Walker Sary Douglas		
WR WR QB	15 1 5	N. Agholor D. Parker B. Hoyer		CB S S	13 23 32	J. Jone K. Dug D. McC	ger lourty			(F	WR QB RB	87 12 28	R. Doub A. Rodg A. Dillor	ers 1		CB CB S	21 25 31	K. N A. A	itokes lixon lmos		
RB	37	D. Harris		DB	21	A. Phil	ips			F	RB	33	A. Jone:	5		S	26	D. 8	Savage		
TEAM		QTR	TIME	SCORIN				SCC	DRIN	GD)RI\	/ES								NE	0.0
Patriot	e	1	09:45		7 vd. Fiel	d Goal	(10-56	5.15)												NE 3	GB 0
Packer		2	13:00		on 15 yd.				-50 3.03	8)										3	7
Patriot		2	00:13		s 40 yd. i					~										10	7
Packer	-	3	09:20		in 20 yd.					v kick) /	(10-81	5.40)								10	14
Patriot		3	04:52		r 25 yd. p							0.40)								17	14
Packer		3	00:05		ov 38 vd.					(1 1 3, -	4.20)									17	17
Patriot		4	11:14		s 5 yd. rur															24	17
Packer		4	06:14		s 13 yd. p					kick) (9	9-75 5	.00)								24	24
Packer		0T	00:00		by 31 yd. p					Rick) (5 75, 5	.00)								24	27
		NEW	ENGL	AND	PAT	RIC	TS			_			G	REEN	I BA	YP	АСК	ER	S		
PASS	ING			ATT CF	P YDS	SK/YD	TD L	G INT	RTG	- î	PASSIN	IG				ATT CI	P YDS	SK/YD	TD	G INT	RTG
Bailey	Zappe			15 10) 99	3/24	1 2	5t 0	107.4	1	Aaron F	Rodgers	3			35 2	1 251	1/7	2	32 1	89.1
Brian	Hoyer			6 5	5 37	1/8	0 2	27 0	92.4	1	TOTAL					35 2	1 251	1/7	2	32 1	89.1
TOTA	L			21 15	5 136	4/32	1 2	27 0	104.5												
RUSH				ATT			AVG	LG	TD		RUSHII					ATT			AVG	LG	TD
	en Harri			18			4.8	14	1		Aaron J					16			6.9	20	0
		tevenson		14			4.7	17	0		AJ Dillo					17	7		4.3	13	C
	ick Bou	rne		1			15.0	15	0			in Wats				1			15.0	15t	1
TOTAL	_			33	16	7	5.1	17	1	1	Aaron F	Rodgers	6			1		1	1.0	1	(
										1	TOTAL					35	19	9	5.7	20	1
RECE				NO	YDS		AVG	LG	TD		RECEIV					NO	YDS		AVG	LG	TO
		tevenson		4	23		5.8	8	0		Allen La					6	116		19.3	32	C
	n Aghol			3	46		15.3	27	0		Romeo					5	47		9.4	16	1
	ite Park			2	24		12.0	25t	1		Randall					3	42		14.0	24	0
	ick Bou			2	23		11.5	16	0		Aaron J					3	5		1.7	4	(
	r Henry			2	13		6.5 9.0	7	0			Tonyan				2	22		11.0	20t	1
		mphrey		1	9			9 -2	0		AJ Dillo						11		11.0	11	(
	en Harri	S		1	-2		-2.0					in Wats	on			1	8		8.0	8	(
TOTAI	-			15	136	D	9.1	27	1		TOTAL					21	251		12.0	32	2
	EFENS			TOT	SOLO	AST	SCK	YDS				FENSE				TOT	SOLO	AST	SCK	YDS	IN1 C
	aun Be			10	3	7	0.0				Jarran I					8	4	4	1.0	9.0	(
	n Phillip ni Tavai	s		8 8	6 5	2 3	0.0 0.0	0.0 0.0			De'Von Rudy Fi	dre Can ord	npbell			7 7	6 6	1	0.0 0.0	0.0 0.0	(
	GOALS			FOI	M/FGA		RCENT		SULTS		FIELD (FOI	W/FGA	pci	RCENT		SULTS
Nick F		,		rui	м/гаа 1-1	r El	100.0	10	37G		Mason					101	2-2	r El	100.0		G. 31G
TOTAL					1-1		100.0		3/6		TOTAL	GLOSDY					2-2		100.0	201	a, 310
TOTAL	-				1-1		100.0				IUIAL						2-2		100.0		

GREEN BAY, Wis. (AP) - Aaron Rodgers rebounded from a tough start and GREEN BAY, Wis. (AP) — Aaron Rodgers rebounded from a tough start and helped the Green Bay Packers spoil Baily 2 Zape's unspected NFL dobut with the New England Patriots. Rodgers threw two second-half touchdown passes and led an overtime drive that resulted in Mason Crosby's 31-yard field goal as time expired, illting the Packers to a 27-24 victory on Sunday. The dramatic finish came after Rodgers went 4 of 11 for 44 yards for an 11.2 passer rating in a first-half performance that included New England's Jack Jones scoring on a 40-yard interception return, lifting the Packers forced a three-and-out and the Patriots to a 10-7 halftime lead. After the Packers forced a three-and-out and the Patriots yeaven minutes before Crosby made his winning kick. Aaron Jones rushed for 110 yards to lead Green Bay's 199-yard attack on the ground. Allen Lazard had six catches for 116 yards.

Team Statistics	Patriots	Packers 24
3rd-Down Eff. (Made/Att/Pct)	3/11/27%	6/14/43%
4th-Down Eff. (Made/Att/Pct)	0/0/0%	1/1/100%
Total Net Yards	271	443
Total Plays	58	71
Yards Per Play	4.7	6.2
Rushes/Net Yards	33/167	35/199
Net Passing	104	244
Pass Attempts/Completions	21/15	35/21
Had Intercepted	0	1
Sacked/Yards Lost	4/32	1/7
Punts/Average	7/44.9	5/42.0
Penalties/Yards	7/75	4/40
Fumbles/Lost	1/1	2/1
Possession Time	33:11	36:49



Giants

Packers

WEEK 5 New York Giants 27, Green Bay Packers 22 61,024 💿 Tottenham Hotspur Stadium, WI 💿 Oct 9, 2022

7

10

3

0

14

2



20 20

27 20

27 22

New York Giants 3 Green Bay Packers 10 **New York Giants Starters Green Bay Packers Starters**

		I OIK O	I MILLO	o cui c	013		<u> </u>		buy ruon	013 010				
OFFEN	SE			DEFENSE			OFFEN	SE		DEFENS	E			
WR	13	D. Sills V		DL	71	J. Ellis	WR	13	A. Lazard	DE	94	D. Lowry		
WR	84	M. Johnson		DL	97	D. Lawrence II	LT	69	D. Bakhtiari	NT	97	K. Clark		
TE	82	D. Bellinger		DL	93	N. Williams	LG	76	J. Runyan	DE	90	J. Reed		
LT	78	A. Thomas		DE	55	J. Ward	C	71	J. Myers	OLB	91	P. Smith		
LG	68	B. Bredeson		RUSH	5	K. Thibodeaux	RG	70	R. Newman	ILB	59	D. Campbell		
С	76	J. Feliciano		MLB	48	T. Crowder	RT	74	E. Jenkins	ILB	7	Q. Walker		
RG	64	M. Glowinski		WILL	54	J. Smith	TE	89	M. Lewis	OLB	52	R. Gary		
RT	73	E. Neal		LCB	22	A. Jackson	TE	84	T. Davis	CB	23	J. Alexander		
QB	8	D. Jones		RCB	37	F. Moreau	WR	87	R. Doubs	CB	21	E. Stokes		
FB	85	C. Myarick		SS	20	J. Love	QB	12	A. Rodgers	S	31	A. Amos		
RB	26	S. Barkley		FS	29	X. McKinney	RB	33	A. Jones	S	26	D. Savage		
						SCORING) DR	VE	5					
TEAM		QTR	TIME	SCORING	PLAY								NYG	GB
Packe	rs	1	11:05	M.Crosby	46 yd.	Field Goal (9-49, 3:55)							0	3
Packe	rs	1	03:19	A.Lazard	4 yd. pa	ss from A.Rodgers (M.Crosby k	ick) (5-60	, 2:15)					0	10
Giants		1	00:09	G.Gano 4	3 yd. Fie	eld Goal (8-45, 3:10)							3	10
Packe	rs	2	07:25	M.Lewis 2	yd. pa	ss from A.Rodgers (M.Crosby k	ick) (13-7	5, 7:44)					3	17
Giants		2	01:15	D.Bellinge	r 2 yd.	run (G.Gano kick) (11-86, 6:10)							10	17
Packe	rs	2	00:00	M.Crosby	48 yd.	Field Goal (8-45, 1:15)							10	20
Giants		3	07:57	G.Gano 3	7 yd. Fie	eld Goal (11-56, 7:03)							13	20

Giants	4	10:08	G.Brightwell 2 yd. run (G.Gano kick) (15-91, 8:07)
Cianto	4	06-09	C Barklay 2 vd. rup (C Cana kield) (C C0. 2/24)

4	00.00	5.Barkley 2 yd. run (G.Gano Kick) (6-60, 3:34)
4	00:11	J.Gillan OB in end zone, forced by J.Deguara, for a Safety

NEW Y	ORK GIAN	ITS		GREEN	BAY PAC	KERS	
PASSING	ATT CP YDS	SK/YD TD LG	INT RTG	PASSING	ATT CP YDS	SK/YD TD	LG INT RTG
Daniel Jones	27 21 217	1/4 0 41	0 100.2	Aaron Rodgers	39 25 222	2/15 2	35 0 96.3
TOTAL	27 21 217	1/4 0 41	0 100.2	TOTAL	39 25 222	2/15 2	35 0 96.3
RUSHING	ATT YD		LG TD	RUSHING	ATT Y	'DS AVG	LG TD
Saquon Barkley	13 7		40 1	Aaron Jones	13	63 4.8	11 0
Daniel Jones	10 3	7 3.7	14 0	AJ Dillon	6	34 5.7	11 0
Matt Breida		4 3.5	10 0	Christian Watson	1	-3 -3.0	-3 0
Gary Brightwell	2	5 2.5	3 1	TOTAL	20	94 4.7	11 0
Daniel Bellinger		2 2.0	2t 1				
Jamie Gillan		3 -3.0	-3 0				
TOTAL	31 12	5 4.0	40 3				
RECEIVING	NO YDS	S AVG	LG TD	RECEIVING	NO Y	DS AVG	LG TD
Darius Slayton	6 79	9 13.2	26 0	Randall Cobb	7	99 14.1	35 0
Saquon Barkley	3 36	5 12.0	41 0	Allen Lazard	4	35 8.8	17 1
Marcus Johnson	3 35	5 11.7	16 0	Robert Tonyan	4	23 5.8	14 0
Daniel Bellinger	2 22	2 11.0	11 0	Romeo Doubs	3	29 9.7	22 0
Richie James	2 16	6 8.0	15 0	Josiah Deguara	2	19 9.5	12 0
Matt Breida	2 13		13 0	Aaron Jones	2	17 8.5	9 0
David Sills V	2 12	2 6.0	7 0	Marcedes Lewis	1	2 2.0	2t 1
Chris Myarick	1 4	4 4.0	4 0	Christian Watson	1	1 1.0	1 0
TOTAL	21 21	7 10.3	41 0	Tyler Davis	1	-3 -3.0	-3 0
				TOTAL	25 2	22 8.9	35 2
TOP DEFENSE	TOT SOLO		YDS INT	TOP DEFENSE	TOT SOLO		
Adoree' Jackson	7 5	2 0.0	0.0 0	Quay Walker	8 5	i 30.	0 0.0 0
Julian Love	6 5	1 0.0	0.0 0	Eric Stokes	6 5	i 1 0.	0 0.0 0
Jaylon Smith	6 2	4 0.0	0.0 0	De'Vondre Campbell	5 5	i 0 0.	0 0.0 0
FIELD GOALS	FGM/FGA	PERCENT	RESULTS	FIELD GOALS	FGM/FGA	PERCENT	RESULTS
Graham Gano	2-2	100.0	48G, 37G	Mason Crosby	2-2	100.0	46G, 48G
TOTAL	2-2	100.0		TOTAL	2-2	100.0	1

LONDON — Daniel Jones and Saquon Barkley spoiled the Green Bay Packers' international debut. Aaron Rodgers and the Packers set the stage by jumping out to an early lead over the New York Giants. Barkley took a direct snap and ran for a 2-yard touchdown in the fourth quarter to cap New York's comeback. Rodgers then drove the Packers to the Giants' 6-yard line, but his pass on fourth-and-1 was swatted down at the line of scrimmage by safety Xavier McKinney with just over a minute left. The Giants (4-1) scored 17 unanswered points in the second half as Jones, playing on a sprained ankle, led three scoring drives to erase a 20-10 halftime deficit. Rodgers threw for 222 yards and two touchdowns, but couldn't get any points on the board in the second half. Rodgers connected with Allen Lazard and Marcedes Lewis for first-half scoring strikes. Randall Cobb led Green Bay with seven receptions for 99 yards

Team Statistics First Downs 3rd-Down Eff. (Made/Att/Pct) 4th-Down Eff. (Made/Att/Pct) Total Net Yards Vards Per Play Rushes/Net Yards Net Passing Pass Attempts/Completions Had Intercepted Sacked/Yards Lost	Giants 24 6/11/55% 0/1/0% 59 5.7 31/125 213 27/21 0 1/4	Packers 22 4/10/40% 0/1/0% 301 61 4.9 20/94 207 39/25 0 0 2/15
Had Intercepted	0	0



WEEK 6 New York Jets 27, Green Bay Packers 10 78,343 © Lambeau Field © Oct 16, 2022



Gr											3 3	14 7		10 0	- 2 - 1		
				Starter						en	Bay Pa	ckers	Sta	arte	rs		
OFFEN				DEFENSE	-				OFFENSE				DEFEN				
WR	8	E. Moore		EDGE		Franklin-Mye	rs		WR	13	A. Lazard		DE	94	D. Lowry		
LT	71	D. Brown		DL		Rankins			LT	69	D. Bakhtiari		NT	97	K. Clark		
LG C	78 60	L. Tomlinson C. McGovern		DL		Williams Lawson			LG C	76 71	J. Runyan J. Myers		DE OLB	90 91	J. Reed P. Smith		
RG	65	N. Herbig		LB		Williams			RG	70	R. Newman		ILB	59	D. Campbe	a .	
RT	75	A. Vera-Tucke	r	LB		Mosley			RT	74	E. Jenkins		ILB	7	Q. Walker		
TE TE	83 87	T. Conklin C. Uzomah		LB CB		Alexander Reed			TE WR	89 87	M. Lewis R. Doubs		OLB CB	52 23	R. Gary J. Alexande		
WR	87 84	C. Uzoman C. Davis		CB		Reed Gardner			QB	8/	A. Rodgers		CB	23	J. Alexanor E. Stokes	ar	
QB	2	Z. Wilson		S		Joyner			RB	28	A. Dillon		S	31	A. Amos		
RB	20	B. Hall		S	3 J.	Whitehead			RB	33	A. Jones		S	26	D. Savage		
							sco	RIN	G DRIV	VES							
TEAM		QTR	TIME	SCORING												NYJ	GB
Jets		2	05:46	G.Zuerlein												3	0
Packe	rs	2	00:00	M.Crosby 2												3	3
Jets		3	08:11	B.Berrios 2												10	3
Jets		3	05:43	W.Parks 2												17	3
Packe	rs	3	02:35						kick) (6-75,	3:08)						17	10
Jets		4	14:52	Br.Hall 34												24	10
Jets		4	02:34	G.Zuerlein	23 yd. Fie	ld Goal (1	3-58, 6:3	(8)								27	10
			NEW	YORK	-	-					GREE	IN BA					
			NEW	ATT CP	YDS SH	(/YD TD	LG INT		PASSI			AT	T CP	YDS S	SK/YD TD	LG INT	
	Wilson		NEW	ATT CP 18 10	YDS SH 110	(/YD TD 2/11 0	41 0	73.8	Aaron I	Rodgers		A1 4	T CP	YDS 3 246	6K/YD TD 4/36 1	35 0	88.1
	Wilson		NEW	ATT CP	YDS SH 110	(/YD TD	41 0		Aaron I Jordan	Rodgers Love		AT 4	T CP 1 26 4 2	YDS 3 246 8	5K/YD TD 4/36 1 0/0 0	35 0 8 0) 88.1) 56.2
Zach	Wilson		NEW	ATT CP 18 10	YDS SH 110	(/YD TD 2/11 0	41 0	73.8	Aaron I	Rodgers Love		AT 4	T CP	YDS 3 246 8	6K/YD TD 4/36 1	35 0 8 0) 88.1) 56.2
Zach TOTA RUSH	Wilson IL		NEW	ATT CP 18 10 18 10 ATT	YDS SH 110 110 YDS	(/YD TD 2/11 0 2/11 0 AVG	41 0 41 0 LG	73.8 73.8 TD	Aaron I Jordan TOTAL RUSHII	Rodgers Love NG		AT 4	T CP 1 26 4 2 5 28 ATT	YDS 3 246 8 254 YDS	6K/YD TD 4/36 1 0/0 0 4/36 1 4/36 1	35 (8 (35 (LG) 88.1) 56.2) 84.9 TD
Zach TOTA RUSH Breec	Wilson L IING e Hall	n	NEW	ATT CP 18 10 18 10 ATT 20	YDS SH 110 110 YDS 116	(YD TD 2/11 0 2/11 0 2/11 0 AVG 5.8	41 0 41 0 LG 34t	73.8 73.8 TD 1	Aaron I Jordan TOTAL RUSHII AJ Dillo	Rodgers Love NG		AT 4	T CP 1 26 4 2 5 28 ATT 10	YDS 3 246 8 254 YDS 41	5K/YD TD 4/36 1 0/0 0 4/36 1 4/36 1 5 AVG 4.1	35 0 8 0 35 0 LG 19) 88.1) 56.2) 84.9 TD
Zach TOTA RUSH Breec Micha	Wilson L IING e Hall ael Car	n ter	<u>NEW</u>	ATT CP 18 10 18 10 ATT 20 6	YDS SH 110 110 YDS 116 41	AVG 5.8 6.8	41 0 41 0 LG 34t 25	73.8 73.8 TD 1 0	Aaron I Jordan TOTAL AJ Dillo Aaron J	Rodgers Love NG on Jones		AT 4	T CP 1 26 4 2 5 28 ATT 10 9	YDS 3 246 8 254 YDS 41 19	5K/YD TD 4/36 1 0/0 0 4/36 1 4/36 1 6 AVG 4.1 2.1	35 0 8 0 35 0 LG 19 7) 88.1) 56.2) 84.9 TE (
Zach TOTA RUSH Breec Micha Braxto	Wilson L IING e Hall ael Car on Ber	n ter rios	<u>NEW</u>	ATT CP 18 10 18 10 ATT 20 6 1	YDS SH 110 110 YDS 116 41 20	AVG 5.8 6.8 20.0	41 0 41 0 LG 34t 25 20t	73.8 73.8 TD 1 0 1	Aaron I Jordan TOTAL AJ Dillo Aaron J Aaron F	Rodgers Love NG		AT 4	T CP 1 26 4 2 5 28 ATT 10 9 1	YDS 3 246 8 254 YDS 41 19	SK/YD TD 4/36 1 0/0 0 4/36 1 4/36 1 4/36 1 4/36 1 2.1 0.0	35 0 8 0 35 0 19 7 0) 88.1) 56.2) 84.9 TE (((
Zach TOTA RUSH Breec Micha Braxto Zach	Wilson L IING e Hall ael Car on Ber Wilsor	n ter rios 1	<u>NEW</u>	ATT CP 18 10 18 10 ATT 20 6 1 5	YDS SF 110 110 YDS 116 41 20 1	AVG 2/11 0 2/11 0 AVG 5.8 6.8 20.0 0.2	41 0 41 0 LG 34t 25 20t 4	73.8 73.8 TD 1 0 1 0	Aaron I Jordan TOTAL AJ Dillo Aaron J	Rodgers Love NG on Jones		AT 4	T CP 1 26 4 2 5 28 ATT 10 9	YDS 3 246 8 254 YDS 41 19	SK/YD TD 4/36 1 0/0 0 4/36 1 4/36 1 4/36 1 4/36 1 2.1 0.0	35 0 8 0 35 0 LG 19 7) 88.1) 56.2) 84.9 TE (((
Zach TOTA RUSH Breec Micha Braxte Zach	Wilson L IING e Hall ael Car on Ber Wilsor Conkli	n ter rios 1	<u>NEW</u>	ATT CP 18 10 18 10 ATT 20 6 1 5 1	YDS SF 110 110 YDS 116 41 20 1 1	AVG 2/11 0 2/11 0 AVG 5.8 6.8 20.0 0.2 1.0	41 0 41 0 LG 34t 25 20t 4 1	73.8 73.8 TD 1 0 1 0 0	Aaron I Jordan TOTAL AJ Dillo Aaron J Aaron F	Rodgers Love NG on Jones		AT 4	T CP 1 26 4 2 5 28 ATT 10 9 1	YDS 3 246 8 254 YDS 41 19	SK/YD TD 4/36 1 0/0 0 4/36 1 4/36 1 4/36 1 4/36 1 2.1 0.0	35 0 8 0 35 0 19 7 0) 88.1) 56.2) 84.9 TE (((
Zach TOTA RUSH Breec Micha Braxto Zach	Wilson L IING e Hall ael Car on Ber Wilsor Conkli	n ter rios 1	NEW_	ATT CP 18 10 18 10 ATT 20 6 1 5	YDS SF 110 110 YDS 116 41 20 1	AVG 2/11 0 2/11 0 AVG 5.8 6.8 20.0 0.2	41 0 41 0 LG 34t 25 20t 4	73.8 73.8 TD 1 0 1 0	Aaron I Jordan TOTAL AJ Dillo Aaron J Aaron F	Rodgers Love NG on Jones		AT 4	T CP 1 26 4 2 5 28 ATT 10 9 1	YDS 3 246 8 254 YDS 41 19	SK/YD TD 4/36 1 0/0 0 4/36 1 4/36 1 4/36 1 4/36 1 2.1 0.0	35 0 8 0 35 0 19 7 0) 88.1) 56.2) 84.9 TE (((
Zach TOTA Breec Micha Braxto Zach Tyler TOTA RECE	Wilson L e Hall ael Car on Ber Wilsor Conkli L IVING	n ter rios 1 n	NEW	ATT CP 18 10 18 10 ATT 20 6 1 5 1 33 NO	YDS SF 110 110 YDS 116 41 20 1 1 179 YDS	AVG 2/11 0 2/11 0 2/11 0 5.8 6.8 20.0 0.2 1.0 5.4 AVG	41 0 41 0 LG 34t 25 20t 4 1 34t LG	TD 1 0 1 0 1 0 2 TD	Aaron I Jordan TOTAL AJ Dillo Aaron A Aaron F TOTAL	Rodgers Love NG on Jones Rodgers		AT 4	T CP 1 26 4 2 5 28 ATT 10 9 1 20 NO	YDS 5 246 8 254 YDS 41 15 0 60 YDS	SK/YD TD 4/36 1 0/0 0 4/36 1 5 AVG 4.1 0 2.1 0 0.0 0 3.0 AVG	35 0 8 0 35 0 19 7 0 19) 88.1) 56.2) 84.9 TE (((((TE
Zach TOTA Breec Micha Braxte Zach ' Tyler TOTA RECE Corey	Wilson L HING e Hall ael Car on Ber Wilsor Conkli L IVING Davis	n ter trios h n	NEW	ATT CP 18 10 18 10 ATT 20 6 1 5 1 33 NO 2	YDS SF 110 110 YDS 116 41 20 1 1 179 YDS 52	(/YD TD 2/11 0 2/11 0 2/11 0 AVG 5.8 6.8 20.0 0.2 1.0 5.4 AVG 26.0	41 0 41 0 34t 25 20t 4 1 34t LG 41	TD 1 0 1 0 1 0 2 TD 0 2	Aaron I Jordan TOTAL AJ Dillo Aaron J Aaron F TOTAL RECEIV Robert	Rodgers Love NG Jones Rodgers /ING Tonyan		AT 4	T CP 1 26 4 2 5 28 ATT 10 9 1 20 NO 10	YDS 5 246 8 254 YDS 41 15 0 60 YDS 90	SK/YD TD 4/36 1 0/0 0 4/36 1 4/36 1 4/36 1 4/36 1 4/1 0 0.0 3.0 AVG 9.0	35 0 8 0 35 0 19 7 0 19 19 LG 16) 88.1) 56.2) 84.9 TE (((() () (
Zach TOTA Breec Micha Braxto Zach ' Tyler TOTA RECE Corey C.J. U	Wilson L IING e Hall ael Car on Ber Wilsor Conkli L IVING Davis Izomal	n ter trios h n	NEW.	ATT CP 18 10 18 10 ATT 20 6 1 33 NO 2 2	YDS SF 110 110 YDS 116 41 20 1 1 179 YDS 52 17	(/YD TD 2/11 0 2/11 0 2/11 0 5.8 6.8 20.0 0.2 1.0 5.4 AVG 26.0 8.5	41 0 41 0 34t 25 20t 4 1 34t LG 41 14	 73.8 73.8 73.8 TD 1 0 1 0 2 TD 0 	Aaron I Jordan TOTAL AJ Dillo Aaron C Aaron T TOTAL RECEIV Robert Allen L:	Rodgers Love NG Jones Rodgers /ING Tonyan azard		AT 4	T CP 1 26 4 2 5 28 ATT 10 9 1 20 NO 10 4	YDS 3 246 8 254 YDS 41 19 0 0 60 YDS 90 76	SK/YD TD 4/36 1 0/0 0 4/36 1 3 AVG 4.1 0 2.1 0 0.0 0 3.0 AVG 9.0 19.0	35 0 8 0 35 0 19 7 0 19 19 19 LG 16 35) 88.1) 56.2) 84.9 TE (((() () () () () () () ()
Zach TOTA RUSH Breec Micha Braxte Zach ¹ Tyler TOTA RECE Corey C.J. U Breec	Wilson L e Hall ael Car on Ber Wilsor Conkli L IVING Javis Izomal e Hall	n ter ríos n n	NEW	ATT CP 18 10 18 10 ATT 20 6 1 5 1 33 NO 2 2 2 2	YDS SF 110 110 110 116 41 20 1 1 179 YDS 52 17 5	(YPD TD 2/11 0 2/11 0 2/11 0 5.8 6.8 6.8 20.0 0.2 1.0 5.4 AVG 26.0 8.5 2.5	41 0 41 0 LG 34t 25 20t 4 1 34t LG 41 14 3	 73.8 73.8 73.8 TD 1 0 1 0 2 TD 0 <	Aaron I Jordan TOTAL AJ Dilk Aaron 1 Aaron 1 TOTAL ReCEIV Robert Allen L Romeo	Rodgers Love NG On Jones Rodgers /ING Tonyan azard Doubs		AT 4	T CP 1 26 4 2 5 28 ATT 10 9 1 20 NO 10 4 4	YDS 3 246 8 254 YDS 41 15 0 0 60 YDS 90 76 21	SK/YD TD 4/36 1 0/0 0 4/36 1 5 AVG 9.0 19.0 9.0 19.0 5.3	35 0 8 0 35 0 19 7 0 19 19 19 19 19) 88.1) 56.2) 84.9) 84.9 (0 (0 (0 (1) (1) (1)
RUSH Breec Micha Braxto Zach ¹ Tyler TOTA RECE Corey C.J. U Breec Tyler	Wilson L IING e Hall ael Car on Ber Wilson Conkli L IVING r Davis Izomal E Hall Conkli	n ter trios n n h n	NEW	ATT CP 18 10 18 10 ATT 20 6 1 5 1 33 NO 2 2 2 1	YDS SF 110 110 YDS 116 41 20 1 1 20 1 1 79 YDS 52 17 5 16	(YD TD 2/11 0 2/11 0 2/11 0 4VG 5.8 6.8 8.0.0 0.2 1.0 5.4 4VG 26.0 8.5 2.5 16.0	41 0 41 0 34t 25 20t 4 1 34t LG 41 14 3 16	73.8 73.8 73.8 1 0 0 0 0 0 0 0 0 0	Aaron I Jordan TOTAL AJ Dillo Aaron I Aaron T TOTAL Robert Allen L: Romeo AJ Dillo	Rodgers Love NG On Jones Rodgers /ING Tonyan azard Doubs on		AT 4	T CP 1 26 4 2 5 28 ATT 10 9 1 20 NO 10 4 4 4 4	YDS 3 246 8 254 YDS 41 19 0 60 YDS 90 76 21 11	SK/YD TD 4/36 1 0/0 0 4/36 1 5 AVG 9.0 9.0 19.0 5.3 2.8	35 0 8 0 35 0 19 7 0 19 19 LG 16 35 8 7	0 88.1 0 56.2 0 84.9 TE 0 0 0 0 0 0 0 0 0 0 0 0 0 0 0 0 0 0
RUSH Breec Micha Braxto Zach ¹ Tyler TOTA RECE Corey C.J. U Breec Tyler Garre ¹	Wilson L IING e Hall ael Car on Ber Wilsor Conkli L IVING e Hall c Conkli tt Wils	n ter rrios n n h n	NEW	ATT CP 18 10 18 10 ATT 20 6 1 5 1 33 NO 2 2 2 2 1 1	YDS SJ 110 110 YDS 116 41 20 1 1 779 YDS 52 17 5 16 8	(/YD TD 2/11 0 2/11 0 2/11 0 5.8 6.8 20.0 0.2 1.0 5.4 AVG 26.0 8.5 2.5 16.0 8.0	41 0 41 0 LG 34t 25 20t 4 1 34t LG 41 14 3 16 8	73.8 73.8 73.8 70.1 1 0 1 0 0 0 0 0 0 0 0 0 0 0 0 0 0 0 0 0 0 0 0 0 0 0 0 0 0 0 0 0 0 0 0 0 0 0 0 0 0 0 0 0 0 0 0 0	Aaron I Jordan TOTAL AJ Dillc Aaron A Aaron F TOTAL Robert Allen L: Romeo AJ Dillc Aaron J	Rodgers Love NG on Jones Rodgers /ING Tonyan azard Doubs on Jones	-	AT 4	T CP 1 26 4 2 5 28 ATT 10 9 1 20 NO 10 4 4 4 3	YDS 3 246 8 254 YDS 41 15 0 60 70 76 211 11 25	SK/YD TD 4/36 1 0/0 0 4/36 1 3 AVG 4.1 0 0.0 0 3.0 AVG 9.0 19.0 5.3 2.8 8.3	35 0 8 0 35 0 19 7 0 19 19 19 19 19 19 19 19 19	0) 88.1 0) 56.2 0) 84.9 TE 0 0 0 0 0 0 0 0 0 0 0 0 0 0 0 0 0 0
Zach TOTA Breec Micha Braxto Zach ¹ Tyler TOTA RECE Corey C.J. U Breec C.J. U Breec Tyler Garre Braxto	Wilson L IING e Hall ael Car on Ber Wilsor Conkli L IVING e Hall c Conkli tt Wils son Ber	ter ríos n n h n son ríos	NEW	ATT CP 18 10 18 10 ATT 20 6 1 5 1 33 NO 2 2 2 2 1 1 1	YDS SF 110 110 YDS 116 41 20 1 1 179 YDS 52 17 5 16 8 8 6	(/YD TD 2/11 0 2/11 0 2/11 0 AVG 5.8 6.8 20.0 0.2 1.0 5.4 AVG 26.0 8.5 2.5 16.0 8.0 8.0 0.2	41 0 41 0 34t 25 20t 4 1 34t 1 34t LG 41 14 3 16 8 6	 73.8 73.8 73.8 TD 0 1 0 2 TD 0 	Aaron I Jordan TOTAL RUSHII AJ Dilk Aaron 1 Aaron 1 TOTAL Robert Allen L Romeo AJ Dilk Aaron 1	Rodgers Love NG on Jones Rodgers /ING Tonyan azard Doubs on Jones Rodgers		AT 4	T CP 1 26 4 2 5 28 ATT 10 9 1 20 NO 10 4 4 4 3 1	YDS 3 246 8 254 YDS 41 15 0 60 YDS 90 76 21 11 11 25 14	SK/YD TD 4/36 1 0/0 0 4/36 1 3 AVG 9 2.1 0 0.0 3.0 3.0 5.3 2.8 8.3 14.0	35 0 8 0 35 0 19 7 0 19 19 LG 16 35 8 7 14) 88.1) 56.2) 84.9 TE ((((((((((((((((((
Zach TOTA Breec Micha Braxte Zach ' Tyler TOTA RECE Corey C.J. U Breec Tyler Garre' Braxte Micha	Wilson L IING e Hall ael Car on Ber Wilson Conkli L IVING e Hall Conkli tt Wils n Ber ael Car	ter ríos n n h n son ríos	NEW	ATT CP 18 10 18 10 ATT 20 6 1 5 1 33 NO 2 2 2 1 1 1 1 1	YDS SF 110 110 YDS 116 41 20 1 1 1 179 YDS 52 17 5 16 8 6 6	(/YD TD 2/11 0 2/11 0 2/11 0 AVG 5.8 6.8 20.0 0.2 1.0 5.4 AVG 26.0 8.5 2.5 16.0 8.0 6.0 6.0	41 0 41 0 34t 25 20t 4 1 34t 1 34t LG 41 14 3 16 8 6 6	73.8 73.8 73.8 73.8 1 0 1 0 2 7D 0 0 0 0 0 0 0 0 0 0 0 0 0 0 0	Aaron I Jordan TOTAL AJ Dillc AJ Dillc Aaron a Aaron n TOTAL Robert Allen L Robert Allen AJ Dillc Aaron a Amari f Josiah	Rodgers Love NG On Jones Rodgers /ING Tonyan azard Don Jones Rodgers Deguara		AT 4	T CP 1 26 4 2 5 28 ATT 10 9 1 20 NO 4 4 4 3 1 1	YDS 3 246 8 254 YDS 0 60 YDS 90 76 21 11 25 14 99	SK/YD TD 4/36 1 0/0 0 4/36 1 : AVG : 4.1 : 2.1 : 0.0 : 3.0 : 3.0 : 3.0 : 3.0 : 3.0 : 3.0 : 3.0	35 0 8 0 35 0 19 7 0 19 19 16 35 8 7 14 14 9) 88.1) 56.2) 84.9 TD C C C C C C C C C C C C C C C C C C
Zach TOTA Breec Micha Braxte Zach Tyler TOTA RECE Corey C.J. U Breec Tyler Garrer Braxte	Wilson L IING e Hall ael Car on Ber Wilson Conkli L IVING e Hall Conkli tt Wils n Ber ael Car	ter ríos n n h n son ríos	NEW	ATT CP 18 10 18 10 ATT 20 6 1 5 1 33 NO 2 2 2 2 1 1 1	YDS SF 110 110 YDS 116 41 20 1 1 179 YDS 52 17 5 16 8 8 6	(/YD TD 2/11 0 2/11 0 2/11 0 AVG 5.8 6.8 20.0 0.2 1.0 5.4 AVG 26.0 8.5 2.5 16.0 8.0 8.0 0.2	41 0 41 0 34t 25 20t 4 1 34t 1 34t LG 41 14 3 16 8 6	 73.8 73.8 73.8 TD 0 1 0 2 TD 0 	Aaron I Jordan TOTAL RUSHII AJ Dilk Aaron 1 Aaron 1 TOTAL Robert Allen L Romeo AJ Dilk Aaron 1	Rodgers Love NG Jones Rodgers VING Tonyan Zard Doubs Son Jones Rodgers Deguara I Cobb		AT 4	T CP 1 26 4 2 5 28 ATT 10 9 1 20 NO 10 4 4 4 3 1	YDS 3 246 8 254 YDS 41 15 0 60 YDS 90 76 21 11 11 25 14	SK/YD TD 4/36 1 0/0 0 4/36 1 5 AVG 9 2.11 9 0.00 3.0 3.0 19.0 5.3 2.8.3 14.0 9.0 8.0	35 0 8 0 35 0 19 7 0 19 19 LG 16 35 8 7 14) 88.1) 56.2) 84.9 TD C C C C C C C C C C C C C C C C C C

TOP DEFENSE

Adrian Amos

Quay Walker

FIELD GOALS

Mason Crosby

TOTAL

De'Vondre Campbell

TOP DEFENSE TOT SOLO AST SCK YDS INT Quincy Williams 14 6 0.0 0.0 0 8 C.J. Mosley 11 7 4 0.0 0.0 0 Jordan Whitehead 7 2 0.0 0.0 0 5 FIELD GOALS FGM/FGA PERCENT RESULTS Greg Zuerlein 32G, 53WL, 23G 2-3 66.7 TOTAL 2-3 66.0

GREEN BAY, Wis. — Breece Hall, Quinnen Williams and the young New York. Jets are making a convincing statement to the rest of the NFL. Hall ran for 116 yards, including a 34-yard touchdown, and Williams had two of New York's four sacks against Aaron Rodgers as the Jets won their third straight, 27-10, over the Green Bay Packers on Sunday. Green Bay (3-3) lost consecutive regular-season games within the same season for the first time since coach Matt Lafleur's arrival in 2019. Jets WR Braxton Berrios gave the Jets the lead by scoring on a 20-yard end-around. After New York stopped Green Bay on its next possession. DE Michael Clemons blocked a putt and S Will Parks got the ball and raced 20 yards into the end zone. The Packers got back in the game as Rodgers threw a 25-yard burst to open the fourth quarter to make it 24-10. Rodgers finished 26 of 41 for 246 yards with a touchdown.

Team Statistics	Jets	Packers
First Downs	14	15
3rd-Down Eff. (Made/Att/Pct)	1/11/9%	4/16/25%
4th-Down Eff. (Made/Att/Pct)	0/0/0%	1/4/25%
Total Net Yards	278	278
Total Plays	53	69
Yards Per Play	5.2	4.0
Rushes/Net Yards	33/179	20/60
Net Passing	99	218
Pass Attempts/Completions	18/10	45/28
Had Intercepted	0	0
Sacked/Yards Lost	2/11	4/36
Punts/Average	6/44.7	6/40.7
Penalties/Yards	7/79	7/42
Fumbles/Lost	0/0	2/1
Possession Time	28:48	31:12

TOT SOLO AST SCK YDS INT

8

6 4 2 0.0 0.0 0

6 3 3 0.0 0.0 0

FGM/FGA

1-2

1-2

3 5 0.0 0.0 0

PERCENT

50.0

50.0

RESULTS

47B, 29G



WEEK 7 Washington Commanders 23, Green Bay Packers 21 60,427 W FedExField W Oct 23, 2022

7

3



0

10

..... C4 7

3

7 7

Dave D

Green Bay Packers Washington Commanders . Washington Con amondors Startors

VV a	asn	lington Co	mmano	ers	5 Starters	Gr	een	Бау Расі	kers Jta	arte	rs
OFFEN	SE		DEFENS	SE		OFFEN	SE		DEFENS	SE	
WR	17	T. McLaurin	DE	90	M. Sweat	WR	13	A. Lazard	DE	94	D. Lowry
TE	88	A. Rogers	DT	94	D. Payne	LT	50	Z. Tom	NT	97	K. Clark
LT	72	C. Leno Jr.	DT	93	J. Allen	LG	74	E. Jenkins	DE	90	J. Reed
LG	68	A. Norwell	DE	96	J. Smith-Williams	C	71	J. Myers	OLB	91	P. Smith
С	69	T. Larsen	OLB	52	J. Davis	RG	76	J. Runyan	ILB	59	D. Campbell
RG	77	S. Charles	MLB	55	C. Holcomb	RT	73	Y. Nijman	ILB	7	Q. Walker
RT	78	C. Lucas	CB	29	K. Fuller	TE	89	M. Lewis	OLB	52	R. Gary
TE	85	C. Turner	CB	25	B. St-Juste	WR	87	R. Doubs	CB	23	J. Alexander
WR	15	D. Milne	SS	31	K. Curl	WR	83	S. Toure	CB	21	E. Stokes
QB	4	T. Heinicke	FS	20	B. McCain	QB	12	A. Rodgers	S	31	A. Amos
RB	8	B. Robinson Jr.	CB	37	R. Wildgoose	RB	33	A. Jones	S	26	D. Savage

SCORING DRIVES

TEAM	QTR	TIME	SCORING PLAY	GB	WAS
Packers	1	06:38	A.Jones 4 yd. pass from A.Rodgers (M.Crosby kick) (7-42, 4:22)	7	0
Commanders	1	02:04	J.Slye 22 vd. Field Goal (6-14, 2:51)	7	3
Packers	2	13:29	D.Campbell 63 yd. interception return (M.Crosby kick)	14	3
Commanders	2	07:21	A.Gibson 9 yd. pass from T.Heinicke (J.Slye kick) (12-83, 6:08)	14	10
Commanders	3	11:49	T.McLaurin 37 vd. pass from T.Heinicke (J.Slye kick) (5-74, 3:11)	14	17
Commanders	3	00:08	J.Slye 31 yd. Field Goal (16-72, 8:48)	14	20
Commanders	4	06:40	J.Siye 19 yd. Field Goal (9-61, 4:42)	14	23
Packers	4	03:26	A Jones 21 vd. pass from A Rodgers (M.Crosby kick) (8-75, 3:14)	21	23

GRE	EN BAY P	ACKE	RS			WASHINGTON COMMANDERS					
PASSING	ATT CP	YDS SK/Y	D TD LO	i INT	RTG	PASSING	ATT CP	YDS S	K/YD TD	LG INT	RTG
Aaron Rodgers	35 23	3 194 0/	0 2 2	30	99.0	Taylor Heinicke	33 20	201	1/3 2	37t 1	85.5
TOTAL	35 23	8 194 0/	0 2 2	3 0	99.0	TOTAL	33 20	201	1/3 2	37t 1	85.5
RUSHING	ATT	YDS	AVG	LG	TD	RUSHING	ATT	YDS	AVG	LG	TD
Aaron Jones	8	23	2.9	8	0	Brian Robinson Jr.	20	73	3.7	24	0
AJ Dillon	4	15	3.8	7	0	Antonio Gibson	10	59	5.9	20	0
TOTAL	12	38	3.2	8	0	Curtis Samuel	5	26	5.2	16	0
						Taylor Heinicke	2	4	2.0	5	0
						J.D. McKissic	1	4	4.0	4	0
						TOTAL	38	166	4.4	24	0
RECEIVING	NO	YDS	AVG	LG	TD	RECEIVING	NO	YDS	AVG	LG	TD
Aaron Jones	9	53	5.9	21t	2	Terry McLaurin	5	73	14.6	37t	1
Allen Lazard	6	55	9.2	17	0	Curtis Samuel	5	53	10.6	26	0
Robert Tonyan	3	32	10.7	21	0	Armani Rogers	3	28	9.3	17	0
Sammy Watkins	2	36	18.0	28	0	Antonio Gibson	3	18	6.0	9t	1
Amari Rodgers	2	14	7.0	11	0	Brian Robinson Jr.	2	13	6.5	7	0
Samori Toure	1	4	4.0	4	0	Cam Sims	1	12	12.0	12	0
TOTAL	23	194	8.4	28	2	Dax Milne	1	4	4.0	4	0
						TOTAL	20	201	10.1	37t	2
TOP DEFENSE	тот	SOLO AST	SCK	YDS	INT	TOP DEFENSE	тот	SOLO	AST SC	K YDS	INT
Quay Walker	13	6 7	0.0	0.0	0	Cole Holcomb	9	5	4 0.	0.0	0
De'Vondre Campbell	12	7 5	0.0	0.0	1	Kamren Curl	7	5	2 0.	0.0	0
Rasul Douglas	10	5 5	0.0	0.0	0	Jamin Davis	5	3	2 0.	0 0.0	0
FIELD GOALS	FGM	I/FGA PE	RCENT	RES	SULTS	FIELD GOALS	FGM/FGA	PERCEN	r	RE	SULTS
	No Field Goal					Joey Slye	3-4	75.0	226.	47RU, 310	G. 19G
						TOTAL	3-4	75.0		1 -	

LANDOVER, Md. — Aaron Rodgers finished the game face down on the turf after sailing a lateral out of bounds on a frantic, failed final play. Rodgers and the offense sputtered, penalties piled up at the most inopportune moments the othense sputtered, penalties piled up at the most inopportune moments and the Packers lost their third game in a row. 23-21, to the Washington Commanders on Sunday for their longest skid since 2018. Nursing a sore thumb, Rodgers was 23 of 35 for 194 yards and the Packers went 0 of 6 on third down. Green Bay (3-4) had just 232 total yards of offense to Washington's 364. The negatives outweighed the few positives: a 63-yard pick-6 of Taylor heincike by DeVondre Campbell and two touchdown passes from Rodgers to Aaron Jones — the second of which completed a 75-yard drive aided by Washington penalties that pulled the Packers within two with 3:26 left in the fourth quarter and gave them one final chance to end the skid before falling short.

Team Statistics	Packers Com	nmanders
First Downs	16	22
3rd-Down Eff. (Made/Att/Pct)	0/6/0%	7/16/44%
4th-Down Eff. (Made/Att/Pct)	0/1/0%	0/0/0%
Total Net Yards	232	364
Total Plays	47	72
Yards Per Play	4.9	5.1
Rushes/Net Yards	12/38	38/166
Net Passing	194	198
Pass Attempts/Completions	35/23	33/20
Had Intercepted	0	1
Sacked/Yards Lost	0/0	1/3
Punts/Average	5/41.6	4/48.0
Penalties/Yards	9/69	7/54
Fumbles/Lost	3/1	0/0
Possession Time	22:53	37:07



B OFFI WR WR LT LG C RG RT TE QB RB

WEEK 8 Buffalo Bills 27, Green Bay Packers 17

70,863 🛹 Highmark Stadium 🛹 Oct 30, 2022



DUEEALO DULS

Green Bay Packers Buffalo Bills			7 17	3 3	7 0	_
Buffalo Bills	Starters	Green	Bay Pa	ackers \$	Starte	ərs
TEEENSE	DEEENSE	OFFENSE		0	EEEMOE	

FENS	E		DEFENSE			OFFENS	E		DEFENSI	E		
1	6	I. McKenzie	EDGE	50	G. Rousseau	WR	11	S. Watkins	DE	94	D. Lowry	
8	13	G. Davis	DT	91	E. Oliver	LT	69	D. Bakhtiari	NT	97	K. Clark	
8	14	S. Diggs	DT	92	D. Jones	LG	50	Z. Tom	OLB	91	P. Smith	
	73	D. Dawkins	EDGE	40	V. Miller	C	71	J. Myers	ILB	7	Q. Walker	
	76	R. Saffold	SLB	58	M. Milano	RG	76	J. Runyan	ILB	59	D. Campbell	
	60	M. Morse	MLB	49	T. Edmunds	RT	73	Y. Nijman	OLB	52	R. Gary	
	71	R. Bates	NCB	7	T. Johnson	TE	89	M. Lewis	CB	21	E. Stokes	
	77	D. Quessenberry	CB	24	K. Elam	WR	9	C. Watson	CB	29	R. Douglas	
	88	D. Knox	CB	30	D. Jackson	WR	87	R. Doubs	CB	23	J. Alexander	
	17	J. Allen	S	21	J. Poyer	QB	12	A. Rodgers	S	31	A. Amos	
	26	D. Singletary	S	3	D. Hamlin	RB	33	A. Jones	S	26	D. Savage	

SCORING DRIVES

TEAM	QTR	TIME	SCORING PLAY	GB	BUF
Bills	1	03:34	D.Knox 1 yd. pass from J.Allen (T.Bass kick) (8-61, 5:13)	0	7
Bills	2	14:53	S.Diggs 26 yd. pass from J.Allen (T.Bass kick) (4-51, 1:48)	0	14
Packers	2	06:15	R.Doubs 19 yd. pass from A.Rodgers (M.Crosby kick) (12-80, 8:38)	7	14
Bills	2	01:54	I.McKenzie 7 yd. run (T.Bass kick) (8-80, 4:21)	7	21
Bills	2	00:00	T.Bass 42 yd. Field Goal (4-56, 0:53)	7	24
Packers	3	10:20	M.Crosby 38 vd. Field Goal (8-72, 4:40)	10	24
Bills	3	05:59	T.Bass 38 yd. Field Goal (8-51, 4:21)	10	27
Packers	4	06:32	S.Toure 37 yd. pass from A.Rodgers (M.Crosby kick) (8-95, 3:33)	17	27

				-	
CDE	EN R	A 01/	E D C		

GREEN	BAY F	PACK	LERS				BUFFALO BILLS						
PASSING	ATT C	P YDS	SK/YD T	D LG	INT	RTG	PASSING	ATT CP	YDS S	K/YD TD	LG INT	RTG	
Aaron Rodgers	30 1	9 203	2/13	2 37t	1	91.4	Josh Allen	25 13	218	2/2 2	53 2	75.1	
TOTAL	30 1	9 203	2/13	2 37t	1	91.4	TOTAL	25 13	218	2/2 2	53 2	75.1	
RUSHING	ATT	r yds	S AV	G	LG	TD	RUSHING	ATT	YDS	AVG	LG	TD	
Aaron Jones	20) 143	37.	2	32	0	Devin Singletary	14	67	4.8	30	0	
AJ Dillon	10) 54	4 5.	4	27	0	Josh Allen	6	49	8.2	20	0	
Aaron Rodgers	1				11	0	James Cook	5	35		17	0	
TOTAL	31	201	B 6.	7	32	0	Isaiah McKenzie	2	2		7t	1	
							TOTAL	27	153	5.7	30	1	
RECEIVING	NO	YDS	AVO	3	LG	TD	RECEIVING	NO	YDS	AVG	LG	TD	
Robert Tonyan	5	35	7.0)	15	0	Stefon Diggs	6	108	18.0	53	1	
Romeo Doubs	4	62	15.	5	26	1	Gabe Davis	2	35	17.5	29	0	
Aaron Jones	4	14	3.	5	7	0	Dawson Knox	2	10	5.0	9	1	
Samori Toure	1	37	37.0) 3	37t	1	James Cook	1	41	41.0	41	0	
Amari Rodgers	1	22	22.0)	22	0	Devin Singletary	1	16	16.0	16	0	
Christian Watson	1	12	12.0)	12	0	Isaiah McKenzie	1	8	8.0	8	0	
Josiah Deguara	1	9	9.0)	9	0	TOTAL	13	218	16.8	53	2	
AJ Dillon	1	9			9	0							
Sammy Watkins	1	3	3.0)	3	0							
TOTAL	19	203	10.1	7 3	37t	2							
TOP DEFENSE	тот	SOLO	AST S	ск	YDS	INT	TOP DEFENSE	тот	SOLO	AST SC	K YDS	INT	
Rasul Douglas	5	5	0	1.0	0.0	1	Tremaine Edmunds	16	13	3 0.	0.0	0	
Adrian Amos	5	4	1	0.0	0.0	0	Damar Hamlin	10	4	6 0.	0.0	0	
Preston Smith	5	4	1	0.0	0.0	0	Taron Johnson	7	6	1 0.	0.0	0	
FIELD GOALS	FGM	//FGA	PERCEN	IT	RES	ULTS	FIELD GOALS	FGM	/FGA	PERCENT	RES	SULTS	
Mason Crosby		1-2	50	.0	38G,	55WL	Tyler Bass		2-2	100.0	42	G, 38G	
TOTAL		1-2	50.	n			TOTAL		2-2	100.0			

ORCHARD PARK, N.Y. — Bills WR Stefon Diggs had a game-high six catches for 108 yards in a 27-17 win over the Packers, who are off to their worst start eight games into a season under Aaron Rodgers, Bills OB Josh Allen finished 13 of 25 for 218 yards and two touchdowns with two interceptions. Rodgers finished 19 of 30 for 203 yards with two touchdowns and an interception. Rodkie WR Romeo Doubs had a 19-yard To catch in the conserved ensuries and fellow two lowers and a start a 32-ared TD. second quarter, and fellow rookie WR Samori Toure caught a 37-yard TD pass — the second catch of his career — with 6:32 remaining.

Team Statistics	Packers	Bills
3rd-Down Eff. (Made/Att/Pct)	6/12/50%	2/7/29%
4th-Down Eff. (Made/Att/Pct)	0/2/0%	0/0/0%
Total Net Yards	398	369
Total Plays	63	54
Yards Per Play	6.3	6.8
Rushes/Net Yards	31/208	27/153
Net Passing	190	216
Pass Attempts/Completions	30/19	25/13
Had Intercepted	1	2
Sacked/Yards Lost	2/13	2/2
Punts/Average	2/44.5	2/36.5
Penalties/Yards	8/58	4/35
Fumbles/Lost	0/0	1/0
Possession Time	33:48	26:12



WEEK 9 Detroit Lions 15, Green Bay Packers 9 63,379 📌 Ford Field 📌 Nov 6, 2022



6

n

DETROIT LIONS

3

Green Bay Packers 0 0 Detroit Lions . 0 8 **Detroit Lions Starters Green Bay Packers Starters**

WR	14	A. St. Brown	DL	97	A. Hutchinson	WR	13	A. Lazard	DE	94	D. Lowry
WR	11	K. Raymond	DL	96	I. Buggs	LT	69	D. Bakhtiari	NT	97	K. Clark
LT	68	T. Decker	DL	54	A. McNeill	LG	74	E. Jenkins	DE	90	J. Reed
LG	73	J. Jackson	DL	93	J. Paschal	C	71	J. Myers	OLB	91	P. Smith
С	77	F. Ragnow	LB	44	M. Rodriguez	RG	76	J. Runyan	ILB	58	I. McDuffie
RG	63	E. Brown	LB	34	A. Anzalone	RT	73	Y. Nijman	ILB	7	Q. Walker
RT	58	P. Sewell	CB	25	W. Harris	TE	89	M. Lewis	OLB	52	R. Gary
TE	89	B. Wright	CB	1	J. Okudah	WR	9	C. Watson	CB	23	J. Alexander
QB	16	J. Goff	CB	23	M. Hughes	WR	87	R. Doubs	CB	21	E. Stokes
RB	30	J. Williams	S	31	K. Joseph	QB	12	A. Rodgers	S	31	A. Amos
т	70	D. Skipper	S	5	D. Elliott	RB	33	A. Jones	S	26	D. Savage

SCORING DRIVES

TEAM	QTR	TIME	SCORING PLAY	GB	DET
Lions	2	00:15	S.Zylstra 1 yd. pass from J.Goff (Ja.Williams run) (8-61, 2:20)	0	6
Packers	3	04:53	A.Lazard 20 yd. pass from A.Rodgers (pass failed) (7-54, 3:22)	6	8
Lions	4	14:51	J.Mitchell 3 yd. pass from J.Goff (M.Badgley kick) (13-70, 5:02)	6	15
Packers	4	06:36	M.Crosby 25 yd. Field Goal (14-68, 8:15)	9	15

GREE	NDAII	PAG	LEK	>			Letter Le	JEIKUII		IUN	3			
PASSING	ATT (CP YDS	SK/YD	TD L	G INT	RTG	PASSING	ATT	CP	YDS S	K/YD TI) LG	INT	RTG
Aaron Rodgers	43	23 291	1/8	1 4	73	53.5	Jared Goff	26	14	137	0/0	2 25	1	78.5
TOTAL	43	23 291	1/8	14	73	53.5	TOTAL	26	14	137	0/0	2 25	1	78.5
RUSHING	AT			/G	LG	TD	RUSHING	,	TT	YDS			LG	TD
Aaron Rodgers		4 4	10 10	0.0	18	0	Jamaal Williams		24	81	3.4		14	0
AJ Dillon	1			3.1	9	0	Justin Jackson		4	27			11	0
Aaron Jones				2.8	9	0	D'Andre Swift		2	10			7	0
Kylin Hill				.0	7	0	Jared Goff		1	-1	-1.0		-1	0
TOTAL	2	5 10	16 4	.2	18	0	TOTAL		31	117	3.	В	14	0
RECEIVING	NC) YD	S Al	/G	LG	TD	RECEIVING	1	10	YDS	AVG	ì	LG	TD
Josiah Deguara	Ę	54	1 8	.2	25	0	Amon-Ra St. Brown		4	55	13.8	3	25	0
Allen Lazard	4				47	1	D'Andre Swift		3	40	13.3		20	0
Robert Tonyan	3	32	9 9	.7	17	0	Kalif Raymond		3	17	5.7	7	9	0
Samori Toure	2	2 3	4 17	.0	32	0	James Mitchell		2	8	4.0)	5	1
Christian Watson	2	2 2	4 12	.0	18	0	Tom Kennedy		1	16	16.0)	16	0
Aaron Jones	2				15	0	Shane Zylstra		1	1	1.0		1t	1
AJ Dillon	2	2 1	0 5	.0	7	0	TOTAL		14	137	9.8	3	25	2
Marcedes Lewis	1	1 1	9 19	.0	19	0								
Romeo Doubs	1	1 1	8 18	.0	18	0								
Sammy Watkins	1	1	9 9	.0	9	0								
TOTAL	23	3 29	1 12	.7	47	1								
TOP DEFENSE	тот	SOLO	AST	SCK	YDS	INT	TOP DEFENSE	TO	T	SOLO	AST S	CK	YDS	INT
Krys Barnes	8	4	4	0.0	0.0	0	Derrick Barnes	1:	2	4	8	1.0	8.0	0
Kenny Clark	7	4	3	0.0	0.0	0	Kerby Joseph	1	D	5	5	0.0	0.0	2
Rasul Douglas	5	4	1	0.0	0.0	0	DeShon Elliott		7	5	2	0.0	0.0	0
FIELD GOALS Mason Crosby TOTAL	FG	iM/FGA 1-1 1-1		ENT)0.0	RE	SULTS 25G	FIELD GOALS	F No Field (GM/ Goals		PERCEI	NT	RES	BULTS

DETROIT (AP) - Packers QB Aaron Rodgers matched a career high with De holin (Ar) — rakets ub Aaloin hodgets inactice a cafeer night with three interceptions and threw an incomplete pass on fourth down from the Detroit 17 in the final minute, letting the Lions hold on for a 15-9 win over the Green Bay Packers on Stunday. Detroit fired to seal the victory late in the fourth when Dan Campbell went for it on fourth-and-3 from the Green Bay 43. Lions OB Jared Goff's pass was incomplete. After converting a fourth-and-2 with a lob to WR Samori Toure, who fumbled out of bounds at the Detroit 17, Rodgers threw four straight incomplete passes to end the game. He was 23 of 42 for 291 yards with a TD and three interceptions. WR Allen Lazard caught his fifth touchdown in seven games.

GREEN BAY PACKERS

Team Statistics	Packers	Lions
First Downs	19	19
3rd-Down Eff. (Made/Att/Pct)	8/15/53%	6/11/55%
4th-Down Eff. (Made/Att/Pct)	1/4/25%	0/2/0%
Total Net Yards	389	254
Total Plays	69	57
Yards Per Play	5.6	4.5
Rushes/Net Yards	25/106	31/117
Net Passing	283	137
Pass Attempts/Completions	43/23	26/14
Had Intercepted	3	1
Sacked/Yards Lost	1/8	0/0
Punts/Average	1/31.0	3/45.3
Penalties/Yards	8/81	7/62
Fumbles/Lost	2/0	0/0
Possession Time	34:42	25:18



WEEK 10

14

14

14 0

0

14

Green Bay Packers 31, Dallas Cowboys 28 (OT) 78,433 🔄 Lambeau Field 💽 Nov 13, 2022



Dallas Cowboys 0 ñ Green Bay Packers **Dallas Cowboys Starters**

Da	Dallas Cowboys Starters						Green Bay Packers Starters							
OFFENS	E		DEFENS	E			OFFENS	SE		DEFENS	E			
WR	88	C. Lamb	DE	90	D. Lawrence		WR	13	A. Lazard	DE	94	D. Lowry		
LT	73	T. Smith	DT	98	Q. Bohanna		LT	69	D. Bakhtiari	NT	97	K. Clark		
LG	66	C. McGovern	DT	97	O. Odighizuwa		LG	74	E. Jenkins	DE	90	J. Reed		
С	63	T. Biadasz	DE	92	D. Armstrong		С	71	J. Myers	OLB	91	P. Smith		
RG	70	Z. Martin	LB	55	L. Vander Esch		RG	76	J. Runyan	ILB	7	Q. Walker		
RT	78	T. Steele	LB	11	M. Parsons		RT	73	Y. Nijman	OLB	55	K. Enagbare		
TE	86	D. Schultz	CB	3	A. Brown		TE	89	M. Lewis	CB	29	R. Douglas		
WR	85	N. Brown	NCB	26	D. Bland		TE	85	R. Tonyan	CB	23	J. Alexander		
WR	13	M. Gallup	CB	7	T. Diggs		WR	9	C. Watson	S	20	R. Ford		
QB	4	D. Prescott	S	27	J. Kearse		QB	12	A. Rodgers	S	31	A. Amos		
RB	20	T. Pollard	S	6	D. Wilson		RB	33	A. Jones	S	26	D. Savage		

SCORING DRIVES

TEAM	QTR	TIME	SCORING PLAY	DAL	GB
Cowboys	2	09:52	C.Lamb 3 yd. pass from D.Prescott (B.Maher kick) (17-83, 8:21)	7	0
Packers	2	04:54	C.Watson 58 yd. pass from A.Rodgers (M.Crosby kick) (3-67, 2:03)	7	7
Packers	2	01:42	A.Jones 12 yd. run (M.Crosby kick) (3-24, 0:38)	7	14
Cowboys	2	00:08	D.Schultz 5 yd. pass from D.Prescott (B.Maher kick) (8-66, 1:34)	14	14
Cowboys	3	07:14	T.Pollard 13 yd. run (B.Maher kick) (4-45, 1:15)	21	14
Cowboys	3	02:47	C.Lamb 35 yd. pass from D.Prescott (B.Maher kick) (7-86, 2:47)	28	14
Packers	4	13:23	C.Watson 39 yd. pass from A.Rodgers (M.Crosby kick) (9-76, 4:24)	28	21
Packers	4	02:29	C.Watson 7 yd. pass from A.Rodgers (M.Crosby kick) (10-89, 6:28)	28	28
Packers	OT	03:06	M.Crosby 28 yd. Field Goal (6-55, 3:09)	28	31

	ΔS	COWBOYS	

DALL	AS COV	VBO	YS				GRE	EN BAY	PA	ск	ER	5		
PASSING	ATT CP	YDS :	SK/YD	TD L	G INT	RTG	PASSING	ATT	CP	YDS S	SK/YD	TD	LG INT	RTG
Dak Prescott	46 27	265	2/3	3 3	it 2	78.6	Aaron Rodgers	20	14	224	2/16	3 5	68t 0	146.7
TOTAL	46 27	265	2/3	3 3	öt 2	78.6	TOTAL	20	14	224	2/16	3 5	i8t 0	146.7
RUSHING	ATT	YDS	S A	VG	LG	TD	RUSHING		ATT	YDS	s i	AVG	LG	TD
Tony Pollard	22	115	5	5.2	14	1	Aaron Jones		24	138	8	5.8	30	1
Malik Davis	5	38	В	7.6	17	0	AJ Dillon		13	65	5	5.0	17	0
Dak Prescott	4	6	6	1.5	2	0	Aaron Rodgers		2	4	4	2.0	7	0
TOTAL	31	159	9 !	5.1	17	1	TOTAL		39	201	7	5.3	30	1
RECEIVING	NO	YDS	A	VG	LG	TD	RECEIVING		Ю	YDS		AVG	LG	TD
CeeDee Lamb	11	150	13	3.6	35t	2	Christian Watson		4	107	2	6.8	58t	3
Dalton Schultz	6	54		9.0	16	1	Sammy Watkins		3	47	1	5.7	23	0
Michael Gallup	4	35	5	3.8	23	0	Allen Lazard		3	45	1	5.0	36	0
Tony Pollard	3	13	4	1.3	9	0	Aaron Jones		2	18		9.0	11	0
KaVontae Turpin	1	9	. 9	9.0	9	0	Robert Tonyan		1	8		8.0	8	0
Noah Brown	1	3	1 3	3.0	3	0	Marcedes Lewis		1	-1		·1.0	-1	0
Sean McKeon	1	1		1.0	1	0	TOTAL		14	224	1	6.0	58t	3
TOTAL	27	265	9	9.8	35t	3								
TOP DEFENSE	тот	SOLO	AST	SCK	YDS	INT	TOP DEFENSE	то	T S	010	AST	SCI	(YD	S INT
Donovan Wilson	9	5	4	0.0	0.0	0	Isaiah McDuffie	1	2	7	5	0.0	0.0	0 0
Leighton Vander Esch	8	5	3	0.0	0.0	0	Adrian Amos		9	8	1	1.0) 2.0	0 0
Micah Parsons	7	6	1	0.0	0.0	0	Jaire Alexander		9	7	2	0.0	0.0	0 0
FIELD GOALS	FGM No Field Goal	I/FGA s	PERC	ENT	RE	SULTS	FIELD GOALS Mason Crosby TOTAL			GA 1-2 1-2		50.0		ESULTS SH, 28G

GREEN BAY, Wis.— Aaron Rodgers threw three touchdown passes to rookie WR Christian Watson and led a 55-yard drive in overtime to set up K Mason Crosby's game-winning 28-yard field goal as the Packers stopped a tive-game losing streak with a 31-28 win over former coach Mike McCarthy and the Dalas Cowboys on Sunday. Trailing 28-41 in the fourth guarter, Rodgers led two long drives that ended with scoring passes to Watson. Watson caught four passes for 107 yards, including touchdowns of 58, 39 and 7 yards. The Packers had third-and-1 from their own 44 after stopping Dallas' opening drive in overtime when Rodgers threw across the middle to WR Allen Lazard, who caught the ball just beyond midfield and raced to the 20 for a 36-yard gain, helping set things up for Crosby's game-winning kick. RB Aaron Jones also added 138 rushing yards and a touchdown as the Packers totaled 207 yards on the ground.

Team Statistics First Downs 3rd-Down Eff. (Made/Att/Pct) 4th-Down Eff. (Made/Att/Pct)	Cowboys 24 5/15/33% 2/3/67%	Packers 20 6/13/46% 1/1/100%
Total Net Yards	421	415
Total Plays	79	61
Yards Per Play	5.3	6.8
Rushes/Net Yards	31/159	39/207
Net Passing	262	208
Pass Attempts/Completions	46/27	20/14
Had Intercepted	2	0
Sacked/Yards Lost	2/3	2/16
Punts/Average	5/49.2	4/40.0
Penalties/Yards	9/83	6/40
Fumbles/Lost	1/0	3/2
Possession Time	30:59	35:55



WEEK 11 Tennessee Titans 27, Green Bay Packers 17 77,506 © Lambeau Field © Nov 17, 2022

7



6 11 7

ó

7

ó

Tennessee Titans
Green Bay Packers

Те	nn	essee Titans	5 Starte	ers		Gr	een	Bay Pack	cers Sta	rte	rs
OFFEN	ISE		DEFEN	SE		OFFEN	SE		DEFEN	SE	
WR	2	R. Woods	DL	95	D. Walker	WR	13	A. Lazard	DE	94	D. Lowry
TE	85	C. Okonkwo	DT	98	J. Simmons	LT	69	D. Bakhtiari	NT	97	K. Clark
LT	71	D. Daley	NT	93	T. Tart	LG	74	E. Jenkins	DE	90	J. Reed
LG	75	D. Radunz	OLB	96	D. Autry	C	71	J. Myers	OLB	91	P. Smith
С	55	A. Brewer	ILB	51	D. Long Jr.	RG	76	J. Runyan	ILB	7	Q. Walker
RG	64	N. Davis	ILB	56	M. Rice	RT	73	Y. Nijman	OLB	55	K. Enagbare
RT	78	N. Petit-Frere	OLB	52	J. Schobert	TE	89	M. Lewis	CB	29	R. Douglas
FB	15	N. Westbrook-Ikhine	CB	21	R. McCreary	TE	81	J. Deguara	CB	23	J. Alexander
FB	16	T. Burks	CB	26	K. Fulton	WR	9	C. Watson	S	20	R. Ford
QB	17	R. Tannehill	S	31	K. Byard	QB	12	A. Rodgers	S	31	A. Amos
RB	22	D. Henry	S	47	A. Adams	RB	33	A. Jones	S	26	D. Savage

SCORING DRIVES

TEAM	QTR	TIME	SCORING PLAY	TEN	GB
Titans	1	10:31	D.Hilliard 14 yd. pass from R.Tannehill (J.Lambo kick) (8-83, 4:29)	7	0
Packers	1	00:00	C.Watson 14 yd. pass from A.Rodgers (kick blocked) (11-78, 7:01)	7	6
Titans	2	00:32	D.Henry 4 yd. run (J.Lambo kick) (9-41, 2:49)	14	6
Packers	3	08:25	M.Crosby 39 yd. Field Goal (13-51, 6:35)	14	9
Titans	3	05:17	A.Hooper 3 yd. pass from D.Henry (kick failed, hru) (6-91, 3:08)	20	9
Packers	3	02:04	C.Watson 8 yd. pass from A.Rodgers (A.Rodgers-A.Jones pass) (7-69, 3:13)	20	17
Titans	4	14:55	A.Hooper 16 yd. pass from R.Tannehill (J.Lambo kick) (5-63, 2:09)	27	17

TENN	ESSEE TIT	ANS		GREEN BAY PACKERS						
PASSING	ATT CP YDS	SK/YD TD	LG INT	RTG	PASSING	ATT CF	YDS S	K/YD TD	LG INT	RTG
Ryan Tannehill	27 22 333	3/17 2	51 1	127.3	Aaron Rodgers	39 24		1/12 2	28 0	94.7
Derrick Henry	2 2 4	0/0 1	3t 0	118.8	TOTAL	39 24	227	1/12 2	28 0	94.7
TOTAL	29 24 337	3/17 3	51 1	135.2						
RUSHING	ATT Y	DS AVG	LG	TD	RUSHING	ATT	YDS	AVG	LG	TD
Derrick Henry	28	87 3.1	9	1	Aaron Jones	12	40	3.3	14	0
Dontrell Hilliard	1	4 4.0	4	0	AJ Dillon	6	13	2.2	5	0
Ryan Tannehill	3	-3 -1.0	-1	0	Christian Watson	1	3	3.0	3	0
TOTAL	32	88 2.8	9	1	TOTAL	19	56	2.9	14	0
RECEIVING	NO Y	DS AVG	LG	TD	RECEIVING	NO	YDS	AVG	LG	TD
Treylon Burks	7 1	11 15.9	51	0	Randall Cobb	6	73	12.2	28	0
Robert Woods	6	69 11.5	32	0	Aaron Jones	6	20	3.3	11	0
Austin Hooper	4	36 9.0	16t	2	Allen Lazard	5	57	11.4	23	0
Derrick Henry	2	45 22.5	42	0	Christian Watson	4	48	12.0	18	2
Nick Westbrook-Ikhine	2	28 14.0	19	0	Robert Tonyan	2	19	9.5	10	0
Chig Okonkwo	1	31 31.0	31	0	AJ Dillon	1	10	10.0	10	0
Dontrell Hilliard	1	14 14.0	14t	1	TOTAL	24	227	9.5	28	2
Geoff Swaim	1	3 3.0	3	0						
TOTAL	24 3	37 14.0	51	3						
TOP DEFENSE	TOT SOLO	AST S	K YDS	S INT	TOP DEFENSE	тот	SOLO	AST SC	K YDS	INT
David Long Jr.	9 6	3 0	.0 0.0	0 (Krys Barnes	12	5	7 1.	0.0	0
Kevin Byard	6 6	0 0	.0 0.0) ()	Quay Walker	11	7	4 0.	5 4.5	0
Joshua Kalu	6 6	0 0	.0 0.0) ()	Adrian Amos	9	5	4 0.	0 0.0	0
FIELD GOALS	FGM/FGA No Field Goals	PERCEN	T RE	ESULTS	FIELD GOALS Mason Crosby TOTAL	FGN	I/FGA 1-1 1-1	PERCENT 100.0 100.0		SULTS 39G

GREEN BAY, Wis.— Ryan Tannehill and the Tennessee Titans showed they don't have to rely exclusively on their bruising ground attack. Tannehill threw for 333 yards and two touchdowns as the Titans beat the Packers, 27-17, on Thursday night. Aaron Rodgers went 24 of 39 for 227 yards with two touchdown passes to rookic Christian Watson. a 14-yarder to close the first quarter and an 8-yarder in the third quarter. The Packers limited Henry to 87 yards and a touchdown on 28 carries, a 3.1-yard average, and Watson's second touchdown of the night helped Green Bay narrow Tennessee's advantage to 20-17 late in the third quarter. But in the end, the Packers could not compilet the comeback.

Team Statistics	Titans	Packers
First Downs	21	15
3rd-Down Eff. (Made/Att/Pct)	7/13/54%	7/14/50%
4th-Down Eff. (Made/Att/Pct)	1/2/50%	0/2/0%
Total Net Yards	408	271
Total Plays	64	59
Yards Per Play	6.4	4.6
Rushes/Net Yards	32/88	19/56
Net Passing	320	215
Pass Attempts/Completions	29/24	39/24
Had Intercepted	1	0
Sacked/Yards Lost	3/17	1/12
Punts/Average	3/50.7	4/47.3
Penalties/Yards	2/19	5/40
Fumbles/Lost	0/0	1/0
Possession Time	32:28	27:32



Quay Walker

WEEK 12 Philadelphia Eagles 40, Green Bay Packers 33 69,879 🥔 Lincoln Financial Field 🕔 Nov 27, 2022



PHI

7

13 13

13

20

20

27

34

34

37 37

40

40 RTG

96.3

96.3

тп 0

> 1 0

> 3

TD 0

1

1 0

0

0

2

INT

RESULTS

31G, 54G

	en Bay Pa ladelphia														6 14	3 7			10 6	Ξ	33 40		
Ph	ilade	elphia	Eagles	5 S	ita	rte	ers						Gre	en	Bay	Packe	ers (Sta	arte	rs			
OFFENS WB		. Brown	DE	FENSI	E 94		Sweat						OFFENSI WR		A. Lazard		[DEFEN NT			lark		
TE LT LG C	89 J 68 J 69 L 62 J	. Stoll . Mailata Dickerson . Kelce	DT DT DT SA	м	97 72 91 7	J. L. F. H.	Hargrav Joseph Cox Reddick						LT LG C RG	69 74 71 76	D. Bakhtia E. Jenkins J. Myers J. Runyan	5	1 (DE DLB LB LB	90 91 51 7	J. F P. S K. F Q. 1	leed Smith Sarnes Valker		
RG RT WR	65 L 6 D	. Seumalo Johnson). Smith	MI CB CB		57 33 24	J. J.	Edwards Scott Bradber						RT TE WR	73 89 9	Y. Nijman M. Lewis C. Watsor		0	OLB CB CB	55 29 23	R. I J. A	inagbare Douglas Jexande		
WR QB RB	1 J	I. Watkins . Hurts I. Scott	CB S S		2 22 23	М	. Slay . Epps . Gardner	-John	ison				WR QB RB	83 12 33	S. Toure A. Rodger A. Jones	s		СВ 5 5	25 20 31	R. I	lixon ord Imos		
									S	CC	DRIN	IG	DRI	VES	•								
TEAM		QTR			IG PL																	GI	
Eagles		1									-75, 3:4											0	
Eagles		1									(3-29, 1											0	
Packer		1									-59, 2:22											7	
Packer		1											(5-37, 1	1:51)								14	
Eagles		2									75, 3:15											14	
Packer		2 2											(3-13, 0									20 20	
Eagles		2)-71, 2:0									20	
Eagles Packer		3) (11-0	86, 5:23)									23	
Eagles		4					Field G															23	
Packer		4					Id Goa					kick) (4-75, 2:	11)								30	
Eagles		4					Id Goa						4-13, 2.	,								30	
Packer		4					Field G															33	
1 donor	0		EN BA							, 1.00	·)				ры	LADEI	пμ		EA	CI	EC		
DAGO		GRE							1.0	INIT	DTO		DAGOU	10	РП	LADEL						1.0	INT
PASS	Rodgers		A		рти 1 14		3/17	2	30	INT 2	RTG 95.8		PASSII Jalen H				ATT 28	CP 16	YDS 153	SK/YD 2/16		LG 30t	INT 0
					6 11		0/0		63t		95.0 146.8		TOTAL				20	16	153			30t	0
Jorda TOTAI				9 25 1			3/17		63t		140.0		TUTAL				20	10	100	2/16	2	JUL	U
TUTA	L		4						031	2													
RUSH				AT		YDS		AVG		LG	TD		RUSHI				1	ATT	YD		AVG		.G
AJ Dill					8	64	-	8.0		20t	1		Jalen H					17	15		9.2		42
Aaron				1		43		3.6		10	0		Miles S					21	14		6.8		28
	Rodgers				1	-1		-1.0		-1	0		Kennet		vell			8	3		4.9		10
TOTAL	-			2	1	106	5	5.0		20t	1		Boston TOTAL	Scott				3 49	236		8.0 7.4		19 42
													TUTAL					49	30	3	1.4	-	+2
RECEI				NO		YDS		AVG		LG	TD		RECEIV				I	Ю	YD		AVG		G
	ian Wats	on		4		110		27.5		63t	1		DeVon		n			4	5		12.5		17
Aaron				3		56		8.7		30	1		A.J. Br					4	4		11.5		23
AJ Dill				3		24		8.0		11	0		Quez V					3 3	3		11.7		Ot
Allen L	t Tonyan			3		20 24		6.7		17 17	0		Miles S Kennet					3	1		5.7 7.0		7 7
	.azaru II Cobb			2		24		9.5		11t	1		Grant 0					1	-		-2.0		-2
TOTAL				17		253		9.0 4.9		63t	3		TOTAL	aludiel	ıa			16	- 15		-2.0 9.6		-2 Ot
															_								
TOP D	EFENSE			TOT	SOI	.0	AST	SC	CK	YDS			TOP DI		-		TO	T	SOLO	AST	SCI		/DS

T.J. Edwards

Rudy Ford q 6 3 0.0 0.0 ٥ Reed Blankenship Adrian Amos q 5 4 0.0 0.0 ٥ Darius Slav FIELD GOALS FGM/FGA PERCENT RESULTS FIELD GOALS Mason Crosby 2-2 100.0 29G, 33G Jake Elliott TOTAL 2-2 100.0 TOTAL

PHILADELPHIA — Jalen Hurts ran for 157 yards to set an Eagles record for a quarterback and Packers OB Aaron Rodgers suffered an injury to his ribs that sidelined him for the fourth quarter in Philadelphia's 40-33 victory over Green Bay on Sunday night. After the Eagles jumped out to a 13-0 lead, RB AJ Dilion scored on a 20-yard run and then Rodgers hit WPR Randail Cobb for a 14-word exercised to the statement before the statement before the statement before a statement before the statement before an 11-yard score late in the first quarter. Rodgers' replacement, Jordan Love, kept the Packers in the game by connecting with WR Christian Watson for a 63-yard catch-and-run touchdown that cut Philly's lead to 37-30 with nine minutes remaining. The Packers ran out of time against Philadelphia after a first down late in the fourth quarter put the game away.

11 4 7 0.0 0.0 0

Team Statistics	Packers	Eagles
First Downs	19	29
3rd-Down Eff. (Made/Att/Pct)	1/7/14%	8/15/53%
4th-Down Eff. (Made/Att/Pct)	1/1/100%	2/3/67%
Total Net Yards	342	500
Total Plays	49	79
Yards Per Play	7.0	6.3
Rushes/Net Yards	21/106	49/363
Net Passing	236	137
Pass Attempts/Completions	25/17	28/16
Had Intercepted	2	0
Sacked/Yards Lost	3/17	2/16
Punts/Average	2/41.5	1/52.0
Penalties/Yards	4/35	3/25
Fumbles/Lost	0/0	2/1
Possession Time	24:26	35:34

3 4 0.0 0.0 0

PERCENT

100.0

100.0

6 3 3 0.0 0.0 1

4 4 ٥ 0.0 0.0 ٥

FGM/FGA

2-2

2-2



WEEK 13 Green Bay Packers 28, Chicago Bears 19 61,233 🧲 Soldier Field 🧲 Dec 4, 2022

0

... 10

10

6

0 3

18

n



Green Bay Packers Chicago Bears ...

Chicago Bears Starters								Green Bay Packers Starters								
OFFEN	SE		DEFEI	NSE		OFI	ENSE			DEFENS	E					
WR	18	D. Pettis	DE	99	T. Gipson	WR	1	13	A. Lazard	NT	97	K. Clark				
WR	19	E. St. Brown	DT	93	J. Jones	LT	5	50	Z. Tom	DE	90	J. Reed				
WR	10	C. Claypool	DT	96	A. Watts	LG	7	74	E. Jenkins	OLB	91	P. Smith				
LT	70	B. Jones	DE	91	D. Robinson	C	7	71	J. Myers	ILB	7	Q. Walker				
LG	65	C. Whitehair	LB	53	N. Morrow	RG	7	76	J. Runyan	ILB	59	D. Campbell				
2	67	S. Mustipher	LB	57	J. Sanborn	RT	7	3	Y. Nijman	OLB	55	K. Enagbare				
RG	76	T. Jenkins	CB	39	J. Blackwell	TE	8	39	M. Lewis	CB	29	R. Douglas				
RT	71	R. Reiff	CB	33	J. Johnson	WR	9	3	C. Watson	CB	23	J. Alexander				
TE	85	C. Kmet	CB	31	J. Jones	QB	1	12	A. Rodgers	CB	25	K. Nixon				
2B	1	J. Fields	S	36	D. Houston-Carson	RB	2	28	A. Dillon	S	20	R. Ford				
RB	32	D. Montgomery	S	37	E. Hicks	RB	3	33	A. Jones	S	31	A. Amos				

SCORING DRIVES

TEAM	QTR	TIME	SCORING PLAY	G	B	CHI
Bears	1	09:23	C.Santos 40 yd. Field Goal (11-53, 5:37)	(0	3
Bears	1	03:00	J.Fields 55 yd. run (C.Santos kick) (5-70, 2:39)	(0	10
Packers	2	10:22	M.Crosby 24 yd. Field Goal (13-64, 7:38)	3	3	10
Bears	2	06:09	D.Montgomery 7 yd. run (kick failed, wr) (2-63, 0:57)	3	3	16
Packers	2	00:17	C.Watson 14 yd. pass from A.Rodgers (M.Crosby kick) (13-75, 5:52)	1	0	16
Bears	3	01:50	C.Santos 28 yd. Field Goal (12-62, 8:01)	1	0	19
Packers	4	14:41	A.Dillon 21 yd. run (M.Crosby kick) (4-82, 2:09)	1	7	19
Packers	4	04:49	M.Crosby 32 yd. Field Goal (13-56, 6:51)	2	20	19
Packers	4	01:51	C.Watson 46 vd. run (A.Rodgers-M.Lewis pass) (3-68, 1:01)	2	28	19

GREEN BAY PACKERS

GREEN	I BAY P	АСК	ERS				CHICAGO BEARS							
PASSING	ATT C	P YDS S	SK/YD T	D LG	INT	RTG	PASSING	ATT	CP	YDS S	K/YD TI) LG	INT	RTG
Aaron Rodgers	31 1	8 182	0/0	1 21	0	85.7	Justin Fields	25	20	254	0/0	56	2	75.7
TOTAL	31 1	8 182	0/0	1 21	0	85.7	TOTAL	25	20	254	0/0) 56	2	75.7
RUSHING	ATT	YDS	AVO	ì	LG	TD	RUSHING	A	TT	YDS	AVG		LG	TD
AJ Dillon	18	93	5.1	2	21t	1	Justin Fields		6	71	11.8	3	55t	1
Christian Watson	1	46			46t	1	David Montgomery		14	61	4.4		9	1
Aaron Jones	9	26	2.9	9	11	0	Darrynton Evans		3	21	7.0)	21	0
Patrick Taylor	1	6	6.0)	6	0	Velus Jones Jr.		1	1	1.0)	1	0
Aaron Rodgers	3	4	1.3	3	6	0	Equanimeous St. Brown		1	1	1.0)	1	0
TOTAL	32	175	5.	ō	46t	2	TOTAL		25	155	6.2	2	55t	2
RECEIVING	NO	YDS	AVO	1	LG	TD	RECEIVING	N	0	YDS	AVG		LG	TD
Allen Lazard	5	67	13.4	1	21	0	Cole Kmet		6	72	12.0)	24	0
Aaron Jones	5	24	4.4	3	9	0	Chase Claypool		5	28	5.6	5	15	0
Christian Watson	3	48	16.0)	19	1	David Montgomery		4	6	1.5	5	7	0
AJ Dillon	3	26	8.3	7	11	0	Equanimeous St. Brown		3	85	28.3	3	56	0
Robert Tonyan	1	10	10.0)	10	0	N'Keal Harry		1	49	49.0)	49	0
Samori Toure	1	7	7.0)	7	0	Dante Pettis		1	14	14.0)	14	0
TOTAL	18	182	10.1		21	1	TOTAL	2	20	254	12.7		56	0
TOP DEFENSE	тот	SOLO	AST S	СК	YDS	INT	TOP DEFENSE	т01	s	OLO	AST S	СК	YDS	INT
De'Vondre Campbell	10	6	4	0.0	0.0	0	Jack Sanborn	10		8	2	0.0	0.0	0
Jaire Alexander	7	6	1	0.0	0.0	1	Jaylon Jones	8		6	2	0.0	0.0	0
Quay Walker	7	3	4	0.0	0.0	0	Nicholas Morrow	6		5	1	0.0	0.0	0
FIELD GOALS	FGM	//FGA	PERCE	т	RES	SULTS	FIELD GOALS	FG	M/FG	IA P	ERCENT		RES	SULTS
Mason Crosby		2-2	100	0.0	240	G. 32G	Cairo Santos		2.	-3	66.7	400	G. 280	G. 40B
TOTAL		2-2	100	.0			TOTAL		2-	-3	66.0			

CHICAGO — Aaron Rodgers figured the Green Bay Packers were in a good spot and would find a way to pull out the win. Given his history against the Chicago Bears, it wasn't exactly a big leap of faith. Rodgers led three fourth-quarter scoring drives. WR Christian Watson took an end-around 46 yards for a touchdown in the closing minutes after CB Jaire Alexander intercepted Bears OB Justin Fields, and Green Bay rallied to beat Chicago, 28-19, on Sunday. The Packers trailed by 13 in the second quarter and were down 0.4 Ub house three hores on currence Chicago 48, on the fourth end hours? Sunday. Ine Packers trailed by 13 in the second quarter and were down 19-10 through three before outscoring Chicago 18-0 in the fourth on the way to their eighth straight win over their rival. Packers RB AJ Dillon ran for a 21-yard touchdown in the opening minute of the fourth. K Mason Crosby kicked a 32-yard field goal to give Green Bay a 20-19 lead with just under five minutes left after Chicago's K Cairo Santos had a 40-yard attempt blocked. After Green Bay opted to go for 2, Rodgers completed a pass to TE Mercedes And a 20 and 20 do under 14 concentione Delide unes in the Mercedes Lewis, making it 28-19 with 1:51 remaining. Fields was intercepted at the Green Bay 5 by CB Keisean Nixon on the ensuing drive to finish the game.

Team Statistics First Downs Eff. (Made/Att/Pct) 4th-Down Eff. (Made/Att/Pct) Total Net Yards Total Plays Yards Per Play Rushes/Net Yards Net Passing Pass Attempts/Completions Had Intercepted Sacked/Yards Lost Punts/Average Penalties/Yards	Packers 21 6/13/46% 1/2/50% 357 32/175 182 31/18 0 0/00 3/44.7 2/20	Bears 15 6/11/55% 0/0/0% 4/09 50 8.2 25/155 254 25/20 2 0/0 1/39.0 1/39.0
Fumbles/Lost Possession Time	2/20 0/0 32:28	5/63 1/1 27:32



WEEK 15 Green Bay Packers 24, Los Angeles Rams 12

77,269 💿 Lambeau Field 💿 Dec 19, 2022

0

. 3



6 14 0

n

6 7

Los Angeles Rams Green Bay Packers

DFFENS	E			DEFENS	E		OFFEN	SE		DEFENS	E		
VR	12	V. Jefferson		DT	91	G. Gaines	WR	13	A. Lazard	DE	90	J. Reed	
VR	19	B. Powell		DT	97	M. Hoecht	LT	50	Z. Tom	NT	97	K. Clark	
Т	68	T. Nsekhe		DT	92	J. Williams	LG	74	E. Jenkins	OLB	91	P. Smith	
G	64	M. Skura		DT	95	B. Brown III	C	71	J. Myers	ILB	7	Q. Walker	
	8	B. Allen		OLB	54	L. Floyd	RG	76	J. Runyan	ILB	59	D. Campbell	
G	65	C. Shelton		ILB	45	B. Wagner	RT	73	Y. Nijman	OLB	55	K. Enagbare	
Т	79	R. Havenstein		CB	2	T. Hill	TE	89	M. Lewis	CB	29	R. Douglas	
E	89	T. Higbee		RCB	5	J. Ramsey	WR	9	C. Watson	CB	23	J. Alexander	
/R	18	B. Skowronek		DB	14	C. Durant	WR	18	R. Cobb	CB	25	K. Nixon	
в	17	B. Mayfield		SS	24	T. Rapp	QB	12	A. Rodgers	S	20	R. Ford	
RB	3	C. Akers		FS	33	N. Scott	RB	33	A. Jones	S	31	A. Amos	
						SCOR	ING DR	VE	5				
EAM		QTR	TIME	SCORING F	PLAY								LAR

TEAM	QTR	TIME	SCORING PLAY	LAR	GB
Packers	1	04:25	M.Crosby 34 yd. Field Goal (12-52, 6:14)	0	3
Rams	2	10:41	M.Gay 33 yd. Field Goal (9-53, 4:47)	3	3
Packers	2	04:26	A.Dillon 8 yd. run (M.Crosby kick) (11-74, 6:15)	3	10
Rams	2	00:46	M.Gay 55 yd. Field Goal (10-28, 3:40)	6	10
Packers	3	08:04	A.Dillon 1 yd. run (M.Crosby kick) (11-68, 6:56)	6	17
Packers	3	02:31	A.Jones 7 yd. pass from A.Rodgers (M.Crosby kick) (6-35, 3:02)	6	24
Rams	3	00:22	T.Higbee 8 yd. pass from B.Mayfield (kick failed, wr) (6-70, 2:09)	12	24

LOS	ANGELE	S R/	AMS				GREE	N BAY	PACI	KERS			
PASSING	ATT CP	YDS	SK/YD	TD L	G INT	RTG	PASSING	ATT	CP YDS	SK/YD T	D LG	NT	RTG
Baker Mayfield	21 12	111	5/27	1 1	8 1	67.8	Aaron Rodgers	30	22 229	3/22	1 25	1	92.2
TOTAL	21 12	111	5/27	1 1	8 1	67.8	TOTAL	30	22 229	3/22	1 25	1	92.2
RUSHING	ATT	YD		/G	LG	TD	RUSHING		TT YE				TD
Cam Akers	12	6		5.4	19	0	Aaron Jones			90 5.		4	0
Kyren Williams	2			3.5	5	0	AJ Dillon			36 3.		Bt	2
Brandon Powell	1	:	3 3	3.0	3	0	Patrick Taylor			15 3.	В	6	0
Baker Mayfield	1			0.1	1	0	Aaron Rodgers			-3 -1.		1	0
Tutu Atwell	1	-		1.0	-4	0	TOTAL		35 13	38 3.	91	4	2
TOTAL	17	7	2 4	.2	19	0							
RECEIVING	NO	YDS	S AV	/G	LG	TD	RECEIVING	N	IO YD	S AV	ιL	G	TD
Tyler Higbee	4	27	76	.8	8t	1	Romeo Doubs		5 5	5 11.) 2	3	0
Cam Akers	3	35	5 11	.7	18	0	Christian Watson		4 4	6 11.	5 1	5	0
Van Jefferson	2	32	2 16	i.0	17	0	Aaron Jones		4 3	6 9.) 2	5	1
Tutu Atwell	1	10) 10	0.0	10	0	AJ Dillon		3 3	5 11.	7 1	7	0
Brandon Powell	1	4	1 4	.0	4	0	Randall Cobb		3 3	2 10.	7 1	4	0
Ben Skowronek	1	3	3 3	.0	3	0	Marcedes Lewis		1 1	4 14.) 1	4	0
TOTAL	12	111	1 9	.3	18	1	Allen Lazard		1	7 7.)	7	0
							Robert Tonyan		1	4 4.)	4	0
							TOTAL	:	22 22	9 10.	1 2	5	1
TOP DEFENSE	тот	SOLO	AST	SCK	YDS	INT	TOP DEFENSE	TO	SOLO	AST S	ск у	DS	INT
Nick Scott	8	7	1	0.0	0.0	0	Rasul Douglas	6	6 6	0	0.0	0.0	1
Taylor Rapp	7	6	1	0.0	0.0	1	Quay Walker	:	5 5	0	1.0	9.0	0
Bobby Wagner	7	4	3	0.0	0.0	0	De'Vondre Campbell	4	2	2	0.0	0.0	0
FIELD GOALS	FGM	I/FGA	PERC	ENT	RES	SULTS	FIELD GOALS	F	GM/FGA	PERCE	NT	RES	ULTS
Matt Gay		2-2	1	0.00	330	G. 55G	Mason Crosby		1-1	10	0.0		34G
TOTAL		2-2	10	0.0			TOTAL		1-1	100	.0		

GREEN BAY, Wis. — Aaron Rodgers and the Green Bay Packers aren't giving up hope they can still reach the playoffs, even as they remain multiple games below. 500. R BA JDilion ran for two scores, Rodgers threw a touchdown pass to RB Aaron Jones and the Packers kept their playoff hopes afloat with a 24-12 victory over the Los Angeles Rams on Monday night amid freezing conditions. Rodgers went 22 of 30 for 229 yards with a touchdown and interception to win his ninth straight *Monday Night Football* start. QB Baker Mayfield had rallied the Rams to a 17-16 victory over the Las Vegas Raiders on Dec. 8, less than 46 hours after they had claimed him off waivers from Carolina, but wan't as effective Monday, oging 12 of 21 for 11 yards with a touchdown and an interception that was caught by CB Rasul Douglas in the fourth quarter.

Team Statistics First Downs 3rd-Down Eff. (Made/Att/Pct) 4th-Down Eff. (Made/Att/Pct) Total Net Yards Total Net Yards Total Plays Yards Per Play Rushee/Net Yards Net Passing Pass Attempts/Completions Had Intercepted Sacked/Yards Lost Punts/Average Penatiles/Yards	Rams 13 4/11/36% 0/00% 0/00% 43 3.66 17/72 84 21/12 1 5/27 4/37.8 8/76	Packers 27 4/9/44% 2/2/100% 2/2/100% 345 68 5.1 35/138 207 30/22 1 3/22 1 3/22 1/37.0 4/80
	8/76 1/0 22:41	4/80 2/1 37:19



WEEK 16

Green Bay Packers 26, Miami Dolphins 20 66,328 🛷 Hard Rock Stadium 🛷 Dec 25, 2022



MIAMI DOL DUING

			3 10	7 0	6 0	_
Miami Dolph	hins Starters	Green	Bay Pa	ackers \$	Starte	ers
DEFENSE	DECEMPE	OFFENSE		0	FEENOE	

Mi	ami	Dolphins	Starters	5		Gr	Green Bay Packers Starters								
OFFEN	SE		DEFEN	SE		OFFEN	SE		DEFENS	E					
WR	17	J. Waddle	DE	94	C. Wilkins	WR	13	A. Lazard	DE	94	D. Lowry				
WR	10	T. Hill	NT	98	R. Davis	LT	50	Z. Tom	NT	97	K. Clark				
LT	72	T. Armstead	DT	92	Z. Sieler	LG	74	E. Jenkins	DE	90	J. Reed				
LG	65	R. Jones	LB	15	J. Phillips	C	71	J. Myers	OLB	91	P. Smith				
С	58	C. Williams	LB	52	E. Roberts	RG	76	J. Runyan	ILB	59	D. Campbell				
RG	68	R. Hunt	LB	55	J. Baker	RT	73	Y. Nijman	ILB	7	Q. Walker				
RT	71	B. Shell	LB	2	B. Chubb	TE	89	M. Lewis	OLB	55	K. Enagbare				
TE	81	D. Smythe	CB	25	X. Howard	WR	9	C. Watson	CB	23	J. Alexander				
QB	1	T. Tagovailoa	CB	28	K. Kohou	WR	18	R. Cobb	CB	29	R. Douglas				
FB	30	A. Ingold	S	21	E. Rowe	QB	12	A. Rodgers	S	31	A. Amos				
RB	31	R. Mostert	S	8	J. Holland	RB	33	A. Jones	S	20	R. Ford				

SCORING DRIVES

TEAM	QTR	TIME	SCORING PLAY	GB	MIA
Dolphins	1	11:10	J.Sanders 46 yd. Field Goal (8-52, 3:50)	0	3
Packers	1	09:26	M.Crosby 36 yd. Field Goal (49, 1:44)	3	3
Dolphins	1	09:08	J.Waddle 84 yd. pass from T.Tagovailoa (J.Sanders kick) (1-84, 0:18)	3	10
Packers	1	04:10	M.Lewis 1 yd. pass from A.Rodgers (M.Crosby kick) (10-54, 4:58)	10	10
Dolphins	2	10:52	J.Wilson 1 yd. run (J.Sanders kick) (3-62, 2:33)	10	17
Dolphins	2	04:18	J.Sanders 34 vd. Field Goal (7-4, 4:59)	10	20
Packers	2	00:02	M.Crosby 46 yd. Field Goal (8-21, 1:53)	13	20
Packers	3	07:53	A.Dillon 1 yd. run (M.Crosby kick) (11-78, 7:07)	20	20
Packers	4	11:45	M.Crosby 28 yd. Field Goal (6-4, 2:14)	23	20
Packers	4	02:02	M.Crosby 26 yd. Field Goal (9-56, 4:00)	26	20

GREEN BAY PACKERS	
--------------------------	--

GREEN	BAYP	ACKI	ERS			IVI	IAMI DOL	PHIN	5		
PASSING	ATT CP	YDS SM	(/YD TD	LG INT	RTG	PASSING	ATT CF	YDS SI	(/YD TD	LG INT	RTG
Aaron Rodgers	38 24	238	2/16 1	42 1	78.6	Tua Tagovailoa	25 16	310	2/16 1	84t 3	80.8
TOTAL	38 24	238	2/16 1	42 1	78.6	TOTAL	25 16	310	2/16 1	84t 3	80.8
RUSHING	ATT	YDS	AVG	LG	TD	RUSHING	ATT	YDS	AVG	LG	TD
AJ Dillon	11	36	3.3	11	1	Raheem Mostert	8	45	5.6	17	0
Aaron Jones	6	25	4.2	18	0	Jeff Wilson Jr.	9	37	4.1	12	1
Aaron Rodgers	7	18	2.6	12	0	Tua Tagovailoa	1	0	0.0	0	0
Dallin Leavitt	1	0	0.0	0	0	TOTAL	18	82	4.6	17	1
TOTAL	25	79	3.2	18	1						
RECEIVING	NO	YDS	AVG	LG	TD	RECEIVING	NO	YDS	AVG	LG	TD
Christian Watson	6	49	8.2	20	0	Jaylen Waddle	5	143	28.6	84t	1
Allen Lazard	5	61	12.2	42	0	Tyreek Hill	4	103	25.8	52	0
Romeo Doubs	3	36	12.0	22	0	Trent Sherfield	2	25	12.5	15	0
Marcedes Lewis	2	32	16.0	31	1	Raheem Mostert	2	4	2.0	2	0
AJ Dillon	2	12	6.0	7	0	Mike Gesicki	1	24	24.0	24	0
Aaron Jones	2	9	4.5	7	0	Durham Smythe	1	8	8.0	8	0
Patrick Taylor	1	17	17.0	17	0	Jeff Wilson Jr.	1	3	3.0	3	0
Robert Tonyan	1	13	13.0	13	0	TOTAL	16	310	19.4	84t	1
Randall Cobb	1	5	5.0	5	0						
Josiah Deguara	1	4	4.0	4	0						
TOTAL	24	238	9.9	42	1						
TOP DEFENSE	тот	SOLO A	ST SC	K YDS	INT	TOP DEFENSE	тот	SOLO	AST SC	K YDS	INT
Adrian Amos	11	9	2 0.	0.0	0	Jevon Holland	7	7	0 0.	.0 0.0	0
Jarran Reed	6	4	2 1.	0 6.0	0	Elandon Roberts	7	4	3 1	.0 13.0	0 0
Preston Smith	5	5	0 1.	0 10.0	0	Eric Rowe	6	6	0 1	.0 3.0	0
FIELD GOALS	FGM/FGA	PERCENT		RES	SULTS	FIELD GOALS	FGM/FGA	PERCENT		RE	SULTS
Mason Crosby	4-4	100.0	36G	46G, 280	G, 26G	Jason Sanders	2-3			46G, 34G,	, 48WR
TOTAL	4-4	100.0				TOTAL	2-3	66.0			

MIAMI GARDENS, Fla.- Packers cornerback Jaire Alexander knew the secondary needed to start playing better against the Miami Dolphins after defensive backs coach Jerry Gray surprisingly yelled at them at halttime. Gray's motivational effort worked as the Packers intercepted Dolphins QB Tua Tagovailoa three times in the fourth quarter to complete their comeback and defeat Miami, 26-20, to keep their playoff hopes alive. The Packers had a season-high four takeaways in the game — three interceptions, one fumble recovery. Alexander caught one of Green Bay's three interceptions early in the fourth. Aaron Rodgers threw for 238 yards and a touchdown and was intercepted once, helping the Packers (7-8) to their third straight win. RB AJ Dillon led the Packers with 36 yards rushing on 11 carries and WR Allen Lazard had 61 yards receiving on five catches.

Team Statistics First Downs	Packers	Dolphins 15
3rd-Down Eff. (Made/Att/Pct)	2/14/14%	2/7/29%
4th-Down Eff. (Made/Att/Pct)	3/5/60%	1/1/100%
Total Net Yards	301	376
Total Plays	65	45
Yards Per Play	4.6	8.4
Rushes/Net Yards	25/79	18/82
Net Passing	222	294
Pass Attempts/Completions	38/24	25/16
Had Intercepted	1	3
Sacked/Yards Lost	2/16	2/16
Punts/Average	1/46.0	1/46.0
Penalties/Yards	5/40	8/62
Fumbles/Lost	1/0	3/1
Possession Time	32:00	28:00



WEEK 17 Green Bay Packers 41, Minnesota Vikings 17

78,190 🔄 Lambeau Field 🕞 Jan 1, 2023

3

14

0

13

0 0 14

14



Mi	inne	esota Vikin	gs Star	ter	s	G	reer	Bay Pacl	kers Sta	irte	rs
OFFEN	ISE		DEFENS	E		OFFE	NSE		DEFENS	E	
TE	86	J. Mundt	OLB	99	D. Hunter	WR	13	A. Lazard	DE	97	K. Clark
LT	71	C. Darrisaw	DL	95	K. Tonga	LT	69	D. Bakhtiari	NT	93	T. Slaton
LG	72	E. Cleveland	NT	97	H. Phillips	LG	74	E. Jenkins	DE	90	J. Reed
С	65	A. Schlottmann	DE	94	D. Tomlinson	C	71	J. Myers	OLB	91	P. Smith
RG	67	E. Ingram	OLB	55	Z. Smith	RG	76	J. Runyan	ILB	59	D. Campbell
RT	75	B. O'Neill	WLB	58	J. Hicks	RT	73	Y. Nijman	ILB	7	Q. Walker
WR	19	A. Thielen	MLB	56	E. Henderson	TE	89	M. Lewis	OLB	55	K. Enagbare
WR	18	J. Jefferson	CB	20	D. Shelley	TE	81	J. Deguara	CB	23	J. Alexander
QB	8	K. Cousins	CB	7	P. Peterson	WR	9	C. Watson	CB	29	R. Douglas
FB	30	C. Ham	S	22	H. Smith	QB	12	A. Rodgers	S	31	A. Amos
HB	4	D. Cook	S	24	C. Bynum	RB	33	A. Jones	S	26	D. Savage

SCORING DRIVES

TEAM	QTR	TIME	SCORING PLAY	MIN	GB
Vikings	1	10:38	G.Joseph 21 yd. Field Goal (41, 1:12)	3	0
Packers	1	10:25	K.Nixon 105 yd. kickoff return (M.Crosby kick) (0-0, 0:13)	3	7
Packers	1	05:17	D.Savage 75 yd. interception return (M.Crosby kick)	3	14
Packers	2	09:48	M.Crosby 26 yd. Field Goal (14-56, 6:49)	3	17
Packers	2	02:41	R.Tonyan 21 yd. pass from A.Rodgers (M.Crosby kick) (5-60, 3:11)	3	24
Packers	2	00:00	M.Crosby 56 yd. Field Goal (4-23, 0:36)	3	27
Packers	4	14:54	A.Dillon 2 yd. run (M.Crosby kick) (12-76, 7:12)	3	34
Packers	4	09:25	A.Rodgers 2 yd. run (M.Crosby kick) (8-45, 5:15)	3	41
Vikings	4	07:36	J.Nailor 47 vd. pass from K.Cousins (G.Joseph kick) (4-59, 1:49)	10	41
Vikings	4	00:21	K.Osborn 9 yd. pass from N.Mullens (G.Joseph kick) (8-79, 3:37)	17	41

MINNES		νικι	NG	5			GREEM	N BAY	P/	ACK	ERS		
PASSING	ATT CF	YDS S	K/YD	TD LO	i INT	RTG	PASSING	ATT	CP	YDS S	K/YD TD	LG IN	T RTG
Kirk Cousins	31 18	205	2/18	1 47	t 3	49.2	Aaron Rodgers	24	15	159	1/16 1	24	0 95.7
Nick Mullens	4 4	57	0/0	1 37	7 0	158.3	Jordan Love	3	2	9	0/0 0		0 70.1
TOTAL	35 22	262	2/18	2 47	t 3	69.0	TOTAL	27	17	168	1/16 1	24	0 92.8
RUSHING	ATT	YDS	8 A	AVG	LG	TD	RUSHING	,	TT	YDS	AVG	LG	TD
Alexander Mattison	8	38	3	4.8	12	0	Aaron Jones		14	111	7.9	31	0
Kirk Cousins	3	37	71	2.3	19	0	AJ Dillon		12	41	3.4	10	1
Dalvin Cook	9	27	7	3.0	9	0	Patrick Taylor		5	10	2.0	3	0
TOTAL	20	102	2	5.1	19	0	Aaron Rodgers		1	2	2.0	2t	1
							Jordan Love		1	-1	-1.0	-1	0
							TOTAL		33	163	4.9	31	2
RECEIVING	NO	YDS	А	VG	LG	TD	RECEIVING		10	YDS	AVG	LG	TD
T.J. Hockenson	7	59		8.4	13	0	Allen Lazard		5	59	11.8	16	0
K.J. Osborn	7	59		8.4	16	1	Robert Tonyan		3	52	17.3	24	1
Jalen Nailor	3	89	2	9.7	47t	1	Romeo Doubs		3	20	6.7	11	0
Dalvin Cook	2	17		8.5	16	0	Randall Cobb		2	20	10.0	11	0
Adam Thielen	1	16	1	6.0	16	0	Aaron Jones		2	2	1.0	1	0
Justin Jefferson	1	15	1	5.0	15	0	Christian Watson		1	11	11.0	11	0
Alexander Mattison	1	7		7.0	7	0	Josiah Deguara		1	4	4.0	4	0
TOTAL	22	262	11	1.9	47t	2	TOTAL		17	168	9.9	24	1
TOP DEFENSE	тот	SOLO	AST	SCK	YDS	INT	TOP DEFENSE	то	r	SOLO	AST SC	K YD	S INT
Camryn Bynum	9	4	5	0.0	0.0	0	Adrian Amos		В	7	1 0	.0 0.	D 1
Patrick Peterson	6	4	2	0.0	0.0	0	De'Vondre Campbell		В	5	3 0	.0 0.	0 0
Eric Kendricks	5	3	2	0.0	0.0	0	Quay Walker	3	В	4	4 0	.0 0.	0 0
FIELD GOALS	FGM/FGA	PERCEN	т		RE	SULTS	FIELD GOALS		GM/	FGA	PERCEN	r R	ESULTS
Greg Joseph	1-3	33.	.3	21G.	46WR	. 50WL	Mason Crosby			2-2	100.) 2	6G, 56G
TOTAL	1-3			,			TOTAL			2-2	100.		

GREEN BAY, Wis. — Aaron Rodgers threw a touchdown pass and ran for a score, and the Green Bay Packers continued their improbable playoff push by shutting down WR Justin Jefferson and the Minnesota Vikings in a 41-17 blowout on Sudaya CB Keisean Nixon scored on a 105-yard kickoff return and S Darnell Savage Had a 75-yard pick-6 of Kirk Cousins — one of four turnovers by the Vikings OB — to help Green Bay build a 27-3 halftime lead. RB Aaron Janes rushed for 111 yards on 14 carries and RB AJ Dillon had a 2-yard touchdown run as the Packers won their fourth straight.

Team Statistics	Vikings	Packers
First Downs	-18	20
3rd-Down Eff. (Made/Att/Pct)	5/12/42%	7/12/58%
4th-Down Eff. (Made/Att/Pct)	1/2/50%	0/1/0%
Total Net Yards	346	315
Total Plays	57	61
Yards Per Play	6.1	5.2
Rushes/Net Yards	20/102	33/163
Net Passing	244	152
Pass Attempts/Completions	35/22	27/17
Had Intercepted	3	0
Sacked/Yards Lost	2/18	1/16
Punts/Average	2/47.5	3/27.0
Penalties/Yards	6/35	3/30
Fumbles/Lost	3/1	0/0
Possession Time	25:56	34:04





7 7

7 0

Defects to Linear Official	C	David	n
Green Bay Packers	6	3	
Detroit Lions		3	
20			

troi	it Lions St	arters			G	ree	en	Bay Packer	s Sta	rte	rs
SE .		DEFEN	ISE		OFF	ENSE			DEFENS	E	
4	D. Chark	DL	97	A. Hutchinson	WR	1	3	A. Lazard	DE	93	T. Slaton
14	A. St. Brown	DL	96	I. Buggs	LT	6	9	D. Bakhtiari	NT	97	K. Clark
11	K. Raymond	DL	54	A. McNeill	LG	7	4	E. Jenkins	DE	90	J. Reed
68	T. Decker	DL	79	J. Cominsky	C	7	1	J. Myers	OLB	91	P. Smith
73	J. Jackson	LB	44	M. Rodriguez	RG	7	6	J. Runyan	ILB	59	D. Campbell
77	F. Ragnow	LB	34	A. Anzalone	RT	7	3	Y. Nijman	ILB	7	Q. Walker
63	E. Brown	LB	59	J. Houston	TE	8	19	M. Lewis	CB	23	J. Alexander
58	P. Sewell	CB	39	J. Jacobs	TE	8	11	J. Deguara	CB	29	R. Douglas
89	B. Wright	CB	23	M. Hughes	WR	9		C. Watson	S	38	I. Gaines
16	J. Goff	S	31	K. Joseph	QB	1	2	A. Rodgers	S	31	A. Amos
30	J. Williams	S	5	D. Elliott	RB	3	13	A. Jones	S	26	D. Savage
	4 14 11 68 73 77 63 58 89 16	E D. Chark 14 A. St. Brown 11 K. Raymond 68 T. Decker 73 J. Jackson 77 F. Ragnow 63 E. Brown 63 B. Rown 64 P. Sewell 89 B. Wright 16 J. Goff	E DEFE 4 D. Chark DL 11 K. St. Brown DL 11 K. Raymond DL 68 T. Deckar DL 73 J. Jackson LB 63 E. Brown LB 63 E. Brown LB 63 P. Sewell CB 89 B. Wright CB 16 J. Gerff S	4 D. Chark. DL 97 14 A.St.Brown DL 96 11 K. Raymond DL 54 68 T. Decker DL 54 68 T. Decker DL 73 7.3 J. Jackson LB 34 63 E. Brown LB 34 63 P. Serwell CB 39 89 B. Wright CB 23 16 J. Goff S 31	DEFENSE 4 D. Chark DL 97 A. Hutchinson 14 A. St. Brown DL 96 I. Buggs 11 K. Raymond DL 96 I. Buggs 18 T. Decker DL 96 J. CominSky 73 J. Jackson LB 44 M. Rodringuez 77 F. Ragnow LB 94 A. Anzalone 63 E. Brown LB 94 A. Nacalone 63 B. Sewell CB 39 J. Houston 58 P. Sewell CB 23 M. Hughes 16 J. Goff S 31 K. Joseph	E DEFINE: DFF 4 D. Chark DL 97 A. Hutchinson VM 4 A. St. Brown DL 96 I. Buggs LT 11 K. Raymond DL 96 I. Buggs LT 18 T. Defar DL 79 J. Cominsky C 73 J. Jackson LB 44 M. Rodringuez RG 63 E. Brown LB 59 J. Houston TE 89 B. Wright CB 23 J. Jackson TE 163 J. Goff S 31 K. Jospsp QB	DEFINE DEFINE DFFENSE DFFENSE 4 D. Chark DL 97 A. Hutchinson VR 1 14 A. St. Brown DL 96 I. Buggs LT 6 11 K. Raymond DL 95 A. McKellil LG 7 18 T. Defar DL 79 J. Cominsky C 7 73 J. Jackson LB 44 M. Rodinguez RG 7 73 J. Jackson LB 34 A. Anzalone RT 7 63 E. Brown LB 59 J. Houston TE E 89 B. Wright CB 23 M. Hughens WR 68 16 J. Goff S 31 K. Joseph QB 18	DEFINE DEFINE DFFENE 4 D. Chark DL 97 A. Hutchinson WR 13 14 A. SL Brown DL 96 I. Buggs LT 69 11 K. Raymond DL 95 A. McMelli LG 74 68 T. Dicker DL 79 J. Cominsky C 71 73 J. Jackson LB 34 M. Rodinguez RG 76 77 F. Ragnow LB 34 A. Anzalone RT 73 63 E. Brown LB 59 J. Houston TE 89 89 B. Wright CB 23 M. Hughens WR 9 16 J. Goff S 31 K. Joseph QB 12	DFFENSE DFFENSE 4 D. Chark DL 97 A. Hudchinson WR 13 A. Lazard 14 A. SL. Brown DL 96 I. Buggs LT 69 D. Babhflair 11 K. Raymond DL 54 A. MoNeill LG 74 E. Jenkins 68 T. Decker DL 79 J. Commisky C 71 J. Myers 73 J. Jackson LB 34 A. Rodiguaz RG 76 J. Runyan 73 F. Raynow LB 34 A. Anzalone RT 73 J. Alackson B 34 A. Nazalone RT 73 J. Bugnow LB 34 A. Anzalone RT 73 Y. Nijman 63 E. Brown LB 59 J. Houston TE 89 M. Lewis 58 P. Sevell CB 39 J. Jackols TE 81 J. Deguara 89 B. Wieght CB <t< td=""><td>DEFENSE DEFENSE DEFENSE DEFENSE DEFENSE 14 0. Chark DL 97 A. Hutchinson WR 13 A. Lazard DEFENSE 14 A. St. Brown DL 96 I. Buggis LT 69 D. Bakhtari NT 11 K. Raymond DL 54 A. Mutchell LG 74 E. Achina DE 68 T. Decker DL 79 J. Comisky C 71 J. Myers OLB 73 J. Lackoon LB 44 M. Rodriguez RG 76 J. Runyan LB 63 E. Brown LB 59 J. Nacatone RT 73 Y. Nigman LB 63 E. Brown LB 59 J. Nacatone RT 73 Y. Nigman LB 63 E. Brown LB 59 J. Nacatone RT 89 B. University CB 89 B. Wright CB 23 M. La</td><td>DFFENSE DFFENSE DFFENSE DFFENSE DFFENSE 14 A. SL. Brown DL 95 A. Hudchinson WR 13 A. Lazard DE 93 14 A. SL. Brown DL 96 I. Buggs LT 69 D. Babhfiari WT 97 11 K. Raymond DL 54 A. MoNeill LG 74 E. Jenkins DE 93 68 T. Decker DL 79 C. Commisky C 71 J. Myers DLB 91 73 J. Jackson LB 34 A. Anzalone RT 73 J. Ranyan ILB 59 71 F. Raynow LB 34 A. Anzalone RT 73 Y. Nijiman ILB 59 73 J. Jackson LB 34 A. Anzalone RT 73 Y. Nijiman ILB 59 75 P. Sevell CB 39 J. Jackson TE 89 M. Lewis</td></t<>	DEFENSE DEFENSE DEFENSE DEFENSE DEFENSE 14 0. Chark DL 97 A. Hutchinson WR 13 A. Lazard DEFENSE 14 A. St. Brown DL 96 I. Buggis LT 69 D. Bakhtari NT 11 K. Raymond DL 54 A. Mutchell LG 74 E. Achina DE 68 T. Decker DL 79 J. Comisky C 71 J. Myers OLB 73 J. Lackoon LB 44 M. Rodriguez RG 76 J. Runyan LB 63 E. Brown LB 59 J. Nacatone RT 73 Y. Nigman LB 63 E. Brown LB 59 J. Nacatone RT 73 Y. Nigman LB 63 E. Brown LB 59 J. Nacatone RT 89 B. University CB 89 B. Wright CB 23 M. La	DFFENSE DFFENSE DFFENSE DFFENSE DFFENSE 14 A. SL. Brown DL 95 A. Hudchinson WR 13 A. Lazard DE 93 14 A. SL. Brown DL 96 I. Buggs LT 69 D. Babhfiari WT 97 11 K. Raymond DL 54 A. MoNeill LG 74 E. Jenkins DE 93 68 T. Decker DL 79 C. Commisky C 71 J. Myers DLB 91 73 J. Jackson LB 34 A. Anzalone RT 73 J. Ranyan ILB 59 71 F. Raynow LB 34 A. Anzalone RT 73 Y. Nijiman ILB 59 73 J. Jackson LB 34 A. Anzalone RT 73 Y. Nijiman ILB 59 75 P. Sevell CB 39 J. Jackson TE 89 M. Lewis

SCORING DRIVES

							30		XIIIX	G DRIVES			_			_		
TEAM	QTR	TIME		NG PLAY													DET	GB
Packers	1	11:21		by 22 yd.													0	3
Lions	1	07:00		jley 37 yc													3	3
Packers	1	01:54		by 49 yd.													3	6
Packers	2	12:56		by 48 yd.													3	9
Lions	2	00:00		jley 33 yc													6	9
Lions	3	08:05		ams 1 yd													13	9
Packers	3	03:17								by kick) (9-83, 4:48)							13	16
Lions	4	05:55	Ja.Will	ams 1 yd	. run (M.Bac	dgley k	ick) ((13-75	, 8:03)							20	16
		DETR	оіт і	ION	S						GREEN	BAY	P	АСК	ERS			
PASSING			ATT C	P YDS	SK/YD	TD	LG I	NT	RTG	PASSING		ATT	CP	YDS S	K/YD TI) LG	INT	RTG
Jared Goff			34 2	3 224	1/5	0	43	0	85.9	Aaron Rodgers		27	17	205	2/17	1 45	i 1	83.1
TOTAL			34 2	3 224	1/5	0	43	0	85.9	TOTAL		27	17	205	2/17	1 45	1	83.1
BUSHING			ATT	YD	\$	AVG	L		TD	RUSHING			ATT	YDS	AV		LG	TD
Jamaal Williams			16			4.5	1		2	Aaron Jones		,	12	48			17	0
D'Andre Swift			6			4.2	1		0	AJ Dillon			9	33			9	0
Jared Goff			2		5	2.5		6	0	Christian Watso	n		2	12			6	0
Justin Jackson			1		2	2.0		2	0	Aaron Rodgers			3	10			6	0
TOTAL			25			4.2	1		2	Allen Lazard			2	0			1	0
TOTAL			20	10	•	4.2			-	TOTAL			28	103			17	o o
										TOTAL			20	105	J.		17	U
RECEIVING			NO	YDS		AVG	L		TD	RECEIVING		1	NO	YDS	AVG		LG	TD
D'Andre Swift			7	61		8.7	18		0	Christian Watso	n		5	104	20.8		45	0
Amon-Ra St. Bro	own		6	49		8.2	14		0	Allen Lazard			4	41	10.3		15	1
Kalif Raymond			4	66	5	16.5	4		0	Robert Tonyan			3	29	9.7	7	20	0
DJ Chark			3	14	ļ.	4.7	1	9	0	Aaron Jones			3	20	6.7		8	0
Josh Reynolds			1	16		16.0	16		0	Randall Cobb			2	11	5.5		7	0
Justin Jackson			1	11		11.0	1		0	TOTAL			17	205	12.1		45	1
James Mitchell			1	7		7.0		7	0									
TOTAL			23	224	ļ	9.7	4	3	0									
TOP DEFENSE			тот	SOLO	AST	SCI	K Y	DS	INT	TOP DEFENSE		то	т	SOLO	AST S	СК	YDS	INT
Alex Anzalone			8	3	5	0.0		0.0	0	Darnell Savage		1		7		0.0	0.0	0
Mike Hughes			7	5	2	0.0		0.0	0	Quay Walker			7	7		0.0	0.0	0
Isaiah Buggs			7	3	4	0.		0.0	Ő	De'Vondre Cam	pbell		7	4		0.0	0.0	Ő
FIELD GOALS			FGM/FG/					0.00		FIELD GOALS		5084		PERCEN	-			
			FGM/FG/ 2-3					RESL				ruM/		PERCEN 75.0		400		SULTS
Michael Badgley						3	37G, 46	ovvL,	აას	Mason Crosby			3-4			, 496	i, 48G,	53CR
TOTAL			2-3	66	.U					TOTAL			3-4	75.0	J			

GREEN BAY, Wis.— Aaron Rodgers was intercepted by Kerby Joseph on what might have been the final pass of the future Hall of Famer's career, and Green Bay lost, 20-16, to the Detroit Lions on Sunday night in a game the Green bay lost, 20-16, to the Detroit Lonis of Sunday hight in a game the Packers needed to win to reach the playofts. Rodgers went 17 of 27 for 205 yards with one touchdown and became the eighth NFL player to have at least 5.000 career completions. Jamaal William's second 1-yard touchdown run of the night put the Lions ahead with 5:55 remaining. Green Bay only got as far as its own 33 on its next series before Joseph picked off Rodgers' deep throw on third-and-10 with 3:27 remaining.

Team Statistics First Downs 3rd-Down Eff. (Made/Att/Pct) 4th-Down Eff. (Made/Att/Pct) Total Net Yards Total Plays Yards Per Play Rushes/Net Yards Net Passing Pass Attempts/Completions Had Intercepted Sacked/Yards Lost Punts/Nverage Penalties/Yards	Lions 21 4/12/33% 2/2/100% 2/2/100% 3/23 60 5.4 2/5104 2/19 3/23 0 1/5 4/47.0 5/75	Packers 17 4/12/33% 1/2/50% 57 5.1 128/103 188 22/17 1 2/17 1/37.0 4/35

National Football League Game Summary

NFL Copyright © 2023 by The National Football League. All rights reserved, This summary and play-by-play is for the express purpose of assisting media in their coverage of the game; any other use of this material is prohibited without the written permission of the National Football League.

ale: Salu	rday, 8/26/2023		Seattle Seahawk	s at Green B Field, Green Bay,		Packers		St	tart T	ime: 12:02	PM CDT
					**1						
			Game D	ay Weather —							
	ther: Cloudy					Temp: 65	° F (18.3° C) Hur				
pen Stadi	ium on SISGrass								Outa	oor Weathe	er: Cloud
				fficials							
R	Referee: Wrolstad, Craig ((4)	Umpire: W	oods, Steven (54))		Down Judge: 1	4ello,	Jim ((48)	
Line	Judge: Sutter, Tripp (37	')	Field Judge: Sh	ears, Jeff (60)			Side Judge: S	Sterat	tore, I	Frank (132)
Back	Judge: Bell, Grantis (27))	Replay Official: Ni	cholson, James (0))						
				ineups ———							
	6	e Seahawks	-	eupo							
	Offense	e Seanawks	Defense			Gi Offense	een Bay Packe	rs		Defense	
	17 M.Landers	LB	92 T Smith	WR		J.Reed				Clark	
	78 S Forsythe		77 M.Gotel	TE		L.Musgrave				Slaton	
	75 G.Eiland 51 O.Oluwatimi	DE OLB	95 M.Adams 58 D.Hall	LT		R Walker E Jenkins				Smith McDuffie	
	70 A Bradford		58 D.Hall 57 P.O'Connell	C		J.Myers		ILB ILB		McDume Walker	
	74 J.Curhan	ILB	0 D.Bush	RG		J.Myers J.Runyan				.Van Ness	
	84 C.Parkinson	LCB	30 M.Jackson	RT		Z Tom				. van Ness R Douglas	
	19 J.Bobo	RCB		WR		M.Heath				Nixon	
QB	2 D.Lock		23 A.Burns	WR		C.Watson				Valentine	
-	31 D.Dallas	SS	35 J.Blount	QB		J.Love) Savage	
	26 Z Charbonnet	FS	8 C.Bryant	RB		A.Dillon				.Ford	
	son, K 5 J.Myers, QB 15 H		3 L.Boykin, WR 18 J.Marsh				- Substitutions B 8 S.Clifford, Wi son, CB 19 F.Han	R 16			
B 24 A Bu Franklin, E 42 J Fe 8 B Burr H Ryan, DE	son, K 5 J.Myers, QB 15 H Ish, CB 29 C.Steele, RB 29 LB 36 Ch.Young, WR 37 Irguson, RB 43 W.Taulapa Kirven, LB 53 B.Mafe, LB 5	H Ahlers, CB 18 9 S Thompson M Flowers, SS Ipa, TE 46 S Ca 59 J Rhattigan ry, T 76 J McKe	, SS 32 Je, Reed, CB 34 39 T. Okada, LS 41 C. Stoll annella, TE 47 G. Hebert, L , G 65 K. Randolph, T 66 enzie, WR 81 T. Lindsey, W	QB 17 A.Mct WR 22 D.Wa B Em.Wilson, J CB 40 T.For R B.Hatcher, L S 48 B.Sapp 55 K.Enagbe J.Empey, DI T/G 75 S.Rh C.Chrest, W	Goug atts, S 34 d, P 4 B 45 , TE are, L are, L yan, R 83	h, K 17 A Carl LB 24 T Carpe J Owens, CB 3 41 D Whelan, J Er Wilson, LB 49 A Allen, LB B 56 K Oduma A Moultrie, G/T T 77 K Telfort S Toure, TE 8		R 16 nilton 36 A CB 43 46 N 53 A I 53 A I 54 A I 55 A I 56 A I 56 A I 57 A I	, CB , RB , John 3 K TH Mosby 61 C C Jon 1 J D JBose	22 S. Jean (27 P. Taylor nson, S 38 homas, LS rary, LB 47 y, LB 54 M Schneider, nes, T 73 Y leguara, Wi c, DL 94 K. E	Charles, , RB 31 I Gaines 43 J Hollin Pierre, I C 62 Nijman, R 82
B 24 A Bu Franklin, E 42 J Fe 8 B Burr H Ryan, DE	son, K 5 J.Myers, QB 15 H Ish, CB 29 C.Steele, RB 2: LB 36 Ch.Young, WR 37 rguson, RB 43 W.Taulapa Kirven, LB 53 B.Mafe, LB 3: 69 J.Sykes, DE 73 R.Per FE 85 T.Mabry, WR 86 E.V	H Ahlers, CB 18 9 S Thompson M Flowers, SS Ipa, TE 46 S Ca 59 J Rhattigan ry, T 76 J McKe	, SS 32 Je, Reed, CB 34 39 T. Okada, LS 41 C. Stoll annella, TE 47 G. Hebert, L , G 65 K. Randolph, T 66 enzie, WR 81 T. Lindsey, W	QB 17 A.Mct WR 22 D.Wa B Em.Wilson, J CB 40 T.For R B.Hatcher, L S 48 B.Sapp 55 K.Enagbe J.Empey, DI T/G 75 S.Rh C.Chrest, W	Goug atts, S 34 d, P 4 B 45 , TE are, L are, L yan, R 83	h, K 17 A.Cari LB 24 T.Carpe J.Owens, CB 3 41 D.Whelan, I Er Wilson, LB 49 A.Allen, LB B 56 K.Odume A.Moultrie, G/T T 77 K.Telfort S.Toure, TE 8 26 C.Wooden,	B 8 S. Clifford, Wi son, CB 19 E. Har nter, CB 27 W. Ho 5 C. Ballentine, S 5 42 M. Orzech, 46 J. Phillips, RB 51 K. Banks, LB 59wu, LB 57 B.Cc 70 R. Newman, 5 T. Kraft, WR 86	R 16 I nilton 36 A CB 43 46 N 53 A I 53 A I 55 A I	, CB , RB , John 3 K TH Mosby 61 C C Jon 1 J D JBose	22 S. Jean (27 P. Taylor nson, S 38 homas, LS rary, LB 47 y, LB 54 M Schneider, nes, T 73 Y leguara, Wi c, DL 94 K. E	Charles, , RB 31 I Gaines 43 J Hollin Pierre, C 62 Nijman R 82
B 24 A Bu, Franklin, JE 42 J.Fe 8 B.Burr-H Ryan, DE 2 J.Hall, T VR 11 J.Sr Lockett, Woolen, Jones, LE 0 P.Hayne, Lewis, T	son, K 5 J.Myers, QB 15 H Ish, CB 29 C.Steele, RB 2: LB 36 Ch.Young, WR 37 rguson, RB 43 W.Taulapa Kirven, LB 53 B.Mafe, LB 3: 69 J.Sykes, DF 73 R.Perr FE 85 T.Mabry, WR 86 E.V Mith-Nijgba, WR 13 C.Tho S2 83 J.Sutherland, SS 3: 85 28 J.Love, CB 21 D.Wi SS 28 J.Sutherland, SS 3: 85 20 J.Love, CB 21 D.Wi SS 28 J.Sutherland, SS 3: 85 20 J.Taylor, LB 54 B.Wi se, C 62 J.Hunt, C 63 E.Br 72 A.Lucas, WR 83 D.You	I.Ahlers, CB 18 9 S.Thompson M.Flowers, SS jpa, TE 46 S.C. 59 J.Rhattigan yr, T 76 J.McK. Winston, WR 8 I Not Play — 7 G.Smith, RB mpson, WR 1 titherspon, RB 3 J.Adams, FB, agner, DE 55 I rown, NT 64 A ung, TE 87 N.F.	, SS 32 Ja, Reed, CB 34 39 T, Okada, LS 41 C, Stoll annella, TE 47 G, Hebert, L , G 65 K, Randolph, T 66 enzie, WR 81 T, Lindsey, W 8 C, Johnson, LB 98 L, Bell 9 K, Walker, LB 10 U, Nwo: 4 D, Metcaff, WR 16 25 K, McIntosh, CB 27	QB 17 A.Mc WR 22 D.W. Erm, Wilson, : CB 40 T.Fon R B.Hatcher, L S 48 B.Sapp 55 K.Enagbe J.Empey, DI T/G 75 S.Rh C.Chrest, W 95 D.Wyatt, u, WR 13 D.Wi L.Nichols, RI LB 59 D.Can B.Melton, W	, Goug atts, S 34 d, P 4 B 45 , TE are, L are, L are, L Q are, L S are, L S are, S S A S B 33 npbe	h, K 17 A.Cari LB 24 T.Carpe J.Owens, CB 3 41 D.Whelan, J Er.Wilson, LB 49 A.Allen, LB B 56 K.Odume A.Moultrie, G/J T 77 K.Telfort S.Toure, TE 8 36 C.Wooden, CB 21 E.Stoke A.Jones, RB 3 J, DL 60 J.Lew	B 8 S. Clifford, Wi son, CB 19 E. Han nter, CB 27 W. Hd SC. Ballentine, S LS 42 M. Orzech, 46 J. Phillips, RB 51 K. Banks, LB 5 egwu, LB 57 B.Cc 70 R. Newman, 7 T 9 J. Delance, 5 T. Kraft, WR 86 DL 98 C. Slayton,	R 16 I nilton 36 A CB 43 46 N 53 A I 53 A I 54 A I 55 A I 56 A I 56 A I 57 A I 56 A I 57 A I	, CB , RB , John 3 K TH McCr Mosby 61 C C Jon 1 J D JBose 9 J Fc S 30 Pears	22 S. Jean-(27 P. Taylor son, S 38 homas, LS rary, LB 47 y, LB 54 M. Schneider, nes, T 73 Y. eguara, Wi c, DL 94 K.E ord T. Moore, R son, LB 52	Charles, , RB 31 I Gaines 43 J Hollin Pierre, I C 62 Nijman R 82 Brooks, B 32 R 6ary,
B 24 A Bu, Franklin, JE 42 J.Fe 8 B.Burr-H Ryan, DE 2 J.Hall, T VR 11 J.Sr Lockett, Woolen, Jones, LE 0 P.Hayne, Lewis, T	son, K 5 J.Myers, QB 15 H Ish, CB 29 C.Steele, RB 2: LB 36 Ch.Young, WR 37 rguson, RB 43 W.Taulapa Kirven, LB 33 B.Mafe, LB 3: 69 J.Sykes, DE 73 R.Pere FE 85 T.Mabry, WR 86 E.V Mithen, Migba, WR 13 C.The Kridge, FS 6 Q.Diggs, QB mith-Nijgba, WR 13 C.The S2 28 J.Sutherland, SS 3: 85 20 J.Love, CB 21 D.Wi SS 28 J.Sutherland, SS 3: 85 20 J.Taylor, LB 54 B.Wa sc, C 62 J.Hunt, C 63 E.Br 72 A.Lucas, WR 83 D.You T 91 B.Mone, NT 93 Ca.Y	I.Ahlers, CB 18 9 S.Thompson M.Flowers, SS jpa, TE 46 S.C. 59 J.Rhattigan yr, T 76 J.McK. Winston, WR 8 I Not Play — 7 G.Smith, RB mpson, WR 1 titherspon, RB 3 J.Adams, FB, agner, DE 55 I rown, NT 64 A ung, TE 87 N.F.	, SS 32 Je, Reed, CB 34 39 T.Okada, LS 41 C.Stoll, annella, TE 47 G.Hebert, L , G 65 K.Randolph, T 66 enzie, WR 81 T.Lindsey, W 8 C.Johnson, LB 98 L.Bell 9 K.Walker, LB 10 U.Nwo 4 D.Metcalf, WR 16 25 K.McIntosh, CB 27 LB 44 N.Bellore, LB 50 Jones, LB 56 J.Brooks, G Faoliu, T 67 C.Cross, G 68 ant, TE 89 W.Dissly, NT 9	QB 17 A.Mc WR 22 D.W. Erm, Wilson, : CB 40 T.Fon R B.Hatcher, L S 48 B.Sapp 55 K.Enagbe J.Empey, DI T/G 75 S.Rh C.Chrest, W 95 D.Wyatt, u, WR 13 D.Wi L.Nichols, RI LB 59 D.Can B.Melton, W	, Goug atts, S 34 d, P 4 B 45 , TE are, L are, L are, L Q are, L S are, L S are, S S A S B 33 npbe	h, K 17 A.Cari LB 24 T.Carpe J.Owens, CB 3 41 D.Whelan, J Er.Wilson, LB 49 A.Allen, LB B 56 K.Odume A.Moultrie, G/J T 77 K.Telfort S.Toure, TE 8 36 C.Wooden, CB 21 E.Stoke A.Jones, RB 3 J, DL 60 J.Lew	B 8 S.Clifford, Wi son, CB 19 E.Han ther, CB 27 W.Hu 55 C.Ballentine, S LS 42 M.Orzech, 46 J.Phillips, RB 51 K.Banks, LB 57 B.Cc 70 R.Newman, 7 79 J.Delance, 5 T.Kraft, WR 86 D. 98 C.Slayton, Did Not Play s, CB 23 J.Alexan 9 T.Goodson, FB ran, T 69 D.Bakht	R 16 I nilton 36 A CB 43 46 N 53 A I 53 A I 54 A I 55 A I 56 A I 56 A I 57 A I 56 A I 57 A I	, CB , RB , John 3 K TH McCr Mosby 61 C C Jon 1 J D JBose 9 J Fc S 30 Pears	22 S. Jean-(27 P. Taylor son, S 38 homas, LS rary, LB 47 y, LB 54 M. Schneider, nes, T 73 Y. eguara, Wi c, DL 94 K.E ord T. Moore, R son, LB 52	Charles, , RB 31 (Gaines 43 J Hollin Pierre, C 62 Nijman R 82 Brooks, B 32 R Gary,
B 24 A Bu, Franklin, JE 42 J.Fe 8 B.Burr-H Ryan, DE 2 J.Hall, T VR 11 J.Sr Lockett, Woolen, Jones, LE 0 P.Hayne, Lewis, T	son, K 5 J.Myers, QB 15 H Ish, CB 29 C.Steele, RB 2: LB 36 Ch.Young, WR 37 rguson, RB 43 W.Taulapa Kirven, LB 33 B.Mafe, LB 3: 69 J.Sykes, DE 73 R.Pere FE 85 T.Mabry, WR 86 E.V Mithen, Migba, WR 13 C.The Kridge, FS 6 Q.Diggs, QB mith-Nijgba, WR 13 C.The S2 28 J.Sutherland, SS 3: 85 20 J.Love, CB 21 D.Wi SS 28 J.Sutherland, SS 3: 85 20 J.Taylor, LB 54 B.Wa sc, C 62 J.Hunt, C 63 E.Br 72 A.Lucas, WR 83 D.You T 91 B.Mone, NT 93 Ca.Y	I.Ahlers, CB 18 9 S.Thompson M.Flowers, SS jpa, TE 46 S.C. 59 J.Rhattigan yr, T 76 J.McK. Winston, WR 8 I Not Play — 7 G.Smith, RB mpson, WR 1 therspoon, RB 3 J.Adams, FB, agner, DE 55 I cown, NT 64 A ung, TE 87 N.F oung, DE 94 N	, SS 32 Je, Reed, CB 34 39 T.Okada, LS 41 C.Stoll, annella, TE 47 G.Hebert, L , G 65 K.Randolph, T 66 enzie, WR 81 T.Lindsey, W 8 C.Johnson, LB 98 L.Bell 9 K.Walker, LB 10 U.Nwo 4 D.Metcalf, WR 16 25 K.McIntosh, CB 27 LB 44 N.Bellore, LB 50 Jones, LB 56 J.Brooks, G Faoliu, T 67 C.Cross, G 68 ant, TE 89 W.Dissly, NT 9	QB 17 A.Mc WR 22 D.W. Erm, Wilson, : CB 40 T.Fon R B.Hatcher, L S 48 B.Sapp 55 K.Enagbe J.Empey, DI T/G 75 S.Rh C.Chrest, W 95 D.Wyatt, u, WR 13 D.Wi L.Nichols, RI LB 59 D.Can B.Melton, W	, Goug atts, S 34 d, P 4 B 45 , TE are, L are, L are, L Q are, L S are, L S are, S S A S B 33 npbe	h, K 17 A.Cari LB 24 T.Carpe J.Owens, CB 3 41 D.Whelan, J Er.Wilson, LB 49 A.Allen, LB B 56 K.Odume A.Moultrie, G/J T 77 K.Telfort S.Toure, TE 8 36 C.Wooden, CB 21 E.Stoke A.Jones, RB 3 J, DL 60 J.Lew	B 8 S.Clifford, Wi son, CB 19 E.Ham ther, CB 27 W.H 55 C.Ballentine, S LS 42 M.Orzech, 51 K.Janks, LB 5 51 K.Janks, LB 57 B.Cc 70 R.Newman, , T 79 J.Delance, 51 K.raft, WR 86 DL 98 C.Slayton, Did Not Play s, CB 23 J.Alexan 9 T.Goodson, FB ran, T 69 D.Bakh	R 16 nilton ooper 36 A CB 43 46 N 53 A I 53 A I 53 A I 72 TE 8 G Du DL 9 — der, 9 	, CB , RB , John 3 K TH McCr Mosby 61 C C Jon 1 J D JBose 9 J Fc S 30 Pears	22 S. Jean-(27 P. Taylor son, S 38 homas, LS rary, LB 47 y, LB 54 M. Schneider, nes, T 73 Y. eguara, Wi c, DL 94 K.E ord T. Moore, R son, LB 52	Charles, , RB 31 I Gaines 43 J Hollin Pierre, I C 62 Nijman R 82 Brooks, B 32 R 6ary,
B 24 A Bu, Franklin, JE 42 J.Fe 8 B.Burr-H Ryan, DE 2 J.Hall, T VR 11 J.Sr Lockett, Woolen, Jones, LE 0 P.Hayne, Lewis, T	son, K 5 J.Myers, QB 15 H Ish, CB 29 C.Steele, RB 2: LB 36 Ch.Young, WR 37 rguson, RB 43 W.Taulapa Kirven, LB 33 B.Mafe, LB 3: 69 J.Sykes, DE 73 R.Pere FE 85 T.Mabry, WR 86 E.V Mithen, Migba, WR 13 C.The Kridge, FS 6 Q.Diggs, QB mith-Nijgba, WR 13 C.The S2 28 J.Sutherland, SS 3: 85 20 J.Love, CB 21 D.Wi SS 28 J.Sutherland, SS 3: 85 20 J.Taylor, LB 54 B.Wa sc, C 62 J.Hunt, C 63 E.Br 72 A.Lucas, WR 83 D.You T 91 B.Mone, NT 93 Ca.Y	I.Ahlers, CB 18 9 S.Thompson M.Flowers, SS jpa, TE 46 S.C. 59 J.Rhattigan yr, T 76 J.McK. Winston, WR 8 I Not Play — 7 G.Smith, RB mpson, WR 1 therspoon, RB 3 J.Adams, FB, agner, DE 55 I cown, NT 64 A ung, TE 87 N.F oung, DE 94 N	, SS 32 Je, Reed, CB 34 39 T.Okada, LS 41 C.Stoll, annella, TE 47 G.Hebert, L , G 65 K.Randolph, T 66 enzie, WR 81 T.Lindsey, W 8 C.Johnson, LB 98 L.Bell 9 K.Walker, LB 10 U.Nwo 4 D.Metcalf, WR 16 25 K.McIntosh, CB 27 LB 44 N.Bellore, LB 50 Jones, LB 56 J.Brooks, G Faoliu, T 67 C.Cross, G 68 ant, TE 89 W.Dissly, NT 9	 WB 17 A.NtG WR 22 D.Wi Em.Wilson, : CB 40 T.Fon R B.Hatcher, L S 48 B.Sapp 55 K.Enagbz J.Empey, DI Tr(G 75 S.Rt, Grabbz S 48 B.Sapp S 4	Goug atts, S 34 d, P 45 , TE are, L 64 yan, R 83 DL 9 cks, R 83 R 87	h, K 17 A.Carl LB 24 T.Carpe J.Owens, CB 3 41 D.Whelan, J. Fr.Wilson, LB 49 A.Allen, LB B 56 K.Odume A.Moultrie, G/1 T 77 K.Telfort T 77 K.Telfort S.Toure, TE 8 66 C.Wooden, CB 21 E.Stoke A.Jones, RB 3 II, DL 60 J.Lew R.Doubs	B 8 S.Clifford, Wi son, CB 19 E.Ham ther, CB 27 W.H. 55 C,Ballentine, S LS 42 M.Orzech, 51 K,Banks, LB 3 51 K,Banks, LB 3 51 K,Banks, LB 3 51 K,Rat, WR 86 DL 98 C.Slayton, - Did Not Play s, CB 23 J,Alexan 9 T.GoodSon, FB ran, T 69 D.Bakh	R 16 nilton ooper 36 A CB 43 46 N 53 A I 53 A I 53 A I 72 TE 8 G Du DL 9 — der, 9 	, CB , RB , John 3 K TH McCr Mosby 61 C C Jon 1 J D JBose 9 J Fc S 30 Pears	22 S. Jean-(27 P. Taylor son, S 38 homas, LS rary, LB 47 y, LB 54 M. Schneider, nes, T 73 Y. eguara, Wi c, DL 94 K.E ord T. Moore, R son, LB 52	Charles, , RB 31 (Gaines 43 J Hollin Pierre, C 62 Nijman R 82 Brooks, B 32 R Gary,
B 24 A Bu, Franklin, JE 42 J.Fe 8 B.Burr-H Ryan, DE 2 J.Hall, T VR 11 J.Sr Lockett, Woolen, Jones, LE 0 P.Hayne, Lewis, T	son, K 5 J.Myers, QB 15 H Ish, CB 29 C.Steele, RB 2: LB 36 Ch.Young, WR 37 rguson, RB 43 W.Taulapa Kirven, LB 33 B.Mafe, LB 3: 69 J.Sykes, DE 73 R.Pere FE 85 T.Mabry, WR 86 E.V Mithen, Migba, WR 13 C.The Kridge, FS 6 Q.Diggs, QB mith-Nijgba, WR 13 C.The S2 28 J.Sutherland, SS 3: 85 20 J.Love, CB 21 D.Wi SS 28 J.Sutherland, SS 3: 85 20 J.Taylor, LB 54 B.Wa sc, C 62 J.Hunt, C 63 E.Br 72 A.Lucas, WR 83 D.You T 91 B.Mone, NT 93 Ca.Y	I.Ahlers, CB 18 9 S.Thompson M.Flowers, SS jpa, TE 46 S.C. 59 J.Rhattigan yr, T 76 J.McK. Winston, WR 8 I Not Play — 7 G.Smith, RB mpson, WR 1 therspoon, RB 3 J.Adams, FB, agner, DE 55 I cown, NT 64 A ung, TE 87 N.F oung, DE 94 N	, SS 32 Ja.Reed, CB 34 39 T.Okada, LS 41 C.Stoll annella, TE 47 G.Hebert, L , G 65 K.Randolph, T 66 enzie, WR 81 T.Lindsey, W 8 C.Johnson, LB 98 L.Bell 9 K.Walker, LB 10 U.Nwos 4 D.Metcalf, WR 16 25 K.McIntosh, CB 27 (LB 44 N.Bellore, LB 50 Jones, LB 50 J.Brooks, G F.aolilu, T 67 C.Cross, G 68 ant, TE 89 W.Dissly, NT 9 4.Morris, DE 97 M.Edwards	 WB 17 A.NtG WR 22 D.Wi Em.Wilson, : CB 40 T.Fon R B.Hatcher, L S 48 B.Sapp 55 K.Enagbz J.Empey, DI Tr(G 75 S.Rt, Grabbz S 48 B.Sapp S 4	Goug atts, S 34 d, P 45 , TE are, L 64 yan, R 83 DL 9 cks, R 83 R 87	h, K 17 A.Carl LB 24 T.Carpe J.Owens, CB 3 41 D.Whelan, J. Fr.Wilson, LB 49 A.Allen, LB B 56 K.Odume A.Moultrie, G/1 T 77 K.Telfort T 77 K.Telfort S.Toure, TE 8 66 C.Wooden, CB 21 E.Stoke A.Jones, RB 3 II, DL 60 J.Lew R.Doubs	B 8 S.Clifford, Wi son, CB 19 E.Ham ther, CB 27 W.H. 55 C,Ballentine, S LS 42 M.Orzech, 51 K,Banks, LB 3 51 K,Banks, LB 3 51 K,Banks, LB 3 51 K,Rat, WR 86 DL 98 C.Slayton, - Did Not Play s, CB 23 J,Alexan 9 T.GoodSon, FB ran, T 69 D.Bakh	R 16 nilton ooper 36 A CB 43 46 N, 33 A, 1 72 TE 8 G, Du DL 9 der, 1 tiari,	, CB , RB , John 3 K TH McCr Mosby 61 C C Jon 1 J D JBose 9 J Fc S 30 Pears	22 S. Jean-(27 P. Taylor son, S 38 homas, LS rary, LB 47 y, LB 54 M. Schneider, nes, T 73 Y. eguara, Wi c, DL 94 K.E ord T. Moore, R son, LB 52	Charles, , RB 31 (Gaines 43 J Hollin Pierre, C 62 Nijman R 82 Brooks, B 32 R Gary,
B 24 A Bu, Franklin, JE 42 J.Fe 8 B.Burr-H Ryan, DE 2 J.Hall, T VR 11 J.Sr Lockett, Woolen, Jones, LE 0 P.Hayne, Lewis, T	son, K 5 J.Myers, QB 15 H Ish, CB 29 C.Steele, RB 2: LB 36 Ch.Young, WR 37 rguson, RB 43 W.Taulapa Kirven, LB 33 B.Mafe, LB 3: 69 J.Sykes, DE 73 R.Pere FE 85 T.Mabry, WR 86 E.V Mithen, Migba, WR 13 C.The Kridge, FS 6 Q.Diggs, QB mith-Nijgba, WR 13 C.The S2 28 J.Sutherland, SS 3: 85 20 J.Love, CB 21 D.Wi SS 28 J.Sutherland, SS 3: 85 20 J.Taylor, LB 54 B.Wa sc, C 62 J.Hunt, C 63 E.Br 72 A.Lucas, WR 83 D.You T 91 B.Mone, NT 93 Ca.Y	I.Ahlers, CB 18 9 S.Thompson M.Flowers, SS jpa, TE 46 S.C. 59 J.Rhattigan yr, T 76 J.McK. Winston, WR 8 I Not Play — 7 G.Smith, RB mpson, WR 1 therspoon, RB 3 J.Adams, FB, agner, DE 55 I cown, NT 64 A ung, TE 87 N.F oung, DE 94 N	, SS 32 Ja.Reed, CB 34 39 T.Okada, LS 41 C.Stoll annella, TE 47 G.Hebert, L , G 65 K.Randolph, T 66 enzie, WR 81 T.Lindsey, W 8 C.Johnson, LB 98 L.Bell 9 K.Walker, LB 10 U.Nwos 4 D.Metcalf, WR 16 25 K.McIntosh, CB 27 (LB 44 N.Bellore, LB 50 Jones, LB 50 J.Brooks, G F.aolilu, T 67 C.Cross, G 68 ant, TE 89 W.Dissly, NT 9 4.Morris, DE 97 M.Edwards	QB 17 A.Mc WR 22 D.W Ern, Wilson, CB 40 T.For R B.Hatcher, L S 48 B.Sapp 55 K.Enagbe J.Empey, DI T/G 75 S.Rh C.Chrest, W 95 D.Wyati, u, WR 13 D.Wi L.Nichols, Ri LB 59 D.Can B.Melton, W	Goug atts, S 34 d, P 45 , TE are, L 64 yan, R 83 DL 9 cks, R 83 R 87	h, K 17 A.Carl LB 24 T.Carpe J.Owens, CB 3 41 D.Whelan, J. Fr.Wilson, LB 49 A.Allen, LB B 56 K.Odume A.Moultrie, G/1 T 77 K.Telfort T 77 K.Telfort S.Toure, TE 8 66 C.Wooden, CB 21 E.Stoke A.Jones, RB 3 II, DL 60 J.Lew R.Doubs	B 8 S.Clifford, Wi son, CB 19 E.Ham ther, CB 27 W.Hd 55 C.Ballentine, S LS 42 M.Orzech, 51 K.Banks, LB 8 51	R 16 nilton ooper 36 A CB 43 46 N, 33 A, 1 72 TE 8 G, Du DL 9 der, 1 tiari,	, CB , RB , John 3 K TH McCr Mosby 61 C C Jon 1 J D JBose 9 J Fc S 30 Pears	22 S. Jean-(27 P. Taylor son, S 38 homas, LS rary, LB 47 y, LB 54 M. Schneider, nes, T 73 Y. eguara, Wi c, DL 94 K.E ord T. Moore, R son, LB 52	Charles, , RB 31 (,Gaines 43 J.Hollin Pierre, C 62 (C 62 R.Gary, WR 80 B 32 R.Gary, WR 80
B 24 A Bu, Franklin, JE 42 J.Fe 8 B.Burr-H Ryan, DE 2 J.Hall, T VR 11 J.Sr Lockett, Woolen, Jones, LE 0 P.Hayne, Lewis, T	son, K 5 J.Myers, QB 15 H Ish, CB 29 C.Steele, RB 2: LB 36 Ch.Young, WR 37 rguson, RB 43 W.Taulapa Kirven, LB 33 B.Mafe, LB 3: 69 J.Sykes, DE 73 R.Pere FE 85 T.Mabry, WR 86 E.V Mithen, Migba, WR 13 C.The Kridge, FS 6 Q.Diggs, QB mith-Nijgba, WR 13 C.The S2 28 J.Sutherland, SS 3: 85 20 J.Love, CB 21 D.Wi SS 28 J.Sutherland, SS 3: 85 20 J.Taylor, LB 54 B.Wa sc, C 62 J.Hunt, C 63 E.Br 72 A.Lucas, WR 83 D.You T 91 B.Mone, NT 93 Ca.Y	I.Ahlers, CB 18 9 S.Thompson M.Flowers, SS apa, TE 46 S.C. 59 J.Rhattigan yr, T 75 J.McK. Winston, WR 8 i Not Play — 7 G.Smith, RB 3 J.Adams, FB 3 J.Adams, FB 4 J.B. 10 J.B.	, SS 32 Ja.Reed, CB 34 39 T.Okada, LS 41 C.Stoll annella, TE 47 G.Hebert, L , G 65 K.Randolph, T 66 enzie, WR 81 T.Lindsey, W 8 C.Johnson, LB 98 L.Bell 9 K.Walker, LB 10 U.Nwos 4 D.Metcalf, WR 16 25 K.McIntosh, CB 27 (LB 44 N.Bellore, LB 50 Jones, LB 50 J.Brooks, G F.aolilu, T 67 C.Cross, G 68 ant, TE 89 W.Dissly, NT 9 4.Morris, DE 97 M.Edwards	MB 17 A.NCH WR 22 D.Wi B Em.Wilson, i CB 40 T.Fon R B.Hatcher, L S 48 B.Sapp 55 K.Enagbz J.Empey, Di Tr(G 75 S.Rh C.Chrest, W 95 D.Wyatt, Su, WR 13 D.Wi L.Nichols, R LB 59 D.Can B.Meikon, W	Goug atts, S 34 d, P 45 , TE are, L 64 yan, R 83 DL 9 cks, R 83 R 87	h, K 17 A.Cari LB 24 T.Carpe S.Owens, CB 3 41 D.Whelan, I Er.Wilson, LB 49 A.Allen, LB 49 A.Allen, LB 8 56 K.Odume A.Moultrie, G/ T 77 K.Telfort S.Toure, TE 8 66 C.Wooden, CB 21 E.Stoke A.Jones, RB 3 II, DL 60 J.Lew R.Doubs	B 8 S.Clifford, Wi son, CB 19 E.Ham ther, CB 27 W.Hd S C.Ballentine, S LS 42 M.Orzech, egwu, LB 57 B.Cc 70 R.Newman, 7 T 91 J.Delance, DL 98 C.Slayton, - Did Not Play 9 T.Goddson, FB 9 T.Goddson, FB 7.Goddson,	R 16 nilton poper 36 A CB 43 AL 33 AL 33 AL 72 T T 2 8 G Du DL 9 	, CB , RB , John 3 K TH McCr Mosby 61 C C Jon 1 J D JBose 9 J Fc S 30 Pears	22 S.Jean- 27 P. Taylor soon, S 38 homas, LS rary, LB 54 M, Schneider, ese, T 73 Y, eguara, Wi , DL 94 K.E ord T.Moore, R son, LB 52 L.Tenuta, N	Charles, , RB 31 I Gaines 43 J Hollin Pierre, I C 62 Nijman, R 82 Brooks, I B 32 R 6ary,

National Football League Game Summary

NFL Copyright © 2023 by The National Football League. All rights reserved. This summary and play-by-play is for the express purpose of assisting media in their coverage of the game; any other use of this material is prohibited without the written permission of the National Football League.

Team	Qtr	Time	Play Description (Extra Point) (Drive Info)	Visitor	Home
Packers	1	9:54	A.Carlson 43 yd, Field Goal (11-50, 5:06)	0	3
Packers	2	12:00	C Watson 6 yd, pass from J Love (kick blocked) (15-80, 4:54)	0	9
Seahawks	2	2:46	J.Bobo 18 yd. pass from D.Lock (J.Myers kick) (5-61, 1:56)	7	9
Packers	2	0:14	A.Carlson 57 yd. Field Goal (9-36, 2:32)	7	12
Seahawks	4	6:38	S Thompson 1 yd. run (D Lock-S Thompson pass) (10-89, 5:07)	15	12
Packers	4	1:56	N McCrary 1 yd. run (A Carlson kick) (9-75, 4:42)	15	19
Paid Attendan	ce: 72,10	15		Ti	me: 2:55

Seattle Seahawks vs Green Bay Packers 8/26/2023 at Lambeau Field

Final Individual Statistics

	Sea	ttle S											Gre	en Ba	-	kers			
RUSHING			ATT	YDS	AVG	1	LG	TD	RUSH	ING					ATT	YDS	AVG	LC	а ті
D.Dallas			4	43	10.8	3	27	0	Em.Wi	son					17	49	2,9	1	7 (
S.Thompson			7	17	2,4	ł	11	1	N.McC	rary					7	24	3.4	1	1
H.Ahlers			2	8	4.0)	5	0	P Tayl	or					6	24	4.0		8
D.Lock			3	5	1.7	,	6	0	A.Dillo	n					5	24	4.8	1-	4 (
Z.Charbonnet			3	1	0.3	3	1	0	J.Love						3	21	7.0	1	1 (
									S.Cliffo	ord					4	9	2,3	1	0
									J,Reed						1	9	9,0		9 1
									A.McG						2	4	2.0		5
Total			19	74	3.9)	27	1	Total	ougn					45	164	3.6		
PASSING	ATT	СМР	YDS	SK/YD	TD		IN	RT	PASS	ING			ATT	СМР	YDS	SK/YD	TD	LG IN	
D.Lock	25	16	150	0/0	1	33	0	93.8	J.Love				15	9	63	0/0	1	15 0	
H.Ahlers	10	5	55	0/0	0	24	1	27.1	S.Cliffo	ord			12	8	46	0/0	Ô	14 0	
I II AIIICI S	10	5	55	0/0	0	24	1	2/11	A.McG				5	4	69	0/0	0	52 0	
Tatal	35	21	205	0.00	4	22		74.1		ougn			32			· · · ·	1		
Total	35	21	205	0/0	1	33	1	74.1	Total				32	21	178	0/0	1	52 0	90.
PASS RECEIVING		TAR	REC	YDS	AVG		LG	TD	PASS		IVIN	IG		TAR	REC	YDS	AVG		
E.Winston		5	3	74	24.7		33	0	M.Hea					7	4	35	8.8		
S.Thompson		4	3	16	5.3	3	11	0	J.Bond	s				2	2	60	30.0	52	2
C.Parkinson		3	3	11	3.7	,	10	0	S.Tour	e				4	2	16	8.0	14	4 1
J.Bobo		3	2	27	13.5	5	18	1	L.Muso	grave				2	2	15	7.5	1	1 1
M,Landers		5	2	10	5,0)	6	0	Em.Wi	son				2	2	9	4,5	10	о I
T.Lindsey		3	1	24	24.0)	24	0	T.Kraft					3	2	7	3.5		9
W.Taulapapa		1	1	11	11.0		11	0	P Tayl					1	1	8	8.0		- 8 I
T.Mabry		2	1	7	7.0		7	0	G.DuB					1	1	8	8.0		8 1
C.Johnson		3	1	6	6.0		6	0	C.Chre					1	1	8	8.0		8 1
G.Hebert		2	1	6	6.0		6	0	J.Reed					3	1	7	7.0		
Z.Charbonnet		1	1	6	6.0		6	0	C.Wats					3	1	6	6.0		
		1		5			5	0	A.Aller					1	1	1			
S.Cannella			1		5.0					1							1.0		
D.Dallas		1	1	2	2.0		2	0	J.Love					1	1	-2	-2.0		
J.Marshall		1	0	0	0.0		0	0	D.Wat	IS				1	0	0	0.0		
Total		35	21	205	9.8	3	33	1	Total					32	21	178	8.5	5	2
INTERCEPTIONS			NO	YDS	AVG	1	LG	TD	INTER		TION	IS			NO	YDS	AVG		
									B Sapp)					1	13	13.0		
Total			0	0	C)	0	0	Total						1	13	13.0	13	3
PUNTING	NO	YDS	AVG	NET	ТВ	IN IN	20	LG	PUNT	ING			NO	YDS	AVG	NET	TB	IN20) L
M.Dickson	7	330	47.1	41.9	1		1	61	D.Whe	an			2	125	62.5	42.0	1	. () e
									P.O'Do	nnell			2	99	49.5	49.5	C) :	1 5
Total	7	330	47.1	41.9	1		1	61	Tota				4	224	56.0	45.8	1	. :	1 6
PUNT RETURNS		NO	YDS	AVG	FC	:	LG	TD	PUNT	RETU	URNS	5		NO	YDS	AVG	FC	LG	
E.Winston		1	21	21.0	1		21	0	S.Tour	e				3	17	5.7	1		
T.Lindsey		0	0	0.0	1		0	0	J.Reed					1	0	0.0	1	. (C
[TOUCHBACK]		1	0	0.0	C)	0	0	[TOUC	HBAC	:K]			1	0	0.0	C) (C
Total		1	21	21.0	2	2	21	0	Tota					4	17	4.3	2	1	1
KICKOFF RETURNS		NO	YDS	AVG	FC	:	LG	TD	кіско	OFF R	ETU	RNS		NO	YDS	AVG	FC	LG	а т
M.Flowers		1	26	26.0	C)	26	0	[TOUC	HBAC	K]			3	0	0.0	C) (C
[TOUCHBACK]		4	0	0.0	C)	0	0											
Total		1	26	26.0	C		26	0	Total					0	0	0.0	C) (C
Seattle Seah	awks																		
FUMPLES				FUM	LOS	ST	ow	/N-REC	YDS	TD	ΕO	RCED	OPP	-REC	YDS	TD	ουτ	-BDS	
FUMBLES												ROLD							

Green Bay Packers

Seattle Seahawks vs Green Bay Packers 8/26/2023 at Lambeau Field													
Final Individual Statistics													
FUMBLES	FUM	LOST	OWN-REC	YDS	TD	FORCED	OPP-REC	YDS	TD	OUT-BDS			
Total	0	0	0	0	0	0	0	0	0	0			

Seattle Seahawks vs Green Bay Packers 8/26/2023 at Lambeau Field

Final Team Statistics

	Visitor	Home
	Seahawks	Packers
TOTAL FIRST DOWNS	14	23
By Rushing	5	13
By Passing	8	8
By Penalty	1	2
THIRD DOWN EFFICIENCY	6-14-42.9%	9-18-50.0%
FOURTH DOWN EFFICIENCY	0-0-0.0%	1-3-33.3%
TOTAL NET YARDS	279	342
Total Offensive Plays (inc. times thrown passing)	54	77
Average gain per offensive play	5.2	4.4
NET YARDS RUSHING	74	164
Total Rushing Plays	19	45
Average gain per rushing play	3.9	3.6
Tackles for a loss-number and yards	3-3	5-12
NET YARDS PASSING	205	178
Times thrown - yards lost attempting to pass	0-0	0-0
Gross yards passing	205	178
PASS ATTEMPTS-COMPLETIONS-HAD INTERCEPTED	35-21-1	32-21-0
Avg gain per pass play (inc.# thrown passing)	5.9	5.6
KICKOFFS Number-In End Zone-Touchbacks	3-3-3	5-4-4
PUNTS Number and Average	7-47.1	4-56.0
Had Blocked	0	C
FGs - PATs Had Blocked	0-0	0-1
Net Punting Average	41.9	45.8
TOTAL RETURN YARDAGE (Not Including Kickoffs)	21	30
No. and Yards Punt Returns	1-21	4-17
No. and Yards Kickoff Returns	1-26	0-0
No. and Yards Interception Returns	0-0	1-13
PENALTIES Number and Yards	5-49	5-26
FUMBLES Number and Lost	0-0	0-0
TOUCHDOWNS	2	2
Rushing	1	1
Passing	1	1
EXTRA POINTS Made-Attempts	2-2	1-2
Kicking Made-Attempts	1-1	1-2
Passing Made-Attempts	1-1	0-0
FIELD GOALS Made-Attempts	0-0	2-2
	2-3-67%	2-3-67%
GOAL TO GO EFFICIENCY	1-1-100%	2-2-100%
SAFETIES	0	0
FINAL SCORE	15	19
TIME OF POSSESSION	22:36	37:24

Seattle Seahawks vs Green Bay Packers 8/26/2023 at Lambeau Field

Ball Possession And Drive Chart

Seattle Seahawks

#	Time Recd	Time Lost		How Ball Obtained	Drive Began	# Play	Yds Gain	Yds Pen	Net Yds	1st Down	Last Scrm	How Given Up
1	9:54	6:18	3:36	Kickoff	SEA 28	6	20	0	20	1	SEA 48	Punt
2	4:07	1:54		Punt	SEA 48	3	4	-5	-1	0	SEA 47	Punt
3	12:00	10:13		Kickoff	SEA 25	3	9	2	11	1	SEA 36	Punt
4	4:42	2:46	1:56	Downs	SEA 39	5	61	0	61	2	* GB 18	Touchdown
5	0:14	0:00	0:14	Kickoff	SEA 25	1	-1	0	-1	0	SEA 25	End of Half
6	15:00	13:22	1:38	Kickoff	SEA 25	3	-2	0	-2	0	SEA 23	Punt
7	11:56	11:31	0:25	Punt	SEA 20	3	0	0	0	0	SEA 20	Punt
8	9:20	7:50	1:30	Punt	SEA 5	5	17	0	17	1	SEA 22	Punt
9	5:47	3:20	2:27	Punt	SEA 20	3	19	-10	9	0	SEA 29	Punt
10	11:45	6:38	5:07	Downs	SEA 11	10	89	0	89	5	* GB 1	Touchdown
11	1:56	0:13	1:43	Kickoff	SEA 25	12	63	0	63	4	* GB 12	Interception

(271) Average SEA 25

Green Bay Packers

#	Time Recd	Time Lost		How Ball Obtained	Drive Began	# Play	Yds Gain	Yds Pen	Net Yds	1st Down	Last Scrm	How Given Up
1	15:00	9:54	5:06	Kickoff	GB 25	11	44	6	50	4	SEA 25	Field Goal
2	6:18	4:07	2:11	Punt	GB 9	3	6	0	6	0	GB 15	Punt
3	1:54	12:00	4:54	Punt	GB 20	15	80	0	80	7	* SEA 6	Touchdown
4	10:13	4:42	5:31	Punt	GB 27	10	44	-10	34	2	SEA 40	Downs
5	2:46	0:14	2:32	Kickoff	GB 25	9	31	5	36	2	SEA 39	Field Goal
6	13:22	11:56	1:26	Punt	GB 32	3	-3	0	-3	0	GB 29	Punt
7	11:31	9:20	2:11	Punt	GB 30	4	17	0	17	1	GB 47	Punt
8	7:50	5:47	2:03	Punt	GB 28	3	5	0	5	0	GB 33	Punt
9	3:20	11:45	6:35	Punt	GB 36	11	44	9	53	3	* SEA 12	Downs
10	6:38	1:56	4:42	Kickoff	GB 25	9	75	0	75	4	* SEA 1	Touchdown
11	0:13	0:00	0:13	Interception	GB 10	1	-1	0	-1	0	GB 10	End of Game

(267) Average GB 24

* inside opponent's 20

Time of	Possession by Quarter	1st	2nd	3rd	4th	от	Total
Visitor	Seattle Seahawks	5:49	3:57	6:00	6:50		22:36
Home	Green Bay Packers	9:11	11:03	9:00	8:10		37:24
Kickoff	Drive NoStart Average	Seahawks: 5	- SEA 26		Packers: 3 ·	- GB 25	

Final Defensive Statistics

Seattle Seahawks			Re	egular	Defens	ive P	ays	;				5	pecial	Team	s			Misc		
	TKL	AST	сомв	SK	/ YDS	TFL	Q	IN	PD	FF	FR	TKL	AST	FF	FR	BL	TKL	AST	FF	FR
J.Rhattigan	6	5	11	0	0	1	C	0	0	0	0	1	0	0	0	0	0	0	0	0
M.Jackson	5	2	7	0	0	0	C	0	2	0	0	0	0	0	0	1	0	0	0	0
Je.Reed	5	1	6	0	0	2	C	0	0	0	0	0	0	0	0	0	0	0	0	0
T.Smith	2	4	6	0	0	0	C	0	0	0	0	0	0	0	0	0	0	0	0	0
B.Burr-Kirven	2	4	6	0	0	0	C	0	0	0	0	0	0	0	0	0	0	0	0	0
C.Bryant	4	1	5	0	0	0	C	0	0	0	0	0	0	0	0	0	0	0	0	0
J.Ferguson	3	2	5	0	0	1	C	0	0	0	0	0	1	0	0	0	0	0	0	0
P.O'Connell	3	2	5	0	0	0	C	0	0	0	0	0	0	0	0	0	0	0	0	0
M.Gotel	3	2	5	0	0	1	C	0	0	0	0	0	0	0	0	0	0	0	0	0
T.Okada	2	3	5	0	0	1	C	0	0	0	0	0	0	0	0	0	0	0	0	0
J.Sykes	3	1	4	0	0	0	C	0	0	0	0	0	0	0	0	0	0	0	0	0
A.Burns	2	2	4	0	0	1	C	0	1	0	0	0	0	0	0	0	0	0	0	0
L.Bell	2	2	4	0	0	1	C	0	0	0	0	0	0	0	0	0	0	0	0	0
T.Brown	2	1	3	0	0	0	C	0	0	0	0	0	0	0	0	0	0	0	0	0
A.Bush	2	1	3	0	0	0	C	0	0	0	0	0	0	0	0	0	0	0	0	0
R.Perry	1	1	2	0	0	0	C	0	0	0	0	0	0	0	0	0	0	0	0	0
B.Franklin	1	1	2	0	0	0	C	0	0	0	0	0	0	0	0	0	0	0	0	0
Ch.Young	1	0	1	0	0	0	C	0	0	0	0	0	1	0	0	0	0	0	0	0
L.Boykin	1	0	1	0	0	0	C	0	0	0	0	0	0	0	0	0	0	0	0	0
J.Blount	0	1	1	0	0	0	C	0	1	0	0	0	0	0	0	0	0	0	0	0
D.Bush	0	1	1	0	0	0	C	0	0	0	0	0	1	0	0	0	0	0	0	0
M.Adams	0	1	1	0	0	0	C	0	0	0	0	0	0	0	0	0	0	0	0	0
J.Hall	0	0	0	0	0	0	C	0	0	0	0	0	1	0	0	0	0	0	0	0
J.Curhan	0	0	0	0	0	0	C	0	0	0	0	0	0	0	0	0	1	0	0	0
Total	50	38	88	0	0	8	0	0	4	0	0	1	4	0	0	1	1	0	0	0

TKL = Tackle AST = Assist COMB = Combined QH=QB Hit IN = Interception PD = Pass Defense FF = Forced Fumble FR = Fumble Recovery

Final Defensive Statistics

Green Bay Packers			R	egular	Defens	ive Pl	ays					s	pecial '	Гeam	s			Misc		
	TKL	AST	СОМВ	SK	/ YDS	TFL	QН	IN	PD	FF	FR	TKL	AST	FF	FR	BL	TKL	AST	FF	FR
J.Phillips	6	1	7	0	0	0	0	0	0	0	0	0	0	0	0	0	0	0	0	0
I.McDuffie	3	2	5	0	0	0	0	0	0	0	0	0	0	0	0	0	0	0	0	0
T.Carpenter	3	1	4	0	0	1	0	0	1	0	0	0	0	0	0	0	0	0	0	0
C.Valentine	3	0	3	0	0	0	0	0	1	0	0	0	0	0	0	0	0	0	0	0
D.Leavitt	2	1	3	0	0	0	0	0	0	0	0	1	0	0	0	0	0	0	0	0
B.Sapp	2	0	2	0	0	0	0	1	2	0	0	0	0	0	0	0	0	0	0	0
B.Cox	1	1	2	0	0	1	0	0	1	0	0	0	0	0	0	0	0	0	0	0
Er Wilson	0	2	2	0	0	0	0	0	0	0	0	1	0	0	0	0	0	0	0	0
J.Hollins	0	2	2	0	0	0	0	0	0	0	0	0	0	0	0	0	0	0	0	0
K.Clark	1	0	1	0	0	1	1	0	0	0	0	0	0	0	0	0	0	0	0	0
R Douglas	1	0	1	0	0	0	0	0	0	0	0	0	0	0	0	0	0	0	0	0
T.Slaton	1	0	1	0	0	0	0	0	0	0	0	0	0	0	0	0	0	0	0	0
D.Savage	1	0	1	0	0	0	0	0	0	0	0	0	0	0	0	0	0	0	0	0
J.Owens	1	0	1	0	0	0	0	0	0	0	0	0	0	0	0	0	0	0	0	0
K.Enagbare	1	0	1	0	0	0	0	0	0	0	0	0	0	0	0	0	0	0	0	0
S Jean Charles	1	0	1	0	0	0	0	0	0	0	0	0	0	0	0	0	0	0	0	0
M.Pierre	1	0	1	0	0	0	0	0	0	0	0	0	0	0	0	0	0	0	0	0
A Moultrie	1	0	1	0	0	0	0	0	0	0	0	0	0	0	0	0	0	0	0	0
W.Hooper	1	0	1	0	0	0	0	0	0	0	0	0	0	0	0	0	0	0	0	0
E Hamilton	1	0	1	0	0	0	0	0	0	0	0	0	0	0	0	0	0	0	0	0
K.Banks	1	0	1	0	0	0	0	0	0	0	0	0	0	0	0	0	0	0	0	0
T.Ford	1	0	1	0	0	0	0	0	0	0	0	0	0	0	0	0	0	0	0	0
Q.Walker	0	1	1	0	0	0	0	0	0	0	0	0	0	0	0	0	0	0	0	0
C.Wooden	0	1	1	0	0	0	0	0	0	0	0	0	0	0	0	0	0	0	0	0
K,Thomas	0	1	1	0	0	0	0	0	0	0	0	0	0	0	0	0	0	0	0	0
K.Brooks	0	0	0	0	0	0	0	0	1	0	0	0	0	0	0	0	0	0	0	0
C.Ballentine	0	0	0	0	0	0	0	0	1	0	0	0	0	0	0	0	0	0	0	0
Total	33	13	46	0	0	3	1	1	7	0	0	2	0	0	0	0	0	0	0	0

First Half Summary

						Firs	tΗ	lalf S	Summary	1							
		PE	RIOD S	CORES					-	IE OF POSSESS	SION						
Seahawks			0	7 = 7				Seahaw	ks	9:46							
Packers			3	9 = 12				Packers		20:14							
									ng Plays ———								
Team	Qtr		-	-	ion (Ext			-						v	isitor		lome
Packers	1				d. Field G	•		· ·							C		3
Packers	2						•	,	(15 - 80, 4:54)						C		9
Seahawks	2								5-61, 1:56)						7		9
Packers	2	0:14	A.Carlso	on 57 ya	d. Field G	oal (9-36	, 2:32	.)							7	, 	12
										Seattle S				Green	Bay I		
TOTAL FIRST												4				8-6	15
THIRD DOWN	wns Rushi	-	sing-by F	renality							1-2-				7-11		
		NUT								2	-5-40.0	‰ 13			7-11		
TOTAL NET												8					205
	fensive Pl																46
NET YARDS												3 0					01 04
	ards Pass	-			_						0- 0-	0					04)-0
	nrown-yard										9-8-	-			22	- 14 -	
Pass Attempt Punts-Number	-		ad inter	cepted	1						3-44					- 14 1 - 58	
Penalties-Numbe		•									3 - 44					4 - :	
Fumbles-Nur											0-						-0
Red Zone Eff		LOSI									-0- 1-100	-			1 1	1-100	-
Average Driv	-										SEA 3				1-1	GB :	
Average Driv	e Start															GD.	21
		Se	eattle S							Gre	en Bay						
RUSHING				ATT	YDS	AVG	LG		RUSHING			ATT	YDS	AVO		LG	TD
D.Dallas				4	43	10.8	27		P Taylor			6	24	4.0		8	(
Z.Charbonnet				3	1	0.3	1		A.Dillon			5	24	4.8		14	(
D.Lock				2	-1	-0.5	C	0 0	J.Love			3	21	7.0		11	(
									S Clifford			2	12	6.0		10	(
									Em Wilson			7	11	1.0		4	(
									J.Reed			1	9	9.0		9	(
Total				9	43	4.8	27	7 0	Tota			24	101	4.2	2	14	(
PASSING		ATT	СМР	YDS	SK/YD	TD LO	G IN	RT	PASSING	ATT	СМР	YDS	SK/YD	TD	LG	IN	R
D.Lock		9	8	50	0/0	1 18	3 0	126.9	J.Love	15	9	63	0/0	1	15	0	91.8
									S.Clifford	7	5	41	0/0	0	14	0	86.0
Tota		9	8	50	0/0	1 18	30	126.9	Tota	22	14	104	0/0	1	15	0	90.0
PASS RECEI	VING		TAR	REC	YDS	AVG	LG	i TD	PASS RECEIVIN	IG	TAR	REC	YDS	AVC	6	LG	TC
C.Parkinson			3	3	11	3.7	10	0 0	M.Heath		6	4	35	8,8	3	15	(
J.Bobo			3	2	27	13.5	18		S. Toure		4	2	16	8.0		14	(
Z.Charbonnet			1	1	6	6.0	e	50	L.Musgrave		2	2	15	7.	5	11	(
M.Landers			1	1	4	4.0	4		Em Wilson		1	1	10	10.0	D	10	(
D.Dallas			1	1	2	2.0	2	2 0	T.Kraft		1	1	9	9.0)	9	(
									P Taylor		1	1	8	8.0	C	8	(
									J.Reed		3	1	7	7.0	0	7	(
													~			6	
									C.Watson		3	1	6	6.0	J	•	
									J.Love		3 1	1 1	-2	-2.0		-2	
Total			9	8	50	6.3	18	31			-				D		0 t

First Half Summary

	TKL	AST	СОМВ	SK	/ YDS	TFL	Q	IN	PD	FF	FR	TKL	AST	FF	FR	BL	TKL	AST	FF	FR
M.Jackson	5	2	7	0	0	0	0	0	2	0	0	0	0	0	0	1	0	0	0	0
C.Bryant	4	1	5	0	0	0	0	0	0	0	0	0	0	0	0	0	0	0	0	0
J.Rhattigan	3	2	5	0	0	0	0	0	0	0	0	1	0	0	0	0	0	0	0	0
B.Burr-Kirven	2	3	5	0	0	0	0	0	0	0	0	0	0	0	0	0	0	0	0	0
Total	14	8	22	0	0	0	0	0	2	0	0	1	0	0	0	1	0	0	0	0

Green Bay Packers			R	egular	Defens	ive Pla	ays					s	pecial '	Tearr	IS			Misc		
	TKL	AST	COMB	SK	/ YDS	TFL	QН	IN	PD	FF	FR	TKL	AST	FF	FR	BL	TKL	AST	FF	FR
I.McDuffie	3	2	5	0	0	0	0	0	0	0	0	0	0	0	0	0	0	0	0	0
C.Valentine	3	0	3	0	0	0	0	0	1	0	0	0	0	0	0	0	0	0	0	0
Er Wilson	0	2	2	0	0	0	0	0	0	0	0	1	0	0	0	0	0	0	0	0
J.Hollins	0	2	2	0	0	0	0	0	0	0	0	0	0	0	0	0	0	0	0	0
Total	6	6	12	0	0	0	0	0	1	0	0	1	0	0	0	0	0	0	0	0

First Quarter Play By Play 8/26/2023 GB wins toss, elects to Receive, and SEA elects to defend the South goal. J.Myers kicks 65 yards from SEA 35 to end zone, Touchback. Green Bay Packers at 15:00 1-10-GB 25 (15:00) PENALTY on GB-M.Heath, False Start, 5 yards, enforced at GB 25 - No Play. 1-15-GB 20 (15:00) A.Dillon left tackle to GB 34 for 14 yards (M.Jackson). 2-1-GB 34 (14:42) PENALTY on GB-T.Kraft, False Start, 4 vards, enforced at GB 34 - No Play. 2.5.GB 30 (14:01) A.Dillon right guard to GB 32 for 2 yards (T.Smith, A.Burns). 3-3-GB 32 (13:20) (Shotgun) J.Love scrambles right end ran ob at GB 37 for 5 yards (T.Brown). R1 1-10-GB 37 (12:42) J.Love pass incomplete deep right to C.Watson (J.Blount). PENALTY on SEA-J.Blount, Taunting, 15 vards, enforced at GB 37. X2 1-10-SEA 48 (12:36) (Shotgun) J.Love scrambles left end ran ob at SEA 37 for 11 yards (A.Burns). R3 (11:57) A.Dillon right end to SEA 33 for 4 yards (P.O'Connell). 1-10-SEA 37 2-6-SEA 33 (11:18) J.Reed right end ran ob at SEA 24 for 9 yards (C.Bryant). R4 1-10-SEA 24 (10:42) (Shotgun) J.Love pass incomplete short right to M.Heath. 2-10-SEA 24 (10:40) (Shotgun) Em.Wilson up the middle to SEA 25 for -1 yards (M.Gotel, M.Adams). (10:01) (Shotgun) J.Love pass incomplete short left to S.Toure (M.Jackson). 3-11-SEA 25 4-11-SEA 25 (9:58) A.Carlson 43 yard field goal is GOOD, Center-M.Orzech, Holder-P.O'Donnell. Timeout at 09:54. SEA 0 GB 3, 11 plays, 50 yards, 1 penalty, 5:06 drive, 5:06 elapsed A.Carlson kicks 63 yards from GB 35 to SEA 2. M.Flowers to SEA 28 for 26 yards (Er.Wilson). Seattle Seahawks at 9:54, (1st play from scrimmage 9:49) (9:49) Z.Charbonnet left tackle to SEA 27 for -1 yards (K.Clark). 1-10-SEA 28 2-11-SEA 27 (9:14) (Shotgun) D.Lock pass short right to M.Landers to SEA 31 for 4 yards (I.McDuffie). 3-7-SEA 31 (8:30) (Shotgun) D.Lock pass short middle to C.Parkinson to SEA 41 for 10 yards (R.Douglas). P1 1-10-SEA 41 (7:47) Z.Charbonnet left tackle to SEA 42 for 1 yard (T.Slaton). 2-9-SEA 42 (7:07) D.Lock pass short left to Z.Charbonnet pushed ob at SEA 48 for 6 yards (D.Savage). 3-3-SEA 48 (6:28) (Shotgun) D.Lock pass incomplete short right to J.Bobo (C.Valentine). 4-3-SEA 48 (6:24) M.Dickson punts 43 yards to GB 9, Center-C.Stoll, fair catch by J.Reed. Timeout at 06:18.

Green Bay Packers at 6:18

	1-10-GB 9	(6:18) Em.Wilson right tackle to GB 12 for 3 yards (J.Sykes; D.Bush).
	2-7-GB 12	(5:37) (Shotgun) J.Love pass short left to M.Heath to GB 17 for 5 yards (P.O'Connell).
	3-2-GB 17	(4:57) (Shotgun) J.Love pass short middle to J.Love to GB 15 for -2 yards (A.Burns).
	4-4-GB 15	(4:18) D.Whelan punts 58 yards to SEA 27, Center-M.Orzech. E.Winston ran ob at SEA 48 for 21 yards (D.Leavitt).
Tir	neout at 04:07.	

Seattle Seahawks at 4:07

1-10-SEA 48	(4:07) PENALTY on SEA-A.Bradford, False Start, 5 yards, enforced at SEA 48 - No Play.
1-15-SEA 43	(4:07) Z.Charbonnet right end to SEA 44 for 1 yard (I.McDuffie).
2-14-SEA 44	(3:30) D.Lock pass short right to C.Parkinson to SEA 45 for 1 yard (C.Valentine) [K.Clark].
3-13-SEA 45	(2:48) (Shotgun) D.Lock pass short left to D.Dallas to SEA 47 for 2 yards (I.McDuffie, Q.Walker).
4-11-SEA 47	(2:03) M.Dickson punts 53 yards to end zone, Center-C.Stoll, Touchback.
Timeout at 01:54.	

Green Bay Packers at 1:54

1-10-GB 20	(1:54) P.Taylor left tackle to GB 28 for 8 yards (C.Bryant).
2-2-GB 28	(1:35) (No Huddle, Shotgun) J.Love pass incomplete short middle to J.Reed.
3-2-GB 28	(1:31) (Shotgun) J.Love pass short left to L.Musgrave to GB 32 for 4 yards (M.Jackson).
1-10-GB 32	(1:13) (No Huddle, Shotgun) J.Love pass incomplete short left to J.Reed.
2-10-GB 32	(1:03) (Shotgun) J.Love pass short middle to J.Reed to GB 39 for 7 yards (M.Jackson).
3-3-GB 39	(:41) (No Huddle, Shotgun) P.Taylor left guard to GB 42 for 3 yards (J.Ferguson).
<u>1-10-GB 42</u>	(:24) (No Huddle, Shotgun) J.Love pass short left to M.Heath to SEA 49 for 9 yards (M.Jackson).

P5

Timeout #1 by GB at 00:17.

2-1-SEA 49 (:17) (Shotgun) J.Love pass incomplete deep left to C.Watson (M.Jackson).

3-1-SEA 49 (:11) (Shotgun) A.Dillon up the middle to SEA 47 for 2 yards (J.Sykes, J.Rhattigan).

END OF QUARTER		F	irst D	owns		Efficiencies			
	Score	Poss	R	Р	х	Т	3 Down	4 Down	
Seattle Seahawks	0	5:49	0	1	0	1	1/3	0/0	
Green Bay Packers	3	9:11	5	1	1	7	4/6	0/0	

	Seattle Seahawks vs Green Bay Packers at Lambeau Field	
Play By Play	Second Quarter	8/26/2023
Green Bay Packers	τ	0/20/2025
1-10-SEA 47	(15:00) A.Dillon right tackle to SEA 45 for 2 yards (J.Blount; J.Rhattigan).	
2-8-SEA 45	(14:24) J.Love scrambles left end to SEA 40 for 5 yards (J.Rhattigan). SEA-J.Blount was injured during the play.	
Timeout at 14:03.		
3-3-SEA 40	(13:50) (Shotgun) J.Love pass short left to P.Taylor pushed ob at SEA 32 for 8 yards (J.Rhattigan).	P8
	Penalty on SEA-M.Jackson, Defensive Holding, declined.	
1-10-SEA 32	(13:28) J.Love pass short middle to M.Heath to SEA 17 for 15 yards (C.Bryant; M.Jackson).	P9
1-10-SEA 17	(12:49) J.Love pass short left to L.Musgrave to SEA 6 for 11 yards (B.Burr-Kirven, T.Okada).	P10
	Timeout #2 by GB at 12:03.	
1-6-SEA 6	(12:03) J.Love pass short left to C.Watson for 6 yards, TOUCHDOWN.	P11
	A.Carlson extra point is Blocked (M.Jackson), Center-M.Orzech, Holder-P.O'Donnell.	
	SEA 0 GB 9, 15 plays, 80 yards, 4:54 drive, 3:00 elapsed	
A.Carlson kicks 65	yards from GB 35 to end zone, Touchback.	I
Seattle Seahawks a	t 12:00	
1-10-SEA 25	(12:00) (Shotgun) D.Lock pass incomplete short left to J.Bobo.	
	PENALTY on GB-I.McDuffie, Defensive Pass Interference, 2 yards, enforced at SEA 25 - No Play.	X2
1-10-SEA 27	(11:56) D.Lock pass short right to C.Parkinson to SEA 27 for no gain (C.Valentine).	
2-10-SEA 27	(11:30) (No Huddle, Shotgun) D.Lock pass short right to J.Bobo pushed ob at SEA 36 for 9 yards (C.Valentine).	
3-1-SEA 36	(10:57) D.Lock up the middle to SEA 36 for no gain (Er.Wilson; I.McDuffie).	
	Timcout #1 by SEA at 10:21.	
4-1-SEA 36	(10:21) M.Dickson punts 37 yards to GB 27, Center-C.Stoll. J.Reed to GB 27 for no gain (J.Rhattigan).	
Green Bay Packer	s at 10:13	
1-10-GB 27	(10:13) Em.Wilson left end to GB 29 for 2 yards (B.Burr-Kirven, M.Jackson).	
2-8-GB 29	(9:30) Em.Wilson right end to GB 31 for 2 yards (J.Rhattigan).	
3-6-GB 31	(8:49) (Shotgun) S.Clifford scrambles right end to GB 41 for 10 yards (T.Brown).	R12
<u>1-10-GB 41</u>	(8:10) (Shotgun) S.Clifford pass short left to T.Kraft pushed ob at 50 for 9 yards (T.Okada; B.Burr-Kirven).	
2-1-50	(7:33) P.Taylor left guard to SEA 48 for 2 yards (T.Smith; M.Gotel).	R13
1-10-SEA 48	(6:54) (Shotgun) S.Clifford pass short right to S.Toure to SEA 46 for 2 yards (C.Bryant).	
2-8-SEA 46	(6:19) (Shotgun) P.Taylor left guard to SEA 39 for 7 yards (J.Ferguson; B.Burr-Kirven).	
	PENALTY on GB-R.Newman, Offensive Holding, 10 yards, enforced at SEA 44.	
2-16-GB 46	(6:00) (Shotgun) S.Clifford pass short right to Em.Wilson to SEA 44 for 10 yards (T.Brown; T.Okada).	
3-6-SEA 44	(5:24) (Shotgun) Em.Wilson up the middle to SEA 40 for 4 yards (R.Perry).	
4-2-SEA 40	(4:47) (Shotgun) Em.Wilson left guard to SEA 39 for 1 yard (J.Ferguson; A.Burns).	
Timeout at 04:42.		
Seattle Seahawks a	t 4:42	
1-10-SEA 39	(4:42) D.Dallas right guard to SEA 48 for 9 yards (Er.Wilson; J.Hollins).	
2-1-SEA 48	(4:18) (No Huddle, Shotgun) D.Dallas up the middle to GB 25 for 27 yards (J.Owens).	R3
<u>1-10-GB 25</u>	(3:55) (No Huddle, Shotgun) D.Dallas up the middle to GB 20 for 5 yards (J.Hollins; I.McDuffie).	
2-5-GB 20	(3:29) (No Huddle, Shotgun) D.Dallas up the middle to GB 18 for 2 yards (K.Enagbare).	
3-3-GB 18	(2:53) D.Lock pass deep left to J.Bobo for 18 yards, TOUCHDOWN.	P4
	J.Myers extra point is GOOD, Center-C.Stoll, Holder-M.Dickson.	
	SEA 7 GB 9, 5 plays, 61 yards, 1:56 drive, 12:14 elapsed	
J.Myers kicks 65 ya	rds from SEA 35 to end zone, Touchback.	
Green Bay Packer	s at 2:46	
1-10-GB 25	(2:46) (Shotgun) P.Taylor right end to GB 30 for 5 yards (P.O'Connell; B.Burr-Kirven).	
2-5-GB 30	(2:04) (Shotgun) P.Taylor up the middle to GB 34 for 4 yards (P.O'Connell).	
Two-Minute Warni	ng	
3-1-GB 34	(2:00) S.Clifford up the middle to GB 36 for 2 yards (L.Bell).	R14
<u>1-10-GB 36</u>	(1:37) (No Huddle, Shotgun) S.Clifford pass short left to M.Heath to GB 42 for 6 yards (M.Jackson).	
2-4-GB 42	(1:20) (No Huddle, Shotgun) S.Clifford pass short middle to S.Toure to SEA 44 for 14 yards (C.Bryant).	P15

4-5-SEA 39	(:19) A.Carlson 57 yard field goal is GOOD, Center-M.Orzech, Holder-P.O'Donnell.
	Timeout #2 by SEA at 00:19.
	PENALTY on SEA-J.Hall, Defensive Offside, 5 yards, enforced at SEA 44 - No Play.
4-10-SEA 44	(:26) D.Whelan punts 32 yards to SEA 12, Center-M.Orzech, fair catch by E.Winston.
3-10-SEA 44	(:31) (Shotgun) S.Clifford pass incomplete deep left to S.Toure.
2-10-SEA 44	(:36) (No Huddle, Shotgun) S.Clifford pass incomplete deep left to M.Heath.
1-10-SEA 44	(:56) (No Huddle, Shotgun) Em.Wilson left guard to SEA 44 for no gain (J.Sykes, L.Bell).

SEA 7 GB 12, 9 plays, 36 yards, 1 penalty, 2:32 drive, 14:46 elapsed

A.Carlson kicks 65 yards from GB 35 to end zone, Touchback.

Seattle Seahawks at 0:14

1-10-SEA 25 (:14) D.Lock kneels to SEA 24 for -1 yards.

END OF QUARTER		Time	F	irst D	owns		Efficiencies		
	Score	Poss	R	Р	х	т	3 Down	4 Down	
Seattle Seahawks	7	3:57	1	1	1	3	1/2	0/0	
Green Bay Packers	12	11:03	3	5	0	8	3/5	0/1	

Third Quarter

Play By Play

SEA elects to Receive, and GB elects to defend the North goal.

D.Whelan kicks 65 yards from GB 35 to end zone, Touchback.

D.Whelan kicks 65	yards from GB 35 to end zone, Touchback.	
Seattle Seahawks a	t 15:00	
1-10-SEA 25	(15:00) S.Thompson left tackle to SEA 24 for -1 yards (T.Carpenter, B.Cox).	
2-11-SEA 24	(14:23) S.Thompson up the middle to SEA 23 for -1 yards (B.Cox, C.Wooden).	
3-12-SEA 23	(13:41) (Shotgun) D.Lock pass incomplete deep left to C.Johnson.	
4-12-SEA 23	(13:30) M.Dickson punts 45 yards to GB 32, Center-C.Stoll, fair eatch by S.Toure.	
Timeout at 13:22.		
Green Bay Packers	s at 13:22	
1-10-GB 32	(13:22) Em.Wilson right end to GB 30 for -2 yards (T.Okada).	
2-12-GB 30	(12:46) (Shotgun) S.Clifford pass short right to Em.Wilson ran ob at GB 29 for -1 yards (L.Bell).	
3-13-GB 29	(12:09) (Shotgun) S.Clifford pass incomplete deep left to M.Heath.	
4-13-GB 29	(12:03) P.O'Donnell punts 51 yards to SEA 20, Center-B.Hatcher, fair catch by T.Lindsey.	
Timeout at 11:56.		
Seattle Seahawks a	t 11:56	
1-10-SEA 20	(11:56) D.Lock pass incomplete short middle to M.Landers (K.Brooks).	
2-10-SEA 20	(11:52) (No Huddle, Shotgun) D.Lock pass incomplete short middle to E.Winston (T.Carpenter).	
3-10-SEA 20	(11:48) (Shotgun) D.Lock pass incomplete short right to M.Landers (C.Ballentine).	
4-10-SEA 20	(11:44) M.Dickson punts 61 yards to GB 19, Center-C.Stoll. S.Toure to GB 30 for 11 yards (Ch.Young; J.Ferguson).	
Green Bay Packers	s at 11:31	
1-10-GB 30	(11:31) N.McCrary left end pushed ob at GB 41 for 11 yards (Je.Reed).	R16
<u>1-10-GB 41</u>	(10:51) S.Clifford pass short left to T.Kraft pushed ob at GB 39 for -2 yards (Je.Reed).	
2-12-GB 39	(10:15) (Shotgun) S.Clifford pass incomplete deep left to T.Kraft (A.Burns).	
3-12-GB 39	(10:07) (Shotgun) S.Clifford pass short right to G.DuBose to GB 47 for 8 yards (J.Sykes).	
4-4-GB 47	(9:27) P.O'Donnell punts 48 yards to SEA 5, Center-B.Hatcher, fair catch by E.Winston.	
Timeout at 09:20.		
Seattle Seahawks a	t 9:20	
1-10-SEA 5	(9:20) D.Lock pass incomplete short right to T.Mabry (B.Cox).	
2-10-SEA 5	(9:17) S.Thompson left end pushed ob at SEA 16 for 11 yards (S.Jean-Charles).	R5
1-10-SEA 16	(8:46) (No Huddle) D.Lock pass incomplete short right to E.Winston.	
2-10-SEA 16	(8:42) (Shotgun) D.Lock pass short left to C.Johnson to SEA 22 for 6 yards (J.Phillips; D.Leavitt).	
3-4-SEA 22	(8:02) (Shotgun) D.Lock pass incomplete short right to C.Johnson.	
4-4-SEA 22	(7:58) M.Dickson punts 50 yards to GB 28, Center-C.Stoll. S.Toure ran ob at GB 28 for no gain.	
Timeout at 07:50.		
Green Bay Packers	s at 7:50	
1-10-GB 28	(7:50) Em.Wilson right tackle to GB 28 for no gain (J.Rhattigan; L.Bell).	
2-10-GB 28	(7:14) (Shotgun) Em.Wilson left end ran ob at GB 37 for 9 yards (Je.Reed).	
3-1-GB 37	(6:40) (Shotgun) S.Clifford left end to GB 33 for -4 yards (Je.Reed).	
4-5-GB 33	(5:57) D.Whelan punts 67 yards to end zone, Center-B.Hatcher, Touchback.	
Seattle Seahawks a	t 5:47	
1-10-SEA 20	(5:47) S.Thompson left end to SEA 22 for 2 yards (S.Jean-Charles).	

1-10-SEA 20 (5:47) S.Thompson left end to SEA 22 for 2 yards (S.Jean-Charles). PENALTY on SEA-S.Forsythe, Offensive Holding, 10 yards, enforced at SEA 20 - No Play. 1-20-SEA 10 (5:21) (Shotgun) D.Lock pass short right to G.Hebert to SEA 16 for 6 yards (T.Carpenter). 2-14-SEA 16 (4:57) (No Huddle, Shotgun) D.Lock pass short right to M.Landers to SEA 22 for 6 yards (D.Leavitt, K.Thomas). 3-8-SEA 22 (4:12) (Shotgun) D.Lock pass short middle to T.Mabry to SEA 29 for 7 yards (J.Phillips, T.Carpenter). 4-1-SEA 29 (3:30) M.Dickson punts 41 yards to GB 30, Center-C.Stoll. S.Toure to GB 36 for 6 yards (D.Bush; J.Hall). SEA-D.Bush was injured during the play. Green Bay Packers at 3:20

1-10-GB 36	(3:20) Em.Wilson right tackle to SEA 47 for 17 yards (Je.Reed, J.Rhattigan).
1-10-SEA 47	(2:42) (Shotgun) Em.Wilson left end to SEA 44 for 3 yards (T.Smith; Je.Reed).
2-7-SEA 44	(2:02) (Shotgun) Em.Wilson right guard to SEA 41 for 3 yards (B.Burr-Kirven; A.Bush).

R17

8/26/2023

 3-4-SEA 41
 (1:22) (Shotgun) N.McCrary left tackle to SEA 38 for 3 yards (M.Gotel, J.Rhattigan).

 4-I-SEA 38
 (:43) S.Clifford up the middle to SEA 37 for 1 yard (J.Rhattigan).

END OF QUARTER	niora ap nio nitada	Time		irst D		inguin).	Effici	Efficiencies		
	Score	Poss	R	Р	х	Т	3 Down	4 Down		
Seattle Seahawks	7	6:00	1	0	0	1	0/4	0/0		
Green Bay Packers	12	9:00	3	0	0	3	0/4	1/1		

R18

	Seattle Seahawks vs Green Bay Packers at Lambeau Field	
Play By Play	Fourth Quarter	8/26/2023
Green Bay Packers	continued.	
1-10-SEA 37	(15:00) (Shotgun) Em.Wilson up the middle to SEA 33 for 4 yards (J.Rhattigan).	
2-6-SEA 33	(14:27) (Shotgun) Em.Wilson right guard to SEA 29 for 4 yards (R.Perry; M.Gotel).	
3-2-SEA 29	(13:52) (Shotgun) PENALTY on GB-R.Newman, False Start, 5 yards, enforced at SEA 29 - No Play.	
3-7-SEA 34	(13:52) (Shotgun) A.McGough pass incomplete short middle to C.Chrest.	
	PENALTY on SEA-C.Steele, Defensive Pass Interference, 14 yards, enforced at SEA 34 - No Play.	X19
1-10-SEA 20	(13:47) (Shotgun) Em.Wilson right end to SEA 21 for -1 yards (J.Rhattigan, T.Smith).	
2-11-SEA 21	(13:07) A.McGough pass short left to A.Allen to SEA 20 for 1 yard (A.Bush).	
3-10-SEA 20	(12:27) (Shotgun) A.McGough pass short right to J.Bonds to SEA 12 for 8 yards (L.Boykin).	
4-2-SEA 12	(11:48) (Shotgun) Em. Wilson left tackle to SEA 11 for 1 yard (T.Smith). GB-R.Newman was injured during the play.	
Timeout at 11:45.		
Seattle Seahawks a	at 11:45	
1-10-SEA 11	(11:45) D.Lock pass deep left to E.Winston to SEA 41 for 30 yards (D.Leavitt).	P6
1-10-SEA 41	(11:20) (No Huddle, Shotgun) S.Thompson up the middle to SEA 44 for 3 yards (B.Sapp).	
2-7-SEA 44	(10:42) (Shotgun) D.Lock pass short left to S.Thompson to SEA 45 for 1 yard (M.Pierre).	
3-6-SEA 45	(10:13) (No Huddle, Shotgun) D.Lock up the middle to GB 49 for 6 yards (A.Moultrie).	R7
<u>1-10-GB 49</u>	(9:27) S.Thompson right end to GB 46 for 3 yards (B.Sapp).	
2-7-GB 46	(8:48) D.Lock pass short left to E.Winston ran ob at GB 35 for 11 yards (W.Hooper).	P8
<u>1-10-GB 35</u>	(8:15) (Shotgun) D.Lock pass deep right to E.Winston to GB 2 for 33 yards (E.Hamilton).	P9
<u>1-2-GB 2</u>	(7:29) L.Bell reported in as eligible. D.Lock pass incomplete short left to G.Hebert.	
2-2-GB 2	(7:23) S.Thompson up the middle to GB 1 for 1 yard (K.Banks).	
3-1-GB 1	(6:41) (Shotgun) S.Thompson left guard for 1 yard, TOUCHDOWN.	R10
	TWO-POINT CONVERSION ATTEMPT. D.Lock pass to S.Thompson is complete. ATTEMPT SUCCEEDS.	
Timeout at 06:38.		
	SEA 15 GB 12, 10 plays, 89 yards, 5:07 drive, 8:22 elapsed	
J.Myers kicks 65 ya	rds from SEA 35 to end zone, Touchback.	
Green Bay Packer	s at 6:38	
1-10-GB 25	(6:38) (Shotgun) N.McCrary up the middle to GB 29 for 4 yards (M.Gotel).	
2-6-GB 29	(6:03) (Shotgun) A.McGough scrambles up the middle to GB 34 for 5 yards (A.Bush).	
3-1-GB 34	(5:26) (Shotgun) N.McCrary up the middle to GB 40 for 6 yards (J.Ferguson).	R20
<u>1-10-GB 40</u>	(4:48) (Shotgun) N.McCrary left end to GB 36 for -4 yards (J.Ferguson, T.Smith).	
2-14-GB 36	(4:09) (Shotgun) A.McGough pass deep left to J.Bonds to SEA 12 for 52 yards (B.Franklin).	P21
1-10-SEA 12	(3:23) N.McCrary up the middle to SEA 9 for 3 yards (Ch. Young, P.O'Connell).	
2-7-SEA 9	(2:43) (Shotgun) A.McGough pass incomplete short middle to D.Watts.	
3-7-SEA 9	(2:40) (Shotgun) A.McGough pass short middle to C.Chrest to SEA 1 for 8 yards (T.Okada, B.Franklin).	P22
Two-Minute Warni		
<u>1-1-SEA 1</u>	(2:00) (Shotgun) N.McCrary up the middle for 1 yard, TOUCHDOWN.	R23
	A.Carlson extra point is GOOD, Center-M.Orzech, Holder-D.Whelan.	
	SEA 15 GB 19, 9 plays, 75 yards, 4:42 drive, 13:04 elapsed	

D.Whelan kicks 65 yards from GB 35 to end zone, Touchback.

Seattle Seahawks at 1:56

Seattle Seahawks at	1:56	
1-10-SEA 25	(1:56) (Shotgun) H.Ahlers pass short middle to S.Cannella to SEA 30 for 5 yards (T.Ford).	
2-5-SEA 30	(1:31) (No Huddle, Shotgun) H.Ahlers scrambles up the middle to SEA 35 for 5 yards (J.Phillips).	R11
1-10-SEA 35	(1:10) (No Huddle, Shotgun) H.Ahlers pass deep middle to T.Lindsey to GB 41 for 24 yards (J.Phillips).	P12
	Timeout #1 by SEA at 01:02.	
<u>1-10-GB 41</u>	(1:02) (Shotgun) H.Ahlers pass incomplete deep left to T.Lindsey (B.Sapp).	
2-10-GB 41	(:56) (No Huddle, Shotgun) H.Ahlers pass incomplete deep left to J.Marshall.	
3-10-GB 41	(:51) (No Huddle, Shotgun) H.Ahlers pass short left to S.Thompson pushed ob at GB 30 for 11 yards (J.Phillips).	P13
1-10-GB 30	(:43) (No Huddle, Shotgun) H.Ahlers pass incomplete short right to S.Thompson.	
2-10-GB 30	(:39) (No Huddle, Shotgun) H.Ahlers pass short left to S.Thompson pushed ob at GB 26 for 4 yards (J.Phillips).	

3-6-GB 26	(:33) (No Huddle, Shotgun) H.Ahlers pass short middle to W.Taulapapa to GB 15 for 11 yards (T.Carpenter).
	Timeout #2 by SEA at 00:27.

(:27) (Shotgun) H.Ahlers scrambles up the middle to GB 12 for 3 yards (J.Phillips). 1-10-GB 15

Timeout #3 by SEA at 00:22.

2-7-GB 12 (:22) (Shotgun) H.Ahlers pass incomplete short left to M.Landers.

3-7-GB 12 (:19) (No Huddle, Shotgun) H.Ahlers pass short middle intended for T.Lindsey INTERCEPTED by B.Sapp at GB -3. B.Sapp to GB 10 for 13 yards (J.Curhan). Green Bay Packers at 0:13

1-10-GB 10 (:13) A.McGough kneels to GB 9 for -1 yards.

END OF QUARTER		Time	F	irst D	owns		Efficiencies		
	Score	Poss	R	Р	х	Т	3 Down	4 Down	
Seattle Seahawks	15	6:50	3	6	0	9	4/5	0/0	
Green Bay Packers	19	8:10	2	2	1	5	2/3	0/1	

P14

Miscellaneous Statistics Report

Seattle Seahawks vs Green Bay Packers

8/26/2023 at Lambeau Field Ten Longest Plays for Seattle Seahawks Yards Qtr Play Start Play Description 4 1-10-GB 35 (8:15) (Shotgun) D.Lock pass deep right to E.Winston to GB 2 for 33 yards (E.Hamilton). 33 30 4 1-10-SEA 11 (11:45) D Lock pass deep left to E Winston to SEA 41 for 30 yards (D Leavitt), 27 2 2-1-SEA 48 (4:18) (No Huddle, Shotgun) D Dallas up the middle to GB 25 for 27 yards (J Owens). 24 4 1-10-SEA 35 (1:10) (No Huddle, Shotgun) H Ahlers pass deep middle to T Lindsey to GB 41 for 24 yards (J.Phillips). 18 2 3-3-GB 18 (2:53) D Lock pass deep left to J Bobo for 18 yards, TOUCHDOWN. 11 3 2-10-SEA 5 (9:17) S Thompson left end pushed ob at SEA 16 for 11 yards (S Jean-Charles). 4 2-7-GB 46 (8:48) D.Lock pass short left to E.Winston ran ob at GB 35 for 11 yards (W.Hooper). 11 11 4 3-10-GB 41 (:51) (No Huddle, Shotgun) H Ahlers pass short left to S Thompson pushed ob at GB 30 for 11 yards (J.Phillips). 11 4 3-6-GB 26 (:33) (No Huddle, Shotgun) H Ahlers pass short middle to W Taulapapa to GB 15 for 11 yards (T Carpenter). 10 1 3-7-SEA 31 (8:30) (Shotgun) D.Lock pass short middle to C.Parkinson to SEA 41 for 10 yards (R.Douglas). Ten Longest Plays for Green Bay Packers Yards Qtr Play Start Play Description 52 4 2-14-GB 36 (4:09) (Shotgun) A McGough pass deep left to J Bonds to SEA 12 for 52 yards (B Franklin). 3 1-10-GB 36 17 (3:20) Em Wilson right tackle to SEA 47 for 17 yards (Je Reed, J Rhattigan). (12:42) J Love pass incomplete deep right to C.Watson (J.Blount). 1 1-10-GB 37 15 15 2 1-10-SEA 32 (13:28) J Love pass short middle to M.Heath to SEA 17 for 15 yards (C.Bryant; M.Jackson). 1 1-15-GB 20 14 (15:00) A Dillon left tackle to GB 34 for 14 yards (M Jackson). 14 2 2-4-GB 42 (1:20) (No Huddle, Shotgun) S Clifford pass short middle to S Toure to SEA 44 for 14 yards (C Bryant). 1 1-10-SEA 48 11 (12:36) (Shotgun) J.Love scrambles left end ran ob at SEA 37 for 11 yards (A.Burns). 11 2 1-10-SEA 17 (12:49) J Love pass short left to L Musgrave to SEA 6 for 11 yards (B.Burr-Kirven, T.Okada).

- 11 3 1-10-GB 30 (11:31) N.McCrary left end pushed ob at GB 41 for 11 yards (Je.Reed).
- 10 2 3-6-GB 31 (8:49) (Shotgun) S.Clifford scrambles right end to GB 41 for 10 yards (T.Brown).

Touchdown So	0	ffense	Def	ense	Special	Teams									
VISITOR	Seattle Seahawks					2		0		0					
HOME	Green Bay Packers					2		0		0					
Player Scoring	J Information														
Club Player		TD	Rush	Rec KO T	D	Punt Int	TD	Fum		FG	ХР	2Pt	2Pt	Sfty	Points
			TD	TD		TD		TD	TD			Rush	Rec		
SEA S. Thomp	oson	0	1	0	0	0	0	0	0	0	0	0	1	0	8
SEA J.Bobo		0	0	1	0	0	0	0	0	0	0	0	0	0	6
SEA J.Myers		0	0	0	0	0	0	0	0	0	1	0	0	0	1
GB A Carlson	n	0	0	0	0	0	0	0	0	2	1	0	0	0	7
GB N.McCra	ry	0	1	0	0	0	0	0	0	0	0	0	0	0	6
GB C.Watsor	n	0	0	1	0	0	0	0	0	0	0	0	0	0	6

Possession Detail	First H	alf	Second	Half	Game		
	Visitor	Home	Visitor	Home	Visitor	Home	
Largest Lead	0	9	3	4	3	9	
Drives Leading	0	4	0	5	0	9	
Time of Possession Leading	0:00	15:08	0:00	12:28	0:00	27:36	
Largest Deficit	-9	0	-4	-3	-9	-3	
Drives Trailing	5	0	6	1	11	1	
Time of Possession Trailing	9:46	0:00	12:50	4:42	22:36	4:42	
Times Score Tied Up		0		0		0	
Lead Changes		1		2		3	

Playtime Percentage

Percent of playtime per player on offense, defense and special teams (Unofficial)
Seattle Seahawks Green Bay Packers

Field Defend Gend			Green Bay Packers											
J Curhan T S7 10%			Offense	Defens	e Special	Teams			Off	ense	Def	ense	Special	Teams
M Landers WR 49 8/% F F Mijnan T 40 51% Sig Sig<	G Eiland	G	57 100%		1	4%	R Walker	т	46	59%			4	16%
O cluwatimi C 45 79% F S Riyan G 40 51%	J Curhan	т	57 100%		1	4%	M Heath	WR	46	59%			1	4%
S Forsythe T 45 9% I Revenue T Revenue T A 51% I M D Lock Q8 45 7% I J J J J J J J J J J J J J J J J J J J J J J J J J J J J J J J J J J J J J J J J J J J J J J J J J J J J J J J J J J J J J J J J J J J J J J J J J J J J J J J J J J J J J J J J J J J J J J J J J J J J J J J J J J J J J J J J J J J	M Landers	WR	49 86%				Y Nijman	т	40	51%			3	12%
Dack Q8 45 9% U Jauran G 38 4% 2 8% S Thompson R8 36 6% U 3 2% 12% 12% 12% 12% 12% 12% 12% 12% 12% 12% 12% 12% 12% 12% 12% 12% 12% 12% 12% 12% 12% 12% 12% 12% 12% 12% 12% 12% 12% 12% 12% 12% 12% 12% 12% 12% 12% 12% 12% 12% 12% 12% 12% 12% 12% 12% 12% 12% 12% 12% 12% 12% 12% 12% 12% 12% 12% 12% 12% 12% 12% 12% 12% 12% 12% 12% 12% 12% 12% 12% 12% 12% 12% 12% 12% 12% 12% 12% <	O Oluwatimi	С	45 79%				S Rhyan	G	40	51%			2	8%
S Thompson RB 3B 67% - 5 20% 7 m T 36 46% - 1 4% T Mary TE 36 67% - 7 m 7 m 7 m 7 m 7 m 7 m 7 m 7 m 7 m 7 m 7 m 7 m 7 m 7 m 7 m 7 m 7 m 7 m 7 m 7 m 7 m 7 m 7 m 7 m 7 m 7 m 7 m 7 m 7 m 7 m 7 m 7 m 7 m 7 m 7 m 7 m 7 m 7 m 7 m 7 m 7 m 7 m 7 m 7 m 7 m 7 m 7 m 7 m 7 m 7 m 7 m 7 m 7 m 7 m 7 m 7 m 7 m 7 m 7 m 7 m 7 m 7 m 7 m 7 m 7 m 7 m 7 m 7 m 7 m 7 m 7 m 7 m 7 m 7 m 7 m 7 m 7 m 7 m 7 m 7 m 7 m 7 m 7 m 7 m 7 m 7 m 7 m 7 m 7 m 7 m 7 m 7 m 7 m 7 m 7 m 7 m 7 m 7 m 7 m 7 m <th< td=""><td>S Forsythe</td><td>т</td><td>45 79%</td><td></td><td></td><td></td><td>R Newman</td><td>т</td><td>40</td><td>51%</td><td></td><td></td><td>1</td><td>4%</td></th<>	S Forsythe	т	45 79%				R Newman	т	40	51%			1	4%
I balayI balay<	D Lock	QB	45 79%				J Runyan	G	38	49%			2	8%
I balayI balay<	S Thompson	RB	38 67%		5	20%	Z Tom	т	36	46%			3	12%
E WinstomWR3256%:<	T Mabry	TE	36 63%		8			RB	36	46%			1	4%
K RandolphT5256%141%S CliffordQB3342%UA BradordG2394%-1414%114%114%114%114%114%1111111111111111111111111111111111111111111111111111111111111111111111111111111111111111111111111111111111111111111111111111111111111111111111111111111111111111111111111 <td< td=""><td>E Winston</td><td>WR</td><td>32 56%</td><td></td><td>3</td><td>12%</td><td>T Kraft</td><td>TE</td><td>34</td><td>44%</td><td></td><td></td><td>15</td><td>60%</td></td<>	E Winston	WR	32 56%		3	12%	T Kraft	TE	34	44%			15	60%
A BadfordG2544%147%L MusgraveTE3241%3334%3334%G HebertW1933%16%10meyC3241% <td< td=""><td>K Randolph</td><td>т</td><td>32 56%</td><td></td><td>1</td><td>4%</td><td></td><td>QB</td><td>33</td><td>42%</td><td></td><td></td><td></td><td></td></td<>	K Randolph	т	32 56%		1	4%		QB	33	42%				
G Heberh FE 22 39% · 7 28% Jenpey C 32 34% J Bobo WR 19 30 · 4 6% Cones T 32 4% J Hall WR 13 23% · C 8% 14% 25% 36% · 28 D Palas R8 13 23% · C 4% 100 QR 28 36% C Parkinson WR 13 23% · I 4% 100 QR 28 36% C Jahsson WR 13 23% · I 4% 100 QR 28 36% J Charkane W 12 21% · 1 4% 100 WR 23 36% C Candula T 12 21% · 1 4% 100 WR 21 27% 21% G Candula T 12 10% 21% 21% 21% 21% 21% G Candula R 7 28 21% 21% 21% 21% J Markani R 7 28 20%	A Bradford	G	25 44%		1			TE	32	41%			3	12%
J BoboWRIA33%IA164160%C JonesT3241%T LideyWRIA25%IAMyersC2836%IA28J HallWRIA23IAIA1000QR2836%IAIADallasMRIA23IAIA48CWatsonWR2836%IAIAC ParkinsonTEIA23IAIAGuessenWR2735%IA28IAJ RkancineTIA22IAIAIAAlenKR28IAIAIAJ AkhersQBIAIAIAIAIAIAIAIAIAIAIAIAIAC CharbonetRRIAIAIAIAIAIAIAIAIAIAIAIAIAIAIAIAIAIAIAIAIAIAIAIAIAIAIAIAIAIAIAIAIAIAIAIAIAIAIAIAIAIAIAIAIAIAIAIAIAIAIAIAIAIAIAIAIAIAIAIAIAIAIAIAIAIAIAIAIAIAIAIAIAIAIAIAIAIAIAIAIA <td< td=""><td>G Hebert</td><td>TE</td><td>22 39%</td><td></td><td>7</td><td>28%</td><td></td><td></td><td>32</td><td>41%</td><td></td><td></td><td></td><td></td></td<>	G Hebert	TE	22 39%		7	28%			32	41%				
T LindseyMRNR1425%27%28%J MyersC288%3%2228%J PalanMR1323%-4%60%100°08283% <td>J Bobo</td> <td>WR</td> <td>19 33%</td> <td></td> <td>4</td> <td>16%</td> <td></td> <td></td> <td></td> <td></td> <td></td> <td></td> <td></td> <td></td>	J Bobo	WR	19 33%		4	16%								
J HallWRI.32.3%I.0wI.0wQB2.83.6%I.V.V.V.V.V.V.V.V.V.V.V.V.V.V.V.V.V.V.V	T Lindsey	WR	14 25%		2	8%							2	8%
DelaiseR8IIIIIIIIIIIIIIIIIIIIIIIIIIIIIIIIIIIIIIIIIIIIIIIIIIIIIIIIIIIIIIIIIIIIIIIIIIIIIIIIIIIIIIIIIIIIIIIIIIIIIIIIIIIIIIIIIIIIIIIIIIIIIIIIIIIIIIIIIIIIIIIIIIIIIIIIIIIIIIIIIIIIIIIIIIIIIIIIIIIIIIIIIIIIIIIIIIIIIIIII </td <td>J Hall</td> <td>WR</td> <td>13 23%</td> <td></td> <td>10</td> <td>40%</td> <td></td> <td></td> <td></td> <td></td> <td></td> <td></td> <td>_</td> <td></td>	J Hall	WR	13 23%		10	40%							_	
C ParkinsonTEI 333%Image: sector	D Dallas	RB	13 23%		2	8%		-						
C JohnsonWRVIVIVIVIVIVIVIVIVIVIVIVIVIVIVIVIVIVIIVIIIIIIIIIIIIIIIIIIIIIIIIIIIIIIIIIIII	C Parkinson	TE	13 23%											
I kyanT1221%110 kuttsNR2532%23232%32%32%32%32%32%32%32%32%32%32%32%32%32%32%32%32%32%32%32%32%32%32%32%32%32%32%32%32%32%32%32%32%32%32%32%32%32%32%32%32%32%32%32%32%32%32%32%32%32%32%32%32%32%32%32%32%32%32%32%32%32%32%32%32%32%32%32%32%32%32%32%32%32%32%32%32%32%32%32%32%32%32%32%32%32%32%32%32%32%32%32%32%32%32%32%32%32%32%32%32%32%32%32%32%32%32%32%32%32%32%32%32%32%32%32%32%32%32%32%32%32%32%32%32%32%32%32%32%32%32%32%32%32%32%32%32%32%32%32%32%32%32%32%32%32%32%32%32%32%32%32%32%32%32%32%32%32% <td>C Johnson</td> <td>WR</td> <td>12 21%</td> <td></td> <td>1</td> <td>4%</td> <td></td> <td></td> <td></td> <td></td> <td></td> <td></td> <td>2</td> <td>8%</td>	C Johnson	WR	12 21%		1	4%							2	8%
J McKenzieT1221%11AllenTE2228%100300H AhersQ81221%-11111111111111111111111111111111111111111111111111111111111111111111111111111111111111111111111111111111111111111111111111111111111111111111111111111111111111111111111111111111111111<	L Ryan	т	12 21%		1	4%								
H AhlersQB1221%J RedWR2127%S 3031S CannellaTE916%S3001000NR2127%14%J ArashallWR59%S12%S ToureWR1924%S14%J MarshallWR59%S12%S ToureWR1924%S14%L BellDE59%6%145%PTaylorRB1722%S8T SmithLBSSS5%144%AGGoughRB137%2%S1A BurnsCBSSS164%AGGoughRB131%SSSSC BryantCBSSS14%AGGoughRB131%SSSSSSSSSSSSSSSSSSSSSSSSSSSSSSSSSSSSSSSSSSSSSSSSSSSSSSSSSSSSSSSSSSSSSSSSSSSSSS <t< td=""><td>J McKenzie</td><td>т</td><td>12 21%</td><td></td><td>1</td><td>4%</td><td></td><td></td><td></td><td></td><td></td><td></td><td></td><td></td></t<>	J McKenzie	т	12 21%		1	4%								
S CannellaTE916%·S0.00PandsWR212%·14%Z CharbonnetRB712%·728%S ToureWR1924%·14%J MarshallWR029%·728%C ChrestWR1924%·183L BaldDE24%4963%1456%PatylorRB1722%·832%T SmithLB·5672%114%AlGoughRB121%·14%A BurnsCB·-63%520%AlGoughRB121%·14%A BurnsCB·-4659%644MAllonRB1013%·28%A BurnsCB·-4659%6312%Icherite1013%·14%A BurnsCB·-4659%7312%Icherite1013%·14%J PatyloganCB·-4659%7312%Icherite1013%14%J PatyloganCB·-4659%7313%101010%14%114%J PatyloganCB·-4659%7313%	H Ahlers	QB	12 21%											
Z CharbonnetRB712%312%S ToureNR1924%624J MarshallWR69%-728%C ChrestWR1924%14%L BelDE24%63%1456%P TaylorRB1722%832%T SmithLB2-7%936%AGGoughQB1722%14%A BurnsCB-7%936%AMCGoughRB1317%14A BurnsCB-7%9%624%CSchneiderG1013%28A BurnsCB-44857%12%12%114%1010%13%28T BrownCB-44857%12%12%12%114%4%J AkatsonCB-44857%12%12%114%J RadtiganLB-44857%1352%12%10%1313%12%14J SykesDT-44453%312%10%144%4%4%4%4%144%J SkesDT-44453%312%12%114%4%4%4%4%4%4%4%4%4%4%4%4%4%4%4%4%4%4%4%4%4%4%4%4% <td< td=""><td>S Cannella</td><td>TE</td><td>9 16%</td><td></td><td>5</td><td>20%</td><td></td><td></td><td></td><td></td><td></td><td></td><td></td><td></td></td<>	S Cannella	TE	9 16%		5	20%								
J MarshallWRG9%728% ParkorChrestWR1924%14L BellDE24%63%1456% ParkorParkorRB1722%832%W TaulapapaRB12%-312%AGGoughQB1722%-8T SmithLB63%7%936% ParkorAMcGoughQB1317%T OkadaSS63%52%1144% ParkorADilonRB1215%-28%A BurnsCB49%63%20%CSchneiderG1013%-28%T BrownCB4659%312%JelanceT1013%-14%J AktsonCB4659%312%JelanceT1013%-14%J AktsonCB4659%312%JelanceT1013%-14%J AktsonCB46%1352%JelanceT1013%-14%J RedgensDT4153%312%JelanceT1013%-14%J StykesDT4153% <td< td=""><td>Z Charbonnet</td><td>RB</td><td>7 12%</td><td></td><td>3</td><td>12%</td><td></td><td></td><td></td><td></td><td></td><td></td><td></td><td></td></td<>	Z Charbonnet	RB	7 12%		3	12%								
L BellDEQ4%6%1456%PaylorRB172%-832%W TaulapapaRB12%-312%ArcGoughQB1722% <td>J Marshall</td> <td>WR</td> <td>5 9%</td> <td></td> <td>7</td> <td>28%</td> <td></td> <td></td> <td></td> <td></td> <td></td> <td></td> <td></td> <td></td>	J Marshall	WR	5 9%		7	28%								
W TaulapapaRB1 2% 3% 1% 2% A McGoughQB 17 22% 11 1% T SmithLB 60 7% 9 36% A McGoughRB 13 1% 1% 1% 1% 1% 1% 1% 1% 1% 1% 1% 1% 1% 1% 1% 1% 1% 1% 1% 1% 1% 1% 1% 1% 1% 1% 1% 1% 1% 1% 1% 1% 1% 1% 1% 1% 1% 1% 1% 1% 1% 1% 1% 1% 1% 1% 1% 1% 1% 1% 1% 1% 1% 1% 1% 1% 1% 1% 1% 1% 1% 1% 1% 1% 1% 1% 1% 1% 1% 1% 1% 1% 1% 1% 1% 1% 1% 1% 1% 1% 1% 1% 1% 1% 1% 1% 1% 1% 1% 1% 1% 1% 1% 1% 1% 1% 1% 1% 1% 1% 1% 1% 1% 1% 1% 1% 1% 1% 1% 1% 1% 1% 1% 1% 1% 1% 1% 1% 1% 1% 1% 1% 1% 1% 1% 1% 1% 1% 1% 1% 1% 1% 1% </td <td>L Bell</td> <td>DE</td> <td>2 4%</td> <td>49 63</td> <td>% 14</td> <td>56%</td> <td></td> <td></td> <td></td> <td></td> <td></td> <td></td> <td></td> <td></td>	L Bell	DE	2 4%	49 63	% 14	56%								
I Smith I SmithLB6077%936%N MCCarayRB1317%T OkadaSS5672%1144%A DillonRB1215%5%A BurnsCB43663%520%C SchneiderG1013%-228%C BryantCB4659%312%J DelanceT1013%-228%M JacksonCB4659%312%K TeffortT1013%-228%J RhattiganLB4456%1352%J DeguaraTE912%-1144%J FergusonDE4456%936%D MillerWR912%-228%J SykesDT4153%416%D LeavittFS-38671248%M GotelDT4153%312%JPhillipsLB-3556%1248%J ReedFS3545%416%TCarpenterSS-3256%624%J ReedFS3545%416%FordSS-3256%624%J ReedFS45%46%1768FordSS-3256%624%J ReedFS35%46%1352%BCaxLB-3256%624%J ReedFS35%	W Taulapapa	RB	1 2%		3	12%							0	52 /0
T OkadaSSSS72%1144%A DillonRB1215%A BurnsCB4963%520%A DillonRB1215%28%C BryantCBAB59%624%C SchneiderG1013%28%T BrownCB4659%312%J DelanceT1013%28%M JacksonCB4659%312%K TeffortT1013%144%J RhattiganLB4456%1352%J DeguaraTE912%144%J FergusonDE4456%936%D MilerWR912%28%J SykesDT4153%312%J PhillipsLB35%114%M GotelDT4153%312%J PhillipsLB35%1248%M AdamsDE3545%416%T CarpenterSS3256%1248%J ReedFS3545%41352%BCoxLB35%1248%J ReedFS3545%416%T CarpenterSS3256%1248%J ReedFS3545%41352%BCoxLB3256%624%J ReedFS3545%	T Smith	LB		60 77	% 9	36%	-							
A BurnsCBCB63%63%520%CanneiderG1013% 2 8%C BryantCB4659%624%C SchneiderT1013% 2 8%T BrownCB4659%312%I CeloraceT1013% 2 8%M JacksonCB4659%312%I CeloraceT1013% 2 4%J RhattiganLB4456%1352%J DeguaraTE912% 2 8%J SegusonDE4456%936%D MillerWR912% 2 8%J SykesDT4153%416%D eavittFS 2 3 12% 4 4%B Burr-KivenLB3747%936%J FordDT 1 3 4 4 J ReedFS3444%1352%B coraLB 1 4 4 J ReedFS3444%1352%B coraLB 1 4 4 J ReedCB24%14%CeloraCE 2 4 4 1 4 4 1 4 4 1 4 4 1 4 4 1 4 4 1 4 4 1 4 1 4 4 1 4 4 1 4 4	T Okada	SS		56 72	% 11	44%								
C BryantC B6 b59%6 b24%JelanceT1013% \cdot 28%T BrownC B4659%312%JelanceT1013% \cdot 14%M JacksonC B4659%312%JelguaraTe912% \cdot 144%J RhattiganL B4456%1352%JelguaraTe912% \cdot 144%J FergusonD E4756%936%D MillerWR912% \cdot 4%4%J SykesD T4153%416%D eavittFS \cdot 586%144%B GurtD T4153%312%JPrillipsL B \cdot \cdot 586%144%B Kurt-KivenL B3747%936%JFordDT \cdot \cdot 356%144%J ReedFS3444%1352%FordDT \cdot \cdot 356%144%J ReedFS3444%1352%Born-KivenDS \cdot \cdot 356%144%J ReedFS3444%1352%BCoxL B \cdot \cdot 356%144%L ReedFS3444%1352%BCoxL B \cdot \cdot 366	A Burns	CB		49 63	% 5	20%							2	904
I brownCB6B59%312%K TeffortT1013%14M JacksonCB4659%312%VeffortT1013%14J RattiganLB4456%1352%JeguaraTE912%144%J FergusonDE4456%936%D MillerVR912%28%J SykesDT4153%416%JeavittFS356%134%M GotelDT4153%312%JPhillipsLB-3586%144%B Burr-KirvenLB7%7%936%JFordDT-358124%J ReedFS3444%1352%FordDT-3586%124%J ReedCB2444%1352%BCoxLB-25%6%24%L BoykinCB2444%1352%BCoxLB-25%6%24%R PerryDT3241%14%CValentineCB-24%1352%J BlountFS2436%14%CValentineCB-24%1416%J ReedCB36%14%1352%BCoxLB-24%	C Bryant	CB		46 59										
In Jackson CB 46 59% 3 72% J Deguara TE 9 12% 11 44% J Rattigan LB 44 56% 13 52% J Deguara TE 9 12% 11 44% J Ferguson DE 44 56% 9 36% D Miler VR 9 12% 2 8% J Sykes DT 41 53% 4 16% D Leavitt FS 58 67% 12 48% M Gotel DT 41 53% 3 12% J Phillips LB 53% 61% 14 4% B Burr-Kiven LB 37% 9 36% J Carpenter SS 53% 12 48% J Reed FS 34 44% 13 52% B Cox LB 52% 56% 64 24% J Reed CB 32 41% 13 52% B Cox LB 52% 56% 64 24% L Boykin CB 36%<	T Brown													
J Farguson DE 44 56% 9 36% D Miler WR 9 12% 2 88% J Sykes DT 41 53% 4 16% D Leavitt FS 38 67% 12 48% M Gotel DT 41 53% 4 16% D Leavitt FS 38 67% 12 48% B Burr-Kirven LB 37 47% 9 36% J Ford DT 33 58% 1 4% J Reed FS 34 44% 17 68% Ford DT 32 56% 12 48% J Reed FS 34 44% 17 68% Bapp SS 32 56% 6 24% J Reed FS 34 44% 13 52% BCox LB 29 51% 6 24% L Boykin CB 32 41% 13 52% BCox LB 27 47% 4 16% R Perry DT														
J Ferguson DE 44 50% 9 36% P 12 48% J Sykes DT 41 53% 4 16% D Leavitt FS 38 67% 12 48% M Gotel DT 41 53% 3 12% J Phillips LB 35 61% 1 4% B Burr-Kirven LB 37 47% 9 36% J Ford DT 33 58% 1 4% J Read FS 34 44% 16% T Carpenter SS 32 56% 6 24% J Read FS 34 44% 17 68% B Sapp SS 32 56% 6 24% P O'Connell LB 34 44% 13 52% B Cox LB 29 51% 6 24% L Boykin CB 32 41% 9 36% K Banks DE 27 47	-						-							
J Skees D1 41 53% 4 D4 M Gotel D7 41 53% 3 12% J Phillips LB 35 61% 1 4% B Burr-Kirven LB 37 47% 9 36% J Ford DT 33 58% 1 4% M Adams DE 35 45% 4 16% T Carpenter SS 32 56% 12 48% J Reed FS 34 44% 17 68% B Sapp SS 32 56% 6 24% P O'Connell LB 34 44% 13 52% B Cox LB 29 51% 6 24% L Boykin CB 32 41% 9 36% K Banks DE 27 47% 4 16% R Perry DT 32 41% 1 4% CValentine CB 23 40% 13 52% A Bush CB 28 36% 10 40% CValentine CB 23 40% 13 52% J Blount FS 24 31% 5 20% EHamilton DB <t< td=""><td>5</td><td></td><td></td><td></td><td></td><td></td><td></td><td></td><td>5</td><td>12 /0</td><td>38</td><td>67%</td><td></td><td></td></t<>	5								5	12 /0	38	67%		
In October D1 D1 D3 58% 1 4% B Burr-Kirven LB 37 47% 9 36% J Ford DT 33 58% 1 4% M Adams DE 35 45% 4 16% T Carpenter SS 32 56% 12 48% J Reed FS 34 44% 17 68% B Sapp SS 32 56% 6 24% P O'Connell LB 34 44% 13 52% B Cox LB 29 51% 6 24% L Boykin CB 32 41% 9 36% K Banks DE 27 47% 4 16% R Perry DT 32 41% 1 4% CWoden DT 23 40% 13 52% A Bush CB 28 36% 10 40% CWoden DT 23 40% 1 4% J Blount FS 24 31% 52% E Hamilton														
B burklivelin LB 37 47% 6 5 0.6 7 Carpenter SS 32 56% 12 48% M Adams DE 35 45% 4 16% T Carpenter SS 32 56% 6 24% J Reed FS 34 44% 17 68% B Sapp SS 32 56% 6 24% P O'Connell LB 34 44% 13 52% B Cox LB 29 51% 6 24% L Boykin CB 32 41% 13 52% B Cox LB 29 51% 6 24% R Perry DT 32 41% 1 4% CValentine CB 23 40% 13 52% A Bush CB 28 36% 10 40% CWoden DT 23 40% 1 4% J Blount FS 24 31% 5 20% E Hamilton DB 23 40% 1 4%														
In Additis DE 33 43% 44% 10 68% B Sapp SS 32 56% 6 24% J Reed FS 34 44% 17 68% B Sapp SS 32 56% 6 24% P O'Connell LB 34 44% 13 52% B Cox LB 29 51% 6 24% L Boykin CB 32 41% 13 52% B Cox LB 27 47% 4 16% R Perry DT 32 41% 1 4% C Valentine CB 23 40% 13 52% A Bush CB 28 36% 10 40% CWooden DT 23 40% 1 4% J Blount FS 24 31% 5 20% E Hamilton DB 23 40% 1 4%														
P O'Connell LB 34 44% 13 52% B Cox LB 29 51% 6 24% L Boykin CB 32 41% 9 36% K Banks DE 27 47% 4 16% R Perry DT 32 41% 1 4% C Valentine CB 23 40% 13 52% A Bush CB 28 36% 10 40% C Wooden DT 23 40% 1 4% J Blount FS 24 31% 5 20% E Hamilton DB 23 40% 1 4%							•							
L Boykin CB 32 41% 9 36% K Banks DE 27 47% 4 16% R Perry DT 32 41% 1 4% C Valentine CB 23 40% 13 52% A Bush CB 28 36% 10 40% C Wooden DT 23 40% 1 4% J Blount FS 24 31% 5 20% E Hamilton DB 23 40% 1 4%														
R Perry DT 32 41% 1 4% C Valentine CB 23 40% 13 52% A Bush CB 28 36% 10 40% C Wooden DT 23 40% 1 4% J Blount FS 24 31% 5 20% E Hamilton DB 23 40% 1 4%				- · · ·										
A Bush CB 28 36% 10 40% C Wooden DT 23 40% 1 4% J Blount FS 24 31% 5 20% E Hamilton DB 23 40% 1 4%														
J Blount FS 24 31% 5 20% E Hamilton DB 23 40% 1 4%														
U BUSN LB 20 26% 14 56% W HOOPER CB 23 40% 1 4%														
	D Bush	LB		20 26	% 14	56%	w Hooper	СB			23	40%	1	4%

D Hall	LB	18	23%	6	24%	C Slayton	DT	23	40%		
C Young	SS	17	22%	5	20%	K Brooks	DT	19	33%	1	4%
C Steele	CB	15	19%	4	16%	C Ballentine	CB	17	30%	11	44%
B Franklin	CB	10	13%	3	12%	A Moultrie	DT	17	30%		
C Stoll	LS			8	32%	I McDuffie	LB	16	28%	3	12%
M Dickson	Р			8	32%	A Johnson	СВ	16	28%	1	4%
B Mafe	LB			4	16%	T Ford	СВ	16	28%		
J Myers	К			4	16%	S Jean-Charles	CB	15	26%	9	36%
M Flowers	WR			4	16%	A Mosby	LB	14	25%	10	40%
						I Gaines	SS	14	25%	10	40%
						E Wilson	LB	13	23%	17	68%
						K Enagbare	LB	13	23%	12	48%
						L Van Ness	LB	12	21%	2	8%
						J Hollins	LB	12	21%	1	4%
						J Owens	FS	10	18%	13	52%
						K Thomas	СВ	9	16%	8	32%
						Q Walker	LB	9	16%	1	4%
						R Ford	SS	9	16%		
						R Douglas	СВ	9	16%		
						K Clark	NT	9	16%		
						D Savage	SS	9	16%		
						K Nixon	СВ	7	12%		
						T Slaton	DT	6	11%	2	8%
						D Wyatt	DT	5	9%		

P Smith

M Pierre

A Carlson

D Whelan

M Orzech

B Hatcher

P O'Donnell

K Odumegwu

LB

LB

DT

Κ

Ρ

LS

Ρ

LS

4 7%

3 5%

3 5%

1 4%

7 28%

6 24%

6 24%

5 20%

3 12%