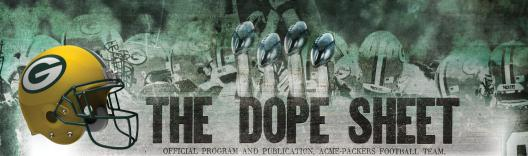


# WEEKLY MEDIA INFORMATION PACKET

## GREEN BAY PACKERS AT WASHINGTON COMMANDERS

WEEK 7 SUNDAY, OCT. 23, 2022 12 P.M. CT FEDEXFIELD



Packers Communications • Lambeau Field Atrium • 1265 Lombardi Avenue • Green Bay, WI 54304 920/569-7500 • 920/569-7201 fax

Jason Wahlers, Sarah Quick, Tom Fanning, Nate LoCascio

:

#### VOL. XXIV; NO. 11

#### PACKERSTRAVELTOTAKEONCOMMANDERS

The Green Bay Packers (3-3) start a threegame stretch on the road with a trip to play the Washington Commanders (2-4).



- It is just the third time this century (2012 and 2016) that Green Bay plays three straight contests on the road.
- The first game between Green Bay and Washington took place in 1932 and the Packers lead the regularseason series, 20-15-1 (.571), while also winning two of three postseason contests.
- The two teams met last year in Week 7 in Green Bay, with the Packers winning, 24-10.
- Including the postseason, Green Bay has won four of the last six matchups between the two teams.
- The Packers' last win at Washington was a 35-18 victory in a 2016 NFC Wild Card contest.
- Five of the last six contests between the two have been decided by 14-plus points (including playoffs).
- QB Aaron Rodgers has started against Washington seven times (including postseason), and has thrown 16 TDs and one INT with a passer rating of 107.0.
- This will be the second of three games scheduled at 12 p.m. CT in a four-week span. Green Bay is 14-4 in games played at 12 p.m. CT since 2019.

#### AGAINTS THE NFC

- The Packers are 2-2 (.500) versus NFC teams this season,
- Under Head Coach Matt LaFleur (2019-22), Green Bay is 31-9 against the NFC in the regular season, a .775 winning percentage that leads the NFC (New Orleans Saints are No. 2 at 28-13, .683) and ranks No. 4 in the NFL over that span (Kansas City Chiefs, 14-1, .933 / Baltimore Ravens and Buffalo Bills, 11-3, .786)
- The Packers' point differential of plus-207 against NFC teams since 2019 ranks No. 4 in the league.
- Rodgers leads the NFL in TD passes (84) against NFC teams (No. 2 is Minnesota QB Kirk Cousins, 77) since 2019.
- Rodgers ranks No. 3 in the NFL (min. 300 pass att.) since 2019 in passer rating (105.5).
- In his last 15 games against NFC teams, Rodgers has 33 passing TDs and three INTs.
- Dating back to 2020, Rodgers has registered a passer rating of 100-plus in 20 of 28 games played against NFC teams, including a passer rating of 120-plus in 15 contests.
- RB Aaron Jones has played 56 regular-season games against NFC teams and has totaled 45 TDs (36 rushing, nine receiving). It is the fourth-most TDs against NFC teams since 2017.

#### REGULAR SEASON - WEEK 7 WITH THE CALL

FOX Sports, now in its 29th season as an NFL network television partner, will broadcast the game.

- Play-by-play man Adam Amin joins analyst Daryl Johnston and sideline reporter Pam Oliver.
- DIRECTV subscribers can watch the game with NFL Sunday Ticket on Channel 711.
- ESPN Radio will be broadcasting on radio to a national audience with Marc Kestecher (play-by-play) and Kelly Stouffer (analyst) on the call.
- All Packers games can be heard on the Packers Radio Network, which is made up of 49 stations in Wisconsin, Michigan, Minnesota, Illinois and South Dakota. This year, the Packers transitioned to a new flagship station in Milwaukee, iHeartRadio Milwaukee's 97.3 The Game WRNW. For a full listing of radio affiliates, go to packers.com/video/radio-network. Wayne Larrivee (play-by-play) and two-time Packers Pro Bowler Larry McCarren (analyst) call the action. McCarren first joined the team's broadcasts in 1995 and enters his 28th season calling Packers games. After originally being paired together in 1999, McCarren and Larrivee enter their 24th season of broadcasts together. They surpassed Jim Irwin and Max McGee for the most regular-season and postseason games broadcast for the Packers with 313 at the 2018 season opener against Chicago.
- The Packers' radio broadcast is also available on a mobile device through the Packers app or packers.com for anyone that lives in the state of Wisconsin. If you live outside the state, you can stream the game broadcast from a desktop computer through packers.com. It is also available via subscription on Sirius Satellite Radio or NFL Plus (nfl.com/plus).

REGULAR SEASON			
Date	Opponent	Time (CT)	TV/Att.
Sun., Sept. 11	at Minnesota Vikings	L, 23-7	66,959
Sun., Sept. 18	CHICAGO BEARS	W, 27-10	78,350
Sun., Sept. 25	at Tampa Bay Buccaneers	W, 14-12	69,197
Sun., Oct. 2	NEW ENGLAND PATRIOTS (Gold Pkg.)	W, 27-24 (OT)	78,317
Sun., Oct. 9	vs. NEW YORK GIANTS (Tottenham)	L, 22-27	61,024
Sun., Oct. 16	NEW YORK JETS	L, 10-27	78,343
Sun., Oct. 23	at Washington Commanders	12 p.m.	FOX
Sun., Oct. 30	at Buffalo Bills	*7:20 p.m.	NBC
Sun., Nov. 6	at Detroit Lions	*12 p.m.	FOX
Sun., Nov. 13	DALLAS COWBOYS	*3:25 p.m.	FOX
Thu., Nov. 17	TENNESSEE TITANS (Gold Pkg.)	7:15 p.m. Prin	ne Video
Sun., Nov. 27	at Philadelphia Eagles	*7:20 p.m.	NBC
Sun., Dec. 4	at Chicago Bears	*12 p.m.	FOX
Sun., Dec. 11	BYE		
Mon., Dec. 19	LOS ANGELES RAMS	*7:15 p.m. ES	SPN/ABC
Sun., Dec. 25	at Miami Dolphins	12 p.m.	FOX
Sun., Jan. 1	MINNESOTA VIKINGS	*3:25 p.m.	CBS
Sat./Sun., Jan. 7/8	DETROIT LIONS	TBD	TBD
*—Start time and broadcast may shift due to NFL flexible scheduling			

#### NFL POSTSEASON DATES

Jan. 14-16	AFC and NFC Wild Card Playoffs
Jan. 21-22	AFC and NFC Divisional Playoffs
Jan. 29	AFC and NFC Championship Games
Feb. 12	Super Bowl LVII, State Farm Stadium, Glendale, Ariz.



#### HEAD COACH MATT LAFLEUR

#### LAFLEUR LEADS THE PACK

Head Coach Matt LaFleur (la-flew-er) has led the Packers to three straight NFC North titles, is the only coach in franchise history to post 10-plus wins in each of his first three seasons with the team and is the only coach in NFL history to win at least 12 games (13) in each of his first three seasons as an NFL head coach (Elias Sports Bureau).

Per the Elias Sports Bureau, LaFleur has the secondhighest winning percentage by a head coach in NFL history (min. 50 games):

	Highest Career RegSeason
Head Coach	Winning Pct. (Min. 50 Games)
1. Guy Chamberlin	58-16-7 (.784)
2. Matt LaFleur	42-13 (.764)
<ol><li>John Madden</li></ol>	103-32-7 (.759)
4. Vince Lombardi	96-34-6 (.738)
5. Ray Flaherty	54-21-3 (.720)
*from 1921-71, tie games were not included in winning precentage	

Dating back to 2019, the Packers are tied for the best regular-season record in the NFL:

	Regular-Season
Team	Record (Since 2019)
1t. Green Bay	42-13 (.764)
1t. Kansas City	42-13 (.764)
3. Buffalo	39-16 (.709)
4t. Baltimore	36-19 (.655)
4t. New Orleans	36-19 (.655)

- The Packers are 20-7 in one-score games under LaFleur, a .741 winning percentage that ranks No. 1 in the NFL since 2019 (Tennessee is No. 2, 19-8, .704).
- LaFleur has guided the Packers to a 24-4 record at home (.889) in the regular season, the top home mark in the NFL since 2019 (No. 2 is Kansas City, 20-8, .714).
- LaFleur (23-2) tied Guy Chamberlin (23-1-1) for the most wins in NFL history by a head coach in his first 25 regular-season home games (Elias).
- 2019-21 was the first time Green Bay won seven-plus games in three straight seasons at Lambeau Field since doing it in three straight years from 2010-12.
- LaFleur (39-10, .796, 2019-21) passed George Seifert (38-10, .791, 1989-91) for the most wins by an NFL head coach in his first three seasons in the league (per the Elias Sports Bureau).
- LaFleur's 39 wins from 2019-21 tied for the second most by a coach over any three-season span in league history behind only Mike Ditka's 40 wins with Chicago from 1985-87 (Elias).
- LaFleur is the only head coach in NFL history to post 13-plus wins in three straight seasons (Elias).
- LaFleur tied Seifert for the third fastest to 40 wins by a head coach in NFL history (51 games) behind only Paul Brown (47) and Chuck Knox (50).
- LaFleur (33) tied for the second-most wins by a head coach in his first 40 regular-season games (Chamberlin, 34; Brown, 33).
- LaFleur reached 30 wins in his first 37 games as a head coach, tied for the third fastest in NFL history (Brown, 37) to reach the 30-win mark (Elias), trailing Seifert (36) and Chamberlin (35).
- LaFleur led Green Bay to a 20-5 record in his first 25 regular-season games, which tied for No. 4 in NFL history for the most wins by a head coach in his first 25 regular-season games (Elias).
- According to Elias, LaFleur was the sixth head coach since 1970 to lead his team to the conference champi-

onship game in both of his first two seasons as a head coach (2019-20), joining Jim Harbaugh (2011-12), Rex Ryan (2009-10), Barry Switzer (1994-95), Seifert (1989-90) and Don McCafferty (1970-71).

- LaFleur became just the second NFL head coach since the league went to a divisional format in 1967 to win 13-plus games and a division title in both of his first two seasons (2019-20), joining Seifert (1989-90).
- ► LaFleur (26) posted the second-most wins in NFL history by a coach in his first two seasons (2019-20) behind only Seifert (28 in 1989-90).
- LaFleur guided the Packers to 26 wins in 2019-20 after the Packers won 13 games in 2017-18. That was the biggest two-season win improvement by a head coach in franchise history from the two seasons prior to him taking over, eclipsing the previous mark held by Vince Lombardi (15 victories in 1959-60 after the Packers won four games in 1957-58).
- LaFleur led the biggest one-year win improvement in franchise history in 2019:

Seasons	Win Improvement
1. 2018 (6) to 2019 (13)	+7
2t. 1928 (6) to 1929 (12)	+6
2t. 1958 (1) to 1959 (7)	+6
2t. 1971 (4) to 1972 (10)	+6
2t. 1988 (4) to 1989 (10)	+6

LaFleur is 16-4 (.800) against the NFC North, giving him the best record in the NFC North/Central (min. 10 games) according to Elias:

Coach	NFC North/Central Record
1. Matt LaFleur	16-4 (.800)
<ol><li>Mike Ditka</li></ol>	58-25 (.699)
<ol><li>Bud Grant</li></ol>	80-36-3 (.688)
4. Mike McCarthy	51-23-2 (.684)
5. Jim Caldwell	16-8 (.667)

- LaFleur's winning percentage of .917 (11-1) against division opponents in 2019-20 tied for the second best by a coach in his first two seasons as head coach, dating back to 1970 (Mike Tomlin, 11-1, .917 in 2007-08 / Mariucci, 15-1, .938 in 1997-98).
- Among head coaches who began their career since 1970, LaFleur was the first one to win their first seven road divisional games (Elias).
- LaFleur is the only coach in NFL history (Elias) to win his first seven games against the Bears (Dennis Green won his first six for Minnesota in 1992-94).
- Under LaFleur, Green Bay is 37-1 when forcing at least one turnover, a .974 winning percentage that ranks No. 1 in the NFL since 2019.
- Under LaFleur, the Packers are 22-1 (.957) when posting two-plus takeaways in a game and have a plus-43 turnover margin (58/15) in those contests.
- The Packers are 30-0 under LaFleur when they win the takeaway battle. In those wins, Green Bay has turned the ball over a total of nine times and created 63 turn-overs for a turnover differential of plus-54. The Packers have scored 913 points in those wins (30.4 ppg) while allowing 567 points (18.9 ppg), and have scored 30-plus points

in 17 of those games.

Green Bay's 30 games with a positive turnover differential led the NFL from 2019-21 and were the second most in team history over a three-season span (31 in 2009-11).



Two years after he co-founded the Packers with Curly Lambeau, George Calhoun began writing a piece called The Dope Sheet, which served as the official press release from 1921-24.

# THE DOIL OTHER

#### NOTES AFTER WEEK 6

 According to TruMedia, Green Bay ranks in the top 10 in the NFL in defensive pressure rate (percentage of opponent dropbacks that the QB was sacked, under durress or hit):

Team	Defensive Pressure Rate
1. San Francisco	10.6
2. Dallas	9.8
3. Denver	8.9
4. Tampa Bay	8.8
5. Washington	8.4
6. Green Bay	8.1
7. Buffalo	7.9

LB Rashan Gary is tied for No. 2 in the NFL in sacks this season:

<u>Player</u>	Sacks
1. Alex Highsmith, PIT	6.5
2t. Rashan Gary, GB, three others	6.0

- The six sacks by Gary tied for the ninth most by a Packer (since 1982) in the first six games of a season.
- Gary has registered 12 sacks in his last 11 home games and has posted at least one in five straight contests at Lambeau Field. His streak of five straight games at Lambeau with a sack is tied for the longest streak in the history of the stadium (LB Za'Darius Smith, 2020).
- Gary and New England DE Matt Judon are the only players in the NFL this season with a sack in five games.
- LB Preston Smith is tied for No. 10 in the league in QB hits on dropbacks (nine), according to TruMedia.
- The Green Bay defense is No. 5 in the NFL in sacks per pass attempt this season:

Team	Sacks Per Opp. Pass	s Attempt Pct.
1. San Franc	sco 12.43	
2. Dallas	11.37	
3. Tampa Ba	/ 10.05	
4. Washingto	n 10.00	
5. Green Bay	9.27	
6. Buffalo	9.22	

- The Packers have 31 accepted penalties on the season, tied for No. 8 in the NFL. Green Bay ranks No. 3 in the NFL since 2019 with 284 accepted pentalties.
- The Green Bay defense ranks No. 9 in the NFL in both red-zone efficiency (50.0) and goal-to-go efficiency (62.5).
- The Packers are tied for No. 8 in the NFL in plays of 20-plus yards (25) and tied for No. 9 in runs of 10-plus yards while they rank No. 5 in completions of 20-plus yards (TruMedia):

Team	Completions of 20-Plus Yards
1t. Buffalo	25
1t. Kansas City	25
1t. New England	25
4. Detroit	23
5. Green Bay	22
6. Four teams	21

- Green Bay allowed 99 net passing yards on Sunday, its second game this season allowing fewer than 100 net passing yards. It was the first time since 2009 that Green Bay has given up fewer than 100 passing yards twice in the first six games.
- Only four teams (Chicago, Houston, L.A. Rams) have held an opponent to less than 100 net yards passing in a game this season and the Packers and the Bears are the only ones to do it twice.

The Packers have allowed 984 passing yards on the season, their fewest allowed through six games since 2001 (961). The Packers lead the NFL in net passing yards allowed per game:

Team Net Passing	g Yards Allowed Per Game
1. Green Bay	164.0
<ol><li>San Francisco</li></ol>	168.3
<ol><li>Chicago</li></ol>	178.7
4. Dallas	183.5

- Green Bay allowed one third-down conversion on 11 chances in Week 6, the Packers' best percentage in a game (min. 10 att.) since vs. Dallas on Dec. 13, 2015 (also 1 for 11).
- The Packers' defense leads the league in a couple of third-down categories:

Team	Defense - Third-Down Percentage
1. Green Bay	26.6
2. Tennessee	27.1
<ol><li>Washingto</li></ol>	on 31.7
4. N.Y. Giant	s 32.4
5. Indianapo	lis 33.8

Team	Opponent Third-And- Long Percentage (6-plus yards)
1. Green Bay	8.8
2. San Francisco	8.9
3. Dallas	12.5

The Packers also rank in the top 10 in the NFL in the following categories:

Team 1. Green Bay 2. Philadelphia 3. San Francisco 4. Indianapolis	Opponent Drives Failing To <u>Produce A First Down/TD</u> 43.5 (27-62) 41.3 (26-63) 39.7 (25-63) 39.1 (27-69) 39.1 (27-69) 39.2 (27-69)	
5. Cleveland	37.1 (26-70)	
Team         First Downs Allowed Per Game           1. L.A. Rams         15.7           2. San Francisco         16.2           3. Green Bay         17.3           4. Tampa Bay         17.5           5. New England/New Orleans 18.3		
Team     I       1. San Francisco       2. Buffalo       3. Denver       4. Philadelphia       5. Green Bay	otal Yards Allowed Per Game 255.8 281.5 290.3 297.8 <b>299.2</b>	
Team         Opponent Avg. Starting Field Positi           1. Minnesota         24.4           2. Philadelphia         24.6           3. Green Bay         25.2		
TeamS1. Minnesota2. Philadelphia3. Detroit4. New England5. Green Bay	Starting Field-Position Margin plus-7.5 plus-5.2 plus-4.2 plus-3.2 plus-3.2 plus-2.8	
Team 1. Philadelphia 2. Cleveland 3. Cincinnati 4. Green Bay	Average Time of Possession 33:59 32:55 32:19 <b>31:38</b> 31:15	

# THE DOPE SHEET

#### **MORE NOTES AFTER WEEK 6**

TE Robert Tonyan posted 10 receptions for 90 yards (9.0 avg.) in Week 6, the most catches in a game by a Green Bay tight end in team history:

<u>Tight End, Date</u> 1. Robert Tonyan, Oct. 16, 2022	Receptions 10
2t. Paul Coffman, Oct. 12, 1980	9
2t. Jermichael Finley, Sept. 27, 2010	9
2t. Jermichael Finley, Dec. 12, 2009	9
2t. Bubba Franks, Sept. 22, 2002	9
2t. Jackie Harris, Nov. 11, 1992	9
7t. Five times	8

Among tight ends, Tonyan is tied for No. 5 in the NFL in receptions this season:

Tight End	<b>Receptions</b>
1. Travis Kelce, KC	41
2. Mark Andrews, BAL	39
3. Zach Ertz, ARI	35
4. Tyler Higbee, LAR	34
5t. Robert Tonyan, GB	27
5t. David Njoku, CLE	27

- ► Tonyan ranks No. 9 among NFL tight ends with 219 receiving yards this season.
- Tonyan ranks No. 3 among NFL tight ends in receptions-per-target percentage (TruMedia):

Tight End	Receptions-Per-Target Percentage (min. 15 rec.)
1. Will Dissly, SEA	93.8
2. Daniel Bellinger, NY	'G 88.2
3. Robert Tonyan, GB	84.4
4. Noah Fant, SEA	82.6
5. Mike Gesicki, MIA	78.9

- WR Allen Lazard has posted a TD catch in four of five games played this season. Dating back to last season, Lazard has nine TD catches in his last 10 games.
- Lazard is tied for No. 1 in the NFL in games with a TD reception this season (four) and is tied for No. 5 in the league since the start of the 2021 season:

	Games With One-Plus
<u>Player</u>	Receiving TD (since 2021)
1. Cooper Kupp, LAR	14
2. Stefon Diggs, BUF	13
3t. Davante Adams, G	GB/LV 12
3t. Ja'Marr Chase, CIN	N 12
5t. Allen Lazard, GB, four others 11	

Lazard ranks No. 3 in the NFL in receiving first-down percentage (min. 10 rec.) this season:

	Receiving First-Down
<u>Player</u>	Percentage (min. 10 rec.)
1. Corey Davis, NYJ	89.5
2. Gabe Davis, BUF	85.7
3. Allen Lazard, GB	85.0
4. DeVante Parker, N	NE 83.3
5. Kendrick Bourne,	NE 81.8

P Pat O'Donnell posted punts of 60 and 62 yards in the first quarter of Week 6, the first time in his career that he registered two punts of 60-plus yards in a single quarter.

- O'Donnell has landed 14 punts inside the 20-yard line this season, the second most through six games (since 2000) by a Packer behind only Tim Masthay (18 in 2012).
- O'Donnell is tied for No. 3 in the NFL in punts landed inside the 20-yard line this season:

Player Punts Landed Ins	ide The 20-Yard Line
1t. Corliss Waitman, DEN	15
1t. Ryan Wright, MIN	15
3t. Pat O'Donnell, GB	14
3t. Johnny Hekker, CAR	14
3t. Cameron Johnston, HOU	14

WR Romeo Doubs has 27 receptions on the season, the most by Packer rookie in the team's first six games and No. 1 among NFL rookies this season:

Player Reception	yer Receptions By A Rookie (2022)	
1. Romeo Doubs, GB	26	
2t. Drake London, ATL	25	
2t. Chris Olave, NO	25	
4. Garrett Wilson, NYJ	24	
5. George Pickens, PIT	20	
6. Breece Hall, NYJ	19	

- Doubs had a TD reception in back-to-back games (Weeks 3-4), becoming the first Packers rookie to do so since TE Richard Rodgers in 2014 and the first rookie WR since Greg Jennings in 2006.
- RB Aaron Jones ranks No. 9 in the NFL with 409 rushing yards this season. His 5.84 yards-per-carry average ranks No. 7 in the NFL and No. 5 among running backs.
- Dating back to 1946, Jones' yards-per-carry average ranks top five for a Packer in the first six games of a season (min. 60 att.) according to Stathead.com:

<u>Player</u>	Yards Per Carry/First Five Games (Since 1946)
1. Jim Taylor, 1962	6.7
2. Jim Taylor, 1961	5.9
3. Aaron Jones, 2022	5.8
4. Breezy Reid, 1954	5.7

Jones is tied for No. 4 in the NFL in 10-plus-yard runs this season:

<u>Player</u>	10-Plus-Yard Runs
1. Nick Chubb, CLE	21
2. Lamar Jackson, BAL	. 17
3. Breece Hall, NYJ	14
4t. Aaron Jones, GB	13
4t. Saquon Barkley, N	YG 13
4t. Miles Sanders, PHI	13

Among running backs, Jones ranks in the top five in the league in first downs per rush and rushing first downs (TruMedia):

Player First	Downs Per Rush Pct.
1. Aaron Jones, GB	32.9
2. Cordarrelle Patterson, A	TL 32.8
3. James Conner, ARI	29.6
4. Josh Jacobs, LV	28.6
5. Rhamondre Stevenson,	NE 26.4
Plaver Bu	shing First Downs

<u>Player</u>	Rushing First Downs
1. Nick Chubb, CLE	29
2. Josh Jacobs, LV	26
<ol><li>Miles Sanders, PHI</li></ol>	25
4t. Aaron Jones, GB	23
4t. Saquon Barkley, NYG	G 23
4t. Rhamondre Stevens	on, NE 23

# THE DOPE SHEET (

#### THE DOPE ON THIS WEEK'S OPPONENT: Packers at Commanders:



Regular season, all-time: 20-15-1 All-time, postseason: 2-1 All-time, at Washington (regular season): 7-10 (1-3 at FedEx Field) Streaks: Green Bay has won four of the last six matchups. Last meeting, regular season: Oct. 24, 2021, Lambeau Field, Packers won, 24-10

#### COACHES CAPSULES

Matt LaFleur: 44-16-0, 733; (2-3 postseason); 4th NFL season

Ron Rivera: 95-91-1, .511; (3-5 postseason); 13th NFL season

Head to Head: LaFleur 2-0 vs. Rivera

vs. Opponent: LaFleur 2-0 vs. Commanders; Rivera 2-4 vs. Packers

MATT LaFLEUR...In his fourth season as the Packers' 15th head coach.

- In his 14th season in the NFL, having previously served as an offensive coordinator for two seasons (L.A. Rams, 2017; Tennessee, 2018), a quarterbacks coach for six seasons (Washington, 2010-13; Atlanta, 2015-16), and an offensive assistant for two seasons (Houston, 2008-09).
- In his first three seasons leading the Packers, he has authored one of the greatest starts to a head-coaching career in NFL history. With a 13-4 record in 2021, he led the Packers to a third straight NFC North crown while also earning the No. 1 seed in the NFC for the second consecutive season.
- Became the first coach in NFL history to post 13-plus wins in three straight seasons and his 39 wins from 2019-21 passed George Seifert (38) for the most wins by an NFL head coach in his first three seasons in the league (Elias Sports Bureau). His 39 wins are also tied for the second most by a coach over any three-season span in league history, trailing only Mike Ditka's 40 wins with the Chicago Bears 1985-87 (Elias).
- Guided the Packers to a 22-2 record (.917) in the regular season at Lambeau Field in 2019-21, the top home mark in the NFL over that span and the best home winning percentage by a Packers head coach in his first three seasons. His 22 wins at home were also the most in NFL history by a coach in his first three seasons.
- In his first season leading the Packers in 2019, became the first coach in club history to lead the team to the playoffs in his debut season. Also led the largest oneyear win improvement in team history (plus-seven wins).

RON RIVERA...In his third season as Washington's 30th head coach.

- In 2020, led Washington to an NFC East title and was selected as the NFC Coach of the Year by the Committee of 101.
- Prior to Washington, served as the head coach of the Carolina Panthers for nine seasons (2011-19), where he led the team to three straight divisional titles (2013-15) and an appearance in Super Bowl 50. Was also recognized twice as the NFL Coach of the Year by The Associated Press (2013 and 2015).

#### THE PACKERS-COMMANDERS SERIES

- The Packers first met the Washington Football Team (then Boston Braves) in 1932, five days after Franklin D. Roosevelt won his first presidential election. The Packers won, 21-0.
- The clubs met memorably in the 1936 NFL championship game. That year, team owner George Preston Marshall, upset with his fans' lack of support, was moving his team to Washington and didn't want to

host the championship in Boston. The NFL moved the game to New York's Polo Grounds, where Green Bay claimed its fourth world championship, 21-6.

The teams played in the second-highest-scoring game in Monday Night Football history on Oct. 17, 1983, at Lambeau Field, a contest that featured a combined 11 TDs in the 48-47 Green Bay win.

#### NOTABLE CONNECTIONS

Packers president & CEO Mark Murphy played eight seasons (1977-84) for Washington, serving as co-captain from 1980-84, playing on the Super Bowl XVII championship team and earning All-Pro and Pro Bowl honors in 1983... Packers head coach Matt LaFleur served as the guarterbacks coach for Washington from 2010-13...Packers executive vice president/director of football operations Russ Ball spent the 2001 season as director of football administration for Washington......Packers players with connections to the Washington D.C. area include: S Adrian Amos (Baltimore), S Darnell Savage (Salisbury, Md., University of Maryland) and T Rasheed Walker (Waldorf, Md.)...Packers inside linebackers coach Kirk Olivadotti spent time on the Washington coaching staff (2000-10; 2014-18) in several roles...Packers defensive coordinator Joe Barry served in the same role for Washington from 2015-16...Packers defensive backs/passing game coordinator Jerry Gray spent four seasons (2006-09) as the secondary coach for Washington...Packers LB Preston Smith played four seasons for Washington (2015-18)...Commanders CB Rachad Wildgoose played at the University of Wisconsin from 2018-20...Commanders senior offensive assistant Jim Hostler spent one season (2018) with Green Bay as the passing game coordinator...Commanders quarterbacks coach Ken Zampese served as an offensive assistant/ quality control for the Packers in 1999...Commanders assistant defensive backs/nickel coach Brent Vieselmeyer is from Wauwatosa, Wis. ...Packers TE Marcedes Lewis played for the Jaguars from 2006-11 when Commanders defensive coordinator Jack Del Rio was Jacksonville's head coach...Packers chief of staff Darryl Franklin spent seven seasons in Washington's player personnel department (2012-18)...Packers CB Rasul Douglas was a teammate of Commanders QB Carson Wentz with the Philadelphia Eagles...Packers S Adrian Amos and P Pat O'Donnell were teammates with Commanders T Charles Leno Jr. with the Chicago Bears...Former college teammates include: Packers DL Jarran Reed and Commanders DT Jonathan Allen, DT Daron Payne and WR Cam Sims (Alabama): Packers C/G Josh Myers and Commanders WR Terry McLaurin (Ohio State); Packers G Jon Runyan and Commanders C Cameron Cheeseman (Michigan); Packers TE Josiah Deguara and Commanders S Darrick Forrest (Cincinnati); Packers RB Patrick Taylor and Commanders RB Antonio Gibson (Memphis); Packers G/T Elgton Jenkins and Commanders DE Montez Sweat (Mississippi State); Packers WR Romeo Doubs and Commanders TE Cole Turner (Nevada).

#### LAST MEETING, REGULAR SEASON

Oct. 24, 2021, Lambeau Field, Packers won, 24-10

- Packers QB Aaron Rodgers completed 27 of 35 passes for 274 yards and three touchdowns with no INTs for a 127.6 passer rating.
- The Packers had three different players with four-plus receptions, 60-plus receiving yards and a receiving TD (WR Davante Adams, WR Allen Lazard, TE Robert Tonyan).
- Green Bay did not allow a TD on Washington's four red-zone drives, the first time it did not allow a redzone TD when an opponent had four-plus trips since Nov. 10, 2013, vs. Philadelphia (0 for 4).
- The Packers forced four fumbles, their most in a game since Sept. 15, 2019, vs. Minnesota (five). LB Rashan Gary posted a career-high two sacks and forced a fumble on one of the sacks.
- Packers DL T.J. Slaton blocked a second-quarter Chris Blewitt FG attempt, the first blocked FG by a Packer since DE Datone Jones vs. St. Louis on Oct. 11, 2015.

#### A LOOK AT THE SCHEDULE

DOPE SH

The Green Bay Packers' 2022 NFL schedule will feature 17 regular-season games and three preseason games. It is highlighted by five prime-time contests (subject to flexible scheduling) on the original schedule for the ninth straight year (2014-22), seven games against 2021 playoff teams and five contests versus division winners from last year.

- With the three-game preseason schedule implemented last season, the Packers will alternate between hosting one and two preseason games each year. This year, the Packers hosted only one preseason game and it was designated as the Packers Give Back Game, with a benefiting charity to be highlighted through the game and surrounding activities.
- The Packers opened the season at the Minnesota Vikings, marking the fourth straight year and the eighth time in the last 10 seasons that Green Bay has started the season on the road. It was also just the second time ever that Green Bay played at Minnesota in Week 1 (2020).
- Week 2 bought a division opponent at home for the fifth consecutive season when the Packers and Chicago Bears faced off. The game was played on Sunday night, marking the second straight year the home opener was in prime time and the 17th consecutive regular season that the Packers and Bears squared off in a prime-time game.
- It was the third time in the last four seasons that Green Bay has opened up with two division opponents (2019-20).
- The Packers went back on the road in Week 3 as they traveled to face the Tampa Bay Buccaneers, marking the third straight year that Green Bay opened the season with two of the first three games on the road.
- Week 4 brought the Packers back to Lambeau Field for a matchup with the New England Patriots. Green Bay won the game, giving them their second straight victory over the Patriots at Lambeau Field (2014).
- For the first time in franchise history, Green Bay traveled to London, where it faced off against the New York Giants in Week 5.
- The Packers returned to the states to host the New York Jets in Week 6. It marked the first time since 2010 that Green Bay played both New York teams in the same season.
- The Packers finish October and start November with three straight road games, marking just the third time this century (2012 and 2016) that Green Bay plays three straight contests on the road. The Packers travel to play the Washington Commanders in Week 7, the Buffalo Bills in Week 8 and the Detroit Lions in Week 9. The Week 8 matchup is the first prime-time game between the Packers and Bills.
- Green Bay will return to Lambeau for back-to-back home games in Weeks 10-11, first hosting the Dallas Cowboys and then playing on Thursday night against the Tennessee Titans. It is the first time Green Bay will play an AFC opponent in a Thursday night contest.
- Weeks 12 and 13 will be on the road to end a run of a five road trips in seven games.

- The Packers first go east to play the Philadelphia Eagles in the first Sunday night matchup between the two teams and then travel to Chicago to take on the Bears.
- For the first time since 2014, Green Bay enters its bye (Week 14) after a road game. It is the latest bye ever for Green Bay, and it is just the fifth time since 1990 that the Packers have had a bye in Week 10 or later (Week 13 in 2021, Week 11 in 2019, Week 10 in 2012 and 2010).
- ▶ Green Bay will end the regular season with three of its last four at home for the first time since 2011.
- In Week 15, the Packers host the Los Angeles Rams on Monday Night Football, marking the latest MNF contest ever at Lambeau Field.
- For the second straight year and for the fourth time in franchise history, the Packers will play on Christmas. It will be the first time Green Bay will play on the road on the holiday, as it travels to Florida to face the Miami Dolphins.
- The Packers will finish the regular season the same way they started it, against two division opponents. Green Bay will end the regular season with back-toback NFC North games for the fifth time in the last seven seasons. It is the first time ever that Green Bay will play two regular-season home games in January.
- In Week 17, the Minnesota Vikings come to town and the regular season will end on either Saturday or Sunday with a visit from the Detroit Lions in Week 18.

#### A closer look at the 2022 opponents:

		Last Overall	Last Lambeau Field
Home Games	'21 Record	Meeting/Result	Meeting/Result
Bears	6-11	12/12/21, W, 45-30	12/12/21, W, 45-30
Patriots	10-7	11/4/18, L, 31-17	11/30/14, W, 26-21
New York Jets	4-13	12/23/18, W, 44-380T	9/14/14, W, 31-24
Cowboys	12-5	10/6/19, W, 34-24	10/16/16, L, 30-16
Titans	12-5	12/27/20, W, 40-14	12/27/20, W, 40-14
Los Angeles Rams	12-5	11/28/21, W, 36-28	11/28/21, W, 36-28
Vikings	8-9	1/2/22, W, 37-10	1/2/22, W, 37-10
Lions	3-13-1	1/9/22, L, 37-30	9/20/21, W, 35-17
Totals	67-68-1	(.496)	

		Last Overall
Road Games	'21 Record	Meeting/Result
Vikings	8-9	1/2/22, W, 37-10
Buccaneers	13-4	1/24/21, L, 31-26
New York Giants	4-13	12/1/19, W, 31-13
Commanders	7-10	10/24/21, W, 24-10
Bills	11-6	9/30/18, W, 22-0
Lions	3-13-1	1/9/22, L, 37-30
Eagles	9-8	12/6/20, W, 30-16
Bears	6-11	12/12/21, W, 45-30
Dolphins	9-8	11/11/18, W, 31-12
Totals	70-82-1	(.461)
Overall	137-150-2	(.478)
+ - NFC Wild Card	Playoff	
^ – NFC Divisional I	Playoff	
* - NFC Champions	ship	

#### Last Meeting at Site/Result

11/21/21, L, 34-31 10/18/20, L, 38-10 12/1/19, W, 31-13 9/23/18, L, 31-17 12/14/14, L, 21-13 1/9/22, L, 37-30 11/28/16, W, 27-13 10/17/21, W 24-14 10/12/14, W, 27-14

# THE DOPE SHEET

#### CONSECUTIVE-SELLOUT STREAK

Due to health-and-safety concerns, the Packers made the decision to first not have fans at home games and then to sell a limited number tickets to a few home games in 2020 due to the pandemic, which put a pause to the franchise's sellout streak. The Packers were happy to welcome back full crowds for the 2021 season and after Week 4 against the New England Patriots in 2022, the sellout streak moved to 359 regular-season games at Lambeau Field (not including replacement games).

- The league's longest-tenured stadium, Lambeau Field is hosting its 66th season of football in 2022. For the victory over Seattle in the Divisional round of the 2019 playoffs, 78,998 Packers fans filled Lambeau Field for the second-highest paid attendance in stadium history (79,704 in the Divisional round of the 2014 playoffs versus Dallas).
- Across American professional sports, only Boston's Fenway Park (1912) and Chicago's Wrigley Field (1914) have longer tenures.

### PRONUNCIATION GUIDE

#### <u>PLAYERS</u>

Ramiz Ahmed	ruh-MEEZ ah-med
Jaire Alexander	ji-air
Adrian Amos	AY-miss
David Bakhtiari	bock-tee-R-ee
De'Vondre Campbell	duh-VONN-dray
Josiah Deguara	duh-gwa-rah
Romeo Doubs	DOBBS
Rasul Douglas	rah-sool
Kingsley Enagbare	ee-nag-BAR-ee
Travis Fulgham	full-gum
Tipa Galeai	tee-puh nah-lee-eye
La'Darius Hamilton	luh-DAIR-ee-us
Shemar Jean-Charles	john charles
Elgton Jenkins	EL-ton
Dallin Leavitt	DAL-in LEV-it
Allen Lazard	luh-ZARD
Yosh Nijman	rhymes with Josh NY-man
Keisean Nixon	KEY-shawn
Jarran Reed	JAIR-in
Kiondre Thomas	kee-ON-dray
Robert Tonyan	TUN-yin
Samori Toure	suh-MORE-ee too-ray
Juwann Winfree	juh-wann

#### **COACHES/FRONT OFFICE**

Rich Bisaccia bis-SOTCH-ee-uh
Tom Clements KLEMM-ints
Wendel Davis WEN-del
Ryan Downard DOWN-erd
Brian Gutekunst
Matt LaFleur la-flew-er
Mark Lovatluh-VOTT
Ryan Mahaffey muh-HAFF-ee
Kirk Olivadottiah-luh-vuh-DOT-ee
Jason Rebrovich reb-row-vitch
Adam StenavichSTEN-uh-vitch

#### PLAYERS OF THE WEEK

- P Pat O'Donnell was named NFC Special Teams Players of the Week for games played in Week 3. O'Donnell punted seven times with a 48.4-yard average (44.7 net) and placed a career-high five punts inside the 20-yard line in the Packers' win over Tampa Bay.
- This was O'Donnell's first career Special Teams Player of the Week award and he joined Craig Hentrich (Week 11, 1994) and Tim Masthay (Week 8, 2010; Week 13, 2011; Week 2, 2012) as the third Packers punter to earn the honor.
- O'Donnell is the third former University of Miami punter to earn the award, joining Matt Bosher (Week 16, 2014) and Jeff Feagles (Week 13, 1995 and Week 13, 2005).
- WR Romeo Doubs was named Pepsi NFL Rookie of the Week for Week 3. Doubs posted eight receptions on eight targets for 73 yards (9.1 avg.) and his first career TD.
- Doubs is the third Packers wide receiver to win the honor, joining Greg Jennings (Week 3, 2006) and James Jones (Week 8, 2007). He is the first player out of the University of Nevada to be named rookie of the week.
- RB Aaron Jones was voted the FedEx Ground NFL Plaver of the Week for Week 2 via fan vote.
- It was the fifth time Jones won the award, tying Ahman Green for the most Ground awards by a Packer.
- Since 2017, when Jones entered the league, he is tied for fourth-most Ground wins with Alvin Kamara and Joe Mixon. Only Derrick Henry (15), Dalvin Cook (six) and Jonathan Taylor (six) have more in that timeframe.

### PACKERS IN WEEKLY 2022 TEAM RANKINGS

After		NFI	L Offen	se	NFL Defense			
Week	Onn	Total	Rush	Pass	Total	Rush	Pass	
1	@MIN	19	15	16	25	21	24	
2	CHI	11	6	20	10	27	4	
3	@TB	12	9	19	6	18	7	
4	NE	6	7	16	5	22	3	
5	NYG	9	11	20	5	21	2	
6	NYJ	15	13	17	5	27	1	
GB in 3	2021	10	18	8	9	11	10	
GB in 3	2020	5	8	9	9	13t	7	
GB in 3	2019	18	15	17	18	23	14	
GB in 3	2018	12	22	9	18	22	12	
GB in 3	2017	26	17	25	22	17	23	
GB in 3		8	20	7	22	8	31	
GB in 3		23	12	25t	15	21	6	
GB in I		6	11	8	15	23	10	
GB in I	2013	3	7	6	25	25	24	
GB in :		13	20	9	11	17	11	
GB in :		3	27	3	32	14	32	
GB in :		9	24	5	5	18	5	
GB in 3		6	14	7	2	1	5	
GB in 3		8	17	8	20	26	12	
GB in :		2	21	2	11	14	12	
GB in 3		9	23	8	12	13	17	
GB in		18	30	7	7	23	1	
GB in		3	10	3	25	14	25	
GB in		4	3	16	17	10	23	
GB in 1		12	12	10	12	21	3	
GB in 1		6	21	3	12	16	15	
GB in 1		15	23	8	15	8	19	
GB in		9	21	7	19	22	18	
GB in		5	25	3	4	4	10	
GB in		4	12	3	7	20	8	
GB in		5	11	5	1	4	1	
GB in		7	26	3	14	7	21	
GB in		9	19	9	6	3	15 7	
GB in		19	22	18	2	8		
GB in	1992	15	21	9	23	16	23	

#### **BRIAN GUTEKUNST INTERVIEWS**

 One-on-one interviews with Gutekunst should be arranged through Jason Wahlers (920-569-7210).

#### MATT LaFLEUR PRESS CONFERENCES

- During the regular season, LaFleur generally will be available in-person to media in the media auditorium on Monday, Wednesday, Thursday, Friday and after games.
- ▶ One-on-one interviews with LaFleur should be arranged through Jason Wahlers (920-569-7210).

#### PLAYER INTERVIEWS

HE DOPE SH

- During the regular season, players on the active roster will be availble in-person to media in the locker room generally on Monday, Wednesday, Thursday, Friday and following games.
- All interviews with players on the practice squad or injured reserve need to be requested and approved through the communications department.
- At the conclusion of all games, players will be made available following the NFL's standard "cooling-off" period.
- Any requests to interview players other than on the aforementioned days should be directed to a member of the Packers' communications department.

#### ASSISTANT COACH AVAILABILITY

- Coordinators Adam Stenavich (offense), Joe Barry (defense) and Rich Bisaccia (special teams) – will continue to serve as primary spokesmen in their respective areas.
- During the regular season, coordinators will be available in-person to a limited number of media in the media auditorium once a week. Offensive and defensive position coaches generally will be available inperson. Specific availability will be included in our weekly advisory.
- Following games, LaFleur will be the only coach available to the media.
- Position coaches are available for questions on specific players and their position group only. Broader interview topics need to be directed to the respective coordinators.
- No assistant coach should be contacted directly by telephone (at his desk, home or on his cell phone), or by email. All interviews must be arranged through the communications department.
- Sarah Quick (920-569-7213) serves as the primary contact for assistant coaches. In her absence, feel free to contact another member of the communications staff.

#### PRACTICE ACCESS, PHOTOGRAPHY AND SOCIAL-MEDIA GUIDELINES

- During the regular season, practices will be open to local media who regularly cover the team for designated periods during the beginning of each session. Also as in prior years, photo/video opportunities will be limited to the beginning portions of practice.
- The team reserves the right to limit photography/ video to certain periods for competitive reasons. This restriction applies to both training-camp and regularseason practices.
- During practice periods in which B-roll and still photography are NOT permitted, the media may not utilize camera phones, either. The communications staff will alert the media of the permissible "shooting" periods before and during each practice.
- Video of practice or press conferences by an individual

or media outlet can be posted on social-media sites in compliance with the NFL online-content policy.

- No live-streaming or live broadcast of practice or press conferences or open locker room is permitted by an individual or media outlet at any time on any platform.
- NO entries about specific schemes, personnel groupings or anything that might be related in any way to game planning. If you have ANY questions about this, please ask a member of the Packers' communications staff before posting.
- NO entries regarding "football communications," including specific exchanges between coaches and players that might be overheard. Acknowledgement that the conversation occurred is acceptable, but we ask that the details of the conversation be withheld.
- NO detailed speculation as to the potential nature or severity of an injury. Once again, acknowledging that an injury occurred and providing general details (i.e., "right leg ..." or "left wrist ...") is permitted, but anything beyond that would be purely speculative and possibly inaccurate.
- Media are NOT permitted to photograph or shoot b-roll of injured players rehabbing on the practice field.
- Photographers (video and still) are asked to avoid filming, photographing, printing and/or airing any shots of any injury situation, while the injury occurs, while trainers attend to/treat the injured player, and while the player is leaving the field, either on his own or with aid. This includes minor injuries.

#### ONLINE-CONTENT POLICY

Accredited Organizations may supplement its traditional media distribution platform (e.g., newspaper, television, radio) with other new media distribution platforms that it controls (e.g., websites, official social media accounts, applications, podcasts), provided that, with respect to such new media distribution platforms: (i) any use of film or video or digital still images is limited to a reasonable amount or number (as applicable), and used only to illustrate or support news and editorial coverage of the Game or Event (as opposed to use in connection with or on commercial products (e.g., apparel, posters, commemorative programs, or other types of souvenir or other merchandise, or sponsored content) purposes; (ii) any use of film or video or digital still images is not used to create Simulated Video of game action; (iii) no video of game action is used (except that, if the Accredited Organization is a television broadcaster. Game or Event highlights may be shown as part of a single, non-archived, online "simulcast" of any regularly scheduled television news programming the Accredited Organization may broadcast, provided it adheres to the limits on such broadcasts set forth below); and (iv) use of non-game audio and video content obtained as a result of credentialed card access (e.g., press conferences, training camp, practice and/or interviews at NFL venues or events): (1) must be limited to 90 seconds maximum per day (180 seconds maximum -- 90 seconds per Member Club -- in two-Member Club markets), (2) may not be posted or streamed "live" or in real time in any form or medium and may not be archived (i.e., made available for on-demand public access for more than 24 hours after posting, etc.), (3) may appear only in an editorial context (i.e., no sponsorship, merchandising or advertising integrated with or around the content. including digital advertising, etc.), and (4) must be accompanied by links back to NFL.com and to the applicable Member Club's web site.

# THE DOPE SHEET

#### INJURY INFORMATION

All injury information will be issued by Head Coach Matt LaFleur. Please do not address injury questions to another coach or staff member.

#### **CELL PHONES**

The team does not tolerate cell-phone distractions at practice. Please set all phones to off or vibrate. Phone conversations are strongly discouraged, but if necessary, should be conducted well away from the field.

#### POOL REPORTER

As assigned by the Professional Football Writers of America (PFWA), the Green Bay pool reporter for the 2022 season is Rob Demovsky of ESPN.com. Pete Dougherty of the Green Bay Press-Gazette is the alternate.

#### MISCELLANEOUS

- All items brought to practice (cameras, bags, tripods, equipment, etc.) should be stored against the wall, away from the field, for safety reasons.
- Food is not allowed during practice.
- Any equipment not stored should be held at all times; when avoiding oncoming action, it is important that anything in your possession moves as you move.
- No players or coaches may be actively engaged in conversation or interviewed while practice is in progress.

#### CREDENTIALS

All credential requests may be requested through Sarah Quick, assistant director of communications, via email: quicks@packers.com. Credentials will not be mailed, unless the requesting outlet provides a Federal Express or UPS number, and if scheduled in advance, should be picked up in person at the Packers' corporate offices, located in the Lambeau Field Atrium. Credentials not obtained prior to gameday will be left at Media Will Call on the south side of the stadium near the Invisalign Gate. Media Will Call opens three hours prior to kickoff.

#### PHOTO CREDENTIALS

Photo credentials will not be issued to freelance photographers unless on a specific assignment from an accredited organization. Credentials are not provided to "grips" due to space limitations.

#### **GAME-CREDENTIAL DEADLINES**

- Following are credential application deadlines for the Packers' regular-season games. All written requests should be directed to Sarah Quick via email at quicks@ packers.com.
- ▶ at Washington Commanders Monday, Oct. 17 by 10 a.m.
- ▶ at Buffalo Bills Monday, Oct. 24 by 10 a.m.
- ▶ at Detroit Lions Monday, Oct. 31 by 10 a.m.
- vs. Dallas Cowboys Wednesday, Nov. 9 by 5 p.m.
- vs. Tennessee Titans Monday, Nov. 14 by 5 p.m.
- at Philadelphia Eagles Monday, Nov. 21 by 10 a.m.
- ▶ at Chicago Bears Monday, Nov. 28 by 10 a.m.
- vs. Los Angeles Rams Wednesday, Dec. 14 by 5 p.m.
- ▶ at Miami Dolphins Monday, Dec. 19 by 10 a.m.
- ▶ vs. Minnesota Vikings Wednesday, Dec. 28 by 5 p.m.
- vs. Detroit Lions Tuesday, Jan. 3 by 5 p.m.

### **ROSTER/ALPHABETICAL**

NO. 23	NAME Alexander, Jaire	POS CB	HT 5-10	WT	<b>DOB</b> 2/9/1997	<b>EXP</b> 5	COLLEGE Louisville	HOMETOWN Charlotte, N.C.	HOW ACO D1-18
23 31	Alexander, Jaire Amos, Adrian	S	5-10 6-0	214	2/9/1997 4/29/1993	5 8	Penn State	Baltimore, Md.	UFA (Chi.)-19
69	Bakhtiari, David	T	6-4	310	9/30/1991	10	Colorado	San Mateo, Calif.	D4a-13
59	Campbell, De'Vondre	LB	6-3	232	7/1/1993	7	Minnesota	Fort Myers, Fla.	FA-21
24	Carpenter, Tariq	S	6-3	230	12/28/1998	Ř	Georgia Tech	Ludowici, Ga.	D7a-22
97	Clark, Kenny	DL		314	10/4/1995	7	UCLĂ	Rialto, Calif.	D1-16
18	Cobb, Randall	WR			8/22/1990	12	Kentucky	Alcoa, Tenn.	T-21 (Hou.)
56	Coco, Jack	LS		248	10/9/1998	R	Georgia Tech	Johns Creek, Ga.	FA-22
2	Crosby, Mason	K	6-1	207	9/3/1984	16	Colorado	Georgetown, Texas	D6c-07
84	Davis, Tyler	TE	6-4	252	4/2/1997	3	Georgia Tech	Belimore, N.Y.	FA-21 (PS-Ind.)
81 28	Deguara, Josiah Dillon, AJ	TE BB	6-2 6-0	238 247	2/14/1997 5/2/1998	3 3	Cincinnati Boston College	Folsom, Calif. Groton, Mass.	D3-20 D2-20
87	Doubs, Romeo	WR		204	4/13/2000	R	Nevada	Los Angeles, Calif.	D2-20 D4a-22
29	Douglas, Rasul	CB	6-2	209	8/29/1994	6	West Virginia	East Orange, N.J.	FA-21 (PS-Ari.)
55	Enagbare, Kingsley	LB	6-4	258	1/18/2000	Ř	South Carolina	Atlanta, Ga.	D5-22
99	Ford, Jonathan	DL	6-5	338	9/29/1998	R	Miami (Fla.)	Fort Lauderdale, Fla.	D7b-22
20	Ford, Rudy	S	6-0	210	11/1/1994	6	Auburn	New Hope, Ala.	FA-22
53	Garvin, Jonathan	LB	6-4	257	7/28/1999	3	Miami (Fla.)	Lake Worth, Fla.	D7b-20
52	Gary, Rashan	LB	6-5	277	12/3/1997	4	Michigan	Paramus, N.J.	D1a-19
67	Hanson, Jake	C/G			4/29/1997	2	Oregon	Eureka, Calif.	D6b-20
22 74	Jean-Charles, Shemar Jenkins, Elgton	CB G/T	5-10	184 311	6/20/1998 12/26/1995	2 4	Appalachian State Mississippi State	Miramar, Fla. Clarksdale, Miss.	D5b-21 D2-19
33	Jones, Aaron	RB	5-9	208	12/20/1995	6	Texas-El Paso	El Paso, Texas	D2-19 D5b-17
13	Lazard, Allen	WR		200	12/11/1995	4	Iowa State	Urbandale, Iowa	FA-18 (PS-Jax.)
6	Leavitt, Dallin	S	5-10		8/8/1994	4	Utah State	Portland, Ore.	FA-22
89	Lewis, Marcedes	TE	6-6	267	5/19/1984	17	UCLA	Long Beach, Calif.	FA-18
10	Love, Jordan	QB	6-4	219	11/2/1998	3	Utah State	Bakersfield, Calif.	D1-20
94	Lowry, Dean	DL	6-6	296	6/9/1994	7	Northwestern	Rockford, III.	D4b-16
58	McDuffie, Isaiah	LB	6-1	227	7/21/1999	2	Boston College	Buffalo, N.Y.	D6b-21
71 70	Myers, Josh Newman, Royce	C/G G/T	6-5 6-5	310 310	7/16/1998 8/17/1997	2 2	Ohio State Mississippi	Miamisburg, Ohio Nashville, III.	D2-21 D4-21
73	Nijman, Yosh	T	6-7	314	1/2/1996	3	Virginia Tech	Maplewood, N.J.	FA-19
25	Nixon, Keisean	CB	5-10	200	6/22/1997	4	South Carolina	Compton, Calif.	FA-22
16	O'Donnell, Pat	P	6-4	220	2/22/1991	9	Miami (Fla.)	Lake Worth, Fla.	UFA (Chi.)-22
90	Reed, Jarran	DL	6-3	307	12/16/1992	7	Alabama	Goldsboro, N.C.	UFA (KC)-22
75	Rhyan, Sean	T/G	6-5	321	9/15/2000	R	UCLA	San Juan Capistrano, Calif.	D3-22
12	Rodgers, Aaron	QB	6-2	225	12/2/1983	18	California	Chico, Calif.	D1-05
8	Rodgers, Amari	WR		212	9/23/1999	2	Clemson	Knoxville, Tenn.	D3-21
76 26	Runyan, Jon Savage, Darnell	G S	6-4 5-11	307 198	8/8/1997 7/30/1997	3 4	Michigan Maryland	Philadelphia, Pa. Bear, Del.	D6a-20 D1b-19
93	Slaton, T.J.	DL	6-4	330	10/3/1997	2	Florida	Plantation, Fla.	D5a-21
91	Smith, Preston	LB	6-5	265	11/17/1992	8	Mississippi State	Stone Mountain, Ga.	UFA (Was.)-19
21	Stokes, Eric	CB	6-0	194	3/1/1999	2	Georgia	Covington, Ga.	D1-21
27	Taylor, Patrick	RB	6-2	217	4/29/1998	2	Memphis	Humble, Texas	FA-20
50	Tom, Zach	0L	6-4	304	3/26/1999	R	Wake Forest	Baton Rouge, La.	D4b-22
85	Tonyan, Robert	TE	6-5	240	4/30/1994	5	Indiana State	McHenry, III.	FA-17
83 7	Toure, Samori Walker, Quay	WR LB	6-1 6-4	191 241	3/24/1998 5/8/2000	R R	Nebraska Georgia	Portland, Ore. Cordele, Ga.	D7d-22 D1a-22
63	Walker, Rasheed	T	6-6	324	2/13/2000	R	Penn State	Waldorf, Md.	D7c-22
9	Watson, Christian	WR	6-4	208	5/12/1999	R	North Dakota State	Tampa, Fla.	D2-22
45	Wilson, Eric	LB	6-1	230	9/26/1994	6	Cincinnati	Redford, Mich.	FA-22 (PS-NO)
95	Wyatt, Devonte	DL	6-3	304	3/31/1998	R	Georgia	Decatur, Ga.	D1b-22
Iniured	Reserve (3)								
51	Barnes, Krys	LB	6-2	229	4/2/1998	3	UCLA	Bakersfield, Calif.	FA-20
40	Galeai, Tipa	LB	6-5	229	2/26/1997	2	Utah State	Euless, Texas	FA-20
11	Watkins, Sammy	WR	6-1	211	6/14/1993	9	Clemson	Fort Myers, Fla.	UFA (Bal.)-22
Non-Fo	ootball Illness (NFI) (1)								
72	Jones, Caleb	Т	6-9	370	2/10/1999	R	Indiana	Indianapolis, Ind.	FA-22
							-		
Practic	e Squad (16)								
34	Abernathy, Micah	S		195	2/10/1997	1	Tennessee	Norcross, Ga.	FA-22
17	Ahmed, Ramiz	K		182	7/27/1995	1	Nevada	Las Vegas, Nv.	FA-22
35	Ballentine, Corey	CB	5-11		4/13/1996	4	Washburn	Topeka, Kan.	FA - 22
80	Beyer, Shaun	TE	6-5	250	11/11/1996	1	lowa	Cedar Rapids, Iowa	FA-22
19 41	Etling, Danny Franklin, Benjie	QB CB	6-3 6-0	220 172	7/22/1994 10/22/1996	1 R	Louisiana State Tarleton State	Terre Haute, Ind. Houston, Texas	FA-21 FA-22
86	Fulgham, Travis	WR	6-0 6-2	211	9/13/1995	3	Old Dominion	Ashburn, Va.	W-22 (Den.)
39	Goodson, Tyler	RB	5-9	197	11/10/2000	R	lowa	Suwanee, Ga.	FA-22
54	Hamilton, La'Darius	LB	6-2	261	1/18/1998	2	North Texas	Corrigan, Texas	FA-21 (PS-TB)
96	Heflin, Jack	DL	6-3	304	3/8/1998	2	Iowa	Prophetstown, III.	FA-21
49	Jones, Kobe	LB	6-3	255	5/10/1998	1	Mississippi State	Starkville, Miss.	FA-22
98	Slayton, Chris	DL	6-4	307	8/6/1996	1	Syracuse	Crete, III.	W-21 (SF)
48 43	Thomas, DQ Thomas, Kiondre	LB CB	6-2 6-0	216 185	12/4/1998 2/7/1998	R 1	Middle Tennessee Kansas State	Oxford, Miss. Fort Smith, Ark.	FA-22 FA-22
43 57	Wilborn, Rav	I B	6-3	230	4/1/1996	1	Ball State	Lansing, Mich.	FA-22 FA-21
88	Winfree, Juwann	WR	6-1	210	9/4/1996	3	Colorado	Englewood, N.J.	FA-20
						-		·····	
Record	re/PUP (1)						•		
32	Hill, Kylin	RB	5-10	214	8/18/1998	2	Mississippi State	Columbus, Miss.	D7-21
~~	,,	110	5 10	214	5, 15, 1550	-	.moorooppi otato	2010110-00, 11100.	01-21

### **ROSTER/NUMERICAL**

<mark>NO.</mark> 2	NAME Mason Crosby	POS K	HT 6-1	WT 207	DOB 9/3/1984	<b>EXP</b> 16	COLLEGE Colorado	HOMETOWN Georgetown, Texas	HOW ACQ D6c-07
6	Dallin Leavitt	K S	5-10		9/3/1984 8/8/1994	4	Utah State	Portland, Ore.	FA-22
7	Quay Walker	LB	6-4	241	5/8/2000	Ř	Georgia	Cordele, Ga.	D1a-22
8	Amari Rodgers	WR	5-9	212	9/23/1999	2	Clemson	Knoxville, Tenn.	D3-21
9	Christian Watson	WR	6-4	208	5/12/1999	R	North Dakota State	Tampa, Fla.	D2-22
10	Jordan Love	QB	6-4	219	11/2/1998	3	Utah State	Bakersfield, Calif.	D1-20
12	Aaron Rodgers	QB	6-2	225	12/2/1983	18	California	Chico, Calif.	D1-05
13 16	Allen Lazard Pat O'Donnell	WR	6-5 6-4	227 220	12/11/1995 2/22/1991	4 9	lowa State Miami (Fla.)	Urbandale, Iowa Lake Worth, Fla.	FA-18 (PS-Jax.)
18	Randall Cobb	ŴR	5-10		8/22/1991	12	Kentucky	Alcoa, Tenn.	UFA (Chi.)-22 T-21 (Hou.)
20	Rudy Ford	S		210	11/1/1994	6	Auburn	New Hope, Ala.	FA-22
21	Eric Stokes	CB	6-0	194	3/1/1999	2	Georgia	Covington, Ga.	D1-21
22	Shemar Jean-Charles	CB		184	6/20/1998	2	Appalachian State	Miramar, Fla.	D5b-21
23	Jaire Alexander	CB		196	2/9/1997	5	Louisville	Charlotte, N.C.	D1-18
24 25	Tariq Carpenter	S CB		230	12/28/1998	R	Georgia Tech	Ludowici, Ga.	D7a-22
25 26	Keisean Nixon Darnell Savage	S	5-10	200 198	6/22/1997 7/30/1997	4 4	South Carolina Maryland	Compton, Calif. Bear, Del.	FA-22 D1b-19
27	Patrick Taylor	RB	6-2	217	4/29/1998	2	Memphis	Humble, Texas	FA-20
28	AJ Dillon	RB	6-0	247	5/2/1998	3	Boston College	Groton, Mass.	D2-20
29	Rasul Douglas	CB	6-2	209	8/29/1994	6	West Virginia	East Orange, N.J.	FA-21 (PS-Ari.)
31	Adrian Amos	S	6-0	214	4/29/1993	8	Penn State	Baltimore, Md.	UFA (Chi.)-19
33	Aaron Jones	RB	5-9	208	12/2/1994	6	Texas-El Paso	El Paso, Texas	D5b-17
45	Eric Wilson	LB	6-1	230 304	9/26/1994	6 R	Cincinnati Wake Forest	Redford, Mich. Baton Rouge, La.	FA-22 (PS-NO)
50 52	Zach Tom Bashan Garv		6-4 6-5	304 277	3/26/1999 12/3/1997	н 4	Michigan	Paramus, N.J.	D4b-22 D1a-19
53	Jonathan Garvin	LB	6-4	257	7/28/1999	3	Miami (Fla.)	Lake Worth, Fla.	D7b-20
55	Kingsley Enagbare	LB	6-4	258	1/18/2000	R	South Carolina	Atlanta, Ga.	D75-20
56	Jack Coco	LS	6-2	248	10/9/1998	R	Georgia Tech	Johns Creek, Ga.	FA-22
58	Isaiah McDuffie	LB	6-1	227	7/21/1999	2	Boston College	Buffalo, N.Y.	D6b-21
59	De'Vondre Campbell	LB	6-3	232	7/1/1993	7	Minnesota	Fort Myers, Fla.	FA-21
63 67	Rasheed Walker Jake Hanson	T C/G	6-6 6-4	324 296	2/13/2000 4/29/1997	R 2	Penn State Oregon	Waldorf, Md. Eureka, Calif.	D7c-22 D6b-20
69	David Bakhtiari	U/G	6-4 6-4	290 310	4/29/1997 9/30/1991	2 10	Colorado	San Mateo, Calif.	D60-20 D4a-13
70	Royce Newman	G/T	6-5	310	8/17/1997	2	Mississippi	Nashville, III.	D4-21
71	Josh Myers	C/G	6-5	310	7/16/1998	2	Ohio State	Miamisburg, Ohio	D2-21
73	Yosh Nijman	Т	6-7	314	1/2/1996	3	Virginia Tech	Maplewood, N.J.	FA-19
74	Elgton Jenkins	G/T	6-5	311	12/26/1995	4	Mississippi State	Clarksdale, Miss.	D2-19
75 76	Sean Rhyan	T/G	6-5 6-4	321 307	9/15/2000 8/8/1997	R 3	UCLA	San Juan Capistrano, Calif.	D3-22 D6a-20
76 81	Jon Runyan Josiah Deguara	G TF	6-4 6-2	307 238	8/8/1997 2/14/1997	3	Michigan Cincinnati	Philadelphia, Pa. Folsom, Calif.	D6a-20 D3-20
83	Samori Toure	WR	6-1	191	3/24/1998	R	Nebraska	Portland, Ore.	D7d-22
84	Tyler Davis	TE	6-4	252	4/2/1997	3	Georgia Tech	Bellmore, N.Y.	FA-21 (PS-Ind.)
85	Robert Tonyan	TE	6-5	240	4/30/1994	5	Indiana State	McHenry, III.	FA-17
87	Romeo Doubs	WR	6-2	204	4/13/2000	R	Nevada	Los Angeles, Calif.	D4a-22
89	Marcedes Lewis	TE	6-6	267	5/19/1984	17 7	UCLA	Long Beach, Calif.	FA-18
90 91	Jarran Reed Preston Smith	DL LB	6-3 6-5	307 265	12/16/1992 11/17/1992	8	Alabama Mississippi State	Goldsboro, N.C. Stone Mountain, Ga.	UFA (KC)-22 UFA (Was.)-19
93	T.J. Slaton	DI	6-4	330	10/3/1997	2	Florida	Plantation, Fla.	D5a-21
94	Dean Lowry	DL	6-6	296	6/9/1994	7	Northwestern	Rockford, III.	D4b-16
95	Devonte Wyatt	DL	6-3	304	3/31/1998	R	Georgia	Decatur, Ga.	D1b-22
97	Kenny Clark	DL	6-3	314	10/4/1995	7	UCLA	Rialto, Calif.	D1-16
99	Jonathan Ford	DL	6-5	338	9/29/1998	R	Miami (Fla.)	Fort Lauderdale, Fla.	D7b-22
	Reserve (3)								
11	Sammy Watkins	WR			6/14/1993	9	Clemson	Fort Myers, Fla.	UFA (Bal.)-22
40	Tipa Galeai	LB	6-5	229	2/26/1997	2	Utah State	Euless, Texas	FA-20
51	Krys Barnes	LB	6-2	229	4/2/1998	3	UCLA	Bakersfield, Calif.	FA-20
	otball Illness (NFI) (1)	_				_			
72	Caleb Jones	Т	6-9	370	2/10/1999	R	Indiana	Indianapolis, Ind.	FA-22
	e Squad (16)								
17	Ramiz Ahmed	K		182	7/27/1995	1	Nevada	Las Vegas, Nv.	FA-22
19 34	Danny Etling Micah Abernathy	QB S	6-3 6-0	220 195	7/22/1994 2/10/1997	1	Louisiana State Tennessee	Terre Haute, Ind. Norcross, Ga.	FA-21 FA-22
34 35	Corey Ballentine	CB	0-U 5-11	195 196	2/10/1997 4/13/1996	1	Vashburn	Norcross, Ga. Topeka, Kan.	FA-22 FA - 22
39	Tyler Goodson	RB	5-9	190	11/10/2000	Ř	lowa	Suwanee, Ga.	FA-22 FA-22
41	Benjie Franklin	CB	6-0	172	10/22/1996	R	Tarleton State	Houston, Texas	FA-22
43	Kiondre Thomas	CB	6-0	185	2/7/1998	1	Kansas State	Fort Smith, Ark.	FA-22
48	DQ Thomas	LB	6-2	216	12/4/1998	R	Middle Tennessee	Oxford, Miss.	FA-22
49	Kobe Jones	LB	6-3	255 261	5/10/1998	1	Mississippi State	Starkville, Miss.	FA-22
54 57	La'Darius Hamilton Ray Wilborn	LB LB	6-2 6-3	261 230	1/18/1998 4/1/1997	2	North Texas Ball State	Corrigan, Texas Lansing, Mich.	FA-21 (PS-TB) FA-21
57 80	Shaun Beyer	TF	6-5	250	4/1/1997	1	lowa	Cedar Rapids, Iowa	FA-21 FA-22
86	Travis Fulgham	WR	6-2	211	9/13/1995	3	Old Dominion	Ashburn, Va.	W-22 (Den.)
88	Juwann Winfree	WR	6-1	210	9/4/1996	3	Colorado	Englewood, N.J.	FA-20
96	Jack Heflin	DL	6-3	304	3/8/1998	2	lowa	Prophetstown, III.	FA-21
98	Chris Slayton	DL	6-4	307	8/6/1996	1	Syracuse	Crete, III.	W-21 (SF)
	e/PUP (1)								
32	Kylin Hill	RB	5-10	214	8/18/1998	2	Mississippi State	Columbus, Miss.	D7-21

					. 417	5			
			R	<u>ככ</u>	ΓE	R/F	OSITION	AL	
NO.	NAME	POS.	HT.	WT.	AGE	EXP.	COLLEGE	HOMETOWN	HOW ACQ.
							RBACKS (2)		
10 12	Jordan Love Aaron Rodgers	QB QB	6-4 6-2	219 225	23 38	3 18	Utah State California	Bakersfield, Calif. Chico, Calif.	D1-20 D1-05
12	Auton nougois	0.5	02	220		-	BACKS (3)	omoo, oam.	51.00
27	Patrick Taylor	RB	6-2	217	24	2	Memphis	Humble, Texas	FA-20
28 33	AJ Dillon Aaron Jones	RB RB	6-0 5-9	247 208	24 27	3 6	Boston College Texas-El Paso	Groton, Mass. El Paso, Texas	D2-20 D5b-17
					WIE	DE RE	CEIVERS (6)	,	
8	Amari Rodgers	WR WB	5-9 6-4	212 208	23 23	2 R	Clemson	Knoxville, Tenn.	D3-21
9 13	Christian Watson Allen Lazard	WR	6-4 6-5	208	23	к 4	North Dakota State Iowa State	Tampa, Fla. Urbandale, Iowa	D2-22 FA-18 (PS-Jax.)
18	Randall Cobb	WR	5-10	192	32	12	Kentucky	Alcoa, Tenn.	T-21 (Hou.)
83 87	Samori Toure Romeo Doubs	WR WR	6-1 6-2	191 204	24 22	R R	Nebraska Nevada	Portland, Ore. Los Angeles, Calif.	D7d-22 D4a-22
8/	Romeo Doubs	٧٧n	0-2	204			ENDS (4)	LOS Angeles, Galil.	D4a-22
81	Josiah Deguara	TE	6-2	238	25	3	Cincinnati	Folsom, Calif.	D3-20
84	Tyler Davis	TE TE	6-4 6-5	252 240	25 28	3 5	Georgia Tech	Bellmore, N.Y.	FA-21 (PS-Ind.)
85 89	Robert Tonyan Marcedes Lewis	TE	6-6	240	20 38	17	Indiana State UCLA	McHenry, III. Long Beach, Calif.	FA-17 FA-18
					OFF	ENSI	/E LINE (10)		
50	Zach Tom	OL T	6-4 6-6	304 324	23 22	R R	Wake Forest	Baton Rouge, La.	D4b-22
63 67	Rasheed Walker Jake Hanson	C/G	6-0 6-4	324 296	22 25	к 2	Penn State Oregon	Waldorf, Md. Eureka, Calif.	D7c-22 D6b-20
69	David Bakhtiari	Т	6-4	310	31	10	Colorado	San Mateo, Calif.	D4a-13
70 71	Royce Newman Josh Myers	G/T C/G	6-5 6-5	310 310	25 24	2 2	Mississippi Ohio State	Nashville, III. Miamisburg, Ohio	D4-21 D2-21
73	Yosh Nijman	T	6-7	314	26	3	Virginia Tech	Maplewood, N.J.	FA-19
74	Elgton Jenkins	G/T	6-5	311	26	4	Mississippi State	Clarksdale, Miss.	D2-19
75 76	Sean Rhyan Jon Runyan	T/G G	6-5 6-4	321 307	22 25	R 3	UCLA Michigan	San Juan Capistrano, Calif. Philadelphia, Pa.	D3-22 D6a-20
					LI	NEBA	CKERS (8)		
7	Quay Walker	LB	6-4 6-1	241 230	22 28	R	Georgia	Cordele, Ga.	D1a-22
45 52	Eric Wilson Rashan Gary	LB LB	6-5	230	28 24	6 4	Cincinnati Michigan	Redford, Mich. Paramus, N.J.	FA-22 (PS-NO) D1a-19
53	Jonathan Garvin	LB	6-4	257	23	3	Miami (Fla.)	Lake Worth, Fla.	D7b-20
55 58	Kingsley Enagbare Isaiah McDuffie	LB LB	6-4 6-1	258 227	22 23	R 2	South Carolina Boston College	Atlanta, Ga. Buffalo, N.Y.	D5-22 D6b-21
50 59	De'Vondre Campbell	LB	6-3	232	29	7	Minnesota	Fort Myers, Fla.	FA-21
91	Preston Smith	LB	6-5	265	29	8	Mississippi State	Stone Mountain, Ga.	UFA (Was.)-19
6	Dellin Leevitt	S	5-10	195	DEFE 28	NSIV	E BACKS (10)	Deathand Ore	FA-22
6 20	Dallin Leavitt Rudv Ford	S	6-0	210	20 27	4	Utah State Auburn	Portland, Ore. New Hope, Ala.	FA-22 FA-22
21	Eric Stokes	CB	6-0	194	23	2	Georgia	Covington, Ga.	D1-21
22 23	Shemar Jean-Charles Jaire Alexander	CB CB	5-10 5-10	184 196	24 25	2 5	Appalachian State Louisville	Miramar, Fla. Charlotte, N.C.	D5b-21 D1-18
24	Tariq Carpenter	S	6-3	230	23	R	Georgia Tech	Ludowici, Ga.	D7a-22
25	Keisean Nixon	CB	5-10 5-11	200	25 25	4 4	South Carolina	Compton, Calif.	FA-22
26 29	Darnell Savage Rasul Douglas	S CB	5-11 6-2	198 209	25 28	4	Maryland West Virginia	Bear, Del. East Orange, N.J.	D1b-19 FA-21 (PS-Ari.)
31	Adrian Amos	S	6-0	214	29	8	Penn State	Baltimore, Md.	UFA (Chi.)-19
90	Jarran Reed	DL	6-3	307	<b>DE</b> 29	FENSI 7	VE LINE (6) Alabama	Goldsboro, N.C.	UFA (KC)-22
90 93	T.J. Slaton	DL	6-4	330	25	2	Florida	Plantation, Fla.	D5a-21
94	Dean Lowry	DL	6-6	296 304	28 24	7 R	Northwestern	Rockford, III.	D4b-16
95 97	Devonte Wyatt Kenny Clark	DL DL	6-3 6-3	304 314	24 27	к 7	Georgia UCLA	Decatur, Ga. Rialto. Calif.	D1b-22 D1-16
99	Jonathan Ford	DL	6-5	338	24	Ř	Miami (Fla.)	Fort Lauderdale, Fla.	D7b-22
		17		007			LISTS (3)	<u> </u>	
2 16	Mason Crosby Pat O'Donnell	K P	6-1 6-4	207 220	38 31	16 9	Colorado Miami (Fla.)	Georgetown, Texas Lake Worth, Fla.	D6c-07 UFA (Chi.)-22
56	Jack Coco	LS	6-2	248	24	R	Georgia Tech	Johns Creek, Ga.	FA-22

## **ROSTER/HOW BUILT**

			COLLEGE FREE AGENTS			
YEAR	DRAFTEES (34)	FREE AGENTS (10)	(3)	TRADES/WAIVERS (1)	PRACTICE SQUAD (4)	SUP. DRAFT (0)
2005	QB A. Rodgers (1)					
2007	K M. Crosby (6c)					
2013	T D. Bakhtiari (4a)					
2016	DL K. Clark (1) DL D. Lowry (4b)					
2017	RB A. Jones (5b)	TE R. Tonyan (FA-17)				
2018	CB J. Alexander (1)	TE M. Lewis (FA-18)			WR A. Lazard (FA-18 PS-Jax.)	
2019	LB R. Gary (1a) S D. Savage (1b) G/T E. Jenkins (2)	S A. Amos (UFA Chi. -19) LB P. Smith (UFA Was. -19)	T Y. Nijman (FA-19)			
2020	QB J. Love (1) RB A. Dillon (2) TE J. Deguara (3) G J. Runyan (6a) C/G J. Hanson (6b) LB J. Garvin (7b)		RB P. Taylor (FA-20)			
2021	CB E. Stokes (1) C/G J. Myers (2) WR A. Rodgers (3) G/T R. Newman (4) DL T. Slaton (5a) CB S. Jean-Charles (5b) LB I. McDuffie (6b)	LB D. Campbell (FA-21)		WR R. Cobb (T-21 Hou.)	TE T. Davis (FA-21 PS- Ind.) CB R. Douglas (FA-21 PS-Ari.)	
2022	LB Q. Walker (1a) DL D. Wyatt (1b) WR C. Watson (2) T/G S. Rhyan (3) WR R. Doubs (4a) OL Z. Tom (4b) LB K. Enagbare (5) S T. Carpenter (7a) DL J. Ford (7b) T R. Walker (7c) WR S. Toure (7d)	S R. Ford (FA-22) S D. Leavitt (FA-22) CB K. Nixon (FA-22) P. O'Donnell (UFA Chi. -22) DL J. Reed (UFA KC -22)			LB E. Wilson (FA-22 PS- NO)	

### **DEPTH CHART**

Unofficial, Oct. 18, 2022

				OFFENSE		
WR:	13	Allen Lazard	<u>9</u>	Christian Watson		
WR:	<u>87</u>	Romeo Doubs	<u>83</u>	Samori Toure		
LT:	69	David Bakhtiari	73	Yosh Nijman		
LG:	76	Jon Runyan	<u>50</u>	Zach Tom		
C:	71	Josh Myers	67	Jake Hanson		
RG:	70	Royce Newman	<u>75</u>	<u>Sean Rhyan</u>		
RT:	74	Elgton Jenkins	<u>63</u>	Rasheed Walker		
TE:	89	Marcedes Lewis	85	Robert Tonyan	81	Josiah Deguara
					84	Tyler Davis
WR:	18	Randall Cobb	8	Amari Rodgers		
QB:	12	Aaron Rodgers	10	Jordan Love		
RB:	33	Aaron Jones	28	AJ Dillon	27	Patrick Taylor
				DEFENSE		
DE:	94	Dean Lowry	<u>95</u>	Devonte Wyatt		
NT:	97	Kenny Clark	93	T.J. Slaton	<u>99</u>	Jonathan Ford
DE:	90	Jarran Reed	<u>95</u>	Devonte Wyatt		
OLB:	91	Preston Smith	53	Jonathan Garvin		
ILB:	59	De'Vondre Campbell	58	Isaiah McDuffie		
ILB:	<u>7</u>	Quay Walker	45	Eric Wilson		
OLB:	52	Rashan Gary	<u>55</u>	Kingsley Enagbare		
CB:	23	Jaire Alexander	29	Rasul Douglas	22	Shemar Jean-Charles
CB:	21	Eric Stokes	25	Keisean Nixon		
S:	31	Adrian Amos	6	Dallin Leavitt	<u>24</u>	Tariq Carpenter
S:	26	Darnell Savage	20	Rudy Ford		
			SP	ECIAL TEAMS		
К:	2	Mason Crosby				
P:	16	Pat O'Donnell				
H:	16	Pat O'Donnell				
PR:	8	Amari Rodgers	18	Randall Cobb	<u>87</u>	Romeo Doubs
KR:	8	Amari Rodgers	25	Keisean Nixon		
LS:	<u>56</u>	Jack Coco				
## Roc	nkies :	are underlined ##				

## Rookies are underlined ##

#### **COACH LOCATIONS AT LAMBEAU FIELD**

Coaches' Box: Ryan Downard (safeties), Ryan Mahaffey (assistant offensive line), Wendel Davis (defensive quality control), John Donovan (senior analyst), Ramsen Golpashin (offensive quality control), Justin Hood (defensive quality control), Connor Lewis (assistant quarterbacks) and Quinshon Odom (coaching assistant - minority fellowship).

Sideline: Joe Barry (defensive coordinator), Rich Bisaccia (special teams coordinator), Adam Stenavich (offensive coordinator), Chris Gizzi (strength & conditioning coordinator), Jerry Gray (defensive backs/ passing game coordinator), Jerry Montgomery (defensive line/running game coordinator), Jason Vrable (wide receivers/passing game coordinator), Luke Butkus (offensive line), Tom Clements (quarterbacks), John Dunn (tight ends), Kirk Olivadotti (inside linebackers), Jason Rebrovich (outside linebackers), Ben Sirmans (running backs), Byron Storer (assistant special teams) and Micheal Spurlock (special teams quality control).

#### OFFENSE

# **GAME-BY-GAME STARTERS**

	2022 REGULAR SEASON												
					C	FFENSE							
DATE	OPPONENT	WR	TE	LT	LG	C	RG	RT	TE	WR	QB	RB	
9/11	at Minnesota	S. Watkins	R. Tonyan	Y. Nijman	J. Runyan	J. Myers	J. Hanson	R. Newman	M. Lewis	C. Watson	A. Rodgers	A. Jones	
9/18	Chicago	S. Watkins/ R. Cobb		Y. Nijman	J. Runyan	J. Myers	R. Newman	E. Jenkins	M. Lewis	A. Lazard	A. Rodgers	A. Jones	
9/25	at Tampa Bay	<u>R. Doubs</u>		D. Bakhtiari	J. Runyan	J. Myers	R. Newman	E. Jenkins	M. Lewis/ R. Tonyan	A. Lazard	A. Rodgers	A. Jones	
10/2	New England	A. Lazard		D. Bakhtiari	J. Runyan	J. Myers	R. Newman	E. Jenkins	M. Lewis	R. Doubs	A. Rodgers	A. Dillon/ A. Jones	
10/9	N.Y. Giants	A. Lazard/ <u>R. Doubs</u>	T. Davis	D. Bakhtiari	J. Runyan	J. Myers	R. Newman	E. Jenkins	M. Lewis		A. Rodgers	A. Jones	
10/16	N.Y. Jets	A. Lazard/ <u>R. Doubs</u>		D. Bakhtiari	J. Runyan	J. Myers	R. Newman	E. Jenkins	M. Lewis		A. Rodgers	A. Dillon/ A. Jones	
10/23	at Washington												
10/30	at Buffalo												
11/6	at Detroit												
11/13	Dallas												
11/17	Tennessee												
11/27	at Philadelphia												
12/4	at Chicago												
12/19	L.A. Rams												
12/25	at Miami												
1/1	Minnesota												
1/8	Detroit												

# **GAME-BY-GAME STARTERS**

						2022 REGU	LAR SEASO	)N				
						DEF	ENSE					
OPPONENT	DE	NT	DE	OLB	OLB	ILB	ILB	СВ	CB	S	s	СВ
at Minnesota	D. Lowry	K. Clark	J. Reed	P. Smith	R. Gary	D. Campbell	Q. Walker	J. Alexander	E. Stokes	A. Amos	D. Savage	
Chicago	D. Lowry	K. Clark		P. Smith	R. Gary	D. Campbell	Q. Walker	J. Alexander	E. Stokes	A. Amos	D. Savage	R. Douglas
at Tampa Bay	D. Lowry	K. Clark	J. Reed	P. Smith	R. Gary	D. Campbell		J. Alexander/		A. Amos/		
								R. Douglas/ E. Stokes		D. Savage		
New England	D. Lowry	K. Clark		P. Smith	R. Gary	D. Campbell	Q. Walker	R. Douglas/ E. Stokes/		A. Amos/		
								K. Nixon		D. Savage		
N.Y. Giants	D. Lowry	K. Clark	J. Reed	P. Smith	R. Gary	D. Campbell	<u>Q. Walker</u>	J. Alexander/ E. Stokes		A. Amos/		
										D. Savage		
N.Y. Jets	D. Lowry	K. Clark	J. Reed	P. Smith	R. Gary	D. Campbell	Q. Walker	J. Alexander/ E. Stokes		A. Amos/		
										D. Savage		
at Washington								-		-		
at Buffalo								-				
at Detroit												
Dallas												
Tennessee												
at Philadelphia								-				
at Chicago												
L.A. Rams								-				
at Miami												
Minnesota								-				
Detroit												
	at Minnesota Chicago at Tampa Bay law England N.Y. Giants N.Y. Giants at Washington at Buffalo at Detroit Dallas Tennessee at Philadelphia at Chicago L.A. Rams at Miami	at Minnesota D. Lowry Chicago D. Lowry at Tampa Bay D. Lowry Ar Giants D. Lowry N.Y. Giants D. Lowry N.Y. Jets D. Lowry at Washington at Buffalo at Buffalo at Detroit at Detroit at Philadelphia at Philadelphia at Chicago at Miami at Mianesota	at Minnesota     D. Lowry     K. Clark       Chicago     D. Lowry     K. Clark       at Tampa Bay     D. Lowry     K. Clark       new England     D. Lowry     K. Clark       N.Y. Giants     D. Lowry     K. Clark       N.Y. Giants     D. Lowry     K. Clark       N.Y. Jets     D. Lowry     K. Clark       at Washington         at Buffalo         at Detroit         at Philadelphia         at Chicago         at Mami	at Minnesota     D. Lowry     K. Clark     J. Reed       Chicago     D. Lowry     K. Clark     J. Reed       at Tampa Bay     D. Lowry     K. Clark     J. Reed       at Tampa Bay     D. Lowry     K. Clark     J. Reed       New England     D. Lowry     K. Clark     J. Reed       N.Y. Giants     D. Lowry     K. Clark     J. Reed       N.Y. Giants     D. Lowry     K. Clark     J. Reed       N.Y. Jets     D. Lowry     K. Clark     J. Reed       at Washington          at Buffalo          at Detroit          at Philadelphia          at Rams          at Miami	at Minnesota     D. Lowry     K. Clark     J. Reed     P. Smith       Chicago     D. Lowry     K. Clark     J. Reed     P. Smith       at Tampa Bay     D. Lowry     K. Clark     J. Reed     P. Smith       at Tampa Bay     D. Lowry     K. Clark     J. Reed     P. Smith       New England     D. Lowry     K. Clark     J. Reed     P. Smith       N.Y. Giants     D. Lowry     K. Clark     J. Reed     P. Smith       N.Y. Jets     D. Lowry     K. Clark     J. Reed     P. Smith       N.Y. Jets     D. Lowry     K. Clark     J. Reed     P. Smith       at Washington           at Detroit           at Detroit           at Philadelphia           at Rams           At Rams           at Miami	Adminesota     D. Lowry     K. Clark     J. Reed     P. Smith     R. Gary       Chicago     D. Lowry     K. Clark     J. Reed     P. Smith     R. Gary       at Tampa Bay     D. Lowry     K. Clark     J. Reed     P. Smith     R. Gary       at Tampa Bay     D. Lowry     K. Clark     J. Reed     P. Smith     R. Gary       New England     D. Lowry     K. Clark     J. Reed     P. Smith     R. Gary       N.Y. Giants     D. Lowry     K. Clark     J. Reed     P. Smith     R. Gary       N.Y. Giants     D. Lowry     K. Clark     J. Reed     P. Smith     R. Gary       N.Y. Jets     D. Lowry     K. Clark     J. Reed     P. Smith     R. Gary       at Washington            at Detroit            at Philadelphia            at Mami            At Rams	OPPONENT         DE         NT         DE         OLB         OLB         ILB           at Minnesota         D. Lowry         K. Clark         J. Reed         P. Smith         R. Gary         D. Campbell           Chicago         D. Lowry         K. Clark         J. Reed         P. Smith         R. Gary         D. Campbell           at Tampa Bay         D. Lowry         K. Clark         J. Reed         P. Smith         R. Gary         D. Campbell           New England         D. Lowry         K. Clark         J. Reed         P. Smith         R. Gary         D. Campbell           N.Y. Giants         D. Lowry         K. Clark         J. Reed         P. Smith         R. Gary         D. Campbell           N.Y. Giants         D. Lowry         K. Clark         J. Reed         P. Smith         R. Gary         D. Campbell           N.Y. Jets         D. Lowry         K. Clark         J. Reed         P. Smith         R. Gary         D. Campbell           at Washington         D. Lowry         K. Clark         J. Reed         P. Smith         R. Gary         D. Campbell           at Buffalo	OPPONENT         DE         NT         DE         OLB         OLB         ILB           at Minnesota         D. Lowry         K. Clark         J. Red         P. Smith         R. Gary         D. Campbell         Q.Walker           Chicago         D. Lowry         K. Clark         J. Red         P. Smith         R. Gary         D. Campbell         Q.Walker           at Tampa Bay         D. Lowry         K. Clark         J. Red         P. Smith         R. Gary         D. Campbell         Q.Walker           new England         D. Lowry         K. Clark         J. Red         P. Smith         R. Gary         D. Campbell         Q.Walker           N.Y. Giants         D. Lowry         K. Clark         J. Red         P. Smith         R. Gary         D. Campbell         Q.Walker           N.Y. Giants         D. Lowry         K. Clark         J. Red         P. Smith         R. Gary         D. Campbell         Q.Walker           N.Y. Jets         D. Lowry         K. Clark         J. Red         P. Smith         R. Gary         D. Campbell         Q.Walker           at Washington          Gr         J. Campbell         Q.Walker           at Buffalo          Gr         Gr         Gr	OPPONENT         DE         NT         DE         OLB         OLB         ILB         ILB         ILB         ILB         OLB           at Minnesota         D. Lowy         K. Clark         J. Res         P. Smith         R. Gary         D. Campbel         Q. Walker         J. Alexander           Chicago         D. Lowy         K. Clark         J. Res         P. Smith         R. Gary         D. Campbel         Q. Walker         J. Alexander/           at Tampa Bay         D. Lowy         K. Clark         J. Res         P. Smith         R. Gary         D. Campbel         Q. Walker         R. Jakexander//           New England         D. Lowy         K. Clark         J. Res         P. Smith         R. Gary         D. Campbel         Q. Walker         R. Jouglas/ E. Stokes/           N.Y. Giants         D. Lowy         K. Clark         J. Res         P. Smith         R. Gary         D. Campbel         Q. Walker         J. Alexander/ E. Stokes/           N.Y. Giants         D. Lowy         K. Clark         J. Res         P. Smith         R. Gary         D. Campbel         Q. Walker         J. Alexander/ E. Stokes           M.Y. Giants         D. Lowy         K. Clark         J. Res         J. Stokes         J. Mexander/ E. Stokes         J. Mexander	OPPONENT         DE         NT         DE         DLB         DLB </td <td>OPPONENT         DE         NT         DE         DLB         DLB<!--</td--><td>OPPONENT         DE         NT         DE         OLB         OLANTY         K Clark         J. Read         P. Smith         R. Gary         D. Campbel         O. Malker         J. Alexander         E. Stokes         A. Amoso         D. Savage           Chicago         D. Lowry         K Clark         J. Read         P. Smith         R. Gary         D. Campbel         J. Alexander/         E. Stokes         A. Amoso/         D. Savage           At Tampa Bay         D. Lowry         K Clark         J. Read         P. Smith         R. Gary         D. Campbel         J. Alexander/E. Stokes         A. Amoso/         D. Savage           New England         D. Lowry         K Clark         J. Read         P. Smith         R. Gary         D. Campbel         Q. Walker         Alexander/E. Stokes         A. Amoso/         D. Savage           N.Y. Giants         D. Lowry         K Clark         J. Read         P. Smith         R. Gary         D. Campbel         Q. Walker         Alexander/E. Stokes         L.         A. Amoso/&lt;</td></td>	OPPONENT         DE         NT         DE         DLB         DLB </td <td>OPPONENT         DE         NT         DE         OLB         OLANTY         K Clark         J. Read         P. Smith         R. Gary         D. Campbel         O. Malker         J. Alexander         E. Stokes         A. Amoso         D. Savage           Chicago         D. Lowry         K Clark         J. Read         P. Smith         R. Gary         D. Campbel         J. Alexander/         E. Stokes         A. Amoso/         D. Savage           At Tampa Bay         D. Lowry         K Clark         J. Read         P. Smith         R. Gary         D. Campbel         J. Alexander/E. Stokes         A. Amoso/         D. Savage           New England         D. Lowry         K Clark         J. Read         P. Smith         R. Gary         D. Campbel         Q. Walker         Alexander/E. Stokes         A. Amoso/         D. Savage           N.Y. Giants         D. Lowry         K Clark         J. Read         P. Smith         R. Gary         D. Campbel         Q. Walker         Alexander/E. Stokes         L.         A. Amoso/&lt;</td>	OPPONENT         DE         NT         DE         OLB         OLANTY         K Clark         J. Read         P. Smith         R. Gary         D. Campbel         O. Malker         J. Alexander         E. Stokes         A. Amoso         D. Savage           Chicago         D. Lowry         K Clark         J. Read         P. Smith         R. Gary         D. Campbel         J. Alexander/         E. Stokes         A. Amoso/         D. Savage           At Tampa Bay         D. Lowry         K Clark         J. Read         P. Smith         R. Gary         D. Campbel         J. Alexander/E. Stokes         A. Amoso/         D. Savage           New England         D. Lowry         K Clark         J. Read         P. Smith         R. Gary         D. Campbel         Q. Walker         Alexander/E. Stokes         A. Amoso/         D. Savage           N.Y. Giants         D. Lowry         K Clark         J. Read         P. Smith         R. Gary         D. Campbel         Q. Walker         Alexander/E. Stokes         L.         A. Amoso/<

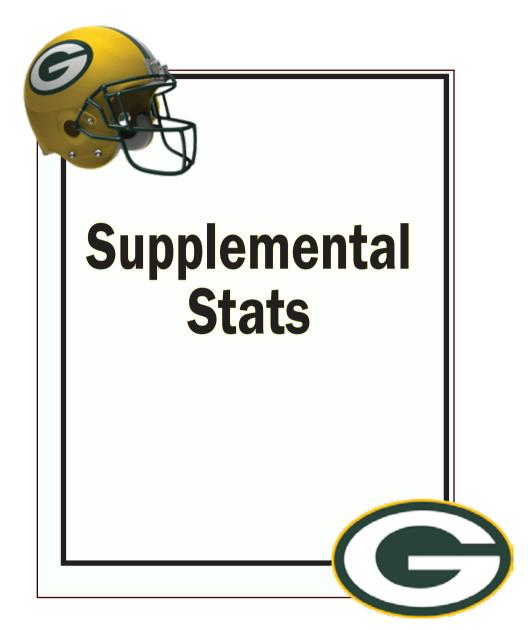
# PLAYER PARTICIPATION

	@ MI		20	EZ NEU	OLAN S	CHOUN	@ WA	BAY PAO @ BU		CATCH	TAN	@ PH			@ MI	MI	DE				L
	N	СНІ	@ TB	NE	NYG	NYJ	S	F	T	DAL	TEN	l e Ph	w сп I	LAR	A	N	T				
										11/1	11/1			12/1				G	G S	DN	Ì
PLAYERS	9/11	9/18	9/25	10/2	10/9	10/16	10/23	10/30	11/6	3	Ż	11/27	12/4	ġ	12/25	1/1	1/8	Ρ		P	
M. Abernathy	Р	PS	PS	PS	PS	PS	-	-	-	-	-	-	-	-	-	-	-	1	0	0	
R. Ahmed	PS	PS	PS	PS	PS	PS	-	-	-	-	-	-	-	-	-	-	-	0	0	0	
J. Alexander	CB	CB	CB	N	CB	CB	-	-	-	-	-	-	-	-	-	-	-	5	5	0	4
A. Amos	S	S	S	S	S	S	•	-	•	-	•	-	-	•	-	-	•	6	6	0	
D. Bakhtiari	N	N	LT	LT	LT	LT	-	-	-	-	-	-	-	-	-	-	-	4	4	0	+
K. Barnes	P	IR	IR	IR	IR	IR	-	•	-	-	•	•	-		-	-	-	1	0	0	+
M. Brown D. Campbell	NOT LB	PS ILB	NOT LB	NOT ILB	NOT ILB	NOT ILB	-	-	-	-	-	-	-	-	-	-	-	0	6	0	t
T. Carpenter	N	N	X	P	P	P			-	-					-	-	-	3	0	1	1
K. Clark	DL	NT	NT	NT	NT	NT	-	-	-	-					-	-	-	6	6	0	t
R. Cobb	P	WR	P	P	P	P	-	-	-	-	-	-	-	-	-	-	-	6	1	0	t
J. Coco	P	P	P	P	P	P		-		-		-			-	-	-	6	0	0	t
M. Crosby	P	P	P	P	P	P	-	-	-	-	-	-	-		-	-	-	6	0	0	t
T. Davis	P	P	P	P	TE	P												6	1	0	t
J. Deguara	P	P	P	P	P	P	-	-	-	-					-	-	-	6	0	0	t
A. Dillon	P	P.	P.	RB	P.	RB	-	-	-						-	-		6	2	0	t
R. Doubs	P	P	WR	WR	WR	WR	-	-	-	-	-	-	-		-	-	-	6	4	0	t
R. Douglas	P	CB	CB	CB	P	P		-				-	-		-	-		6	3	0	t
K. Enagbare	P	P	P	P	P	P	-	-	-	-	-	-	-		-	-		6	0	0	t
D. Etling	PS	PS	PS	PS	PS	PS									-			0	0	0	t
J. Ford	N	N	N	N	N	N	-	-	-	-	-	-	-		-	-		0	0	0	1
R. Ford	P	P	P	P	P	P									-			6	0	0	Ì
T. Galeai	P	P	P	P	P	IR	-	-	-	-	-	-	-		-	-		5	0	0	1
J. Garvin	P	P	P	P	P	P	•	•	-			•			•			6	0	0	Ì
R. Gary	OLB	OLB	OLB	OLB	OLB	OLB	-	-	-	-	-	-	-		-	-	-	6	6	0	1
T. Goodson	PS	PS	PS	PS	PS	PS	•	•	-			•			•			0	0	0	Ì
L. Hamilton	PS	PS	PS	PS	PS	PS	-	-	-	-	-	-	-		-	-		0	0	0	1
J. Hanson	RG	P	P	P	P	P	•	•	-			•			•			6	1	0	Ì
J. Heflin	PS	PS	PS	PS	PS	PS	-	-	-	-	-	-	-		-	-	-	0	0	0	1
K. Hill	R/PUP	R/PU	R/PU	R/PU	R/PU	R/PU	•	-	-	-		-	-		-	-	-	0	0	0	t
		Р	P	P	Р	Р															
S. Jean-Charles	N	Р	Р	Р	Р	Р	-	-	-	-	-	-	-	-	-	-	-	5	0	0	
E. Jenkins	N	G	RT	RT	RT	RT	-	-	-	-	-	-	-	-	-	-	-	5	5	0	Τ
A. Jones	RB	RB	RB	RB	RB	RB	-	-	-	-	-	-	-	-	-	-	-	6	6	0	
C. Jones	PS	N	N	NFI	NFI	NFI	-	-	-	-	-	-	-	-	-	-	-	0	0	0	Τ
K. Jones	PS	PS	PS	PS	PS	PS	-	-	-	-	-	-	-	-	-	-	-	0	0	0	
A. Lazard	N	WR	WR	WR	WR	WR	-	-	-	-	-	-	-	-	-	-	-	5	5	0	Ι
D. Leavitt	Р	Р	Р	Р	Р	Р	-	-	-	-	-	-	-	-	-	-	-	6	0	0	
M. Lewis	TE	TE	TE	TE	TE	TE	-	-	-	-	-	-	-	-	-	-	-	6	6	0	
J. Love	Р	Х	Х	Х	Х	Р	-	-	-	-	-	-	-	-	-	-	-	2	0	4	
D. Lowry	DE	DE	DL	DE	DE	DE	-	-	-	-	-	-	-		-	-	-	6	6	0	
I. McDuffie	Р	Р	Р	Р	Р	Р	-	-	-	-	-	-	-	-	-	-	-	6	0	0	
J. Myers	C	C	C	C	C	C	-	-	-	-	-	-	-	-	-	-	-	6	6	0	
R. Newman	RT	RT	RG	RG	RG	RG	-	-	-	-	-	-	-	-	-	-	-	6	6	0	
Y. Nijman	LT	LT	Р	Р	Р	Р	-	-	-	-	-	-	-	-	-	-	-	6	2	0	
K. Nixon	Р	Р	Р	CB	Р	Р	-	-	-	-	-	-	-	-	-	-	-	6	1	0	
P. O'Donnell	Р	Р	Р	Р	Р	Р	-	-	-	-	-	-	-	-	-	-	-	6	0	0	
J. Reed	DL	Р	DE	Р	DE	DE	-	-	-	-	-	-	-	-	-	-	-	6	4	0	
S. Rhyan	Х	N	N	N	N	N	-	-	-	-	-	-	-	-	-	-	-	0	0	1	
Aaron Rodgers	QB	QB	QB	QB	QB	QB	-	-	-	-	•	-	-	-	-	-	-	6	6	0	
Amari Rodgers	Р	Р	Р	Р	Р	Р	-	-	-	-		-	-		-	-	-	6	0	0	
J. Runyan	LG	LG	LG	LG	LG	LG	-	-	-	-	-	-	-	-	-	-	-	6	6	0	
D. Savage	S	S	S	S	S	S	-	-	-	-	-	-	-	-	-	-	-	6	6	0	
T. Slaton	Р	Р	Р	Р	Р	Р	-	-	-	-	-	-	-	-	-	-	-	6	0	0	
C. Slayton	PS	PS	PS	PS	PS	PS	-	-	-	-	-	-	-	-	-	-	-	0	0	0	
P. Smith	LB	LB	OLB	OLB	OLB	OLB	-	-	-	-	•	-	-	-	-	-	-	6	6	0	
E. Stokes	CB	CB	CB	CB	CB	CB	-	-	-	-	-	-	-	-	-	-	-	6	6	0	
P. Taylor	PS	Р	Р	Р	Р	Р	-	-	-	-	•	-	-		-	-	-	5	0	0	J
D. Thomas	NOT	NOT	PS	PS	PS	PS	-	-	-	-		-	-		-	-	-	0	0	0	
K. Thomas	PS	PS	PS	Х	PS	PS	-	-	-	-	•	-	-		-	-	-	0	0	1	
Z. Tom	Р	Х	Х	Х	Х	Х	-	-	-	-	-	-	-		-	-	-	1	0	5	
R. Tonyan	TE	Р	TE	Р	Р	Р	-	-	-	-	•	-	-		-	-	-	6	2	0	
S. Toure	N	N	N	N	N	N	-	-	-	-	•	-	-		-	-	-	0	0	0	J
Q. Walker	ILB	ILB	Р	ILB	ILB	ILB	-	-	-	-	-	-	-	-	-	-	-	6	5	0	J
R. Walker	X	Х	N	N	N	N	•	-	-	-	•	-	-		-	-	•	0	0	2	1
S. Watkins	WR	WR	IR	IR	IR	IR	-	-	-	-	-	-	-	-	-	-	-	2	2	0	1
C. Watson	WR	Р	N	Р	Р	N	-	-	-	-	-	-	-	-	-	-	-	4	1	0	I
R. Wilborn	PS	PS	PS	PS	PS	PS	-	-	-	-	-	-	-		-	-	-	0	0	0	1
		NOT	NOT	NOT	P	P	-	-	-	-		-	-		-	-	-	2	0	0	Ī
E. Wilson	NOT																				
E. Wilson J. Winfree	P	PS	P	PS	PS	Р	-	-	-	-	-	-	-	-	-	-	-	3	0	0	1

CAPS=Starter, P=Player was a substitution, N=On Inactive List, X=Did Not Play (Non-injury), R/PUP=Reserve/PUP, IR=Injured Reserve, NOT=Not on Roster, PS=Practice Squad, NFI=Non-Football Illness (NFI)

			WEEKLY INACTIVES
9/11/22	at	Minnesota:	D.Bakhtiari, T.Carpenter, J.Ford, S.Jean-Charles, E.Jenkins,
			A. Lazard, S.Toure
9/18/22	VS.	Chicago:	D.Bakhtiari, T.Carpenter, J.Ford, C.Jones, S.Rhyan, S.Toure
9/25/22	at	Tampa Bay:	J.Ford, C.Jones, S.Rhyan, S.Toure, R.Walker, C.Watson
10/2/22	VS.	New England:	J.Alexander, J.Ford, S.Rhyan, S.Toure, R.Walker
10/9/22	VS.	N.Y. Giants:	J.Ford, S.Rhyan, S.Toure, R.Walker, D.Wyatt
10/16/22	VS.	N.Y. Jets:	J.Ford, S.Rhyan, S.Toure, R.Walker, C.Watson
SEASON T	OTALS:	J.Ford (6), S.To	ure (6), S.Rhyan (5), R.Walker (4), D.Bakhtiari (2), T.Carpenter (2), C.Jones
		(2), C.Watson (	2), J.Alexander (1), S.Jean-Charles (1), E. Jenkins (1), A.Lazard (1),
		D.Wyatt (1)	

2022 GREEN BAY PACKERS



# **TEAM STATS**

<b>GREEN BAY PACKERS /</b>	REGU	LAR S	EASO	N W	EEK 6 /	THRO	UGH	SUND	AY, O
WON 3. LOST 3									
09/11 L 7-1	23		at	Min	nesota			66,9	59
	-10			nicag				78,3	
	-12				pa Bay			69,1	
	-24 (C	)T)			ngland			78,3	
	-27			Y. Gi				61,0	
10/16 L 10	-27			Y. Je				78,3	43
	202	22 TEAI	M STA	TIST			GB	OP	P
FIRST DOWNS							122		04
Rushing							42		44
Passing							70	1	51
Penalty							10		9
Third Down-							3/73	17/	
Third Down						38	.4%	26.6	
Fourth Down							2/8		2/4
Fourth Down	ETTICI	ency					.0%	50.0	
TOTAL NET YARDS Avo. Per Gar	200						<b>089</b> 48.2	1,7	
Avg. Per Gar Total Plavs	IIE .					3	48.2 389		9.2 31
Avg. Per Pla							5.4		51
NET YARDS RUSHING	y						734		11
Avo. Per Gar	ne					1	22.3	135	
Total Rushes							156		66
Ava. Per Rus							4.7		1.9
NET YARDS PASSING						1	355	9	84
Avg. Per Gar	ne					2	25.8	164	1.0
Sacked/Yard	s Lost					15	121	14/	97
Gross Yards						1	476	1,0	81
Attempts/Co	mpleti	ons				218		151/1	
Pct. of Comp						67	.0%	70.9	1%
Had Intercep	ted						3		1
PUNTS/AVERAGE						26/4		30/47	
Net Punting	Avera	ge					40.1	42	
PUNT RETURN/AVG. KICKOFF RETURN/AVG.							/6.9 21.0	10/11 15/23	
INTERCEPTION RETURN/AVG.	10						/0.0	3/13	
PENALTIES/YARDS	/u.						219	36/3	
FUMBLES/BALL LOST							12/5		5/3
TOUCHDOWNS							12		
Bushing									13
Rushing Passing							3		
Rushing Passing Returns							3		13 7
Passing Returns						1:	3 9	12/	13 7 4 2
Passing Returns EXTRA POINTS/ATTEMPTS TWO POINT CONVERSION/	ATT.					1:	3 9 0 2/12 0/0	12/ 0	13 7 4 2 12
Passing Returns Extra Points/Attempts Two Point Conversion/ Field Goals/Attempts							3 9 0 2/12 0/0 7/8	12/ 0 11/	13 7 4 2 12 12 12 12
Passing Returns Extra Points/Attempts Two Point Conversion/ Field Goals/Attempts Avg. Time of Possessio		01	02		03	3	3 9 0 2/12 0/0	12/ 0 11/ 28:	13 7 2 12 12 12 12 12 12 12 21
Passing Returns EXTRA POINTS/ATTEMPTS TWO POINT CONVERSION/ FIELD GOALS/ATTEMPTS AVG. TIME OF POSSESSIO SCORE BY PERIODS		<b>Q1</b> 20	<b>02</b> 48		<b>Q3</b> 24	3 Q4	3 9 0 2/12 0/0 7/8	12/ 0 11/ 28:: 0T	13 7 4 2 12 12 1/1 12 21 21 PTS
Passing Returns Extra PointS/ATTEMPTS Two Point Conversion/ Field Goals/Attempts Avg. Time of Possessio Score by Periods Team		<b>Q1</b> 20 23	02 48 27		03 24 33	3	3 9 0 2/12 0/0 7/8	12/ 0 11/ 28:	13 7 2 12 12 12 12 12 12 12 21
Passing Returns Extra Points, Arttempts Two Point Conversion/, Field Goals, Artempts Avg. Time of Possessio Score By Periods Team Opponents		20 23 RU	48		24	<b>3</b> 04 12 40	3 9 0 2/12 0/0 7/8	12/ 0 11/ 28: 0 0 3 0 5	13 7 4 2 12 12 12 21 21 PTS 107
Passing Returns EXTRA POINTS, ATTEMPTS TWO POINT CONVERSION, FIELD GOALS, ATTEMPTS AVG. TIME OF POSSESSIO SCORE BY PERIODS TEAM OPPONENTS SCORING	N TD O	20 23 RU 0	48 27 <b>PA</b> 0	RT 0	24 33	<b>3</b> 04 12 40	3 9 0 2/12 0/0 7/8 1:39	12/ 0 11/ 28: 0 0 5 0	13 7 4 2 12 12 12 11 21 21 9 7 5 107 123
Passing Returns EXTRA POINT S/ATTEMPTS TWO POINT CONVERSION/ FIELD GOALS/ATTEMPTS AVG. TIME OF POSSESSIO SCORE BY PERIODS TEAM OPPONENTS SCORING Mason Crosby	N	20 23 RU	48 27 PA	RT	24 33 <b>K-PAT</b>	3 04 12 40 FG	3 9 0 2/12 0/0 7/8 1:39	12/ 0 11/ 28: 0 0 3 0 5	13 7 4 2 12 12 11 21 21 9/1 12 21 107 123 PTS
Passing Returns Extra POINTS/ATTEMPTS TWO POINT CONVERSION/ FIELD GOALS/ATTEMPTS AVG. TIME OF POSSESSIO SCORE BY PERIODS TEAM OPPONENTS SCORING Mason Crosby Allen Lazard	N TD 0 4 2	20 23 RU 0 0 0	48 27 PA 0 4 2	<b>RT</b> 0 0 0	24 33 <b>K-PAT</b> 12/12	3 04 12 40 FG 7/8	3 9 0 2/12 0/0 7/8 1:39 2/12 0 7/8 1:39	12/ 0 11/ 28: 0 0 0 0 0 0 0 0	13 7 4 2 12 12 12 11 21 12 107 123 107 123 9TS 33
Passing Returns EXTRA POINT S/ATTEMPTS TWO POINT CONVERSION/ FIELD GOALS/ATTEMPTS AVG. TIME OF POSSESSIO SCORE BY PERIODS TEAM OPPONENTS SCORE BY Mason Crosby Alien Lazard Romeo Doubs	N TD 0 4 2 2	20 23 RU 0 0 0 1	48 27 <b>PA</b> 0 4 2 1	RT 0 0 0 0	24 33 <b>K-PAT</b> 12/12 0/0	3 04 12 40 FG 7/8 0/0	3 9 0 2/12 0/0 7/8 1:39 2PT 0 0 0 0 0	12/ 0 11/ 28: 0 0 0 0 0 0 0 0 0 0 0 0 0 0 0	13 7 4 2 12 12 12 11 21 12 107 123 107 123 107 123 33 24
Passing Returns EXTRA POINTS/ATTEMPTS TWO POINT CONVERSION, FIELD GOALS/ATTEMPTS AVG. TIME OF POSSESSIO EXORE BY PERIODS EXORE BY PERIODS EXORE BY PERIODS EXORE BY AND AND A Mason Crosby Alaron Jones	N 0 4 2 2 1	20 23 <b>RU</b> 0 0 0 1 1	48 27 0 4 2 1 0	<b>RT</b> 0 0 0 0 0	24 33 <b>K-PAT</b> 12/12 0/0 0/0	3 04 12 40 FG 2 7/8 0/0 0/0 0/0	3 9 0 2/12 0/0 7/8 1:39 0 0 0 0 0 0 0 0 0 0	12/ 0 11/ 28: 0 0 0 0 0 0 0 0 0 0 0 0 0 0 0 0 0 0 0	13 7 4 2 12 12 12 12 112 21 107 123 <b>PTS</b> 33 24 12
Passing Returns EXTRA POINTS/ATTEMPTS INFO POINT CONVERSION/ FIELD GOALS/ATTEMPTS WAC. TIME OF POSSESSIO SCORE BY PERIODS TEAM OPPONENTS SCORENTS SCORENTS SCORENTS Aaron Jones AJ Dillon Marcedes Lewis	N 0 4 2 2 1 1	20 23 <b>RU</b> 0 0 0 1 1 1 0	48 27 0 4 2 1 0 1	RT 0 0 0 0 0	24 33 12/12 0/0 0/0 0/0 0/0 0/0 0/0 0/0	3 04 12 40 FG 2 7/8 0/0 0/0 0/0 0/0 0/0 0/0 0/0	3 9 0/0 2/12 0/0 7/8 1:39 8 PT 0 0 0 0 0 0 0 0 0	12/ 0 11/ 28: 0 0 0 0 0 0 0 0 0 0 0 0 0 0 0 0 0 0 0	13 7 4 2 12 17 12 107 123 107 123 <b>PTS</b> 334 12 12 6 6
Passing Returns EXTRA POINTS/ATTEMPTS TWO POINT CONVERSION, FIELD GOALS/ATTEMPTS WAG. TIME OF POSSESSIO SCORE BY PERIODS TEAM OPPONENTS SCORING Mason Crosby Allen Lazard Romeo Doubs Aaron Jones Aaton Jones Aaton Jones Aaton Jones Aaton Jones Abbelt Tonyan	N TD 0 4 2 2 1 1 1	20 23 <b>RU</b> 0 0 0 1 1 1 0 0	48 27 <b>PA</b> 0 4 2 1 0 1 1	RT 0 0 0 0 0 0 0	24 33 12/12 0/0 0/0 0/0 0/0 0/0 0/0 0/0 0/0	3 12 40 FG 2 7/8 0/0 0/0 0/0 0/0 0/0 0/0 0/0 0/0 0/0	3 9 0/0 2/12 0/0 7/8 1:39 8 PT 0 0 0 0 0 0 0 0 0 0 0 0	12/ 0 11/ 28: 0 0 0 0 0 0 0 0 0 0 0 0 0 0 0 0 0 0 0	13 7 4 2 12 12 11 21 123 107 123 24 12 12 33 24 12 6 6 6
Passing Returns EXTRA POINTS/ATTEMPTS INVO POINT CONVERSION/ FIELD GOALS/ATTEMPTS WAC. TIME OF POSSESSIO SCORE BY PERIODS TEAM OPPORENTS SCORENTS SCORENTS SCORENTS Acron Jones AJ Dillon Marcedes Lewis Robert Tonyan Christian Watson	N TD 0 4 2 2 1 1 1 1	20 23 <b>RU</b> 0 0 0 1 1 1 0 0	48 27 0 4 2 1 0 1 1 0	RT 0 0 0 0 0 0 0 0	24 33 <b>K-PAT</b> 12/12 0/0 0/0 0/0 0/0 0/0 0/0 0/0 0/0 0/0	3 04 12 40 FG 7/8 0/0 0/0 0/0 0/0 0/0 0/0 0/0 0	3 9 0 2/12 0/0 7/8 1:39 0 0 0 0 0 0 0 0 0 0 0 0 0 0 0 0 0 0 0	12/ 11/ 28: 0 0 0 0 0 0 0 0 0 0 0 0 0 0 0 0 0 0 0	13 7 4 2 12 7 12 7 12 21 PTS 107 123 24 12 33 24 12 6 6 6 6 6
Passing Returns EXTRA POINTS/ATTEMPTS TWO POINT CONVERSION, FIELD GOALS/ATTEMPTS WAG. TIME OF POSSESSIO SCORE BY PERIODS TEAM OPPONENTS SCORING Mason Crosby Allen Lazard Romeo Doubs Aaron Jones A J Dillon Marcedes Lewis Robert Tonyan Christian Watson	N TD 0 4 2 2 1 1 1 1 1 0	20 23 0 0 0 1 1 0 0 1 0 1 0	48 27 0 4 2 1 0 1 1 0 0 0	RT 0 0 0 0 0 0 0 0 0 0	24 33 <b>K-PAT</b> 12/12 0/0 0/0 0/0 0/0 0/0 0/0 0/0 0/0 0/0 0/	3 04 12 40 FG 7/8 0/0 0/0 0/0 0/0 0/0 0/0 0/0 0	3 9 0/0 2/12 0/0 7/8 1:39 0 0 0 0 0 0 0 0 0 0 0 0 0 0 0 0 0 0 0	12/ 0 11/ 28: 0 0 0 0 0 0 0 0 0 0 0 0 0 0 0 0 0 0 0	13 7 4 2 12 12 12 12 12 107 123 33 24 12 12 33 24 12 12 6 6 6 6 6 6 6 6 2
Passing Returns EXTRA POINTS/ATTEMPTS INVO POINT CONVERSION/ FIELD GOALS/ATTEMPTS WAC. TIME OF POSSESSIO SCORE BY PERIODS TEAM OPPORENTS SCORENTS SCORENTS SCORENTS Acron Jones AJ Dillon Marcedes Lewis Robert Tonyan Christian Watson	N TD 0 4 2 2 1 1 1 1	20 23 <b>RU</b> 0 0 0 1 1 1 0 0	48 27 0 4 2 1 0 1 1 0	RT 0 0 0 0 0 0 0 0	24 33 <b>K-PAT</b> 12/12 0/0 0/0 0/0 0/0 0/0 0/0 0/0 0/0 0/0	3 04 12 40 <b>FG</b> 7/8 0/0 0/0 0/0 0/0 0/0 0/0 0/0 0/0 0/0 0	3 9 0 2/12 0/0 7/8 1:39 0 0 0 0 0 0 0 0 0 0 0 0 0 0 0 0 0 0 0	12/ 11/ 28: 0 0 0 0 0 0 0 0 0 0 0 0 0 0 0 0 0 0 0	13 7 4 2 12 7 12 7 12 21 PTS 107 123 24 12 33 24 12 6 6 6 6 6

BER 16, 2022							
RUSHING	NO	YDS	A	VG	LONG		TD
Aaron Jones	70	409		.8	36		1
AJ Dillon	73	286		.9	19		1
Christian Watson	3	19 11		.3 1.0	15t 11		1
Romeo Doubs Aaron Rodgers	9	9		.0	7		0
TEAM	156			.0	36		3
OPPONENTS	166			.9	40		7
RECEIVING	TAR	NO.	YDS	AVG	LON	0	TD
Romeo Doubs	38	26	234	9.0	23	u	2
Allen Lazard	34	20	285	14.0	35		4
Robert Tonyan	32	27	219	8.0	23		1
Randall Cobb	26	18	257	14.0	40		0
Aaron Jones	23	17 13	123 80	7.0	22 12		1
AJ Dillon Christian Watson	20 11	7	80 52	6.0 7.0	25		0
Sammy Watkins	7	6	111	18.0	55		Ő
Josiah Deguara	6	5	56	11.0	15		ő
Tyler Davis	6	4	26	6.0	23		ŏ
Juwann Winfree	4	1	17	17.0	17		ō
Amari Rodgers	1	1	14	14.0	14		0
Marcedes Lewis	1	1	2	2.0	2t		1
TEAM	209	146	1,476	10.1	55		9
OPPONENTS	145	107	1,081	10.1	64		4
INTERCEPTIONS Jaire Alexander	NO 1	. <b>YDS</b>		V <b>G</b> .0	LONG		<b>TD</b> 0
TEAM	1	0		.0	0		0
OPPONENTS	4	75		3.8	40t		2
FUMBLES	FUI	A LST		F	REC		TD
Aaron Rodgers	5	1 LSI 3		0	0		0
Aaron Jones	1	1		Ó	1		ō
Romeo Doubs	2	1		0	1		ō
Elgton Jenkins	0	0		0	1		0
Jon Runyan	0	0		0	1		0
Josh Myers	1	0		0 0	0		0
Randall Cobb Amari Rodgers	2	0		0	0		0
Affari Rodgers AJ Dillon	ő	0		0	1		0
Isaiah McDuffie	ŏ	ŏ		ŏ	i		ő
TEAM	12	5		0	7		Ő
OPPONENTS	6	3		0	1		0
PUNTING	NO.	YDS AVO		TB	IN	LG	В
Pat O'Donnell	26	1,218 46.		1	14	72	1
TEAM OPPONENTS	26 30	1,218 46. 1,409 47.		1	14 7	72 62	1
			-				-
PUNT RETURNS	<b>RET</b> 14	FC 11	<b>YDS</b> 97	AVG 6.9	LON 20	G	DTD 0
Amari Rodgers TEAM	14	11	97	6.9	20		0
OPPONENTS	10	8	116	11.6	29		Ö
KICKOFF RETURNS	NO	YDS	A1	NC.	LONG		TD
Amari Rodgers	6	122	20	V <b>G</b> 0.3	34		0
Christian Watson	2	35	17	7.5	18		0
Keisean Nixon	1	32		2.0	32		0
TEAM	9	189		1.0	34		0
OPPONENTS	15	356		3.7	37		0
FIELD GOALS	1-1 0/0	20-29 2/2		-39 /2	40-49 3/4		50+
Mason Crosby TEAM	0/0	2/2		/2	3/4		0/0
OPPONENTS	0/0	3/3		/3	4/4		1/2
							.,2
Mason Crosby: (-) (40G, 28G OPP: (28G, 56G, 29G) (44G)	(45G, -	45G) (37G) (	48G, 370	G) <sup>4</sup> (32G,	53WL,	23G)	

2-Pt Conv: TM 0-0, OPP 0-1 SACKS: Rashan Gary 6.0, Preston Smith 3.5, Kenny Clark 2.0, Kingsley Enggber 10, Jarran Reed 10, Bean Lowry 0.5, TM 140, OPP 15.0 FUM/LOST: Aaron Rodgers 5/3, Romeo Doubs 2/1, Amar Rodgers 2/0, Aaron Jones 1/1, Josh Myers 1/0, Randall Cobb 1/0, TM 12(2, OPP 6/3)

PASSING	ATT	CMP	YDS	CMP%	YDS/ATT	TD	TD%	INT	INT%	LONG	SACK	LOST	RATING
Aaron Rodgers	209	140	1,403	67.0	6.7	9	4.3	3	1.4	55	15	121	94.2
Jordan Love	9	6	73	66.7	8.1	0	0.0	0	0.0	25	0	0	91.4
TEAM	218	146	1,476	67.0	6.8	9	4.1	3	1.4	55	15	121	94.1
OPPONENTS	151	107	1,081	70.9	7.2	4	2.6	1	0.7	64	14	97	97.0

## **DEFENSIVE STATS**

	202	22 REGUL			I BAY PACKERS DEFE Gh week 6)	NSIVE ST	TATS			
PLAYER	TKL.	AST.	COMB	TFL	SACKS/SK. YDS.	QBH	FR	FF	INT./YDS.	PD
D. Campbell	30	19	49	3	0.0/0.0	0	0	0	0/0	1
Q. Walker	25	14	39	1	0.0/0.0	0	0	1	0/0	1
R. Gary	18	8	26	7	6.0/45.0	7	1	1	0/0	0
J. Reed	15	8	23	3	1.0/9.0	1	1	0	0/0	0
A. Amos	15	7	22	3	0.0/0.0	2	0	0	0/0	1
E. Stokes	18	3	21	0	0.0/0.0	0	0	0	0/0	0
D. Lowry	13	8	21	0	0.5/3.0	3	0	0	0/0	1
K. Clark	10	11	21	3	2.0/14.0	5	0	0	0/0	0
R. Douglas	19	1	20	2	0.0/0.0	0	0	0	0/0	2
D. Savage	17	2	19	1	0.0/0.0	0	1	0	0/0	1
P. Smith	12	7	19	3	3.5/22.0	9	0	0	0/0	0
J. Alexander	13	3	16	2	0.0/0.0	0	0	0	1/0	4
R. Ford	8	1	9	0	0.0/0.0	0	0	0	0/0	0
K. Nixon	6	1	7	0	0.0/0.0	0	0	1	0/0	0
T. Slaton	3	4	7	0	0.0/0.0	0	0	0	0/0	0
K. Enagbare	5	0	5	1	1.0/4.0	1	0	0	0/0	0
D. Wyatt	1	1	2	0	0.0/0.0	0	0	0	0/0	0
J. Deguara	1	0	1	1	0.0/0.0	0	0	0	0/0	0
I. McDuffie	1	0	1	0	0.0/0.0	0	0	0	0/0	0
J. Garvin	0	1	1	0	0.0/0.0	1	0	0	0/0	1
TOTALS	230	99	329	30	14.0/97.0	29	3	3	1/0	12

#### **DEFENSIVE SCORES**

INT (0)

FR (0)

Safety (1) (:15) (Punt formation) J.Gillan left end ran ob in End Zone for -3 yards, SAFETY (J.Deguara). Penalty on NYG-J.Pinnock, Offensive Holding, declined. vs. NYG (10/09/22)

SPECIAL TEAMS BIG PLAYS

FR (0)

REGULAR SEASON DEFENSIVE AND SPECIAL TEAMS STATISTICS ARE BASED ON PRESS BOX STATISTICS.

# SPECIAL TEAMS STATS

			2022 REGU	ILAR SEASON SPECIAL T	EAMS STATS			
PLAYER	TACKLES	SOLO	ASSISTS	FOR FUMBLES	FUMBLE REC	BLKD FG	BLKD PAT	BLKD PUNT
Dallin Leavitt	5	3	2	0	0	0	0	0
Tipa Galeai	4	2	2	0	0	0	0	0
Isaiah McDuffie	4	3	1	0	1	0	0	0
Tyler Davis	3	2	1	0	0	0	0	0
Rasul Douglas	3	2	1	0	0	0	0	0
Rudy Ford	2	1	1	0	0	0	0	0
Shemar Jean-Charles	2	1	1	0	0	0	0	0
Keisean Nixon	2	2	0	0	0	0	0	0
Adrian Amos	1	1	0	0	0	0	0	0
Jack Coco	1	0	1	0	0	0	0	0
Eric Stokes	1	1	0	0	0	0	0	0
Patrick Taylor	1	1	0	0	0	0	0	0
Quay Walker	1	1	0	0	0	0	0	0
Amari Rodgers	0	0	0	0	1	0	0	0
2022 TOTALS	30	20	10	0	2	0	0	0
OPPONENTS	29	19	10	1	0	1	0	1

### **OPPONENT STATS**

**AVG** 3.5 LONG

4.5 33

3.2 16

4.2

9.0 23

6.4 21

6.0 -10.0 7

4.0 33

4.7

AV 8.0 16.0

6.0 14

8.0 26

12.0 40

8.0 27

8.0 20

37.0 75t

6.0 7

11.0 18

70 12

23.0 23

10.3 75t

13.3 61

LONG

6

19

ONG

40-49

1/2

4/4

AVG 1.0

1.0 1

1.0 1

2.7 q

FF REC

Λ 4

0 0

õ 1

0 1

> ΤВ IN LG

2

2 12 62 0

2 13 66 0

AVG 8.5 LONG

8.5 19

5.2 12

AVG

20.5 33

27.0 27

19.0 19

20.9 33

35.7 52

30-39

18

-10

64 **LONG** 32

49t

TD 2 0

1

ò

0

0

0

ō

3 3

TD

2

1

0

ō

4

1

Ó

2

0

0

0

0

10

12 TD

0

0

0

0 TD

0 0

0 0

0

0 В

0

TD

0 0

0

TD

0

0

0

0

0

50+

1/1

1/1

1/1

WASHINGTON C	OMMA	NDERS	/ RE	GULA	R SE	ASON	WEEK	6 / Tł	IROL	<mark>JGH TH</mark>	URSDAY, OCTOBER 13,	<u>2022</u>			
WON 2, LOST 4							RON F		A (6 G	AMES)	RUSHING	N		YDS	AV
09/11	W	28-22		12	cksor	willo			. 51	3.192	A. Gibson	6		214	3.
09/18	Ĺ	27-36			Detro					7,687	J. McKissic	1		85	4.
09/25	Ē	8-24			nilade					1.426	B. Robinson Jr.	2		82	3.
10/02	Ē	10-25			Dalla					2,946	C. Wentz	1		79	4.
10/02	Ľ	17-21			nnes					1.836	J. Williams	6		54	9.
10/13	w	12-7			Chica					1,873	C. Samuel	8		51	6.
10/10						-			0	1,070	T. McLaurin	3		18	6.
		202	2 TEA	M ST	ATIST	ICS					J. Dotson	1		-10	-1(
								WAS		OPP.	TEAM	14		573	4.
FIRST DOWNS								115		112	OPPONENTS	17	0	791	4.
	shing							35		32	RECEIVING	TAF	R N	0.	YDS
	sing							68		65	C. Samuel	50	3	34	287
	nalty							12		15	T. McLaurin	37	2	22	367
		n-Made/						28/79		6/82	J. McKissic	33	2	4	159
		n Efficier					3	35.4%		1.7%	A. Gibson	24	1	9	152
		/n-Made						2/8		4/11	J. Dotson	22	1	2	152
		n Efficie	ency					25.0%		5.4%	L. Thomas	20	1	3	106
TOTAL NET YARD								1,922		,120	J. Bates	14		9	73
	). Per Ga	ame						320.3	3	53.3	D. Brown	9		3	111
	al Plays							398		379	C. Sims	7		2	13
	j. Per Pl	ay						4.8		5.6	C. Turner	5		2	23
NET YARDS RUSH								573		791	D. Milne	4		3	23
	). Per Ga							95.5	1	31.8	A. Rogers	1		1	23
	al Rush							143		170	TEAM	226	j 1	44	1,489
	j. Per Ri	ush						4.0		4.7	OPPONENTS	181	1	10	1,465
NET YARDS PASS								1,349		,329			_		
	). Per Ga							224.8		21.5	INTERCEPTIONS	N		<b>YDS</b>	AV 1.
	ked/Yar							3/140		/136	D. Forrest	-		1	
	ss Yard							1,489		,465	J. Allen	2		2	1.
	. of Con	ompletion	JIIS					2/144		/110 7.9%	TEAM				
	d Interce						c	6	51	2	OPPONENTS	6	)	16	2.
PUNTS/AVERAGE	1 IIIIerce	spieu					25	j/47.9	22	48.8	FUMBLES	FL	M	LST	F
	Dunting	Averag	0				33	44.8		40.0 43.6	C. Wentz	6	3	1	(
PUNT RETURN/AV		J Averay	C					5/8.5		43.0 3/5.2	C. Samuel			1	0
KICKOFF RETURN								/20.9		35.7	T. McLaurin		1	0	(
INTERCEPTION RE		AVG						2/1.0		5/2.7	J. Bates			0	0
PENALTIES/YARD		490.						9/371		/278	TEAM		9	2	(
FUMBLES/BALL L								9/2	00	4/1	OPPONENTS	4	1	1	(
TOUCHDOWNS	001							13		15	PUNTING	NO.	YDS	AVG	NET
	shing							3		3	T. Way	35	1.675		
	sing							10		12	TEAM	35	1.675		
	urns							0		0	OPPONENTS	32	1.561		
EXTRA POINTS/AT		s						6/7	1	3/14		02	1,001	40.0	40.0
TWO POINT CONV								2/6		0/1	PUNT RETURNS	RET		C	YDS
FIELD GOALS/ATT		(AII.						4/5	1	0/11	D. Milne	15		8	127
AVG. TIME OF PO		ΩN						31:02		8:58	TEAM	15		8	127
					_						OPPONENTS	13	1	0	68
SCORE BY PERIOR	DS		Q1	۵		Q3	<b>Q</b> 4		OT	PTS	<b>KICKOFF RETURNS</b>	N	n	YDS	AV
TEAM			10	2		25	43		0	102	D. Milne	1		246	20
OPPONENTS			25	5	0	33	27		0	135	A. Gibson	1		27	27
SCORING		TD	RU	PA	RT	K-PAT	FG	2PT	S	PTS	J. Williams	1		19	19
J. Dotson		4	0	4	0	0/0	0/0	1	0	26	TEAM	1		292	20
J. Slye		0	0	0	0	6/7	4/5	0	0	18	OPPONENTS	3		107	35
D. Brown		2	0	2	0	0/0	0/0	0	0	12				-	
A. Gibson		2	2	0	0	0/0	0/0	0	0	12	FIELD GOALS	1-		20-29	30-
C. Samuel		2	0	2	0	0/0	0/0	0	0	12	J. Slye	0/		1/1	1/
T. McLaurin		1	0	1	0	0/0	0/0	0	0	6	TEAM	0/		1/1	1/
B. Robinson Jr.		1	1	0	0	0/0	0/0	0	0	6	OPPONENTS	0/	0	2/2	3/
L. Thomas		1	0	1	0	0/0	0/0	0	0	6	J. Slye: (-) (-) (-) (45	G) (50G) (290	286	18\//1 \	
J. McKissic		0	0	0	0	0/0	0/0	1	0	2	OPP: (33G, 37RU, 4				53G, 45
D. Payne		0	0	0	0	0/0	0/0	0	1	2	,,,	,, (500	,/ (	. ==-, (	
TEAM		13	3	10	Π	6/7	4/5	2	1	102					

1/1 1/1 3/4 (35G) (35G, 48G) (32G) (53G, 45G, 28G, 29G) 2 102

13 15 2-Pt Conv: J. Dotson 1, J. McKissic 1, TM 2-6, OPP 0-1

OPPONENTS

12 2-PT CONV. J. DUISOIT 1, J. MICHSSUE 1, THE 2-D, UFT CFT SACKS: J. Allen 3.5, D. Payne 3.5, M. Sweat 3.0, J. Davis 3.0, E. Obada 3.0, J. Smith-Williams 2.0, K. Curl 1.0, TM 19.0, OPP 23.0 FUM/LOST: C. Wentz 6/1, C. Samuel 1/1, J. Bates 1/0, T. McLaurin 1/0, TM 9/2, OPP 4/1

3

0 13/14 10/11 0 Π 135

PASSING	ATT	CMP	YDS	CMP%	YDS/ATT	TD	TD%	INT	INT%	LONG	SACK	LOST	RATING
C. Wentz	232	144	1,489	62.1	6.4	10	4.3	6	2.6	75t	23	140	84.1
TEAM	232	144	1,489	62.1	6.4	10	4.3	6	2.6	75t	23	140	84.1
OPPONENTS	190	110	1,465	57.9	7.7	12	6.3	2	1.1	61	19	136	99.1

### **OFFENSE - TEAM STATS - GAME-BY-GAME**

					ų.		7	123	8				-	_				
				22 REGU														
	09/11 @	09/18	09/25 @	10/02	10/09	10/16	10/23 @	10/30 @	11/06 @	11/13	11/17	11/27 @	12/04 @	12/19	12/25 @	01/01	01/08	
	MIN	СНІ	TB	NE	NYG	NYJ	WAS		DET	DAL	TEN	PHI		LAR	~	MIN	DET	Totals
FIRST DOWNS	IVIIIN	0111	TD	INL	NTG	NIJ	WAS	DUI	DLI	DAL	ILIN	FIII	GIII	LAN	IVITA	IVIIIN	DLI	TULAIS
Total	21	26	14	24	22	15												122
Rushing	8	13	3	10	5	3												42
Passing	13	10	11	12	15	9												70
Penalty	0	3	0	2	2	3												10
THIRD DOWNS		-								-						-		
Attempts	9	9	15	14	10	16												73
Converted	3	5	6	6	4	4												28
Percentage		55.6%		42.9%	40.0%	25.0%												38.4%
FOURTH DOWNS																		
Attempts	2	0	0	1	1	4												8
Converted	0	0	0	1	0	1												2
Percentage	0.0%	0	0	100.0%	0.0%	25.0%												25.0%
TOT. OFFENSE																		
Net Yards	338	414	315	443	301	278												2,089
Plays	61	66	61	71	61	69												389
Avg./Play	5.5	6.3	5.2	6.2	4.9	4.0												5.4
RUSHING																		
Net Yards	111	203	67	199	94	60												734
Rush. Att.	18	38	25	35	20	20												156
Avg./Att.	6.2	5.3	2.7	5.7	4.7	3.0												4.7
PASSING		-				-												
Net Yards	227	211	248	244	207	218												1,355
Attempts	39	25	35	35	39	45												218
Completions	26	19	27	21	25	28												146
Intercepted	1	0	1	1	0	0												3
Gross Yards	260	234	255	251	222	254												1,476
Sacked	4.0	3.0	1.0	1.0	2.0	4.0												15.0
Yards Lost	33	23	7	7	15	36												121
ADVANCES																		
Rushes	18	38	25	35	20	20												156
Completions	26	19	27	21	25	28												146
Totals	44	57	52	56	45	48												302
Total Drives	11	9	12	14	9	13												68
PENALTIES																		
Number	2	3	8	4	7	7												31
Yards	10	25	65	40	37	42												219
FUMBLES																		
Number	1	3	2	2	2	2												12
Lost	1	1	1	1	0	1												5
PUNTING																		
Yards	179	122	339	210	124	244												1,218
Punts	4	2	7	5	3	6												27
Net Avg.	43.0	51.0	44.7	32.2	41.3	30.0												40.1
Gross Ävg.	44.8	61.0	48.4	42.0	41.3	40.7												45.1
SCORING																		
Points	7	27	14	27	22	10												107
Q1	0	3	7	0	10	0												20
Q2	0	21	7	7	10	3												48
Q3	7	0	0	10	0	7												24
Q4	0	3	0	7	2	0												12
ОТ	0	0	0	3	0	0												3
TD Rushing	1	1	0	1	0	0												3
TD Passing	0	2	2	2	2	1												9
TD KO Returns	0	0	0	0	0	0												0
TD Punt Returns	0	0	0	0	0	0												0
TD Sp. Teams	0	0	0	0	0	0												0
TD Def. Returns	0	0	0	0	0	0												0
FG Attempts	0	2	0	2	2	2												8
	0	2	0	2	2	1												7
FG Made	-																	1
FG Made Safety	0	0	0	0	1	0												
FG Made Safety 2-Pt Attempts	0	0	0	0	0	0												0
FG Made Safety			0 0			0 0												

### **DEFENSE - TEAM STATS - GAME-BY-GAME**

		-112				-		-	. 0					JA		-		
			2022 RE															
	09/11	09/18	09/25	10/02	10/09	10/16				11/13	11/17			12/19		01/01	01/08	
	@ MIN	СНІ	@ TB	NE	NYG	NYJ	@ WAS	@ DUI	@ DET	DAL	TEN	@	@		@	MIN	DET	Totals
FIRST DOWNS	IVIIIN	UTI	ID	INE	NTG	INTJ	WA5	DUF	DET	DAL	IEN	РПІ	UTI	LAR	IVIIA	IVIIIN	DET	TUTAIS
Total	19	11	19	17	24	14												104
Rushing	7	9	1	10	8	9												44
Passing	12	2	15	6	12	4												51
Penalty	0	0	3	1	4	1												9
THIRD DOWNS																		
Attempts	13	7	11	11	11	11												64
Converted	4	1	2	3	6	1												17
Percentage	30.8%	14.3%	18.2%	27.3%	54.5%	9.1%												26.6%
FOURTH DOWNS																		
Attempts	1	1	1	0	1	0												4
Converted	1	0	1	0	0	0												2
Percentage	100.0%	0.0%	100.0%	0	0.0%	0												50.0%
TOT. OFFENSE																		
Net Yards	395	228	285	271	338	278												1,795
Plays	61	41	59	58	59	53												331
Avg./Play	6.5	5.6	4.8	4.7	5.7	5.2									_			5.4
RUSHING	100	100	24	107	105	170												044
Net Yards	126 28	180 27	34 14	167 33	125 31	179 33												811 166
Rush. Att.	20 4.5	6.7	2.4	5.1	4.0	5.4												4.9
Avg./Att.	4.5	0.7	2.4	0.1	4.0	0.4												4.9
PASSING Not Varda	269	48	251	104	213	99												984
Net Yards Attempts	32	40	42	21	213	99 18												904 151
Completions	23	7	31	15	21	10												107
Intercepted	0	í	0	0	0	0												1
Gross Yards	277	70	271	136	217	110												1.081
Sacked	1.0	3.0	3.0	4.0	1.0	2.0												14.0
Yards Lost	8	22	20	32	4	11												97
ADVANCES																		
Rushes	28	27	14	33	31	33												166
Completions	23	7	31	15	21	10												107
Totals	51	34	45	48	52	43												273
Total Drives	10	9	12	11	8	12												62
PENALTIES																		
Number	3	7	6	7	6	7												36
Yards	20	50	40	75	63	79												327
FUMBLES																		
Number	0	1	3	1	1	0												6
Lost	0	0	2	1	0	0												3
PUNTING	000	100	007		100	000												4 400
Yards	232	198	297	314	100	268												1,409
Punts	5 44.0	4 44.5	6 46.0	7 37.6	2 44.5	6 41.0												30 42.4
Net Avg. Gross Avg.	44.0	44.5	40.0	44.9	44.5 50.0	41.0												42.4
-	10.4	10.0	10.0	17.0	00.0	1 7.7										-		41.0
SCORING Points	23	10	12	24	27	27												123
Q1	7	7	3	3	3	0												23
Q2	10	Ó	Ő	7	7	3												27
Q3	3	3	3	7	3	14												33
Q4	3	Ō	6	7	14	10												40
ŎT	0	0	0	0	0	0												0
TD Rushing	0	1	0	1	3	2												7
TD Passing	2	0	1	1	0	0												4
TD KO Returns	0	0	0	0	0	0												0
TD Punt Returns	0	0	0	0	0	0												0
TD Sp. Teams	0	0	0	0	0	1												1
TD Def. Returns	0 3	0	0 2	1	0 2	0 3												1 12
FG Attempts	3	1	2	1	2	2												12
FG Made	0	0	2	0	2	0												0
Safety 2-Pt Attempts	0	0	1	0	0	0												1
2-Pt Made	Ő	Ő	ò	Ő	Ő	Ő												ò
TOP	31:23	22:45	26:35	33:11	32:11	28:49												29:09
L				. · ·			-				-					_		

# SACKS / QB HITS / PASSES DEFENSED

#### **2022 REGULAR SEASON**

				QUARTERBACK SACKS
DATE	OPPONENT	SACKS	YARDS	PLAYERS
09/11	at Minnesota	1.0	8	Rashan Gary 1.0-8.0
09/18	Chicago	3.0	22	Preston Smith 2.0-15.0, Rashan Gary 1.0-7.0
09/25	at Tampa Bay	3.0	20	Kenny Clark 2.0-14.0, Rashan Gary 1.0-6.0
10/02	New England	4.0	32	Rashan Gary 2.0-17.0, Jarran Reed 1.0-9.0, Dean Lowry 0.5-3.0, Preston Smith 0.5-3.0
10/09	N.Y. Giants	1.0	4	Preston Smith 1.0-4.0
10/16	N.Y. Jets	2.0	11	Kingsley Enagbare 1.0-4.0, Rashan Gary 1.0-7.0
10/23	at Washington			
10/30	at Buffalo			
11/06	at Detroit			
11/13	Dallas			
11/17	Tennessee			
11/27	at Philadelphia			••
12/04	at Chicago			
12/19	L.A. Rams			
12/25	at Miami			**
01/01	Minnesota			
01/08	Detroit			
TOTAL	S	14.0	97	RASHAN GARY 6.0-45.0, PRESTON SMITH 3.5-22.0, KENNY CLARK 2.0-14.0, KINGSLEY ENAGBARE 1.0-4.0, JARRAN REED 1.0-9.0, DEAN LOWRY 0.5-3.0

			QUARTERBACK HITS
DATE	OPPONENT	QBH	PLAYERS
09/11	at Minnesota	8	Kenny Clark 2, Rashan Gary 2, Dean Lowry 2, Preston Smith 2
09/18	Chicago	5	Preston Smith 3, Kenny Clark 1, Rashan Gary 1
09/25	at Tampa Bay	4	Kenny Clark 2, Adrian Amos 1, Rashan Gary 1
10/02	New England	6	Rashan Gary 2, Jonathan Garvin 1, Dean Lowry 1, Jarran Reed 1, Preston Smith 1
10/09	N.Y. Giants	4	Preston Smith 3, Adrian Amos 1
10/16	N.Y. Jets	2	Kingsley Enagbare 1, Rashan Gary 1
10/23	at Washington		
10/30	at Buffalo		
11/06	at Detroit		••
11/13	Dallas		
11/17	Tennessee		
11/27	at Philadelphia		
12/04	at Chicago		••
12/19	L.A. Rams		
12/25	at Miami		••
01/01	Minnesota		
01/08	Detroit		
TOTAL	S	29	PRESTON SMITH 9, RASHAN GARY 7, KENNY CLARK 5, DEAN LOWRY 3, ADRIAN AMOS 2, JONATHAN GARVIN 1, Jarran Reed 1, Kingsley Enagbare 1

			PASSES DEFENSED
DATE	OPPONENT	PD	PLAYERS
09/11	at Minnesota	1	Adrian Amos 1
09/18	Chicago	2	Jaire Alexander 1, Quay Walker 1
09/25	at Tampa Bay	3	Rasul Douglas 2, De'Vondre Campbell 1
10/02	New England	0	
10/09	N.Y. Giants	1	Jonathan Garvin 1
10/16	N.Y. Jets	5	Jaire Alexander 3, Dean Lowry 1, Darnell Savage 1
10/23	at Washington		
10/30	at Buffalo		••
11/06	at Detroit		
11/13	Dallas		
11/17	Tennessee		••
11/27	at Philadelphia		
12/04	at Chicago		
12/19	L.A. Rams		
12/25	at Miami		
01/01	Minnesota		••
01/08	Detroit		
TOTAL	S	12	JAIRE ALEXANDER 4, RASUL DOUGLAS 2, DEAN LOWRY 1, ADRIAN AMOS 1, DARNELL SAVAGE 1, JONATHAN Garvin 1, De'vondre Campbell 1, quay walker 1

## **INTERCEPTIONS - FUMBLES**

INTERCEPTIONS			21)	OF OCT 18, 20	02 2.1/ AM	CDT) 2022 : REGULAR SEASON
			(AO	01 001 10, 20	22, J. 14 AM	
PACKERS INTERCEPTIONS						
PLAYERS	TIMES	WHERE/W	/HEN			
Jaire Alexander	1	1 Chicago	- (9/1	8)		
2022 TOTALS	1					
		(	(AS	OF OCT 18, 20	22, 3:14 AM	CDT) 2022 : REGULAR SEASON
PLAYER	FUMB	LES LO	DST	OWN RECOVERED	OWN REC Yards	FUMBLED GAMES
AJ Dillon	0		0	1	0	0 - vs Chicago (9/18);
Josh Myers	1		0	0	-13	0 - vs Chicago (9/18);
Aaron Rodgers	5		3	0	-3	1 - at Minnesota (9/11); 1 - vs Chicago (9/18); 0 - vs N.Y. Giants (10/9); 1 - vs N.Y. Jets (10/16);
Amari Rodgers	2		0	1	0	0 - vs Chicago (9/18); 0 - vs N.Y. Giants (10/9);
Aaron Jones	1		1	1	0	1 - at Tampa Bay (9/25); 0 - vs N.Y. Jets (10/16);
Romeo Doubs	2		1	1	0	0 - at Tampa Bay (9/25); 1 - vs New England (10/2);
Elgton Jenkins	0		0	1	0	0 - vs New England (10/2);
Randall Cobb	1		0	0	0	0 - vs New England (10/2);
Jon Runyan	0		0	1	0	0 - vs N.Y. Giants (10/9);
Isaiah McDuffie	0		0	1	0	0 - vs N.Y. Giants (10/9);
2022 TOTALS	12	1	5	7	-16	

# **INDIVIDUAL GXG STATS: PASSING**

<b>BAGOING</b>	-	2022	nLuoL	AIT OLAO				BY-GAME	OTATO				
PASSING:							IDAN L						
DATE OPP.	ATT	CMP	YDS	CMP%	Y/A	Y/C	TD	TD%	INT	INT%	LG	SK/YD	RATE
09/11 at Minnesota	5	4	65	80.0%	13.0	16.3	0	0.0%	0	0.0%	25	0/0	118.8
09/18 Chicago						DID NOT	PLAY (NO	V-INJURY)					
09/25 at Tampa Bay								V-INJURY)					
10/02 New England								V-INJURY)					
10/09 N.Y. Giants						DID NOT	PLAY (NO	V-INJURY)					
10/16 N.Y. Jets	4	2	8	50.0%	2.0	4.0	0	0.0%	0	0.0%	8	0/0	56.2
10/23 at Washington													
10/30 at Buffalo													
11/06 at Detroit													
11/13 Dallas													
11/17 Tennessee													
11/27 at Philadelphia													
12/04 at Chicago													
12/19 L.A. Rams													
12/25 at Miami													
01/01 Minnesota													
01/08 Detroit													
TOTALS	9	6	73	66.7%	8.1	12.2	0	0.0%	0	0.0%	25	0/0	91.4
CAREER TOTALS	71	42	484	59.2%	6.8	0.0	2	2.8%	3	4.2%	62t	3/23	71.6

PASSING:						AAF	ON RO	DGERS					
DATE OPP.	ATT	CMP	YDS	CMP%	Y/A	Y/C	TD	TD%	INT	INT%	LG	SK/YD	RATE
09/11 at Minnesota	34	22	195	64.7%	5.7	8.9	0	0.0%	1	2.9%	23	4/33	67.6
09/18 Chicago	25	19	234	76.0%	9.4	12.3	2	8.0%	0	0.0%	55	3/23	131.1
09/25 at Tampa Bay	35	27	255	77.1%	7.3	9.4	2	5.7%	1	2.9%	40	1/7	103.9
10/02 New England	35	21	251	60.0%	7.2	12.0	2	5.7%	1	2.9%	32	1/7	89.1
10/09 N.Y. Giants	39	25	222	64.1%	5.7	8.9	2	5.1%	0	0.0%	35	2/15	96.3
10/16 N.Y. Jets	41	26	246	63.4%	6.0	9.5	1	2.4%	0	0.0%	35	4/36	88.1
10/23 at Washington													
10/30 at Buffalo													
11/06 at Detroit													
11/13 Dallas													
11/17 Tennessee													
11/27 at Philadelphia													
12/04 at Chicago													
12/19 L.A. Rams													
12/25 at Miami													
01/01 Minnesota													
01/08 Detroit													
TOTALS	209	140	1,403	67.0%	6.7	10.0	9	4.3%	3	1.4%	55	15/121	94.2
CAREER TOTALS	7,327	4,791	56,763	65.4%	7.7	0.0	458	6.3%	96	1.3%	93t	513/3,459	104.2

### **INDIVIDUAL GXG STATS: RUSHING**

		2022	REGI	LAR SI	ASON			GAME-	BY-GA	ME ST	ATS				
RUSHING:			J DILLO					IEO DO				AAR	ON JO	NES	
DATE OPP.	NO.	YDS	AVG	LG	TD	NO.	YDS	AVG	LG	TD	NO.	YDS	AVG	LG	TD
09/11 at Minnesota	10	45	4.5	14	1	1	11	11.0	11	0	5	49	9.8	29	0
09/18 Chicago	18	61	3.4	11	0	0	0	0.0		0	15	132	8.8	36	1
09/25 at Tampa Bay	12	32	2.7	7	0	0	0	0.0		0	12	36	3.0	10	0
10/02 New England	17	73	4.3	13	0	0	0	0.0		0	16	110	6.9	20	0
10/09 N.Y. Giants	6	34	5.7	11	0	0	0	0.0		0	13	63	4.8	11	0
10/16 N.Y. Jets	10	41	4.1	19	0	0	0	0.0		0	9	19	2.1	7	0
10/23 at Washington															
10/30 at Buffalo															
11/06 at Detroit															
11/13 Dallas															
11/17 Tennessee															
11/27 at Philadelphia															
12/04 at Chicago															
12/19 L.A. Rams															
12/25 at Miami															
01/01 Minnesota															
01/08 Detroit															
TOTALS	73	286	3.9	19	1	1	11	11.0	11	0	70	409	5.8	36	1
CAREER TOTALS	306	1,331	4.3	36	8	1	11	11.0	11	0	892	4,572	5.1	77t	42

RUSH	HING:		AARO	N ROD	GERS			CHRIS	FIAN W	ATSON	
DATE	OPP.	NO.	YDS	AVG	LG	TD	NO.	YDS	AVG	LG	TD
09/11	at Minnesota	1	-1	-1.0	-1	0	1	7	7.0	7	0
09/18	Chicago	5	10	2.0	7	0	0	0	0.0		0
09/25	at Tampa Bay	1	-1	-1.0	-1	0		ON	INACTIVE L	.IST	
10/02	New England	1	1	1.0	1	0	1	15	15.0	15t	1
10/09	N.Y. Giants	0	0	0.0		0	1	-3	-3.0	-3	0
10/16	N.Y. Jets	1	0	0.0		0		ON	INACTIVE L	.IST	
10/23	at Washington										
10/30	at Buffalo										
11/06	at Detroit										
11/13	Dallas										
11/17	Tennessee										
11/27	at Philadelphia										
12/04	at Chicago										
12/19	L.A. Rams										
12/25	at Miami										
01/01	Minnesota										
01/08	Detroit										
TOTA	LS	9	9	1.0	7	0	3	19	6.3	15t	1
CARE	ER TOTALS	694	3,381	4.9	35	34	3	19	6.3	15t	1

# INDIVIDUAL GXG STATS: RECEIVING

		20	22 REG	ULAR S	SEASON		IDUAL (	GAME-B	Y-GAN	IE STAT	S				
RECEIVING:		RAN	DALL C	OBB			TY	LER DA	VIS			JOSI/	AH DEG	JARA	
DATE OPP.	NO.	YDS	AVG	LG	TD	NO.	YDS	AVG	LG	TD	NO.	YDS	AVG	LG	TD
09/11 at Minnesota	2	14	7.0	8	0	1	3	3.0	3	0	2	28	14.0	15	0
09/18 Chicago	3	37	12.3	20	0	0	0	0.0		0	0	0	0.0		0
09/25 at Tampa Bay	2	57	28.5	40	0	2	26	13.0	23	0	0	0	0.0		0
10/02 New England	3	42	14.0	24	0	0	0	0.0		0	0	0	0.0		0
10/09 N.Y. Giants	7	99	14.1	35	0	1	-3	-3.0	-3	0	2	19	9.5	12	0
10/16 N.Y. Jets	1	8	8.0	8	0	0	0	0.0		0	1	9	9.0	9	0
10/23 at Washington															
10/30 at Buffalo															
11/06 at Detroit															
11/13 Dallas															
11/17 Tennessee															
11/27 at Philadelphia															
12/04 at Chicago															
12/19 L.A. Rams															
12/25 at Miami															
01/01 Minnesota															
01/08 Detroit															
TOTALS	18	257	14.3	40	0	4	26	6.5	23	0	5	56	11.2	15	0
CAREER TOTALS	609	7,425	12.2	75t	52	8	61	7.6	23	0	31	313	10.1	62t	2

RECEIVING:			A	J DILLO	N			RON	IEO DO	UBS			AAR	ON JOI	NES	
DATE OPP.		NO.	YDS	AVG	LG	TD	NO.	YDS	AVG	LG	TD	NO.	YDS	AVG	LG	TD
09/11 at Minneso	ta	5	46	9.2	12	0	4	37	9.3	23	0	3	27	9.0	22	0
09/18 Chicago		1	6	6.0	6	0	2	27	13.5	20	0	3	38	12.7	15	1
09/25 at Tampa B	ay	2	6	3.0	7	0	8	73	9.1	21	1	3	11	3.7	8	0
10/02 New Englar	ıd	1	11	11.0	11	0	5	47	9.4	16	1	3	5	1.7	4	0
10/09 N.Y. Giants		0	0	0.0		0	3	29	9.7	22	0	2	17	8.5	9	0
10/16 N.Y. Jets		4	11	2.8	7	0	4	21	5.3	8	0	3	25	8.3	14	0
10/23 at Washing	ton															
10/30 at Buffalo																
11/06 at Detroit																
11/13 Dallas																
11/17 Tennessee																
11/27 at Philadelp	hia															
12/04 at Chicago																
12/19 L.A. Rams																
12/25 at Miami																
01/01 Minnesota																
01/08 Detroit																
TOTALS		13	80	6.2	12	0	26	234	9.0	23	2	17	123	7.2	22	1
CAREER TOTAL	S	49	414	8.4	50	2	26	234	9.0	23	2	200	1,571	7.9	67t	13

RECE	IVING:		ALL	EN LAZ	ARD			MARC	EDES L	EWIS.			AMA	RI RODO	GERS	
DATE	OPP.	NO.	YDS	AVG	LG	TD	NO.	YDS	AVG	LG	TD	NO.	YDS	AVG	LG	TD
09/11	at Minnesota		ON	INACTIVE L	.IST		0	0	0.0		0	0	0	0.0		0
09/18	Chicago	2	13	6.5	8	1	0	0	0.0		0	0	0	0.0		0
09/25	at Tampa Bay	4	45	11.3	26	1	0	0	0.0		0	0	0	0.0		0
10/02	New England	6	116	19.3	32	0	0	0	0.0		0	0	0	0.0		0
10/09	N.Y. Giants	4	35	8.8	17	1	1	2	2.0	2t	1	0	0	0.0		0
10/16	N.Y. Jets	4	76	19.0	35	1	0	0	0.0		0	1	14	14.0	14	0
10/23	at Washington															
10/30	at Buffalo															
11/06	at Detroit															
11/13	Dallas															
11/17	Tennessee															
11/27	at Philadelphia															
12/04	at Chicago															
12/19	L.A. Rams															
12/25	at Miami															
01/01	Minnesota															
01/08	Detroit															
TOTA	LS	20	285	14.3	35	4	1	2	2.0	2t	1	1	14	14.0	14	0
CARE	ER TOTALS	129	1,733	13.4	72	18	427	5,020	11.8	63t	38	5	59	11.8	19	0

# INDIVIDUAL GXG STATS: RECEIVING

RECEIVING:			ROBE	RT TO	IYAN			SAMI	AY WAT	KINS			CHRIS	TIAN W	ATSON	
DATE OPP.		NO.	YDS	AVG	LG	TD	NO.	YDS	AVG	LG	TD	NO.	YDS	AVG	LG	TD
09/11 at Minnesota	1	3	36	12.0	23	0	3	18	6.0	9	0	2	34	17.0	25	0
09/18 Chicago		2	11	5.5	9	0	3	93	31.0	55	0	3	9	3.0	9	0
09/25 at Tampa Ba	y 🛛	6	37	6.2	9	0		INJ	JRED RESE	RVE			ON	INACTIVE	LIST	
10/02 New England	t	2	22	11.0	20t	1		INJ	JRED RESE	RVE		1	8	8.0	8	0
10/09 N.Y. Giants		4	23	5.8	14	0	INJURED RESERVE					1	1	1.0	1	0
10/16 N.Y. Jets		10	90	9.0	16	0		INJ	JRED RESE	RVE			ON	INACTIVE	LIST	
10/23 at Washington	on															
10/30 at Buffalo																
11/06 at Detroit																
11/13 Dallas																
11/17 Tennessee																
11/27 at Philadelph	nia															
12/04 at Chicago																
12/19 L.A. Rams																
12/25 at Miami																
01/01 Minnesota																
01/08 Detroit																
TOTALS		27	219	8.1	23	1	6	111	18.5	55	0	7	52	7.4	25	0
CAREER TOTALS		111	1,186	10.7	54t	16	354	5,170	14.6	84	34	7	52	7.4	25	0

# INDIVIDUAL GXG STATS: DEFENSIVE

								203	22 R	EGU	LAR	SEA	SON	INDI	VIDL	IAL D	DEFE	NSIVE	GAN	IE-BY	-GAN	NE S	TATS	3													
						JAIR	e al	EXAN	DER									AD	RIAN	AMO	S								D		IDRE	CAM	PBEL	L	_	_	_
DATE	OPP.	8	A	TK	TFL	TFLY	SK	( SKY	INT	FR	FF	PR	PD	S	A	TK	TFL	TFLY	SK	SKY	INT	FR	FF	PR	PD	8	Α	ТК	TFL	TFLY	SK	SKY	INT	FR	FF	PR	PD
09/11	at Minnesota	4	1	5	0	0	0.0	0.0	0	0	0	0	0	2	1	3	0	0	0.0	0.0	0	0	0	0	1	5	6	11	1	0	0.0	0.0	0	0	0	0	0
09/18	Chicago	2	1	3	1	3	0.0	0.0	1	0	0	0	1	3	2	5	0	0	0.0	0.0	0	0	0	0	0	2	2	4	0	0	0.0	0.0	0	0	0	0	0
09/25	at Tampa Bay	0	0	0	0	0	0.0	0.0	0	0	0	0	0	1	2	3	1	3	0.0	0.0	0	0	0	1	0	8	6	14	1	1	0.0	0.0	0	0	0	0	1
10/02	New England					ONI	ŇAC	TIVE L	IST					2	0	2	1	2	0.0	0.0	0	0	0	0	0	6	1	7	0	0	0.0	0.0	0	0	0	0	0
10/09	N.Y. Giants	4	1	5	1	4	0.0	0.0	0	0	0	0	0	3	0	3	0	0	0.0	0.0	0	0	0	1	0	5	0	5	1	1	0.0	0.0	0	0	0	0	0
10/16	N.Y. Jets	3	0	3	0	0	0.0	0.0	0	0	0	0	3	4	2	6	1	0	0.0	0.0	0	0	0	0	0	4	4	8	0	0	0.0	0.0	0	0	0	0	0
10/23	at Washington																																				
10/30	at Buffalo																																				
11/06	at Detroit																																				_
11/13	Dallas																																				
11/17	Tennessee																																				_
11/27	at Philadelphia																																				_
12/04	at Chicago																																				
12/19	L.A. Rams																																				_
12/25	at Miami																																				_
01/01	Minnesota																																				_
01/08	Detroit																																				_
TOTALS		13	3	16	2	7	0.0	0.0	1	0	0	0	4	15	7	22	3	5	0.0	0.0	0	0	0	2	1	30	19	49	3	2	0.0	0.0	0	0	0	0	1
CAREER	TOTALS	164	55	219	9	44	1.5	5 7.0	6	1	2	2	58	463	127	590	26	61	5.0	25.0	9	4	3	8	43	434	222	656	34	126	9.5	69.5	5	2	8	19	25

			_	_		1	KEN	NY C	CLAR	(	_	_	_	_			_		JOS	AH [	DEGU	ARA	_	_	_			_	_		RAS	ULI	OUG	LAS	_	_	_	
DATE	OPP.	S	A	TK	TFL	. TFL	Y S	SK :	SKY	INT	FR	FF	PR	PD	8	A	TK	TFL	TFLY	SK	SKY	INT	FR	FF	PR	PD	8	A	ΤK	TFL	TFLY	SK	SKY	INT	FR	FF	PR	PD
09/11	at Minnesota	3	1	4	1	0	0	0.0	0.0	0	0	0	2	0	0	0	0	0	0	0.0	0.0	0	0	0	0	0	4	0	4	0	0	0.0	0.0	0	0	0	0	0
09/18	Chicago	0	1	1	0	0	0	0.0	0.0	0	0	0	1	0	0	0	0	0	0	0.0	0.0	0	0	0	0	0	2	0	2	1	4	0.0	0.0	0	0	0	0	0
09/25	at Tampa Bay	3	1	4	2	14	2	2.0	14.0	0	0	0	2	0	0	0	0	0	0	0.0	0.0	0	0	0	0	0	8	0	8	0	0	0.0	0.0	0	0	0	0	2
10/02	New England	2	4	6	0	0	0	).0	0.0	0	0	0	0	0	0	0	0	0	0	0.0	0.0	0	0	0	0	0	2	1	3	1	1	0.0	0.0	0	0	0	0	0
10/09	N.Y. Giants	2	1	3	0	0	0	).0	0.0	0	0	0	0	0	1	0	1	1	3	0.0	0.0	0	0	0	0	0	1	0	1	0	0	0.0	0.0	0	0	0	0	0
10/16	N.Y. Jets	0	3	3	0	0	0	).0	0.0	0	0	0	0	0	0	0	0	0	0	0.0	0.0	0	0	0	0	0	2	0	2	0	0	0.0	0.0	0	0	0	0	0
10/23	at Washington																																					
10/30	at Buffalo																																					
11/06	at Detroit																																					
11/13	Dallas																																					
11/17	Tennessee																																					
11/27	at Philadelphia																																					
12/04	at Chicago																																					
12/19	L.A. Rams																																					
12/25	at Miami																																					
01/01	Minnesota																																					
01/08	Detroit																																					
TOTALS		10	11	21	3	14	2	2.0	14.0	0	0	0	5	0	1	0	1	1	3	0.0	0.0	0	0	0	0	0	19	1	20	2	5	0.0	0.0	0	0	0	0	2
CAREER	TOTALS	216	168	38	41	169	1 2	4.51	78.0	0	5	4	69	6	1	0	1	1	3	0.0	0.0	0	0	0	0	0	211	39	250	13	29	0.0	0.0	10	0	1	1	49

						KING	SLE	Y ENAG	BAF	ŧΕ								R	UDY	FOR	D									JONA	ATHA	N GAI	RVIN			_	٦
DATE	OPP.	S	A	TK	TF	L TFL	YS	SK SKY	INT	FR	FF	PR	PD	S	A	TK	TFL	TFLY	SK	SKY	INT	FR	FF	PR	PD	S	A	ТК	TFL	TFLY	SK	SKY	INT	FR	FF	PR I	Ð
09/11	at Minnesota	2	0	2	0	0	0	0.0 0.0	0	0	0	0	0	0	0	0	0	0	0.0	0.0	0	0	0	0	0	0	0	0	0	0	0.0	0.0	0	0	0	0	0
09/18	Chicago	0	0	0	0	0	0	0.0 0.0	0	0	0	0	0	0	0	0	0	0	0.0	0.0	0	0	0	0	0	0	0	0	0	0	0.0	0.0	0	0	0	0	0
09/25	at Tampa Bay	0	0	0	0	0	0	0.0 0.0	0	0	0	0	0	0	0	0	0	0	0.0	0.0	0	0	0	0	0	0	0	0	0	0	0.0	0.0	0	0	0	0	0
10/02	New England	0	0	0	0	0	0	0.0 0.0	0	0	0	0	0	6	1	7	0	0	0.0	0.0	0	0	0	0	0	0	0	0	0	0	0.0	0.0	0	0	0	1	0
10/09	N.Y. Giants	1	0	1	0	0	0	0.0 0.0	0	0	0	0	0	0	0	0	0	0	0.0	0.0	0	0	0	0	0	0	0	0	0	0	0.0	0.0	0	0	0	0	1
10/16	N.Y. Jets	2	0	2	1	4	1	.0 4.0	0	0	0	1	0	2	0	2	0	0	0.0	0.0	0	0	0	0	0	0	1	1	0	0	0.0	0.0	0	0	0	0	0
10/23	at Washington																																				Т
10/30	at Buffalo																																				
11/06	at Detroit																																				
11/13	Dallas																																				
11/17	Tennessee																																				
11/27	at Philadelphia																																				
12/04	at Chicago																																				
12/19	L.A. Rams																																				П
12/25	at Miami																																				
01/01	Minnesota																																				Π
01/08	Detroit																																				
TOTALS		5	0	5	1	4	1	.0 4.0	0	0	0	1	0	8	1	9	0	0	0.0	0.0	0	0	0	0	0	0	1	1	0	0	0.0	0.0	0	0	0	1	1
CAREER	TOTALS	5	0	5	1	4	1	.0 4.0	0	0	0	1	0	51	18	69	2	2	0.5	2.5	1	0	0	2	3	17	8	25	1	4	1.5	i 7.5	0	0	0	6	1

						R/	ASHA	N GAR	Y									D	EAN L	OWR	C									ISAI	AH I	ACDU	FFIE				
DATE	OPP.	S	A	TK	TFL	TFLY	SK	SKY	INT	FR	FF	PR	PD	S	A	TK	TFL	TFLY	SK	SKY	INT	FR	FF	PR	PD	S	Α	TK	TFL	TFL	S	SKY	INT	FR	FF	PR	PD
09/11	at Minnesota	3	4	7	1	8	1.0	8.0	0	0	0	2	0	2	1	3	0	0	0.0	0.0	0	0	0	2	0	1	0	1	0	0	0.0	0.0	0	0	0	0	0
09/18	Chicago	2	0	2	2	12	1.0	7.0	0	0	0	1	0	4	1	5	0	0	0.0	0.0	0	0	0	0	0	0	0	0	0	0	0.0	0.0	0	0	0	0	0
09/25	at Tampa Bay	2	1	3	1	6	1.0	6.0	0	0	0	1	0	1	2	3	0	0	0.0	0.0	0	0	0	0	0	0	0	0	0	0	0.0	0.0	0	0	0	0	0
10/02	New England	4	3	7	1	8	2.0	17.0	0	1	1	2	0	2	3	5	0	0	0.5	3.0	0	0	0	1	0	0	0	0	0	0	0.0	0.0	0	0	0	0	0
10/09	N.Y. Giants	3	0	3	0	0	0.0	0.0	0	0	0	0	0	2	1	3	0	0	0.0	0.0	0	0	0	0	0	0	0	0	0	0	0.0	0.0	0	0	0	0	0
10/16	N.Y. Jets	4	0	4	2	7	1.0	7.0	0	0	0	1	0	2	0	2	0	0	0.0	0.0	0	0	0	0	1	0	0	0	0	0	0.0	0.0	0	0	0	0	0
10/23	at Washington																																				
10/30	at Buffalo																																				
11/06	at Detroit																																				
11/13	Dallas																																				
11/17	Tennessee																																				
11/27	at Philadelphia																																				
12/04	at Chicago																																				
12/19	L.A. Rams																																				
12/25	at Miami																																				
01/01	Minnesota																																				
01/08	Detroit																																				
TOTALS		18	8	26	7	41	6.0	45.0	0	1	1	7	0	13	8	21	0	0	0.5	3.0	0	0	0	3	1	1	0	1	0	0	0.0	0.0	0	0	0	0	0
CAREER	TOTALS	78	60	138	23	136	22.5	160.0	0	4	3	53	1	153	113 2	266	26	136	15.5	127.0	1	4	1	36	16	1	0	1	0	0	0.1	0.0	0	0	0	0	0

# INDIVIDUAL GXG STATS: DEFENSIVE

						KEI	SEAP		DN									J	ARRA	N REEL	)									DAR	NELL	SAV	AGE				
DATE	OPP.	S	A	TK	TFL	TFLY	SK	SKY	INT	FR	FF	PR	PD	S	A	TK	TFL	TFLY	SK	SKY	INT	FR	FF	PR	PD	S	A	TK	TFL	TFLY	SK	SKY	INT	FR	FF	PR	PD
09/11	at Minnesota	1	0	1	0	0	0.0	0.0	0	0	0	0	0	3	1	4	1	0	0.0	0.0	0	0	0	0	0	2	0	2	0	0	0.0	0.0	0	0	0	0	0
09/18	Chicago	0	0	0	0	0	0.0	0.0	0	0	0	0	0	2	1	3	0	0	0.0	0.0	0	0	0	0	0	6	0	6	0	0	0.0	0.0	0	0	0	0	0
09/25	at Tampa Bay	5	1	6	0	0	0.0	0.0	0	0	1	0	0	1	0	1	0	0	0.0	0.0	0	1	0	0	0	1	0	1	0	0	0.0	0.0	0	1	0	0	0
10/02	New England	0	0	0	0	0	0.0	0.0	0	0	0	0	0	4	4	8	1	9	1.0	9.0	0	0	0	1	0	2	2	4	1	2	0.0	0.0	0	0	0	0	0
10/09	N.Y. Giants	0	0	0	0	0	0.0	0.0	0	0	0	0	0	2	1	3	1	0	0.0	0.0	0	0	0	0	0	3	0	3	0	0	0.0	0.0	0	0	0	0	0
10/16	N.Y. Jets	0	0	0	0	0	0.0	0.0	0	0	0	0	0	3	1	4	0	0	0.0	0.0	0	0	0	0	0	3	0	3	0	0	0.0	0.0	0	0	0	0	1
10/23	at Washington																																				
10/30	at Buffalo																																				
11/06	at Detroit																																				
11/13	Dallas																																				
11/17	Tennessee																																				
11/27	at Philadelphia																																				
12/04	at Chicago																																				
12/19	L.A. Rams																																				
12/25	at Miami																																				
01/01	Minnesota																																				
01/08	Detroit																																				
TOTALS		6	1	7	0	0	0.0	0.0	0	0	1	0	0	15	8	23	3	9	1.0	9.0	0	1	0	1	0	17	2	19	1	2	0.0	0.0	0	1	0	0	1
CAREER	TOTALS	21	6	27	0	0	0.0	0.0	0	0	1	2	1	138	122	260	27	134	25.5	164.0	0	4	5	71	7	162	56	218	7	19	1.0	10.0	8	2	2	3	29

						1	T.J. :	SLATO	L									PR	ESTO	N SMI	TH									E	RIC S	TOKE	S				
DATE	OPP.	s	A	тк	TFL	TFL Y		SKY	INT	FR	FF	PR	PD	s	A	тк	TFL	TFL Y	SK	SKY	INT	FR	FF	PR	PD	s	A	тк	TFL	TFL Y	SK	SKY	INT	FR	FF	PR	PD
09/11	at Minnesota	0	1	1	0	0	0.0	0.0	0	0	0	0	0	2	1	3	0	0	0.0	0.0	0	0	0	2	0	3	1	4	0	0	0.0	0.0	0	0	0	0	0
09/18	Chicago	0	0	0	0	0	0.0	0.0	0	0	0	0	0	4	3	7	2	15	2.0	15.0	0	0	0	3	0	1	1	2	0	0	0.0	0.0	0	0	0	0	0
09/25	at Tampa Bay	0	0	0	0	0	0.0	0.0	0	0	0	0	0	0	0	0	0	0	0.0	0.0	0	0	0	0	0	1	0	1	0	0	0.0	0.0	0	0	0	0	0
10/02	New England	1	0	1	0	0	0.0	0.0	0	0	0	0	0	1	2	3	0	0	0.5	3.0	0	0	0	1	0	5	0	5	0	0	0.0	0.0	0	0	0	0	0
10/09	N.Y. Giants	2	2	4	0	0	0.0	0.0	0	0	0	0	0	3	1	4	1	4	1.0	4.0	0	0	0	3	0	5	1	6	0	0	0.0	0.0	0	0	0	0	0
10/16	N.Y. Jets	0	1	1	0	0	0.0	0.0	0	0	0	0	0	2	0	2	0	0	0.0	0.0	0	0	0	0	0	3	0	3	0	0	0.0	0.0	0	0	0	0	0
10/23	at Washington		_																																		
10/30	at Buffalo																																				_
11/06	at Detroit																																				
11/13	Dallas																																				
11/17	Tennessee																																				
11/27	at Philadelphia																																				
12/04	at Chicago																																				
12/19	L.A. Rams																																				
12/25	at Miami																																				
01/01	Minnesota																																				
01/08	Detroit																																				
TOTALS		3	4	7	0	0	0.0	0.0	0	0	0	0	0	12	7	19	3	19	3.5	22.0	0	0	0	9	0	18	3	21	0	0	0.0	0.0	0	0	0	0	0
CAREER	TOTALS	17	13	30	0	0	1.0	4.5	0	0	0	2	0	211	126	337	59	318	53.0	380. 5	5	5	6	125	21	61	15	76	0	0	0.0	0.0	1	0	0	0	14

						QL	AY V	VALK	ER									DE\	/ONT	E WY	ATT			_	_
						TFL												TFL							
DATE	OPP.	S	A		TFL	Y			INT		FF			8	A	TK	TFL	Y		SKY				PR	
09/11	at Minnesota	7	1	8	0	0	0.0	0.0	0	0	0	0	0	0	1	1	0	0	0.0	0.0	0	0	0	0	0
09/18	Chicago	3	2	5	0	0	0.0	0.0	0	0	0	0	1	0	0	0	0	0	0.0	0.0	0	0	0	0	0
09/25	at Tampa Bay	3	2	5	0	0	0.0	0.0	0	0	1	0	0	0	0	0	0	0	0.0	0.0	0	0	0	0	0
10/02	New England	4	2	6	1	2	0.0	0.0	0	0	0	0	0	1	0	1	0	0	0.0	0.0	0	0	0	0	0
10/09	N.Y. Giants	5	3	8	0	0	0.0	0.0	0	0	0	0	0					ON	INAC	TIVE	LIST				
10/16	N.Y. Jets	3	4	7	0	0	0.0	0.0	0	0	0	0	0	0	0	0	0	0	0.0	0.0	0	0	0	0	0
10/23	at Washington		_				_		-			_	_		_		-		-		_		_		_
10/30	at Buffalo																								
11/06	at Detroit																								
11/13	Dallas																								
11/17	Tennessee																								
11/27	at Philadelphia																								_
12/04	at Chicago																								
12/19	L.A. Rams																								
12/25	at Miami																								
01/01	Minnesota																								
01/08	Detroit																								
TOTALS		25	14	39	1	2	0.0	0.0	0	0	1	0	1	1	1	2	0	0	0.0	0.0	0	0	0	0	0
CAREER	TOTALS	25	14	39	1	2	0.0	0.0	0	0	1	0	1	1	1	2	0	0	0.0	0.0	0	0	0	0	0

# **INDIVIDUAL GXG STATS: PUNTING**

			2022 REGUL	AR SEASON IND	IVIDUAL GAME	-BY-GAME STATS			
PUNTI	NG:				PAT O'D	ONNELL			
DATE	OPP.	NO.	YDS	AVG	ТВ	IN 20	LG	NET	BLK
09/11	at Minnesota	4	179	44.8	0	3	53	43.0	0
09/18	Chicago	2	122	61.0	1	1	72	51.0	0
09/25	at Tampa Bay	7	339	48.4	0	5	63	44.7	0
10/02	New England	5	210	42.0	0	2	48	32.2	0
10/09	N.Y. Giants	3	124	41.3	0	1	50	41.3	0
10/16	N.Y. Jets	5	244	48.8	0	2	62	35.0	1
10/23	at Washington								
10/30	at Buffalo								
11/06	at Detroit								
11/13	Dallas								
11/17	Tennessee								
11/27	at Philadelphia								
12/04	at Chicago								
12/19	L.A. Rams								
12/25	at Miami								
01/01	Minnesota								
01/08	Detroit								
TOTAL	S	26	1,218	46.8	1	14	72	40.1	1

# INDIVIDUAL GXG STATS: KICKOFF RETURNS

				20	022 RE	GULAR	SEASO	N INDI	/IDUAL	GAME-	BY-GAI	ME STA	TS						
KICKOFF F	RETURNS:		ł	EISEAN	I NIXOI	N			A	MARI R	ODGER	S			CH	RISTIAN	I WATS	ON	
DATE OF	PP.	NO.	YDS	AVG	LG	FC	TD	NO.	YDS	AVG	LG	FC	TD	NO.	YDS	AVG	LG	FC	TD
09/11 at	Minnesota	0	0	0.0	0	0	0	1	14	14.0	14	0	0	0	0	0.0	0	0	0
09/18 Ch	nicago	0	0	0.0	0	0	0	1	24	24.0	24	0	0	0	0	0.0	0	0	0
09/25 at	Tampa Bay	0	0	0.0	0	0	0	0	0	0.0	0	0	0			ON INACT	TIVE LIST		
10/02 Ne	ew England	0	0	0.0	0	0	0	3	66	22.0	34	0	0	0	0	0.0	0	0	0
10/09 N.	Y. Giants	0	0	0.0	0	0	0	1	18	18.0	18	0	0	2	35	17.5	18	0	0
10/16 N.	.Y. Jets	1	32	32.0	32	0	0	0	0	0.0	0	0	0			ON INACT	TIVE LIST		
10/23 at	Washington																		
10/30 at	Buffalo																		
11/06 at	Detroit																		
11/13 Da	allas																		
11/17 Te	ennessee																		
11/27 at	Philadelphia																		
12/04 at	Chicago																		
12/19 L.A	A. Rams																		
12/25 at	Miami																		
01/01 Mi	innesota																		
01/08 De	etroit																		
TOTALS		1	32	32.0	32	0	0	6	122	20.3	34	0	0	2	35	17.5	18	0	0

# INDIVIDUAL GXG STATS: PUNT RETURNS

		2	2022 REGULAR SEASO	N INDIVIDUAL GAME-	BY-GAME STATS		
PUNT I	RETURNS:			AMARI R	ODGERS		
DATE	OPP.	NO.	YDS	AVG	LG	FC	TD
09/11	at Minnesota	1	12	12.0	12	4	0
09/18	Chicago	3	20	6.7	20	1	0
09/25	at Tampa Bay	2	21	10.5	14	3	0
10/02	New England	2	11	5.5	7	2	0
10/09	N.Y. Giants	1	11	11.0	11	1	0
10/16	N.Y. Jets	5	22	4.4	8	0	0
10/23	at Washington						
10/30	at Buffalo						
11/06	at Detroit						
11/13	Dallas						
11/17	Tennessee						
11/27	at Philadelphia						
12/04	at Chicago						
12/19	L.A. Rams						
12/25	at Miami						
01/01	Minnesota						
01/08	Detroit						
TOTAL	S	14	97	6.9	20	11	0

# **SCORING DRIVES**

			FAUKER	10 2022	ILLUULAI	R SEASON SC		120		
			DRIVE				FIRST			
ATE	OPPONENT	ACQUIRED	START	PLAYS	YARDS	Q TIME	DOWNS	SCORING PLAY	GB	OP
09/11	at Minnesota	Kickoff	GB 25	7	75	Q3 4:30	4	A. Dillon: 2-yard run	7	20
09/18	Chicago	Kickoff	GB 25	13	53	Q1 6:27	4	M. Crosby: 40-yard FG	3	0
		Kickoff	GB 25	9	75	Q1 4:43	5	Q2: A. Jones: 15-yard run	10	7
		Punt	GB 46	9	54	Q2 5:35	4	A. Jones: 8-yard pass from A.	17	7
		Punt	GB 33	7	67	Q2 2:38	4	Rodgers	24	7
		Downs	GB 1	10	89	Q4 5:39	3	A. Lazard: 5-yard pass from A.	27	1(
		Donno	45.	10		a 10.00	Ū	Rodgers M. Crosby: 28-yard FG	2,	
09/25	at Tampa Bay	Kickoff	GB 25	10	75	Q1 6:04	4	R. Doubs: 5-yard pass from A.	7	3
		Punt	GB 29	12	71	Q1 6:49	5	Rodgers	14	3
		. unt	45 20			a 110:10	Ū	Q2: A. Lazard: 6-yard pass from A. Rodgers		
10/02	New England	Punt	50	6	50	Q1 3:03	4	Q2: C. Watson: 15-yard run	7	3
	-	Kickoff	yard	10	81	Q3 5:40	4	R. Tonyan: 20-yard pass from A.	14	10
		Kickoff	line	8	59	Q3 4:47	3	Rodgers	17	17
		Kickoff	GB 19	9	75	Q4 5:00	4	M. Crosby: 38-yard FG	24	24
		Punt	GB 21	12	77	0T 6:47	4	R. Doubs: 13-yard pass from A.	27	24
		T unc	GB 25 GB 10	12		010.47	4	Rodgers M. Crosby: 31-yard FG	21	5
10/09	N.Y. Giants	Kickoff	GB 24	9	49	Q1 3:55	2	M. Crosby: 46-yard FG	3	0
0,00	in the ordered	Punt	GB 40	5	60	Q1 2:15	3	A. Lazard: 4-yard pass from A.	10	0
		Kickoff	GB 25	13	75	Q1 7:44	6	Rodgers	17	3
			GB 25 GB 25		75 45		3		20	1
		Kickoff	GB 20	8	40	Q2 1:15	3	Q2: M. Lewis: 2-yard pass from A. Rodgers M. Crosby: 48-yard FG	20	1
10/16	N.Y. Jets	Missed FG	GB 43	6	46	Q2 0:31	3	M. Crosby: 29-yard FG	3	3
10/10	N. 1. Jets	Kickoff	GB 25	6	75	Q3 3:08	4	A. Lazard: 25-yard pass from A. Rodgers	10	10
10/23	at Washington									
10/30	at Buffalo									
11/06	at Detroit									
11/13	Dallas									
11/17	Tennessee									
11/27	at Philadelphia									-
12/04	at Chicago									
12/19	L.A. Rams									
12/25	at Miami									-
01/01	Minnesota									-
01/08	Detroit									-
	AVG			8.9	65.8 4	:33	3.8			
	TOTALS			169	1,251 8		73			

# **DRIVE CHARTS - OPENING DRIVES**

						20	22 R	EGULA	R SEAS	SON							
					PAC	(ERS							OPPO	NENT			
			FIRS	T HALF			SECO	ND HAL	F		FIRS	T HALF			SECO	ND HAL	F
DATE	OPPONENT	PLAYS	YDS	TIME	RESULT												
09/11	at Minnesota	5	13	1:49	Punt	5	15	2:54	FUM	10	78	5:43	TD	4	-5	2:20	FG
09/18	Chicago	13	53	6:27	FG	6	55	3:47	FUM	7	71	3:56	TD	3	7	2:00	Punt
09/25	at Tampa Bay	10	75	6:04	TD	4	7	2:14	Punt	10	48	5:55	FG	5	29	1:28	FUM
10/02	New England	2	25	0:53	FUM	10	81	5:40	TD	10	56	5:15	FG	7	75	4:28	TD
10/09	N.Y. Giants	9	49	3:55	FG	7	46	4:42	Punt	3	6	1:37	Punt	11	56	7:03	FG
10/16	N.Y. Jets	3	1	0:57	Punt	6	11	3:34	Punt	3	9	1:35	Punt	3	1	1:05	Punt

# **DRIVE EFFICIENCY - GAME-BY-GAME**

						(THROUG	H WEEK 6	)						
DATE	TEAMS	DRIVES	3/0UT	TD	FGA	FGM	PNT	DWN	TRN	SAF	CLK	POINTS	PTS/DRV	EFF
9/11	Green Bay	11	3	1	0	0	4	2	2	0	2	7	0.64	0.091
	at Minnesota	10	2	2	3	3	5	0	0	0	0	23	2.30	0.500
9/18	Green Bay	9	1	3	2	2	2	0	1	0	1	27	3.00	0.556
	Chicago	9	6	1	1	1	4	1	1	0	1	10	1.11	0.222
9/25	Green Bay	12	7	2	0	0	7	0	2	0	1	14	1.17	0.167
	at Tampa Bay	12	5	1	2	2	6	0	2	0	1	12	1.00	0.250
10/2	Green Bay	14	5	3	2	2	5	0	2	0	2	27	1.93	0.357
	New England	11	4	2	1	1	7	0	1	0	0	17	1.55	0.273
10/9	Green Bay	9	3	2	2	2	3	1	0	1	1	20	2.22	0.444
	N.Y. Giants	8	2	3	2	2	2	0	0	0	0	27	3.38	0.750
10/16	Green Bay	13	5	1	2	1	6	3	1	0	0	10	0.77	0.154
	N.Y. Jets	12	6	2	3	2	6	0	0	0	1	20	1.67	0.333
10/23	Green Bay													
	at Washington													
10/30	Green Bay													
	at Buffalo													
11/6	Green Bay													
	at Detroit													
11/13	Green Bay													
	Dallas													
11/17	Green Bay													
	Tennessee													
11/27	Green Bay													
	at Philadelphia													
12/4	Green Bay													
	at Chicago													
12/19	Green Bay													
	L.A. Rams													
12/25	Green Bay													
	at Miami													
1/1	Green Bay													
	Minnesota													
1/8	Green Bay													
	Detroit													
TOTALS	PACKERS	68	24	12	8	7	27	6	8	1	7	105	1.54	0.279
	OPPONENTS	62	25	11	12	11	30	1	4	0	3	109	1.76	0.371

#### 2022 REGULAR SEASON GREEN BAY PACKERS DRIVES ENDED BY...

# YARDS GAINED BY DOWN

									2 REG	ULAR	SEA	SON 1	ARDS	GAIN	ED BY	DOW	N								
PACKERS OPPONENT 1ST DOWN 2ND DOWN 3RD DOWN 4TH DOWN 1ST DOWN 2ND DOWN 3RD DOWN								47	H DO	AVA:															
Date	Opponent	Att			Att				Yds			Yds			Yds				Avg						Avg
09/11	at Minnesota	30		4.9	20	173		9	19	2.1	2	0	0.0	27	232		20	100	5.0	13	58	4.5	1	5	5.0
09/18	Chicago	32	163	5.1	25	212	8.5	9	39	4.3	0	0	0.0	19	97	5.1	14	98	7.0	7	61	8.7	1	0	0.0
09/25	at Tampa Bay	26	132	5.1	20	122	6.1	15	64	4.3	0	0	0.0	28	161	5.8	19	106	5.6	11	14	1.3	1	4	4.0
10/02	New England	34	201	5.9	22	136	6.2	14	89	6.4	1	17	17.0	26	116	4.5	21	131	6.2	11	24	2.2	0	0	0.0
10/09	N.Y. Giants	29	141	4.9	21	102	4.9	10	58	5.8	1	0	0.0	27	110	4.1	20	173	8.7	11	58	5.3	0	0	0.0
10/16	N.Y. Jets	27	151	5.6	22	86	3.9	16	56	3.5	4	3	0.8	24	178	7.4	18	86	4.8	11	14	1.3	0	0	0.0
10/23	at Washingto n																								
10/30	at Buffalo																								
11/06	at Detroit																								
11/13	Dallas																								
11/17	Tennessee																								
11/27	at Philadelphi a																								
12/04	at Chicago																								
12/19	L.A. Rams																								
12/25	at Miami																								
01/01	Minnesota																								
01/08	Detroit																								
	TOTALS	178	934	5.2	130	831	6.4	73	325	4.5	8	20	2.5	151	894	5.9	112	694	6.2	64	229	3.6	3	9	3.0

# **THIRD-DOWN EFFICIENCY**

			PACK	ERS 2022 F	IEGULAR SE	ASON THIR	D-DOWN E	FFICIENCY				
						CKERS						
Date	Opponent	3rd & 1	3rd & 2	3rd & 3	3rd & 4	3rd & 5	3rd & 6	3rd & 7	3rd & 8	3rd & 9	3rd & 10+	Total
09/11	at Minnesota	1/2	0/0	0/0	1/1	1/1	0/0	0/4	0/1	0/0	0/0	3/9
09/18	Chicago	0/0	1/1	0/0	1/1	0/0	0/0	1/1	1/1	0/0	1/5	5/9
09/25	at Tampa Bay	1/1	0/2	1/2	1/2	0/3	1/1	1/2	1/1	0/0	0/1	6/15
10/02	New England	1/1	1/2	2/3	0/1	0/0	1/1	0/1	0/2	0/2	1/1	6/14
10/09	N.Y. Giants	0/1	1/1	0/0	2/2	0/1	0/0	0/0	1/2	0/0	0/3	4/10
10/16	N.Y. Jets	1/3	1/2	0/1	1/2	0/1	0/0	1/1	0/2	0/2	0/2	4/16
10/23	at Washington											
10/30	at Buffalo											
11/06	at Detroit											
11/13	Dallas											
11/17	Tennessee											
11/27	at Philadelphia											
12/04	at Chicago											
12/19	L.A. Rams											
12/25	at Miami											
01/01	Minnesota											
01/08	Detroit											
	TOTALS	4/8	4/8	3/6	6/9	1/6	2/2	3/9	3/9	0/4	2/12	28 / 73
		50.0%	50.0%	50.0%	66.7%	16.7%	100.0%	33.3%	33.3%	0.0%	16.7%	38.4%
		3RD & 1	-3: 11 / 22	= 50.0%	3RD &	4-6:9/17=	52.9%	3R	D & 7-10+:	8 / 34 = 23.	5%	

#### **OPPONENT 2022 REGULAR SEASON THIRD-DOWN EFFICIENCY**

					OP	PONENT						
Date	Opponent	3rd & 1	3rd & 2	3rd & 3	3rd & 4	3rd & 5	3rd & 6	3rd & 7	3rd & 8	3rd & 9	3rd & 10+	Total
09/11	at Minnesota	2/2	0/2	0/0	0/0	1/1	0/1	1/2	0/1	0/1	0/3	4 / 13
09/18	Chicago	0/0	0/1	0/0	0/0	1/1	0/1	0/0	0/0	0/0	0/4	1/7
09/25	at Tampa Bay	2/3	0/0	0/0	0/0	0/1	0/0	0/1	0/0	0/1	0/5	2/11
10/02	New England	1/1	0/0	2/3	0/0	0/1	0/0	0/0	0/2	0/0	0/4	3/11
10/09	N.Y. Giants	0/0	0/0	2/2	2/3	0/0	0/0	0/1	0/1	1/1	1/3	6/11
10/16	N.Y. Jets	1/3	0/1	0/0	0/0	0/0	0/3	0/0	0/0	0/1	0/3	1/11
10/23	at Washington											
10/30	at Buffalo											
11/06	at Detroit											
11/13	Dallas											
11/17	Tennessee											
11/27	at Philadelphia											
12/04	at Chicago											
12/19	L.A. Rams											
12/25	at Miami											
01/01	Minnesota											
01/08	Detroit											
	TOTALS	6/9	0/4	4/5	2/3	2/4	0/5	1/4	0 / 4	1/4	1/22	17 / 64
		66.7%	0.0%	80.0%	66.7%	50.0%	0.0%	25.0%	0.0%	25.0%	4.5%	26.6%
		3RD & 1	-3: 10 / 18	= 55.6%	3RD &	4-6: 4 / 12 =	33.3%	3F	D & 7-10+:	3 / 34 = 8.	3%	

# FOURTH-DOWN EFFICIENCY

				2022 RI	EGULAR SE	ASON FOU	RTH-DOW	N EFFICIEN	CY				
				PAC						OPPO			
Date	Opponent	4th & 1	4th & 2	4th & 3	4th & 4	4th & 5+	Total	4th & 1	4th & 2	4th & 3	4th & 4	4th & 5+	Total
09/11	at Minnesota	0/2	0/0	0/0	0/0	0/0	0/2	1/1	0/0	0/0	0/0	0/0	1/1
09/18	Chicago	0/0	0/0	0/0	0/0	0/0	0/0	0/1	0/0	0/0	0/0	0/0	0/1
09/25	at Tampa Bay	0/0	0/0	0/0	0/0	0/0	0/0	1/1	0/0	0/0	0/0	0/0	1/1
10/02	New England	1/1	0/0	0/0	0/0	0/0	1/1	0/0	0/0	0/0	0/0	0/0	0/0
10/09	N.Y. Giants	0/1	0/0	0/0	0/0	0/0	0/1	0/0	0/0	0/0	0/0	0/1	0/1
10/16	N.Y. Jets	1/1	0/1	0/1	0/0	0/1	1/4	0/0	0/0	0/0	0/0	0/0	0/0
10/23	at Washington												
10/30	at Buffalo												
11/06	at Detroit												
11/13	Dallas												
11/17	Tennessee												
11/27	at Philadelphia												
12/04	at Chicago												
12/19	L.A. Rams												
12/25	at Miami												
01/01	Minnesota												
01/08	Detroit												
	TOTALS	2/5	0/1	0/1	0 / 0	0/1	2/8	2/3	0 / 0	0/0	0 / 0	0/1	2/4
		40.0%	0.0%	0.0%	0.0%	0.0%	25.0%	66.7%	0.0%	0.0%	0.0%	0.0%	50.0%

### **INSIDE THE 20**

DATE	OPPONENT	OFFENSE	DEFENSE
09/11	at Minnesota	Downs TD - Run Downs	TD - Pass FG - 28 yards FG - 29 yards
09/18	Chicago	FG - 40 yards TD - Run TD - Pass TD - Pass FG - 28 yards	TD - Run Downs
09/25	at Tampa Bay	TD - Pass TD - Pass Fumble	TD - Pass
10/02	New England	TD - Run TD - Pass TD - Pass FG - 31 yards	FG - 37 yards TD - Run
10/09	N.Y. Giants	TD - Pass TD - Pass Downs	TD - Run FG - 37 yards TD - Run TD - Run
10/16	N.Y. Jets	FG - 29 yards	FG - 32 yards FG - 23 yards
10/23	at Washington		
10/30	at Buffalo		
11/06	at Detroit		
11/13	Dallas		
11/17	Tennessee		
11/27	at Philadelphia		
12/04	at Chicago		
12/19	L.A. Rams		
12/25	at Miami		
01/01	Minnesota		
01/08	Detroit		

	<b>OFFENSE</b>	DEFENSE
Inside the 20	19	14
Scores	15	13
Touchdowns	11	7
Field Goals	4	6
Total Points in 20	89	66
Fumbles	1	0
Interceptions	0	0
Missed Field Goals	0	0
Lost on Downs	3	1
End of Half/Game	0	0
TDs Outside	1	4
Red-Zone Percentage	57.9	50.0

# **GOAL-TO-GO SITUATIONS**

DATE	OPPONENT	OFFENSE	DEFENSE
09/11	at Minnesota	Lost on Downs	Field Goal - 29 yards
09/18	Chicago	NONE	Lost on Downs
09/25	at Tampa Bay	TD - Pass Fumble	TD - Pass
10/02	New England	NONE	TD - Run
10/09	N.Y. Giants	TD - Pass	TD - Run TD - Run TD - Run
10/16	N.Y. Jets	NONE	Field Goal - 23 yards
10/23	at Washington		
10/30	at Buffalo		
11/06	at Detroit		
11/13	Dallas		
11/17	Tennessee		
11/27	at Philadelphia		
12/04	at Chicago		
12/19	L.A. Rams		
12/25	at Miami		
01/01	Minnesota		
01/08	Detroit		

#### OFFENSE DEFENSE

4	8
2	7
2	5
0	2
14	40
1	0
0	0
0	0
0	0
1	1
0	0
50.0	62.5
	2 2 0 14 1 0 0 0 0 1 0

### **BIG PLAYS OF 20+ YARDS**

DATE	OPPONENT	OTC	PACKERS PLAYER	DUP	PASS	DOWN	DESIN T	070	OPP. PLAYER	RUN	PASS	DOWN	RESUL
				KUN						RUN			
09/11	at Minnesota	2	Aaron Rodgers -> Robert Tonyan Aaron Rodgers -> Aaron Jones		23 22	1-10-GB 20 2-7-GB 46	Downs Downs	1	Kirk Cousins -> Justin Jefferson Kirk Cousins -> Justin Jefferson		20 22	3-5-MIN 39 2-5-GB 36	TD TD
		2	Aaron Rodgers -> Aaron Jones Aaron Jones run	29	22	2-7-GB 46 2-6-GB 29	TD	2	Kirk Cousins -> Justin Jefferson		22 64	2-5-GB 36 1-10-MIN 23	FG
		4	Aaron Rodgers -> Romeo Doubs	29	23	2-0-GB 29 2-19-GB 22	Punt	2	Kirk Cousins -> Justin Jefferson		36t	1-10-GB 36	TD
		4	Jordan Love -> Christian Watson		25	2-19-GB 22 2-10-GB 48	Game	4	Kirk Cousins -> Adam Thielen		22	1-10-08 30	FG
		4	Jordan Love -> Christian Watson		23	2-10-00 40	Gallie	4	Kirk Cousins -> Auant Theen Kirk Cousins -> Justin Jefferson		22	3-7-MIN 41	FG
09/18	Chicago		han below a second second		24	1-10-CHI 38	TD	1	Justin Fields -> Equanimeous St. Brown		30	2-10-CHI 45	TD
09/18	Unicago	1	Aaron Rodgers -> Sammy Watkins Aaron Rodgers -> Romeo Doubs		24	2-28-CHI 42	TD	4		28	30	2-10-CHI 45 2-20-CHI 25	Downs
		2			20	2-28-UHI 42 2-7-CHI 34	TD	4	David Montgomery run Khalil Herbert run	28		2+20-CHI 25 1-10-GB 47	
		2	Aaron Rodgers -> Randall Cobb Aaron Jones run	36	20	2-7-UHI 34 1-10-GB 26	FUM	4	Knaill Herbert run	27		1-10-6B 47	Down
				30	55	2-11-GB 12	FUM						
		4	Aaron Rodgers -> Sammy Watkins										
09/25	at Tampa Bay	1	Aaron Rodgers -> Romeo Doubs		21	2-2-GB 46	TD	1	Tom Brady -> Breshad Perriman		24	1-10-TB 25	FG
		2	Aaron Rodgers -> Tyler Davis		23	3-1-TB 29	TD	4	Tom Brady -> Jaelon Darden		25	1-10-TB 25	Punt
		2	Aaron Rodgers -> Randall Cobb		40	1-10-GB 38	FUM						
		4	Aaron Rodgers -> Allen Lazard		26	2-4-GB 32	Punt						
10/02	New England	1	Aaron Rodgers -> Allen Lazard		24	1-10-GB 25	FUM	1	Brian Hoyer -> Nelson Agholor		27	2-4-GB 46	FG
		1	Aaron Jones run	20		2-5-GB 25	Punt	3	Bailey Zappe -> DeVante Parker		25t	1-15-GB 25	TD
		3	Aaron Rodgers -> Allen Lazard		32	3-10-GB 19	TD	4	Bailey Zappe -> Nelson Agholor		21	2-8-GB 30	TD
		3	Aaron Rodgers -> Robert Tonyan		20t	2-19-NE 20	TD						
		4	Aaron Rodgers -> Randall Cobb		24	3-6-GB 29	TD						
		5	Aaron Rodgers -> Allen Lazard		22	2-7-GB 13	FG						
10/09	N.Y. Giants	1	Aaron Rodgers -> Randall Cobb		35	3-8-GB 26	FG	1	Daniel Jones -> Darius Slayton		26	1-10-NYG 24	FG
		1	Aaron Rodgers -> Romeo Doubs		22	2-6-GB 44	TD	2	Saquon Barkley run	40		2-7-NYG 22	TD
		2	Aaron Rodgers -> Randall Cobb		20	1-10-NYG 49	FG	4	Daniel Jones -> Saquon Barkley		41	2-10-NYG 40	TD
10/16	N.Y. Jets	1	Aaron Rodgers -> Allen Lazard		35	3-7-GB 30	Miss FG	3	Zach Wilson -> Corey Davis		41	1-10-NYJ 39	TD
		3	Aaron Rodgers -> Allen Lazard		25t	1-10-NYJ 25	TD	3	Braxton Berrios run	20t		1-10-GB 20	TD
								4	Breece Hall run	34t		1-10-GB 34	TD
								4	Michael Carter run	25		1-10-GB 38	FG
10/23	at Washington					-							
10/30	at Buffalo												
11/06	at Detroit		-										
11/13	Dallas		-										
11/17	Tennessee												
11/27	at Philadelphia												
12/04	at Chicago												
12/19	L.A. Rams												
12/25	at Miami												
01/01	Minnesota												
01/08	Detroit												
TOTALS			25 - 666 (26.6), 2 TDS (3 RUNS, 0	TDC 00		0 0 700)			21 - 619 (29.5), 4 TDS (6 RUNS,		DACO	0 700)	

# BIG PLAYS: RUSH 10+, RECEPTIONS 20+, RETURNS 30+

			JSHES			RECEPTION				RETUR		
DATE OPPONENT	GAIN	PLAYER	QTR	RESULT	-	PLAYER	QTR		GAIN	PLAYER	QTR	RESULT
09/11 at Minnesota	10	Aaron Jones	1	Punt	23	Robert Tonyan	2'	Downs				
	14	AJ Dillon	3	Fumble	22	Aaron Jones	2'	Downs				
	29	Aaron Jones	3'	TD	23	Romeo Doubs	4	Punt				
	11	AJ Dillon	3'	TD	25	Christian Watson	4	Game				
	11	Romeo Doubs	3	TD								
09/18 Chicago	15t	Aaron Jones	2	TD	24	Sammy Watkins	1	TD				
	14	Aaron Jones	2	TD	20	Romeo Doubs	2	TD				
	36	Aaron Jones	3'	Fumble	20	Randall Cobb	2	TD				
	11	AJ Dillon	3'	Fumble	55	Sammy Watkins	4	FG				
	18	Aaron Jones	4	FG								
09/25 at Tampa Bay	10	Aaron Jones	1	TD	21	Romeo Doubs	1	TD				
					23	Tyler Davis	2	TD				
					40	Randall Cobb	2	Fumble				
					26	Allen Lazard	4	Punt				
10/02 New England	20	Aaron Jones	1	Punt	24	Allen Lazard	1	Fumble	34	Amari Rodgers (KR)	2	Half
	10	Aaron Jones	1'	TD	32	Allen Lazard	3'	TD				
	10	Aaron Jones	2'	TD	20t	Robert Tonyan	3'	TD				
	15t	Christian Watson	2'	TD	24	Randall Cobb	4	TD				
	12	Aaron Jones	3'	TD	22	Allen Lazard	5	FG				
	17	Aaron Jones	3'	TD								
	13	AJ Dillon	4	TD								
10/09 N.Y. Giants	11	Aaron Jones	2	FG	35	Randall Cobb	1	FG				
	11	AJ Dillon	3	Punt	22	Romeo Doubs	1	TD				
					20	Randall Cobb	2	FG				
10/16 N.Y. Jets	19	AJ Dillon	3	Blocked Punt	35	Allen Lazard	1	Miss FG	32	Keisean Nixon (KR)	3	Blocked Punt
					25t	Allen Lazard	3	TD				
10/23 at Washington												
10/30 at Buffalo												
11/06 at Detroit												
11/13 Dallas												
11/17 Tennessee												
11/27 at Philadelphia												
12/04 at Chicago												
12/19 L.A. Rams												
12/25 at Miami												
01/01 Minnesota												
01/08 Detroit												

- result within the same drive

# **BIG-YARDAGE GAMES**

			A:				
		2022 REGULAR SEASON BIG-YAF	IDAGE GAMES				
		100-YARD PASS RECEIV	/ERS				
DATE	OPPONENT	PLAYER	REC.	YDS.	AVG.	LG	TD
10/2	vs. New England	Allen Lazard	6	116	19.3	32	0
		100-YARD RUSHER	S				
DATE	OPPONENT	PLAYER	ATT.	YDS.	AVG.	LG	TD
9/18	vs. Chicago	Aaron Jones	15	132	8.8	36	1
10/2	vs. New England	Aaron Jones	16	110	6.9	20	0
	-						

		2022 OPPONENTS BIG-YARDAGE	GAMES				
		100-YARD PASS RECEIVER	S				
DATE	OPPONENT	PLAYER	REC.	YDS.	AVG.	LG	TD
9/11	at Minnesota	Justin Jefferson	9	184	20.4	64	2
		100-YARD RUSHERS					
DATE	OPPONENT	PLAYER	ATT.	YDS.	AVG.	LG	TD
9/18	vs. Chicago	David Montgomery	15	122	8.1	28	0
10/16	vs. N.Y. Jets	Breece Hall	20	116	5.8	34t	1

# **COMPLETIONS BY DISTANCE**

				2022 RE	GULAR SE	ASON			
DATE	OPPONENT	QUARTERBACK	LOSS	0-9	10-19	20-29	30-39	40-49	50+
09/11	at Minnesota	Love			3	1			
09/11	at winnesota	Rodgers		17	2	3			
09/18	Chicago	Rodgers	1	11 (2)	3	3			1
09/25	at Tampa Bay	Rodgers	2	19 (2)	2	3		1	
10/02	New England	Rodgers		10	6 (1)	4 (1)	1		
10/09	N.Y. Giants	Rodgers	3	15 (2)	4	2	1		
10/16	N.Y. Jets	Rodgers		18	6		1	1 (1)	
10/16	N.T. Jets	Love		2					
10/23	at Washington								
10/30	at Buffalo								
11/06	at Detroit								
11/13	Dallas								
11/17	Tennessee								
11/27	at Philadelphia								
12/04	at Chicago								
12/19	L.A. Rams								
12/25	at Miami								
01/01	Minnesota								
01/08	Detroit								
ы	AYER TOTALS	Love		2	3	1			
PI	ATEN TUTALS	Rodgers	6	90 (6)	23 (1)	15 (1)	3	2 (1)	1
		TEAM TOTALS	6	92 (6)	26 (1)	16 (1)	3	2 (1)	1

# WEEKLY INDIVIDUAL STATISTICAL LEADERS

												LEADERS (THROUGH						
		SCORING		PASSING YAR		CARRIES			-			RECEIVING YARDS	TACKLES		SOLO TACKLES		SACKS	ŝ
DATE				PLAYER				PLAYER NO				PLAYER NO.	PLAYER				PLAYER	NC
09/11	at Vikings	A. Dillon	6	A. Rodgers	195				_		_	A. Dillon 46	D. Campbell	11	Q. Walker	7	R. Gary	1.0
09/18	Bears	A. Jones	12	A. Rodgers	234	A. Dillon	18	A. Jones 13		C. Watson R. Cobb A. Jones S. Watkins	3	S. Watkins 93	P. Smith	7	D. Savage	6	P. Smith	2.0
09/25	at Buccaneers	A. Lazard R. Doubs	6	A. Rodgers		A. Dillon A. Jones	12	A. Jones 36	6	R. Doubs	8	R. Doubs 73	D. Campbell	14	D. Campbell R. Douglas	8	K. Clark	2.0
10/02	Patriots	M. Crosby	9	A. Rodgers	251	A. Dillon	17	A. Jones 11	0	A. Lazard	6	A. Lazard 116	J. Reed	8	D. Campbell R. Ford	6	R. Gary	2.0
10/09	Giants	M. Crosby	8	A. Rodgers	222	A. Jones	13	A. Jones 60	3	R. Cobb	7	R. Cobb 99	Q. Walker	8	Q. Walker E. Stokes D. Campbell	5	P. Smith	1.0
10/16	Jets	A. Lazard	6	A. Rodgers	246	A. Dillon	10	A. Dillon 41	1	R. Tonyan	10	R. Tonyan 90	D. Campbell	8	D. Campbell A. Amos R. Gary		R. Gary K. Enagbar	1.0 re
10/23	at Commanders											-						
10/30	at Bills																	
11/06	at Lions																	
11/13	Cowboys																	
11/17	Titans																	
11/27	at Eagles																	
12/04	at Bears																	
12/19	Rams																	
12/25	at Dolphins																	
01/01	Vikings																	
01/08	Lions																	
MOST TII (INCLUDI		A. LAZARD M. CROSBY	2	A. RODGERS	6	A. DILLON	5	A. JONES 5		R. COBB		S. WATKINS 1 A. DILLON R. DOUBS A. LAZARD R. COBB R. TONYAN	D. CAMPBELL	3	D. CAMPBELL	4	R. GARY	3

								OPPOI	<b>IEN</b>	rs								
		SCORING	3	PASSING Y	ARDS	CARRIES		RUSHING YAR	DS	RECEPTIONS		RECEIVING YARDS	TACKLES		SOLO TACKLE	S	SACKS	
DATE	OPPONENT			PLAYER	NO.	PLAYER			NO.	PLAYER	NO.	PLAYER NO.				0.	PLAYER	NO.
09/11	at Vikings	J. Jefferson	12	K. Cousins	277	D. Cook	20	D. Cook	90	J. Jefferson	9	J. Jefferson 184	J. Hicks	14	J. Hicks		J. Hicks D. Hunter Z. Smith D. Wonnum	1.0
09/18	Bears	J. Fields	6	J. Fields		Montgomery	15	D. Montgomery		D. Montgomery E. St. Brown	2		N. Morrow R. Smith		J. Brisker		T. Gipson	2.0
09/25	at Buccaneers	R. Gage Jr. R. Succop	6	T. Brady	271	L. Fournette	12	L. Fournette	35	R. Gage Jr.	12	R. Gage Jr. 87	M. Edwards	13	M. Edwards	9	L. Hall	1.0
10/02	Patriots	D. Harris D. Parker J. Jones N. Folk	6	B. Zappe	99	D. Harris	18	D. Harris	86	R. Stevenson	4	N. Agholor 46	J. Bentley		A. Phillips D. McCourty	6	M. Judon	1.0
10/09	Giants	G. Gano	9	D. Jones	217	S. Barkley	13	S. Barkley	70	D. Slayton	6	D. Slayton 79	J. Love A. Jackson J. Smith	6	J. Love		D. Lawrence II O. Ximines	1.0
10/16	Jets	G. Zuerlein	9	Z. Wilson	110	B. Hall	20	B. Hall		C. Uzomah B. Hall C. Davis	2	C. Davis 52	Q. Williams	14	Q. Williams	8	Q. Williams	2.0
10/23	at Commanders																	
10/30	at Bills																-	
11/06	at Lions																	
11/13	Cowboys																-	
11/17	Titans																	
11/27	at Eagles																-	
12/04	at Bears																	
12/19	Rams																	
12/25	at Dolphins																	
01/01	Vikings																-	
01/08	Lions																-	

# TURNOVER CHART

		2022 REGULAR SEASON - DEFENSIVE TAKEAWAYS				
DATE	OPPONENT	TAKEAWAY	QTR.	SCORE	YD-LINE	RESULT
09/11	at Minnesota	None				
09/18	Chicago	J. Alexander INT (J. Fields)	4	27-10	CHI-39	EOG
09/25	at Tampa Bay	D. Savage FR (Q. Walker FF) J. Reed FR (K. Nixon FF)	2 3	14-3 14-3	GB-25 GB-49	Punt Punt
10/02	New England	R. Gary FR (R. Gary FF)	2	7-3	GB-31	INT
10/09	N.Y. Giants	None				
10/16	N.Y. Jets	None				
10/23	at Washington					
10/30	at Buffalo					
11/06	at Detroit					
11/13	Dallas					
11/17	Tennessee					
11/27	at Philadelphia					
12/04	at Chicago					
12/19	L.A. Rams					
12/25	at Miami					
01/01	Minnesota					
01/08	Detroit					

		2022 REGULAR SEASON - OFFENSIVE GIVEAWAYS				
DATE	OPPONENT	TAKEAWAY	QTR.	SCORE	YD-LINE	RESULT
09/11	at Minnesota	A. Rodgers INT (H. Smith) A. Rodgers fumble (J. Hicks FF; D. Tomlinson FR)	2 3	0-17 0-17	MIN-30 GB-33	Punt FG
09/18	Chicago	A. Rodgers fumble (M. Pennel Jr. FR)	3	24-7	CHI-31	FG
09/25	at Tampa Bay	A. Jones fumble (V. Vea FF; L. Ryan FR: touchback) A. Rodgers INT (L. Ryan)	2 3	14-3 14-3	TB-0 GB-47	Fumble FG
10/02	New England	R. Doubs fumble (J. Jones FF; J. Jones FR) A. Rodgers INT (J. Jones)	1 2	0-3 7-10	GB-49 GB-40	Punt TD
10/09	N.Y. Giants	None				
10/16	N.Y. Jets	A. Rodgers fumble (L. Joyner FR)	2	0-0	GB-34	FG
10/23	at Washington					
10/30	at Buffalo					
11/06	at Detroit					
11/13	Dallas					
11/17	Tennessee					
11/27	at Philadelphia					
12/04	at Chicago					
12/19	L.A. Rams					
12/25	at Miami					
01/01	Minnesota	-				
01/08	Detroit					

	2022 REGULAR SEA	SON - TURNOVERS
Offense:	8 Giveaways 19 Points (1 TD, 4 FG)	Ratio
Defense:	4 Takeaways 0 Points (0 TD, 0 FG)	-4 (4 takes, 8 gives)
Special Teams:	0 Giveaways 0 Points (0 TD, 0 FG)	Points Off Turnovers Ratio
	0 Takeaways 0 Points (0 TD, 0 FG)	-19 (0 scored, 19 allowed)

### TAKEAWAY/GIVEAWAY CHART

			1				
	0000000	GB +/-	GB	POINTS OFF	GB	POINTS OFF	POINTS OFF
DATE	OPPONENT	RATIO	TAKES	TAKES	GIVES	GIVES	TO RATIO
09/11	at Minnesota	-2	0 (0 FUM, 0 INT)	0	2 (1 FUM, 1 INT)	3	-3
09/18	Chicago	0	1 (0 FUM, 1 INT)	0	1 (1 FUM, 0 INT)	3	-3
09/25	at Tampa Bay	0	2 (2 FUM, 0 INT)	0	2 (1 FUM, 1 INT)	3	-3
10/02	New England	-1	1 (1 FUM, 0 INT)	0	2 (1 FUM, 1 INT)	7	-7
10/09	N.Y. Giants	0	0 (0 FUM, 0 INT)	0	0 (0 FUM, 0 INT)	0	0
10/16	N.Y. Jets	-1	0 (0 FUM, 0 INT)	0	1 (1 FUM, 0 INT)	3	-3
10/23	at Washington						
10/30	at Buffalo						
11/06	at Detroit						
11/13	Dallas						
11/17	Tennessee						
11/27	at Philadelphia						
12/04	at Chicago						
12/19	L.A. Rams						
12/25	at Miami						
01/01	Minnesota						
01/08	Detroit						
	TOTALS	-4	4 (3 FUM, 1 INT)	0	8 (5 FUM, 3 INT)	19	-19

# **INDIVIDUAL SINGLE-GAME HIGHS**

2022 REGULAR SEASON PACK			No Berry	00/10	2	Justin Joffarran	at Millions	00.4
Touchdowns	2	Aaron Jones	vs. Bears	09/18	-	Justin Jefferson	at Vikings	09/
Passes Attempted	41	Aaron Rodgers	vs. Jets	10/16	42	Tom Brady	at Buccaneers	09/2
Passes Completed	27	Aaron Rodgers	at Buccaneers	09/25	31	Tom Brady	at Buccaneers	09/2
completion Percentage	77.1	Aaron Rodgers	at Buccaneers	09/25	77.7	Daniel Jones	vs. Giants	10/0
Passing Yards	255	Aaron Rodgers	at Buccaneers	09/25	277	Kirk Cousins	at Vikings	09/
ards Per Attempt	13.0	Jordan Love	at Vikings	09/11	8.7	Kirk Cousins	at Vikings	09/
ouchdown Passes	2	Aaron Rodgers	vs. Giants	10/09	2	Kirk Cousins	at Vikings	09/
		Aaron Rodgers	vs. Patriots	10/02				
		Aaron Rodgers	at Buccaneers	09/25				
		Aaron Rodgers	vs. Bears	09/18				
Pass Receptions	10	Robert Tonyan	vs. Jets	10/16	12	Russell Gage Jr.	at Buccaneers	09/2
Receiving Yards	116	Allen Lazard	vs. Patriots	10/02	184	Justin Jefferson	at Vikings	09/
ouchdown Receptions	1	Allen Lazard	vs. Jets	10/02	2	Justin Jefferson	at Vikings	09/
ouchuown neceptions		Allen Lazard		10/09	2	30300 30101300	at vikiliyə	03/
			vs. Giants					
		Marcedes Lewis	vs. Giants	10/09				
		Romeo Doubs	vs. Patriots	10/02	-			
		Robert Tonyan	vs. Patriots	10/02				
		Romeo Doubs	at Buccaneers	09/25				
		Allen Lazard	at Buccaneers	09/25				
		Aaron Jones	vs. Bears	09/18				
		Allen Lazard	vs. Bears	09/18				
ushing Yards	132	Aaron Jones	vs. Bears	09/18	122	David Montgomery	vs. Bears	09/
ushing Attempts	18	AJ Dillon	vs. Bears	09/18	20	Breece Hall	vs. Jets	10/
9	10		10. 00010	00/10		Dalvin Cook	at Vikings	09/
uching Average	0.0	Aaron Jones	vo Booro	00/10	0.1			09/
ushing Average	8.8	Aaron Jones	vs. Bears	09/18	8.1	David Montgomery	vs. Bears	
ushing Touchdowns	1	Christian Watson	vs. Patriots	10/02	1	Braxton Berrios	vs. Jets	10/
		Aaron Jones	vs. Bears	09/18		Breece Hall	vs. Jets	10/
		AJ Dillon	at Vikings	09/11		Saquon Barkley	vs. Giants	10/
						Daniel Bellinger	vs. Giants	10/
						Gary Brightwell	vs. Giants	10/
						Damien Harris	vs. Patriots	10/
					-	Justin Fields	vs. Bears	09/
ards From Scrimmage	170	Aaron Jones	vs. Bears	09/18	184	Justin Jefferson	at Vikings	09/
	170							09/
ombined Net Yards		Aaron Jones	vs. Bears	09/18	184	Justin Jefferson	at Vikings	
terceptions Made	1	Jaire Alexander	vs. Bears	09/18	1	Sauce Gardner	vs. Jets	10/
						Jack Jones	vs. Patriots	10/
						Logan Ryan	at Buccaneers	09/
						Harrison Smith	at Vikings	09/
nterceptions Thrown	1	Aaron Rodgers	vs. Patriots	10/02	1	Justin Fields	vs. Bears	09/
· ·		Aaron Rodgers	at Buccaneers	09/25				
		Aaron Rodgers	at Vikings	09/11				
IT Return Yards					40	Jack Jones	vs. Patriots	10/
ackles	14	De'Vondre Campbell	at Buccaneers	09/25	14	Quincy Williams	vs. Jets	10/
dGRIC3	14	De volidie Gampbeli	at Duccancers	03/23	14	Jordan Hicks		09/
l	2.0	Deahan Can		10/00	2.0		at Vikings	
acks	2.0	Rashan Gary	vs. Patriots	10/02	2.0	Quinnen Williams	vs. Jets	10/
		Kenny Clark	at Buccaneers	09/25		Trevis Gipson	vs. Bears	09/
		Preston Smith	vs. Bears	09/18				
unts	7	Pat O'Donnell	at Buccaneers	09/25	7	Jake Bailey	vs. Patriots	10/
unts Inside the 20	5	Pat O'Donnell	at Buccaneers	09/25	3	Ryan Wright	at Vikings	09/
unting Average	61.0	Pat O'Donnell	vs. Bears	09/18	50.0	Jamie Gillan	vs. Giants	10/
unt Returns	5	Amari Rodgers	vs. Jets	10/16	3	Braxton Berrios	vs. Jets	10/
		/ indi i flougoro	10.0010	10/10	-	Jaelon Darden	at Buccaneers	09/
unt Return Yards	22	Amari Rodgers	vs. Jets	10/16	49		vs. Patriots	10/
						Marcus Jones		
ickoff Returns	3	Amari Rodgers	vs. Patriots	10/02	4	Marcus Jones	vs. Patriots	10/
						Trestan Ebner	vs. Bears	09/
ickoff Return Yards	66	Amari Rodgers	vs. Patriots	10/02	111	Marcus Jones	vs. Patriots	10/
eld Goals Attempted	2	Mason Crosby	vs. Jets	10/16	3	Greg Zuerlein	vs. Jets	10/
		Mason Crosby	vs. Giants	10/09		Greg Joseph	at Vikings	09
		Mason Crosby	vs. Patriots	10/02			<b>v</b>	
		Mason Crosby	vs. Bears	09/18				
ield Goals Made	2	Mason Crosby	vs. Giants	10/09	3	Greg Joseph	at Vikings	09/
ielu duais maue	2				3	dieg Josephi	di vikings	09/
		Mason Crosby	vs. Patriots	10/02				
		Mason Crosby	vs. Bears	09/18				
					_			_
22 REGULAR SEASON GREE								
ın From Scrimmage	36	Aaron Jones	vs. Bears	09/18	40	Saquon Barkley	vs. Giants	10
uchdown Run	15	Christian Watson	vs. Patriots	10/02	34	Breece Hall	vs. Jets	10
		Aaron Jones	vs. Bears	09/18	-			
assing Long	55	Aaron Rodgers	vs. Bears	09/18	64	Kirk Cousins	at Vikings	09
ouchdown Pass Long	25	Aaron Rodgers	vs. Jets	10/16	36	Kirk Cousins	at Vikings	09
ass Reception	55	Sammy Watkins	vs. Bears	09/18	64	Justin Jefferson	at Vikings	09
ouchdown Reception	25	Allen Lazard	vs. Jets	10/16	36	Justin Jefferson	at Vikings	09
terception Return					40	Jack Jones	vs. Patriots	10/
ongest INT Return for TD					40	Jack Jones	vs. Patriots	10
	eturn 2	Darnell Savage	at Buccaneers	09/25				
ongest Opponent's Fumble Re	eturn 2	Darnell Savage Amari Bodgers	at Buccaneers	09/25	29	Marcus Jones	vs Patriots	10
ongest Opponent's Fumble Re unt Return	20	Amari Rodgers	vs. Bears	09/18	29	Marcus Jones	vs. Patriots	10
	20 20 34 72				29 62	Marcus Jones Jake Bailey	vs. Patriots vs. Patriots	10

Field Goal

Field Goal Attempt

at Vikings

at Buccaneers at Vikings

09/25 09/11

09/11

Jake Camarda Greg Joseph

Greg Joseph

vs. Giants

vs. Giants

10/09 56

10/09 56

Mason Crosby

Mason Crosby

48

48

# TEAM RECORD WHEN...

		ENS REGULAR S	EASON RECORD WHEN		
	2022			2022	
ATTOODY	SEASON	FROM 1992	ATTOODY	SEASON	FROM 1993
CATEGORY	W-L-T	W-L-T	CATEGORY	W-L-T	W-L-T
PACKERS AT HOME	2-1	185-56-2	ON SUNDAY NIGHT	1-0	34-15
PACKERS ON THE ROAD	1-1	124-119	ON THURSDAY NIGHT	0-0	14-10
PACKERS ON GRASS	3-1	254-103-2	ON MONDAY NIGHT	0-0	29-22
PACKERS ON ARTIFICIAL TURF	0-2	55-73	ON SATURDAY	0-0	6-1
PACKERS IN DOMES	0-0	44-43			
PACKERS OUTDOORS	0-0	251-126-2	KICKOFF AT 12:00 CDT	0-1	159-87-2
			KICKOFF AT 3:00/3:05/3:15/3:35 CDT	2-1	67-40
PACKERS SCORE FIRST	1-1	199-68-2			
OPPONENT SCORES FIRST	2-2	108-108	VS. NFC	2-2	234-128-2
			VS. OWN DIVISION OVERALL	1-1	134-66-2
PACKERS LEAD AFTER 1ST QUARTER	1-1	171-45-1	VS. OWN DIVISION AT HOME	1-0	78-21-2
PACKERS TRAIL AFTER 1ST QUARTER	2-1	65-84	VS. OWN DIVISION ON THE ROAD	0-1	56-45
PACKERS LEAD AT HALFTIME	2-1	238-43-2	VS. AFC	1-1	75-48
PACKERS TRAIL AT HALFTIME	1-1	56-113-1			
SCORE TIED AT HALFTIME	0-1	15-19	OPPONENTS HAVE 100-YARD RUSHER	1-1	54-57-1
PACKERS LEAD AFTER 3RD QUARTER	2-1	261-30-2	WITH A 300-YARD PASSER	0-0	85-41
PACKERS TRAIL AFTER 3RD QUARTER	0-2	31-138-1	VERSUS A 100-YARD RECEIVER	0-1	94-67-2
GAME GOES TO OVERTIME	1-0	12-9-2	VERSUS A 300-YARD PASSER	0-0	48-33-2
			WITH A 100-YARD RECEIVER	1-0	64-41
PACKERS HAVE 100-YARD RUSHER	2-0	85-20-1	OPPONENTS HAVE 100-YARD RECEIVER	0-1	39-47
PACKERS HAVE 300 NET PASSING YARDS	0-0	85-41			
PACKERS HAVE 100-YARD RECEIVER	1-0	146-58			

#### **BY OPPONENT**

	PASSING	
* Never Has Happened *	500 YARDS PASSING	503 yards, Philip Rivers vs. San Diego, 10/18/15
41 att., Aaron Rodgers vs. N.Y. Jets, 10/16/22	40+ PASS ATTEMPTS	42 att., Tom Brady @ Tampa Bay, 09/25/22
55 att., Aaron Rodgers @ Detroit, 12/29/19	50+ PASS ATTEMPTS	53 att., Mitchell Trubisky vs. Chicago, 12/15/19
429 yards, Aaron Rodgers vs. Oakland, 10/20/19	400 YARDS PASSING	463 yards, Dak Prescott @ Dallas, 10/06/19
341 yards, Aaron Rodgers vs. Chicago, 12/12/21	300 YARDS PASSING	302 yards, Matthew Stafford vs. L.A. Rams, 11/28/21
* Never Has Happened *	SEVEN TOUCHDOWN PASSES	* Never Has Happened *
6 tds, Aaron Rodgers (1, 4, 73, 40, 56, 18) vs. Chicago, 11/09/14	SIX TOUCHDOWN PASSES	6 tds, Tommy Kramer (23, 13, 36, 2, 17, 7) @ Minnesota, 09/28/86
5 tds, Aaron Rodgers vs. Oakland, 10/20/19	FIVE+ TOUCHDOWN PASSES	5 tds, Jameis Winston @ New Orleans, 09/12/21
5 tds, Aaron Rodgers: (21, 2, 37, 3, 74) vs. Oakland, 10/20/19	FIVE TOUCHDOWN PASSES	5 tds, Jameis Winston: (3, 1, 10, 8, 55) @ New Orleans, 09/12/21
4 tds, Aaron Rodgers: (2, 38, 23, 3) vs. Chicago, 12/12/21	FOUR TOUCHDOWN PASSES	4 tds, Kirk Cousins: (14, 3, 75, 22) vs. Minnesota, 09/16/18
3 tds, Aaron Rodgers: (11, 9, 1) vs. Cleveland, 12/25/21	THREE TOUCHDOWN PASSES	3 tds, Matthew Stafford: (79, 6, 54) vs. L.A. Rams, 11/28/21
* Never Has Happened *	SEVEN+ INTERCEPTIONS THROWN	* Never Has Happened *
6, Tom O'Malley vs. Detroit, 09/17/50	SIX INTERCEPTIONS THROWN	6, Don Horn vs. Denver, 09/26/71
5 ints, Brett Favre @ Cincinnati, 10/30/05	FIVE INTERCEPTIONS THROWN	5 ints, Russell Wilson vs. Seattle, 12/11/16
4 ints, Brett Favre vs. Chicago, 12/25/05	FOUR INTERCEPTIONS THROWN	4 ints, Baker Mayfield vs. Cleveland, 12/25/21
3 ints, Aaron Rodgers @ Carolina, 12/17/17	THREE INTERCEPTIONS THROWN	3 ints, Daniel Jones @ N.Y. Giants, 12/01/19
2 ints, Jordan Love @ Detroit, 01/09/22	TWO INTERCEPTIONS THROWN	2 ints, Justin Fields vs. Chicago, 12/12/21
	RUSHING	
* Never Has Happened *	300 YARDS RUSHING	* Never Has Happened *
218 yards, Ahman Green vs. Denver, 12/28/03	200+ YARDS RUSHING	210 yards, Adrian Peterson vs. Minnesota, 12/02/12
218 yards, Ahman Green vs. Denver, 12/28/03	200 YARDS RUSHING	210 yards, Adrian Peterson vs. Minnesota, 12/02/12
168 yards, Aaron Jones vs. Detroit, 09/20/20	150-199 YARDS RUSHING	163 yards, Dalvin Cook vs. Minnesota, 11/01/20
110 yards, Aaron Jones vs. New England, 10/02/22	100 YARDS RUSHING	116 yards, Breece Hall vs. N.Y. Jets, 10/16/22
110 yards, Aaron Jones vs. New England, 10/02/22	100-149 YARDS RUSHING	116 yards, Breece Hall vs. N.Y. Jets, 10/16/22
106 yards/106 yards, Ryan Grant/DeShawn Wynn vs. Detroit, 12/28/08	TWO 100-YARD RUSHERS	149 yards/101 yards, Tony Dorsett/Robert Newhouse vs. Dallas, 11/12/78
* Never Has Happened *	FIVE TOUCHDOWNS RUSHING	* Never Has Happened *
4 tds, Aaron Jones: (18, 3, 5, 1) @ Dallas, 10/06/19	FOUR TOUCHDOWNS RUSHING	4 tds, DeAngelo Williams: (1, 1, 1, 1) vs. Carolina, 11/30/08
3 tds, Aaron Jones: (5, 1, 13) vs. Carolina, 11/10/19	THREE TOUCHDOWNS RUSHING	3 tds, Dalvin Cook: (21, 1, 1) vs. Minnesota, 11/01/20
2 tds, AJ Dillon: (4, 7) vs. Minnesota, 01/02/22	TWO TOUCHDOWNS RUSHING	2 tds, Tyler Huntley: (3, 8) @ Baltimore, 12/19/21
Brandon Jackson: (6, 4)/Ryan Grant: (3, 56) vs. Seattle, 12/27/09	TWO PLAYERS WITH TWO TD RUSHING	Tony Dorsett (9, 33)/Robert Newhouse (14, 3) vs. Dallas, 11/12/78
1 td, Edgar Bennett (3, 1, 13)/Reggie Cobb (9)/ Brett Favre (36) @ Chicago, 10/31/94	THREE PLAYERS WITH ONE TD RUSHING	1 td, Alfred Anderson (8)/Ted Brown (12)/Darrin Nelson (12) vs. Minnesota, 12/07/86
168 yards, Aaron Jones vs. Detroit, 09/20/20	150 YARDS RUSHING	163 yards, Dalvin Cook vs. Minnesota, 11/01/20
31 att., Ryan Grant vs. Indianapolis, 10/19/08	30+ RUSHING ATTEMPTS	30 att., Dalvin Cook vs. Minnesota, 11/01/20
63 yards, Aaron Jones vs. N.Y. Giants, 10/09/22	50-74 YARDS RUSHING	70 yards, Saquon Barkley vs. N.Y. Giants, 10/09/22
110 yards, Aaron Jones vs. New England, 10/02/22	75+ YARDS RUSHING	116 yards, Breece Hall vs. N.Y. Jets, 10/16/22
31 att., Ryan Grant vs. Indianapolis, 10/19/08	30-39 RUSHING ATTEMPTS	30 att., Dalvin Cook vs. Minnesota, 11/01/20
* Never Has Happened *	40+ RUSHING ATTEMPTS	40 att., Shaun Alexander @ Seattle, 11/27/06
* Never Has Happened *	400 YARDS RUSHING (TEAM)	* Never Has Happened *
303 yards, Green Bay 37, Baltimore Colts 14 @ Green Bay, 10/18/53	300 YARDS RUSHING (TEAM)	313 yards, Dallas 42, Green Bay 14 @ Milwaukee, 11/12/78
203 yards, Green Bay 27, Chicago 10 vs. Chicago, 09/18/22	200 YARDS RUSHING (TEAM)	219 yards, Green Bay 24, Cleveland 22 vs. Cleveland, 12/25/21
203 yards, Green Bay 27, Chicago 10 vs. Chicago, 09/18/22	200-299 YARDS RUSHING (TEAM)	219 yards, Green Bay 24, Cleveland 22 vs. Cleveland, 12/25/21
203 yards, Green Bay 27, Chicago 10 vs. Chicago, 09/18/22	200+ YARDS RUSHING (TEAM)	219 yards, Green Bay 24, Cleveland 22 vs. Cleveland, 12/25/21

**BY PACKERS** 

55

	THE LAST TIME	
* Never Has Happened *	300+ YARDS RUSHING (TEAM) RECEIVING	* Never Has Happened *
123 yards/115 yards, Marquez Valdes- Scantling/Davante Adams @ Minnesota, 11/21/21	TWO 100-YARD RECEIVERS	109 yards/101 yards, Amon-Ra St. Brown/Kali Raymond @ Detroit, 01/09/22
* Never Has Happened *	FIVE TOUCHDOWN RECEPTIONS	* Never Has Happened *
4 tds, Sterling Sharpe (1, 36, 30, 5) @ Dallas, 11/24/94	FOUR TOUCHDOWN RECEPTIONS	* Never Has Happened *
3 tds, Aaron Jones: (4, 1, 11) vs. Detroit, 09/20/21	THREE TOUCHDOWN RECEPTIONS	3 tds, Vincent Jackson: (23, 5, 29) @ San Diego, 11/06/11
2 tds, Allen Lazard: (1, 29) @ Detroit, 01/09/22	TWO TOUCHDOWN RECEPTIONS	2 tds, Justin Jefferson: (5, 36) @ Minnesota, 09/11/22
Randall Cobb: (22, 3)/Jordy Nelson: (3, 11) @ Chicago, 09/28/14	TWO PLAYERS WITH TWO TD RECEPTIONS	Hassan Jones (36, 17)/Steven Jordan (23, 2) @ Minnesota, 09/28/86
206 yards, Davante Adams @ Cincinnati, 10/10/21	150 YARDS RECEIVING	184 yards, Justin Jefferson @ Minnesota, 09/11/22
10 , Robert Tonyan vs. N.Y. Jets, 10/16/22	10 OR MORE RECEPTIONS	12 , Russell Gage Jr. @ Tampa Bay, 09/25/22
116 yards, Allen Lazard vs. New England, 10/02/22	100-149 YARDS RECEIVING	109 yards/101 yards, Amon-Ra St. Brown/Kali Raymond @ Detroit, 01/09/22
173 yards, Davante Adams @ San Francisco, 11/05/20	150-199 YARDS RECEIVING	184 yards, Justin Jefferson @ Minnesota, 09/11/22
206 yards, Davante Adams @ Cincinnati, 10/10/21	200-299 YARDS RECEIVING	226 yards, Amari Cooper @ Dallas, 10/06/19
* Never Has Happened *	300+ YARDS RECEIVING	* Never Has Happened *
	COMBINED YARDS	
103 yards/344 yards, Aaron Jones/Aaron Rodgers @ Cincinnati, 10/10/21	100-YARD RUSHER AND 300-YARD PASSER	108 yards/307 yards, Christian McCaffrey/Kyle Allen vs. Carolina, 11/10/19
121 yards/341 yards, Davante Adams/Aaron Rodgers vs. Chicago, 12/12/21	100-YARD RECEIVER AND 300-YARD PASSER	169 yards/341 yards, Justin Jefferson/Kirk Cousins @ Minnesota, 11/21/21
110 yards/116 yards, Aaron Jones/Allen Lazard vs. New England, 10/02/22	100-YARD RUSHER AND 100-YARD RECEIVER	108 yards/120 yards, Christian McCaffrey/DJ Moore vs. Carolina, 11/10/19
103 yards/344 yards/206 yards, Aaron Jones/Aaron Rodgers Davante Adams @ Cincinnati, 10/10/21	100-YARD RUSHER, 300-YARD PASSER, 100-YARD RECEIVER	108 yards/307 yards/120 yards, Christiar McCaffrey/Kyle Aller DJ Moore vs. Carolina, 11/10/19
132 yards/178/128 yards, James Starks/James Jones/Randall Cobb vs. Washington, 09/15/13	100-YARD RUSHER/TWO 100-YARD RECEIVERS	137 yards/116/102 yards, Rob Kelley/Pierre Garcon/Jamison Crowder @ Washington, 11/20/16
123/115 yards/385 yards, Marquez Valdes- Scantling/Davante Adams/Aaron Rodgers @ Minnesota, 11/21/21	TW0 100-YARD RECEIVERS/300-YARD PASSER	125/118 yards/334 yards, Allen Robinson II/Anthony Miller/Mitchell Trubisky vs. Chicago, 12/15/19
	DEFENSE	
55 yards, Rasul Douglas: (5:09) (Shotgun) 1-J.Fields pass short left intended for 11-D.Mooney INTERCEPTED by 29- R.Douglas at GB 45: 29-R.Douglas for 55 yards, TOUCHDOWN. vs. Chicago, 12/12/21	INTERCEPTED PASS RETURNED FOR A TOUCHDOWN	40 yards, Jack Jones: (:22) (No Huddle, Shotgun) 12 A.Rodgers pass short right intended for 13-A.Lazarc INTERCEPTED by 13-Ja.Jones at GB 40. 13-Ja.Jones for 40 yards, TOUCHDOWN. vs. New England, 10/02/22
14 yards, Preston Smith: (3:20) (Shotgun) 10-M.Tubisky sacked at CH111 for -7 yards (55-25 mith), FUMBLES (55- Smith) (55-25 mith), RECOVRED by CB-91-P.Smith at CH114. 91-P.Smith for 14 yards, TOUCHDOWN, VS. Chicago, 11/29/20	FUMBLE RETURNED FOR A TOUCHDOWN	15 yards, Desmond Trufant: (4:17) (Shotpun) 12 A Rodgers sacked at 68 21 for 9 yards (4-V.9 kasely), FUMELS (4-V.9 kasely), FLOVELS 44-V.9 kasely), FLOVERE D yATL-21-D.Trufan at 68 15, 21-D.Trufant for 15 yards, TOUCHOOWN. The Reglay Official reviewed the backward pass ruling, and the play was Upheld. The ruling on the field stands. @ Atlanta, 09/17/17
Josiah Deguara: (:15) (Punt formation) 6-J.Gillan left end ran ob in End Zone for -3 yards, SAFETY (81-J.Deguara). Penalty on WYG-27-J.Pinnock, Offensive Holding, declined. vS. N.Y. Giants, 10/09/22	SAFETY SCORED	Mark Barron: (2:54) 33-AJones up the middle tackled in Enc Zone for -1 yards, SAFETY (26-M.Barron). @ L.A. Rams 10/28/18
Green Bay 17, Seattle 0 vs. Seattle, 11/14/21	SHUTOUT	Detroit 31, Green Bay 0 vs. Detroit, 12/30/18
5.0 sk, Vonnie Holliday vs. Buffalo, 12/22/02	FIVE+ SACK GAME	5.0 sk, Antwan Odom vs. Cincinnati, 09/20/09
* Never Has Happened *	SIX+ SACK GAME	* Never Has Happened *
5.0 sk, Vonnie Holliday vs. Buffalo, 12/22/02	FIVE-SACK GAME	5.0 sk, Antwan Odom vs. Cincinnati, 09/20/09
4.0 sk, Kabeer Gbaja-Biamila @ Chicago, 01/02/05	FOUR-SACK GAME	4.0 sk, Chris Clemons @ Seattle, 09/24/12
3.0 sk, Za'Darius Smith vs. Atlanta, 10/05/20	THREE-SACK GAME	3.0 sk, Ezekiel Ansah @ Detroit, 12/31/17
2.0 sk, Rashan Gary vs. New England, 10/02/22	TWO-SACK GAME	2.0 sk, Quinnen Williams vs. N.Y. Jets, 10/16/22
* Never Has Happened *	TWO INTERCEPTIONS BY TEAMMATES	Odell Thurman: (0, 10)/Deltha O'Neal: (0, 21) @ Cincinnati, 10/30/05
2 fr, Morgan Burnett @ Detroit, 11/28/13	TWO OPPONENT FUMBLE RECOVERIES	2 fr, Eric Kendricks @ Minnesota, 12/23/19
82t yards, Casey Hayward vs. Chicago, 11/09/14	70+ YARD INTERCEPTION RETURN	75t yards, William Jackson III vs. Cincinnati 09/24/17
2 ints, Rasul Douglas vs. Cleveland, 12/25/21	TWO INTERCEPTIONS	2 ints, Harrison Smith vs. Minnesota, 12/23/17
3 ints, Tom Flynn vs. Detroit, 10/28/84	THREE INTERCEPTIONS	3 ints, Vencie Glenn @ Minnesota, 12/27/92
4 ints, Willie Buchanon @ San Diego, 09/24/78	FOUR INTERCEPTIONS	* Never Has Happened *

24 yards, Detroit 40, Green Bay 10 @ Detroit, 11/28/13	LESS THAN 25 RUSHING YARDS	16 yards, Green Bay 20, Tampa Bay 3 @ Tampa Bay, 12/21/14
43 yards, New Orleans 38, Green Bay 3 @ New Orleans, 09/12/21	LESS THAN 50 RUSHING YARDS	34 yards, Green Bay 14, Tampa Bay 12 @ Tampa Bay, 09/25/22
34 yards, Green Bay 14, Tampa Bay 12 @ Tampa Bay, 09/25/22	LESS THAN 100 RUSHING YARDS	60 yards, N.Y. Jets 27, Green Bay 10 vs. N.Y. Jets, 10/16/22
* Never Has Happened *	LESS THAN 50 NET PASSING YARDS	48 yards, Green Bay 27, Chicago 10 vs. Chicago, 09/18/22
96 yards, Green Bay 24, Carolina 16 vs. Carolina, 12/19/20	LESS THAN 100 NET PASSING YARDS	99 yards, N.Y. Jets 27, Green Bay 10 vs. N.Y. Jets, 10/16/22
99 yards, N.Y. Jets 27, Green Bay 10 vs. N.Y. Jets, 10/16/22	LESS THAN 150 NET PASSING YARDS	96 yards, Green Bay 24, Carolina 16 vs. Carolina, 12/19/20
139 yards, Green Bay 23, Minnesota 10 @ Minnesota, 12/23/19	LESS THAN 150 YARDS NET OFFENSE	140 yards, Denver 29, Green Bay 10 @ Denver, 11/01/15
139 yards, Green Bay 23, Minnesota 10 @ Minnesota, 12/23/19	LESS THAN 200 YARDS NET OFFENSE	198 yards, San Francisco 37, Green Bay 8 @ San Francisco, 11/24/19
278 yards, N.Y. Jets 27, Green Bay 10 vs. N.Y. Jets, 10/16/22	LESS THAN 300 YARDS NET OFFENSE	278 yards, N.Y. Jets 27, Green Bay 10 vs. N.Y. Jets, 10/16/22
4 to, Green Bay 24, Cleveland 22 vs. Cleveland, 12/25/21	FORCED THREE+ TURNOVERS	3 to, Detroit 37, Green Bay 30 @ Detroit, 01/09/22
4 to, Indianapolis 34, Green Bay 31 @ Indianapolis, 11/22/20	FORCED FOUR TURNOVERS	4 to, Green Bay 24, Cleveland 22 vs. Cleveland, 12/25/21
5 to, Baltimore 23, Green Bay 0 vs. Baltimore, 11/19/17	FORCED FIVE+ TURNOVERS	6 to, Green Bay 38, Seattle 10 vs. Seattle, 12/11/16
1 to, N.Y. Jets 27, Green Bay 10 vs. N.Y. Jets, 10/16/22	AT LEAST ONE TURNOVER	1 to, Green Bay 27, New England 24 vs. New England, 10/02/22
	SPECIAL TEAMS	
108 yards, Randall Cobb: 6-T.Morstead kicks 73 yards from NO 35 to GB -8. 18-R.Cobb for 108 yards, TOUCHDOWN. VS. New Orleans, 09/08/11	KICKOFF RETURNED FOR A TOUCHDOWN	99 yards, Andre Roberts: 2-M.Crosby kicks 64 yards from GB 35 to NYJ 1. 19-A.Roberts for 99 yards, TOUCHDOWN. @ N.Y. Jets, 12/23/18
55 yards, Micah Hyde: (5:04) 6-8.Martin punts 45 yards to GB 45, Center-48-D.Muhlbach. 33-M.Hyde for 55 yards, TOUCHDOWN. vs. Detroit, 12/28/14	PUNT RETURNED FOR A TOUCHDOWN	97 yards, Jakeem Grant Sr.: (1:54) 7-C.Bojorquez punts 47 yards to CHI 3, Center-46-S.Wirtel. 17-J.Grant for 97 yards, TOUCHDOWN. Vs. Chicago, 12/12/21
57 yards, Willie Buchanon (Chester Marcol, Kicker) @ New Orleans, 12/17/72	BLOCKED FIELD GOAL RETURNED FOR A TOUCHDOWN	Quinnen Williams: (15:00) 2-M.Crosby 47 yard field goal is BLOCKED (95-Q.Williams), Center-56-J.Coco, Holder-16- P.O'Donnell. vs. N.Y. Jets, 10/16/22
Geronimo Allison: (7:33) 6-M.Wile punt is BLOCKED by 81- G.Allison, Center-47-K.McDermott, RECOVERED by GB-37- JJackson at MIN -1. TOUCHDOWN. vs. Minnesota, 09/16/18	BLOCKED PUNT RETURNED FOR A TOUCHDOWN	Micheal Clemons: (5:52) 16-P.0 Donnell punt is BLOCKED by 72-M.Clemons, Center-56-J.Cocc, RECOVERED by NYJ-39- W.Parks at GB 20. 39-W.Parks for 20 yards, TOUCHDOWN. Vs. N.Y. Jets, 10/16/22
54 yards, Mason Crosby: (13:22) 2-M.Crosby 54 yard field ogal is GOOD, Center-46-S.Wirtel, Holder-7-C.Bojorquez. @ Minnesota, 11/21/21	MADE FIELD GOAL OF 50 YARDS OR LONGER	56 yards, Greg Joseph: (9:51) 1-G.Joseph 56 yard field goal is GOOD, Center-42-A.DePaola, Holder-14-R.Wright. @ Minnesota, 09/11/22
47 yards, Mason Crosby: (15:00) 2-M.Crosby 47 yard field goal is BLOCKED (95-0.Williams), Center-56-J.Coco, Holder-16- P.O'Donnell. vs. N.Y. Jets, 10/16/22	BLOCKED FIELD GOAL	42 yards, Chris Blewitt: (11:26) 12-C.Blewitt 42 yard field goal is BLOCKED (93-T.Staton), Center-54-C.Cheeseman, Holder-5-T.Way. VS. Washington, 10/24/21
Pat O'Donnell: (5:52) 16-P.0'Donnell punt is BLOCKED by 72- M Clemons, Center-58-J.Coco, RECOVERED by NYJ-39-W.Parks at GB 20. 39-W.Parks for 20 yards, TOUCHDOWN. VS. N.Y. Jets, 10/16/22	BLOCKED PUNT	Matt Wile: (7:33) 6-M. Wile punt is BLOCKED by 81-G. Allison, Center-47-K.McDermott, RECOVERED by GB-37-J.Jackson at MIN -1. TOUCHDOWN, vs. Minnesota, 09/16/18
Mason Crosby: 2-M.Crosby extra point is No Good, Wide Right, Center-46-S.Wirtel, Holder-7-C.Bojorquez. @ Detroit, 01/09/22	MISSED POINT AFTER TOUCHDOWN ATTEMPT	Chris Naggar: 8-C.Naggar extra point is No Good, Wide Right, Center-47-C.Hughlett, Holder-2-D.Colquitt. vs. Cleveland, 12/25/21
Dan Bailey [Tony Brown blocked]: 5-D.Bailey extra point is Blocked (28-T.Brown), Center-58-A.Cutting, Holder-2- B.Colquitt. vs. Minnesota, 09/15/19	POINT AFTER TOUCHDOWN ATTEMPT BLOCKED	Mason Crosby [Ra'Shede Hageman blocked]: 2- M.Crosby extra point is Blocked (77-R.Hageman), Center-61- B.Goode, Holder-8-T.Masthay. vs. Atlanta, 12/08/14
Jermaine Whitehead: 2-M.Crosby kicks onside 14 yards from GB 35 to GB 49. RECOVERED by GB-35-J.Whitehead. @ Detroit, 12/31/17	SUCCESSFUL ONSIDE KICK	Khalil Herbert: 2-C.Santos kicks onside 19 yards from CHI 35 to GB 46. RECOVERED by CHI-24-K.Herbert. VS. Chicago, 12/12/21
5 fg, Mason Crosby: (37, 40, 31, 48, 36) vs. Minnesota, 09/16/18	FIVE FIELD GOALS	5 fg, Matt Prater: (26, 22, 41, 51, 54) vs. Detroit, 10/14/19
* Never Has Happened *	SIX FIELD GOALS	* Never Has Happened *
54 yards, Mason Crosby: (13:22) 2-M.Crosby 54 yard field goal is GOOD, Center-46-S.Wirtel, Holder-7-C.Bojorquez. @ Minnesota, 11/21/21	50-59 YARD FIELD GOAL	56 yards, Greg Joseph: (6:52) 1-6.Joseph 29 yard field goal is GOOD, Center-42-A.DePaola, Holder-14-R.Wright. @ Minnesota, 09/11/22
4 fg, Mason Crosby: (44, 44, 22, 49) @ Cincinnati, 10/10/21	FOUR FIELD GOALS	4 fg, Rodrigo Blankenship: (37, 32, 43, 39) @ Indianapolis, 11/22/20
* Never Has Happened *	60+ YARD FIELD GOAL	63 yards, David Akers: (:02) 2-D.Akers 63 yard field goal is GOOD, Center-86-B.Jennings, Holder-4-A.Lee. VS. San Francisco, 09/09/12
3 fg, Mason Crosby: (35, 36, 37) vs. Minnesota, 01/02/22	THREE FIELD GOALS	3 fg, Greg Joseph: (28, 56, 29) @ Minnesota, 09/11/22

65 yards, Trevor Davis @ Cleveland, 12/10/17	50-69 YARD PUNT RETURN	62t yards, Devin Hester @ Chicago, 09/27/10
75t yards, Micah Hyde vs. Philadelphia, 11/16/14	70-89 YARD PUNT RETURN	73t yards, Jalen Reagor vs. Philadelphia, 12/06/20
2 yds, Pat O'Donnell vs. N.Y. Jets, 10/16/22	60-69 YARD PUNT	61 yds, Braden Mann vs. N.Y. Jets, 10/16/2
St yards, Micah Hyde @ Minnesota, 10/27/13	90+ YARD PUNT RETURN	97t yards, Jakeem Grant Sr. vs. Chicago, 12/12/2
2 yds, Pat O'Donnell vs. Chicago, 09/18/22	70+ YARD PUNT	73 yds, Jon Ryan @ Seattle, 09/24/12
64 yards, Jeff Janis vs. Chicago, 11/26/15	50-69 YARD KICKOFF RETURN	68 yards, Trenton Cannon @ San Francisco 09/26/21
0 punts, Jon Ryan vs. New England, 11/19/06	PUNTED 10+ TIMES	10 punts, Chris Kluwe vs. Minnesota, 12/21/0
0 yards, Jeff Janis @ Minnesota, 11/22/15	70-89 YARD KICKOFF RETURN	71 yards, Jamal Agnew @ Detroit, 12/13/2
08t yards, Randall Cobb vs. New Orleans, 09/08/11	90+ YARD KICKOFF RETURN	99t yards, Andre Roberts @ N.Y. Jets, 12/23/1
	TEAM/MISCELLANEOUS	
22 yards, Green Bay 522, Minnesota 382 @ linnesota, 09/13/20	500 TOTAL YARDS OF OFFENSE	563 yards, Dallas 563, Green Bay 335 @ Dallas 10/06/1
43 yards, Green Bay 443, New England 271 vs. New ngland, 10/02/22	400 TOTAL YARDS OF OFFENSE	404 yards, Detroit 404, Green Bay 378 @ Detroit 01/09/2
T: (6.57) (10) Huddle, Shotgum) M Sancher; pass short right interded for 8 Celek INTERCEPTED by J. Peppers at G8 48. Peppers for 52 areas, TOUCHOOW, PENALTY on FINAL Sancher, Low Block, 15 yards, entorced between downs. ST: 10:49 (No Huddle, Shotgum) M. Sancher EVMBLES (Aborted) at 18 39, RECOVERED by G8-C Hayward at PHI 49. C Hayward for 9 yards. TOUCHOOWN DEF: (3.8) (Shotgum) A. Rodgers pass hort right to D. Adams for 5 yards, TOUCHOOWNDEF: (10.45) No Huddle, Shotgum, J. Rodgers pass der pight to J. Aleson for 7 yards, TOUCHOOWNDEF: (2.49) (L. Taylor and J. Tretter epotentia in as eligible. ELary right tacks for 1 yard, OUCHOOWN, EBF: (14:52) (Shotgum) A. Rodgers pass shot right of parts, TOUCHOOWNDEF: (2.18) D. Jones punts 0 yards to G8 25, Center-J. Dorenbos. M.Hyde for 75 yards, OUCHOOWN, EBF. (14:70 ro G8, Unscortsmanike Conduct, 15 ards, entorced between downs. VS. Philadelphia, 11/16/14	TOUCHDOWN ON OFFENSE, DEFENSE AND SPECIAL TEAMS	ST: 68:32 (Statgun) J:Freeman pass short right b0 JWal for yards, TOUCHDOWN ST: (11:4) (Shotgun) J:Freeman pass short right to X.Wisol V yards, TOUCHOUWN ST: (42:0) (Shotgun J:Freeman pass short right to S:Stroughter for 7 yards TOUCHOUWN ST: (42:0) (Reingun J: TOUCHOUWN DEF: (52) (Shotgun) A.Rodgers pass deep let intended for D.Driver INTERCEPTED by T.Jackson at 68 37. T.Jackson T of S3 yards, TOUCHOUWN DEF: (12:0) (Shotgun formation) J.Kapinos punt is BLOCKED by C.Hayes, Center B. Goode, RECOVERDE JW FT. Barbert for 3 yards, TOUCHDOWN. @ Tampa Bay, 11/08/05
ordan Love: TWO-POINT CONVERSION ATTEMPT. 10-J.Love ushes right end. ATTEMPT SUCCEEDS. @ Detroit, 01/09/22	MADE TWO-POINT CONVERSION	Matthew Stafford: TWO-POINT CONVERSION ATTEMPT. 9 M.Stafford pass to 10-C.Kupp is complete. ATTEMPT SUCCEEDS vs. L.A. Rams, 11/28/2
lordan Lové: (Pass formation) TWO-POINT CONVERSION NTTEMPT. 10-J.Love pass to 8-Am.Rodgers is incomplete. NTTEMPT FAILS. @ Detroit, 01/09/22	FAILED TWO-POINT CONVERSION	Tom Brady: TWO-POINT CONVERSION ATTEMPT. 12-T.Brad pass to 17-R.Gage is incomplete. ATTEMPT FAILS. @ Tampa Bay, 09/25/22
reen Bay 53, Philadelphia 20 vs. Philadelphia, 11/16/14	50 POINTS	New Orleans 51, Green Bay 29 @ New Orleans, 11/24/0
reen Bay 45, Chicago 30 vs. Chicago, 12/12/21	40 POINTS	Washington 42, Green Bay 24 @ Washington, 11/20/1
reen Bay 27, New England 24 vs. New England, 10/02/22	OVERTIME WIN	Indianapolis 34, Green Bay 31 @ Indianapolis, 11/22/2
dianapolis 34, Green Bay 31 @ Indianapolis, 11/22/20	OVERTIME LOSS	Green Bay 27, New England 24 vs. New England, 10/02/2
linnesota 29, Green Bay 29 vs. Minnesota, 09/16/18	OVERTIME TIE	Minnesota 29, Green Bay 29 vs. Minnesota, 09/16/1
reen Bay 21, Carolina 0 vs. Carolina, 10/19/14	20 FIRST-QUARTER POINTS	Tennessee 21, Green Bay 0 @ Tennessee, 11/13/1
reen Bay 21, Chicago 0 vs. Chicago, 09/18/22	20 SECOND-QUARTER POINTS	Chicago 24, Green Bay 21 vs. Chicago, 12/12/2
reen Bay 20, Minnesota 0 @ Minnesota, 10/23/11	20 THIRD-QUARTER POINTS	Arizona 21, Green Bay 8 @ Arizona, 12/27/1
reen Bay 21, Chicago 3 vs. Chicago, 09/09/18	20 FOURTH-QUARTER POINTS	Minnesota 24, Green Bay 14 @ Minnesota, 09/13/2
reen Bay 17, Seattle 0 vs. Seattle, 11/14/21	SHUTOUT AT HOME	Detroit 31, Green Bay 0 vs. Detroit, 12/30/1
reen Bay 9, N.Y. Jets 0 @ N.Y. Jets, 10/31/10	SHUTOUT ON THE ROAD	* Never Has Happened
reen Bay 27, New England 24 vs. New England, 10/02/22	OVERTIME WIN AT HOME	Miami 23, Green Bay 20 vS. Miami, 10/17/1
reen Bay 25, Cincinnati 22 @ Cincinnati, 10/10/21	OVERTIME WIN ON THE ROAD	Indianapolis 34, Green Bay 31 @ Indianapolis, 11/22/2
2 pen, Green Bay 31, Detroit 24 @ Detroit, 12/13/20	10 PENALTIES	11 pen, Green Bay 34, Dallas 24 @ Dallas, 10/06/1
td, Green Bay 27, New England 24 13:05) C.Watson right end for 15 yards, DUCHDOWN. 9:24) (Shotgun) A.Rodgers pass deep middle to 1: Tonyan for 20 yards, TOUCHDOWN. 5:17) (Shotgun) A.Rodgers pass short right to J.DUOBS for 13 yards, TOUCHDOWN. vs. New ngland, 10:02/22	THREE TOTAL TOUCHDOWNS	3 td, N.Y. Jets 27, Green Bay 1 (8:19) B.Berrio lend for 20 yards, TOUCHDOW (5:52) P.O'Donnell punt is BLOCKED by M.Clemons Center-J.Coco, RECOVERED by MYJ-W Parks at G 20. W.Parks for 20 yards, TOUCHDOW (15:00) Br.Hall up the middle for 34 yards TOUCHDOWN. vs. N.Y. Jets, 10/16/2
pen, Detroit 37, Green Bay 30 @ Detroit, 01/09/22	NO PENALTIES	0 pen, Tampa Bay 38, Green Bay 10 @ Tampa Bay 10/18/2
		10/18/2

4 td. Detroit 37. Green Bay 30 (746) (Shotgun) A. Rodgers pass short right to A.Lazard for 1 yard, TOUCHDOWN. (241) A. Rodgers pass deep left to A.Lazard for 29 yards, TOUCHDOWN. (14:16) (Shotgun) P.Taylor right tackle for 1 yard, TOUCHDOWN. (5:01) (Shotgun) J.Love pass short left to J.Deguara for 62 yards, TOUCHDOWN. @ Detroit, 01/09/22	FOUR TOTAL TOUCHDOWNS	4 td, Detroit 37, Green Bay 30 (1:41) T.Kennedy pass deer right to K. Raymond for 75 yards, TOUCHDOWN. (7:03) (Shotgun) J.Goff pass short right to A St. (7:03) (Shotgun) J.Goff pass short right to (12:59) (Shotgun) J.Goff pass short right to B.Wright for 36 yards, TOUCHDOWN. (2:00) D.Swift left tackie for 14 yards, TOUCHDOWN. @ Detroit, 01/09/22
41:16 TOP, Green Bay 43, Minnesota 34 @ Minnesota, 09/13/20	OVER 40:00 TIME OF POSSESSION (NON-OT)	40:26 TOP, Detroit 40, Green Bay 10 @ Detroit, 11/28/13
vs. Minnesota, 01/02/22	NO SACKS/NO INTERCEPTIONS ALLOWED	@ New Orleans, 09/12/21
(7, 7, 14, 7 Points), Green Bay 35, Detroit 17 vs. Detroit, 09/20/21	SCORE TOUCHDOWN IN EACH QUARTER	(7, 10, 7, 13 Points), Detroit 37, Green Bay 30 @ Detroit, 01/09/22
31 (first half), Green Bay 34, Detroit 27 vs. Detroit, 09/25/16	30 ONE-HALF POINTS	35 (first half), Tennessee 47, Green Bay 25 @ Tennessee, 11/13/16
Green Bay 37, Minnesota 10 vs. Minnesota, 01/02/22	WON GAME BY 20+ POINTS	New Orleans 38, Green Bay 3 @ New Orleans, 09/12/21

## **TRANSACTIONS BY DATE**

			સંસાહતાં ન
		PLAYER	TRANSACTION
10/15 10/15		Tipa Galeai Juwann Winfree	Placed on injured reserve
10/15	wn	Juwann winnee	Elevated from the practice squad to the active roster for gameday
10/4	LB	Eric Wilson	Signed off New Orleans practice squad
10/1	Т	Caleb Jones	Placed on non-football illness list
10/1	CB	Kiondre Thomas	Elevated from the practice squad to the
9/28	CB	Corey Ballentine	active roster for gameday
9/24	RB	Patrick Taylor	Signed to practice squad Signed to active roster from practice squad
9/24	WR	Sammy Watkins	Placed on injured reserve
9/24	WR	Juwann Winfree	Elevated from the practice squad to the
			active roster for gameday
9/22	S	Mike Brown	Released from practice squad
9/22	WR	Travis Fulgham	Signed to practice squad
9/20 9/20	WR LB	Travis Fulgham DQ Thomas	Released from practice squad Signed to practice squad
9/17	RB	Patrick Taylor	Elevated from the practice squad to the
		r allow raylor	active roster for gameday
9/14	S	Mike Brown	Signed to practice squad
9/13	LB	Krys Barnes	Placed on injured reserve
9/13	T	Caleb Jones	Signed to active roster from practice squad
9/11	S	Micah Abernathy	Elevated from the practice squad to the active roster for gameday
9/11	WR	Juwann Winfree	Elevated from the practice squad to the
			active roster for gameday
9/5	K	Ramiz Ahmed	Signed to practice squad
9/2	S	Micah Abernathy	Signed to practice squad
9/2	CB	Rico Gafford	Released from practice squad
9/1	TE	Shaun Beyer Benjie Franklin	Signed to practice squad
9/1 9/1	CB WR	Benjie Franklin	Signed to practice squad
9/1 8/31	S	Juwann Winfree Micah Abernathy	Signed to practice squad Released
8/31	QB	Danny Etling	Signed to practice squad
8/31	S	Rudy Ford	Signed
8/31	WR	Travis Fulgham	Signed to practice squad
8/31	RB	Tyler Goodson	Signed to practice squad
8/31	LB	La'Darius Hamilton	Signed to practice squad
8/31	DL	Jack Heflin	Signed to practice squad
8/31	Т	Caleb Jones	Signed to practice squad
8/31	LB	Kobe Jones	Signed to practice squad
8/31	DL	Chris Slayton	Signed to practice squad
8/31	RB	Patrick Taylor	Signed to practice squad
8/31	CB	Kiondre Thomas	Signed to practice squad
8/30 8/30	K TE	Ramiz Ahmed Nate Becker	Released Waived/Iniured
8/30	DL	Akial Byers	Waived/Injured
8/30	TE	Sal Cannella	Released
8/30	S	De'Vante Cross	Released
8/30	S	Shawn Davis	Waived/Injured
8/30	CB	Kabion Ento	Released
8/30	QB	Danny Etling	Released
8/30	WR	Travis Fulgham	Released
8/30	CB	Rico Gafford	Released
8/30	S	Innis Gaines	Waived/Injured
8/30	RB	Tyler Goodson	Released
8/30 8/30	LB DL	La'Darius Hamilton Jack Heflin	Released
8/30	WR	Ishmael Hyman	Waived/Injured
8/30	T	Caleb Jones	Released
8/30	LB	Kobe Jones	Released
8/30	TE	Alizé Mack	Waived/Injured
8/30	С	Michal Menet	Released
8/30	DL	Chris Slayton	Released
8/30	RB	Patrick Taylor	Released
8/30	CB	Kiondre Thomas	Released
8/30	LB	Ray Wilborn	Released
8/30	RB	Dexter Williams	Released
8/30 8/28	WR LB	Juwann Winfree	Released
8/23	WR	Ty Summers Danny Davis	Released
8/23	RB	Kylin Hill	Placed on reserve/PUP list
8/23	S	Vernon Scott	Released
8/18	WR	Travis Fulgham	Claimed off waivers from the Denver
			Broncos
8/17	S	De'Vante Cross	Signed
8/17	WR	Malik Taylor	Released
8/16	RB	BJ Baylor	Released
8/16	TE	Nate Becker	Claimed off waivers from the Carolina Panthers
8/16	LB	Ellis Brooks	Released
8/16	TE	Dominique Dafney	Released
8/16	G	George Moore	Released
8/16	LB	Randy Ramsey	Released
8/15	С	Cole Schneider	Released
8/15	СВ	Donte Vaughn	Released
8/14	Κ	Ramiz Ahmed	Signed

<u>k</u> –		
К	Gabe Brkic	Released
S	Micah Abernathy	Signed
WR	Osirus Mitchell	Released
RB	Dexter Williams	Signed
LS	Steven Wirtel	Released
WR	Ishmael Hyman	Signed
LB	Caliph Brice	Released
C	Ty Clary	Signed
		Signed
		Released
		Released
		Released
CB	Donte Vaughn	Signed
S	Dallin Leavitt	Signed
TE	Eli Wolf	Released
TE	Sal Cannella	Signed
WR	Christian Watson	Signed
QB	Kurt Benkert	Released
K	Gabe Brkic	Claimed off waivers from the Minnesota
		Vikings
K	Dominik Eberle	Released
WR	Allen Lazard	Re-signed
WR	Romeo Doubs	Signed
OL		Signed
		Claimed off waivers from San Francisco
		Released
		Signed contract extension
		Signed Re signed
		Re-signed
· .		Released
		Released
TE	Eli Wolf	Claimed off waivers from the Indianapolis
		Colts
		Signed
T	Rasheed Walker	Signed
		Signed
LB	Caliph Brice	Signed
LB	Ellis Brooks	Signed
DL	Akial Byers	Signed
S		Signed
WR		Signed
		Signed
· .		
		Signed
S	Tre Sterling	Signed
СВ	Raleigh Texada	Signed
WR	Samori Toure	Signed
LB	Quay Walker	Signed
DL	Devonte Wyatt	Signed
WR		Signed
		Signed
DL		Signed
		Re-signed
		Re-signed
	Davante Audins	Traded to the Las Vegas Raiders in exchange for a 2022 first round pick and a
		second round pick
P	Pat O'Donnell	Signed
LB	De'Vondre Campbell	
QB	Aaron Rodgers	Signed contract extension
LB	Preston Smith	Signed contract extension
LD	Za'Darius Smith	Released
		10104360
		Palaanad
G/T	Billy Turner	Released
G/T K	Dominik Eberle	Signed
G/T K TE	Dominik Eberle Alizé Mack	Signed Signed
G/T K TE DL	Dominik Eberle Alizé Mack Jack Heflin	Signed Signed Signed
G/T K TE DL WR	Dominik Eberle Alizé Mack Jack Heflin Rico Gafford	Signed Signed
G/T K TE DL WR CB	Dominik Eberle Alizé Mack Jack Heflin Rico Gafford Kiondre Thomas	Signed Signed Signed
G/T K TE DL WR CB	Dominik Eberle Alizé Mack Jack Heflin Rico Gafford	Signed Signed Signed Signed
G/T K TE DL WR CB QB	Dominik Eberle Alizé Mack Jack Heflin Rico Gafford Kiondre Thomas	Signed Signed Signed Signed Signed Signed
G/T K TE DL WR CB QB WR	Dominik Eberle Alizé Mack Jack Heflin Rico Gafford Kiondre Thomas Kurt Benkert Chris Blair	Signed Signed Signed Signed Signed
G/T K TE DL WR CB QB WR CB	Dominik Eberle Alizé Mack Jack Heflin Rico Gafford Kiondre Thomas Kurt Benkert Chris Blair Kabion Ento	Signed Signed Signed Signed Signed Signed Signed Signed
G/T K TE DL WR CB QB WR CB QB	Dominik Eberle Alizé Mack Jack Heflin Rico Gafford Kiondre Thomas Kurt Benkert Chris Blair Kabion Ento Danny Etling	Signed
G/T K TE DL WR CB QB WR CB QB S	Dominik Eberle Alizé Mack Jack Heflin Rico Gatford Kiondre Thomas Kurt Benkert Chris Blair Kabion Ento Danny Etling Innis Gaines	Signed
G/T K TE DL WR CB QB WR CB QB S LB	Dominik Eberle Alizé Mack Jack Heflin Rico Gafford Kiondre Thomas Kurt Benkert Chris Blair Kabion Ento Danny Etling Innis Gaines La'Darius Hamilton	Signed         Signed
G/T K TE DL WR CB QB WR CB QB S LB C	Dominik Eberle Alizé Mack Jack Heflin Rico Gafford Kiondre Thomas Kurt Benkert Chris Blair Kabion Ento Danny Etling Innis Gaines La Darius Hamilton Michal Menet	Signed         Signed<
G/T K TE DL WR CB QB WR CB QB S S LB C K	Dominik Eberle Alizé Mack Jack Heflin Rico Gafford Kiondre Thomas Kurt Benkert Chris Blair Kabion Ento Danny Etling Innis Gaines La'Darius Hamilton	Signed         Signed
	WR DL CB CB CCB CCB CCB CCB CCB CCB CCB CCB	WR Osirus Mitchell DL Hauati Pottutu S Tre Sterling S Tre Sterling S Tre Sterling S Tre Sterling S Dallin Leavitt TE Ei Wolf TE Ei Wolf TE Ei Wolf TE Ei Wolf TE Sal Cannella WR Orinsitan Watson WR Allen Lazard UD Chris Slayton C Cois Stayton C Sal Sayton C Sal Sayto

#### TRANSACTIONS BY PLAYER

10/15/22 Placed on injured reserve

Galeai, Tipa - LB

Goodson, Tyler - RB

Abernathy, Micah - S

8/10/22 Signed 8/31/22 Released 9/2/22 Signed to pracitce squad 9/11/22 Elevated from the practice squad to the active roster for gameday

#### Ahmed, Ramiz - K

8/14/22 Signed 8/30/22 Released 9/5/22 Signed to practice squad

#### Alexander, Jaire - CB

5/18/22 Signed contract extension

Ballentine, Corey - CB 9/28/22 Signed to practice squad

Barnes, Krys - LB 9/13/22 Placed on injured reserve

Beyer, Shaun - TE 9/1/22 Signed to practice squad

Brown, Mike - S 9/14/22 Signed to practice squad 9/22/22 Released from practice squad

Campbell, De'Vondre - LB 3/17/22 Re-signed

Carpenter, Tariq - S 5/6/22 Signed

Coco Jack - LS 5/18/22 Signed

Doubs, Romeo - WR 5/26/22 Signed

Douglas, Rasul - CB 3/21/22 Re-signed

Enagbare, Kingsley - LB 5/6/22 Signed

Etling, Danny - QB 1/25/22 Signed 8/30/22 Released 8/31/22 Signed to practice squad

Franklin, Benjie - CB 9/1/22 Signed to practice squad

Ford, Jonathan - DL 5/6/22 Signed

Ford, Rudy - S 8/31/22 Signed

Fulgham, Travis - WR 8/18/22 Claimed off waivers from Denver Broncos 8/30/22 Released 8/31/22 Signed to practice squad 9/20/22 Released from practice squad 9/22/22 Signed to practice squad 5/6/22 Signed 8/30/22 Released 8/31/22 Signed to practice squad Hamilton, La'Darius - LB 1/25/22 Signed 8/30/22 Released 8/31/22 Signed to practice squad Heflin, Jack - DL 1/21/22 Released 8/30/22 Released 8/30/22 Released 8/31/22 Signed to practice squad Hill, Kylin - RB 8/23/22 Placed on reserve/PUP

Jones, Caleb - T 5/6/22 Signed 8/30/22 Released 8/31/22 Signed to practice squad 9/13/22 Signed to active roster from practice squad 10/1/22 Placed on non-football illness list

Jones, Kobe - LB 5/9/22 Signed 8/30/22 Released 8/31/22 Signed to practice squad

Lazard, Allen - WR 6/13/22 Re-signed

Leavitt, Dallin - S 7/25/22 Signed

Nijman, Yosh - T 5/18/22 Re-signed

Nixon, Keisean - CB 3/26/22 Signed

O'Donnell, Pat - P 3/18/22 Signed

Reed, Jarran - DL 3/23/22 Signed

Rhyan, Sean - T/G 5/6/22 Signed

Rodgers, Aaron - QB 3/15/22 Signed contract extension

Slayton, Chris - DL 5/25/22 Claimed off waivers from San Francisco 49ers 8/30/22 Released 8/31/22 Signed to practice squad

Smith, Preston - LB 3/14/22 Signed contract extension

#### Taylor, Patrick - RB

8/30/22 Released
 8/31/22 Signed to practice squad
 9/17/22 Elevated from the practice squad to the active roster for gameday
 9/24/22 Signed to active roster from practice squad

Thomas, D.Q. - LB 9/20/22 Signed to practice squad

#### Thomas, Kiondre - CB

1/26/22 Signed 8/30/22 Released 8/31/22 Signed to practice squad 10/1/22 Elevated from the practice squad to the active roster for gameday

Tom, Zach - OL 5/26/22 Signed

Tonyan, Robert - TE 3/21/22 Re-signed

Toure, Samori - WR 5/6/22 Signed

Walker, Quay - LB 5/6/22 Signed

Walker, Rasheed - T 5/9/22 Signed

Watkins, Sammy - WR 4/14/22 Signed 9/24/22 Placed on injured reserve

Watson, Christian - WR 7/20/22 Signed

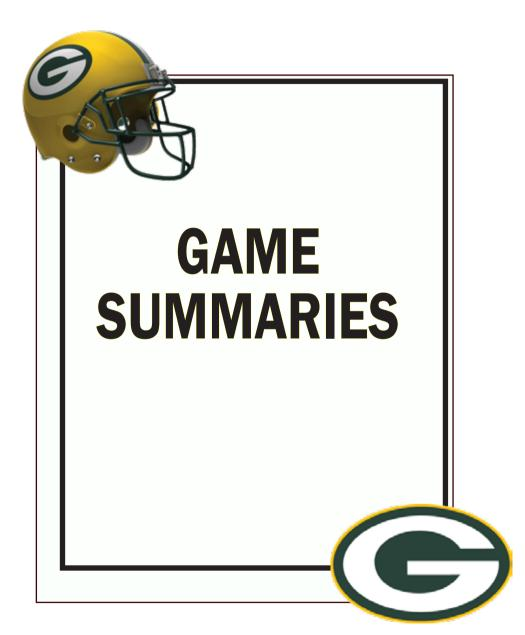
Wilson, Eric - LB 10/4/22 Signed off New Orleans practice squad

#### Winfree, Juwann - WR

8/30/22 Released
9/1/22 Signed to practice squad
9/11/22 Elevated from the practice squad to the active roster for gameday
9/24/22 Elevated from the practice squad to the active roster for gameday
10/15/22 Elevated from the practice squad to the active

roster for gameday

Wyatt, Devonte - DL 5/6/22 Signed



	GAME SUMMARY [	LAST MATCH	UP]
<b>10</b>	2021 W Green Bay Packers 24, Was 78,219 ⓒ Lambeau Fi	hington Football Team 10	24
	all Team		3 — 10 3 — 24
	otball Team Starters	Green Bay Packers	Starters
WR         2         D. Brown           WR         13         A. Humphries           WR         17         T. McLaurin           LT         72         C. Leno Jr.           LG         79         E. Flowers Sr.           C         73         C. Roullier           RG         71         W. Schweitzer           RT         78         C. Lucas           TE         83         Seats-Jones           OB         4         T. Heinicke           RB         24         A. Gibson	DE         140C           DE         99         C. Young           DT         94         D.Payne           DT         93         J. Allen           DE         90         M. Sweat           OLB         55         C. Holcomb           MLB         52         J. Davis           CB         29         K. Fuller           CB         20         B. McCain           DB         25         B. St-Juste           SS         26         L. Collins           FS         31         K. Curl	R         TO         D. Adams           LT         74         E. Jenkins           LG         76         J. Runyan           C         62         L. Patrick           RG         70         R. Newman           RT         77         B. Turner           TE         89         M. Lewis           TE         85         R. Tonyan           WR         13         A. Lazard           OB         12         A. Rodgers           RB         33         A. Jones	DE         94         D. Lowry           NT         97         K. Clark           DE         96         K. Keke           ILB         42         O. Burks           ILB         59         D. Campbell           OLB         52         R. Gary           CB         21         E. Stokes           CB         29         R. Douglas           CB         31         A. Amos           S         26         D. Savage
TEAM QTR	SCORING TIME SCORING PLAY	DRIVES	WAS CP
Packers1Football Team1Packers2Packers3Packers4Football Team4	07:11     D.Adams 17 yd. pass from Aa.Rodg       02:26     T.McLaurin 40 yd. pass from T.Hein       00:15     A.Lazard 10 yd. pass from Aa.Rodge       12:30     R.Tonyan 20 yd. pass from Aa.Rodge       11:22     M.Crosby 39 yd. Field Goal (9-75, 4:       02:25     C.Blewitt 45 yd. Field Goal (6-11, 3:1)	icke (C.Blewitt kick) (8-83, 4:45) rs (M.Crosby kick) (9-72, 2:43) ers (M.Crosby kick) (3-27, 1:37) 43) 4)	7 14 7 14 7 21 7 24 10 24
WASHINGT PASSING Taylor Heinicke TOTAL	ON FOOTBALL TEAM           ATT CP YDS SK/YD TD LG INT RTG           37 25 268         4/33           37 25 268         4/33           37 25 268         4/33		AY PACKERS ATT CP YDS SK/YD TD LG INT RTG 35 27 274 3/27 3 26 0 127.6 35 27 274 3/27 3 26 0 127.6
RUSHING Taylor Heinicke Antonio Gibson DeAndre Carter J.D. McKissic TOTAL	ATT         YDS         AVG         LG         TD           10         95         9.5         38         0           14         51         3.6         6         0           1         27         27.0         27         0           4         22         5.5         8         0           29         195         6.7         38         0	RUSHING Aaron Jones Aaron Rodgers Equanimeous St. Brown AJ Dillon Kylin Hill TOTAL	ATT         YDS         AVG         LG         TD           6         19         3.2         9         0           2         17         8.5         15         0           1         13         1.0         13         0           3         6         2.0         3         0           3         2         0.7         3         0           15         57         3.8         15         0
RECEIVING Terry McLaurin Ricky Seals-Jones J.D. McKissic Adam Humphries Dax Mine Antonio Gibson DeAndre Carter TOTAL	$\begin{array}{c ccccccccccccccccccccccccccccccccccc$	RECEIVING Davante Adams Allen Lazard Aaron Jones Robert Tonyan Marcedes Lewis Randall Cobb AJ Dillon <b>TOTAL</b>	$\begin{array}{c ccccccccccccccccccccccccccccccccccc$
TOP DEFENSE Landon Collins Kam Curl Cole Holcomb	TOT         SOLO         AST         SCK         YDS         INT           7         6         1         0.0         0.0         0           6         5         1         0.0         0.0         0           6         4         2         0.0         0.0         0	<b>TOP DEFENSE</b> De'Vondre Campbell Rashan Gary Adrian Amos	TOT         SOLO         AST         SCK         YDS         INT           14         11         3         0.0         0.0         0           7         3         4         2.0         11.0         0           6         6         0         0.0         0.0         0
FIELD GOALS Chris Blewitt TOTAL	FGM/FGA PERCENT RESULTS 1-2 50.0 42B, 45G 1-2 50.0	FIELD GOALS Mason Crosby TOTAL	FGM/FGA         PERCENT         RESULTS           1-2         50.0         34B, 39G           1-2         50.0
	Team Statistics First Down Eff. (Made/Att/Pct) 4th-Down Eff. (Made/Att/Pct) Total Net Yards Total Plays Total Plays Rusher/Net Yards Net Passing Pass Attempts/Completions Had Intercepted Sacked/Yards Lost PumBlaverage Penalles/Yards FumBles/Lost Possession Time	Football Icean         Packers           25         19           4/11/36%         6/12/50%           1/4/25%         1/1/10%           1/4/25%         1/1/10%           6.1         5.7           29/195         15/57           235         247           37/75         3927           0.0         4/43           4/50         4/468           4/1         22.54	



#### WEEK 1 Minnesota Vikings 23, Green Bay Packers 7

66,959 ≽ U.S. Bank Stadium ≽ Sep 11, 2022



7 3

Green Bay Packers	0	0
Minnesota Vikings	7	10
linnesota Vikings Starters	Green	Bav

lir	nne	sota Vikings	Sta	ter	s	Gre	en	<b>Bay Packers</b>	Sta	rter	\$
FFENSE			DEFENSE			OFFENSE					
ΓE	86	J. Mundt	OLB	99	D. Hunter	WR	11	S. Watkins	DE	94	D.
LT	71	C. Darrisaw	DE	79	J. Bullard	TE	85	R. Tonyan	NT	97	K. CI
LG	72	E. Cleveland	NT	97	H. Phillips	LT	73	Y. Nijman	DE	90	J. Re
C	56	G. Bradbury	DE	94	D. Tomlinson	LG	76	J. Runyan	OLB	91	P. Srr
RG	67	E. Ingram	OLB	55	Z. Smith	С	71	J. Myers	OLB	52	R. Ga
RT	75	B. O'Neill	WLB	58	J. Hicks	RG	67	J. Hanson	ILB	59	D. Car
WR	17	K. Osborn	MLB	54	E. Kendricks	RT	70	R. Newman	ILB	7	Q. Wa
WR	18	J. Jefferson	CB	3	C. Dantzler Sr.	TE	89	M. Lewis	CB	23	J. Alex
WR	19	A. Thielen	CB	7	P. Peterson	WR	9	C. Watson	CB	21	E. Sto
QB	8	K. Cousins	S	22	H. Smith	QB	12	A. Rodgers	S	31	A. Am
RB	4	D. Cook	S	24	C. Bynum	RB	33	A. Jones	S	26	D. Sav

#### **SCORING DRIVES**

TEAM	QTR	TIME	SCORI	NG PLAY	,								G	B	MIN
Vikings	1	09:17	J.Jeffe	rson 5 yd	l. pass f	rom H	C.Cousin	s (G.Jos	eph kick) (10-78, 5:43)					5	7
Vikings	2	03:54	G.Jose	ph 28 yd	. Field G	oal (8	8-89, 4:0	4)					(	D	10
Vikings	2	00:35	J.Jeffe	rson 36 y	/d. pass	from	K.Cousi	ns (G.Jo	seph kick) (7-74, 2:23)				(	D	17
Vikings	3	09:46	G.Jose	ph 56 yd	. Field G	oal (4	45, 2:2	D) `					(		20
Packers	3	05:16	A.Dillo	n 2 yd. ru	un (M.Ci	osby	kick) (7-	-75, 4:30	))				7		20
Vikings	4	06:48	G.Jose	ph 29 yd	. Field G	oal (1	12-74, 5:	04)					7	7	23
	GRI	EEN E	BAY I	PACI	KER	S			MINNES	OTA Y	VIKI	IGS			
PASSING			ATT C	P YDS	SK/YD	TD	LG INT	RTG	PASSING	ATT CF	YDS SI	(/YD TD	LG	INT	RTG
Aaron Rodgers			34 2	2 195	4/33	0	23 1	67.6	Kirk Cousins	32 23	277	1/8 2	64	0	118.9
Jordan Love			5	4 65	0/0			118.8	TOTAL	32 23	277	1/8 2	64	0	118.9
TOTAL			39 2	6 260	4/33	0	25 1	74.7							
RUSHING			AT	T YC	os	AVG	LG	TD	RUSHING	ATT	YDS	AVG		LG	TD
Aaron Jones			:	5 4	49	9.8	29	0	Dalvin Cook	20	90	4.5		16	0
AJ Dillon			10	D 4	45	4.5	14	1	Alexander Mattison	8	36	4.5		10	0
Romeo Doubs				1 .	11	11.0	11	0	TOTAL	28	126	4.5		16	0
Christian Watsor	n			1	7	7.0	7	0							
Aaron Rodgers				1	-1	-1.0	-1	0							
TOTAL			1	B 1	11	6.2	29	1							
RECEIVING			NO	YD	s	AVG	LG	TD	RECEIVING	NO	YDS	AVG		LG	TD
AJ Dillon			5	4	6	9.2	12	0	Justin Jefferson	9	184	20.4		64	2
Romeo Doubs			4		7	9.3	23	0	Adam Thielen	3	36	12.0		22	0
Robert Tonyan			3			12.0	23	0	Dalvin Cook	3	18	6.0		10	0
Aaron Jones			3		7	9.0	22	0	Johnny Mundt	3	17	5.7		12	0
Sammy Watkins			3		8	6.0	9	0	K.J. Osborn	3	14	4.7		7	0
Christian Watsor	n		2			17.0	25	0	C.J. Ham	1	6	6.0		6	0
Josiah Deguara			2		-	14.0	15	0	Ben Ellefson	1	2	2.0		2	0
Randall Cobb			2		4	7.0	8	0	TOTAL	23	277	12.0		64	2
Juwann Winfree			1			17.0	17	0							
Tyler Davis			1		3	3.0	3	0							
TOTAL			26	26	i0 ·	10.0	25	0							
TOP DEFENSE			TOT	SOLO	AST	SC			TOP DEFENSE	TOT				YDS	INT
De'Vondre Camp	obell		11	5	6	0.			Jordan Hicks	14	9			11.0	-
Quay Walker			8	7	1	0.			Harrison Smith	7	5		0.0	0.0	
Rashan Gary			7	3	4	1.	0 8.0	0 0	Camryn Bynum	7	4	3 0	0.0	0.0	0
FIELD GOALS		N	FG o Field Go	M/FGA als	PER	CENT	r Ri	ESULTS	FIELD GOALS Greg Joseph TOTAL	FGM/	FGA PI 3-3 3-3	ERCENT 100.0 100.0	280		<b>SULTS</b> G, 29G

MINNEAPOLIS (AP) - Having boldly stated before the season his goal to be the best receiver in the league. Minnesota's Justin Jefferson can already stake a claim to this subjective yet covered status. Jefferson posted 184 receiving yards and two touchdowns in a record-setting first half, giving new Vikings coach Kevin O'Connell a 23-7 win in his first game Sunday. After Vikings coach Kevin 0 Connell a 23-7 win in his first game Sunday. After accumulating the most receiving yards (3,016) in a player's first two years in the NFL, Jefferson set an all-time Vikings receiving record with 158 yards in the first half. Kirk Gousins completed 23 of 32 passes for 277 yards without a turnover. O Connell, who served as offensive coordinator of the Super Bowl champion Los Angeles Rams last season, had Jefferson moving all over the formation to help keep him away from star Packers comerback Jaire Alexander, Aaron Rodgers went 22 for 34 for 195 yards, and Matt LaFleur blened biened for dean Loes and setting file version end three on other and the setting of the dean to setting the version end three on other deand biened for dean. Level on file version end three on other and the setting of the dean Level on the setting of the core of the one other deand biened biened for dean. Level on file version end three on other deand biened biened biened for dean Level on the setting of the setting of the one other deand biened blamed himself for Aaron Jones only getting five carries and three catches. Rodgers even had his NFL-record streak against division opponents of 38 touchdown passes without an interception stopped near the end of the second quarter when his see-what-happens heave was picked off by Harrison Smith. The last one was snagged by Detroit's Amani Oruwariye on Dec. 29, 2019.

Team Statistics	Packers	Vikings
First Downs	21	19
3rd-Down Eff. (Made/Att/Pct)	3/9/33%	4/13/31%
4th-Down Eff. (Made/Att/Pct)	0/2/0%	1/1/100%
Total Net Yards	338	395
Total Plays	61	61
Yards Per Play	5.5	6.5
Rushes/Net Yards	18/111	28/126
Net Passing	227	269
Pass Attempts/Completions	39/26	32/23
Had Intercepted	1	0
Sacked/Yards Lost	4/33	1/8
Punts/Average	4/44.8	5/46.4
Penalties/Yards	2/10	3/20
Fumbles/Lost	1/1	0/0
Possession Time	28:37	31:23



WEEK 2 Green Bay Packers 27, Chicago Bears 10 78,350 © Lambeau Field © Sep 18, 2022

7

. 3

0

21

3 0 0

3



Chicago Bears ..... Green Bay Packers .....

Ch	ica	go Bears S	tarters	5		Gr	een	Bay Pack	cers Sta	rte	rs
OFFEN	SE		DEFEN	ISE		OFFEN	SE		DEFENS	E	
WR	11	D. Mooney	DE	94	R. Quinn	WR	11	S. Watkins	DE	94	D. Lowry
LT	70	B. Jones	DT	93	J. Jones	WR	18	R. Cobb	NT	97	K. Clark
LG	65	C. Whitehair	DT	90	A. Blackson	LT	73	Y. Nijman	OLB	91	P. Smith
С	67	S. Mustipher	DE	55	A. Muhammad	LG	76	J. Runyan	OLB	52	R. Gary
RG	76	T. Jenkins	LB	53	N. Morrow	С	71	J. Myers	ILB	59	D. Campbell
RT	75	L. Borom	LB	58	R. Smith	RG	70	R. Newman	ILB	7	Q. Walker
TE	85	C. Kmet	CB	22	K. Vildor	RT	74	E. Jenkins	CB	23	J. Alexander
WR	19	E. St. Brown	CB	33	J. Johnson	TE	89	M. Lewis	CB	21	E. Stokes
WR	18	D. Pettis	CB	6	K. Gordon	WR	13	A. Lazard	S	31	A. Amos
QB	1	J. Fields	S	4	E. Jackson	QB	12	A. Rodgers	S	26	D. Savage
RB	32	D. Montgomery	S	9	J. Brisker	RB	33	A. Jones	CB	29	R. Douglas

#### **SCORING DRIVES**

TEAM	QTR	TIME	SCORING PLAY	CHI	GB
Packers	1	08:33	M.Crosby 40 yd. Field Goal (13-53, 6:27)	0	3
Bears	1	04:37	J.Fields 3 vd. run (C.Santos kick) (7-71, 3:56)	7	3
Packers	2	14:54	A.Jones 15 yd. run (M.Crosby kick) (9-75, 4:43)	7	10
Packers	2	04:36	A.Jones 8 vd. pass from A.Rodgers (M.Crosby kick) (9-54, 5:35)	7	17
Packers	2	00:32	A.Lazard 5 vd. pass from A.Rodgers (M.Crosby kick) (7-67, 2:38)	7	24
Bears	3	05:11	C.Santos 44 vd. Field Goal (7-43, 4:02)	10	24
Packers	4	02:28	M.Crosby 28 vd. Field Goal (10-89, 5:39)	10	27

CHIC	٩GO	BEA	RS			GREEN BAY PACKERS										
PASSING	ATT	CP YDS	SK/YD	TD	LG	INT	RTG	PASSING	ATT	CP	YDS S	SK/YD	TD	LG	INT	RTG
Justin Fields	11	7 70	3/22	0	30	1	43.8	Aaron Rodgers	25	19	234	3/23	2	55	0	131.1
TOTAL	11	7 70	3/22	0	30	1	43.8	TOTAL	25	19	234	3/23	2	55	0	131.1
RUSHING	AT	т үр	S	AVG		LG	TD	RUSHING	A	TT	YD		AVG		LG	TD
David Montgomery	1	5 12		8.1		28	0	Aaron Jones		15	13	2	8.8		36	1
Khalil Herbert			38	9.5	1	27	0	AJ Dillon		18	6		3.4		11	0
Justin Fields		8 2	20	2.5		7	1	Aaron Rodgers		5	1	0	2.0		7	0
TOTAL	2	7 18	80	6.7	:	28	1	TOTAL		38	20	3	5.3		36	1
RECEIVING	NO			AVG		LG	TD	RECEIVING	N	10	YDS		AVG		LG	TD
Equanimeous St. Brown	1	2 3	9	19.5	3	30	0	Sammy Watkins		3	93	1	31.0		55	0
David Montgomery	1	2 1	4	7.0		7	0	Aaron Jones		3	38		12.7		15	1
Ryan Griffin		1 1	8	18.0		18	0	Randall Cobb		3	37	·	12.3		20	0
Khalil Herbert			3	3.0		3	0	Christian Watson		3	9		3.0		9	0
Darnell Mooney		1 -	4	-4.0		-4	0	Romeo Doubs		2	27		13.5		20	0
TOTAL	1	77	0.	10.0	1	30	0	Allen Lazard		2	13	1	6.5		8	1
								Robert Tonyan		2	11		5.5		9	0
								AJ Dillon		1	6		6.0		6	0
								TOTAL		19	234		12.3		55	2
TOP DEFENSE	тот	SOLO	AST	SCI	ĸ١	YDS	INT	TOP DEFENSE	TO	r	SOLO	AST	SC	ĸ	YDS	INT
Nicholas Morrow	11	7	4	0.0	D	0.0	0	Preston Smith	1	7	4	3	2	.0	15.0	0
Roquan Smith	11	5	6	0.0	D	0.0	0	Darnell Savage	(	5	6	0	0	.0	0.0	0
Jaquan Brisker	10	7	3	0.0	D	0.0	0	Dean Lowry	1	5	4	1	0	.0	0.0	0
FIELD GOALS	FG	M/FGA	PER	CENT		RES	ULTS	FIELD GOALS	F	GM/	/FGA	PEF	CEN	т	RE	SULTS
Cairo Santos		1-1		100.0			44G	Mason Crosby			2-2		100.0	0	40	G, 28G
TOTAL		1-1		100.0				TOTAL			2-2		100.0	0		

GREEN BAY, Wis: (AP) — Aaron Jones made sure the Green Bay Packers' promise to get him the ball more often paid off. Jones rushed for 132 yards and a touchdown and caught a scoring pass from Aaron Rodgers, who continued his domination of the Chicago Bears by leading Green Bay to a 27-10 victory on Sunday night. Jones came through, gaining 8 à yards per rush and leading the Packers' 203-yard ground attack. He had 15 carries as well as three catches for 33 yards. Green Bay beat the Bears for a seventh straight time, matching its second-longest win straak in the 205-game history of the NL's oldest triviary. The Packers built 24-7 haltime lead by dominating the second quarter, then made a goal-line stand in the fourth quarter to thwart a Bears comeake attempt. The Packers outscored the Bears, 21-0, in the second quarter, Jones scored twice, both times catching pitches from Rodgers in the backfield and reaching the end zone. Jones' second score was Rodgers' 450th career touchdown pass. The only other players to reach that mark are Tom Brady. Drew Brees, Peyton Manning and Brett Fave.

Team Statistics	Bears	Packers
First Downs	11	26
3rd-Down Eff. (Made/Att/Pct)	1/7/14%	5/9/56%
4th-Down Eff. (Made/Att/Pct)	0/1/0%	0/0/0%
Total Net Yards	228	414
Total Plays	41	66
Yards Per Play	5.6	6.3
Rushes/Net Yards	27/180	38/203
Net Passing	48	211
Pass Attempts/Completions	11/7	25/19
Had Intercepted	1	0
Sacked/Yards Lost	3/22	3/23
Punts/Average	4/49.5	2/61.0
Penalties/Yards	7/50	3/25
Fumbles/Lost	1/0	3/1
Possession Time	22:45	37:15



WEEK 3 Green Bay Packers 14, Tampa Bay Buccaneers 12

69,197 🏘 Raymond James Stadium 💐 Sep 25, 2022

..... 7

7

0

0



Green Bay Packers

Ta	ampa Ba	y Buccaneers										3	0		3			6	-		12		
Та	mp	a Bay Bu	uccan	eer	s Si	tart	e	s				Gree	n Bay	y Pa	ckers	S	ita	arte	ers				
OFFEN				ENSE								OFFENSE					EFEN						
WR	17	R. Gage Jr.	OLE	1 5		Barrett						WR 87	R. Doul			DI		94		Low			
TE	41	K. Kieft	DL	9	2 W	. Gholsto	n					LT 69	D. Bakh	ntiari		N		97	К.	Clark			
LT	73	B. Walton	DL	5		Nuñez-R	oches	s				LG 76	J. Runy			DI		90		Reed			
LG	67	L. Goedeke	NT	5		Vea						C 71	J. Myer			01		91		Smit			
С	70	R. Hainsey	OLE			Tryon-Sł	oyin	(a				RG 70	R. New			01		52		. Gary			
RG	69	S. Mason	ILB	4		White						RT 74	E. Jenk			IL		59		Cam			
RT	78	T. Wirfs	ILB	5		David						TE 89	M. Lew			CE		23		Alexa			
WR	16	B. Perriman	CB			Dean						TE 85	R. Tony			CE		29		. Doug			
WR	10	S. Miller	CB	2		Davis III						WR 13	A. Laza			CE		21		Stoke			
QB	12	T. Brady	S	3		Winfield						QB 12	A. Rodg			S		31		Amo			
RB	7	L. Fournette	S	3	2 M	. Edwards	5					RB 33	A. Jone	IS		S		26	D.	Sava	ge		
								S	CC	RIN	IG [	DRIVE	S										
TEAN	1	QTR	TIME	SCO	RING P	LAY																GB	TB
Bucca	aneers	1	09:05	R.Su	ccop 4	5 yd. Fi	eld G	Goal (	10-4	8, 5:55)	)											0	3
Packe	ers	1	03:01	R.Do	ubs 5 v	d pass	; fro	m A È	Rodo	ers (M.)	Croshy	kick) (10-7	5. 6:04)									7	3
Packe		2	08:44									kick) (12-7										14	3
	aneers	3	06:22								orosby	NUK) (12-1	1, 0.43)									14	-
					ccop 4																		-
Bucca	aneers	4	00:14	R.Ga	ge 1 yd	l. pass t	from	i T.Br	ady	(pass fa	iled) (13	8-89, 2:50)										14	12
		GREE	N BAY	' P/	ACK	<b>KER</b>	S						TAN	IPA	BAY	вι	JC	C/	NE	E	RS		
PASS	SING		ATT	CP	YDS S	SK/YD	TD	LG	INT	RTG		PASSING			A	TT	CP	YDS	SK/Y	DΤ	DLO	IN I	T RTG
Aaro	n Roda	ers	35	27	255	1/7	2	40	1	103.9		Tom Bradv				42	31	271	3/2	0	1 2	i (	0 98.4
TOT		010	35		255	1/7		40	4	103.9		TOTAL					31	271	3/2		1 2		0 98.4
1017	4L		30	21	200	1//	2	40		105.9		TUTAL				+2	31	2/1	3/2	U	1 2	, ,	J 90.4
RUSI	HING			ATT	YDS	s /	AVG		LG	TD		RUSHING				A	TT	Y	DS	AV	G	LG	то
Aaro	n Jones			12	36	6	3.0		10	0		Leonard Fo	urnette				12		35	2	9	6	C
A.I Di				12	32		2.7		7	0		Breshad Pe					1		0		0	ő	C
										-			mindli				1		-			-	
	n Rodg	ers		1	-		-1.0		-1	0		Tom Brady					1		-1	-1		-1	C
TOTA	۱L			25	67	7	2.7		10	0		TOTAL					14		34	2	.4	6	0

AJ Dillon	12	2 3	2	2.7	7	0	Breshad Perriman	1	I (	0.0	0	0
Aaron Rodgers	1		-1	-1.0	-1	0	Tom Brady	1	-1	-1.0	-1	0
TOTAL	25	i 6	7	2.7	10	0	TOTAL	14	<b>1</b> 34	2.4	6	0
RECEIVING	NO	YD	s 1	AVG	LG	TD	RECEIVING	NO	YDS	AVG	LG	TD
Romeo Doubs	8	7		9.1	21	1	Russell Gage Jr.	12		7.3	15	1
Robert Tonyan	6	3	-	6.2	9	ò	Cameron Brate	5	52	10.4	19	Ó
Allen Lazard	4	4		1.3	26	1	Leonard Fournette	5	35	7.0	17	Ő
Aaron Jones	3	1		3.7	8	0	Breshad Perriman	3			24	0
Randall Cobb	2	5		28.5	40	0	Cole Beasley	3	12	4.0	5	0
		-				0		3	25			0
Tyler Davis	2	2		3.0	23	-	Jaelon Darden	1		25.0	25	
AJ Dillon	2			3.0	7	0	Kyle Rudolph	1	12		12	0
TOTAL	27	25	5	9.4	40	2	Scotty Miller	1	4	4.0	4	0
							TOTAL	31	271	8.7	25	1
TOP DEFENSE	тот	SOLO	AST	SCK	YDS	INT	TOP DEFENSE	тот	SOLO	AST SCK	YDS	INT
De'Vondre Campbell	14	8	6	0.0	0.0	0	Mike Edwards	13	9	4 0.0	0.0	0
Rasul Douglas	8	8	ō	0.0	0.0	0	Lavonte David	7	3	4 0.0		0
Keisean Nixon	6	5	1	0.0	0.0	0	Antoine Winfield Jr.	6	6	0 0.0	0.0	0
FIELD GOALS	FGI	M/FGA	PFR	CENT	RES	ULTS	FIELD GOALS	FG	M/FGA	PERCENT	RES	ULTS
	No Field Go			02.111		0210	Ryan Succop		2-2	100.0		G. 45G
	1011010 00	410					TOTAL		2-2	100.0	400	i, 400
							TOTAL		2-2	100.0		

TAMPA, Fla. (AP) — Aaron Rodgers and the Green Bay Packers did just enough to beat Tom Brady and the short-handed Tampa Bay Buccaneers. The NFL MVP threw for 255 yards and two touchdowns, and the Packers withstood a late rally led by Brady to hold off the Bucs for a 14-12 victory in the first meeting between the teams since Tampa Bay won the NFC title game two seasons aboo. Rodgers tossed TD passes of 5 yards to Romeo Doubs and 6 yards to Allen Lazard on his team's first two possessions, while the Bucs' offense sputtered much of the day without star receivers Mike Evans, Chris Godwin and Julio Jones. Tampa Bay's bid to force overtime with a two-point conversion was thwarted, first by a delay-of-game penalty and then an incomplete pass that was tipped by Packers linebacker De Vondre Campbell, who also had 14 tackles.

Team Statistics	Packers	Buccaneers
3rd-Down Eff. (Made/Att/Pct)	6/15/40%	2/11/18%
4th-Down Eff. (Made/Att/Pct) Total Net Yards	0/0/0% 315	1/1/100% 285
Total Plays	61	59 4.8
Yards Per Play Rushes/Net Yards	5.2 25/67	4.8
Net Passing Pass Attempts/Completions	248 35/27	251 42/31
Had Intercepted	1	0
Sacked/Yards Lost Punts/Average	1/7 7/48.4	3/20 6/49.5
Penalties/Yards	8/65	6/40
Fumbles/Lost Possession Time	2/1 33:25	3/2 26:35



WEEK 4 Green Bay Packers 27, New England Patriots 24 (OT) 78,317 🕞 Lambeau Field 🕥 Oct 2, 2022



	Bay Pac	kers								0	7		10	7	3	-	-	27	
Ne		Ingland	l Patr		Star	ters	;					Bay	Pack	ers Sta		s			
NR LT	83 77	L. Humphrey T. Brown		DL	91 92	D. Wise D. God				WR	13	A. Lazard D. Bakhtia		DE	94	D. L K. C	owry		
G	69	C. Strange		DL	90	C. Barn				LG	76	J. Runyan		OLE		P. S			
	60	D. Andrews		LB	9	M. Jud				C	71	J. Myers		OLE		R. G			
RG RT	71 76	M. Onwenu I. Wynn		LB LB	8 30	J. Bent M. Wils				RG RT	70 74	R. Newma E. Jenkins		ILB ILB	59 7		ampbell /alker		
TE	81	J. Smith		CB	31	J. Jone				TE	89	M. Lewis		CB	29		ouglas		
NR	15	N. Agholor		CB	13	J. Jone				WR	87	R. Doubs		CB	21	E. S	okes		
WR DB	1 5	D. Parker B. Hoyer		S S	23 32	K. Dug D. McC				QB RB	12 28	A. Rodger A. Dillon	S	CB	25 31	K. N A. A			
RB	37	D. Harris		DB	21	A. Phill				RB	33	A. Jones		S	26		avage		
								sco	DRIN	G DR	VES	;							
EAM		QTR	TIME		IG PLAY					<u> </u>		, 						NE	G
atrio	-	1	09:45		37 yd. Fiel													3	(
Packer		2	13:00						-50, 3:03	)								3	7
Patrio		2	00:13		s 40 yd. ii													10	7
Packer	-	3	09:20							/ kick) (10-8								10	1
atrio		3	04:52							(7-75, 4:28)								17	1.
acker		3	00:05 11:14		by 38 yd.													17 24	1
Patrio					s 5 yd. rur						=								
Packer		4 0T	06:14 00:00							kick) (9-75,	5:00)							24 24	2
ackei	S				by 31 yd.		,	-77, 6:47	0									24	2
PASS		NEW	ENGL			K/YD		.G INT	RTG	PASS		G	REEN	BAY F		SK/YD		LG INT	R
	Zappe			ATT C 15 1		3/24	1 2		107.4		n Rodgers	~			1 251	36/10		32 1	
	Hoyer				0 99 5 37	3/24		27 0	92.4	TOTA		5		35 2		1/7	2		
TOTA				21 1		4/32		27 0	104.5	1017				33 2	1 231	1/7	2	12 1	03
RUSH				ATT			AVG	LG	TD	RUSH				AT			AVG	LG	
	n Harri			18			4.8	14	1		1 Jones			10			6.9	20	
		tevenson		14			4.7	17	0	AJ Di				17			4.3	13	
	ick Bou	rne		1			15.0	15	0		tian Wats						15.0	15t	
TOTAI	_			33	16	7	5.1	17	1		n Rodgers	S				1	1.0	1	
										TOTA	L			3	i 19	9	5.7	20	
RECEI				NO	YDS		AVG	LG	TD		IVING			NO			AVG	LG	
		stevenson		4	23		5.8	8	0		Lazard			6			9.3	32	
	n Aghol			3	46		15.3	27	0		eo Doubs			5			9.4	16	
	te Park			2	24		12.0	25t	1		all Cobb			3			14.0	24	
	ick Bou	rne		2	23		11.5	16	0		1 Jones			3			1.7	4	
	r Henry			2	13		6.5	7	0		rt Tonyan	1		2			11.0	20t	
	'dan Hu In Harri	mphrey		1	-2		9.0 -2.0	9 -2	0	AJ Di	llon tian Wats			1			11.0 8.0	11 8	
Damie TOTAI		s		15	136		-2.0 9.1	27	1	TOTA		ion		21	251		2.0	32	
IUIAI	-			15	130	)	9.1	21	1	IUIA	L			21	25		2.0	32	
	EFENS			TOT	SOLO	AST	SCK				DEFENSE			TOT	SOLO	AST	SCK	YDS	I
	aun Be			10	3	7	0.0				n Reed			8	4	4	1.0	9.0	
	n Phillip	s		8 8	6 5	2 3	0.0				ondre Car	npbell		7	6 6	1	0.0	0.0	
	n Taval			đ	3	3	U.U	0.0	U	Rudy	1010			1	0	1	U.U	U.U	
Jahlar	GOALS	5		FG	M/FGA	PEF	RCENT	RE	SULTS	FIELD	GOALS			FG	M/FGA	PEF	CENT	RES	SUL
Jahlar		5		FG	M/FGA 1-1	PEF	100.0	RE	SULTS 37G		O GOALS n Crosby			FG	M/FGA 2-2	PEF	CENT 100.0		SUL G, 3

GREEN BAY, Wis. (AP) - Aaron Rodgers rebounded from a tough start and GREEN BAY, Wis. (AP) — Aaron Rodgers rebounded from a tough start and helped the Green Bay Packers spoil Baily 2 Zape's unspected NFL dobut with the New England Patriots. Rodgers threw two second-half touchdown passes and led an overtime drive that resulted in Mason Crosby's 31-yard field goal as time expired, illting the Packers to a 27-24 victory on Sunday. The dramatic finish came after Rodgers went 4 of 11 for 44 yards for an 11.2 passer rating in a first-half performance that included New England's Jack Jones scoring on a 40-yard interception return, lifting the Packers forced a three-and-out and the Patriots to a 10-7 halftime lead. After the Packers forced a three-and-out and the Patriots yeaven minutes before Crosby made his winning kick. Aaron Jones rushed for 110 yards to lead Green Bay's 199-yard attack on the ground. Allen Lazard had six catches for 116 yards.

Team Statistics First Downs	Patriots	Packers 24
3rd-Down Eff. (Made/Att/Pct)	3/11/27%	6/14/43%
4th-Down Eff. (Made/Att/Pct)	0/0/0%	1/1/100%
Total Net Yards	271	443
Total Plays	58	71
Yards Per Play	4.7	6.2
Rushes/Net Yards	33/167	35/199
Net Passing	104	244
Pass Attempts/Completions	21/15	35/21
Had Intercepted	0	1
Sacked/Yards Lost	4/32	1/7
Punts/Average	7/44.9	5/42.0
Penalties/Yards	7/75	4/40
Fumbles/Lost	1/1	2/1
Possession Time	33:11	36:49



WEEK 5 New York Giants 27, Green Bay Packers 22 61,024 🕞 Tottenham Hotspur Stadium 🕒 Oct 9, 2022

7

10

3 0

14

2



New York Giants 3 Green Bay Packers .. 10 New York Giante Startere C .....

FFEN	SE		DEFENSE			OFFEN	SE		DEFENS	E	
VR	13	D. Sills V	DL	71	J. Ellis	WR	13	A. Lazard	DE	94	D. Lowry
R	84	M. Johnson	DL	97	D. Lawrence II	WR	87	R. Doubs	NT	97	K. Clark
	82	D. Bellinger	DL	93	N. Williams	TE	84	T. Davis	DE	90	J. Reed
r	78	A. Thomas	DE	55	J. Ward	LT	69	D. Bakhtiari	OLB	91	P. Smith
ì	68	B. Bredeson	RUSH	5	K. Thibodeaux	LG	76	J. Runyan	OLB	52	R. Gary
	76	J. Feliciano	MLB	48	T. Crowder	C	71	J. Myers	ILB	59	D. Campbell
G	64	M. Glowinski	WILL	54	J. Smith	RG	70	R. Newman	ILB	7	Q. Walker
	73	E. Neal	LCB	22	A. Jackson	RT	74	E. Jenkins	CB	23	J. Alexander
	8	D. Jones	RCB	37	F. Moreau	TE	89	M. Lewis	CB	21	E. Stokes
	85	C. Myarick	SS	20	J. Love	QB	12	A. Rodgers	S	31	A. Amos
3	26	S. Barkley	FS	29	X. McKinney	RB	33	A. Jones	S	26	D. Savage

TEAM	QTR	TIME	SCORING PLAY	NY	G	GB
Packers	1	11:05	M.Crosby 46 yd. Field Goal (9-49, 3:55)	0		3
Packers	1	03:19	A.Lazard 4 yd. pass from A.Rodgers (M.Crosby kick) (5-60, 2:15)	Ö		10
Giants	1	00:09	G.Gano 48 yd. Field Goal (8-45, 3:10)	3		10
Packers	2	07:25	M.Lewis 2 yd. pass from A.Rodgers (M.Crosby kick) (13-75, 7:44)	3		17
Giants	2	01:15	D.Bellinger 2 yd. run (G.Gano kick) (11-86, 6:10)	10	)	17
Packers	2	00:00	M.Crosby 48 vd. Field Goal (8-45, 1:15)	10	)	20
Giants	3	07:57	G.Gano 37 yd. Field Goal (11-56, 7:03)	13	3	20
Giants	4	10:08	G.Brightwell 2 vd. run (G.Gano kick) (15-91, 8:07)	20	)	20
Giants	4	06:08	S.Barkley 2 vd. run (G.Gano kick) (6-60, 3:34)	27	7	20
Packers	4	00:11	J.Gillan OB in end zone, forced by J.Deguara, for a Safety	27	7	22

	NEW YORK	GIAN	NTS				GREEN	BAY	PA	СК	ERS		
PASSING	ATT C	P YDS	SK/YD	TD I	LG INT	RTG	PASSING	ATT	CP '	rds s	K/YD TD	LG IN	T RTG
Daniel Jones	27 2	1 217	1/4	0	41 0		Aaron Rodgers	39	25	222	2/15 2	35	0 96.3
TOTAL	27 2	1 217	1/4	0	41 0	100.2	TOTAL	39	25	222	2/15 2	35	0 96.3
RUSHING	ATT			AVG	LG	TD	RUSHING		TT	YDS		LG	TD
Saquon Barkley	13		0	5.4	40	1	Aaron Jones		13	63		11	0
Daniel Jones	10			3.7	14	0	AJ Dillon		6	34	5.7	11	0
Matt Breida	4		4	3.5	10	0	Christian Watson		1	-3		-3	0
Gary Brightwell	2		5	2.5	3	1	TOTAL		20	94	4.7	11	0
Daniel Bellinger	1		2	2.0	2t	1							
Jamie Gillan	1			-3.0	-3	0							
TOTAL	31	1 12	:5	4.0	40	3							
RECEIVING	NO	YDS	s /	AVG	LG	TD	RECEIVING	N	0	YDS	AVG	LG	TD
Darius Slayton	6	79	9 1	13.2	26	0	Randall Cobb		7	99	14.1	35	0
Saquon Barkley	3	36	6 1	12.0	41	0	Allen Lazard		4	35	8.8	17	1
Marcus Johnson	3	35	5 1	11.7	16	0	Robert Tonyan		4	23	5.8	14	0
Daniel Bellinger	2	22	2 1	11.0	11	0	Romeo Doubs		3	29	9.7	22	0
Richie James	2	16	6	8.0	15	0	Josiah Deguara		2	19	9.5	12	0
Matt Breida	2	13	3	6.5	13	0	Aaron Jones		2	17	8.5	9	0
David Sills V	2	12	2	6.0	7	0	Marcedes Lewis		1	2	2.0	2t	1
Chris Myarick	1	4	4	4.0	4	0	Christian Watson		1	1	1.0	1	0
TOTAL	21	21	71	0.3	41	0	Tyler Davis		1	-3	-3.0	-3	0
							TOTAL	2	25	222	8.9	35	2
TOP DEFENSE	тот	SOLO	AST	SCI	( YDS	S INT	TOP DEFENSE	т01	S	DLO	AST SC	K YD	S INT
Julian Love	6	5	1	0.0	0.0	) ()	Quay Walker	8		5	3 0	.0 0.	0 0
Adoree' Jackson	6	4	2	0.0	0.0	0 (	Eric Stokes	6	;	5	1 0	.0 0.	0 0
Jaylon Smith	6	2	4	0.0	0.0	0 0	De'Vondre Campbell	Ę	i	5	0 0	.0 0.	0 0
FIELD GOALS	FGI	M/FGA	PER	CENT	RI	ESULTS	FIELD GOALS	F	GM/F	GA	PERCEN	гв	ESULTS
Graham Gano		2-2		100.0	48	3G. 37G	Mason Crosby			2-2	100.	) 4	6G, 48G
TOTAL		2-2		100.0		,	TOTAL			2-2	100.		,

LONDON — Daniel Jones and Saquon Barkley spoiled the Green Bay Packers' international debut. Aaron Rodgers and the Packers set the stage by jumping out to an early lead over the New York Giants. Barkley took a direct snap and ran for a 2-yard touchdown in the fourth quarter to cap New York's comeback. Rodgers then drove the Packers to the Giants' 6-yard line, but his second back to the direct direct to the Giants' 6-yard line, but his direct direc comeack: Hodgers then drove the Packers to the Gaths 6-yard line, but his pass on fourth-and-1 was swatted down at the line of scrimmage by safety Xavier McKinney with just over a minute left. The Giants (4-1) scored 17 unanswered points in the second half as Jones, playing on a sprained ankle, led three scoring drives to erase a 20-10 halftime deficit. Rodgers threw for 222 yards and two touchdowns, but couldn't get any points on the board in the second half. Rodgers connected with Allen Lazard and Marcedes Lewis for first-half scoring strikes. Randall Cobb led Green Bay with seven receptions for 99 yards

Team Statistics First Downs 3rd-Down Eff. (Made/Att/Pct) 4th-Down Eff. (Made/Att/Pct) Total Net Yards Total Plays Yards Per Play Rusher/Net Yards Net Passing Pass Attempts/Completions Had Intercepted Sacked/Yards Lost Punts/Average Penatiles/Yards Sated/Yards Lost Punts/Average	Giants 24 6/11/55% 0/1/0% 338 59 5.7 31/125 213 27/21 0 1/4 2/50.0 6/63 1/0	Packers 22 4/10/40% 0/10% 301 61 4.9 20/94 207 39/25 0 0 2/15 3/41.3 7/37 2/0
Fumbles/Lost Possession Time	1/0 32:11	2/0 27:49



WEEK 6 New York Jets 27, Green Bay Packers 10 78,343 © Lambeau Field © Oct 16, 2022



		21													10		
		v Jets v Packers									3 3	14 7		10 ·	- 27 - 10		
Ne	w	York J	ets S	Starte	rs					Green	Bay Pa	ackers	s Sta	arter	s		
OFFEN: WR LT LG C RG RT TE TE WR DB RB	8 71 78 60 65 75 83 87 84 2 20	E. Moore D. Brown L. Tomlinson C. McGovern N. Herbig A. Vera-Tucker T. Conklin C. Uzomah C. Uzomah C. Davis Z. Wilson B. Hall		DEFENS EDGE DL EDGE LB LB LB CB CB CB S S S	91 98 95 58 56 57 9 4 1 29	J. Frankli S. Rankir Q. Williar C. Lawso Q. Williar C. Mosley K. Alexan D. Reed S. Gardno L. Joyner J. Whiteh	ns ns ns / der ar			OFFENSE           WR         13           WR         87           LT         69           LG         76           RG         70           RT         74           TE         89           QB         12           RB         28           RB         33	A. Lazard R. Doubs D. Bakhtiari J. Runyan J. Myers R. Newman E. Jenkins M. Lewis A. Rodgers A. Dillon A. Jones		DEFED DE NT DE OLB ILB ILB CB CB S S S	94 97 90 91 52 59 7 23 21 31 26	D. Lowry K. Clark J. Reed P. Smith R. Gary D. Campbell Q. Walker J. Alexander E. Stokes A. Amos D. Savage		
								SCO	RIN		6						
FEAM Jets Jets Jets Packer Jets Jets Jets		QTR 2 3 3 3 4 4	TIME 05:46 00:00 08:11 05:43 02:35 14:52 02:34	M.Crosb B.Berrios W.Parks A.Lazard Br.Hall 3	in 32 yd. y 29 yd. I s 20 yd. r 20 yd. re	Field Go un (G.Z turn of ass fron (G.Zuei	al (6-4 uerlein blocke n A.Ro rlein kie	6, 0:31) kick) (4 d punt ( dgers (N ck) (5-6	i-74, 2:10 G.Zuerleii M.Crosby 6, 2:43)							NYJ 3 10 17 17 24 27	GB 0 3 3 10 10 10
		1	IEW	YORK							GRE	EN BA					
PASS Zach ' TOTA	Wilson	n		ATT C 18 1 18 1	0 110	SK/YD 2/11 2/11	0 4	.G INT 11 0 11 0	RTG 73.8 73.8	PASSING Aaron Rodge Jordan Love TOTAL	rs		TT CP 41 26 4 2 45 28	246 8	4/36 1 0/0 0	LG INT 35 0 8 0 35 0	88. 56.
Micha Braxto Zach N	e Hall ael Car on Ber Wilsor Conkli	rrios n		ATT 20 6 1 5 1 33	11 4 2	6 1 0 2 1 1	5.8 6.8 0.0 0.2 1.0 5.4	LG 34t 25 20t 4 1 34t	TD 1 0 1 0 0 2	RUSHING AJ Dillon Aaron Jones Aaron Rodge TOTAL	rs		ATT 10 9 1 20	YDS 41 19 0 60	AVG 4.1 2.1 0.0 3.0	LG 19 7 0 19	Т
Corey C.J. U Breec Tyler ( Garref Braxto	IVING Davis Izomal e Hall Conkli tt Wils on Ber ael Car L	h in son rrios		NO 2 2 1 1 1 1 1 1 10	17 8 10 8	2 2 7 5 1 6 1 8	AVG 8.5 2.5 6.0 8.0 6.0 6.0 1.0	LG 41 14 3 16 8 6 6 41	<b>TD</b> 0 0 0 0 0 0 0 <b>0</b>	RECEIVING Robert Tonya Allen Lazard Romeo Doub AJ Dillon Aaron Jones Amari Rodge Josiah Degua Randall Cobb TOTAL	s rs ra		NO 10 4 4 3 1 1 1 28	YDS 90 76 21 11 25 14 9 8 254	AVG 9.0 19.0 5.3 2.8 8.3 14.0 9.0 8.0 9.1	LG 35 8 7 14 14 9 8 35	т
Quinc C.J. N	DEFEN sy Willi Mosley n Whit	iams		<b>TOT</b> 14 11 7	<b>SOLO</b> 8 7 5	AST 6 4 2	<b>SCK</b> 0.0 0.0 0.0	<b>YDS</b> 0.0 0.0 0.0	INT 0 0 0	<b>TOP DEFENS</b> De'Vondre Ca Quay Walker Adrian Amos			<b>TOT</b> 8 7 6	<b>SOLO</b> 4 3 4	AST SCM 4 0.0 4 0.0 2 0.0	0.0 0.0	
	<b>GOAI</b> Zuerlei L			FGM/FG/ 2-3 2-3	3 66	i.7	32	RES G, 53WI	<b>SULTS</b> L, 23G	FIELD GOALS Mason Crosb TOTAL			FGM	/FGA 1-2 1-2	PERCENT 50.0 50.0		SULT B, 29

GREEN BAY, Wis. -- Breece Hall, Quinnen Williams and the young New York Jets are making a convincing statement to the rest of the NFL. Hall ran for 116 yards, including a 34-yard touchdown, and Williams had two of New York's four sacks against Aaron Rodgers as the Jets won their third straight, 27-10, over the Green Bay Packers on Sunday. Green Bay (3-3) lost consecutive regular-season games within the same season for the first time since coach Matt Lafleur's arrival in 2019. Jets WR Braxton Berrios gave the Jets the lead by scoring on a 20-yard end-around. After New York stopped Green Bay on its next possession, DE Michael Clemons blocked a punt and S Will Parks got the ball and raced 20 yards into the end zone. The Packers got back in the game as Rodgers threw a 25-yard burst to open the fourth quarter to make it 24-10. Rodgers finished 26 of 41 for 246 yards with a touchdown.

Team Statistics	Jets	Packers
First Downs	14	15
3rd-Down Eff. (Made/Att/Pct)	1/11/9%	4/16/25%
4th-Down Eff. (Made/Att/Pct)	0/0/0%	1/4/25%
Total Net Yards	278	278
Total Plays	53	69
Yards Per Play	5.2	4.0
Rushes/Net Yards	33/179	20/60
Net Passing	18/10	218
Pass Attempts/Completions	0	45/28
Had Intercepted	0	0
Sacket/Yards Lost	2/11	4/36
	2/11 6/44.7 7/79 0/0 28:49	4/36 6/40.7 7/42 2/1 31:11

#### National Football League Game Summary

NFL Copyright © 2022 by The National Football League. All rights reserved. This summary and play-by-play is for the express purpose of assisting media in their coverage of the game; any other use of this material is prohibited without the written permission of the National Football League.

Date: Sunday, 10/16/2022					New York Jets at at Lambeau Fie	Start Time: 12:02 PM								
							Weather —							
Game We Played Op		r: Cloudy Stadium on	Turf: S	SISGrass		,			Temp:	49° F (9.4	° C) Humidi	ity: 6	64%, Wind: W Wind	12 mph Chill: 44
						Offi	cials —							
	Refe	eree: Blaker	nan, C	Clete (34)		Umpire: Slaug	ghter, Tab (110	))		Down J	udge: McKe	enzie	e, Dana (8)	
Lin	e Ju	dge: Mapp,	Juliar	n (10)		Field Judge: Brow	n, Terry (43)			Side J	udge: Phar	n, Lo	van (99)	
Bac	k Ju	dge: Pagan	elli, P	erry (46)		Replay Official: Adam	ns, Chad (0)							
						Lin	eups							
			1	New York Jets					G	reen Bay	Packers			
		Offense				Defense			Offense				Defense	
WR	8	E.Moore		EDGE	91	J.Franklin-Myers	WR	87	R.Doubs		DE	94	D.Lowry	
LT	71	D.Brown		DL	98	S.Rankins	WR	13	A.Lazard		NT	97	K.Clark	
LG	78	L.Tomlinso	n	DL	95	Q.Williams	LT	69	D.Bakhtiari		DE	90	J.Reed	
С	60	C.McGover	n	EDGE	58	C.Lawson	LG	76	J.Runyan		OLB	91	P.Smith	
RG	65	N.Herbig		LB	56	Qu.Williams	C	71	J.Myers		ILB	59	D.Campbell	
RT	75	A.Vera-Tuo	ker	LB	57	C.Mosley	RG	70	R.Newman		ILB	7	Q.Walker	
TE	83	T.Conklin		LB	9	K.Alexander	RT	74	E.Jenkins		OLB	52	R.Gary	
TE	87	C.Uzomah		CB	4	D.Reed	TE	89	M.Lewis		CB	23	J.Alexander	
WR	84	C.Davis		CB	1	A.Gardner	QB	12	A.Rodgers		CB	21	E.Stokes	
QB	2	Z.Wilson		S	29	L.Joyner	RB	28	A.Dillon		S	31	A.Amos	
RB	20	Br.Hall		S	3	J.Whitehead	RB	33	A.Jones		S	26	D.Savage	
			n, WR			Smith, WR 17 G.Wilson,			6 D.Leavitt, W		odgers, QB			
S 21 A.Da Mi.Carter, LB 44 J.Sh C.McDerm	vis, CB nerw nott,	RB 25 T.Joh 34 J.Hardee ood, DL 47 DL 72 M.Cl	n, WR Inson, e, LB 3 B.Huf emons	10 B.Berrios, WR CB 26 B.Echols, Cl 6 M.Harris, S 39 W f, DL 54 J.Martin, C	B 30 /.Par DL 61	M.Carter, RB 32 ks, LS 42 T.Hennessy,	P.O'Donnell, T.Carpenter LB 53 J.Gan J.Hanson, T	WR , CB /in, L 73 Y	18 R.Cobb, S 25 K.Nixon, R B 55 K.Enagb .Nijman, TE 8	/R 8 Am.R/ 20 R.Ford B 27 P.Tay are, LS 56 1 J.Degua	odgers, QB , CB 22 S.Je /lor, CB 29 J.Coco, LB ra, TE 84 T	ean-( R.Do 58 I	Charles, S 24 uglas, LB 45 I .McDuffie, C/0	G 67
S 21 A.Da Mi.Carter, LB 44 J.Sh C.McDerm	vis, CB nerw nott,	RB 25 T.Joh 34 J.Hardee ood, DL 47	n, WR Inson, e, LB 3 B.Huf emons	10 B.Berrios, WR CB 26 B.Echols, Cl 6 M.Harris, S 39 W f, DL 54 J.Martin, C 5, TE 88 K.Yeboah,	B 30 /.Par DL 61	M.Carter, RB 32 ks, LS 42 T.Hennessy, 7 D.Feeney, OL 69	P.O'Donnell, T.Carpenter LB 53 J.Gan J.Hanson, T	WR , CB /in, L 73 Y	18 R.Cobb, S 25 K.Nixon, R B 55 K.Enagb Nijman, TE 8 , DL 93 T.Slat	/R 8 Am.R 20 R.Ford B 27 P.Tay are, LS 56 1 J.Degua on, DL 95	odgers, QB , CB 22 S.Je /lor, CB 29 J.Coco, LB ra, TE 84 T D.Wyatt	ean-( R.Do 58 I	Charles, S 24 uglas, LB 45 I .McDuffie, C/0	G 67
S 21 A.Da Mi.Carter, LB 44 J.Sł C.McDerm N.Shepher	rd, D	RB 25 T.Joh 34 J.Hardee ood, DL 47 DL 72 M.Cl DE 99 V.Curl	n, WR inson, e, LB 3 B.Huf emons Y	10 B.Berrios, WR CB 26 B.Echols, Cl 6 M.Harris, S 39 W f, DL 54 J.Martin, C , TE 88 K.Yeboah, Did Not Play —	B 30 /.Par DL 61	M.Carter, RB 32 ks, LS 42 T.Hennessy, 7 D.Feeney, OL 69	P.O'Donnell, T.Carpenter LB 53 J.Gan J.Hanson, T WR 88 J.Wir	WR , CB /in, L 73 Y	18 R.Cobb, S 25 K.Nixon, R B 55 K.Enagb Nijman, TE 8 , DL 93 T.Slat	/R 8 Am.R/ 20 R.Ford B 27 P.Tay are, LS 56 1 J.Degua	odgers, QB , CB 22 S.Je /lor, CB 29 J.Coco, LB ra, TE 84 T D.Wyatt	ean-( R.Do 58 I	Charles, S 24 uglas, LB 45 I .McDuffie, C/0	G 67
S 21 A.Da Mi.Carter, LB 44 J.Sł C.McDerm N.Shepher	rd, D	RB 25 T.Joh 34 J.Hardee ood, DL 47 DL 72 M.Cl	n, WR inson, e, LB 3 B.Huf emons Y	10 B.Berrios, WR CB 26 B.Echols, Cl 6 M.Harris, S 39 W f, DL 54 J.Martin, C 5, TE 88 K.Yeboah, Did Not Play — hi	B 30 /.Par DL 61	M.Carter, RB 32 ks, LS 42 T.Hennessy, 7 D.Feeney, OL 69	P.O'Donnell, T.Carpenter LB 53 J.Gan J.Hanson, T	WR , CB /in, L 73 Y	18 R.Cobb, S 25 K.Nixon, R B 55 K.Enagb Mijman, TE 8 , DL 93 T.Slat	(R 8 Am.R 20 R.Ford B 27 P.Tay are, LS 56 11 J.Degua on, DL 95 – <b>Did No</b>	odgers, QB , CB 22 S.Je (lor, CB 29 J.Coco, LB ra, TE 84 T D.Wyatt <b>t Play</b> —	ean-( R.Do 58 I	Charles, S 24 uglas, LB 45 I .McDuffie, C/0	G 67
S 21 A.Da Mi.Carter, LB 44 J.Sł C.McDerm N.Shepher QB 19 J.Fl QB 5 M.W	vis, CB nerw nott, rd, D lacco	RB 25 T.Joł 34 J.Hardee ood, DL 47 DL 72 M.Cl DE 99 V.Curr D, OL 70 C.C	n, WR inson, , LB 3 B.Huf emons Y Ogbue	10 B.Berrios, WR CB 26 B.Echols, Cl 6 M.Harris, S 39 W f, DL 54 J.Martin, C DL 54 J.Martin, C Did Not Play — hi Not Active — S 22 T.Adams, CB	B 30 (.Par DL 67 DL 9	M.Carter, RB 32 ks, LS 42 T.Hennessy, 7 D.Feeney, OL 69 24 S.Thomas, DL 97 	P.O'Donnell, T.Carpenter LB 53 J.Gan J.Hanson, T WR 88 J.Wir OL 50 Z.Tor WR 9 C.Wat	WR , CB /in, L 73 Y nfree n	18 R.Cobb, S 25 K.Nixon, R B 55 K.Enagb Nijiman, TE 8 , DL 93 T.Slat	(R 8 Am.R. 20 R.Ford B 27 P.Tay are, LS 56 11 J.Degua on, DL 95 - <b>Did No</b> - <b>Not A</b> r, T/G 75 !	odgers, QB , CB 22 S.Ja /lor, CB 29 J J.Coco, LB ra, TE 84 T D.Wyatt t Play — ctive —	ean-( R.Do 58 I .Dav	Charles, S 24 uglas, LB 45 I .McDuffie, C/u is, TE 85 R.To	G 67 onyan,
S 21 A.Da Mi.Carter, LB 44 J.Sł C.McDerm N.Shepher QB 19 J.Fl QB 5 M.W	vis, CB nerw nott, rd, D lacco	RB 25 T.Joh 34 J.Hardee ood, DL 47 DL 72 M.Cl DE 99 V.Curr o, OL 70 C.C	n, WR inson, , LB 3 B.Huf emons Y Ogbue	10 B.Berrios, WR CB 26 B.Echols, Cl 6 M.Harris, S 39 W f, DL 54 J.Martin, C DL 54 J.Martin, C Did Not Play — hi Not Active — S 22 T.Adams, CB	B 30 (.Par DL 67 DL 9	M.Carter, RB 32 ks, LS 42 T.Hennessy, 7 D.Feeney, OL 69 94 S.Thomas, DL 97	P.O'Donnell, T.Carpenter LB 53 J.Gan J.Hanson, T WR 88 J.Wir OL 50 Z.Tor WR 9 C.Wat	WR , CB /in, L 73 Y nfree n	18 R.Cobb, S 25 K.Nixon, R B 55 K.Enagb Nijiman, TE 8 , DL 93 T.Slat	(R 8 Am.R. 20 R.Ford B 27 P.Tay are, LS 56 11 J.Degua on, DL 95 - <b>Did No</b> - <b>Not A</b> r, T/G 75 !	odgers, QB , CB 22 S.Ja /lor, CB 29 J J.Coco, LB ra, TE 84 T D.Wyatt t Play — ctive —	ean-( R.Do 58 I .Dav	Charles, S 24 uglas, LB 45 I .McDuffie, C/u is, TE 85 R.To	G 67 onyan,
S 21 A.Da Mi.Carter, LB 44 J.Sł C.McDerm N.Shepher QB 19 J.Fl QB 5 M.W	vis, CB : CB : nerw nott, rd, D lacco	RB 25 T.Joh 34 J.Hardee ood, DL 47 DL 72 M.Cl DE 99 V.Curr o, OL 70 C.C	n, WR inson, , LB 3 B.Huf emons Y Ogbue	10 B.Berrios, WR CB 26 B.Echols, Cl 6 M.Harris, S 39 W f, DL 54 J.Martin, C DL 54 J.Martin, C Did Not Play — hi Not Active — S 22 T.Adams, CB	B 30 /.Par DL 6 DL 9 37 B	M.Carter, RB 32 ks, LS 42 T.Hennessy, D.Feeney, OL 69 24 S.Thomas, DL 97 	P.O'Donnell, T.Carpenter LB 53 J.Gan J.Hanson, T WR 88 J.Wir OL 50 Z.Tor WR 9 C.Wat	WR , CB /in, L 73 Y nfree n	18 R.Cobb, S 25 K.Nixon, R B 55 K.Enagb Nijiman, TE 8 , DL 93 T.Slat	(R 8 Am.R. 20 R.Ford B 27 P.Tay are, LS 56 11 J.Degua on, DL 95 - <b>Did No</b> - <b>Not A</b> r, T/G 75 !	odgers, QB , CB 22 S.Ja /lor, CB 29 J J.Coco, LB ra, TE 84 T D.Wyatt t Play — ctive —	ean-( R.Do 58 I .Dav	Charles, S 24 uglas, LB 45 I .McDuffie, C/u is, TE 85 R.To	G 67 onyan,
S 21 A.Da Mi.Carter, LB 44 J.St C.McDerm N.Shepher QB 19 J.Fl QB 5 M.W T 68 M.Re G.Zuerleir	vis, CB : CB : nerw nott, rd, D lacco	RB 25 T.Joh 34 J.Hardee ood, DL 47 DL 72 M.Cl DE 99 V.Curr o, OL 70 C.C	n, WR inson, , LB 3 B.Huf emons Y Ogbue	10 B.Berrios, WR CB 26 B.Echols, CI 6 M.Harris, S 39 W f, DL 54 J.Martin, C , TE 88 K.Yeboah, Did Not Play — hi Not Active — S 22 T.Adams, CB art	B 30 /.Par DL 6 DL 9 37 B	M.Carter, RB 32 ks, LS 42 T.Hennessy, 7 D.Feeney, OL 69 24 S.Thomas, DL 97 	P.O'Donnell, T.Carpenter, LB 53 J.Gan J.Hanson, T WR 88 J.Win OL 50 Z.Tor WR 9 C.Wat ade () & miss M.Crosby 1	WR , CB /in, L 73 Y nfree n	18 R.Cobb, S 25 K.Nixon, R 55 K.Enagb '.Nijman, TE & , DL 93 T.Slat T 63 R.Walke 2	(R 8 Am.R. 20 R.Ford B 27 P.Tayare, LS 56 1 J.Degua on, DL 95 - <b>Did No</b> - <b>Not A</b> r, T/G 75 :	odgers, QB , CB 22 S.Jk /lor, CB 29 J. J.Coco, LB ra, TE 84 T D.Wyatt t Play ctive S.Rhyan, W 47B (29) 4	ean-( R.Do 58 I .Dav	Charles, S 24 uglas, LB 45 I .McDuffle, C/ is, TE 85 R.To S.Toure, DL	G 67 onyan, 99 J.Fore Total
S 21 A.Da Mi.Carter, LB 44 J.St C.McDerm N.Shephen QB 19 J.Fl QB 5 M.W T 68 M.Re G.Zuerleir VISITOR:	vis, CB : CB : nerw nott, rd, D lacco	R8 25 T.Joł 34 J.Hardee cod, DL 47 DL 72 M.Ck JE 99 V.Cur , VR 11 D.N ers, TE 89 J New Y	n, WR nison, s, LB 3 B.Huf emons y Ogbue Jogbue Mims, i I.Ruck	10 B.Berrios, WR CB 26 B.Echols, CI G M.Harris, S 39 W f, DL 54 J.Martin, C , TE 88 K.Yeboah, Did Not Play — hi Not Active — S 22 T.Adams, CB ert (32) 53V	B 30 /.Par DL 6 DL 9 37 B	M.Carter, RB 32 ks, LS 42 T.Hennessy, 7 D.Feeney, OL 69 24 S.Thomas, DL 97 	P.O'Donnell, T.Carpenter LB 53 J.Gan J.Hanson, T WR 88 J.Wir OL 50 Z.Tor WR 9 C.Wat ade () & miss M.Crosby 1 0	WR , CB /in, L 73 Y nfree n	18 R.Cobb, S 25 K.Nixon, R 55 K.Enagb Mijman, TE 8 , DL 93 T.Slat T 63 R.Walke 2 3	(R 8 Am.R. 20 R.Ford B 27 P.Tayare, LS 56 1 J.Degua on, DL 95 - <b>Did No</b> - <b>Not A</b> r, T/G 75 S 3 14	odgers, QB , CB 22 S.J.( )dor, CB 29 J.C.coo, LB ra, TE 84 T D.Wyatt <b>t Play</b> ctive S.Rhyan, W 47B (29) <b>4</b> 10	ean-( R.Do 58 I .Dav	Charles, S 24 uglas, LB 45 McDuffle, C/( is, TE 85 R.To S.Toure, DL S.Toure, DL OT 0	3 67 onyan, 99 J.Ford Total 27
S 21 A.Da Mi.Carter, LB 44 J.St C.McDerm N.Shepher QB 19 J.Fl QB 5 M.W T 68 M.Re G.Zuerleir	vis, CB : CB : nerw nott, rd, D lacco	R8 25 T.Joł 34 J.Hardee cod, DL 47 DL 72 M.Ck JE 99 V.Cur , VR 11 D.N ers, TE 89 J New Y	n, WR nison, s, LB 3 B.Huf emons y Ogbue Jogbue Mims, i I.Ruck	10 B.Berrios, WR CB 26 B.Echols, CI 6 M.Harris, S 39 W f, DL 54 J.Martin, C , TE 88 K.Yeboah, Did Not Play — hi Not Active — S 22 T.Adams, CB ert (32) 53V	B 30 /.Par DL 6 DL 9 37 B	M.Carter, RB 32 ks, LS 42 T.Hennessy, 7 D.Feeney, OL 69 24 S.Thomas, DL 97 	P.O'Donnell, T.Carpenter, LB 53 J.Gan J.Hanson, T WR 88 J.Win OL 50 Z.Tor WR 9 C.Wat ade () & miss M.Crosby 1	WR , CB /in, L 73 Y nfree n	18 R.Cobb, S 25 K.Nixon, R 55 K.Enagb '.Nijman, TE & , DL 93 T.Slat T 63 R.Walke 2	(R 8 Am.R. 20 R.Ford B 27 P.Tayare, LS 56 1 J.Degua on, DL 95 - <b>Did No</b> - <b>Not A</b> r, T/G 75 :	odgers, QB , CB 22 S.Jk /lor, CB 29 J. J.Coco, LB ra, TE 84 T D.Wyatt t Play ctive S.Rhyan, W 47B (29) 4	ean-( R.Do 58 I .Dav	Charles, S 24 uglas, LB 45 I .McDuffle, C/ is, TE 85 R.To S.Toure, DL	G 67 onyan, 99 J.Fore Total
S 21 A.Da Mi.Carter, LB 44 J.St C.McDerm N.Shephen QB 19 J.Fl QB 5 M.W T 68 M.Re G.Zuerleir VISITOR:	vis, CB : CB : nerw nott, rd, D lacco	R8 25 T.Joł 34 J.Hardee cod, DL 47 DL 72 M.Ck JE 99 V.Cur , VR 11 D.N ers, TE 89 J New Y	n, WR nison, s, LB 3 B.Huf emons y Ogbue Jogbue Mims, i I.Ruck	10 B.Berrios, WR CB 26 B.Echols, CI G M.Harris, S 39 W f, DL 54 J.Martin, C , TE 88 K.Yeboah, Did Not Play — hi Not Active — S 22 T.Adams, CB ert (32) 53V	B 30 /.Par DL 6 DL 9 37 B	M.Carter, RB 32 ks, LS 42 T.Hennessy, 7 D.Feeney, OL 69 94 S.Thomas, DL 97 Hall, DE 52 J.Johnson, Field Goals (ma 23)	P.O'Donnell, T.Carpenter LB 53 J.Gan J.Hanson, T WR 88 J.Wir OL 50 Z.Tor WR 9 C.Wat ade () & miss M.Crosby 1 0	WR , CB /in, L 73 Y nfree n	18 R.Cobb, S 25 K.Nixon, R 55 K.Enagb Mijman, TE 8 , DL 93 T.Slat T 63 R.Walke 2 3	(R 8 Am.R. 20 R.Ford B 27 P.Tayare, LS 56 1 J.Degua on, DL 95 - <b>Did No</b> - <b>Not A</b> r, T/G 75 S 3 14	odgers, QB , CB 22 S.J.( )dor, CB 29 J.C.coo, LB ra, TE 84 T D.Wyatt <b>t Play</b> ctive S.Rhyan, W 47B (29) <b>4</b> 10	ean-( R.Do 58 I .Dav	Charles, S 24 uglas, LB 45 McDuffle, C/( is, TE 85 R.To S.Toure, DL S.Toure, DL OT 0	3 67 onyan, 99 J.For 99 <b>J.For</b> 70tal
S 21 A.Da Mi.Carter, LB 44 J.St C.McDerm N.Shephen QB 19 J.Fl QB 5 M.W T 68 M.Re G.Zuerleir VISITOR:	vis, CB : CB : nerw nott, rd, D lacco	RB 25 T.Joh 34 J.Hardee cod, DL 47 DL 72 M.Cl DE 72 M.Cl DE 99 V.Cun o, OL 70 C.C WR 11 D.N ers, TE 89 J New Y Green	n, WR nnson, t, LB 3 B.Huf emons y Ogbue J.Ruck Mims, i Ruck Bay F	10 B.Berrios, WR CB 26 B.Echols, CI G M.Harris, S 39 W f, DL 54 J.Martin, C , TE 88 K.Yeboah, Did Not Play — hi Not Active — S 22 T.Adams, CB ert (32) 53V	B 30 /.Par DL 67 DL 9 337 B	M.Carter, RB 32 ks, LS 42 T.Hennessy, 7 D.Feeney, OL 69 94 S.Thomas, DL 97 Hall, DE 52 J.Johnson, Field Goals (ma 23)	P.O'Donnell, T.Carpenter, LB 53 J.Gan J.Hanson, T WR 88 J.Win OL 50 Z.Tor WR 9 C.Wat ade () & miss M.Crosby 1 0 0 0	WR , CB /in, L 73 Y nfree n	18 R.Cobb, S 25 K.Nixon, R 55 K.Enagb Mijman, TE 8 , DL 93 T.Slat T 63 R.Walke 2 3	(R 8 Am.R. 20 R.Ford B 27 P.Tayare, LS 56 1 J.Degua on, DL 95 - <b>Did No</b> - <b>Not A</b> r, T/G 75 S 3 14	odgers, QB , CB 22 S.J.( )dor, CB 29 J.C.coo, LB ra, TE 84 T D.Wyatt <b>t Play</b> ctive S.Rhyan, W 47B (29) <b>4</b> 10	ean-( R.Do 58 I .Dav	Charles, S 24 uglas, LB 45 McDuffle, C/( is, TE 85 R.To S.Toure, DL S.Toure, DL OT 0	G 67 onyan, 99 J.For <b>Total</b> 27 10
S 21 A.Da Mi.Carter, LB 44 J.St C.McDerm N.Shepher QB 19 J.Fl QB 5 M.W T 68 M.Re G.Zuerleir VISITOR: HOME:	vis, CB : CB : nerw nott, rd, D lacco	RB 25 T.Joh 34 J.Hardee cod, DL 47 DL 72 M.Cl DE 72 M.Cl DE 99 V.Cun o, OL 70 C.C WR 11 D.N ers, TE 89 J New Y Green	n, WR nnson, e, LB 3 B.Huf emons (y Dgbue Dgbue Mims, i I.Ruck Gork Je Bay F	10 B.Berrios, WR CB 26 B.Echols, CI G M.Harris, S 39 W f, DL 54 J.Martin, C , TE 88 K.Yeboah, Did Not Play — hi Not Active — S 22 T.Adams, CB ert (32) 53V	B 30 /.Par DL 6: DL 9 37 B 37 B VL (2	M.Carter, RB 32 ks, LS 42 T.Hennessy, 7 D.Feeney, OL 69 94 S.Thomas, DL 97 Hall, DE 52 J.Johnson, Field Goals (ma 23) Scoria ctra Point) (Drive Info	P.O'Donnell, T.Carpenter, LB 53 J.Gan J.Hanson, T WR 88 J.Win OL 50 Z.Tor WR 9 C.Wat ade () & miss M.Crosby 1 0 0 0	WR , CB /in, L 73 Y nfree n	18 R.Cobb, S 25 K.Nixon, R 55 K.Enagb Mijman, TE 8 , DL 93 T.Slat T 63 R.Walke 2 3	(R 8 Am.R. 20 R.Ford B 27 P.Tayare, LS 56 1 J.Degua on, DL 95 - <b>Did No</b> - <b>Not A</b> r, T/G 75 S 3 14	odgers, QB , CB 22 S.J.( )dor, CB 29 J.C.coo, LB ra, TE 84 T D.Wyatt <b>t Play</b> ctive S.Rhyan, W 47B (29) <b>4</b> 10	ean-( R.Do 58 I .Dav	Charles, 5 24 uglas, LB 45 1 McDuffie, 5 (/ is, TE 85 R.Tc S.Toure, DL OT 0 0	G 67 onyan, 99 J.For Total 27 10 Home
S 21 A.Da Mi.Carter, LB 44 J.ST C.McDerm N.Shephei QB 19 J.Fl QB 5 M.W T 68 M.Re G.Zuerleir VISITOR: HOME: Feam ets	vis, CB : CB : nerw nott, rd, D lacco	RB 25 T.Jot 34 J.Hardee cood, DL 47 DL 72 M.Ch 25 99 V.Curi co, OL 70 C.C wR 11 D.N ers, TE 89 J New Y Green Qtr 7 2 2	n, WR nnson, e, LB 3 B.Huf emons (Y Dgbue Dgbue Mims, i I.Ruck Gork Je Bay F Fime 5:46	10 B.Berrios, WR CB 26 B.Echols, CI G M.Harris, S 39 W f, DL 54 J.Martin, C , TE 88 K.Yeboah, Did Not Play — hi Not Active — S 22 T.Adams, CB ert (32) 53V ets ackers Play Description	B 30 (.Par DL 6 DL 9 37 B 37 B VL (2 Field	M.Carter, RB 32 ks, LS 42 T.Hennessy, 7 D.Feeney, OL 69 34 S.Thomas, DL 97 	P.O'Donnell, T.Carpenter, LB 53 J.Gan J.Hanson, T WR 88 J.Win OL 50 Z.Tor WR 9 C.Wat ade () & miss M.Crosby 1 0 0 0	WR , CB /in, L 73 Y nfree n	18 R.Cobb, S 25 K.Nixon, R 55 K.Enagb Mijman, TE 8 , DL 93 T.Slat T 63 R.Walke 2 3	(R 8 Am.R. 20 R.Ford B 27 P.Tayare, LS 56 1 J.Degua on, DL 95 - <b>Did No</b> - <b>Not A</b> r, T/G 75 S 3 14	odgers, QB , CB 22 S.J.( )dor, CB 29 J.C.coo, LB ra, TE 84 T D.Wyatt <b>t Play</b> ctive S.Rhyan, W 47B (29) <b>4</b> 10	ean-( R.Do 58 I .Dav	Charles, S 24 uglas, LB 45 ( McDuffle; C) is, TE 85 R.Tc S.Toure, DL OT 0 0 0 Visitor	G 67 onyan, 99 J.For Total 27 10 Home
S 21 A.Da Mi.Carter, LB 44 J.ST C.McDerm N.Shephel QB 19 J.Fl QB 5 M.W T 68 M.Re G.Zuerleir VISITOR: HOME: Team ets 'ackers	vis, CB : CB : nerw nott, rd, D lacco	RB 25 T.Joh 34 J.Hardee ood, DL 47 DL 72 M.Ch E 99 V.Curi o, OL 70 C.C. , WR 11 D.N ers, TE 89 J New Y Green Qtr 2	n, WR nnson, e, LB 3 B.Huf emons Y Ogbue Mims, / .Ruck Mims, / Ruck Fork Je Bay F	10 B.Berrios, WR CB 26 B.Echols, CI 6 M.Harris, S 39 W f, DL 54 J.Martin, C , TE 88 K.Yeboah, Did Not Play — hi Not Active — S 22 T.Adams, CB ert (32) 53V ets eackers Play Description G.Zuerlein 32 yd.	B 30 (.Par DL 6 DL 9 37 B 37 B VL (2 Field	M.Carter, RB 32 ks, LS 42 T.Hennessy, 7 D.Feeney, OL 69 34 S.Thomas, DL 97 	P.O'Donnell, T.Carpenter LB 53 J.Gan J.Hanson, T WR 88 J.Win OL 50 Z.Tor WR 9 C.Wat ade () & miss M.Crosby 1 0 0 ng Plays	WR , CB /in, L 73 Y nfree n	18 R.Cobb, S 25 K.Nixon, R 55 K.Enagb Mijman, TE 8 , DL 93 T.Slat T 63 R.Walke 2 3	(R 8 Am.R. 20 R.Ford B 27 P.Tayare, LS 56 1 J.Degua on, DL 95 - <b>Did No</b> - <b>Not A</b> r, T/G 75 S 3 14	odgers, QB , CB 22 S.J.( )dor, CB 29 J.C.coo, LB ra, TE 84 T D.Wyatt <b>t Play</b> ctive S.Rhyan, W 47B (29) <b>4</b> 10	ean-( R.Do 58 I .Dav	Charles, S 24 uglas, LB 45 uglas, LB 45 uglas, LB 45 is, TE 85 R.To S.Toure, DL OT 0 0 Visitor 3	G 67 pnyan, 99 J.For Total 27 10 Home
S 21 A.Da Mi.Carter, LB 44 J.Sf C.McDerm N.Shepher QB 19 J.Fl QB 5 M.W T 68 M.Re G.Zuerleir VISITOR: HOME: Feam ets 'ackers ets	vis, CB : CB : nerw nott, rd, D lacco	RB 25 T.Jot 34 J.Hardee cod, DL 47 DL 72 M.Cl DE 99 V.Cun b, OL 70 C.C WR 11 D.N ers, TE 89 J Wew Y Green Qtr 2 2 3 3 3	n, WR nison, ; LB 3 B.Huf eemons y Ogbue dims, i .Ruck Bay F Fime 5:46 0:00 8:11 5:43	10 B.Berrios, WR CB 26 B.Echols, CI G M.Harris, S 39 W f, DL 54 J.Martin, C , TE 88 K.Yeboah, Did Not Play — hi Not Active — S 22 T.Adams, CB ert (32) 53V ets ackers Play Description G.Zuerlein 32 yd. F B.Berrios 20 yd. re W.Parks 20 yd. re	B 30 (.Par DL 6: DL 9 37 B 37 B WL (2 Field turn (0 turn	M.Carter, RB 32 ks, LS 42 T.Hennessy, r D.Feeney, OL 69 94 S.Thomas, DL 97 	P.O'Donnell, T.Carpenter, LB 53 J.Gan J.Hanson, T WR 88 J.Wir OL 50 Z.Tor WR 9 C.Wat ade () & miss M.Crosby 1 0 0 0 mg Plays )	NWR, CB vin, L 73 Y nfree n son, ed) .	18 R.Cobb, S 25 K.Nixon, R B 55 K.Enago .Nijman, TE 6 , DL 93 T.Slat T 63 R.Walke 2 3 3 3	(R 8 Am.R. 20 R.Ford B 27 P.Tayare, LS 56 1 J.Degua on, DL 95 - <b>Did No</b> - <b>Not A</b> r, T/G 75 S 3 14	odgers, QB , CB 22 S.J.( )dor, CB 29 J.C.coo, LB ra, TE 84 T D.Wyatt <b>t Play</b> ctive S.Rhyan, W 47B (29) <b>4</b> 10	ean-( R.Do 58 I .Dav	Charles, S 24 uglas, LB 45 J McDurffie, C // is, TE 85 R.Tc S.Toure, DL OT 0 0 Visitor 3 3 10 10 17	99 J.For Total 27 10 Home
S 21 A.Da Mi.Carter, LB 44 J.Sf C.McDerm N.Shephei QB 19 J.Fl QB 5 M.W T 68 M.Re G.Zuerleir VISITOR: HOME: Team ets 'ackers ets	vis, CB : CB : nerw nott, rd, D lacco	RB 25 T.Jof 34 J.Hardee 00d, DL 47 DL 72 M.Ch E 99 V.Curi 0, OL 70 C.C. , WR 11 D.N ers, TE 89 J New Y Green Qtr 2 2 3 3 3 3	n, WR nison, ; LB 3 B.Huf eemons y Ogbue dims, i .Ruck Bay F Fime 5:46 0:00 8:11 5:43	10 B.Berrios, WR CB 26 B.Echols, CI G M.Harris, S 39 W f, DL 54 J.Martin, C , TE 88 K.Yeboah, Did Not Play — hi Not Active — S 22 T.Adams, CB ert (32) 53V ets ackers Play Description G.Zuerlein 32 yd. F B.Berrios 20 yd. re W.Parks 20 yd. re	B 30 (.Par DL 6: DL 9 37 B 37 B WL (2 Field turn (0 turn	M.Carter, RB 32 ks, LS 42 T.Hennessy, r D.Feeney, OL 69 94 S.Thomas, DL 97 	P.O'Donnell, T.Carpenter, LB 53 J.Gan J.Hanson, T WR 88 J.Wir OL 50 Z.Tor WR 9 C.Wat ade () & miss M.Crosby 1 0 0 0 mg Plays )	NWR, CB vin, L 73 Y nfree n son, ed) .	18 R.Cobb, S 25 K.Nixon, R B 55 K.Enago .Nijman, TE 6 , DL 93 T.Slat T 63 R.Walke 2 3 3 3	(R 8 Am.R. 20 R.Ford B 27 P.Tayare, LS 56 1 J.Degua on, DL 95 - <b>Did No</b> - <b>Not A</b> r, T/G 75 S 3 14	odgers, QB , CB 22 S.J.( )dor, CB 29 J.C.coo, LB ra, TE 84 T D.Wyatt <b>t Play</b> ctive S.Rhyan, W 47B (29) <b>4</b> 10	ean-( R.Do 58 I .Dav	Charles, S 24 uglas, LB 45 McDuffie, C// is, TE 85 R.Tc S.Toure, DL OT 0 0 Visitor 3 3 10	99 J.For Total 27 10 Home
S 21 A.Da Mi.Carter, LB 44 J.Sf C.McDerm N.Shephel QB 19 J.Fl QB 5 M.W T 68 M.Re G.Zuerleir VISITOR: HOME: Team ets 'ackers ets 'ackers	vis, CB : CB : nerw nott, rd, D lacco	RB 25 T.Jot 34 J.Hardee 0004, DL 47 DL 72 M.Ch 29 V.Curi 0, OL 70 C.C wR 11 D.N ers, TE 89 J WR 11 D.N Green Qtr 7 2 2 3 3 4 1	n, WR ninson, ;, LB 3 B.Huf ermons (y Ogbue dims, ; .Ruck Bay F Fime 5:46 0:00 8:11 5:43 2:35 2:452	<ul> <li>10 B.Berrios, WR CB 26 B.Echols, CI 6 M.Harris, S 39 W f, DL 54 J.Martin, C , TE 88 K.Yeboah,</li> <li>Did Not Play — hi</li> <li>Not Active — S 22 T.Adams, CB - ert</li> <li>(32) 53V</li> <li>ets</li> <li>eckers</li> <li>Play Description</li> <li>G.Zuerlein 32 yd. M.Crosby 29 yd. F</li> <li>B.Berrios 20 yd. ru</li> <li>W.Parks 20 yd. re</li> <li>B.Lazard 25 yd. pe</li> <li>Br.Hall 34 yd. run</li> </ul>	B 30 (/Par DL 6: DL 9 37 B 37 B WL (2 Field turn (G.Z	M.Carter, RB 32 ks, LS 42 T.Hennessy, 7 D.Feeney, OL 69 24 S.Thomas, DL 97 	P.O'Donnell, T.Carpenter LB 53 J.Gan J.Hanson, T WR 88 J.Win OL 50 Z.Tor WR 9 C.Wat ade () & miss M.Crosby 1 0 0 ng Plays ) 10) ein kick) y kick) (6-75, 3	NWR, CB vin, L 73 Y nfree n son, ed) .	18 R.Cobb, S 25 K.Nixon, R B 55 K.Enago .Nijman, TE 6 , DL 93 T.Slat T 63 R.Walke 2 3 3 3	(R 8 Am.R. 20 R.Ford B 27 P.Tayare, LS 56 1 J.Degua on, DL 95 - <b>Did No</b> - <b>Not A</b> r, T/G 75 S 3 14	odgers, QB , CB 22 S.J.( )dor, CB 29 J.C.coo, LB ra, TE 84 T D.Wyatt <b>t Play</b> ctive S.Rhyan, W 47B (29) <b>4</b> 10	ean-( R.Do 58 I .Dav	Charles, S 24 uglas, LB 45 McDuffie, C// is, TE 85 R.To S.Toure, DL S.Toure, DL Visitor 0 0 Visitor 3 3 10 17 17 24	G 67 onyan, 99 J.Ford 27 10 Home ( : : : : : : : : : : : : : : : : :
S 21 A.Da Mi.Carter, LB 44 J.ST C.McDerm N.Shepher QB 19 J.Fl QB 5 M.W T 68 M.Re G.Zuerleir VISITOR: HOME:	vis, CB : CB : nerw nott, rd, D lacco	RB 25 T.Joh 34 J.Hardee ood, DL 47 DL 72 M.Ch E 99 V.Curi o, OL 70 C.C. , WR 11 D.N ers, TE 89 J New Y Green Qtr 2 2 3 3 3 3	n, WR ninson, ;, LB 3 B.Huf ermons (y Ogbue dims, ; .Ruck Bay F Fime 5:46 0:00 8:11 5:43 2:35 2:452	<ul> <li>10 B.Berrios, WR CB 26 B.Echols, CI 6 M.Harris, S 39 W f, DL 54 J.Martin, C , TE 88 K.Yeboah,</li> <li>Did Not Play — hi</li> <li>Not Active — S 22 T.Adams, CB - ert</li> <li>(32) 53V</li> <li>ets</li> <li>eckers</li> <li>Play Description</li> <li>G.Zuerlein 32 yd. M.Crosby 29 yd. F</li> <li>B.Berrios 20 yd. ru</li> <li>W.Parks 20 yd. re</li> <li>B.Lazard 25 yd. pe</li> <li>Br.Hall 34 yd. run</li> </ul>	B 30 (/Par DL 6: DL 9 37 B 37 B WL (2 Field turn (G.Z	M.Carter, RB 32 ks, LS 42 T.Hennessy, 7 D.Feeney, OL 69 94 S.Thomas, DL 97 	P.O'Donnell, T.Carpenter LB 53 J.Gan J.Hanson, T WR 88 J.Win OL 50 Z.Tor WR 9 C.Wat ade () & miss M.Crosby 1 0 0 ng Plays ) 10) ein kick) y kick) (6-75, 3	NWR, CB vin, L 73 Y nfree n son, ed) .	18 R.Cobb, S 25 K.Nixon, R B 55 K.Enago .Nijman, TE 6 , DL 93 T.Slat T 63 R.Walke 2 3 3 3	(R 8 Am.R. 20 R.Ford B 27 P.Tayare, LS 56 1 J.Degua on, DL 95 - <b>Did No</b> - <b>Not A</b> r, T/G 75 S 3 14	odgers, QB , CB 22 S.J.( )dor, CB 29 J.C.coo, LB ra, TE 84 T D.Wyatt <b>t Play</b> ctive S.Rhyan, W 47B (29) <b>4</b> 10	ean-( R.Do 58 I .Dav	Charles, S 24 Juglas, LB 45 Juglas, LB 45 McDuffie, C// is, TE 85 R.To S.Toure, DL OT 0 0 Visitor 3 3 10 17 17 24 27	G 67           ynyan,           999 J.For           Total           27           10           Home           (           :           :           :           :           :           :           :           :           :           :           :           :           :           :           :

#### New York Jets vs Green Bay Packers 10/16/2022 at Lambeau Field

#### **Final Individual Statistics**

	N	ew Yo	ork Je	ts								Gre	en Ba	y Pac	kers			
RUSHING			ATT	YDS	AVG		LG	TD	RUSH	ING				ATT	YDS	AVG	LG	TD
Br.Hall			20	116	5.8	3	34	1	A.Dillo	n				10	41	4.1	19	0
Mi.Carter			6	41	6.8	3	25	0	A.Jone	es				9	19	2.1	7	0
B.Berrios			1	20	20.0	)	20	1	A.Rod	gers				1	0	0.0	0	0
Z.Wilson			5	1	0.2	2	4	0										
T.Conklin			1	1	1.0	)	1	0										
Total			33	179	5.4	ł	34	2	Total					20	60	3.0	19	0
PASSING	ATT	СМР	YDS	SK/YD	TD	LG	IN	RT	PASS	ING		ATT	СМР	YDS	SK/YD	TD	LG IN	RT
Z.Wilson	18	10	110	2/11	0	41	0	73.8	A.Rod			41	26	246	4/36	1	35 0	88.1
									J.Love			4	2	8	0/0	0	8 0	56.2
Total	18	10	110	2/11	0	41	0	73.8	Total			45	28	254	4/36	1	35 0	84.9
PASS RECEIVING		TAR	REC	YDS	AVG	ì	LG	TD	PASS	RECE	IVING		TAR	REC	YDS	AVG	LG	TD
C.Davis		4	2	52	26.0	)	41	0	R.Ton	yan			12	10	90	9.0	16	0
C.Uzomah		2	2	17	8.5	;	14	0	A.Laza	ard			9	4	76	19.0	35	1
Br.Hall		2	2	5	2.5	5	3	0	R.Dou	bs			9	4	21	5.3	8	0
T.Conklin		2	1	16	16.0	)	16	0	A.Dillo	n			6	4	11	2.8	7	0
G.Wilson		5	1	8	8.0	)	8	0	A.Jone	es			4	3	25	8.3	14	0
Mi.Carter		1	1	6	6.0	)	6	0	Am.Rc	odgers			1	1	14	14.0	14	0
B.Berrios		1	1	6	6.0	)	6	0	J.Degu				1	1	9	9.0	9	0
									R.Cob				1	1	8	8.0	8	0
									J.Winf	ree			1	0	0	0.0	0	0
Total		17	10	110	11.0		41	0	Total				44	28	254	9.1	35	1
INTERCEPTIONS			NO	YDS	AVG		LG	TD		RCEP	TIONS			NO	YDS	AVG	LG	TD
Total			0	0	0	)	0	0	Total					0	0	0	0	0
PUNTING	NO	YDS	AVG	NET	тв		N20	LG	PUNT			NO	YDS	AVG	NET	тв	IN20	LG
B.Mann	6	268	44.7	41.0	0	)	0	61	P.O'Do			5 1	244 0	48.8 0.0	35.0 0.0	0 0	2 0	62 0
Total	6	268	44.7	41.0	0	)	0	61	[BLOC Total	.KED]		6	244	40.7	35.0	0	2	62
			YDS	AVG	FC			-	PUNT					YDS				TD
PUNT RETURNS		NO					LG	TD			JKNS		NO		AVG	FC	LG	
B.Berrios		3	34	11.3	1		19	0	Am.Rc				5	22	4.4	0	8	0
[OUT OF BOUNDS]		1 3	0	0.0	0		0	0	[DOW	NEDJ			1 5	0 22	0.0	0	0 8	0
Total			34	11.3	1		19	0	Total						4.4	0		
KICKOFF RETURNS		NO	YDS	AVG	FC		LG	TD		-	ETURNS		NO	YDS	AVG	FC	LG	TD
B.Berrios		1	29	29.0	0		29	0	K.Nixo				1	32	32.0	0	32	0
[TOUCHBACK]		1 1	0	0.0	0		0	0	[TOUC	HBAC	KJ		5	0	0.0	0 0	0	0
Total		1	29	29.0	U	,	29	0	Total				1	32	32.0	0	32	0
New York J FUMBLES	lets			FUM	LOS	ст	01	VN-REC	VDC	TD	FORCED	ODD	-REC	YDS	TD	OUT-	PDC	
												UFF				001-		
Q.Williams				(		0		0		0	1		0	0	0		0	
L.Joyner				(		0		0	0	0	0		1	0	0		0	
Total				C	)	0		0	0	0	1		1	0	0		0	
Green Bay FUMBLES	Packers			FUM	LOS	ST	ov	VN-REC	YDS	TD	FORCED	ОРР	-REC	YDS	TD	OUT-	BDS	
A.Rodgers				2	2	1		0	0	0	0		0	0	0		0	
A.Jones				C		0		1		0	0		0	0	0		0	
Total				2	2	1		1		0	0		0	0	0		0	

New York Jets vs Green Bay Packers 10/16/2022 at Lambeau Field

#### **Final Team Statistics**

	Visitor Jets	Home Packers
TOTAL FIRST DOWNS	14	15
By Rushing	9	3
By Passing	4	9
By Penalty	1	3
THIRD DOWN EFFICIENCY	1-11-9.1%	4-16-25.0%
FOURTH DOWN EFFICIENCY	0-0-0.0%	1-4-25.0%
TOTAL NET YARDS	278	278
Total Offensive Plays (inc. times thrown passing)	53	69
Average gain per offensive play	5.2	4.0
NET YARDS RUSHING	179	60
Total Rushing Plays	33	20
Average gain per rushing play	5.4	3.0
Tackles for a loss-number and yards	2-6	2-7
NET YARDS PASSING	99	218
Times thrown - yards lost attempting to pass	2-11	4-36
Gross yards passing	110	254
PASS ATTEMPTS-COMPLETIONS-HAD INTERCEPTED	18-10-0	45-28-0
Avg gain per pass play (inc.# thrown passing)	5.0	4.4
KICKOFFS Number-In End Zone-Touchbacks	6-6-5	2-1-1
PUNTS Number and Average	6-44.7	6-40.7
Had Blocked	0	1
FGs - PATs Had Blocked	0-0	1-0
Net Punting Average	41.0	35.0
TOTAL RETURN YARDAGE (Not Including Kickoffs)	34	22
No. and Yards Punt Returns	3-34	5-22
No. and Yards Kickoff Returns	1-29	1-32
No. and Yards Interception Returns	0-0	0-0
PENALTIES Number and Yards	7-79	7-42
FUMBLES Number and Lost	0-0	2-1
TOUCHDOWNS	3	1
Rushing	2	0
Passing	0	1
Other (Blocked Kicks, etc.)	1	0
EXTRA POINTS Made-Attempts	3-3	1-1
Kicking Made-Attempts	3-3	1-1
FIELD GOALS Made-Attempts	2-3	1-2
RED ZONE EFFICIENCY	0-2-0%	0-1-0%
GOAL TO GO EFFICIENCY	0-1-0%	0-0-0%
SAFETIES	0	0
FINAL SCORE	27	10
TIME OF POSSESSION	28:49	31:11

# **Ball Possession And Drive Chart**

#	Time Recd	Time Lost		How Ball Obtained	Drive Began	# Play	Yds Gain	Yds Pen	Net Yds	1st Down	Last Scrm	How Given Up
1	14:03	12:28	1:35	Punt	NYJ 23	3	9	0	9	0	NYJ 32	Punt
2	10:12	7:48	2:24	Punt	NYJ 24	5	19	0	19	1	NYJ 43	Punt
3	4:40	2:22	2:18	Punt	NYJ 15	3	-3	0	-3	0	NYJ 12	Punt
4	14:54	12:41	2:13	Missed FG	NYJ 37	3	8	-15	-7	0	NYJ 30	Punt
5	10:59	10:00	0:59	Punt	NYJ 8	3	8	0	8	0	NYJ 16	Punt
6	8:44	5:46	2:58	Fumble	GB 34	6	20	0	20	1	* GB 14	Field Goal
7	2:20	0:31	1:49	Downs	NYJ 46	5	19	0	19	1	GB 35	Missed FG
8	15:00	13:55	1:05	Kickoff	NYJ 25	3	1	0	1	0	NYJ 26	Punt
9	10:21	8:11	2:10	Punt	NYJ 26	4	74	0	74	3	GB 20	Touchdown
10	2:35	14:52	2:43	Kickoff	NYJ 34	5	66	0	66	3	GB 34	Touchdown
11	9:12	2:34	6:38	Downs	NYJ 37	13	60	-2	58	5	* GB 5	Field Goal
12	1:57	0:00	1:57	Downs	GB 32	3	-3	0	-3	0	GB 34	End of Game

(409) Average NYJ 34

#	Time Recd	Time Lost		How Ball Obtained	Drive Began	# Play	Yds Gain	Yds Pen	Net Yds	1st Down	Last Scrm	How Given Up
1	15:00	14:03	0:57	Kickoff	GB 25	3	1	0	1	0	GB 26	Punt
2	12:28	10:12	2:16	Punt	GB 21	3	-3	0	-3	0	GB 18	Punt
3	7:48	4:40	3:08	Punt	GB 21	5	14	10	24	1	GB 45	Punt
4	2:22	14:54	2:28	Punt	GB 27	7	44	0	44	1	NYJ 29	Missed FG
5	12:41	10:59	1:42	Punt	NYJ 36	4	2	-10	-8	0	NYJ 44	Punt
6	10:00	8:44	1:16	Punt	GB 24	3	9	0	9	0	GB 33	Fumble
7	5:46	2:20	3:26	Kickoff	GB 25	7	29	0	29	1	NYJ 46	Downs
8	0:31	0:00	0:31	Missed FG	GB 43	6	46	0	46	3	* NYJ 11	Field Goal
9	13:55	10:21	3:34	Punt	GB 28	6	11	0	11	1	GB 39	Punt
10	8:11	5:43	2:28	Kickoff	GB 30	5	9	0	9	1	GB 39	Blocked Punt
11	5:43	2:35	3:08	Kickoff	GB 25	6	55	20	75	4	NYJ 25	Touchdown
12	14:52	9:12	5:40	Kickoff	GB 25	12	53	-15	38	3	NYJ 37	Downs
13	2:34	1:57	0:37	Kickoff	GB 25	4	8	0	8	0	GB 33	Downs

(383) Average GB 29

\* inside opponent's 20

Time of	Possession by Quarter	1st	2nd	3rd	4th	от	Total
Visitor	New York Jets	6:17	7:59	5:50	8:43		28:49
Home	Green Bay Packers	8:43	7:01	9:10	6:17		31:11
Kickoff	Drive NoStart Average	Jets: 2	- NYJ 30		Packers: 6 - 0	GB 26	

# **Final Defensive Statistics**

New York Jets			R	egular	Defens	ive Pl	ays					5	Special	Team	IS			Misc		
	TKL	AST	сомв	SK	/ YDS	TFL	Q	IN	PD	FF	FR	TKL	AST	FF	FR	BL	TKL	AST	FF	FR
Qu.Williams	8	6	14	0	0	0	0	0	0	0	0	0	0	0	0	0	0	0	0	0
C.Mosley	7	4	11	0	0	0	0	0	1	0	0	0	0	0	0	0	0	0	0	0
J.Whitehead	5	2	7	0	0	0	0	0	0	0	0	0	0	0	0	0	0	0	0	0
M.Carter	5	0	5	0	0	0	0	0	0	0	0	0	0	0	0	0	0	0	0	0
Q.Williams	4	1	5	2	20	2	3	0	0	1	0	0	0	0	0	1	0	0	0	0
L.Joyner	3	1	4	0	0	0	0	0	0	0	1	0	0	0	0	0	0	0	0	0
A.Gardner	3	0	3	0	0	0	0	0	2	0	0	0	0	0	0	0	0	0	0	0
D.Reed	3	0	3	0	0	0	0	0	0	0	0	0	0	0	0	0	0	0	0	0
V.Curry	2	1	3	0	0	1	0	0	0	0	0	0	0	0	0	0	0	0	0	0
J.Franklin-Myers	1	1	2	1	7	1	2	0	0	0	0	0	0	0	0	0	0	0	0	0
N.Shepherd	0	2	2	0	0	0	0	0	0	0	0	0	0	0	0	0	0	0	0	0
C.Lawson	0	2	2	0	0	0	0	0	0	0	0	0	0	0	0	0	0	0	0	0
S.Rankins	1	0	1	1	9	1	1	0	0	0	0	0	0	0	0	0	0	0	0	0
K.Alexander	0	1	1	0	0	0	0	0	1	0	0	0	0	0	0	0	0	0	0	0
M.Clemons	0	1	1	0	0	0	0	0	0	0	0	0	0	0	0	1	0	0	0	0
B.Huff	0	0	0	0	0	0	2	0	0	0	0	0	0	0	0	0	0	0	0	0
J.Martin	0	0	0	0	0	0	1	0	0	0	0	0	0	0	0	0	0	0	0	0
B.Echols	0	0	0	0	0	0	0	0	1	0	0	1	0	0	0	0	0	0	0	0
J.Hardee	0	0	0	0	0	0	0	0	0	0	0	2	0	0	0	0	0	0	0	0
J.Sherwood	0	0	0	0	0	0	0	0	0	0	0	1	1	0	0	0	0	0	0	0
A.Davis	0	0	0	0	0	0	0	0	0	0	0	1	0	0	0	0	0	0	0	0
M.Harris	0	0	0	0	0	0	0	0	0	0	0	0	1	0	0	0	0	0	0	0
Total	42	22	64	4	36	5	9	0	5	1	1	5	2	0	0	2	0	0	0	0

TKL = Tackle AST = Assist COMB = Combined QH=QB Hit IN = Interception PD = Pass Defense FF = Forced Fumble FR = Fumble Recovery

Green Bay Packers			R	egular	Defens	ive Pl	ays					5	pecial	Team	ıs			Misc		
	TKL	AST	СОМВ	SK	/ YDS	TFL	QH	IN	PD	FF	FR	TKL	AST	FF	FR	BL	TKL	AST	FF	FR
D.Campbell	4	4	8	0	0	0	0	0	0	0	0	0	0	0	0	0	0	0	0	0
Q.Walker	3	4	7	0	0	0	0	0	0	0	0	0	0	0	0	0	0	0	0	0
A.Amos	4	2	6	0	0	1	0	0	0	0	0	1	0	0	0	0	0	0	0	0
R.Gary	4	0	4	1	7	2	1	0	0	0	0	0	0	0	0	0	0	0	0	0
J.Reed	3	1	4	0	0	0	0	0	0	0	0	0	0	0	0	0	0	0	0	0
J.Alexander	3	0	3	0	0	0	0	0	3	0	0	0	0	0	0	0	0	0	0	0
D.Savage	3	0	3	0	0	0	0	0	1	0	0	0	0	0	0	0	0	0	0	0
E.Stokes	3	0	3	0	0	0	0	0	0	0	0	0	0	0	0	0	0	0	0	0
K.Clark	0	3	3	0	0	0	0	0	0	0	0	0	0	0	0	0	0	0	0	0
K.Enagbare	2	0	2	1	4	1	1	0	0	0	0	0	0	0	0	0	0	0	0	0
D.Lowry	2	0	2	0	0	0	0	0	1	0	0	0	0	0	0	0	0	0	0	0
R.Ford	2	0	2	0	0	0	0	0	0	0	0	0	0	0	0	0	0	0	0	0
P.Smith	2	0	2	0	0	0	0	0	0	0	0	0	0	0	0	0	0	0	0	0
R.Douglas	2	0	2	0	0	0	0	0	0	0	0	0	0	0	0	0	0	0	0	0
J.Garvin	0	1	1	0	0	0	0	0	0	0	0	0	0	0	0	0	0	0	0	0
T.Slaton	0	1	1	0	0	0	0	0	0	0	0	0	0	0	0	0	0	0	0	0
D.Leavitt	0	0	0	0	0	0	0	0	0	0	0	1	0	0	0	0	0	0	0	0
K.Nixon	0	0	0	0	0	0	0	0	0	0	0	1	0	0	0	0	0	0	0	0
I.McDuffie	0	0	0	0	0	0	0	0	0	0	0	1	0	0	0	0	0	0	0	0
J.Coco	0	0	0	0	0	0	0	0	0	0	0	0	1	0	0	0	0	0	0	0
A.Jones	0	0	0	0	0	0	0	0	0	0	0	0	0	0	0	0	0	0	0	1
Total	37	16	53	2	11	4	2	0	5	0	0	4	1	0	0	0	0	0	0	1

# **First Half Summary**

			-	not man oann		
		F	PERIOD SCORES		TIME OF POSSESSION	
Jets			0 3 = 3	Jets	14:16	
Packers			0 3 = 3	Packers	15:44	
				Scoring Plays		
Team	Qtr	Time	Play Description (Extra I	Point) (Drive Info)		Visitor Home
Jets	2	5:46	G.Zuerlein 32 yd. Field Goa	(6-20, 2:58)		3 0
Packers	2	0:00	M.Crosby 29 yd. Field Goal	(6-46, 0:31)		3 3
					New York Jets	Green Bay Packers
TOTAL FIF	RST DOWN	NS			3	6
First I	Downs Rus	shing-Pas	sing-by Penalty		3 - 0 - 0	0 - 5 - 1
THIRD DO	WN EFFIC	IENCY			0-7-0.0%	2-9-22.2%
TOTAL NE	T YARDS				80	142
Total	Offensive	Plays			26	36
NET YARD	S RUSHIN	IG			63	19
NET YARD	S PASSIN	IG			17	123
Gross	s Yards Pa	ssing			28	140
Times	s thrown-ya	ards lost a	attempting to pass		2-11	2-17
Pass Atter	npts-Com	pletions-	Had Intercepted		12 - 6 - 0	23 - 15 - 0
Punts-Nun	nber and A	Average			5 - 43.6	4 - 49.5
Penalties-I	Number a	nd Yards			3 - 40	3 - 25
Fumbles-N	lumber an	d Lost			0 - 0	2 - 1
Red Zone	Efficiency				0-1-0%	0-1-0%
Average D	rive Start				NYJ 31	GB 31
			New York Jets		Green Bay Packers	S

RUSHING	ATT	YDS	AVG	LG	TD	RUSHING	ATT	YDS	AVG	LG	TD
Br.Hall	10	55	5.5	11	0	A.Dillon	7	19	2.7	6	0
Mi.Carter	1	4	4.0	4	0	A.Jones	3	0	0.0	4	0
Z.Wilson	1	4	4.0	4	0	A.Rodgers	1	0	0.0	0	0
Total	12	63	5.3	11	0	Total	11	19	1.7	6	0

PASSING	ATT	СМР	YDS	SK/YD	TD	LG	IN	RT		PASSI	NG			ATT	СМР	YDS	SK/YI	D TD	LG	IN	RT
Z.Wilson	12	6	28	2/11	0	8	0	56.2	7	A.Rodg	ers			23	15	140	2/1	70	35	0	81.8
Total	12	6	28	2/11	0	8	0	56.2	-	Total				23	15	140	2/1	70	35	0	81.8
PASS RECEIVING		TAR	REC	YDS	AV	G	LG	TD	)	PASS	RECE	IVING	i		TAR	REC	YDS	A۱	/G	LG	TD
Br.Hall		2	2	5	2.	5	3	0	)	R.Tony	an				7	6	61	10	).2	16	0
G.Wilson		4	1	8	8.	0	8	0	)	R.Doub	IS				7	4	21	5	5.3	8	0
Mi.Carter		1	1	6	6.	0	6	0	) /	A.Lazaı	ď				3	2	43	21	1.5	35	0
B.Berrios		1	1	6	6.	0	6	0	)	R.Cobb					1	1	8	8	3.0	8	0
C.Uzomah		1	1	3	3.	0	3	0	) /	A.Jones	5				2	1	6	6	5.0	6	0
C.Davis		2	0	0	0.	0	0	0	) /	A.Dillor	ı				2	1	1	1	.0	1	0
									2	J.Winfr	ee				1	0	0	C	0.0	0	0
Total		11	6	28	4.	7	8	0	) -	Total					23	15	140	9	9.3	35	0
New York Jets				Regu	lar D	efen	sive F	Plays					Spe	ecial 1	Feams				Misc		
	тк	L AST	cor	мв з	бκ /	YDS	TFL	Q	IN	PD	FF	FR	TKL	AST	FF	FR	BL T	KL	AST	FF	FR
C.Mosley		4 2	2	6	0	(	)	0 0	0	1	0	0	0		0 0	0	0	0	0	0	0
Qu.Williams		3 2	2	5	0	(	)	0 0	0	0	0	0	0		0 0	0	0	0	0	0	0
J.Whitehead		3 2	2	5	0	(	)	0 0	0	0	0	0	j o		0 0	0	0	0	0	0	0
Q.Williams		3 (	)	3	1	8	3	12	0	0	1	0	0		0 0	0	1	0	0	0	0
Total	1	.3 6	i	19	1	٤	3	12	0	1	1	0	0		0 0	0	1	0	0	0	0

\_

# **First Half Summary**

Green Bay Packers			R	egular	Defens	ive Pla	ays				-	s	pecial ·	Tean	15			Misc		
	TKL	AST	COMB	SK	/ YDS	TFL	QН	IN	PD	FF	FR	TKL	AST	FF	FR	BL	TKL	AST	FF	FR
Q.Walker	2	3	5	0	0	0	0	0	0	0	0	0	0	0	0	0	0	0	0	0
D.Campbell	2	1	3	0	0	0	0	0	0	0	0	0	0	0	0	0	0	0	0	0
J.Reed	2	1	3	0	0	0	0	0	0	0	0	0	0	0	0	0	0	0	0	0
J.Alexander	2	0	2	0	0	0	0	0	2	0	0	0	0	0	0	0	0	0	0	0
Total	8	5	13	0	0	0	0	0	2	0	0	0	0	0	0	0	0	0	0	0

# **First Quarter**

### Play By Play

NYJ wins the coin toss and elects to defer. GB elects to Receive, and NYJ elects to defend the south goal.

G.Zuerlein kicks 65 yards from NYJ 35 to end zone, Touchback.

### Green Bay Packers at 15:00

Green Day Fuchers	
1-10-GB 25	(15:00) (Shotgun) A.Dillon right guard to GB 26 for 1 yard (J.Whitehead; Qu.Williams).
2-9-GB 26	(14:24) (Shotgun) A.Rodgers pass incomplete short middle to A.Lazard.
3-9-GB 26	(14:19) (Shotgun) A.Rodgers pass short right intended for R.Tonyan INTERCEPTED by A.Gardner at GB 35. A.Gardner for 35 yards, TOUCHDOWN. The Replay Official reviewed the interception ruling, and the play was REVERSED.
4-9-GB 26	(Shotgun) A.Roders pass incomplete short right to R.Tonvan. (14:15) P.O'Donnell punts 60 yards to NYJ 14, Center-J.Coco. B.Berrios to NYJ 33 for 19 yards (D.Leavitt, J.Coco).
	PENALTY on NYJ-A.Davis, Offensive Holding, 10 yards, enforced at NYJ 33.
New York Jets at 14	:03
1-10-NYJ 23	(14:03) Br.Hall up the middle to NYJ 26 for 3 yards (D.Lowry, Q.Walker).
2-7-NYJ 26	(13:22) (Shotgun) Z.Wilson pass short right to Mi.Carter to NYJ 32 for 6 yards (E.Stokes).
3-1-NYJ 32	(12:41) (Shotgun) Z.Wilson pass incomplete short left to G.Wilson.
4-1-NYJ 32	(12:37) B.Mann punts 50 yards to GB 18, Center-T.Hennessy. Am.Rodgers to GB 21 for 3 yards (J.Hardee).
Green Bay Packers	at 12:28
1-10-GB 21	(12:28) A.Jones left end to GB 16 for -5 yards (Q.Williams).
2-15-GB 16	(11:49) (Shotgun) A.Rodgers sacked at GB 8 for -8 yards (Q.Williams). FUMBLES (Q.Williams) [Q.Williams], recovered by GB-A.Jones at GB 8.
3-23-GB 8	(10:59) (Shotgun) A.Rodgers pass short right to R.Tonyan to GB 18 for 10 yards (M.Carter).
4-13-GB 18	(10:23) P.O'Donnell punts 62 yards to NYJ 20, Center-J.Coco. B.Berrios to NYJ 24 for 4 yards (K.Nixon).
New York Jets at 10	
1-10-NYJ 24	(10:12) Br.Hall right end to NYJ 33 for 9 yards (D.Savage, Q.Walker).
2-1-NYJ 33	(9:30) Br.Hall right guard to NYJ 35 for 2 yards (J.Reed).
1-10-NYJ 35	(8:53) Z.Wilson pass incomplete short middle to C.Davis (D.Lowry).
2-10-NYJ 35	(8:49) (Shotgun) Mi.Carter right tackle to NYJ 39 for 4 yards (D.Campbell, K.Clark).
3-6-NYJ 39	(8:11) (Shotgun) Z.Wilson scrambles left end to NYJ 43 for 4 yards (R.Ford).
	Penalty on NYJ-A.Vera-Tucker, Illegal Formation, declined.
4-2-NYJ 43	(7:59) B.Mann punts 43 yards to GB 14, Center-T.Hennessy. Am.Rodgers to GB 21 for 7 yards (A.Davis).
Green Bay Packers	at 7:48
1-10-GB 21	(7:48) A.Rodgers pass short right to A.Jones to GB 27 for 6 yards (C.Mosley) [J.Martin].
2-4-GB 27	(7:17) A.Dillon up the middle to GB 25 for -2 yards (V.Curry).
3-6-GB 25	(6:34) (Shotgun) A.Rodgers pass incomplete deep right to A.Jones.
	PENALTY on NYJ, Unsportsmanlike Conduct, 15 yards, enforced at GB 25 - No Play.
1-10-GB 40	(6:28) (Shotgun) A.Rodgers pass short middle to R.Doubs to GB 47 for 7 yards (D.Reed).
2-3-GB 47	(5:50) (Shotgun) PENALTY on GB-E.Jenkins, False Start, 5 yards, enforced at GB 47 - No Play.
2-8-GB 42	(5:32) (Shotgun) A.Rodgers pass incomplete short middle to A.Dillon.
3-8-GB 42	(5:27) (Shotgun) A.Rodgers pass short left to R.Doubs to GB 45 for 3 yards (Qu.Williams).
4-5-GB 45	(4:47) P.O'Donnell punts 40 yards to NYJ 15, Center-J.Coco, fair catch by B.Berrios.
New York Jets at 4:	40
1-10-NYJ 15	(4:40) Z.Wilson pass short right to C.Uzomah to NYJ 18 for 3 yards (A.Amos).
2-7-NYJ 18	(3:58) Br.Hall left tackle to NYJ 19 for 1 yard (J.Reed; J.Garvin).
3-6-NYJ 19	(3:17) (Shotgun) Z.Wilson sacked at NYJ 12 for -7 yards (R.Gary).
4-13-NYJ 12	(2:32) B.Mann punts 61 yards to GB 27, Center-T.Hennessy. Am.Rodgers pushed ob at GB 27 for no gain (J.Hardee).
Green Bay Packers	at 2:22
1-10-GB 27	(2:22) A.Rodgers pass incomplete short middle to R.Doubs (C.Mosley).
2-10-GB 27	(2:16) (Shotgun) A.Rodgers pass short right to R.Doubs to GB 30 for 3 yards (C.Mosley).
3-7-GB 30	(1:42) (Shotgun) A.Rodgers pass deep left to A.Lazard pushed ob at NYJ 35 for 35 yards (L.Joyner).
1-10-NYJ 35	(1:10) (Shotgun) A.Dillon left guard to NYJ 30 for 5 yards (J.Whitehead).
2-5-NYJ 30	(:33) (Shotgun) A.Rodgers pass incomplete short right to J.Winfree.
3-5-NYJ 30	(:30) (Shotgun) A.Dillon up the middle to NYJ 29 for 1 yard (Q.Williams, Qu.Williams).

10/16/2022

R1

X1

		Ne	w Yor	k Jets	vs Gr	een Ba	y Packers at	Lambeau Field
END OF QUARTER		Time	F	irst D	owns		Effici	encies
	Score	Poss	R	Р	х	Т	3 Down	4 Down
New York Jets	0	6:17	1	0	0	1	0/3	0/0
Green Bay Packers	0	8:43	0	1	1	2	1/5	0/0

page page by characterizedpage page by characterizedGene Berker service1000000000000000000000000000000000000		New York Jets vs Green Bay Packers at Lambeau Field	
Gram By Letter CUIP         [1690] Mixeoby 47 yard field goal is BLOKED (Q.William), Center J.Coce, Hidder P.O'Donaell.         IIIIIIIIIIIIIIIIIIIIIIIIIIIIIIIIIIII	Play By Play	Second Quarter	10/16/2022
eth(1900) M.Conby 47 yanf field gait is B.CCKED (Q.William), Center J.Cece, Holder P.O'Donnell.Note: Note:			10/10/2022
New York Joint 11454         11-00/1717         (14454) Z-Wilson nakek at NVJ 33 for 4 yards (K.Eingdurc);         2-14-8V133         11-00/1717         (1442) Obsequing Z-Wilson pake incomplete deep left to E.Moree;         PENLET van NZ-D Brown, Chop Blok, I.J yards, enforced at NJ 33 - No Play;         2-29-8V118         11-00/1712         1	-		
2-14-8V133         (4)24 (Stangua) Z. Wishon pass incomplete doep left to E. More:         PECALT on NVL3-Dirom, Chep Block, 15 yards, oplicad a NV 13 1 vo Yards (Q. Walker).           2-298-8V112         (1240) (Stangua) Z. Wishon pass start ingifie to B. Hall pask do a NV 21 for Yards (Q. Walker).         Image: Chep Block o Start I and Start I and Plancke do a NV 21 for Yards (Q. Walker).           3-268-8V112         (1240) (Stangua) A Long left tackke to NV14 for 22 yards (L-spret).         Feb/L17 con (C-Landens) (Game tandida to A Longe).           2-168-8V124         (1241) (Statgua) A Long-left tackke to NV14 for 22 yards (L-spret).         Feb/L17 con (C-Landens) (Game tandida to A Longe).           3-48-9V142         (1243) (Statgua) A Long-left tackke to NV14 for 22 yards (L-spret).         Feb/L17 con (C-Landens) (Game tandida to A Longe).           3-48-9V142         (1243) (Statgua) A Long-left tackke to NV14 for 49 yards (L-spret).         Feb/L17 con (C-Landens) (Game tandida to A Longe).           3-48-9V144         (1140) (Statgua) A Long-left tackke to NV14 for 49 yards (L-spret).         Feb/L17 con (C-Landens) (Game tandida to A Longe).           3-48-9V144         (1140) (Statgua) A Long-left tacket to NV14 for 49 yards (L-spret).         Feb/L17 con (C-Landens) (Game tandida to C Wishon (A Lexander).           1-169V143         (149) (Statgua) Landen data to C Wishon (NY11 for 8 yards (D-Sardens).         Feb/L17 con (C-Landens).           3-169V145         (155) (Statgua) Landen data to C B Statgua (L-Candens).         Feb/L17 con (C-Landens).			
Field Type Article Disorder Constraints to Bindle Disorder Art Disorder Diso	2-14-NYJ 33		
2-29.N118(i) 400 (shortgum) Z. Wilson pars short right to Br.Hall pushed oh at NYJ 21 for 3 yards (Q. Wilker).i3-26.N1210(12-00) (Shortgum) Br.Hall eff and pushed oh at NYJ 30 for 9 yards (R. Ford).i4-178.N130(12-00) (Shortgum) Br.Hall eff and pushed oh at NYJ 30 for 9 yards (R. Ford).i1-168.N124(12-10) (Shortgum) A. Rodger pass incomplete data for 10 yards. <i>enforced at NYJ 32</i> .i1-168.N124(12-10) (Shortgum) A. Rodger pass incomplete data for 10 yards. <i>enforced at NYJ 32</i> .i2-168.N124(11-50) (Shortgum) A. Rodger pass incomplete data for 10 yards. <i>G. Rankins</i> ). NYJ-Q.Williams was injured during the play.i3-94.N135(11-50) (Shortgum) A. Rodgers pass incomplete short right to A. Jones.i3-94.N136(11-50) (Shortgum) A. Rodgers sacked at NYJ 44 for -9 yards (R. Rankins). NYJ-Q.Williams was injured during the play.i3-94.N137(11-50) (Shortgum) Z. Wilson pass incomplete short right.i3-10.N178(10-50) (Shortgum) Z. Wilson pass.Anderger Start			
3-26 NY121         (1320) (Shotgun) Bit Hall left end pushed ob at NY130 for 9 yands (R.Ford).         4.17.87V130         (1250) Bit Mann pusits 6 yands to NY136, Center-T.Hennesy, downed by NY1-M.Clemons.           67 Feera Bity Affects with 15 H         (1214) (Shotgun) A.Jones Hit tackle to NY114 for 22 yands (L.Joper), EXMLT17 or GB-2.Emkins. Offensive Holding, 10 yand, opfored at NY132.         1.16.87V142         (1218) (Shotgun) A.Rodgers pass incomplets abort right to A.Jones.           2.16.87V142         (1218) (Shotgun) A.Rodgers pass incomplets abort right to A.Jones.         1.16.87V144         (1218) (Shotgun) A.Rodgers pass incomplets abort right to A.Jones.           3.9.87V135         (1150) (Shotgun) A.Rodgers pass incomplete abort right.         Timosoft 19 yN14 at 10.55.           3.9.87V136         (1090) (Shotgun) Z.Wilson pass incomplete abort right.         Timosoft 19 yN14 at 10.55.           3.10.87V18         (1050) (Shotgun) Z.Wilson pass incomplete abort right.         Timosoft 19 yN14 at 10.55.           3.10.87V18         (1050) (Shotgun) Z.Wilson pass incomplete abort right.         Timosoft 19 yN14 at 10.55.           3.10.87V18         (1050) (Shotgun) Z.Wilson pass incomplete abort right.         Timosoft 19 yN14 at 10.55.           3.10.87V18         (1050) (Shotgun) Z.Wilson pass incomplete abort right.         Timosoft 19 yN14 at 10.55.           3.10.87V18         (1050) (Shotgun) A.Dolder right gund to GB 36 for 3 yrack (Q.Savage).         Actent 34.           3.10.87V18         (1	2-29-NYJ 18		
417.N1730(1250) BMam punts 6 yards to NY136, Center T. Henness, downed by NY1-M.Clemons.Green Brackers: U:U:Substrain A. Rodgers pass incomplete lated to NY14 for 22 yards (L.Joynet). PAULT? on GB-E.Jonkux. Offensive Holding, 10 yards, enforced at NY132.1-169.NY134(1213) (Stotugu) A. Rodgers pass incomplete lated right to A.Jones.2-169.NY144(1213) (Stotugu) A. Rodgers pass incomplete later right to A.Jones.2-169.NY144(1150) (Stotugu) A. Rodgers pass incomplete later right to A.Jones.3-94.NY135(1150) (Stotugu) A. Rodgers pass incomplete later right to A.Jones.7(150) (Stotugu) A. Rodgers pass incomplete later right to A.Jones.8(1150) (Stotugu) A. Rodgers pass incomplete later right to A.Jones.8(1150) (Stotugu) A. Rodgers pass incomplete later right.9(1050) (Stotugu) D. Stotugu pass incomplete later right.9(1050) (Stotugu) D. Stotugu pass incomplete later right.9(1050) (Stotugu) D. Stotugu pass short middle to G. Wilson (M.J.Mexander).9(1050) (Stotugu) D. Stotugu pass short middle to G. Wilson (M.J.Mexander).9(1050) (Stotugu) D. Jollion right guard to GB 30 for 6 yards (V.Carry; N.Shepleri).9(1060) (Stotugu) A.Dollion right guard to GB 30, RECOVERED by NYL-Loyner at GB 34.9(20) (Stotugu) D.Albin right menidle to G. Bis for 7 yards (J.Mexander).9(20) (Stotugu) A.Dollion right guards (A.Lacander, D.Campleti).9(20) (Stotugu) A.Dollion right guards (A.Lacander, D.Campleti).9(20) (Stotugu) A.Dollion right enright (D.CArvigt) (D.Savage).9(20) (Stotugu) A.	3-26-NYJ 21		
Green Bay Packer st 12:11         1.10.871.36         (12.11) ((shorgin) A. Acnes left backle to NY114 for 22 yark ((L-Joyner), EPALUT To GAE-Lenkin, Offenzier Holding, 10 yarks, enforced at N73.25, 1.16.16.NY142         (12.13) ((shorgin) A. Rodgers pass incomplete short night to A.Jones, (11.150) ((shorgin) A. Rodgers pass incomplete short night to A.Jones, (11.150) ((shorgin) A. Rodgers pass incomplete short night to A.Jones, (11.150) ((shorgin) A. Rodgers pass incomplete short night to A.Jones, (11.150) ((shorgin) A. Rodgers pass incomplete short night on G. Rankino, NV-Q. Williams was injured during the play.         1           4.18.NY144         (11.50) (Shorgin) Z. Wilson pass incomplete short night on G. Wilson (J. Alexander), Timeout 11 by NY1 at 10.55.         1           2.16.NY13         (10.50) (Shorgin) Z. Wilson pass incomplete short night.         1           3.10.NY18         (10.50) (Shorgin) Z. Wilson pass incomplete short night.         1           3.10.NY18         (10.50) (Shorgin) Z. Wilson pass incomplete short night.         1           3.10.NY18         (10.50) (Shorgin) Z. Wilson pass incomplete short night.         1           3.10.NY18         (10.50) (Shorgin) Z. Wilson pass incomplete short night.         1           3.10.NY18         (10.50) (Shorgin) Z. Wilson pass incomplete short night used to GB 36 for 5 yards (D. Bavager).         2           4.2.NY116         (10.50) (Shorgin) A.Dilon n the middle to G.Wilson to NY1 16 for 8 yards (D. Bavager).         2           3.10.BY 2.2         (10.50) (Shorgin) A.Dilon n the middle to GB 30 for			
1-10-NY 36         (12-11) (Shotgam) A Jones left tackle to NY 114 for 22 yards (L-Joyner).         PEXALTY on (DB-2. Jonkins, Offensive Halding, 10 yards, enforced at NY 32.           1-16-NY 142         (12-18) (Shotgam) A Rodgers pass short middle to R. Tonyan to NY 135 for 7 yards (J. Whitehead), NY-J. Franklin-Myers was injured during the play.         Performance of the play.           3-3-NY 135         (11-00) (Shotgam) A Rodgers pass short middle to R. Tonyan to NY 135 for 7 yards (J. Whitehead), NY-J. Franklin-Myers was injured during the play.         Performance of the play.           4-18 NY 144         (11-00) (Shotgam) A Rodgers pass short middle to R. Wilson (J. Alexander).         Timocur H by NY 14 10-55.           1-10-NY 158         (10-55) (Shotgam) Z. Wilson pass incomplete short middle to G. Wilson to NY 15 for 8 yards (D.Savage).         Performance of the play.           2-10-NY 158         (10-05) (Shotgam) J. Wilson pass incomplete short middle to G. Wilson to NY 16 for 8 yards (D.Savage).         Performance of the play.           2-10-NY 158         (10-05) (Shotgam) J. Dillon play tagard to G B 30 for 6 yards (V. Curry, N. Shepherd).         Performance of the play and to GB 30 for 6 yards (V. Curry, N. Shepherd).           2-10-NY 158         (10-06) Shotgam) A. Dillon right gaard to GB 30 for 6 yards (V. Curry, N. Shepherd).         Performance of the play.           2-4-GB 30         (9-24) (Shotgam) A. Rodgers pass incomplete short middle to GB 30 for 6 yards (V. Curry, N. Shepherd).         Performance of the play.           2-4-GB 30         (9-24) (Shotga	Green Bay Packers	s at 12:41	
PEXALTY or GR-E. Jonkin, Offensive Holding, I yourds, onforced at NTJ 21.         PEXALTY or GR-E. Jonkin, Offensive Holding, I yourds, onforced at NTJ 22.           1-164 NTJ 22         (1213) (Shotgam) A. Rodgers pass incomplete short middte to R. Tony unto NTJ 35 for 7 yards (J. Whitehead), NTJ-J.Franklin-Myers was injured during the play.         Permitted at the play.           3-9X NTJ 32         (1150) (Shotgam) A. Rodgers pass incomplete short middte to R. Wilson (J. Alexander).         Timesure the play.           1-160 NTJ 32         (1059) (Shotgam) Z. Wilson pass incomplete short middte to G. Wilson (J. Alexander).         Timesure the play.           1-160 NTJ 32         (1059) (Shotgam) Z. Wilson pass incomplete short middte to G. Wilson (J. Alexander).         Timesure the play.           1-160 NTJ 34         (1059) (Shotgam) Z. Wilson pass incomplete short middte to G. Wilson (J. Alexander).         Timesure the play.           1-160 NTJ 40         (1009) B. Mana punts Si yards to GB 36, Center-T. Hennessy. Am. Rodgers to GB 34 for 8 yards (B. Echols).         Pice Harphone.           1-160 RT 44         (1000) (Shotgam) A. Dillon right guarat to GB 30 for 6 yards (V. Curry, N. Shepherd).         Pice Harphone.           1-160 RT 44         (940) (Shotgam) A. Dillon right guarat to GB 30 for 6 yards (Q. Curry, N. Shepherd).         Pice Harphone.           1-160 RT 44         (940) (Shotgam) A. Dillon right guarat to GB 30 for 6 yards (Q. Williams, C. Moleyl).         Pice Harphone.           1-160 RT 44         (940) Fidd Harphone the GB 16	-		
1-16/NY 142         (12:18) (Shotgun) A. Rodgers pass incomplete short right to A. Jones.         (12:14) (Shotgun) A. Rodgers pass short midd to R. Tonya to NY 13 for 7 yards (J. Whitehead), NY J. Franklin-Myers was injured during the play.           3-9-NY 133         (11:16) (Shotgun) A. Rodgers sacked at NY 14 for -9 yards (S. Rankins), NY 1-Q. Williams was injured during the play.           4-18-NY 144         (11:16) (Shotgun) Z. Wilson pass incomplete short midd to G. Wilson (J. Alexander).           Turneout #1 by NY 1 at 10:55.         Turneout #1 by NY 1 at 10:55.           2-10-NY 18         (10:50) (Shotgun) Z. Wilson pass incomplete short right.           3-10-NY 16         (10:09) D. Mamu puts S yards to NY 16, Center T. Hennessy. Am. Rodgers to GB 34 for 8 yards (B. Echols).           -2-20-NY 18         (10:00) (Shotgun) J. Wilson pass incomplete short right.           -10-163 24         (10:00) (Shotgun) A. Dillon right guard to GB 30 for 6 yards (V. Curry; N. Shepherd).           -2-4-CR 130         (0:24) (Shotgun) A. Dillon right guard to GB 30 for 6 yards (W. Clurry; N. Shepherd).           -2-4-GB 13         (8:46) (Shotgun) A. Rodgers PUMBLES (Aberted) at GB 30, RECOVERED by NY-L. Joner at GB 34.           New York data #34E         1-10-163 24           -10-163 24         (1-20) E. Hill right tack to GB 25 for 9 yards (D. Campbell).           -2-4-GB 13         (8:46) (Shotgun) A. Rodgers PUMBLES (Aberted) at GB 30, RECOVERED by NY-L. Joner at GB 34.           New York data #3EE			
2-16NY142         (2.13) (Shotgun) A. Redgers pass short middle to R. Tonyan to NYJ 35 for 7 yards (J. Whitehead), NYJ-J. Franklin-Myers was injured during the lay.           3-18N7135         (1150) (Shotgun) A. Redgers acked at NYJ 44 for -9 yards (S. Rankins), NYJ-Q. Williams was injured during the play.           3-18N7144         (1150) (Shotgun) Z. Wilson pass incomplete short middle to G. Wilson (J. Alexander).           Torout #1 by NYJ at 10.55.         Torout #1 by NYJ at 10.55.           3-10NYJ 8         (1050) (Shotgun) Z. Wilson pass incomplete short middle to G. Wilson (J. Alexander).           4-24N716         (1005) B. Mam puns S. By ards to GB 26, Center T. Hennessy. Ann.Redgers to GB 34 for 8 yards (B. Echols).           Forent Bay Packer         Forent Bay C. Wilson, J. Dollion right gaurd to GB 30 for 6 yards (V. Curry, N. Shepherd).           2-44GB 30         0-240 (Shotgun) A. Dollion right gaurd to GB 30 for 6 yards (V. Curry, N. Shepherd).           2-44GB 30         0-240 (Shotgun) A. Dollion right gaurd to GB 30 for 6 yards (V. Curry, N. Shepherd).           2-44GB 30         0-240 (Shotgun) A. Dollion right gaurd to GB 30, RECOVERED by NYJ-L.Joyner at GB 34.           P1-10GB 34         (8-40) B. Italial right end to an OB 16 for 7 yards (D. Campbell).           2-44GB 30         6-300 B. Italial right end to GB 18 for 7 yards (D. Savage).           3-44GB 31         (550) (Shotgun) Z. Wilson pass incomplete short middle to C. Davis (D. Savage).           3-44GB 31         (550) (Shotgun) Z. Wilson pass i	1-16-NYJ 42		
3-9.97135         (11:50) (Shotgun) A.Rodgers ascled at NY14 4 for 9 yards (Rankina). NY1-Q.Williams vas injured during the play.           4-18.NY14         (11:06) P.OrDannell punts 36 yards to NY18, Center-J.Coce, out of bounds.           New York dets at II-52         Timeout #1 by NY1 at 10:55.           2-10.NY18         (10:55) (Shotgun) Z.Wilson pass incomplete short middle to G.Wilson to NY1 16 for 8 yards (D.Savage).           4-20.NY18         (10:05) (Shotgun) Z.Wilson pass short middle to G.Wilson to NY1 16 for 8 yards (D.Savage).           4-20.NY18         (10:09) B.Mam punts 58 yards to GB 26, Center-T.Hennesy. Am Rodgers to GB 34 for 8 yards (B.Echols).           Foreen Bay Packers         PEXALT 70 or GR-E-Wilson, Illegal Block Above the Waist, 10 yards, enforced at GB 34.           Green Bay Packers         0-204 (Olstogun) A.Dillon right gaurd to GB 30 for 6 yards (V.Curry; N.Shepherd).           2-4-GB 30         (8:46) (Shotgun) A.Dillon right gaurd to GB 30 for 7 yards (D.Campbell).           2-4-GB 30         (8:46) (Shotgun) A.Bodgers FUMBLES (Aborted) at GB 30, RECOVERED by NY1-Lloyner at GB 34.           New York Lets at E-4         (59) (Shotgun) Z.Wilson pass incomplete short middle to C.Davis (D.Savage).           2-1-GB 24         (6:59) (Shotgun) Z.Wilson pass incomplete deel for 1 yard (LRecwin E-2)           2-1-GB 25         (6:50) (Shotgun) Z.Wilson pass incomplete deel for 2 yards (Q.Williams).           2-1-GB 26         (6:50) (Shotgun) Z.Wilson pass incomplete deel for 2 yards (Q.Williams). <td>2-16-NYJ 42</td> <td>(12:13) (Shotgun) A.Rodgers pass short middle to R.Tonyan to NYJ 35 for 7 yards (J.Whitehead). NYJ-J.Franklin-Myers was injured during</td> <td>the</td>	2-16-NYJ 42	(12:13) (Shotgun) A.Rodgers pass short middle to R.Tonyan to NYJ 35 for 7 yards (J.Whitehead). NYJ-J.Franklin-Myers was injured during	the
New York Jets at 10:59       In 10 NY1 8       (10 59) (Shotgun) Z. Wilson pass incomplete short middle to G. Wilson (J. Alexander).	3-9-NYJ 35		
1-00-NY18         (10.59) (Shotgun) Z Wilson pass incomplete short middle to G.Wilson (J.Alexander).         Time Context W by NY1 at 10:55.           2-10-NY18         (10.55) Z Wilson pass incomplete short right.         IIIIIIIIIIIIIIIIIIIIIIIIIIIIIIIIIIII	4-18-NYJ 44	(11:06) P.O'Donnell punts 36 yards to NYJ 8, Center-J.Coco, out of bounds.	
Timeout #I by NYJ at 10:55.         2:10-NYJ 8       (10:55) Z. Wilson pass incomplete short right.         3:10-NYJ 8       (10:50) (Shotgun) Z. Wilson to GB 26, Center.T.Hennessy. Am.Rodgers to GB 34 for 8 yards (B.Echols).	New York Jets at 1	0:59	
2-10-NYJ 8       (0:55) Z.Wilson pass short middle to G.Wilson to NYJ 16 for 8 yards (D.Savage).       Image: Constraint of the state of t	1-10-NYJ 8	(10:59) (Shotgun) Z. Wilson pass incomplete short middle to G. Wilson (J. Alexander).	
3-10-NY18       (10.50) (Shotgun) Z. Wilson pass short middle to G. Wilson to NY116 for 8 yards (D. Savage).         4-2-NY116       (10.09) B. Mann punts 58 yards to GB 26, Center-T. Hennessy. Am. Rodgers to GB 34 for 8 yards (B. Echols). 		Timeout #1 by NYJ at 10:55.	
4-2-NY1 6       (10.09) B.Mam punts Sk yards to GB 26, Center-T. Hennessy. Am.Rodgers to GB 34 for K yards (B.Echols).         PENALTY on GB-E. Wilson, Illegal Block Above the Waist, 10 yards, enforced at GB 34.         Green Bay Packers at 19:00         1-10-GB 24       (10.00) (Shotgun) A.Dillon right guard to GB 30 for 6 yards (V.Curry; N.Shepherd).         2-4-GB 30       (9:24) (Shotgun) A.Dillon up the middle to GB 35 for 5 yards (Qu.Williams, C.Mosley).         3-1-GB 33       (8:46) (Shotgun) A.Rodgers FUMBLES (Aborted) at GB 30, RECOVERED by NYJ-LJoyner at GB 34.         New York Jets at 8:44       1-10-GB 34       (6:44) Br.Hall right tedle to GB 15 for 9 yards (J.Alexander, D.Campbell).       R2         1-10-GB 34       (6:45) Br.Hall op the middle to GB 15 for 9 yards (J.Alexander, D.Campbell).       R2         1-10-GB 18       (7:23) Br.Hall right end no do t GB 17 for 1 yard (J.Reed).       R2         2-9-GB 17       (6:45) Br.Hall op the middle to GB 14 for 3 yards (A.Amos).       S-6GB 14       (5:59) (Shotgun) Z.Wilson pass incomplets short middle to C.Davis (D.Savage).       +6-GB 14       (5:50) G.Zuertein 32 yard field goal is GOOD, Center-T.Hennessy, Holder-B.Mann.       To Charles 5       S/S (Shotgun) A.Rodgers pass incomplete deep left to R.Doubs.       2-1-GB 25       (5:40) (Shotgun) A.Rodgers pass incomplete deep left to R.Doubs.       2-1-GC 15       S/S (Shotgun) A.Rodgers pass short right to R.Tonyan to GB 31 for 6 yards (Qu.Williams).       3-4-GB 31       (5:06) (Shotgun) A.Rodgers pass short right to R.Tony	2-10-NYJ 8	(10:55) Z.Wilson pass incomplete short right.	
PENLITY on GB-E. Wilson, Illegal Block Above the Waist, ID yards, enforced at GB 34.         Green Bay Packers >t 10:00         1-10-GB 24       (10:00) (Shotgun) A.Dillon right guard to GB 30 for 6 yards (V.Curry; N.Shepherd).         2-4-GB 30       (9:24) (Shotgun) A.Dillon up the middle to GB 33 for 3 yards (Qu.Williams, C.Mosley).         3-1-GB 33       (8:46) (Shotgun) A.Rodgers FUMBLES (Abored) at GB 30, RECOVERED by NYJ-L.Joyner at GB 34.         New York Jets at 8:44         1-10-GB 34       (8:44) Br.Hall right tackle to GB 25 for 9 yards (J.Alexander, D.Campbell).       R2         2-1-GB 25       (8:08) Br.Hall up the middle to GB 18 for 7 yards (D.Campbell).       R2         1-10-GB 18       (7:23) Br.Hall right end ran ob at GB 17 for 1 yard (J.Reed).       R2         2-9-GB 17       (6:45) Br.Hall wight end ran ob at GB 17 for 1 yard (J.Reed).       R2         2-4-GB 14       (5:59) (S.Dugun) Z.Wilson pass incomplete short middle to C.Davis (D.Savage).       4-6-GB 14       (5:59) (S.Dugun) Z.Wilson pass incomplete short middle to C.Davis (D.Savage).         4-6-GB 14       (5:59) (S.Dugun) A.Rodgers pass incomplete short middle to C.Davis (D.Savage).       1-10-GB 25       (5:40) (Shotgun) A.Rodgers pass short right to R.Tonyan pushed ob at GB 47 for 1 yard (J.Whitehead) [Q.Williams].       9-10-GB 25       (5:40) (Shotgun) A.Rodgers pass short right to R.Tonyan pushed ob at GB 47 for 1 yards (J.Whitehead) [Q.Williams].       9-4-GB 24       (-4:28) (Shotgun) A.Ro	3-10-NYJ 8	(10:50) (Shotgun) Z. Wilson pass short middle to G. Wilson to NYJ 16 for 8 yards (D.Savage).	
New Yorkers # U+00           1-10-GB 24         (1000) (Shotgun) A.Dillon right guard to GB 30 for 6 yards (V.Curry; N.Shepherd).         2-4GB 30         (9:24) (Shotgun) A.Dillon up the middle to GB 33 for 3 yards (Qu.Williams, C.Mosley).         3-1GB 33         (8:6) (Shotgun) A.Rodgers FUBALES (Aborted) at GB 30, RECOVERED by NYJ-LJoyner at GB 34.           New York Lets at 8-44         [1-10-GB 34         (8:44) Br.Hall right tackle to GB 25 for 9 yards (J.Alexander, D.Campbell).         R2           2-1-GB 25         (8:68) Br.Hall up the middle to GB 18 for 7 yards (D.Campbell).         R2           2-1-GB 26         (6:58) Br.Hall right end no bat GB 17 for 1 yard (J.Reed).         R2           2-1-GB 25         (6:50) Stotgun) Z.Wilson pass incomplete short middle to CDavis (D.Savage).         4-6-GB 14         (559) (Stotgun) Z.Wilson pass incomplete short middle to CDavis (D.Savage).         4-6-GB 14         (559) (Stotgun) Z.Wilson pass incomplete short middle to CDavis (D.Savage).         1-10-CB 25         (5:40) (Shotgun) A.Rodgers pass incomplete short middle to CDavis (D.Savage).         1-10-CB 25         (5:40) (Shotgun) A.Rodgers pass incomplete deep left to R.Doubs.         1-10-CB 25         (5:40) (Shotgun) A.Rodgers pass incomplete deep left to R.Doubs.         1-10-CB 25         (5:40) (Shotgun) A.Rodgers pass short right to R.Tonyan to GB 31 for 6 yards (Q.Williams).         93           1-10-GB 25         (5:40) (Shotgun) A.Rodgers pass short right to R.Tonyan to GB 31 for 6 yards (Q.Williams).         93         1-10-CB 26 <t< td=""><td>4-2-NYJ 16</td><td>(10:09) B.Mann punts 58 yards to GB 26, Center-T.Hennessy. Am.Rodgers to GB 34 for 8 yards (B.Echols).</td><td></td></t<>	4-2-NYJ 16	(10:09) B.Mann punts 58 yards to GB 26, Center-T.Hennessy. Am.Rodgers to GB 34 for 8 yards (B.Echols).	
1-10-GP24       (10:00) (Shotgun) A.Dillon right guard to GB 30 for 6 yards (V.Curry; N.Shepherd).       1         2-4-GB 30       (9:24) (Shotgun) A.Dillon up the middle to GB 33 for 3 yards (Qu.Williams, C.Mosley).       3-1-GB 33       (8:46) (Shotgun) A.Rodgers FUMBLES (Aborted) at GB 30, RECOVERED by NY1-LJoyner at GB 34.         New York Jets at 8:44       I-10-GB 34       (8:44) Br.Hall right tackle to GB 25 for 9 yards (J.Alexander, D.Campbell).       R2         2-1-GB 25       (8:08) Br.Hall up the middle to GB 18 for 7 yards (D.Campbell).       R2         2-1-GB 25       (8:08) Br.Hall right end ran ob at GB 17 for 1 yard (J.Reed).       R2         2-9-GB 17       (6:45) Br.Hall right end ran ob at GB 17 for 1 yard (J.Reed).       Sigma 10 (Sigma) Z.Wilson pass incomplete short middle to C.Davis (D.Savage).         3-6-GB 14       (5:59) (Shotgun) Z.Wilson pass incomplete short middle to C.Davis (D.Savage).       Sigma 10 (Sigma 10		PENALTY on GB-E. Wilson, Illegal Block Above the Waist, 10 yards, enforced at GB 34.	
2-4-GB 30       (9:24) (Shotgun) A.Dillon up the middle to GB 33 for 3 yards (Qu.Williams, C.Mosley).         3-1-GB 33       (8:46) (Shotgun) A.Rodgers FUMBLES (Aborted) at GB 30, RECOVERED by NYJ-L.Joyner at GB 34.         New York Jets at 8:44       I-10-GB 34       (8:44) Br.Hall right tackle to GB 25 for 9 yards (J.Alexander, D.Campbell).       R2         2-1-GB 25       (8:08) Br.Hall up the middle to GB 18 for 7 yard (J.Reed).       R2         2-9-GB 17       (6:45) Br.Hall right end ran ob at GB 17 for 1 yard (J.Reed).       R2         2-9-GB 14       (5:59) (Shotgun) Z.Wilson pass incomplete short middle to C.Davis (D.Savage).       4-6-GB 14       (5:59) (Shotgun) Z.Wilson pass incomplete short middle to C.Davis (D.Savage).         4-6-GB 14       (5:50) (Shotgun) A.Wilson pass incomplete short middle to C.Davis (D.Savage).       GE       GE/GE/GE/GE/GE/GE/GE/GE/GE/GE/GE/GE/GE/G	Green Bay Packers	s at 10:00	
3-1-GB 33(8:46) (Shotgun) A.Rodgers FUMBLES (Aborted) at GB 30, RECOVERED by NYJ-LJoyner at GB 34.New York Jets at 8:441-10-GB 34(8:44) Br.Hall right tackle to GB 25 for 9 yards (J.Alexander, D.Campbell).R22-1-GB 25(8:08) Br.Hall up the middle to GB 15 for 7 yards (D.Campbell).R21-10-GB 18(7:23) Br.Hall right end ran ob at GB 17 for 1 yard (J.Reed).R22-9-GB 17(6:45) Br.Hall right end ran ob at GB 17 for 1 yard (J.Reed).R33-6-GB 14(5:50) (Sobrgun) Z.Wilson pass incomplete short middle to CDavis (D.Savage).4-6-GB 14(5:50) (Sobrgun) Z.Wilson pass incomplete short middle to CDavis (D.Savage).4-6-GB 14(5:50) (Sobrgun) Z.Wilson pass incomplete short middle to CDavis (D.Savage).4-6-GB 14(5:50) (Sobrgun) Z.Wilson pass incomplete short middle to CDavis (D.Savage).6Z-uerlein kicks 65 yards/rem NYJ 35 to end zone, Touchback.NYJ 3 GB 0, 6 plays, 20 yards, 2:58 drive, 9:14 elapsed6Z-uerlein kicks 65 yards/rem NYJ 35 to end zone, Touchback.Storeen Bay Packers #5:461-10-GB 25(5:40) (Shotgun) A.Rodgers pass incomplete deep left to R.Doubs.932-10-GB 13(5:06) (Shotgun) A.Rodgers pass short right to R.Tonyan to GB 31 for 6 yards (Qu.Williams).933-4-GB 31(5:06) (Shotgun) A.Rodgers pass short left to A.Dillon to NYJ 45 for 1 yard (J.Whitehead) [Q.Williams].P31-10-GB 42(4:28) (Shotgun) A.Douges pass short left to A.Dillon to NYJ 46 for 1 yard (J.Whitehead; C.Mosley).4.3-NY1462-9-GB 48(3:47) (Shotgun) A.Rodgers pass short left to A.Dillon to NYJ 46 for 1 yard (J.Whitehead; C.Mosley).3.4-NY1462-9-GB 48(3:47	1-10-GB 24	(10:00) (Shotgun) A.Dillon right guard to GB 30 for 6 yards (V.Curry; N.Shepherd).	
New York Jets at 8:44       I-10-GB 34       (8:44) Br.Hall right tackle to GB 25 for 9 yards (J.Alexander, D.Campbell).       R2         2-1-GB 25       (8:08) Br.Hall up the middle to GB 18 for 7 yards (D.Campbell).       R2         1-10-GB 18       (7:23) Br.Hall right end ran ob at GB 17 for 1 yard (J.Reed).       R2         2-9-GB 17       (6:45) Br.Hall right end to GB 14 for 3 yards (A.Amos).       3-6-GB 14       (5:59) (Shotgun) Z.Wilson pass incomplete short middle to C.Davis (D.Savage).       4-6-GB 14       (5:50) G.Zuerlein 32 yard field goal is GOOD, Center-T.Hennessy, Holder-B.Mann.       NYJ 3 GB 0, 6 plays, 20 yards, 2:58 drive, 9:14 clapsed       G.Zuerlein kicks 65 yards from NYJ 35 to end zone, Touchback.         Green Bay Packers at 5:46       1-10-GB 25       (5:40) (Shotgun) A.Rodgers pass incomplete deep left to R.Doubs.       P3         2-10-GB 25       (5:40) (Shotgun) A.Rodgers pass incomplete deep left to R.Doubs.       P3         2-10-GB 25       (5:40) (Shotgun) A.Rodgers pass short right to R.Tonyan to GB 31 for 6 yards (Qu.Williams).       P3         1-10-GB 47       (4:28) (Shotgun) A.Jones up the middle to NYJ 47 for 5 yards (V.Curry).       P3         2-9-GB 48       (3:47) (Shotgun) A.Rodgers pass incomplete deep right to R.Doubs.       P3         2-9-GB 48       (3:47) (Shotgun) A.Rodgers pass incomplete deep right to R.Doubs.       P3         2-9-GB 48       (3:47) (Shotgun) A.Rodgers pass incomplete deep right to R.Doubs.       P3<	2-4-GB 30	(9:24) (Shotgun) A.Dillon up the middle to GB 33 for 3 yards (Qu.Williams, C.Mosley).	
1-10-GB 34(8:44) Br.Hall right tackle to GB 25 for 9 yards (J.Alexander, D.Campbell).R22-1-GB 25(8:08) Br.Hall up the middle to GB 18 for 7 yards (D.Campbell).R21-10-GB 18(7:23) Br.Hall right end ran ob at GB 17 for 1 yard (J.Reed).12-9-GB 17(6:45) Br.Hall right end to GB 14 for 3 yards (A.Amos).3-6-CB 14(5:59) (Shotgun) Z.Wilson pass incomplete short middle to C.Davis (D.Savage).3-6-CB 14(5:59) (Shotgun) Z.Wilson pass incomplete short middle to C.Davis (D.Savage).114-6-CB 14(5:59) (Shotgun) Z.Wilson pass incomplete short middle to C.Davis (D.Savage).11NYJ 3 GB 0, 6 plays, 20 yards, 2:58 drive, 9:14 elapsedCurretin kicks 65 yards (m NYJ 35 to end zone, Touchback.Curretin Bay Packers + 5+1-10-GB 25(5:40) (Shotgun) A.Rodgers pass incomplete deep left to R.Doubs.932-10-GB 25(5:40) (Shotgun) A.Rodgers pass short right to R.Tonyan to GB 31 for 6 yards (Qu.Williams).933-4-GB 31(5:06) (Shotgun) A.Rodgers pass short legt to R.Tonyan pushed ob at GB 47 for 16 yards (J.Whitehead) [Q.Williams].P31-10-GB 27(4:28) (Shotgun) A.Rodgers pass short legt to R.Tonyan pushed ob at GB 47 for 16 yards (J.Whitehead) [Q.Williams].P32-9-GB 48(3:47) (Shotgun) A.Rodgers pass short legt to A.Dillon to NYJ 46 for 1 yard (V.Curry).4-NYJ 47(3:07) (Shotgun) A.Rodgers pass short legt to A.Dillon to NYJ 46 for 1 yard (J.Whitehead; C.Mosley).4-NYJ 47(3:07) (Shotgun) A.Rodgers pass short legt to R.Doubs.R3Torv-WrizI-10-GB 41(2:20) Br.Hall lef	3-1-GB 33	(8:46) (Shotgun) A.Rodgers FUMBLES (Aborted) at GB 30, RECOVERED by NYJ-L.Joyner at GB 34.	
2-1-GB 25(8:08) Br.Hall up the middle to GB 18 for 7 yards (D.Campbell).R21-10-GB 18(7:23) Br.Hall right end ran ob at GB 17 for 1 yard (J.Reed).2-9-GB 17(6:45) Br.Hall right end to GB 14 for 3 yards (A.Amos).3-6-GB 14(5:59) (Shotgun) Z.Wilson pass incomplete short middle to C.Davis (D.Savage).4-6-GB 14(5:59) (Shotgun) Z.Wilson pass incomplete short middle to C.Davis (D.Savage).4-6-GB 14(5:59) G.Zuerlein 32 yard field goal is GOOD, Center-T.Hennessy, Holder-B.Mann.NJ 3 GB 0, 6 plays, 20 yards, 2:58 drive, 9:14 elapsedG.Zuerlein kicks 65 yards from NYJ 35 to end zone, Touchback.Green Bay Packers at 5:461-10-GB 25(5:40) (Shotgun) A.Rodgers pass incomplete deep left to R.Doubs.2-10-GB 25(5:40) (Shotgun) A.Rodgers pass short right to R.Tonyan to GB 31 for 6 yards (Qu.Williams).3-4-GB 31(5:06) (Shotgun) A.Rodgers pass short right to R.Tonyan pushed ob at GB 47 for 16 yards (J.Whitehead) [Q.Williams].2-9-GB 48(3:47) (Shotgun) A.Lollon up the middle to NJ 47 for 5 yards (V.Curry).3-4-NYJ 47(3:07) (Shotgun) A.Rodgers pass short left to A.Dillon to NYJ 46 for 1 yard (J.Whitehead; C.Mosley).4-3-NYJ 46(2:24) (Shotgun) A.Rodgers pass incomplete deep right to R.Doubs.New York Jets at 2:201-10-GB 43(2:00) (Shotgun) Z.Wilson pass short right to B.Hall to GB 41 for 2 yards (P.Smith, Q.Walker).1-10-GB 41(2:00) (Shotgun) Z.Wilson pass short right to B.Hall to GB 43 for 11 yards (J.Alexander).1-10-GB 41(2:20) Br.Hall left end pushed ob at GB 43 for 11 yards (Q.Walker).2-8-GB 41(1:02) Shotgun) Z.Wilson pass short right to B.Hall to GB	New York Jets at 8	:44	
1-10-GB 18       (7:23) Br.Hall right end ran ob at GB 17 for 1 yard (J.Reed).         2-9-GB 17       (6:45) Br.Hall right end to GB 14 for 3 yards (A.Amos).         3-6-GB 14       (5:59) (Shotgun) Z.Wilson pass incomplete short middle to C.Davis (D.Savage).         4-6-GB 14       (5:50) G.Zuerlein 32 yard field goal is GOOD, Center-T.Hennessy, Holder-B.Mann.         Image: Comparison of the start of	1-10-GB 34	(8:44) Br.Hall right tackle to GB 25 for 9 yards (J.Alexander, D.Campbell).	
2-9-GB 17       (6:45) Br.Hall right end to GB 14 for 3 yards (A.Anos).         3-6-GB 14       (5:59) (Shotgun) Z.Wilson pass incomplete short middle to C.Davis (D.Savage).         4-6-GB 14       (5:50) G.Zuerlein 32 yard field goal is GOOD, Center-T.Hennessy, Holder-B.Mann.         NYJ 3 GB 0, 6 plays, 20 yards, 2:58 drive, 9:14 elapsed         G.Zuerlein kicks 65 yards from NYJ 35 to end zone, Touchback.         Geren Bay Packers at 5:46         1-10-GB 25       (5:40) (Shotgun) A.Rodgers pass incomplete deep left to R.Doubs.         2-10-GB 25       (5:40) (Shotgun) A.Rodgers pass short right to R.Tonyan to GB 31 for 6 yards (Qu.Williams).       P3         1-10-GB 25       (5:40) (Shotgun) A.Rodgers pass deep right to R.Tonyan pushed ob at GB 47 for 16 yards (J.Whitehead) [Q.Williams].       P3         1-10-GB 47       (4:28) (Shotgun) A.Doles up the middle to NYJ 47 for 5 yards (V.Curry).       3-4-GR 34       (3:47) (Shotgun) A.Rodgers pass short left to A.Dillon to NYJ 46 for 1 yard (J.Whitehead; C.Mosley).       4-3-NYJ 47       (3:07) (Shotgun) A.Rodgers pass short left to A.Dillon to NYJ 46 for 1 yard (J.Whitehead; C.Mosley).       4-3-NYJ 45       (2:20) Br.Hall left end pushed ob at GB 43 for 11 yards (Q.Walker).       R3         ThoNYJ 46       (2:20) Br.Hall left end pushed ob at GB 43 for 11 yards (Q.Walker).       R3         ThoNYJ 46       (2:20) Br.Hall left end pushed ob at GB 43 for 11 yards (Q.Walker).       R3      <	2-1-GB 25	(8:08) Br.Hall up the middle to GB 18 for 7 yards (D.Campbell).	R2
3-6-GB 14       (5:59) (Shotgun) Z.Wilson pass incomplete short middle to C.Davis (D.Savage).         4-6-GB 14       (5:50) G.Zuerlein 32 yard field goal is GOOD, Center-T.Hennessy, Holder-B.Mann.         NYJ 3 GB 0, 6 plays, 20 yards, 2:58 drive, 9:14 elapsed         G.Zuerlein kicks 65 yards from NYJ 35 to end zone, Touchback.       Green Bay Packers at 5:46         1-10-GB 25       (5:46) (Shotgun) A.Rodgers pass incomplete deep left to R.Doubs.         2-10-GB 25       (5:40) (Shotgun) A.Rodgers pass short right to R.Tonyan to GB 31 for 6 yards (Qu.Williams).         3-4-GB 31       (5:06) (Shotgun) A.Rodgers pass deep right to R.Tonyan pushed ob at GB 47 for 16 yards (J.Whitehead) [Q.Williams].       P3         1-10-GB 47       (4:28) (Shotgun) A.Rodgers pass deep right to R.Tonyan pushed ob at GB 47 for 16 yards (J.Whitehead) [Q.Williams].       P3         1-10-GB 43       (3:47) (Shotgun) A.Rodgers pass short left to A.Dillon to NYJ 47 for 5 yards (V.Curry).       3-4-NYJ 47       (3:07) (Shotgun) A.Rodgers pass short left to A.Dillon to NYJ 46 for 1 yard (J.Whitehead; C.Mosley).       4-3-NYJ 46       (2:20) (Shotgun) A.Rodgers pass incomplete deep right to R.Doubs.       New York Jets at 2:20       New York Jets at 2:20       Norther approximation on YJ 46 for 1 yards (Q.Walker).       R3         Two-Minute Warning       1-10-GB 43       (2:00) (Shotgun) Z.Wilson pass short right to B: Hall to GB 41 for 2 yards (P.Smith, Q.Walker).       R3         2-8-GB 41       (1:023) (Shotgun) Z.Wilson pass short right to	1-10-GB 18	(7:23) Br.Hall right end ran ob at GB 17 for 1 yard (J.Reed).	
4-6-GB 14       (5:50) G.Zuerlein 32 yard field goal is GOOD, Center-T.Hennessy, Holder-B.Mann.         I       NYJ 3 GB 0, 6 plays, 20 yards, 2:58 drive, 9:14 elapsed         G.Zuerlein kicks 65 yards from NYJ 35 to end zone, Touchback.       Image: Comparison of the temperature of temperature of the temperature of temperature	2-9-GB 17	(6:45) Br.Hall right end to GB 14 for 3 yards (A.Amos).	
NYJ 3 GB 0, 6 plays, 20 yards, 2:58 drive, 9:14 elapsed         G.Zuerlein kicks 65 yards from NYJ 35 to end zone, Touchback.         Green Bay Packers at 5:46         1-10-GB 25       (5:46) (Shotgun) A.Rodgers pass incomplete deep left to R.Doubs.         2-10-GB 25       (5:40) (Shotgun) A.Rodgers pass short right to R.Tonyan to GB 31 for 6 yards (Qu.Williams).         3-4-GB 31       (5:06) (Shotgun) A.Rodgers pass deep right to R.Tonyan pushed ob at GB 47 for 16 yards (J.Whitehead) [Q.Williams].       P3         1-10-GB 47       (4:28) (Shotgun) A.Jones up the middle to GB 48 for 1 yard (C.Mosley, M.Clemons).       P3         2-9-GB 48       (3:47) (Shotgun) A.Bodgers pass short left to A.Dillon to NYJ 46 for 1 yard (J.Whitehead; C.Mosley).       P3         3-4-NYJ 47       (3:07) (Shotgun) A.Rodgers pass incomplete deep right to R.Doubs.       P3         4-3-NYJ 46       (2:24) (Shotgun) A.Rodgers pass incomplete deep right to R.Doubs.       P3         4-10-NYJ 46       (2:24) (Shotgun) A.Rodgers pass incomplete deep right to R.Doubs.       P3         New York Jets at 2:20         1-10-NYJ 46       (2:20) Br.Hall left end pushed ob at GB 43 for 11 yards (Q.Walker).       P3         1-10-NYJ 46       (2:20) Shotgun) Z.Wilson pass short right to B.Hall to GB 41 for 2 yards (P.Smith, Q.Walker).       P3         1-10-GB 43       (2:00) (Shotgun) Z.Wilson pass short right to B.Berrios to GB 35 for 6 yards (J.Alexander).	3-6-GB 14	(5:59) (Shotgun) Z.Wilson pass incomplete short middle to C.Davis (D.Savage).	
G.Zuerlein kicks 65 yards from NYJ 35 to end zone, Touchback.         Green Bay Packers # 5:46         1-10-GB 25       (5:46) (Shotgun) A.Rodgers pass incomplete deep left to R.Doubs.         2-10-GB 25       (5:40) (Shotgun) A.Rodgers pass short right to R.Tonyan to GB 31 for 6 yards (Qu.Williams).         3-4-GB 31       (5:06) (Shotgun) A.Rodgers pass short right to R.Tonyan pushed ob at GB 47 for 16 yards (J.Whitehead) [Q.Williams].       P3         1-10-GB 47       (4:28) (Shotgun) A.Jones up the middle to GB 48 for 1 yard (C.Mosley, M.Clemons).       P3         2-9-GB 48       (3:47) (Shotgun) A.Jonilon up the middle to NYJ 47 for 5 yards (V.Curry).       P3         3-4-NYJ 47       (3:07) (Shotgun) A.Rodgers pass short left to A.Dillon to NYJ 46 for 1 yard (J.Whitehead; C.Mosley).       P3         4-3-NYJ 46       (2:24) (Shotgun) A.Rodgers pass incomplete deep right to R.Doubs.       P3         New York Jets at 2:20       For Hall left end pushed ob at GB 43 for 11 yards (Q.Walker).       P3         1-10-GB 43       (2:00) (Shotgun) Z.Wilson pass short right to B.Hall to GB 41 for 2 yards (P.Smith, Q.Walker).       P3         1-10-GB 43       (2:00) (Shotgun) Z.Wilson pass short right to B.Berrios to GB 35 for 6 yards (J.Alexander).       P3	4-6-GB 14	(5:50) G.Zuerlein 32 yard field goal is GOOD, Center-T.Hennessy, Holder-B.Mann.	
I - In-GB 2 site (Shotgun) A.Rodgers pass incomplet deep left to R.Doubs.           2-10-GB 25         (Si-G) (Shotgun) A.Rodgers pass short right to R.Tonyan to GB 31 for 6 yards (Qu.Williams).         P3           3-4-GB 31         (Si-G) (Shotgun) A.Rodgers pass short right to R.Tonyan pushed ob at GB 47 for 16 yards (J.Whitehead) [Q.Williams].         P3 <u>1-10-GB 47</u> (4:28) (Shotgun) A.Jones up the middle to GB 48 for 1 yard (C.Mosley, M.Clemons).         P3 <u>2-9-GB 48</u> (3:47) (Shotgun) A.Jonilon up the middle to NYJ 47 for 5 yards (V.Curry).         P3 <u>4-3-YJ 46</u> (3:07) (Shotgun) A.Rodgers pass short left to A.Dillon to NYJ 46 for 1 yard (J.Whitehead; C.Mosley).         P3 <u>4-3-YJ 46</u> (2:Us(hangun) A.Rodgers pass short left to A.Dillon to NYJ 46 for 1 yard (J.Whitehead; C.Mosley).         P3 <u>4-3-YJ 45</u> (2:Us(hangun) A.Rodgers pass short left to A.Dillon to NYJ 46 for 1 yard (J.Whitehead; C.Mosley).         P3 <u>4-3-YJ 45</u> (2:Us(hangun) A.Rodgers pass short left to A.Dillon to NYJ 46 for 1 yards (J.Whitehead; C.Mosley).         P3 <u>1-10-GB 41</u> (2:D) R-Ind I ten dp tushed ob at GB 43 for 11 yards (Q.Walker).         P3 <u>1-10-GB 41</u> (2:D) R-Ind I ten dp tushed ob at GB 41 for 12 yards (P.Smith, Q.Walker).         P3 <u>1-10-GB 41</u> (2:O) (Shotgun) Z.Wilson pass short right to B.Berrios to GB 35 for 6 yards (J.Alexander).         P3 </th <th></th> <th>NYJ 3 GB 0, 6 plays, 20 yards, 2:58 drive, 9:14 elapsed</th> <th></th>		NYJ 3 GB 0, 6 plays, 20 yards, 2:58 drive, 9:14 elapsed	
1-10-GB 25       (5:60) (Shotgun) A.Rodgers pass incomplete deep left to R.Doubs.         2-10-GB 25       (5:40) (Shotgun) A.Rodgers pass short right to R.Tonyan to GB 31 for 6 yards (Qu.Williams).       P3         3-4-GB 31       (5:06) (Shotgun) A.Rodgers pass deep right to R.Tonyan pushed ob at GB 47 for 16 yards (J.Whitehead) [Q.Williams].       P3         1-10-GB 47       (4:28) (Shotgun) A.Jones up the middle to GB 48 for 1 yard (C.Mosley, M.Clemons).       P3         2-9-GB 48       (3:47) (Shotgun) A.Doillon up the middle to NYJ 47 for 5 yards (V.Curry).       A-NYJ 46         3-4-NYJ 47       (3:07) (Shotgun) A.Rodgers pass short left to A.Dillon to NYJ 46 for 1 yard (J.Whitehead; C.Mosley).       Homosoff         4-3-NYJ 46       (2:24) (Shotgun) A.Rodgers pass incomplete deep right to R.Doubs.       R3         Twe-Wrext Jett 2:         1-10-GB 43       (2:20) B.Hall left end pushed ob at GB 43 for 11 yards (Q.Walker).       R3         Twe-Write Warris         1-10-GB 41       (2:00) (Shotgun) Z.Wilson pass short right to B.Hall to GB 41 for 2 yards (P.Smith, Q.Walker).       R3         1-10-GB 41       (2:32) (Shotgun) Z.Wilson pass short middle to B.Berrios to GB 35 for 6 yards (J.Alexander).       K3	G.Zuerlein kicks 65	yards from NYJ 35 to end zone, Touchback.	
2-10-GB 25       (5:40) (Shotgun) A.Rodgers pass short right to R.Tonyan to GB 31 for 6 yards (Qu.Williams).       P3         3-4-GB 31       (5:06) (Shotgun) A.Rodgers pass deep right to R.Tonyan pushed ob at GB 47 for 16 yards (J.Whitehead) [Q.Williams].       P3         1-10-GB 47       (4:28) (Shotgun) A.Jones up the middle to GB 48 for 1 yard (C.Mosley, M.Clemons).       P3         2-9-GB 48       (3:47) (Shotgun) A.Jones up the middle to NYJ 47 for 5 yards (V.Curry).       P3         3-4-NYJ 47       (3:07) (Shotgun) A.Rodgers pass short left to A.Dillon to NYJ 46 for 1 yard (J.Whitehead; C.Mosley).       P4         4-3-NYJ 46       (2:24) (Shotgun) A.Rodgers pass incomplete deep right to R.Doubs.       P3         New York Jets at 2:20         1-10-NYJ 46       (2:20) Br.Hall left end pushed ob at GB 43 for 11 yards (Q.Walker).       R3         Two-Minute Warning       1-10-GB 43       (2:00) (Shotgun) Z.Wilson pass short right to Br.Hall to GB 41 for 2 yards (P.Smith, Q.Walker).       R3         2-8-GB 41       (1:23) (Shotgun) Z.Wilson pass short indid to 0 B.Berrios to GB 35 for 6 yards (J.Alexander).       P3	Green Bay Packers	s at 5:46	
3-4-GB 31       (5:06) (Shotgun) A.Rodgers pass deep right to R.Tonyan pushed ob at GB 47 for 16 yards (J.Whitehead) [Q.Williams].       P3         1-10-GB 47       (4:28) (Shotgun) A.Jones up the middle to GB 48 for 1 yard (C.Mosley, M.Clemons).       P3         2-9-GB 48       (3:47) (Shotgun) A.Doilen up the middle to NYJ 47 for 5 yards (V.Curry).       P3         3-4-NYJ 47       (3:07) (Shotgun) A.Rodgers pass short left to A.Dillon to NYJ 46 for 1 yard (J.Whitehead; C.Mosley).       P3         4-3-NYJ 46       (2:24) (Shotgun) A.Rodgers pass incomplete deep right to R.Doubs.       P3         New York Jets at 2:20         1-10-NYJ 46       (2:20) Br.Hall left end pushed ob at GB 43 for 11 yards (Q.Walker).       R3         Two-Minute Warning       1-10-GB 43       (2:00) (Shotgun) Z.Wilson pass short right to Br.Hall to GB 41 for 2 yards (P.Smith, Q.Walker).       R3         2-8-GB 41       (1:23) (Shotgun) Z.Wilson pass short middle to B.Berrios to GB 35 for 6 yards (J.Alexander).       P3	1-10-GB 25	(5:46) (Shotgun) A.Rodgers pass incomplete deep left to R.Doubs.	
1-10-GB 47       (4:28) (Shotgun) A.Jones up the middle to GB 48 for 1 yard (C.Mosley, M.Clemons).         2-9-GB 48       (3:47) (Shotgun) A.Dillon up the middle to NYJ 47 for 5 yards (V.Curry).         3-4-NYJ 47       (3:07) (Shotgun) A.Rodgers pass short left to A.Dillon to NYJ 46 for 1 yard (J.Whitehead; C.Mosley).         4-3-NYJ 46       (2:24) (Shotgun) A.Rodgers pass incomplete deep right to R.Doubs.         New York Jets at 2:20         1-10-NYJ 46       (2:20) Br.Hall left end pushed ob at GB 43 for 11 yards (Q.Walker).       R3         Two-Minute Warning       1-10-GB 43       (2:00) (Shotgun) Z.Wilson pass short right to Br.Hall to GB 41 for 2 yards (P.Smith, Q.Walker).       2-8-GB 41         2-8-GB 41       (1:23) (Shotgun) Z.Wilson pass short middle to B.Berrios to GB 35 for 6 yards (J.Alexander).       1-10-XIII AIR AIR AIR AIR AIR AIR AIR AIR AIR	2-10-GB 25	(5:40) (Shotgun) A.Rodgers pass short right to R.Tonyan to GB 31 for 6 yards (Qu.Williams).	
2-9-GB 48       (3:47) (Shotgun) A.Dillon up the middle to NYJ 47 for 5 yards (V.Curry).         3-4-NYJ 47       (3:07) (Shotgun) A.Rodgers pass short left to A.Dillon to NYJ 46 for 1 yard (J.Whitehead; C.Mosley).         4-3-NYJ 46       (2:24) (Shotgun) A.Rodgers pass incomplete deep right to R.Doubs.         New York Jets at 2:20         1-10-NYJ 46       (2:20) Br.Hall left end pushed ob at GB 43 for 11 yards (Q.Walker).       R3         Two-Minute Warning       1-10-GB 43       (2:00) (Shotgun) Z.Wilson pass short right to Br.Hall to GB 41 for 2 yards (P.Smith, Q.Walker).       2-8-GB 41         2-8-GB 41       (1:23) (Shotgun) Z.Wilson pass short middle to B.Berrios to GB 35 for 6 yards (J.Alexander).       1-10-10-10-10-10-10-10-10-10-10-10-10-10	3-4-GB 31	(5:06) (Shotgun) A.Rodgers pass deep right to R.Tonyan pushed ob at GB 47 for 16 yards (J.Whitehead) [Q.Williams].	P3
3-4-NYJ 47     (3:07) (Shotgun) A.Rodgers pass short left to A.Dillon to NYJ 46 for 1 yard (J.Whitehead; C.Mosley).       4-3-NYJ 46     (2:24) (Shotgun) A.Rodgers pass incomplete deep right to R.Doubs.       New York Jets at 2:20       1-10-NYJ 46     (2:20) Br.Hall left end pushed ob at GB 43 for 11 yards (Q.Walker).     R3       Two-Minute Warning     1-10-GB 43     (2:00) (Shotgun) Z.Wilson pass short right to Br.Hall to GB 41 for 2 yards (P.Smith, Q.Walker).     R3       2-8-GB 41     (1:23) (Shotgun) Z.Wilson pass short middle to B.Berrios to GB 35 for 6 yards (J.Alexander).     1-10-XB 42	1-10-GB 47	(4:28) (Shotgun) A.Jones up the middle to GB 48 for 1 yard (C.Mosley, M.Clemons).	
4.3-NYJ 46       (2:24) (Shotgun) A.Rodgers pass incomplete deep right to R.Doubs.         New York Jets at 2:20       I-10-NYJ 46       (2:20) Br.Hall left end pushed ob at GB 43 for 11 yards (Q.Walker).       R3         1-10-NYJ 46       (2:20) Shr.Hall left end pushed ob at GB 43 for 11 yards (Q.Walker).       R3         Two-Minute Warning       (2:00) (Shotgun) Z.Wilson pass short right to Br.Hall to GB 41 for 2 yards (P.Smith, Q.Walker).       2-8-GB 41         2-8-GB 41       (1:23) (Shotgun) Z.Wilson pass short middle to B.Berrios to GB 35 for 6 yards (J.Alexander).       (1:23) (Shotgun) Z.Wilson pass short middle to B.Berrios to GB 35 for 6 yards (J.Alexander).	2-9-GB 48	(3:47) (Shotgun) A.Dillon up the middle to NYJ 47 for 5 yards (V.Curry).	
New York Jets at 2:20     R3       1-10-NYJ 46     (2:20) Br.Hall left end pushed ob at GB 43 for 11 yards (Q.Walker).     R3       Two-Minute Warning     1-10-GB 43     (2:00) (Shotgun) Z.Wilson pass short right to Br.Hall to GB 41 for 2 yards (P.Smith, Q.Walker).       2-8-GB 41     (1:23) (Shotgun) Z.Wilson pass short niddle to B.Berrios to GB 35 for 6 yards (J.Alexander).	3-4-NYJ 47	(3:07) (Shotgun) A.Rodgers pass short left to A.Dillon to NYJ 46 for 1 yard (J.Whitehead; C.Mosley).	
1-10-NYJ 46         (2:20) Br.Hall left end pushed ob at GB 43 for 11 yards (Q.Walker).         R3           Two-Minute Warring	4-3-NYJ 46	(2:24) (Shotgun) A.Rodgers pass incomplete deep right to R.Doubs.	
Two-Minute Warning <u>1-10-GB 43</u> (2:00) (Shotgun) Z.Wilson pass short right to Br.Hall to GB 41 for 2 yards (P.Smith, Q.Walker).         2-8-GB 41       (1:23) (Shotgun) Z.Wilson pass short middle to B.Berrios to GB 35 for 6 yards (J.Alexander).	New York Jets at 2	:20	
1-10-GB 43       (2:00) (Shotgun) Z.Wilson pass short right to Br.Hall to GB 41 for 2 yards (P.Smith, Q.Walker).         2-8-GB 41       (1:23) (Shotgun) Z.Wilson pass short middle to B.Berrios to GB 35 for 6 yards (J.Alexander).	1-10-NYJ 46	(2:20) Br.Hall left end pushed ob at GB 43 for 11 yards (Q.Walker).	R3
2-8-GB 41 (1:23) (Shotgun) Z.Wilson pass short middle to B.Berrios to GB 35 for 6 yards (J.Alexander).	Two-Minute Warnin	ıg	
	1-10-GB 43	(2:00) (Shotgun) Z.Wilson pass short right to Br.Hall to GB 41 for 2 yards (P.Smith, Q.Walker).	
3-2-GB 35 (:41) (Shotgun) Z. Wilson pass incomplete short left to G. Wilson (J. Alexander).	2-8-GB 41	(1:23) (Shotgun) Z.Wilson pass short middle to B.Berrios to GB 35 for 6 yards (J.Alexander).	
	3-2-GB 35	(:41) (Shotgun) Z.Wilson pass incomplete short left to G.Wilson (J.Alexander).	

New York Jets vs Green Bay Packers at Lambeau Field							
4-2-GB 35	(:36) G.Zuerlein 53 yard field goal is No Good, Wide Left, Center-T.Hennessy, Holder-B.Mann.						
Green Bay Packers	at 0:31						
1-10-GB 43	(:31) (Shotgun) A.Rodgers pass short right to R.Tonyan ran ob at NYJ 47 for 10 yards (A.Gardner) [B.Huff].	P4					
<u>1-10-NYJ 47</u>	26) (Shotgun) A.Rodgers pass short left to R.Cobb pushed ob at NYJ 39 for 8 yards (M.Carter).						
2-2-NYJ 39	(:22) (Shotgun) A.Rodgers pass short middle to R.Tonyan pushed ob at NYJ 27 for 12 yards (D.Reed).	P5					
1-10-NYJ 27	(:14) (Shotgun) A.Rodgers pass short right to R.Doubs to NYJ 19 for 8 yards (A.Gardner).						
	Timeout #1 by GB at 00:09.						
	Timeout #2 by NYJ at 00:09.						
2-2-NYJ 19	(:09) (Shotgun) A.Rodgers pass short left to A.Lazard to NYJ 11 for 8 yards (C.Mosley).	P6					
	Timeout #2 by GB at 00:03.						
<u>1-10-NYJ 11</u>	(:03) M.Crosby 29 yard field goal is GOOD, Center-J.Coco, Holder-P.O'Donnell.						
	NYJ 3 GB 3, 6 plays, 46 yards, 0:31 drive, 15:00 elapsed						
END OF QUARTE	R Time First Downs Efficiencies Score <sup>Poss</sup> R P X T 3 Down 4 Down						

2 4

0/4

1/4

0/0

0/1

3

3 7:01

7:59

New York Jets

Green Bay Packers

	New 101K Jets vs Creen Day 1 ackers at Lambeau Field	
Play By Play	Third Quarter	0/16/2022
NYJ elects to Recei	ive, and GB elects to defend the South goal.	
M.Crosby kicks 65	yards from GB 35 to end zone, Touchback.	
New York Jets at 1	15:00	
1-10-NYJ 25	(15:00) Br.Hall right end to NYJ 26 for 1 yard (K.Clark; Q.Walker).	
2-9-NYJ 26	(14:19) Z.Wilson pass incomplete short left to T.Conklin.	
3-9-NYJ 26	(14:11) (Shotgun) Z.Wilson pass incomplete short left to G.Wilson (J.Alexander).	
4-9-NYJ 26	(14:05) B.Mann punts 50 yards to GB 24, Center-T.Hennessy. Am.Rodgers to GB 28 for 4 yards (J.Sherwood; M.Harris).	
Green Bay Packer	s at 13:55	
1-10-GB 28	(13:55) (Shotgun) A.Jones right end to GB 28 for no gain (Qu.Williams).	
2-10-GB 28	(13:27) (Shotgun) A.Rodgers pass short left to J.Deguara to GB 37 for 9 yards (M.Carter).	
3-1-GB 37	(12:40) (Shotgun) A.Jones up the middle to GB 39 for 2 yards (C.Lawson; Qu.Williams).	R7
1-10-GB 39	(12:02) (Shotgun) A.Jones left end pushed ob at GB 46 for 7 yards (D.Reed, C.Mosley).	
2-3-GB 46	(11:19) (Shotgun) A.Rodgers pass incomplete short right to A.Dillon.	
3-3-GB 46	(11:16) (Shotgun) A.Rodgers sacked at GB 39 for -7 yards (J.Franklin-Myers).	
4-10-GB 39	(10:31) P.O'Donnell punts 46 yards to NYJ 15, Center-J.Coco. B.Berrios to NYJ 26 for 11 yards (I.McDuffie).	
New York Jets at 1	10:21	
1-10-NYJ 26	(10:21) Br.Hall left guard to NYJ 28 for 2 yards (K.Enagbare).	
2-8-NYJ 28	(9:43) (Shotgun) Z.Wilson pass short left to C.Davis to NYJ 39 for 11 yards (J.Alexander, A.Amos).	P4
<u>1-10-NYJ 39</u>	(9:02) Z.Wilson pass deep right to C.Davis to GB 20 for 41 yards (E.Stokes).	P5
1-10-GB 20	(8:19) B.Berrios left end for 20 yards, TOUCHDOWN.	R6
	G.Zuerlein extra point is GOOD, Center-T.Hennessy, Holder-B.Mann.	
	NYJ 10 GB 3, 4 plays, 74 yards, 2:10 drive, 6:49 elapsed	
G.Zuerlein kicks 67	7 yards from NYJ 35 to GB -2. K.Nixon to GB 30 for 32 yards (J.Sherwood).	
Green Bay Packer	s at 8:11, (1st play from scrimmage 8:06)	
1-10-GB 30	(8:06) A.Rodgers pass incomplete short middle [J.Franklin-Myers].	
2-10-GB 30	(7:58) (Shotgun) A.Dillon left end to GB 49 for 19 yards (Qu.Williams, L.Joyner).	R8
1-10-GB 49	(7:15) A.Dillon up the middle to NYJ 49 for 2 yards (C.Lawson; Q.Williams).	
2-8-NYJ 49	(6:35) A.Rodgers pass incomplete short right to R.Doubs (A.Gardner).	
3-8-NYJ 49	(6:29) (Shotgun) A.Rodgers sacked at GB 39 for -12 yards (Q.Williams).	
4-20-GB 39	(5:52) P.O'Donnell punt is BLOCKED by M.Clemons, Center-J.Coco, RECOVERED by NYJ-W.Parks at GB 20. W.Parks for 20 yard TOUCHDOWN.	s,
New York Jets at 5	5:43 G.Zuerlein extra point is GOOD, Center-T.Hennessy, Holder-B.Mann.	
	NYJ 17 GB 3, 0 plays, 20 yards, 0:00 drive, 9:17 elapsed	
G.Zuerlein kicks 65	yards from NYJ 35 to end zone, Touchback.	
Green Bay Packer	s at 5:43	
1-10-GB 25	(5:43) (Shotgun) A.Jones up the middle to GB 28 for 3 yards (N.Shepherd; Qu. Williams).	
2-7-GB 28	(5:16) (Shotgun) A.Rodgers pass short middle to A.Jones to GB 33 for 5 yards (C.Mosley).	
3-2-GB 33	(4:35) (Shotgun) A.Rodgers pass incomplete deep right to A.Lazard (A.Gardner).	
<u>1-10-GB 48</u>	PENALTY on NYJ-J.Whitehead, Unnecessary Roughness, 15 yards, enforced at GB 33 - No Play. Penalty on NYJ-A.Gardner, Defensive Pass Interference, declined. (4:31) (Shotgun) A.Dillon left tackle to GB 49 for 1 yard (Qu.Williams).	X9
2-9-GB 49	(4:03) (Shoteun) A Rodgers pass short left to A Dillon to NYJ 44 for 7 yards (Ou Williams).	

#### 2-9-GB 49 (4:03) (Shotgun) A.Rodgers pass short left to A.Dillon to NYJ 44 for 7 yards (Qu.Williams). 3-2-NYJ 44 (3:17) (Shotgun) A.Rodgers pass incomplete short left to A.Dillon [S.Rankins]. PENALTY on NYJ-C.Mosley, Illegal Contact, 5 yards, enforced at NYJ 44 - No Play. (3:13) (Shotgun) A.Rodgers pass short left to A.Jones to NYJ 25 for 14 yards (C.Mosley). 1-10-NYJ 39 1-10-NYJ 25 (2:40) (Shotgun) A.Rodgers pass deep right to A.Lazard for 25 yards, TOUCHDOWN. PENALTY on NYJ-N.Shepherd, Roughing the Passer, 15 yards, enforced between downs.

X10

P11

P12

M.Crosby extra point is GOOD, Center-J.Coco, Holder-P.O'Donnell.

NYJ 17 GB 10, 6 plays, 75 yards, 2 penalties, 3:08 drive, 12:25 elapsed

M.Crosby kicks 45 yards from 50 to NYJ 5. B.Berrios to NYJ 34 for 29 yards (A.Amos).

New York Jets at 2:35, (1st play from scrimmage 2:31)

1-10-NYJ 34	(2:31) Br.Hall right guard to 1	31) Br.Hall right guard to NYJ 35 for 1 yard (R.Douglas).										
2-9-NYJ 35	(1:50) Z.Wilson pass short lef	1:50) Z.Wilson pass short left to C.Uzomah to NYJ 49 for 14 yards (D.Campbell).										
1-10-NYJ 49	(1:04) Mi.Carter left end to 50	:04) Mi.Carter left end to 50 for 1 yard (J.Reed).										
2-9-50	(:23) (Shotgun) Z.Wilson pas	23) (Shotgun) Z.Wilson pass short middle to T.Conklin to GB 34 for 16 yards (R.Douglas).										
END OF QUARTER	L Contraction of the second seco	Time	F	irst D	owns		Effici	encies				
END OF QUARTER	t Score	Time Poss	F R	irst D P	owns X	т	Effici 3 Down	encies 4 Down				
END OF QUARTEF			-			Т 5						

P7

P8

Play By Play	Fourth Quarter	10/16/20
New York Jets cont	inued.	
1-10-GB 34	(15:00) Br.Hall up the middle for 34 yards, TOUCHDOWN.	1
	G.Zuerlein extra point is GOOD, Center-T.Hennessy, Holder-B.Mann.	
	NYJ 24 GB 10, 5 plays, 66 yards, 2:43 drive, 0:08 elapsed	
Zuerlein kicks 65	yards from NYJ 35 to end zone, Touchback.	
reen Bay Packer	s at 14:52	
1-10-GB 25	(14:52) (Shotgun) A.Rodgers pass short right to R.Tonyan to GB 30 for 5 yards (J.Whitehead, Qu.Williams).	
2-5-GB 30	(14:16) (Shotgun) A.Jones up the middle to GB 34 for 4 yards (J.Franklin-Myers; Qu.Williams).	
3-1-GB 34	(13:36) A.Rodgers pass incomplete deep left to A.Lazard (A.Gardner).	
4-1-GB 34	(13:31) (Shotgun) A.Jones right guard to GB 37 for 3 yards (L.Joyner).	R
1-10-GB 37	(13:05) (No Huddle, Shotgun) A.Rodgers pass incomplete deep right to A.Lazard.	
2-10-GB 37	(13:01) (No Huddle, Shotgun) A.Rodgers pass short right to A.Lazard to GB 45 for 8 yards.	
3-2-GB 45	(12:25) (Shotgun) A.Rodgers pass short right to R.Tonyan pushed ob at NYJ 47 for 8 yards (Qu.Williams).	Р
<u>1-10-NYJ 47</u>	(11:46) A.Rodgers pass short right to Am.Rodgers to NYJ 33 for 14 yards (A.Gardner). NYJ-A.Gardner was injured during the play.	Р
<u>1-10-NYJ 33</u>	(11:15) (Shotgun) A.Rodgers pass short left to A.Dillon to NYJ 30 for 3 yards (M.Carter, C.Mosley).	
2-7-NYJ 30	(10:39) (No Huddle, Shotgun) A.Rodgers pass short right to J.Winfree pushed ob at NYJ 27 for 3 yards (B.Echols).	
	PENALTY on GB-E.Jenkins, Offensive Holding, 10 yards, enforced at NYJ 30 - No Play.	
2-17-NYJ 40	(10:06) (Shotgun) PENALTY on GB, Delay of Game, 5 yards, enforced at NYJ 40 - No Play.	
2-22-NYJ 45	(10:06) (Shotgun) A.Rodgers pass incomplete deep right to A.Lazard (B.Echols) [B.Huff].	
3-22-NYJ 45	(9:59) (Shotgun) A.Rodgers pass short middle to R.Tonyan to NYJ 37 for 8 yards (M.Carter, K.Alexander).	
4-14-NYJ 37	(9:19) (No Huddle, Shotgun) A.Rodgers pass incomplete deep middle to R.Tonyan (K.Alexander).	
ew York Jets at 9	0:12	
1-10-NYJ 37	(9:12) Br.Hall left end to NYJ 38 for 1 yard (R.Gary).	
2-9-NYJ 38	(8:32) (Shotgun) Br.Hall right tackle to 50 for 12 yards (D.Savage).	R
1-10-50	(7:51) Br.Hall right tackle to GB 38 for 12 yards (Q.Walker).	F
1-10-GB 38	(7:06) Mi.Carter left end to GB 13 for 25 yards (A.Amos).	R
1-10-GB 13	(6:16) Mi.Carter right tackle to GB 5 for 8 yards (D.Campbell).	
2-2-GB 5	(5:31) Mi.Carter left tackle to GB 4 for 1 yard (P.Smith).	
3-1-GB 4	(4:49) Direct snap to T.Conklin. T.Conklin up the middle to GB 3 for 1 yard (D.Lowry).	R
<u>1-3-GB 3</u>	(4:01) Mi.Carter right guard to GB 1 for 2 yards (K.Clark; D.Campbell).	
	Timeout #1 by GB at 03:55.	
2-1-GB 1	(3:55) Br.Hall up the middle to GB 4 for -3 yards (A.Amos, D.Campbell).	
	PENALTY on GB-T.Slaton, Unnecessary Roughness, 2 yards, enforced at GB 4.	Х
<u>1-2-GB 2</u>	(3:50) Br.Hall right tackle to GB 5 for -3 yards (R.Gary, D.Campbell).	
	Timeout #2 by GB at 03:45.	
2-5-GB 5	(3:45) (Shotgun) Direct snap to Br.Hall. Br.Hall right end to GB 1 for 4 yards (E.Stokes, A.Amos).	
	Timeout #3 by GB at 03:36.	
3-1-GB 1	(3:36) (Shotgun) Z.Wilson left end to GB 2 for -1 yards (D.Campbell).	
	PENALTY on GB-R. Gary, Defensive Offside, 0 yards, enforced at GB 1 - No Play.	
3-1-GB 1	(3:28) Z.Wilson up the middle to GB 1 for no gain (R.Gary, T.Slaton).	
4-1-GB 1	(2:37) (Run formation) PENALTY on NYJ, Delay of Game, 4 yards, enforced at GB 1 - No Play.	
4-5-GB 5	(2:37) G.Zuerlein 23 yard field goal is GOOD, Center-T.Hennessy, Holder-B.Mann.	
	NYJ 27 GB 10, 13 plays, 58 yards, 2 penalties, 6:38 drive, 12:26 elapsed	

#### Green Bay Packers at 2:34

Oreen Day I ackers a	2.54
1-10-GB 25	(2:34) (Shotgun) J.Love pass short middle to R.Tonyan to GB 33 for 8 yards (J.Whitehead).
2-2-GB 33	(2:15) (No Huddle, Shotgun) J.Love pass incomplete short left to R.Doubs.
3-2-GB 33	(2:11) (Shotgun) J.Love pass short left to A.Dillon to GB 33 for no gain (C.Mosley).
Two-Minute Warning	
4.2 CB 22	(2:00) (Shotour) LL ave need in complete short middle to A L aroud

4-2-GB 33 (2:00) (Shotgun) J.Love pass incomplete short middle to A.Lazard.

#### New York Jets at 1:57

1-10-GB 32 (1:57) Yard Marker Changed due to change of Possession. Z.Wilson kneels to GB 33 for -1 yards.

2-11-GB 33 (1:15) Z.Wilson kneels to GB 34 for -1 yards.

### 3-12-GB 34 (:35) Z.Wilson kneels to GB 35 for -1 yards.

END OF QUARTER		Time	First Downs				Efficiencies		
	Score	Poss	R	Р	х	Т	3 Down	4 Down	
New York Jets	27	8:43	5	0	1	6	1/3	0/0	
Green Bay Packers	10	6:17	1	2	0	3	1/4	1/3	

# **Miscellaneous Statistics Report**

### New York Jets vs Green Bay Packers

10/16/2022 at Lambeau Field

Qtr	Play Start	Play Description
3	1-10-NYJ 39	(9:02) Z.Wilson pass deep right to C.Davis to GB 20 for 41 yards (E.Stokes).
4	1-10-GB 34	(15:00) Br.Hall up the middle for 34 yards, TOUCHDOWN.
4	1-10-GB 38	(7:06) Mi.Carter left end to GB 13 for 25 yards (A.Amos).
3	1-10-GB 20	(8:19) B.Berrios left end for 20 yards, TOUCHDOWN.
3	2-9-50	(:23) (Shotgun) Z.Wilson pass short middle to T.Conklin to GB 34 for 16 yards (R.Douglas).
3	2-9-NYJ 35	(1:50) Z.Wilson pass short left to C.Uzomah to NYJ 49 for 14 yards (D.Campbell).
4	2-9-NYJ 38	(8:32) (Shotgun) Br.Hall right tackle to 50 for 12 yards (D.Savage).
4	1-10-50	(7:51) Br.Hall right tackle to GB 38 for 12 yards (Q.Walker).
2	1-10-NYJ 46	(2:20) Br.Hall left end pushed ob at GB 43 for 11 yards (Q.Walker).
3	2-8-NYJ 28	(9:43) (Shotgun) Z.Wilson pass short left to C.Davis to NYJ 39 for 11 yards (J.Alexander, A.Amos).
ngest	Plays for Gree	n Bay Packers
_	Plays for Gree Play Start	n Bay Packers Play Description
Qtr		
Qtr 1	Play Start	Play Description
<b>Qtr</b> 1 3	Play Start 3-7-GB 30	Play Description (1:42) (Shotgun) A.Rodgers pass deep left to A.Lazard pushed ob at NYJ 35 for 35 yards (L.Joyner).
<b>Qtr</b> 1 3 3	Play Start 3-7-GB 30 1-10-NYJ 25	Play Description (1:42) (Shotgun) A.Rodgers pass deep left to A.Lazard pushed ob at NYJ 35 for 35 yards (L.Joyner). (2:40) (Shotgun) A.Rodgers pass deep right to A.Lazard for 25 yards, TOUCHDOWN.
<b>Qtr</b> 1 3 3 2	Play Start 3-7-GB 30 1-10-NYJ 25 2-10-GB 30	Play Description (1:42) (Shotgun) A.Rodgers pass deep left to A.Lazard pushed ob at NYJ 35 for 35 yards (L.Joyner). (2:40) (Shotgun) A.Rodgers pass deep right to A.Lazard for 25 yards, TOUCHDOWN. (7:58) (Shotgun) A.Dillon left end to GB 49 for 19 yards (Qu.Williams, L.Joyner).
Qtr 1 3 2 3	Play Start 3-7-GB 30 1-10-NYJ 25 2-10-GB 30 3-4-GB 31	Play Description (1:42) (Shotgun) A.Rodgers pass deep left to A.Lazard pushed ob at NYJ 35 for 35 yards (L.Joyner). (2:40) (Shotgun) A.Rodgers pass deep right to A.Lazard for 25 yards, TOUCHDOWN. (7:58) (Shotgun) A.Dillon left end to GB 49 for 19 yards (Qu.Williams, L.Joyner). (5:06) (Shotgun) A.Rodgers pass deep right to R.Tonyan pushed ob at GB 47 for 16 yards (J.Whitehead) [Q.Williams].
<b>Qtr</b> 1 3 2 3 4	Play Start 3-7-GB 30 1-10-NYJ 25 2-10-GB 30 3-4-GB 31 1-10-NYJ 39	Play Description         (1:42) (Shotgun) A.Rodgers pass deep left to A.Lazard pushed ob at NYJ 35 for 35 yards (L.Joyner).         (2:40) (Shotgun) A.Rodgers pass deep right to A.Lazard for 25 yards, TOUCHDOWN.         (7:58) (Shotgun) A.Dillon left end to GB 49 for 19 yards (Qu.Williams, L.Joyner).         (5:06) (Shotgun) A.Rodgers pass deep right to R.Tonyan pushed ob at GB 47 for 16 yards (J.Whitehead) [Q.Williams].         (3:13) (Shotgun) A.Rodgers pass short left to A.Jones to NYJ 25 for 14 yards (C.Mosley).
<b>Qtr</b> 1 3 2 3 4 2	Play Start 3-7-GB 30 1-10-NYJ 25 2-10-GB 30 3-4-GB 31 1-10-NYJ 39 1-10-NYJ 47	Play Description         (1:42) (Shotgun) A.Rodgers pass deep left to A.Lazard pushed ob at NYJ 35 for 35 yards (L.Joyner).         (2:40) (Shotgun) A.Rodgers pass deep right to A.Lazard for 25 yards, TOUCHDOWN.         (7:58) (Shotgun) A.Dillon left end to GB 49 for 19 yards (Qu.Williams, L.Joyner).         (5:06) (Shotgun) A.Rodgers pass deep right to R.Tonyan pushed ob at GB 47 for 16 yards (J.Whitehead) [Q.Williams].         (3:13) (Shotgun) A.Rodgers pass short left to A.Jones to NYJ 35 for 14 yards (C.Mosley).         (11:46) A.Rodgers pass short right to A.M.Rodgers to NYJ 33 for 14 yards (A.Gardner). NYJ-A.Gardner was injured during the
Qtr 1 3 2 3 4 2 1	Play Start 3-7-GB 30 1-10-NYJ 25 2-10-GB 30 3-4-GB 31 1-10-NYJ 39 1-10-NYJ 47 2-2-NYJ 39	Play Description         (1:42) (Shotgun) A.Rodgers pass deep left to A.Lazard pushed ob at NYJ 35 for 35 yards (L.Joyner).         (2:40) (Shotgun) A.Rodgers pass deep right to A.Lazard for 25 yards, TOUCHDOWN.         (7:58) (Shotgun) A.Dillon left end to GB 49 for 19 yards (Qu.Williams, LJoyner).         (5:06) (Shotgun) A.Rodgers pass deep right to R.Tonyan pushed ob at GB 47 for 16 yards (J.Whitehead) [Q.Williams].         (3:13) (Shotgun) A.Rodgers pass short left to A.Jones to NYJ 35 for 14 yards (C.Mosley).         (11:46) A.Rodgers pass short right to M.Rodgers to NYJ 35 for 14 yards (A.Gardner). NYJ-A.Gardner was injured during the         (:22) (Shotgun) A.Rodgers pass short middle to R.Tonyan pushed ob at NYJ 27 for 12 yards (D.Reed).
	<b>Qtr</b> 3 4 3 3 3 4 4 2	Play Stor New           Qtr         Play Start           3         1-10-N7J 39           4         1-10-GB 34           4         1-10-GB 34           3         1-10-GB 38           3         2-9-50           3         2-9-NYJ 35           4         2-9-NYJ 35           4         1-10-S0           2         1-10-NYJ 46           3         2-8-NYJ 28

Touchdown	Scoring Information	Offense	Defense	Special Teams
VISITOR	New York Jets	2	0	1

ном	E (	Green Bay Packers					1		0		0					
Playe	er Scoring In	formation														
Club	Player		TD	Rush TD	Rec KO TD	) TD	Punt Int TD	TD	Fum TD	Misc TD	FG	XP	2Pt Rush	2Pt Rec	Sfty	Points
NYJ	G.Zuerlein		0	0	0	0	0	0	0	0	2	3	0	0	0	9
NYJ	Br.Hall		0	1	0	0	0	0	0	0	0	0	0	0	0	6
NYJ	<b>B.Berrios</b>		0	1	0	0	0	0	0	0	0	0	0	0	0	6
NYJ	W.Parks		0	0	0	0	0	0	0	1	0	0	0	0	0	6
GB	A.Lazard		0	0	1	0	0	0	0	0	0	0	0	0	0	6
GB	M.Crosby		0	0	0	0	0	0	0	0	1	1	0	0	0	4

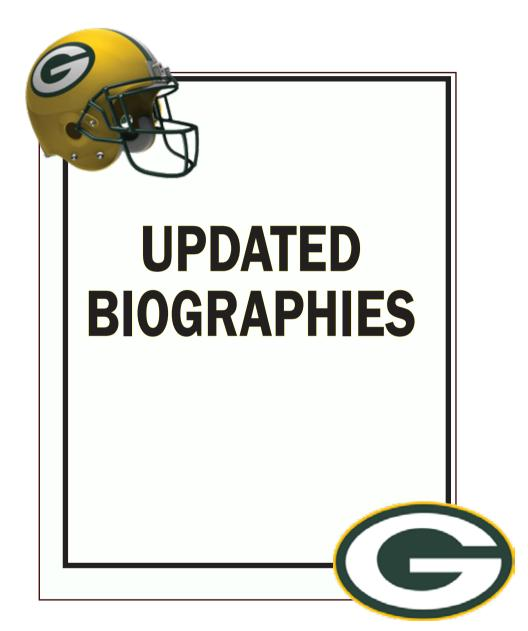
Possession Detail	First H	alf	Second	Half	Game		
	Visitor	Home	Visitor	Home	Visitor	Home	
Largest Lead	3	0	17	0	17	0	
Drives Leading	1	0	3	0	4	0	
Time of Possession Leading	1:49	0:00	11:18	0:00	13:07	0:00	
Largest Deficit	0	-3	0	-17	0	-17	
Drives Trailing	0	2	0	4	0	6	
Time of Possession Trailing	0:00	3:57	0:00	11:53	0:00	15:50	
Times Score Tied Up		1		0		1	
Lead Changes		1		1		2	

# **Playtime Percentage**

Percent of playtime per player on offense, defense and special teams (Unofficial)
New York Jets Green Bay Packers

New York Jets Green Bay Packers											
		Offense	Defense	Special	Teams			Offense	Defense	Special	Teams
A Vera-Tucker	G	55 100%		6	21%	J Runyan	G	73 100%		3	10%
L Tomlinson	G	55 100%		6	21%	J Myers	С	73 100%		1	3%
N Herbig	G	55 100%		6	21%	E Jenkins	G	73 100%			
C McGovern	С	55 100%				A Lazard	WR	71 97%			
D Brown	т	55 100%				R Doubs	WR	70 96%			
Z Wilson	QB	55 100%				A Rodgers	QB	69 95%			
C Davis	WR	47 85%				D Bakhtiari	т	69 95%			
C Uzomah	TE	43 78%		7	24%	R Newman	т	68 93%		3	10%
T Conklin	TE	37 67%		8	28%	R Tonyan	TE	46 63%			
B Hall	RB	37 67%				A Jones	RB	41 56%			
E Moore	WR	32 58%		1	3%	A Dillon	RB	36 49%			
M Carter	RB	27 49%				M Lewis	TE	27 37%		3	10%
G Wilson	WR	24 44%				R Cobb	WR	26 36%			
B Berrios	WR	16 29%		8	28%	A Rodgers	WR	24 33%		6	21%
J Smith	WR	8 15%		12	41%	J Winfree	WR	13 18%		6	21%
K Yeboah	TE	4 7%		26	90%	T Davis	TE	5 7%		23	79%
C Mosley	LB		73 100%	3	10%	J Deguara	TE	5 7%		18	62%
L Joyner	SS		73 100%			J Hanson	С	5 7%		2	7%
J Whitehead	SS		73 100%			Y Nijman	т	4 5%		3	10%
D Reed	CB		73 100%			J Love	QB	4 5%			
A Gardner	CB		65 89%	3	10%	P Taylor	RB	1 1%		12	41%
M Carter	CB		63 86%			E Stokes	CB		55 100%	8	28%
Q Williams	LB		59 81%			A Amos	FS		55 100%	8	28%
C Lawson	DE		54 74%	-		D Campbell	LB		55 100%	6	21%
Q Williams	NT		49 67%	2	7%	D Savage	SS		55 100%	6	21%
J Franklin-Myers	DE		46 63%			J Alexander	CB		55 100%	5	17%
S Rankins	DT		44 60%	1	3%	K Clark	NT		46 84%	6	21%
B Huff	DE		21 29%	4	14%	R Gary	LB		46 84%	6	21%
K Alexander	LB		20 27%	0	210/	P Smith	LB		43 78%	6	21%
N Shepherd S Thomas	DT DT		19 26% 19 26%	9 3	31% 10%	Q Walker	LB		38 69%	6	21%
V Curry	DE		19 26%	3	10%	J Reed	DT		37 67%	6	21%
J Martin	DE		17 23%	13	45%	R Douglas	CB		36 65%	9	31%
B Echols	CB		12 16%	21	72%	D Lowry	DE		32 58%	9	31%
M Clemons	DE		9 12%	15	52%	T Slaton	DT		20 36%	9	31%
A Davis	SS		1 1%		79%	K Enagbare	LB		11 20%	6	21%
J Hardee	CB			23	79%	J Garvin	LB		10 18%	12	41%
J Sherwood	LB			20	69%	D Wyatt	DT		7 13%	3	10%
M Harris	LB			20	69%	R Ford	SS		4 7%	14	48%
W Parks	FS			14	48%	I McDuffie	LB			20	69%
T Johnson	RB			14	48%	D Leavitt	FS			20	69%
T Hennessy	LS			12	41%	K Nixon	CB			20	69%
B Mann	Р			12	41%	E Wilson	LB			17	59%
G Zuerlein	к			12	41%	J Coco	LS			9	31%
C McDermott	т			6	21%	P O'Donnell	Р			9	31%

D Feeney	G	6	21% S Jean-Charles	СВ	8	28%
			T Carpenter	SS	6	21%
			M Crosby	К	5	17%





Ht: 5-10 | Wt: 196 | Born: February 9, 1997 | NFL Games Played/Started: 53/51 | Acquired: D1-18

#### AT A GLANCE

- In 2021, was voted a captain by his teammates for the first time in his career, but a shoulder injury in Week 4 limited him to four regular-season games and one postseason contest.
- 33 After leading the team in passes defensed for the third straight season (13 in 2020, 23 in 2019, 15 in 2018), was named to his first career Pro Bowl, earned second-team All-Pro honors from The Associated Press and was selected to the All-NFC team by the Pro Football Writers of America in 2020.
- Named a Pro Bowl alternate after starting all 16 games and posting a career-high 23 passes defensed in 2019. Also started both postseason contests and ranked No. 2 on the team with 13 tackles (10 solo).
   Was named to the PFWA's All-Rookie team in 2018, becoming just the second Packers CB to be honored since 1974 (CB
- Casey Hayward, 2012).

Casey nayward, 2012).
 Appeared in 13 games with 11 starts as a rookie and ranked No. 2 on the team with 76 tackles (61 solo) while adding a half-sack, three tackles for a loss, an interception and a OB pressure.
 Earned second-team All-Atlantic Coast Conference recognition as a sophomore in 2016 after posting a team-high five INTs (tied for No. 11 in the country) along with a career-best 39 tackles (31 solo) and 14 passes defensed.

2022 SEASON: Has started five games, missing most of Week 3 and all of Week 4 with a groin injury...Has recorded 16 tackles (13 solo), two tackles for a loss, a team-best four passes defensed and an interception...At Minnesota (Sept. 11): Registered five tackles (four solo)...Vs. Chicago (Sept. 18): Posted three tackles (two solo), a tackle for a loss, a pass defensed and with just over two minutes left in the game, cut in front of WR Equanimeous St. Brown to pick off a OB Justin Fields pass at the Chicago 39-yard line...At Tampa Bay (Sept. 25): Played six snaps before a groin njury ended his day...Vs. New England (Oct. 2): Inactive (groin)...Vs. N.Y. Giants (Oct. 9): One of five players to play all 61 defensive snaps, recording five tackles (four solo) and a tackle for a loss when took down Rb Saquon Barkley for a loss of 4 yards on a screen pass on third-and-13 in the first quarter. Later in the first quarter, chased Barkley down to knock him out of bounds on a gain of a yard...Vs. New [Ot. 16]: One of five Packers to play all 55 defensive snaps, recording three tackles (allos) and a game-high three passes defensed to tie for the third most in a single game in his career. Two of the three passes defensed on the down, forcing a 53-yard field goal that was missed and a punt.

#### **REGULAR-SEASON COMPARISON: DEFENSIVE - WASHINGTON COMMANDERS**

				1	ACKLES								I	MISC	
DATE	OPP	W/L	GP/GS	тот	SOLO	ASST	SACK	YDS.	INT	TFL	PD	QBH	TD	FF	FR
9/23/18	GB @ WAS	L	S	7	5	2	0.0	0.0	0	0	0	0	0	0	0
12/8/19	GB vs. WAS	W	S	3	1	2	0.0	0.0	0	0	1	0	0	0	0
TOTALS		1/1	2/2	10	6	4	0.0	0.0	0	0	1	0	0	0	0

#### JAIRE ALEXANDER'S NFL REGULAR-SEASON DEFENSIVE STATISTICS

			_	_	_	_	TAC	KLES		_		IN	TERC			10	_	_	_		_		ST		M	ISC
VEAD	TEAM	0.0	GS	TV	0		TAU	VDO	0 1/2	VDO	OBU		VDO	IG		_	FF	FR	TD	YDS	ТК	_	-	= =	_	SA
YEAR	TEAM	GP	69	TK	3	A	IFL	102	21	102	цвн	NU	102	LU	ID	PD	FF	FR	U	102	IK	21			n a	A
2018	Packers	13	11	76	61	15	3	27	0.5	3.0	1	1	27	27	0	15	0	0	0	0	2	2	ן ו	D	2 0	0 0
2019	Packers	16	16	63	41	22	2	4	0.0	0.0	0	2	37	37	0	23	1	1	0	0	0	0	ן ו	D	0 0	0 0
2020	Packers	15	15	51	40	11	2	6	1.0	4.0	1	1	-4	0	0	13	1	0	0	0	0	0	ו נ	D	0 0	0 0
2021	Packers	4	4	13	9	4	0	0	0.0	0.0	0	1	30	30	0	3	0	0	0	0	0	0	וו	D	0 0	0 0
2022	Packers	5	5	16	13	3	2	7	0.0	0.0	0	1	0	0	0	4	0	0	0	0	0	0	וו	D	0 0	0 0
NFL T	DTALS	53	51	219	164	55	9	44	1.5	7.0	2	6	90	37	0	58	2	1	0	0	2	2		D	2 0	0 0

#### JAIRE ALEXANDER'S NFL POSTSEASON DEFENSIVE STATISTICS

							T	ACKL	ES			IN	TERO	EPT	TION	IS							ST	ī		MI	SC
YEAR	TEAM	GP	GS	ΤK	S	Α	TFL	YDS	SK	YDS	QBH	NO	YDS	LG	TD	PD	FF	FR	TD	YDS	TK	S	Α	FF	FR	S	Α
2019	Packers	2	2	13	10	3	0	0	0.0	0.0	0	0	0	0	0	1	0	0	0	0	0	0	0	0	0	0	0
2020	Packers	2	2	4	3	1	1	3	0.0	0.0	0	2	16	16	0	3	0	0	0	0	0	0	0	0	0	0	0
2021	Packers	1	0	0	0	0	0	0	0.0	0.0	0	0	0	0	0	0	0	0	0	0	0	0	0	0	0	0	0
NFL TO	OTALS	5	4	17	13	4	1	3	0.0	0.0	0	2	16	16	0	4	0	0	0	0	0	0	0	0	0	0	0

#### SINGLE-GAME HIGHS: DEFENSIVE

Total Tackles	12 vs. Atlanta Falcons, Dec 09, 2018	Fumble Recoveries	1 vs. Denver Broncos, Sep 22, 2019
	10 vs. Minnesota Vikings, Sep 16, 2018	Tackles For Loss	1 vs. New York Giants, Oct 09, 2022
Solo Tackles	10 vs. Atlanta Falcons, Dec 09, 2018		1 vs. Chicago Bears, Sep 18, 2022
	7 at Los Angeles Rams, Oct 28, 2018		7 more at 1.
	1 more at 7.	Interceptions	1 vs. Chicago Bears, Sep 18, 2022
Sacks	1.0 at Minnesota Vikings, Sep 13, 2020		1 at San Francisco 49ers, Sep 26, 2021
	0.5 vs. Minnesota Vikings, Sep 16, 2018		4 more at 1.
Passes Defensed	5 at Los Angeles Rams, Oct 28, 2018	Interception Return Yards	37 at Dallas Cowboys, Oct 06, 2019
	4 vs. Minnesota Vikings, Sep 15, 2019		30 at San Francisco 49ers, Sep 26, 2021
Forced Fumbles	1 at Chicago Bears, Jan 03, 2021	Safeties	1 at Minnesota Vikings, Sep 13, 2020
	1 vs. Denver Broncos, Sep 22, 2019		

DATE	OPPONENT	P/S	TK	SI	Á SK	YDS	INT	PD	FF	FR
09/11	at Vikings	S	5	4 .	1 0.0	0.0	0	0	0	0
09/18	Bears	S	3	2 .	1 0.0	0.0	1	1	0	0
09/25	at Buccaneers	S	0	0 (	0.0 0	0.0	0	0	0	0
10/02	Patriots			0	ON IN	ACTI	VE L	IST.		
10/09	Giants	S	5	4 .	1 0.0	0.0	0	0	0	0
10/16	Jets	S	3	3 (	0.0 0	0.0	0	3	0	0
2022 T	OTALS	5-5	16	13 3	3 0.0	0.0	1	4	0	0



C

Ht: 6-0 | Wt: 214 | Born: April 29, 1993 | NFL Games Played/Started: 115/111 | Acquired: UFA (Chi.)-19

#### AT A GLANCE

- » One of three safeties in the NFL (Bills S Jordan Poyer and Broncos S Justin Simmons) with multiple interceptions and 70-plus tackles each season from 2018-21.
- » Ranks No. 2 among active NFL safeties in consecutive regular-season games started (73).
- Was tied for No. 1 in the NFL with three INTs in the postseason from 2018-21 (Buccaneers CB Sean Murphy-Bunting). In each of his first three years with the Packers (2019-21), registered 80-plus tackles (81, 83, 93), 60-plus solo tackles (65,
- <sup>34</sup> In each of his first three years with the Packers (2019-21), registered 80-plus tackles (81, 83, 93), 60-plus solo tackles (65, 65, 75), eight-plus passes defensed (eight, nine, eight) and multiple interceptions (two, two, two) while starting all 49 contests.
- Played in 60 games with 56 starts for the Chicago Bears over four seasons (2015-18), recording 305 tackles (244 solo), 17 passes defensed, three interceptions, three forced fumbles, three fumble recoveries, 13 tackles for a loss, two sacks and six tackles on special teams. The Bears finished in the top 10 in the NFL in points allowed in each of his final two seasons (No. 1 in 2018 and No. 9 in 2017).
- In 49 career games (38 starts) at Penn State, notched 149 tackles, seven interceptions, 19 pass breakups, three sacks and nine tackles for a loss and earned All-Big Ten honorable mention three times.

2022 SEASON: Has started all six games, registering 22 tackles (15 solo), three tackles for a loss, two QB hits and a pass defensed. At Minnesota (Sept. 11): Finished with three tackles (two solo) and a pass defensed when he covered WR Justin Jefferson on a third-and-2 at the Minnesota 5-yard line...Vs. Chicago (Sept. 18): Tied for No. 3 on the team with five tackles (three solo)...At Tampa Bay (Sept. 25): Posted three tackles (solo) and a QB hit and a tackle for a loss, when he came up to tackle RB Leonard Fournette for a loss of 3 yards in the flat late in the third quarter...Vs. New England (Oct. 2): Played 14 plays on defense, recording two tackles (both solo) and a tackle for a loss, before suffering a concussion...Vs. N.Y. Giants (Oct. 9): Posted three tackles (all solo) and a QB hit...Vs. N.Y. Jest (Oct. 16): One of five Packers to play all 55 defensive snaps, posting six tackles (team-best four solo) and a tackle for a loss. Also registered a tackle on special teams. Combined with LB De Vondre Campbell to tackles (BB Breece Hall for a loss of 3 yards on a run up the middle late in the fourth quarter.

#### **REGULAR-SEASON COMPARISON: DEFENSIVE - WASHINGTON COMMANDERS**

				1	ACKLES								I	/ISC	
DATE	OPP	W/L	GP/GS	тот	SOLO	ASST	SACK	YDS.	INT	TFL	PD	QBH	TD	FF	FR
12/8/19	GB vs. WAS	W	S	7	4	3	1.0	4.0	1	1	2	0	0	0	0
10/24/21	GB vs. WAS	W	S	6	6	0	0.0	0.0	0	0	2	0	0	0	0
TOTALS		2/0	2/2	13	10	3	1.0	4.0	1	1	4	0	0	0	0

#### **ADRIAN AMOS' NFL REGULAR-SEASON DEFENSIVE STATISTICS**

							-						TER			10							-			
				_			_	KLES		_	_	IN	TERU	EPI	IUN	15		_	_	_	_		T			IISC
YEAR	TEAM	GP	GS	TK	S	A	TFL	YDS	SK	YDS	QBH	NO	YDS	LG	TD	PD	FF	FR	TD	YDS	TK	S	AF	F F	R	S  A
2015	Bears	16	16	108	78	30	2	8	1.0	7.0	1	0	0	0	0	2	0	0	0	0	0	0	0	0	0	0 0
2016	Bears	15	14	60	50	10	3	8	0.0	0.0	0	0	0	0	0	4	1	1	0	21	3	3	0	0	0	0 0
2017	Bears	13	10	66	59	7	6	11	0.0	0.0	0	1	90	90t	1	3	2	1	0	4	2	2	0	0	0	0 0
2018	Bears	16	16	71	57	14	2	4	1.0	2.0	1	2	27	26	0	8	0	1	0	15	1	1	0	0	0	0 0
2019	Packers	16	16	87	64	23	6	8	1.0	4.0	1	2	12	9	0	8	0	0	0	0	3	3	0	0	0	0 0
2020	Packers	16	16	83	65	18	4	17	2.0	12.0	3	2	47	24	0	9	0	1	0	0	0	0	0	0	0	0 0
2021	Packers	17	17	93	75	18	0	0	0.0	0.0	0	2	0	0	0	8	0	0	0	0	0	0	0	0	0	0 0
2022	Packers	6	6	22	15	7	3	5	0.0	0.0	2	0	0	0	0	1	0	0	0	0	1	1	0	0	0	0 0
NFL TO	DTALS	115	111	590 ·	463	127	26	61	5.0	25.0	8	9	176	90t	1	43	3	4	0	40	10	10	0	0	0	0 0

#### **ADRIAN AMOS' NFL POSTSEASON DEFENSIVE STATISTICS** INTERCEPTION YFAR TFAM GP GS TK S A TFL YDS SK YDS QBH NO YDS LG TD PD FF FR TD YDS TK S A FF FR S Α 5 1 0 0.0 0.0 Bears 0 0.0 Packers 0.0 6 2 0 0.0 0.0 Packers 3 2 0 0.0 0.0 Packers NFL TOTALS 6 25 17 8 0 0.0 0.0 0 0 0 0 0 Π

### SINGLE-GAME HIGHS: DEFENSIVE

Total Tackles	11 at Minnesota Vikings, Dec 31, 2017 11 vs. Detroit Lions, Oct 02, 2016 1 more at 11.
Solo Tackles	9 vs. Detroit Lions, Sep 20, 2021 9 vs. Washington Redskins, Dec 13, 2015
Sacks	1.0 vs. Carolina Panthers, Dec 19, 2020 1.0 at Houston Texans, Oct 25, 2020 3 more at 1.0.
Passes Defensed	3 vs. Seattle Seahawks, Nov 14, 2021 3 vs. Carolina Panthers, Dec 19, 2020
Forced Fumbles	1 at Philadelphia Eagles, Nov 26, 2017 1 at New Orleans Saints, Oct 29, 2017 1 more at 1.

Fumble Recoveries	1 at Houston Texans, Oct 25, 2020 1 vs. Detroit Lions, Nov 11, 2018 2 more at 1.
Tackles For Loss	2 vs. Minnesota Vikings, Sep 15, 2019 2 at Minnesota Vikings, Dec 31, 2017 1 more at 2.
Interceptions	1 vs. Seattle Seahawks, Nov 14, 2021 1 at Cincinnati Bengals, Oct 10, 2021 7 more at 1.
Interception Return Yards	90 at Baltimore Ravens, Oct 15, 2017 26 vs. Minnesota Vikings, Nov 18, 2018
Special Teams Tackles	2 at Chicago Bears, Sep 05, 2019 1 vs. New York Jets, Oct 16, 2022 7 more at 1.

DATE	UPPUNENT	P/S	IK	S A	SK	YDS	INI	PD	FF	FK
09/11	at Vikings	S	3	21	0.0	0.0	0	1	0	0
09/18	Bears	S	5	32	0.0	0.0	0	0	0	0
09/25	at Buccaneers	S	3	12	0.0	0.0	0	0	0	0
10/02	Patriots	S	2	20	0.0	0.0	0	0	0	0
10/09	Giants	S	3	30	0.0	0.0	0	0	0	0
10/16	Jets	S	6	42	0.0	0.0	0	0	0	0
2022 T	OTALS	6-6	22	15 7	0.0	0.0	0	1	0	0



Ht: 6-4 Wt: 310 Born: September 30, 1991 NFL Games Played/Started: 123/123 Acquired: D4a-13

#### AT A GLANCE

- Last name is pronounced bock-tee-R-ee
- » Earned first-team All-Pro honors from The Associated Press in 2020 as he became the only tackle in the league to earn firstteam or second-team recognition each season from 2016 to 2020.
- Is one of just two Green Bay offensive tackles in team history (Forrest Gregg, 1962-67) to earn AP All-Pro recognition in five-33 plus consecutive seasons.
- Was named to his third career Pro Bowl in 2020 (also 2016 and 2019), his second straight year as an original selection.
   When he earned first-team AP All-Pro honors in 2018, became the first Packers offensive tackle to earn first-team recognition
- since Gregg in 1967
- Has started all 123 regular-season games he has appeared in at LT since entering the league in 2013.
   In 2013, became the first rookie to start every game at LT for Green Bay since the league went to a 16-game schedule in 1978.

2022 SEASON: Has started all four games he has appeared in and was inactive (knee) for the first two contests... At Minnesota (Sept. 2022 SCRSUN: Has started an lour games ne has appeared in and was inactive (kine) for the insist two contests...At mininesora (Sept. 11): inactive (kine)...Vs. Chicago (Sept. 18): inactive (kine)...Vs. At Tampa Bay (Sept. 25): Made his season debut, starting at LT and playing 35 snaps as he rotated series with T Yosh Nijman. Part of a line that allowed only one sack of OB Aaron Rodgers...Vs. New England (Oct. 2): Started at LT and played all but one series, appearing on 70 of 73 snaps as the line helped the offense rack up a season-high 443 yards and allowed only one sack of Rodgers for the second straight game...Vs. N.Y. Giants (Oct. 9): Started and played 25 of 53 snaps as he rotated series at LT with Nijman. Part of a line that protected Rodgers as he threw for 222 yards and two TDs with no INTs...Vs. N.Y. Jets (Oct. 16): Started at LT and played all but the final series (69 of 73 snaps).

### **DAVID BAKHTIARI'S NFL REGULAR-SEASON STATISTICS**

DATE	TEAM	GP	GS
2013	Packers	16	16
2014	Packers	16	16
2015	Packers	14	14
2016	Packers	16	16
2017	Packers	12	12
2018	Packers	16	16
2019	Packers	16	16
2020	Packers	12	12
2021	Packers	1	1
2022	Packers	4	4
NFL TO	DTALS	123	123

#### DAVID BAKHTIADI'S NEL DOSTSEASON STATISTICS

	DANI			STOLACON STATISTICS
DATE	TEAM	GP	GS	
2013	Packers	1	1	
2013	FACKEIS			
2014	Packers	2	2	
2015	Packers	1	1	
2016	Packers	3	3	
		0	0	
2019	Packers	2	2	
NFL TO	DTALS	9	9	
		-	-	

DATE	OPPONENT	P/S		W/L	SCORE	
09/11	at Vikings		ON INACTIVE LIST	L	7-23	
09/18	Bears		ON INACTIVE LIST	W	27-10	
09/25	at Buccaneers	S		W	14-12	
10/02	Patriots	S		W	27-24+	
10/09	Giants	S		L	22-27	
10/16	Jets	S		L	10-27	
2022 TO	TALS	4-4		3-3		
+ - Overtin	ne					



#### AT A GLANCE

- » Played in 29 contests with 23 starts in his first two seasons, recording 157 tackles (103 solo), nine tackles for a loss, two sacks, two QB hits, four passes defensed, a forced fumble and a fumble recovery. >>> Has started all three playoff games over the last two seasons and finished No. 1 on the team in the 2020 postseason with 13
- tackles (eight solo).
- Became just the third undrafted player since 2000 to record 75-plus tackles as a rookie (Paul Worrilow and Joplo Bartu, 2013).
   Played in 43 games with 31 starts in his four seasons at UCLA, recording 212 tackles (139 solo), 21 tackles for a loss, five sacks, a forced fumble, two interceptions and 15 passes defensed.
   Attended Liberty High School in Bakersfield, Calif., where he was a teammate of Packers QB Jordan Love. Was named to the Dream Team by PrepStar and was selected to the Western 100 by the Tacoma News-Tribune as a senior.

2022 SEASON: Appeared in one game before being placed on injured reserve (Sept. 13)...At Minnesota (Sept. 11): Played nine snaps on defense and 15 on special teams before an ankle injury ended his day in the fourth quarter.

#### **KRYS BARNES' NFL REGULAR-SEASON DEFENSIVE STATISTICS**

							TA	CKLE	S			IN	TERC	EPT	101	IS							ST			MI	SC
YEAR	TEAM	GP	GS	TK	S	A	TFL	YDS	SK	YDS	QBH	NO	YDS	LG	TD	PD	FF	FR	TD	YDS	TK	S	A	FF	FR	S	A
2020	Packers	13	10	78	47	31	5	15	1.0	5.0	1	0	0	0	0	0	1	0	0	0	2	2	0	0	0	0	0
2021	Packers	16	13	79	56	23	4	13	1.0	8.0	1	0	0	0	0	4	0	1	0	1	2	2	0	0	1	0	0
2022	Packers	1	0	0	0	0	0	0	0.0	0.0	0	0	0	0	0	0	0	0	0	0	0	0	0	0	0	0	0
NFL T	OTALS	30	23	157	103	54	9	28	2.0	13.0	2	0	0	0	0	4	1	1	0	1	4	4	0	0	1	0	0

### **KRYS BARNES' NFL POSTSEASON DEFENSIVE STATISTICS**

							T	ACKL	ES			IN	TERC	EPT	ION	S							<b>S</b> 1	[		MIS	SC
YEAR	TEAM	GP	GS	TK	S	A	TFL	YDS	SK	YDS	QBH	NO	YDS	LG	TD	PD	FF	FR	TD	YDS	ΤK	S	A	FF	FR	S	A
2020	Packers	2	2	13	8	5	0	0	0.0	0.0	0	0	0	0	0	1	0	0	0	0	0	0	0	0	0	0	0
2021	Packers	1	1	7	4	3	1	1	0.0	0.0	0	0	0	0	0	0	0	0	0	0	0	0	0	0	0	0	0
NFL T	DTALS	3	3	20	12	8	1	1	0.0	0.0	0	0	0	0	0	1	0	0	0	0	0	0	0	0	0	0	0

### SINGLE-GAME HIGHS: DEFENSIVE

Total Tackles	14 at Chicago Bears, Jan 03, 2021
	10 at Tampa Bay Buccaneers, Oct 18, 2020
Solo Tackles	8 at Chicago Bears, Jan 03, 2021
	7 vs. Los Angeles Rams, Nov 28, 2021
	3 more at 7.
Sacks	1.0 at Cincinnati Bengals, Oct 10, 2021
	1.0 at Houston Texans, Oct 25, 2020
Passes Defensed	2 vs. Minnesota Vikings, Jan 02, 2022
	1 vs. Chicago Bears, Dec 12, 2021
	1 more at 1.

#### 2022 GXG REGULAR SEASON (PACKERS)

DATE OPPON	ENT P/	S TK S I	A SK YD	S INT F	D FF I	FR
09/11 at Vikin	gs F	P 001	0.0.0	0 0	0 0	0
09/18 Bears		1	NJURED	RESER	RVE	
09/25 at Bucc	aneers		NJURED			
10/02 Patriots	6		NJURED	RESEF	RVE	
10/09 Giants			NJURED			
10/16 Jets			NJURED			
2022 TOTALS	1.	0 00	00.00.	0 0	0 0	0

Forced Fumbles Fumble Recoveries **Tackles For Loss** 

1 vs. Carolina Panthers. Dec 19, 2020 1 vs. Detroit Lions, Sep 20, 2021

2 at Minnesota Vikings, Sep 13, 2020

1 at Detroit Lions, Jan 09, 2022

.6 more at 1.

Snecial Teams Tackles 1 at Minnesota Vikings, Nov 21, 2021 1 vs. Washington Football Team, Oct 24, 2021

2 more at 1



Ht: 6-3 | Wt: 232 | Born: July 1, 1993 | NFL Games Played/Started: 97/92 | Acquired: FA-21

#### AT A GLANCI

- First name is pronounced duh-VONN-dray.
- » Named first-team All-Pro by The Associated Press in 2021, becoming the first Green Bay inside linebacker to earn AP firstteam All-Pro honors since Ray Nitschke in 1966.
- Has played in 93 career regular-season games with 88 starts over six-plus seasons, appearing in 16 games and posting 90-plus tackles in all but his rookie year
- » Ranked No. 7 in the NFL among all defenders in tackles (career-high 145) last season and was the only player in the league with 120-plus tackles and multiple INTs (two), sacks (two) and forced fumbles (two).
- Prior to joining Green Bay in 2021, played four seasons for the Atlanta Falcons (2016-19), who originally drafted him in the fourth round, and a season for the Arizona Cardinals (2020). After a season (2012) at Hutchinson (Kan.) Community College, played in 39 games with 27 starts during his three years (2013-15) at the University of Minnesola, earning All-Big Ten honorable mention as a senior.

2022 SEASON: Is the only LB on the team to play every defensive snap this season, recording a team-high 49 tackles (30 solo), a pass defensed and three tackles for a loss (tied for No. 2 on the team)...Has 10 more tackles than anyone on the team...**At Minnesota** (Sept. 11): Led the team with 11 tackles (five solo) and a tackle for a loss...**Vs. Chicago (Sept. 18**): Finished with four tackles (two solo)...**At Tampa Bay (Sept. 25**): One of four Packers to play all 65 defensive snaps, led the team with 14 tackles (eight solo), a tackle for a loss and a pass defensed. It marked his 15th 10-plus-tackle game, including his eighth since the start of last season. With Tampa Bay (Sept. 25): One of four Packers to play all 65 defensive snaps, led the team with 14 tackles (eight solo), a tackle for a loss and a pass defensed. It marked his 15th 10-plus-tackle game, including his eighth since the start of last season. With Tampa Bay (Sept. 25): One day the team fead with start or loss of a yard on second-and-4. The Buce settled for a field goal after a sack by DL Kenny Clark on the next play...Vs. New England (Oct. 2): Tied for No. 2 on the team with seven tackles while tying for the team lead with six solo tackles...Vs. N. Y. Giants (Oct. 9): Posted five tackles (all solo to te for the team lead) and a tackle for a loss. Tacked PB Saquon Barkley to the flat and tackled him for a loss of a yard on a loss of a yard on a loss of a yard a loss of a yard a tack the tackle day and bark the third quarter...Vs. N.Y. Jets (Oct. 16): Led the team with eight tackles (four solo). Taemed with S Adrian Amos and then LB Rashan Gaw to brigo down PR Faree Hall for a loss. Target on provide tackbark observe late in the furt quarter. Gary to bring down RB Breece Hall for a loss of 3 yards on back-to-back plays late in the fourth guarter.

#### REGULAR-SEASON COMPARISON: DEFENSIVE - WASHINGTON COMMANDERS

				1	ACKLES								1	NISC	
DATE	OPP	W/L	GP/GS	тот	SOLO	ASST	SACK	YDS.	INT	TFL	PD	QBH	TD	FF	FR
11/4/18	ATL @ WAS	W	S	4	3	1	0.0	0.0	0	0	0	0	0	0	0
9/20/20	ARZ vs. WAS	W	S	10	8	2	0.0	0.0	0	2	2	0	0	0	0
10/24/21	GB vs. WAS	W	S	14	11	3	0.0	0.0	0	0	0	0	0	2	0
TOTALS		3/0	3/3	28	22	6	0.0	0.0	0	2	2	0	0	2	0

#### DE'VONDRE CAMPBELL'S NFL REGULAR-SEASON DEFENSIVE STATISTICS

							TAC	KLES	5			IN	TERC	EPT	101	NS .						្ទ	T j		MI	SC
YEAR	TEAM	GP	GS	TK	S	Α	TFL	YDS	SK	YDS	QBH	NO	YDS	LG	TD	PD	FF	FR	TD	YDS	TK	S A	FF	FR	S	Α
2016	Falcons	11	10	48	35	13	5	19	0.0	0.0	0	1	7	7	0	7	1	0	0	0	0	00	0	0	0	0
2017	Falcons	16	16	92	61	31	3	17	2.0	15.0	6	0	0	0	0	4	1	0	0	0	0	00	0	0	0	0
2018	Falcons	16	13	94	63	31	4	11	1.5	13.5	3	0	0	0	0	0	0	0	0	0	0	00	0	0	0	0
2019	Falcons	16	15	129	75	54	6	38	2.0	18.0	2	2	-5	0	0	5	3	1	0	0	0	00	0	0	0	0
2020	Cardinals	16	16	99	69	30	7	23	2.0	15.0	2	0	0	0	0	3	1	0	0	0	0	00	0	0	0	0
2021	Packers	16	16	145	101	44	6	16	2.0	8.0	6	2	15	13	0	5	2	1	0	3	1	10	0	0	0	0
2022	Packers	6	6	49	30	19	3	2	0.0	0.0	0	0	0	0	0	1	0	0	0	0	0	00	0	0	0	0
NFL TO	DTALS	97	92	656	434	222	34	126	9.5	69.5	19	5	17	13	0	25	8	2	0	3	1	1 0	0	0	0	0

#### **DE'VONDRE CAMPBELL'S NFL POSTSEASON DEFENSIVE STATISTICS** INTERCEPTIO YFAR TFAM GP **GS** TK S A TEL YDS SK YDS QBH NO YDS LG TD PD FF FR TD YDS TK S A FF FR S Α 8 3 0 0.0 0.0 0 0 0 0 Falcons 14 1.0 7.0 Falcons 0 0.0 Packers 0.0 6 26 22 4 0 0 0 0 0 NFL TOTALS 14 1.0 7.0 Π

### SINGLE-GAME HIGHS: DEFENSIVE

Total Tackles	17 vs. Tennessee Titans, Sep 29, 2019
	16 vs. Chicago Bears, Dec 12, 2021
Solo Tackles	12 vs. Cleveland Browns, Dec 25, 2021
	11 vs. Washington Football Team, Oct 24, 2021
	1 more at 11.
Sacks	1.0 at Baltimore Ravens, Dec 19, 2021
	1.0 at Arizona Cardinals, Oct 28, 2021
	7 more at 1.0.
Passes Defensed	3 vs. Arizona Cardinals, Nov 27, 2016
	2 vs. Washington Football Team, Sep 20, 2020
	2 more at 2.
Forced Fumbles	2 vs. Washington Football Team, Oct 24, 2021
	2 vs. Tennessee Titans, Sep 29, 2019

Fumble Recoveries	1 at San Francisco 49ers, Sep 26, 2021
	1 at San Francisco 49ers, Dec 15, 2019
Tackles For Loss	2 at Arizona Cardinals, Oct 28, 2021
	2 at New England Patriots, Nov 29, 2020
	3 more at 2.
Interceptions	1 at Cincinnati Bengals, Oct 10, 2021
	1 vs. Detroit Lions, Sep 20, 2021
	3 more at 1.
Interception Return Yards	13 at Cincinnati Bengals, Oct 10, 2021
	7 vs. Arizona Cardinals, Nov 27, 2016

	OVO UFOOF			• •	FAVE		<i>.</i> ,			
DATE	OPPONENT	P/S	TK	S	A SK	YDS	IŃT	PD	FF	FR
09/11	at Vikings	S	11	5	6 0.0	0.0	0	0	0	0
09/18	Bears	S	4	2	2 0.0	0.0	0	0	0	0
09/25	at Buccaneers	S	14	8	6 0.0	0.0	0	1	0	0
10/02	Patriots	S	7	6	1 0.0	0.0	0	0	0	0
10/09	Giants	S	5	5	0.0 0	0.0	0	0	0	0
10/16	Jets	S	8	4	4 0.0	0.0	0	0	0	0
2022 T	OTALS	6-6	49	30	190.0	0.0	0	1	0	0



AT A GLANCE

- » First name is pronounced tuh-REEK.
- Appeared in 52 games in five collegiate seasons, including 50 straight contests to close his career, and made 41 starts.
   Totaled 223 tackles (153 solo), 6½ tackles for a loss, four interceptions, 22 passes defensed and three forced fumbles.
   Recorded a career-best 65 tackles (40 solo) in 2021, ranking No. 5 on the team and No. 2 among defensive backs.

- » Was the first defensive player drafted out of Georgia Tech since DT Adam Gotsis was selected by the Denver Broncos in the second round (No. 63 overall) in 2016. »
- Was a four-year letterwinner and three-year captain at Long County High School (Ludowici, Ga.), earning first-team all-state honors as a senior from RecruitGeorgia.com.

2022 SEASON: Has appeared in three games after previously being inactive (healthy scratch) for two games and dressing but not playing in one contest...At Minnesota (Sept. 11): Inactive (healthy scratch)...Vs. Chicago (Sept. 18): Inactive (healthy scratch)...At Tampa Bay (Sept. 25): Was active, but did not play...Vs. New England (Oct. 2): Appeared on six special teams snaps in his NFL debut...Vs. N.Y. Giants (Oct. 9): Appeared on three special teams snaps...Vs. N.Y. Jets (Oct. 16): Appeared on six special teams snaps.

TARIQ CARPENTER'S NFL REGULAR-SEASON DEFENSIVE STATISTICS

					_		T	ACKL	.ES			IN	ITERC	EPT		IS							<b>S</b> 1	ſ		MI	SC
YEAR	TEAM	G	P G	S TK		S A	TFL	YDS	SK	YDS	QBH	NO	YDS	LG	TD	PD	FF	FR	TD	YDS	ΤK	S	Α	FF	FR	S	A
2022	Packers		3	) (	0	0 0	0	0	0.0	0.0	0	0	0	0	0	0	0	0	0	0	0	0	0	0	0	0	0
NFL TO	DTALS		3	) (	0	) (	0	0	0.0	0.0	0	0	0	0	0	0	0	0	0	0	0	0	0	0	0	0	0

2022	GXG	<b>REGUL</b>	AR SEA	SON	(PACK	ERS)	

DATE	OPPONENT	P/S	TK S A SK	YDS	NT F	PD	FFI	FR
09/11	at Vikings		ON IN	ACTI\	/E L	IST	Γ	
09/18	Bears		ON IN	ACTI\	/E L	IST	Г	
09/25	at Buccaneers		DID NO			00	N-	
				NJUR	Y) `			
10/02	Patriots	Р	0 0 0 0.0	0.0	Ó	0	0	0
10/09	Giants	Р	0 0 0 0.0	0.0	0	0	0	0
10/16	Jets	Р	0 0 0 0.0	0.0	0	0	0	0
2022 T	OTALS	3-0	0000.0	0.0	0	0	0	0



#### AT A GLANCE

- » Has earned two trips to the Pro Bowl (2019, 2021), joining Henry Jordan (1960-61, 1963, 1966) and Dave Hanner (1953-54) as the only Packers defensive tackles to make multiple Pro Bowls.
- With 22% sacks from 2016-21, ranked No. 1 among Green Bay defensive linemen and No. 3 on the team over that span, while his four forced fumbles ranked No. 2 on the team. 33
- 33
- Has led or tied for the lead on the defensive line in tackles (48, 41, 89, 72, 78, 33) all six years he has been with the Packers. Has 4½ career postseason sacks, tied for No. 4 in team history (since 1982) and tied for No. 5 in the NFL from 2019-21. Earned third-team All-America honors from The Associated Press and first-team All-Pacific-12 recognition from the coaches 33
- >> and media as a junior at UCLA in 2015.

2022 SEASON: Has started all six contests and is No. 3 on the team with five QB hits while also recording 21 tackles (10 solo), two sacks (No. 3 on the team) and three tackles for a loss (tied for No. 2 on the team)...**At Minnesota (Sept. 11)**: Posted four tackles (three solo), a tackle for a loss and two QB hits. Teamed with LB Rashan Gary to take down RB Dalvin Cook for a loss of a yard late in the third quarter. Helped force incompletions on both of his QB hits...**Vs. Chicago (Sept. 18)**: Finished with an assisted tackle and a **N.Y. Jets (Oct. 16):** Led the defensive line with 46 snaps played and recorded three tackles (all assists).

#### **REGULAR-SEASON COMPARISON: DEFENSIVE - WASHINGTON COMMANDERS**

				1	ACKLES								I	/ISC	
DATE	OPP	W/L	GP/GS	тот	SOLO	ASST	SACK	YDS.	INT	TFL	PD	QBH	TD	FF	FR
11/20/16	GB @ WAS	L	Р	3	0	3	0.0	0.0	0	0	0	0	0	0	0
9/23/18	GB @ WAS	L	S	10	7	3	0.0	0.0	0	0	1	0	0	0	0
12/8/19	GB vs. WAS	W	S	6	2	4	1.5	14.5	0	1	0	1	0	0	0
10/24/21	GB vs. WAS	W	S	0	0	0	0.0	0.0	0	0	0	1	0	0	0
TOTALS		2/2	4/3	19	9	10	1.5	14.5	0	1	1	2	0	0	0

KENI	NY CLAR	K'S NFL	REGI	ULA	R-SE	ASC	N D	EFEI	NSIV	E STA	TIST	ICS								
							TA	CKLES	;				NTERC	EPTI	ONS					
YEAR	TEAM	GP	GS	TK	S	Α	TFL	YDS	SK	YDS	QBH	NO	YDS	LG	TD	PD	FF	FR	TD	YDS
2016	Packers	16	2	33	14	19	1	1	0.0	0.0	2	0	0	0	0	2	0	2	0	2
2017	Packers	15	15	78	39	39	6	24	4.5	26.5	6	0	0	0	0	1	2	0	0	0
2018	Packers	13	13	73	46	27	11	48	6.0	43.0	9	0	0	0	0	3	1	2	0	0
2019	Packers	16	16	89	52	37	11	34	6.0	36.5	28	0	0	0	0	0	1	0	0	0
2020	Packers	13	13	42	28	14	3	14	2.0	12.0	6	0	0	0	0	0	0	0	0	0
2021	Packers	16	16	48	27	21	6	34	4.0	46.0	13	0	0	0	0	0	0	1	0	0
2022	Packers	6	6	21	10	11	3	14	2.0	14.0	5	0	0	0	0	0	0	0	0	0
NFL TO	DTALS	95	81	384	216	168	41	169	24.5	178.0	69	0	0	0	0	6	4	5	0	2

#### KENNY CLARK'S NFL POSTSEASON DEFENSIVE STATISTICS

							T/	CKLES	3				INTERO	EPT	ONS					
YEAR	TEAM	GP	GS	TK	S	Α	TFL	YDS	SK	YDS	QBH	NO	YDS	LG	TD	PD	FF	FR	TD	YDS
2016	Packers	3	0	9	5	4	1	2	0.0	0.0	0	0	0	0	0	0	0	0	0	0
2019	Packers	2	2	7	5	2	1	2	1.0	2.0	3	0	0	0	0	0	0	0	0	0
2020	Packers	2	2	11	6	5	2	11	2.5	15.5	3	0	0	0	0	0	0	0	0	0
2021	Packers	1	1	6	4	2	1	6	1.0	6.0	2	0	0	0	0	0	0	0	0	0
NFL T	DTALS	8	5	33	20	13	5	21	4.5	23.5	8	0	0	0	0	0	0	0	0	0

### SINGLE-GAME HIGHS: DEFENSIVE

Total Tackles	10 at Washington Redskins, Sep 23, 2018 10 at Minnesota Vikings, Oct 15, 2017
Solo Tackles	7 vs. Arizona Cardinals, Dec 02, 2018 7 at Washington Redskins, Sep 23, 2018 1 more at 7.
Sacks	2.0 at Tampa Bay Buccaneers, Sep 25, 2022 2.0 at Chicago Bears, Oct 17, 2021 3 more at 2.0.
Passes Defensed	1 vs. Arizona Cardinals, Dec 02, 2018 1 at Washington Redskins, Sep 23, 2018 4 more at 1.

### Forced Fumbles 1 vs. Minnesota Vikings, Sep 15, 2019 1 vs. Buffalo Bills, Sep 30, 2018 ...2 more at 1. Fumble Recoveries 1 vs. Pittsburgh Steelers, Oct 03, 2021 1 vs. Buffalo Bills, Sep 30, 2018 ...3 more at 1. Tackles For Loss 4 at Los Angeles Rams, Oct 28, 2018 3 vs. Chicago Bears, Dec 15, 2019 Longest Opponent's Fumble Return 2 vs. New York Giants, Oct 09, 2016

DATE	UPPUNENT	P/S	IK	S	A SK	YDS	INI	PD	FF	FK
09/11	at Vikings	S	4	3	1 0.0	0.0	0	0	0	0
09/18	Bears	S	1	0	1 0.0	0.0	0	0	0	0
09/25	at Buccaneers	S	4	3	1 2.0	14.0	0	0	0	0
10/02	Patriots	S	6	2	4 0.0	0.0	0	0	0	0
10/09	Giants	S	3	2	1 0.0	0.0	0	0	0	0
10/16	Jets	S	3	0	3 0.0	0.0	0	0	0	0
2022 T	OTALS	6-6	21	10	11 2.0	14.0	0	0	0	0



Ht: 5-10 | Wt: 192 | Born: August 22, 1990 | NFL Games Played/Started: 148/85 | Acquired: T-21 (Hou.)

#### AT A GLANCE

- Ranks No. 6 in franchise history in receptions (516), No. 11 in receiving yards (6,156) and No. 10 in TD catches (46). Was one of only three players in the NFL (WR T.Y. Hilton, TE Jimmy Graham) to post multiple TD receptions in each of the last 33 10 seasons (2012-21)
- Is one of only five players in NFL history with 600-plus catches, 7,000-plus receiving yards, 50-plus receiving TDs and a TD on a kickoff return and a punt return (Antonio Brown, Tim Brown, Derrick Mason, Steve Smith).
   Posted career highs in catches (91), receiving yards (1,287) and receiving TDs (12) with the Packers in 2014 on the way to earning his first career Pro Bowl selection (injury replacement for WR Dez Bryant).
   Set a franchise single-season record with a league-high 2,342 combined net yards in 2012, topping the previous team mark of 2,250 yards by RB Ahman Green in 2003.

- With 954 receiving yards and 964 kickoff return yards in 2012, is the only player in NFL history to post 900-plus yards in each category in the same season
- Ranked No. 2 in the NEL in kickoff return average (27.7) in 2011, setting a franchise rookie record with 941 kickoff return yards on the season, and was named to the All-Rookie team by Pro Football Weekly/PFWA. Set the SEC single-season record for all-purpose yards with 2,396 in 2010, breaking the previous mark of 2,310 yards by Arkansas RB Darren McFadden in 2007, on his way to earning first-team All-America honors from The Associated Press, 33 ESPN.com and SportsIllustrated.com.

2022 SEASON: Has played in all six games with one start and has 18 receptions for 257 yards (14.3 avg.), with 12 of the receptions picking up first downs...Has six catches for 102 yards (17.0 avg.) on third down, with all six receptions picking up first downs...Has six catches for 102 yards (17.0 avg.) on third down, with all six receptions picking up first downs...Has six catches for 102 yards (17.0 avg.) on third down, with all six receptions picking up first downs...At Minnesota (Sept. 11): Appeared on 37 snaps and caught two passes for 14 yards (7.0 avg.). His second reception gave him 500 catches as a Packer...Vs. Chicago (Sept. 18): Started and played 20 snaps, hauling in three passes for 37 yards (12.3 avg.), including a 9-yard grab to the Chicago 15 on a third-and-8 in the second quarter that helped lead to a Green Bay TD two plays later...At Tampa Bay (Sept. 25): Played 25 snaps despite missing the week of practice (illness), finishing with two receptions for 57 yards (28.5 avg.), highlighted by a 40-yard reception in the second quarter down to the Tampa Bay 22...Vs. New England (Oct. 2): Played 25 snaps and posted three receptions for 42 yards (14.0 avg.), including a 24-yard catch on a third-and-6 in the fourth quarter to the New England on Green Bay's game-tying drive that was the 600th catch of his career. Had another key third-down grab in over the middle on third-and-1 to the New England 45. on the Packers', amae-winning drive. overtime, having and in the pay spanner with grave that was the obout cathof in scatter. That allotter key initrodown grad in overtime, having in an 11-yard pass over the middle on third-and-1 to the New England 45 on the Packers' game-winning drive...Vs. N.Y. Giants (Oct. 9): Led the team with 99 receiving yards on seven receptions (14.1 ayo), his top receiving-yardage total since Nov. 17, 2019, at Detroit (115 yards) when he was with the Cowboys...Vs. N.Y. Jets (Oct. 16): Played 26 snaps and had an 8-yard reception, but sustained an ankle injury in the third quarter that would sideline him for the remainder of the game.

REGUL	AR-SEASON		MPARIS	ON: RECEIV	ING - WAS	SHINGTON	сомма	NDERS		
DATE	OPP	W/L	GP/GS	REC	YDS.	AVG.	TD	LG	TGTS	YAC
9/15/13	GB vs. WAS	W	Р	9	128	14.2	1	35t	10	79
11/20/16	GB @ WAS	L	S	3	84	28.0	0	47	5	60
9/23/18	GB @ WAS	L	S	4	22	5.5	0	11	11	13
9/15/19	DAL @ WAS	W	Р	5	24	4.8	0	9	6	22
12/29/19	DAL vs. WAS	W	S	5	81	16.2	0	32	6	48
10/24/21	GB vs. WAS	W	Р	3	22	7.3	0	15	4	7
TOTALS		4/2	6/3	29	361	12.4	1	47	42	229

POSTS	EASON CO	MPAF	RISON:	RECEIVING	WASHIN	GTON COM	MANDEF	lS		
DATE	OPP	W/L	GP/GS	REC	YDS.	AVG.	TD	LG	TGTS	YAC
1/10/16	GB @ WAS	W	S	3	38	12.7	1	15	8	13
TOTALS		1/0	1/1	3	38	12.7	1	15	8	13

RAN	DALL COE	B'S NFL	REG	ULAR-S	EASON	RUSHIN	G/REC	EIVIN		ISTICS			
					REC	EIVING				RUS	SHING		
DATE	TEAM	GP	GS	NO.	YDS.	AVG.	LG	TD	NO.	YDS.	AVG.	LG	TD
2011	Packers	15	0	25	375	15.0	61	1	2	5	2.5	4	0
2012	Packers	15	8	80	954	11.9	39t	8	10	132	13.2	28	0
2013	Packers	6	4	31	433	14.0	48t	4	4	78	19.5	67	0
2014	Packers	16	16	91	1,287	14.1	70t	12	11	37	3.4	12	0
2015	Packers	16	15	79	829	10.5	53t	6	13	50	3.8	12	0
2016	Packers	13	10	60	610	10.2	47	4	10	33	3.3	14	0
2017	Packers	15	14	66	653	9.9	46	4	9	17	1.9	10	0
2018	Packers	9	6	38	383	10.1	75t	2	0	0	0.0	0	0
2019	Cowboys	15	6	55	828	15.1	59	3	3	11	3.7	7	0
2020	Texans	10	2	38	441	11.6	34	3	0	0	0.0	0	0
2021	Packers	12	3	28	375	13.4	54	5	1	1	1.0	1	0
2022	Packers	6	1	18	257	14.3	40	0	0	0	0.0	0	0
NFL T	DTALS	148	85	609	7,425	12.2	75t	52	63	364	5.8	67	0

### RANDALL COBB'S NFL POSTSEASON RUSHING/RECEIVING STATISTICS

					REC	EIVING				RU	SHING		
DATE	TEAM	GP	GS	NO.	YDS.	AVG.	LG	TD	NO.	YDS.	AVG.	LG	TD
2011	Packers	1	0	3	38	12.7	21	0	0	0	0.0	0	0
2012	Packers	2	2	6	31	5.2	8	0	4	29	7.3	19	0
2013	Packers	1	1	2	51	25.5	26	0	1	1	1.0	1	0
2014	Packers	2	2	15	178	11.9	31	1	2	5	2.5	3	0
2015	Packers	2	2	3	38	12.7	15	1	5	24	4.8	9	0
2016	Packers	3	3	18	260	14.4	42t	3	0	0	0.0	0	0
2021	Packers	1	0	0	0	0.0	0	0	0	0	0.0	0	0
NFL T	OTALS	12	10	47	596	12.7	42t	5	12	59	4.9	19	0

### RANDALL COBB'S NFL REGULAR-SEASON RETURN STATISTICS

			KICKOF	RETURNS	3				PUNT RETI	JRNS		
DATE	TEAM	RET.	YDS.	AVG.	LG	TD	NO.	FC	YDS.	AVG.	LG	TD
2011	Packers	34	941	27.7	108t	1	26	18	295	11.3	80t	1
2012	Packers	38	964	25.4	46	0	31	21	292	9.4	75t	1
2013	Packers	1	10	10.0	10	0	3	5	23	7.7	16	0
2014	Packers	1	0	0.0	0	0	14	9	112	8.0	24	0
2015	Packers	0	0	0.0	0	0	4	4	10	2.5	10	0
2016	Packers	0	0	0.0	0	0	4	4	54	13.5	23	0
2017	Packers	0	0	0.0	0	0	0	0	0	0.0	0	0
2018	Packers	0	0	0.0	0	0	7	6	46	6.6	17	0
2019	Cowboys	2	11	5.5	11	0	4	9	34	8.5	14	0
2020	Texans	0	0	0.0	0	0	0	0	0	0.0	0	0
2021	Packers	0	0	0.0	0	0	1	0	0	0.0	0	0
2022	Packers	0	0	0.0	0	0	0	0	0	0.0	0	0
NFL T	DTALS	76	1,926	25.3	108t	1	94	76	866	9.2	80t	2

### RANDALL COBB'S NFL POSTSEASON RETURN STATISTICS

			KICKOF	F RETURN	8				PUNT RE	TURNS		
DATE	TEAM	RET.	YDS.	AVG.	LG	TD	NO.	FC	YDS.	AVG.	LG	TD
2011	Packers	2	51	25.5	27	0	1	0	16	16.0	16	0
2012	Packers	4	71	17.8	27	0	5	0	17	3.4	6	0
2013	Packers	4	87	21.8	23	0	0	0	0	0.0	0	0
2014	Packers	2	28	14.0	23	0	0	0	0	0.0	0	0
2015	Packers	0	0	0.0	0	0	0	0	0	0.0	0	0
2016	Packers	0	0	0.0	0	0	0	2	0	0.0	0	0
2021	Packers	0	0	0.0	0	0	0	0	0	0.0	0	0
NFL T	OTALS	12	237	19.8	27	0	6	2	33	5.5	16	0

### SINGLE-GAME HIGHS: RUSHING/RECEIVING/RETURNS

Rush Attempts	5 vs. Chicago Bears, Oct 20, 2016 4 at Chicago Bears, Nov 12, 2017 1 more at 4.	Receiving TDs	3 vs. Kansas City Chiefs, Sep 28, 2015 2 at Arizona Cardinals, Oct 28, 2021 7 more at 2.
Rushing Yards	72 vs. Detroit Lions, Oct 06, 2013 29 vs. Arizona Cardinals, Nov 04, 2012	All-Purpose Yards	230 vs. San Francisco 49ers, Sep 09, 2012 227 at New York Giants, Nov 25, 2012
Longest Runs	67 vs. Detroit Lions, Oct 06, 2013 28 vs. Chicago Bears, Sep 13, 2012	Punt Return Yards	80 vs. San Francisco 49ers, Sep 09, 2012 80 vs. Minnesota Vikings, Nov 14, 2011
Receptions	11 vs. Chicago Bears, Oct 20, 2016 11 at Tampa Bay Buccaneers, Dec 21, 2014	Longest Punt Return	80t vs. Minnesota Vikings, Nov 14, 2011 75t vs. San Francisco 49ers, Sep 09, 2012
Receiving Yards	142 vs. Chicago Bears, Sep 09, 2018 131 at Tampa Bay Buccaneers, Dec 21, 2014	Punt Returns	5 at Chicago Bears, Sep 25, 2011 4 at Washington Redskins, Sep 23, 2018
Longest Receptions	75t vs. Chicago Bears, Sep 09, 2018		2 more at 4.
	70t at New Orleans Saints, Oct 26, 2014	Punt Return TDs	1 vs. San Francisco 49ers, Sep 09, 2012 1 vs. Minnesota Vikings, Nov 14, 2011

### **100-YARD RECEIVING GAMES (15): REGULAR-SEASON**

100-TA	KD RECEIVING (	SAIVIES (15): KEU	JULAK-JEAJUP			
DATE	TEAM	NO.	YDS.	AVG.	LG	TD
10/14/12	at Texans	7	102	14.6	24	0
12/09/12	LIONS	7	102	14.6	38	0
12/16/12	at Bears	6	115	19.2	31	0
09/08/13	at 49ers	7	108	15.4	38	1
09/15/13	COMMANDERS	9	128	14.2	35t	1
09/28/14	at Bears	7	113	16.1	46	2
10/19/14	PANTHERS	6	121	20.2	47	1
10/26/14	at Saints	5	126	25.2	70t	1
11/16/14	EAGLES	10	129	12.9	22	0
12/21/14	at Buccaneers	11	131	11.9	30	0
09/20/15	SEAHAWKS	8	116	14.5	25	0
10/09/16	GIANTS	9	108	12.0	21	0
09/09/18	BEARS	9	142	15.8	75t	1
11/10/19	VIKINGS	6	106	17.7	24	1
11/17/19	at Lions	4	115	28.8	49	1
100-YA	RD RECEIVING O	GAMES (2): POST	TSEASON			
DATE	TEAM	NO.	YDS.	AVG.	LG	TD
01/11/15	COWBOYS	8	116	14.5	31	0
01/08/17	GIANTS	5	116	23.2	42t	3

			, í	REC	EIVING				RUS	SHING		
DATE	OPPONENT	P/S	NO.	YDS.	AVG.	LG	TD	NO.	YDS.	AVG.	LG	TD
09/11	at Vikings	Р	2	14	7.0	8	0	0	0	0.0	0	0
09/18	Bears	S	3	37	12.3	20	0	0	0	0.0	0	0
09/25	at Buccaneers	Р	2	57	28.5	40	0	0	0	0.0	0	0
10/02	Patriots	Р	3	42	14.0	24	0	0	0	0.0	0	0
10/09	Giants	Р	7	99	14.1	35	0	0	0	0.0	0	0
10/16	Jets	Р	1	8	8.0	8	0	0	0	0.0	0	0
2022 TOTALS		6-1	18	257	14.3	40	0	0	0	0.0	0	0



Ht: 6-2 | Wt: 248 | Born: October 9, 1998 | NFL Games Played/Started: 6/0 | Acquired: FA-22

2022 SEASON: Has played in all six games, handling snapping duties on all punts and placements...Has recorded a tackle on special teams...At Minnesota (Sept. 11): Appeared on five special teams snaps in his NFL debut...Vs. Chicago (Sept. 18): Appeared on seven special teams snaps...Vs. New England (Oct. 2): Played 10 special teams snaps...Vs. N.Y. Gints (Oct. 9): Appeared on seven special teams snaps...Vs. New England (Oct. 2): Played 10 special teams snaps and registered a tackle.

#### JACK COCO'S NFL REGULAR-SEASON STATISTICS GP DATE TEAM 2022 Packers 6 NFL TOTALS 6

DATE	OPPONENT				W/L	SCORE
09/11	at Vikings	Р			L	7-23
09/18	Bears	Р			W	27-10
09/25	at Buccaneers	Р			W	14-12
10/02	Patriots	Р			W	27-24+
10/09	Giants	Р			L	22-27
10/16	Jets	Р			L	10-27
2022 TOT	ALS	6			3-3	
+ - Overtime	е					



Ht: 6-1 | Wt: 207 | Born: September 3, 1984 | NFL Games Played/Started: 247/0 | Acquired: D6c-07

#### AT A GLANCI

- With 1,839 career points, ranks No. 1 on the all-time franchise scoring list, having surpassed K Ryan Longwell (1,054) in 2015. Ranks No. 14 in NFL history in scoring.
   Is the all-time franchise leader in field goals (377), 50-yard field goals (42) and extra points (708).
   Is the all-time franchise leader in field goals (377), 50-yard field goals (42) and extra points (708).
   Has not missed a game in his career, plaving in 247 straight contests in the regular season. Ranks No. 2 in team history for games played and consecutive games played (QB Brett Favre, 255).
   Has kicked the eight longest field goals in franchise history (58-yarder in 2011, two 57-yarders in 2013 and one in 2020, 56-yarder in 2014).
   Among kickers with 100-plus career attempts, ranks No. 2 in franchise history with a field-goal percentage of 81.25 (377/464).
   Set a club record with 27 consecutive field goals made (2020-21), topping his own mark of 23 straight in 2010-11.
   Set a single-season franchise record (min. one attempt per game) for FG percentage when he connected on all 16 attempts in 2002 (100.0 pct.), eclipsing his mark (2019) and K Jan Stenerud's mark (1981) of 91.67 pct. (22 of 24).
   Registered a team-record 10 straight 100-point seasons (2007-16), one of only four players in NFL history to post 100-plus points in 10-plus consecutive seasons (Jason Elam, 16, 1993-2008; Adam Vinatieri, 13, 1996-2008; Justin Tucker, 10, 2012-21). 2012-21)
- Is the only player in franchise history to record five FGs in a game three times in his career (Week 5 vs. Detroit in 2013, Week 11 at Minnesota in 2015, Week 2 vs. Minnesota in 2018).
   Holds the NFL postseason record for most consecutive FGs made with 23 straight from 2010-16.
- » Has scored 163 points during his career in the postseason, No. 1 in team history and No. 4 in NFL playoff annals.

2022 SEASON: Has played in all six games, converting on 7 of 8 field-goal attempts (87.5 pct.) and all 12 extra points...At Minnesota (Sept. 11): Connected on his lone extra point of the afternoon and posted one touchback on two kickoffs...Vs. Chicago (Sept. 18): Made both of his FG attempts, connecting from 40 and 28 yards out. His third extra point of the night was the 700th of his ris career as he became just the fifth kicker in league history to connect on 700-plus extra points...At Tampa Bay (Sept. 25): Connected on both of his field goal attempts, connecting from 38 and 31 yards out. His third extra points...At rampa Bay (Sept. 25): Connected on both of his field goal attempts, connecting from 38 and 31 yards out. His second field goal on the night was the routen winner as time expired in overtime...Vs. N.Y. Giants (Oct. 9): Connected on both of his FG attempts (46, 48 yards), his first game with two FGs of 45-plus yards since at New Orleans in Week 3 of 2020. Also made both extra point attempts, with his lone FG coming from 29 yards out. Converted on his lone extra point ad also logged one touchback.

#### REGULAR-SEASON COMPARISON: KICKING - WASHINGTON COMMANDERS

DATE	OPP	W/L	GP/GS	FGM	FGA	PCT	LONG	XPM	XPA	PTS	1-19	20-29	30-39	40-49	50+	KO	TB
10/14/07	GB vs. WAS	W	Р	1	3	33.3%	37	2	2	5	0-0	0-0	1-1	0-0	0-0	4	0
10/10/10	GB @ WAS	L	Р	2	4	50%	52	1	1	7	0-0	0-0	0-0	0-0	0-1	4	0
9/15/13	GB vs. WAS	W	Р	1	1	100%	28	5	5	8	0-0	1-1	0-0	0-0	0-0	0	0
11/20/16	GB @ WAS	L	Р	1	2	50%	36	3	3	6	0-0	0-0	0-1	0-0	0-0	5	3
9/23/18	GB @ WAS	L	Р	1	1	100%	41	2	2	5	0-0	0-0	0-0	1-1	0-0	4	2
12/8/19	GB vs. WAS	W	Р	2	2	100%	33	2	2	8	0-0	0-0	1-1	0-0	0-0	5	4
10/24/21	GB vs. WAS	W	Р	1	2	50%	39	3	3	6	0-0	0-0	1-1	0-0	0-0	5	1
TOTALS		4/3	7/0	9	15	60%	52	18	18	45	0-0	1-1	3-4	1-1	0-1	27	10

#### POSTSEASON COMPARISON: KICKING - WASHINGTON COMMANDERS

DATE	OPP	W/L	GP/GS	FGM	FGA	PCT	LONG	XPM	XPA	PTS	1-19	20-29	30-39	40-49	50+	КО	TB
1/10/16	GB @ WAS	W	Р	2	2	100%	43	3	3	9	0-0	0-0	0-0	1-1	0-0	7	3
TOTALS		1/0	1/0	2	2	100%	43	3	3	9	0-0	0-0	0-0	1-1	0-0	7	3

MAS	ON CROS	BY'S NFL	L REGUL/	AR-SEAS	ON KICK	ING S	TATISTIC	:s			
DATE	TEAM	GP	FGM	FGA	PCT.	LG	ХР	XPA	PCT.	BLK	PTS
2007	Packers	16	31	39	79.5	53	48	48	100.0	1	141
2008	Packers	16	27	34	79.4	53	46	46	100.0	2	127
2009	Packers	16	27	36	75.0	52	48	49	98.0	0	129
2010	Packers	16	22	28	78.6	56	46	46	100.0	2	112
2011	Packers	16	24	28	85.7	58	68	69	98.6	0	140
2012	Packers	16	21	33	63.6	54	50	50	100.0	0	113
2013	Packers	16	33	37	89.2	57	42	42	100.0	0	141
2014	Packers	16	27	33	81.8	55	53	55	96.4	3	134
2015	Packers	16	24	28	85.7	56	36	36	100.0	1	108
2016	Packers	16	26	30	86.7	53	44	47	93.6	1	122
2017	Packers	16	15	19	78.9	50	33	35	94.3	1	78
2018	Packers	16	30	37	81.1	53	34	36	94.4	0	124
2019	Packers	16	22	24	91.7	54	40	41	97.6	0	106
2020	Packers	16	16	16	100.0	57	59	63	93.7	0	107
2021	Packers	17	25	34	73.5	54	49	51	96.1	2	124
2022	Packers	6	7	8	87.5	48	12	12	100.0	1	33
NFL TO	DTALS	247	377	464	81.3	58	708	726	97.5	14	1,839

MAS	ON CROS	BY'S NF	L POSTSE	ASON K	ICKING S	TATIS	STICS				
DATE	TEAM	GP	FGM	FGA	PCT.	LG	ХР	XPA	PCT.	BLK	PTS
2007	Packers	2	2	2	100.0	37	8	8	100.0	0	14
2009	Packers	1	1	2	50.0	20	6	6	100.0	0	9
2010	Packers	4	3	4	75.0	43	16	16	100.0	0	25
2011	Packers	1	2	2	100.0	47	2	2	100.0	0	8
2012	Packers	2	2	2	100.0	31	7	7	100.0	0	13
2013	Packers	1	2	2	100.0	34	2	2	100.0	0	8
2014	Packers	2	7	7	100.0	48	3	3	100.0	0	24
2015	Packers	2	4	4	100.0	43	5	5	100.0	0	17
2016	Packers	3	3	4	75.0	56	10	10	100.0	0	19
2019	Packers	2	0	0	0.0	0	6	6	100.0	0	6
2020	Packers	2	4	4	100.0	39	4	4	100.0	0	16
2021	Packers	1	1	2	50.0	33	1	1	100.0	1	4
NFL TO	DTALS	23	31	35	88.6	56	70	70	100.0	1	163

MAS	ON CROS	BY'S NFL	REGUL	AR-SEASO	N FIEL	D-GOAL	ACCURA		ISTICS		
DATE	TEAM	1-19	PCT.	20-29	PCT.	30-39	PCT.	40-49	PCT.	50+	PCT.
2007	Packers	1-1	100.0	8-8	100.0	10-11	90.9	9-14	64.3	3-5	60.0
2008	Packers	1-1	100.0	8-8	100.0	10-13	76.9	5-6	83.3	3-6	50.0
2009	Packers	1-1	100.0	13-13	100.0	7-9	77.8	4-7	57.1	2-6	33.3
2010	Packers	1-1	100.0	7-8	87.5	4-5	80.0	8-10	80.0	2-4	50.0
2011	Packers	1-1	100.0	4-5	80.0	14-14	100.0	3-5	60.0	2-3	66.7
2012	Packers	0-0	0.0	5-5	100.0	5-7	71.4	9-12	75.0	2-9	22.2
2013	Packers	1-1	100.0	13-13	100.0	8-8	100.0	6-8	75.0	5-7	71.4
2014	Packers	0-0	0.0	7-7	100.0	11-12	91.7	5-7	71.4	4-7	57.1
2015	Packers	1-1	100.0	7-7	100.0	4-4	100.0	8-11	72.7	4-5	80.0
2016	Packers	1-1	100.0	6-6	100.0	13-15	86.7	5-6	83.3	1-2	50.0
2017	Packers	0-0	0.0	8-8	100.0	2-4	50.0	4-4	100.0	1-3	33.3
2018	Packers	0-0	0.0	4-4	100.0	10-11	90.9	11-15	73.3	5-7	71.4
2019	Packers	1-1	100.0	2-2	100.0	11-11	100.0	7-8	87.5	1-2	50.0
2020	Packers	1-1	100.0	1-1	100.0	5-5	100.0	5-5	100.0	4-4	100.0
2021	Packers	0-0	0.0	9-9	100.0	9-13	69.2	4-8	50.0	3-4	75.0
2022	Packers	0-0	0.0	2-2	100.0	2-2	100.0	3-4	75.0	0-0	0.0
NFL TO	DTALS	10-10	100.0	104-106	98.1	125-144	86.8	96-130	73.8	42-74	56.8

MAS	ON CROS	BY'S NFL	POSTSE	ASON FI	ELD-GO	AL ACCU	JRACY S	TATISTI	<u>es</u>		
DATE	TEAM	1-19	PCT.	20-29	PCT.	30-39	PCT.	40-49	PCT.	50+	PCT.
2007	Packers	0-0	0.0	0-0	0.0	2-2	100.0	0-0	0.0	0-0	0.0
2009	Packers	0-0	0.0	1-1	100.0	0-0	0.0	0-0	0.0	0-1	0.0
2010	Packers	0-0	0.0	1-1	100.0	1-1	100.0	1-1	100.0	0-1	0.0
2011	Packers	0-0	0.0	0-0	0.0	1-1	100.0	1-1	100.0	0-0	0.0
2012	Packers	0-0	0.0	1-1	100.0	1-1	100.0	0-0	0.0	0-0	0.0
2013	Packers	0-0	0.0	1-1	100.0	1-1	100.0	0-0	0.0	0-0	0.0
2014	Packers	2-2	100.0	0-0	0.0	1-1	100.0	4-4	100.0	0-0	0.0
2015	Packers	0-0	0.0	2-2	100.0	1-1	100.0	1-1	100.0	0-0	0.0
2016	Packers	0-0	0.0	0-0	0.0	1-1	100.0	0-1	0.0	2-2	100.0
2019	Packers	0-0	0.0	0-0	0.0	0-0	0.0	0-0	0.0	0-0	0.0
2020	Packers	0-0	0.0	3-3	100.0	1-1	100.0	0-0	0.0	0-0	0.0
2021	Packers	0-0	0.0	0-0	0.0	1-2	50.0	0-0	0.0	0-0	0.0
NFL T	OTALS	2-2	100.0	9-9	100.0	11-12	91.7	7-8	87.5	2-4	50.0

### SINGLE-GAME HIGHS: KICKER

Field Goals Made	5 vs. Minnesota Vikings, Sep 16, 2018 5 at Minnesota Vikings, Nov 22, 2015 1 more at 5.	PAT Attempts	7 vs. Chicago Bears, Nov 09, 2014 7 vs. Tennessee Titans, Dec 23, 2012 1 more at 7.
Field Goal Attempts	7 at Cincinnati Bengals, Oct 10, 2021 6 vs. Minnesota Vikings, Sep 16, 2018	Points	17 vs. Minnesota Vikings, Sep 16, 2018 16 at Minnesota Vikings, Nov 22, 2015
Longest Field Goals Made	58 at Minnesota Vikings, Oct 23, 2011		2 more at 16.
	57 at Detroit Lions, Dec 13, 2020 2 more at 57.	Special Teams Tackles	2 at Dallas Cowboys, Nov 29, 2007 1 at San Francisco 49ers, Sep 26, 2021
PATs Made	7 vs. Chicago Bears, Nov 09, 2014 7 vs. Tennessee Titans, Dec 23, 2012 1 more at 7.		25 more at 1.

				FIELD G	IOALS			E	XTRA POINTS	5	
DATE	OPPONENT		FGM	FGA	PCT	LG	ХР	XPA	PCT	BLK	PTS
09/11	at Vikings	Р	0	0	0.0	0	1	1	100.0	0	1
09/18	Bears	Р	2	2	100.0	40	3	3	100.0	0	9
09/25	at Buccaneers	Р	0	0	0.0	0	2	2	100.0	0	2
10/02	Patriots	Р	2	2	100.0	38	3	3	100.0	0	9
10/09	Giants	Р	2	2	100.0	48	2	2	100.0	0	8
10/16	Jets	Р	1	2	50.0	29	1	1	100.0	0	4
2022 T	OTALS	6	7	8	87.5	48	12	12	100.0	0	33



Ht: 6-4 | Wt: 252 | Born: April 2, 1997 | NFL Games Played/Started: 28/1 | Acquired: FA-21 (PS-Ind.)

#### AT A GLANCE

- » Appeared in 14 games for the Packers last season, recording four catches for 35 yards (8.8 avg.) along with five tackles on special teams.
- 33 Was signed by Green Bay on Sept. 28 off the Indianapolis Colts' practice squad.
- Played in eight games as a rookie for the Jacksonville Jaguars in 2020, seeing time primarily on special teams.
   Appeared in 48 games with 26 starts during his collegiate career (Connecticut, 2016-18; Georgia Tech, 2019), posting 64 catches for 648 yards (10.1 avg.) and eight TDs. 33
- Posted six TD receptions as a junior at Connecticut in 2018, tied for the second most in a season in school history by a tight end
- » Was a three-year starter at quarterback at Mepham High School (Bellmore, N.Y.), throwing for 1,092 yards and 13 TDs as a senior while rushing for 1,553 yards and 22 TDs.

2022 SEASON: Has played in all six games with one start, seeing time on offense and special teams... Has registered four receptions 2022 SEASUN: Has played in all six games with one start, seeing time on offense and special teams...Has registered four receptions for 26 yards (6.5 avg.) and three tackles on special teams (tied for No. 4 on the team)...At Minnesota (Sept. 11): Played 15 snaps on offense and 17 on special teams. Registered a tackle on a fourth-quarter kickoff return...At Tampa Bay (Sept. 25): Played 19 snaps on offense and 20 on special teams. Registered a tackle on a fourth-quarter kickoff return...At Tampa Bay (Sept. 25): Played 19 snaps on offense and a team-high 23 on special teams. In the second quarter...Vs. New England (Oct. 2): Agreered on 21 plays on offense and a team-high 26 on special teams, leading the team with two tackles...Vs. N.Y. Giants (Oct. 9): Made his first start of the season as the Packers opened with two TEs and played eight snaps on offense, posting one reception for -3 yards. Also played a team-high 21 snaps on special teams...Vs. N.Y. Jets (Oct. 16): Appeared on a team-high 23 snaps on special teams...Vs. N.Y. Jets (Oct. 16): Appeared on a team-high 23 snaps on special teams...Vs. N.Y. Jets (Oct. 16): Appeared on a team-high 23 snaps on special teams...Vs. N.Y. Jets (Oct. 16): Appeared on a team-high 23 snaps on special teams...Vs. N.Y. Jets (Oct. 16): Appeared on a team-high 23 snaps on special teams...Vs. N.Y. Jets (Oct. 16): Appeared on a team-high 23 snaps on special teams and five on offense.

#### **TYLER DAVIS' NFL REGULAR-SEASON RECEIVING STATISTICS**

				RECEIVING								
DATE	TEAM	GP	GS	NO.	YDS.	AVG.	LG	TD				
2020	Jaguars	8	0	0	0	0.0	0	0				
2021	Packers	14	0	4	35	8.8	22	0				
2022	Packers	6	1	4	26	6.5	23	0				
NFL T	DTALS	28	1	8	61	7.6	23	0				

#### **TYLER DAVIS' NFL POSTSEASON RECEIVING STATISTICS**

				RECEIVING										
DATE	TEAM	GP	GS	NO.	YDS.	AVG.	LG	TD						
2021	Packers	1	0	0	0	0.0	0	0						
NFL T	NFL TOTALS		0	0	0	0.0	0	0						

#### SINGLE-GAME HIGHS: RECEIVING

Receptions	2 at Tampa Bay Buccaneers, Sep 25, 2022 2 vs. Minnesota Vikings, Jan 02, 2022
Receiving Yards	26 at Tampa Bay Buccaneers, Sep 25, 2022 22 at Baltimore Ravens, Dec 19, 2021

Longest	Receptions	23 at Tampa E
		22 at Baltimor
Special <sup>*</sup>	Teams Tackles	2 vs. New Eng
		1 vs. Chicago
		5 more at 1

Bay Buccaneers, Sep 25, 2022 re Ravens, Dec 19, 2021 pland Patriots, Oct 02, 2022 Bears, Sep 18, 2022 .5 more at 1

				RECEIVING				RUSHING				
DATE	OPPONENT	P/S	NO.	YDS.	AVG.	LG	TD	NO.	YDS.	AVG.	LG	TD
09/11	at Vikings	Р	1	3	3.0	3	0	0	0	0.0	0	0
09/18	Bears	Р	0	0	0.0	0	0	0	0	0.0	0	0
09/25	at Buccaneers	Р	2	26	13.0	23	0	0	0	0.0	0	0
10/02	Patriots	Р	0	0	0.0	0	0	0	0	0.0	0	0
10/09	Giants	S	1	-3	-3.0	-3	0	0	0	0.0	0	0
10/16	Jets	Р	0	0	0.0	0	0	0	0	0.0	0	0
2022 TOTALS		6-1	4	26	6.5	23	0	0	0	0.0	0	0





Ht: 6-2 | Wt: 238 | Born: February 14, 1997 | NFL Games Played/Started: 24/3 | Acquired: D3-20

#### AT A GLANCE

- 33 Last name is pronounced duh-gwa-rah.
- 33
- Appeared in 16 games with two starts last season and had 25 receptions for 245 yards (9.8 avg.) and two TDs. Posted a career-long 62-yard TD catch last season in Week 18 at Detroit, the longest TD catch by a Green Bay TE since Tom >> Crabtree's 72-yard score vs. Arizona on Nov. 4, 2012
- » Played in two games with one start as a rookie in 2020 and had one reception for 12 yards before sustaining a season-ending knee injury in Week 4 vs. Atlanta.
- » Started the season opener in 2020, becoming just the second rookie TE to start for the Packers in Week 1 since the 1970 AFL-
- Started the season opener in 2020, becoming just the second rookie 1E to start for the Packers in Week 1 since the 1970 AFL-NFL merger (Richard Rodgers, 2014).
   Posted 1,117 receiving yards at the University of Cincinnati, joining Brent Celek (1,135 yards) as the only tight ends in school history to post 1,000-plus receiving yards, and 92 career receptions, the most by a TE in school annals.
   Was selected by the Packers in the third round (No. 94 overall), becoming the highest-drafted player from the University of Cincinnati since Chiefs TE Travis Kelce in 2013 (No. 61 overall).

2022 SEASON: Has played in all six games and has five catches for 56 yards (11.2 avg.)...At Minnesota (Sept. 11): Appeared on 15 plays on offense and 11 on special teams, posting two receptions for 28 yards (14.0 avg.), with both catches picking up first downs...Vs. Chicago (Sept. 18): Played on 15 snaps on offense and 12 on special teams...At Tampa Bay (Sept. 25): Appeared on nine plays on offense and 15 on special teams...Vs. New England (Oct. 2): Played 11 snaps on offense and 12 on special teams and posted two receptions for 19 yards (9.5 avg.)...Vs. N.Y. Giants (Oct. 9): Appeared on nine snaps on offense and 13 on special teams and posted two receptions for 19 yards (9.5 avg.)...Vs. N.Y. Jets (Oct. 16): Appeared on five plays on offense, posting a 9-yard reception, and 18 plays on special teams... teams

#### JOSIAH DEGUARA'S NFL REGULAR-SEASON RECEIVING STATISTICS

				RECEIVING								
DATE	TEAM	GP	GS	NO.	YDS.	AVG.	LG	TD				
2020	Packers	2	1	1	12	12.0	12	0				
2021	Packers	16	2	25	245	9.8	62t	2				
2022	Packers	6	0	5	56	11.2	15	0				
NFL T	DTALS	24	3	31	313	10.1	62t	2				

#### JOSIAH DEGUARA'S NFL POSTSEASON RECEIVING STATISTICS

				RECEIVING										
DATE	TEAM	GP	GS	NO.	YDS.	AVG.	LG	TD						
2021	Packers	1	0	0	0	0.0	0	0						
NFL T	OTALS	1	0	0	0	0.0	0	0						

#### SINGLE-GAME HIGHS: RECEIVING

Receptions	3 at Detroit Lions, Jan 09, 2022 3 at Baltimore Ravens, Dec 19, 2021 1 more at 3.	Longest Receptions	62t at Detroit Lions, Jan 09, 2022 25 vs. Chicago Bears, Dec 12, 2021 1 more at 25.
Receiving Yards	66 at Detroit Lions, Jan 09, 2022	Receiving TDs	1 at Detroit Lions, Jan 09, 2022
	44 vs. Chicago Bears, Dec 12, 2021		1 at Minnesota Vikings, Nov 21, 2021
Receiving Average	22.0 at Detroit Lions, Jan 09, 2022		-
	14.7 vs. Chicago Bears, Dec 12, 2021		

		,	RECEIVING				RUSHING					
DATE	OPPONENT	P/S	NO.	YDS.	AVG.	LG	TD	NO.	YDS.	AVG.	LG	TD
09/11	at Vikings	Р	2	28	14.0	15	0	0	0	0.0	0	0
09/18	Bears	Р	0	0	0.0	0	0	0	0	0.0	0	0
09/25	at Buccaneers	Р	0	0	0.0	0	0	0	0	0.0	0	0
10/02	Patriots	Р	0	0	0.0	0	0	0	0	0.0	0	0
10/09	Giants	Р	2	19	9.5	12	0	0	0	0.0	0	0
10/16	Jets	Р	1	9	9.0	9	0	0	0	0.0	0	0
2022 TOTALS		6-0	5	56	11.2	15	0	0	0	0.0	0	0



Ht: 6-0 | Wt: 247 | Born: May 2, 1998 | NFL Games Played/Started: 34/4 | Acquired: D2-20

#### AT A GLANCE

- Led the team with 803 rushing yards and a team-high five TDs on 187 carries (4.3 avg.) and added 34 receptions for 313 yards (9.2 avg.) and two TDs last season.
- Ranked No. 3 on the team with 1,116 yards from scrimmage in 2021, teaming with RB Aaron Jones (1,190) to become just the second RB duo in franchise history to both eclipse 1,100 yards from scrimmage in the same season (John 33 Brockington/MacArthur Lane in 1972)
- 33 Posted a career-best 124 yards rushing and a career-high two TDs on 21 carries (5.9 avg.) in 2020 vs. Tennessee in Week 16, becoming the first rookie in franchise history to rush for 120-plus yards and two TDs in a game.

- Decomining use instrookie in tranchise history to rush for 120-plus yards and two TUS in a game. Was a three-time All-Atlantic Coast Conference first-team selection and finished his career as Boston College's all-time leader in rushing yards (4,238), rushing touchdowns (38) and all-purpose yards (4,618). Was one of only two FBS players (Wisconsin RB Jonathan Taylor) to finish in the top 15 in the country in rushing yards per game each season from 2017-19. Earned third-team All-America recognition from The Associated Press as a junior in 2019 after rushing for a career-high 1,685 yards and tying his career best with 14 rushing TDs. »

2022 SEASON: Has appeared in all six games with two starts, posting 73 carries for 286 yards (3.9 avg.) and a TD and 13 receptions for 80 yards (6.2 avg.)...Al Minnesota (Sept. 11): Rushed for 45 yards and a TD (2-yarder in third quarter) on 10 carries (4.5 avg.) and led the team with five receptions for 46 yards (9.2 avg.). It marked just his second career game with 45-plus rushing yards and 45-plus receiving yards (Week 10 vs. Seattle in 2021)...Ws. Chicago (Sept. 18): Rushed for 61 yards on 18 attempts (3.4 avg.) and added a 6-yard reception...Al Tampa Bay (Sept. 25): Posted 32 rushing yards on 12 carries (2.7 avg.) and added two catches for 6 yards (3.0 avg.)...Ws. New England (Oct. 2): Made his first start of the season with the Packers opening the game with two RBs and posted a season-high 73 yards on 17 carries (4.3 avg.). Added an 11-yard reception to give him 84 yards from scrimmage...Ws. N.Y. Giants (Oct. 9): Posted 34 rushing yards on six carries (5.7 avg.)... Vs. N.Y. Jets (Oct. 16): Started as the Packers opened with two RBs and paced the team with 41 rushing yards on six carries (4.1 avg.), including a season-long 19-yard run midway through the third quarter. Added four receptions for 11 yards (2.8 avg.). avg.).

### **REGULAR-SEASON COMPARISON: RECEIVING/RUSHING - WASHINGTON COMMANDERS**

		RUSHING								RECEIVING					
DATE OI	PP W/L	GP/GS	NO.	YDS.	AVG.	LG	TD	NO.	YDS.	AVG.	LG	TD	TGTS	YAC	
10/24/21 G	B vs. WAS W	Р	3	6	2.0	3	0	1	2	2.0	2	0	2	-2	
TOTALS	1/0	1/0	3	6	2	3	0	1	2	2.0	2	0	2	-2	

### AJ DILLON'S NFL REGULAR-SEASON RUSHING/RECEIVING STATISTICS

				REC	EIVING								
DATE	TEAM	GP	GS	NO.	YDS.	AVG.	LG	TD	NO.	YDS.	AVG.	LG	TD
2020	Packers	11	0	46	242	5.3	30t	2	2	21	10.5	16	0
2021	Packers	17	2	187	803	4.3	36	5	34	313	9.2	50	2
2022	Packers	6	2	73	286	3.9	19	1	13	80	6.2	12	0
NFL T	NFL TOTALS 34 4				1,331	4.3	36	8	49	414	8.4	50	2

#### AJ DILLON'S NFL POSTSEASON RUSHING/RECEIVING STATISTICS

					REC	EIVING							
DATE	TEAM	GP	GS	NO.	YDS.	AVG.	LG	TD	NO.	YDS.	AVG.	LG	TD
2020	Packers	2	0	9	44	4.9	9	0	1	13	13.0	13	0
2021	Packers	1	0	7	25	3.6	6t	1	0	0	0.0	0	0
NFL T	OTALS	3	0	16	69	4.3	9	1	1	13	13.0	13	0

#### SINGLE-GAME HIGHS: RUSHING/RECEIVING

Rush Attempts	21 vs. Seattle Seahawks, Nov 14, 2021 21 vs. Tennessee Titans, Dec 27, 2020	<b>Receiving Yards</b>	62 vs. Seattle Seahawks, Nov 14, 2021 49 at Cincinnati Bengals, Oct 10, 2021
Rushing Yards	124 vs. Tennessee Titans, Dec 27, 2020	Receiving Average	12.3 at Cincinnati Bengals, Oct 10, 2021
Rushing Average	81 vs. Pittsburgh Steelers, Oct 03, 2021 5.9 vs. Tennessee Titans, Dec 27, 2020	Longest Receptions	11.0 at Kansas City Chiefs, Nov 07, 2021 50 vs. Seattle Seahawks, Nov 14, 2021
Longest Runs	5.8 at Kansas City Chiefs, Nov 07, 2021 36 at Chicago Bears, Oct 17, 2021	Receiving TDs	24 at Cincinnati Bengals, Oct 10, 2021 1 vs. Los Angeles Rams, Nov 28, 2021
Luigest huis	30 at chicago Bears, oct 17, 2021 30t vs. Tennessee Titans, Dec 27, 2020	Receiving TDS	1 at Cincinnati Bengals, Oct 10, 2021
Rushing TDs	2 vs. Minnesota Vikings, Jan 02, 2022 2 vs. Seattle Seahawks, Nov 14, 2021	All-Purpose Yards	129 vs. Tennessee Titans, Dec 27, 2020 128 vs. Seattle Seahawks, Nov 14, 2021
	1 more at 2.	Most TDs	2 vs. Minnesota Vikings, Jan 02, 2022
Receptions	6 at Minnesota Vikings, Nov 21, 2021 5 at Minnesota Vikings, Sep 11, 2022 1 more at 5.		2 vs. Seattle Seahawks, Nov 14, 2021 1 more at 2.

DATE	TEAM	ATT.	YDS.	AVG.	LG	TD
12/27/20	TITANS	21	124	5.9	30t	2

2022 GXG	2022 GXG REGULAR SEASON (PACKERS)													
		RECEIVING												
DATE	OPPONENT	P/S	NO.	YDS.	AVG.	LG	TD	NO.	YDS.	AVG.	LG	TD		
09/11	at Vikings	Р	10	45	4.5	14	1	5	46	9.2	12	0		
09/18	Bears	Р	18	61	3.4	11	0	1	6	6.0	6	0		
09/25	at Buccaneers	Р	12	32	2.7	7	0	2	6	3.0	7	0		
10/02	Patriots	S	17	73	4.3	13	0	1	11	11.0	11	0		
10/09	Giants	Р	6	34	5.7	11	0	0	0	0.0	0	0		
10/16	Jets	S	10	41	4.1	19	0	4	11	2.8	7	0		
2022 TOTAL	S	6-2	73	286	3.9	19	1	13	80	6.2	12	0		



Ht: 6-2 | Wt: 204 | Born: April 13, 2000 | NFL Games Played/Started: 6/4 | Acquired: D4a-22

#### AT A GLANCE

- » Played in 45 games with 41 starts in four seasons with the Wolf Pack, finishing his career with 225 receptions for 3,322 yards 14.8 avg.) and 26 TDs.
- Finished his career ranked No. 4 in school history in receiving yards and tied for No. 5 in TD catches.
   Earned first-team All-Mountain West honors as a senior in 2021 after tying for the conference lead with 11 receiving TDs and
- ranking No. 2 in receiving yards per game (100.8). » Posted 19 receptions at Fresno State in 2021, tying the single-game school record set by WR Nate Burleson vs. Texas-El Paso
- in 2003 »
- Led the Mountain West in receiving yards (1,002) as a junior in 2020 and was tied for the conference lead with nine TD catches. Among players with 50-plus catches, ranked No. 3 in the nation in yards per catch (17.3). Returned 37 punts for 463 yards (12.5 avg.) during his career, highlighted by an 80-yard return for a TD on his first collegiate
- » touch
- Was a two-time all-city selection at Thomas Jefferson High School (Los Angeles, Calif.), helping his team to a league title in three consecutive seasons.

2022 SEASON: Has played in all six games with four starts and ranks No. 2 on the team with 26 catches for 234 yards (9.0 avg.) and two TDS...His reception total is the best by a Green Bay rookie in team history through the team's first six games...Leads all NFL rookies in receptions through Week 6...At Minnesota (Sept. 11): Appeared on 35 plays on offense in his NFL debut, finishing with four catches for 37 yards (9.3 avg.)...Vs. Chicago (Sept. 13): Played 25 snaps on offense and posted two receptions for 27 yards (13.5 avg.), including a 20-yard grab in the second quarter...At Tampa Bay (Sept. 25): Made his first NFL start, appearing on 55 of 62 snaps and posting a career-high eight catches for 73 yards (9.1 avg.) and a TD, tied for the second-most catches by a Green Bay rookie in a game behind only Max McGee's nine receptions at the LA. Rams on Dec. 12, 1954. Socred his first NFL touchdown when he hauled in a 5-yard pass from OB Aaron Rodgers late in the first quarter. Posted a 21-yard reception earlier in the first quarter, avian bina catche of 20-louis yards in acch of the first threa cames the first Green Bay rookie to do so since RB LaShon. Johnson in in a hauled in a 5-yard pass from db Aaron Hoogers late in the first quarter. Posted a 1-yard reception earlier in the first quarter, giving him a catch of 20-plus yards in each of his first three games, the first Green Bay rookie to do so since RB LeShon Johnson in 1994...Vs. New England (Oct. 2): Started and played 70 of 73 snaps, posting five receptions for 47 yards (9.4 avg.) and a TD. Made a back-shoulder grab for a 13-yard TD to tie the game at 24 with 6:14 remaining in the fourth quarter. It gave him a TD reception in back-to-back games, the first Green Bay rookie WR to accomplish that feat since Greg Jennings in 2006...Vs. N.Y. Giants (Oct. 9): Started and played 54 of 63 snaps, hauling in three passes for 29 yards (9.7 avg.)...Vs. N.Y. Jets (Oct. 16): Started and played 70 of 73 snaps, posting four receptions for 21 yards (5.3 avg.).

ROM	ROMEO DOUBS' NFL REGULAR-SEASON RUSHING/RECEIVING STATISTICS												
			RUSHING										
DATE	TEAM	GP	GS	NO.	YDS.	AVG.	LG	TD	NO.	YDS.	AVG.	LG	TD
2022	Packers	6	4	26	234	9.0	23	2	1	11	11.0	11	0
NFL TO	NFL TOTALS 6 4 26					9.0	23	2	1	11	11.0	11	0

#### ROMEO DOUBS' NFL REGULAR-SEASON RETURN STATISTICS

			KICKOFF	RETURNS		PUNT RETURNS						
DATE	TEAM	RET.	YDS.	AVG.	LG	TD	NO.	FC	YDS.	AVG.	LG	TD
2022	Packers	0	0	0.0	0	0	0	0	0	0.0	0	0
NFL T	DTALS	0	0	0.0	0	0	0	0	0	0.0	0	0

#### SINGLE-GAME HIGHS: RUSHING/RECEIVING

Longest Runs	11 at Minnesota Vikings, Sep 11, 2022	Longest Receptions	23 at Minnesota Vikings, Sep 11, 2022
Receptions	8 at Tampa Bay Buccaneers, Sep 25, 2022		22 vs. New York Giants, Oct 09, 2022
	5 vs. New England Patriots, Oct 02, 2022	Receiving TDs	1 vs. New England Patriots, Oct 02, 2022
Receiving Yards	73 at Tampa Bay Buccaneers, Sep 25, 2022		1 at Tampa Bay Buccaneers, Sep 25, 2022
	47 vs. New England Patriots, Oct 02, 2022	All-Purpose Yards	73 at Tampa Bay Buccaneers, Sep 25, 2022
Receiving Average	9.7 vs. New York Giants, Oct 09, 2022		48 at Minnesota Vikings, Sep 11, 2022
	9.4 vs. New England Patriots. Oct 02, 2022		• • • •

				REC	EIVING			RUSHING					
DATE	OPPONENT	P/S	NO.	YDS.	AVG.	LG	TD	NO.	YDS.	AVG.	LG	TD	
09/11	at Vikings	Р	4	37	9.3	23	0	1	11	11.0	11	0	
09/18	Bears	Р	2	27	13.5	20	0	0	0	0.0	0	0	
09/25	at Buccaneers	S	8	73	9.1	21	1	0	0	0.0	0	0	
10/02	Patriots	S	5	47	9.4	16	1	0	0	0.0	0	0	
10/09	Giants	S	3	29	9.7	22	0	0	0	0.0	0	0	
10/16	Jets	S	4	21	5.3	8	0	0	0	0.0	0	0	
2022 TOTAL	S	6-4	26	234	9.0	23	2	1	11	11.0	11	0	



Ht: 6-2 | Wt: 209 | Born: August 29, 1994 | NFL Games Played/Started: 78/41 | Acquired: FA-21 (PS-Ari.)

#### AT A GLANCE

- First name is pronounced rah-sool
- » Named a Pro Bowl alternate in his first season with Green Bay (2021) after leading the team in interceptions (five) and finishing No. 2 in passes defensed (13), which were both career highs.
- His two INTs returned for touchdowns tied for the NFL lead in 2021, tied for fourth most in a season in team history and were 33 the first two of his career.
- » Last season he became only the second Packer in team history to post an INT return for a TD in back-to-back games (CB Herb Adderley, Sept. 19-26, 1965).
- Started a career-high 1 of 14 games played for the Carolina Panthers in 2020, posting a career-best 62 tackles (50 solo). Played for Philadelphia for three seasons after originally being drafted by the Eagles in the third round (No. 99 overall) of the 2017 NFL Draft out of West Virginia University, where he was named first-team All-Big 12 as a senior when he tied for the » NCAA lead with eight INTs.

2022 SEASON: Has played in all six games with three starts, recording 20 tackles (19 solo), two tackles for a loss, two passes defensed and three special teams tackles...At Minnesota (Sept. 11): Appeared on 41 snaps on defense, finishing with four tackles (all solo). Made a third-down stop for no gain on WR Justin Jefferson to force a field-goal attempt. Also played 12 snaps on special teams...Vs. Chicago (Sept. 18): Played 26 snaps on defense and recorded two tackles (both solo), including a tackle for a loss when he brought down WR Darnell Mooney for a 4-yard loss on a pass early in the second quarter. Also appeared on six plays on special teams and bosted a tackle...At Tampa Bay (Sept. 25): Started and played on 63 defensive snaps, leading the secondary with eight tackles (all solo) and a team-high two passes defensed...Vs. New England (Oct. 2): Started and played all 58 defensive snaps, recording three tackles (two solo), a tackle for a loss on a WR DeVante Parker reception early in the first quarter and a special teams tackle...Vs. N.Y. Giants (Oct. 9): Played 29 defensive snaps and recorded ta solo tackle. Also appeared on seven special teams snaps on tackles (two solo), a tackle for a loss on a WR DeVante Parker reception early in the first quarter and a special teams snaps and logged a tackle...Vs. N.Y. Jets (Oct. 16): Appeared on 36 defensive snaps and recorded two tackles (both solo). Also appeared on snaps on nine special teams snaps.

### **REGULAR-SEASON COMPARISON: DEFENSIVE - WASHINGTON COMMANDERS**

	TACKLES													MISC	
DATE	OPP	W/L	GP/GS	тот	SOLO	ASST	SACK	YDS.	INT	TFL	PD	QBH	TD	FF	FR
10/23/17	PHI vs. WAS	W	Р	1	1	0	0.0	0.0	0	0	0	0	0	0	0
12/3/18	PHI vs. WAS	W	S	7	6	1	0.0	0.0	0	1	0	0	0	0	0
12/30/18	PHI @ WAS	W	S	6	4	2	0.0	0.0	1	1	1	0	0	0	0
9/8/19	PHI vs. WAS	W	S	3	3	0	0.0	0.0	0	0	1	0	0	0	0
12/27/20	CAR @ WAS	W	S	4	3	1	0.0	0.0	0	0	1	0	0	0	0
10/24/21	GB vs. WAS	W	S	4	4	0	0.0	0.0	0	0	1	0	0	1	0
TOTALS		6/0	6/5	25	21	4	0.0	0.0	1	2	4	0	0	1	0

### **RASUL DOUGLAS' NFL REGULAR-SEASON DEFENSIVE STATISTICS**

_									_					_								_	_			_	
							TAC	KLE	S			IN	TERC	EPT	101	IS							ST			MIS	SC
YEAR	TEAM	GP	GS	TK	S	Α	TFL	YDS	SK	YDS	QBH	NO	YDS	LG	TD	PD	FF	FR	TD	YDS	ТΚ	S	A F	F	FR	S	Α
2017	Eagles	14	5	24	22	2	0	0	0.0	0.0	0	2	7	7	0	11	0	0	0	0	1	1	D	0	0	0	0
2018	Eagles	16	7	57	48	9	6	14	0.0	0.0	0	3	14	17	0	4	0	0	0	0	1	0	1	0	0	0	0
2019	Eagles	16	6	35	24	11	3	5	0.0	0.0	1	0	0	0	0	10	0	0	0	0	0	0	D	0	0	0	0
2020	Panthers	14	11	62	50	12	1	1	0.0	0.0	0	0	0	0	0	9	0	0	0	0	0	0	D	0	0	0	0
2021	Packers	12	9	52	48	4	1	4	0.0	0.0	0	5	105	55t	2	13	1	0	0	0	5	4	1	0	0	0	0
2022	Packers	6	3	20	19	1	2	5	0.0	0.0	0	0	0	0	0	2	0	0	0	0	3	2	1	0	0	0	0
NFL TO	DTALS	78	41	250	211	39	13	29	0.0	0.0	1	10	126	55t	2	49	1	0	0	0	10	7	3	0	0	0	0

RAS	UL DOUC	GLAS' NFL	POS	ST	SE	AS	SON	DE	FEN	ISIV	' <b>E S</b> 1	<b>FA</b> 1	IST		5												
							T	ACKL	ES			IN	TERC	EPT	ION	S							ST	Ī		MIS	SC
YEAR	TEAM	GP	GS	TK	S	Α	TFL	YDS	SK	YDS	QBH	NO	YDS	LG	TD	PD	FF	FR	TD	YDS	ΤK	S	Α	FF	FR	S	A
2017	Eagles	3	0	0	0	0	0	0	0.0	0.0	0	0	0	0	0	0	0	0	0	0	0	0	0	0	0	0	0
2018	Eagles	2	2	10	10	0	0	0	0.0	0.0	0	0	0	0	0	1	0	0	0	0	0	0	0	0	0	0	0
2019	Eagles	1	0	0	0	0	0	0	0.0	0.0	0	0	0	0	0	0	0	0	0	0	0	0	0	0	0	0	0
2021	Packers	1	1	4	2	2	0	0	0.0	0.0	0	0	0	0	0	1	0	0	0	0	1	1	0	0	0	0	0
NFL T	OTALS	7	3	14	12	2	0	0	0.0	0.0	0	0	0	0	0	2	0	0	0	0	1	1	0	0	0	0	0

## SINGLE-GAME HIGHS: DEFENSIVE

Total Tackles	14 at Los Angeles Rams, Dec 16, 2018
	9 at Arizona Cardinals, Oct 28, 2021
Solo Tackles	11 at Los Angeles Rams, Dec 16, 2018
	9 at Arizona Cardinals, Oct 28, 2021
	1 more at 9.
Passes Defensed	4 vs. Los Angeles Rams, Nov 28, 2021
	3 vs. Chicago Bears, Oct 18, 2020
	2 more at 3.
Forced Fumbles	1 vs. Washington Football Team, Oct 24, 2021

# 2022 GXG REGULAR SEASON (PACKERS)

DATE OPPONENT P/S TK SA SKYDS INT PD FF	гn
09/11 at Vikings P 4 4 0 0.0 0.0 0 0	0
09/18 Bears S 2 2 0 0.0 0.0 0 0	0
09/25 at Buccaneers S 8 8 0 0.0 0.0 0 2 0	0
10/02 Patriots S 3 2 1 0.0 0.0 0 0	0
10/09 Giants P   1 1 0 0.0 0.0 0 0	0
10/16 Jets P 2 2 0 0.0 0.0 0 0	0
2022 TOTALS 6-3 20 19 1 0.0 0.0 0 2 0	0

Tackles For Loss	2 vs.
	1 vs.
	10
Interceptions	2 vs.
	1 vs.
	7 m
Interception Return Yards	55 vs
	33 vs
Special Teams Tackles	2 vs.
	1 vs.

Detroit Lions, Sep 22, 2019 New England Patriots, Oct 02, 2022

I more at 1. . Cleveland Browns, Dec 25, 2021 . Chicago Bears, Dec 12, 2021

. Unicado bears, Dec 12, 2021 more at 1. s. Chicago Bears, Dec 12, 2021 s. Los Angeles Rams, Nov 28, 2021 . Cleveland Browns, Dec 25, 2021 . New England Patriots, Oct 02, 2022

...6 more at 1.



- ast name is pronounced ee-nag-BAR-ee.
- » Played in 44 games with 21 starts in four seasons with the Gamecocks, finishing his career with 121 tackles (73 solo), 24
- Played in 44 games with 21 starts in four seasons with the Gamecocks, finishing his career with 121 tackles (/3 solo), 24 tackles for a loss, 15 sacks, 19 QB hurries, four passes defensed, four forced fumbles and a fumble recovery.
   Earned first-team All-Southeastern Conference honors and third-team All-America recognition from Pro Football Focus as a senior in 2021 after leading the team in tackles for a loss (seven), sacks (4½) and QB hurries (11).
   Posted a career-high six sacks in eight games as a junior in 2020 on his way to earning first-team All-SEC honors from the coaches and second-team recognition from The Associated Press.
   Selected by the Packers in the fifth round (No. 179 overall) of the 2022 NFL Draft, just the second defensive player out of the University of South Carolina to be picked by Green Bay (LE Ed Holler, 14th round in 163).
   Was named the Class AA Defensive Player of the Year and earned first-team all-state honors as a senior at Hapeville Charter Academy (Atlanta, Ga).
- Academy (Atlanta, Ga.).

2022 SEASON: Has played in all six games and has registered five tackles (all solo), a sack, a tackle for loss and a OB hit...At Minnesota (Sept. 11): Appeared on 10 plays on defense in his NFL debut, where he registered two tackles (both solo). Also played one snap on special teams...Vs. Chicago (Sept. 18): Appeared on four defensive snaps...At Tampa Bay (Sept. 25): Appeared on 23 defensive snaps and one on special teams...Vs. New England (Oct. 2): Appeared on 11 plays on defense and five on special teams...Vs. N.Y. Giants (Oct. 9): Appeared on 18 defensive snaps, recording a solo tackle, and played two special teams snaps...Vs. N.Y. Jets (Oct. 16): Appeared on 11 defensive snaps and recorded two solo tackles and sack. Brought down OB Zach Wilson for a 4-yard loss early in the second quarter for the first of his career. Also played six special teams snaps.

### KINGSLEY ENAGBARE'S NFL REGULAR-SEASON DEFENSIVE STATISTICS

					_		1	ACKL	.ES			IN	ITERO	EPT		IS							<b>S</b> 1			MI	SC
YEAR	TEAM	G	P GS	TK	S	A	TFL	YDS	SK	YDS	QBH	NO	YDS	LG	TD	PD	FF	FR	TD	YDS	TK	S	Α	FF	FR	S	Α
2022	Packers		6 (	) 5	5	0	1	4	1.0	4.0	1	0	0	0	0	0	0	0	0	0	0	0	0	0	0	0	0
NFL T	DTALS		6 (	) 5	5	0	1	4	1.0	4.0	1	0	0	0	0	0	0	0	0	0	0	0	0	0	0	0	0

### SINGLE-GAME HIGHS: DEFENSIVE

Total Tackles 2 vs. New York Jets. Oct 16, 2022 2 at Minnesota Vikings, Sep 11, 2022 Solo Tackles

2 vs. New York Jets, Oct 16, 2022 2 at Minnesota Vikings, Sep 11, 2022

DATE OPPONENT	P/S	TK S A SK	YDS	INT P	D	FF	FR
09/11 at Vikings	Р	2200.0	0.0	0	0	0	0
09/18 Bears	Р	0000.0	0.0	0	0	0	0
09/25 at Buccaneers	Р	0000.0	0.0	0	0	0	0
10/02 Patriots	Р	0000.0	0.0	0	0	0	0
10/09 Giants	Р	1100.0	0.0	0	0	0	0
10/16 Jets	Р	2201.0	4.0	0	0	0	0
2022 TOTALS	6-0	5501.0	4.0	0	0	0	0



Ht: 6-5 | Wt: 338 | Born: September 29, 1998 | Acquired: D7b-22

#### AT A GLANCE

- » Appeared in 50 games with 30 starts in five seasons with the Hurricanes, recording 60 tackles (21 solo), eight tackles for a loss, three sacks, a pass defensed and a forced fumble.
- Started all 13 contests as a junior in 2019, finishing with career highs in tackles for a loss (3½) and sacks (three) as he helped Miami rank No. 17 in the nation in rushing defense (114.6 ypg) and No. 10 in yards allowed per carry (3.17 avg.).
   Selected by the Packers with the second of four picks in the seventh round (No. 234 overall) of the 2022 NFL Draft, a pick
- Selected by the Packers with the second of four picks in the seventh round (No. 234 overall) of the 2022 NFL Draft, a pick acquired from Denver along with a fifth-round selection (No. 179 overall) in exchange for Green Bay's fifth-round pick (No. 171 overall).
- » Became just the second defensive player from the University of Miami (Fla.) to be drafted by the Packers, joining LB Jonathan Garvin (seventh round in 2020).
- » Earned first-team all-county recognition from the Sun-Sentinel as a senior at Dillard High School (Fort Lauderdale, Fla.).

2022 SEASON: Has been inactive (healthy scratch) for all six games...At Minnesota (Sept. 11): Inactive (healthy scratch)...Vs. Chicago (Sept. 18): Inactive (healthy scratch)...At Tampa Bay (Sept. 25): Inactive (healthy scratch)...Vs. New England (Oct. 2): Inactive (healthy scratch)...Vs. N.Y. Giants (Oct. 9): Inactive (heathy scratch)...Vs. N.Y. Jets (Oct. 16): Inactive (healthy scratch).

DATE	OPPONENT	P/S	TK S A SK YDS INT PD FF FR
09/11	at Vikings		ON INACTIVE LIST
09/18	Bears		ON INACTIVE LIST
09/25	at Buccaneers		ON INACTIVE LIST
10/02	Patriots		ON INACTIVE LIST
10/09	Giants		ON INACTIVE LIST
	Jets		ON INACTIVE LIST
2022 T	OTALS		0 0 0 0 0 0 0 0 0 0 0



- » A sixth-year player out of Auburn University, was originally drafted by the Arizona Cardinals in the sixth round (No. 208 overall) in 2017
- 33 After two years with the Cardinals (2017-18), he played for the Philadelphia Eagles for two seasons (2019-20) and spent last season with the Jacksonville Jaguars (2021). 33
- Played in 56 games with six starts for the Cardinals, Eagles and Jaguars, registering 59 tackles (42 solo), two tackles for a loss, three passes defensed, two QB hits, a half-sack and an interception. He has posted 29 tackles on special teams, including a career-high 11 for the Eagles in 2020.

2022 SEASON: Has appeared in all six games and has recorded nine tackles (eight solo) on defense and two special teams tackles...At Minnesota (Sept. 11): Played seven special teams snaps in his Green Bay debut...Vs. Chicago (Sept. 18): Appeared on eight plays on special teams and logged a tackle...Vs. New England (Oct. 2): Saw significant action on defense in place of an injured Afrian Amos (concussion), appearing on 44 of 58 defensive snaps and leading the secondary with a career-high seven tackles (six solo)...Vs. N.Y. Giants (Oct. 9): Played 10 special teams snaps and recorded a tackle...Vs. N.Y. Jets (Oct. 16): Appeared on four plays on defense and recorded two tackles (both solo). Also played 14 snaps on special teams.

### RUDY FORD'S NFL REGULAR-SEASON DEFENSIVE STATISTICS

_																							_				_
							<u></u> TA	CKLE	S				TERC	EP1	101	<u>IS</u>							ST			MI	SC
YEAR	TEAM	GP	GS	TK	S	Α	TFL	YDS	SK	YDS	QBH	NO	YDS	LG	TD	PD	FF	FR	TD	YDS	ТΚ	S	A	FF	FR	S	Α
2017	Cardinals	10	0	0	0	0	0	0	0.0	0.0	0	0	0	0	0	0	0	0	0	0	5	5	0	0	0	0	0
2018	Cardinals	13	1	4	2	2	0	0	0.0	0.0	0	0	0	0	0	0	0	0	0	0	8	7	1	0	0	0	0
2019	Eagles	10	0	2	1	1	0	0	0.0	0.0	0	0	0	0	0	0	0	0	0	0	4	2	2	0	0	0	0
2020	Eagles	8	1	4	3	1	1	1	0.0	0.0	0	0	0	0	0	0	0	0	0	0	11	10	1	0	0	0	0
2021	Jaguars	15	4	50	37	13	1	1	0.5	2.5	2	1	8	8	0	3	0	0	0	0	3	2	1	0	0	0	0
2022	Packers	6	0	9	8	1	0	0	0.0	0.0	0	0	0	0	0	0	0	0	0	0	2	1	1	0	0	0	0
NFL TO	DTALS	62	6	69	51	18	2	2	0.5	2.5	2	1	8	8	0	3	0	0	0	0	33	27	6	0	0	0	0

#### SINGLE-GAME HIGHS: DEFENSIVE

Total Tackles	7 vs. New England Patriots, Oct 02, 2022
	7 vs. Buffalo Bills, Nov 07, 2021
Solo Tackles	6 vs. New England Patriots, Oct 02, 2022
	6 vs. Buffalo Bills, Nov 07, 2021
Sacks	0.5 at Los Angeles Rams, Dec 05, 2021
Passes Defensed	3 vs. Buffalo Bills, Nov 07, 2021

### 2022 GXG REGULAR SEASON (PACKERS)

DATE	OPPONENT	P/S	TK S A	SK	YDS	INT	PD	FF	FR
09/11	at Vikings	Р	000	0.0	0.0	0	0	0	0
09/18	Bears	Р	000	0.0	0.0	0	0	0	0
09/25	at Buccaneers	Р	000	0.0	0.0	0	0	0	0
10/02	Patriots	Р	761	0.0	0.0	0	0	0	0
10/09	Giants	Р	000	0.0	0.0	0	0	0	0
10/16	Jets	Р	220	0.0	0.0	0	0	0	0
2022 T	OTALS	6-0	981	0.0	0.0	0	0	0	0

#### Tackles For Loss

Special Teams Tackles

1 at Los Angeles Rams, Dec 05, 2021 1 at Dallas Cowboys, Dec 27, 2020 Interceptions 1 vs. Buffalo Bills, Nov 07, 2021 Interception Return Yards 8 vs. Buffalo Bills, Nov 07, 2021 3 at Washington Football Team, Sep 13, 2020 2 at New York Giants, Nov 15, 2020 ...4 more at 2.



Ht: 6-5 | Wt: 229 | Born: February 26, 1997 | NFL Games Played/Started: 13/0 | Acquired: FA-20

#### AT A GLANCE

- 33 Signed to the 53-man roster on Nov. 16, 2021

- Appeared in seven games in 2021, logging 11 tackles (six solo) and a sack.
   Spent his entire rookie season in 2020 on the Packers' practice squad, appearing in one contest.
   Was a gameday elevation to the active roster in Week 1, making his NFL debut at Minnesota (Sept. 13) and appeared on nine
- snaps on defense.
- » Originally signed by Green Bay as an undrafted free agent on April 30, 2020.

2022 SEASON: Played in five games on special teams before being placed on injured reserve (hamstring) on Oct. 15...At Minnesota (Sept. 11): Appeared on 16 plays on special teams and registered a tackle...Vs. Chicago (Sept. 12): Appeared on 16 plays on special teams and registered a tackle...Vs. Chicago (Sept. 13): Played 15 special teams snaps and registered a tackle...Vs. New England (Oct. 2): Appeared on 21 special teams snaps...Vs. N.Y. Giants (Oct. 9): Appeared on 13 special teams snaps and recorded a tackle.

## TIPA GALEAI'S NFL REGULAR-SEASON DEFENSIVE STATISTICS

						_																_	_			
							ACKL	<u>ES</u>				TERC	EPI	IUN	8							ST			MI	SC.
YEAR	TEAM	GP	GS	ΤK	S /	TFL	YDS	SK	YDS	QBH	NO	YDS	LG	TD	PD	FF	FR	TD	YDS	ΤK	S	A	FF	FR	S	Α
2020	Packers	1	0	0	0 0	0 0	0	0.0	0.0	0	0	0	0	0	0	0	0	0	0	0	0	0	0	0	0	0
2021	Packers	7	0	11	6 5	5 1	3	1.0	3.0	1	0	0	0	0	0	0	0	0	0	1	1	0	0	0	0	0
2022	Packers	5	0	0	0 0	0  0	0	0.0	0.0	0	0	0	0	0	0	0	0	0	0	4	2	2	0	0	0	0
NFL T	OTALS	13	0	11	6 5	j 1	3	1.0	3.0	1	0	0	0	0	0	0	0	0	0	5	3	2	0	0	0	0

### TIPA GALEAI'S NFL POSTSEASON DEFENSIVE STATISTICS

							T	ACKL	.ES			IN	ITERC	EPT	101	S							<b>S</b> 1	1		MI	SC
YEAR	TEAM	GI	° GS	TK	S	A	TFL	YDS	SK	YDS	QBH	NO	YDS	LG	TD	PD	FF	FR	TD	YDS	TK	S	Α	FF	FR	S	Α
2021	Packers	-	0	0	0	0	0	0	0.0	0.0	0	0	0	0	0	0	0	0	0	0	0	0	0	0	0	0	0
NFL T	DTALS		0	0	0	0	0	0	0.0	0.0	0	0	0	0	0	0	0	0	0	0	0	0	0	0	0	0	0

### SINGLE-GAME HIGHS: DEFENSIVE

Total Tackles	3 vs. Chicago Bears, Dec 12, 2021
	3 at Minnesota Vikings, Nov 21, 2021
Solo Tackles	2 vs. Cleveland Browns, Dec 25, 2021
	2 at Minnesota Vikings, Nov 21, 2021
Sacks	1.0 vs. Cleveland Browns, Dec 25, 2021

### 2022 GXG REGULAR SEASON (PACKERS)

DATE OPPONENT	P/S	TK S A SK YDS INT PD FF FR
09/11 at Vikings	Р	0 0 0 0 0 0 0 0 0 0 0
09/18 Bears	Р	0000.0 0.0 0 0 0 0
09/25 at Buccaneers	Р	0000.000000000000
10/02 Patriots	Р	0000.00000000000
10/09 Giants	Р	0000.00000000000
10/16 Jets		INJURED RESERVE
2022 TOTALS	5-0	0000.0 0.0 0 0 0 0

Tackles For Loss Special Teams Tackles

1 vs. Cleveland Browns, Dec 25, 2021 1 vs. Minnesota Vikings, Jan 02, 2022





Ht: 6-4 | Wt: 257 | Born: July 28, 1999 | NFL Games Played/Started: 30/1 | Acquired: D7b-20

### AT A GLANCE

- Played in 16 games with one start in 2021, posting 19 tackles (15 solo), 1½ sacks, a tackle for a loss and five QB hits.
  Played in eight contests for the Packers as a rookie in 2020, recording five tackles (two solo).
- 33 Selected by the Packers with the second of two selections in the seventh round (No. 242 overall) of the 2020
- » NFL Draft, a pick obtained from Baltimore in 2018 in exchange for RB Ty Montgomery.
  » Appeared in 38 games with 24 starts at defensive end during his three seasons at the University of Miami (Fla.), recording 106 tackles (46 solo), 29 tackles for a loss, 12½ sacks, four fumble recoveries, four forced fumbles and five passes defensed.

2022 SEASON: Has played in all six games, seeing time on defense and special teams, posting an assisted tackle. QB hit and a pass 2022 SCASUN: has played in an sx games, seeing time on defense and special teams, posting an assisted tacke, us int and a pass defensed. ... At Minnesota (Sept. 11): Played 12 snaps on defense and 10 snaps on special teams... Vs. Chicago (Sept. 18): Appeared three plays on defense and seven on special teams... At Tampa Bay (Sept. 25): Appeared on 12 snaps on defense and 10 on special teams... Vs. New England (Oct. 2): Appeared on 13 defensive snaps, recording a QB hit, and played 11 special teams snaps... Vs. N.Y. Giants (Oct. 9): Appeared on 12 defensive snaps, registering a pass defensed, and played 10 special teams snaps... Vs. N.Y. Jets (Oct. 16): Appeared on 10 defensive snaps, recording an assisted tackle, and 12 special teams snaps.

**REGULAR-SEASON COMPARISON: DEFENSIVE - WASHINGTON COMMANDERS** 

				1	ACKLES								I	AISC	
DATE	OPP	W/L	GP/GS	тот	SOLO	ASST	SACK	YDS.	INT	TFL	PD	QBH	TD	FF	FR
10/24/21	GB vs. WAS	W	Р	1	1	0	0.0	0.0	0	0	0	1	0	0	0
TOTALS		1/0	1/0	1	1	0	0.0	0.0	0	0	0	1	0	0	0

### JONATHAN GARVIN'S NFL REGULAR-SEASON DEFENSIVE STATISTICS

							T	ACKL	ES			IN	TERO	EPT	101	IS							<b>S</b> 1	ī		MI	SC
YEAR	TEAM	GP	GS	TK	S	A	TFL	YDS	SK	YDS	QBH	NO	YDS	LG	TD	PD	FF	FR	TD	YDS	TK	S	Α	FF	FR	S	Α
2020	Packers	8	0	5	2	3	0	0	0.0	0.0	0	0	0	0	0	0	0	0	0	0	0	0	0	0	0	0	0
2021	Packers	16	1	19	15	4	1	4	1.5	7.5	5	0	0	0	0	0	0	0	0	0	0	0	0	0	0	0	0
2022	Packers	6	0	1	0	1	0	0	0.0	0.0	1	0	0	0	0	1	0	0	0	0	0	0	0	0	0	0	0
NFL T	OTALS	30	1	25	17	8	1	4	1.5	7.5	6	0	0	0	0	1	0	0	0	0	0	0	0	0	0	0	0

Sacks

Tackles For Loss

1.0 at Chicago Bears, Oct 17, 2021 0.5 at San Francisco 49ers, Sep 26, 2021

1 at Chicago Bears, Oct 17, 2021

### SINGLE-GAME HIGHS: DEFENSIVE

Total Tackles	6 at Detroit Lions, Jan 09, 2022
	3 vs. Seattle Seahawks, Nov 14, 2021
	1 more at 3.
Solo Tackles	4 at Detroit Lions, Jan 09, 2022
	3 vs. Seattle Seahawks, Nov 14, 2021

DATE OPPONENT	r P/S	TK S A SK	YDS	INT	PD	FF	FR	
09/11 at Vikings	Р	0000.0	0.0	0	0	0	0	
09/18 Bears	P	0000.0	0.0	0	0	0	0	
09/25 at Buccane	ers P	0000.0	0.0	0	0	0	0	
10/02 Patriots	P	0000.0	0.0	0	0	0	0	
10/09 Giants	P	0000.0	0.0	0	1	0	0	
10/16 Jets	Р	1010.0	0.0	0	0	0	0	
2022 TOTALS	6-0	1010.0	0.0	0	1	0	0	



C

Ht: 6-5 | Wt: 277 | Born: December 3, 1997 | NFL Games Played/Started: 53/26 | Acquired: D1a-19

#### **AT A GLANCE**

- Among NFL linebackers, ranked No. 3 in QB hits (39), No. 6 in pressures (84) and No. 8 in sacks (14½) over the last two seasons (2020-21), according to TruMedia.
- In 2021, teamed with Preston Smith to become just the second linebacker duo in team history (since 1982) to both register nine-plus sacks in the same season (Preston Smith and Za'Darius Smith in 2019).
- » Led the team with 28 QB hits (No. 7 in the NFL) in 2021 and finished No. 5 among NFL LBs with 53 QB pressures according to NFL Next Gen Stats.
- » Finished No. 2 on the team with five sacks and tied for No. 2 on the team with 11 QB hits in 2020. Also appeared in both postseason contests, finishing with 1½ sacks (No. 2 on the team) and three QB hits (tied for No. 1 on the team).
- Earned first-team All-Big Ten recognition from the league's coaches as a sophomore and as a junior at the University of Michigan, also earning second-team honors from The Associated Press in both of those seasons.

2022 SEASON: Has started all six contests and leads the team with six sacks while also registering 26 tackles (18 solo), seven QB hits (No. 2 on the team) and a team-high seven tackles for a loss...Is tied for No. 2 in the NFL in sacks this season...Has registered 12 sacks in his last 11 home games and has posted at least one in five straight contests at Lambeau Field...Has the streak of five straight games at Lambeau with a sack is tied for the longest streak in the history of the stadium (LB Za'Darius Smith, 2020)...At Minnesota (Sept. 11): Finished No. 3 on the team with seven tackles (three solo), while also recording a tackle for a loss, two QB hits and a sack, and eight tackles for a loss, a QB hit and helped collapse the pocket and sack QB Justin Fields for a loss of 7 yards on second-and-3 early in the third quarter to help force a three-and-out. In the second quarter, darted through the line to tack Ba for second-and-3 early in the second quarter... **At Tampa Bay (Sept. 25)**: Finished With Seven tackles (for a loss of 6 yards on a third-and-12 with under seven minutes remaining in the second quarter... **Vs. New England (Oct. 2**): Finished with seven tackles (four solo), a tackle for a loss, a WB hits and two sacks and bit seven tackles (four solo), a tackle for a loss and sacked QB Tom Brady for a loss of 6 yards on a third-and-12 with under seven minutes remaining in the second quarter... **Vs. New England (Oct. 2**): Finished with seven tackles (four solo), a tackle for a loss, a WB hits and two sacks and recovered a OB Bailey Zappe tumble to give the Packers the ball at their own 22-yard line. Was the first Packer to register at least one sack in each of the season since DE Cullen Jenkins in 2010. His streak of four straight games with a sack tied for No. 3 in team history behind only five-game streaks by LB Tim Harris (1989) and DE Kabeer Gbaja-Biamila (2000 -01)...Vs. N. Y. Gainst (Oct. 9): Posted three tackles for a loss, a OB hit and a sack when he took down OB Zach With our tackles of a yard.

**REGULAR-SEASON COMPARISON: DEFENSIVE - WASHINGTON COMMANDERS** 

				1	ACKLES								I	/ISC	
DATE	OPP	W/L	GP/GS	тот	SOLO	ASST	SACK	YDS.	INT	TFL	PD	QBH	TD	FF	FR
12/8/19	GB vs. WAS	W	Р	3	3	0	0.0	0.0	0	1	0	1	0	0	0
10/24/21	GB vs. WAS	W	S	7	3	4	2.0	11.0	0	0	0	4	0	1	0
TOTALS		2/0	2/1	10	6	4	2.0	11.0	0	1	0	5	0	1	0

#### **RASHAN GARY'S NFL REGULAR-SEASON DEFENSIVE STATISTICS**

_																							_			
							<u> </u>	<u>ackl</u>	<u>ES</u>				TERC	EPI	101	S						8	ST_		M	IISC
YEAR	TEAM	GP	GS	TK	S	Α	TFL	YDS	SK	YDS	QBH	NO	YDS	LG	TD	PD	FF	FR	TD	YDS	TK	SA	۱FI	FF	R S	S A
2019	Packers	16	0	30	14	16	3	16	2.0	13.0	7	0	0	0	0	0	0	1	0	0	0	00	) (	D	0 0	0 0
2020	Packers	15	4	35	19	16	5	27	5.0	31.0	11	0	0	0	0	1	0	1	0	1	0	00	) (	D	0 0	0 0
2021	Packers	16	16	47	27	20	8	52	9.5	71.0	28	0	0	0	0	0	2	1	0	0	0	00	) (	0	0 0	0 0
2022	Packers	6	6	26	18	8	7	41	6.0	45.0	7	0	0	0	0	0	1	1	0	0	0	0	) (	D	0 0	0   0
NFL T	DTALS	53	26	138	78	60	23	136	22.5	160.0	53	0	0	0	0	1	3	4	0	1	0	0	וו	0	0 0	0 0

### **RASHAN GARY'S NFL POSTSEASON DEFENSIVE STATISTICS**

							TAC	/1 E 0			11	TFRC	EDT		10							01				00
					_		TAC	-					_		<u> </u>	_					_	ST			WIR	ას
YEAR	TEAM	GP	GS	TK	S	A TI	FL YD	S SI	( YDS	QBH	NO	YDS	LG	TD	PD	FF	FR	TD	YDS	TK	S	Α	FF	FR	S	Α
2019	Packers	2	0	2	0	2	0	0 0.0	0.0	0	0	0	0	0	0	0	0	0	0	0	0	0	0	0	0	0
2020	Packers	2	0	5	3	2	1	4 1.	5 8.5	3	0	0	0	0	0	0	0	0	0	0	0	0	0	0	0	0
2021	Packers	1	1	4	4	0	3 1	0 2.0	0 10.0	3	0	0	0	0	0	0	0	0	0	0	0	0	0	0	0	0
NFL T	DTALS	5	1	11	7	4	4 1	4 3.	5 18.5	6	0	0	0	0	0	0	0	0	0	0	0	0	0	0	0	0

## SINGLE-GAME HIGHS: DEFENSIVE

Total Tackles	7 vs. New England Patriots, Oct 02, 2022 7 at Minnesota Vikings, Sep 11, 2022 1 more at 7.
Solo Tackles	4 vs. New York Jets, Oct 16, 2022
	4 vs. New England Patriots, Oct 02, 2022
	1 more at 4.
Sacks	2.0 vs. New England Patriots, Oct 02, 2022
	2.0 vs. Cleveland Browns, Dec 25, 2021 1 more at 2.0.
Passes Defensed	
Passes Detensed	1 at Indianapolis Colts, Nov 22, 2020

Forced Fumbles	1 vs. New England Patriots, Oct 02, 2022 1 vs. Los Angeles Rams, Nov 28, 2021 1 more at 1.
Fumble Recoveries	1 vs. New England Patriots, Oct 02, 2022 1 vs. Chicago Bears, Dec 12, 2021 2 more at 1.
Tackles For Loss	2 vs. New York Jets, Oct 16, 2022 2 vs. Chicago Bears, Sep 18, 2022 2 more at 2.
Longost Oppoppt's Europle Poture	1 at Chicago Boaro, Jap 02, 2021

Longest Opponent's Fumble Return 1 at Chicago Bears, Jan 03, 2021

#### 2022 GXG REGULAR SEASON (PACKERS) DATE OPPONENT P/S ITK SA SK YDSINT PDIFF FR

DAIL	ULIVI	1/0	IL	OH OK	100		U		
09/11	at Vikings	S	7	341.0	8.0	0	0	0	0
09/18	Bears	S	2	201.0	7.0	0	0	0	0
09/25	at Buccaneers	S		211.0	6.0		0	0	0
10/02	Patriots	S	7	432.0	17.0	0	0	1	1
10/09	Giants	S	3	300.0	0.0	0	0	0	0
10/16	Jets	S	4	401.0	7.0	0	0	0	0
2022 T	OTALS	6-6	26	1886.0	45.0	0	0	1	1



Ht: 6-4 | Wt: 296 | Born: April 29, 1997 | NFL Games Played/Started: 11/1 | Acquired: D6b-20

#### » Appeared in five games as a reserve, was inactive for three games and dressed but did not play in nine contests for the Packers in 2021.

- » Spent the first five weeks of the 2020 regular season on the Packers' practice squad before being placed on injured reservepractice squad on Oct. 13.
- Was selected by the Packers with the second of three picks in the sixth round (No. 208 overall) of the 2020 NFL Draft.
- Started 49 games at center over four years at Oregon, earning second-team All-Pacific-12 honors from The Associated Press his final two seasons and honorable mention from the conference's coaches all four seasons.

2022 SEASON: Has appeared in all six games with one start, seeing time on offense and special teams...At Minnesota (Sept. 11): Made his first NFL start, opening at RG and playing all 61 snaps. Helped the Packers ack up 111 rushing vards on just 18 carries (6.2 avg.)...Vs. Chicago (Sept. 18): Appeared on five plays on special teams...At Tampa Bay (Sept. 25): Took over at center for an injured Josh Myers (cramps) for the final three snaps of the game. Also appeared on two plays on special teams...Vs. New England (Oct. 2): Played five snaps on special teams...Vs. N.Y. Giants (Oct. 9): Appeared on four plays on special teams...Vs. N.Y. Jets (Oct. 16): Took over at RG for the final series (five plays) of the first half, but sustained a biceps injury that would sideline him for the remainder of the game.

## JAKE HANSON'S NFL REGULAR-SEASON STATISTICS

DATE	TEAM	GP	GS
2021	Packers	5	0
2022	Packers	6	1
NFL TO	OTALS	11	1

### 2022 GXG REGULAR SEASON (PACKERS)

DATE	OPPONENT	P/S	W/L	SCORE	
09/11	at Vikings	S	L	7-23	
09/18	Bears	P	W	27-10	
09/25	at Buccaneers	Р	W	14-12	
10/02	Patriots	Р	W	27-24+	
10/09	Giants	Р	L	22-27	
10/16	Jets	Ρ	L	10-27	
2022 TOT	ALS	6-1	3-3		
· Overtime					

+ - Overtime



- ast name is pronounced john charles.
- » Played in 14 games as a rookie in 2021 as a reserve and posted two tackles (both solo) on defense and six tackles on special teams, the fourth most on the team.
- In four years as an active player (2017-20), helped Appalachian State go 42-10 with four bowl wins and three Sun Belt 33 Conference championships. 33
- Named a first-team All-American by the Walter Camp Football Foundation, second-team All-American by Sporting News and Pro Football Focus College and third-team All-American by Phil Steele's College Football after leading the nation with 17
- PIO Football »

2022 SEASON: Has appeared in five games and has been inactive for one contest...Has posted two tackles on special teams...At Functional and the appeared on the gamma and has been machine on the control of the control of the data of a postal data of the appeared on the data of the dat

SHEMAR JEAN-CHARLES' NFL REGULAR-SEASON DEFENSIVE STATISTICS

						1	ACKL	.ES			IN	ITERC	EPT		IS						_	<b>S</b> 1			MI	SC
YEAR	TEAM	GP	GS	ТΚ	S A	TFL	YDS	SK	YDS	QBH	NO	YDS	LG	TD	PD	FF	FR	TD	YDS	ТΚ	S	Α	FF	FR	S	Α
2021	Packers	14	0	2	2 0	0	0	0.0	0.0	0	0	0	0	0	0	0	0	0	0	6	3	3	0	0	0	0
2022	Packers	5	0	0	0 0	0	0	0.0	0.0	0	0	0	0	0	0	0	0	0	0	2	1	1	0	0	0	0
NFL T	OTALS	19	0	2	2 0	0	0	0.0	0.0	0	0	0	0	0	0	0	0	0	0	8	4	4	0	0	0	0

HEMAR JEAN-CHARLES' NFL POSTSEASON DEFENSIVE STATISTICS

								TACKI	.ES			IN	ITERC	EPT	10N	S						_	<b>S</b> 1			MI	SC
YEAR	TEAM	G	P	GS	ТΚ	S	A TF	L YDS	SK	YDS	QBH	NO	YDS	LG	TD	PD	FF	FR	TD	YDS	ΤK	S	Α	FF	FR	S	Α
2021	Packers		1	0	0	0	ו	0 0	0.0	0.0	0	0	0	0	0	0	0	0	0	0	0	0	0	0	0	0	0
NFL TO	TALS		1	0	0	0	0	0 0	0.0	0.0	0	0	0	0	0	0	0	0	0	0	0	0	0	0	0	0	0

#### SINGLE-GAME HIGHS: DEFENSIVE

Total Tackles	1 vs. Minnesota Vikings, Jan 02, 2022
	1 vs. Pittsburgh Steelers, Oct 03, 2021
Solo Tackles	1 vs. Minnesota Vikings, Jan 02, 2022
	1 vs. Pittsburgh Steelers, Oct 03, 2021

### 2022 GXG REGULAR SEASON (PACKERS)

DATE	OPPONENT	P/S	TK S A SK					FR
09/11	at Vikings		ON IN			IST	[	
09/18	Bears	Р	0.0 0.0	0.0	0	0	0	0
09/25	at Buccaneers	Р	0.0 0.0	0.0	0	0	0	0
10/02	Patriots	Р	0.0 0.0	0.0	0	0	0	0
10/09	Giants	Р	0.0 0.0	0.0	0	0	0	0
10/16	Jets	Р	0000.0	0.0	0	0	0	0
2022 T	OTALS	5-0	0000.0	0.0	0	0	0	0

Special Teams Tackles 1 vs. New York Giants, Oct 09, 2022 1 vs. New England Patriots, Oct 02, 2022 6 more at 1



Ht: 6-5 | Wt: 311 | Born: December 26, 1995 | NFL Games Played/Started: 45/43 | Acquired: D2-19

#### AT A GLANCE

- Has appeared in 44 games with 42 starts in his career and has started games at four different positions on the line (26 at LG, eight at LT, five at RT, three at C). Started at LT in all eight games he appeared in last season (Weeks 1-2, 6-11) before sustaining a season-ending knee injury at »
- 33 Minnesota in Week 11.
- » Was selected to his first career Pro Bowl in 2020, becoming just the third offensive lineman in team history to be named to the
- Was selected to this first two seasons in the VEL (Derel Teteak, 1952; Charley Brock, 1940).
   Started games at three different positions in the VEL (Derel Teteak, 1952; Charley Brock, 1940).
   Started games at three different positions in 2020 (12 at LG, three at C, one at RT), becoming the first Green Bay offensive lineman to start a game at guard, center and tackle in the same season since the 1970 AFL-NFL merger.
   Was part of a line that allowed one sack or zero sacks in a league-best 13 games in 2020, tied for the most in a season in team
- history (2004)
- Was named to the PFWA All-Rookie team in 2019, only the second Packers guard to be selected since 1974 (Daryn Colledge,
- 2006), after appearing inall 16 games with 14 starts at LG. 3 Selected by the Packers in the second round (No. 44 overall) of the 2019 NFL Draft out of Mississippi State, where he opened games at four different spots on the line (26 at C, five at LT, two at LG, one at RT).

2022 SEASON: Has started all five games he has appeared in at RT...Was inactive for the season opener ...At Minnesota (Sept. 11): Inactive (knee/pec)...Vs. Chicago (Sept. 18): Made his second career start at RT and appeared on all 68 snaps in his first action since Week 11 last season. Helped the Packers rack up 203 yards on 38 carries (5.3 avg.), their first 200-yard rushing game since Dec. 27, 2020, vs. Tennessed (37-234)...At Tampa Bay (Sept. 25): Started at RT and played all 62 snaps, part of a line that allowed only one sack of 0B Aaron Rodgers...Vs. New England (Oct. 2): Started at RT and played all 62 snaps, part of a line that allowed only one sacson-high 443 yards and allowed only one sack of Rodgers for the second straight game...Vs. N.V. Giants (Oct. 9): Started at RT and played all 63 snaps, part of a line that protected Rodgers as he threw for 222 yards and two TDs with no INTs...Vs. NV. Jets (Oct. 16): Storted at RT and played at R5 snaps. N.Y. Jets (Oct. 16): Started at RT and played all 73 snaps.

#### ELGTON JENKINS' NFL REGULAR-SEASON STATISTICS

DATE	TEAM	GP	GS
2019	Packers	16	14
2020	Packers	16	16
2021	Packers	8	8
2022	Packers	5	5
NFL TO	DTALS	45	43

### ELGTON JENKINS' NFL POSTSEASON STATISTICS

DATE	TEAM	GP	GS
2019	Packers	2	2
2020	Packers	2	2
NFL TO	OTALS	4	4

#### 2022 GXG REGULAR SEASON (PACKERS)

DATE	OPPONENT	P/S		W/L	SCORE
09/11	at Vikings		ON INACTIVE LIST	L	7-23
09/18	Bears	S		W	27-10
09/25	at Buccaneers	S		W	14-12
10/02	Patriots	S		W	27-24+
10/09	Giants	S		L	22-27
10/16	Jets	S		L	10-27
2022 TO	TALS	5-5		3-3	

+ - Overtime



Ht: 5-9 | Wt: 208 | Born: December 2, 1994 | NFL Games Played/Started: 75/63 | Acquired: D5b-17

#### AT A GLANCI

- Became just the third player in NFL history to post 4,000-plus rushing yards (4,163) and 40-plus rushing TDs (41) with an average of 5.00-plus yards per carry (5.06) in their first five seasons (2017-21), joining RB Jim Brown (1957-61) and FB Jim Tavlor (1958-62)
- Among RBs with 850-plus career carries, ranks No. 4 in league history with an average of 5.13 yards per carry. Was one of only two players in the NFL (Titans RB Derrick Henry) to post 1,000-plus yards from scrimmage and 10-plus » scrimmage TDs each of the last three seasons (2019-21)
- Joins Taylor (1960-64) and WR Sterling Sharpe (1992-94) as the only players in team history with 1,000-plus yards from scrimmage and 10-plus strimmage TDs in three-plus straight seasons. Ranks No. 4 in franchise history in rushing vards (4,572) and rushing TDs (42). His 41 career rushing TDs from 2017-21 were the second most in team history by a player in his first five seasons in the NFL
- » (Taylor, 52).
- Ranked No. 4 in the league in rushing yards with a career-high 1,104 yards and nine TDs on 201 carries (5.49 avg.) in 2020, setting a single-season franchise mark for yards per carry (min. 200 att.) as he surpassed Taylor's mark of 5.42 yards per carry in 1962 (272-1.474)
- Was tied for the NFL lead in rushing TDs (16) in 2019, the second most in team history behind only Taylor (19 in 1962), and was tied for the leadue lead with 19 total TDs, which tied for the second most in franchise annals behind only RB Ahman Green (20 in 2003).

2022 SEASON: Has started all six games and leads the team with 409 rushing yards and a TD on 70 carries (5.8 avg.)...His average of 5.84 yards per carry ranks No. 5 in the NFL among running backs through Week 6...Ranks No.9 in the NFL in rushing yards...Has 13 runs of 10-plus yards, tied for No. 4 in the NFL...Has added 17 receptions for 123 yards (7.2 avg.) and a TD...Af Ninnesota (Sept. 11): Led the team with 49 rushing yards on just five carries (9.8 avg.), including a 29-yard run early in the third quarter. Brought his career rushing total to 4,212 yards as he moved past Tony Canadeo (4,197) for No. 4 on the team's all-time rushing list. Added three receptions for 72 yards (0.0 avg.)...Vs. Chicago (Sept. 18): Posted a team-high 132 rushing yards and a TD on just 15 carries (8.8 avg.) as he became the first Packer in team history (since 1950) to register three career games with 130-plus rushing yards on 15 or fewer carries. Added three receptions for 38 yards (12.7 avg.), including an 4-yard TD grab in the second quarter. It marked just his second career game with 125-plus rushing yards on 1 z or rises (3.0 avg.). we start (2.1 avg.), including an 4-yard TD grab in the second quarter. It marked just his second career game with 100 rushing yards on 16 carries (3.0 avg.), with 116 career 100-yard rushing game on 20 or fewer attempts, the most in team history (since 1950) as he moved past Taylor (10). Matched his season high (Week 2) with seven rushing its downs...Vs. N.Y. Jets (Oct. 16): Rushed for 19 yards on nine carries (2.1 avg.) and caught three passes for 25 yards (8.3 avg.).

**REGULAR-SEASON COMPARISON: RECEIVING/RUSHING - WASHINGTON COMMANDERS** 

					RU	SHING					REC	EIVING			
DATE	OPP	W/L	GP/GS	NO.	YDS.	AVG.	LG	TD	NO.	YDS.	AVG.	LG	TD	TGTS	YAC
9/23/18	GB @ WAS	L	Р	6	42	7.0	17	0	1	5	5.0	5	0	1	5
12/8/19	GB vs. WAS	W	S	16	134	8.4	42	1	6	58	9.7	25	0	7	43
10/24/21	GB vs. WAS	W	S	6	19	3.2	9	0	5	20	4.0	10	0	5	32
TOTALS		2/1	3/2	28	195	18	42	1	12	83	6.9	25	0	13	80

AAR	ON JONE	S' NFL RI	EGUL	AR-SEA	SON RU	ISHING/	RECE	VING	STATIS	STICS			
					RUS	SHING				REC	EIVING		
DATE	TEAM	GP	GS	NO.	YDS.	AVG.	LG	TD	NO.	YDS.	AVG.	LG	TD
2017	Packers	12	4	81	448	5.5	46t	4	9	22	2.4	9	0
2018	Packers	12	8	133	728	5.5	67	8	26	206	7.9	24t	1
2019	Packers	16	16	236	1,084	4.6	56t	16	49	474	9.7	67t	3
2020	Packers	14	14	201	1,104	5.5	77t	9	47	355	7.6	30	2
2021	Packers	15	15	171	799	4.7	57	4	52	391	7.5	26	6
2022	Packers	6	6	70	409	5.8	36	1	17	123	7.2	22	1
NFL T	DTALS	75	63	892	4,572	5.1	77t	42	200	1,571	7.9	67t	13

### AARON JONES' NFL POSTSEASON RUSHING/RECEIVING STATISTIC

					RUS	SHING				REC	EIVING		
DATE	TEAM	GP	GS	NO.	YDS.	AVG.	LG	TD	NO.	YDS.	AVG.	LG	TD
2019	Packers	2	2	33	118	3.6	23	3	6	31	5.2	9t	1
2020	Packers	2	2	20	126	6.3	60	1	5	21	4.2	14	0
2021	Packers	1	1	12	41	3.4	14	0	9	129	14.3	75	0
NFL T	OTALS	5	5	65	285	4.4	60	4	20	181	9.1	75	1

## SINGLE-GAME HIGHS: RUSHING/RECEIVING

Rush Attempts	25 at Detroit Lions, Dec 29, 2019 23 at Minnesota Vikings, Dec 23, 2019 1 more at 23.	Receiving Average	22.7 at Kansas City Chiefs, Oct 27, 2019 17.0 vs. Pittsburgh Steelers, Oct 03, 2021 1 more at 17.0.
Rushing Yards	168 vs. Detroit Lions, Sep 20, 2020 154 at Minnesota Vikings, Dec 23, 2019	Longest Receptions	67t at Kansas City Chiefs, Oct 27, 2019 50 at Kansas City Chiefs, Oct 27, 2019
Longest Runs	77t vs. Philadelphia Eagles, Dec 06, 2020 75t vs. Detroit Lions, Sep 20, 2020	Receiving TDs	3 vs. Detroit Lions, Sep 20, 2021 2 at Kansas City Chiefs, Oct 27, 2019
Rushing TDs	4 at Dallas Cowboys, Oct 06, 2019 3 vs. Carolina Panthers, Nov 10, 2019	All-Purpose Yards	236 vs. Detroit Lions, Sep 20, 2020 226 at Kansas City Chiefs, Oct 27, 2019
Receptions	7 at Arizona Cardinals, Oct 28, 2021 7 at Kansas City Chiefs, Oct 27, 2019 1 more at 7.	Most TDs	4 vs. Detroit Lions, Sep 20, 2021 4 at Dallas Cowboys, Oct 06, 2019
Receiving Yards	159 at Kansas City Chiefs, Oct 27, 2019 75 at Dallas Cowboys, Oct 06, 2019		

## **100-YARD RECEIVING GAMES (1): REGULAR-SEASON**

DATE	TEAM	NO.	YDS.	AVG.	LG	TD
10/27/19	at Chiefs	7	159	22.7	67t	2
100-YA	RD RUSHING GA	MES (14): REG	ULAR-SEASON			
DATE	TEAM	ATT.	YDS.	AVG.	LG	TD
10/08/17	at Cowboys	19	125	6.6	22	1
10/22/17	SAINTS	17	131	7.7	46t	1
11/11/18	DOLPHINS	15	145	9.7	67	2
09/15/19	VIKINGS	23	116	5.0	15	1
10/06/19	at Cowboys	19	107	5.6	18t	4
12/08/19	COMMANDERS	16	134	8.4	42	1
12/23/19	at Vikings	23	154	6.7	56t	2
12/29/19	at Lions	25	100	4.0	14	0
09/20/20	LIONS	18	168	9.3	75t	2
12/06/20	EAGLES	15	130	8.7	77t	1
12/19/20	PANTHERS	20	145	7.3	46	1
10/10/21	at Bengals	14	103	7.4	57	0
09/18/22	BEARS	15	132	8.8	36	1
10/02/22	PATRIOTS	16	110	6.9	20	0
100-YA	RD RECEIVING G	AMES (1): POS	TSEASON			
DATE	TEAM	NO.	YDS.	AVG.	LG	TD
01/22/22	49ERS	9	129	14.3	75	0

		,	ĺ.	RU	SHING				REC	EIVING		
DATE	OPPONENT	P/S	NO.	YDS.	AVG.	LG	TD	NO.	YDS.	AVG.	LG	TD
09/11	at Vikings	S	5	49	9.8	29	0	3	27	9.0	22	0
09/18	Bears	S	15	132	8.8	36	1	3	38	12.7	15	1
09/25	at Buccaneers	S	12	36	3.0	10	0	3	11	3.7	8	0
10/02	Patriots	S	16	110	6.9	20	0	3	5	1.7	4	0
10/09	Giants	S	13	63	4.8	11	0	2	17	8.5	9	0
10/16	Jets	S	9	19	2.1	7	0	3	25	8.3	14	0
2022 TOTALS		6-6	70	409	5.8	36	1	17	123	7.2	22	1



Ht: 6-5 | Wt: 227 | Born: December 11, 1995 | NFL Games Played/Started: 47/30 | Acquired: FA-18 (PS-Jax.)

#### AT A GLANCE

- Was one of only five players in the NFL (WRs A.J. Brown, Mike Evans, Terry McClaurin and DK Metcalf) to post 30-plus catches, 450-plus receiving yards and three-plus receiving TDs and average 12.5-plus yards per catch each of the last three seasons (2019-21).
- Played in 15 games with a career-high 13 starts in 2021 and posted career bests in receptions (40), receiving yards (513) and receiving TDs (eight)

- receiving TDs (eight). Posted all eight of his receiving TDs in Weeks 6-18 last season, tied for No. 5 in the NFL over that span. Registered 34 receptions for 554 yards on third down over the past three seasons, an average of 16.3 yards per catch that ranks No. 6 in the NFL among players with 30-plus third-down catches. Ranked No. 2 on the team in receiving yards in 2019 with 477 yards and three TDs on 35 receptions (13.6 avg.), with all of his catches coming in the final 11 contests. Entered the NFL as an undrated tree agent with the Jacksonville Jaguars in May 2018, spending the first 15 weeks of that season on Jacksonville's practice squad before being signed to Green Bay's active roster on Dec. 18, 2018. Appeared in 48 games with 45 starts at lowa State and finished his career as the school's all-time leader in receptions (241), receiving yards (3,360) and 100-yard receiving games (12).

2022 SEASON: Has started all five games he has appeared in, hauling in 20 passes for a team-high 285 yards (14.3 avg.) and a team-high four TDs...Is tied for No. 5 in the NFL in TD catches...Has posted a TD reception in four games this season, tied for No. 1 in the NFL...Has picked up first downs on 17 of his 20 receptions, an 85.0 percentage that ranks No. 3 in the NFL (min. 12 rec.)...At Minnesota (Sept. 11): Inactive (ankle)...Vs. Chicago (Sept. 18): Started and played 55 snaps, posting two receptions for 13 yards (6.5 avg.), including a 5-yard TD grab with 32 seconds remaining in the second quater to give Green Bay a 24-7 lead. It marked his fourth straight regular-season game with a TD catch, the longest streak of his career...At Tampa Bay (Sept. 25): Started and played 56 of 62 snaps, posting four receptions for 45 yards (11.3 avg.) and a TD as he extended his streak of consecutive regular-season games with a TD catch to five. Capped off Green Bay's second drive with a 6-yard TD catch on a slant from OB Aaron Rodgers midway through the second-best yardage output of his career (146 at New Oftenas in 2020). Picked up first downs on five of his six catches, including a 32-yard catch to the New England 49 on the third play of the second half on third-and-10...Vs. N.Y. Giants (Oct. 9): Started and played 59 of 63 snaps, posting four receptions for 35 yards (8.8 avg.), including a 4-yard TD grab late in the first quarter...Vs. N.Y. Jets (Oct. 16): Started and played 71 of 73 snaps, leading four catches for 76 yards (19.0 avg.), including a 25-yard TD grab late in the third quarter. It gave him nine TD catches in his last 10 reqular-season games. including a 25-yard TD grab late in the third quarter. It gave him nine TD catches in his last 10 regular-season games.

### REGULAR-SEASON COMPARISON: RECEIVING - WASHINGTON COMMANDERS

DATE O	)PP	W/L	GP/GS	REC	YDS.	AVG.	TD	LG	TGTS	YAC
12/8/19 G	BB vs. WAS	W	Р	2	19	9.5	0	17	3	12
10/24/21 G	B vs. WAS	W	S	5	60	12.0	1	19	6	23
TOTALS		2/0	2/1	7	79	11.3	1	19	9	35

### ALLEN LAZARD'S NFL REGULAR-SEASON RUSHING/RECEIVING STATISTICS

					RECI	EIVING				RUS	SHING		
DATE	TEAM	GP	GS	NO.	YDS.	AVG.	LG	TD	NO.	YDS.	AVG.	LG	TD
2018	Packers	1	0	1	7	7.0	7	0	0	0	0.0	0	0
2019	Packers	16	3	35	477	13.6	43	3	1	21	21.0	21	0
2020	Packers	10	9	33	451	13.7	72	3	2	17	8.5	19	0
2021	Packers	15	13	40	513	12.8	42	8	3	32	10.7	14	0
2022	Packers	5	5	20	285	14.3	35	4	0	0	0.0	0	0
NFL TO	DTALS	47	30	129	1,733	13.4	72	18	6	70	11.7	21	0

#### ALLEN LAZARD'S NFL POSTSEASON RECEIVING STATISTICS

						RECEIVING		
DATE	TEAM	GP	GS	NO.	YDS.	AVG.	LG	TD
2019	Packers	2	2	3	36	12.0	19	0
2020	Packers	2	1	7	158	22.6	58t	1
2021	Packers	1	1	1	6	6.0	6	0
NFL TO	DTALS	5	4	11	200	18.2	58t	1

## SINGLE-GAME HIGHS: RUSHING/RECEIVING

Rush Attempts	1 vs. Cleveland Browns, Dec 25, 2021 1 at Baltimore Ravens, Dec 19, 2021	Receiving Average	34.3 at New York Giants, Dec 01, 2019 24.3 at New Orleans Saints, Sep 27, 2020
	4 more at 1.	Longest Receptions	72 at New Orleans Saints, Sep 27, 2020
Rushing Yards	21 at San Francisco 49ers, Nov 24, 2019		48 at New Orleans Saints, Sep 27, 2020
	19 at Minnesota Vikings, Sep 13, 2020	Receiving TDs	2 at Detroit Lions, Jan 09, 2022
Longest Runs	21 at San Francisco 49ers, Nov 24, 2019		1 vs. New York Jets, Oct 16, 2022
	19 at Minnesota Vikings, Sep 13, 2020		15 more at 1.
Receptions	6 vs. New England Patriots, Oct 02, 2022	All-Purpose Yards	144 at New Orleans Saints, Sep 27, 2020
	6 vs. Minnesota Vikings, Jan 02, 2022		116 vs. New England Patriots, Oct 02, 2022
	2 more at 6.	Most TDs	2 at Detroit Lions, Jan 09, 2022
Receiving Yards	146 at New Orleans Saints, Sep 27, 2020		1 vs. New York Jets, Oct 16, 2022
	116 vs. New England Patriots, Oct 02, 2022		15 more at 1.

## **100-YARD RECEIVING GAMES (3): REGULAR-SEASON**

DATE	TEAM	NO.	YDS.	AVG.	LG	TD
12/01/19	at Giants	3	103	34.3	43	1
09/27/20	at Saints	6	146	24.3	72	1
10/02/22	PATRIOTS	6	116	19.3	32	0

		,	, i	REC	EIVING				RUS	SHING		
DATE	OPPONENT	P/S	NO.	YDS.	AVG.	LG	TD	NO.	YDS.	AVG.	LG	TD
09/11	at Vikings					ON	INACTI	VE LIST				
09/18	Bears	S	2	13	6.5	8	1	0	0	0.0	0	0
09/25	at Buccaneers	S	4	45	11.3	26	1	0	0	0.0	0	0
10/02	Patriots	S	6	116	19.3	32	0	0	0	0.0	0	0
10/09	Giants	S	4	35	8.8	17	1	0	0	0.0	0	0
10/16	Jets	S	4	76	19.0	35	1	0	0	0.0	0	0
2022 TOTALS		5-5	20	285	14.3	35	4	0	0	0.0	0	0



Ht: 5-10 | Wt: 195 | Born: August 8, 1994 | NFL Games Played/Started: 48/1 | Acquired: FA-22

### AT A GLANCE

- » A fourth-year player out of Utah State, was originally signed by the Oakland Raiders as an undrafted free agent in 2018.
  » After spending most of his rookie season on the Raiders' practice squad, he was promoted to the active roster for the final two
- games. » From 2018-21, Leavitt played in 42 games with one start for Oakland/Las Vegas, registering 32 tackles (16 solo), four passes defensed and a fumble recovery on defense while totaling 24 tackles and a fumble recovery on special teams. He also appeared in a postseason contest for the Raiders, recording two tackles (one solo) on defense.
- In 2021, Leavitt made his first career start on defense and led the Raiders with a career-high 12 tackles on special teams.

2022 SEASON: Has played in all six games and leads the team with five tackles on special teams...At Minnesota (Sept. 11): Appeared on 16 plays on special teams in his Green Bay debut...Vs. Chicago (Sept. 18): Appeared on 15 special teams snaps and posted a team-high three tackles...At Tampa Bay (Sept. 25): Appeared on 20 special teams snaps and registered a special teams tackle...Vs. New England (Oct. 2): Played 24 special teams snaps...Vs. NY. Giants (Oct. 9): Played 17 special teams snaps...Vs. N.Y. Jets (Oct. 16): Appeared on 20 snaps on special teams and recorded a tackle.

### DALLIN LEAVITT'S NFL REGULAR-SEASON DEFENSIVE STATISTICS

							TA	CKLE	S			IN	TERC	EPT	101	S							ST			MI	SC
YEAR	TEAM	GP	GS	TK	S	A	TFL	YDS	SK	YDS	QBH	NO	YDS	LG	TD	PD	FF	FR	TD	YDS	ΤK	S	Α	FF	FR	S	Α
2018	Raiders	2	0	0	0	0	0	0	0.0	0.0	0	0	0	0	0	0	0	0	0	0	1	0	1	0	0	0	0
2019	Raiders	15	0	2	2	0	0	0	0.0	0.0	0	0	0	0	0	0	0	0	0	0	8	4	4	0	0	0	0
2020	Raiders	9	0	7	2	5	0	0	0.0	0.0	0	0	0	0	0	2	0	0	0	0	3	2	1	0	0	0	0
2021	Raiders	16	1	23	12	11	0	0	0.0	0.0	0	0	0	0	0	2	0	1	0	30	12	5	7	0	1	0	0
2022	Packers	6	0	0	0	0	0	0	0.0	0.0	0	0	0	0	0	0	0	0	0	0	5	3	2	0	0	0	0
NFL TO	DTALS	48	1	32	16	16	0	0	0.0	0.0	0	0	0	0	0	4	0	1	0	30	29	14	15	0	1	0	0

#### DALLIN LEAVITT'S NFL POSTSEASON DEFENSIVE STATISTICS

						_	_	T	ACKL	.ES			IN	ITERC	EPT	101	S						_	<b>S</b> 1	ſ		MI	SC
YEAR	TEAM	G	Р	GS	TK	S	A	TFL	YDS	SK	YDS	QBH	NO	YDS	LG	TD	PD	FF	FR	TD	YDS	ΤK	S	Α	FF	FR	S	Α
2021	Raiders		1	0	2	1	1	0	0	0.0	0.0	0	0	0	0	0	0	0	0	0	0	0	0	0	0	0	0	0
NFL T	DTALS		1	0	2	1	1	0	0	0.0	0.0	0	0	0	0	0	0	0	0	0	0	0	0	0	0	0	0	0

### SINGLE-GAME HIGHS: DEFENSIVE

Total Tackles	5 vs. Kansas City Chiefs, Nov 14, 2021 5 vs. Philadelphia Eagles. Oct 24, 2021	Special Teams Tackles	3 at Green Bay Packers, Sep 18, 2022 3 at Denver Broncos, Oct 17, 2021
Solo Tackles	5 vs. Kansas City Chiefs, Nov 14, 2021 3 vs. Philadelphia Eagles, Oct 24, 2021		1 at New York Giants, Nov 07, 2021 30 vs. Cincinnati Bengals, Nov 21, 2021
Passes Defensed	1 at Cleveland Browns, Dec 20, 2021	Longest opponent a rumble neturn	00 v3. omoninati bengala, Nov 21, 2021
	1 at Pittsburgh Steelers, Sep 19, 2021 2 more at 1.		
Fumble Recoveries	1 vs. Cincinnati Bengals, Nov 21, 2021		

### SINGLE-GAME HIGHS - POSTSEASON: DEFENSIVE

Total Tackles 2 at Cincinnati Bengals, Jan 15, 2022

## 2022 GXG REGULAR SEASON (PACKERS)

DATE	OPPONENT	P/S	TK S A SK	YDS	INT	PD	FF	FR
09/11	at Vikings	Р	0000.0	0.0	0	0	0	0
09/25	at Buccaneers	Р	0000.0	0.0	0	0	0	0
10/02	Patriots	Р	0000.0	0.0	0	0	0	0
10/09	Giants	Р	0000.0	0.0	0	0	0	0
10/16	Jets	Р	0000.0	0.0	0	0	0	0
2022 T	OTALS	5-0	0000.0	0.0	0	0	0	0

Solo Tackles

1 at Cincinnati Bengals, Jan 15, 2022



Ht: 6-6 | Wt: 267 | Born: May 19, 1984 | NFL Games Played/Started: 240/210 | Acquired: FA-18

#### AT A GLANCE

- » Is one of only three tight ends in NFL history (Tony Gonzalez, Jason Witten) to start 200-plus regular-season games (210) and post 400-plus receptions (427)
- Has played 17 seasons in the NFL, tied with Gonzalez and Witten for the most in NFL history among tight ends. 33
- Has played in 240 career regular-season games, No. 3 among tight ends in league history.
   Has appeared in 15-plus regular-season games in 13 of his 16 seasons in the league. Is one of only four TEs in NFL history to do so in 13-plus seasons (Gonzalez, Witten, Howard Cross).
- do so in 13-plus seasons (Gonzalez, Witten, Howard Cross).
  Finished his career with the Jacksonville Jaguars (2006-17) ranked No. 3 in team history in receiving yards (4,502), receptions (375) and qames played (170) and No. 2 in receiving TDs (33).
  Was named to the Pro Bowl in 2010, the first tight end in Jaguars history to be honored, after posting career highs in receptions (58), receiving yards (700) and receiving TDs (3).
  Ranked No. 1 among NFL tight ends with an average of 16.2 yards per catch in 2009, the top mark by an NFL tight end (min. 32 rec.) since Jaguars TE Ernest Wilford registered a 16.6-yard average in 2005.
  Helped block for the top four single-season rushing-yardage totals in franchise history (2006-07, 2010, 2017).
  In 2017, helped the Jaguars lead the league in rushing (141.4 ypg) for the first time in franchise history.
  Won the Mackey Award in 2005, given to the nation's top tight end, after catching 59 passes for 741 yards (12.6 avg.) and 10 The new cancer at UCI A let the onth tight end in school history to be selected in the first Incur of the NEI Draft

- TDs as a senior at UCLA. Is the only tight end in school history to be selected in the first round of the NFL Draft.

2022 SEASON: Has started all six games and has one reception (2-yard TD)...At Minnesota (Sept. 11): Started and played 23 snaps on offense, helping clear the way for the Packers to rush for 111 yards on just 18 carries (6.2 avg.)...Vs. Chicago (Sept. 18): Started and played 31 snaps, Helped the Packers rack up 203 yards on 38 carries (5.3 avg.), their first 200-yard rushing game since Dec. 27, 2020, vs. Tennessee (37-234)...At Tampa Bay (Sept. 25): Started and played 22 snaps on offense...Vs. New England (Oct. 2): Started and played 31 snaps, helping the offense register 199 rushing yards on 35 carries (5.7 avg.)...Vs. N.Y. Giants (Oct. 9): Started and played 31 snaps, hosting a 2-yard TD reception midway through the second quarter, his first receiving TD since Nov. 29, 2020, vs. Chicago...Vs. N.Y. Jets (Oct. 16): Started and played 27 snaps.

### REGULAR-SEASON COMPARISON: RECEIVING - WASHINGTON COMMANDERS

DATE	OPP	W/L	GP/GS	REC	YDS.	AVG.	TD	LG	TGTS	YAC
10/1/06	JAX @ WAS	L	Р	2	40	20.0	0	31	0	0
12/26/10	JAX vs. WAS	L	S	3	37	12.3	0	26	7	27
9/14/14	JAX @ WAS	L	S	2	71	35.5	1	63t	3	47
12/8/19	GB vs. WAS	W	S	1	5	5.0	0	5	1	-1
10/24/21	GB vs. WAS	W	S	3	31	10.3	0	17	3	19
TOTALS		2/3	5/4	11	184	16.7	1	63t	14	92

#### MARCEDES LEWIS' NFL REGULAR-SEASON RECEIVING STATISTICS

				RECEIVING									
DATE	TEAM	GP	GS	NO.	YDS.	AVG.	LG	TD					
2006	Jaguars	15	3	13	126	9.7	31	1					
2007	Jaguars	16	16	37	391	10.6	25	2					
2008	Jaguars	16	16	41	489	11.9	30t	2					
2009	Jaguars	15	15	32	518	16.2	47	2					
2010	Jaguars	16	16	58	700	12.1	42t	10					
2011	Jaguars	15	15	39	460	11.8	62	0					
2012	Jaguars	16	15	52	540	10.4	26	4					
2013	Jaguars	11	11	25	359	14.4	41	4					
2014	Jaguars	8	8	18	206	11.4	63t	2					
2015	Jaguars	16	16	16	226	14.1	45	0					
2016	Jaguars	10	10	20	169	8.5	37	1					
2017	Jaguars	16	16	24	318	13.3	37	5					
2018	Packers	16	4	3	39	13.0	30	0					
2019	Packers	16	11	15	156	10.4	25	1					
2020	Packers	15	15	10	107	10.7	36	3					
2021	Packers	17	17	23	214	9.3	23	0					
2022	Packers	6	6	1	2	2.0	2t	1					
NFL T	DTALS	240	210	427	5,020	11.8	63t	38					

## MARCEDES LEWIS' NFL POSTSEASON RECEIVING STATISTICS

						RECEIVING		
DATE	TEAM	GP	GS	NO.	YDS.	AVG.	LG	TD
2007	Jaguars	2	2	6	90	15.0	34	0
2017	Jaguars	3	3	4	21	5.3	16	1
2019	Packers	2	2	2	14	7.0	11	0
2020	Packers	2	2	3	28	9.3	14	0
2021	Packers	1	1	1	0	0.0	0	0
NFL T	DTALS	10	10	16	153	9.6	34	1

### SINGLE-GAME HIGHS: RECEIVING

Receptions	7 at Tennessee Titans, Dec 30, 2012	Longest Receptions	63t at Washington Redskins, Sep 14, 2014
	7 at Cleveland Browns, Nov 20, 2011		62 vs. Tampa Bay Buccaneers, Dec 11, 2011
Receiving Yards	103 at Tennessee Titans, Dec 30, 2012	Receiving TDs	3 vs. Baltimore Ravens, Sep 24, 2017
	77 vs. Tampa Bay Buccaneers, Dec 11, 2011		2 at Houston Texans, Nov 18, 2012
Receiving Average	23.3 at Indianapolis Colts, Dec 29, 2013		3 more at 2.
	23.3 vs. Buffalo Bills, Nov 22, 2009		

## **100-YARD RECEIVING GAMES (1): REGULAR-SEASON**

DATE	TEAM	NO.	YDS.	AVG.	LG	TD
12/30/12	at Titans	7	103	14.7	25	0

				REC	EIVING			RUSHING				
DATE	OPPONENT	P/S	NO.	YDS.	AVG.	NO.	YDS.	AVG.	LG	TD		
09/11	at Vikings	S	0	0	0.0	0	0	0	0	0.0	0	0
09/18	Bears	S	0	0	0.0	0	0	0	0	0.0	0	0
09/25	at Buccaneers	S	0	0	0.0	0	0	0	0	0.0	0	0
10/02	Patriots	S	0	0	0.0	0	0	0	0	0.0	0	0
10/09	Giants	S	1	2	2.0	2t	1	0	0	0.0	0	0
10/16	Jets	S	0	0	0.0	0	0	0	0	0.0	0	0
2022 TOTALS	2022 TOTALS 6-6			2	2.0	2t	1	0	0	0.0	0	0



- » Played in six games with one start last season, completing 36 of 62 passes (58.1 pct.) for 411 yards with two TDs and three INTs (68.7 rating)
- Was inactive (third QB) for all 16 games and both postseason contests as a rookie in 2020 33
- Was inactive (linid us) for an is games and boin posseason contexts as a rooke in 2020.
   Became just the fifth Utah State player in school history to be selected in the first round of the NFL draft, joining Bill Munson (L.A. Rams, 1964, No. 7 overall) as the only QBs in school history to be picked in the first round.
   Finished his career at Utah State ranked No. 2 in school history to be picked in the first round.
   Finished his career at Utah State ranked No. 2 in school history in passing yards (8,600), completions (689) and attempts (1,125), tied for No. 2 in TD passes (60), and No. 3 in completion percentage (61.2) despite playing just three seasons.
   Earned honorable mention All-Mountain West recognition as a junior in 2019 after setting a single-season school record with 293 completions and posting 3,402 passing yards, the second most in a season in school history.
   As a sophemore in 2018, set Utah State single-season records for TD passes (32), passing yards (3,567) and 300-yard
- passing games (seven).

2022 SEASON: Has appeared in two games and has completed 6 of 9 passes for 73 yards for a 91.4 rating...At Minnesota (Sept. 11): 2022 OCROWN. has appeared in two games and has completed to of 9 passes for 7.9 yards for a 91.4 rating...At minnesota (Sept. 11): Took over at OB for the final series with the Packers trailing, 2.3-7, and connected on 4 of 5 passes (80.0 pct), for 65 yards (118.8 rating)...Vs. Chicago (Sept. 18): Served as the No. 2 OB, but did not see any action...At Tampa Bay (Sept. 25): Was the No. 2 OB, but did not see any action...Vs. New England (Oct. 2): Served as the No. 2 OB, but did not see any action...Vs. N.Y. Giants (Oct. 9): Served as the No. 2 OB, but did not play...Vs. NY. Jets (Oct. 16): Took over at OB for the final series with the Packers trailing, 27-10. Completed 2 of 4 passes for 8 yards (56.2 rating).

#### JORDAN LOVE'S NFL REGULAR-SEASON PASSING/RUSHING STATISTICS

	PASSING															RUS	SHING		
DATE	TEAM	GP	GS	ATT.	CMP.	PCT.	YDS	AVG.	TD	INT.	LG	SK	LST	RATE	NO.	YDS.	AVG.	LG	TD
2021	Packers	6	1	62	36	58.1	411	6.6	2	3	62t	3	23	68.7	12	27	2.3	10	0
2022	Packers	2	0	9	6	66.7	73	8.1	0	0	25	0	0	91.4	0	0	0.0	0	0
TOTAL	S	8	1	71	42	59.2	484	6.8	2	3	62t	3	23	71.6	12	27	2.3	10	0

#### SINGLE-GAME HIGHS: QUARTERBACK

Pass Attempts	34 at Kansas City Chiefs, Nov 07, 2021 17 at Detroit Lions, Jan 09, 2022	Completion Percentage	58.8 at Detroit Lions, Jan 09, 2022 55.9 at Kansas City Chiefs, Nov 07, 2021
Pass Completions	19 at Kansas City Chiefs, Nov 07, 2021 10 at Detroit Lions, Jan 09, 2022	Passer Rating	69.5 at Kansas City Chiefs, Nov 07, 2021 64.0 at Detroit Lions, Jan 09, 2022
Yards Passing	190 at Kansas City Chiefs, Nov 07, 2021 134 at Detroit Lions, Jan 09, 2022	Rush Attempts	5 at Kansas City Chiefs, Nov 07, 2021 3 vs. Detroit Lions, Sep 20, 2021
TD Passes	1 at Detroit Lions, Jan 09, 2022 1 at Kansas City Chiefs, Nov 07, 2021	Rushing Yards	23 at Kansas City Chiefs, Nov 07, 2021 9 vs. Minnesota Vikings, Jan 02, 2022
Long Passes	62t at Detroit Lions, Jan 09, 2022 35 at Kansas City Chiefs, Nov 07, 2021 1 more at 35.	Longest Runs	10 vs. Minnesota Vikings, Jan 02, 2022 8 at Kansas City Chiefs, Nov 07, 2021

							P/	ASSING							RUSHI	NG	
DATE	OPPONENT	P/S	ATT	CMP	YDS	PCT	Y/A	Y/C	TD	INT	LG	SK/YD	RATE	ATT	YDS	LG	TD
09/11	at Vikings	Р	5	4	65	80.0	13.0	16.3	0	0	25	0/0	118.8	0	0	0	0
09/18	Bears						[	DID NO	T PLA	Y (NO	N-INJ	URY)					
09/25	at Buccaneers						[	DID NO	T PLA	Y (NO	N-INJ	URY)					
10/02	Patriots						[	DID NO	T PLA	Y (NO	N-INJ	URY)					
10/09	Giants						[	DID NO	T PLA	Y (NO	N-INJ	URY)					
10/16	Jets	Р	4	2	8	50.0	2.0	4.0	0	0	8	0/0	56.2	0	0	0	0
2022 T	OTALS	2-0	9	6	73	66.7	8.1	12.2	0	0	25	0/0	91.4	0	0	0	0



Ht: 6-6 | Wt: 296 | Born: June 9, 1994 | NFL Games Played/Started: 102/74 | Acquired: D4b-16

#### AT A GLANCE

- Has only missed one game (Week 12 of 2016) in his first six seasons. Ranks No. 2 on the Packers in regular-season games played (96) and No. 6 in starts (68) from 2016-21. Joins K Mason Crosby as the only Packers to play in all 81 regular-season games since 2017
- His 96 games played were tied for No. 2 in the NFL among defensive linemen from 2016-21, trailing only Ndamukong Suh » (97)
- Was No. 2 among Packers defensive linemen in sacks (15) from 2016-21.
   Set or tied career highs in sacks (five), QB hits (nine) and passes defensed (four) in 2021.
- » Has appeared in eight postseason contests with five starts,
  - recording 18 tackles (seven solo).

2022 SEASON: Has started all six games and is No. 3 on the defensive line with 21 tackles (13 solo)...Has added a half-sack, a pass defensed and three OB hits...At Minnesota (Sept. 11): Started and played 38 snaps, finishing with three tackles (two solo) and two QB hits...Vs. Chicago (Sept. 18): Started and played 25 snaps, recording five tackles (four solo)...At Tampa Bay (Sept. 25): Started and played 33 defensive snaps, recording three tackles (one solo). Tackled RB Leonard Fournette for no gain late in the first quarter on a drive that resulted in a Tampa Bay punt...Vs. New England (Oct. 2): Started and played 40 defensive snaps, posting five tackles (one solo). O. 5 sacks and a QB hit...Vs. N.Y. Giants (Oct. 9): Started and played 40 defensive snaps, posting five tackles (one solo). Also appeared on nine special teams snaps...Vs. N.Y. Jets (Oct. 16): Started and played 32 defensive snaps, recording two tackles (hort solo) and a pase defensed Also anoneared on nine special teams snaps. tackles (both solo) and a pass defensed. Also appeared on nine special teams snaps.

#### **REGULAR-SEASON COMPARISON: DEFENSIVE - WASHINGTON COMMANDERS**

TACKLES													MISC		
DATE	OPP	W/L	GP/GS	TOT	SOLO	ASST	SACK	YDS.	INT	TFL	PD	QBH	TD	FF	FR
9/23/18	GB @ WAS	L	Р	2	1	1	0.0	0.0	0	0	0	0	0	0	0
12/8/19	GB vs. WAS	W	S	5	1	4	0.0	0.0	0	0	0	0	0	0	0
10/24/21	GB vs. WAS	W	S	5	2	3	0.5	5.0	0	0	0	1	0	0	1
TOTALS		2/1	3/2	12	4	8	0.5	5.0	0	0	0	1	0	0	1

#### **DEAN LOWRY'S NFL REGULAR-SEASON DEFENSIVE STATISTICS**

				_							_									_						
							TA	CKLE	S			IN	TERC	EPT	101	VS						୍ଷ	Т		MI	SC
YEAR	TEAM	GP	GS	TK	S	Α	TFL	YDS	SK	YDS	QBH	NO	YDS	LG	TD	PD	FF	FR	TD	YDS	TK	SA	FF	FR	S	Α
2016	Packers	15	0	14	8	6	3	20	2.0	19.0	2	0	0	0	0	1	0	0	0	0	0	00	0	0	0	0
2017	Packers	16	11	34	22	12	5	28	2.0	21.0	5	0	0	0	0	2	0	1	1	62	0	00	0	0	0	0
2018	Packers	16	8	57	39	18	6	27	3.0	23.0	4	0	0	0	0	4	1	1	0	0	0	00	0	0	0	0
2019	Packers	16	16	62	33	29	5	2	0.0	0.0	9	1	7	7	0	2	0	1	0	0	0	00	0	0	0	0
2020	Packers	16	16	36	14	22	2	19	3.0	19.0	4	0	0	0	0	2	0	0	0	0	0	00	0	0	0	0
2021	Packers	17	17	42	24	18	5	40	5.0	42.0	9	0	0	0	0	4	0	1	0	0	0	00	0	0	0	0
2022	Packers	6	6	21	13	8	0	0	0.5	3.0	3	0	0	0	0	1	0	0	0	0	0	00	0	0	0	0
NFL TO	DTALS	102	74	266	153	113	26	136	15.5	127.0	36	1	7	7	0	16	1	4	1	62	0	0 0	0	0	0	0

#### DEAN LOWRY'S NFL POSTSEASON DEFENSIVE STATISTICS

					_		T	ACKL	ES			IN	TERC	EPT	101	IS							<b>S</b> 1	Г		MI	SC
YEAR	TEAM	GP	GS	TK	S	A	TFL	YDS	SK	YDS	QBH	NO	YDS	LG	TD	PD	FF	FR	TD	YDS	TK	S	Α	FF	FR	S	Α
2016	Packers	3	0	2	1	1	0	0	0.0	0.0	0	0	0	0	0	0	0	0	0	0	0	0	0	0	0	0	0
2019	Packers	2	2	5	2	3	0	0	0.0	0.0	0	0	0	0	0	0	0	0	0	0	0	0	0	0	0	0	0
2020	Packers	2	2	7	3	4	0	0	0.0	0.0	0	0	0	0	0	0	0	0	0	0	0	0	0	0	0	0	0
2021	Packers	1	1	4	1	3	0	0	0.0	0.0	0	0	0	0	0	1	0	0	0	0	0	0	0	0	0	0	0
NFL TO	DTALS	8	5	18	7	11	0	0	0.0	0.0	0	0	0	0	0	1	0	0	0	0	0	0	0	0	0	0	0

### SINGLE-GAME HIGHS. DEFENSIVE

Total Tackles	9 vs. Denver Broncos, Sep 22, 2019 7 at Minnesota Vikings, Dec 23, 2019
Solo Tackles	6 vs. Miami Dolphins, Nov 11, 2018 5 vs. Denver Broncos, Sep 22, 2019
Sacks	1.0 at Detroit Lions, Jan 09, 2022 1.0 vs. Cleveland Browns, Dec 25, 2021 11 more at 1.0.
Passes Defensed	2 at Cincinnati Bengals, Oct 10, 2021 2 vs. Detroit Lions, Dec 30, 2018
Forced Fumbles	1 at Chicago Bears, Dec 16, 2018

Fumble Recoveries

**Tackles For Loss** 

Interceptions

1 vs. Washington Football Team. Oct 24, 2021 1 vs. Minnesota Vikings, Sep 15, 2019 ...2 more at 1. 3 vs. Denver Broncos, Sep 22, 2019 2 at Detroit Lions, Jan 09, 2022 .2 more at 2. 1 vs. Chicago Bears, Dec 15, 2019 Interception Return Yards 7 vs. Chicago Bears, Dec 15, 2019

DATE	OPPONENT	P/S	TK	Sİ	SK	YDS	INT	PD	FF	FR
09/11	at Vikings	S	3	21	0.0	0.0	0	0	0	0
09/18	Bears	S	5	41	0.0	0.0	0	0	0	0
09/25	at Buccaneers	S	3	12	2 0.0	0.0	0	0	0	0
10/02	Patriots	S	5	23	8 0.5	3.0	0	0	0	0
10/09	Giants	S	3	21	0.0	0.0	0	0	0	0
10/16	Jets	S	2	2 (	0.0 0	0.0	0	1	0	0
2022 T	OTALS	6-6	21	13 8	80.5	3.0	0	1	0	0



- » Played in 13 games as a rookie and registered two tackles on special teams while also appearing in the postseason contest, where he recorded a special teams tackle.
- Earned second-team All-Atlantic Coast Conference honors in 2020 after ranking No. 5 in the nation and No. 2 in the ACC with a career-best 107 tackles (54 solo).
- » According to Stathead.com, was one of three players in the FBS to post at least 100 tackles (107), three sacks (three) and six tackles for a loss (61/2) in 2020.
- A two-way performer at linebacker and running back who played for his dad, head coach Stevenson McDuffie, at Bennett High School in Buffalo, N.Y. Was a three-time captain and finished with school records for single-season tackles (161), single-game tackles (29), career touchdowns (70) and career rushing yards (5,529).

2022 SEASON: Has played in all six games and has recorded one tackle (solo) on defense and four special teams tackles (tied for No. 2 on the team)...At Minnesota (Sept. 11): Appeared on six snaps on defense, posting a solo tackle, and 16 snaps on special teams...Vs. Chicago (Sept. 18): Played 15 special teams snaps and registered a tackle...At Tampa Bay (Sept. 25): Appeared on 20 special teams snaps and snaps on tackle...At Jampa Bay (Sept. 25): Appeared on 20 special teams snaps and registered a tackle...At Jampa Bay (Sept. 25): Appeared on 20 special teams snaps and loct. 2): Played 15 special teams snaps. Recovered a tackle teams snaps and recorded one tackle...Vs. N.Y. Giants (Oct. 9): Appeared on 17 special teams snaps. Recovered a tackle blo by WR Amari Rodgers on a first-quarter punt return to maintain possession for Green Bay...Vs. N.Y. Jets (Oct. 16): Played 20 special teams snaps and recorded a tackle.

ISAI/	AH MCD	UFFIE'S N	FL R	EG	UL	AR-	SEA	SOI	N DE	FEN	ISI	VE S	TA	TI	STI	CS										
						1	ACKL	.ES			IN	ITERC	EPT	101	S							ST			MI	SC
YEAR	TEAM	GP	GS	TK	SA	TFL	YDS	SK	YDS	QBH	NO	YDS	LG	TD	PD	FF	FR	TD	YDS	TK	S	Α	FF	FR	S	Α
2021	Packers	13	0	0	0 0	0 (	0	0.0	0.0	0	0	0	0	0	0	0	0	0	0	2	0	2	0	0	0	0
2022	Packers	6	0	1	1 (	0 0	0	0.0	0.0	0	0	0	0	0	0	0	0	0	0	4	3	1	0	1	0	0
NFL T	DTALS	19	0	1	1 (	) 0	0	0.0	0.0	0	0	0	0	0	0	0	0	0	0	6	3	3	0	1	0	0

						1	ACKL	.ES			IN	ITERC	EPT	101	S						_	<b>S</b> 1			MI	SC
YEAR	TEAM	GP	GS	TK	S A	TFL	YDS	SK	YDS	QBH	NO	YDS	LG	TD	PD	FF	FR	TD	YDS	ΤK	S	Α	FF	FR	S	Α
2021	Packers	1	0	0	0 0	0	0	0.0	0.0	0	0	0	0	0	0	0	0	0	0	1	1	0	0	0	0	0
NFL TO	DTALS	1	0	0	0 0	0	0	0.0	0.0	0	0	0	0	0	0	0	0	0	0	1	1	0	0	0	0	0

### SINGLE-GAME HIGHS: DEFENSIVE

Special Teams Tackles

2 vs. Los Angeles Rams, Nov 28, 2021 1 vs. New York Jets, Oct 16, 2022 ...3 more at 1.

DATE	OPPONENT	P/S	TK S A	SK	YDS	INT	PD	FF	FR	
09/11	at Vikings	Р	110	0.0	0.0	0	0	0	0	
09/18	Bears	Р	000	0.0	0.0	0	0	0	0	
09/25	at Buccaneers	Р	000	0.0	0.0	0	0	0	0	
10/02	Patriots	Р	000	0.0	0.0	0	0	0	0	
10/09	Giants	Р	000	0.0	0.0	0	0	0	0	
10/16	Jets	Р	000	0.0	0.0	0	0	0	0	
2022 T	OTALS	6-0	110	0.0	0.0	0	0	0	0	



Ht: 6-5 | Wt: 310 | Born: July 16, 1998 | NFL Games Played/Started: 12/12 | Acquired: D2-21

#### AT A GLANCE

- » Started at center in all six games he appeared in as a rookie last season, missing 10 contests due to a knee injury and one due to a finger injury
- Joined Corey Linsley (2014) as the only rookies to start at center for the Packers in the season opener since the 1970 AFL-NFL 33 meraer
- Played in 31 games in three years (2018-20) at Ohio State and started his final 21 contests at center for the Buckeyes
- Played in 31 games in three years (2018-20) at Ohio State and started his final 21 contests at center for the Buckeyes.
   Was a part of teams that only lost one game each season he played, won three Big Ten titles with an overall record of 23-1, appeared in back-to-back College Football Playoffs for the first time in school history (2019-20), finished in the top three in the final poll by The Associated Press all three years and won a Rose Bowl (2018) and Sugar Bowl (2020).
   In 2020, was a team captain, was named second-team All-American by Sporting News and first-team All-Big Ten by the coaches, and was a Rimington Trophy finalist, an award given to the nation's best center.
   Part of a 2019 line that blocked for RB J.K. Dobbins, who set a single-season school record for rushing yards (2,049), and QB Justin Fields, who was a Heisman Trophy finalist after finishing No. 3 in the nation with 51 total TDs.

**2022 SEASON:** Has started all six games at C...**At Minnesota (Sept. 11):** Started at C and played all 61 snaps, helping the Packers rack up 111 rushing yards on just 18 carries (6.2 avg.)...**Vs. Chicago (Sept. 18):** Started at C and played all 68 snaps as part of a line that cleared the way for Green Bay to rack up 203 yards on 38 carries (5.3 avg.), its first 200-yard rushing game since Dec. 27, 2020, vs. Tennessee (37-234)...**At Tanpa Bay (Sept. 25):** Started at C and played 59 of 62 snaps, leaving the game during the final series (cramps). Was part of a line that allowed only one sack of OB Aaron Rodgers...**Vs. New England (Oct. 2):** Started at C and played all 63 snaps as the line helped the offense rack up a season-high 443 yards and allowed only one sack of Rodgers for the second straight game...**Vs. N.Y. Giants (Oct. 9):** Started at C and played all 63 snaps, part of a line that protected Rodgers as the threw for 222 yards and two TDs with no INTs...**Vs. N.Y. Jets (Oct. 16):** Started at C and played all 73 snaps.

#### JOSH MYERS' NFL REGULAR-SEASON STATISTICS

DATE	TEAM	GP	GS
2021	Packers	6	6
2022	Packers	6	6
NFL T	OTALS	12	12

### JOSH MYERS' NFL POSTSEASON STATISTICS

DATE	TEAM	GP	GS
2021	Packers	1	1
NFL TO	TALS	1	1

DATE	OPPONENT	P/S	W/L	SCORE
09/11	at Vikings	S	L	7-23
09/18	Bears	S	W	27-10
09/25	at Buccaneers	S	W	14-12
10/02	Patriots	S	W	27-24+
10/09	Giants	S	L	22-27
10/16	Jets	S	L	10-27
2022 TOT	ALS	6-6	3-3	
+ - Overtim	e			



Ht: 6-5 | Wt: 310 | Born: August 17, 1997 | NFL Games Played/Started: 23/22 | Acquired: D4-21

### AT A GLANCE

- 33 Appeared in all 17 games with 16 starts at right guard last season, the most starts by a rookie guard for the Packers since the 1970 AFL-NFL merger.
- Started in the season opener at New Orleans last season, becoming just the third Green Bay rookie to start at right guard in Week 1 since the 1970 AFL-NFL merger (William Whitticker, 2005; Tony Moll, 2006).
   Played in 43 games over four seasons at Mississippi, starting the final 22 games in his last two seasons.
- » Started all 10 games at RT in 2020 and helped Mississippi reach the Outback Bowl, its first bowl appearance since the 2015 season
- In 2019, started all 12 games at LG and allowed just one sack on 416 pass blocks.

2022 SEASON: Has started all six games, opening five contests at RG and one at RT...At Minnesota (Sept. 11): Made his first career start at RT, appearing on all 61 snaps and helping the Packers rack up 111 rushing yards on just 18 carries (6.2 avg.)...Vs. Chicago (Sept. 18): Started at RG and played all 68 snaps as part of a line that cleared the way for Green Bay to register 203 yards on 38 carries (5.3 avg.), its first 200-yard rushing game since Dec. 27, 2020, vs. Tennessee (37-234)...At Tampa Bay (Sept. 25): Started at RG and played all 62 snaps, part of a line that allowed only one sack of OB Aaron Rodgers...Vs. New England (Oct. 2): Started at RG and played all 73 snaps as the line helped the offense rack up a season-high 443 yards and allowed only one sack of Rodgers for the second straight game...Vs. N.Y. Giants (Oct. 9): Started at RG and played all 63 snaps, sant of 0.1 Started at RG and played all 63 snaps as the line helped the offense rack up a season-high 443 yards and allowed only one sack of Rodgers as the threw for 222 yards and two TDs with no INTs...Vs. N.Y. Jets (Oct. 16): Started at RG and played all but one series (68 of 73 snaps).

### **ROYCE NEWMAN'S NFL REGULAR-SEASON STATISTICS**

DATE	TEAM	GP	GS
2021	Packers	17	16
2022	Packers	6	6
NFL TO	OTALS	23	22

### ROYCE NEWMAN'S NFL POSTSEASON STATISTICS

DATE	OPPONENT	P/S	W/L	SCORE
09/11	at Vikings	S	L	7-23
09/18	Bears	S	W	27-10
09/25	at Buccaneers	S	W	14-12
10/02	Patriots	S	W	27-24+
10/09	Giants	S	L	22-27
10/16	Jets	S	L	10-27
2022 TO	TALS	6-6	3-3	
+ - Overtim	ie			



Ht: 6-7 | Wt: 314 | Born: January 2, 1996 | NFL Games Played/Started: 39/10 | Acquired: FA-19

#### AT A GLANCE

- 33 First name rhymes with Josh and last name is pronounced NY-man
- 33 Played in all 17 games with eight starts at left tackle last season (Weeks 3-5, 12, 14-17).
- >> Helped the Packers go 8-0 in the eight games he started last season as Green Bay averaged 395.3 yards per game and 31.9 points per game in those eight contests
- » Appeared in all 16 regular-season games and both playoff contests in 2020, seeing limited action on offense and special teams.
- 33 Was inactive for three games (Weeks 13-15) in 2019 before being placed on injured reserve (elbow) on Dec. 21. Spent the first 11 games of the season on Green Bay's practice squad. Plaved in 45 games with 32 starts over four seasons at Virginia Tech, lining up as a starter at left tackle for two seasons
- (2016-17) before moving to right tackle for his senior season in 2018.

2022 SEASON: Has played in all six games with two starts at LT...At Minnesota (Sept. 11): Started at LT and played all 61 snaps, helping the Packers rack up 111 rushing yards on just 18 carries (6.2 avg.)...Vs. Chicago (Sept. 18): Started at LT and played all 68 snaps as part of a line that cleared the way for Green Bay to register 203 yards on 38 carries (5.3 avg.), its first 200-yard rushing game since Dec. 27, 2020, vs. Tennessee (37-234)...At Tampa Bay (Sept. 25): Played 27 snaps on offense as part of a rotation at LT with David Bakhtiari. Was part of a line that allowed only one sack of QB Aaron Rodgers...Vs. New England (Oct. 2): Played three snaps on offense, taking over at LT for David Bakhtiari for the fourth series of the game. Also played five snaps on special teams...Vs. N.Y. Giants (Oct. 9): Appeared on 38 of 63 offensive snaps as he rotated series with Bakhtiari at LT. Was part of a line that protected Rodgers as he threw for 222 yards and two TDs with no INTs...Vs. N.Y. Jets (Oct. 16): Took over for Bakhtiari at LT for the final series (four snaps) with the Packers trailing, 27-10.

YOS	I NIJMAN	<b>N'S NFL R</b>	REGUL	LAR-SEASON STATISTICS
DATE	TEAM	GP	GS	
2020	Packers	16	0	
2021	Packers	17	8	
2022	Packers	6	2	
NFL TO	DTALS	39	10	

YOS	H NIJMAI	N'S NFL P	OSTS	EASON STATISTICS
DATE	TEAM	GP	GS	
2020	Packers	2	0	
2021	Packers	1	0	
NFL TO	DTALS	3	0	

#### 2022 GXG REGULAR SEASON (PACKERS)

09/11         at Vikings         S         L           09/18         Bears         S         W           09/25         at Buccaneers         P         W           10/02         Patriots         P         W	7-23 27-10
09/25 at Buccaneers P W 10/02 Patriots P W	
09/25 at Buccaneers P W 10/02 Patriots P W	
	14-12
	27-24+
10/09 Giants P L	22-27
10/16 Jets P L	10-27
2022 TOTALS 6-2 3-3	

+ - Overtime



- First name is pronounced KEY-shawn.
- The former undrafted free agent spent the first three years of his career (2019-21) with the Oakland/Las Vegas Raiders, appearing in 40 games with two starts.
- Has registered 20 tackles (15 solo), two QB hits and a pass defensed on defense while posting 18 tackles on special teams.
   Led the Raiders and finished No. 5 in the league among rookies with a career-best nine special teams tackles in 2019.
   Played two years at the University of South Carolina after transferring from Arizona Western College (Yuma, Ariz.), where he
- earned second-team All-America honors.

2022 SEASON: Has appeared in all six games with one start and has recorded seven tackles (six solo), a quarterback hit, a forced fumble and two tackles on special teams...Also has returned one kickoff for 32 yards...At Minnesota (Sept. 11): Appeared on one snap on defense, where he recorded a solo tackle, and 13 special teams snaps in his Green Bay debut...Vs. Chicago (Sept. 18): Appeared on 15 special teams snaps...Alt Tampa Bay (Sept. 25): Saw significant action on defense in place of an injured Jaire Alexander (groin), appearing on 57 of 65 defensive snaps and recording a career-high six tackles (five solo). Forced a fumble by WR Russell Gage early in the third quarter, the first forced fumble of his career, that was recovered by DL Jarran Reed at midfield. Downed a punt at the 2-yard line in the third quarter that would lead to a Tampa Bay punt...Vs. New England (Oct. 2): Started and played 31 snaps on defense, where he recorded a quarterback hit, and played 21 snaps on special teams ...Vs. NY. Giants (Oct. 9): Appeared on 17 special teams snaps...Vs. NY. Jeis (Oct. 16): Appeared on 20 special teams snaps and registered a tackle. Logged a 32-yard kickoff return midway through the third quarter.

KEIS	EAN NIX	ON'S NFL	RE	GU	LA	R	-SE	ASC	NI	DEFI	INS	VE	ST/	ATI	ST	IC:	5										
							T/	ACKL	ES			IN	TERC	EPT	ION	S							ST			MIS	SC
YEAR	TEAM	GP	GS	TK	S	A	TFL	YDS	SK	YDS	QBH	NO	YDS	LG	TD	PD	FF	FR	TD	YDS	TK	S	A	FF	FR	S	Α
2019	Raiders	14	0	3	3	0	0	0	0.0	0.0	0	0	0	0	0	1	0	0	0	0	9	9	0	0	0	0	0
2020	Raiders	15	1	9	6	3	0	0	0.0	0.0	1	0	0	0	0	0	0	0	0	0	5	3	2	0	0	0	0
2021	Raiders	11	1	8	6	2	0	0	0.0	0.0	1	0	0	0	0	0	0	0	0	0	4	1	3	0	0	0	0
2022	Packers	6	1	7	6	1	0	0	0.0	0.0	0	0	0	0	0	0	1	0	0	0	2	2	0	0	0	0	0
NFL T	OTALS	46	3	27	21	6	0	0	0.0	0.0	2	0	0	0	0	1	1	0	0	0	20	15	5	0	0	0	0

### KEISEAN NIXON'S NFL POSTSEASON DEFENSIVE STATISTICS

																_							_				
								ACKL					ITERC										\$1	í ,		MI	SC
YEAR	TEAM	GF	e GS	ТΚ	S	A	TFL						YDS														
2021	Raiders	1	0	0	0	0	0	0	0.0	0.0	0	0	0														
NFL T	DTALS	1	0	0	0	0	0	0	0.0	0.0	0	0	0	0	0	0	0	0	0	0	2	0	2	0	0	0	0

### SINGLE-GAME HIGHS: DEFENSIVE

Total Tackles	6 at Tampa Bay Buccaneers, Sep 25, 2022
	4 at Cleveland Browns, Dec 20, 2021
Solo Tackles	5 at Tampa Bay Buccaneers, Sep 25, 2022
	3 vs. Denver Broncos, Dec 26, 2021
	2 more at 3.
Passes Defensed	1 at Los Angeles Chargers, Dec 22, 2019

### 2022 GXG REGULAR SEASON (PACKERS)

DATE	OPPONENT	P/S	TKSAS	SK 1	YDS	INT	PD	FF	FR
09/11	at Vikings	Р	1100	0.0	0.0	0	0	0	0
09/18	Bears	Р	0000	0.0	0.0	0	0	0	0
09/25	at Buccaneers	Р	6510	0.0	0.0	0	0	1	0
10/02	Patriots	S	0000	0.0	0.0	0	0	0	0
10/09	Giants	Р	0000	0.0	0.0	0	0	0	0
10/16	Jets	Р	0000	0.0	0.0	0	0	0	0
2022 T	OTALS	6-1	7610	.0	0.0	0	0	1	0

Forced Fumbles Special Teams Tackles

1 at Tampa Bay Buccaneers, Sep 25, 2022 3 at Los Angeles Chargers, Dec 22, 2019 2 vs. Washington Football Team, Dec 05, 2021 ...2 more at 2.



Ht: 6-4 | Wt: 220 | Born: February 22, 1991 | NFL Games Played/Started: 134/0 | Acquired: UFA (Chi.)-22

#### AT A GLANCI

- 33 Signed with the Packers as an unrestricted free agent on March 18, 2022, after spending his first eight NFL seasons (2014-21) with the Chicago Bears.
- 33 Finished his career in Chicago ranked No. 1 in franchise history in punting average (45.1) and net punting average (since Placed 200 punts inside the NC and punts in manufactures instance in punting devices (42.1) and net punting devices (50.6)
   Placed 200 punts inside the 20-yard line during his time with the Bears, good for No. 2 in team history.
   Was tied for No. 3 in the NFL among punters in games played from 2014-21 with 128, trailing only Johnny Hekker and Kevin
- Huber (129 each)
- Was selected by the Bears in the sixth round (No. 191 overall) of the 2014 NFL Draft, the first punter to be drafted by Chicago since Todd Sauerbrun in 1995.
- Earned second-team All-America honors from USA Today as a graduate senior at the University of Miami (Fla.) in 2012 after ranking No. 2 in the country with a school-record average of 47.1 vards per punt.

2022 SEASON: Has played in all six games and has punted 26 times for 1,218 yards (46.8-yard gross average. 40.1-yard net average) with 14 punts downed inside the 20 (No. 3 in the NFL)...His 14 punts inside the 20 are the second most through six games by a Packer since 2000 behind only Tim Masthay (18 in 2012)...At Minnesota (Sept. 11): Punted four times, finishing with a 44.8-yard average (43.0-yard net average) while placing three of four inside the 20 with a long of 53 yards...Vs. Chicago (Sept. 18): Punted two times and posted a 61.0-yard average (51.0-yard net average), with his 72-yard punt in the second quarter tying for the second longest of his career...At Tampa Bay (Sept. 25): Punted seven times and finished with a 48.4-yard average (44.7-yard net average) while placing ta career-hing five punts inside the 20 as he tied the single-game franchise record (since 1976). Was named the NFC Special Teams Player of the Week for the first time in his career, becoming just the third Green Bay punter to earn the honor (Craig Hentrich, 1994; Tim Masthay, 2010-12)...Vs. New England (Oct. 2): Punted five times, finishing with a 42.0-yard gross average (32.2-yard net average) while placing no punts inside the 20...Vs. N.Y. Giants (Oct. 9): Punted three times, finishing with a 43.5-yard gross average (33.0-yard net average) while placing the 20...Vs. N.Y. Jets (Oct. 16): Punted five times, finishing with a 43.8-yard gross average (33.0-yard net average) while placing to punts inside the 20...Vs. N.Y. Jets (Oct. 16): Punted five times, finishing with a 43.8-yard gross average (35.0-yard net average) while placing to punts inside the 20...Vs. in a sing in a single quarter. yards in the first quarter, the first time in his career that he registered two punts of 60-plus yards in a single quarter.

PAT	O'DONNE	ELL'S N	FL REG	ULAR-SI	EASON	PUNTIN	NG STA	TISTICS					
						OPP.		NET					
DATE	TEAM	GP	NO.	YDS.	AVG.	RET.	YDS.	YDS.	AVG.	TB	IN20	LG	BK
2014	Bears	16	71	3,107	43.8	31	335	2,712	37.7	3	20	61	1
2015	Bears	15	70	3,097	44.2	25	197	2,820	39.7	4	28	72	1
2016	Bears	16	68	2,994	44.0	18	282	2,612	38.4	5	24	67	0
2017	Bears	16	87	4,087	47.0	40	512	3,455	39.7	6	27	69	0
2018	Bears	16	62	2,791	45.0	19	150	2,501	39.7	7	28	65	1
2019	Bears	16	80	3,586	44.8	35	247	3,299	40.7	2	26	75	1
2020	Bears	16	64	2,924	45.7	25	294	2,530	39.5	5	28	64	0
2021	Bears	17	62	2,865	46.2	34	375	2,390	38.5	5	19	72	0
2022	Packers	6	26	1,218	46.8	10	116	1,082	40.1	1	14	72	1
NFL T	DTALS	134	590	26,669	45.2	237	2,508	23,401	39.3	38	214	75	5

PAT O'DONNELL'S NFL POSTSEASON PUNTING STATISTICS

DATE	TEAM	GP	NO.	YDS.	AVG.	OPP. Ret.	YDS.	NET YDS.	AVG.	тв	IN20	LG	BK
2018	Bears	1	6	243	40.5	1	-1	244	40.7	0	4	49	0
2020	Bears	1	7	281	40.1	3	22	259	37.0	0	2	49	0
NFL TO	DTALS	2	13	524	40.3	4	21	503	38.7	0	6	49	0

#### SINGLE-GAME HIGHS: PUNTER

Punts	10 at Seattle Seahawks, Sep 27, 2015	Net Punting Avg	56.0 vs. Green Bay Packers, Sep 13, 2015
	9 vs. Detroit Lions, Nov 10, 2019		51.5 at Minnesota Vikings, Dec 29, 2019
	2 more at 9.	Longest Punts	75 at Denver Broncos, Sep 15, 2019
Gross Punting Yards	477 at Seattle Seahawks, Sep 27, 2015		72 vs. Chicago Bears, Sep 18, 2022
	420 at Baltimore Ravens, Oct 15, 2017		3 more at 72.
Gross Punting Avg	61.0 vs. Chicago Bears, Sep 18, 2022	Inside the 20	5 at Tampa Bay Buccaneers, Sep 25, 2022
• •	57.4 at Denver Broncos, Sep 15, 2019		4 vs. Dallas Cowboys, Dec 05, 2019
Net Punting Yards	384 at Seattle Seahawks, Sep 27, 2015		4 more at 4.
	360 vs. Detroit Lions, Nov 10, 2019	Special Teams Tackles	1 at Tampa Bay Buccaneers, Oct 24, 2021
			1 at Washington Redskins, Sep 23, 2019
			5 more at 1.

						OPP.		NET					
DATE	OPPONENT		NO.	YDS.	AVG.	RET.	YDS.	YDS.	AVG	TB	IN20	LG	BK
09/11	at Vikings	Р	4	179	44.8	1	7	172	43.0	0	3	53	0
09/18	Bears	Р	2	122	61.0	0	0	102	51.0	1	1	72	0
09/25	at Buccaneers	Р	7	339	48.4	3	26	313	44.7	0	5	63	0
10/02	Patriots	Р	5	210	42.0	2	49	161	32.2	0	2	48	0
10/09	Giants	Р	3	124	41.3	1	0	124	41.3	0	1	50	0
10/16	Jets	Р	5	244	48.8	3	34	210	35.0	0	2	62	1
2022 T	OTALS	6	26	1,218	46.8	10	116	1,082	40.1	1	14	72	1



- » First name is pronounced JAIR-in.
- Joins the Packers after spending last season with the Kansas City Chiefs (2021) and the first five years of his career with the Seattle Seahawks (2016-20). Was one of four NFL players listed as a DT on Stathead.com to record more than one sack in each season from 2016-21 »
- 33 (Fletcher Cox, Javon Hargrave, Sheldon Rankins). Since entering the league in 2016, ranks No. 6 in QB hits (70) and No. 7 in sacks (24½) among players listed as a defensive
- 33 tackle on Stathead.com.
- Finished No. 2 on the Seahawks with a career-high 10½ sacks in 2018, the third-most sacks by a defensive tackle in a single-season in team history (Hall of Famers Cortez Kennedy, John Randle). Also set a career high with 50 tackles (34 solo). During his four college seasons, was part of teams at East Mississippi Community College and the University of Alabama that combined for a 46-5 record, including an NJCAA championship and an FBS national championship.

2022 SEASON: Has played in all six games with four starts and leads the defensive line with 23 tackles (15 solo)... Has added a sack, 2022 SEASON: Has played in all six games with four starts and leads the defensive line with 23 tackles (15 solo)... Has added a sack, three tackles for a loss, a QB hit and a fumble recovery...At Minnesota (Sept. 11): Started and played 42 snaps, finishing with four tackles (three solo), including a tackle for a loss. Brought down RB Alexander Mattison for a 1-yard loss on a fourth-quarter run...Vs. Chicago (Sept. 18): Played 31 snaps and totaled three tackles (two solo). Helped prevent QB Justin Fields from scoring on fourth-and-goal from the 1-yard line midway through the fourth quarter...At Tampa Bay (Sept. 25): Started and played 40 defensive snaps, posting a tackle (solo) and a fumble recovery in the third quarter when he recovered a WR Russell Gage fumble at midfield that was forced by CB Keisean Nixon...Vs. New England (Oct. 2): Appeared on 41 defensive snaps, leading the team with a career-high eight tackles (four solo), a sack and a QB hit. Brought down OB Bailey Zape for a 9-yard sack in the fourth quarter on second down as the defense forced a three-and-out with the game tied at 24...Vs. N.Y. Giants (Oct. 9): Started and played 47 defensive snaps, registering three tackles (two solo) and a tackle for a loss. Brought down RB Matt Breida for a 1-yard loss on a run late in the third quarter. Also appeared on five special teams snaps...Vs. N.Y. Jets (Out. 16): Started and played 37 defensive snaps, recording four tackles (three solo). Also appeared on six special teams snaps.

### REGULAR-SEASON COMPARISON: DEFENSIVE - WASHINGTON COMMANDERS

	TACKLES														
DATE	OPP	W/L	GP/GS	тот	SOLO	ASST	SACK	YDS.	INT	TFL	PD	QBH	TD	FF	FR
11/5/17	SEA vs. WAS	L	S	5	2	3	0.5	4.5	0	0	0	2	0	0	0
12/20/20	SEA @ WAS	W	S	2	0	2	0.0	0.0	0	0	0	1	0	0	0
10/17/21	KC @ WAS	W	S	1	0	1	0.0	0.0	0	0	0	2	0	0	0
TOTALS		2/1	3/3	8	2	6	0.5	4.5	0	0	0	5	0	0	0

### JARRAN REED'S NFL REGULAR-SEASON DEFENSIVE STATISTICS

	TACKLES INTERCEPTIONS													S	Т		MI	SC								
YEAR	TEAM	GP	GS	TK	S	A	TFL	YDS	SK	YDS	QBH	NO	YDS	LG	TD	PD	FF	FR	TD	YDS	TK	S A	FF	FR	S	Α
2016	Seahawks	15	6	34	13	21	1	1	1.5	3.5	4	0	0	0	0	3	0	0	0	0	0	00	0	0	0	0
2017	Seahawks	15	15	45	23	22	4	8	1.5	7.5	8	0	0	0	0	1	1	0	0	0	0	00	0	0	0	0
2018	Seahawks	16	16	50	34	16	12	77	10.5	74.0	24	0	0	0	0	0	0	2	0	2	0	00	0	0	0	0
2019	Seahawks	10	10	27	10	17	0	0	2.0	19.0	8	0	0	0	0	1	1	0	0	0	0	00	0	0	0	0
2020	Seahawks	16	16	38	20	18	5	24	6.5	35.0	14	0	0	0	0	1	1	0	0	0	0	00	0	0	0	0
2021	Chiefs	17	17	43	23	20	2	15	2.5	16.0	12	0	0	0	0	1	2	1	0	10	0	00	0	0	0	0
2022	Packers	6	4	23	15	8	3	9	1.0	9.0	1	0	0	0	0	0	0	1	0	0	0	00	0	0	0	0
NFL T	DTALS	95	84 2	260	138	122	27	134	25.5	164.0	71	0	0	0	0	7	5	4	0	12	0	0 0	0	0	0	0

### **JARRAN REED'S NFL POSTSEASON DEFENSIVE STATISTICS**

	TACKLES INTERCEPTIONS													-	ST			MIS	SC								
YEAR	TEAM	GP	GS	TK	S	A	TFL	YDS	SK	YDS	QBH	NO	YDS	LG	TD	PD	FF	FR	TD	YDS	TK	S	A	FF	FR	S	Α
2016	Seahawks	2	2	3	3	0	0	0	0.0	0.0	0	0	0	0	0	0	0	0	0	0	0	0	0	0	0	0	0
2018	Seahawks	1	1	4	2	2	0	0	0.0	0.0	1	0	0	0	0	0	0	0	0	0	0	0	0	0	0	0	0
2019	Seahawks	2	2	3	2	1	0	0	0.0	0.0	1	0	0	0	0	0	0	0	0	0	0	0	0	0	0	0	0
2020	Seahawks	1	1	5	4	1	3	18	2.0	15.0	3	0	0	0	0	0	0	0	0	0	0	0	0	0	0	0	0
2021	Chiefs	3	3	13	5	8	1	5	1.0	5.0	1	0	0	0	0	0	0	0	0	0	0	0	0	0	0	0	0
NFL TO	DTALS	9	9	28	16	12	4	23	3.0	20.0	6	0	0	0	0	0	0	0	0	0	0	0	0	0	0	0	0

## SINGLE-GAME HIGHS: DEFENSIVE

Total Tackles	8 vs. New England Patriots, Oct 02, 2022 7 at New York Giants, Oct 22, 2017
Solo Tackles	7 at New York Giants, Oct 22, 2017 5 vs. Tampa Bay Buccaneers, Nov 03, 2019
	2 more at 5.
Sacks	2.0 vs. Los Angeles Rams, Dec 27, 2020
	2.0 at Buffalo Bills, Nov 08, 2020
	3 more at 2.0.
Passes Defensed	2 vs. Miami Dolphins, Sep 11, 2016
	1 at Denver Broncos, Jan 08, 2022
	4 more at 1.

# 2022 GXG REGULAR SEASON (PACKERS)

DATE OPPONENT P/S  TK S A SK YDS INT PD	FF FR
09/11 at Vikings S 4 3 1 0.0 0.0 0 0	0 0
09/18 Bears P 3 2 1 0.0 0.0 0 0	0 0
09/25 at Buccaneers S 1 1 0 0.0 0.0 0 0	0 1
10/02 Patriots P 8 4 4 1.0 9.0 0 0	0 0
10/09 Giants S 3 2 1 0.0 0.0 0 0	0 0
10/16 Jets S 4 3 1 0.0 0.0 0	0 0
2022 TOTALS 6-4 23 15 8 1.0 9.0 0 0	0 1

Forced Fumbles	1 vs. Las Vegas F
	1 vs. Denver Bro
	3 more at 1.
Fumble Recoveries	1 vs. Pittsburgh
	1 vs. Kansas City
	1 more at 1.
Tackles For Loss	2 vs. Los Angele:

vs. Las Vegas Raiders, Dec 12, 2021 vs. Denver Broncos, Dec 05, 2021 .3 more at 1.

1 vs. Pittsburgh Steelers, Dec 26, 2021 1 vs. Kansas City Chiefs, Dec 23, 2018

2 vs. Los Angeles Rams, Dec 27, 2020 2 vs. Arizona Cardinals, Dec 30, 2018 ...4 more at 2.



Ht: 6-5 | Wt: 321 | Born: September 15, 2000 | Acquired: D3-22

#### AT A GLANCE

- 33 Started all 31 games he played in during his three years at UCLA.
- Stated and Stightes the played in during interspects at OCLA.
   Earned first-team All-Pac-12 honors as a junior in 2021 from the league's coaches and Phil Steele's College Football and second-team recognition from The Associated Press and Pro Football Focus.
   Blocked for an offense that rushed for at least 200 yards in 12 of his last 19 contests and scored a rushing TD in each of his
- last 21 games.
- Helped UCLA average 200-plus rushing yards per game in both 2020 and 2021, the first time the Bruins had done so in back-to-back years since 1985-87.
   Earned Freshman All-America recognition from The Athletic, the Football Writers Association of America, Pro Football Focus and USA Today in 2019.
- » Lettered four times in football and three times in track and field (shot put and discus) at San Juan Hills High School (San Juan Capistrano, Calif.), also qualifying to play for the high school feeder team for the Olympic USA Eagles rugby team.

2022 SEASON: Dressed, but did not play in one contest and has been inactive for the other five games...At Minnesota (Sept. 11): Dressed, but did not see any action...Vs. Chicago (Sept. 18): Inactive (healthy scratch)...At Tampa Bay (Sept. 25): Inactive (healthy scratch)...Vs. New England (Oct. 2): Inactive (healthy scratch)...Vs. N.Y. Giants (Oct. 9): Inactive (healthy scratch)...Vs. N.Y. Jets (Oct. 16): Inactive (healthy scratch).

### 2022 GXG REGULAR SEASON (PACKERS)

DATE	OPPONENT	P/S		W/L	SCORE
09/11	at Vikings		DID NOT PLAY (NON-INJURY)	L	7-23
09/18	Bears		ON INACTIVE LIST	W	27-10
09/25	at Buccaneers		ON INACTIVE LIST	W	14-12
10/02	Patriots		ON INACTIVE LIST	W	27-24+
10/09	Giants		ON INACTIVE LIST	L	22-27
10/16	Jets		ON INACTIVE LIST	L	10-27
2022 TO	TALS	0-0		3-3	

+ - Overtime



Ht: 6-2 | Wt: 225 | Born: December 2, 1983 | NFL Games Played/Started: 219/212 | Acquired: D1-05

#### AT A GLANCE

- Ranks No. 1 in NFL history in TD/INT ratio (4.77, 458/96) and interception percentage (1.31) and No. 3 (min. 1,500 attempts) hans been named the NFL's Most Valuable Player by The Associated Press four times in his career (2011, 2014, 2020-21), the
- 33 second most in league history (QB Peyton Manning, five).
- Has posted the top two single-season marks for passer rating in league history (122.5 in 2011, 121.5 in 2020). Was named to the 2010s All-Decade Team by the Pro Football Hall of Fame, one of two QBs (Tom Brady) selected to the team >>

- Was named to the 20 fus All-becade ream by the Pro Football Hail of Fame, one of two Uds (15m Brady) selected to the team by the HOFs 48-member selection committee. Has been selected to the Pro Bowl a franchise-record 10 times in his career (2009, 2011-12, 2014-16, 2018-21) and has earned first-team All-Pro honors from The Associated Press four times (2011, 2014, 2020-21). Ranks No. 5 in NFL history with a franchise-record 458 TD passes. Has posted five of the eight seasons in league history with 500-plus passing attempts and five or fewer INTs (2014, 2018-21). Among OBs with 30-plus passing TDs in a season, holds four of the top five single-season marks in NFL history for TD/INT ratio, including a league-record 9.60 mark (48/5) in 2020. Among QBs with 500-plus attempts in a season, holds the top six single-season marks for TD/INT ratio.
- <sup>Shighereason</sup> marks for 10/MT ratio.
   <sup>Shighereason</sup> Harks for 10/MT ratin.
   <sup>Shighereason</sup> Harks for 10/MT ratin.
- four straight seasons the longest streak in league history.
- Among QBs with 500-plus attempts, holds the top three single-season marks for INT percentage in NFL history (0.34 in 2018. 33 0.70 in 2019, 0.75 in 2021) and five of the top six marks
- Holds nine of the top 10 single-season marks in team history for passer rating (2009-14, 2016, 2020-21), six of the top eight for passing TDs (2011-12, 2014, 2016, 2020-21), eight of the top nine for completion percentage (2010-14, 2016, 2020-21) and seven of the top 10 for passing yards (2009, 2011-12, 2014, 2016, 2020, 2011-12). 33

### **REGULAR-SEASON COMPARISON: PASSING - WASHINGTON COMMANDERS**

DATE OPP	W/L	GP/GS	C	ATT	YDS.	AVG.	TD	LG	INT	SK	SKYD	RTG
10/10/10 GB @	⊉WAS L	S	27	46	293	6.4	1	35	1	4	23	75.7
9/15/13 GB v	vs. WAS W	S	34	42	480	11.4	4	57	0	4	39	146.0
11/20/16 GB @	⊉WAS L	S	26	41	351	8.6	3	47	0	2	20	115.0
9/23/18 GB @	⊉WAS L	S	27	44	265	6.0	2	64	0	4	25	93.5
12/8/19 GB v	vs. WAS W	S	18	28	195	7.0	1	25	0	4	28	96.6
10/24/21 GB v	vs. WAS W	S	27	35	274	7.8	3	26	0	3	27	127.6
TOTALS	3/3	6/6	159	236	1,858	7.9	14	64	1	21	162	

### POSTSEASON COMPARISON: PASSING - WASHINGTON COMMANDERS

DATE	OPP				-	YDS.				INT	SK	SKYD	RTG
1/10/16	GB @ WAS	W	S	21	36	210	5.8	2	34	0	1	5	93.5
TOTALS		1/0	1/1	21	36	210	5.8	2	34	0	1	5	

# AARON RODGERS' NFL REGULAR-SEASON PASSING/RUSHING STATISTICS

								PASS	ING							RUS	SHING		
DATE	TEAM	GP	GS	ATT.	CMP.	PCT.	YDS	AVG.	TD	INT.	LG	SK	LST	RATE	NO.	YDS.	AVG.	LG	TD
2005	Packers	3	0	16	9	56.3	65	4.1	0	1	16	3	28	39.8	2	7	3.5	8	0
2006	Packers	2	0	15	6	40.0	46	3.1	0	0	16	3	18	48.2	2	11	5.5	6	0
2007	Packers	2	0	28	20	71.4	218	7.8	1	0	43	3	24	106.0	7	29	4.1	13	0
2008	Packers	16	16	536	341	63.6	4,038	7.5	28	13	71t	34	231	93.8	56	207	3.7	21	4
2009	Packers	16	16	541	350	64.7	4,434	8.2	30	7	83t	50	306	103.2	58	316	5.4	35	5
2010	Packers	15	15	475	312	65.7	3,922	8.3	28	11	86t	31	193	101.2	64	356	5.6	27	4
2011	Packers	15	15	502	343	68.3	4,643	9.2	45	6	93t	36	219	122.5	60	257	4.3	25	3
2012	Packers	16	16	552	371	67.2	4,295	7.8	39	8	73	51	293	108.0	54	259	4.8	27t	2
2013	Packers	9	9	290	193	66.6	2,536	8.7	17	6	83t	21	117	104.9	30	120	4.0	18	0
2014	Packers	16	16	520	341	65.6	4,381	8.4	38	5	80t	28	174	112.2	43	269	6.3	19	2
2015	Packers	16	16	572	347	60.7	3,821	6.7	31	8	65t	46	314	92.7	58	344	5.9	18	1
2016	Packers	16	16	610	401	65.7	4,428	7.3	40	7	66t	35	246	104.2	67	369	5.5	23	4
2017	Packers	7	7	238	154	64.7	1,675	7.0	16	6	72	22	168	97.2	24	126	5.3	18	0
2018	Packers	16	16	597	372	62.3	4,442	7.4	25	2	75t	49	353	97.6	43	269	6.3	23	2
2019	Packers	16	16	569	353	62.0	4,002	7.0	26	4	74t	36	284	95.4	46	183	4.0	17	1
2020	Packers	16	16	526	372	70.7	4,299	8.2	48	5	78t	20	182	121.5	38	149	3.9	14	3
2021	Packers	16	16	531	366	68.9	4,115	7.7	37	4	75t	30	188	111.9	33	101	3.1	18	3
2022	Packers	6	6	209	140	67.0	1,403	6.7	9	3	55	15	121	94.2	9	9	1.0	7	0
TOTAL	.S	219	212	7,327	4,791	65.4	56,763	7.7	458	96	93t	513	3,459	104.2	694	3,381	4.9	35	34

### AARON RODGERS' NFL POSTSEASON PASSING/RUSHING STATISTICS

								PASS	NG							RUS	SHING		
DATE	TEAM	GP	GS	ATT.	CMP.	PCT.	YDS	AVG.	TD	INT.	LG	SK	LST	RATE	NO.	YDS.	AVG.	LG	TD
2007	Packers	1	0	0	0	0.0	0	0.0	0	0	0	0	0	0.0	0	0	0.0	0	0
2009	Packers	1	1	42	28	66.7	423	10.1	4	1	44	5	19	121.4	3	13	4.3	13	1
2010	Packers	4	4	132	90	68.2	1,094	8.3	9	2	38	8	53	109.8	14	54	3.9	25	2
2011	Packers	1	1	46	26	56.5	264	5.7	2	1	21	4	23	78.5	7	66	9.4	16	0
2012	Packers	2	2	72	49	68.1	531	7.4	3	1	44	4	33	97.6	5	40	8.0	17	0
2013	Packers	1	1	26	17	65.4	177	6.8	1	0	26	4	20	97.8	2	11	5.5	9	0
2014	Packers	2	2	69	43	62.3	494	7.2	4	2	46t	3	26	91.1	4	8	2.0	12	0
2015	Packers	2	2	80	45	56.3	471	5.9	4	1	60	2	15	84.9	3	20	6.7	19	0
2016	Packers	3	3	128	80	62.5	1,004	7.8	9	2	42t	10	79	103.8	8	62	7.8	28	0
2019	Packers	2	2	66	47	71.2	569	8.6	4	2	65	5	38	104.9	6	14	2.3	14	0
2020	Packers	2	2	84	56	66.7	642	7.6	5	1	58t	5	32	104.4	4	-3	-0.8	1t	1
2021	Packers	1	1	29	20	69.0	225	7.8	0	0	75	5	29	91.9	0	0	0.0	0	0
TOTAL	.S	22	21	774	501	64.7	5,894	7.6	45	13	75	55	367	100.1	56	285	5.1	28	4

# SINGLE-GAME HIGHS: QUARTERBACK

Pass Attempts	61 vs. Detroit Lions, Nov 15, 2015	Passer Rating	158.3 vs. Oakland Raiders, Oct 20, 2019
	56 vs. Chicago Bears, Oct 20, 2016		155.4 at Cleveland Browns, Oct 25, 2009
Pass Completions	39 vs. Chicago Bears, Oct 20, 2016	Rush Attempts	12 at Atlanta Falcons, Nov 28, 2010
	37 at New York Jets, Dec 23, 2018		10 at Detroit Lions, Jan 01, 2017
Yards Passing	480 vs. Washington Redskins, Sep 15, 2013	Rushing Yards	60 at Atlanta Falcons, Oct 30, 2016
	442 at New York Jets, Dec 23, 2018		57 at Indianapolis Colts, Oct 07, 2012
	1 more at 442.	Longest Runs	35 vs. Minnesota Vikings, Nov 01, 2009
TD Passes	6 vs. Chicago Bears, Nov 09, 2014		27t vs. Detroit Lions, Dec 09, 2012
	6 at Houston Texans, Oct 14, 2012		1 more at 27.
Long Passes	93t vs. St. Louis Rams, Oct 16, 2011	Rushing TDs	2 at New York Jets, Dec 23, 2018
	86t vs. Miami Dolphins, Oct 17, 2010		2 vs. Denver Broncos, Oct 02, 2011
Completion Percentage	86.4 vs. Carolina Panthers, Oct 19, 2014		
	84.0 vs. Tennessee Titans, Dec 27, 2020		

#### SINGLE-GAME HIGHS - POSTSEASON: QUARTERBACK

Pass Attempts	48 vs. Tampa Bay Buccaneers, Jan 24, 2021 46 vs. New York Giants, Jan 15, 2012	Passer Rating	136.8 at Atlanta Falcons, Jan 15, 2011 125.4 vs. Dallas Cowboys, Jan 11, 2015
Pass Completions	33 vs. Tampa Bay Buccaneers, Jan 24, 2021 31 at San Francisco 49ers, Jan 19, 2020	Rush Attempts	7 vs. New York Giants, Jan 15, 2012 7 at Chicago Bears, Jan 23, 2011
	1 more at 31.	Rushing Yards	66 vs. New York Giants, Jan 15, 2012
Yards Passing	423 at Arizona Cardinals, Jan 10, 2010		46 at Atlanta Falcons, Jan 22, 2017
	366 at Atlanta Falcons, Jan 15, 2011	Rushing Average	9.4 vs. New York Giants, Jan 15, 2012
TD Passes	4 vs. New York Giants, Jan 08, 2017		5.6 at Chicago Bears, Jan 23, 2011
	4 at Arizona Cardinals, Jan 10, 2010	Longest Runs	28 at Atlanta Falcons, Jan 22, 2017
Long Passes	75 vs. San Francisco 49ers, Jan 22, 2022		25 at Chicago Bears, Jan 23, 2011
	65 at San Francisco 49ers, Jan 19, 2020	Rushing TDs	1 vs. Los Angeles Rams, Jan 16, 2021
Completion Percentage	86.1 at Atlanta Falcons, Jan 15, 2011		1 at Chicago Bears, Jan 23, 2011
	79.5 at San Francisco 49ers, Jan 19, 2020		2 more at 1.

09/14/08       at Lions       24       328       13.7       62       3         10/05/08       FALCONS       25       313       12.5       44t       3         11/02/08       at Titans       22       314       14.3       52       1         12/28/08       LIONS       21       308       14.7       71t       3         10/05/09       at Vikings       26       384       14.8       62t       2         10/05/09       at Vikings       26       384       14.8       62t       2         11/22/09       at Lions       29       558       12.3       47t       28         11/22/09       at Lions       28       348       12.4       68       33         12/20/09       at Steelers       26       383       14.7       83t       3         09/27/10       at Bears       34       316       9.3       28       1         10/17/10       DOLPHINS       18       313       17.4       86t       1         11/28/10       at Falcons       26       344       13.2       35       1         12/26/10       GIANTS       27       312       11.6	300-YAI	RD PASSING GAM	IES (69): REGULAR	-SEASON YDS.	AVG.	LG	TD
100508FALCONS2531312.544t33110208uThans2231414.3521100509at Vikings2638414.862t22101809LONS2938612.347.122112209JENS2834812.46833122099at lons2834812.46833122009at lons2834812.46833122009at lons2834812.46833122009at lons263831.780t1112101at Vikings223013.747481122010at latons2634413.2351122010GIANTS2540416.280t431220010GIANTS273121636321002111BRONCOS2940814.161442009111ANNTS1831617.693133102311at Panthers193083030114421040111at Giants2836913.23344090912at Wings2433514.07143122014at Giants2836513.07344124111at Giants2836513.07344129141at Giants2133<			NO.				
11/02/08     al Tians     22     314     14.3     52     1       12/20/08     LONS     21     308     14.7     711     3       10/18/09     LONS     29     358     12.3     471     22       10/18/09     LONS     29     358     12.3     471     22       11/22/09     at Steelers     26     383     14.7     831     33       12/20/09     at Steelers     26     383     14.7     831     33       09/27/10     at Steelers     26     384     13.2     466     11       11/21/0     at Vikings     22     301     13.7     47     46       11/21/10     at Vikings     22     301     13.7     47     46       11/21/10     at Vikings     22     301     13.7     47     46       10/21/1     B/NOS     29     406     14.1     61     44       09/81/1     at Alenters     19     308     15.2     70t     22       10/61/1     at Alenters     19     308     15.2     70t     22       10/61/1     At Monos     28     366     13.2     33     40       09/81/2     At Monos							
122808     LIONS     21     308     14.7     711     3       100509     LIONS     26     384     14.8     621     2       11/2209     49ERS     32     344     10.8     641     2       11/2209     at Lons     28     343     10.8     641     2       11/2209     at Beers     26     333     14.7     631     3       09/27/0     at Beers     34     316     9.3     28     11       11/2100     at Seelers     26     344     13.2     35     11       11/22/01     at Kings     28     344     13.2     35     11       11/22/01     at Kings     25     344     13.2     35     14       11/22/01     at Kings     25     346     16.2     844     2       11/22/01     at Ratons     29     308     16.2     844     2       10/02/11     at Ratons     28     366     15.2     701     22       10/02/11     at Aleons     28     369     13.2     33     44       04/04/14     at Sa     30     303     14.1     481     66       10/21/1     at Ratons     27     <							
100509     at Vikings     26     384     14.8     621     2       1017800     LONS     29     356     12.3     471     2       11/2200     at Lons     28     348     12.4     68     33       12/2009     at Lons     28     348     12.4     68     33       12/2009     at Steelers     26     383     14.7     681     31       10/17/10     DOLPHINS     18     313     17.4     861     17       11/22/10     at Cons     26     344     15.2     801     44       090811     at Nams     25     404     16.2     801     44       0908111     Athlers     19     308     14.1     61     44       0908111     athlers     29     408     14.1     61     44       0908111     athlers     28     396     15.2     701     23       102211     BRONCOS     29     408     14.1     61     46       1029111     at Athers     28     396     15.2     701     23       102011     at Athers     28     396     15.2     701     24       102011     at Athers     28							
10/18/09       LONS       29       358       12.3       471       2         11/22/00       44       10.8       641       2         11/22/00       at Stelers       32       344       10.8       641       2         11/22/00       at Stelers       26       383       14.7       831       33         10/17/10       0LPHINS       18       313       17.4       661       1         11/22/10       at Vikings       22       301       13.7       47       44         11/22/10       at Vikings       22       301       13.7       47       44         11/22/10       at Vikings       22       301       13.7       47       44         11/22/10       at Almos       26       344       13.2       35       14         11/22/11       at Pathers       19       308       16.2       841       22         10/02/11       at Pathers       19       308       14.1       61       24       33       34         10/02/11       at Alons       28       366       13.2       33       44       33       34       33       34         10/24/11							
11/22/09     49ERS     32     344     10.8     641     2       11/22/09     at Lons     28     348     12.4     68     3       09/27/10     at Bears     34     318     9.3     28     1       10/17/10     00.PHINS     18     313     17.4     861     1       11/22/10     at Fatons     26     344     13.2     35     1       11/22/10     at Fatons     26     344     13.2     35     1       11/22/10     at Fatons     25     404     16.2     801     4       009/01     AINTS     27     312     11.6     36     33       09/111     at Pathers     19     308     16.2     841     2       1002/11     at Fatons     26     396     15.2     701     2       1002/11     at Fatons     24     335     14.0     791     33       1024/11     at Gants     28     369     13.2     33     44       09/30/12     ASINTS     31     319     10.3     20     44       10/41/12     at Fatons     21     333     15.9     38     33       12/23/12     at Rons     30							
11/26/09       at Lons       28       348       12.4       68       33         12/2000       at Stelers       26       383       14.7       831       3         09/27/10       at Bears       34       316       9.3       28       1         01/17/10       0L/HINS       18       313       17.4       861       1         11/2/10       at Facons       26       344       13.2       35       1         11/2/10       at Facons       26       344       13.2       35       1         09/10/11       at Facons       27       312       11.6       36       33         09/11       at Facons       26       396       15.2       701       22         10/2/11       Bt/MCOS       29       406       14.1       61       44         10/2/11       Bt/MCOS       29       406       15.2       701       22         10/2/11       Bt/MCOS       29       406       15.2       701       23         10/2/11       at BmS       28       365       15.0       73       4         10/2/11       at Gaints       28       365       13.0       13<							
122009     at Steelers     26     383     14.7     831     3       0927/10     at Bears     34     316     9.3     28     1       1017/10     DOLPHINS     18     313     17.4     86t     1       11/2/10     at Vikings     22     301     13.7     47     44       11/2/10     at Vikings     22     301     13.7     47     44       11/2/10     at Vikings     25     404     16.2     80t     4       11/2/11     at NiTS     27     312     11.6     36     33       09/18/11     at Panthers     19     308     16.2     84t     22       10/02/11     at Falcons     26     396     15.2     70t     23       10/16/11     RAMS     18     316     17.6     93t     33       10/2/11     at Kings     24     335     14.0     79t     33       11/2/11     at Giants     28     396     13.2     33     44       09/30/12     49ENS     30     303     10.1     49     22       09/30/12     at Giants     27     342     12.7     34     33       12/2/12     at Rams <td< td=""><td></td><td></td><td></td><td></td><td></td><td></td><td></td></td<>							
99/27/10     at Bears     34     316     9.3     28     1       101/71/0     DDLPHINS     18     313     17.4     86t     1       11/21/0     at Vikings     22     301     13.7     47     44       11/21/0     at Vikings     22     301     13.7     47     44       09/07/1     GIANTS     25     404     16.2     80r     4       09/07/11     SAINTS     27     312     11.6     36     33       10/21/11     BRONCOS     29     408     14.1     61     44       10/09/11     at Panthers     19     306     15.2     70t     2       10/21/1     at Roncos     28     366     15.2     70t     3       11/24/11     at Lions     22     307     14.0     651     2       12/04/11     at Giants     28     366     13.2     33     44       09/01/2     SAINTS     31     319     10.3     20     44       10/41/12     at Rams     30     342     11.4     48t     6       10/21/12     at Rams     31     319     10.3     20     44    10/21/12     at Rams     17 <t< td=""><td></td><td></td><td></td><td></td><td></td><td></td><td></td></t<>							
10/17/10     DOLPHINS     18     313     17.4     861     1       11/21/10     at Vikings     22     301     13.7     47     4       11/22/10     at Facons     26     344     13.2     35     14       09/08/11     SAINTS     27     312     11.6     36     39       09/18/11     at Facons     27     312     11.6     36     39       09/18/11     at Facons     26     396     15.2     701     22       10/02/11     BNOCOS     29     408     14.1     61     44       10/02/11     RAMS     18     316     17.6     931     33       10/23/11     at Vikings     24     335     14.0     791     33       10/24/11     at Giants     28     369     13.2     33     4       09/09/12     49ERS     30     303     10.1     49     20       09/09/12     at Ams     30     342     11.4     52     33       10/21/12     at Rams     30     342     11.4     52     33       10/21/12     at Rams     30     342     11.4     52     34       10/21/12     at Rams     30 </td <td></td> <td></td> <td></td> <td></td> <td></td> <td></td> <td></td>							
11/21/10       at Vikings       22       301       13.7       47       4         11/22/10       at Falcons       26       344       13.2       35       1         12/26/10       GIANTS       25       404       16.2       80t       44         0/00/11       SIANTS       27       312       11.6       36       33         09/18/11       at Panthers       19       308       16.2       84t       22         10/02/11       at Falcons       26       396       15.2       70t       23         10/23/11       at Vikings       24       335       14.0       79t       33         10/24/11       at Giants       28       369       13.2       33       44         09/09/12       49ERS       30       303       10.1       49       22         09/09/12       at Mams       30       342       11.4       45       33         10/24/12       at Rams       30       342       11.4       45       33         11/22/12       at Giants       28       365       13.0       73       44         09/08/13       at Genes       21       333       15.9<							
11/28/10       at Falcons       26       344       13.2       35       1         12/28/10       GIANTS       25       404       16.2       80t       4         90/08/11       SAINTS       27       312       11.6       36       33         91/01/1       at Panthers       19       306       16.2       84t       2         10/02/11       BRONCOS       29       408       14.1       61       44         10/02/11       at Panthers       18       316       17.6       93t       33         11/24/11       at Usings       24       335       14.0       79t       33         11/24/11       at Usings       22       307       14.0       65t       22         12/04/11       at Giants       28       369       13.2       33       4         09/01/2       SAINTS       31       319       10.3       20       44         10/14/12       at Paras       24       338       14.1       48t       66         10/21/12       at Rams       30       303       10.1       49       20       33       159       38       33       130       14							
1228/10       GIANTS       25       404       16.2       80t       4         0008/11       SAINTS       27       312       11.6       36       3         09/18/11       at Panthers       19       308       16.2       84t       22         00/16/11       at Panthers       29       408       14.1       161       4         10/02/11       BKONCOS       29       408       15.2       70t       22         10/16/11       at Vikings       24       335       14.0       79t       33         10/23/11       at Vikings       22       307       14.0       66t       22         12/24/11       at Giants       28       369       13.2       33       44         09/03/12       SHENS       30       303       10.1       49       22         09/03/12       at Rams       30       342       11.4       52       33         12/24/12       at Rams       30       342       11.4       52       33         12/23/12       TTANS       27       342       12.7       34       33         12/24/12       at Rams       17       315       15.5							
9908/11     SAINTS     27     312     11.6     36     3       907/8/11     at Panthers     19     308     16.2     84t     2       1002/11     BRONCOS     29     408     14.1     61     4       1002/11     BRONCOS     29     408     14.1     61     2       10/16/11     BRONCOS     26     396     15.2     70t     2       10/16/11     RAMS     18     316     17.6     93t     33       10/23/11     at Vikings     24     335     14.0     79t     33       11/24/11     at Giants     28     369     13.2     33     44       09/31/2     SAINTS     31     319     10.3     20     44       10/14/12     at Fexans     24     338     14.1     48t     66       10/21/12     at Rams     30     342     11.4     52     33       12/24/2     at Rams     27     342     12.7     34     33       12/30/12     at Vikings     28     365     13.0     73     44       9096/13     at Bears     21     333     15.9     38     33       9/15/13     COMMANDERS     34 <td>11/28/10</td> <td>at Falcons</td> <td>26</td> <td>344</td> <td>13.2</td> <td>35</td> <td>1</td>	11/28/10	at Falcons	26	344	13.2	35	1
09/18/11     at Panthers     19     308     16.2     841     2       10/02/11     BRONCOS     29     408     14.1     61     4       10/02/11     at Ralcons     26     396     15.2     701     22       10/17/11     RLMS     18     316     17.6     931     33       10/23/11     at Vikings     24     335     14.0     791     33       11/24/11     at Lions     22     307     14.0     651     22       12/04/11     at Giants     28     369     13.2     33     44       09/01/2     SAINTS     31     319     10.3     20     44       10/14/12     at Rams     30     342     11.4     481     66       10/21/12     at Rams     30     342     11.4     52     33       12/23/12     at Kings     28     365     13.0     73     44       09/04/13     at Genrs     21     333     15.9     38     33       09/15/13     COMMANDERS     34     480     14.1     57     44       10/13/13     at Bears     25     318     12.7     481     29       09/13/14     at Bears	12/26/10	GIANTS	25	404	16.2	80t	4
1002/11       BRONCOS       29       408       14.1       61       4         1006/11       at Falcons       26       396       15.2       701       2         1016/11       RANS       18       316       17.6       931       3         10/23/11       at Vikings       24       335       14.0       791       3         10/24/11       at Giants       28       369       13.2       33       4         90/09/12       49FRS       30       303       10.1       49       22         90/30/12       SAINTS       31       319       10.3       20       44         10/21/12       at Rams       30       342       11.4       52       33         12/23/12       TTANS       27       342       12.7       34       33         12/23/12       at Rams       21       333       15.9       38       30         12/23/12       at Avens       17       315       18.5       641       11         12/23/13       at Bears       25       318       12.7       481       22         12/24/14       JERS       28       418       14.9       701 <td>09/08/11</td> <td>SAINTS</td> <td>27</td> <td>312</td> <td>11.6</td> <td>36</td> <td>3</td>	09/08/11	SAINTS	27	312	11.6	36	3
1009/11       at Falcons       26       396       15.2       701       2         101/4/11       RAMS       18       316       17.6       931       3         1023/11       at Vikings       24       335       14.0       791       3         11/24/11       at Giants       28       369       13.2       33       4         09/09/12       49ERS       30       303       10.1       49       22         09/09/12       44       10.13       20       44         10/14/12       at Rams       30       342       11.4       52       3         10/21/12       at Rams       30       342       12.7       34       33         12/23/12       tittANS       27       342       12.7       34       33         12/30/12       at Warss       21       333       15.9       38       33         12/23/13       at Bears       25       318       12.7       48       22         12/24/3       at Bears       22       302       13.3       36       34         12/24/3       at Bears       22       302       13.5       44       33 <tr< td=""><td>09/18/11</td><td>at Panthers</td><td>19</td><td>308</td><td>16.2</td><td>84t</td><td>2</td></tr<>	09/18/11	at Panthers	19	308	16.2	84t	2
10/16/11       RAMS       18       316       17.6       931       3         10/23/11       at Ukings       24       335       14.0       79t       3         11/24/11       at Lions       22       307       14.0       65t       2         12/04/11       at Giants       28       369       13.2       33       44         09/04/2       9FRS       30       303       10.1       49       2         09/04/2       4FRS       31       319       10.3       20       44         10/14/12       at Fexans       24       338       14.1       48t       66         10/21/2       at Rams       30       342       11.4       52       33         12/23/12       at Wings       28       365       13.0       73       44         09/04/3       at 49ers       21       333       15.9       38       33         09/15/3       COMMANDERS       34       480       14.1       57       44         10/24/3       at Bears       25       316       13.8       80t       33         09/14/4       JETS       28       418       14.9       70t	10/02/11	BRONCOS	29	408	14.1	61	4
10/23/11       at Vikings       24       335       14.0       79t       3         11/24/11       at Lions       22       307       14.0       66t       2         12/04/11       at Gants       28       369       13.2       33       4         09/03/12       49ERS       30       303       10.1       49       2         09/30/12       At Texans       24       338       14.1       48t       66         10/21/12       at Rams       30       342       11.4       52       33         12/23/12       ITTANS       27       342       12.7       34       33         12/23/12       at Wikings       28       365       13.0       73       44         09/08/13       at 49ers       21       333       15.9       38       33         12/30/13       at Ravens       17       315       18.5       64t       11         12/29/13       at Bears       25       318       12.7       48t       22         09/14/14       JETS       28       418       14.9       70t       11         10/26/4       at Saints       28       131       15.5	10/09/11	at Falcons	26	396	15.2	70t	2
11/24/11       at Lions       22       307       14.0       651       2         12/04/11       at Giants       28       369       13.2       33       4         09/03/12       24FRS       30       303       10.1       49       2         09/30/12       SAINTS       31       319       10.3       20       4         10/14/12       at Texans       24       338       14.1       48t       66         10/21/12       at Rams       30       342       11.4       52       33         12/23/12       TITANS       27       342       12.7       34       33         12/23/12       at Wings       28       365       13.0       73       4         0908/13       at Agers       21       333       15.9       38       3         09/15/13       COMMANDERS       34       480       1.1       57       4       2         09/14/14       JETS       25       318       12.7       48t       2       2         09/14/14       JETS       25       346       13.8       80t       3       3         09/26/14       at Bears       22       <	10/16/11	RAMS	18	316	17.6	93t	3
12/04/11       at Giants       28       369       13.2       33       4         09/09/12       49ERS       30       303       10.1       49       22         09/30/12       SAINTS       31       319       10.3       20       44         10/14/12       at Texans       24       338       14.1       48t       66         10/21/12       at Texans       30       342       11.4       52       33         12/23/12       TITANS       27       342       12.7       34       33         12/20/12       at Vikings       28       365       13.0       73       44         09/08/13       at 49ers       21       333       15.9       38       33         09/15/13       COMMANDERS       34       480       14.1       57       44         10/13/13       at Ravens       17       315       18.5       64t       11         12/29/14       at Bears       22       302       13.7       46       44         10/26/14       at Saints       28       418       14.9       70t       11         11/09/14       BEARS       18       315       17.5	10/23/11	at Vikings	24	335	14.0	79t	3
09/09/12       49ERS       30       303       10.1       49       2         09/30/12       SAINTS       31       319       10.3       20       44         10/14/12       at Texans       24       338       14.1       48t       66         10/21/12       at Rams       30       342       11.4       52       33         12/23/12       TTANS       27       342       12.7       34       33         12/23/12       at Nams       21       333       15.9       38       33         09/06/13       at 49ers       21       333       15.9       38       33         09/15/13       COMMANDERS       34       480       14.1       57       44         10/13/13       at Ravens       17       315       18.5       64t       1         12/29/14       JETS       25       316       12.7       48t       2         09/14/14       JETS       25       316       13.7       46       44         10/26/14       at Bars       22       302       13.7       46       33         11/09/14       BEARS       18       315       17.5       73t	11/24/11	at Lions	22	307	14.0	65t	2
09/30/12       SAINTS       31       319       10.3       20       4         10/14/12       at Texans       24       338       14.1       48t       6         10/21/12       at Rams       30       342       11.4       52       33         12/23/12       TTANS       27       342       12.7       34       33         12/30/12       at Vikings       28       365       13.0       73       44         09/08/13       at 9ers       21       333       15.9       38       33         09/13/13       COMMANDERS       34       480       14.1       57       4         10/13/13       at Revens       17       315       18.5       64t       1         11/229/13       at Bears       25       318       12.7       48t       22         09/14/14       JETS       25       346       13.8       80t       33         09/28/14       at Bears       22       302       13.7       46       4         10/29/14       at Saints       28       418       14.9       70t       1         11/09/14       BEARS       18       315       17.5       <	12/04/11	at Giants	28	369	13.2	33	4
10/14/12       at Texans       24       338       14.1       48t       6         10/21/12       at Rams       30       342       11.4       52       33         12/23/12       TITANS       27       342       12.7       34       33         12/30/12       at Vikings       28       365       13.0       73       44         09/08/13       at 49ers       21       333       15.9       38       33         09/15/13       COMMANDERS       34       480       14.1       57       44         10/13/13       at Ravens       17       315       18.5       64t       14         12/29/13       at Bears       25       346       13.8       80t       33         09/14/14       JETS       25       346       13.8       80t       33         09/28/14       at Bears       28       418       14.9       70t       11         11/09/14       BEARS       18       315       17.5       73t       66         11/16/14       EAGLES       22       341       15.5       64       33         11/09/14       BEARS       18       313       13.9	09/09/12	49ERS	30	303	10.1	49	2
10/21/12       at Rams       30       342       11.4       52       3         12/23/12       TITANS       27       342       12.7       34       3         12/30/12       at Vikings       28       365       13.0       73       44         09/08/13       at 49ers       21       333       15.9       38       30         09/15/13       COMMANDERS       34       480       14.1       57       44         10/13/13       at Ravens       17       315       18.5       64t       11         12/29/13       at Bears       25       318       12.7       48t       22         09/14/14       JETS       25       346       13.8       80t       30         09/28/14       at Bears       22       302       13.7       46       44         10/26/14       at Bears       28       418       14.9       70t       11         11/09/14       BEARS       18       315       17.5       73t       66         11/16/14       EAGLES       22       341       15.5       64       33         12/20/14       FALCONS       24       327       13.6	09/30/12	SAINTS	31	319	10.3	20	4
12/23/12       TITANS       27       342       12.7       34       3         12/30/12       at Vikings       28       365       13.0       73       4         09/08/13       at 49ers       21       333       15.9       38       33         09/15/13       COMMANDERS       34       480       14.1       57       4         10/13/13       at Ravens       17       315       18.5       64t       1         12/29/13       at Bears       25       318       12.7       48t       2         09/14/14       JETS       25       346       13.8       80t       3         09/28/14       at Bears       22       302       13.7       46       4         10/26/14       at Saints       28       418       14.9       70t       1         11/09/14       BEARS       18       315       17.5       73t       6         11/10/14       EAGLES       22       341       15.5       64       33         11/20/14       PATRIOTS       24       368       15.3       45t       2         12/21/14       at Buccaneers       31       318       10.3	10/14/12	at Texans	24	338	14.1	48t	6
12/30/12       at Vikings       28       365       13.0       73       4         09/08/13       at 49ers       21       333       15.9       38       33         09/15/13       COMMANDERS       34       480       14.1       57       4         10/13/13       at Ravens       17       315       18.5       64t       1         12/29/13       at Bears       25       318       12.7       48t       2         09/14/14       JETS       25       346       13.8       80t       33         09/28/14       at Bears       22       302       13.7       46       4         10/26/14       at Saints       28       418       14.9       70t       1         11/09/14       BEARS       18       315       17.5       73t       66         11/10/14       PATRIOTS       24       368       15.3       45t       22         12/21/14       at Buccaneers       31       318       10.3       30       11         09/28/15       CHIEFS       24       333       3.9       52       55         11/08/16       at Panthers       25       369       14.8 </td <td>10/21/12</td> <td>at Rams</td> <td>30</td> <td>342</td> <td>11.4</td> <td>52</td> <td>3</td>	10/21/12	at Rams	30	342	11.4	52	3
09/08/13       at 49er       21       333       15.9       38       3         09/15/13       COMMANDERS       34       480       14.1       57       4         10/13/13       at Ravens       17       315       18.5       64t       1         12/29/13       at Bears       25       318       12.7       48t       2         09/14/14       JETS       25       346       13.8       80t       33         09/28/14       at Bears       22       302       13.7       46       4         10/26/14       at Saints       28       418       14.9       70t       1         11/09/14       BEARS       18       315       17.5       73t       6         11/16/14       EAGLES       22       341       15.5       64       33         11/20/14       FALCONS       24       368       15.3       45t       2         12/20/14       FALCONS       24       327       13.6       60t       33         12/21/14       tBucaneers       31       318       10.3       30       1         10/20/16       BEARS       39       326       8.4       25	12/23/12	TITANS	27	342	12.7	34	3
09/15/13COMMANDERS3448014.157410/13/13at Ravens1731518.564t112/29/13at Bears2531812.748t209/14/14JETS2534613.880t309/28/14at Bears2230213.746410/26/14at Saints2841814.970t111/09/14BEARS1831517.573t6611/16/14EAGLES2234115.5643311/20/14PATRIOTS2436815.345t212/08/14FALCONS2432713.660t312/21/14at Buccaneers3131810.3301109/28/15CHIEFS2433313.9525511/08/15at Panthers2536914.853t411/21/16at Commanders2635113.5473311/28/16at Commanders2635113.5473311/28/16at Commanders2635113.544401/01/17at Lions2730011.139409/10/17SEAHAWKS2831111.132t109/17/17at Lions3334310.433t209/24/17BENGALS2831311.27233 <td< td=""><td>12/30/12</td><td>at Vikings</td><td>28</td><td>365</td><td>13.0</td><td>73</td><td>4</td></td<>	12/30/12	at Vikings	28	365	13.0	73	4
10/13/13at Ravens1731518.564t112/29/13at Bears2531812.748t209/14/14JETS2534613.880t309/28/14at Bears2230213.746410/26/14at Saints2841814.970t111/09/14BEARS1831517.573t611/16/14EAGLES2234115.564311/30/14PATRIOTS2436815.345t212/08/14FALCONS2432713.660t312/21/14at Buccaneers3131810.330109/28/15CHIEFS2433313.9525511/08/15at Panthers2536914.853t4411/15/15LIONS353339.5322211/20/16BEARS393268.4253311/13/16at Titans3137112.0462211/20/16at Commanders2635113.5473311/28/16at Eagles3031310.4502212/24/16VIKINGS2831111.1394409/10/17SEAHAWKS2831111.1394409/10/17SEAHAWKS2831310.433t2209/24/17 <t< td=""><td>09/08/13</td><td>at 49ers</td><td>21</td><td>333</td><td>15.9</td><td>38</td><td>3</td></t<>	09/08/13	at 49ers	21	333	15.9	38	3
12/29/13at Bears2531812.748t209/14/14JETS2534613.8801309/28/14at Bears2230213.746410/26/14at Saints2841814.970t111/09/14BEARS1831517.573t6611/16/14EAGLES2234115.5643311/30/14PATRIOTS2436815.345t2212/08/14FALCONS2432713.660t3312/21/14at Buccaneers3131810.330109/28/15CHIEFS2433313.9525511/08/15at Panthers2536914.853t4411/15/15LIONS353339.5322210/20/16BEARS393268.4253311/13/16at Titans3137112.0462211/20/16at Commanders2635113.5473311/28/16at Eagles3031310.4502212/24/16VIKINGS2831111.1394409/10/17SEAHAWKS2831111.1394409/10/17BENGALS2831310.433t2209/24/17BENGALS2831311.2723310/07/18<	09/15/13	COMMANDERS	34	480	14.1	57	4
09/14/14JETS2534613.8801309/28/14at Bears2230213.746410/26/14at Saints2841814.9701111/09/14BEARS1831517.573t6611/16/14EAGLES2234115.5643311/30/14PATRIOTS2436815.345t2212/08/14FALCONS2432713.660t3312/21/14at Buccaneers3131810.330109/28/15CHIEFS2433313.9525511/08/15at Panthers2536914.853t4411/15/15LIONS353339.5322211/20/16BEARS393268.4253311/21/16at Commanders2635113.5473311/28/16at Eagles3031310.4502212/24/16VIKINGS2831111.132t1109/10/17SEAHAWKS2831111.132t1109/10/17BENGALS2831311.2723310/07/18at Lions3244213.85434	10/13/13	at Ravens	17	315	18.5	64t	1
09/14/14JETS2534613.8801309/28/14at Bears2230213.7464410/26/14at Saints2841814.9701111/09/14BEARS1831517.573t6611/16/14EAGLES2234115.5643311/30/14PATRIOTS2436815.345t2212/08/14FALCONS2432713.660t3312/21/14at Buccaneers3131810.330109/28/15CHIEFS2433313.9525511/08/15at Panthers2536914.853t4411/15/15LIONS353339.5322211/20/16BEARS393268.4253311/21/16at Commanders2635113.5473311/28/16at Eagles3031310.4502212/24/16VIKINGS2831111.1394409/10/17SEAHAWKS2831111.132t1109/17/17at Falcons3334310.433t2209/24/17BENGALS2831311.2723310/07/18at Lions3244213.85434	12/29/13	at Bears	25	318	12.7	48t	2
09/28/14at Bears2230213.746410/26/14at Saints2841814.970t111/09/14BEARS1831517.573t611/16/14EAGLES2234115.564311/30/14PATRIOTS2436815.345t2212/08/14FALCONS2432713.660t312/21/14at Buccaneers3131810.330109/28/15CHIEFS2433313.9525511/08/15at Panthers2536914.853t4411/15/15LIONS353339.5322210/20/16BEARS393268.4253311/13/16at Titans3137112.0462211/20/16at Commanders2635113.5473311/28/16at Eagles3031310.4502212/24/16VIKINGS2831111.1394409/10/17SEAHAWKS2831111.132t109/17/17BENGALS2831310.433t2209/24/17BENGALS2831311.2723310/07/18at Lions3244213.85434	09/14/14	JETS	25	346	13.8	80t	3
10/26/14at Saints2841814.970t111/09/14BEARS1831517.573t611/16/14EAGLES2234115.564311/30/14PATRIOTS2436815.345t2212/08/14FALCONS2432713.660t312/21/14at Buccaneers3131810.330109/28/15CHIEFS2433313.9525511/08/15at Panthers2536914.853t411/15/15LIONS353339.5322210/20/16BEARS393268.4253311/13/16at Titans3137112.0462211/20/16at Commanders2635113.5473311/28/16at Eagles3031310.4502212/24/16VIKINGS2831111.132t1109/17/17at Lions2334310.433t209/24/17BENGALS2831311.2723310/07/18at Lions3244213.85434							
11/09/14BEARS1831517.573t611/16/14EAGLES2234115.564311/30/14PATRIOTS2436815.345t212/08/14FALCONS2432713.660t312/21/14at Buccaneers3131810.330109/28/15CHIEFS2433313.9525511/08/15at Panthers2536914.853t411/15/15LIONS353339.5322210/20/16BEARS393268.4253311/13/16at Titans3137112.0462211/20/16at Commanders2635113.5473311/28/16at Eagles3031310.4502212/24/16VIKINGS2831111.1394409/10/17SEAHAWKS2831111.132t1109/17/17at Falcons3334310.433t2209/24/17BENGALS2831311.2723310/07/18at Lions3244213.85434							
11/16/14EAGLES2234115.564311/30/14PATRIOTS2436815.3451212/08/14FALCONS2432713.6601312/21/14at Buccaneers3131810.330109/28/15CHIEFS2433313.9525511/08/15at Panthers2536914.853t4411/15/15LIONS353339.5322210/20/16BEARS393268.4253311/13/16at Titans3137112.0462211/20/16at Commanders2635113.5473311/28/16at Eagles3031310.4502212/24/16VIKINGS2834111.1394409/10/17SEAHAWKS2831111.132t109/17/17at Falcons3334310.433t2209/24/17BENGALS2831311.2723310/07/18at Lions3244213.85434							
11/30/14PATRIOTS2436815.3451212/08/14FALCONS2432713.660t312/21/14at Buccaneers3131810.330109/28/15CHIEFS2433313.952511/08/15at Panthers2536914.853t411/15/15LIONS353339.5322210/20/16BEARS393268.4253311/13/16at Titans3137112.0462211/20/16at Commanders2635113.5473311/28/16at Eagles3031310.4502212/24/16VIKINGS2834712.4484401/01/17at Lions2730011.1394409/10/17SEAHAWKS2831111.132t1109/17/17BENGALS2831310.433t209/24/17BENGALS2831311.2723310/07/18at Lions3244213.85434							
12/08/14FALCONS2432713.660t312/21/14at Buccaneers3131810.330109/28/15CHIEFS2433313.952511/08/15at Panthers2536914.853t411/15/15LIONS353339.5322210/20/16BEARS393268.4253311/13/16at Titans3137112.0462211/20/16at Commanders2635113.5473311/28/16at Eagles3031310.4502212/24/16VIKINGS2834712.4484401/01/17at Lions2730011.1394409/10/17SEAHAWKS2831111.132t1109/17/17at Falcons3334310.433t2209/24/17BENGALS2831311.2723310/07/18at Lions3244213.85434							
12/21/14at Buccaneers3131810.330109/28/15CHIEFS2433313.952511/08/15at Panthers2536914.853t411/15/15LIONS353339.532210/20/16BEARS393268.425311/13/16at Titans3137112.046211/20/16at Commanders2635113.547311/28/16at Eagles3031310.450212/24/16VIKINGS2834712.4484401/01/17at Lions2730011.1394409/10/17SEAHAWKS2831111.132t109/17/17BENGALS2831310.433t209/24/17BENGALS2831311.2723310/07/18at Lions3244213.85434							
09/28/15         CHIEFS         24         333         13.9         52         5           11/08/15         at Panthers         25         369         14.8         53t         4           11/15/15         LIONS         35         333         9.5         32         2           10/20/16         BEARS         39         326         8.4         25         3           11/13/16         at Titans         31         371         12.0         46         2           11/20/16         at Commanders         26         351         13.5         47         3           11/28/16         at Eagles         30         313         10.4         50         2           12/24/16         VIKINGS         28         347         12.4         48         4           01/01/17         at Lions         27         300         11.1         39         4           09/10/17         SEAHAWKS         28         311         11.1         32t         1           09/17/17         at Falcons         33         343         10.4         33t         2           09/24/17         BENGALS         28         313         11.2         72							
11/08/15at Panthers2536914.853t411/15/15LIONS353339.532210/20/16BEARS393268.425311/13/16at Titans3137112.046211/20/16at Commanders2635113.547311/28/16at Eagles3031310.4502212/24/16VIKINGS2834712.448401/01/17at Lions2730011.139409/10/17SEAHAWKS2831111.132t109/17/17at Falcons3334310.433t209/24/17BENGALS2831311.272310/07/18at Lions3244213.8543							
11/15/15LIONS353339.532210/20/16BEARS393268.425311/13/16at Titans3137112.046211/20/16at Commanders2635113.547311/28/16at Eagles3031310.450212/24/16VIKINGS2834712.448401/01/17at Lions2730011.139409/10/17SEAHAWKS2831111.132t109/17/17at Falcons3334310.433t209/24/17BENGALS2831311.272310/07/18at Lions3244213.8543							
10/20/16         BEARS         39         326         8.4         25         3           11/13/16         at Titans         31         371         12.0         46         2           11/20/16         at Commanders         26         351         13.5         47         3           11/28/16         at Eagles         30         313         10.4         50         2           12/24/16         VIKINGS         28         347         12.4         48         4           01/01/17         at Lions         27         300         11.1         39         4           09/10/17         SEAHAWKS         28         311         11.1         32t         1           09/17/17         at Falcons         33         343         10.4         33t         2           09/24/17         BENGALS         28         313         11.2         72         3           10/07/18         at Lions         32         442         13.8         54         3							
11/13/16at Titans3137112.046211/20/16at Commanders2635113.547311/28/16at Eagles3031310.450212/24/16VIKINGS2834712.448401/01/17at Lions2730011.139409/10/17SEAHAWKS2831111.132t109/17/17at Falcons3334310.433t209/24/17BENGALS2831311.272310/07/18at Lions3244213.8543							
11/20/16at Commanders2635113.547311/28/16at Eagles3031310.450212/24/16VIKINGS2834712.448401/01/17at Lions2730011.139409/10/17SEAHAWKS2831111.132t109/17/17at Falcons3334310.433t209/24/17BENGALS2831311.272310/07/18at Lions3244213.8543							
11/28/16at Eagles3031310.450212/24/16VIKINGS2834712.448401/01/17at Lions2730011.139409/10/17SEAHAWKS2831111.132t109/17/17at Falcons3334310.433t209/24/17BENGALS2831311.272310/07/18at Lions3244213.8543							
12/24/16         VIKINGS         28         347         12.4         48         4           01/01/17         at Lions         27         300         11.1         39         4           09/10/17         SEAHAWKS         28         311         11.1         32t         1           09/17/17         at Falcons         33         343         10.4         33t         2           09/24/17         BENGALS         28         313         11.2         72         3           10/07/18         at Lions         32         442         13.8         54         3							
01/01/17         at Lions         27         300         11.1         39         4           09/10/17         SEAHAWKS         28         311         11.1         32t         1           09/17/17         at Falcons         33         343         10.4         33t         2           09/24/17         BENGALS         28         313         11.2         72         3           10/07/18         at Lions         32         442         13.8         54         3							
09/10/17         SEAHAWKS         28         311         11.1         32t         1           09/17/17         at Falcons         33         343         10.4         33t         2           09/24/17         BENGALS         28         313         11.2         72         3           10/07/18         at Lions         32         442         13.8         54         3							
09/17/17         at Falcons         33         343         10.4         33t         2           09/24/17         BENGALS         28         313         11.2         72         3           10/07/18         at Lions         32         442         13.8         54         3							
09/24/17         BENGALS         28         313         11.2         72         3           10/07/18         at Lions         32         442         13.8         54         3							
10/07/18 at Lions 32 442 13.8 54 3							
10/10/18 49EKS 25 425 17.0 60 2							
	10/15/18	49540	25	425	17.0	Uơ	2

11/15/18	at Seahawks	21	332	15.8	57	2
12/23/18	at Jets	37	442	11.9	49t	2
09/26/19	EAGLES	34	422	12.4	58	2
10/20/19	RAIDERS	25	429	17.2	74t	5
10/27/19	at Chiefs	23	305	13.3	67t	3
12/29/19	at Lions	27	323	12.0	33	2
09/13/20	at Vikings	32	364	11.4	45t	4
10/05/20	FALCONS	27	327	12.1	29	4
11/05/20	at 49ers	25	305	12.2	52t	4
11/15/20	JAGUARS	24	325	13.5	78t	2
11/22/20	at Colts	27	311	11.5	47	3
10/10/21	at Bengals	27	344	12.7	59	2
11/21/21	at Vikings	23	385	16.7	75t	4
11/28/21	RAMS	28	307	11.0	54	2
12/12/21	BEARS	29	341	11.8	38t	4
300-YAF	RD PASSING GAMES (8): P	OSTSEASON				
DATE	TEAM	NO.	YDS.	AVG.	LG	TD
01/10/10	at Cardinals	28	423	15.1	44	4
01/15/11	at Falcons	31	366	11.8	34	3
02/06/11	STEELERS	24	304	12.7	38	3
01/11/15	COWBOYS	24	316	13.2	46t	3
01/08/17	GIANTS	25	362	14.5	42t	4
01/15/17	at Cowboys	28	355	12.7	35	2
01/19/20	at 49ers	31	326	10.5	65	2
01/24/21	BUCCANEERS	33	346	10.5	50t	3

	PASSING												RUSHING				
DATE	OPPONENT	P/S	ATT	CMP	YDS	PCT	Y/A	Y/C	TD	INT	LG	SK/YD	RATE	ATT	YDS	LG	TD
09/11	at Vikings	S	34	22	195	64.7	5.7	8.9	0	1	23	4/33	67.6	1	-1	-1	0
09/18	Bears	S	25	19	234	76.0	9.4	12.3	2	0	55	3/23	131.1	5	10	7	0
09/25	at Buccaneers	S	35	27	255	77.1	7.3	9.4	2	1	40	1/7	103.9	1	-1	-1	0
10/02	Patriots	S	35	21	251	60.0	7.2	12.0	2	1	32	1/7	89.1	1	1	1	0
10/09	Giants	S	39	25	222	64.1	5.7	8.9	2	0	35	2/15	96.3	0	0	0	0
10/16	Jets	S	41	26	246	63.4	6.0	9.5	1	0	35	4/36	88.1	1	0	0	0
2022 T	OTALS	6-6	209	140	1,403	67.0	6.7	10.0	9	3	55	15/121	94.2	9	9	7	0



NFL TOTALS

Ht: 5-9 | Wt: 212 | Born: September 23, 1999 | NFL Games Played/Started: 22/1 | Acquired: D3-21

#### AT A GLANCE

- » Appeared in 16 games with one start as a rookie in 2021 and posted four catches for 45 yards (11.3 avg.) and an 11-yard carry
- 33 Posted 20 punt returns for 166 yards (8.3 avg.), 11 kickoff returns for 199 yards (18.1 avg.) and two tackles on special teams.
- » Finished his career at Clemson ranked No. 6 in school history in receptions (181) and No. 12 in receiving yards (2,144).
  » Was one of only five players at Clemson from 2000-20 to record a rushing touchdown, a receiving TD and a TD on a punt return.
- 33 Earned first-team All-Atlantic Coast Conference honors as a senior in 2020 after recording career highs in receptions (77),
- Tecliving yards (1,020) and receiving TDs (seven). Was named Mr. Football at the 4A level in the state of Tennessee in both his junior and senior seasons, finishing his career at » Knoxville (Tenn.) Catholic High School with 3,498 receiving yards and 47 TD catches.

2022 SEASON: Has appeared in all six games, returning 14 punts for 97 yards (6.9 avg) and six kickoffs for 122 yards (20.3 avg.) along with a 14-yard reception...At Minnesola (Sept. 11): Posted a 12-yard punt return and a 14-yard kickoff for 122 yards (20.3 avg.) (Sept. 18): Returned three punts for 20 yards (6.7 avg.), highlighted by a 20-yarder in the second quarter, and one kickoff for 24 yards...At Tampa Bay (Sept. 25): Posted two punt returns for 21 yards (10.5 avg.). Also appeared on three plays on offense...Vs. New England (Oct. 2): Returned three kickoffs for 66 yards (22.0 avg.), including a season-long 34-yarder, and two punts for 11 yards (5.6 avg.)...Vs. N. Y. Giants (Oct. 9): Posted an 11-yard punt return and an 18-yard kickoff return...Vs. N.Y. Jets (Oct. 16): Appeared on a season-high 24 plays on offense and posted a 14-yard reception. Also returned five punts for 22 yards (4.4 avg.).

AMA	AMARI RODGERS' NFL REGULAR-SEASON RUSHING/RECEIVING STATISTICS												
					REC	EIVING				RU	SHING		
DATE	TEAM	GP	GS	NO.	YDS.	AVG.	LG	TD	NO.	YDS.	AVG.	LG	
2021	Packers	16	1	4	45	11.3	19	0	1	11	11.0	11	
2022	Packers	6	0	1	14	14.0	14	0	0	0	0.0	0	

11.8

19

0

1

11

11.0

11

#### AMARI RODGERS' NFL POSTSEASON RUSHING/RECEIVING STATISTICS

59

5

					REC	EIVING				RUS	SHING		
DATE	TEAM	GP	GS	NO.	YDS.	AVG.	LG	TD	NO.	YDS.	AVG.	LG	TD
2021	Packers	1	0	0	0	0.0	0	0	0	0	0.0	0	0
NFL T	OTALS	1	0	0	0	0.0	0	0	0	0	0.0	0	0

#### AMARI RODGERS' NFL REGULAR-SEASON RETURN STATISTICS

1

22

			KICKOFF	RETURNS					PUNT RETU	JRNS		
DATE	TEAM	RET.	YDS.	AVG.	LG	TD	NO.	FC	YDS.	AVG.	LG	TD
2021	Packers	11	199	18.1	27	0	20	8	166	8.3	23	0
2022	Packers	6	122	20.3	34	0	14	11	97	6.9	20	0
NFL T	OTALS	17	321	18.9	34	0	34	19	263	7.7	23	0

AMARI RODGERS' NFL POSTSEASON RETURN STATISTICS												
			KICKOFF	RETURNS					PUNT RETU	IRNS		
DATE	TEAM	RET.	YDS.	AVG.	LG	TD	NO.	FC	YDS.	AVG.	LG	TD
2021	Packers	3	66	22.0	26	0	2	2	11	5.5	6	0
NFL T	OTALS	3	66	22.0	26	0	2	2	11	5.5	6	0

0 0

0

# SINGLE-GAME HIGHS: RUSHING/RECEIVING

Rush Attempts Rushing Yards	1 at Arizona Cardinals, Oct 28, 2021 11 at Arizona Cardinals, Oct 28, 2021	Kickoff Returns	3 vs. New England Patriots, Oct 02, 2022 3 vs. Los Angeles Rams, Nov 28, 2021
Longest Runs Receptions	11 at Arizona Cardinals, Oct 28, 2021 1 at Detroit Lions, Jan 09, 2022	Kickoff Return Yards	66 vs. New England Patriots, Oct 02, 2022 48 at Detroit Lions, Jan 09, 2022
	1 at Arizona Cardinals, Oct 28, 2021 2 more at 1.	Longest Kickoff Return	34 vs. New England Patriots, Oct 02, 2022 27 vs. Cleveland Browns, Dec 25, 2021
Receiving Yards	19 at New Orleans Saints, Sep 12, 2021 14 at Chicago Bears, Oct 17, 2021	Punt Return Yards	29 vs. Seattle Seahawks, Nov 14, 2021 28 vs. Chicago Bears, Dec 12, 2021
Longest Receptions	19 at New Orleans Saints, Sep 12, 2021 14 vs. New York Jets, Oct 16, 2022	Longest Punt Return	23 at Detroit Lions, Jan 09, 2022 20 vs. Chicago Bears, Sep 18, 2022
	1 more at 14.	Punt Returns	5 vs. New York Jets, Oct 16, 2022
All-Purpose Yards	77 vs. New England Patriots, Oct 02, 2022 76 at Detroit Lions, Jan 09, 2022	Punt Return Average	4 vs. Seattle Seahawks, Nov 14, 2021 7.3 vs. Seattle Seahawks, Nov 14, 2021 4.4 vs. New York Jets, Oct 16, 2022

#### SINGLE-GAME HIGHS - POSTSEASON: RUSHING/RECEIVING

Kickoff Returns         3 vs. San Francisco 49ers, Jan 22, 2022         Punt Return Yards         11           Kickoff Return Yards         66 vs. San Francisco 49ers, Jan 22, 2022         Longest Runn Parts         67           Longest Kickoff Return         56 vs. San Francisco 49ers, Jan 22, 2022         Longest Punt Return         56	vs. San 1 vs. Sai vs. San vs. San
25 vs. San Francisco 49ers, Jan 22, 2022 Punt Returns 2 v	vs. San

2 vs. San Francisco 49ers, Jan 22, 2022 11 vs. San Francisco 49ers, Jan 22, 2022 5 vs. San Francisco 49ers, Jan 22, 2022 5 vs. San Francisco 49ers, Jan 22, 2022 2 vs. San Francisco 49ers, Jan 22, 2022

#### 2022 GXG REGULAR SEASON (PACKERS)

		,	í.	REC	EIVING				RUS	SHING		
DATE	OPPONENT	P/S	NO.	YDS.	AVG.	LG	TD	NO.	YDS.	AVG.	LG	TD
09/11	at Vikings	Р	0	0	0.0	0	0	0	0	0.0	0	0
09/18	Bears	Р	0	0	0.0	0	0	0	0	0.0	0	0
09/25	at Buccaneers	Р	0	0	0.0	0	0	0	0	0.0	0	0
10/02	Patriots	Р	0	0	0.0	0	0	0	0	0.0	0	0
10/09	Giants	Р	0	0	0.0	0	0	0	0	0.0	0	0
10/16	Jets	Р	1	14	14.0	14	0	0	0	0.0	0	0
2022 TOTALS		6-0	1	14	14.0	14	0	0	0	0.0	0	0

# 2022 GXG REGULAR SEASON (PACKERS)

2022 GAG REGUL	AR SE	ASUN	PACA	ERJ)										
			KICKOFI	F RETUR	NS			P	UNT REI	TURNS				
DATE OPPONENT	P/S	RET	YDS	AVG	LG	TD	NO	FC	YDS	AVG	LG	TD	W/L	SCORE
09/11 at Vikings	Р	1	14	14.0	14	0	1	4	12	12.0	12	0	L	7-23
09/18 Bears	Р	1	24	24.0	24	0	3	1	20	6.7	20	0	W	27-10
09/25 at Buccaneers	Р	0	0	0.0	0	0	2	3	21	10.5	14	0	W	14-12
10/02 Patriots	Р	3	66	22.0	34	0	2	2	11	5.5	7	0	W	27-24+
10/09 Giants	Р	1	18	18.0	18	0	1	1	11	11.0	11	0	L	22-27
10/16 Jets	Р	0	0	0.0	0	0	5	0	22	4.4	8	0	L	10-27
2022 TOTALS	6-0	6	122	20.3	34	0	14	11	97	6.9	20	0	3-3	

+ - Overtime



Ht: 6-4 | Wt: 307 | Born: August 8, 1997 | NFL Games Played/Started: 39/22 | Acquired: D6a-20

#### AT A GLANCE

- » Appeared in all 17 games with 16 starts at left guard (Weeks 2-12, 14-18) last season, one of only two Green Bay offensive linemen (G/T Royce Newman) to start 16-plus games in 2021
- » Did not commit a penalty last season, one of only four offensive linemen in the NFL to play 800-plus snaps and not be penalized in 2021. Played in all 16 contests in 2020, the only Green Bay rookie to appear in every game, seeing time at both guard spots.
- 33
- » Earned first-team All-Big Ten honors from the conference's coaches as both a junior and a senior, also taking home first-team recognition from the media as a senior in 2019.
- Was a two-time recipient (2018-19) of the Hugh R. Radar Award as the University of Michigan's top offensive lineman and was named to the watch list for the Outland Trophy in 2019.
- » Appeared in 32 career games with 25 starts for the Wolverines, opening 24 contests at left tackle and one at right tackle.

2022 SEASON: Has started all six games at LG...At Minnesota (Sept. 11): Started at LG and played 31 snaps, but sustained a 2022 SEASUN: Has started all six games at LG...At Minnesota (Sept. 11): Started at LG and played 31 snaps, but sustained a concussion early in the third guarter and was sidelined for the remainder of the game...Vs. Chicago (Sept. 18): Started at LG and played all 68 snaps as part of a line that cleared the way for Green Bay to rack up 203 yards on 38 carries (5.3 avg), its first 200-yard rushing game since Dec. 27, 2020, vs. Tennessee (37-234)...At Tampa Bay (Sept. 25): Started at LG and played all 62 snaps, part of a line that allowed only one sack of 0B Aaron Rodgers...Vs. New England (Dott. 2): Started at LG and played all 73 snaps as the line helped the offense rack up a season-high 443 yards and allowed only one sack of Rodgers for the second straight game...Vs. N.Y. Giants (Oct. 9): Started at LG and played all 63 snaps, part of a line that protected Rodgers as he threw for 222 yards and two TDs with no INTs...Vs. N.Y. Jets (Oct. 16): Started at LG and played all 73 snaps.

#### JON RUNYAN'S NFL REGULAR-SEASON STATISTICS

DATE	TEAM	GP	GS
2020	Packers	16	0
2021	Packers	17	16
2022	Packers	6	6
NFL TO	OTALS	39	22

JON	RUNYAN'	S NFL P	DSTSE	EASON STATISTICS
DATE	TEAM	GP	GS	
2020	Packers	2	0	
2021	Packers	1	1	
NFL T	DTALS	3	1	

DATE	OPPONENT	P/S		W/L	SCORE
09/11	at Vikings	S		L	7-23
09/18	Bears	S		W	27-10
09/25	at Buccaneers	S		W	14-12
10/02	Patriots	S		W	27-24+
10/09	Giants	S		L	22-27
10/16	Jets	S		L	10-27
2022 TOT	TALS	6-6		3-3	
+ - Overtim	e		•		



- Is one of six NFL safeties, including teammate Adrian Amos, who have posted 55-plus tackles, five-plus passes defensed and two-plus interceptions each season from 2019-21 (Stathead.com). Posted a team-high eight interceptions from 2019-21, No. 10 among NFL safeties over that span (Stathead.com). 33
- 33
- » Has registered multiple INTs in each of his first three seasons in the NFL (2019-21), the only Green Bay safety to do so since 1970
- Among NFL safeties, is tied for No. 1 (Justin Simmons) in passes defensed (21) and tied for No. 5 in interceptions (six) over the past two seasons (2020-21), according to Stathead.com.
- Earned All-Big Ten honors from media and coaches in each of his final two seasons at Maryland, being named honorable mention in 2017 and second team in 2018. »

2022 SEASON: Has started all six games and has recorded 19 tackles (17 solo), a tackle for a loss, a pass defense and a fumble recovery...At Minnesota (Sept. 11); Started and played all 62 snaps, finishing with two tackles (both solo)...Vs. Chicago (Sept. 18); Started and played all 61 shaps, leading the secondary with six tackles (all solo)...At Tampa Bay (Sept. 25); Started and played all 65 defensive snaps, recording an assisted tackle and recovered a WR Breshad Perriman fumble that was forced by LB Quay Walker with under a minute remaining in the first half...Vs. New England (Oct. 2); Started and played all 65 defensive snaps, logging four tackles (two solo) and a tackle for a loss when he brought down WR Nelson Aghlotor for a 2-yard loss on a reception early in the second quarter. Also played seven snaps on special teams...Vs. N.Y. Giants (Oct. 9); Started and played all 61 defensive snaps, recording three tackles (all solo) and a pass defensed. Also played six special teams...Vs. NY. Heis (Oct. 16); Started and played all 55 snaps, recording three tackles (all solo) and a pass defensed. Also played six special teams...

#### **REGULAR-SEASON COMPARISON: DEFENSIVE - WASHINGTON COMMANDERS**

				1	ACKLES								I	/ISC	
DATE	OPP	W/L	GP/GS	тот	SOLO	ASST	SACK	YDS.	INT	TFL	PD	QBH	TD	FF	FR
12/8/19	GB vs. WAS	W	S	1	1	0	0.0	0.0	0	0	0	0	0	1	0
10/24/21	GB vs. WAS	W	S	6	5	1	0.0	0.0	0	0	1	0	0	0	0
TOTALS		2/0	2/2	7	6	1	0.0	0.0	0	0	1	0	0	1	0

#### DARNELL SAVAGE'S NFL REGULAR-SEASON DEFENSIVE STATISTICS

							TA	CKLE	S			IN	TERC	EPT	101	IS							ST		M	ISC
YEAR	TEAM	GP	GS	TK	S	A	TFL	YDS	SK	YDS	QBH	NO	YDS	LG	TD	PD	FF	FR	TD	YDS	ΤK	S	A FI	FF	R S	6 A
2019	Packers	14	14	61	41	20	1	2	0.0	0.0	1	2	37	28	0	7	2	0	0	0	0	0	0 (	) (	0 0	0 0
2020	Packers	15	15	75	56	19	3	14	1.0	10.0	2	4	13	9	0	12	0	1	0	0	0	0	ו וכ	ו ו	0 0	0 0
2021	Packers	17	17	63	48	15	2	1	0.0	0.0	0	2	0	0	0	9	0	0	0	0	0	0	ן ו	וו	0 0	0 0
2022	Packers	6	6	19	17	2	1	2	0.0	0.0	0	0	0	0	0	1	0	1	0	2	0	0	וו	וו	0 0	0 0
NFL TO	DTALS	52	52	218	162	56	7	19	1.0	10.0	3	8	50	28	0	29	2	2	0	2	0	0	וו	)	0 0	) ()

#### **DARNELL SAVAGE'S NFL POSTSEASON DEFENSIVE STATISTICS**

							T/	ACKL	ES			IN	TERC	EPT	101	IS							ST	Ī.		MI	SC
YEAR	TEAM	GP	GS	TK	S	A	TFL	YDS	SK	YDS	QBH	NO	YDS	LG	TD	PD	FF	FR	TD	YDS	TK	S	Α	FF	FR	S	Α
2019	Packers	2	2	12	9	3	1	4	0.0	0.0	0	0	0	0	0	0	0	0	0	0	0	0	0	0	0	0	0
2020	Packers	2	2	4	3	1	0	0	0.0	0.0	1	0	0	0	0	0	0	0	0	0	0	0	0	0	0	0	0
2021	Packers	1	1	0	0	0	0	0	0.0	0.0	0	0	0	0	0	0	0	0	0	0	0	0	0	0	0	0	0
NFL T	OTALS	5	5	16	12	4	1	4	0.0	0.0	1	0	0	0	0	0	0	0	0	0	0	0	0	0	0	0	0

#### SINGLE-GAME HIGHS: DEFENSIVE

Total Tackles	10 at Chicago Bears, Jan 03, 2021	Fumble Recoveries	1 at Indianapolis Colts, Nov 22, 2020
	8 vs. Cleveland Browns, Dec 25, 2021	Tackles For Loss	1 at Kansas City Chiefs, Nov 07, 2021
	1 more at 8.		1 at San Francisco 49ers, Sep 26, 2021
Solo Tackles	8 at Chicago Bears, Jan 03, 2021		4 more at 1.
	8 at Detroit Lions, Dec 13, 2020	Interceptions	2 vs. Chicago Bears, Nov 29, 2020
Sacks	1.0 at Detroit Lions, Dec 13, 2020		1 vs. Cleveland Browns, Dec 25, 2021
Passes Defensed	3 vs. Tennessee Titans, Dec 27, 2020		5 more at 1.
	2 at Minnesota Vikings, Nov 21, 2021	Interception Return Yards	28 at New York Giants, Dec 01, 2019
	4 more at 2.		9 vs. Tennessee Titans, Dec 27, 2020
Forced Fumbles	1 vs. Washington Redskins, Dec 08, 2019		1 more at 9.
	1 vs. Minnesota Vikings, Sep 15, 2019		

DATE	OPPONENT	P/S	TK	SI	i sk	YDS	INT	PD	FF	FR
09/11	at Vikings	S	2	2 (	0.0 0	0.0	0	0	0	0
09/18	Bears	S	6	6 (	0.0 0	0.0	0	0	0	0
09/25	at Buccaneers	S	1	1 (	0.0 0	0.0	0	0	0	1
10/02	Patriots	S	4	2 2	2 0.0	0.0	0	0	0	0
10/09	Giants	S	3	3 (	0.0 0	0.0	0	0	0	0
10/16	Jets	S	3	3 (	0.0 0	0.0	0	1	0	0
2022 T	OTALS	6-6	19	17 :	2 0.0	0.0	0	1	0	1



- >> Played in all 17 games as a rookie, posting 23 tackles (14 solo), a sack, two QB hits and a blocked FG. Also appeared in the Divisional Playoff and registered a tackle for a loss.
- 33 Played in 45 games with 14 starts in four seasons at Florida (2017-20), recording 98 tackles (34 solo), 3½ sacks, 10 tackles for a loss, nine QB hurries, a pass defensed and a fumble recovery
- » Selected by the Packers as the first of two picks in the fifth round (No. 173 overall) of the 2021 NFL Draft, the first defensive 33
- Uneman drafted out of the University of Florida in frachise history. Was selected to the 2017 U.S. Army All-American Bowl as an offensive lineman following his senior season at American Heritage School (Plantation, Fla.), where he was coached by former NFL cornerback Patrick Surtain Sr.

teams snabs.

# **T.J. SLATON'S NFL REGULAR-SEASON DEFENSIVE STATISTICS** INTERCEPTIONS

YEAR	TEAM	GP	GS	TK	S	A	TFL	YDS	SK	YDS	QBH	NO	YDS	LG	TD	PD	FF	FR	TD	YDS	TK	S	A	FF	FR	S	Α
2021	Packers	17	0	23	14	9	0	0	1.0	4.5	2	0	0	0	0	0	0	0	0	0	0	0	0	0	0	0	0
2022	Packers	6	0	7	3	4	0	0	0.0	0.0	0	0	0	0	0	0	0	0	0	0	0	0	0	0	0	0	0
NFL T	OTALS	23	0	30	17	13	0	0	1.0	4.5	2	0	0	0	0	0	0	0	0	0	0	0	0	0	0	0	0

#### T.J. SLATON'S NFL POSTSEASON DEFENSIVE STATISTICS

						1	ACKL	.ES			IN	ITERC	EPT	101	S							<b>S</b> 1			MI	SC
YEAR	TEAM	GP	GS	TK	S A	TFL	YDS	SK	YDS	QBH	NO	YDS	LG	TD	PD	FF	FR	TD	YDS	TK	S	A	FF	FR	S	Α
2021	Packers	1	0	1	10	1	2	0.0	0.0	0	0	0	0	0	0	0	0	0	0	0	0	0	0	0	0	0
NFL TO	DTALS	1	0	1	1 0	1	2	0.0	0.0	0	0	0	0	0	0	0	0	0	0	0	0	0	0	0	0	0

#### SINGLE-GAME HIGHS: DEFENSIVE

Total Tackles	4 vs. New York Giants, Oct 09, 2022
	4 at Baltimore Ravens, Dec 19, 2021
	1 more at 4.
Solo Tackles	3 at Kansas City Chiefs, Nov 07, 2021
	2 at Detroit Lions, Jan 09, 2022
	2 more at 2.

# 2022 GXG REGULAR SEASON (PACKERS)

DATE	OPPONENT	P/S	TK S A	SK	YDS	INT	PD	FF	FR
09/11	at Vikings	Р	101	0.0	0.0	0	0	0	0
09/18	Bears	Р	000	0.0	0.0	0	0	0	0
09/25	at Buccaneers	Р	000	0.0	0.0	0	0	0	0
10/02	Patriots	Р	110	0.0	0.0	0	0	0	0
10/09	Giants	Р	422	0.0	0.0	0	0	0	0
10/16	Jets	Р	101	0.0	0.0	0	0	0	0
2022 T	OTALS	6-0	734	0.0	0.0	0	0	0	0

Sacks 0.5 at Cincinnati Bengals, Oct 10, 2021 0.5 at San Francisco 49ers, Sep 26, 2021



Ht: 6-5 | Wt: 265 | Born: November 17, 1992 | NFL Games Played/Started: 118/101 | Acquired: UFA [Was.]-19

#### AT A GLANCE

- » Was the only player in the NFL with 25-plus sacks (49.5), five-plus INTs (five) and four-plus forced fumbles (seven) from 2015-21
- 33 Joined with Rashan Gary in 2021 to become just the second linebacker duo in team history (since 1982) to both register nineplus sacks in the same seasor
- » In 2019, teamed with LB Za Darius Smith (13½) as the only duo in NFL history with 12-plus sacks each in their first season as teammates
- Was named a Pro Bowl alternate in 2019 in his first season with the Packers after ranking No. 8 in the NFL with a career-best 12 sacks and finishing No. 2 on the team with 29 QB hits and 43 QB pressures.
   Played in 64 games with 50 starts for the Washington Redskins (2015-18), including starts in all 48 games over his final three
- seasons with the team.
- Played collegiately at Mississippi State from 2011-14. As a senior, earned first-team All-SEC honors from the league's coaches and became the first player in conference history to be named SEC Defensive Lineman of the Week for three consecutive weeks

2022 SEASON: Has started all six contests, registering 19 tackles (12 solo), 3.5 sacks (No. 2 on the team), three tackles for a loss and a team-high nine OB hits...At Minnesota (Sept. 11): Led the OLBs with 53 defensive snaps and registered three tackles (two solo) as well as two OB hits. Took down RB Dalvin Cook for no gain midway through the first quarter and teamed with DL Jarran Reed to stop RB Alexander Mattison for a loss of a yard in the fourth quarter...Vs. Chicago (Sept. 18): Led the defense with seven tackles (tour solo), and a carly in the fourth quarter for a loss of 10 yards. It was his eighth career game with two-plus sacks and his fifth as a Packer...At Tampa Bay (Sept. 18): Leyd 19 Played 51 snaps on defense and two on special teams...Vs. New England (Oct. 4): Posted three tackles (noe solo) and a OB hit and teamed with DL Dean Lowry to sack OB Bradley Zappe in the third quarter...Vs. Giants (Oct. 9): Finished with four tackles (three solo), a team-high three OB hits, a tackle for a loss and sacked QB Daniel Jones for a loss of 4 yards in the second quarter. Farly in the third quarter, fought off a block to stop RB Saquon Barkley for no gain...Vs. N.Y. Giants (Oct. 16): Played 43 snaps on defense and posted two tackles to stop).

#### **REGULAR-SEASON COMPARISON: DEFENSIVE - WASHINGTON COMMANDERS**

				1	ACKLES								Ν	/ISC	
DATE	OPP	W/L	GP/GS	тот	SOLO	ASST	SACK	YDS.	INT	TFL	PD	QBH	TD	FF	FR
12/8/19	GB vs. WAS	W	S	3	2	1	1.0	5.0	0	1	0	3	0	0	0
TOTALS		1/0	1/1	3	2	1	1.0	5.0	0	1	0	3	0	0	0

#### PRESTON SMITH'S NFL REGULAR-SEASON DEFENSIVE STATISTICS

							TA	CKLE	S			IN	TERC	EPT	101	S		_				8	т		MI	SC
YEAR	TEAM	GP	GS	TK	S	Α	TFL	YDS	SK	YDS	QBH	NO	YDS	LG	TD	PD	FF	FR	TD	YDS	TK	S A	FF	FR	S	Α
2015	Redskins	16	2	30	20	10	6	39	8.0	77.0	10	0	0	0	0	4	2	1	0	0	5	4 1	1	0	0	0
2016	Redskins	16	16	38	22	16	8	37	4.5	31.5	12	1	22	22	0	3	0	0	0	0	0	0 0	0	0	0	0
2017	Redskins	16	16	42	31	11	10	48	8.0	40.5	21	2	26	18	0	3	1	1	0	12	0	0 0	0	0	0	0
2018	Redskins	16	16	53	30	23	5	26	4.0	32.5	16	1	3	3	0	3	0	1	1	1	0	0 0	0	0	0	0
2019	Packers	16	16	75	42	33	11	69	12.0	88.0	29	1	5	5	0	3	1	0	0	0	0	0 0	0	0	0	0
2020	Packers	16	13	42	29	13	7	25	4.0	24.0	11	0	0	0	0	3	0	1	1	14	0	0 0	0	0	0	0
2021	Packers	16	16	38	25	13	9	55	9.0	65.0	17	0	0	0	0	2	2	1	0	6	0	0 0	0	0	0	0
2022	Packers	6	6	19	12	7	3	19	3.5	22.0	9	0	0	0	0	0	0	0	0	0	0	0 0	0	0	0	0
NFL TO	DTALS	118	101	337	211	126	59	318	53.0	380.5	125	5	56	22	0	21	6	5	2	33	5	4	1	0	0	0

# **PRESTON SMITH'S NFL POSTSEASON DEFENSIVE STATISTICS**

							T	ACKL	ES			IN	TERC	EPT	<b>TION</b>	S							<b>S</b> T	[		MI	SC
YEAR	TEAM	GP	GS	TK	S	A	TFL	YDS	SK	YDS	QBH	NO	YDS	LG	TD	PD	FF	FR	TD	YDS	ΤK	S	A	FF	FR	S	Α
2015	Redskins	1	0	3	2	1	1	5	1.0	5.0	1	0	0	0	0	0	0	0	0	0	0	0	0	0	0	0	0
2019	Packers	2	2	7	4	3	1	6	2.0	6.0	3	0	0	0	0	0	0	0	0	0	0	0	0	0	0	0	0
2020	Packers	2	2	6	4	2	0	0	0.0	0.0	2	0	0	0	0	2	0	0	0	0	0	0	0	0	0	0	0
2021	Packers	1	1	9	6	3	0	0	0.0	0.0	0	0	0	0	0	0	0	0	0	0	0	0	0	0	0	0	0
NFL TO	DTALS	6	5	25	16	9	2	11	3.0	11.0	6	0	0	0	0	2	0	0	0	0	0	0	0	0	0	0	0

# SINGLE-GAME HIGHS: DEFENSIVE

Total Tackles	9 vs. Carolina Panthers, Nov 10, 2019 9 at Los Angeles Chargers, Nov 03, 2019
Solo Tackles	7 vs. Carolina Panthers, Nov 10, 2019 6 at Los Angeles Chargers, Nov 03, 2019 1 more at 6.
Sacks	3.0 vs. Denver Broncos, Sep 22, 2019 3.0 at Philadelphia Eagles, Dec 26, 2015
Passes Defensed	1 vs. Minnesota Vikings, Jan 02, 2022 1 vs. Los Angeles Rams, Nov 28, 2021 19 more at 1.
Forced Fumbles	1 vs. Chicago Bears, Dec 12, 2021 1 at Minnesota Vikings, Nov 21, 2021 4 more at 1.

Fumble Recoveries	1 vs. Los Angeles Rams, Nov 28, 2021 1 vs. Chicago Bears, Nov 29, 2020 3 more at 1.
Tackles For Loss	2 vs. Chicago Bears, Sep 18, 2022
	2 vs. Minnesota Vikings, Jan 02, 2022 11 more at 2.
Interceptions	1 vs. Minnesota Vikings, Sep 15, 2019
	1 vs. Houston Texans, Nov 18, 2018 3 more at 1.
Interception Return Yards	22 vs. Minnesota Vikings, Nov 13, 2016 18 vs. Arizona Cardinals, Dec 17, 2017

DATE	OPPONENT	P/S	TK	S A	SK	YDS	INT	PD	FF	FR	
09/11	at Vikings	S	3	21	0.0	0.0	0	0	0	0	
09/18	Bears	S	7	43	2.0	15.0	0	0	0	0	
09/25	at Buccaneers	S	0	00	0.0	0.0	0	0	0	0	
10/02	Patriots	S	3	12	0.5	3.0	0	0	0	0	
10/09	Giants	S	4	31	1.0	4.0	0	0	0	0	
10/16	Jets	S	2	20	0.0	0.0	0	0	0	0	
2022 T	OTALS	6-6	19	12 7	3.5	22.0	0	0	0	0	



- » Played in 16 games with 14 starts as a rookie and recorded a team-high 14 passes defensed, tied for No. 11 overall and tied for No. 1 among NFL rookies last season.
- » For all NFL defensive backs targeted over 45 times, ranked No. 4 in the league in lowest completion percentage (49.5) when targeted (Stathead.com).
- Started at CB in all nine regular-season games as a junior in 2020, earning first-team All-Southeastern Conference honors from The Associated Press after finishing tied for No. 2 in the conference and tied for No. 8 in the nation with four interceptions.
   Was tied for No. 2 in the country in 2020 with two INT returns for TDs, posting a 30-yard TD at Arkansas and a 37-yard TD vs.
- Florida
- Earned Class 4A honorable mention from the Atlanta Journal-Constitution as a senior at Eastside High School (Covington, Ga.) in 2016 after posting 20 tackles, two INTs and five passes defensed.

2022 SEASON: Has played every defensive snap, posting 21 tackles (18 solo) while also contributing on special teams, registering a 2022 SEASON: Has played every detensive shap, posting 21 tackies (18 Solo) while also contributing on special teams, registering a tackle...**XI minnesota** (Sept. 11): Recorded four tackles (three solo) on defense and also appeared on 12 special teams plays, registering a tackle...**XI mapa Bay (Sept. 13):** Finished with two tackles (one solo) on defense and logged 12 snaps on special teams...**XI Tampa Bay (Sept. 12):** New **England (Oct.** 2): Finished with five tackles (all solo). Made two tackles within 3 yards of the line of scrimmage and two tackles on third down that were short of the yard to gain, forcing a punt both times...**Vs. N.Y. Giants (Oct. 9):** Played all 61 snaps and finished No. 2 on the team with six tackles ((ire solo), tied for the team lead)...**Vs. N.Y. Jets (Oct. 16):** Was one of five Packers to play all 55 defensive screams and some of the varke to play all 55 defensive screams and some of the varke to play. snaps and posted three tackles (all solo).

#### **REGULAR-SEASON COMPARISON: DEFENSIVE - WASHINGTON COMMANDERS**

				1	ACKLES								Ν	<b>IISC</b>	
DATE	OPP	W/L	GP/GS	тот	SOLO	ASST	SACK	YDS.	INT	TFL	PD	QBH	TD	FF	FR
10/24/21	GB vs. WAS	W	S	3	3	0	0.0	0.0	0	0	1	0	0	0	0
TOTALS		1/0	1/1	3	3	0	0.0	0.0	0	0	1	0	0	0	0

							TA	CKLE	S			IN	TERC	EPT	ION	IS							ST			MI	SC
YEAR	TEAM	GP	GS	TK	S	A	TFL	YDS	SK	YDS	QBH	NO	YDS	LG	TD	PD	FF	FR	TD	YDS	TK	S	Α	FF	FR	S	A
2021	Packers	16	14	55 4	43	12	0	0	0.0	0.0	0	1	0	0	0	14	0	0	0	0	0	0	0	0	0	0	0
2022	Packers	6	6	21	18	3	0	0	0.0	0.0	0	0	0	0	0	0	0	0	0	0	1	1	0	0	0	0	0
NFL T	DTALS	22	20	76	61	15	0	0	0.0	0.0	0	1	0	0	0	14	0	0	0	0	1	1	0	0	0	0	0

### ERIC STOKES' NFL POSTSEASON DEFENSIVE STATISTICS

	TACKLES INTERCEPTIONS													<u>ST</u>				MI	SC									
YEAR	TEAM	G	Р	GS	ΤK	S	A '	TFL \	YDS	SK	YDS	QBH	NO	YDS	LG	TD	PD	FF	FR	TD	YDS	TK	S	Α	FF	FR	S	Α
2021	Packers		1	1	4	3	1	0	0	0.0	0.0	0	0	0	0	0	0	0	0	0	0	0	0	0	0	0	0	0
NFL TO	DTALS		1	1	4	3	1	0	0	0.0	0.0	0	0	0	0	0	0	0	0	0	0	0	0	0	0	0	0	0

#### SINGLE-GAME HIGHS: DEFENSIVE

Total Tackles	8 vs. Pittsburgh Steelers, Oct 03, 2021
	7 at Baltimore Ravens, Dec 19, 2021
Solo Tackles	8 vs. Pittsburgh Steelers, Oct 03, 2021
	7 at Politimora Payana, Dag 10, 2021

7 at baltimore haven	S, DEC 19, 2021

# 2022 GXG REGULAR SEASON (PACKERS)

DATE OPPONE	ENT P/S	TK	S	A SK	YDS	INT	PD	FF	FR	
09/11 at Viking	is S	4	3	1 0.0	0.0	0	0	0	0	
09/18 Bears	S	2	1	1 0.0	0.0	0	0	0	0	
09/25 at Bucca	neers S	1	1	0.00	0.0	0	0	0	0	
10/02 Patriots	S	5	5	0.00	0.0	0	0	0	0	
10/09 Giants	S	6	5	1 0.0	0.0	0	0	0	0	
10/16 Jets	S	3	3	0.00	0.0	0	0	0	0	
2022 TOTALS	6-6	21	18	30.0	0.0	0	0	0	0	

Passes Defensed Interceptions

2 vs. Los Angeles Rams, Nov 28, 2021 2 vs. Pittsburgh Steelers, Oct 03, 2021 ...1 more at 2 1 vs. Pittsburgh Steelers, Oct 03, 2021



Ht: 6-2 | Wt: 217 | Born: April 29, 1998 | NFL Games Played/Started: 14/0 | Acquired: FA-20

#### AT A GLANCE

- » Appeared in nine games for the Packers last season and posted 23 carries for 89 yards (3.9 avg.) and a TD.
  » Spent the entire 2020 season on the reserve/non-football injury list. Originally signed with the Packers as an undrafted free agent on April 30, 2020
- » Played in 45 games with four starts at Memphis and finished his career with 2,884 rushing yards and 36 TDs on 536 carries (5.4 avg.)
- » Finished his career ranked No. 3 in school history in rushing yards, tied for No. 2 in rushing TDs, No. 4 in carries, tied for No. 5 in yards per carry and No. 5 in all-purpose yards (3,322).

2022 SEASON: Has appeared in five games, seeing time primarily on special teams...Was elevated from the practice squad to the active roster in Week 2 vs. Chicago and then was signed to the active roster on Sept. 24. ..Vs. Chicago (Sept. 18): Appeared on eight plays on special teams...Vs. New England (Oct. 2): Appeared on 11 plays on special teams...Vs. N.Y. Giants (Oct. 9): Played 10 snaps on special teams...Vs. N.Y. giants (Oct. 6): Appeared on one snap on offense and 12 on special teams.

#### PATRICK TAYLOR'S NFL REGULAR-SEASON RUSHING/RECEIVING STATISTICS

					REC	EIVING							
DATE	TEAM	GP	GS	NO.	YDS.	AVG.	LG	TD	NO.	YDS.	AVG.	LG	TD
2021	Packers	9	0	23	89	3.9	12	1	2	3	1.5	3	0
2022	Packers	5	0	0	0	0.0	0	0	0	0	0.0	0	0
NFL T	NFL TOTALS 14 0 23 89 3.9 12							1	2	3	1.5	3	0

#### PATRICK TAYLOR'S NFL POSTSEASON RUSHING/RECEIVING STATISTICS

	RUSHING										EIVING	/ING							
DATE	TEAM	GP	GS	NO.	YDS.	AVG.	LG	TD	NO.	YDS.	AVG.	LG	TD						
2021	Packers	1	0	0	0	0.0	0	0	0	0	0.0	0	0						
NFL T	NFL TOTALS 1 0 0 0.0 0								0	0	0.0	0	0						

				RU	SHING			RECEIVING						
DATE	OPPONENT	P/S	NO.	YDS.	AVG.	LG	TD	NO.	YDS.	AVG.	LG	TD		
09/11	at Vikings					PRA	CTICE	SQUAD						
09/18	Bears					PRA	CTICE	SQUAD						
09/25	at Buccaneers	Р	0	0	0.0	0	0	0	0	0.0	0	0		
10/02	Patriots	Р	0	0	0.0	0	0	0	0	0.0	0	0		
10/09	Giants	Р	0	0	0.0	0	0	0	0	0.0	0	0		
10/16	Jets	Р	0	0	0.0	0	0	0	0	0.0	0	0		
2022 TOTALS		4-0	0	0	0.0	0	0	0	0	0.0	0	0		



- » Appeared in 48 games with 37 starts (23 at left tackle, 14 at center) over the course of four seasons at Wake Forest (2018-21), Properties in the games with 37 starts (25 at left tackle, 14 at center) over the course of hour seasons at wake Poiest (2016-21), including all 36 games over the last three seasons.
   Played on 3,107 snaps over the course of his career and gave up just two sacks.
   In 2021, earned second-team All-America honors from Phil Steele's College Football, The Athletic and the Football Writers
- Association of America and earned first-team All-Atlantic Coast Conference honors from the coaches and media.
- » Started all 13 games in 2019 and was named honorable mention All-ACC. » Earned first-team all-state honors from the Louisiana Sports Writers Association and first-team All-District 5-5A recognition as a senior as he helped Catholic High School (Baton Rouge, La.) to an undefeated regular season.

2022 SEASON: Has seen action in one game...Dressed, but did not play in the other five contests...At Minnesota (Sept. 11): Took over at LG early in the third quarter for an injured Jon Runyan (concussion) and played the final 30 snaps of the game in his NFL debut...Vs. Chicago (Sept. 18): Dressed, but did not see any action...At Tampa Bay (Sept. 25): Was active, but did not see any action...Vs. NY. Giants (Oct. 9): Dressed, but did not play...Vs. NY. Giants (Oct. 9): Was active, but did not play...Vs. NY. Jets (Oct. 16): Dressed, but did not play.

#### ZACH TOM'S NFL REGULAR-SEASON STATISTICS

DATE	TEAM	GP	GS
2022	Packers	1	0
NFL TO	OTALS	1	0

#### 2022 GXG REGULAR SEASON (PACKERS)

DATE	OPPONENT	P/S		W/L	SCORE
09/11	at Vikings	Р		L	7-23
09/18	Bears		DID NOT PLAY (NON-INJURY)	W	27-10
09/25	at Buccaneers		DID NOT PLAY (NON-INJURY)	W	14-12
10/02	Patriots		DID NOT PLAY (NON-INJURY)	W	27-24+
10/09	Giants		DID NOT PLAY (NON-INJURY)	L	22-27
10/16	Jets		DID NOT PLAY (NON-INJURY)	L	10-27
2022 TO	TALS	1-0	· · · · · · · ·	3-3	

+ - Overtime



Ht: 6-5 | Wt: 240 | Born: April 30, 1994 | NFL Games Played/Started: 57/17 | Acquired: FA-17

#### AT A GLANCE

- Last name is pronounced TUN-yin.
- » Tied the single-season franchise record (Paul Coffman, 1984) for the most TD receptions by a tight end with 11 in 2020, which was also tied with Chiefs TE Travis Kelce for the league lead among TEs.
- » Became the first Green Bay TE to lead the NFL in TD receptions since Bubba Franks in 2002 (tied for No. 1 with seven). <sup>w</sup> Becardie the first Green Bay TE to fead the WFL in TD receptions Since Bubba Franks in 2002 (fied not No. 1 with seven).
   <sup>w</sup> Posted career highs for receptions (52) and receiving yards (586) in 2020, joining Coffman (54-814-11 in 1983) as the only TEs in team history to register 45-plus catches, 500-plus receiving yards and nine-plus receiving TDs in a season.
   <sup>w</sup> Registered a TD catch in five straight games in 2020 (Weeks 11-15), the longest streak by a TE in franchise history.
   <sup>w</sup> Joined the Packers in December 2017 and spent the final four weeks that season on Green Bay's practice squad. Originally entered the NFL with the Detroit Lions in May 2017 as an undrafted free agent.
   <sup>w</sup> Played WR for his final three seasons at Indiana State, where he finished as the school's leader in career TD receptions (20), single-season TD receptions (10, 2016) and most consecutive games with a reception (21, 2015-16).

2022 SEASON: Has appeared in all six games with two starts and leads the team with 27 receptions for 219 yards (8.1 avg.) and a TD...Is tied for No. 5 in the NFL among tight ends in receptions...**At Minnesota (Sept. 11)**: Started and played 22 snaps in his first game action since Week 8 last season and posted three receptions for 36 yards (12.0 avg.)...**vs. Chicago (Sept. 18)**: Appeared on 27 snaps and caught two passes for 11 yards (5.5 avg.)...**At Tampa Bay (Sept. 12)**: Started and played 32 snaps, ranking No. 2 on the team with a season-high six receptions for 37 yards (6.2 avg.)...**Vs. New England (Oct. 2)**: Played 32 snaps and caught two passes for 22 yards (11.0 avg.), highlighted by a 20-yard TD reception over the middle early in the third quarter...**Vs. N. 7. Giants (Oct. 9)**: Played 32 snaps and posted four receptions for 37 yards (5.6 avg.)...**Vs. Ny. Jets (Oct. 16)**: Led the team with 10 receptions for 30 yards (5.8 avg.)...**Vs. Y. Jets (Oct. 16)**: Led the team with 10 receptions for 30 yards (5.6 avg.)...**Vs. Ny. Jets (Oct. 16)**: Led the team with 10 receptions for 30 yards (5.6 avg.)...**Vs. Ny. Jets (Oct. 16)**: Led the team with 10 receptions for 30 yards (5.6 avg.)...**Vs. Ny. Jets (Oct. 16)**: Led the team with 10 receptions for 30 yards (5.6 avg.)...**Vs. Ny. Jets (Oct. 16)**: Led the team with 10 receptions for 30 yards (5.6 avg.)...**Vs. Ny. Jets (Oct. 16)**: Led the team with 10 receptions for 30 yards (5.6 avg.)...**Vs. Ny. Jets (Oct. 16)**: Led the team with 10 receptions for 30 yards (5.6 avg.)...**Vs. Ny. Started 20** yards (5.6 avg.) yards (5.6 avg.)...**Vs. Ny. Started 20** yards (5.6 avg.) yards (5.6 avg. players)

### REGULAR-SEASON COMPARISON: RECEIVING - WASHINGTON COMMANDERS

DATE	OPP	W/L	GP/GS	REC	YDS.	AVG.	TD	LG	TGTS	YAC
12/8/19	GB vs. WAS	W	Р	1	12	12.0	1	12t	1	0
10/24/21	GB vs. WAS	W	S	4	63	15.8	1	25	5	20
TOTALS		2/0	2/1	5	75	15.0	2	25	6	20

#### ROBERT TONYAN'S NFL REGULAR-SEASON RECEIVING STATISTICS

	RECEIVING												
DATE	TEAM	GP	GS	NO.	YDS.	AVG.	LG	TD					
2018	Packers	16	1	4	77	19.3	54t	1					
2019	Packers	11	1	10	100	10.0	28	1					
2020	Packers	16	8	52	586	11.3	45	11					
2021	Packers	8	5	18	204	11.3	33	2					
2022	Packers	6	2	27	219	8.1	23	1					
NFL T	DTALS	57	17	111	1,186	10.7	54t	16					

#### **ROBERT TONYAN'S NFL POSTSEASON RECEIVING STATISTICS**

				RECEIVING									
DATE	TEAM	GP	GS	NO.	YDS.	AVG.	LG	TD					
2019	Packers	2	0	0	0	0.0	0	0					
2020	Packers	2	0	8	82	10.3	33	1					
NFL T	OTALS	4	0	8	82	10.3	33	1					

# SINGLE-GAME HIGHS: RECEIVING

Receptions	10 vs. New York Jets, Oct 16, 2022 6 at Tampa Bay Buccaneers, Sep 25, 2022 1 more at 6.
Receiving Yards	98 vs. Atlanta Falcons, Oct 05, 2020
	90 vs. New York Jets, Oct 16, 2022
Receiving Average	17.3 vs. Detroit Lions, Sep 20, 2021
	16.3 at Arizona Cardinals, Oct 28, 2021
	1 more at 16.3.

Receiving TDs

Longest Receptions 54t at Seattle Seahawks, Nov 15, 2018 45 vs. Minnesota Vikings, Nov 01, 2020 3 vs. Atlanta Falcons, Oct 05, 2020 1 vs. Washington Football Team, Oct 24, 2021 ....11 more at 1.

				REC	EIVING		RUSHING						
DATE	OPPONENT	P/S	NO.	YDS.	AVG.	LG	TD	NO.	YDS.	AVG.	LG	TD	
09/11	at Vikings	S	3	36	12.0	23	0	0	0	0.0	0	0	
09/18	Bears	Р	2	11	5.5	9	0	0	0	0.0	0	0	
09/25	at Buccaneers	S	6	37	6.2	9	0	0	0	0.0	0	0	

10/02	Patriots	P	2	22	11.0	20t	1	0	0	0.0	0	0
10/09	Giants	Р	4	23	5.8	14	0	0	0	0.0	0	0
10/16	Jets	Р	10	90	9.0	16	0	0	0	0.0	0	0
2022 TOTALS		6-2	27	219	8.1	23	1	0	0	0.0	0	0



Ht: 6-1 | Wt: 191 | Born: March 24, 1998 | Acquired: D7d-22

#### AT A GLANCE

- » Name is pronounced suh-MORE-ee too-ray
- » As a senior at Nebraska in 2021, led the Big Ten in yards per reception (19.5 avg), the second-best single-season mark (min. 40 rec.) in school history.
- » Ranked No. 6 in the Big Ten in 2021 with 898 receiving yards and matched the single-season school record with five 100-yard receiving games
- As a junior at Montana in 2019, ranked No. 2 in the FCS with a school-record 1,495 receiving yards and 13 TDs on a school-record 87 receptions (17.2 avg.).
- »
- Set a single-game school record with 303 receiving yards vs. Southeast Louisiana in 2019, also topping the mark set by Marshall WR Randy Moss (288 yards vs. Delaware in 1996) for the most receiving yards in an FCS playoff game. Selected by the Packers with the fourth of four picks in the seventh round (No. 258 overall) of the 2022 NFL Draft, becoming the first wide receiver from the University of Nebraska to be selected by Green Bay since Frank Lockett in 1979 (10th round). »

2022 SEASON: Has been inactive for all six games...At Minnesota (Sept. 11): Inactive (healthy scratch)...Vs. Chicago (Sept. 18): Inactive (healthy scratch)...Vs. New England (Oct. 2): Inactive (healthy scratch)...Vs. New England (Oct. 2): Inactive (healthy scratch)...Vs. N.Y. Giants (Oct. 9): Inactive (healthy scratch)...Vs. N.Y. Jets (Oct. 16): Inactive (healthy scratch)..

				REC	EIVING				RU	SHING		
DATE	OPPONENT	P/S	NO.	YDS.	AVG.	LG	TD	NO.	YDS.	AVG.	LG	TD
09/11	at Vikings					ON I	INACTI	VE LIST				
09/18	Bears					ON I	INACTI	VE LIST				
09/25	at Buccaneers					ON I	INACTI	VE LIST				
10/02	Patriots					ON I	INACTI	VE LIST				
10/09	Giants					ON I	INACTI	VE LIST				
10/16	Jets					ON I	INACTI	VE LIST				
2022 TOTALS		0-0	0	0	0.0	0	0	0	0	0.0	0	0



- » Started at LB in all 15 games as a senior in 2021, tying for No. 3 on the team with a career-high 67 tackles (39 solo) while adding 5½ tackles for a loss, 1½ sacks and 25 QB pressures. Was part of a Georgia defense that ranked No. 1 in the country in 2021 in points allowed (10.2 ppg), the top mark posted since 33
- Alabama (8.2 ppg) in 2011, and helped the Bulldogs win their first national championship since 1980.
- Posted a team-high eight tackles (seven solo) and a career-high six QB pressures vs. Alabama in the College Football Playoff title game. 33

- Selected by the Packers with the first of two picks in the first round (No. 22 overall) of the 2022 NFL Draft, the first University of Georgia linebacker to be drafted in the first round since Roquan Smith in 2018 (Chicago, No. 8 overall). Became the first inside LB to be selected by the Packers in the first round since LB AJ. Havk in 2006 (No. 5 overall). Earned Class 3A first-team all-state honors from the Atlanta Journal-Constitution as a senior at Crisp County High School (Cordele, Ga.) in 2017 after posting 76 tackles, 10 tackles for a loss and five passes defensed.

2022 SEASON: Has started five of six contests and is No. 2 on the team with 39 tackles (25 solo), a tackle for a loss, a forced fumble and a pass defensed...Has a tackle on special teams...Joins Jacksonville LB Devin Lloyd as the only rookies with five-plus tackles in each of first six weeks of this season (Stathead.com)...At Minnesota (Sept. 11): Started in his NFL debut and played 38 snaps on defense before a shoulder injury ended his day in the third quarter. Finished with eight tackles, including a team-high seven solo tackles...Vs. Chicago (Sept. 18): Tied for No. 3 on the team with five tackles (three solo) and a pass defensed...At Tampa Bay (Sept. 25): Finished No. 4 on the team with five tackles (three solo) and in the final minute of the second quarter, forced a fumble (first of his career) by WR Breshad Perriman at the GB 26-yard line that was recovered by S Darnell Savage...Vs. New England (Oct. 2): Tied for No. 2 on the team with seven tackles (four solo) and a tackle for loss while also recording a tackle on special teams. Early in the second quarter, fracked RB Rhamondre Stevenson to the outside and tackled him for a loss of 2 yards...Vs. Y. Giants (Oct. 9): Led the team and tied his career high with eight tackles (five solo)...Vs. N.Y. Jets (Oct. 16): Finished No. 2 on the team with seven tackles (three solo) (three solo).

#### QUAY WALKER'S NFL REGULAR-SEASON DEFENSIVE STATISTICS

							T/	<b>CKLI</b>	S			IN	TERC	EPI		S							ST	Г		MI	SC
YEAR	TEAM	GP	GS	TK	S	A	TFL	YDS	SK	YDS	QBH	NO	YDS	LG	TD	PD	FF	FR 1	DY	DS	ΤK	S	Α	FF	FR	S	Α
2022	Packers	6	5	39	25	14	1	2	0.0	0.0	0	0	0	0	0	1	1	0	0	0	1	1	0	0	0	0	0
NFL T	DTALS	6	5	39	25	14	1	2	0.0	0.0	0	0	0	0	0	1	1	0	0	0	1	1	0	0	0	0	0

#### SINGLE-GAME HIGHS: DEFENSIVE

Total Tackles	8 vs. New York Giants, Oct 09, 2022
	8 at Minnesota Vikings, Sep 11, 2022
Solo Tackles	7 at Minnesota Vikings, Sep 11, 2022
	5 vs. New York Giants, Oct 09, 2022
Passes Defensed	1 vs. Chicago Bears, Sep 18, 2022

#### 2022 GXG REGULAR SEASON (PACKERS)

DATE OPPONENT	P/S	TK	S	A SK	YDS	INT	PD	FF	FR	
09/11 at Vikings	S	8	7	1 0.0	0.0	0	0	0	0	
09/18 Bears	S	5	3	2 0.0	0.0	0	1	0	0	
09/25 at Buccaneers	Р	5	3	2 0.0	0.0	0	0	1	0	
10/02 Patriots	S	6	4	2 0.0	0.0	0	0	0	0	
10/09 Giants	S	8	5	3 0.0	0.0	0	0	0	0	
10/16 Jets	S	7	3	4 0.0	0.0	0	0	0	0	
2022 TOTALS	6-5	39	25	140.0	0.0	0	1	1	0	

Forced Fumbles Tackles For Loss Special Teams Tackles 1 at Tampa Bay Buccaneers, Sep 25, 2022 1 vs. New England Patriots, Oct 02, 2022 1 vs. New England Patriots, Oct 02, 2022



Ht: 6-6 | Wt: 324 | Born: February 13, 2000 | Acquired: D7c-22

#### AT A GLANCE

- » Played in 36 games over four seasons at Penn State, starting the final 32 contests at left tackle.
- » Earned third-team All-Big Ten honors from the media and honorable mention from the coaches in both of his final two seasons (2020-21).

- Belged Penn State rank No. 3 in the Big Ten in scoring in 2020 (29.8 ppg) and No. 2 in 2019 (35.8 ppg).
   Selected by the Packers with the third of four picks in the seventh round (No. 249 overall), becoming the first offensive lineman drafted by Green Bay out of Penn State since G Marco Rivera (sixth round, No. 208 overall) in 1996.
   Earned first-team All-USA Maryland Football Team honors from USA Today as a senior at North Point High School (Waldorf, Md.) and was selected to the U.S. Army All-American Bowl.

2022 SEASON: Has been active for two games, but has not seen any action...Has been inactive for the other four contests...At Minnesota (Sept. 11): Dressed, but did not see any action...Vs. Chicago (Sept. 18): Was active, but did not play...At Tampa Bay (Sept. 25): Inactive (healthy scratch)...Vs. New England (Oct. 2): Inactive (healthy scratch)...Vs. N.Y. Giants (Oct. 9): Inactive (healthy scratch)...Vs. N.Y. Jets (Oct. 16): Inactive (healthy scratch).

# 2022 GXG REGULAR SEASON (PACKERS)

DATE UPPUNENT	P/S		W/L	SCORE
09/11 at Vikings		DID NOT PLAY (NON-INJURY)	L	7-23
09/18 Bears		DID NOT PLAY (NON-INJURY)	W	27-10
09/25 at Buccanee	rs	ON INACTIVE LIST	W	14-12
10/02 Patriots		ON INACTIVE LIST	W	27-24+
10/09 Giants		ON INACTIVE LIST	L	22-27
10/16 Jets		ON INACTIVE LIST	L	10-27
2022 TOTALS	0-0		3-3	

+ - Overtime



Ht: 6-1 | Wt: 211 | Born: June 14, 1993 | NFL Games Played/Started: 101/93 | Acquired: UFA (Bal.)-22

#### AT A GLANCE

- Was one of five wide receivers in the NFL with 300-plus receptions, 5,000-plus receiving yards, 30-plus receiving TDs and an average of 14.5-plus yards per catch from 2014-21 (Mike Evans, A.J. Green, T.Y. Hitton, Julio Jones).
   Ranks No. 6 in the league in yards per reception (14.60) since 2014 among players with 300-plus catches.
   Recorded 125 receptions for 2,029 yards (16.2 avg.) and 15 TDs in 2014-15 with the Bills, joining Jerry Rice, Randy Moss, Calvin Johnson and Julio Jones as the only players since the 1970 merger to post 125-plus catches, 2,000-plus receiving yards, 16-plus yards per catch in their first two seasons.
   Was one of only two players in the league (Hilton) to register 25-plus catches and an average of 15-plus yards per catch each seasons.
- season from 2014-17 » Played three seasons at Clemson (2011-13), finishing his career ranked No. 1 in receptions (240), receiving yards (3,391) and
- 100-yard receiving games (15).
- Was selected by the Bills in the first round with the No. 4 overall pick in 2014, the highest-drafted WR in Clemson history.

2022 SEASON: Has played in two games with one start and has posted six receptions for 111 yards (18.5 avg.)...Was placed on injured reserve (hamstring) on Sept. 24...At Minnesota (Sept. 11): Appearing in his 100th career NFL regular-season game, hauled in three passes for 18 yards (6.0 avg.) in 41 snaps of work in his Green Bay debut...Vs. Chicago (Sept. 18): Started and played 44 snaps, pacing the team with 93 yards receiving on three catches (31.0 avg.). Posted a 55-yard grab in the fourth quarter, his longest reception since a 68-yard TD at Jacksonville on Sept. 8, 2019.

#### SAMMY WATKINS' NFL REGULAR-SEASON RUSHING/RECEIVING STATISTICS

					REC	EIVING			RUSHING						
DATE	TEAM	GP	GS	NO.	YDS.	AVG.	LG	TD	NO.	YDS.	AVG.	LG	TD		
2014	Bills	16	16	65	982	15.1	84	6	2	8	4.0	5	0		
2015	Bills	13	13	60	1,047	17.5	63	9	1	1	1.0	1	0		
2016	Bills	8	8	28	430	15.4	62	2	0	0	0.0	0	0		
2017	Rams	15	14	39	593	15.2	67t	8	0	0	0.0	0	0		
2018	Chiefs	10	9	40	519	13.0	50	3	5	52	10.4	31	0		
2019	Chiefs	14	13	52	673	12.9	68t	3	2	12	6.0	11	0		
2020	Chiefs	10	9	37	421	11.4	37	2	1	3	3.0	3	0		
2021	Ravens	13	9	27	394	14.6	49	1	0	0	0.0	0	0		
2022	Packers	2	2	6	111	18.5	55	0	0	0	0.0	0	0		
NFL TO	DTALS	101	93	354	5,170	14.6	84	34	11	76	6.9	31	0		

#### SAMMY WATKINS' NFL POSTSEASON RUSHING/RECEIVING STATISTICS

					REC	EIVING			RUSHING						
DATE	TEAM	GP	GS	NO.	YDS.	AVG.	LG	TD	NO.	YDS.	AVG.	LG	TD		
2017	Rams	1	1	1	23	23.0	23	0	0	0	0.0	0	0		
2018	Chiefs	2	2	10	176	17.6	54	0	1	-2	-2.0	-2	0		
2019	Chiefs	3	3	14	288	20.6	60t	1	1	14	14.0	14	0		
2020	Chiefs	1	0	1	13	13.0	13	0	0	0	0.0	0	0		
NFL TO	DTALS	7	6	26	500	19.2	60t	1	2	12	6.0	14	0		

#### SINGLE-GAME HIGHS: RUSHING/RECEIVING

Rush Attempts	2 at Tennessee Titans, Nov 10, 2019 2 vs. San Francisco 49ers, Sep 23, 2018	Receiving Average	52.3 at New York Jets, Oct 26, 2014 36.3 vs. Houston Texans, Dec 06, 2015
Rushing Yards	31 at Pittsburgh Steelers, Sep 16, 2018	Longest Receptions	84 at New York Jets, Oct 26, 2014
Lonaest Runs	20 vs. San Francisco 49ers, Sep 23, 2018 31 at Pittsburgh Steelers, Sep 16, 2018	Receiving TDs	68t at Jacksonville Jaguars, Sep 08, 2019 3 at Jacksonville Jaguars, Sep 08, 2019
Lungest Runs	11 at Tennessee Titans, Nov 10, 2019 1 more at 11.	Receiving 1DS	2 vs. Denver Broncos, Oct 28, 2018 4 more at 2.
Receptions	11 vs. New York Jets, Jan 03, 2016 9 at Jacksonville Jaguars, Sep 08, 2019	All-Purpose Yards	198 at Jacksonville Jaguars, Sep 08, 2019 168 vs. Miami Dolphins, Nov 08, 2015
	1 more at 9.	Most TDs	3 at Jacksonville Jaguars, Sep 08, 2019
Receiving Yards	198 at Jacksonville Jaguars, Sep 08, 2019 168 vs. Miami Dolphins, Nov 08, 2015		2 vs. Denver Broncos, Oct 28, 2018 4 more at 2.

100-YAI	100-YARD RECEIVING GAMES (14): REGULAR-SEASON										
DATE	TEAM	NO.	YDS.	AVG.	LG	TD					
09/14/14	DOLPHINS	8	117	14.6	30	1					
10/19/14	VIKINGS	9	122	13.6	26t	2					
10/26/14	at Jets	3	157	52.3	84	1					
12/07/14	at Broncos	7	127	18.1	35	0					
11/08/15	DOLPHINS	8	168	21.0	63	1					
11/29/15	at Chiefs	6	158	26.3	48	2					
12/06/15	TEXANS	3	109	36.3	53	1					
12/20/15	at Commanders	5	111	22.2	48t	2					
01/03/16	JETS	11	136	12.4	38	0					
12/24/16	DOLPHINS	7	154	22.0	53	1					
09/21/17	at 49ers	6	106	17.7	47	2					
09/16/18	at Steelers	6	100	16.7	40	0					
10/28/18	BRONCOS	8	107	13.4	24	2					
09/08/19	at Jaguars	9	198	22.0	68t	3					
100-YAI	RD RECEIVING	GAMES (2): POS	STSEASON								
DATE	TEAM	NO.	YDS.	AVG.	LG	TD					
01/20/19	PATRIOTS	4	114	28.5	54	0					
01/19/20	TITANS	7	114	16.3	60t	1					

				REC	EIVING				RUS	SHING		
DATE	OPPONENT	P/S	NO.	YDS.	AVG.	LG	TD	NO.	YDS.	AVG.	LG	TD
09/11	at Vikings	S	3	18	6.0	9	0	0	0	0.0	0	0
09/18	Bears	S	3	93	31.0	55	0	0	0	0.0	0	0
09/25	at Buccaneers					INJU	JRED R	ESERVE				
10/02	Patriots					INJU	JRED R	ESERVE				
10/09	Giants					INJU	JRED R	ESERVE				
10/16	Jets					INJU	JRED R	ESERVE				
2022 TOTALS		2-2	6	111	18.5	55	0	0	0	0.0	0	0



Ht: 6-4 | Wt: 208 | Born: May 12, 1999 | NFL Games Played/Started: 4/1 | Acquired: D2-22

#### AT A GLANCE

- Finished his career at North Dakota State ranked No. 2 in school history (min. 50 rec.) in yards per reception (20.4 avg.) and yards per kickoff return (26.4 avg.), No. 8 in receiving yards (2,140) and No. 10 in receptions (105).
   Earned second-team All-America honors at wide receiver from The Associated Press as a senior in 2021 after leading the team
- with a career-high 43 catches for a career-best 801 yards (18.6 av), and seven TDs. \*\* Earned first-team AP All-America recognition at kickoff returner as a junior in 2020 after averaging 33.8 yards on 10 kickoff returns. Was the only FCS player to register two kickoff return TDs (10.0 y4 yards) in 2020 as he tied the NDSU single-season and career records.
- » Played for NDSU teams that won the FCS national championship in 2018, 2019 and 2021, with the Bison posting a 52-4 record during his four seasons.
- »
- Selected by the Packers in the second round (No. 34 overall) of the 2022 NFL Draft, becoming the highest-drafted WR out of North Dakota State (Stacy Robinson, No. 46 overall in 1985). His father, Tim, was drafted by the Packers in the sixth round of the 1993 NFL Draft and went on to play DB for the Kansas City Chiefs (1993-95), N.Y. Giants (1995) and Philadelphia Eagles (1997). »

**2022 SEASON:** Has played in four games with one start and has posted seven receptions for 52 yards (7.4 avg.) and three carries for 19 yards (6.3 avg.) and a TD...Was inactive for one contest...**At Minnesota (Sept. 11):** Started and played 40 snaps, the first rookie WR to start for the Packers in Week 1 since James Jones in 2007. Posted two receptions for 34 yards (17.0 avg.) and a 7-yard run...Vs. **Chicago (Sept. 18):** Appeared on 22 plays on offense and caught three passes for 9 yards (3.0 avg.)..**At Tampa Bay (Sept. 25):** Inactive (hamstring)...**Vs. New England (Oct. 2):** Posted his first NFL touchdown, scoring on a 15-yard run early in the second quarter. Appeared on 18 snaps and added an 8-yard reception...**Vs. N.Y. Giants (Oct. 9):** Played 18 snaps on offense, posting a 1-yard reception and one carry for -3 yards (5.3 before departing the game in the third quarter (hamstring). Also posted the first kickoff returns of his career, returning two for 35 yards (17.5 avg.).

#### CHRISTIAN WATSON'S NFL REGULAR-SEASON RUSHING/RECEIVING

					REC	EIVING				RU	SHING		
DATE	TEAM	GP	GS	NO.	YDS.	AVG.	LG	TD	NO.	YDS.	AVG.	LG	TD
2022	Packers	4	1	7	52	7.4	25	0	3	19	6.3	15t	1
NFL TO	OTALS	4	1	7	52	7.4	25	0	3	19	6.3	15t	1

#### CHRISTIAN WATSON'S NFL REGULAR-SEASON RETURN STATISTICS

			KICKOFI	F RETURNS					PUNT RETU	JRNS		
DATE	TEAM	RET.	YDS.	AVG.	LG	TD	NO.	FC	YDS.	AVG.	LG	TD
2022	Packers	2	35	17.5	18	0	0	0	0	0.0	0	0
NFL T	OTALS	2	35	17.5	18	0	0	0	0	0.0	0	0

				REC	EIVING				RU	SHING		
DATE	OPPONENT	P/S	NO.	YDS.	AVG.	LG	TD	NO.	YDS.	AVG.	LG	TD
09/11	at Vikings	S	2	34	17.0	25	0	1	7	7.0	7	0
09/18	Bears	Р	3	9	3.0	9	0	0	0	0.0	0	0
09/25	at Buccaneers					ON	INACT	IVE LIST				
10/02	Patriots	Р	1	8	8.0	8	0	1	15	15.0	15t	1
10/09	Giants	Р	1	1	1.0	1	0	1	-3	-3.0	-3	0
10/16	Jets					ON	INACT	IVE LIST				
2022 TOTALS		4-1	7	52	7.4	25	0	3	19	6.3	15t	1



Ht: 6-1 | Wt: 230 | Born: September 26, 1994 | NFL Games Played/Started: 80/27 | Acquired: FA-22 (PS-N0)

#### AT A GLANCE

- » Was originally signed as an undrafted free agent by the Minnesota Vikings in 2017.
- » Spent the past offseason with the New Orleans Saints before being waived after training camp and was on the Saints' practice squad for the first four weeks of the season.
- In five seasons with the Vikings (2017-20), Philadelphia Eagles (2021) and Houston Texans (2021), Wilson appeared in 78 regular-season games with 27 starts and recorded 254 tackles (136 solo), eight sacks, four interceptions, nine passes 33 defensed, a forced fumble and two fumble recoveries
- » On special teams, Wilson posted 26 tackles, a forced fumble, a fumble recovery, a blocked punt and a blocked extra point.
  » Has appeared in four postseason games with two starts, recording 13 tackles (nine solo), a QB hit and a special teams tackle.

2022 SEASON: Has played in two games on special teams...Was signed by Green Bay off of the New Orleans Saints' practice squad on Oct. 4...Vs. N.Y. Giants (Oct. 9): Played on 13 special teams snaps in his Packers debut...Vs. N.Y. Jets (Oct. 16): Appeared on 17 special teams snaps and forced a 6-yard punt early in the second quarter after getting a piece of P Braden Mann's punt.

ERIC	WILSON	<b>I'S NFL RI</b>	EGU	LAF	R-SE	AS	ON	DE	FER	ISIV	E S	TA	TIS	ГІС	S											
							TAC	KLES	;			IN	TERC	EPT	101	IS						S	Г		MIS	SC
YEAR	TEAM	GP	GS	TK	S	Α	_		_	YDS	QBH	_		_	_	PD	FF	FR	TD	YDS	TK	-	FF	_		
2017	Vikings	16	0	0	0	0	0	0	0.0	0.0	0	0	0	0	0	0	0	0	0	0	8	5 3	1	0	0	0
2018	Vikings	16	4	32	23	9	4	18	2.0	13.0	5	0	0	0	0	0	0	0	0	0	10	8 2	0	0	0	0
2019	Vikings	16	6	57	32	25	6	28	3.0	24.0	5	0	0	0	0	0	0	0	0	0	5	4 1	0	1	0	0
2020	Vikings	16	15	121	62	59	8	36	3.0	14.5	9	3	23	16	0	8	1	2	0	7	1	01	0	0	0	0
2021	Eagles	7	2	43	18	25	1	3	0.0	0.0	1	1	7	7	0	1	0	0	0	0	0	00	0	0	0	0
2021	Texans	7	0	1	1	0	0	0	0.0	0.0	0	0	0	0	0	0	0	0	0	0	2	1	0	0	0	0
2021	TOTAL	14	2	44	19	25	1	3	0.0	0.0	1	1	7	7	0	1	0	0	0	0	2	1	0	0	0	0
2022	Packers	2	0	0	0	0	0	0	0.0	0.0	0	0	0	0	0	0	0	0	0	0	0	00	0	0	0	0
NFL TO	DTALS	80	27	254	136	118	19	85	8.0	51.5	20	4	30	16	0	9	1	2	0	7	26	18 8	1	1	0	0

#### RIC WILSON'S NFL POSTSEASON DEFENSIVE STATISTICS

				_		Т	ACKL	.ES			IN	ITERC	EPT		S	_		_			_	<b>S</b> 1			MI	SC
YEAR	TEAM	GP	GS	TK	S A	TFL	YDS	SK	YDS	QBH	NO	YDS	LG	TD	PD	FF	FR	TD	YDS	TK	S	Α	FF	FR	S	Α
2017	Vikings	2	0	0	00	0	0	0.0	0.0	0	0	0	0	0	0	0	0	0	0	1	0	1	0	0	0	0
2019	Vikings	2	2	13	94	0	0	0.0	0.0	1	0	0	0	0	0	0	0	0	0	0	0	0	0	0	0	0
NFL T	OTALS	4	2	13	94	0	0	0.0	0.0	1	0	0	0	0	0	0	0	0	0	1	0	1	0	0	0	0

#### SINGLE-GAME HIGHS: DEFENSIVE

Total Tackles	13 vs. Detroit Lions, Nov 08, 2020 12 vs. Chicago Bears, Dec 29, 2019
Solo Tackles	8 vs. Detroit Lions, Nov 08, 2020 7 vs. Chicago Bears, Dec 29, 2019 1 more at 7.
Sacks	2.0 vs. Oakland Raiders, Sep 22, 2019 1.0 at Seattle Seahawks, Oct 11, 2020 4 more at 1.0.
Passes Defensed	2 at New Orleans Saints, Dec 25, 2020 1 vs. Kansas City Chiefs, Oct 03, 2021 6 more at 1.
Forced Fumbles	1 vs. Green Bay Packers, Sep 13, 2020
Fumble Recoveries	1 at Green Bay Packers, Nov 01, 2020 1 vs. Atlanta Falcons, Oct 18, 2020
Tackles For Loss	3 at Detroit Lions, Dec 23, 2018 2 at Detroit Lions, Jan 03, 2021 3 more at 2.

#### Interceptions

Interception Return Yards

Special Teams Tackles

Special Teams Forced Fumbles Special Teams Fumble Recoveries 1 vs. Denver Broncos, Nov 17, 2019 Longest Opponent's Fumble Return 4 at Green Bay Packers, Nov 01, 2020

1 vs. Kansas City Chiefs, Oct 03, 2021 1 vs. Detroit Lions, Nov 08, 2020 ...2 more at 1. 16 vs. Detroit Lions, Nov 08. 2020

- 7 vs. Kansas City Chiefs, Oct 03, 2021 ...1 more at 7.
- 2 at Detroit Lions, Dec 23, 2018
- 2 at Philadelphia Eagles, Oct 07, 2018 .3 more at 2.
- 1 vs. Cincinnati Bengals, Dec 17, 2017
- 3 vs. Atlanta Falcons, Oct 18, 2020

C 2022 GREEN BAY PACKERS



Ht: 6-3 | Wt: 304 | Born: March 31, 1998 | NFL Games Played/Started: 5/0 | Acquired: D1b-22

#### AT A GLANCE

- » Played in 49 games with 25 starts in four years at Georgia, recording 113 tackles (49 solo), five sacks, 70 QB pressures, 12
- \*\* Earned second-team All-America honors from The Associated Press, first-team All-SEC recognition from the coaches and second-team AP All-SEC honors in 2021.

- second-team AP AI-SEC honors in 2021.
   Was part of a Georgia defense that ranked No. 1 in the country in 2021 in points allowed (10.2 ppg), the top mark posted since Alabama (8.2 ppg) in 2011, and helped the Bulldogs win their first national championship since 1980.
   Selected by the Packers as the second of two picks in the first round (No. 28 overall), teaming with LB Quay Walker (No. 22 overall) to mark the first time the Packers drafted two players in the first round from the same school.
   Attended Towers High School (Decatur, Ga.) and earned Class 3A all-state honors as a senior in 2016 from the Atlanta Journal-Constitution and the Georgia Sportswriters Association.

2022 SEASON: Has appeared in five games and has been inactive for one contest...Has recorded two tackles (one solo)...At Kinnesota (Sept. 11): Appeared on 12 snaps, recording an assisted tackle in his NFL debut. .Vs. Chicago (Sept. 13): Appeared on 22 snaps, recording an assisted tackle in his NFL debut. .Vs. Chicago (Sept. 13): Appeared on seven a defense and four on special teams..., **Xs. New England** (Oct. 2): Played four snaps on defense and recorded a solo tackle..., Vs. N.Y. Giants (Oct. 9): Inactive (guadrice)...Vs. N.Y. Jets (Oct. 16): Appeared on seven snaps on defense and three on special teams...

#### **DEVONTE WYATT'S NFL REGULAR-SEASON DEFENSIVE STATISTICS**

							_	T	ACKL	.ES			IN	ITERC	EPT		S						_	<b>S</b> 1	Г		MI	SC
YEAR	TEAM	(	GP	GS	ΤK	S	A	TFL	YDS	SK	YDS	QBH	NO	YDS	LG	TD	PD	FF	FR	TD	YDS	ΤK	S	Α	FF	FR	S	Α
2022	Packers		5	0	2	1	1	0	0	0.0	0.0	0	0	0	0	0	0	0	0	0	0	0	0	0	0	0	0	0
NFL TO	DTALS		5	0	2	1	1	0	0	0.0	0.0	0	0	0	0	0	0	0	0	0	0	0	0	0	0	0	0	0

#### SINGLE-GAME HIGHS: DEFENSIVE

Total Tackles 1 at Minnesota Vikings, Sep 11, 2022

DATE	OPPONENT	P/S	TK S A SK	YDS	INT	PD	FF	FR
09/11	at Vikings	Р	1010.0	0.0	0	0	0	0
09/18	Bears	Р	0000.0	0.0	0	0	0	0
09/25	at Buccaneers	Р	0000.0	0.0	0	0	0	0
10/02	Patriots	Р	1100.0	0.0	0	0	0	0
10/09	Giants		ON IN			LIST	Г	
10/16	Jets	Р	0.0 0.0	0.0	0	0	0	0
2022 T	OTALS	5-0	2110.0	0.0	0	0	0	0