

SEPTEMBER 8, 2024
REGULAR SEASON WEEK 1

SJAGUARS

AT =









JOHN DEVER | SENIOR VICE PRESIDENT AND CHIEF COMMUNICATIONS OFFICER | DEVERJ@NFL.JAGUARS.COM
AMANDA HOLT | SENIOR DIRECTOR OF FOOTBALL COMMUNICATIONS | HOLTAF@NFL.JAGUARS.COM
LYNDSAY ROSSMAN | DIRECTOR OF BUSINESS COMMUNICATIONS | ROSSMANL@NFL.JAGUARS.COM
DYLAN MORTON | DIRECTOR OF FOOTBALL COMMUNICATIONS | MORTOND@NFL.JAGUARS.COM
EMILY MEARS | PUBLIC RELATIONS COORDINATOR | MEARSE@NFL.JAGUARS.COM
JACOB LAMOTTA | PUBLIC RELATIONS ASSOCIATE | LAMOTTAJ@NFL.JAGUARS.COM

@JAGUARS | @JAGUARSPR | JAGUARS.COM



JACKSONVILLE JAGUARS AT MIAMI DOLPHINS / SEPTEMBER 8 / 1 P.M. ET



904 VISITS 305

The Jacksonville Jaguars kick off the 2024 regular season on the road against the intrastate-rival Miami Dolphins. Jacksonville and Miami have split their 10 regular-season meetings five apiece, with the Jaguars winning three of the last four contests dating back to Sept. 20, 2015. They also met once in the AFC Divisional Round on Jan. 15, 2000, when Jacksonville defeated Miami, 62-7, for the largest margin of victory (55 points) in playoff history since the 1970 NFL-AFL merger.

Most recently, the Jaguars took down the Dolphins, 23-20, on Oct. 17, 2021 in London's Tottenham Hotspur Stadium. **QB Trevor Lawrence** went 25-for-41 for 319 yards and one touchdown in the comeback win for his first victory as a Jaguar.

"It is a great test. This is what you want, though. You want to compete against the best, and sure, preseason is one thing, but now it's the regular season and you're going to get everybody's best," Head Coach Doug Pederson said of Sunday's matchup against Miami. "We're going to put our best foot forward, so great opportunity for our guys, for our defense and for our team to compete this coming weekend."

A win on Sunday would improve Coach Pederson's overall record in season openers to 6-2 and 2-1 while at the helm in Jacksonville.



2024 TEAM CAPTAINS

The Jaguars announced five team captains as voted by the players for the 2024 season: P Logan Cooke, TE Evan Engram, DE Josh Hines-Allen, QB Trevor Lawrence and LB Foye Oluokun. 2024 marks Lawrence's fourth consecutive season being named a captain since being drafted first overall in 2021.



2024 PRESEASON SCHEDULE			
Date Opponent Result			
Sat., Aug. 10	W, 26-13		
Sat., Aug. 17 Tampa Bay Buccaneers		W, 20-7	
Fri., Aug. 23	at Atlanta Falcons	W, 31-0	

2024 REGULAR SEASON SCHEDULE			
Date	Opponent	Time (TV)	
Sun., Sept. 8	at Miami Dolphins	1 p.m. (CBS)	
Sun., Sept. 15	Cleveland Browns	1 p.m. (CBS)	
Mon., Sept. 23	at Buffalo Bills	7:30 p.m. (ESPN)	
Sun., Sept. 29	at Houston Texans	1 p.m. (CBS)	
Sun., Oct. 6	Indianapolis Colts	1 p.m. (CBS)	
Sun., Oct. 13	at Chicago Bears (London)	9:30 a.m. (NFLN)	
Sun., Oct. 20	Sun., Oct. 20 New England Patriots (London)		
Sun., Oct. 27	Green Bay Packers	1 p.m. (FOX)	
Sun., Nov. 3	at Philadelphia Eagles	8:20 p.m. (NBC)	
Sun., Nov. 10	Minnesota Vikings	1 p.m. (FOX)	
Sun., Nov. 17	at Detroit Lions	1 p.m. (CBS)	
	BYE		
Sun., Dec. 1	Houston Texans	1 p.m. (FOX)	
Sun., Dec. 8	at Tennessee Titans	1 p.m. (CBS)	
Sun., Dec. 15	New York Jets	1 p.m. (FOX)	
Sun., Dec. 22	at Las Vegas Raiders	4:25 p.m. (CBS)	
Sun., Dec. 29	Tennessee Titans	1 p.m. (CBS)	
TBD	at Indianapolis Colts	TBD	

RRNANCASI



Kevin Harlan (Play-by-Play)



Trent Green (Analyst)



Melanie Collins (Sideline Reporter)





Frank Frangie (Play-by-Play)



Jeff Lageman (Analyst)



Tony Boselli (Analyst)



Bucky Brooks (Field Analyst)

JAGUARS INFORMATION

WEEK 1 MEDIA SCHEDULE

TUESDAY, SEPTEMBER 3

PLAYERS DAY OFF - NO MEDIA AVAILABILITY

WEDNESDAY, SEPTEMBER 4

10:35 a.m.: Head Coach Doug Pederson available in the media workroom

12:20 p.m.: QB Trevor Lawrence available in the media workroom

1:10 - 1:30 p.m.: Practice open to media 3:15 p.m. - 4 p.m.: Open locker room

THURSDAY, SEPTEMBER 5

11:45 a.m.: Offensive Coordinator Press Taylor and Defensive Coordinator Ryan Nielsen available in the media workroom 12:25 – 1:10 p.m.: Open locker room

1:10 - 1:30 p.m.: Practice open to media

FRIDAY, SEPTEMBER 6

10:30 a.m.: Head Coach Doug Pederson available in the media

workroom

11:45 - 12 p.m.: Practice open to media 12:50 - 1:35 p.m.: Open locker room

SATURDAY, SEPTEMBER 7

NO MEDIA AVAILABILITY

SUNDAY, SEPTEMBER 8

1 p.m.: Kickoff at Miami (CBS)

JAGUARS COMMUNICATIONS STAFF



John Dever Sr. Vice President and Chief Communications Officer



Amanda Holt Sr. Director of Football Communications



Lyndsay Rossman Director of Business Communications



Dylan Morton Director of Fooball Communications



Emily Mears Public Relations Coordinator



Jacob LaMotta Public Relations Associate

PRONUNCIATION GUIDE

Yasir Abdullah
Devin Duvernay
Travis Etienne Jr.
Luke Farrell
Javon Foster
DaVon Hamilton
Ross Matiscik
Chad Muma
Foyesade Oluokun
Esezi Otomewo
Brandon Scherff
Travon Walker
Andrew Wingard

YA-seer D00-ver-nay ETN FAIR-ull juh-von DUH-von MATTA-sick M00-ma

Foy-eh-sa-day oh-LOU-a-kin eh-SAY-zee oh-TOE-may-woh

SCHER-eff TRAY-von WING-urd

JAGUARS-DOLPHINS SERIES

Head Coach: Mike McDaniel (Since 2022 · 20-14 · .588) Stadium: Hard Rock Stadium (Since 1987 · 65,798)

Regular-Season Series: 5-5 (.500) Home Record: 3-4 (.429)
Postseason Series: 1-0 (1.00) Road Record: 2-1 (.666)

Date	Location	Result	Attendance
Oct. 17, 2021	London	W, 23-20	60,784
Sept. 24, 2020	Jacksonville	L, 31-13	16,563
Dec. 23, 2018	Miami	W, 17-7	65,798
Sept. 20, 2015	Jacksonville	W, 23-20	65,443
Oct. 26, 2014	Jacksonville	L, 27-13	65,633
Dec. 16, 2012	Miami	L, 24-3	53,667
Dec. 13, 2009	Jacksonville	L, 14-10	60,457
Dec. 3, 2006	Miami	W, 24-10	77,500
Oct. 12, 2003	Jacksonville	L, 24-10	66,437
Jan. 15, 2000	Jacksonville	W, 62-7 (Div.)	75,173
Oct. 12, 1998	Jacksonville	W, 28-21	74,051

NUMBERS TO KNOW

22,075

The Jaguars will travel the eleventh-most miles in the NFL during the 18-week regular season, logging **22,075** miles and 20 time zone changes.

327

The Jaguars' trip to Miami for the season opener will be their shortest road trip of the season at just **327** miles.

62

On Jan. 15, 2000, Jacksonville defeated the Dolphins, 62-7, in the AFC Divisional Round. The Jaguars' **62** points are the most scored in a postseason game in the Super Bowl era (since the 1966 season).

25.9

According to Spotrac, the Jaguars enter the 2024 regular season as the fifth-youngest team in the NFL with an average age of **25.9**. The Dolphins are the oldest with an average age of 27.3.



QB Trevor Lawrence got the **first** win of his NFL career the last time the Jaguars and Dolphins played on Oct. 17, 2021. K Matthew Wright booted a 53-yard field goal, made possible by Lawrence's **first** ever game-winning drive, as time expired to secure a 23-20 victory.

JAGUARS REGULAR-SEASON RECORDS

Overall Record: 198-269 Home Record: 119-115 Away Record: 79-154

Record Under Head Coach Doug Pederson: 18-16

Record in September: 43-57 Record in Season Openers: 15-14

Record in Season Openers as Away Team: 7-7

MEDIA SITE

The Jaguars' media website is NFLOMG.com. For customized access to the NFLOMG site, please utilize the username "jaguarsmedia" with the password "jaguarsmedia."



KICKOFF WEEKEND

WEEK 1 INDIVIDUAL RECORDS			
<u>Category</u>	<u>Player</u>	<u>Number</u>	<u>Game</u>
Pass Attempts	Trevor Lawrence	51	9/12/21 at HOU
Passing Yards	Trevor Lawrence	332	9/12/21 at HOU
Passing TDs	Four Players (last: Trevor Lawrence)	3	last: 9/12/21 at HOU
Rush Attempts	Leonard Fournette James Stewart	26 26	9/10/17 at HOU 9/6/98 at CHI
Rushing Yards	James Stewart	115	9/6/98 at CHI
Receptions	Keenan McCardell Jimmy Smith	9 9	9/3/00 at CLE 9/6/98 at CHI
Receiving Yards	DJ Chark Jr.	146	9/8/19 vs. K.C.
Receiving TDs	Jimmy Smith Allen Hurns Marcedes Lewis	2 2 2	Three times 9/7/14 at PHI 9/12/10 vs. DEN
Tackles	Myles Jack	14	9/10/17 at HOU
Sacks	Calais Campbell	4.0	9/10/17 at HOU
INTs	Aaron Beasley Deon Figures	2 2	9/12/99 vs. S.F. 8/31/97 at BAL

Bold indicates current player

KICKOFF WEEKEND RESULTS

The Jaguars are 15-14 in season openers. This is the first Kickoff Weekend meeting between the Jaguars and Dolphins. The Jaguars are 2-1 on the road against Miami. The overall series is tied at 5-5.

KICKOFF WEEKEND RESULTS

DATE	OPP.	RESULT	FINAL W-L
9/10/23	Indianapolis	W, 31-21	9-8
9/11/22	at Washington	L, 28-22	9-8
9/12/21	Houston	L, 37-21	3-14
9/13/20	Indianapolis	W, 27-20	1-15
9/8/19	Kansas City	L, 26-40	6-10
9/8/18	at N.Y. Giants	W, 20-15	5-11
9/10/17	at Houston	W, 29-7	10-6
9/11/16	Green Bay	L, 23-27	3-13
9/13/15	Carolina	L, 9-20	5-11
9/7/14	at Philadelphia	L, 17-34	3-13
9/8/13	Kansas City	L, 2-28	4-12
9/9/12	at Minnesota	L, 23-26	2-14
9/11/11	Tennessee	W, 16-14	5-11
9/12/10	Denver	W, 24-17	8-8
9/13/09	at Indianapolis	L, 12-14	7-9
9/7/08	Tennessee	L, 10-17	5-11
9/9/07	Tennessee	L, 10-13	11-5
9/10/06	Dallas	W, 24-17	8-8
9/11/05	Seattle	W, 26-14	12-4
9/12/04	at Buffalo	W, 13-10	9-7
9/7/03	at Carolina	L, 23-24	5-11
9/8/02	Indianapolis	L, 25-28	6-10
9/9/01	Pittsburgh	W, 21-3	6-10
9/3/00	at Cleveland	W, 27-7	7-9
9/12/99	San Francisco	W, 41-3	14-2
9/6/98	at Chicago	W, 24-23	11-5
8/31/97	at Baltimore	W, 28-27	11-5
9/1/96	Pittsburgh	W, 24-9	9-7
9/3/95	Houston	L, 3-10	4-12

WEEK 1 TEAM RECORDS				
Category	<u>Number</u>	<u>Game</u>		
Points	41	9/12/99 vs. S.F.		
Points Allowed	3 3	9/9/01 vs. PIT 9/12/99 vs. S.F.		
Margin of Victory	38	9/12/99 vs. S.F.		
Points Combined	66 (L, 26-40)	9/8/19 vs. K.C.		
Time of Possession	39:38	9/11/11 vs. TEN		
Total Yards	428	9/8/19 vs. K.C.		
Total Net Yards Allowed	187	9/1/96 vs. PIT		
Passing Yards	347	9/12/19 vs. K.C.		
Passes Completed	28	9/12/21at H0U		
Passing Touchdowns	3 3	9/12/10 vs. DEN 9/9/01 vs. PIT		
Rushing Yards	163	9/11/11 vs. TEN		
Rushing Attempts	47	9/11/11 vs. TEN		
Rushing Touchdowns	2 2 2 2	9/10/23 vs. IND 9/10/17 vs. DAL 9/12/99 at CLE 8/31/97 at BAL		
Passing Yards Allowed	68	9/9/07 vs. TEN		
Rushing Yards Allowed	43	9/11/11 vs. TEN		
INTs	3 3 3	9/10/06 vs. DAL 9/12/99 vs. S.F. 8/31/97 at BAL		
Sacks	10.0	9/10/17 at HOU		
Takeaways	5 5	9/11/05 vs. SEA 9/12/99 vs. S.F.		



RB Travis Etienne Jr. (above) and **RB Tank Bigsby** (below) each scored a rushing touchdown in a 31-21 victory at Indianapolis in last season's opener. This marked the fourth time the Jaguars have scored a team-record two rushing touchdowns in a Week 1 contest.





WHAT TO WATCH FOR

QB TREVOR LAWRENCE

- Aims for 4,000 passing yards this season to become the fifth player in NFL history to achieve this feat in three of their first four seasons. He would join QB Dan Marino, QB Peyton Manning, QB Patrick Mahomes and QB Justin Herbert.
- Needs at least 3,500 passing yards this season to join QB Peyton Manning as the only other quarterback to accomplish this feat in each of his first four seasons.
- Aims for 350 completions this season to become the first player in NFL history to record 350 completions in each of his first four seasons.
- Aims for his third consecutive season with at least 25 offensive touchdowns. He is one of six quarterbacks to have an active streak of at least 25 total touchdowns in the past two seasons.
- Needs 230 yards to achieve 12,000 career passing yards.
- Needs 36 yards to reach 1,000 career rushing yards.
- Needs one rushing touchdown to rank 10th in franchise history with 12 career rushing touchdowns, passing RB Natrone Means (11)
- Needs three rushing touchdowns to tie QB Mark Brunell for the second-most rushing touchdowns by a quarterback in franchise history.



TE EVAN ENGRAM

- Aims to record at least 40 receptions this season to join TE
 Jeremy Shockey as the only two tight ends in NFL history to
 accomplish this feat in each of their first eight seasons.
- Aims for third consecutive season of at least 70 receptions. If he accomplishes this feat he will become the ninth tight end in NFL history to record at least 70 receptions in three consecutive seasons.
- Needs five receptions to record the third-most by a tight end in franchise history, passing TE Pete Mitchell (191).
- Aims for his second consecutive season with 100 receptions to become the first tight end in NFL history to accomplish this feat and the second tight end to have multiple seasons with at least 100 receptions, joining TE Travis Kelce.
- Needs three receptions to rank ninth in franchise history (190), passing WR Reggie Williams (189) and WR Allen Hurns (189).
- Needs five receptions to rank eighth in franchise history (192), passing TE Pete Mitchell (191).
- Needs 86 receiving yards to set a franchise record for most receiving yards by a tight end in Week 1.
- Aims for third consecutive season of 460 yards after catch, joining TE Travis Kelce as the only other tight end to record at least 460 yards after catch in three consecutive seasons.
- · This week marks his 100th career game.

RB TRAVIS ETIENNE JR.

- Needs 45 rushing yards to move into sixth in franchise history (2,178), passing RB James Robinson (2,177).
- Needs 75 scrimmage yards to achieve 3,000 career yards.
- Needs 62 receiving yards to have the fifth-most receiving yards among running backs in franchise history, passing RB James Stewart (853).
- Needs **seven receptions** to reach 100 career receptions.
- Needs nine rushing first downs to total 114 in his career, which ranks eighth in franchise history passing RB James Robinson (113).
- Needs two rushing touchdowns to tie for the fifth-most in franchise history (18), passing QB David Garrard (17) and RB Leonard Fournette (17).
- Aims for his third consecutive season with at least 1,400+ scrimmage yards. He and RB Christian McCaffrey are the only running backs in the NFL with an active streak of 1,400+ scrimmage yards, both recorded during the 2022-23 seasons.
- Aims for his third consecutive season with at least 50 rushing first downs. He is one-of-four running backs in the NFL to have an active streak of at least 50 rushing first downs, joining RB Derrick Henry, RB Saquon Barkley and RB Christian McCaffrey.



WR GABE DAVIS

- Needs three receiving touchdowns to achieve 30 career touchdowns.
- Needs 270 receiving yards to achieve 3,000 career receiving yards.
- Aims for his fifth consecutive season with at least 10 receptions
 of 20+ yards. He is one-of-seven receivers with an active streak
 of at least 10 receptions of 20+ yards in each of their first four
 seasons.

WR CHRISTIAN KIRK

- Needs 105 receiving yards to achieve 2,000 yards as a Jaguar.
- Needs 203 receiving yards to achieve 5,000 career receiving vards.
- Aims for fourth consecutive season with at least 11 receptions of 25+ yards. He is one-of-four players that have active streaks of at least 11 receptions of 25+ yards, joining WR Justin Jefferson (4), WR Mike Evans (3) and WR CeeDee Lamb (3).
- Needs 50 receptions this season to have the fourth-most receptions in franchise history among receivers (191).
- Needs nine receiving touchdowns to have the fifth-most receiving touchdowns in franchise history among receivers (19).

WR BRIAN THOMAS JR.

- Needs 110 receiving yards to set the Week 1 rookie franchise record.
- Needs **eight receptions** to set the Week 1 rookie franchise record.
- Needs nine receptions in a single-game to set the rookie franchise record among wide receivers.



WHAT TO WATCH FOR

DE JOSH HINES-ALLEN

- Needs 11.0 sacks to set the record for the most in franchise history (56.0), passing DE Tony Brackens (55.0).
- Aims for his third consecutive season with at least 60 quarterback pressures. He is one-of-seven NFL players with an active streak of at least two consecutive seasons with 60 quarterback pressures (according to NextGen Stats).
- Needs six forced fumbles this season to have the second-most in franchise history, passing DE Yannick Ngakoue (14).
- Aims for his 20th consecutive game with at least two quarterback pressures. He has the second-longest active streak in the NFL, behind DE Myles Garrett (34).
- Aims for his third consecutive season with at least 2.0 strip sacks. He is one-of-eight players in the NFL with an active streak of at least 2.0 strips sacks in consecutive seasons.
- Aims for his fourth consecutive season with at least 11 tackles for loss. He is one-of-seven players who have an active streak of at least three consecutive seasons with 11 tackles for loss.
- Aims for his second consecutive season with at least 10.0 sacks in the second half (10.5, 2023). If he accomplishes this feat he would join DL Aaron Donald (2018-19) and LB Jason Gildon (2000-01) as the only players since 2000 to record consecutive seasons with 10.0 sacks in the second half.



DE TRAVON WALKER

- Aims for his fifth consecutive game with at least 1.0 sack dating back to Week 15 of the 2023 season. He is tied with DE Alex Wright for the second-longest active streak in the NFL.
- Aims for his 15th consecutive game with at least **two quarterback pressures** (via NextGen Stats). He currently holds the sixth-longest active streak in the NFL.
- Needs 7.0 sacks to record the second most in franchise history (21.0) within a players' first three seasons, passing DE Josh Hines-Allen (20.5).
- Aims for his second consecutive season with 10.0 sacks. If he accomplishes this feat he will be the first player in franchise history to record at least 10.0 sacks in back-to-back seasons within their first three years in the NFL.

CB TYSON CAMPBELL

 Needs three interceptions to tie CB Jalen Ramsey and LB Telvin Smith Sr. for the sixth-most in franchise history (nine).

LB FOYE OLUOKUN

- Needs 181 tackles to achieve 1,000 career tackles.
- Needs 155 tackles to rank sixth-most in franchise history, he currently ranks 12th with 357 total tackles.
- Aims for his fourth consecutive season with at least 170 tackles, he is the only player since 2000 to record 170 tackles in three consecutive seasons.
- Aims for his fourth consecutive season of 100 solo tackles.
 He is the only player in the NFL with an active streak of three
 consecutive seasons with 100 solo tackles and will be one-offour players with four consecutive seasons if he accomplishes
 this feat.



S ANDRE CISCO

- Aims for his third consecutive season with at least three interceptions. He is one of six safeties to have an active streak of at least three interceptions in two consecutive seasons.
- Needs two interceptions to rank second-most among safeties in franchise history (nine) and eight to set the franchise record among safeties (15).
- Aims for his third consecutive season with at least five passes defensed. If he accomplishes this feat, he will become the second safety in franchise history to record at least five passes defensed in three consecutive seasons, joining S Donovin Darius (2000-04).

P LOGAN COOKE

- Aims for his seventh consecutive season with at least 11 punts inside the 10-yard line. He is one-of-four players to record six consecutive seasons of at least 11 punts inside the 10-yard line since 2000.
- Aims for his fourth consecutive season with at least 24 punts inside the 20 yard line.
- Aims for his sixth consecutive season with a 43.0 yard net punt average. His five consecutive seasons currently leads the NFL and his career 43.3 net punting average ranks first in NFL history.



EVERBANK STADIUM

EVERBANK STADIUM



The structure currently known as EverBank Stadium has been home to the Jacksonville Jaguars for nearly 30 years. Following the construction of the facility on the previous site of the city's Gator Bowl, the stadium, then known as Jacksonville Municipal Stadium, debuted in time for the team's inaugural preseason game on Aug. 18, 1995.

Jacksonville-based EverBank became the naming rights partner with the Jaguars when the stadium was named EverBank Field from 2010 through the 2017 season, changing to TIAA Bank Field in 2018 following a merger between the two banks that year. In 2023, the EverBank name returned with the EverBank Stadium name, bringing with it the tradition of partnership, reliability and trust, as the bank transitions to new ownership and renews its long-standing commitment to provide a financial advantage to all its nationwide consumer and commercial clients.


Throughout it all, Jaguars fans embraced "The Bank," a nickname that not only the fans but the team itself adopted. With EverBank returning to the stadium's title, "The Bank" will solidify its place in the Jaguars' tradition.

LARGER THAN LIFE

EverBank Stadium is the proud home of the world's largest outdoor in-stadium video boards, which made their debut in 2014. Each 362 feet wide and 60 feet high, the two massive end zone displays are wider than the length of a football field and turned on their sides would be taller than the Statue of Liberty. The video boards feature 13mm HD pixel spacing and can show any combination of live action, instant replays, vivid graphics, colorful animations, up-to-the-minute statistics, scoring information and sponsor advertisements. The wide-angle viewing capability provides fans with a clear view of the displays from any seat in the stadium.

JUST KEEP SWIMMING

Perhaps no feature at EverBank Stadium is more well-known than the two Tropical Smoothie Café Spas located on the top deck in the north end zone. Constructed in 2014, the two swim spas are still one-of-a-kind around the NFL and allow locals and visitors alike to cool off in the hot Florida sun. Guests can lounge in shaded cabanas in between dips in the pool and enjoy full concierge service. They can also join the party in the center of the Farah & Farah Fan Deck at EverBank Stadium. It's one of the biggest party scenes on game day as it's open to any ticketed guest in the stadium, regardless of seat location.



STADIUM OF THE FUTURE

STADIUM OF THE FUTURE



"By your vote, we have scored a touchdown."

These eight words were proclaimed on the evening of June 25, 2024, by Jacksonville City Council President Ron Salem upon approval of the \$1.4 billion Stadium of the Future deal presented by the Jacksonville Jaguars and the City of Jacksonville. The historic vote prompted an immediate standing ovation as the future of football in Jacksonville took a significant step forward.

By partnering on a renovation of the aging city-owned stadium, the Jaguars committed to developing an innovative facility worthy of Jacksonville's position as a world-class city. It would do so by serving Jacksonville and its people as the all-important hub for sports, entertainment and community connection.

The process toward designing a new stadium began with identifying both key issues with the aging facility and the enhancements necessary to consistently attract and retain more events to downtown Jacksonville.



To this end, the Jaguars conducted surveys and gathered feedback from key stakeholders including Jaguars fans, the City of Jacksonville, ASM (the current stadium management company), the athletic departments at the universities of Florida and Georgia, TaxSlayer Gator Bowl leadership, and prominent concert promoters, who manage and schedule where major stadium concerts are held throughout the year. Equipped with this valuable third-party input, the design was finalized to best position the stadium to attract NFL and non-NFL events to Jacksonville and ensure a comfortable experience for all stadium patrons.

The Jaguars selected renowned architect, HOK, to collaborate on turning concepts into more definitive renovation plans. In addition to HOK's Sports + Recreation + Entertainment practice, the project team includes Impact Development and Management as the owner's representative, with AECOM Hunt and Barton Malow serving in the role of preconstruction manager.





STADIUM OF THE FUTURE

DESIGN HIGHLIGHTS

The key design features that stadium patrons would look forward to in the new facility include:

- · A subtropical Floridian nature park available for visitors and residents year-round to the elevated midlevel of the stadium on event days
- · Next generation transparent protective canopy providing sun, wind and rain protection, reducing heat retention by 70-plus percent
- Concourses that extend 360-degrees, four times wider than existing spaces, providing for convenient and safer movement of patrons attending sports, entertainment and special events
- Flexible seating capacity from more than 63,000 to expand up to 71,500 to accommodate a range of professional and college sports, concerts and special events
- A transformative environment creating distinctive event experiences through lighting and digital technology
- Skyline and river views from lookout decks under a fritted roof membrane, which also introduce dispersed ambient light throughout the stadium interior
- · Increased seating options, including premium offerings from field to sky
- · First-class interactive social bars, local food options and retail venues in communal spaces for all customers

TIMELINE

Following a vote among NFL owners in October, the Stadium renovations would begin in early 2025, with a target completion date of August 2028.

- October 2024: NFL owners' vote
- February 2025: Construction begins
- Jaguars' 2025 season: Jaguars play at EverBank Stadium with 60,000+ capacity
- Jaguars' 2026 season: Jaguars play at EverBank Stadium at a reduced capacity (approx. 43,500)
- Jaguars' 2027 season: Jaguars play one season away from Jacksonville (Location: TBD)
- August 2028: Stadium of the Future opens









MILLER ELECTRIC CENTER

MILLER ELECTRIC CENTER

On July 18, 2024, the Jaguars celebrated the one-year anniversary of the grand opening of the Miller Electric Center, a state-of-the-art 125,000 square-foot facility that serves as home to the team's football operations. A public-private partnership between the Jaguars and the City of Jacksonville, the Miller Electric Center includes locker rooms, training and medical facilities, office space and a draft room. It is home to two full-size grass practice fields and one indoor field, along with shaded public viewing stands, concession areas and a team store.



MILLER ELECTRIC CENTER

POWERING PERFORMANCE

"Today is another example of vision becoming reality in Jacksonville," said Jaguars Owner Shad Khan at the grand opening celebration a year ago. "But what makes this particularly gratifying is the vision certainly wasn't mine alone. Our community, our city leadership, our football team and Miller Electric – everyone had the same vision and belief that we can do amazing things in Jacksonville. The best is still to come!"

- •The dining hall is over **5,000** square feet in size and feeds players, coaches and staff three meals and two snacks every day. The facility has a full-service kitchen, a gas-fired pizza oven with a teal brick dome and features multiple self-serve and buffet stations.
- •The team meeting room features auditorium seating for **153** with cushioned recliners. The room is designed with a video screen just over 23 feet wide and 13 feet high for watching film and other presentations.
- •The Dream Finders Homes Locker Room includes **91** individual lockers allowing the full offseason camp roster to fit inside one space. It also features a sauna and steam room alongside showers and restrooms.
- •The player lounge includes couches and recliners, televisions, a two-seat barbershop, ping pong table and a Full Swing golf simulator bay.
- •The Miller Electric Center weight room is **9,420** sq. ft. with an additional **1,910** sq. ft. upper cardio deck. There are **14**-custom designed teal and black, Jaguars-branded weightlifting racks.
- •The indoor field features **two** hanging goals posts and two scoreboards. The ceiling height offers **71** feet of clearance. The two outdoor practice fields include **144,000** square feet of natural hybrid Bermuda grass.
- •The Miller Electric Center training room has 12 treatment tables and six taping tables as well as two full-size medical examination rooms and three in-ground hydrotherapy pools.
- •A full recovery room offers players **eight** zero gravity massage chairs, **one** cryotherapy chamber, **one** float tank and **two** LED beds.
- •There are **2,090** seats in the fully-shaded grandstand, which features **nine** overhead fans for circulation and an overhead speaker system.
- •There are **two** permanent concession stands and the fan plaza has permanent restrooms, both men's, women's and a family restroom.
- •A **900** sq. ft. Fanatics pro shop is open for every training camp practice, Fridays on home game weeks, and during all home games.









JAGUARS IN THE COMMUNITY

GRIDIRON GALS FLAG FOOTBALL GAME

In a role reversal, Jaguars' coaches and players were on the sidelines cheering on their significant others to raise money and awareness for breast cancer through a flag football game held Aug. 25 following a friends and family barbeque for the team and football staff. Prior to the game, Brielle Nielsen, wife of Defensive Coordinator Ryan Nielsen, and Maura Shuey, wife of Outside Linebackers Coach Bill Shuey, kicked off the event with excitement about the inaugural event and stories of their own cancer journeys.

The teams, Teal and Pink, played impressively for the spectating crowd of family and friends. In the end, Team Teal came out on top, winning 19-6.





WHATABURGER GAME/PLAYER/COACH OF THE WEEK RETURNS

The northeast Florida high school athletes represent not only the future of football, but the future leaders in the community. The Jacksonville Jaguars support high school athletes with training camps, NFL resources, one-of-a-kind learning experiences and program grants. The team also recognizes area high school boys football Friday night games on 'Friday Night Blitz' in partnership with Action News Jax. Each week during the high school football season one head coach from the Game of the Week is chosen as the Whataburger Coach of the Week. A Player of the Week is also voted upon. Game of the Week spans the entire duration of area boys high school football — from late August through Halloween.

Additionally, at the end of the season an All PREP Top 25 team is selected and honored, plus a Coach of the Year and Player of the Year. To learn more, visit https://www.jaguars.com/community/prep/high-school.





HC DOUG PEDERSON & GM TRENT BAALKE



DOUG PEDERSON HEAD COACH

The Jacksonville Jaguars hired two-time Super Bowl champion and former NFL quarterback Doug Pederson as head coach on Feb. 3, 2022.

In his first two seasons leading the Jaguars, Jacksonville produced a winning record in back-to-back seasons for the first time since 2004-05. In 2023, the team finished 9-8 and second in the AFC South. DE Josh Allen (17.5) and DE Travon Walker (10.0) led the Jaguars in sacks in 2023. Their 27.5 combined sacks were the most among any duo in the NFL. QB Trevor Lawrence recorded 4,016 passing yards, while WR Calvin Ridley posted 1,016 receiving yards and RB Travis Etienne Jr. recorded 1,008 rushing yards. This marked the first time in franchise history Jacksonville had a 4,000-yard passer, 1,000-yard receiver and 1,000-yard rusher in consecutive seasons.

In Pederson's first year as head coach of the Jaguars, he led the team to its first AFC South title and first playoff appearance since 2017. The Jaguars ranked first in the NFL in win differential from the 2021 to 2022 season and also became just the third team since 1970 to draft first overall and win their division the following season. Pederson was named the NFL 101 AFC Coach of the Year and was one of three finalists for AP NFL Coach of the Year.

Pederson, 56, joined the Jaguars after most recently spending five seasons as the head coach (2016-20) of the Philadelphia Eagles, compiling a 46-39-1 record during the regular season and postseason. During his time in Philadelphia, the Eagles made the postseason in three consecutive seasons (2017-19) and won two NFC East titles (2017 and 2019). In 2017, Pederson led the Eagles to their first-ever Super Bowl Championship in Super Bowl LII with a 41-33 victory against the Patriots.

In 2019, the Eagles claimed their second NFC East division title in Pederson's tenure. Philadelphia made their third straight playoff appearance, posting four consecutive wins against divisional opponents to close the season. The team had six players earn Pro Bowl nods and finished in the top half of the NFL in both points per game and points allowed per game.

In 2018, the Eagles offense ranked fifth in completions (422), eighth in passing yards (4,524) and eighth in passing yards per game (282.8) while Pederson's defense ranked seventh in rushing defense (1,551), tied for eighth in sacks (44), eighth in first downs allowed (308) and ninth in touchdowns allowed (37).

Pederson directed a historic campaign in 2017, as Philadelphia finished the regular season with a franchise-record-tying 13 wins, earned an NFC East title and the No. 1 seed in the NFC and delivered the first Super Bowl championship in Eagles history. Pederson became the eighth head coach in NFL history to win the Super Bowl in his first two seasons with a team and seventh to win the Super Bowl in his first playoff appearance.

As a first-year head coach in 2016, Pederson and the Eagles finished with a 7-9 record while Wentz set Eagles rookie records in passing yards (3,782), completions (379) and passing touchdowns (16). Prior to arriving in Philadelphia, Pederson served as the offensive coordinator of the Kansas City Chiefs from 2013-15, helping the team post a 31-17 regular season record over three seasons.

Before joining Kansas City, Pederson coached the quarterbacks in Philadelphia from 2011-12. In his first year in that role, Pederson saw QB Michael Vick become the second quarterback in NFL history to top the 3,000-yard passing and 500-yard rushing plateaus in consecutive seasons. Pederson began his pro coaching career as offensive quality control coach with the Eagles from 2009-10.

A 12-year NFL veteran, Pederson played quarterback for the Green Bay Packers, Miami Dolphins, Philadelphia Eagles and Cleveland Browns after originally being signed by the Dolphins as an undrafted rookie in 1991. Pederson played for Green Bay from 1996-98 and 2001-04 and was part of Packer teams that won Super Bowl XXXI, two NFC Championships (1996 and 1997) and six division titles.

Pederson and his wife Jeannie have three sons: Drew and his wife AnnMarie (the couple have one son, Lincoln); Josh and his wife Ryan (the couple has two sons, Brodie and Baylor); and Joel, who is a recent graduate of Clemson University.

TRENT BAALKE GENERAL MANAGER



Trent Baalke was hired as the Jaguars general manager on Jan. 21, 2021. He originally joined the Jaguars in Feb. 2020 as the team's director of player personnel before being named the interim general manager on Nov. 29, 2020.

In the 2024 draft, Baalke and the Jaguars selected WR Brian Thomas Jr. with the No. 23 overall pick. He only conducted one trade over the three-day draft, sending the No. 17 overall selection to the Minnesota Vikings for the No. 23 and 167 selections – and third- and fourth-round selections in the 2025 NFL Draft.

Baalke and the Jaguars selected a franchise-record 13 players in the 2023 draft, including OL Anton Harrison with the No. 27 overall pick. Thanks to four trades triggered by Baalke, Jacksonville selected a franchise-record 10 players on day three of the NFL Draft. In Nov. 2022, Baalke engineered a trade with the Atlanta Falcons for Wide Receiver Calvin Ridley.

In the 2022 draft, Baalke and the Jaguars selected DE Travon Walker as the number one overall pick. He subsequently led the Jaguars in reaching deals with an accomplished free agent class, including TE Evan Engram, WR Zay Jones, WR Christian Kirk, LB Foye Oluokun, OL Brandon Scherff, and CB Darious Williams. Baalke's free-agent haul helped establish a culture in Jacksonville that withstood a 3-7 start before rebounding to win the AFC South (9-8) and defeat the Chargers in one of the greatest comebacks in NFL postseason history.

Engram went on to set the franchise record in receptions and yards for a tight end. Jones recorded a personal mark for receptions (82) in a single season and, likewise, Kirk set personal highs in receptions (84) and touchdowns (8), as they helped take Jacksonville's offense to a new level. Oluokun and Scherff were both voted as captains for the 2022 season, and Williams provided vital veteran leadership for a defense that finished first in the league in passes defensed with 95.

In his first draft as general manager in Jacksonville, Baalke and the Jaguars selected QB Trevor Lawrence with the first overall selection of the 2021 draft. With the pick, Lawrence became the first No. 1 overall selection made by both Baalke and the Jaguars. The Clemson product set rookie franchise records in both completions (359) and passing yards (3,641) in his inaugural season with the Jaguars. Second-round selection CB Tyson Campbell finished his rookie season with 10 passes defensed, good for fifth all-time among rookies in franchise history.

Prior to arriving in Jacksonville, Baalke spent 12 seasons with the San Francisco 49ers, ascending to general manager (2011-16) after stints as western region scout (2005-07); director of player personnel (2008-09); and vice president of player personnel (2010) to. He was named Executive of the Year following the 2011 season by the Pro Football Writers of America and Pro Football Weekly after transforming a 6-10 team into a 13-3 team in his first season as general manager with San Francisco.

During Baalke's tenure in the Bay Area, the 49ers appeared in three consecutive NFC Championship games (2011-13) and Super Bowl XLVII, while tallying a 5-3 postseason record. After Baalke began overseeing all player acquisitions in 2010, six acquired players accounted for nine All-Pro selections, while eight of those players earned Pro Bowl honors. Overall, the 49ers produced 24 All-Pro selections and 35 Pro Bowl nods from 2010-16.

He previously spent four years with Washington's scouting staff, serving as the college scouting coordinator in his final season. From 2001-03, he was a national scout. Baalke began his NFL career as a personnel scout with the New York Jets from 1998-2000.

Prior to his NFL career, Baalke worked as a defensive line and strength and conditioning coach at South Dakota State from 1990-95 before working as the athletic director at Shanley High School in Fargo, N.D. in 1996 and 1997. He began his coaching career as a graduate assistant at North Dakota State in 1989, helping the team finish with a 14-0 record and Division II National Championship.

The Rosendale, Wis. native earned a bachelor's degree in health and physical education at Bemidji State (Minn.), where he played outside linebacker and was an All-Northern Sun Conference and All-Midwest Region honoree. He and his wife, Beth, have two daughters, Katy and Cassie.



COORDINATORS



OFFENSIVE COORDINATOR PRESS TAYLOR

NFL EXPERIENCE: 11 | JAGUARS EXPERIENCE: 3

Press Taylor enters his third season as the offensive coordinator for the Jacksonville Jaguars in 2024. In 2023, for the second consecutive season, Jacksonville's offense finished with a 4,000-yard passer (Trevor Lawrence), 1,000-yard receiver (Calvin Ridley) and 1,000-yard rusher (Travis Etienne Jr.). The Jaguars offense also finished the 2023 regular season in the top ten in passing offense (ninth) for the second straight season after finishing 10th in 2022. In Taylor's two seasons as offensive coordinator, the Jaguars offense has finished third (404) and seventh (377) in total points in a season in franchise history.

In 2022, he helped the offense record the most scrimmage yards in franchise history en route to the AFC South title. The Jaguars were one of only two teams in the NFL to have three players with 70 or more receptions (WR Zay Jones, WR Christian Kirk, TE Evan Engram). Jacksonville's 2022 offense finished in the top three in franchise history in several categories including completion percentage (66.1%, first), first downs (352, first) and total points (404, third).

Taylor spent the 2021 season as a senior offensive assistant with the Indianapolis Colts after spending eight seasons (2013-20) in a variety of roles with the Philadelphia Eagles. In his lone season with the Colts, he helped the Colts become one of six offensive units in the NFL to boast a 1,000-yard rusher (RB Jonathan Taylor; 1,811 yards) and 1,000-yard receiver (WR Michael Pittman Jr.; 1,082 yards). The Colts ranked second in rushing yards per game (149.4) and tied for ninth in points per game (26.5).

From 2013-20, Taylor served in a variety of roles with Philadelphia and worked with now-Jaguars Head Coach Doug Pederson from 2016-20. He got his start as an offensive quality control coach (2013-15) before being promoted to offensive quality control/assistant quarterbacks coach (2016-17). Taylor was once again elevated after the 2017 season as he became the quarterbacks coach for two seasons (2018-19) before adding passing game coordinator to his title in 2020. During his tenure in Philadelphia, the Eagles won three division titles and Super Bowl LII.

Prior to joining Philadelphia, Taylor served as a graduate assistant/quarterbacks coach for two seasons (2011-12) at Tulsa. A native of Norman, Okla., Taylor attended Norman High School. He and his wife, Brooklyn, have two daughters, Teale and Carolina Leigh, and two sons, Woods and Billy. His brother, Zac, is currently the head coach of the Cincinnati Bengals.



DEFENSIVE COORDINATOR RYAN NIELSEN

NFL EXPERIENCE: 8 | JAGUARS EXPERIENCE: 1

Ryan Nielsen, a 21-year coaching veteran including eight years in the NFL, is in his first season as defensive coordinator for the Jacksonville Jaguars.

Nielsen spent the 2023 season with the Atlanta Falcons as defensive coordinator, where the defense finished the regular season tied for the second-most forced fumbles in the NFL (18) and ranked ninth in total tackles across the league (1,076). Nielsen coached S Jessie Bates III, who earned 2023 Pro Bowl honors, as well as Week 1 and Week 12 NFC Defensive Player of the Week honors. Bates III also became the second player since 2000 to record double-digit tackles, two interceptions and a forced fumble in a single game, joining Nedu Ndukwe in 2007. Under Nielsen's lead, the Falcons ended the regular season as the third Falcons unit since 2000 to record 40-plus sacks

Before Atlanta, Nielsen served as the co-defensive coordinator and defensive line coach for the New Orleans Saints. In Nielsen's tenure, the Saints did not allow a 100-yard rusher in an NFL-record 55 regular-season and postseason games between 2017 and 2020 and finished in the top four in run defense in four of the past five

During his time in New Orleans (2017-21), the Saints defense led the NFL in fewest opponent rushing yards per game (7,622) and tied for the fewest opponent yards per rush (4.0). Additionally, New Orleans ranked sixth in fewest total points allowed during Nielsen's five seasons. Prior to joining the Saints, Nielsen served as the defensive line/recruiting coordinator/run game coordinator at North Carolina State for four seasons (2013-16). In 2016, the Wolfpack ranked eighth in the nation in rushing defense and led the ACC, limiting opponents to 108.6 rushing yards per game — the school's best mark since 2004. A Broyles Award candidate in 2015 and 2016, given annually to college football's top assistant coach, Nielsen earned this recognition tutoring a Wolfpack defensive line that was part of a defense that ranked 29th in the nation in opponent net yards per game.

Nielsen coached at Northern Illinois from 2011-12, including a 2012 season where he was the co-defensive coordinator/defensive line/recruiting coordinator and served as the defensive line/special teams coach at Tennessee-Martin in 2010. Nielsen also served as the defensive line coach at the University of Mississippi from 2005-07 under Ed Orgeron, following one season at the University of Idaho (2004), where he coached two freshman All-Americans. He got his start in coaching as a volunteer assistant at his alma mater, the University of Southern California in 2002.



HEATH FARWELL SPECIAL TEAMS COORDINATOR NFL EXPERIENCE: 9 | JAGUARS EXPERIENCE: 3

Heath Farwell, who just finished his eighth season coaching in the NFL, enters his third season with the Jaguars as the team's special teams coordinator.

In 2023, he helped K Brandon McManus convert 30 of 37 field goal attempts and be named October AFC Special Teams Player of the Month after converting 12 field goals on 12 attempts, four of which from at least 50 yards. Under Farwell's guidance, LS Ross Matiscik received multiple honors for the first time in his career. He was named to the 2024 Pro Bowl Games and received first-team Associated Press All-Pro and first-team NFL Players Association All-Pro honors. Matiscik led all long snappers with eight solo tackles and became the first long snapper since 2005 to record one tackle, one forced fumble and one fumble recovery in a single game. Farwell helped P Logan Cooke set a franchise record of total punts inside the 20-yard line (162) after finishing with 29 during the 2023 season, passing P Bryan Barker (151).

Farwell spent the previous three seasons (2019-21) as the Bills special teams coordinator after stops with the Panthers and Seahawks. In 2021, Farwell coached K Tyler Bass, who made 28-of-32 field goal attempts, including a 57-yard field goal (tied for seventh-longest in the NFL last season). Farwell also worked with P Matt Haack, who finished the season with a 42.9 gross punting average and placed 18 punts inside the 20. WR Isaiah McKenzie ranked sixth in the NFL in kick return average (24.3). In his first year as Buffalo's special teams coordinator in 2019, Roberts ranked fourth in the league with 704 kickoff return yards. Bojorquez tied for third in the NFL with 34 punts inside the 20.

Prior to joining Buffalo, Farwell was the assistant special teams coach with the Panthers in 2018 and helped Carolina hold opponents to 406 kickoff return yards during the regular season, ranking fourth in the league. In 2017, Farwell worked as a coaching assistant/assistant special teams coach with the Seahawks. Seattle accumulated 1,004 kickoff return yards and one return TD. Prior to his coaching career, Farwell played linebacker for the Minnesota Vikings (2005-10) before joining the Seattle Seahawks (2011-14). With Seattle, he served as the special teams captain when the Seahawks won Super Bowl XLVIII.

Farwell began his collegiate career at San Jose State in 2000 before transferring to San Diego State (2002-04) and playing in the NFL. Farwell was born in Corona, Calif., and he and his wife, Julie, have two sons, Brock and Beau, and a daughter, Dylan.



ASSISTANT COACHES



Phil Rauscher Offensive Line Coach/ Run Game Coordinator



Mike McCoy Quarterbacks Coach



Richard Angulo Tight Ends Coach



Chad HallWide Receivers Coach



Jerry Mack Running Backs Coach



Tyler TettletonAssistant Wide Receivers Coach/
Passing Game Specialist



Greg Austin Assistant Offensive Line Coach



Andrew Breiner Assistant Quarterbacks Coach



Nick Williams Offensive Quality Control Coach



Jamel MutungaOffensive Quality Control Coach



Kris RichardDefensive Backs Coach



Matt House Inside Linebackers Coach



Cory Robinson Defensive Assistant/ Cornerbacks Coach



Bill Shuey Outside Linebackers Coach



Jeremy Garrett Defensive Line Coach



Patrick Reilly Assistant Inside Linebackers Coach



Rory Segrest Assistant Defensive Line Coach



Mike Gray Assistant Secondary Coach/ Defensive Analyst



Mario Jeberaeel Assistant Outside Linebackers Coach



Luke Thompson Assistant Special Teams Coach



CONNECTIONS

DOLPHINS CONNECTIONS TO JAGUARS

DOLPHINS PREV. POSITION CB Jalen Ramsey CB (2016-2019)

DT Calais Campbell

DT (2017-2019)

Quarterbacks Coach/Passing Game Coordinator Darrell Bevell Offensive Coordinator (2021) Interim Head Coach (2021)



Dolphins CB Jalen Ramsey (left) and DT Calais Campbell (right) were key players for the Jaguars during the 2017 season, helping the team secure their first AFC South division title. Dubbed "Sacksonville," the Jaguars defense led the NFL in multiple defensive categories, including passing yards allowed per game (169.9) and defensive touchdowns (7), also finishing the season ranked second in sacks (55.0) and interceptions (21).

PRO CONNECTIONS

DOLPHINS JAGUARS

RB Raheem Mostert (2016-2021) RB Jeff Wilson Jr. (2018-2022)



DE Arik Armstead (2015-2023)

S Jordan Poyer (2017-2023) CB Siran Neal (2018-2023)



OL Mitch Morse (2019-2023) WR Gabe Davis (2020-2023)

LB Walker Anthony (2021-2023) T Kendall Lamm (2019-2021)



RB D'Ernest Johnson (2019-2022)

WR Tyreek Hill (2016-2018) CB Kendall Fuller (2018-2019)



OL Mitch Morse (2015-2018)

CB Kendall Fuller (2016-2017, 2020-2023)



CB Ronald Darby (2020) OL Brandon Scherff (2015-2021)

LB Duke Riley (2019-2020) LB Quinton Bell (2020-2021)



CB Ronald Darby (2017-2019) LB Foyesade Oluokun (2018-2021)

LB Duke Riley (2017-2019)
DT Calais Campbell (2020-2022)



, , ,

DT Zach Sieler (2018-2019)



WR Devin Duvernay (2020-2023) DT Jeremiah Ledbetter (2019)

P Jake Bailey (2019-2022) TE Jonnu Smith (2021-2022)



QB Mac Jones (2021-2023)

JAGUARS CONNECTIONS TO SOUTH FLORIDA

HOMETOWN/COLLEGE

CB Tyson Campbell Miramar, Fla.
LB Yasir Abdullah Miramar, Fla.

RB D'Ernest Johnson Immokalee, Fla./South Florida

COLLEGE CONNECTIONS

WR Jaylen Waddle (2018-2020) QB Tua Tagovailoa (2017-2019) OL Lester Cotton (2015-2018) DT Da'Shawn Hand (2014-2017)



QB Mac Jones (2017-2020) OL Cam Robinson (2014-2016)

OL Jack Driscoll (2018-2019)



S Daniel Thomas (2016-2019)

CB Jalen Ramsey (2013-2015)



CB Ronald Darby (2012-2014)

LB Channing Tindall (2018-2021)



DE Travon Walker (2019-2021) CB Tyson Campbell (2018-2020)

DT Benito Jones (2016-2019)



TE Evan Engram (2013-2016)

LB Chop Robinson (2022-2023)



WR Parker Washington (2020-2022) TE Brenton Strange (2019-2022)

CB Ethan Bonner (2018-2022) P Jake Bailey (2015-2018)



OL Walker Little (2017-2019)

RB De'Von Achane (2020-2022)



S Antonio Johnson (2020-2022)

FB Alec Ingold (2015-2018)



OL Cole Van Lanen (2016-2020)

THE TIDE & THE TIGERS TURNED PRO



Jaguars QB Mac Jones (right) and Dolphins QB Tua Tagovailoa (left) all played at Alabama from 2018-2019. In 2019, the two faced Clemson in the 2019 CFP National Championship against now-Jaguars duo QB Trevor Lawrence and RB Travis Etienne Jr. (below). The Tigers went on to defeat the Crimson Tide, 44-16.



JAGUARS CONNECTIONS TO DOLPHINS

Head Coach Doug Pederson signed with the Dolphins as an undrafted rookie quarterback in 1991 out of Northeast Louisiana (now Louisiana Monroe).



PLAYER

2024 DRAFT CLASS

WR BRIAN THOMAS JR. – ROUND ONE (23RD) – LOUISIANA STATE

- Recorded 127 receptions for 1,897 yards and 24 touchdowns in three seasons
- Led the nation in receiving touchdowns (17) and was named Third-Team All-America and Second-Team All-SEC in 2023
- His 24 career receiving touchdowns are tied with WR Justin Jefferson for thirdmost in program history

"When you look at Brian and where he's been, the type of young man he is, he has the ability to check all the boxes as far as what we're looking for in players."

- General Manager Trent Baalke



DT MAASON SMITH - ROUND TWO (48TH) - LOUISIANA STATE

- Appeared in 22 games with 17 starts at LSU and totaled 47 career tackles, 9.5 tackles for loss and 6.5 sacks
- Named 2021 Freshman All-America (Football Writers Association of America) and Freshman All-SEC

"Another player that is explosive, can move his lateral quickness, you just watch his tape and you see him chasing some ball carriers down. He can hold the point of attack, he's a space eater in there, he can push the interior pocket."

- Head Coach Doug Pederson



CB JARRIAN JONES - ROUND THREE (96TH) - FLORIDA STATE

- Appeared in 55 games (29 starts) and recorded 96 tackles, 12 passes defensed, five interceptions, 5.5 tackles for loss, two fumble recoveries and 1.0 sack
- First player in FSU history with 1.0 sack, one tackle for loss, one forced fumble, one fumble recovery and one interception in a single game
- In 2023, was named All-ACC honorable mention

"You'll feel his energy as soon as he gets here. He loves football. You can't have enough of those guys...When guys love it, they fight through adversity."

- General Manager Trent Baalke



OT JAVON FOSTER - ROUND FOUR (114TH) - MISSOURI

- Appeared in 49 games with 38-straight starts
- Named Third-Team All-America (AP), 2023 First-Team All-SEC (AP and Coaches), and was a Joe Moore Award Semifinalist in 2023

"Really like the size, the length, two-time captain, leader in the SEC, 31 game starter, a lot of things that played into the pick."

- General Manager Trent Baalke



DT JORDAN JEFFERSON – ROUND FOUR (116TH) – LOUISIANA STATE

- Played in 13 games (six starts) for LSU after appearing in 42 games (17 starts) for West Virginia from 2019-22
- Finished his college career with 90 tackles, 21.5 tackles for loss and 6.0 sacks

"He's a guy that consistently had great knockback at the point of attack, uses his hands extremely well, dominates his area at the point."

- General Manager Trent Baalke

CB DE'ANTRE PRINCE - ROUND FIVE (153RD) - MISSISSIPPI

- Appeared in 51 games and recorded 146 tackles (101 solo), six interceptions, six tackles for loss and 1.0 sack
- · Participated in the 2024 East-West Bowl

"There's a six-foot corner that runs, I think clocked in at 4.36 I believe. He's 184 pounds, the guy can run, he can cover, he's got instincts. There's a lot to like... We feel he can come in here and compete."

- Head Coach Doug Pederson



RB KEILAN ROBINSON – ROUND FIVE (167TH) – TEXAS

- Appeared in 37 games for Texas after transferring from Alabama in 2021
- His 24.2 average yards per kick return rank eighth in Texas history and his 897 total kickoff return yards rank ninth

"My number one running back that I watched. I loved him right away...He is a talented player with very good speed, tough, physical, does all the things we liked."

- Special Teams Coordinator Heath Farwell



K CAM LITTLE - ROUND SIX (212TH) - ARKANSAS

- Converted 53 field goals on 64 attempts (82.8 percent) and converted 100 percent of his extra point attempts (129)... His 82.8 field goal percentage is first in school history
- Converted seven 50-plus yard field goals which is the second most in school history
- Named 2023 First Team All-SEC

"Cam's done great. He's been really, really good. He's so consistent, he's locked in, he's competitive...he's exactly what I thought, if not better."

- Special Teams Coordinator Heath Farwell



DE MYLES COLE - ROUND SEVEN (236TH) - TEXAS TECH

- Appeared in 29 games for Texas Tech and recorded 44 tackles (29 solo), nine tackles for loss, 3.5 sacks and one pass defensed
- Honorable All-Big 12 selection by conference coaches

"Size, length, he's a developmental guy for sure. Kind of got onto him later in the process just with his measurables, they just stood out."

- General Manager Trent Baalke

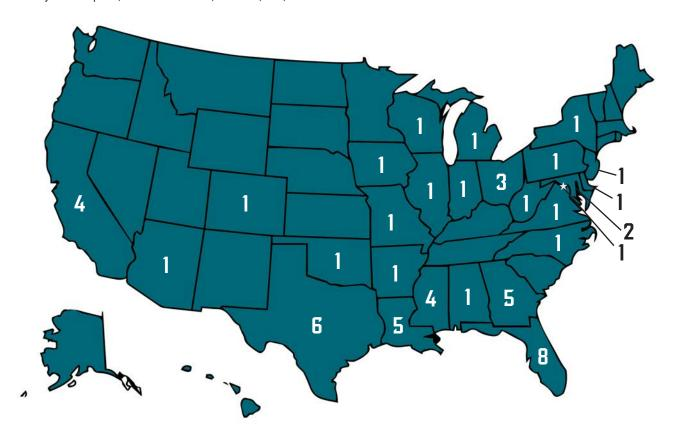




JAGUAR STATE OF MIND

WHERE DOES THE JAGUARS ROSTER COME FROM?

The Jaguars' active roster features players from 24 states. Florida is the most represented, featuring eight players. Among the eight Florida natives is CB Tyson Campbell, whose hometown, Miramar, Fla., is about 22 miles northwest of Miami.



ALABAMA (1)

S Daniel Thomas - Montgomery

ARIZONA (1)

WR Christian Kirk - Scottsdale

ARKANSAS (1)

CB Montaric Brown - Ashdown

CALIFORNIA (4)

DE Arik Armstead - Elk Grove DT Roy Robertson-Harris - Oakland LB Devin Lloyd - Chula Vista LB Caleb Johnson - Point Loma

COLORADO (1)

LB Chad Muma - Lone Tree

DELAWARE (1)

S Darnell Savage - Bear

LOUISIANA (5)

RB Travis Etienne Jr. - Jennings DE Myles Cole - Shreveport OL Cam Robinson - West Monroe DT Maason Smith - Houma WR Brian Thomas Jr. - Walker

FLORIDA (8)

QB Mac Jones - Jacksonville
OL Cooper Hodges - Glen St. Mary
WR Gabe Davis - Sanford
CB Tyson Campbell - Miramar
LB Yasir Abdullah - Miramar
RB D'Ernest Johnson - Immokalee
DT Jordan Jefferson - Navarre
LB Ventrell Miller - Lakeland

GEORGIA (5)

DE Travon Walker - Thomaston QB Trevor Lawrence - Cartersville TE Evan Engram - Powder Springs DT Jeremiah Ledbetter - Gainesville RB Tank Bigsby - LaGrange

ILLINOIS (1)

S Antonio Johnson - East St. Louis

INDIANA (1)

DT Esezi Otomewo - Indianapolis

IOWA (1)

OL Brandon Scherff - Denison

MARYLAND (1)

CB Ronald Darby - Oxon Hill

MICHIGAN (1)

OL Javon Foster - Detroit

MISSISSIPPI (4)

P Logan Cooke - Darbun WR Tim Jones - Biloxi CB Jarrian Jones - Magee CB De'Antre Prince - Charleston

MISSOURI (1)

LB Foyesade Oluokun - St. Louis

NEW JERSEY (1)

DE Josh Hines-Allen - Montclair

NEW YORK (1)

S Andre Cisco - Queens

OHIO (3)

DT DaVon Hamilton - Pickerington TE Luke Farrell - Perry OL Luke Fortner - Sylvania

OKLAHOMA (1)

K Cam Little - Moore

TEXAS (6)

WR Devin Duvernay - Sachse
OL Walker Little - Houston
LS Ross Matiscik - McKinney
WR Parker Washington - Sugarland
DT Tyler Lacy - Sachse
OL Mitch Morse - Austin

WASHINGTON (1)

OL Ezra Cleveland - Spanaway

WEST VIRGINIA (1)

TE Brenton Strange - Parkersburg

WISCONSIN (1)

OL Cole Van Lanen - Green Bay

WASHINGTON D.C. (1)

OL Anton Harrison



TOP OF HIS CLASS

QB Trevor Lawrence has completed 1,116 passes since being selected first overall in the 2021 NFL Draft. He is the only QB from the 2021 draft class to record at least 1,000 completions.

CAREER COMPLETIONS, 2021 DRAFT CLASS

RK.	PLAYER (TEAM)	COMPLETIONS
1.	QB Trevor Lawrence (JAX)	1,116
2.	QB Mac Jones (N.E.)	864
4.	QB Justin Fields (CHI)	578
3.	QB Davis Mills (HOU)	573
5.	QB Zach Wilson (NYJ)	566

In 2023, Lawrence recorded 4,016 passing yards. He is the only quarterback from the 2021 draft class to eclipse 11,000 passing yards (11,490).

CAREER PASSING YARDS, 2021 DRAFT CLASS

RK.	PLAYER (TEAM)	PASS YARDS
1.	QB Trevor Lawrence (JAX)	11,490
2.	QB Mac Jones (N.E.)	8,918
3.	QB Justin Fields (CHI)	6,674
4.	QB Zach Wilson (NYJ)	6,293
5.	QB Davis Mills (HOU)	5,955

Lawrence's 58 passing touchdowns are ranked first among all quarterbacks from the 2021 draft class. He is the only quarterback from the 2021 draft class to eclipse 50 passing touchdowns.

CAREER PASSING TDs, 2021 DRAFT CLASS

RK.	PLAYER	PASSING TDS
1.	QB Trevor Lawrence (JAX)	58
2.	QB Mac Jones (N.E.)	46
3.	QB Justin Fields (CHI)	40
4.	QB Davis Mills (HOU)	35
5.	QB Zach Wilson (NYJ)	23



LASER LAWRENCE

Last season, Lawrence set or tied five single-game career highs.

TREVOR LAWRENCE'S SINGLE-GAME HIGHS

CATEGORY	NUMBER	OPPONENT (WK/YEAR)
Completions	32	at SEA (WK 8, 10/31/21)
Passing Attempts	54	at SEA (WK 8, 10/31/21)
Completion Percentage	90.9	at IND (WK 6, 10/16/22)
Passing Yards	368	at TEN (WK 14, 12/11/22)
Passing Touchdowns	4	vs. DAL (WK 15, 12/18/22)
Passing Yards/Attempts	9.6	at HOU (WK 12, 11/26/23)
Passing First Downs	18	at TEN (WK 14, 12/11/22)
Longest Completion	65	vs. BAL (WK 15, 12/17/23)
25+ Yard Completions	5	at PIT (WK 8, 10/29/23)
Passer Rating	129.8	vs. BAL (WK 12, 11/27/22)
Rushing Attempts	10	vs. IND (WK 18, 1/9/22)
Rushing Yards	59	at N.O. (WK 7, 10/19/23)
Rushing Touchdowns	2	vs. TEN (WK 11, 11/19/23) at IND (WK 6, 10/16/22)

HERE TO STAY

In 2023, QB Trevor Lawrence completed 370 passes. He is the second quarterback in franchise history to record at least 300 completions in three consecutive seasons, and the only quarterback in franchise history to start his career with three seasons of at least 300 completions.

CONSECUTIVE SEASONS WITH 300 PASS COMPLETIONS FRANCHISE HISTORY

RK.	PLAYER	SEASONS	COMPLETIONS
1.	QB Trevor Lawrence	2021-23	1,116
2.	QB Blake Bortles	2015-17	1,038

T-MOBILE

In 2023, Lawrence recorded 339 rushing yards and four rushing touchdowns. His 339 rushing yards finished third in the NFL among quarterbacks who threw for at least 4,000 yards.

MOST RUSHING YARDS BY A QB, MINIMUM OF 4,000 PASS YARDS, NFL, 2023

RK.	PLAYER	PASS YARDS	RUSHING YARDS
1.	QB Josh Allen (BUF)	4,306	524
2.	QB Patrick Mahomes (K.C.)	4,183	389
3.	QB Trevor Lawrence (JAX)	4,016	339
4.	QB Jordan Love (G.B.)	4,159	247
5.	QB Dak Prescott (DAL)	4,516	242

Lawrence has rushed for 964 yards since entering the NFL in 2021, which is the fourth-most among quarterbacks in the AFC.

CAREER RUSHING YARDS, QUARTERBACKS, AFC, 2021-23

RK.	PLAYER (TEAM)	ATTEMPTS	RUSH YDS
1.	QB Lamar Jackson (BAL)	393	2,352
2.	QB Josh Allen (BUF)	357	2,049
3.	QB Patrick Mahomes (K.C.)	202	1,128
4.	QB Trevor Lawrence (JAX)	205	964
5.	QB Justin Herbert (LAC)	169	677

TREMENDOUS TREVOR

In 2023, QB Trevor Lawrence recorded 370 completions. He is one of five quarterbacks in the NFL to have an active streak of at least three consecutive seasons with 300-or-more pass completions.

300+ PASS COMPLETIONS, MINIMUM THREE CONSECUTIVE SEASONS, ACTIVE STREAKS, NFL

RK.	PLAYER (TEAM)	SEASONS	TOTAL COMP.
1.	QB Derek Carr (N.O.)	2014-23 (10)	3,576
2.	QB Patrick Mahomes (K.C.)	2018-23 (6)	2,364
3.	QB Jared Goff (DET)	2018-23 (6)	2,249
4.	QB Josh Allen (BUF)	2020-23 (4)	1,549
5.	QB Trevor Lawrence (JAX)	2021-23 (3)	1,116

Lawrence recorded at least 20 completions in 14 games last season. His 14 games of 20-or-more completions ranked third in the AFC.

GAMES WITH 20-OR-MORE PASS COMPLETIONS, AFC. 2023

RK.	PLAYER (TEAM)	20+ COMP. GAMES	TOTAL COMP.
1.	QB Patrick Mahomes (K.C.)	15	401
2.	QB Tua Tagovailoa (MIA)	15	388
3.	QB Trevor Lawrence (JAX)	14	370
4.	QB Josh Allen (BUF)	12	385
5.	QB C.J. Stroud (HOU)	10	319

In 2023, Lawrence averaged 7.1 yards per pass attempt. He ranked fifth among quarterbacks in the AFC with at least 450 pass attempts.

PASSING YARDS PER ATTEMPT, MINIMUM 450 ATTEMPTS AFC, 2023

RK.	PLAYER (TEAM)	ATTEMPTS	PASS YDS	YDS/ATT.
1.	QB Tua Tagovailoa (MIA)	560	4,624	8.3
2.	QB C.J. Stroud (HOU)	499	4,108	8.2
2.	QB Lamar Jackson (BAL)	457	3,678	8.0
4.	QB Josh Allen (BUF)	579	4,306	7.4
5.	QB Trevor Lawrence (JAX)	564	4,016	7.1

Lawrence recorded 49 completions of 20-or-more yards, which tied for the fifth-most in the AFC.

20+ YARD COMPLETIONS, AFC, 2023

RK.	PLAYER (TEAM)	20+ COMP.	TOTAL YARDS
1.	QB C.J. Stroud (HOU)	66	4,108
2.	QB Tua Tagovailoa (MIA)	58	4,624
3.	QB Lamar Jackson (BAL)	51	3,678
4.	QB Patrick Mahomes (K.C.)	50	4,183
5.	QB Trevor Lawrence (JAX)	49	4,016
	QB Josh Allen (BUF)	49	4.306



MR.CLUTCH

In 2023, Lawrence was efficient in the second half. He recorded 15 total offensive touchdowns in the second half, which ranked third among quarterbacks in the AFC.

OFFENSIVE TOUCHDOWNS, QBs, 2ND HALF AFC, 2023

RK.	PLAYER (TEAM)	OFF. TDs	RUSH TDs	PASS TDs
1.	QB Josh Allen (BUF)	21	8	13
2.	QB Russell Wilson (DEN)	18	2	16
3.	QB Trevor Lawrence (JAX)	15	3	12
4.	QB C.J. Stroud (HOU)	13	3	10
5.	QB Lamar Jackson (BAL)	11	1	10

Lawrence recorded 176 completions in the second half of games last season, which ranked second in the AFC.


COMPLETIONS, SECOND HALF AFC, 2023

RK.	PLAYER (TEAM)	2ND HALF COMP.	TOTAL COMP.
1.	QB Patrick Mahomes (K.C.)	185	401
2.	QB Trevor Lawrence (JAX)	176	370
3.	QB Josh Allen (BUF)	175	385
4.	QB Russell Wilson (DEN)	151	297
	QB Tua Tagovailoa (MIA)	151	388

In 2023, Lawrence recorded 10 games with a passer rating of 85.0 or better, tying for the fifth most in the AFC.

GAMES WITH A PASSER RATING OF 85.0+, AFC, 2023

RK.	PLAYER (TEAM)	85.0+ GAMES	AVG. PsrRt.
1.	QB Tua Tagovailoa (MIA)	14	101.1
2.	QB Russell Wilson (DEN)	12	98.0
3.	QB Lamar Jackson (BAL)	11	102.7
	QB Josh Allen (BUF)	11	92.2
5.	QB Trevor Lawrence (JAX)	10	88.5
	QB C.J. Stroud (HOU)	10	100.8



FA7Y I

In 2023, TE Evan Engram recorded 114 receptions which ranked first in the NFL among tight ends.

RECEPTIONS, TIGHT ENDS, NFL, 2023

RK.	PLAYER (TEAM)	RECEPTIONS	YARDS
1.	TE Evan Engram (JAX)	114	963
2.	TE T.J. Hockenson (MIN)	95	960
3.	TE Travis Kelce (K.C.)	93	984
4.	TE Sam LaPorta (DET)	86	889
5.	TE David Njoku (CLE)	81	882

In Week 17, he became the eighth tight end in NFL history to record 100 receptions in a single-season. His 114 receptions are the second-most by a tight end in a season in NFL history.

SINGLE-SEASON RECEPTIONS, TIGHT ENDS, NFL HISTORY

RK.	PLAYER (TEAM)	RECEPTIONS	SEASON
1.	TE Zach Ertz (PHI)	116	2018
2.	TE Evan Engram (JAX)	114	2023
3.	TE Travis Kelce (K.C.)	110	2022
	TE Jason Witten (DAL)	110	2012
5.	TE Mark Andrews (BAL)	107	2021
	TE Darren Waller (L.V.)	107	2020
7.	TE Travis Kelce (K.C.)	105	2020
8.	TE Travis Kelce (K.C.)	103	2018
9.	TE Tony Gonzalez (K.C.)	102	2007
10.	TE Dallas Clark (IND)	100	2009

In 2023, Engram recorded 963 receiving yards which ranked third in the NFL among tight ends.

RECEIVING YARDS, TIGHT ENDS, NFL, 2023

RK.	PLAYER (TEAM)	RECEPTIONS	YARDS
1.	TE George Kittle (S.F.)	65	1,020
2.	TE Travis Kelce (K.C.)	93	984
3.	TE Evan Engram (JAX)	114	963
4.	TE T.J. Hockenson (MIN)	95	960
5.	TE Sam LaPorta (DET)	86	889

Engram was one of two tight ends to record over 500 yards-after-catch during the 2023 season.

YARDS AFTER CATCH, TIGHT ENDS, NFL, 2023

RK.	PLAYER (TEAM)	RECEPTIONS	YAC
1.	TE David Njoku (CLE)	81	599
2.	TE Evan Engram (JAX)	114	516
3.	TE George Kittle (S.F.)	65	483
4.	TE Travis Kelce (K.C.)	93	470
5.	TE Jake Ferguson (DAL)	71	425
6.	TE Trey McBride (ARI)	81	420
7.	TE Sam LaPorta (DET)	86	358
8.	TE Jonnu Smith (ATL)	60	357
9.	TE T.J. Hockenson (MIN)	95	336
10.	TE Dallas Goedert (PHI)	59	319

TOO EAZY

Engram's 13 games with at least 40 receiving yards tied for the most among tight ends in 2023.

GAMES WITH AT LEAST 40 RECEIVING YARDS, TIGHT ENDS, NFL, 2023

RK.	PLAYER (TEAM)	GAMES
1.	TE Evan Engram (JAX)	13
	TE T.J. Hockenson (MIN)	13
3.	TE Travis Kelce (K.C.)	11
	TE Sam LaPorta (DET)	11
	TE David Njoku (CLE)	11

In 2023, Engram had five games where he recorded at least 40 yards-after-catch. His five games tied for second most among tight ends in the NFL.

GAMES WITH AT LEAST 40 YARDS-AFTER-CATCH, TIGHT ENDS, NFL, 2023

RK.	PLAYER (TEAM)	GAMES
1.	TE George Kittle (S.F.)	6
2.	TE Evan Engram (JAX)	5
	TE David Njoku (CLE)	5
4.	TE Travis Kelce (K.C.)	4
	TE Jake Ferguson (DAL)	4
6.	TE Trey McBride (ARI)	3
	TE Jonnu Smith (ATL)	3

Engram had 13 games where he recorded at least five receptions last season. His 13 games were the most among tight ends in the NFL.

GAMES WITH AT LEAST 5 RECEPTIONS, TIGHT ENDS, NFL, 2023

RK.	PLAYER (TEAM)	GAMES
1.	TE Evan Engram (JAX)	13
2.	TE T.J. Hockenson (MIN)	12
3.	TE Travis Kelce (K.C.)	11
4.	TE Sam LaPorta (DET)	10
5.	TE Cole Kmet (CHI)	9
	TE David Njoku (CLE)	9
	TE Dalton Kincaid (BUF)	9

In addition to Engram's games with at least five receptions, he also has a streak of 18 games with at least four receptions dating back to Week 18 of the 2022 season. This is the second longest active streak in the NFL.

CONSECUTIVE GAMES WITH AT LEAST 4 RECEPTIONS, ACTIVE STREAK, NFL

RK.	PLAYER (TEAM)	DATE RANGE	GAMES
1.	WR CeeDee Lamb (DAL)	W2(2022)-W18(2023)	33
2.	TE Evan Engram (JAX)	W18(2022)-W18(2023)	18
3.	WR Tyreek Hill (MIA)	W5-W18(2023)	12
4.	TE T.J. Hockenson (MIN)	W5-W16(2023)	11
5.	WR Keenan Allen (CHI)	W6-W14(2023)	9
	WR Michael Pittman (IND)	W8-W18(2023)	9
7.	WR Calvin Ridley (TEN)	W11-W18(2023)	8
	WR Mike Williams (NYJ)	W14(2022)-W3(2023)	8
	WR Puka Nacua (LAR)	W11-W18(2023)	8
	WR Jayden Reed (G.B.)	W10-W18(2023)	8



SET IN STONE

Through a Jaguars tight ends' first 34 games, Engram ranks first with 187 receptions.

RECEPTIONS, FIRST 34 GAMES, TIGHT ENDS, FRANCHISE HISTORY

RK.	PLAYER (DATES)	GAMES 1-34 REC.	TOTAL REC.
1.	TE Evan Engram (2022-23)	187	187
2.	TE Kyle Brady (1999-2001)	100	241
3.	TE Pete Mitchell (1995-97)	98	191
4.	TE Ernest Wilford (2004-06)	70	153
5.	TE Marcedes Lewis (2006-08)	56	375

Engram's 187 reception total ranks fourth all-time among tight ends in franchise history.

RECEPTIONS, TIGHT ENDS, FRANCHISE HISTORY

RK.	PLAYER (DATES)	RECEPTIONS
1.	. TE Marcedes Lewis (2006-17) 375	
2.	TE Kyle Brady (1999-2006)	241
3.	TE Pete Mitchell (1995-2002)	191
4.	TE Evan Engram (2022-23)	187
5.	TE Ernest Wilford (2004-10)	153

Since joining the Jaguars, Engram has recorded 1,729 receiving yards ranking fifth in franchise history among tight ends.

RECEPTIONS, TIGHT ENDS, FRANCHISE HISTORY

RK.	PLAYER (DATES)	RECEIVING YARDS
1.	TE Marcedes Lewis (2006-17)	4,502
2.	TE Kyle Brady (1999-2006)	2,500
3.	TE Ernest Wilford (2004-10)	2,120
4.	TE Pete Mitchell (1995-2002)	2,091
5.	TE Evan Engram (2022-23)	1,729

In 2023, Engram recorded 114 receptions for 963 yards. His 963 yards are the most in a single-season by a tight end in franchise history, breaking the record he set last season (766).

RECEIVING YARDS, SINGLE-SEASON, TIGHT ENDS. FRANCHISE HISTORY

RK.	PLAYER (SEASON)	YARDS
1.	TE Evan Engram (2023)	963
2.	TE Evan Engram (2022)	766
	TE Kyle Brady (2000)	729
4.	TE Marcedes Lewis (2010)	700
5.	TE Ernest Wilford	681



MAKING IT LOOK EAZY

In Week 14, Engram eclipsed 73 receptions setting a new single-season franchise record among tight ends, breaking the previous record he set in 2022. He finished the season with 114 total receptions, and became the only tight end in franchise history to surpass 100 receptions in a single-season.

RECEPTIONS, TIGHT ENDS, SINGLE-SEASON, FRANCHISE HISTORY

RK.	PLAYER	SEASON	RECEPTIONS
1.	TE Evan Engram	2023	114
2.	TE Evan Engram	2022	73
3.	TE Kyle Brady	2000	64
4.	TE Marcedes Lewis	2010	58
5.	TE Marcedes Lewis	2012	52
	TE Pete Mitchell	1996	52

Engram's 114 receptions last season rank second-most in franchise history. He is the second player in franchise history to record over 100 receptions in a single-season.

RECEPTIONS, SINGLE-SEASON, FRANCHISE HISTORY

RK.	PLAYER	SEASON	RECEPTIONS
1.	WR Jimmy Smith	1999	116
2.	TE Evan Engram	2023	114
3.	WR Jimmy Smith	2001	112
4.	WR Keenan McCardell	2000	94
5.	WR Keenan McCardell	2001	93

1-0F-1

In 2023, RB Travis Etienne Jr. recorded 1,484 scrimmage yards. He joined RB Maurice Jones-Drew as the only Jaguars to reach 1,000 scrimmage yards in their first two active NFL seasons.

Etienne is the third player in Jaguars history to record 1,300 scrimmage yards in consecutive seasons.

AT LEAST 1,300 SCRIMMAGE YARDS, CONSECUTIVE SEASONS, FRANCHISE HISTORY

PLAYER	SEASONS	SCRIMMAGE YARDS DURING STEAK
RB Maurice Jones-Drew	2008-11	6,775
RB Fred Taylor	2002-04	5,233
RB Travis Etienne Jr.	2022-23	2.925

Through a Jaguars players' first $34~{\rm games}$, Etienne ranks fourth with $2,133~{\rm rushing}$ yards.

RUSHING YARDS, FIRST 33 GAMES FRANCHISE HISTORY

RK.	PLAYER	YEAR	YARDS
1.	RB Fred Taylor	1998-2000	2,874
2.	RB Leonard Fournette	2017-19	2,518
3.	RB James Robinson	2020-22	2,177
4.	RB Travis Etienne Jr.	2022-23	2,133
5.	RB Maurice Jones-Drew	2006-08	1,846



RUNNING FREETIENE

In 2023, RB Travis Etienne Jr. had 267 rushing attempts for 1,008 rushing yards including 11 rushing touchdowns. His 1,008 rushing yards ranked sixth among running backs in the AFC.

RUSHING YARDS, AFC, 2023

RK.	PLAYER (TEAM)	CARRIES	YARDS
1.	RB Derrick Henry (TEN)	280	1,167
2.	RB James Cook (BUF)	237	1,122
3.	RB Najee Harris (PIT)	255	1,035
4.	RB Joe Mixon (CIN)	257	1,034
5.	RB Raheem Mostert (MIA)	209	1,012
6.	RB Travis Etienne Jr. (JAX)	251	1,008

Etienne recorded 58 receptions for 476 yards and one touchdown. His 476 yards ranked second-most among running backs in the AFC.

RECEIVING YARDS, RUNNING BACKS AFC, 2023

RK.	PLAYER	RECEPTIONS	REC. YARDS
1.	RB Breece Hall (NYJ)	76	591
2.	RB Travis Etienne Jr. (JAX)	58	476
3.	RB Samaje Perine (DEN)	50	455
4.	RB James Cook (BUF)	44	445
5.	RB Austin Ekeler (LAC)	51	436

In 2023, Etienne recorded 1,484 scrimmage yards. His 1,484 scrimmage yards finished fifth among running backs in the NFL.

SCRIMMAGE YARDS, RUNNING BACKS NFL, 2023

RK.	PLAYER (TEAM)	RUSH YARDS	REC. YARDS	TOTAL
1.	RB Christian McCaffrey (S.F.)	1,459	564	2,023
2.	RB Breece Hall (NYJ)	994	591	1,585
3.	RB James Cook (BUF)	1,112	445	1,567
4.	RB Rachaad White (T.B.)	990	549	1,539
5.	RB Travis Etienne Jr. (JAX)	1,008	476	1,484

In Week 17, Etienne recorded two rushing touchdowns. He totaled four games last season with at least two rushing touchdowns, which was the second-most in the NFL among running backs.

AT LEAST TWO RUSHING TOUCHDOWNS, RUNNING BACKS SINGLE-GAME, NFL, 2023

RK.	PLAYER (TEAM)	GAMES	TOTAL RUSHING TDs
1.	RB Raheem Mostert (MIA)	6	18
2.	RB Travis Etienne Jr. (JAX)	4	11
3.	RB Gus Edwards (BAL)	3	13
	RB Kyren Williams (LAR)	3	12
	RB Derrick Henry (TEN)	3	12
	RB Devon Achane (MIA)	3	7



TRUST IN TRAVIS

Since 2022, RB Travis Etienne Jr. has recorded 13 games with at least 100 scrimmage yards. His 13 games rank second among running backs in the AFC over that time span.

AT LEAST 100 SCRIMMAGE YARDS, RUNNING BACKS AFC, 2022-23

RK.	PLAYER (TEAM)	SCRIMMAGE YARDS	GAMES
1.	RB Derrick Henry (TEN)	3,317	19
2.	RB Travis Etienne Jr. (JAX)	2,925	13
3.	RB Nick Chubb (CLE)	1,955	12
	RB Josh Jacobs (L.V.)	3,154	12
5.	RB Austin Ekeler (LAC)	2,701	11

In 2023, Etienne recorded 58 receptions for 476 yards, averaging 28.0 receiving yards per game. His 28.0 receiving yards per game ranked third among running backs in the AFC.

RECEIVING YARDS PER GAME, RUNNING BACKS AFC, 2023

RK.	PLAYER (TEAM)	RECEIVING YARDS	YPG
1.	RB Breece Hall (NYJ)	591	34.8
2.	RB Austin Ekeler (LAC)	436	31.1
3.	RB Travis Etienne Jr. (JAX)	476	28.0
4.	RB Samaje Perine (DEN)	455	26.8
5.	RB James Cook (BUF)	445	26.2

Etienne recorded a career-high 11 rushing touchdowns in 2023. His 16 total rushing touchdowns rank seventh among running backs in franchise history.

RUSHING TOUCHDOWNS, RUNNING BACKS FRANCHISE HISTORY

RK.	PLAYER	RUSH YARDS	RUSH TDs
1.	RB Maurice Jones-Drew	8,071	68
2.	RB Fred Taylor	11,271	62
3.	RB James Stewart	2,951	33
4.	RB Stacey Mack	1,498	19
5.	RB James Robinson	2,177	18
6.	RB Leonard Fournette	2,631	17
7.	RB Travis Etienne Jr.	2,133	16

Last season, Etienne became the first running back since Maurice Jones-Drew in 2009 to record at least 10 rushing touchdowns in a single season.

RUSHING TOUCHDOWNS, SINGLE-SEASON FRANCHISE HISTORY

RK.	PLAYER (SEASON)	RUSH YARDS	RUSH TDs
1.	RB Maurice Jones-Drew (2009)	1,391	15
2.	RB Fred Taylor (1998)	1,223	14
3.	RB Maurice Jones-Drew (2006)	941	13
	RB James Stewart (1999)	931	13
5.	RB Maurice Jones-Drew (2008)	824	12
	RB Fred Taylor (2000)	1,399	12
7.	RB Travis Etienne Jr. (2023)	1,008	11

44 77 NOTE THE QUOTE: TRAVIS ETIENNE JR.

"He's been very productive in the two years he's played for us. I think too, a guy like Travis—I would never put a ceiling on what he's capable of."

- Offensive Coordinator Press Taylor



JOSHIN' AROUND

In 2023, DE Josh Hines-Allen recorded 17.5 sacks, breaking the single-season franchise record previously set by DL Calais Campbell.

SACKS, SINGLE-SEASON, FRANCHISE HISTORY

RK.	PLAYER	SACKS	SEASON
1.	DE Josh Hines-Allen	17.5	2023
2.	DL Calais Campbell	14.5	2017
3.	DL Yannick Ngakoue	12.0	2017
	DL Tony Brackens	12.0	1999
5.	DL Tony Brackens	11.0	2001

His 45.0 career sacks rank second in franchise history. In 2023, he became the second player to eclipse 40.0 sacks in franchise history.

SACKS, FRANCHISE HISTORY

RK.	PLAYER	TOTAL TACKLES	SACKS
1.	DL Tony Brackens	153	55.0
2.	DE Josh Hines-Allen	251	45.0
3.	DL Yannick Ngakoue	122	37.5
4.	DL Joel Smeenge	151	34.0
5.	DL Calais Campbell	137	31.5

Allen's 17.5 sacks last season tied for the second-most in the NFL.

SACKS, NFL, 2023

RK.	PLAYER (TEAM)	TOTAL TACKLES	SACKS
1.	LB T.J. Watt (PIT)	68	19.0
2.	DE Josh Hines-Allen (JAX)	66	17.5
	DL Trey Hendrickson (CIN)	34	17.5
4.	OLB Khalil Mack (LAC)	74	17.0
5.	OLB Danielle Hunter (MIN)	83	16.5

Allen has recorded 45.0 sacks in 74 career games, which is the most among all players in franchise history through their first 74 games.

SACKS, FIRST 74 GAMES, FRANCHISE HISTORY

RK.	PLAYER	SACKS
1.	DE Josh Hines-Allen (2019-23)	45.0
2.	DL Yannick Ngakoue (2016-19)	37.5
3.	DE Tony Brackens (1996-99)	37.0
4.	DE Bobby McCray (2004-06)	23.0
5.	DL John Henderson (2002-09)	22.0

Allen's 45.0 sacks since his rookie year rank fourth among the 2019 NFL draft class.

SACKS, 2019 DRAFT CLASS

RK.	PLAYER (TEAM)	GAMES	SACKS
1.	DL Nick Bosa (S.F.)	68	53.5
2.	DL Maxx Crosby (L.V.)	83	52.0
3.	LB Brian Burns (CAR)	80	46.0
4.	DE Josh Hines-Allen (JAX)	74	45.0
5.	DL Montez Sweat (CHI)	76	41.5

LOCKED IN

DE Josh Hines-Allen (17.5) and DE Travon Walker (10.0) led the Jaguars in sacks in 2023. Their 27.5 combined sacks last season were the most among any duo in the NFL.

COMBINED SACKS, DUOs NFL, 2023

RK.	PLAYER (TEAM)	SACKS	TOTAL
1.	DE Josh Hines-Allen (JAX)	17.5	
	DE Travon Walker (JAX)	10.0	27.5
2.	LB T.J. Watt (PIT)	19.0	
	LB Alex Highsmith (PIT)	7.0	26.0
3.	OLB Danielle Hunter (MIN)	16.5	
	OLB D.J. Wonnum (MIN)	8.0	24.5
4.	OLB Khalil Mack (LAC)	17.0	
	OLB Joey Bosa (LAC)	6.5	23.5
	DE Sam Hubbard (CIN)	6.0	
	DL Trey Hendrickson (CIN)	17.5	23.5

Allen recorded at least 2.5 sacks in Weeks 1, 4, 12 and 17. He became the second player since 1982 (when the individual sack became a statistic) with at least 2.5 sacks in four games within a season, joining Pro Football Hall of Famer LB Lawrence Taylor.

AT LEAST 2.5 SACKS IN FOUR GAMES, SINGLE SEASON, NFL HISTORY

PLAYER (TEAM)	GAMES	SEASON
DE Josh Hines-Allen (JAX)	4	2023
LB Lawrence Taylor (NYG)	4	1986



44 77 NOTE THE QUOTE: ON JOSH HINES-ALLEN

"He's a competitor. He really wants it. Putting in the time since he's been here. The last couple of days, you can really see the intensity at the practice. He says all the right things. He wants to be a great player. He wants to have a great defense and a great team. You feel those things as he talks to the quys. Good teammate. Really excited about him."

- Defensive Coordinator Ryan Nielsen



SUM 41

In 2023, DE Josh Hines-Allen recorded a career-high 95 pressures according to Next Gen Stats. His 95 pressures ranked second in the NFL.

QB PRESSURES, NFL. 2023

RK.	PLAYER (TEAM)	SACKS	PRESSURES
1.	LB Micah Parsons (DAL)	14.0	99
2.	DE Josh Hines-Allen (JAX)	17.5	95
3.	DL Nick Bosa (S.F.)	10.5	92
4.	OLB Danielle Hunter (MIN)	16.5	86
5.	DL Aidan Hutchinson (DET)	11.5	83

Hines-Allen had 14 consecutive games last season with at least three quarterback pressures, which was the second longest streak in the NFL in 2023.

CONSECUTIVE GAMES WITH AT LEAST THREE QB PRESSURES, NFL, 2023

RK.	PLAYER (TEAM)	WEEKS	GAMES
1.	DL Nick Bosa (S.F.)	W1-17	16
2.	DE Josh Hines-Allen (JAX)	W3-17	14
3.	LB Micah Parsons (DAL)	W6-17	11
	DL Aidan Hutchinson (DET)	W7-18	11
	LB Rashan Gary (G.B.)	W1-W12	11

In 2023, Hines-Allen recorded 17 tackles for loss. In six games last year he recorded at least two tackles for loss, which tied for the the third most in the NFL.

AT LEAST TWO TACKLES FOR LOSS, SINGLE-GAME NFL, 2023

RK.	PLAYER (TEAM)	TFLs	GAMES
1.	LB Jeremiah Owusu-Koramoah (CLE)	20	8
	OLB Danielle Hunter (MIN)	23	8
3.	DE Josh Hines-Allen (JAX)	17	6
	LB Lavonte David (T.B.)	17	6
	OLB T.J. Watt (PIT)	19	6
6.	DL Jonathan Greenard (HOU)	15	5
	OLB Harold Landry (TEN)	14	5
	DL Aaron Donald (LAR)	16	5
	OLB Khalil Mack (LAC)	21	5

FOURTH QUARTER KINGS

In 2023, LB Foye Oluokun (28) and LB Devin Lloyd (26) recorded a combined 54 solo tackles in the fourth quarter. Oluokun ranked third and Lloyd tied for the fourth-most solo tackles in the fourth quarter in the NFL. The Jaguars were the only team to have two players ranked in the top five in 2023.

SOLO TACKLES, FOURTH QUARTER NFL, 2023

RK.	PLAYER (TEAM)	SOLO TACKLES
1.	LB Bobby Wagner (SEA)	34
2.	LB Zaire Franklin (IND)	31
3.	LB Foye Oluokun (JAX)	28
4.	LB Devin Lloyd (JAX)	26
	LB T.J. Edwards (CHI)	26
	LB Logan Wilson (CIN)	26

GRITTY NOT PRETTY

In 2023, LB Foye Oluokun recorded 173 tackles (111 solo). His 173 total tackles finished fourth in the NFL.

TOTAL TACKLES, NFL, 2023

RK.	PLAYER (TEAM)	TOTAL TACKLES
1.	LB Bobby Wagner (SEA)	183
2.	LB Zaire Franklin (IND)	179
3.	LB Alex Singleton (DEN)	177
4.	LB Foye Oluokun (JAX)	173
5.	LB Azeez Al-Shaair (TEN)	163

Oluokun eclipsed 150 total tackles last season in Week 16 against the Buccaneers, marking the third consecutive season he has achieved at least 150 tackles.

AT LEAST 150 TACKLES, THREE CONSECUTIVE SEASONS, NFL HISTORY SINCE 2000

RK.	PLAYER (TEAM)	SEASONS	TOTAL TACKLES
1.	LB Foye Oluokun (JAX)	2021-23	549
2.	LB Roquan Smith (BAL)	2021-23	490
3.	LB C.J. Mosley (NYJ)	2021-23	478
4.	LB Donnie Edwards (LAC)	2003-05	468
5.	LB Luke Kuechly (CAR)	2012-14	473
6.	LB Zach Thomas (MIA)	2001-03	464

Since joining the Jaguars in 2022, Oluokun leads the league in both solo tackles (239) and total tackles (357). He finished the 2022 regular season with 128 solo tackles and 184 total tackles.

TOTAL TACKLES NFL, 2022-23

RK.	PLAYER (TEAM)	SOLO TACKLES	TOTAL TACKLES
1.	LB Foye Oluokun (JAX)	239	357
2.	LB Zaire Franklin (IND)	209	346
3.	LB Alex Singleton (DEN)	197	340
4.	LB Roquan Smith (BAL)	187	327
5.	LB Bobby Wagner (SEA)	177	323

In 2023, Oluokun had 10 games with at least 10 total tackles. His 10 games are the fourth-most in the NFL.

GAMES WITH AT LEAST 10 TACKLES NFL, 2023

RK.	PLAYER (TEAM)	GAMES
1.	LB Alex Singleton (DEN)	12
2.	LB Zaire Franklin (IND)	11
	LB Bobby Wagner (SEA)	11
4.	LB Foye Oluokun (JAX)	10





COOKE'S CORNER

In 2023, P Logan Cooke recorded 12 punts inside the 10-yard line and 29 inside the 20-yard line. Cooke's 12 punts inside the 10 tied for third-most in the NFL.

PUNTS INSIDE 10-YARD LINE, NFL, 2023

RK.	PLAYER (TEAM)	PUNTS	INSIDE 10
1.	P Thomas Morstead (NYJ)	99	17
2.	P Mitch Wishnowsky (S.F.)	52	13
3.	P Logan Cooke (JAX)	61	12
	P Sam Martin (BUF)	51	12
5.	P Bradley Pinion (ATL)	75	11
	P A.J. Cole (L.V.)	75	11
	P Johnny Hekker (CAR)	82	11
	P Trenton Gill (CHI)	67	11

Among players with at least 300 punts, Cooke has recorded the most punts inside the 20 in team history with 162.

PUNTS INSIDE 20-YARD LINE, FRANCHISE HISTORY MIN. 300 PUNTS

RK.	PLAYER (YEAR)	PUNTS	INSIDE 20
1.	P Logan Cooke (2018-2023)	400	162
2.	P Bryan Barker (1995-2000)	456	151
3.	P Chris Hanson (2001-2006)	424	136
4.	P Bryan Anger (2012-2015)	360	113



Since 2018, the sixth-year punter has punted 400 times with a 43.3 net punting average in his career. Among players with a minimum of 300 punts, Cooke's 43.3 career net punting average is first in NFL history.

NET PUNTING AVERAGE, NFL HISTORY MIN. 300 PUNTS

RK.	PLAYER (TEAM/YEAR)	PUNTS	PUNTING AVG.
1.	P Logan Cooke (JAX, 2018-2023)	400	43.3
2.	P Johnny Hekker (LAR, 2012-2023)	890	43.0
3.	P Michael Dickson (SEA, 2018-2023)	428	42.9
4.	P AJ Cole (L.V., 2019-2023)	309	42.4
5.	P Cameron Johnston (PHI/HOU, 2017-23)	445	42.3

MAD MATISCIK

In Week 11 against the Titans, LS Ross Matiscik recorded one tackle, one forced fumble and one fumble recovery on special teams. He was the first long snapper since 49ers LS Brian Jennings on Nov. 13, 2005 to record a forced fumble and a fumble recovery in the same game.



Since entering the NFL in 2020, Matiscik leads all long snappers with 12 solo special teams tackles.

SOLO SPECIAL TEAMS TACKLES AMONG LONG SNAPPERS, NFL, 2020-23

RK.	PLAYER (TEAM)	SOLO TACKLES
1.	LS Ross Matiscik (JAX)	12
2.	LS Zach Triner (T.B.)	7
	LS Jacob Bobenmoyer (L.V.)	7
	LS Thomas Hennessy (NYJ)	7
5.	LS Reid Ferguson (BUF)	6
	LS Luke Rhodes (IND)	6
	LS Nick Moore (BAL)	6
	LS Josh Harris (LAC)	6
	LS Rick Lovato (PHI)	6



In 2023, Matiscik led the NFL in solo tackles by a long snapper with eight.

SOLO SPECIAL TEAMS TACKLES AMONG LONG SNAPPERS, NFL, 2023

RK.	PLAYER (TEAM)	SOLO TACKLES
1.	LS Ross Matiscik (JAX)	8
2.	LS Casey Kreiter (NYG)	4
3.	LS Josh Harris (LAC)	3
	LS Thomas Hennessy (NYJ)	3
	LS Tyler Ott (BAL)	3
6.	LS Reid Ferguson (BUF)	2
	LS Christian Kuntz (PIT)	2
	LS Zach Triner (T.B.)	2
	LS Rick Lovato (PHI)	2
	LS Mitchell Fraboni (DEN)	2

2023 TEAM RANKINGS

	AMERICAN	FOOTBALL CON	IFERENCE			
		OFFENSE		TOTAL	DEFENSE	DACC
Baltimore Ravens	TOTAL 3	RUSH *1	PASS 10	TOTAL	RUSH 7	PASS 4
Buffalo Bills	2	3	4	6	8	5
Cincinnati Bengals	10	16	7	16	15	15
Cleveland Browns	8	5	8	*1	5	*1
Denver Broncos	12	8	12	15	16	12
Houston Texans	5	10 T	3	8	2	13
Indianapolis Colts	7	4	9	13	13	9
Jacksonville Jaguars	6	12	5	12	4	14
Kansas City Chiefs	4	9	2	2 9	10	3 7
Los Angeles Chargers	13 9	15 13	11	14	12 9	16
Miami Dolphins	*1	2	*1	7	3	8
New England Patriots	15	14	14	5	*1	6
New York Jets	16	10 T	16	3	14	2
Pittsburgh Steelers	11	6	13	11	11	10
Tennessee Titans	14	7	15	10	6	11
	NATIONAL	FOOTBALL CON	IFERENCE			
		OFFENSE			DEFENSE	
	TOTAL	RUSH	PASS	TOTAL	RUSH	PASS
Arizona Cardinals	10	3	13	12	16	6
Atlanta Falcons	9	6	12	4	9	3
Chicago Boars	16	11 *1	16 14	*1 5	11 *1	*1 12
Chicago Bears	11	*1 8	2	2	*1 8	2
Detroit Lions	2	4	*1	9	2	13
Green Bay Packers	7	9	7	8	13	4
Los Angeles Rams	4	7	5	10	7	9
Minnesota Vikings	6	15	4	7	5	11
New Orleans Saints	8	12	6	6	10	5
New York Giants	15	10	15	14	14	8
Philadelphia Eagles	5	5	9	13	6	15
San Francisco 49ers	*1	2	3	3	3	7
Seattle Seahawks	12	14	8	15	15	10
Tampa Bay Buccaneers	13	16	10	11	4	14
Washington Commanders	14 NATION	13 AL FOOTBALL L	FAGUE	16	12	16
	NATION		LAGUL			
					DEFENSE	
	TOTAL	OFFENSE RUSH	PASS	TOTAL	DEFENSE RUSH	PASS
Arizona Cardinals	TOTAL 19	RUSH 4	PASS 26	TOTAL 25	RUSH	PASS 13
Arizona Cardinals		RUSH				PASS 13 8
	19	RUSH 4	26	25	RUSH 32	13
Atlanta Falcons	19 17	RUSH 4 9	26 22	25 11 6 9	RUSH 32 20	13 8 6 7
Atlanta Falcons	19 17 6 4 32	RUSH 4 9 *1 7 20	26 22 21 8 32	25 11 6 9 4	RUSH 32 20 14 15 23	13 8 6 7 3
Atlanta Falcons	19 17 6 4 32 20	RUSH 4 9 *1 7 20 2	26 22 21 8 32 27	25 11 6 9 4 12	RUSH 32 20 14 15 23 *1	13 8 6 7 3 25
Atlanta Falcons	19 17 6 4 32 20 22	RUSH 4 9 *1 7 20 2 31	26 22 21 8 32 27 15	25 11 6 9 4 12 31	RUSH 32 20 14 15 23 *1 26	13 8 6 7 3 25 28
Atlanta Falcons	19 17 6 4 32 20 22 16	RUSH 4 9 *1 7 20 2 31 12	26 22 21 8 32 27 15	25 11 6 9 4 12 31 *1	RUSH 32 20 14 15 23 *1 26 11	13 8 6 7 3 25 28 *1
Atlanta Falcons	19 17 6 4 32 20 22 16 5	RUSH 4 9 *1 7 20 2 31 12 14	26 22 21 8 32 27 15 19	25 11 6 9 4 12 31 *1 5	RUSH 32 20 14 15 23 *1 26 11 16	13 8 6 7 3 25 28 *1
Atlanta Falcons	19 17 6 4 32 20 22 16 5	RUSH 4 9 *1 7 20 2 31 12 14 18	26 22 21 8 32 27 15 19 3	25 11 6 9 4 12 31 *1 5	RUSH 32 20 14 15 23 *1 26 11 16 30	13 8 6 7 3 25 28 *1 5
Atlanta Falcons	19 17 6 4 32 20 22 16 5 26 3	RUSH 4 9 *1 7 20 2 31 12 14 18 5	26 22 21 8 32 27 15 19 3 24	25 11 6 9 4 12 31 *1 5 29	RUSH 32 20 14 15 23 *1 26 11 16 30 2	13 8 6 7 3 25 28 *1 5 22
Atlanta Falcons	19 17 6 4 32 20 22 16 5 26 3	RUSH 4 9 *1 7 20 2 31 12 14 18 5 15	26 22 21 8 32 27 15 19 3 24 2	25 11 6 9 4 12 31 *1 5 29 19	RUSH 32 20 14 15 23 *1 26 11 16 30 2 28	13 8 6 7 3 25 28 *1 5 22 27
Atlanta Falcons Baltimore Ravens Buffalo Bills Carolina Panthers Chicago Bears Cincinnati Bengals Cleveland Browns Dallas Cowboys Denver Broncos Detroit Lions Green Bay Packers Houston Texans	19 17 6 4 32 20 22 16 5 26 3	RUSH 4 9 *1 7 20 2 31 12 14 18 5	26 22 21 8 32 27 15 19 3 24	25 11 6 9 4 12 31 *1 5 29	RUSH 32 20 14 15 23 *1 26 11 16 30 2	13 8 6 7 3 25 28 *1 5 22
Atlanta Falcons Baltimore Ravens Buffalo Bills Carolina Panthers Chicago Bears Cincinnati Bengals Cleveland Browns Dallas Cowboys Denver Broncos Detroit Lions Green Bay Packers Houston Texans Indianapolis Colts	19 17 6 4 32 20 22 16 5 26 3 11	RUSH 4 9 *1 7 20 2 31 12 14 18 5 15 22 T	26 22 21 8 32 27 15 19 3 24 2	25 11 6 9 4 12 31 *1 5 29 19	RUSH 32 20 14 15 23 *1 26 11 16 30 2 28 6	13 8 6 7 3 25 28 *1 5 22 27 9
Atlanta Falcons	19 17 6 4 32 20 22 16 5 26 3 11 12	RUSH 4 9 *1 7 20 2 31 12 14 18 5 15 22 T	26 22 21 8 32 27 15 19 3 24 2 12 7	25 11 6 9 4 12 31 *1 5 29 19 17 14	RUSH 32 20 14 15 23 *1 26 11 16 30 2 28 6 24	13 8 6 7 3 25 28 *1 5 22 27 9 23 16
Atlanta Falcons Baltimore Ravens Buffalo Bills Carolina Panthers Chicago Bears Cincinnati Bengals Cleveland Browns Dallas Cowboys Denver Broncos Detroit Lions Green Bay Packers Houston Texans Indianapolis Colts Jacksonville Jaguars Kansas City Chiefs Las Vegas Raiders	19 17 6 4 32 20 22 16 5 26 3 11 12 15 13 9 27	RUSH 4 9 *1 7 20 2 31 12 14 18 5 15 22 T 10 24 19 30	26 22 21 8 32 27 15 19 3 24 2 12 7 20 9 6 23	25 11 6 9 4 12 31 *1 5 29 19 17 14 24 22 2	RUSH 32 20 14 15 23 *1 26 11 16 30 2 28 6 24 9 18 21	13 8 6 7 3 25 28 *1 5 22 27 9 23 16 26 4
Atlanta Falcons	19 17 6 4 32 20 22 16 5 26 3 11 12 15 13 9 27	RUSH 4 9 *1 7 20 2 31 12 14 18 5 15 22 T 10 24 19 30 25	26 22 21 8 32 27 15 19 3 24 2 12 7 20 9 6 23	25 11 6 9 4 12 31 *1 5 29 19 17 14 24 22 2 15 28	RUSH 32 20 14 15 23 *1 26 11 16 30 2 28 6 24 9 18 21	13 8 6 7 3 25 28 *1 5 22 27 9 23 16 26 4 12
Atlanta Falcons Baltimore Ravens Buffalo Bills Carolina Panthers Chicago Bears Cincinnati Bengals Cleveland Browns Dallas Cowboys Denver Broncos Detroit Lions Green Bay Packers Houston Texans Indianapolis Colts Jacksonville Jaguars Kansas City Chiefs Las Vegas Raiders Los Angeles Chargers Los Angeles Rams	19 17 6 4 32 20 22 16 5 26 3 11 12 15 13 9 27 18 7	RUSH 4 9 *1 7 20 2 31 12 14 18 5 15 22 T 10 24 19 30 25 11	26 22 21 8 32 27 15 19 3 24 2 12 7 20 9 6 23 13	25 11 6 9 4 12 31 *1 5 29 19 17 14 24 22 2 15 28 20	RUSH 32 20 14 15 23 *1 26 11 16 30 2 28 6 24 9 18 21 17 12	13 8 6 7 3 25 28 *1 5 22 27 9 23 16 26 4 12 30 20
Atlanta Falcons Baltimore Ravens Buffalo Bills Carolina Panthers Chicago Bears Cincinnati Bengals Cleveland Browns Dallas Cowboys Denver Broncos Detroit Lions Green Bay Packers Houston Texans Indianapolis Cotts Jacksonville Jaguars Kansas City Chiefs Las Vegas Raiders Los Angeles Chargers Los Angeles Rams Miami Dolphins	19 17 6 4 32 20 22 16 5 26 3 11 12 15 13 9 27 18 7 *1	RUSH 4 9 *1 7 20 2 31 12 14 18 5 15 22 T 10 24 19 30 25 11 6	26 22 21 8 32 27 15 19 3 24 2 12 7 20 9 6 23 13 10 *1	25 11 6 9 4 12 31 *1 5 29 19 17 14 24 22 2 15 28 20 10	RUSH 32 20 14 15 23 *1 26 11 16 30 2 28 6 24 9 18 21 17 12 7	13 8 6 7 3 25 28 *1 5 22 27 9 23 16 26 4 12 30 20
Atlanta Falcons	19 17 6 4 32 20 22 16 5 26 3 11 12 15 13 9 27 18 7 *1	RUSH 4 9 *1 7 20 2 31 12 14 18 5 15 22 T 10 24 19 30 25 11 6 29	26 22 21 8 32 27 15 19 3 24 2 12 7 20 9 6 23 13 10 *1	25 11 6 9 4 12 31 *1 5 29 19 17 14 24 22 2 15 28 20 10	RUSH 32 20 14 15 23 *1 26 11 16 30 2 28 6 24 9 18 21 17 12 7 8	13 8 6 7 3 25 28 *1 5 22 27 9 23 16 26 4 12 30 20 15
Atlanta Falcons	19 17 6 4 32 20 22 16 5 26 3 11 12 15 13 9 27 18 7 *1 10 30	RUSH 4 9 *1 7 20 2 31 12 14 18 5 15 22 T 10 24 19 30 25 11 6 29 26	26 22 21 8 32 27 15 19 3 24 2 12 7 20 9 6 23 13 10 *1 5	25 11 6 9 4 12 31 *1 5 29 19 17 14 24 22 2 15 28 20 10 16 7	RUSH 32 20 14 15 23 *1 26 11 16 30 2 28 6 24 9 18 21 17 12 7 8	13 8 6 7 3 25 28 *1 5 22 27 9 23 16 26 4 12 30 20 15 24
Atlanta Falcons Baltimore Ravens Buffalo Bills Carolina Panthers Chicago Bears Chicago Bears Cleveland Browns Dallas Cowboys Denver Broncos Detroit Lions Green Bay Packers Houston Texans Indianapolis Colts Jacksonville Jaguars Kansas City Chiefs Las Vegas Raiders Los Angeles Chargers Los Angeles Rams Miami Dolphins Minnesota Vikings New England Patriots New Orleans Saints	19 17 6 4 32 20 22 16 5 26 3 11 12 15 13 9 27 18 7 *1 10 30 14	RUSH 4 9 *1 7 20 2 31 12 14 18 5 15 22 T 10 24 19 30 25 11 6 29 26 21	26 22 21 8 32 27 15 19 3 24 2 12 7 20 9 6 23 13 10 *1 5	25 11 6 9 4 12 31 *1 5 29 19 17 14 24 22 2 15 28 20 10 16 7	RUSH 32 20 14 15 23 *1 26 11 16 30 2 28 6 24 9 18 21 17 12 7 8 4	13 8 6 7 3 25 28 *1 5 22 27 9 23 16 26 4 12 30 20 15 24 11
Atlanta Falcons Baltimore Ravens Buffalo Bills Carolina Panthers Chicago Bears Chicago Bears Cleveland Browns Dallas Cowboys Denver Broncos Detroit Lions Green Bay Packers Houston Texans Indianapolis Colts Jacksonville Jaguars Kansas City Chiefs Las Vegas Raiders Los Angeles Chargers Los Angeles Rams Miami Dolphins Minnesota Vikings New England Patriots New Orleans Saints New York Giants	19 17 6 4 32 20 22 16 5 26 3 11 12 15 13 9 27 18 7 *1 10 30 14 29	RUSH 4 9 *1 7 20 2 31 12 14 18 5 15 22 T 10 24 19 30 25 11 6 29 26 21 16	26 22 21 8 32 27 15 19 3 24 2 12 7 20 9 6 23 13 10 *1 5 28 11	25 11 6 9 4 12 31 *1 5 29 19 17 14 24 22 2 15 28 20 10 16 7 13	RUSH 32 20 14 15 23 *1 26 11 16 30 2 28 6 24 9 18 21 17 12 7 8 4 22 29	13 8 6 7 3 25 28 *1 5 22 27 9 23 16 26 4 12 30 20 15 24 11 10
Atlanta Falcons Baltimore Ravens Buffalo Bills Carolina Panthers Chicago Bears Chicago Bears Cleveland Browns Dallas Cowboys Denver Broncos Detroit Lions Green Bay Packers Houston Texans Indianapolis Colts Jacksonville Jaguars Kansas City Chiefs Las Vegas Raiders Los Angeles Chargers Los Angeles Chargers Miami Dolphins Minnesota Vikings New England Patriots New Orleans Saints New York Giants New York Giants Saints Saints Sa	19 17 6 4 32 20 22 16 5 26 3 11 12 15 13 9 27 18 7 *1 10 30 14 29 31	RUSH 4 9 *1 7 20 2 31 12 14 18 5 15 22 T 10 24 19 30 25 11 6 29 26 21 16 22 T	26 22 21 8 32 27 15 19 3 24 2 12 7 20 9 6 23 13 10 *1 5 28 11	25 11 6 9 4 12 31 *1 5 29 19 17 14 24 22 2 15 28 20 10 16 7 13 27 3	RUSH 32 20 14 15 23 *1 26 11 16 30 2 28 6 24 9 18 21 17 12 7 8 4 22 29 25	13 8 6 7 3 25 28 *1 5 22 27 9 23 16 26 4 12 30 20 15 24 11 10 19 2
Atlanta Falcons Baltimore Ravens Buffalo Bills Carolina Panthers Chicago Bears Chicago Bears Cleveland Browns Dallas Cowboys Denver Broncos Detroit Lions Green Bay Packers Houston Texans Indianapolis Colts Jacksonville Jaguars Kansas City Chiefs Las Vegas Raiders Los Angeles Chargers Los Angeles Rams Miami Dolphins Minnesota Vikings New England Patriots New Orleans Saints New York Giants New York Jets Philadelphia Eagles	19 17 6 4 32 20 22 16 5 26 3 11 12 15 13 9 27 18 7 *1 10 30 14 29 31 8	RUSH 4 9 *1 7 20 2 31 12 14 18 5 15 22 T 10 24 19 30 25 11 6 29 26 21 16 22 T 8	26 22 21 8 32 27 15 19 3 24 2 12 7 20 9 6 23 13 10 *1 5 28 11 31 30 16	25 11 6 9 4 12 31 *1 5 29 19 17 14 24 22 2 15 28 20 10 16 7 13 27 3 26	RUSH 32 20 14 15 23 *1 26 11 16 30 2 28 6 24 9 18 21 17 12 7 8 4 22 29 25 10	13 8 6 7 3 25 28 *1 5 22 27 9 23 16 26 4 12 30 20 15 24 11 10 19 2 31
Atlanta Falcons Baltimore Ravens Buffalo Bills Carolina Panthers Chicago Bears Cincinnati Bengals Cleveland Browns Dallas Cowboys Denver Broncos Detroit Lions Green Bay Packers Houston Texans Indianapolis Colts Jacksonville Jaguars Kansas City Chiefs Las Vegas Raiders Los Angeles Chargers Los Angeles Rams Miami Dolphins Minnesota Vikings New Greans Saints New York Giants New York Jets Philadelphia Eagles Pittsburgh Steelers	19 17 6 4 32 20 22 16 5 26 3 11 12 15 13 9 27 18 7 *1 10 30 14 29 31 8 25	RUSH 4 9 *1 7 20 2 31 12 14 18 5 15 22 T 10 24 19 30 25 11 6 29 26 21 16 22 T 8 13	26 22 21 8 32 27 15 19 3 24 2 12 7 20 9 6 23 13 10 *1 5 28 11 31 30 16 25	25 11 6 9 4 12 31 *1 5 29 19 17 14 24 22 2 15 28 20 10 16 7 13 27 3 26 21	RUSH 32 20 14 15 23 *1 26 11 16 30 2 28 6 24 9 18 21 17 12 7 8 4 22 29 25 10 19	13 8 6 7 3 25 28 *1 5 22 27 9 23 16 26 4 12 30 20 15 24 11 10 19 2 31 17
Atlanta Falcons Baltimore Ravens Buffalo Bills Carolina Panthers Chicago Bears Cincinnati Bengals Cleveland Browns Dallas Cowboys Denver Broncos Detroit Lions Green Bay Packers Houston Texans Indianapolis Colts Jacksonville Jaguars Kansas City Chiefs Las Vegas Raiders Los Angeles Chargers Los Angeles Rams Miami Dolphins Minnesota Vikings New England Patriots New Orleans Saints New York Giants New York Giants New York Jets Philadelphia Eagles Pittsburgh Steelers San Francisco 49ers	19 17 6 4 32 20 22 16 5 26 3 11 12 15 13 9 27 18 7 *1 10 30 14 29 31 8	RUSH 4 9 *1 7 20 2 31 12 14 18 5 15 22 T 10 24 19 30 25 11 6 29 26 21 16 22 T 8	26 22 21 8 32 27 15 19 3 24 2 12 7 20 9 6 23 13 10 *1 5 28 11 31 30 16	25 11 6 9 4 12 31 *1 5 29 19 17 14 24 22 2 15 28 20 10 16 7 13 27 3 26	RUSH 32 20 14 15 23 *1 26 11 16 30 2 28 6 24 9 18 21 17 12 7 8 4 22 29 25 10	13 8 6 7 3 25 28 *1 5 22 27 9 23 16 26 4 12 30 20 15 24 11 10 19 2 31
Atlanta Falcons Baltimore Ravens Buffalo Bills Carolina Panthers Chicago Bears Cincinnati Bengals Cleveland Browns Dallas Cowboys Denver Broncos Detroit Lions Green Bay Packers Houston Texans Indianapolis Cotts Jacksonville Jaguars Kansas City Chiefs Las Vegas Raiders Los Angeles Chargers Los Angeles Rams Miami Dolphins Minnesota Vikings New England Patriots New Orleans Saints New York Giants New York Giants Pittsburgh Steelers San Francisco 49ers Seattle Seahawks	19 17 6 4 32 20 22 16 5 26 3 11 12 15 13 9 27 18 7 *1 10 30 14 29 31 8 25 2	RUSH 4 9 *1 7 20 2 31 12 14 18 5 15 22 T 10 24 19 30 25 11 6 29 26 21 16 22 T 8 13 3	26 22 21 8 32 27 15 19 3 24 2 12 7 20 9 6 23 13 10 *1 5 28 11 31 30 16 25 4	25 11 6 9 4 12 31 *1 5 29 19 17 14 24 22 2 15 28 20 10 16 7 13 27 3 26 21 8	RUSH 32 20 14 15 23 *1 26 11 16 30 2 28 6 24 9 18 21 17 12 7 8 4 22 29 25 10 19 3	13 8 6 7 3 25 28 *1 5 22 27 9 23 16 26 4 12 30 20 15 24 11 10 19 2 31 17
Atlanta Falcons Baltimore Ravens Buffalo Bills Carolina Panthers Chicago Bears Cincinnati Bengals Cleveland Browns Dallas Cowboys Denver Broncos Detroit Lions Green Bay Packers Houston Texans Indianapolis Colts Jacksonville Jaguars Kansas City Chiefs Las Vegas Raiders Los Angeles Chargers Los Angeles Rams Miami Dolphins Minnesota Vikings New England Patriots New Orleans Saints New York Giants New York Jets Philadelphia Eagles Prittsburgh Steelers San Francisco 49ers Seattle Seahawks Tampa Bay Buccaneers	19 17 6 4 32 20 22 16 5 26 3 11 12 15 13 9 27 18 7 *1 10 30 14 29 31 8 25 2	RUSH 4 9 *1 7 20 2 31 12 14 18 5 15 22 T 10 24 19 30 25 11 6 29 26 21 16 22 T 8 13 3 28	26 22 21 8 32 27 15 19 3 24 2 12 7 20 9 6 23 13 10 *1 5 28 11 31 30 16 25 4	25 11 6 9 4 12 31 *1 5 29 19 17 14 24 22 2 15 28 20 10 16 7 13 27 3 26 21 8 30	RUSH 32 20 14 15 23 *1 26 11 16 30 2 28 6 24 9 18 21 17 12 7 8 4 22 29 25 10 19 3 31	13 8 6 7 3 25 28 *1 5 22 27 9 23 16 26 4 12 30 20 15 24 11 10 19 2 31 17 14 21
Atlanta Falcons	19 17 6 4 32 20 22 16 5 26 3 11 12 15 13 9 27 18 7 *1 10 30 14 29 31 8 25 2 21 23 28 24	RUSH 4 9 *1 7 20 2 31 12 14 18 5 15 22 T 10 24 19 30 25 11 6 29 26 21 16 22 T 8 13 3 28 32	26 22 21 8 32 27 15 19 3 24 2 12 7 20 9 6 23 13 10 *1 5 28 11 31 30 16 25 4 14 17 29 18	25 11 6 9 4 12 31 *1 5 29 19 17 14 24 22 2 15 28 20 10 16 7 13 27 3 26 21 8 30 23	RUSH 32 20 14 15 23 *1 26 11 16 30 2 28 6 24 9 18 21 17 12 7 8 4 22 29 25 10 19 3 31 5	13 8 6 7 3 25 28 *1 5 22 27 9 23 16 26 4 12 30 20 15 24 11 10 19 2 31 17 14 21 29



JAGUARS 2023 TEAM STATS

LACKCONVILLE JACHARC / RECHIAR CEACON WEEK / / TURQUEU ERIDAY AUGUST 22, 202

JACKSONVILLE	JAGUAR	S / REGUL	AR SE	ASON V	VEEK 4	/ THROU	3H FRI	DAY, AUGU	JST 23	, 2024						
WON 9, LOST 8						DOUG	PEDERS	ON (17 GAM	ES)	* RUSHING	NO. 267	YDS 1,008	AVG 3.8	LON 62	IG	TD
09/10	W	31-21		at In	dianapolis	3		65.749	9	T. Etienne Jr. T. Lawrence	70	339	4.8	26		11 4
09/17	Ļ	9-17		Kans	sas City			69,61		T. Bigsby	50	132	2.6	12	!	2
09/24 10/01	L W	17-37 23-7		Hous	ston nta (Londo	· n)		61,466 85,716	6	D. Johnson	41 8	108 35	2.6 4.4	19 19		0
10/01	W	25-20			ıffalo	,,,		61,273		C. Beathard C. Ridley	9	23	2.6	18		0 0
10/15	W	37-20		India	napolis			64,85	1	C. Kirk	1	6	6.0	6		ő
10/19	W	31-24			w Orlean	S		70,009		J. Agnew	4	-2	-0.5	1		0
10/29 11/12	L VV	20-10 3-34			ttsburgh Francisco			67,225 69,27		M. Barkley TEAM	3 453	-3 1.646	-1.0 3.6	-1 62	' †	0 17
11/19	W	34-14		Tenn	essee			67,175	5	OPPONENTS	453 421	1,646 1,752	3.6 4.2	62 69		17 15
11/26	W L	24-21			ouston			71,324		* RECEIVING	TAR	NO.	YDS 963	AVG	LONG	TD
12/04 12/10	Ĺ	31-34 (OT) 27-31			innati eveland			67,95° 67,43°		E. Engram	143	114		8.4	34	4
12/17	L	7-23		Balti	more			68,02	1	C. Ridley C. Kirk	136 85	76 57	1,016 787	13.4 13.8	59t 57	8
12/24	L W	12-30			mpa Bay			62,547		T. Etienne Jr.	73	58	476	8.2	56t	1
12/31 01/07	L VV	26-0 20-28		Caro at Te	ina innessee			67,215 63,74		Z. Jones	64	34	321	9.4	36	2
0.1707	_		23 TFA	M STATI				00,7-1		J. Agnew P. Washington	21 21	14 16	225 132	16.1 8.3	65t 19t	1 2
			LUILA	I-I JIAII.	31103	JA		OPP.		T. Jones	18	11	83	7.5	15	0
FIRST DOWNS						33		314		L. Farrell	15	13	155	11.9	42	0
Rushing Passing						9 19		99 198		D. Johnson B. Strange	12 9	10 5	140 35	14.0 7.0	42 17	0 1
Penalty						3		17		E. Cooks	4	3	38	12.7	23	Ó
Third Do	wn-Made/	Att				87/22		84/230		T. Bigsby	4	1	6	6.0	6	0
	own Efficier Down-Made					38.29 13/2		36.5% 21/41		J. Hasty TEAM	2 607	0 412	0 4,377	0.0 10.6	0 65 t	0 22
Fourth D	Down Efficie					44.89	6	51.2%		OPPONENTS	594	404	4,355	10.8	76t	22 27
TOTAL NET YARDS	;	-				5,77		5,828		* INTERCEPTIONS	NO.	YDS	AVG	LON	IG .	TD
Avg. Per Total Pla						339. 1,11		342.8 1,078		D. Williams	4	72	18.0	61	t	1
Avg. Per	Play					5.		5.4		A. Cisco A. Johnson	4 2	68 50	17.0 25.0	29 27		0 0
NET YARDS RUSHI	ING					1,64		1,752		R. Jenkins	2	42	21.0	24		0
Avg. Per Total Ru						96. 45		103.1 421		F. Oluokun	1	24	24.0	24		1
Avg. Per						3.		4.2		J. Hines-Allen T. Campbell	1	8 0	8.0 0.0	8		0
NET YARDS PASSI						4,12		4,076		A. Wingard	i	0	0.0	0		0
Avg. Per	r Game 'Yards Lost					242. 41/25		239.8 40/279		TEAM	16	264 114	16.5	61		2
Gross Ya		•				4,37	7	4,355		OPPONENTS	15		7.6	34		
Attempts	s/Completi	ions				620/41	2	617/404		* FUMBLES	FUM	LST	FF	RE	С	TD
Pct. of C Had Inte	completion					66.59 1		65.5% 16		T. Lawrence T. Bigsby	12 2	2	0	3		0
PUNTS/AVERAGE	cepteu					61/47.		71/47.0		E. Engram	3	2	0	1		Ö
Net Punt	ting Averag	ge				43.		41.9		C. Kirk	2	2	0	0		0
PUNT RETURN/AV KICKOFF RETURN/						29/10. 29/23.		22/6.5 14/25.4		J. Agnew T. Campbell	1 1	1	0	0		0 0
INTERCEPTION RE		€.				16/16.	, 5	14/8.1		P. Washington	2	1	0	2		Ö
PENALTIES/YARDS	S					83/64	4	108/961		C. Beathard	1	0	0 1	0		0
FUMBLES/BALL LO TOUCHDOWNS	DST					28/1 4		18/11 44		A. Cisco T. Etienne Jr.	1	0 N	n N	0		0 0
Rushing						1		15		L. Fortner	2	Ö	ŏ	Ö		Ö
Passing						2		27		A. Harrison	0 0	0	0	1		0
Returns EXTRA POINTS/AT	TEMPTS					35/3	2	2 42/42		D. Johnson F. Oluokun	0	0	1	1		0 0
TWO POINT CONVE		IT.				33/3		1/2		C. Ridley	1	Ō	Ó	Ô		0
FIELD GOALS/ATTI						30/3		21/26		TEAM OPPONENTS	29 18	16 11	2 0	10 2		0
AVG. TIME OF POS						30:4	0	29:20		_						0
* SCORE BY PERIO TEAM	DS	Q1 61		Q2 106	Q3 104	04 106			PTS 377	* PUNTING L. Cooke	NO. 61 2	YDS AVG 2,893 47.4	NET 43.8	TB IN 29	LG 65	В 0
OPPONENTS		43		109	104	112			371	TEAM		,893 47.4	43.8	4 29	65	0
SCORING	TI	D RU	PA	RT	K-PAT	FG	2PT	S	PTS	OPPONENTS		,335 47.0	41.9	3 25		0
B. McManus	0 1:		PA 0 1	0 0	35/35	30/37	0 2	0 0	125	* PUNT RETURNS J. Agnew	RET 14	FC	YDS 144	AVG 10.3	LONG 48	TD 0
T. Etienne Jr. C. Ridley	8		8	0	0/0 0/0	0/0 0/0	1	0	76 50	P. Washington	12	5	126	10.5	26	0
E. Engrám	4	0	4	0	0/0	0/0	0	0	24	C. Kirk	2	3	27	13.5	15	0
T. Lawrence	4		0 3	0	0/0	0/0	0	0	24	T. Campbell	1 29	0 17	0 297	0.0 10.2	0 48	0
C. Kirk T. Bigsby	2		0	0	0/0 0/0	0/0 0/0	0	0	18 12	TEAM OPPONENTS	22	22	143	6.5	16	0
Z. Jones	2	0	2	Ö	0/0	0/0	0	0	12	* KICKOFF RETURNS	NO.	YDS	AVG	LON	NG .	TD
P. Washington	2		2	0	0/0 0/0	0/0 0/0	0 0	0 n	12	J. Agnew	15	391	26.1	53 22		0
J. Agnew F. Oluokun	i	_	Ó	1	0/0	0/0	0	0	6 6	D. Johnson	7 4	126 99	18.0 24.8	22 31		0
B. Strange	1	•	1	Ó	0/0	0/0	0	Ō	6	T. Bigsby P. Washington	2	99 51	24.8 25.5	33		0 0
D. Williams	1	0	0	1	0/0	0/0	0	0 0	6	D. Thomas	1	21	21.0	21		0
TEAM OPPONENTS	4	1 17 4 15	22 27	2	35/35 42/42	30/37 21/26	3 1		377 371	TEAM	29	688	23.7	53		0 1
2-Pt Conv. C. Ridley	v 1 T Ftier	ne Ir 2 TM	3-6 0	PP 1-2						OPPONENTS	14	356	25.4	85		
B McManus (450)	(32G 49C	22G) (//8W/P	51R 3	3G) (54C	43G 38G) (ፕፕሮ) (ኣჾ	3 496 1	516) (436) (5	ng	* FIELD GOALS B. McManus	1-19 0/0	20-29 4/4	30-39 10/10	40 - 11/	49 13	50+ 5/10
51G, 38G, 37G) (37G	3) (30,6, 250	G) (40G, 48G	53G, 5	5WR) (48	WR, 40G)	(-) (50RU,	55WL) (52WR) (35G,	,	TEAM	0/0	4/4	10/10	11/	13	5/10
B. McManus: (456) 516, 386, 376) (376 266, 246, 346) (446 OPP : (386) (286, 26 (57CR, 546, 486) (5	a, 30G) 5G, 33G) (28	8G, 56G) (51°	NR, 23	9, 35G, 42	2G) (22G. 8	31WR) (39G	, 35G) (50WR, 58CR)		OPPONENTS	0/0	7/7	7/7	3/	3	5/10 4/9
(57CR, 54G, 48G) (5	55Ġ) (43Ġ, 2	26Ġ, 34Ġ) (24	G, 31G	,51G)	, , .==, ,	,,-,-	, (,,								
SACKS: J. Hines-Al	llen 175 T	Walker 10 () R Ro	hertson-l	Harris 3.5	F Oluokur	25 K	Chaicean 2 ft	Λ loh	nson 1.0, A. Gotsis 1.0, R. Je	anking 1 N N S	mont 1 ft A Cisc	0.05 TM //0	0 OPP /1 0 F	IIM/I OST: T	Lawrence

SACKS: J. Hines-Allen 17.5, T. Walker 10.0, R. Robertson-Harris 3.5, F. Oluokun 2.5, K. Chaisson 2.0, A. Johnson 1.0, A. Gotsis 1.0, R. Jenkins 1.0, D. Smoot 1.0, A. Cisco 0.5, TM 40.0, OPP 41.0 FUM/LOST: T. Lawrence 12/7, E. Engram 3/2, T. Bigsby 2/2, C. Kirk 2/2, P. Washington 2/1, L. Fortner 2/0, J. Agnew 1/1, T. Campbell 1/1, T. Etienne Jr. 1/0, A. Cisco 1/0, C. Beathard 1/0, C. Ridley 1/0, TM 29/16, OPP 18/11

* PASSING	ATT	CMP	YDS	CMP%	YDS/ATT	TD	TD%	INT	INT%	LONG	SACK	LOST	RATING
T. Lawrence	564	370	4,016	65.6	7.1	21	3.7	14	2.5	65t	35	224	88.5
C. Beathard	53	40	349	75.5	6.6	1	1.9	0	0.0	48	6	27	98.7
C. Kirk	2	1	-1	50.0	-0.5	0	0.0	0	0.0	0	0	0	56.3
L. Cooke	1	1	13	100.0	13.0	0	0.0	0	0.0	13	0	0	118.8
TEAM	620	412	4,377	66.5	7.1	22	3.5	14	2.3	65t	41	251	89.3
OPPONENTS	617	404	4,355	65.5	7.1	27	4.4	16	2.6	76t	40	279	89.8



DOLPHINS 2023 STATS

MIAMI DOLPHINS / REGULAR	R SEASON W	IEEK 4 / THROU	GH FRIDAY, AU	GUST 23, 2024						
W0N 11, L0ST 6			MIKE MCDAN	IEL (17 GAMES)	* RUSHING	NO. 209	YDS 1,012	AVG 4.8	LONG	TD
09/10 W 3	6-34	at L.A. Chargers		70,240	R. Mostert D. Achane	103	800	4.8 7.8	49 76t	18 8
09/17 W 2	4-17	at New England		64,628	J. Wilson Jr.	41	188	4.6	15	Ö
	0-20	Denver		65,522	C. Brooks	19	106	5.6	52	0
	:0-48 :1-16	at Buffalo N.Y. Giants		70,881 65.654	T. Tagovailoa	35 22	74 61	2.1 2.8	9 10	0
	2-21	Carolina		65,529	S. Ahmed E. Ezukanma	5	22	4.4	12	1 0
10/22 L 1	7-31	at Philadelphia		69,879	D. Evans	2	16	8.0	13	0
	1-17	New England		65,836	T. Hill	6	15	2.5	14	0
	4-21 :0-13	at Kansas City Las Vegas		50,023 66.026	J. Waddle B. Berrios	3 1	12 11	4.0 11.0	12 11	0
	.u-13 l4-13	at N.Y. Jets		82,973	A. Ingold	2	0	0.0	0	0
12/03 W 4	5-15	at Washington		63,459	M. White	8	-9	-1.1	Ō	0
	7-28	Tennessee		66,068	TEAM	456	2,308 1,650	5.1 3.8	76t 55	27 15
	10-0 12-20	N.Y. Jets Dallas		65,967 66,410	OPPONENTS	433	1,650	3.8	55	
	9-56	at Baltimore		71,196	* RECEIVING	TAR 171	NO. 119	YDS AV	/G LONG 5.1 78t	TD
01/07 L 1	4-21	Buffalo		66,292	T. Hill J. Waddle	171	72	1,014		13 4
	2023 TEA	M STATISTICS			D. Smythe	43	35		0.5 22	0
			MIA	OPP.	C. Wilson Jr.	38	22	296 13	3.5 31t	3
FIRST DOWNS			360	321	D. Achane	37	27	197 7		3
Rushing Passing			113 223	109 186	B. Berrios	33 32	27 25	238 8 175 7		1
Penalty			24	26	R. Mostert S. Ahmed	23	16		.0 22 .5 20	1
Third Down-Made/Att			85/202	84/216	J. Wilson Jr.	17	14	85 6	.1 12	0
Third Down Efficiency			42.1%	38.9%	A. Ingold	16	13	119 9		0
Fourth Down-Made/Att Fourth Down Efficiency			11/25 44.0%	14/30 46.7%	R. Cracraft	12 9	9 6	121 13 48 8	3.4 24 0 19	1
TOTAL NET YARDS			44.0% 6,822	46.7% 5,411	J. Hill C. Claypool	7	6 4	48 8 26 6		0
Avg. Per Game			401.3	318.3	R. Chosen	6	4	126 31	.5 68t	1
Total Plays			1,053	1,057	E. Ezukanma	1	0	0 0	.0 0	Ó
Avg. Per Play NET YARDS RUSHING			6.5 2,308	5.1 1,650	TEAM OPPONENTS	549 541	393 380	4,698 12 4,129 10	2.0 78t 0.9 75t	30 27
Avg. Per Game			135.8	97.1						
Total Rushes			456	433	* INTERCEPTIONS J. Ramsey	NO.	YDS 52	AVG 17.3	LONG	TD 0
Avg. Per Rush			5.1	3.8	B. Jones	2	40	20.0	40	0
NET YARDS PASSING Avg. Per Game			4,514 265.5	3,761 221.2	J. Baker	2	23	11.5	22t	ī
Sacked/Yards Lost			31/184	56/371	J. Holland	1	99	99.0	99t	1
Gross Yards			4,698	4,132	A. Van Ginkel	1	33 8	33.0 8.0	33t 8	1
Attempts/Completions			566/393	568/380	E. Apple E. Ogbah	i	5	5.0	5	0
Pct. of Completion			69.4%	66.9%	J. Phillips	i	5	5.0	5	0
Had Intercepted PUNTS/AVERAGE			15 53/45.7	15 67/49.0	Z. Sieler	1	5	5.0	5t	1
Net Punting Average			40.7	43.9	D. Elliott	1	0	0.0 0.0	0 0	0
PUNT RETURN/AVG.			27/9.8	17/12.2	X. Howard	15		1 8.0	99t	0
KICKOFF RETURN/AVG.			18/24.5	15/30.5 15/19.8	OPPONENTS	15	270 297	19.8	102t	4 3
INTERCEPTION RETURN/AVG. PENALTIES/YARDS			15/18.0 97/767	15/19.8 96/719	* FUMBLES	FUM	LST	FF	REC	TD
FUMBLES/BALL LOST			24/10	19/12	T. Tagovailoa	13	5	0	9	0
TOUCHDOWNS			61	48	D. Achane	1	1	0	0	0
Rushing			27	15	J. Hill T. Hill	1	1	0	0	0
Passing Returns			30 4	27 6	R. Mostert	4	i	0	1	0
EXTRA POINTS/ATTEMPTS			58/59	45/46	M. White	1	1	0	Ô	Ö
TWO POINT CONVERSION/ATT.			0/2	2/2	B. Berrios	1	0	0	2	0
FIELD GOALS/ATTEMPTS			24/28	18/21	C. Claypool L. Eichenberg	0	0	0	1 0	0
AVG. TIME OF POSSESSION			30:10	29:50	TEAM				13	0
* SCORE BY PERIODS		Q2 Q3	Q4	OT PTS	OPPONENTS	24 19	10 12	0	2	0
TEAM OPPONENTS		182 104 128 51	108 129	0 496 0 391	* PUNTING	NO.	YDS AVG	NET TB	IN LG	В
	RU PA	RT K-PAT		S PTS	J. Bailey	53	2.424 45.7	40.7 3	20 66	0
I Sanders 0	0 0	0 58/59	FG 2PT 24/28 0	0 130	TEAM	53 : 67 :	2,424 45.7 3,285 49.0	40.7 3 43.9 4	20 66 25 68	0
R. Mostert 21	18 3	0 0/0	0/0 0	0 126	OPPONENTS		3,263 49.U			
T. Hill 13 D. Achane 11	0 13 8 3	0 0/0 0 0/0	0/0 0 0/0 0	0 78 0 66	* PUNT RETURNS B. Berrios	RET 23	FC 24	YDS AV 235 10	VG LONG 0.2 19	TD 0
D. Achane 11 J. Waddle 4	8 3 0 4	0 0/0	0/0 0	0 66	C. Wilson Jr.	23 4	24		.5 14	0
C. Wilson Jr. 3	0 3	0 0/0	0/0 0	0 18	TEAM	27	26	265 9	.8 19	
S. Ahmed 2	1 1	0 0/0	0/0 0	0 12	TEAM OPPONENTS	17	19	207 12	2.2 96t	0 1
J. Baker 1	0 0	1 0/0 0 0/0	0/0 0 n/n 0	0 6	* KICKOFF RETURNS	NO.	YDS	AVG	LONG	TD
B. Berrios 1 R. Chosen 1	0 1 0 1	0 0/0 0 0/0	0/0 0 0/0 0	0 6 0 6	B. Berrios	18	441	24.5	33	0
R. Cracraft 1	0 1	0 0/0	0/0 0	0 6	TEAM OPPONENTS	18 15	441 457	24.5 30.5	33 99t	0 1
J. Holland 1	0 0	1 0/0	0/0 0	0 6						
Z. Sieler 1	0 0 0 0	1 0/0	0/0 0	0 6	* FIELD GOALS	1-19 0/0	20-29 6/6	30-39 7/7	40-49 6/8	50+ 5/7
A. Van Ginkel 1 TEAM 61		1 0/0 4 58/59	0/0 0 24/28 0		J. Sanders TEAM	0/0 0/0	6/6 6/6	7/7	6/8	5/7 5/7 3 /5
TEAM 61 OPPONENTS 48	27 30 15 27	4 58/59 6 45/46	18/21 2	0 496 0 391	TEAM OPPONENTS	0/0	6/6 5/5	7/7 6/6	4/5	3/5
2-Pt Copy: TM 0-2 OPP 2-2										

²⁻Pt Conv: TM 0-2, OPP 2-2

J. Sanders: (236, 416, 456) (236, 498, 55WL) (-) (-) (406) (-) (406) (306) (-) (50WL, 416, 516) (386, 546) (496) (448, 206, 316) (376, 276, 356) (576, 526, 546, 356, 296) (276, 386) (-) (496) (526) (496) (316, 256) (536, 336) (55WL, 496, 376, 516) (43WR) (246) (386) (346, 476) (53WR) (286, 236) (436, 336)

SACKS: 8. Chubb 11.0, Z. Sieler 10.0, C. Wilkins 9.0, J. Phillips 6.5, A. Van Ginkel 6.0, E. Ogbah 5.0, J. Baker 1.5, M. Ingram 1.5, D. Long Jr. 1.0, K. Kohou 1.0, D. Hand 1.0, R. Davis 1.0, J. Bethel 0.5, D. Riley 0.5, E. Apple 0.5, TM 56.0, OPP 31.0 FUM/LOST: T. Tagovailoa 13/5, R. Mostert 4/1, L. Eichenberg 2/0, D. Achane 1/1, J. Hill 1/1, M. White 1/1, T. Hill 1/1, B. Berrios 1/0, TM 24/10, OPP 19/12

* PASSING	ATT	CMP	YDS	CMP%	YDS/ATT	TD	TD%	INT	INT%	LONG	SACK	LOST	RATING
T. Tagovailoa	560	388	4,624	69.3	8.3	29	5.2	14	2.5	78t	29	171	101.1
M. White	6	5	74	83.3	12.3	1	16.7	1	16.7	68t	0	0	118.1
D. Achane	0	0	0			0		0			1	6	
C. Wilson Jr.	0	0	0			0		0			1	7	
TEAM	566	393	4,698	69.4	8.3	30	5.3	15	2.7	78t	31	184	101.2
OPPONENTS	568	380	4,132	66.9	7.3	27	4.8	15	2.6	75t	56	371	93.0



LAST MATCHUP VS. DOLPHINS



2021 WEEK 6





Miami Dolphins	7	6	0	7	_	20
Jacksonville Jaguars	3	7	7	6	_	23

			SCORING DRIVES		
TEAM	QTR	TIME	SCORING PLAY	MIA	JAX
Dolphins	1	07:45	J.Waddle 6 yd. pass from T.Tagovailoa (J.Sanders kick) (13-75, 7:15)	7	0
Jaguars	1	03:49	M.Wright 40 yd. Field Goal (8-56, 3:56)	7	3
Dolphins	2	14:15	J.Sanders 33 yd. Field Goal (9-66, 4:34)	10	3
Dolphins	2	05:38	J.Sanders 24 yd. Field Goal (8-32, 3:11)	13	3
Jaguars	2	00:40	M.Jones 28 yd. pass from T.Lawrence (M.Wright kick) (6-49, 1:05)	13	10
Jaguars	3	12:29	J.Robinson 1 yd. run (M.Wright kick) (5-75, 2:31)	13	17
Dolphins	4	10:22	J.Waddle 2 yd. pass from T.Tagovailoa (J.Sanders kick) (7-91, 3:53)	20	17
Jaguars	4	03:40	M.Wright 54 yd. Field Goal (9-44, 2:59)	20	20
Jaguars	4	00:00	M.Wright 53 yd. Field Goal (5-11, 1:42)	20	23

JACKSONVILLE JAGUARS										
PASSING	ATT	СР	YDS	SK/YD	TD	LG	INT	RTG		
Trevor Lawrence	41	25	319	2/7	1	29	0	93.4		
TOTAL	41	25	319	2/7	1	29	0	93.4		

RUSHING	ATT	YDS	AVG	LG	TD
James Robinson	17	73	4.3	24	1
Trevor Lawrence	2	11	5.5	12	0
TOTAL	19	84	4.4	24	1

RECEIVING	N0	YDS	AVG	LG	TD
Marvin Jones Jr.	7	100	14.3	28t	1
Laviska Shenault Jr.	6	54	9.0	12	0
Jamal Agnew	5	78	15.6	29	0
James Robinson	3	28	9.3	11	0
Dan Arnold	2	27	13.5	19	0
Luke Farrell	1	21	21.0	21	0
Chris Manhertz	1	11	11.0	11	0
TOTAL	25	319	12.8	29	1

TOP DEFENSE	TOT	SOLO	AST	SCK	YDS	INT
Damien Wilson	12	9	3	0.0	0.0	0
Rayshawn Jenkins	9	6	3	0.0	0.0	0
Andrew Wingard	7	5	2	0.0	0.0	0

FIELD GOALS	FGM/FGA	PERCENT	RESULTS
Matthew Wright	3-3	100.0	40G, 54G, 53G
TOTAL	3-3	100 0	

MIAMI DOLPHINS								
PASSING	ATT	СР	YDS	SK/YD	TD	LG	INT	RTG
Tua Tagovailoa	47	33	329	0/0	2	32	1	95.1
Jacoby Brissett	1	1	25	0/0	0	25	0	118.8
TOTAL	48	34	354	0/0	2	32	1	97.0

RUSHING	ATT	YDS	AVG	LG	TD
Malcolm Brown	5	24	4.8	16	0
Salvon Ahmed	7	22	3.1	5	0
Tua Tagovailoa	3	22	7.3	8	0
Myles Gaskin	5	9	1.8	4	0
TOTAL	20	77	3.9	16	0

RECEIVING	NO	YDS	AVG	LG	TD
Jaylen Waddle	10	70	7.0	14	2
Mike Gesicki	8	115	14.4	32	0
Durham Smythe	5	59	11.8	25	0
Mack Hollins	4	61	15.3	20	0
Albert Wilson	2	14	7.0	12	0
Myles Gaskin	2	5	2.5	5	0
Salvon Ahmed	1	15	15.0	15	0
Cethan Carter	1	8	8.0	8	0
Malcolm Brown	1	7	7.0	7	0
TOTAL	34	354	10.4	32	2

TOP DEFENSE	тот	SOLO	AST	SCK	YDS	INT
Jerome Baker	8	5	3	0.0	0.0	0
Andrew Van Ginkel	6	5	1	0.0	0.0	0
Jevon Holland	6	4	2	0.0	0.0	0

FIELD GOALS	FGM/FGA	PERCENT	RESULTS
Jason Sanders	2-3	66.7	33G, 24G, 58WL
TOTAL	2_2	44.0	

Team Statistics	Dolphins	Jaguars
First Downs	23	21
3rd-Down Eff. (Made/Att/Pct)	9/17/53%	3/12/25%
4th-Down Eff. (Made/Att/Pct)	1/2/50%	2/3/67%
Total Net Yards	431	396
Total Plays	68	62
Yards Per Play	6.3	6.4
Rushes/Net Yards	20/77	19/84
Net Passing	354	312
Pass Attempts/Completions	48/34	41/25
Had Intercepted	1	0
Sacked/Yards Lost	0/0	2/7
Punts/Average	4/39.5	4/38.0
Penalties/Yards	7/55	8/54
Fumbles/Lost	1/0	1/1
Possession Time	32:40	27:20

BY JAGUARS		BY OPPONENT
* Never Has Happened *	PASSING 500 YARDS PASSING	527 yards, Matt Schaub @ Houston, 11/18/12
43 att., Trevor Lawrence @ Tennessee, 01/07/24	40+ PASS ATTEMPTS	45 att., Joe Flacco @ Cleveland, 12/10/23
50 att., Trevor Lawrence @ Cleveland, 12/10/23	50+ PASS ATTEMPTS	55 att., Derek Carr @ New Orleans, 10/19/23
430 yards, Blake Bortles @ Kansas City, 10/07/18	400 YARDS PASSING	412 yards, Drew Brees @ New Orleans, 12/27/15
364 yards, Trevor Lawrence @ Houston, 11/26/23	300 YARDS PASSING	311 yards, Joe Flacco @ Cleveland, 12/10/23
* Never Has Happened *	SIX TOUCHDOWN PASSES	* Never Has Happened *
* Never Has Happened *	SEVEN TOUCHDOWN PASSES	* Never Has Happened *
5 tds, Blake Bortles @ Tennessee, 12/06/15	FIVE+ TOUCHDOWN PASSES	5 tds, Matt Schaub @ Houston, 11/18/12
5 tds, Blake Bortles: (2, 1, 8, 9, 7) @ Tennessee, 12/06/15	FIVE TOUCHDOWN PASSES	5 tds, Matt Schaub: (9, 1, 1, 5, 48) @ Houston, 11/18/12
4 tds, Trevor Lawrence: (5, 59, 10, 3) vs. Dallas, 12/18/22	FOUR TOUCHDOWN PASSES	4 tds, Patrick Mahomes: (6, 18, 13, 7) @ Kansas City, 11/13/22
3 tds, Trevor Lawrence: (10, 19, 2) @ Cleveland, 12/10/23	THREE TOUCHDOWN PASSES	3 tds, Joe Flacco: (34, 30, 41) @ Cleveland, 12/10/23
* Never Has Happened *	FOUR OR MORE INTERCEPTION GAME	* Never Has Happened *
* Never Has Happened *	THREE INTERCEPTION GAME	3 ints, Samari Rolle @ Tennessee, 12/26/99
2 ints, Rayshawn Jenkins vs. Dallas, 12/18/22	TWO INTERCEPTION GAME	2 ints, Martin Emerson Jr. @ Cleveland, 12/10/23
* Never Has Happened *	SEVEN+ INTERCEPTIONS THROWN	* Never Has Happened *
* Never Has Happened *	SIX INTERCEPTIONS THROWN	* Never Has Happened *
* Never Has Happened *	FIVE INTERCEPTIONS THROWN	5 ints, Ben Roethlisberger @ Pittsburgh, 10/08/17
4 ints, Trevor Lawrence @ Tennessee, 12/12/21	FOUR INTERCEPTIONS THROWN	4 ints, Jon Kitna @ Dallas, 10/31/10
3 ints, Trevor Lawrence @ Cleveland, 12/10/23	THREE INTERCEPTIONS THROWN	3 ints, Gardner Minshew II vs. Indianapolis, 10/15/23
2 ints, Trevor Lawrence @ Tennessee, 01/07/24	TWO INTERCEPTIONS THROWN RUSHING	2 ints, Mitch Trubisky @ Pittsburgh, 10/29/23
* Never Has Happened *		* Never Headlernened *
TOTOL TIES TIESPOTOE	300 YARDS RUSHING	* Never Has Happened *
225 yards, Leonard Fournette @ Denver, 09/29/19	200+ YARDS RUSHING	253 yards, Jonathan Taylor @ Indianapolis, 01/03/21
225 yards, Leonard Fournette @ Denver, 09/29/19	200+ YARDS RUSHING	253 yards, Jonathan Taylor @ Indianapolis, 01/03/21
225 yards, Leonard Fournette @ Denver, 09/29/19 225 yards, Leonard Fournette @ Denver, 09/29/19	200+ YARDS RUSHING 200 YARDS RUSHING	253 yards, Jonathan Taylor @ Indianapolis, 01/03/21 253 yards, Jonathan Taylor @ Indianapolis, 01/03/21
225 yards, Leonard Fournette @ Denver, 09/29/19 225 yards, Leonard Fournette @ Denver, 09/29/19 156 yards, Travis Etienne Jr. vs. Denver, 10/30/22	200+ YARDS RUSHING 200 YARDS RUSHING 150-199 YARDS RUSHING	253 yards, Jonathan Taylor @ Indianapolis, 01/03/21 253 yards, Jonathan Taylor @ Indianapolis, 01/03/21 153 yards, Derrick Henry @ Tennessee, 01/07/24
225 yards, Leonard Fournette @ Denver, 09/29/19 225 yards, Leonard Fournette @ Denver, 09/29/19 156 yards, Travis Etienne Jr. vs. Denver, 10/30/22 102 yards, Travis Etienne Jr. vs. Carolina, 12/31/23 102 yards, Travis Etienne Jr. vs. Carolina, 12/31/23 109 yards/101 yards, Rashad Jennings/Maurice Jones-Drew vs. Oakland, 12/12/10	200+ YARDS RUSHING 200 YARDS RUSHING 150-199 YARDS RUSHING 100 YARDS RUSHING	253 yards, Jonathan Taylor @ Indianapolis, 01/03/21 253 yards, Jonathan Taylor @ Indianapolis, 01/03/21 153 yards, Derrick Henry @ Tennessee, 01/07/24 153 yards, Derrick Henry @ Tennessee, 01/07/24 105 yards, Bijan Robinson vs. Atlanta, 10/01/23 110 yards/107 yards, Saquon Barkley/Daniel Jones vs. N.Y. Giants, 10/23/22
225 yards, Leonard Fournette @ Denver, 09/29/19 225 yards, Leonard Fournette @ Denver, 09/29/19 156 yards, Travis Etienne Jr. vs. Denver, 10/30/22 102 yards, Travis Etienne Jr. vs. Carolina, 12/31/23 102 yards, Travis Etienne Jr. vs. Carolina, 12/31/23 109 yards/101 yards, Rashad Jennings/Maurice Jones-	200+ YARDS RUSHING 200 YARDS RUSHING 150-199 YARDS RUSHING 100 YARDS RUSHING 100-149 YARDS RUSHING	253 yards, Jonathan Taylor @ Indianapolis, 01/03/21 253 yards, Jonathan Taylor @ Indianapolis, 01/03/21 153 yards, Derrick Henry @ Tennessee, 01/07/24 153 yards, Derrick Henry @ Tennessee, 01/07/24 105 yards, Bijan Robinson vs. Atlanta, 10/01/23 110 yards/107 yards, Saquon Barkley/Daniel Jones ys.
225 yards, Leonard Fournette @ Denver, 09/29/19 225 yards, Leonard Fournette @ Denver, 09/29/19 156 yards, Travis Etienne Jr. vs. Denver, 10/30/22 102 yards, Travis Etienne Jr. vs. Carolina, 12/31/23 102 yards, Travis Etienne Jr. vs. Carolina, 12/31/23 109 yards/101 yards, Rashad Jennings/Maurice Jones-Drew vs. Oakland, 12/12/10	200+ YARDS RUSHING 200 YARDS RUSHING 150-199 YARDS RUSHING 100 YARDS RUSHING 100-149 YARDS RUSHING TWO 100-YARD RUSHERS	253 yards, Jonathan Taylor @ Indianapolis, 01/03/21 253 yards, Jonathan Taylor @ Indianapolis, 01/03/21 153 yards, Derrick Henry @ Tennessee, 01/07/24 153 yards, Derrick Henry @ Tennessee, 01/07/24 105 yards, Bijan Robinson vs. Atlanta, 10/01/23 110 yards/107 yards, Saquon Barkley/Daniel Jones vs. N.Y. Giants, 10/23/22
225 yards, Leonard Fournette @ Denver, 09/29/19 225 yards, Leonard Fournette @ Denver, 09/29/19 156 yards, Travis Etienne Jr. vs. Denver, 10/30/22 102 yards, Travis Etienne Jr. vs. Carolina, 12/31/23 102 yards, Travis Etienne Jr. vs. Carolina, 12/31/23 109 yards/101 yards, Rashad Jennings/Maurice Jones-Drew vs. Oakland, 12/12/10 * Never Has Happened *	200+ YARDS RUSHING 200 YARDS RUSHING 150-199 YARDS RUSHING 100 YARDS RUSHING 100-149 YARDS RUSHING TWO 100-YARD RUSHERS FIVE TOUCHDOWNS RUSHING	253 yards, Jonathan Taylor @ Indianapolis, 01/03/21 253 yards, Jonathan Taylor @ Indianapolis, 01/03/21 153 yards, Derrick Henry @ Tennessee, 01/07/24 153 yards, Derrick Henry @ Tennessee, 01/07/24 105 yards, Bijan Robinson vs. Atlanta, 10/01/23 110 yards/107 yards, Saquon Barkley/Daniel Jones vs. N.Y. Giants, 10/23/22 * Never Has Happened * 4 tds, Derrick Henry: (3, 99, 16, 54) @ Tennessee,
225 yards, Leonard Fournette @ Denver, 09/29/19 225 yards, Leonard Fournette @ Denver, 09/29/19 156 yards, Travis Etienne Jr. vs. Denver, 10/30/22 102 yards, Travis Etienne Jr. vs. Carolina, 12/31/23 102 yards, Travis Etienne Jr. vs. Carolina, 12/31/23 109 yards/101 yards, Rashad Jennings/Maurice Jones-Drew vs. Oakland, 12/12/10 * Never Has Happened * * Never Has Happened *	200+ YARDS RUSHING 200 YARDS RUSHING 150-199 YARDS RUSHING 100 YARDS RUSHING 100-149 YARDS RUSHING TWO 100-YARD RUSHERS FIVE TOUCHDOWNS RUSHING FOUR TOUCHDOWNS RUSHING	253 yards, Jonathan Taylor @ Indianapolis, 01/03/21 253 yards, Jonathan Taylor @ Indianapolis, 01/03/21 153 yards, Derrick Henry @ Tennessee, 01/07/24 153 yards, Derrick Henry @ Tennessee, 01/07/24 105 yards, Bijan Robinson vs. Atlanta, 10/01/23 110 yards/107 yards, Saquon Barkley/Daniel Jones vs. N.Y. Giants, 10/23/22 * Never Has Happened * 4 tds, Derrick Henry: (3, 99, 16, 54) @ Tennessee, 12/06/18
225 yards, Leonard Fournette @ Denver, 09/29/19 225 yards, Leonard Fournette @ Denver, 09/29/19 156 yards, Travis Etienne Jr. vs. Denver, 10/30/22 102 yards, Travis Etienne Jr. vs. Carolina, 12/31/23 102 yards, Travis Etienne Jr. vs. Carolina, 12/31/23 109 yards/101 yards, Rashad Jennings/Maurice Jones-Drew vs. Oakland, 12/12/10 * Never Has Happened * * Never Has Happened * 3 tds, Maurice Jones-Drew: (4, 1, 3) vs. St. Louis, 10/18/09	200+ YARDS RUSHING 200 YARDS RUSHING 150-199 YARDS RUSHING 100 YARDS RUSHING 100-149 YARDS RUSHING TWO 100-YARD RUSHERS FIVE TOUCHDOWNS RUSHING FOUR TOUCHDOWNS RUSHING THREE TOUCHDOWNS RUSHING	253 yards, Jonathan Taylor @ Indianapolis, 01/03/21 253 yards, Jonathan Taylor @ Indianapolis, 01/03/21 153 yards, Derrick Henry @ Tennessee, 01/07/24 153 yards, Derrick Henry @ Tennessee, 01/07/24 105 yards, Bijan Robinson vs. Atlanta, 10/01/23 110 yards/107 yards, Saquon Barkley/Daniel Jones vs. N.Y. Giants, 10/23/22 * Never Has Happened * 4 tds, Derrick Henry: (3, 99, 16, 54) @ Tennessee, 12/06/18 3 tds, Derrick Henry: (1, 9, 10) vs. Tennessee, 10/10/21
225 yards, Leonard Fournette @ Denver, 09/29/19 225 yards, Leonard Fournette @ Denver, 09/29/19 156 yards, Travis Etienne Jr. vs. Denver, 10/30/22 102 yards, Travis Etienne Jr. vs. Carolina, 12/31/23 102 yards, Travis Etienne Jr. vs. Carolina, 12/31/23 109 yards/101 yards, Rashad Jennings/Maurice Jones-Drew vs. Oakland, 12/12/10 * Never Has Happened * * Never Has Happened * 3 tds, Maurice Jones-Drew: (4, 1, 3) vs. St. Louis, 10/18/09 2 tds, Travis Etienne Jr.: (62, 1) vs. Carolina, 12/31/23	200+ YARDS RUSHING 200 YARDS RUSHING 150-199 YARDS RUSHING 100 YARDS RUSHING 100-149 YARDS RUSHING TWO 100-YARD RUSHERS FIVE TOUCHDOWNS RUSHING FOUR TOUCHDOWNS RUSHING THREE TOUCHDOWNS RUSHING TWO TOUCHDOWNS RUSHING	253 yards, Jonathan Taylor @ Indianapolis, 01/03/21 253 yards, Jonathan Taylor @ Indianapolis, 01/03/21 153 yards, Derrick Henry @ Tennessee, 01/07/24 153 yards, Derrick Henry @ Tennessee, 01/07/24 105 yards, Bijan Robinson vs. Atlanta, 10/01/23 110 yards/107 yards, Saquon Barkley/Daniel Jones vs. N.Y. Giants, 10/23/22 * Never Has Happened * 4 tds, Derrick Henry: (3, 99, 16, 54) @ Tennessee, 12/06/18 3 tds, Derrick Henry: (1, 9, 10) vs. Tennessee, 10/10/21 2 tds, Joe Mixon: (6, 2) vs. Cincinnati, 12/04/23
225 yards, Leonard Fournette @ Denver, 09/29/19 225 yards, Leonard Fournette @ Denver, 09/29/19 156 yards, Travis Etienne Jr. vs. Denver, 10/30/22 102 yards, Travis Etienne Jr. vs. Carolina, 12/31/23 102 yards, Travis Etienne Jr. vs. Carolina, 12/31/23 109 yards/101 yards, Rashad Jennings/Maurice Jones-Drew vs. Oakland, 12/12/10 * Never Has Happened * * Never Has Happened * 3 tds, Maurice Jones-Drew: (4, 1, 3) vs. St. Louis, 10/18/09 2 tds, Travis Etienne Jr.: (62, 1) vs. Carolina, 12/31/23 * Never Has Happened *	200+ YARDS RUSHING 200 YARDS RUSHING 150-199 YARDS RUSHING 100 YARDS RUSHING 100-149 YARDS RUSHING TWO 100-YARD RUSHERS FIVE TOUCHDOWNS RUSHING FOUR TOUCHDOWNS RUSHING THREE TOUCHDOWNS RUSHING TWO TOUCHDOWNS RUSHING TWO TOUCHDOWNS RUSHING	253 yards, Jonathan Taylor @ Indianapolis, 01/03/21 253 yards, Jonathan Taylor @ Indianapolis, 01/03/21 153 yards, Derrick Henry @ Tennessee, 01/07/24 153 yards, Derrick Henry @ Tennessee, 01/07/24 105 yards, Bijan Robinson vs. Atlanta, 10/01/23 110 yards/107 yards, Saquon Barkley/Daniel Jones vs. N.Y. Giants, 10/23/22 * Never Has Happened * 4 tds, Derrick Henry: (3, 99, 16, 54) @ Tennessee, 12/06/18 3 tds, Derrick Henry: (1, 9, 10) vs. Tennessee, 10/10/21 2 tds, Joe Mixon: (6, 2) vs. Cincinnati, 12/04/23 Damien Harris: (2, 7)/Rhamondre Stevenson: (1, 6) @ New England, 01/02/22
225 yards, Leonard Fournette @ Denver, 09/29/19 225 yards, Leonard Fournette @ Denver, 09/29/19 156 yards, Travis Etienne Jr. vs. Denver, 10/30/22 102 yards, Travis Etienne Jr. vs. Carolina, 12/31/23 102 yards, Travis Etienne Jr. vs. Carolina, 12/31/23 109 yards/101 yards, Rashad Jennings/Maurice Jones-Drew vs. Oakland, 12/12/10 * Never Has Happened * * Never Has Happened * 3 tds, Maurice Jones-Drew: (4, 1, 3) vs. St. Louis, 10/18/09 2 tds, Travis Etienne Jr.: (62, 1) vs. Carolina, 12/31/23 * Never Has Happened * Travis Etienne Jr.: (62)/JaMycal Hasty: (5)/Snoop Conner: (3) @ Houston, 01/01/23	200+ YARDS RUSHING 200 YARDS RUSHING 150-199 YARDS RUSHING 100 YARDS RUSHING 100-149 YARDS RUSHING TWO 100-YARD RUSHERS FIVE TOUCHDOWNS RUSHING FOUR TOUCHDOWNS RUSHING THREE TOUCHDOWNS RUSHING TWO TOUCHDOWNS RUSHING TWO TOUCHDOWNS RUSHING TWO PLAYERS WITH TWO TD RUSHING THREE PLAYERS WITH ONE TD RUSHING	253 yards, Jonathan Taylor @ Indianapolis, 01/03/21 253 yards, Jonathan Taylor @ Indianapolis, 01/03/21 153 yards, Derrick Henry @ Tennessee, 01/07/24 153 yards, Derrick Henry @ Tennessee, 01/07/24 105 yards, Bijan Robinson vs. Atlanta, 10/01/23 110 yards/107 yards, Saquon Barkley/Daniel Jones vs. N.Y. Giants, 10/23/22 * Never Has Happened * 4 tds, Derrick Henry: (3, 99, 16, 54) @ Tennessee, 12/06/18 3 tds, Derrick Henry: (1, 9, 10) vs. Tennessee, 10/10/21 2 tds, Joe Mixon: (6, 2) vs. Cincinnati, 12/04/23 Damien Harris: (2, 7)/Rhamondre Stevenson: (1, 6) @ New England, 01/02/22 Mitchell Trubisky: (6)/David Montgomery: (6)/Artavis Pierce: (3) vs. Chicago, 12/27/20
225 yards, Leonard Fournette @ Denver, 09/29/19 225 yards, Leonard Fournette @ Denver, 09/29/19 156 yards, Travis Etienne Jr. vs. Denver, 10/30/22 102 yards, Travis Etienne Jr. vs. Carolina, 12/31/23 102 yards, Travis Etienne Jr. vs. Carolina, 12/31/23 109 yards/101 yards, Rashad Jennings/Maurice Jones-Drew vs. Oakland, 12/12/10 * Never Has Happened * * Never Has Happened * 3 tds, Maurice Jones-Drew: (4, 1, 3) vs. St. Louis, 10/18/09 2 tds, Travis Etienne Jr.: (62, 1) vs. Carolina, 12/31/23 * Never Has Happened * Travis Etienne Jr.: (62)/JaMycal Hasty: (5)/Snoop Conner: (3) @ Houston, 01/01/23 156 yards, Travis Etienne Jr. vs. Denver, 10/30/22	200+ YARDS RUSHING 200 YARDS RUSHING 150-199 YARDS RUSHING 100 YARDS RUSHING 100-149 YARDS RUSHING TWO 100-YARD RUSHERS FIVE TOUCHDOWNS RUSHING FOUR TOUCHDOWNS RUSHING THREE TOUCHDOWNS RUSHING TWO TOUCHDOWNS RUSHING TWO TOUCHDOWNS RUSHING TWO PLAYERS WITH TWO TD RUSHING THREE PLAYERS WITH ONE TD RUSHING	253 yards, Jonathan Taylor @ Indianapolis, 01/03/21 253 yards, Jonathan Taylor @ Indianapolis, 01/03/21 153 yards, Derrick Henry @ Tennessee, 01/07/24 153 yards, Derrick Henry @ Tennessee, 01/07/24 105 yards, Bijan Robinson vs. Atlanta, 10/01/23 110 yards/107 yards, Saquon Barkley/Daniel Jones vs. N.Y. Giants, 10/23/22 * Never Has Happened * 4 tds, Derrick Henry: (3, 99, 16, 54) @ Tennessee, 12/06/18 3 tds, Derrick Henry: (1, 9, 10) vs. Tennessee, 10/10/21 2 tds, Joe Mixon: (6, 2) vs. Cincinnati, 12/04/23 Damien Harris: (2, 7)/Rhamondre Stevenson: (1, 6) @ New England, 01/02/22 Mitchell Trubisky: (6)/David Montgomery: (6)/Artavis Pierce: (3) vs. Chicago, 12/27/20 153 yards, Derrick Henry @ Tennessee, 01/07/24
225 yards, Leonard Fournette @ Denver, 09/29/19 225 yards, Leonard Fournette @ Denver, 09/29/19 156 yards, Travis Etienne Jr. vs. Denver, 10/30/22 102 yards, Travis Etienne Jr. vs. Carolina, 12/31/23 102 yards, Travis Etienne Jr. vs. Carolina, 12/31/23 109 yards/101 yards, Rashad Jennings/Maurice Jones-Drew vs. Oakland, 12/12/10 * Never Has Happened * * Never Has Happened * 3 tds, Maurice Jones-Drew: (4, 1, 3) vs. St. Louis, 10/18/09 2 tds, Travis Etienne Jr.: (62, 1) vs. Carolina, 12/31/23 * Never Has Happened * Travis Etienne Jr.: (62)/JaMycal Hasty: (5)/Snoop Conner: (3) @ Houston, 01/01/23 156 yards, Travis Etienne Jr. vs. Denver, 10/30/22 30 att., Maurice Jones-Drew vs. Baltimore, 10/24/11	200+ YARDS RUSHING 200 YARDS RUSHING 150-199 YARDS RUSHING 100 YARDS RUSHING 100-149 YARDS RUSHING TWO 100-YARD RUSHERS FIVE TOUCHDOWNS RUSHING FOUR TOUCHDOWNS RUSHING THREE TOUCHDOWNS RUSHING TWO TOUCHDOWNS RUSHING TWO PLAYERS WITH TWO TD RUSHING THREE PLAYERS WITH ONE TD RUSHING 150 YARDS RUSHING 30+ RUSHING ATTEMPTS	253 yards, Jonathan Taylor @ Indianapolis, 01/03/21 253 yards, Jonathan Taylor @ Indianapolis, 01/03/21 153 yards, Derrick Henry @ Tennessee, 01/07/24 153 yards, Derrick Henry @ Tennessee, 01/07/24 105 yards, Bijan Robinson vs. Atlanta, 10/01/23 110 yards/107 yards, Saquon Barkley/Daniel Jones vs. N.Y. Giants, 10/23/22 * Never Has Happened * 4 tds, Derrick Henry: (3, 99, 16, 54) @ Tennessee, 12/06/18 3 tds, Derrick Henry: (1, 9, 10) vs. Tennessee, 10/10/21 2 tds, Joe Mixon: (6, 2) vs. Cincinnati, 12/04/23 Damien Harris: (2, 7)/Rhamondre Stevenson: (1, 6) @ New England, 01/02/22 Mitchell Trubisky: (6)/David Montgomery: (6)/Artavis Pierce: (3) vs. Chicago, 12/27/20 153 yards, Derrick Henry @ Tennessee, 01/07/24 30 att., Derrick Henry vs. Tennessee, 01/07/23 73 yards/58 yards, Keaton Mitchell/Gus Edwards vs.
225 yards, Leonard Fournette @ Denver, 09/29/19 225 yards, Leonard Fournette @ Denver, 09/29/19 156 yards, Travis Etienne Jr. vs. Denver, 10/30/22 102 yards, Travis Etienne Jr. vs. Carolina, 12/31/23 102 yards, Travis Etienne Jr. vs. Carolina, 12/31/23 109 yards/101 yards, Rashad Jennings/Maurice Jones-Drew vs. Oakland, 12/12/10 * Never Has Happened * * Never Has Happened * 3 tds, Maurice Jones-Drew: (4, 1, 3) vs. St. Louis, 10/18/09 2 tds, Travis Etienne Jr.: (62, 1) vs. Carolina, 12/31/23 * Never Has Happened * Travis Etienne Jr.: (62)/JaMycal Hasty: (5)/Snoop Conner: (3) @ Houston, 01/01/23 156 yards, Travis Etienne Jr. vs. Denver, 10/30/22 30 att., Maurice Jones-Drew vs. Baltimore, 10/24/11 57 yards, Travis Etienne Jr. @ Tennessee, 01/07/24	200+ YARDS RUSHING 200 YARDS RUSHING 150-199 YARDS RUSHING 100-149 YARDS RUSHING 100-149 YARDS RUSHING TWO 100-YARD RUSHERS FIVE TOUCHDOWNS RUSHING FOUR TOUCHDOWNS RUSHING THREE TOUCHDOWNS RUSHING TWO TOUCHDOWNS RUSHING TWO PLAYERS WITH TWO TD RUSHING THREE PLAYERS WITH ONE TD RUSHING 150 YARDS RUSHING 30+ RUSHING ATTEMPTS 50-74 YARD RUSHING	253 yards, Jonathan Taylor @ Indianapolis, 01/03/21 253 yards, Jonathan Taylor @ Indianapolis, 01/03/21 153 yards, Derrick Henry @ Tennessee, 01/07/24 153 yards, Bijan Robinson vs. Atlanta, 10/01/23 110 yards/107 yards, Saquon Barkley/Daniel Jones vs. N.Y. Giants, 10/23/22 * Never Has Happened * 4 tds, Derrick Henry: (3, 99, 16, 54) @ Tennessee, 12/06/18 3 tds, Derrick Henry: (1, 9, 10) vs. Tennessee, 10/10/21 2 tds, Joe Mixon: (6, 2) vs. Cincinnati, 12/04/23 Damien Harris: (2, 7)/Rhamondre Stevenson: (1, 6) @ New England, 01/02/22 Mitchell Trubisky: (6)/David Montgomery: (6)/Artavis Pierce: (3) vs. Chicago, 12/27/20 153 yards, Derrick Henry @ Tennessee, 01/07/24 30 att., Derrick Henry vs. Tennessee, 01/07/23 73 yards/58 yards, Keaton Mitchell/Gus Edwards vs. Baltimore, 12/17/23
225 yards, Leonard Fournette @ Denver, 09/29/19 225 yards, Leonard Fournette @ Denver, 09/29/19 156 yards, Travis Etienne Jr. vs. Denver, 10/30/22 102 yards, Travis Etienne Jr. vs. Carolina, 12/31/23 109 yards/101 yards, Rashad Jennings/Maurice Jones-Drew vs. Oakland, 12/12/10 * Never Has Happened * * Never Has Happened * 3 tds, Maurice Jones-Drew: (4, 1, 3) vs. St. Louis, 10/18/09 2 tds, Travis Etienne Jr.: (62, 1) vs. Carolina, 12/31/23 * Never Has Happened * Travis Etienne Jr.: (62)/JaMycal Hasty: (5)/Snoop Conner: (3) @ Houston, 01/01/23 156 yards, Travis Etienne Jr. vs. Denver, 10/30/22 30 att., Maurice Jones-Drew vs. Baltimore, 10/24/11 57 yards, Travis Etienne Jr. @ Tennessee, 01/07/24 102 yards, Travis Etienne Jr. vs. Carolina, 12/31/23	200+ YARDS RUSHING 200 YARDS RUSHING 150-199 YARDS RUSHING 100 YARDS RUSHING 100-149 YARDS RUSHING TWO 100-YARD RUSHERS FIVE TOUCHDOWNS RUSHING FOUR TOUCHDOWNS RUSHING THREE TOUCHDOWNS RUSHING TWO TOUCHDOWNS RUSHING TWO PLAYERS WITH TWO TD RUSHING THREE PLAYERS WITH ONE TD RUSHING 150 YARDS RUSHING 30+ RUSHING ATTEMPTS 50-74 YARD RUSHING	253 yards, Jonathan Taylor @ Indianapolis, 01/03/21 253 yards, Jonathan Taylor @ Indianapolis, 01/03/21 153 yards, Derrick Henry @ Tennessee, 01/07/24 153 yards, Derrick Henry @ Tennessee, 01/07/24 105 yards, Bijan Robinson vs. Atlanta, 10/01/23 110 yards/107 yards, Saquon Barkley/Daniel Jones vs. N.Y. Giants, 10/23/22 * Never Has Happened * 4 tds, Derrick Henry: (3, 99, 16, 54) @ Tennessee, 12/06/18 3 tds, Derrick Henry: (1, 9, 10) vs. Tennessee, 10/10/21 2 tds, Joe Mixon: (6, 2) vs. Cincinnati, 12/04/23 Damien Harris: (2, 7)/Rhamondre Stevenson: (1, 6) @ New England, 01/02/22 Mitchell Trubisky: (6)/David Montgomery: (6)/Artavis Pierce: (3) vs. Chicago, 12/27/20 153 yards, Derrick Henry @ Tennessee, 01/07/24 30 att., Derrick Henry vs. Tennessee, 01/07/23 73 yards/58 yards, Keaton Mitchell/Gus Edwards vs. Baltimore, 12/17/23
225 yards, Leonard Fournette @ Denver, 09/29/19 225 yards, Leonard Fournette @ Denver, 09/29/19 156 yards, Travis Etienne Jr. vs. Denver, 10/30/22 102 yards, Travis Etienne Jr. vs. Carolina, 12/31/23 102 yards, Travis Etienne Jr. vs. Carolina, 12/31/23 109 yards/101 yards, Rashad Jennings/Maurice Jones-Drew vs. Oakland, 12/12/10 * Never Has Happened * * Never Has Happened * 3 tds, Maurice Jones-Drew: (4, 1, 3) vs. St. Louis, 10/18/09 2 tds, Travis Etienne Jr.: (62, 1) vs. Carolina, 12/31/23 * Never Has Happened * Travis Etienne Jr.: (62)/JaMycal Hasty: (5)/Snoop Conner: (3) @ Houston, 01/01/23 156 yards, Travis Etienne Jr. vs. Denver, 10/30/22 30 att., Maurice Jones-Drew vs. Baltimore, 10/24/11 57 yards, Travis Etienne Jr. @ Tennessee, 01/07/24 102 yards, Travis Etienne Jr. vs. Carolina, 12/31/23 30 att., Maurice Jones-Drew vs. Baltimore, 10/24/11	200+ YARDS RUSHING 200 YARDS RUSHING 150-199 YARDS RUSHING 100 YARDS RUSHING 100-149 YARDS RUSHING TWO 100-YARD RUSHERS FIVE TOUCHDOWNS RUSHING FOUR TOUCHDOWNS RUSHING THREE TOUCHDOWNS RUSHING TWO TOUCHDOWNS RUSHING TWO PLAYERS WITH TWO TD RUSHING THREE PLAYERS WITH ONE TD RUSHING 150 YARDS RUSHING 30+ RUSHING ATTEMPTS 50-74 YARD RUSHING 30-39 RUSHING ATTEMPTS	253 yards, Jonathan Taylor @ Indianapolis, 01/03/21 253 yards, Jonathan Taylor @ Indianapolis, 01/03/21 153 yards, Derrick Henry @ Tennessee, 01/07/24 153 yards, Derrick Henry @ Tennessee, 01/07/24 105 yards, Bijan Robinson vs. Atlanta, 10/01/23 110 yards/107 yards, Saquon Barkley/Daniel Jones vs. N.Y. Giants, 10/23/22 * Never Has Happened * 4 tds, Derrick Henry: (3, 99, 16, 54) @ Tennessee, 12/06/18 3 tds, Derrick Henry: (1, 9, 10) vs. Tennessee, 10/10/21 2 tds, Joe Mixon: (6, 2) vs. Cincinnati, 12/04/23 Damien Harris: (2, 7)/Rhamondre Stevenson: (1, 6) @ New England, 01/02/22 Mitchell Trubisky: (6)/David Montgomery: (6)/Artavis Pierce: (3) vs. Chicago, 12/27/20 153 yards, Derrick Henry @ Tennessee, 01/07/24 30 att., Derrick Henry ws. Tennessee, 01/07/24 30 att., Derrick Henry @ Tennessee, 01/07/24 30 att., Derrick Henry @ Tennessee, 01/07/24



243 yards @ Indianapolis, 10/16/22	200 YARDS RUSHING (TEAM)	251 yards vs. Baltimore, 12/17/23
243 yards @ Indianapolis, 10/16/22	200-299 YARDS RUSHING (TEAM)	251 yards vs. Baltimore, 12/17/23
243 yards @ Indianapolis, 10/16/22	200+ YARDS RUSHING (TEAM)	251 yards vs. Baltimore, 12/17/23
375 yards vs. Indianapolis, 12/10/06	300+ YARDS RUSHING (TEAM) RECEIVING	305 yards @ Tennessee, 11/01/09
130 yards/109 yards, Dede Westbrook/Donte Moncrief vs. N.Y. Jets, 09/30/18	TWO 100-YARD RECEIVERS	121 yards/100 yards, Stefon Diggs/Gabe Davis @ Buffalo, 10/08/23
236 yards, Justin Blackmon @ Houston, 11/18/12	200 YARDS RECEIVING	261 yards, Josh Gordon @ Cleveland, 12/01/13
106 yards, Calvin Ridley @ Tennessee, 01/07/24	100 YARDS RECEIVING	149 yards, Ja'Marr Chase vs. Cincinnati, 12/04/23
* Never Has Happened *	FOUR TOUCHDOWN RECEPTIONS	* Never Has Happened *
* Never Has Happened *	FIVE TOUCHDOWN RECEPTIONS	* Never Has Happened *
3 tds, Zay Jones: (5, 59, 3) vs. Dallas, 12/18/22	THREE TOUCHDOWN RECEPTIONS	3 tds, Sammy Watkins: (68, 49, 3) vs. Kansas City, 09/08/19
2 tds, Calvin Ridley: (18, 1) @ Tampa Bay, 12/24/23	TWO TOUCHDOWN RECEPTIONS	2 tds, Mike Evans: (3, 22) @ Tampa Bay, 12/24/23
* Never Has Happened *	TWO PLAYERS WITH TWO TD RECEPTIONS	Sidney Rice: (11, 23)/Zach Miller: (1, 4) @ Seattle, 09/22/13
162 yards, Evan Engram @ Tennessee, 12/11/22	150 YARDS RECEIVING	159 yards, Courtland Sutton vs. Denver, 09/19/21
10 , Evan Engram @ Tennessee, 01/07/24	10 OR MORE RECEPTIONS	11 , Ja'Marr Chase vs. Cincinnati, 12/04/23
106 yards, Calvin Ridley @ Tennessee, 01/07/24	100-149 YARDS RECEIVING	149 yards, Ja'Marr Chase vs. Cincinnati, 12/04/23
162 yards, Evan Engram @ Tennessee, 12/11/22	150-199 YARDS RECEIVING	159 yards, Courtland Sutton vs. Denver, 09/19/21
236 yards, Justin Blackmon @ Houston, 11/18/12	200-299 YARDS RECEIVING	261 yards, Josh Gordon @ Cleveland, 12/01/13
* Never Has Happened *	300+ YARDS RECEIVING	* Never Has Happened *
136 yards/315 yards, Travis Etienne Jr./Trevor	COMBINED YARDS	120 yards/305 yards, Dalvin Cook/Kirk Cousins @
Lawrence @ Buffalo, 10/08/23	100-YARD RUSHER AND 300-YARD PASSER	Minnesota, 12/06/20
122 yards/315 yards, Calvin Ridley/Trevor Lawrence @ Buffalo, 10/08/23	100-YARD RECEIVER AND 300-YARD PASSER	149 yards/354 yards, Ja'Marr Chase/Jake Browning vs. Cincinnati, 12/04/23
136 yards/122 yards, Travis Etienne Jr./Calvin Ridley @ Buffalo, 10/08/23	100-YARD RUSHER AND 100-YARD RECEIVER	121 yards/129 yards, Sony Michel/Cooper Kupp @ L.A. Rams, 12/05/21
136 yards/315 yards/122 yards, Travis Etienne	100-YARD RUSHER, 300-YARD PASSER, 100-YARD	120 yards/305 yards/121 yards, Dalvin Cook/Kirk
Jr./Trevor Lawrence Calvin Ridley @ Buffalo, 10/08/23	RECEIVER	Cousins Justin Jefferson @ Minnesota, 12/06/20
133 yards/120/101 yards, Maurice Jones-Drew/Mike Sims-Walker/Torry Holt vs. St. Louis, 10/18/09	100-YARD RUSHER/TWO 100-YARD RECEIVERS	* Never Has Happened *
130/109 yards/388 yards, Dede Westbrook/Donte Moncrief/Blake Bortles vs. N.Y. Jets, 09/30/18	TWO 100-YARD RECEIVERS/300-YARD PASSER	121/100 yards/359 yards, Stefon Diggs/Gabe Davis/Josh Allen @ Buffalo, 10/08/23
24 yards, Foyesade Oluokun @ New Orleans, 10/19/23	DEFENSE	29 yards, Byron Murphy Jr. vs. Arizona, 09/26/21
	INTERCEPTED PASS RETURNED FOR A TOUCHDOWN	
37 yards, Josh Hines-Allen vs. Tennessee, 01/07/23 Leon Jacobs @ Tennessee, 12/06/18	FUMBLE RETURNED FOR A TOUCHDOWN	26 yards, DeForest Buckner @ Indianapolis, 09/10/23 Matthew Judon @ Baltimore, 12/20/20
	SAFETY SCORED	
vs. Carolina, 12/31/23 * Never Has Happened *	SHUTOUT FIVE+ SACK GAME	@ Tennessee, 12/12/21 * Never Has Happened *
* Never Has Happened *		* Never Has Happened *
* Never Has Happened *	SIX+ SACK GAME	* Never Has Happened *
4.0 sk, Calais Campbell @ Houston, 09/10/17	FIVE SACK GAME	4.0 sk, Ryan Kerrigan @ Washington, 09/14/14
3.0 sk, Josh Hines-Allen vs. Carolina, 12/31/23	FOUR SACK GAME THREE SACK GAME	3.0 sk, Denico Autry vs. Indianapolis, 12/02/18
2.0 sk, Travon Walker vs. Carolina, 12/31/23		2.0 sk/2.0 sk, A.J. Epenesa/Leonard Floyd @ Buffalo,
	TWO SACK GAME	10/08/23
* Never Has Happened *	TWO INTERCEPTIONS BY TEAMMATES	Minkah Fitzpatrick: (37, 0)/Terrell Edmunds: (4, 7) vs. Pittsburgh, 11/22/20
2 fr, Telvin Smith Sr. @ Indianapolis, 11/23/14	TWO OPPONENT FUMBLE RECOVERIES	2 fr, Haason Reddick @ Philadelphia, 10/02/22
72t yards, Rashean Mathis vs. Pittsburgh, 10/05/08	70+ YARD INTERCEPTION RETURN	84 yards, Kemal Ishmael vs. Atlanta, 12/20/15
2 ints, Rayshawn Jenkins vs. Dallas, 12/18/22	TWO INTERCEPTIONS	2 ints, Martin Emerson Jr. @ Cleveland, 12/10/23
* Never Has Happened *	THREE INTERCEPTIONS	3 ints, Samari Rolle @ Tennessee, 12/26/99
* Never Has Happened *	FOUR INTERCEPTIONS	* Never Has Happened *



19 yards vs. Tennessee, 01/07/23	LESS THAN 25 RUSHING YARDS	14 yards @ Detroit, 11/20/16
37 yards @ Tampa Bay, 12/24/23	LESS THAN 50 RUSHING YARDS	44 yards vs. Indianapolis, 10/15/23
57 yards vs. Carolina, 12/31/23	LESS THAN 100 RUSHING YARDS	82 yards @ Tennessee, 01/07/24
20 yards vs. Washington, 12/16/18	LESS THAN 50 NET PASSING YARDS	45 yards vs. N.Y. Jets, 10/08/06
89 yards @ Houston, 12/30/18	LESS THAN 100 NET PASSING YARDS	67 yards vs. Carolina, 12/31/23
148 yards vs. Indianapolis, 10/15/23	LESS THAN 150 NET PASSING YARDS	67 yards vs. Carolina, 12/31/23
124 yards vs. Carolina, 12/31/23	LESS THAN 150 YARDS NET OFFENSE	119 yards @ Houston, 12/30/18
124 yards vs. Carolina, 12/31/23	LESS THAN 200 YARDS NET OFFENSE	192 yards @ Tennessee, 12/12/21
124 yards vs. Carolina, 12/31/23	LESS THAN 300 YARDS NET OFFENSE	293 yards @ Cleveland, 12/10/23
4 to @ Tampa Bay, 12/24/23	FORCED FOUR TURNOVERS	4 to vs. Indianapolis, 10/15/23
5 to @ Philadelphia, 10/02/22	FORCED FIVE+ TURNOVERS	5 to @ Cleveland, 11/19/17
2 to @ Tennessee, 01/07/24	AT LEAST ONE TURNOVER	1 to @ Tennessee, 01/07/24
3 to @ Cleveland, 12/10/23	FORCED THREE+ TURNOVERS	4 to @ Tampa Bay, 12/24/23
	SPECIAL TEAMS	
102 yards, Jamal Agnew vs. Denver, 09/19/21	KICKOFF RETURNED FOR A TOUCHDOWN	85 yards, Andrew Beck vs. Houston, 09/24/23
91 yards, Keelan Cole Sr. @ Green Bay, 11/15/20	PUNT RETURNED FOR A TOUCHDOWN	55 yards, Andre Roberts @ Detroit, 11/20/16
* Never Has Happened *	BLOCKED FIELD GOAL RETURNED FOR A TOUCHDOWN	Calais Campbell vs. Arizona, 09/20/09
Daniel Thomas @ L.A. Chargers, 10/25/20	BLOCKED PUNT RETURNED FOR A TOUCHDOWN	Zaire Franklin @ Indianapolis, 11/14/21
53 yards, Brandon McManus @ Houston, 11/26/23	MADE FIELD GOAL OF 50 YARDS OR LONGER	51 yards, Chase McLaughlin @ Tampa Bay, 12/24/23
51 yards, Brandon McManus vs. Houston, 09/24/23	BLOCKED FIELD GOAL	56 yards, Joey Slye @ Carolina, 10/06/19
Logan Cooke @ Indianapolis, 11/14/21	BLOCKED PUNT	Ty Long @ L.A. Chargers, 10/25/20
Matthew Wright @ Indianapolis, 11/14/21	MISSED POINT AFTER TOUCHDOWN ATTEMPT	Harrison Butker @ Kansas City, 11/13/22
Nick Folk [Adam Gotsis blocked] @ New England, 01/02/22	POINT AFTER TOUCHDOWN ATTEMPT BLOCKED	Riley Patterson [Nick McCloud blocked] vs. N.Y. Giants, 10/23/22
Riley Patterson @ Kansas City, 11/13/22	SUCCESSFUL ONSIDE KICK	Quintin Demps vs. Houston, 11/27/11
5 fg, Josh Scobee: (49, 49, 34, 40, 46) @ Buffalo, 10/10/10	FIVE FIELD GOALS	6 fg, Jeff Reed: (25, 29, 30, 46, 33, 50) vs. Pittsburgh, 12/01/02
* Never Has Happened *	SIX FIELD GOALS	6 fg, Jeff Reed: (25, 29, 30, 46, 33, 50) vs. Pittsburgh, 12/01/02
53 yards, Brandon McManus @ Houston, 11/26/23	50-59 YARD FIELD GOAL	51 yards, Chase McLaughlin @ Tampa Bay, 12/24/23
4 fg, Brandon McManus: (35, 26, 24, 34) vs. Carolina, 12/31/23	FOUR FIELD GOALS	4 fg, Michael Badgley: (45, 47, 38, 44) @ Detroit, 12/04/22
* Never Has Happened *	60+ YARD FIELD GOAL	* Never Has Happened *
3 fg, Brandon McManus: (40, 48, 53) @ Houston, 11/26/23	THREE FIELD GOALS	3 fg, Chase McLaughlin: (24, 31, 51) @ Tampa Bay, 12/24/23
63t yards, Jaydon Mickens vs. Cincinnati, 11/05/17	50-69 YARD PUNT RETURN	55t yards, Andre Roberts @ Detroit, 11/20/16
74t yards, Dede Westbrook vs. Washington, 12/16/18	70-89 YARD PUNT RETURN	81t yards, Darius Reynaud @ Tennessee, 12/30/12
65 yds, Logan Cooke @ Tampa Bay, 12/24/23	60-69 YARD PUNT	62 yds, Lou Hedley @ New Orleans, 10/19/23
91t yards, Keelan Cole Sr. @ Green Bay, 11/15/20	90+ YARD PUNT RETURN	* Never Has Happened *
70 yds, Logan Cooke vs. Baltimore, 11/27/22	70+ YARD PUNT	72 yds, Corey Bojorquez @ Cleveland, 12/10/23
53 yards, Jamal Agnew vs. Indianapolis, 10/15/23	50-69 YARD KICKOFF RETURN	65 yards, Brandon Powell @ L.A. Rams, 12/05/21
11 punts, Bryan Anger vs. Kansas City, 09/08/13	PUNTED 10+ TIMES	11 punts, Shane Lechler vs. Houston, 12/17/17
* Never Has Happened *	70-89 YARD KICKOFF RETURN	85t yards, Andrew Beck vs. Houston, 09/24/23
102t yards, Jamal Agnew vs. Denver, 09/19/21	90+ YARD KICKOFF RETURN	102t yards, Braxton Berrios @ N.Y. Jets, 12/26/21
F00	TEAM/MISCELLANEOUS	F0F
503 yards vs. Dallas, 12/18/22	500 TOTAL YARDS OF OFFENSE	505 yards @ Cincinnati, 10/04/20
445 yards @ Houston, 11/26/23	400 TOTAL YARDS OF OFFENSE	491 yards vs. Cincinnati, 12/04/23
vs. Indianapolis, 12/13/15	TOUCHDOWN ON OFFENSE, DEFENSE AND SPECIAL TEAMS	@ Detroit, 11/20/16
Trevor Lawrence @ Houston, 11/26/23	MADE TWO-POINT CONVERSION	Derek Carr @ New Orleans, 10/19/23
C.J. Beathard/Trevor Lawrence @ Tampa Bay, 12/24/23	FAILED TWO-POINT CONVERSION	Josh Allen @ Buffalo, 10/08/23



vs. Indianapolis, 12/13/15	50 POINTS	@ New England, 01/02/22
vs. Dallas, 12/18/22	40 POINTS	@ Detroit, 12/04/22
vs. Dallas, 12/18/22	OVERTIME WIN	vs. Cincinnati, 12/04/23
vs. Cincinnati, 12/04/23	OVERTIME LOSS	vs. Dallas, 12/18/22
* Never Has Happened *	OVERTIME TIE	* Never Has Happened *
vs. Philadelphia, 10/12/97	20 FIRST-QUARTER POINTS	@ Cincinnati, 11/23/97
vs. Indianapolis, 10/15/23	20 SECOND-QUARTER POINTS	@ Philadelphia, 10/02/22
vs. Seattle, 12/10/17	20 THIRD-QUARTER POINTS	vs. Chicago, 12/27/20
vs. Indianapolis, 12/13/15	20 FOURTH-QUARTER POINTS	@ San Francisco, 12/24/17
vs. Carolina, 12/31/23	SHUTOUT AT HOME	vs. Houston, 12/26/04
@ Indianapolis, 10/22/17	SHUTOUT ON THE ROAD	@ Tennessee, 12/12/21
vs. Dallas, 12/18/22	OVERTIME WIN AT HOME	vs. Cincinnati, 12/04/23
@ Pittsburgh, 10/16/05	OVERTIME WIN ON THE ROAD	@ Minnesota, 12/06/20
13 pen vs. N.Y. Giants, 10/23/22	10 PENALTIES	11 pen @ Buffalo, 10/08/23
3 td @ Buffalo, 10/08/23	THREE TOTAL TOUCHDOWNS	3 td @ Tampa Bay, 12/24/23
0 to vs. Carolina, 12/31/23	NO TURNOVERS	0 to @ Tampa Bay, 12/24/23
4 td @ Cleveland, 12/10/23	FOUR TOTAL TOUCHDOWNS	4 td @ Tennessee, 01/07/24
40:14 TOP vs. Cincinnati, 11/05/17	OVER 40:00 TIME OF POSSESSION (NON-OT)	43:17 TOP vs. Houston, 09/16/12
@ New Orleans, 10/19/23	NO SACKS/NO INTERCEPTIONS ALLOWED	vs. Houston, 09/24/23
(7, 10, 7, 7 Points) @ New Orleans, 10/19/23	SCORE TOUCHDOWN IN EACH QUARTER	(7, 7, 7, 10 Points) @ Cleveland, 12/10/23
31 (first half) vs. Houston, 12/17/17	30 ONE-HALF POINTS	35 (second half) @ Tennessee, 11/24/19
vs. Carolina, 12/31/23	WON GAME BY 20+ POINTS	vs. San Francisco, 11/12/23

ALPHABETICAL ROSTER

NO.	NAME	POS	НТ	WT	DOB	EXP	COLLEGE	HOMETOWN	HOW ACQ
56 91	Abdullah, Yasir Armstead, Arik	LB DE	6-1 6-7	240 290	4/12/2000 11/15/1993	2 10	Louisville Oregon	Miramar, Fla. Elk Grove, CA	D5-'23 UFA (S.F.) -'24
4	Bigsby, Tank	RB	5-11	215	8/30/2002	2	Auburn	LaGrange, Ga.	D3-'23
30	Brown, Montaric	CB	6-0	190	8/24/1999	3	Arkansas	Ashdown, Ark.	D7-'22
3	Campbell, Tyson	CB	6-1	195	3/17/2000	4	Georgia	Miramar, Fla.	D2-'21
5	Cisco, Andre	s	6-0	210	3/23/2000	4	Syracuse	Queens, N.Y.	D3-'21
76	Cleveland, Ezra	0L	6-6	312	5/8/1998	5	Boise State	Spanaway, Wash.	T (MIN)-'23
59	Cole, Myles	DE	6-6	278	4/29/2000	R	Texas Tech	Shreveport, La.	D7-'24
9	Cooke, Logan	P	6-5	230	7/28/1995	7	Mississippi State	Darbun, Miss.	D7b-'18
25	Darby, Ronald	CB	5-11	193	1/2/1994	10	Florida State	Oxon Hill, MD	UFA (BAL) - '24
0	Davis, Gabe	WR	6-2	225	3/1/1999	5	Central Florida	Sanford, FL	UFA (BUF) - '24
12	Duvernay, Devin	WR	5-11	202	9/12/1997	5	Texas	Sachse, Texas	UFA (BAL) - '24
17	Engram, Evan	TE	6-3	240	9/2/1994	8	Mississippi	Powder Springs, Ga.	UFA (NYG)-'22
1 89	Etienne Jr., Travis	RB	5-10 6-5	215 250	1/26/1999	4	Clemson	Jennings, La.	D1-'21
79	Farrell, Luke	TE OL		307	10/14/1997 5/15/1998	3	Ohio State	Perry, Ohio Sylvania, Ohio	D5-'21 D3-'22
62	Fortner, Luke Foster, Javon	OL OL	6-4 6-5	313	3/31/2000	R	Kentucky Missouri	Detroit, Mich.	D3-22 D4-'24
52	Hamilton, DaVon	DT	6-4	335	2/1/1997	5	Ohio State	Pickerington, Ohio	D3-'20
77	Harrison, Anton	OL.	6-4	315	2/2/2002	2	Oklahoma	Washington, D.C.	D1-'23
41	Hines-Allen, Josh	DE	6-5	255	7/13/1997	6	Kentucky	Montclair, N.J.	D1-'19
75	Hodges, Cooper	0L	6-4	305	7/13/2000	2	Appalachian State	Glen St. Mary, Fla.	D7-'23
98	Jefferson, Jordan	DT	6-2	316	9/24/2001	R	LSU	Navarre, Fla.	D4-'24
26	Johnson, Antonio	s	6-2	198	10/29/2001	2	Texas A&M	East St. Louis, Ill.	D5-'23
57	Johnson, Caleb	LB	6-2	220	7/28/1998	4	Houston Baptist	Point Loma, Calif.	W (CHI)-'22
2	Johnson, D'Ernest	RB	5-10	208	2/27/1996	6	South Florida	Immokalee, Fla.	UFA (CLE) - '23
22	Jones, Jarrian	CB	5-11	190	5/8/2001	R	Florida State	Magee, Miss.	D3-'24
10	Jones, Mac	QB	6-3	220	9/5/1998	4	Alabama	Jacksonville, Fla.	T (N.E.)-'24
15	Jones, Tim	WR	6-1	200	5/15/1998	4	Southern Mississippi	Biloxi, Miss.	FA-'21
13	Kirk, Christian	WR	5-11	200	11/16/1996	7	Texas A&M	Scottsdale, Ariz.	UFA (ARZ)-'22
93	Lacy, Tyler	DT	6-4	279	11/10/1999	2	Oklahoma State	Sachse, Texas	D4-'23
16 99	Lawrence, Trevor Ledbetter, Jeremiah	QB DT	6-6 6-3	220 299	10/6/1999 5/29/1994	4 8	Clemson Arkansas	Cartersville, Ga. Gainesville, Ga.	D1-'21 FA-'21
39	Leddetter, Jeremian Little, Cam	K	6-3 6-1	172	8/17/2003	8 R	Arkansas Arkansas	Gainesville, Ga. Moore. Okla.	PA-21 D6-'24
72	Little, Walker	OL.	6-7	325	4/1/1999	4	Stanford	Houston, Texas	D0-24 D2-'21
33	Lloyd, Devin	LB	6-3	235	9/30/1998	3	Utah	Chula Vista, Calif.	D1-'22
46	Matiscik, Ross	LS	6-0	240	9/13/1996	5	Baylor	McKinney, Texas	FA-'20
51	Miller, Ventrell	LB	6-0	232	1/15/1999	2	Florida	Lakeland, Fla.	D4-'23
65	Morse, Mitch	OL.	6-6	305	4/21/1992	10	Missouri	Austin, TX	FA-24
48	Muma, Chad	LB	6-3	239	8/18/1999	3	Wyoming	Lone Tree, Colo.	D3-'22
23	Oluokun, Foyesade	LB	6-2	230	8/2/1995	7	Yale	St. Louis, Mo.	UFA (ATL)-'22
90	Otomewo, Esezi	DT	6-5	282	3/9/1999	3	Minnesota	Indianapolis, Ind.	FA'-23
24	Prince, De'Antre	CB	6-0	183	10/12/2000	R	Mississippi	Charleston, Miss.	D5-'24
95	Robertson-Harris, Roy	DT	6-5	290	7/23/1993	8	Texas-El Paso	Oakland, Calif.	UFA (CHI)-'21
74	Robinson, Cam	0L	6-6	335	10/9/1995	8	Alabama	West Monroe, La.	D2-'17
6	Savage, Darnell	S	5-11	198	7/30/1997	6	Maryland	Bear, Del.	UFA (GB) -'24
68	Scherff, Brandon	0L	6-5	315	12/26/1991	10	Iowa	Denison, Iowa	UFA (WAS)-'22
94	Smith, Maason	DT	6-5	306	10/13/2002	R	LSU	Houma, La.	D2-'24
85 7	Strange, Brenton	TE	6-4	253	12/27/2000	2	Penn State	Parkersburg, W. Va.	D2-'23
20	Thomas Jr., Brian	WR	6-2 5-10	209 215	10/8/2002	R	LSU	Walker, La.	D1-'24
70	Thomas, Daniel Van Lanen, Cole	S OL	6-5	312	7/1/1998 4/23/1998	5 4	Auburn Wisconsin	Montgomery, Ala. Green Bay, Wis.	D5a-'20 T (G.B.)-'22
44	Walker, Travon	DE	6-5	272	12/18/2000	3	Georgia	Thomaston, Ga.	D1-'22
11	Washington, Parker	WR	5-10	204	3/21/2002	2	Penn State	Sugarland, Texas	D6-'23
	Washington, Farker	WIX	3 10	204	3/21/2002	-	Term State	Sugartano, rexas	50 23
							•		
Practice Squa					= /- / /	_			
49	Bowman, Shawn	TE	6-4 5-11	249	5/16/2000	R	Rutgers	Bear, Del.	UDFA-'24
21	Braswell, Christian	CB	5-11	185	9/27/1999	2	Rutgers Texas at San Antonio	Washington, D.C.	D6-'23
19 54	Cephus, Joshua Coleman, D.J.	WR DE	6-2 6-5	193 263	3/5/2001 9/22/1998	R 2	Nissouri	Spring, Texas Atlanta, Ga.	UDFA-'24 FA-24
14	Cooks, Elijah	WR	6-4	203	10/13/1998	2	San Jose State	Attanta, Ga. Atascadero, Calif.	FA-'23
81	Deguara, Josiah	TE	6-2	238	2/14/1997	5	Cincinnati	Folsom, Calif.	UFA (GB) -'24
34	Edmunds, Terrell	S	6-1	236	1/20/1997	7	Virginia Tech	Danville, VA	FA-'24
37	Flowers, Tre	СВ	6-3	200	6/2/1995	7	Oklahoma State	Converse, Texas	FA-'24
97	Gaziano, Joe	DE	6-4	280	9/27/1996	5	Northwestern	Scituate, Mass.	FA-'24
73	Hance, Blake	OL	6-5	310	1/11/1996	6	Northwestern	Jacksonville, Ill.	FA-'23
36	Jackson, Jalen	RB	5-9	216	6/26/2000	R	Villanova	Richmond, Va.	UDFA-'24
35	Jackson, Matthew	S	6-1	209	11/9/1998	R	Eastern Kentucky	Nashville, Tenn.	FA-'24
64	Jones, Steven	OL	6-5	342	9/6/2000	R	Oregon	Temecula, Calif.	UDFA-'24
55	Muse, Tanner	LB	6-2	227	9/6/1996	4	Clemson	Belmont, N.C.	FA-'24
84	Rees-Zammit, Louis	WR	6-2	209	2/2/2001	R		Penarth, Wales	FA-24
180	Rhys Plumlee, John	QB	6-0	200	1/2/2001	R	Central Florida	Hattiesburg, MS	FA-'24
86	Trammell, Austin	WR	5-10	185	7/4/1998	4	Rice	Spring, Texas	FA-'24
Injured Reser									
47	Dixon, De'Shaan	DE	6-4	247	12/16/1998	3	Norfolk State	Chesapeake, Va.	FA-'23
88	Murtagh, Patrick	TE	6-6	250	2/11/2000	R	International Pathway Program	Gold Coast, QLD.	FA-'24
86	White Jr., David	WR	6-2	201	7/18/2000	R	Western Carolina	Jacksonville, Fla.	UDFA-'24
Injured Reserve - Designated For Return (2)									
31	Robinson, Keilan	RB	5-8	191	2/16/2000	R	Texas	Washington, D.C.	D5-'24
42	Wingard, Andrew	S	6-0	200	12/5/1996	6	Wyoming	Arvada, Colo.	FA-'19
	-								
Reserve/Leag	ue Susp. (1)						-		
29	Gipson Sr., Tashaun	s	5-11	212	8/7/1990	13	Wyoming	Dallas, Texas	FA-'24
		-		-		-			



NUMERICAL ROSTER

NO.	NAME	POS	НТ	WT	DOB	AGE	EXP	COLLEGE	HOMETOWN	HOW ACQ
NO.										UFA (BUF) - '24
U 1	Davis, Gabe	WR	6-2	225	3/1/99	25	5	Central Florida	Sanford, FL	
1	Etienne Jr., Travis	RB	5-10	215	1/26/99	25	4	Clemson	Jennings, La.	D1-'21
2	Johnson, D'Ernest	RB	5-10	208	2/27/96	28	6	South Florida	Immokalee, Fla.	UFA (CLE) - '23
3	Campbell, Tyson	CB	6-1	195	3/17/00	24	4	Georgia	Miramar, Fla.	D2-'21
4	Bigsby, Tank	RB	5-11	215	8/30/02	22	2	Auburn	LaGrange, Ga.	D3-'23
5	Cisco, Andre	S	6-0	210	3/23/00	24	4	Syracuse	Queens, N.Y.	D3-'21
6	Savage, Darnell	S	5-11	198	7/30/97	27	6	Maryland	Bear, Del.	UFA (GB) -'24
7	Thomas Jr., Brian	WR	6-2	209	10/8/02	21	R	LSU	Walker, La.	D1-'24
9	Cooke, Logan	P	6-5	230	7/28/95	29	7	Mississippi State	Darbun, Miss.	D7b-'18
10	Jones, Mac	QB	6-3	220	9/5/98	25	4	Alabama	Jacksonville, Fla.	T (N.E.)-'24
11	Washington, Parker	WR	5-10	204	3/21/02	22	2	Penn State	Sugarland, Texas	D6-'23
12	Duvernay, Devin	WR	5-11	202	9/12/97	26	5	Texas	Sachse, Texas	UFA (BAL) - '24
13	Kirk, Christian	WR	5-11	200	11/16/96	27	7	Texas A&M	Scottsdale, Ariz.	UFA (ARZ)-'22
15	Jones, Tim	WR	6-1	200	5/15/98	26	4	Southern Mississippi	Biloxi, Miss.	FA-'21
16	Lawrence, Trevor	QB	6-6	220	10/6/99	24	4	Clemson	Cartersville, Ga.	D1-'21
17	Engram, Evan	TE	6-3	240	9/2/94	30	8	Mississippi	Powder Springs, Ga.	UFA (NYG)-'22
20	Thomas, Daniel	S	5-10	215	7/1/98	26	5	Auburn	Montgomery, Ala.	D5a-'20
22	Jones, Jarrian	CB	5-11	190	5/8/01	23	R	Florida State	Magee, Miss.	D3-'24
23	Oluokun, Foyesade	LB	6-2	230	8/2/95	29	7	Yale	St. Louis, Mo.	UFA (ATL)-'22
24	Prince, De'Antre	CB	6-0	183	10/12/00	23	R	Mississippi	Charleston, Miss.	D5-'24
25	Darby, Ronald	CB	5-11	193	1/2/94	30	10	Florida State	Oxon Hill, MD	UFA (BAL) - '24
26	Johnson, Antonio	S	6-2	198	10/29/01	22	2	Texas A&M	East St. Louis, Ill.	D5-'23
30	Brown, Montaric	CB	6-0	190	8/24/99	25	3	Arkansas	Ashdown, Ark.	D7-'22
33	Lloyd, Devin	LB	6-3	235	9/30/98	25	3	Utah	Chula Vista, Calif.	D1-'22
39	Little, Cam	K	6-1	172	8/17/03	21	R	Arkansas	Moore, Okla.	D6-'24
41	Hines-Allen, Josh	DE	6-5	255	7/13/97	27	6	Kentucky	Montclair, N.J.	D1-'19
44	Walker, Travon	DE	6-5 6-5	272	12/18/00	27	3	Georgia	Thomaston, Ga.	D1-'22
46	Matiscik, Ross	LS	6-0	240	9/13/96	23 27	5	Baylor	McKinney, Texas	FA-'20
48	Matiscik, Ross Muma, Chad	LS LB	6-0 6-3	240	9/13/96 8/18/99	25	3	Wyoming	Lone Tree, Colo.	PA-20 D3-'22
48 51		LB	6-3 6-0	239	1/15/99	25 25	2	wyoming Florida		D3-22 D4-'23
52	Miller, Ventrell Hamilton, DaVon	DT	6-U 6-4	335	2/1/97	25 27	5	Ohio State	Lakeland, Fla. Pickerington, Ohio	D4- 23 D3-'20
56		LB		240						D5-'23
56	Abdullah, Yasir Johnson, Caleb		6-1	240	4/12/00	24 26	2	Louisville	Miramar, Fla.	
		LB	6-2		7/28/98			Houston Baptist	Point Loma, Calif.	W (CHI)-'22
59	Cole, Myles	DE	6-6	278	4/29/00	24	R	Texas Tech	Shreveport, La.	D7-'24
62	Foster, Javon	0L	6-5	313	3/31/00	24	R	Missouri	Detroit, Mich.	D4-'24
65	Morse, Mitch	0L	6-6	305	4/21/92	32	10	Missouri	Austin, TX	FA-24
68	Scherff, Brandon	0L	6-5	315	12/26/91	32	10	Iowa	Denison, Iowa	UFA (WAS)-'22
70	Van Lanen, Cole	0L	6-5	312	4/23/98	26	4	Wisconsin	Green Bay, Wis.	T (G.B.)-'22
72	Little, Walker	0L	6-7	325	4/1/99	25	4	Stanford	Houston, Texas	D2-'21
74	Robinson, Cam	0L	6-6	335	10/9/95	28	8	Alabama	West Monroe, La.	D2-'17
75	Hodges, Cooper	OL	6-4	305	7/13/00	24	2	Appalachian State	Glen St. Mary, Fla.	D7-'23
76	Cleveland, Ezra	OL	6-6	312	5/8/98	26	5	Boise State	Spanaway, Wash.	T (MIN)-'23
77	Harrison, Anton	0L	6-4	315	2/2/02	22	2	Oklahoma	Washington, D.C.	D1-'23
79	Fortner, Luke	OL	6-4	307	5/15/98	26	3	Kentucky	Sylvania, Ohio	D3-'22
85	Strange, Brenton	TE	6-4	253	12/27/00	23	2	Penn State	Parkersburg, W. Va.	D2-'23
89	Farrell, Luke	TE	6-5	250	10/14/97	26	4	Ohio State	Perry, Ohio	D5-'21
90	Otomewo, Esezi	DT	6-5	282	3/9/99	25	3	Minnesota	Indianapolis, Ind.	FA'-23
91	Armstead, Arik	DE	6-7	290	11/15/93	30	10	Oregon	Elk Grove, CA	UFA (S.F.) -'24
93	Lacy, Tyler	DT	6-4	279	11/10/99	24	2	Oklahoma State	Sachse, Texas	D4-'23
94	Smith, Maason	DT	6-5	306	10/13/02	21	R	LSU	Houma, La.	D2-'24
95	Robertson-Harris, Roy	DT	6-5	290	7/23/93	31	8	Texas-El Paso	Oakland, Calif.	UFA (CHI)-'21
98	Jefferson, Jordan	DT	6-2	316	9/24/01	22	R	LSU	Navarre, Fla.	D4-'24
99	Ledbetter, Jeremiah	DT	6-3	299	5/29/94	30	8	Arkansas	Gainesville, Ga.	FA-'21
	Ecobetter, Ser erman	51		2,,	0,21,14	00	ŭ	-	ounconne, ou.	17.21
Practice Squa	ad (17) Cooks, Elijah	WR	6-4	215	10/13/98	25	2	San Jose State	Atascadero, Calif.	FA-'23
180	Rhys Plumlee, John	QB	6-0	200	1/2/01	23	R	Central Florida	Hattiesburg, MS	FA-'24
19	Cephus, Joshua	WR	6-2	193	3/5/01	23	R	Texas at San Antonio	Spring, Texas	UDFA-'24
21	Braswell, Christian	CB	6-2 5-11	185	9/27/99	23 24	к 2	Rutgers	Spring, rexas Washington, D.C.	D6-'23
							7	•		
34	Edmunds, Terrell	S	6-1	217	1/20/97	27		Virginia Tech	Danville, VA	FA-'24
35	Jackson, Matthew	S	6-1	209	11/9/98	25	R	Eastern Kentucky	Nashville, Tenn.	FA-'24
36	Jackson, Jalen	RB	5-9	216	6/26/00	24	R	Villanova	Richmond, Va.	UDFA-'24
37	Flowers, Tre	CB	6-3	200	6/2/95	29	7	Oklahoma State	Converse, Texas	FA-'24
49	Bowman, Shawn	TE	6-4	249	5/16/00	24	R	Rutgers	Bear, Del.	UDFA-'24
54	Coleman, D.J.	DE	6-5	263	9/22/98	25	2	Missouri	Atlanta, Ga.	FA-24
55	Muse, Tanner	LB	6-2	227	9/6/96	27	4	Clemson	Belmont, N.C.	FA-'24
64	Jones, Steven	0L	6-5	342	9/6/00	23	R	Oregon	Temecula, Calif.	UDFA-'24
73	Hance, Blake	OL	6-5	310	1/11/96	28	6	Northwestern	Jacksonville, Ill.	FA-'23
81	Deguara, Josiah	TE	6-2	238	2/14/97	27	5	Cincinnati	Folsom, Calif.	UFA (GB) -'24
84	Rees-Zammit, Louis	WR	6-2	209	2/2/01	23	R		Penarth, Wales	FA-24
86	Trammell, Austin	WR	5-10	185	7/4/98	26	4	Rice	Spring, Texas	FA-'24
97	Gaziano, Joe	DE	6-4	280	9/27/96	27	5	Northwestern	Scituate, Mass.	FA-'24
Injured Reser										
47	Dixon, De'Shaan	DE	6-4	247	12/16/98	25	3	Norfolk State	Chesapeake, Va.	FA-'23
86	White Jr., David	WR	6-2	201	7/18/00	24	R	Western Carolina	Jacksonville, Fla.	UDFA-'24
88	Murtagh, Patrick	TE	6-6	250	2/11/00	24	R	International Pathway Program	Gold Coast, QLD.	FA-'24
Injured Reserve - Designated For Return (2)										
31	Robinson, Keilan	RB	5-8	191	2/16/00	24	R	Texas	Washington, D.C.	D5-'24
42	Wingard, Andrew	s	6-0	200	12/5/96	27	6	Wyoming	Arvada, Colo.	FA-'19
		3		200	.2,0,10	-/	•	y=::::::9		*** ***
Reserve/Lea	nue Susn (1)							•		
Reserve/Lea 29	Gipson Sr., Tashaun	s	5-11	212	8/7/90	34	13	Wyoming	Dallas, Texas	FA-'24
	,,	-			-, -, -, -	-		,	,	= .



DEPTH CHART

	(As of September 3, 2024)											
OFFENSE												
WR	0 Gabe Davis											
LT	74 Cam Robinson		72 Walker Little		62 Javon Foster							
LG	76 Ezra Cleveland											
С	65 Mitch Morse		79 Luke Fortner									
RG	68 Brandon Scherff		75 Cooper Hodges									
RT	77 Anton Harrison		70 Cole Van Lanen									
TE	17 Evan Engram											
TE	89 Luke Farrell		85 Brenton Strange									
QB	16 Trevor Lawrence		10 Mac Jones									
RB	1 Travis Etienne Jr.		4 Tank Bigsby		2 D'Ernest Johnson							
WR	13 Christian Kirk		11 Parker Washington		12 Devin Duvernay							
WR	7 Brian Thomas Jr.		15 Tim Jones									
				DEFENSE								
NT	52 DaVon Hamilton		99 Jeremiah Ledbetter	-or-	93 Tyler Lacy	98 Jordan Jefferson						
DT	91 Arik Armstead		95 Roy Robertson-Harr	ris	90 Esezi Otomewo	94 Maason Smith						
DE	41 Josh Hines-Allen		·									
DE	44 Travon Walker		59 Myles Cole									
MIKE	23 Foyesade Oluokun		51 Ventrell Miller									
WILL	48 Chad Muma	-or-	33 Devin Lloyd		57 Caleb Johnson							
SAM	48 Chad Muma	-or-	56 Yasir Abdullah									
СВ	25 Ronald Darby		30 Montaric Brown		22 Jarrian Jones							
СВ	3 Tyson Campbell		24 De'Antre Prince									
S	5 Andre Cisco		26 Antonio Johnson		20 Daniel Thomas							
S	6 Darnell Savage											
	3											
				SPECIALIST	rs							
K	39 Cam Little											
H	9 Logan Cooke											
LS	46 Ross Matiscik											
P	9 Logan Cooke											
PR	12 Devin Duvernay		11 Parker Washington									
KR	12 Devin Duvernay		4 Tank Bigsby									
	<u> </u>		,									
PRONUNCIATION GUIDE												
Yasir A	bdullah		YA-seer F	Ross Matiscik		MATTA-sick						
	Duvernay			Chad Muma		M00-ma						
	Etienne Jr					Foy-eh-sa-day oh-LOU-a-kin						
	arrell					eh-SAY-zee oh-TOE-may-woh						
	Foster					SCHER-eff						
	Hamilton					TRAY-von						
	DOT VOIL TRAVEL WALKET											



POSITIONAL ROSTER

NO.	NAME	POS.	HT.	WT.	AGE	EXP.	COLLEGE	HOMETOWN	HOW ACQ.
10	Jones, Mac	QB	6-3	220	25	QUARTE 4	RBACKS (2) Alabama	Jacksonville, Fla.	T (N.E.)-'24
16	Lawrence, Trevor	QB	6-6	220	24	4	Clemson	Cartersville, Ga.	D1-'21
10	Lawrence, Trevor	QD	0 0	220			G BACKS (3)	Carter synte, Ga.	D1-21
1	Etienne Jr., Travis	RB	5-10	215	25	4	Clemson	Jennings, La.	D1-'21
2	Johnson, D'Ernest	RB	5-10	208	28	6	South Florida	Immokalee, Fla.	UFA (CLE) - '23
4	Bigsby, Tank	RB	5-11	215	22	2	Auburn	LaGrange, Ga.	D3-'23
-	bigsby, rank	113					CEIVERS (6)	Laorange, oa.	D3 23
0	Davis, Gabe	WR	6-2	225	25	5	Central Florida	Sanford, FL	UFA (BUF) - '24
7	Thomas Jr., Brian	WR	6-2	209	21	R	LSU	Walker, La.	D1-'24
11	Washington, Parker	WR	5-10	204	22	2	Penn State	Sugarland, Texas	D6-'23
12	Duvernay, Devin	WR	5-11	202	26	5	Texas	Sachse, Texas	UFA (BAL) - '24
13	Kirk, Christian	WR	5-11	200	27	7	Texas A&M	Scottsdale, Ariz.	UFA (ARZ)-'22
15	Jones, Tim	WR	6-1	200	26	4	Southern Mississippi	Biloxi, Miss.	FA-'21
						TIGHT	ENDS (3)		
17	Engram, Evan	TE	6-3	240	30	8	Mississippi	Powder Springs, Ga.	UFA (NYG)-'22
85	Strange, Brenton	TE	6-4	253	23	2	Penn State	Parkersburg, W. Va.	D2-'23
89	Farrell, Luke	TE	6-5	250	26	4	Ohio State	Perry, Ohio	D5-'21
	,				0	FFENSI	VE LINE (10)	7 1	
62	Foster, Javon	OL	6-5	313	24	R	Missouri	Detroit, Mich.	D4-'24
65	Morse, Mitch	OL	6-6	305	32	10	Missouri	Austin, TX	FA-24
68	Scherff, Brandon	OL	6-5	315	32	10	lowa	Denison, Iowa	UFA (WAS)-'22
70	Van Lanen, Cole	OL	6-5	312	26	4	Wisconsin	Green Bay, Wis.	T (G.B.)-'22
72	Little, Walker	OL	6-7	325	25	4	Stanford	Houston, Texas	D2-'21
74	Robinson, Cam	OL	6-6	335	28	8	Alabama	West Monroe, La.	D2-'17
75	Hodges, Cooper	OL	6-4	305	24	2	Appalachian State	Glen St. Mary, Fla.	D7-'23
76	Cleveland, Ezra	OL	6-6	312	26	5	Boise State	Spanaway, Wash.	T (MIN)-'23
77	Harrison, Anton	OL	6-4	315	22	2	Oklahoma	Washington, D.C.	D1-'23
79	Fortner, Luke	OL	6-4	307	26	3	Kentucky	Sylvania, Ohio	D3-'22
							CKERS (6)		
23	Oluokun, Foyesade	LB	6-2	230	29	7	Yale	St. Louis, Mo.	UFA (ATL)-'22
33	Lloyd, Devin	LB	6-3	235	25	3	Utah	Chula Vista, Calif.	D1-'22
48	Muma, Chad	LB	6-3	239	25	3	Wyoming	Lone Tree, Colo.	D3-'22
51	Miller, Ventrell	LB	6-0	232	25	2		Lakeland, Fla.	D4-'23
56	Abdullah, Yasir	LB	6-1	240	24	2	Louisville	Miramar, Fla.	D5-'23
57	Johnson, Caleb	LB	6-2	220	26	4	Houston Baptist	Point Loma, Calif.	W (CHI)-'22
	0 1 11 7	CD.	/ 1	105			/E BACKS (9)	N4: 51	DO 101
3	Campbell, Tyson	CB	6-1	195 210	24 24	4	Georgia	Miramar, Fla.	D2-'21
5	Cisco, Andre	S	6-0 5-11	198	24 27	4	Syracuse	Queens, N.Y.	D3-'21
6	Savage, Darnell	S S	5-10	215	26	6 5	Maryland	Bear, Del.	UFA (GB) -'24
20	Thomas, Daniel	CB	5-10	190	23		Auburn	Montgomery, Ala.	D5a-'20
22	Jones, Jarrian	СВ	6-0	183	23	R R	Florida State	Magee, Miss.	D3-'24
24 25	Prince, De'Antre	СВ	5-11	193	30	10	Mississippi Florida State	Charleston, Miss.	D5-'24 UFA (BAL) - '24
26	Darby, Ronald Johnson, Antonio	S	6-2	198	22	2	Texas A&M	Oxon Hill, MD East St. Louis, Ill.	D5-'23
30		СВ	6-0	190	25	3	Arkansas	Ashdown, Ark.	D5-23 D7-'22
30	Brown, Montaric	CD	0-0	170				ASHUUWH, AIK.	D7-22
41	Hines-Allen, Josh	DE	6-5	255	ر 27	EFENSI 6	VE LINE (11) Kentucky	Montclair, N.J.	D1-'19
41 44	Walker, Travon	DE	6-5	272	23	3	Georgia	Thomaston, Ga.	D1-19 D1-'22
52	Hamilton, DaVon	DT	6-4	335	23 27	5	Ohio State	Pickerington, Ohio	D1-22 D3-'20
52 59	Cole, Myles	DE	6-6	278	24	R	Texas Tech	Shreveport, La.	D3-20 D7-'24
90	Otomewo, Esezi	DT	6-5	282	25	3	Minnesota	Indianapolis, Ind.	FA'-23
, 0	Ctornerro, ESCAI	٥.	2.0	_02		3	. minesota	maianapotis, mai	1A 23



POSITIONAL ROSTER

91 93 94 95 98	Armstead, Arik Lacy, Tyler Smith, Maason Robertson-Harris, Roy Jefferson, Jordan	DE DT DT DT DT	6-7 6-4 6-5 6-5 6-2	290 279 306 290 316	30 24 21 31 22	10 2 R 8 R	Oregon Oklahoma State LSU Texas-El Paso LSU	Elk Grove, CA Sachse, Texas Houma, La. Oakland, Calif. Navarre, Fla.	UFA (S.F.) -'24 D4-'23 D2-'24 UFA (CHI)-'21 D4-'24
99	Ledbetter, Jeremiah	DT	6-3	299	30	8	Arkansas	Gainesville, Ga.	FA-'21
						SPECI	ALISTS (3)		
9	Cooke, Logan	Р	6-5	230	29	7	Mississippi State	Darbun, Miss.	D7b-'18
39	Little, Cam	K	6-1	172	21	R	Arkansas	Moore, Okla.	D6-'24
46	Matiscik, Ross	LS	6-0	240	27	5	Baylor	McKinney, Texas	FA-'20

HOW BUILT

YEAR	DRAFTEES (33)	FREE AGENTS (11)	COLLEGE FREE AGENTS (2)	TRADES/WAIVERS (4)	PRACTICE SQUAD (1)	SUP. DRAFT (0)
2017	OL Cam Robinson (2)					
2018	P Logan Cooke (7)					
2019	DE Josh Hines-Allen (1)					
2020	DT DaVon Hamilton (3) S Daniel Thomas (5)		LS Ross Matiscik (FA-'20)			
2021	RB Travis Etienne Jr. (1) QB Trevor Lawrence (1) CB Tyson Campbell (2) OL Walker Little (2) S Andre Cisco (3) TE Luke Farrell (5)	DT Jeremiah Ledbetter (FA-'21) DT Roy Robertson-Harris (UFA CHI -'21)	WR Tim Jones (FA-'21)			
2022	DE Travon Walker (1) LB Devin Lloyd (1b) OL Luke Fortner (3) LB Chad Muma (3) CB Montaric Brown (7)	TE Evan Engram (UFA NYG -'22) WR Christian Kirk (UFA ARZ - '22) LB Foyesade Oluokun (UFA ATL - '22) OL Brandon Scherff (UFA WAS - '22)		LB Caleb Johnson (W CHI -'22) OL Cole Van Lanen (T G.B'22)		
2023	OL Anton Harrison (1) TE Brenton Strange (2) RB Tank Bigsby (3) DT Tyler Lacy (4) LB Ventrell Miller (4) LB Yasir Abdullah (5) S Antonio Johnson (5) WR Parker Washington (6) OL Cooper Hodges (7)			OL Ezra Cleveland (T MIN -'23)	DT Esezi Otomewo (FA'-23)	
2024	WR Brian Thomas Jr. (1) DT Maason Smith (2) CB Jarrian Jones (3) OL Javon Foster (4) DT Jordan Jefferson (4) CB De'Antre Prince (5) K Cam Little (6) DE Myles Cole (7)	DE Arik Armstead (UFA S.F '24) CB Ronald Darby (UFA BAL - '24) WR Devin Duvernay (UFA BAL - '24) OL Mitch Morse (FA-24) S Darnell Savage (UFA GB -'24)		QB Mac Jones (T N.E'24)		



PLAYER PARTICIPATION

					2023	REGULAR	SEASON JA	ACKSONVIL	LE JAGUA	RS PLAYE	R PARTICIPA	ATION								
	AT IND	KC	HOU	ATL	AT BUF	IND	AT NO	AT PIT	SF	TEN	AT HOU	CIN	AT CLE	BAL	AT TB	CAR	AT TEN			
PLAYERS Yasir Abdullah	9/10	9/17	9/24	10/1	10/8 P	10/15 N	10/19	10/29 N	11/12 N	11/19 N	11/26 N	12/4 N	12/10 N	12/17 N	12/24 N	12/31 N	1/7 N	GP 5	GS	DNP IN 0 12
Jamal Agnew	P	P	P	N	P	P	WR	P	P	IR	IR IR	IR	IR	P	P	P	IR	11	1	0 12
Ben Bartch	LG	LG	LG	P	Р	Р	P	P	PS	PS	NOT	NOT	NOT	NOT	NOT	NOT	NOT	8	3	0 0
C.J. Beathard	X P	X	P	X	X P	P	X	X	P P	P P	X P	P	X	X P	P P	QB	X P	7	1	10 0
Tank Bigsby Angelo Blackson	P	P P	P	P P	P	P P	P P	P P	N	P	P	P N	P P	N	N	P N	N	17	0	0 0
Christian Braswell	N	P	P	P	N	IR	IR	IR .	IR	IR	IR	IR	IRD	IRD	IRD	IRD	IR	3	0	0 2
Chandler Brewer	PS	PS	PS	PS	PS	PS	PS	PS	PS	PS	PS	N	P	N	N	Active	PS	1	0	0 3
Montaric Brown	P	P	X	X	P	P	CB P	CB P	N	CB	CB	N DC	CB X	CB	P PS	P	X	12	6	3 2
Tevaughn Campbell Tyson Campbell	PS CB	PS CB	PS CB	PS CB	PS CB	PS CB	N	N	PS CB	PS N	PS N	PS CB	N	PS N	CB	PS CB	PS CB	2	0 11	1 0
K'Lavon Chaisson	P	P	P	P	P	P	P	P	P	P	P	P	P	P	P	P	P	17	0	0 0
Andre Cisco	FS	FS	FS	FS	FS	FS	FS	N	FS	FS	FS	FS	FS	N	FS	FS	FS	15	15	0 2
Chris Claybrooks	#	#	#	#	#	#	#	#	#	#	#	#	#	#	#	#	#	0	0	0 0
Ezra Cleveland D.J. Coleman	PS	PS	PS	PS	PS	PS	PS	PS	P PS	P PS	P PS	LG PS	LG PS	LG PS	LG PS	P PS	LG PS	9	5	0 0
Snoop Conner	PS	PS	PS	PS	PS	PS	PS	PS	PS	PS	PS	PS	PS	PS	PS	PS	PS	0	0	0 0
Logan Cooke	P	P	P	P	P	P	P	P	Р	P	P	Р	Р	P	P	Р	Р	17	0	0 0
Elijah Cooks	N N	N	N	N	N	P	P	P	P	N	N	N	P	P	P	P	P	9	0	0 8
Coy Cronk De'Shaan Dixon	PS PS	PS PS	PS PS	PS PS	PS PS	PS PS	PS PS	PS	PS	PS	PS	PS	PS	PS	PS	PS	PS	0	0	0 0
Evan Engram	TE	TE	TE	TE	TE	P	TE	TE	TE	TE	TE	TE	TE	P	TE	TE	TE	17	15	0 0
Travis Etienne Jr.	RB	RB	RB	RB	RB	RB	RB	RB	RB	RB	RB	RB	RB	RB	RB	RB	RB	17	17	0 0
Luke Farrell	P	P	TE	P	TE	TE	P	TE	TE	P	P	P	P	TE	TE	TE	P	17	8	0 0
Folorunso Fatukasi	NT C	NT C	NT C	NT C	NT C	NT C	NT C	NT C	NT C	NT C	NT C	NT C	N C	NT C	NT C	NT C	NT C	16 17	16 17	0 1
Luke Fortner Adam Gotsis	P	DE	DE	DE	P	P	P	P	DE	DE	DE	P	DE	P	P	P	P	17	7	0 0
Erick Hallett II	PS	PS	PS	PS	PS	PS	PS	PS	PS	PS	PS	PS	PS	PS	PS	PS	PS	0	0	0 0
DaVon Hamilton	IR	IR	IR	IR	IR	IRD	IRD	P	Р	N	N	Р	DE	DE	Р	Р	Р	8	2	0 2
Blake Hance	P	P	P	P P	P	P	P	P	P	P	P	P	P	RG	P	P	P	17	1	0 0
Jacob Harris Anton Harrison	PS RT	PS RT	P RT	RT P	PS RT	PS RT	PS RT	PS RT	PS RT	PS RT	PS RT	PS RT	PS RT	PS RT	PS RT	PS RT	PS RT	17	17	0 0
JaMycal Hasty	N	N	N	P	P	N	N	P	NOT	NOT	NOT	NOT	NOT	NOT	NOT	NOT	NOT	3	0	0 5
Tre Herndon	СВ	P	P	P	СВ	P	Р	СВ	Р	Р	P	СВ	N	P	Р	Р	Р	16	4	0 1
Josh Hines-Allen	WILL	WILL	WILL	WILL	WILL	WILL	WILL	WILL	WILL	WILL	WILL	WILL	WILL	WILL	WILL	WILL	WILL	17	17	0 0
Cooper Hodges	IR DC	IR DC	IR DC	IR DC	IR DC	IR DC	IR DC	IR DC	IR DC	IR DC	IR DC	IR DC	IR DC	IR DC	IR DC	IR DC	IR DC	0	0	0 0
Dequan Jackson Rayshawn Jenkins	PS SS	PS SS	PS SS	PS SS	PS SS	PS SS	PS SS	PS SS	PS SS	PS SS	PS SS	PS SS	PS SS	PS SS	PS SS	PS SS	PS SS	17	17	0 0
Antonio Johnson	N	N	N	N	Р	Р	Р	Р	Р	Р	Р	Р	Р	Р	FS	FS	FS	13	3	0 4
Caleb Johnson	P	P	P	P	P	P	P	P	Р	P	P	P	Р	P	Р	Р	Р	17	0	0 0
D'Ernest Johnson	P	P P	P P	P WR	P P	P	P P	P P	P P	P P	P P	P P	P P	P P	P	P P	P WR	17	0	0 0
Tim Jones Zay Jones	WR	WR	N	N	P	N	N	N	N	P	WR	WR	WR	WR	N	N	WR	9	7	0 0
Gregory Junior																				
1	P	IR	IR	IR	IR	IR	IR	IRD	P	P	P	P	P	P	N	P	P	9	0	0 1
Christian Kirk	WR	WR	WR	WR	WR	WR	WR	WR	WR	WR	WR	WR	IR	IR	IR	IR	N	12	12	0 1
Christian Kirk Tyler Lacy	WR N	WR P	WR P	WR P	WR P	WR P	WR P	WR N	WR P	WR P	WR P	WR P	IR P	IR P	IR P	IR P	N P	12 15	12 0	0 1 0 2
Christian Kirk Tyler Lacy Trevor Lawrence	WR N QB	WR P QB	WR P QB	WR P QB	WR P QB	WR P QB	WR P QB	WR N QB	WR P QB	WR P QB	WR P QB	WR P QB	IR P QB	IR P QB	IR P QB	IR P N	N P QB	12 15 16	12 0 16	0 1 0 2 0 1
Christian Kirk Tyler Lacy	WR N	WR P	WR P	WR P	WR P	WR P	WR P	WR N	WR P	WR P	WR P	WR P	IR P	IR P	IR P	IR P	N P	12 15	12 0	0 1 0 2
Christian Kirk Tyler Lacy Trevor Lawrence Jeremiah Ledbetter	WR N QB P LT LB	P QB P LT LB	WR P QB P LT LB	P QB P LT N	WR P QB P LT N	WR P QB NT N LB	WR P QB NT N LB	WR N QB P LB	WR P QB P LG LB	P QB P LG LB	WR P QB P LG LB	WR P QB P LT LB	IR P QB P N LB	P LT LB	IR P QB P	IR P N P LB	N P QB P P LB	12 15 16 17 14 15	12 0 16 2 11 15	0 1 0 2 0 1 0 0 0 3 0 2
Christian Kirk Tyler Lacy Trevor Lawrence Jeremiah Ledbetter Walker Little Devin Lloyd Ross Matiscik	WR N QB P LT LB	WR P QB P LT LB	WR P QB P LT LB	WR P QB P LT N P	WR P QB P LT N P	WR P QB NT N LB	WR P QB NT N LB	WR N QB P LB	WR P QB P LG LB	P QB P LG LB	WR P QB P LG LB	WR P QB P LT LB	IR P QB P N LB	P QB P LT LB	IR P QB P LT LB	IR P N P P LB	N P QB P P LB P	12 15 16 17 14 15	12 0 16 2 11 15 0	0 1 0 2 0 1 0 0 0 3 0 2 0 0
Christian Kirk Tyler Lacy Trevor Lawrence Jeremiah Ledbetter Walker Little Devin Lloyd Ross Matiscik Brandon McManus	WR N QB P LT LB P	WR P QB P LT LB P	WR P QB P LT LB P	WR P QB P LT N P	WR P QB P LT N P	WR P QB NT N LB P	WR P QB NT N LB P	WR N QB P P LB P P P P P P P P P	WR P QB P LG LB P	WR P QB P LG LB P	WR P QB P LG LB P	WR P QB P LT LB P	IR P QB P N LB P	P LT LB P	P QB P LT LB P	IR	N P QB P P LB P	12 15 16 17 14 15 17	12 0 16 2 11 15 0	0 1 0 2 0 1 0 0 0 3 0 2 0 0
Christian Kirk Tyler Lacy Trevor Lawrence Jeremiah Ledbetter Walker Little Devin Lloyd Ross Matiscik Brandon McManus Ventrell Miller	WR N QB P LT LB	WR P QB P LT LB	WR P QB P LT LB	WR P QB P LT N P	WR P QB P LT N P	WR P QB NT N LB	WR P QB NT N LB	WR N QB P LB	WR P QB P LG LB	P QB P LG LB	WR P QB P LG LB P IR	WR P QB P LT LB	IR P QB P N LB	P QB P LT LB	IR P QB P LT LB	IR P N P P LB	N P QB P P LB P	12 15 16 17 14 15	12 0 16 2 11 15 0	0 1 0 2 0 1 0 0 0 3 0 2 0 0
Christian Kirk Tyler Lacy Trevor Lawrence Jeremiah Ledbetter Walker Little Devin Lloyd Ross Matiscik Brandon McManus Ventrell Miller Henry Mondeaux Jaylon Moore	WR N QB P LT LB P P IR	WR P QB P LT LB P IR	WR P QB P LT LB P P IR A	WR P QB P LT N P R IR	WR P QB P LT N P IR	WR P QB NT N LB P P IR	WR P QB NT N LB P IR	WR N QB P P LB P P	WR P QB P LG LB P IR P IR	WR P QB P LG LB P IR P IR	WR P QB P LG LB P IR P IR	WR P QB P LT LB P IR P IR	IR	IR P QB P LT LB P	P QB P LT LB P P IR	IR P N P P LB P IR P IR	P P LB P IR PSI IR	12 15 16 17 14 15 17 17 0 0	12 0 16 2 11 15 0 0	0 1 0 2 0 1 0 0 0 3 0 2 0 0 0 0 0 0 0 0
Christian Kirk Tyler Lacy Trevor Lawrence Jeremiah Ledbetter Walker Little Devin Lloyd Ross Matiscik Brandon McManus Ventrell Miller Henry Mondeaux Jaylon Moore Chad Muma	WR N QB P LT LB P IR A IR	WR P QB P LT LB P IR	WR P QB P LT LB P IR A IR P	WR P QB P LT N P IR A IR LB	WR P QB P LT N P IR A IR LB	WR P QB NT N LB P IR	WR P QB NT N LB P IR	WR N QB P P LB P IR PS	WR P QB P LG LB P IR PS IR P	WR P QB P LG LB P IR P IR PS IR	WR P QB P LG LB P IR P IR PS IR	WR P QB P LT LB P P IR PS IR P	IR	P LT LB P P IR PS IR P	IR P QB P LT LB P IR P IR PS IR P	IR P N P P LB P IR P IR PS IR P	P P LB P IR PSI IR P	12 15 16 17 14 15 17 17 0 0	12 0 16 2 11 15 0 0 0 0	0 1 0 2 0 1 0 0 0 3 0 2 0 0 0 0 0 0 0 0 0 0
Christian Kirk Tyler Lacy Trevor Lawrence Jeremiah Ledbetter Walker Little Devin Lloyd Ross Matiscik Brandon McManus Ventrell Miller Henry Mondeaux Jaylon Moore Chad Muma Jimmy Murray	WR N QB P LT LB P P IR ^ IR P	WR P QB P LT LB P P IR A	WR P QB P LT LB P IR P IR P	WR P QB P LT N P P IR A LB	WR P QB P LT N P P IR A LB	WR P QB NT N LB P P IR IR P	WR P QB NT N LB P P IR A	WR N QB P P LB P IR PS IR P ^	WR P QB P LG LB P IR PS IR P	P QB P LG LB P P IR PS IR P	WR P QB P LG LB P IR P IR PS IR	WR P QB P LT LB P P IR PS IR P PS	IR	IR P QB P LT LB P IR P IR P P IR PS	IR P QB P LT LB P IR P IR PS IR P PS	IR P N P P LB P IR P IR P P IR PS	N	12 15 16 17 14 15 17 17 0 0 0	12 0 16 2 11 15 0 0 0 0 0	0 1 0 2 0 1 0 0 0 3 0 2 0 0 0 0 0 0 0 0 0 0 0 0
Christian Kirk Tyler Lacy Trevor Lawrence Jeremiah Ledbetter Walker Little Devin Lloyd Ross Matiscik Brandon McManus Ventrell Miller Henry Mondeaux Jaylon Moore Chad Muma Jimmy Murray Qadree Ollison	WR N QB P LT LB P IR A IR	WR P QB P LT LB P P IR ^	WR P QB P LT LB P IR A IR P	WR P QB P LT N P IR A IR LB	WR P QB P LT N P IR A IR LB	WR P QB NT N LB P P IR P IR N N N N N N N N N N N N N N N N N N	WR P QB NT N LB P IR ^	WR N QB P P LB P IR PS IR P PS	WR P QB P LG LB P IR PS IR P	WR P QB P LG LB P IR PS IR P NOT	WR P QB P LG LB P IR PS IR PS IR P NOT	WR P QB P LT LB P P IR PS NOT	IR	P LT LB P P IR PS IR P	IR P QB P LT LB P IR P IR PS IR P	IR P N P P LB P IR P IR PS IR P	P QB P P LB P P IR PSI IR P NOT	12 15 16 17 14 15 17 17 0 0 0 17 0	12 0 16 2 11 15 0 0 0 0	0 1 0 2 0 1 0 0 0 0 3 0 2 0 0 0 0 0 0 0 0 0 0 0 0 0
Christian Kirk Tyler Lacy Trevor Lawrence Jeremiah Ledbetter Walker Little Devin Lloyd Ross Matiscik Brandon McManus Ventrelt Miller Henry Mondeaux Jaylon Moore Chad Muma Jimmy Murray Qadree Ollison Foyesade Oluokun Amani Oruwariye	WR N QB P LT LB P P IR A N NOT LB A	WR P QB P LT LB P P IR A NOT LB	WR P QB P LT LB P P IR A NOT LB	WR P QB P LT N P P IR A A NOT LB	WR P QB P LT N P P IR A N IR LB A NOT LB	WR P QB NT N LB P P IR IR P	WR P QB NT N LB P P IR	WR N QB P P LB P IR PS IR P LB P LB A	WR P QB P LG LB P P IR PS IR P NOT LB ^	WR P QB P LG LB P P IR PS IR P NOT LB	WR P QB P LG LB P P IR PS IR P NOT LB	WR P QB P LT LB P P IR PS IR P P NOT LB PS	IR	IR	IR	IR P N P P LB P P IR PS IR P N D IR P LB P LB P LB P LB P LB P LB	N P QB P P P LB P P IR PSI IR P P S NOT LB	12 15 16 17 14 15 17 17 0 0 0	12 0 16 2 11 15 0 0 0 0 0 0	0 1 0 2 0 1 0 0 0 3 0 2 0 0 0 0 0 0 0 0 0 0 0 0 0 0 0 0 0 0
Christian Kirk Tyler Lacy Trevor Lawrence Jeremiah Ledbetter Walker Little Devin Lloyd Ross Matiscik Brandon McManus Ventrell Miller Henry Mondeaux Jaylon Moore Chad Muma Jimmy Murray Qadree Ollison Foyesade Oluokun Amani Oruwariye Esezi Otomewo	WR N OB P LT LB P IR	WR P QB P LT LB P P IR A NOT LB P S	WR P QB P LT LB P P IR A NOT LB P S	WR P QB P LT N P P IR	WR P QB P LT N P P IR	WR P QB NT N LB P P IR	WR P QB NT N LB P P IR	WR N QB P P LB P P IR PS IR P S PS LB A	WR P QB P LG LB P P IR PS IR P NOT LB A	WR P QB P LG LB P P IR PS IR P NOT LB PS	WR P QB P LG LB P IR PS IR P NOT LB A	WR P QB P LT LB P P IR PS IR P S NOT LB PS	IR P QB P N LB P P IR PS IR P PS NOT LB A	IR P QB P LT LB P P IR P IR P NOT LB P PS	IR P QB P LT LB P P IR PS IR P PS NOT LB A	IR P N P P LB P IR P IR PS IR P S NOT LB P PS	N P QB P P LB P P IR PSI IR P P S NOT LB	12 15 16 17 14 15 17 17 0 0 0 17 0 0 17 0	12 0 16 2 11 15 0 0 0 0 0 2 0 0 0 17 0	0 1 0 2 0 1 0 0 0 3 0 2 0 0 0 0 0 0 0 0 0 0 0 0 0 0 0 0 0 0
Christian Kirk Tyler Lacy Trevor Lawrence Jeremiah Ledbetter Walker Little Devin Lloyd Ross Matiscik Brandon McManus Ventrell Miller Henry Mondeaux Jaylon Moore Chad Muma Jimmy Murray Qadree Ollison Foyesade Oluokun Amani Oruwariye Esezi Otomewo Ayo Oyelola	WR N QB P LT LB P P IR A NOT LB A P P S PS	WR P QB P LT LB P IR A IR NOT LB PS PS	WR P QB P LT LB P IR A IR P NOT LB A PS	WR P QB P LT N P IR NOT LB P PS PS	WR P QB P LT N P IR NOT LB P PS PS	WR P QB NT N LB P P IR A NOT LB PS PS	WR P QB NT N LB P IR NOT LB P S PS	WR N QB P P LB P IR PS IR P P S IR P P P P P P P R P P P P P P P P P P	WR P QB P LG LB P P IR PS IR P NOT LB P P P P P P P P P P P P P P P P P P	WR P QB P LG LB P P IR PS IR P NOT LB PS PS	WR P QB P LG LB P IR PS IR P NOT LB PS PS	WR P QB P LT LB P P IR PS NOT LB PS PS	IR P QB P N LB P IR PS IR PS NOT LB PS PS	IR P QB P LT LB P P IR P IR PS NOT LB P PS NOT LB PS PS	IR P QB P LT LB P IR PS IR PS NOT LB PS PS	IR P N P P LB P P IR PS NOT LB PS PS PS PS PS PS	N P P QB QB P P P LB P P IR PSI IR P P S NOT LB P P S PS	12 15 16 17 14 15 17 17 0 0 0 17 0 0 0 17 0	12 0 16 2 11 15 0 0 0 0 0 2 0 0 0 17 0	0 1 0 2 0 1 0 0 0 3 0 2 0 0 0 0 0 0 0 0 0 0 0 0 0 0 0 0 0 0
Christian Kirk Tyler Lacy Trevor Lawrence Jeremiah Ledbetter Walker Little Devin Lloyd Ross Matiscik Brandon McManus Ventrell Miller Henry Mondeaux Jaylon Moore Chad Muma Jimmy Murray Qadree Ollison Foyesade Oluokun Amani Oruwariye Esezi Otomewo	WR N OB P LT LB P IR	WR P QB P LT LB P P IR A NOT LB P S	WR P QB P LT LB P P IR A NOT LB P S	WR P QB P LT N P P IR	WR P QB P LT N P P IR	WR P QB NT N LB P P IR	WR P QB NT N LB P P IR	WR N QB P P LB P P IR PS IR P S PS LB A	WR P QB P LG LB P P IR PS IR P NOT LB A	WR P QB P LG LB P P IR PS IR P NOT LB PS	WR P QB P LG LB P IR PS IR P NOT LB A	WR P QB P LT LB P P IR PS IR P S NOT LB PS	IR P QB P N LB P P IR PS IR P PS NOT LB A	IR P QB P LT LB P P IR P IR P NOT LB P PS	IR P QB P LT LB P P IR PS IR P PS NOT LB A	IR P N P P LB P IR P IR PS IR P S NOT LB P PS	N P QB P P LB P P IR PSI IR P P S NOT LB	12 15 16 17 14 15 17 17 0 0 0 17 0 0 17 0	12 0 16 2 11 15 0 0 0 0 0 2 0 0 0 17 0	0 1 0 2 0 1 0 0 0 3 0 2 0 0 0 0 0 0 0 0 0 0 0 0 0 0 0 0 0 0
Christian Kirk Tyler Lacy Trevor Lawrence Jeremiah Ledbetter Walker Little Devin Lloyd Ross Matiscik Brandon McManus Ventrell Miller Henry Mondeaux Jaylon Moore Chad Muma Jimmy Murray Qadree Ollison Foyesade Oluokun Amani Oruwariye Esezi Otomewo Ayo Oyelola Derek Parish Josh Pederson Kendric Pryor	WR N OB P LT LB P P IR N IR N N N N P LB P N N N P S P N N N N N N N N N N N N	WR P QB P LT LB P P IR NOT LB NOT LB S PS PS NOT	WR P QB P LT LB P P IR A NOT LB A PS PS NOT	WR P QB P LT N P P IR A NOT LB A P PS PS NOT	WR P QB P LT N P P IR A NOT LB A P PS PS NOT	WR P QB NT N LB P P P R NOT LB ^ PS PS PS PS PS PS PS	WR P QB NT N LB P IR	WR N OB P P P LB P P IR P P IR P N OT N N OT N OT N OT N OT N OT N OT	WR P QB P LG LB P IR PS IR P A NOT LB A NOT	WR P QB P LG LB P IR PS IR P NOT LB P NOT PS NOT PS NOT	WR P QB P LG LB P P IR P IR P NOT LB NOT PS NOT PS NOT	WR P QB P LT LB P IR PS IR PS NOT LB PS NOT PS NOT P PS	IR P P R P N LB P P IR P P IR P P S IR P P N N T LB N N N N N T P N N N N N N N N N N N N N	IR	IR P QB P LT LB P IR PS IR PS NOT LB NOT	IR	N P P P P P P P P P P P P P P P P P P P	12 15 16 17 14 15 17 17 0 0 0 17 0 0 0 0 17 0 0 0 0 0 0 0	12 0 16 2 11 15 0 0 0 0 0 2 0 0 0 0 0 0 0 0 0 0 0 0 0	0 1 0 2 0 1 0 0 0 3 0 2 0 0 0 0 0 0 0 0 0 0 0 0 0 0 0 0 0 0
Christian Kirk Tyler Lacy Trevor Lawrence Jeremiah Ledbetter Walker Little Devin Lloyd Ross Matiscik Brandon McManus Ventrell Miller Henry Mondeaux Jaylon Moore Chad Muma Jimmy Murray Qadree Ollison Foyesade Oluokun Amani Oruwariye Esezi Otomewo Ayo Oyelola Derek Parish Josh Pederson Kendric Pryor Shaquille Guarterman	WR N QB P LT LB P P IR NOT LB A NOT CB PS PS PS NOT P	WR P QB P LT LB P P IR NOT LB A P S PS	WR P QB P LT LB A P P P P P P P P P	WR P QB P LT N P P P R R NOT LB P PS PS NOT P	WR P QB P LT N P P P IR N NOT LB P PS PS NOT P	WR P QB NT N LB P P IR A NOT LB A PS	WR P QB NT N LB P P IR A NOT LB A PS NOT PS NOT PS	WR N OB P P P LB P P IR PS IR PS LB A PS LB A PS NOT PS NOT P	WR P B B P LG LB P P IR PS NOT PS NOT P P NOT P	WR P P R P LG LB P P IR P IR P NOT LB NOT P NOT P NOT P	WR P OB P LG LB P P P IR PS IR P NOT LB NOT PS NOT P P NOT P	WR P QB P C C C C C C C C C	IR	IR P P R P LT LB P P IR P IR P S IR P NOT P NOT P	IR P P B P LT LB P P IR P P IR P S IR P P NOT LB A P P NOT P NOT P	IR P P P P LB P P IR P P IR P S IR P P NOT LB P NOT P NOT P S NOT P	N P P QB P P P LB P P P P P P P P P P P P P P P	12 15 16 17 14 15 17 17 0 0 0 17 0 0 0 0 17 0 0 0 0 0 0 0	12 0 16 2 11 15 0 0 0 0 0 0 0 0 0 0 0 0 0 0 0 0 0	0 1 1 0 2 0 1 1 0 0 2 0 0 0 0 0 0 0 0 0
Christian Kirk Tyler Lacy Trevor Lawrence Jeremiah Ledbetter Walker Little Devin Lloyd Ross Matiscik Brandon McManus Ventrett Milter Henry Mondeaux Jaylon Moore Chad Muma Jimmy Murray Gadree Ollison Foyesade Oluokun Amani Oruwariye Esezi Otomewo Ayo Oyelola Derek Parish Josh Pederson Kendric Pryor Shaquitle Quarterman Sammis Reyes	WR N QB P LT LB P P P RET P P P RET P P P P P P P P P	WR P QB P LT LB P P IR A NOT LB A PS PS PS NOT P RET	WR P QB P LT LB P P IR A NOT LB A PS PS PS NOT P RET	WR P QB P LT N N P P IR A NOT LB A PS PS PS NOT P RET	WR P QB P LT N N P P IR A NOT LB A PS PS PS NOT P RET	WR P QB NT N LB P P IR A NOT LB A PS PS PS NOT P RET	WR P QB NT N LB P P IR A NOT LB A PS PS NOT PS NOT PS RET	WR N N OB P P P IR P IR P S IR P P A A PS B NOT P R RET	WR P QB P LG LB P IR PS IR P A NOT PS NOT P RET	WR P QB P LG LB P P IR PS NOT PS NOT PS NOT P RET	WR P QB P LG LB P P IR P IR P NOT LB NOT PS NOT PS NOT P RET	WR P QB P LT LB P IR PS NOT P S NOT P P RET	IR P OB P N LB P P IR P IR P S IR P P NOT P NOT P RET	IR P P GB P LT LB P P IR P PS IR P PS NOT LB NOT P RET	IR P QB P LT LB P P IR P IR P PS IR P PS NOT LB NOT PS NOT PS NOT PS RET	IR P P P P P IR P P IR P P IR P P S NOT LB P PS NOT PS NOT PS RET	N P P QB P P P LB P P P IR P P S NOT LB NOT P P S NOT P P RET	12 15 16 17 14 15 17 17 0 0 0 17 0 0 0 0 0 0 0 0 0 0 0 0	12 0 16 2 11 15 0 0 0 0 0 0 0 0 0 0 0 0 0 0 0 0 0	0 1 0 2 0 1 0 0 0 3 0 2 0 0 0 0 0 0 0 0 0 0 0 0 0 0 0 0 0 0
Christian Kirk Tyler Lacy Trevor Lawrence Jeremiah Ledbetter Walker Little Devin Lloyd Ross Matiscik Brandon McManus Ventrell Miller Henry Mondeaux Jaylon Moore Chad Muma Jimmy Murray Qadree Ollison Foyesade Oluokun Amani Oruwariye Esezi Otomewo Ayo Oyelola Derek Parish Josh Pederson Kendric Pryor Shaquille Quarterman Sammis Reyes Calvin Ridley	WR N OB	WR P QB P LT LB P P IR A IR A NOT LB P PS PS NOT P RET WR	WR P QB P LT LB P P IR A IR A NOT P PS PS NOT P RET WR	WR P QB P LT N P P P IR	WR P QB P LT N P P P IR IR NOT LB PS PS PS NOT P RET WR	WR P QB NT N LB P P IR P NOT LB PS PS NOT P RET WR	WR P QB NT N LB P P IR A NOT LB PS PS NOT P RET WR	WR N OB P P P LB P P IR PS IR P A A PS LB A P P RET WR	WR P QB P LG LB P P IR P NOT LB NOT LB NOT PS NOT PS NOT PS NOT PS NOT PT WR	WR P QB P LG LB P P IR P NOT LB NOT PS NOT PS NOT PS NOT PS NOT PT WR	WR P QB P LB P P IR PS IR PS IR P NOT PS NOT P RET WR	WR P QB P LT LB P P IR P P IR P P S NOT LB P PS NOT P P RET WR	IR P QB P N IB IB P IR PS IR PS IR PS NOT P N NOT P RET WR	IR P P UT LIT LB P P IR P P IR P P IR P P NOT LB NOT P RET WR	IR P QB P LT LB P P IR PS IR P PS NOT PS NOT P RET WR	IR P P P P P IR P P IR P P S IR P P S NOT LB NOT P S NOT P R ET WR	N P P QB P P P P P P P P P P P P P P P P	12 15 16 17 14 15 17 17 0 0 0 17 0 0 0 0 0 0 0 0 0 0 0 0	12 0 16 2 2 0 0 0 0 0 0 0 0 0 0 0 0 0 0 0 0 0	0 1 1 0 2 0 1 1 0 0 2 0 1 1 0 0 0 0 0 0
Christian Kirk Tyler Lacy Trevor Lawrence Jeremiah Ledbetter Walker Little Devin Lloyd Ross Matiscik Brandon McManus Ventrett Milter Henry Mondeaux Jaylon Moore Chad Muma Jimmy Murray Gadree Ollison Foyesade Oluokun Amani Oruwariye Esezi Otomewo Ayo Oyelola Derek Parish Josh Pederson Kendric Pryor Shaquitle Quarterman Sammis Reyes	WR N QB P LT LB P P P RET P P P RET P P P P P P P P P	WR P QB P LT LB P P IR A NOT LB A PS PS PS NOT P RET	WR P QB P LT LB P P IR A NOT LB A PS PS PS NOT P RET	WR P QB P LT N N P P IR A NOT LB A PS PS PS NOT P RET	WR P QB P LT N N P P IR A NOT LB A PS PS PS NOT P RET	WR P QB NT N LB P P IR A NOT LB A PS PS PS NOT P RET	WR P QB NT N LB P P IR A NOT LB A PS PS NOT PS NOT PS RET	WR N N OB P P P IR P IR P S IR P P A A PS B NOT P R RET	WR P QB P LG LB P IR PS IR P A NOT PS NOT P RET	WR P QB P LG LB P P IR PS NOT PS NOT PS NOT P RET	WR P QB P LG LB P P IR P IR P NOT LB NOT PS NOT PS NOT P RET	WR P QB P LT LB P IR PS NOT P S NOT P P RET	IR P OB P N LB P P IR P IR P S IR P P NOT P NOT P RET	IR P P GB P LT LB P P IR P PS IR P PS NOT LB NOT P RET	IR P QB P LT LB P P IR P IR P PS IR P PS NOT LB NOT PS NOT PS NOT PS RET	IR P P P P P IR P P IR P P IR P P S NOT LB P PS NOT PS NOT PS RET	N P P QB P P P LB P P P IR P P S NOT LB NOT P P S NOT P P RET	12 15 16 17 14 15 17 17 0 0 0 17 0 0 0 0 0 0 0 0 0 0 0 0	12 0 16 2 11 15 0 0 0 0 0 0 0 0 0 0 0 0 0 0 0 0 0	0 1 0 2 0 1 0 0 0 3 0 2 0 0 0 0 0 0 0 0 0 0 0 0 0 0 0 0 0 0
Christian Kirk Tyler Lacy Trevor Lawrence Jeremiah Ledbetter Walker Little Devin Lloyd Ross Matiscik Brandon McManus Ventrell Miller Henry Mondeaux Jaylon Moore Chad Muma Jimmy Murray Qadree Ollison Foyesade Oluokun Amani Oruwariye Esezi Otomewo Ayo Oyelola Derek Parish Josh Pederson Kendric Pryor Shaquille Quarterman Sammis Reyes Calvin Ridley Roy Robertson-Harris Cam Robinson Nathan Rourke	WR N OB	WR P QB P LT LB P P IR A IR A NOT LB A PS PS NOT P RET WR DE R/SUS	WR P QB P LT LB P P IR A IR A NOT LB A PS PS PS PS NOT P RET WR DE R/SUS	WR P QB P LT N P P P IR	WR P QB P LT N P P P IR	WR P QB NTT N LB P P P IR N NOT LB P PS P	WR P QB NT N N LB P P P IR N N N IR P N NOT P S NOT P RET WR DE LT N N N N N N N N N N N N N N N N N N	WR N N QB P P LB P P IR PS IR PS IR P NOT PS NOT P RET WR DE LT PS	WR P QB P LG LB P P IR PS IR P A NOT PS NOT P RET WR DE LT PS	WR P QB P LB LB P P IR PS IR P A NOT PS NOT P RET WR DE LT PS	WR P QB P LB P P IR PS IR PS IR P NOT PS NOT P RET WR DE LT PS	WR P QB P LT LB P P P R R PS R R PS NOT P P R R R R P R R R P R R R R P R	IR P QB P N IB IB P IR PS IR PS IR PS NOT P N NOT P RET WR DE IR N IR P	IR P QB P LT LB P P IR PS IR P PS NOT P NOT P RET WR DE IR NOT	IR P QB P LT LB P P IR PS IR PS NOT PS NOT P RET WR DE IR P	IR P P P P LB P P IR PS IR PS IR PS NOT PS NOT PS NOT P RET WR DE OL	N P P QB P P P P P P P P P P P P P P P P	12 15 16 17 14 15 17 0 0 0 0 17 0 0 0 0 0 0 0 17 0 0 0 0	12 0 16 2 11 15 0 0 0 0 0 0 0 0 0 0 0 0 0 0 0 0 0	0 1 1 0 2 0 1 1 0 0 2 0 1 1 0 0 0 0 0 0
Christian Kirk Tyler Lacy Trevor Lawrence Jeremiah Ledbetter Walker Little Devin Lloyd Ross Matiscik Brandon McManus Ventrelt Miller Henry Mondeaux Jaylon Moore Chad Muma Jimmy Murray Qadree Ollison Foyesade Oluokun Amani Oruwariye Esezi Otomewo Ayo Oyelola Derek Parish Josh Pederson Kendric Pryor Shaquille Quarterman Sammis Reyes Calvin Riddey Roy Robertson-Harris Cam Robinson Nathan Rourke Brandon Schefff	WR N R R P LT LB P P IR NOT LB A NOT LB A P P RET R R R R R R R R R R R R R	WR P QB P LT LB P P R P P R P P R P P	WR P OB P LT LB	WR P QB P LT N P P P R R N N P P R S P S P S P S R G R G R G R G R G R G R G R G R G R	WR P QB P LT N P P P R R NOT P P RET WR C R R R R R R R R R R R R R R R R R	WR P QB NT N LB P P P R R NOT P R R R R R R R R R R R R R R R R R R	WR P QB NT N LB P P P R P R NOT P R R R R R R R R R R R R R R R R R R	WR N QB P P P LB P P R R PS IR PS IR PS IR PS NOT PS NOT PS R R ET R R R R R R R R R R R R R R R R	WR P QB P LG LB P P P R R PS R R NOT PS NOT PS R R ET P R R R R R R R R R R R R R R R R R R	WR P QB P LG LB P P P IR PS IR PS IR PS NOT PS NOT PS RET WR RET WR RET RET REG	WR P P B B P LG LB P P P R R PS R NOT PS NOT PS NOT PS R R ET WR R R R R R R R R R R R R R R R R R R	WR P QB P LT LB P P P R R PS NOT P PS NOT P R R R R R R R R R R R R R R R R R R	IR	IR	IR P QB P LT LB P P IR PS IR PS NOT PS NOT PS NOT PS RET WR R R R R R R R R R R R R R R R R R R	IR	N P P GB P P P P P P P P P P P P P P P P	12 15 16 17 14 15 17 0 0 0 17 0 0 0 0 17 0 0 0 0 17 0 0 0 0	12 0 16 2 11 15 0 0 0 0 0 0 0 0 0 0 0 0 0 0 0 0 0	0 1 1 0 2 0 1 1 0 0 2 0 0 0 0 0 0 0 0 0
Christian Kirk Tyler Lacy Trevor Lawrence Jeremiah Ledbetter Walker Little Devin Lloyd Ross Matiscik Brandon McManus Ventrell Miller Henry Mondeaux Jaylon Moore Chad Muma Jimmy Murray Gadree Ollison Foyesade Oluokun Amani Oruwariye Esezi Otomewo Ayo Oyelola Derek Parish Josh Pederson Kendric Pryor Shaquille Quarterman Sammin Reyes Calvin Ridley Roy Robertson-Harris Cam Robinson Nathan Rourke Brandon Scherff Tyler Shattey	WR N OB	WR P QB P LT LB P P P P P P P P P	WR P QB P LT LB P P P P P P P P P	WR P QB P LT N P P P P P P P P P	WR P QB P LIT N P P IR N NOT LB NOT P PS PS NOT P RET WR DE RG PS RG	WR P QB NT N LB P P IR N NOT LB P S PS PS NOT P RET WR DE LT PS RG	WR P QB NT N N LB P P IR N NOT LB P NOT LB NOT LB NOT P RET WR DE LT N R G LG	WR N QB P P LB P P IR PS IR PS ASS IR P ASS IR ASS	WR P QB P LG LB P P IR PS IR PS NOT LB NOT PS NOT PS RET WR DE RG RG P	WR P QB P LG P P IR PS IR P ANOT LB ANOT P RET WR DE RG RG P PS RG P PS RG P PS RG P P PS RG P P PS RG P P P P RG P P RG P P RG P P P RG P P P R R R R	WR P QB P LG LB P P IR PS IR P NOT LB NOT PS NOT P RET WR DE LT PS RG P	WR P QB P LT LB P P IR P P IR P P S IR P P S NOT LB P S NOT U B RET WR D E R G R G R G P P	IR	IR	IR P QB P LT IB P P IR PS IR P P S IR P P S NOT LB NOT P S NOT P R ET WR D E R G P P	IR	N P P QB P P P P P P P P P P P P P P P P	12 15 16 17 14 15 17 0 0 0 17 0 0 0 0 17 0 0 0 0 17 0 0 0 0	12 0 16 2 11 15 0 0 0 0 0 2 0 0 0 0 0 0 0 0 0 0 0 0 0	0 1 1 0 2 0 1 1 0 0 2 0 0 0 0 0 0 0 0 0
Christian Kirk Tyler Lacy Trevor Lawrence Jeremiah Ledbetter Walker Little Devin Lloyd Ross Matiscik Brandon McManus Ventrell Miller Henry Mondeaux Jaylon Moore Chad Muma Jimmy Murray Qadree Ollison Foyesade Oluokun Amani Oruwariye Esezi Otomewo Ayo Oyelola Derek Parish Josh Pederson Kendric Pryor Shaquille Quarterman Sammis Reyes Calvin Ridley Roy Robertson-Harris Cam Robinson Nathan Rourke Brandon Scherff Tyler Shatley Dawuane Smoot	WR N R R P LT LB P P IR NOT LB A NOT LB A P P RET R R R R R R R R R R R R R	WR P QB P LT LB P P R P P R P P R P P	WR P OB P LT LB	WR P QB P LT N P P P IR	WR P QB P LT N P P P R R NOT P P RET WR C R R R R R R R R R R R R R R R R R	WR P QB NT N LB P P P R R NOT P R R R R R R R R R R R R R R R R R R	WR P QB NT N LB P P P R P R NOT P R R R R R R R R R R R R R R R R R R	WR N QB P P P LB P P R R PS IR PS IR PS IR PS NOT PS NOT PS R R ET R R R R R R R R R R R R R R R R	WR P QB P LG LB P P P R R PS R R NOT PS NOT PS R R ET P R R R R R R R R R R R R R R R R R R	WR P QB P LG LB P P P IR PS IR PS IR PS NOT PS NOT PS RET WR RET WR RET RET REG	WR P P B B P LG LB P P P R R PS R NOT PS NOT PS NOT PS R R ET WR R R R R R R R R R R R R R R R R R R	WR P OB OB P IT UB P P P IR P P P IR P P P S NOT P P RET WR D R P P R R G P P P P P P R R P P P P R P P P P	IR P QB P N IB P IB P IR PS IR P PS NOT P P NOT P RET WR DE IR N R G C C C C C C C C C C C C C C C C C C	IR P QB P LT LB P P IR PS IR PS IR PS NOT P NOT P RET WR DE IR NOT RG P P	IR P QB P LT LB P P IR PS IR PS NOT PS NOT PS NOT PS RET WR R R R R R R R R R R R R R R R R R R	IR	N P P GB P P P P P P P P P P P P P P P P	12 15 16 17 14 15 17 0 0 0 17 0 0 0 0 0 0 0 0 0 0 0 0 0 0	12 0 16 2 11 15 0 0 0 0 0 0 0 0 0 0 0 0 0 0 0 0 0	0 1 1 0 2 0 1 1 0 0 2 0 0 0 0 0 0 0 0 0
Christian Kirk Tyler Lacy Trevor Lawrence Jeremiah Ledbetter Walker Little Devin Lloyd Ross Matiscik Brandon McManus Ventrelt Miller Henry Mondeaux Jaylon Moore Chad Muma Jimmy Murray Gadree Ollison Foyesade Oluokun Amani Oruwariye Esezi Otomewo Ayo Oyelola Derek Parish Josh Pederson Kendric Pryor Shaquilte Quarterman Sammis Reyes Catvin Ridley Roy Robertson-Harris Cam Robinson Nathan Rourke Brandon Scherff Tyler Shattey	WR N OB	WR P QB P LT LB P P P IR A IR A NOT PS PS PS PS PS PS PS RG P P P P RET R P P R P R P R P R P R P R P R P R P	WR P QB P LT LB P P IR A IR A NOT LB A PS PS PS PS PS PS PS RG P RF RF RG P P P P P P P P P RF RG P P P P P P P P P P P P RG P P P P P	WR P QB P LT N P P P P P P P P P	WR P QB P LT N P P P IR	WR P QB NTT N LB LB P P IR A IR A NOT LB A PS PS PS PS PS PS PS RG LG P	WR P QB NT N N LB P P P IR N N IR N N N P N N N N P N N N R R R R R R R	WR N OB P P P LB P P P IR PS IR P S IR P P P A PS NOT P RET WR DE LT P R G G G G G G G G G G G G G G G G G G	WR P QB P LG P LB P P R R P NOT P R R R DE LT P R R R P R R P R R P R R P R R P R R P R R P R R P R R P R R P R R P R R P R R P R R P R R P R R P R R P P R R R P P P R R R P	WR P QB P LB P P IR PS IR PS IN NOT PS NOT P RET WR DE LT PS RG P P	WR P QB P LB P P IR PS IR PS IR P NOT PS NOT PS RG P REG P P REG P P P REG RG P P	WR P QB P LT LB P P IR P P IR P P S IR P P S NOT LB P S NOT U B RET WR D E R G R G R G P P	IR	IR	IR P QB P LT LB P P IR PS IR PS NOT PS NOT PS NOT P RET WR DE IR P PS NOT PS RG P P	IR P P P P LB P P IR PS IR PS IR PS NOT PS NOT PS NOT PS RG C P	N P P QB P P P P P P P P P P P P P P P P	12 15 16 17 14 15 17 0 0 0 17 0 0 0 0 17 0 0 0 0 17 0 0 0 0	12 0 16 2 11 15 0 0 0 0 0 2 0 0 0 0 0 0 0 0 0 0 0 0 0	0 1 1 0 2 0 1 1 0 0 2 0 0 0 0 0 0 0 0 0
Christian Kirk Tyler Lacy Trevor Lawrence Jeremiah Ledbetter Walker Little Devin Lloyd Ross Matiscik Brandon McManus Ventrell Miller Henry Mondeaux Jaylon Moore Chad Muma Jimmy Murray Qadree Ollison Foyesade Oluokun Amani Oruwariye Eszi Otomewo Ayo Oyelola Derek Parish Josh Pederson Kendric Pryor Shaquille Quarterman Sammis Reyes Calvin Ridley Roy Robertson-Harris Cam Robinson Nathan Rourke Brandon Scherff Tyler Shatley Dawuane Smoot Brenton Strange Keaton Sutherland Leonard Taylor	WR N OB	WR P QB P LT LB P P R T LB P P P R T CB P P P P P P P P P	WR P QB P LT LB P P IR A IR A NOT LB A PS PS PS PS PS PS RG P P RET WR DE R/SUS	WR	WR P QB P LT N P P P IR	WR P QB NTT N LB P P P IR N N IR N NOT LB P P P RET RG LG P IR IR IR IR IR	WR P QB NT N N LB P P P IR N N N IR N NOT PS NOT P R ET WR DE LT N R G LG L P P P IR NOT P R R IR NOT P R IR NOT P R IR IR R IR R IR R IR R IR R IR R I	WR N N R N R R P P P P R R P P R P R R P R R R R	WR P QB P LG P LB P P R R P NOT P R R R C R P R R R P R R R R P R R R R	WR P QB P LG LB P P IR PS IR PS IN NOT PS NOT PS RG P RG P IR	WR P QB P LB P P IR PS IR PS IR PS NOT PS NOT PS RG P IR PS RG P IR IR PS NOT PS RI IR PS RG P P P RETER RG P P RETER RG P P RETER RG P P RETER RG RG P RETER RG	WR P OB OB OB OB OB OB OB	IR P QB P N IB IB P IR PS IR PS IR PS NOT P N NOT P RET WR DE IR N R O C C P N PS NOT P	IR P QB P LT LB P P IR PS IR PS IR PS NOT P NOT P RET IR NOT RG P NOT RG	IR P QB P LT LB P P IR PS IR PS NOT PS NOT PS NOT P RET WR DE IR A P PS NOT PS NOT P RET F RG P P TE PS	IR P P P P LB P P IR PS IR PS IR PS NOT PS NOT PS NOT P RET WR DE OL C P TE PS ^	N P P QB P P P P P P P P P P P P P P P P	12 15 16 17 14 15 17 0 0 0 0 17 0 0 0 0 0 0 0 17 0 0 0 0	12 0 16 2 11 15 0 0 0 0 0 0 0 0 0 0 0 0 0 0 0 0 0	0 1 1 0 2 0 1 1 0 0 2 0 0 0 0 0 0 0 0 0
Christian Kirk Tyler Lacy Trevor Lawrence Jeremiah Ledbetter Walker Little Devin Lloyd Ross Matiscik Brandon McManus Ventrelt Miller Henry Mondeaux Jaylon Moore Chad Muma Jimmy Murray Gadree Ollison Foyesade Oluokun Amani Oruwariye Essezi Otomewo Ayo Oyelola Derek Parish Josh Pederson Kendric Pryor Shaquille Quarterman Sammis Reyes Calvin Ridley Roy Robertson-Harris Cam Robinson Nathan Rourke Brandon Schefff Tyler Shattey Dawuane Smoot Brenton Strange Keaton Sutherland Leonard Taylor Daniel Thomas	WR N N N N N N N N N N N N N	WR	WR	WR	WR P QB P IN P P IR	WR P QB NT N LB P P IR	WR P QB NT N LB P P IR	WR N OB P P P IR P IR P S IR P S S IR P S S IR P S S IR P S S IR IR P S S IR IR P S S IR	WR P QB P LG LB P P P R R PS IR P NOT PS NOT PS RET WR C P R C R R R R R R R R R R R R R R R	WR P QB P LG LB P P P R R PS R NOT PS NOT PS R R T R P R R T R R R R R R R R R R R R	WR P P OB P LG LB P P P IR PS IR P NOT PS NOT PS NOT PS RET WR RET WR P IR P RET	WR P OB P LT LB P P S NOT P P S NOT P P RET F P P S RG P P P RG P P RG P P P RG P P P R RG P P P R R P P P R R	IR	IR P P OB P IT LB P P P IR PS IR PS NOT LB NOT P NOT P RET WR R PS NOT P R PS NOT P R R P R P R P R P R P P P P P P P P	IR	IR	N	12 15 16 17 14 15 17 0 0 0 0 0 17 0 0 0 0 17 0 0 0 0 17 17 0 0 0 0	12 0 16 2 11 15 0 0 0 0 0 0 0 0 0 0 0 0 0 0 0 0 0	0 1 1 0 2 0 1 1 0 0 1 1 0 0 0 1 1 0 0 0 0
Christian Kirk Tyler Lacy Trevor Lawrence Jeremiah Ledbetter Walker Little Devin Lloyd Ross Matiscik Brandon McManus Ventrell Miller Henry Mondeaux Jaylon Moore Chad Muma Jimmy Murray Gadree Ollison Foyesade Oluokun Amani Oruwariye Esezi Otomewo Ayo Oyelola Derek Parish Josh Pederson Kendric Pryor Shaquille Quarterman Sammis Reyes Calvin Ridtey Roy Robertson-Harris Cam Robinson Nathan Rourke Brandon Scherff Tyler Shatley Dawuane Smoot Brenton Strange Keaton Sutherland Leonard Taylor Daniel Thomas Tommy Toglai	WR N OB	WR P QB P LT LB P P IR	WR P QB P LT LB P P IR NOT LB NOT LB S PS PS PS NOT P RET WR DE R/SUS P P PUP P NOT	WR P QB P LT N CT T CT T CT T CT C	WR P QB P LT N P P P IR A A NOT LB A S PS PS NOT P RET WR DE CD P P PUP P NOT	WR P QB NTT N LB P P P IR NOT LB P P NOT LB P S PS PS NOT P RET WR DE LT PS RG LG P T IR NOT	WR P QB NT N N LB P P IR	WR N N QB P P LB P P IR PS IR PS NOT P RET WR DE LT PS RG P P NOT IR P NOT	WR P QB P LG LB P P IR PS IR PS NOT LB A NOT P REI WR DE LT PS RG P P P NOT R R R P P P NOT R R R P P P P NOT R R R P P P P P P P P P P NOT R R R P P P P P P P P P P P P P P P P	WR P QB P LG P LG P P P P P P P NOT P RET P P P R R R P P P R R R R P P P R R R R R P P P P R R R R R R P P P P R R R R R R P P P P R R R R R R P P P P R R R R R R R P P P P R	WR P QB P LG LB P P IR PS IR P NOT LB NOT P RET WR DE LT PS RG P P P NOT R R P P P P P P P P P P P P P P P P P	WR P QB QB P LT LB P P LT LB P P P IR P P S IR P P P S NOT P P P R ET WR D E R P P R R R P P P R R R P P P R R R P P P R R R P P P R R R P P P R R R P P P R R R P P P R R R P P P R R R P P P R R R R P P P P R R R R P P P P R R R R P P P P R R R R P P P P R R R R R P P P P R R R R R R P P P R R R R R R R R R R R R R P P P R	IR	IR P QB P LT LB P P IR PS IR PS IR PS NOT P REI WR DE ROT RG P NOT ROT P NOT P NOT	IR	IR P P P P LB P P IR PS IR PS NOT P P RET WR DE C P IR NOT IR NOT	N P P QB P P P P P P P P P P P P P P P P	12 15 16 17 14 15 17 0 0 0 17 0 0 0 0 0 0 0 0 0 0 0 0 0 0	12 0 16 2 11 15 0 0 0 0 0 0 0 0 0 0 0 0 0 0 0 0 0	0 1 1 0 2 0 1 1 0 0 2 0 0 0 0 0 0 0 0 0
Christian Kirk Tyler Lacy Trevor Lawrence Jeremiah Ledbetter Walker Little Devin Lloyd Ross Matiscik Brandon McManus Ventrelt Miller Henry Mondeaux Jaylon Moore Chad Muma Jimmy Murray Gadree Ollison Foyesade Oluokun Amani Oruwariye Essezi Otomewo Ayo Oyelola Derek Parish Josh Pederson Kendric Pryor Shaquille Quarterman Sammis Reyes Calvin Ridley Roy Robertson-Harris Cam Robinson Nathan Rourke Brandon Scheff Tyler Shatley Dawuane Smoot Brenton Strange Keaton Sutherland Leonard Taylor Damiel Thomas	WR N N N N N N N N N N N N N	WR	WR	WR	WR P QB P IN P P IR	WR P QB NT N LB P P IR	WR P QB NT N LB P P IR	WR N OB P P P IR P IR P S IR P S S IR P S S IR P S S IR P S S IR IR P S S IR IR P S S IR	WR P QB P LG LB P P P R R PS IR P NOT PS NOT PS RET WR C P R C R R R R R R R R R R R R R R R	WR P QB P LG LB P P P R R PS R NOT PS NOT PS R R T R P R R T R R R R R R R R R R R R	WR P P OB P LG LB P P P IR PS IR P NOT PS NOT PS NOT PS RET WR RET WR P IR P RET	WR P OB P LT LB P P F P P CB P P CB CB CB C	IR	IR P P OB P IT LB P P P IR PS IR PS NOT LB NOT P NOT P RET WR R PS NOT P R PS NOT P R R P R P R P R P R P P P P P P P P	IR	IR	N	12 15 16 17 14 15 17 0 0 0 0 0 17 0 0 0 0 17 0 0 0 0 17 17 0 0 0 0	12 0 16 2 11 15 0 0 0 0 0 0 0 0 0 0 0 0 0 0 0 0 0	0 1 1 0 2 0 1 1 0 0 1 1 0 0 0 1 1 0 0 0 0
Christian Kirk Tyler Lacy Trevor Lawrence Jeremiah Ledbetter Walker Little Devin Lloyd Ross Matiscik Brandon McManus Ventrell Miller Henry Mondeaux Jaylon Moore Chad Muma Jimmy Murray Qadree Ollison Foyesade Olluokun Amani Oruwariye Essezi Otomewo Ayo Oyelola Derek Parish Josh Pederson Kendric Pryor Shaquille Quarterman Sammis Reyes Calvin Ridley Roy Robertson-Harris Cam Robinson Nathan Rourke Brandon Scherff Tyler Shatley Dawuane Smoot Brenton Strange Keaton Sutherland Leonard Taylor Daniel Thomas Tommy Togiai Cole Van Lanen Travon Walker Parker Washington	WR N OB P LT LT LT LT LT LT LT	WR P QB P LT LB P P P P P P P P P	WR P OB OB OB OB OB OB OB	WR P QB P LT N CT T T T T T T T T	WR P QB P LT N P P P IR N NOT LB NOT P S RG P P P P P RET WR DE RG P P P P P P R R R R R R R R R R R R	WR P QB NTT N LB P P IR NOT LB P S PS NOT P RET WR DE LC	WR P QB NT N N LB P P P IR N N N N N N N N N N N N N N N N N N	WR N N QB P P LB P P IR PS IR PS NOT P RET WR DE LG P P NOT N N SAM IR	WR P QB P LG LB P P IR PS IR P A NOT PS NOT P RET WR DE LT PS RG P P NOT N R R IR P P NOT N R R IR P P R R R R R R R R R R R R R R	WR P QB P LG LB P P P IR PS IR P ANOT LB ANOT P SAM NOT P RET WR DE LT PS RG P P IR PS NOT P IR PS RG P IR P	WR P QB P LG LB P P IR PS IR P NOT LB NOT P S NOT P RET WR DE LT PS RG P P NOT NOT P ROT NOT NOT P ROT NOT NOT P P ROT NOT NOT NOT NOT NOT NOT NOT NOT NOT N	WR P QB QB P LT LB P P LT LB P P P R P P S NOT LB P P P P S NOT C B R P P P R R P P R R R P R R R P R R R P R R R R P R R R R P R R R R R R P R	IR	IR	IR	IR	N P QB P P P LB P P P P R PSI IR PSI IR PSI IR PSI IR P PSI NOT P S NOT P R EI C R G P P P P R I R R R P P P R I R R R R P P P R I R R R R	12 15 16 17 14 15 17 17 17 0 0 0 0 17 0 0 0 0 17 0 0 0 0	12 0 16 2 11 15 0 0 0 0 0 0 0 0 0 0 0 0 0 0 0 0 0	0 1 1 0 2 0 1 1 0 0 2 0 0 0 0 0 0 0 0 0
Christian Kirk Tyler Lacy Trevor Lawrence Jeremiah Ledbetter Walker Little Devin Lloyd Ross Matiscik Brandon McManus Ventrell Miller Henry Mondeaux Jaylon Moore Chad Muma Jimmy Murray Qadree Ollison Foyesade Oluokun Amani Oruwariye Esezi Otomewo Ayo Oyelola Derek Parish Josh Pederson Kendric Pryor Shaquille Quarterman Sammis Reyes Calvin Ridley Roy Robertson-Harris Cam Robinson Nathan Rourke Brandon Scherff Tyler Shatley Dawuane Smoot Brenton Strange Keaton Sutherland Leonard Taylor Daniel Thomas Tomny Togiai Cole Van Lanen Travon Walker Parker Washington Darlous Williams	WR N OB	WR P QB P LT LB A A A A A A A A A	WR P QB P LT LB A P CB P P P P P P P P P	WR P QB P LT N P P F F P P P P P P	WR P QB P LT N P P P IR	WR P QB NTT N LB P P P IR A IR P A NOT P P RET IR P P RET IR P RG LG LG P RG LG LG P RG LG LG P RG LG LG P RG LG RG LG P RG LG RG LG P RG LG RG LG RG RG RG LG RG RG RG LG RG	WR P QB NT N LB P P IR	WR N N QB P P P LB P P IR PS IR PS IR P NOT PS RG LG LG P REG LG RG LG RG LG RG RG LG RG RG RG LG RG	WR P QB P LG B P LB P P R P R R P NOT PS NOT PS R R P R R P R R P R R R P R R R R P R	WR P QB P LB P P IR PS IR P IR PS IR P NOT PS RG P IR P RET IR P NOT P RET IR P RG P RG P P RG P RG P P RG P RG P	WR P P OB P LG P P F R P R R P NOT P R R R P R R R P R R R P R R R P R R R R P R R R R P R R R R P R R R R R P R R R R R R R P R	WR P OB P LT LB P P P F P P P P P P	IR	IR	IR	IR	N P P QB P P P P P P P P P P P P P P P P	12 15 16 17 14 15 17 17 17 0 0 0 0 17 0 0 0 0 17 0 0 0 17 0 0 0 17 17 0 0 0 17 17 17 17 17 17 17 17 17 17 17 17 17	12 0 16 2 11 15 0 0 0 0 0 0 0 0 0 0 0 0 0 0 0 0 0	0 1 1 0 2 0 1 1 0 0 2 0 0 0 0 0 0 0 0 0
Christian Kirk Tyler Lacy Trevor Lawrence Jeremiah Ledbetter Walker Little Devin Lloyd Ross Matiscik Brandon McManus Ventrett Miller Henry Mondeaux Jaylon Moore Chad Muma Jimmy Murray Gadree Ollison Foyesade Oluokun Amani Oruwariye Esszi Otomewo Ayo Oyelola Derek Parish Josh Pederson Kendric Pryor Shaquitte Quarterman Sammis Reyes Calvin Ridley Roy Robertson-Harris Cam Robinson Nathan Rourke Brandon Scherff Tyler Shattey Dawuane Smoot Brenton Strange Keaton Sutherland Leonard Taylor Daniel Thomas Tommy Togiai Cole Van Lanen Travon Walker Parker Washington Darious Williams	WR N OB	WR P QB P LT LB P P P P P P P P P	WR P QB P LT LB P P P P P P P P P	WR P QB P LT N CB C P P P P RET WR DE R SAM P SAM P CB P	WR P QB P LT N P P P P P P P P P	WR P QB NT N R P P IR N N N P P IR N NOT LB P P NOT LB P RET WR DE LT PS RG LG P TE N RG IR P NOT P TE C RG RG P RET NOT P TE C RG RG P RET NOT P RET RG RG	WR P QB NT N N IB P P IR	WR N N QB P P P IR PS IR P S S IR P S S IR P S IR IR P S IR IR P S IR	WR P QB P LG P P LG P P P R P NOT LB NOT P R RET WR D P P P R R R R P P P P R R R R R R P P P P R R R R R R R R R R P P P P R	WR P QB P LG P P LG P P P R NOT LB NOT P R RET WR P P P P R R R R R P P P R R R R R P P P P R R R R R P P P P P R R R R P	WR P QB P LG LB LB LB LB LB LB LB	WR P OB	IR	IR	IR	IR	N	12 15 16 17 14 15 17 0 0 0 17 0 0 0 0 17 0 0 0 0 17 0 0 0 17 0 0 0 17 17 0 0 0 17 17 17 17 17 17 17 17 17 17 17 17 17	12 0 16 2 11 15 0 0 0 0 0 0 0 0 0 0 0 0 0 0 0 0 0	0 1 1 0 2 0 1 1 0 0 2 0 0 0 0 0 0 0 0 0
Christian Kirk Tyler Lacy Trevor Lawrence Jeremiah Ledbetter Walker Little Devin Lloyd Ross Matiscik Brandon McManus Ventrell Miller Henry Mondeaux Jaylon Moore Chad Muma Jimmy Murray Qadree Ollison Foyesade Oluokun Amani Oruwariye Esezi Otomewo Ayo Oyelola Derek Parish Josh Pederson Kendric Pryor Shaquille Quarterman Sammis Reyes Calvin Ridley Roy Robertson-Harris Cam Robinson Nathan Rourke Brandon Scherff Tyler Shatley Dawuane Smoot Brenton Strange Keaton Sutherland Leonard Taylor Daniel Thomas Tomny Togiai Cole Van Lanen Travon Walker Parker Washington Darlous Williams	WR N OB	WR P QB P LT LB A A A A A A A A A	WR P QB P LT LB A P CB P P P P P P P P P	WR P QB P LT N P P F F P P P P P P	WR P QB P LT N P P P IR	WR P QB NTT N LB P P P IR A IR P A NOT P P RET IR P P RET IR P RG LG LG P RG LG LG P RG LG LG P RG LG LG P RG LG RG LG P RG LG RG LG P RG LG RG LG RG RG RG LG RG RG RG LG RG	WR P QB NT N LB P P IR	WR N N QB P P P LB P P IR PS IR PS IR P NOT PS RG LG LG P REG LG RG LG RG LG RG RG LG RG RG RG LG RG	WR P QB P LG B P LB P P R P R R P NOT PS NOT PS R R P R R P R R P R R R P R R R R P R	WR P QB P LB P P IR PS IR P IR PS IR P NOT PS RG P IR P RET IR P NOT P RET IR P RG P RG P P RG P RG P P RG P RG P	WR P P OB P LG P P F R P R R P NOT P R R R P R R R P R R R P R R R P R R R R P R R R R P R R R R P R R R R R P R R R R R R R P R	WR P OB P LT LB P P P F P P P P P P	IR	IR	IR	IR	N P P QB P P P P P P P P P P P P P P P P	12 15 16 17 14 15 17 17 17 0 0 0 0 17 0 0 0 0 17 0 0 0 17 0 0 0 17 17 0 0 0 17 17 17 17 17 17 17 17 17 17 17 17 17	12 0 16 2 11 15 0 0 0 0 0 0 0 0 0 0 0 0 0 0 0 0 0	0 1 1 0 2 0 1 1 0 0 2 0 0 0 0 0 0 0 0 0

LEGEND

CAPS=Starter, P=Player was a substitution, X=Did Not Play (Non-injury), N=On Inactive List, PS=Practice Squad, NOT=Not on Roster, IR=Injured Reserve, RET=Reserve/Retired, #=Roster Exemption, IRD=Injured Reserve - Designated For Return, R/SUS=Reserve/League Susp., PUP=Active/PUP, PSI=Practice Squad Injured, ^=With Other Team



2023 GAME-BY-GAME STARTERS

							2023 REGULA	R SEASON							
							OFFEN	SE							
DATE	OPPONENT	WR	WR	LT	LG	С	RG	RT	OL	TE	QB	RB	WR	TE	TE
9/10	at Indianapolis	Christian Kirk	Zay Jones	Walker Little	Ben Bartch	Luke Fortner	Brandon Scherff	Anton Harrison	-	Evan Engram	Trevor Lawrence	Travis Etienne Jr.	Calvin Ridley	-	
9/17	Kansas City	Christian Kirk	Zay Jones	Walker Little	Ben Bartch	Luke Fortner	Brandon Scherff	Anton Harrison		Evan Engram	Trevor Lawrence	Travis Etienne Jr.	Calvin Ridley	-	
9/24	Houston	Christian Kirk		Walker Little	Ben Bartch	Luke Fortner	Brandon Scherff	Anton Harrison	-	Evan Engram	Trevor Lawrence	Travis Etienne Jr.	Calvin Ridley	Luke Farrell	
10/1	Atlanta	Christian Kirk	Tim Jones	Walker Little	Tyler Shatley	Luke Fortner	Brandon Scherff	Anton Harrison	-	Evan Engram	Trevor Lawrence	Travis Etienne Jr.	Calvin Ridley	-	
10/8	at Buffalo	Christian Kirk		Cam Robinson	Walker Little	Luke Fortner	Brandon Scherff	Anton Harrison	-	Evan Engram	Trevor Lawrence	Travis Etienne Jr.	Calvin Ridley	Luke Farrell	
10/15	Indianapolis	Christian Kirk		Cam Robinson	Tyler Shatley	Luke Fortner	Brandon Scherff	Anton Harrison	-	Brenton Strange	Trevor Lawrence	Travis Etienne Jr.	Calvin Ridley	Luke Farrell	
10/19	at New Orleans	Christian Kirk	Jamal Agnew	Cam Robinson	Tyler Shatley	Luke Fortner	Brandon Scherff	Anton Harrison	-	Evan Engram	Trevor Lawrence	Travis Etienne Jr.	Calvin Ridley	-	
10/29	at Pittsburgh	Christian Kirk		Cam Robinson	Tyler Shatley	Luke Fortner	Brandon Scherff	Anton Harrison	-	Evan Engram	Trevor Lawrence	Travis Etienne Jr.	Calvin Ridley	Luke Farrell	
11/12	San Francisco	Christian Kirk		Cam Robinson	Walker Little	Luke Fortner	Brandon Scherff	Anton Harrison	-	Evan Engram	Trevor Lawrence	Travis Etienne Jr.	Calvin Ridley	Luke Farrell	
11/19	Tennessee	Christian Kirk	-	Cam Robinson	Walker Little	Luke Fortner	Brandon Scherff	Anton Harrison	-	Evan Engram	Trevor Lawrence	Travis Etienne Jr.	Calvin Ridley	Brenton Strange	
11/26	at Houston	Christian Kirk	Zay Jones	Cam Robinson	Walker Little	Luke Fortner	Brandon Scherff	Anton Harrison	-	Evan Engram	Trevor Lawrence	Travis Etienne Jr.	Calvin Ridley		
12/4	Cincinnati	Christian Kirk	Zay Jones	Walker Little	Ezra Cleveland	Luke Fortner	Brandon Scherff	Anton Harrison	-	Evan Engram	Trevor Lawrence	Travis Etienne Jr.	Calvin Ridley		
12/10	at Cleveland	Parker Washington	Zay Jones	Ezra Cleveland	Tyler Shatley	Luke Fortner	Brandon Scherff	Anton Harrison	-	Evan Engram	Trevor Lawrence	Travis Etienne Jr.	Calvin Ridley	-	
12/17	Baltimore		Zay Jones	Walker Little	Ezra Cleveland	Luke Fortner	Brandon Scherff	Anton Harrison	Blake Hance	Luke Farrell	Trevor Lawrence	Travis Etienne Jr.	Calvin Ridley		
12/24	at Tampa Bay	Calvin Ridley		Walker Little	Ezra Cleveland	Luke Fortner	Brandon Scherff	Anton Harrison	-	Evan Engram	Trevor Lawrence	Travis Etienne Jr.		Luke Farrell	Brenton Strange
12/31	Carolina	Calvin Ridley	-	Cam Robinson	Tyler Shatley	Luke Fortner	Brandon Scherff	Anton Harrison	Ezra Cleveland	Evan Engram	C.J. Beathard	Travis Etienne Jr.		Luke Farrell	Brenton Strange
1/7	at Tennessee	Calvin Ridley	Zay Jones	Cam Robinson	Ezra Cleveland	Luke Fortner	Brandon Scherff	Anton Harrison	-	Evan Engram	Trevor Lawrence	Travis Etienne Jr.	Tim Jones	-	-

					2	023 REGULAR SEASO	ON						
						DEFENSE							
DATE	OPPONENT	NT	DL	DL	OLB	LB	LB	OLB	СВ	СВ	FS	SS	NCB
9/10	at Indianapolis		Folorunso Fatukasi	Roy Robertson-Harris	Josh Hines-Allen	Foyesade Oluokun	Devin Lloyd	Travon Walker	-	Darious Williams	Andre Cisco	Rayshawn Jenkins	Tre Herndon
9/17	Kansas City	Adam Gotsis	Folorunso Fatukasi	Roy Robertson-Harris	Josh Hines-Allen	Foyesade Oluokun	Devin Lloyd	Travon Walker	Tyson Campbell	Darious Williams	Andre Cisco	Rayshawn Jenkins	-
9/24	Houston	Adam Gotsis	Folorunso Fatukasi	Roy Robertson-Harris	Josh Hines-Allen	Foyesade Oluokun	Devin Lloyd	Travon Walker	Tyson Campbell	Darious Williams	Andre Cisco	Rayshawn Jenkins	-
10/1	Atlanta	Adam Gotsis	Folorunso Fatukasi	Roy Robertson-Harris	Josh Hines-Allen	Foyesade Oluokun	Chad Muma	Travon Walker	Tyson Campbell	Darious Williams	Andre Cisco	Rayshawn Jenkins	-
10/8	at Buffalo		Folorunso Fatukasi	Roy Robertson-Harris	Josh Hines-Allen	Foyesade Oluokun	Chad Muma	Travon Walker	Tyson Campbell	Darious Williams	Andre Cisco	Rayshawn Jenkins	Tre Herndon
10/15	Indianapolis	Jeremiah Ledbetter	Folorunso Fatukasi	Roy Robertson-Harris	Josh Hines-Allen	Foyesade Oluokun	Devin Lloyd	Travon Walker	Tyson Campbell	Darious Williams	Andre Cisco	Rayshawn Jenkins	-
10/19	at New Orleans	Jeremiah Ledbetter	Folorunso Fatukasi	Roy Robertson-Harris	Josh Hines-Allen	Foyesade Oluokun	Devin Lloyd	Travon Walker	Montaric Brown	Darious Williams	Andre Cisco	Rayshawn Jenkins	-
10/29	at Pittsburgh		Folorunso Fatukasi	Roy Robertson-Harris	Josh Hines-Allen	Foyesade Oluokun	Devin Lloyd	Travon Walker	Montaric Brown	Darious Williams	Andrew Wingard	Rayshawn Jenkins	Tre Herndon
11/12	San Francisco	Adam Gotsis	Folorunso Fatukasi	Roy Robertson-Harris	Josh Hines-Allen	Foyesade Oluokun	Devin Lloyd	Travon Walker	Tyson Campbell	Darious Williams	Andre Cisco	Rayshawn Jenkins	-
11/19	Tennessee	Adam Gotsis	Folorunso Fatukasi	Roy Robertson-Harris	Josh Hines-Allen	Foyesade Oluokun	Devin Lloyd	Travon Walker	Montaric Brown	Darious Williams	Andre Cisco	Rayshawn Jenkins	-
11/26	at Houston	Adam Gotsis	Folorunso Fatukasi	Roy Robertson-Harris	Josh Hines-Allen	Foyesade Oluokun	Devin Lloyd	Travon Walker	Montaric Brown	Darious Williams	Andre Cisco	Rayshawn Jenkins	-
12/4	Cincinnati		Folorunso Fatukasi	Roy Robertson-Harris	Josh Hines-Allen	Foyesade Oluokun	Devin Lloyd	Travon Walker	Tyson Campbell	Darious Williams	Andre Cisco	Rayshawn Jenkins	Tre Herndon
12/10	at Cleveland	Adam Gotsis	DaVon Hamilton	Roy Robertson-Harris	Josh Hines-Allen	Foyesade Oluokun	Devin Lloyd	Travon Walker	Montaric Brown	Darious Williams	Andre Cisco	Rayshawn Jenkins	-
12/17	Baltimore	DaVon Hamilton	Folorunso Fatukasi	Roy Robertson-Harris	Josh Hines-Allen	Foyesade Oluokun	Devin Lloyd	Travon Walker	Montaric Brown	Darious Williams	Andrew Wingard	Rayshawn Jenkins	-
12/24	at Tampa Bay		Folorunso Fatukasi	Roy Robertson-Harris	Josh Hines-Allen	Foyesade Oluokun	Devin Lloyd	Travon Walker	Tyson Campbell	Darious Williams	Andre Cisco	Rayshawn Jenkins	Antonio Johnson
12/31	Carolina		Folorunso Fatukasi	Roy Robertson-Harris	Josh Hines-Allen	Foyesade Oluokun	Devin Lloyd	Travon Walker	Tyson Campbell	Darious Williams	Andre Cisco	Rayshawn Jenkins	Antonio Johnson
1/7	at Tennessee		Folorunso Fatukasi	Roy Robertson-Harris	Josh Hines-Allen	Foyesade Oluokun	Devin Lloyd	Travon Walker	Tyson Campbell	Darious Williams	Andre Cisco	Rayshawn Jenkins	Antonio Johnson

Rookies underlined.

2023 WEEK-BY-WEEK LEADERS

		SCORIN	G	RUSHING YA	RDS	RECEPTION	ıs	RECEIVING YAR	DS	TACKLES		SOLO TACKL	ES	SACKS		INTERCEPTION	s	FORCED FUMBLES	s	RECOVERED FUMBLES		PASSING YAR	DS	CARRIE	s
DATE	OPPONENT	PLAYER	NO.	PLAYER	NO.	PLAYER	NO.	PLAYER N	o. I	PLAYER N	NO.	PLAYER	NO.	PLAYER	NO.	PLAYER N	0.	PLAYER NO.	F	LAYER NO). P	LAYER	NO.	PLAYER	NO.
09/10	at Colts	B. McManus	7	T. Etienne Jr.	77	C. Ridley	8	C. Ridley 10	D1 F	F. Oluokun	13	F. Oluokun	8	J. Hines-Allen	3.0	T. Campbell	- 1	A. Cisco 1 T. Campbell	D). Lloyd 1	T.	Lawrence	241	T. Etienne Jr.	18
09/17	Chiefs	B. McManus	9	T. Etienne Jr.	40	C. Kirk	11	C. Kirk 11	10 [D. Lloyd		F. Oluokun R. Jenkins	6	K. Chaisson	1.0	A. Cisco	- 1	T. Herndon 1 D. Williams	F	. Oluokun 1	T.	Lawrence	216	T. Etienne Jr.	12
09/24	Texans	T. Bigsby C. Kirk	6	T. Etienne Jr.	88	E. Engram	7	E. Engram 6	7	F. Oluokun	14	F. Oluokun	8	-					-	-	T.	Lawrence	279	T. Etienne Jr.	19
10/01	Falcons	B. McManus	11	T. Etienne Jr.	55	C. Kirk	8	C. Kirk 8	4	F. Oluokun	9	F. Oluokun	8	J. Hines-Allen		D. Williams A. Cisco	1	J. Hines-Allen 1		. Oluokun 1 A. Blackson	T.	Lawrence	207	T. Etienne Jr.	20
10/08	at Bills	T. Etienne Jr.	. 14	T. Etienne Jr.	136	C. Ridley	7	C. Ridley 12	22 [D. Williams	7	D. Williams	7			D. Williams	1	D. Williams 1	T	. Walker 1	T.	Lawrence	315	T. Etienne Jr.	26
10/15	Colts	B. McManus	13	T. Etienne Jr.	55	E. Engram	7	C. Kirk 4	9	F. Oluokun	15	F. Oluokun	10	J. Hines-Allen K. Chaisson		R. Jenkins A. Cisco D. Williams	1	J. Hines-Allen 1	-	-	T.	Lawrence	181	T. Etienne Jr.	18
10/19	at Saints	T. Etienne Jr.	. 12	T. Lawrence	59	C. Kirk	6	C. Kirk 9	0 F	F. Oluokun	14	F. Oluokun	9	D. Smoot	1.0	F. Oluokun	1	D. Smoot 1	Ţ	-	T.	Lawrence	204	T. Etienne Jr.	14
10/29	at Steelers	B. McManus	12	T. Etienne Jr.	79	E. Engram	10	E. Engram 8	18	F. Oluokun	11	F. Oluokun	9	J. Hines-Allen		A. Wingard A. Johnson	1	F. Oluokun 1	-	-	T.	Lawrence	292	T. Etienne Jr.	24
11/12	49ers	B. McManus	3	T. Etienne Jr.	35	C. Kirk	6	C. Kirk 10	04 [D. Lloyd	10	D. Lloyd	7	F. Oluokun	2.0	-			Ţ-	-	T.	Lawrence	185	T. Etienne Jr.	9
11/19	Titans	T. Lawrence C. Ridley	12	T. Etienne Jr.	52	C. Ridley	7	C. Ridley 10	03 [D. Lloyd	11	D. Lloyd	5	F. Oluokun A. Cisco T. Walker J. Hines-Allen	0.5				F	. Oluokun 1	T.	Lawrence	262	T. Etienne Jr.	14
11/26	at Texans	B. McManus	10	T. Etienne Jr.	56	E. Engram C. Ridley	5	C. Kirk 8 C. Ridley	19 F	F. Oluokun	11	F. Oluokun	8	J. Hines-Allen	2.5					-	T.	Lawrence	364	T. Etienne Jr.	20
12/04	Bengals	B. McManus	7	T. Etienne Jr.	45	E. Engram	9	E. Engram 8	2	F. Oluokun		F. Oluokun D. Lloyd	8	J. Hines-Allen	1.5	J. Hines-Allen	1		-	-	T.	Lawrence	258	T. Etienne Jr.	11
12/10	at Browns	E. Engram	12	T. Etienne Jr.	35	E. Engram	11	E. Engram 9	5 [D. Lloyd	11	M. Brown	7	A. Johnson	1.0	D. Williams	- 1	A. Wingard 1 A. Johnson	- 1). Lloyd 1 I. Ledbetter	T.	Lawrence	257	T. Etienne Jr.	14
12/17	Ravens	J. Agnew	6	T. Lawrence	41	Z. Jones C. Ridley	5	J. Agnew 7		A. Wingard D. Lloyd	11	A. Wingard	10	R. Jenkins T. Walker A. Gotsis	1.0	R. Jenkins	1		-	-	T.	Lawrence	264	T. Etienne Jr.	10
12/24	at Buccaneers	C. Ridley	12	T. Lawrence	29	E. Engram	10	E. Engram 9	5 [F. Oluokun	12	F. Oluokun	7	T. Walker R. Robertson- Harris	1.0				-	-	T.	Lawrence	211	T. Etienne Jr.	6
12/31	Panthers	B. McManus	14	T. Etienne Jr.	102	E. Engram	6	E. Engram 6	0	T. Campbell	8	T. Campbell	7	J. Hines-Allen	3.0	A. Johnson	1		-		C.	Beathard	178	T. Etienne Jr.	16
,	at Titans	B. McManus	8	T. Etienne Jr.	57	E. Engram	10	C. Ridley 10	1	R. Jenkins T. Campbell F. Oluokun	7	R. Jenkins	7	J. Hines-Allen T. Walker	1.0	711 0.500	1		-	-	Т.	Lawrence	280	T. Etienne Jr.	16
	TIMES LED DING TIES)	B. MCMANU		T. ETIENNE JR.	14	E. ENGRAM	9	C. KIRK 6 E. ENGRAM	6	F. OLUOKUN	10	F. OLUOKUN	10	J. HINES- ALLEN		A. CISCO D. WILLIAMS		D. WILLIAMS 2 J. HINES- ALLEN	F	. OLUOKUN 3	T	LAWRENCE		T. ETIENNE JR.	17





YASIR ABDULLAH | 56

POSITION: LINEBACKER
HT: 6-1 | WT: 240 | DOB: 4-12-2000
COLLEGE: LOUISVILLE
HOMETOWN: MIRAMAR, FLA.
ACQ: D5-'23



@AbYasiir



yasirabdullah_22



• Originally drafted by Jacksonville in the fifth round (136th overall) in the 2023 Draft

EXP: 2nd YEAR

PRO

2023 (Jaguars)

- Appeared in five games as a rookie
- 10/8 at BUF: Recorded one guarterback hit
- 10/1 vs. ATL: Recorded one solo tackle
- 9/10 at IND: Saw action in first-career NFL game

COLLEGE

- Finished his career at Lousiville eighth in career sacks (23.5) and second in tackles for loss (43)
- Recorded 210 total tackles (124 solo) in five seasons
- In 2022, was named first-team All-ACC... Led the conference with 9.5 sacks which ranked 15th in the nation
- Played in the East-West Shrine Game

PERSONAL

- His father, Xavier McCray, played football at Florida
- Majored in Sports Administration
- Favorite athlete growing up was Bills OLB Von Miller


				YAS	SIR	ABI	DULLA	H'S N	FL RE	GULAI	R SEAS	ON D	EFENS	IVE S	STAT	ISTIC	S										
							T	ACKLE	S				NTERO	EPT	ONS	;		0. F	UME	3			ST			MI:	C
DATE	TEAM	GP	GS	ΤK	S	Α	TFL	YDS	SK	YDS	QBH	NO	YDS	LG	TD	PD	FF	FR	TD	YDS	TK	S	Α	FF	FR	S	Α
2023	Jaguars	5	0	1	1	0	0	0	0.0	0.0	1	0	0	0	0	0	0	0	0	0	0	0	0	0	0	0	0
NFL TO	TALS	5	0	1	1	0	0	0	0.0	0.0	1	0	0	0	0	0	0	0	0	0	0	0	0	0	0	0	0

2023 GAME-BY-GAME REGULAR-SEASON STATISTICS (JAGUARS)

						T	ACKL	ES			IN	TERC	EPT	IONS			0. F	UMB	3			ST			MIS	C		
DATE	OPPONENT	P/S	TK	S	Α	SK	YDS	TFL	YDS	QBH	NO	YDS	LG	TD	PD	FF	FR	TD	YDS	TK	S	Α	FF	FR	S	Α	W/L	SCORE
09/10	at Colts	Р	0	0	0	0.0	0.0	0	0	0	0	0	0	0	0	0	0	0	0	0	0	0	0	0	0	0	W	31-21
09/17	Chiefs	Р	0	0	0	0.0	0.0	0	0	0	0	0	0	0	0	0	0	0	0	0	0	0	0	0	0	0	L	9-17
09/24	Texans	Р	0	0	0	0.0	0.0	0	0	0	0	0	0	0	0	0	0	0	0	0	0	0	0	0	0	0	L	17-37
10/01	Falcons	Р	1	1	0	0.0	0.0	0	0	0	0	0	0	0	0	0	0	0	0	0	0	0	0	0	0	0	W	23-7
10/08	at Bills	Р	0	0	0	0.0	0.0	0	0	1	0	0	0	0	0	0	0	0	0	0	0	0	0	0	0	0	W	25-20
10/15	Colts											ON IN	NAC1	ΓIVE I	LIST	-											W	37-20
10/19	at Saints											I	NAC	TIVE													W	31-24
10/29	at Steelers											ON IN	NAC1	ΓΙΥΕ Ι	LIST	•											W	20-10
11/12	49ers											ON IN	NAC1	ΓIVE I	LIST	-											L	3-34
11/19	Titans											ON IN	NAC1	ΓIVE I	LIST	-											W	34-14
11/26	at Texans											ON IN	IAC1	ΓIVE I	LIST	•											W	24-21
12/04	Bengals											ON IN	NAC1	ΓΙΥΕ Ι	LIST	•											L	31-34+
12/10	at Browns											ON IN	NAC7	ΓΙΥΕ Ι	LIST	-											L	27-31
12/17	Ravens											ON IN	NAC1	ΓIVE I	LIST	-											L	7-23
12/24	at Buccaneers											ON IN	NAC7	ΓΙΥΕ Ι	LIST	-											L	12-30
12/31	Panthers											ON IN	NAC7	ΓΙΥΕ Ι	LIST	-											W	26-0
01/07	at Titans											ON IN	NAC1	ΓIVE I	LIST												L	20-28
2023 TO	TALS	5-0	1	1	0	0.0	0.0	0	0	1	0	0	0	0	0	0	0	0	0	0	0	0	0	0	0	0	9-8	

+ - Overtime





ARIK ARMSTEAD | 91

POSITION: DEFENSIVE END HT: 6-7 WT: 290 DOB: 11-15-1993 **COLLEGE: OREGON** HOMETOWN: ELK GROVE, CA

ACQ: UFA (S.F.) -'24

@arikarmstead

(O) @arikarmstead



KEY TRANSACTIONS

• Originally drafted by San Francisco in the first round (17th overall) in the 2015 draft

EXP: 10th YEAR

Signed by Jacksonville as an unrestricted free agent on 3/15/24

PRO

2023 (49ers)

- San Francisco 49ers 2023 Walter Payton NFL Man of the Year Award nominee
- Started in all 12 regular season games he appeared in and recorded 27 tackles (15 solo), 13 quarterback hits, 5.0 sacks, and four tackles
- Started in all three postseason games including Super Bowl LVIII... Recorded 11 tackles (four solo), two quarterback hits, 1.0 sack and one tackle for loss
- In Week 5, he was nominated as the NFLPA Community MVP

2022 (49ers)

- Started in all nine regular season games he appeared in and recorded 11 tackles (eight solo), four quarterback hits, and two tackles for
- Started in all three postseason games and recorded 10 tackles (two assists), 2.0 sacks, two quarterback hits and one tackle for loss
- Named the 49ers representative for the Walter Payton Man of the Year Award

2021 (49ers)

- Started 17 regular season games and recorded 63 tackles (29 solo), 11 quarterback hits, seven tackles for loss and 6.0 sacks
- Started in all three postseason matchups and recorded 9 tackles (four solo), five quarterback hits, 3.0 sacks and three tackles for loss
- Named the 49ers representative for the Walter Payton Man of the Year Award
- 1/9 at LAR: Recorded seven tackles (four solo) and 2.5 sacks... This marks a career-high for most sacks in a single game

2020 (49ers)

- Started 16 regular season games and recorded 49 tackles (29 solo), 13 quarterback hits, six tackles for loss, 3.5 sacks, and three passes
- Named the 49ers representative for the Walter Payton Man of the Year Award

2019 (49ers)

- Started 16 regular season games and recorded 54 tackles (32 solo), 18 quarterback hits, 11 tackles for loss, 10.0 sacks, two forced fumbles, two passes defensed and one fumble recovered
- Started in all three postseason matchups, including Super Bowl LIV LVIII... Recorded 15 tackles (eight solo), four quarterback hits, 2.0 sacks, one tackle for loss, and one forced fumble
- 10/27 vs. CAR: Recorded three tackles and 2.0 sacks... This marks the first game in his career with multiple sacks

2018 (49ers)

• Started 16 regular season games and recorded 48 tackles (33 solo), 12 quarterback hits, six tackles for loss and 3.0 sacks

2017 (49ers)

- Started in all six regular season games he appeared in and recorded 16 tackles (eight solo), three quarterback hits, two tackles for loss, 1.5 sacks and one pass defensed
- Placed on the Injured Reserve List on Oct. 17

2016 (49ers)

- Appeared in eight games with four starts and recorded 15 tackles (nine solo), three quarterback hits, 2.5 sacks, two tackles for loss and one forced fumble
- Placed on the Injured Reserve List on Nov. 8

2015 (49ers)



- Appeared in 16 games with one start during his rookie season... Recorded 19 tackles (13 solo) and 2.0 sacks
- Placed on the Injured Reserve List on Nov. 8
- 9/27 at ARI: Recorded three tackles (two solo), 1.0 sack, and one tackle for loss... This marks the first sack of his career

- Played collegiately at Oregon from 2012-2014
- Played in all 13 games as a true freshman, finishing the 2012 season with 26 tackles and 0.5 sacks
- Recorded 87 total tackles (41 solo), 10 tackles for loss, 4.0 sacks, two fumble recoveries, two passes defensed and one forced fumble across 39 games
- Posted a career-high nine tackles and one fumble recovery in the College Football Playoff National Championship against Ohio State in the 2014 season

PERSONAL

- He and his wife, Melinda, have two daughters
- Son of Guss and Christa Armstead with one brother and one sister
- His brother, Armond Armstead, played college football at USC and is in the Canadian Football League
- Majored in General Social Science at Oregon
- Attended Pleasant Grove High School in Elk Grove, California

				ARII	K ARN	STE	O'S I	NFL RE	GULA	R SEAS	ON DE	ENS	IVE S	TATI	STIC	S											
							TAC	CKLES	3			ΙN	TERC	EPT	ION:	S		0. F	UME	}			ST			MIS	SC.
DATE	TEAM	GP	GS	TK	S	Α	TFL	YDS	SK	YDS	QBH	NO	YDS	LG	TD	PD	FF	FR	TD	YDS	TK	S	Α	FF	FR	S	Α
2015	49ers	16	1	19	14	5	2	12	2.0	12.0	8	0	0	0	0	0	0	0	0	0	0	0	0	0	0	0	0
2016	49ers	8	4	15	9	6	2	9	2.5	4.5	3	0	0	0	0	0	1	0	0	0	0	0	0	0	0	0	0
2017	49ers	6	6	16	8	8	2	17	1.5	8.5	3	0	0	0	0	1	0	0	0	0	0	0	0	0	0	0	0
2018	49ers	16	16	48	33	15	6	23	3.0	19.0	12	0	0	0	0	0	0	0	0	0	0	0	0	0	0	0	0
2019	49ers	16	16	54	32	22	11	75	10.0	73.0	18	0	0	0	0	2	2	1	0	0	0	0	0	0	0	0	0
2020	49ers	16	16	49	29	20	6	25	3.5	25.5	13	0	0	0	0	3	0	0	0	0	0	0	0	0	0	0	0
2021	49ers	17	17	63	29	34	7	35	6.0	43.0	11	0	0	0	0	0	0	0	0	0	0	0	0	0	0	0	0
2022	49ers	9	9	11	8	3	2	3	0.0	0.0	4	0	0	0	0	0	0	0	0	0	0	0	0	0	0	0	0
2023	49ers	12	12	27	15	12	4	24	5.0	37.0	13	0	0	0	0	0	0	0	0	0	0	0	0	0	0	0	0
NFL TO	TALS	116	97	302	177	125	42	223	33.5	222.5	85	0	0	0	0	6	3	1	0	0	0	0	0	0	0	0	0

					ARIK	ARN	ASTE/	(D'S N			ASON L	1444	SIVE	SIA	i (di	CS											
							TA	CKLES	3			II.	NTERC	EPT	IONS	3		0. F	UMB	}			ST			MIS	SC
DATE	TEAM	GP	GS	TK	S	Α	TFL	YDS	SK	YDS	QBH	NO	YDS	LG	TD	PD	FF	FR	TD	YDS	TK	S	A	FF	FR	S	Α
2019	49ers	3	3	8	7	1	1	8	2.0	15.0	4	0	0	0	0	0	1	0	0	0	0	0	0	0	0	0	0
2021	49ers	3	3	9	4	5	3	24	3.0	24.0	5	0	0	0	0	0	0	0	0	0	0	0	0	0	0	0	0
2022	49ers	3	3	10	8	2	1	10	2.0	10.0	2	0	0	0	0	0	0	0	0	0	0	0	0	0	0	0	0
2023	49ers	3	3	11	4	7	1	1	1.0	1.0	2	0	0	0	0	0	0	1	0	0	0	0	0	0	0	0	0
NFL TO	TALS	12	12	38	23	15	6	43	8.0	50.0	13	0	0	0	0	0	1	1	0	0	0	0	0	0	0	0	0
2022 2023	49ers 49ers		3	11	8 4	7	1	10 1	2.0 1.0	10.0 1.0	2 2	0	0	- 1	0	0	0 0	0 1	0	0	0	0	0	0	0		0 0 0

SINGLE-GAME HIGHS: DEFENSIVE

Total Tackles	10 vs. Arizona Cardinals, Nov 07, 2021	Forced Fumbles	1 vs. Seattle Seahawks, Nov 11, 2019
---------------	--	----------------	--------------------------------------

8 vs. Houston Texans, Jan 02, 2022 1 vs. Pittsburgh Steelers, Sep 22, 2019

...1 more at 8. ...1 more at 1.

Solo Tackles 5 vs. Atlanta Falcons, Dec 19, 2021 **Fumble Recoveries** 1 at Los Angeles Rams, Oct 13, 2019 5 at Dallas Cowboys, Dec 20, 2020 Tackles For Loss 2 at Los Angeles Rams, Jan 09, 2022

...1 more at 5. 2 at Arizona Cardinals, Dec 26, 2020

Sacks 2.5 at Los Angeles Rams, Jan 09, 2022 ...3 more at 2.

2.0 at Dallas Cowboys, Dec 20, 2020

...2 more at 2.0.

Passes Defensed 1 vs. Seattle Seahawks, Jan 03, 2021 1 vs. Los Angeles Rams, Oct 18, 2020

...4 more at 1.

SINGLE-GAME HIGHS - POSTSEASON: DEFENSIVE

Forced Fumbles Total Tackles 5 at Green Bay Packers, Jan 22, 2022 1 vs. Green Bay Packers, Jan 19, 2020

4 at Dallas Cowboys, Jan 16, 2022 Tackles For Loss 2 at Green Bay Packers, Jan 22, 2022 Solo Tackles 3 at Green Bay Packers, Jan 22, 2022 1 at Dallas Cowboys, Jan 16, 2022

3 vs. Green Bay Packers, Jan 19, 2020 ...1 more at 1.

2.0 at Green Bay Packers, Jan 22, 2022

...2 more at 1.0.



Sacks

1.0 at Dallas Cowboys, Jan 16, 2022

2023 GAME-BY-GAME REGULAR-SEASON STATISTICS (49ERS)

						TΑ	CKLES	5			IN	TERC	EPT	IONS	;		0. F	UME	3			ST			MIS	C		
DATE	OPPONENT	P/S	TK	S	A :	SK	YDS	TFL	YDS	QBH	NO	YDS	LG	TD	PD	FF	FR	TD	YDS	TK	S	A	FF	FR	S	Α	W/L	SCORE
09/10	at Steelers	S	0	0	0 (0.0	0.0	0	0	1	0	0	0	0	0	0	0	0	0	0	0	0	0	0	0	0	W	30-7
09/17	at Rams	S	4	3	1 (0.0	0.0	0	0	0	0	0	0	0	0	0	0	0	0	0	0	0	0	0	0	0	W	30-23
09/21	Giants	S	0	0	0 (0.0	0.0	0	0	1	0	0	0	0	0	0	0	0	0	0	0	0	0	0	0	0	W	30-12
10/01	Cardinals	S	2	1	1 (0.0	0.0	0	0	1	0	0	0	0	0	0	0	0	0	0	0	0	0	0	0	0	W	35-16
10/08	Cowboys	S	2	0	2	0.5	3.0	0	0	2	0	0	0	0	0	0	0	0	0	0	0	0	0	0	0	0	W	42-10
10/15	at Browns	S	3	3	0	0.0	0.0	1	1	0	0	0	0	0	0	0	0	0	0	0	0	0	0	0	0	0	L	17-19
10/23	at Vikings	S	0	0	0	0.0	0.0	0	0	1	0	0	0	0	0	0	0	0	0	0	0	0	0	0	0	0	L	17-22
10/29	Bengals	S	4	2	2	2.0	14.0	2	14	2	0	0	0	0	0	0	0	0	0	0	0	0	0	0	0	0	L	17-31
11/12	at Jaguars	S	3	2	1 (0.5	3.0	0	0	1	0	0	0	0	0	0	0	0	0	0	0	0	0	0	0	0	W	34-3
11/19	Buccaneers	S	3	2	1	1.0	9.0	1	9	2	0	0	0	0	0	0	0	0	0	0	0	0	0	0	0	0	W	27-14
11/23	at Seahawks	S	5	2	3	1.0	8.0	0	0	2	0	0	0	0	0	0	0	0	0	0	0	0	0	0	0	0	W	31-13
12/03	at Eagles	S	1	0	1 (0.0	0.0	0	0	0	0	0	0	0	0	0	0	0	0	0	0	0	0	0	0	0	W	42-19
12/10	Seahawks										(NI NC	CTI	VE L	IST												W	28-16
12/17	at Cardinals										(N INA	CTI	VE L	IST												W	45-29
12/25	Ravens										(NI NC	CTI	VE L	IST												L	19-33
12/31	at										(N INA	CTI	VE L	IST												W	27-10
	Commanders																											
01/07	Rams										(N INA	CTI	VE L	IST												L	20-21
2023 T	OTALS	12-12	27	15	12 !	5.0	37.0	4	24	13	0	0	0	0	0	0	0	0	0	0	0	0	0	0	0	0	12-5	

2023 GAME-BY-GAME POSTSEASON STATISTICS (49ERS)

										•							– –											
						T	ACKL	ES			١N	ITERC	EPT	IONS			0. F	UMB	3		S	ìΤ			MIS	C		
DATE	OPPONENT	P/S	TK	S	Α	SK	YDS	TFL	YDS	QBH	NO	YDS	LG	TD	PD	FF	FR	TD	YDS	TK	S	A I	FF	FR	S	Α	W/L	SCORE
01/20	Packers	S	3	1	2	0.0	0.0	0	0	0	0	0	0	0	0	0	0	0	0	0	0	0	0	0	0	0	W	24-21
01/28	Lions	S	2	0	2	0.0	0.0	0	0	1	0	0	0	0	0	0	1	0	0	0	0	0	0	0	0	0	W	34-31
02/11	at Chiefs	S	6	3	3	1.0	1.0	1	1	1	0	0	0	0	0	0	0	0	0	0	0	0	0	0	0	0	L	22-25+
2023 TO	TALS	3-3	11	4	7	1.0	1.0	1	1	2	0	0	0	0	0	0	1	0	0	0	0	0	0	0	0	0	2-1	

^{+ -} Overtime



TANK BIGSBY | 4

POSITION: RUNNING BACK
HT: 5-11 | WT: 215 | DOB: 8-30-2002
COLLEGE: AUBURN
HOMETOWN: LAGRANGE, GA.

ACQ: D3-'23 EXP: 2nd YEAR





KEY TRANSACTIONS

• Originally drafted by Jacksonville in the third round (88th overall) of the 2023 Draft

PRI

2023 (Jaguars)

- Saw action in all 17 regular season games... Recorded 50 rushing attempts for 132 yards and two touchdowns... He also saw action on special teams tallying four kick returns for 99 yards
- 1/7 at TEN: Rushed three times for 16 yards and returned four kicks for 99 yards... His 99 single-game kick return yards ranked third-most among rookies
- 12/31 vs. CAR: Rushed 10 times for 32 yards setting a career-high in both rushing attempts and rushing yards... saw action on special teams
- 9/10 at IND: Recorded 13 yards and a touchdown on seven attempts in NFL debut

COLLEGE

- Recorded 2,903 rushing yards, 25 touchdowns, and 13 career 100-yard games while at Auburn
- Rushed for a career-high 192 yards on 12/12/20 at Mississippi State
- Recorded a career-high 268 all-purpose yards on 10/10/20 at Arkansas
- Was the 2020 SEC Freshman of the Year

PERSONAL

- Given name is Cartavious
- His mother gave him the nickname Tank when he was seven years old
- Was one of 45 drafted players to attend the NFL Players Association Rookie Premiere in 2023
- Favorite movie is Friday

			TAN	(BIGSBY'S	NFL REGULA	R SEASON RI	USHING/RE	CEIVING S	STATISTICS				
					RU:	SHING				REC	EIVING		
DATE	TEAM	GP	GS	NO.	YDS.	AVG.	LG	TD	NO.	YDS.	AVG.	LG	TD
2023	Jaguars	17	0	50	132	2.6	12	2	1	6	6.0	6	0
NFL TO	TALS	17	0	50	132	2.6	12	2	1	6	6.0	6	0

			TANK	BIGSBY'S NF	L REGULAR	SEASON R	ETURN STATI	STICS				
			KICKOFF	RETURNS					PUNT RETU	RNS		
DATE	TEAM	RET.	YDS.	AVG.	LG	TD	NO.	FC	YDS.	AVG.	LG	TD
2023	Jaguars	4	99	24.8	31	0	0	0	0	0.0	0	0
NFL TO	TALS	4	99	24.8	31	0	0	0	0	0.0	0	0

SINGLE-GAME HIGHS: RUSHING/RECEIVING

Rush Attempts	10 vs. Carolina Panthers, Dec 31, 2023 9 vs. Tennessee Titans, Nov 19, 2023	All-Purpose Yards	115 at Tennessee Titans, Jan 07, 2024 32 vs. Carolina Panthers, Dec 31, 2023
Rushing Yards	32 vs. Carolina Panthers, Dec 31, 2023 21 vs. Tennessee Titans, Nov 19, 2023	Kickoff Returns Kickoff Return Yards	4 at Tennessee Titans, Jan 07, 2024 99 at Tennessee Titans, Jan 07, 2024
Rushing Average	3.2 vs. Carolina Panthers, Dec 31, 2023 2.3 vs. Tennessee Titans, Nov 19, 2023	Longest Kickoff Return	31 at Tennessee Titans, Jan 07, 2024 28 at Tennessee Titans, Jan 07, 2024
Longest Runs	12 vs. Carolina Panthers, Dec 31, 2023 9 at Pittsburgh Steelers, Oct 29, 2023 1 more at 9.	Kickoff Return Average Most TDs	24.8 at Tennessee Titans, Jan 07, 2024 1 vs. Houston Texans, Sep 24, 2023 1 at Indianapolis Colts, Sep 10, 2023
Rushing TDs	1 vs. Houston Texans, Sep 24, 2023 1 at Indianapolis Colts, Sep 10, 2023		
Longest Receptions	6 vs. Indianapolis Colts, Oct 15, 2023		



2023 GAME-BY-GAME REGULAR-SEASON STATISTICS (JAGUARS)


				RU:	SHING				RECI	EIVING				
DATE	OPPONENT	P/S	NO.	YDS.	AVG.	LG	TD	NO.	YDS.	AVG.	LG	TD V	V/L	SCORE
09/10	at Colts	Р	7	13	1.9	4	1	0	0	0.0	0	0	W	31-21
09/17	Chiefs	Р	0	0	0.0	0	0	0	0	0.0	0	0	L	9-17
09/24	Texans	Р	2	10	5.0	9	1	0	0	0.0	0	0	L	17-37
10/01	Falcons	Р	3	10	3.3	6	0	0	0	0.0	0	0	W	23-7
10/08	at Bills	Р	3	8	2.7	7	0	0	0	0.0	0	0	W	25-20
10/15	Colts	Р	3	2	0.7	3	0	1	6	6.0	6	0	W	37-20
10/19	at Saints	Р	2	2	1.0	2	0	0	0	0.0	0	0	W	31-24
10/29	at Steelers	Р	3	9	3.0	9	0	0	0	0.0	0	0	W	20-10
11/12	49ers	Р	3	5	1.7	3	0	0	0	0.0	0	0	L	3-34
11/19	Titans	Р	9	21	2.3	6	0	0	0	0.0	0	0	W	34-14
11/26	at Texans	Р	1	6	6.0	6	0	0	0	0.0	0	0	W	24-21
12/04	Bengals	Р	0	0	0.0	0	0	0	0	0.0	0	0	L	31-34+
12/10	at Browns	Р	0	0	0.0	0	0	0	0	0.0	0	0	L	27-31
12/17	Ravens	Р	1	-2	-2.0	-2	0	0	0	0.0	0	0	L	7-23
12/24	at Buccaneers	Р	0	0	0.0	0	0	0	0	0.0	0	0	L	12-30
12/31	Panthers	Р	10	32	3.2	12	0	0	0	0.0	0	0	w	26-0
01/07	at Titans	Р	3	16	5.3	8	0	0	0	0.0	0	0	L	20-28
2023 TO	OTALS	17-0	50	132	2.6	12	2	1	6	6.0	6	0 9	7-8	

^{+ -} Overtime

2023 GAME-BY-GAME REGULAR-SEASON STATISTICS (JAGUARS)

				KICKOFF	RETURNS	5				UNT RETU	JRNS				
DATE	OPPONENT	P/S	RET	YDS	AVG	LG	TD	NO	FC	YDS	AVG	LG	TD \	W/L	SCORE
09/10	at Colts	Р	0	0	0.0	0	0	0	0	0	0.0	0	0	W	31-21
09/17	Chiefs	Р	0	0	0.0	0	0	0	0	0	0.0	0	0	L	9-17
09/24	Texans	Р	0	0	0.0	0	0	0	0	0	0.0	0	0	L	17-37
10/01	Falcons	Р	0	0	0.0	0	0	0	0	0	0.0	0	0	W	23-7
10/08	at Bills	Р	0	0	0.0	0	0	0	0	0	0.0	0	0	W	25-20
10/15	Colts	Р	0	0	0.0	0	0	0	0	0	0.0	0	0	W	37-20
10/19	at Saints	Р	0	0	0.0	0	0	0	0	0	0.0	0	0	W	31-24
10/29	at Steelers	Р	0	0	0.0	0	0	0	0	0	0.0	0	0	W	20-10
11/12	49ers	Р	0	0	0.0	0	0	0	0	0	0.0	0	0	L	3-34
11/19	Titans	Р	0	0	0.0	0	0	0	0	0	0.0	0	0	W	34-14
11/26	at Texans	Р	0	0	0.0	0	0	0	0	0	0.0	0	0	W	24-21
12/04	Bengals	Р	0	0	0.0	0	0	0	0	0	0.0	0	0	L	31-34+
12/10	at Browns	Р	0	0	0.0	0	0	0	0	0	0.0	0	0	L	27-31
12/17	Ravens	Р	0	0	0.0	0	0	0	0	0	0.0	0	0	L	7-23
12/24	at Buccaneers	Р	0	0	0.0	0	0	0	0	0	0.0	0	0	L	12-30
12/31	Panthers	Р	0	0	0.0	0	0	0	0	0	0.0	0	0	W	26-0
01/07	at Titans	Р	4	99	24.8	31	0	0	0	0	0.0	0	0	L	20-28
2023 TO	OTALS	17-0	4	99	24.8	31	0	0	0	0	0.0	0	0	9-8	

^{+ -} Overtime



MONTARIC BROWN | 30

POSITION: CORNERBACK
HT: 6-0 | WT: 190 | DOB: 8-24-1999
COLLEGE: ARKANSAS
HOMETOWN: ASHDOWN, ARK.
ACQ: D7-'22





KEY TRANSACTIONS

• Originally selected by Jacksonville in the seventh round (222nd overall) in the 2022 draft

EXP: 3rd YEAR

PRI

2023 (Jaguars)

- Played in 12 games (six starts) and recorded 34 tackles (25 solo) and four passes defensed
- 12/10 at CLE: Started at cornerback and posted a single-game career-high seven solo tackles and one pass defensed... Saw action on special teams
- 11/19 vs. TEN: Started at cornerback and recorded six total tackles (four solo) with one pass defensed... Saw action on special teams
- 10/19 at N.O.: Started at cornerback and posted four total tackles (three solo) and two passes defensed... His pass defensed on fourth-and-sixth with 25 seconds left in the game sealed the victory for the Jaguars... Saw action on special teams

2022 (Jaguars)

- Saw action in eight games with one start posting five tackles (four solo) on defense and one special teams tackle
- 11/13 at K.C.: Saw action on defense and special teams and recorded a career-high three solo tackles
- 11/6 vs. L.V.: Saw action on defense and posted two total tackles and saw action on special teams
- 9/25 at LAC: Saw action on four special teams snaps in his regular-season NFL debut

COLLEGE

- Started all 13 games for the Razorbacks in his final season leading the Southeastern Conference with five interceptions and making 54 total tackles to earn First-Team All-SEC honors... His five interceptions were the most by a Razorback since Tramain Thomas in 2011
- As a junior, played and started in eight games at cornerback... Logged 31 tackles (20 solo) with 2.0 tackles for loss, one interception and one forced fumble... Led the team with six passes broken up
- Started all 10 games at cornerback he played in for the Razorbacks in 2019... Totaled 760 plays, according to Pro Football Focus, with 659 snaps on defense, also seeing time on Arkansas' various special teams units... Recorded 39 total tackles, 25 solo, with one for loss, as well as three pass breakups, an interception and a fumble recovery
- Played in 11 games, starting three for the Razorbacks as a freshman... Recorded nine tackles, eight unassisted, with one pass breakup

PERSONAL

- No. 1 ranked player in Arkansas after his senior year of high school
- Chose Arkansas over Alabama, Auburn, LSU, Oklahoma, Oklahoma State, Baylor and Missouri
- His favorite athlete growing up was Sean Taylor

				MOI	ITAR	C B	ROWN	I'S NFI	REG	ULAR	SEASO	IN DI	FENSI	VE S	TAT	STIC	S										
							TΑ	CKLES	3				NTERC	EPT	IONS			0. F	UME	3			ST			MI:	SC
DATE	TEAM	GP	GS	TK	S	Α	TFL	YDS	SK	YDS	QBH	ИО	YDS	LG	TD	PD	FF	FR	TD	YDS	TK	S	Α	FF	FR	S	Α
2022	Jaguars	8	1	5	4	1	0	0	0.0	0.0	0	0	0	0	0	0	0	0	0	0	1	0	1	0	0	0	0
2023	Jaguars	12	6	34	25	9	0	0	0.0	0.0	0	0	0	0	0	4	0	0	0	0	0	0	0	0	0	0	0
NFL TO	TALS	20	7	39	29	10	0	0	0.0	0.0	0	0	0	0	0	4	0	0	0	0	1	0	1	0	0	0	0

SINGLE-GAME HIGHS: DEFENSIVE

Total Tackles 7 at Cleveland Browns, Dec 10, 2023

6 vs. Tennessee Titans, Nov 19, 2023

Solo Tackles 7 at Cleveland Browns, Dec 10, 2023

4 vs. Baltimore Ravens, Dec 17, 2023

...2 more at 4.

Passes Defensed 2 at New Orleans Saints, Oct 19, 2023 1 at Cleveland Browns, Dec 10, 2023

...1 more at 1.



2023 GAME-BY-GAME REGULAR-SEASON STATISTICS (JAGUARS)

						T/	CKLE	S			IN	TERC	EPT	IONS	1	(0. F	UMB	}			ST			MIS	C		
DATE	OPPONENT	P/S	TK	S	Α	SK	YDS	TFL	YDS	QBH	NO	YDS	LG	TD	PD	FF	FR	TD	YDS	TK	S	Α	FF	FR	S	Α	W/L	SCORE
09/10	at Colts	Р	0	0	0	0.0	0.0	0	0	0	0	0	0	0	0	0	0	0	0	0	0	0	0	0	0	0	W	31-21
09/17	Chiefs	Р	0	0	0	0.0	0.0	0	0	0	0	0	0	0	0	0	0	0	0	0	0	0	0	0	0	0	L	9-17
09/24	Texans									[DID N	OT PL	_AY (NON-	-INJ	JURY)										L	17-37
10/01	Falcons									[DID N	OT PL	_AY (NON-	-INJ	JURY)										W	23-7
10/08	at Bills	Р	0	0	0	0.0	0.0	0	0	0	0	0	0	0	0	0	0	0	0	0	0	0	0	0	0	0	W	25-20
10/15	Colts	Р	4	2	2	0.0	0.0	0	0	0	0	0	0	0	0	0	0	0	0	0	0	0	0	0	0	0	W	37-20
10/19	at Saints	S	4	3	1	0.0	0.0	0	0	0	0	0	0	0	2	0	0	0	0	0	0	0	0	0	0	0	W	31-24
10/29	at Steelers	S	3	1	2	0.0	0.0	0	0	0	0	0	0	0	0	0	0	0	0	0	0	0	0	0	0	0	W	20-10
11/12	49ers											ON IN	IACT	IVE L	IST												L	3-34
11/19	Titans	S	6	4	2	0.0	0.0	0	0	0	0	0	0	0	1	0	0	0	0	0	0	0	0	0	0	0	W	34-14
11/26	at Texans	S	5	4	1	0.0	0.0	0	0	0	0	0	0	0	0	0	0	0	0	0	0	0	0	0	0	0	W	24-21
12/04	Bengals											ON IN	IACT	IVE L	IST												L	31-34+
12/10	at Browns	S	7	7	0	0.0	0.0	0	0	0	0	0	0	0	1	0	0	0	0	0	0	0	0	0	0	0	L	27-31
12/17	Ravens	S	5	4	1	0.0	0.0	0	0	0	0	0	0	0	0	0	0	0	0	0	0	0	0	0	0	0	L	7-23
12/24	at Buccaneers	Р	0	0	0	0.0	0.0	0	0	0	0	0	0	0	0	0	0	0	0	0	0	0	0	0	0	0	L	12-30
12/31	Panthers	Р	0	0	0	0.0	0.0	0	0	0	0	0	0	0	0	0	0	0	0	0	0	0	0	0	0	0	W	26-0
01/07	at Titans									[DID N	OT PL	_AY (NON-	-INJ	JURY)										L	20-28
2023 TO	TALS	12-6	34	25	9	0.0	0.0	0	0	0	0	0	0	0	4	0	0	0	0	0	0	0	0	0	0	0	9-8	

^{+ -} Overtime



TYSON CAMPBELL 3

POSITION: CORNERBACK
HT: 6-1 | WT: 195 | DOB: 3-17-2000
COLLEGE: GEORGIA
HOMETOWN: MIRAMAR, FLA.
ACQ: D2-'21



KEY TRANSACTIONS:

• Originally drafted by Jacksonville in the second round (33rd overall) in the 2021 draft

EXP: 4th YEAR

Signed a contract extension with Jacksonville on 7/23/24

PRO

2023 (Jaguars)

- Started 11 games... Recorded 61 tackles (42 solo), five passes defensed, two tackles for loss, one forced fumble and one interception
- 12/31 vs. CAR: Started at cornerback and played all 54 defensive snaps... Recorded eight total tackles (six solo), one tackle for loss and one pass defensed
- 10/1 vs. ATL: Started at cornerback and posted six total tackles (five solo) and two passes defensed... Played all 58 defensive snaps and three snaps on special teams
- 9/10 at IND: Started at cornerback and recorded one interception, marking his sixth-career interception and second in a season opener...
 Posted one forced fumble for the second time in his career... Recorded six solo tackles and a pass defensed

2022 (Jaguars)

- Started in all 17 regular season games and both postseason games... In the regular season, he posted 70 tackles (55 solo), a career-high 15 passes defensed, a career-high three interceptions including one 29-yard return, two tackles for loss, two fumble recoveries and one forced fumble... In the postseason he totaled six tackles (five solo)
- 1/1 at HOU: Started at cornerback and recorded three tackles (two solo) and one fumble recovery that he returned for his first career touchdown to put the Jaguars ahead 21-0
- 10/16 at IND: Started at cornerback and recorded seven tackles (seven solo), three passes defensed, and one forced fumble... Campbell surpassed 100 tackles for his career (101 total tackles)
- 9/11 at WAS: Started at cornerback and recorded three tackles (two solo) and his third career interception... Campbell became the first Jaguars player since 2020 (S Andrew Wingard and CB CJ Henderson) to record an interception in Week 1

2021 (Jaguars)

- Concluded his rookie season with 14 starts in 15 games played... Had 73 total tackles, two interceptions and 10 passes defensed
- 12/19 vs. HOU: Started at cornerback and recorded his second INT of the season, becoming the first Jaguars rookie cornerback since 2016 (Jalen Ramsey) to record at least two INTs in a season... Finished with four tackles, two passes defensed and one INT
- 11/28 vs. ATL: Started at cornerback and posted the first INT of his career when he picked off Falcons QB Matt Ryan with 19 seconds remaining in the first half... Campbell finished the game with three tackles, three passes defensed and one INT... He is the fourth Jaguars rookie in the last 20 years to record at least three passes defensed and one INT in a single game, joining CBs CJ Henderson (2020), Jalen Ramsey (2016, twice) and S Marlon McCree (2002)

COLLEGE

- Played in 33 games at Georgia, including 30 starts, and recorded 89 tackles, 11 passes defensed, three fumble recoveries, one INT and one forced fumble
- In 2018 against Missouri, he forced, recovered and returned a first-quarter fumble for a 64-yard touchdown

PERSONAL

- In July 2024, participated in a mission trip to Zimbabwe
- On June 10, 2023, hosted his first football camp with 300 local youth football athletes
- 2A state champion in the 100 meters and 200 meters
- Led American Heritage High School to a 50-5 record, including undefeated seasons as state champions in his junior and senior campaigns

				TYSC	IN CA	MPB	ELL'S	NFL R	REGUI	LAR SI	ASON	DEF	ENSIV	E ST	ATIS	TICS											
							TAC	KLES				11	NTERC	EPT	IONS	3		0. F	UME	}			ST			MI:	SC
DATE	TEAM	GP	GS	TK	S	Α	TFL	YDS	SK	YDS	QBH	NO	YDS	LG	TD	PD	FF	FR	TD	YDS	TK	S	Α	FF	FR	S	Α
2021	Jaguars	15	14	73	49	24	2	4	0.0	0.0	0	2	3	3	0	10	0	0	0	0	0	0	0	0	0	0	0
2022	Jaguars	17	17	70	55	15	2	9	0.0	0.0	0	3	32	29	0	15	1	2	1	12	0	0	0	0	0	0	0
2023	Jaguars	11	11	61	42	19	2	5	0.0	0.0	0	1	0	0	0	5	1	0	0	0	0	0	0	0	0	0	0
NFL TO	TALS	43	42	204	146	58	6	18	0.0	0.0	0	6	35	29	0	30	2	2	1	12	0	0	0	0	0	0	0



				Ī	YSO	N	CAMP	BELL'S	NFL	POSTS	SEASO	N DEF	ENSIV	E ST	ATIS	TICS											
							T	ACKLE	S				NTERO	EPTI	ONS			0. F	UME	3			ST			MI:	SC
DATE	TEAM	GP	GS	TK	S	Α	TFL	YDS	SK	YDS	QBH	О	YDS	LG	TD	PD	FF	FR	TD	YDS	TK	S	Α	FF	FR	S	Α
2022	Jaguars	2	2	6	5	1	0	0	0.0	0.0	0	0	0	0	0	0	0	0	0	0	0	0	0	0	0	0	0
NFL TO	TALS	2	2	6	5	1	0	0	0.0	0.0	0	0	0	0	0	0	0	0	0	0	0	0	0	0	0	0	0

SINGLE-GAME HIGHS: DEFENSIVE

Total Tackles	9 at Cincinnati Bengals, Sep 30, 2021 8 vs. Carolina Panthers, Dec 31, 2023 3 more at 8.	Tackles For Loss	1 vs. Carolina Panthers, Dec 31, 2023 1 at Buffalo Bills, Oct 08, 2023 4 more at 1.
Solo Tackles	7 vs. Carolina Panthers, Dec 31, 2023 7 at New York Jets, Dec 22, 2022 1 more at 7.	Interceptions	1 vs. Tennessee Titans, Jan 07, 2023 1 vs. Denver Broncos, Oct 30, 2022 3 more at 1.
Passes Defensed	3 at Tennessee Titans, Dec 11, 2022 3 at Indianapolis Colts, Oct 16, 2022 1 more at 3.	Interception Return Yards	29 vs. Tennessee Titans, Jan 07, 2023 3 at Washington Commanders, Sep 11, 2022 1 more at 3.
Forced Fumbles	1 at Indianapolis Colts, Sep 10, 2023 1 at Indianapolis Colts, Oct 16, 2022	Longest Opp Fumble Retur	n 12 at Houston Texans, Jan 01, 2023
Fumble Recoveries	1 vs. Baltimore Ravens, Nov 27, 2022		

SINGLE-GAME HIGHS - POSTSEASON: DEFENSIVE

Total Tackles 4 vs. Los Angeles Chargers, Jan 14, 2023 Solo Tackles 3 vs. Los Angeles Chargers, Jan 14, 2023 2 at Kansas City Chiefs, Jan 21, 2023 2 at Kansas City Chiefs, Jan 21, 2023

2023 GAME-BY-GAME REGULAR-SEASON STATISTICS (JAGUARS)

						TΑ	CKLES	5			IN [°]	TERC	EPT	ONS			0. Fl	JME	3			ST			MIS	SC		
DATE	OPPONENT	P/S	TK	S	Α	SK	YDS	TFL	YDS	QBH	NO	YDS	LG	TD	PD	FF	FR	TD	YDS	TK	S	Α	FF	FR	S	Α	W/L	SCORE
09/10	at Colts	S	6	6	0	0.0	0.0	0	0	0	1	0	0	0	1	1	0	0	0	0	0	0	0	0	0	0	W	31-21
09/17	Chiefs	S	8	3	5	0.0	0.0	0	0	0	0	0	0	0	0	0	0	0	0	0	0	0	0	0	0	0	L	9-17
09/24	Texans	S	3	2	1	0.0	0.0	0	0	0	0	0	0	0	0	0	0	0	0	0	0	0	0	0	0	0	L	17-37
10/01	Falcons	S	6	5	1	0.0	0.0	0	0	0	0	0	0	0	2	0	0	0	0	0	0	0	0	0	0	0	W	23-7
10/08	at Bills	S	5	3	2	0.0	0.0	1	1	0	0	0	0	0	1	0	0	0	0	0	0	0	0	0	0	0	W	25-20
10/15	Colts	S	3	1	2	0.0	0.0	0	0	0	0	0	0	0	0	0	0	0	0	0	0	0	0	0	0	0	W	37-20
10/19	at Saints											IN.	ACT	IVE													W	31-24
10/29	at Steelers										C	N INA	ACTI	VE L	IST												W	20-10
11/12	49ers	S	3	2	1	0.0	0.0	0	0	0	0	0	0	0	0	0	0	0	0	0	0	0	0	0	0	0	L	3-34
11/19	Titans										C	N INA	ACTI	VE L	IST												W	34-14
11/26	at Texans										C	N INA	ACTI	VE L	IST												W	24-21
12/04	Bengals	S	6	4	2	0.0	0.0	0	0	0	0	0	0	0	0	0	0	0	0	0	0	0	0	0	0	0	L	31-34+
12/10	at Browns										C	N INA	ACTI	VE L	IST												L	27-31
12/17	Ravens										C	N INA	ACTI	VE L	IST												L	7-23
12/24	at Buccaneers	S	6	4	2	0.0	0.0	0	0	0	0	0	0	0	0	0	0	0	0	0	0	0	0	0	0	0	L	12-30
12/31	Panthers	S	8	7	1	0.0	0.0	1	4	0	0	0	0	0	1	0	0	0	0	0	0	0	0	0	0	0	W	26-0
01/07	at Titans	S	7	5	2	0.0	0.0	0	0	0	0	0	0	0	0	0	0	0	0	0	0	0	0	0	0	0	L	20-28
2023 TO	TALS	11-11	61	42	19	0.0	0.0	2	5	0	1	0	0	0	5	1	0	0	0	0	0	0	0	0	0	0	9-8	

+ - Overtime



ANDRE CISCO | 5

POSITION: SAFETY
HT: 6-0 | WT: 210 | DOB: 3-23-2000
COLLEGE: SYRACUSE
HOMETOWN: QUEENS, N.Y.
ACQ: D3-'21
EXP: 4th YEAR





KEY TRANSACTIONS:

• Originally drafted by Jacksonville in the third round (65th overall) in the 2021 draft

PRI

2023 (Jaguars)

- Started 15 games... Recorded 62 tackles (42 solo), five passes defensed, a career-high four interceptions, one forced fumble, one tackle for loss and a 0.5 sack... His four interceptions tied for first on the team and moved him into 11th in franchise history in career interceptions (seven)
- 1/7 at TEN: Started at safety... Posted two total tackles (one solo), one pass defensed and one interception, his fourth of the season, for a 29-yard gain
- 10/15 vs. IND: Started at safety and recorded five solo tackles and one interception for 21 yards
- 10/1 vs. ATL: Started at safety and recorded four solo tackles, one pass defensed and one interception for 18 yards
- 9/17 vs. K.C.: Started at safety and caught his first interception of the season... Posted two combined tackles and two passes defensed
- 9/10 at IND: Started at free safety and recorded a forced fumble with a single-game career-high 10 total tackles

2022 (Jaguars)

- Started in 15 regular season games after being inactive with a shoulder injury for two, and started both postseason games... In the regular season, he posted a career-high 70 tackles (46 solo),10 passes defensed, three interceptions including one 59-yard touchdown return, 1.0 sack and three solo tackles on special teams... In the postseason he recorded eight tackles (seven solo)... His 59-yard interception for a touchdown was the Jaguars longest interception touchdown return since S Tashaun Gipson recorded a 67-yard return in 2017
- 12/22 at NYJ: Started at safety and recorded three tackles (one solo) and 1.0 sack... His sack in the first quarter marked the first of his career
- 10/16 at IND: Started at safety and posted a career-high nine tackles, including a career-high six solo
- 10/2 at PHI: Started at safety and recorded three tackles (two solo), one pass defensed and one interception returned 59 yards for a touchdown... His pick-six was the first of his career
- 9/18 vs. IND: Started at safety and recorded a team-high six tackles (four solo) and his first career interception

2021 (Jaguars)

- Concluded his rookie season with 21 total tackles, two passes defensed and one forced fumble
- 1/9 vs. IND: Started at safety and recorded four total tackles (three solo) and one forced fumble
- 12/26 at NYJ: Made the first start of his NFL career... Recorded four total tackles (two solo) and one pass defensed
- 9/12 at HOU: Saw action on defense and special teams in his NFL debut... Recorded one solo tackle

COLLEGE

- Played in 24 games at Syracuse
- Finished his career with 136 total tackles (94 solo), 13 interceptions and 29 passes defensed
- Three-year starter for the Orange and two-time All-ACC selection
- His 12 INTs from 2018-19 were the most by any player in college football during that span

PERSONAL

- In July 2024, participated on a mission trip to Zimbabwe
- In April of 2023, performed stand-up comedy at an open mic night in New Orleans
- Has two sisters
- As a senior at IMG Academy, had 15 tackles, one interception, four passes defensed and recovered three fumbles as IMG finished ranked
 No. 2 in the USA Today Super 25 poll

				AN	IDRE (CISC	0'S N	IFL RE	GUL/	IR SEA	SON I	EFEN	ISIVE	STATI	STIC	S											
							TAC	KLES				I	NTER	CEPTI	ONS			0. F	UMB	3			ST			MIS	C
DATE	TEAM	GP	GS	TK	S	Α	TFL	YDS	SK	YDS	QBH	NO	YDS	LG	TD	PD	FF	FR	TD	YDS	ΤK	S	Α	FF	FR	S	Α
2021	Jaguars	17	3	21	17	4	0	0	0.0	0.0	0	0	0	0	0	2	1	0	0	0	5	2	3	1	0	0	0
2022	Jaguars	15	15	70	46	24	1	8	1.0	8.0	1	3	72	59t	1	10	0	0	0	0	3	3	0	0	0	0	0
2023	Jaguars	15	15	62	42	20	1	1	0.5	3.5	1	4	68	29	0	5	1	0	0	0	0	0	0	0	0	0	0
NFL TO	TALS	47	33	153	105	48	2	9	1.5	11.5	2	7	140	59T	1	17	2	0	0	0	8	5	3	1	0	0	0



					AN	IJķ	E CIS	co's N	FL PC	ISTSE	ASON	DEFE	NSIVE	STAT	ISTI	CS											1
							T/	ACKLE	S				NTERO	EPTI	ONS	;		0. F	UME	}			ST			MI:	SC
DATE	TEAM	GP	GS	TK	S	Α	TFL	YDS	SK	YDS	QBH	О	YDS	LG	TD	PD	FF	FR	TD	YDS	TK	S	A	FF	FR	S	Α
2022	Jaguars	2	2	8	7	1	0	0	0.0	0.0	0	0	0	0	0	1	0	0	0	0	0	0	0	0	0	0	0
NFL TO	TALS	2	2	8	7	1	0	0	0.0	0.0	0	0	0	0	0	1	0	0	0	0	0	0	0	0	0	0	0

SINGLE-GAME HIGHS: DEFENSIVE

Total Tackles	10 at Indianapolis Colts, Sep 10, 2023	Tackles For Loss	1 vs. Atlanta Falcons, Oct 01, 2023
	9 at Indianapolis Colts, Oct 16, 2022		1 at New York Jets, Dec 22, 2022
Solo Tackles	7 at Indianapolis Colts, Sep 10, 2023	Interceptions	1 vs. Indianapolis Colts, Oct 15, 2023
	7 vs. New York Giants, Oct 23, 2022		1 vs. Atlanta Falcons, Oct 01, 2023
Sacks	1.0 at New York Jets, Dec 22, 2022		4 more at 1.
	0.5 vs. Tennessee Titans, Nov 19, 2023	Interception Return Yards	59 at Philadelphia Eagles, Oct 02, 2022
Passes Defensed	2 vs. Kansas City Chiefs, Sep 17, 2023		29 at Tennessee Titans, Jan 07, 2024
	2 vs. Baltimore Ravens, Nov 27, 2022	Special Teams Tackles	1 vs. Dallas Cowboys, Dec 18, 2022
	1 more at 2.		1 at Philadelphia Eagles, Oct 02, 2022
Forced Fumbles	1 at Indianapolis Colts, Sep 10, 2023		6 more at 1.
	1 vs. Indianapolis Colts, Jan 09, 2022	Special Teams Forced Fumb	les 1 at Tennessee Titans, Dec 12, 2021

SINGLE-GAME HIGHS - POSTSEASON: DEFENSIVE

Passes Defensed

1 vs. Los Angeles Chargers, Jan 14, 2023

Total Tackles 4 at Kansas City Chiefs, Jan 21, 2023

4 vs. Los Angeles Chargers, Jan 14, 2023

Solo Tackles 4 vs. Los Angeles Chargers, Jan 14, 2023

3 at Kansas City Chiefs, Jan 21, 2023

2023 GAME-BY-GAME REGULAR-SEASON STATISTICS (JAGUARS)

						TA	CKLES				IN.	TERC	EPT	IONS			0. Fl	JMB	3			ST			MIS	C		
DATE	OPPONENT	P/S	TK	S	Α	SK	YDS T	FL	YDS	QBH	ИО	YDS	LG	TD	PD	FF	FR	TD	YDS	TK	S	Α	FF	FR	S	Α	W/L	SCORE
09/10	at Colts	S	10	7	3	0.0	0.0	0	0	0	0	0	0	0	0	1	0	0	0	0	0	0	0	0	0	0	W	31-21
09/17	Chiefs	S	2	1	1	0.0	0.0	0	0	0	1	0	0	0	2	0	0	0	0	0	0	0	0	0	0	0	L	9-17
09/24	Texans	S	7	4	3	0.0	0.0	0	0	0	0	0	0	0	0	0	0	0	0	0	0	0	0	0	0	0	L	17-37
10/01	Falcons	S	4	4	0	0.0	0.0	1	1	0	1	18	18	0	1	0	0	0	0	0	0	0	0	0	0	0	W	23-7
10/08	at Bills	S	4	3	1	0.0	0.0	0	0	0	0	0	0	0	0	0	0	0	0	0	0	0	0	0	0	0	W	25-20
10/15	Colts	S	5	5	0	0.0	0.0	0	0	0	1	21	21	0	1	0	0	0	0	0	0	0	0	0	0	0	W	37-20
10/19	at Saints	S	2	1	1	0.0	0.0	0	0	0	0	0	0	0	0	0	0	0	0	0	0	0	0	0	0	0	W	31-24
10/29	at Steelers										C	N IN	4CTI	VE L	IST												W	20-10
11/12	49ers	S	4	2	2	0.0	0.0	0	0	0	0	0	0	0	0	0	0	0	0	0	0	0	0	0	0	0	L	3-34
11/19	Titans	S	5	1	4	0.5	3.5	0	0	1	0	0	0	0	0	0	0	0	0	0	0	0	0	0	0	0	W	34-14
11/26	at Texans	S	3	1	2	0.0	0.0	0	0	0	0	0	0	0	0	0	0	0	0	0	0	0	0	0	0	0	W	24-21
12/04	Bengals	S	7	6	1	0.0	0.0	0	0	0	0	0	0	0	0	0	0	0	0	0	0	0	0	0	0	0	L	31-34+
12/10	at Browns	S	3	3	0	0.0	0.0	0	0	0	0	0	0	0	0	0	0	0	0	0	0	0	0	0	0	0	L	27-31
12/17	Ravens										C	N IN	ACTI	VE L	IST												L	7-23
12/24	at Buccaneers	S	1	1	0	0.0	0.0	0	0	0	0	0	0	0	0	0	0	0	0	0	0	0	0	0	0	0	L	12-30
12/31	Panthers	S	3	2	1	0.0	0.0	0	0	0	0	0	0	0	0	0	0	0	0	0	0	0	0	0	0	0	W	26-0
01/07	at Titans	S	2	1	1	0.0	0.0	0	0	0	1	29	29	0	1	0	0	0	0	0	0	0	0	0	0	0	L	20-28
2023 TC	TALS	15-15	62	42	20	0.5	3.5	1	1	1	4	68	29	0	5	1	0	0	0	0	0	0	0	0	0	0	9-8	

+ - Overtime



EZRA CLEVELAND | 76

POSITION: OFFENSIVE LINEMAN HT: 6-6 | WT: 312 | DOB: 5-8-1998 COLLEGE: BOISE STATE HOMETOWN: SPANAWAY, WASH. ACQ: T (MIN)-'23





KEY TRANSACTIONS

• Selected in the second round (No. 58 overall) in the 2020 NFL Draft

EXP: 5th YEAR

- Acquired via trade by Jacksonville on 10/31/23
- Re-signed with Jacksonville on 3/7/24

PRO

2023 (Jaguars)

- Participated in nine games with five starts
- 1/7 at TEN: Started at left guard and played all 71 offensive snaps and four snaps on special teams
- 12/24 at T.B.: Started at left guard and played all 66 offensive snaps and one snap on special teams
- 12/4 vs. CIN: Started at left guard and played all 69 offensive snaps... Saw action on six special teams plays

2023 (Vikings)

Started six games at left guard before leaving Week 6 at Chicago (10/15) with an injury

2022 (Vikings)

• Started all 17 games at left guard

2021 (Vikings)

• Started all 17 games at left guard and played all 1,082 offensive snaps

2020 (Vikings)

• Appeared in 13 games (nine starts) at right guard for the Vikings offense

COLLEGE

- Started in all 40 of his college games after redshirting in 2016.
- Two-time First-Team All-Mountain West in 2018 and '19 and honorable mention in 2017 as a redshirt freshman.
- Boise State played in the Mountain West Championship Game each season, winning conference title in 2017 and 2019.
- Helped Broncos to 12-2 mark in 2019, with the only losses coming at BYU and in Las Vegas Bowl to Washington.
- Squad went 10-3 in 2018 and 11-3 in 2017, winning the Las Vegas Bowl over Oregon.
- Blocked for Mountain West Freshman of the Year, RB George Holani, in 2019.
- During his time as a Bronco, helped extend the team's streak of having a 1,000-yard rusher to 12 consecutive seasons. Alexander Mattison's rushing totals benefited from Cleveland in 2017 (1,086) and 2018 (1,415).
- Protected Mountain West Player of the Year, QB Brett Rypien, and the nation's 18th-ranked passing offense (292 ypg) in 2018.
- Started 14 games as a redshirt freshman while the Broncos finished second on the Mountain West in scoring (32.5 ppg).

PERSONAL

- Earned academic All-Mountain West honors in 2017.
- One of 58 players that virtually attended the 2020 NFL Draft.
- Highest-drafted Boise State Bronco since Leighton Vander Esch was selected by Dallas in the first round of the 2018 NFL Draft.
- Led the OL group at the NFL Combine with his 4.46 20-yard shuttle and 7.26 3-cone drill. Ran a 4.93 40-yard dash (third among OL) and 30 bench press reps (fifth among OL).
- Majored in construction management.
- Born three weeks premature but weighed 11 pounds at birth.
- Grew up in Spanaway, Washington, a suburb of Tacoma.



			7	RA CLEVELAND'S NFL REGULAR SEASON STATISTICS
DATE	TEAM	GP	GS	
2020	Vikings	13	9	
2021	Vikings	17	17	
2022	Vikings	17	17	
2023	Vikings	6	6	
	, and the second			Went from Minnesota to Jacksonville.
2023	Jaguars	9	5	
2023	TOTAL	15	11	
NFL TO	TALS	62	54	


				EZRA CLEVELAND'S NFL POSTSEASON STATISTICS
DATE	TEAM	GP	GS	
2022	Vikings	1	1	
NFL TO	TALS	1	1	

2023 GAME-BY-GAME REGULAR-SEASON STATISTICS (VIKINGS/JAGUARS)

DATE	OPPONENT	P/S		W/L	SCORE
09/10	Buccaneers	S		L	17-20
09/14	at Eagles	S		L	28-34
09/24	Chargers	S		L	24-28
10/01	at Panthers	S		W	21-13
10/08	Chiefs	S		L	20-27
10/15	at Bears	S		W	19-13
10/23	49ers		ON INACTIVE LIST	W	22-17
10/29	at Packers		ON INACTIVE LIST	W	24-10
			Went from Vikings to Jaguars .		l
11/12	49ers	Р		L	3-34
11/19	Titans	Р		W	34-14
11/26	at Texans	Р		W	24-21
12/04	Bengals	S		L	31-34+
12/10	at Browns	S		L	27-31
12/17	Ravens	S		L	7-23
12/24	at Buccaneers	S		L	12-30
12/31	Panthers	Р		W	26-0
01/07	at Titans	S		L	20-28
2023 TO	OTALS	15-11		7-10	

^{+ -} Overtime





MYLES COLE | 59

POSITION: DEFENSIVE END HT: 6-6 WT: 278 DOB: 4-29-2000 **COLLEGE:** TEXAS TECH HOMETOWN: SHREVEPORT, LA. ACQ: D7-'24 EXP: R





KEY TRANSACTIONS

• Originally drafted by Jacksonville in the seventh round (236th overall) in the 2024 draft

- Honorable All-Big 12 selection by the conference coaches
- Participated in the East-West Shrine Bowl and Reese's Senior Bowl
- Appeared in 29 games for Texas Tech and recorded 44 tackles (29 solo), nine tackles for loss, 3.5 sacks, one pass defensed and one block
- Transferred to Texas Tech from Louisiana-Monroe after spending three seasons with the Warhawks (2019-21)

PERSONAL

- Son of Jeffery Cole and Melissa Harris
- Brother to Reaghan, Rachel, Makynzie, Sariayah, Jordan, Brianna, Garrett, Trinity, and Isaiah
- Earned a bachelor's degree from Louisiana-Monroe in kinesiology

						MY	LES C	DLE'S I	COLL	EGE DI	FENSI	VE S	TATIST	IICS													
							TA	CKLES				١N	ITERC	EPT	IONS	3		0. F	UMB				ST			MIS	C
DATE	TEAM	GP	GS	TK	S	Α	TFL	YDS	SK	YDS	QBH	ИО	YDS	LG	TD	PD	FF	FR	TD	YDS	TK	S	Α	FF	FR	S	Α
2018	ULM	1	0	1	1	0	0.0	0.0	0.0	0.0	0	0	0	0	0	0	0	0	0	0	0	0	0	0	0	0	0
2019	ULM	12	0	3	2	1	1.0	5.0	0.0	0.0	0	0	0	0	0	0	0	0	0	0	0	0	0	0	0	0	0
2020	ULM	8	5	10	5	5	1.0	12.0	1.0	12.0	1	0	0	0	0	0	0	0	0	0	0	0	0	0	0	0	0
2021	ULM	12	6	28	6	22	1.0	5.0	0.5	4.0	2	0	0	0	0	0	0	0	0	0	0	0	0	0	0	0	0
2022	Texas Tech	13	1	12	8	4	2.5	8.0	0.0	0.0	3	0	0	0	0	0	0	0	0	0	0	0	0	0	0	0	0
2023	Texas Tech	13	12	32	21	11	6.5	40.0	3.5	25.0	3	0	0	0	0	1	0	0	0	0	0	0	0	0	0	0	0
TOTALS		59	24	86	43	43	12.0	70.0	5.0	41.0	9	0	0	0	0	1	0	0	0	0	0	0	0	0	0	0	0

COLLEGE 2023 GAME-BY-GAME STATISTICS (TEXAS TECH)

						TA	CKLE	S			١N	ITERCI	EPT	IONS	5		O. Fl	JME	3		9	ìΤ			MIS	C		
DATE	OPPONENT	P/S	TK	S	Α	SK	YDS	TFL	YDS	QBH	NO	YDS	LG	TD	PD	FF	FR	TD	YDS	ΤK	S.	A F	FF	FR	S	Α	W/L	SCORE
09/02	at Wyoming	S	1	1	0	0.0	0.0	0.0	0.0	0	0	0	0	0	1	0	0	0	0	0	0	0	0	0	0	0	L	17-20
09/09	Oregon	S	1	0	1	0.0	0.0	0.5	3.0	0	0	0	0	0	0	0	0	0	0	0	0	0	0	0	0	0	L	30-38
09/16	Tarleton St.	S	4	3	1	2.0	13.0	2.0	13.0	0	0	0	0	0	0	0	0	0	0	0	0	0	0	0	0	0	W	41-3
09/23	at West Virginia	S	6	3	3	0.0	0.0	0.0	0.0	0	0	0	0	0	0	0	0	0	0	0	0	0	0	0	0	0	L	13-20
09/30	Houston	S	2	2	0	0.0	0.0	0.0	0.0	1	0	0	0	0	0	0	0	0	0	0	0	0	0	0	0	0	T	0-0
10/07	at Baylor	S	4	1	3	0.5	5.0	0.5	5.0	0	0	0	0	0	0	0	0	0	0	0	0	0	0	0	0	0	W	39-14
10/14	Kansas St.	S	0	0	0	0.0	0.0	0.0	0.0	0	0	0	0	0	0	0	0	0	0	0	0	0	0	0	0	0	L	21-38
10/21	at BYU	S	4	4	0	1.0	7.0	3.0	18.0	1	0	0	0	0	0	0	0	0	0	0	0	0	0	0	0	0	L	14-27
11/02	TCU	S	3	3	0	0.0	0.0	0.0	0.0	1	0	0	0	0	0	0	0	0	0	0	0	0	0	0	0	0	W	35-28
11/11	at Kansas	S	2	1	1	0.0	0.0	0.0	0.0	0	0	0	0	0	0	0	0	0	0	0	0	0	0	0	0	0	W	16-13
11/18	UCF	S	3	2	1	0.0	0.0	0.5	1.0	0	0	0	0	0	0	0	0	0	0	0	0	0	0	0	0	0	W	24-23
11/24	at Texas	S	2	1	1	0.0	0.0	0.0	0.0	0	0	0	0	0	0	0	0	0	0	0	0	0	0	0	0	0	L	7-57
12/16	California	Р	0	0	0	0.0	0.0	0.0	0.0	0	0	0	0	0	0	0	0	0	0	0	0	0	0	0	0	0	W	34-14
2023 TO	TALS	13-12	32	21	11	3.5	25.0	6.5	40.0	3	0	0	0	0	1	0	0	0	0	0	0	0	0	0	0	0	6-6-1	



LOGAN COOKE 9

POSITION: PUNTER
HT: 6-5 | WT: 230 | DOB: 7-28-1995
COLLEGE: MISSISSIPPI STATE
HOMETOWN: DARBUN, MISS.
ACQ: D7B-'18

@LoganCooke2@logancooke9



KEY TRANSACTIONS

- Originally drafted by Jacksonville in the seventh round (147th overall) of the 2018 draft
- Re-signed with Jacksonville on 3/20/21

PRO

Since net punting average began being tracked in 1976, Cooke's career 43.3 net punting average is the highest in NFL history (min. 250 punts).

2023 (Jaguars)

- Saw action in all 17 games... He recorded 61 punts for 2,893 yards (47.4 average), 29 punts inside the 20 and 12 inside the 10... His 12 punts inside the 10-yard line tied for the third-most in the NFL
- 10/19 at N.O.: Punted five times for 224 yards with four punts downed inside the 20... Successfully converted his sixth-career fake punt for a first down
- 10/1 vs. ATL: Punted three times for 160 yards, all three punts were downed inside the 20... two of three punts were downed inside the 10
- 9/10 at IND: Punted five times for 223 yards, two of which were downed inside the 20... One punt was downed at the six-yard line by S Daniel Thomas

2022 (Jaguars)

- Was voted a captain for the 2022 season
- Saw action in 17 regular season games and two postseason games... In the regular season, he totaled 58 punts for 2,862 yards (49.3 average), and 24 punts inside the 20... In the postseason, he totaled seven punts for 315 yards and three inside the 20
- 1/21 at K.C.: Punted four times for 191 yards with a long of 58... Two punts were downed inside the 20, including one punt downed at the two-yard line by S Daniel Thomas
- 1/1 at HOU: Punted five times for 217 yards with a long of 57... Four punts were downed inside the 20... One punt was downed at the one-yard line by CB Chris Claybrooks
- 11/27 vs. BAL: Punted three times for 206 yards with a long of 70 yards, a season-high... The second-longest career punt... One punt was downed inside the 20... Recorded a career-high gross punting average (68.7) and net punting average (55.3)
- 10/2 at PHI: Punted three times for 160 yards with a long of 61 yards... Cooke's net average of 52.7 was the best in the NFL in Week 4

2021 (Jaguars)

- Handled the punting duties in 15 games and punted 64 times for a net average of 43.6 and a gross average of 47.3... He also placed 28 punts inside the 20
- 12/5 at LAR: Punted five times for 247 yards placing all five of his punts inside the 20... Cooke's net average of 49.4 was the third-highest in a single game in his career... Had a 68-yard punt downed on the 1-yard line
- 11/28 vs. ATL: Punted three times for 130 yards, placing two of his three punts inside the 20... Cooke became the fourth punter in franchise history to down at least 100 punts inside the 20
- 9/12 at HOU: Punted six times for 297 yards... Cooke's net punting average of 46.7 was the best among all punters in the NFL in Week 1

2020 (Jaguars)

- Handled the team's punting duties in 14 games, punting 56 times for a gross punting average of 47.7, the second-highest season average in franchise history... His 43.4 net punting average was the third-highest in the AFC and is also the second-highest season average in franchise history
- 9/24 vs. MIA: Punted three times for 157 yards, including a 63-yard punt
- 10/11 at HOU: Punted three times for 143 yards (44.7 net avg.) which were all downed inside the 20
- 11/22 vs. PIT: Punted six times for 324 yards (54.0 gross avg. and 47.5 net avg.) and placed one punt inside the 20... Had a season-long 67-yard punt

2019 (Jaguars)

- Finished the season with career-highs in gross punting average (46.8) and net punting average (44.5)... His 44.5 net punting average led all NFL punters (min. 10 punts) and set a new franchise record... Completed two passes for 16 yards
- 12/15 at OAK: Punted five times for 248 yards (49.6 gross avg.), including two punts inside the 20 and a season-long punt of 66 yards
- 12/22 at ATL: Punted five times for 254 yards (50.8 gross avg.), including one downed inside the 20... Completed one pass for 7 yards to S Cody Davis on a fake punt that resulted in a first down in the second quarter



2018 (Jaguars)

• Downed 37 punts inside the 20, a franchise record and the third-most in the NFL... Punted 86 times, placing 43.0 percent of his punts inside the 20, the highest mark by a rookie in franchise history

COLLEGE

- Appeared in 45 career games serving as the primary punter his last three years and the primary kickoff specialist as a senior and freshman
- Averaged 41.7 yards per punt during his career, which ranked seventh in school history
- Of his 150 punts 35 traveled more than 50 yards, and 60 were pinned inside the 20

PERSONAL

- Married the former Mary Menger Jones in February 2020, the couple has two sons Cooper and Tate
- Attended Columbia (Miss.) Academy
- All-state punter tallied 24 punts for an average of 44.2 yards in his senior season, while also seeing action at wide receiver and defensive back
- · Avid hunter and fisherman, who also owns an outdoorsman company that specializes in turkey calls
- Involved with the Catch-A-Dream Foundation, which takes children with life-threatening illnesses on hunting and fishing adventures of a lifetime
- After he and his wife learned of the limitations Kenyans have to clean water, they partnered with Zoe Ministries in the summer of 2021 to help fund the drilling of a water well in a remote village on the Kenya-Uganda border

				LOGAN CO	OKE'S NFL	REGULAR SE	ASON PUNT	ING STATISTIC	S				
DATE	TEAM	GP	NO.	YDS.	AVG.	OPP. RET.	YDS.	NET YDS.	AVG.	ТВ	IN20	LG	вк
2018	Jaguars	16	86	3,872	45.0	37	184	3,548	41.3	7	37	72	0
2019	Jaguars	16	75	3,507	46.8	24	127	3,340	44.5	2	25	66	0
2020	Jaguars	14	56	2,669	47.7	26	148	2,421	43.2	5	19	67	0
2021	Jaguars	15	64	3,026	47.3	22	173	2,833	43.6	1	28	68	1
2022	Jaguars	17	58	2,862	49.3	29	203	2,539	43.8	6	24	70	0
2023	Jaguars	17	61	2,893	47.4	22	143	2,670	43.8	4	29	65	0
NFL TO	TALS	95	400	18,829	47.1	160	978	17,351	43.3	25	162	72	1

				LOGAN	I COOKE'S N	FL POSTSEAS	SON PUNTIN	G STATISTICS	S				
DATE	TEAM	GP	NO.	YDS.	AVG.	OPP. RET.	YDS.	NET YDS.	AVG.	ТВ	IN20	LG	вк
2022	Jaguars	2	7	315	45.0	3	23	292	41.7	0	3	58	0
NFL TO	TALS	2	7	315	45.0	3	23	292	41.7	0	3	58	0

SINGLE-GAME HIGHS: PUNTER

Punts	9 at Houston Texans, Dec 30, 2018 9 vs. Pittsburgh Steelers, Nov 18, 2018	Inside the 20	5 at Los Angeles Rams, Dec 05, 2021 5 at Indianapolis Colts, Nov 14, 2021
Gross Punting Yards	449 at Houston Texans, Dec 30, 2018 415 vs. Pittsburgh Steelers, Nov 18, 2018	Pass Attempts	1 at New Orleans Saints, Oct 19, 2023 1 at Atlanta Falcons, Dec 22, 2019
Gross Punting Avg	68.7 vs. Baltimore Ravens, Nov 27, 2022	.	2 more at 1.
Net Punting Yards	56.8 vs. Denver Broncos, Sep 19, 2021 393 at Houston Texans, Dec 30, 2018 342 vs. Pittsburgh Steelers, Nov 18, 2018	Pass Completions	1 at New Orleans Saints, Oct 19, 2023 1 at Atlanta Falcons, Dec 22, 2019 2 more at 1.
Net Punting Avg	55.3 vs. Baltimore Ravens, Nov 27, 2022 53.3 vs. Atlanta Falcons, Oct 01, 2023	Yards Passing	13 at New Orleans Saints, Oct 19, 2023 9 vs. Los Angeles Chargers, Dec 08, 2019
Longest Punts	72 vs. Washington Redskins, Dec 16, 2018 70 vs. Baltimore Ravens, Nov 27, 2022	Special Teams Tackles	1 vs. Houston Texans, Dec 19, 2021 1 vs. Arizona Cardinals, Sep 26, 2021 1 more at 1.


SINGLE-GAME HIGHS - POSTSEASON: PUNTER

Punts	4 at Kansas City Chiefs, Jan 21, 2023 3 vs. Los Angeles Chargers, Jan 14, 2023	Net Punting Avg	42.0 at Kansas City Chiefs, Jan 21, 2023 41.3 vs. Los Angeles Chargers, Jan 14, 2023
Gross Punting Yards	191 at Kansas City Chiefs, Jan 21, 2023 124 vs. Los Angeles Chargers, Jan 14, 2023	Longest Punts	58 at Kansas City Chiefs, Jan 21, 2023 46 vs. Los Angeles Chargers, Jan 14, 2023
Gross Punting Avg	47.8 at Kansas City Chiefs, Jan 21, 2023 41.3 vs. Los Angeles Chargers, Jan 14, 2023	Inside the 20	2 at Kansas City Chiefs, Jan 21, 2023 1 vs. Los Angeles Chargers, Jan 14, 2023
Net Punting Yards	168 at Kansas City Chiefs, Jan 21, 2023 124 vs. Los Angeles Chargers, Jan 14, 2023		

2023 GAME-BY-GAME REGULAR-SEASON STATISTICS (JAGUARS)

	OPPONENT at Colts Chiefs	Р	NO.	YDS.	AVG.	RET.	VDC								
09/10 a		P	_			KLI.	YDS.	YDS.	AVG	TB	IN20	LG	BK	W/L	SCORE
	Chiafa		5	223	44.6	2	20	203	40.6	0	2	52	0	W	31-21
09/17 (Chiers	Р	5	243	48.6	3	8	235	47.0	0	4	57	0	L	9-17
09/24 7	Texans	Р	2	94	47.0	0	0	74	37.0	1	1	54	0	L	17-37
10/01 F	Falcons	Р	3	160	53.3	0	0	160	53.3	0	3	59	0	W	23-7
10/08 a	at Bills	Р	5	247	49.4	2	9	218	43.6	1	3	60	0	W	25-20
10/15 (Colts	Р	4	203	50.8	2	13	190	47.5	0	1	62	0	W	37-20
10/19 a	at Saints	Р	5	224	44.8	0	0	224	44.8	0	4	54	0	W	31-24
10/29 a	at Steelers	Р	3	131	43.7	0	0	111	37.0	1	2	54	0	W	20-10
11/12	49ers	Р	5	268	53.6	4	30	218	43.6	1	0	62	0	L	3-34
11/19	Titans	Р	2	103	51.5	1	15	88	44.0	0	1	54	0	W	34-14
11/26 a	at Texans	Р	2	77	38.5	0	0	77	38.5	0	2	42	0	W	24-21
12/04 E	Bengals	Р	5	203	40.6	2	11	192	38.4	0	2	43	0	L	31-34+
12/10 a	at Browns	Р	7	321	45.9	2	19	302	43.1	0	2	57	0	L	27-31
12/17 F	Ravens	Р	3	148	49.3	1	3	145	48.3	0	1	60	0	L	7-23
12/24 a	at Buccaneers	Р	. 1	65	65.0	1	6	59	59.0	0	0	65	0	L	12-30
12/31 F	Panthers	Р	3	140	46.7	2	9	131	43.7	0	1	53	0	W	26-0
01/07 a	at Titans	Р	1	43	43.0	0	0	43	43.0	0	0	43	0	L	20-28
2023 TOTA	ALS	17	61	2,893	47.4	22	143	2,670	43.8	4	29	65	0	9-8	

^{+ -} Overtime



RONALD DARBY | 25

POSITION: CORNERBACK
HT: 5-11 | WT: 193 | DOB: 1-2-1994
COLLEGE: FLORIDA STATE
HOMETOWN: OXON HILL, MD
ACQ: UFA (BAL) - '24
EXP: 10th YEAR





KEY TRANSACTIONS

- Originally selected by Buffalo in the second round (50th overall) of the 2015 NFL Draft
- Acquired by Philadelphia from Buffalo on 8/10/17 in exchange for WR Jordan Matthews and a 2018 third-round pick
- Signed a one-year contract with Philadelphia on 3/14/19
- Signed with Washington on 3/31/20
- Signed with Denver on 3/16/21
- Released by Denver on 3/14/23
- Signed with Baltimore on 8/17/23
- Signed by Jacksonville as an unrestricted free agent on 3/14/24

PRO

2023 (Ravens)

- Saw action in 16 games (eight starts) during his first season as a Raven, posting 25 tackles, seven passes defensed and one tackle for loss, while adding three special teams tackles
- Helped the Ravens' defense become the first unit in NFL history to lead the league in scoring (16.5), sacks (60.0) and takeaways (31)

2022 (Broncos)

• 10/6 vs. IND: Posted 14 tackles (12 solo), three passes defensed and his first-career forced fumble during the first five games of the 2022 season before suffering a torn ACL

2021 (Broncos)

- Appeared in 11 games (all starts) for the Broncos in 2021, totaling 53 tackles (42 solo), six passes defensed and one tackle for loss on a
 defense that ranked eighth overall (326.1 ypg) and against the pass (214.8 ypg)
- 11/14 vs. PHI: Tied his season-high eight tackles
- 10/21 at CLE: Posted a season-high eight tackles

2020 (Commanders)

- Started in all 16 regular season games and one playoff contest with Washington
- In regular season action, he collected 55 tackles (43 solo), 16 passes defensed, one tackle for loss and his first-career fumble recovery, helping Washington rank second in total defense (304.6 ypg) and passing defense (191.8 ypg)
- His 16 passes defensed marked the NFL's fifth-most
- 1/9 vs. T.B.: Posted five total tackles (two solo) and one pass defensed in the Wild Card Playoff, falling to the eventual Super Bowl LV champions

2019 (Eagles)

- Started in all 11 games he appeared in for Philadelphia, finishing with 37 tackles (34 solo), 11 passes defensed, two interceptions and one tackle for loss
- Contributed to an Eagles defense that ranked 10th overall (331.7 ypg) and fourth on third down (34.1%)

2018 (Eagles)

• Led the Eagles defense with 12 passes defensed over nine games played (all starts), while also posting 43 tackles (39 solo), one interception and one tackle for loss on a unit that posted the league's best opponent red zone (44.6%) and goal-to-go conversion percentage (53.9%)

2017 (Eagles)

- Notched a team-high 18 tackles (16 solo) and six passes defensed, while adding one tackle for loss during the Eagles' playoff run that culminated in a Super Bowl LII victory
- Collected a career-best three interceptions, while adding 34 tackles (30 solo) and nine passes defensed in eight appearances (seven starts) for the Eagles
- 2/4 vs N.E.: Notched a team-high 18 tackles (16 solo) and six passes defensed, while adding one tackle for loss during an Eagles playoff run that culminated in a Super Bowl LII victory over N.E.
- 1/21 vs. MIN: Recorded seven tackles (five solo) and three passes defensed in the NFC Championship



2016 (Bills)

- Posted a career-high 69 tackles (60 solo), while also adding 12 passes defensed, one tackle for loss and one quarterback hit in 14 games (all starts) with the Bills
- Contributed to a defense that ranked sixth against the pass (223.9 ypg)
- 11/7 at SEA: Became the fastest Bills player to reach 30 career passes defensed (23 games) after batting down a pass

2015 (Bills)

- Pro Football Focus Defensive Rookie of the Year (2015)
- PFWA All-Rookie Team (2015)
- Recorded 68 tackles (61 solo), two interceptions and career-bests in tackles for loss (three) and passes defensed (21) for Buffalo in 15
 games (all starts)
- His 21 passes defensed, which were the league's fifth most overall in 2015, still stand third on single-season rookie charts since becoming an official stat in 1999
- 9/13 vs. IND: Recorded six total tackles (five solo), two passes defensed and one interception in his NFL debut, becoming the first Bills player to record an interception in an NFL debut since S Donte Whitner in 2006

COLLEGE

- Played three seasons (2012-14) at Florida State, collecting 79 total tackles (57 solo), 16 passes defensed, two interceptions, two forced fumbles, one tackle for loss and one fumble recovery over 42 career games (23 starts)
- Made 14 appearances (nine starts) as a key member of the nation's No. 1 pass defense (156.6 ypg) in 2013, allowing just nine completions
 and zero touchdowns on 27 targets during the Seminoles' National Championship season
- Earned ACC Defensive Rookie of the Year honors in 2012 after tying for the team lead in passes defensed with eight
- Majored in social science at Florida State

PERSONAL

- Attended Potomac (Oxon Hill, Md.) HS, where he played football and ran track
- Was a member of the USA medley relay team that brought home a gold medal from the 2011 World Youth Championships in France

				RON	ALD	DAR	3Y'S I	NFL RI	GUL	AR SE	ASON	DEFE	NSIVE	STA	TIST	CS											
							TAC	KLES				11	NTERC	EPT	IONS	;		0. F	UMB	}			ST			MIS	С
DATE	TEAM	GP	GS	TK	S	Α	TFL	YDS	SK	YDS	QBH	ИО	YDS	LG	TD	PD	FF	FR	TD	YDS	TK	S	Α	FF	FR	S	Α
2015	Bills	15	15	68	61	7	3	4	0.0	0.0	0	2	48	27	0	21	0	0	0	0	0	0	0	0	0	0	0
2016	Bills	14	14	69	60	9	1	2	0.0	0.0	1	0	0	0	0	12	0	0	0	0	0	0	0	0	0	0	0
2017	Eagles	8	7	34	30	4	0	0	0.0	0.0	0	3	42	37	0	9	0	0	0	0	0	0	0	0	0	0	0
2018	Eagles	9	9	43	39	4	1	3	0.0	0.0	0	1	16	16	0	12	0	0	0	0	0	0	0	0	0	0	0
2019	Eagles	11	11	37	34	3	1	3	0.0	0.0	0	2	29	16	0	11	0	0	0	0	0	0	0	0	0	0	0
2020	Football Team	16	16	55	43	12	1	2	0.0	0.0	0	0	0	0	0	16	0	1	0	0	0	0	0	0	0	0	0
2021	Broncos	11	11	53	42	11	1	2	0.0	0.0	0	0	0	0	0	6	0	0	0	0	0	0	0	0	0	0	0
2022	Broncos	5	5	14	12	2	0	0	0.0	0.0	0	0	0	0	0	3	1	0	0	0	0	0	0	0	0	0	0
2023	Ravens	16	7	25	22	3	1	0	0.0	0.0	0	0	0	0	0	7	0	0	0	0	3	2	1	0	0	0	0
NFL TO	TALS	105	95	398	343	55	9	16	0.0	0.0	1	8	135	37	0	97	1	1	0	0	3	2	1	0	0	0	0

					KUN	ALU	UAK	84.2 V	174 14	ISISE	ASUN	11424	NSIVE	SIA	IISII	ĽS											
							ΤA	CKLE	S			11	NTERC	EPT	IONS	;		0. F	UMB				ST			MI:	SC
DATE	TEAM	GP	GS	TK	S	Α	TFL	YDS	SK	YDS	QBH	NO	YDS	LG	TD	PD	FF	FR	TD	YDS	TK	S	Α	FF	FR	S	Α
2017	Eagles	3	3	18	16	2	1	3	0.0	0.0	0	0	0	0	0	6	0	0	0	0	0	0	0	0	0	0	0
2018	Eagles	0	0	0	0	0	0	0	0.0	0.0	0	0	0	0	0	0	0	0	0	0	0	0	0	0	0	0	0
2019	Eagles	0	0	0	0	0	0	0	0.0	0.0	0	0	0	0	0	0	0	0	0	0	0	0	0	0	0	0	0
2020	Football Team	1	1	5	2	3	0	0	0.0	0.0	0	0	0	0	0	1	0	0	0	0	0	0	0	0	0	0	0
2023	Ravens	2	2	7	6	1	0	0	0.0	0.0	0	0	0	0	0	2	1	0	0	0	0	0	0	0	0	0	0
NFL TO	TALS	6	6	30	24	6	1	3	0.0	0.0	0	0	0	0	0	9	1	0	0	0	0	0	0	0	0	0	0



SINGLE-GAME HIGHS: DEFENSIVE

Total Tackles 10 vs. Pittsburgh Steelers, Dec 11, 2016 **Tackles For Loss** 1 vs. Houston Texans, Sep 10, 2023

10 vs. Miami Dolphins, Nov 08, 2015 1 at Cleveland Browns, Oct 21, 2021

10 vs. Miami Dolphins, Nov 08, 2015 ...7 more at 1.

8 at Tennessee Titans, Sep 30, 2018 Interceptions 1 at Miami Dolphins, Dec 01, 2019 1 at Atlanta Falcons, Sep 15, 2019 ...3 more at 8.

4 vs. Cincinnati Bengals, Nov 22, 2020 ...6 more at 1.

4 at New York Giants, Oct 11, 2018 Interception Return Yards 37 at New York Giants, Dec 17, 2017 ...1 more at 4. 27 vs. Indianapolis Colts, Sep 13, 2015

Fumble Recoveries 1 vs. Cincinnati Bengals, Nov 22, 2020 **Special Teams Tackles** 1 at San Francisco 49ers, Dec 25, 2023

1 at Jacksonville Jaguars, Dec 17, 2023

...1 more at 1.

SINGLE-GAME HIGHS - POSTSEASON: DEFENSIVE

Total Tackles 7 vs. Minnesota Vikings, Jan 21, 2018 **Forced Fumbles** 1 vs. Kansas City Chiefs, Jan 28, 2024

Tackles For Loss 7 vs. Atlanta Falcons, Jan 13, 2018 1 vs. Atlanta Falcons, Jan 13, 2018 Solo Tackles 7 vs. Atlanta Falcons, Jan 13, 2018

5 vs. Minnesota Vikings, Jan 21, 2018 Passes Defensed

3 vs. Minnesota Vikings, Jan 21, 2018

2 vs. Houston Texans, Jan 20, 2024

...1 more at 2.

2023 GAME-BY-GAME REGULAR-SEASON STATISTICS (RAVENS)

						TA	CKLE	S			IN	TERC	EPT	IONS			0. F	UMB	}			ST			MIS	C		
DATE	OPPONENT	P/S	TK	S	Α	SK	YDS	TFL	YDS	QBH	NO	YDS	LG	TD	PD	FF	FR	TD	YDS	TK	S	Α	FF	FR	S	Α	W/L	SCORE
09/10	Texans	S	7	6	1	0.0	0.0	1	0	0	0	0	0	0	1	0	0	0	0	0	0	0	0	0	0	0	W	25-9
09/17	at Bengals	S	2	1	1	0.0	0.0	0	0	0	0	0	0	0	1	0	0	0	0	0	0	0	0	0	0	0	W	27-24
09/24	Colts	S	2	2	0	0.0	0.0	0	0	0	0	0	0	0	1	0	0	0	0	0	0	0	0	0	0	0	L	19-22+
10/01	at Browns	S	2	2	0	0.0	0.0	0	0	0	0	0	0	0	1	0	0	0	0	0	0	0	0	0	0	0	W	28-3
10/08	at Steelers	Р	2	2	0	0.0	0.0	0	0	0	0	0	0	0	0	0	0	0	0	0	0	0	0	0	0	0	L	10-17
10/15	at Titans	Р	0	0	0	0.0	0.0	0	0	0	0	0	0	0	0	0	0	0	0	0	0	0	0	0	0	0	W	24-16
10/22	Lions	Р	0	0	0	0.0	0.0	0	0	0	0	0	0	0	0	0	0	0	0	1	1	0	0	0	0	0	W	38-6
10/29	at Cardinals	Р	0	0	0	0.0	0.0	0	0	0	0	0	0	0	0	0	0	0	0	0	0	0	0	0	0	0	W	31-24
11/05	Seahawks	Р	0	0	0	0.0	0.0	0	0	0	0	0	0	0	0	0	0	0	0	0	0	0	0	0	0	0	W	37-3
11/12	Browns	Р	0	0	0	0.0	0.0	0	0	0	0	0	0	0	0	0	0	0	0	0	0	0	0	0	0	0	L	31-33
11/16	Bengals	S	0	0	0	0.0	0.0	0	0	0	0	0	0	0	3	0	0	0	0	0	0	0	0	0	0	0	W	34-20
11/26	at Chargers	S	2	2	0	0.0	0.0	0	0	0	0	0	0	0	0	0	0	0	0	0	0	0	0	0	0	0	W	20-10
12/10	Rams	Р	0	0	0	0.0	0.0	0	0	0	0	0	0	0	0	0	0	0	0	0	0	0	0	0	0	0	W	37-31+
12/17	at Jaguars	Р	0	0	0	0.0	0.0	0	0	0	0	0	0	0	0	0	0	0	0	1	0	1	0	0	0	0	W	23-7
12/25	at 49ers	Р	3	2	1	0.0	0.0	0	0	0	0	0	0	0	0	0	0	0	0	1	1	0	0	0	0	0	W	33-19
12/31	Dolphins	S	5	5	0	0.0	0.0	0	0	0	0	0	0	0	0	0	0	0	0	0	0	0	0	0	0	0	W	56-19
01/06	Steelers									Ī	DID N	OT PL	.AY (NON.	-INJ	JURY	')										L	10-17
2023 TO	TALS	16-7	25	22	3	0.0	0.0	1	0	0	0	0	0	0	7	0	0	0	0	3	2	1	0	0	0	0	13-4	

^{+ -} Overtime

Solo Tackles

Passes Defensed

2023 GAME-BY-GAME POSTSEASON STATISTICS (RAVENS)

						I	ACKL	ES			١N	ITERC	EPT	ONS			0. F	UMB			S	Ì			MIS	C		
DATE	OPPONENT	P/S	TK	S	Α	SK	YDS	TFL	YDS	QBH	NO	YDS	LG	TD	PD	FF	FR	TD	YDS	TK	S	A	FF I	FR	S	Α	W/L	SCORE
01/20	Texans	S	3	3	0	0.0	0.0	0	0	0	0	0	0	0	2	0	0	0	0	0	0	0	0	0	0	0	W	34-10
01/28	Chiefs	S	4	3	1	0.0	0.0	0	0	0	0	0	0	0	0	1	0	0	0	0	0	0	0	0	0	0	L	10-17
2023 TO	TALS	2-2	7	6	1	0.0	0.0	0	0	0	0	0	0	0	2	1	0	0	0	0	0	0	0	0	0	0	1-1	



GABE DAVIS O

POSITION: WIDE RECEIVER
HT: 6-2 | WT: 225 | DOB: 3-1-1999
COLLEGE: CENTRAL FLORIDA
HOMETOWN: SANFORD, FL
ACQ: UFA (BUF) - '24
EXP: 5th YEAR





KEY TRANSACTIONS

- Originally drafted by Buffalo in the fourth round (128th overall) of the 2020 draft
- Signed by Jacksonville as an unrestricted free agent on 3/14/24

PRO

Since entering the NFL in 2020, 76.7% of his catches have resulted in a first down or a touchdown... That mark is the highest of all NFL players during that time

2023 (Bills)

- Started all 17 games of the regular season
- 12/23 at LAC: Recorded four passes for 130 yards and one touchdown, the second-highest total of his career
- 11/26 at PHI: Posted his second 100-yard receiving game of the season after recording six receptions for 105 yards and one touchdown
- 10/26 vs. TB: Caught a career-high nine receptions for 87 yards and a touchdown
- 10/8 vs. JAX: Caught six passes for 100 yards and one touchdown, posting his fourth overall 100+ yard receiving game

2022 (Bills)

- Started in all 15 regular season games he appeared in and two postseason games
- Scored seven touchdowns in the regular season, including two against Pittsburgh in Week 5
- Recorded 50+ receiving yards in six regular season games
- 1/15 vs. MIA: Posted 113 receiving yards and a touchdown on six receptions in Wild Card matchup
- 10/9 vs. PIT: Recorded a career-high 171 receiving yards on three receptions, including a 98-yard touchdown reception
- 11/13 vs. MIN: Posted six receptions for 93 yards and a touchdown in an overtime win

2021 (Bills)

- Appeared in 16 games and started four games in the regular season
- 1/23 at KC: Recorded eight receptions for 201 yards and four touchdowns including a 75-yard touchdown reception... Set the league record for most receiving touchdowns in a single game in NFL postseason history
- 12/19 vs. CAR: Posted 85 yards and two touchdowns on five receptions, marking his first time recording multiple touchdowns in a single game
- 11/14 at NYJ: Recorded three receptions for 105 yards

2020 (Bills)

- Started in 11 games out of 16 games played in his rookie season
- 1/9 vs. IND: Recorded four receptions for 85 yards in Wild Card win
- 1/3 vs. MIA: Posted two receptions for 107 yards including a 56-yard touchdown reception
- 9/27 vs. LAR: Caught all four receptions he was targetted for 81 yards and 21 yards after catch
- 9/20 at MIA: Recorded one reception for six yards and a touchdown, marking his first career touchdown

COLLEGE

- Attended the University of Central Florida and totaled 23 career receiving touchdowns, a mark that ranks second in school history
- With 2,447 career receiving yards, he ranks seventh all-time at UCF
- His 152 career receptions are the 10th most in UCF history
- Had eight games of 100 or more receiving yards, tied for the ninth most in program history

PERSONAL

- Welcomed a daughter in spring 2024
- · Has two siblings, one of which is a tight end at UCF
- Son of Alana Davis
- Enjoys fishing and playing video games when not playing football



			GAL	BE DAVIS' N	IFL REGULAR	SEASON RUS	SHING/REC	EIVING STA	ATISTICS				
					REC	EIVING				RU:	SHING		
DATE	TEAM	GP	GS	NO.	YDS.	AVG.	LG	TD	NO.	YDS.	AVG.	LG	TD
2020	Bills	16	11	35	599	17.1	56t	7	1	0	0.0	0	0
2021	Bills	16	4	35	549	15.7	49	6	0	0	0.0	0	0
2022	Bills	15	15	48	836	17.4	98t	7	0	0	0.0	0	0
2023	Bills	17	17	45	746	16.6	57t	7	1	-2	-2.0	-2	0
NFL TO	TALS	64	47	163	2,730	16.7	98T	27	2	-2	-1.0	0	0

				GABE DAVIS	' NFL POSTS	EASON RUSH	IING/RECEI	VING STAT	ISTICS				
					REC	EIVING				RU:	SHING		
DATE	TEAM	GP	GS	NO.	YDS.	AVG.	LG	TD	NO.	YDS.	AVG.	LG	TD
2020	Bills	3	2	4	85	21.3	37	0	0	0	0.0	0	0
2021	Bills	2	0	10	242	24.2	75t	5	0	0	0.0	0	0
2022	Bills	2	2	8	147	18.4	33	1	0	0	0.0	0	0
2023	Bills	0	0	0	0	0.0	0	0	0	0	0.0	0	0
NFL TO	TALS	7	4	22	474	21.5	75T	6	0	0	0.0	0	0

SINGLE-GAME HIGHS: RUSHING/RECEIVING

Rush Attempts	1 at Washington Commanders, Sep 24, 2023 1 at Miami Dolphins, Sep 20, 2020	Receiving TDs	2 vs. Pittsburgh Steelers, Oct 09, 2022 2 vs. Carolina Panthers, Dec 19, 2021
Receptions	9 vs. Tampa Bay Buccaneers, Oct 26, 2023 6 at Philadelphia Eagles, Nov 26, 2023	All-Purpose Yards	171 vs. Pittsburgh Steelers, Oct 09, 2022 130 at Los Angeles Chargers, Dec 23, 2023
	3 more at 6.	Most TDs	2 vs. Pittsburgh Steelers, Oct 09, 2022
Receiving Yards	171 vs. Pittsburgh Steelers, Oct 09, 2022		2 vs. Carolina Panthers, Dec 19, 2021
	130 at Los Angeles Chargers, Dec 23, 2023	Miscellaneous Tackles	1 at Miami Dolphins, Jan 07, 2024
Receiving Average	57.0 vs. Pittsburgh Steelers, Oct 09, 2022		1 vs. Denver Broncos, Nov 13, 2023
	35.0 at New York Jets, Nov 14, 2021		9 more at 1.
Longest Receptions	98t vs. Pittsburgh Steelers, Oct 09, 2022		
	62t vs. Pittsburgh Steelers, Oct 09, 2022		

SINGLE-GAME HIGHS - POSTSEASON: RECEIVING

Receptions	8 at Kansas City Chiefs, Jan 23, 2022 6 vs. Miami Dolphins, Jan 15, 2023	Receiving TDs	4 at Kansas City Chiefs, Jan 23, 2022 1 vs. Miami Dolphins, Jan 15, 2023
Receiving Yards	201 at Kansas City Chiefs, Jan 23, 2022		1 more at 1.
	113 vs. Miami Dolphins, Jan 15, 2023	All-Purpose Yards	201 at Kansas City Chiefs, Jan 23, 2022
Receiving Average	25.1 at Kansas City Chiefs, Jan 23, 2022		113 vs. Miami Dolphins, Jan 15, 2023
	21.3 vs. Indianapolis Colts, Jan 09, 2021	Most TDs	4 at Kansas City Chiefs, Jan 23, 2022
Longest Receptions	75t at Kansas City Chiefs, Jan 23, 2022		1 vs. Miami Dolphins, Jan 15, 2023
	37 vs. Indianapolis Colts, Jan 09, 2021		1 more at 1.

100-YARD RECEIVING GAMES (6): REGULAR SEASON

DATE	TEAM	NO.	YDS.	AVG.	LG	TD
01/03/21	DOLPHINS	2	107	53.5	56t	1
11/14/21	at Jets	3	105	35.0	49	0
10/09/22	STEELERS	3	171	57.0	98t	2
10/08/23	JAGUARS	6	100	16.7	29	1
11/26/23	at Eagles	6	105	17.5	25	1
12/23/23	at Chargers	4	130	32.5	57t	1
		100-YARD R	ECEIVING GAMES (2): POS	STSEASON		
DATE	TEAM	NO.	YDS.	AVG.	LG	TD
01/23/22	at Chiefs	8	201	25.1	75t	4
01/15/23	DOLPHINS	6	113	18.8	33	1



2023 GAME-BY-GAME REGULAR-SEASON STATISTICS (BILLS)

				REC	EIVING				RUS	HING				
DATE	OPPONENT	P/S	NO.	YDS.	AVG.	LG	TD	NO.	YDS.	AVG.	LG	TD	W/L	SCORE
09/11	at Jets	S	2	32	16.0	26	0	0	0	0.0	0	0	L	16-22+
09/17	Raiders	S	6	92	15.3	40	1	0	0	0.0	0	0	w	38-10
09/24	at Commanders	S	1	35	35.0	35t	1	1	-2	-2.0	-2	0	W	37-3
10/01	Dolphins	S	3	61	20.3	34	1	0	0	0.0	0	0	W	48-20
10/08	Jaguars	S	6	100	16.7	29	1	0	0	0.0	0	0	L	20-25
10/15	Giants	S	3	21	7.0	9	0	0	0	0.0	0	0	W	14-9
10/22	at Patriots	S	1	6	6.0	6	0	0	0	0.0	0	0	L	25-29
10/26	Buccaneers	S	9	87	9.7	16	1	0	0	0.0	0	0	W	24-18
11/05	at Bengals	S	0	0	0.0	0	0	0	0	0.0	0	0	L	18-24
11/13	Broncos	S	2	56	28.0	38	0	0	0	0.0	0	0	L	22-24
11/19	Jets	S	0	0	0.0	0	0	0	0	0.0	0	0	W	32-6
11/26	at Eagles	S	6	105	17.5	25	1	0	0	0.0	0	0	L	34-37+
12/10	at Chiefs	S	0	0	0.0	0	0	0	0	0.0	0	0	w	20-17
12/17	Cowboys	S	0	0	0.0	0	0	0	0	0.0	0	0	W	31-10
12/23	at Chargers	S	4	130	32.5	57t	1	0	0	0.0	0	0	w	24-22
12/31	Patriots	S	2	21	10.5	15	0	0	0	0.0	0	0	w	27-21
01/07	at Dolphins	S	0	0	0.0	0	0	0	0	0.0	0	0	W	21-14
2023 TO	OTALS	17-17	45	746	16.6	57T	7	1	-2	-2.0	-2	0	11-6	

^{+ -} Overtime

2023 GAME-BY-GAME POSTSEASON STATISTICS (BILLS)

				REC	EIVING				RU:	SHING				
DATE	OPPONENT	P/S	NO.	YDS.	AVG.	LG	TD	NO.	YDS.	AVG.	LG	TD	W/L	SCORE
01/15	Steelers			INACTIVE W										31-17
01/21	Chiefs		INACTIVE L 2								24-27			
2023 TO	OTALS	0-0	0	0	0.0	0	0	0	0	0.0	0	0	1-1	



DEVIN DUVERNAY | 12

POSITION: WIDE RECEIVER
HT: 5-11 | WT: 202 | DOB: 9-12-1997
COLLEGE: TEXAS
HOMETOWN: SACHSE, TEXAS
ACQ: UFA (BAL) - '24
EXP: 5th YEAR





KEY TRANSACTIONS

- Originally drafted by Baltimore in the third round (92nd overall) of the 2020 draft
- Signed by Jacksonville as an unrestricted free agent on 3/14/24

PRO

2023 (Ravens)

- Appeared in 13 games (one start), totaling four receptions for 18 yards and four rushes for 15 yards, while also adding 23 punt returns for 290 yards (12.6 avg.) and nine kickoff returns for 174 yards (19.3 avg.)
- 1/20 vs. HOU: Returned the second half-opening kickoff 37 yards to the Ravens' 45-yard line in the 34-10 Divisional Playoff win...

 Baltimore reached the end zone six plays into the ensuing possession
- 11/12 vs. CLE: Recovered a muffed punt at the Browns' 12-yard line, leading to a RB Gus Edwards fourth-guarter touchdown
- 10/15 at TEN: Registered 3 PRs for a career-high 91 yards, including a career-long 70-yarder, in the 24-16 victory

2022 (Ravens)

- Saw action in 14 games (13 starts) prior to his 12/20 Injured Reserve (foot) designation
- Finished the season as the NFL's only player with at least 15 kickoff returns and 15 punt returns to rank in the Top 10 in both yards-per-KOR average (26.5 No. 10) and yards-per-PR avg. (11.9 No. 5)
- Produced career highs in all major receiving categories, including receptions (37), yards (407) and TDs (3), while adding 12 carries for 84
 yards and one TD
- Joined RB Nyheim Hines as one of two NFL players with a rushing touchdown, receiving touchdown and special teams touchdown
- 10/27 at TB: Totaled a single-game best 163 all-purpose yards (72 KORs, 33 rushing, 31 receiving, and 27 PRs) and his first-career rushing TD (15 yards) in the 27-22 win... Became the first player in Ravens history to post a KOR-TD, receiving TD and rushing TD in a Ravens career
- 10/23 vs. CLE: Recorded a season-long 31-yard reception and career-long 46-yard punt return in the 23-20 win
- 9/25 at NE: Recorded a career-long 43-yard punt return and a contested 4-yard touchdown grab... Marked his third-straight game with a touchdown, joining WR Davante Adams, WR Cooper Kupp and RB James Robinson as the NFL's only four position players with a touchdown scored in each of the first three games of the season
- 9/18 vs. MIA: Registered a 103-yard kickoff return-touchdown to open the game, marking the second KOR-TD of his career and the first time in franchise history that Baltimore returned the game's opening kickoff for a TD...Became the first player to register multiple receiving TDs (2 in Week 1 at NYJ) and a KOR-TD in the first two games of a season since Hall of Famer Bobby Mitchell accomplished the feat in 1962

2021 (Ravens)

- PFWA All-NFL (2021)
- PFWA All-AFC (2021)
- Finished as the NFL's only returner to rank in the Top 10 in both punt return average (13.8 first) and kickoff return average (24.1 seventh)... Tallied the NFL's second-most punt return yards (360), eighth-most kickoff return yards (676) and fifth-most total return yards (1.036)
- 11/21 at CHI: Eclipsed 100 all-purpose yards (106) for the third time
- 10/17 vs. LAC: Returned three punts for 44 yards (14.7 avg) and two KORs for 70 yards (35.0 avg), including a season-long 47-yarder... Became the NFL's first returner with a 40-yard PR (42) and KOR (47) in 2021
- 10/3 at DEN: Recorded three punt returns for 64 yards (21.3 avg), including a career-long 42-yarder... Also added three receptions for 31 yards in the contest
- 9/26 at DET: Capped an eight-play, 65-yard drive with a 19-yard TD reception, marking his first-career TD grab and added two punt returns for 21 yards, including a 29-yarder

2020 (Ravens)

- Played in all 16 games (three starts) in his rookie campaign, seeing action on special teams (as the primary kick returner) and offense...Returned 21 kicks for 578 yards and one touchdown, while adding four punt returns for 46 yards
- 1/10 at TEN: Made his postseason debut in the 20-13 Wild Card Playoff win and served as Baltimore's primary punt returner and kick returner
- 9/28 vs. KC: Returned a kickoff 93 yards for a touchdown and became the fifth Ravens rookie and the youngest Raven (23 years, 16 days) in franchise history to register a kickoff return touchdown



• 9/13 vs. CLE: Made his NFL debut, recording his first-career reception for a 12-yard gain...Contributed on special teams with two kickoff returns for 64 yards, including a long of 38 yards

COLLEGE

- Finished his Texas career with 176 receptions for 2,468 yards (14.0 ypc) and 16 touchdowns in 52 games (30 starts)
- Led all Big 12 wide receivers in receptions (106), receptions per game (8.2), receiving yards (1,341) and receiving yards per game (106.6) in 2019...Ranked third in receiving TDs (9)
- Became the 10th 2,000-yard career receiver in Longhorns' history after a nine-catch, 107-yard performance at Iowa State in 2019
- As a true freshman, tallied three-consecutive games with a touchdown reception, which stands as the seventh-longest streak in school history
- Earned first-team All-Big 12 (2019) and honorable mention Big 12 Offensive Player of the Year honors (2019)... Was a Earl Campbell Tyler Rose Award semifinalist (2019), two-time Big 12 Offensive Player of the Week (2019) and three-time Academic All-Big 12 selection (2017-19)

PERSONAL

- His twin brother, Donovan, was a DB for the Longhorns and transferred to Northwestern State
- Is a first cousin of Arizona Cardinals QB Kyler Murray
- Uncle, Calvin Murray, played baseball at Texas... Uncle, Kevin Murray, played QB at Texas A&M in the 1980, while another uncle, Charles
 Murray, played WR at North Texas in the late 1970s... Uncle, Vince Murray, played DB at Tulsa in 2017 and suited up for the Salina Liberty
 of the Champions Indoor Football league
- Graduated from the University of Texas with a degree in sport management and a minor in business

	DEVIN DUVERNAY'S NFL REGULAR SEASON RUSHING/RECEIVING STATISTICS												
					REC	EIVING				RU:	SHING		
DATE	TEAM	GP	GS	NO.	YDS.	AVG.	LG	TD	NO.	YDS.	AVG.	LG	TD
2020	Ravens	16	3	20	201	10.1	39	0	4	70	17.5	42	0
2021	Ravens	16	7	33	272	8.2	21	2	7	50	7.1	19	0
2022	Ravens	14	13	37	407	11.0	31	3	12	84	7.0	18	1
2023	Ravens	13	1	4	18	4.5	10	0	4	15	3.8	8	0
NFL TO	TALS	59	24	94	898	9.6	39	5	27	219	8.1	42	1

	DEVIN DUVERNAY'S NFL POSTSEASON RUSHING/RECEIVING STATISTICS													
	RECEIVING RUSHING													
DATE	TEAM	GP	GS	NO.	YDS.	AVG.	LG	TD	NO.	YDS.	AVG.	LG	TD	
2020	Ravens	2	0	0	0	0.0	0	0	0	0	0.0	0	0	
2022	Ravens	0	0	0	0	0.0	0	0	0	0	0.0	0	0	
2023	Ravens	2	0	0	0	0.0	0	0	0	0	0.0	0	0	
NFL TO	TALS	4	0	0	0	0.0	0	0	0	0	0.0	0	0	

	DEVIN DUVERNAY'S NFL REGULAR SEASON RETURN STATISTICS												
			KICKOF	F RETURNS					PUNT RETU	RNS			
DATE	TEAM	RET.	YDS.	AVG.	LG	TD	NO.	FC	YDS.	AVG.	LG	TD	
2020	Ravens	21	578	27.5	93t	1	4	2	46	11.5	19	0	
2021	Ravens	28	676	24.1	47	0	26	24	360	13.8	42	0	
2022	Ravens	15	383	25.5	103t	1	16	18	190	11.9	46	0	
2023	Ravens	9	174	19.3	28	0	23	20	290	12.6	70	0	
NFL TO	TALS	73	1,811	24.8	103T	2	69	64	886	12.8	70	0	

	DEVIN DUVERNAY'S NFL POSTSEASON RETURN STATISTICS												
			KICKOFF	RETURNS			PUNT RETU	RNS					
DATE	TEAM	RET.	YDS.	AVG.	LG	TD	NO.	FC	YDS.	AVG.	LG	TD	
2020	Ravens	1	20	20.0	20	0	0	4	0	0.0	0	0	
2022	Ravens	0	0	0.0	0	0	0	0	0	0.0	0	0	
2023	Ravens	2	53	26.5	37	0	3	2	32	10.7	21	0	
NFL TO	TALS	3	73	24.3	37	0	3	6	32	10.7	21	0	

SINGLE-GAME HIGHS: RUSHING/RECEIVING

Rush Attempts	3 at Cincinnati Bengals, Sep 17, 2023	Longest Kickoff Return	103t vs. Miami Dolphins, Sep 18, 2022
	3 vs. Cincinnati Bengals, Oct 09, 2022		93t vs. Kansas City Chiefs, Sep 28, 2020
Rushing Yards	42 vs. Cincinnati Bengals, Oct 11, 2020	Kickoff Return TDs	1 vs. Miami Dolphins, Sep 18, 2022
	33 at Tampa Bay Buccaneers, Oct 27, 2022		1 vs. Kansas City Chiefs, Sep 28, 2020
Longest Runs	42 vs. Cincinnati Bengals, Oct 11, 2020	Fair Catches	5 vs. Pittsburgh Steelers, Jan 09, 2022
	22 at Cincinnati Bengals, Jan 03, 2021		4 at Miami Dolphins, Nov 11, 2021
Rushing TDs	1 at Tampa Bay Buccaneers, Oct 27, 2022	Punt Return Yards	91 at Tennessee Titans, Oct 15, 2023
Receptions	6 vs. Denver Broncos, Dec 04, 2022		67 at Las Vegas Raiders, Sep 13, 2021
	5 vs. Cincinnati Bengals, Oct 09, 2022	Longest Punt Return	70 at Tennessee Titans, Oct 15, 2023
Receiving Yards	54 vs. Cincinnati Bengals, Oct 09, 2022		46 vs. Cleveland Browns, Oct 23, 2022
	54 at New York Jets, Sep 11, 2022	Punt Returns	4 vs. Indianapolis Colts, Sep 24, 2023
Receiving Average	15.0 at New England Patriots, Nov 15, 2020		4 at Las Vegas Raiders, Sep 13, 2021
	13.5 at New York Jets, Sep 11, 2022	Punt Return Average	30.3 at Tennessee Titans, Oct 15, 2023
Longest Receptions	39 vs. Pittsburgh Steelers, Nov 01, 2020		21.3 at Denver Broncos, Oct 03, 2021
	31 vs. Cleveland Browns, Oct 23, 2022	Kickoff Return Average	26.3 vs. Green Bay Packers, Dec 19, 2021
Receiving TDs	2 at New York Jets, Sep 11, 2022		24.0 at Tampa Bay Buccaneers, Oct 27, 2022
	1 at New England Patriots, Sep 25, 2022	Special Teams Tackles	1 vs. Detroit Lions, Oct 22, 2023
	2 more at 1.		1 at Tennessee Titans, Oct 15, 2023
All-Purpose Yards	163 at Tampa Bay Buccaneers, Oct 27, 2022	Most TDs	2 at New York Jets, Sep 11, 2022
	156 vs. Indianapolis Colts, Oct 11, 2021		1 at Tampa Bay Buccaneers, Oct 27, 2022
Kickoff Returns	5 vs. Pittsburgh Steelers, Jan 09, 2022		6 more at 1.
	5 vs. Indianapolis Colts, Oct 11, 2021	Miscellaneous Tackles	1 vs. Tennessee Titans, Nov 22, 2020
Kickoff Return Yards	119 vs. Kansas City Chiefs, Sep 28, 2020	Longest Own Fumble Return	12 vs. Cincinnati Bengals, Oct 09, 2022
	113 vs. Pittsburgh Steelers, Jan 09, 2022		2 vs. Kansas City Chiefs, Sep 19, 2021

SINGLE-GAME HIGHS - POSTSEASON: RUSHING/RECEIVING

All-Purpose Yards	64 vs. Houston Texans, Jan 20, 2024 21 vs. Kansas City Chiefs, Jan 28, 2024	Punt Return Yards	21 vs. Kansas City Chiefs, Jan 28, 2024 11 vs. Houston Texans, Jan 20, 2024
Kickoff Returns	2 vs. Houston Texans, Jan 20, 2024 1 at Tennessee Titans, Jan 10, 2021	Longest Punt Return	21 vs. Kansas City Chiefs, Jan 28, 2024 11 vs. Houston Texans, Jan 20, 2024
Kickoff Return Yards	53 vs. Houston Texans, Jan 20, 2024 20 at Tennessee Titans, Jan 10, 2021	Punt Returns	2 vs. Kansas City Chiefs, Jan 28, 2024 1 vs. Houston Texans, Jan 20, 2024
Longest Kickoff Return	37 vs. Houston Texans, Jan 20, 2024 20 at Tennessee Titans, Jan 10, 2021	Special Teams Tackles	1 at Tennessee Titans, Jan 10, 2021
Fair Catches	3 at Tennessee Titans, Jan 10, 2021 2 vs. Houston Texans, Jan 20, 2024		


2023 GAME-BY-GAME REGULAR-SEASON STATISTICS (RAVENS)

				REC	EIVING				RUS	SHING				
DATE	OPPONENT	P/S	NO.	YDS.	AVG.	LG	TD	NO.	YDS.	AVG.	LG	TD	W/L	SCORE
09/10	Texans	Р	0	0	0.0	0	0	0	0	0.0	0	0	W	25-9
09/17	at Bengals	Р	0	0	0.0	0	0	3	15	5.0	8	0	W	27-24
09/24	Colts	Р	0	0	0.0	0	0	0	0	0.0	0	0	L	19-22+
10/01	at Browns	S	2	8	4.0	10	0	0	0	0.0	0	0	W	28-3
10/08	at Steelers	Р	0	0	0.0	0	0	0	0	0.0	0	0	L	10-17
10/15	at Titans	P	0	0	0.0	0	0	0	0	0.0	0	0	W	24-16
10/22	Lions	Р	0	0	0.0	0	0	0	0	0.0	0	0	W	38-6
10/29	at Cardinals	Р	0	0	0.0	0	0	0	0	0.0	0	0	W	31-24
11/05	Seahawks	Р	2	10	5.0	7	0	0	0	0.0	0	0	W	37-3
11/12	Browns	Р	0	0	0.0	0	0	0	0	0.0	0	0	L	31-33
11/16	Bengals	Р	0	0	0.0	0	0	0	0	0.0	0	0	W	34-20
11/26	at Chargers	Р	0	0	0.0	0	0	1	0	0.0	0	0	W	20-10
12/10	Rams	Р	0	0	0.0	0	0	0	0	0.0	0	0	W	37-31+
12/17	at Jaguars		INJURED RESERVE W 23-										23-7	
12/25	at 49ers					INJ	URED RES	SERVE					W	33-19
12/31	Dolphins					INJ	URED RES	SERVE					W	56-19
01/06	Steelers					INJ	URED RES	SERVE					L	10-17
2023 TO	OTALS	13-1	4	18	4.5	10	0	4	15	3.8	8	0	13-4	

^{+ -} Overtime

2023 GAME-BY-GAME POSTSEASON STATISTICS (RAVENS)

				REC	EIVING				RU:	SHING			
DATE	OPPONENT	P/S	NO.	YDS.	AVG.	LG	TD	NO.	YDS.	AVG.	LG	TD W/L	SCORE
01/20	Texans	Р	0	0	0.0	0	0	0	0	0.0	0	0 W	34-10
01/28	Chiefs	Р	0	0	0.0	0	0	0	0	0.0	0	0 L	10-17
2023 TO	2023 TOTALS 2-0		0	0	0.0	0	0	0	0	0.0	0	0 1-1	




EVAN ENGRAM 17

POSITION: TIGHT END
HT: 6-3 | WT: 240 | DOB: 9-2-1994
COLLEGE: MISSISSIPPI

HOMETOWN: POWDER SPRINGS, GA.

ACQ: UFA (NYG)-'22 EXP: 8th YEAR





KEY TRANSACTIONS

- Originally drafted by the New York Giants in the first round (23rd overall) in the 2017 draft
- Signed by Jacksonville as an unrestricted free agent on 3/16/22
- Re-signed with Jacksonville on 7/16/23

PRO

2023 (Jaguars)

- Saw action in 17 games with 15 starts... He set career-highs in both receptions and receiving yards after posting 114 receptions for 963 yards and four touchdowns... His 114 receptions are the second most by a tight end in a season in NFL history... Engram became the second player in franchise history to record over 100 receptions in a single-season
- 12/31 vs. CAR: Started at tight end and recorded six receptions for 60 yards... Became the eighth tight end in NFL history to record at least 100 receptions in a single season and became the second player in franchise history to reach 100 receptions
- 12/24 at T.B.: Started at tight end and caught 10 receptions for 95 yards... His 824 receiving yards set a new single-season franchise record among tight ends, breaking the previous record he set last season of 766 receiving yards... Engram's 10 receptions ties the most in a single game against the Buccaneers in team history
- 12/10 at CLE: Started at tight end and recorded 11 receptions for 95 yards and two touchdowns... His 84 receptions so far this season set a new single-season franchise record among tight ends, breaking the previous record he set last season of 73... His 11 receptions is the most in a single game by a Jaguar against Cleveland in team history
- 10/29 at PIT: Started at tight end and posted 10 receptions for 88 yards... Eclipsed 4,000 career receiving yards... Joins Jeremy Shockey as the only tight ends in NFL history with 40 or more receptions and 400 receiving yards in each of their first seven seasons

2022 (Jaguars)

- Saw action in 17 regular season games with 14 starts and started both postseason games... In the regular season, he recorded a career-high 73 receptions for a career-high 766 receiving yards and four touchdowns... His 766 receiving yards ranked fourth among tight ends... He also had two rushing attempts for 13 yards... In the postseason he recorded 12 receptions for 124 yards and one touchdown... His 124 total receiving yards is the second-most by a tight end in Jaguars postseason history
- 1/14 vs. LAC: Started at tight end and caught seven passes for a team-high 93 yards and one touchdown... Engram's 93 receiving yards were the most by a tight end and the fourth-most by any player in franchise history in a postseason game
- 12/22 at NYJ: Started at tight end and caught seven passes for 113 yards... Broke Jaguars single-season record for receptions by a tight
- 12/11 at TEN: Started at tight end and caught 11 passes for a career high 162 yards and 2 touchdowns... Set a career-high in receiving yards in a game... First multi-TD game of his career... His 162 yards was the second-highest single-game performance by a tight end in 2022
- 10/30 vs. DEN: Started at tight end and caught four passes for a team-high 55 yards and one touchdown marking his first touchdown as a Jaguar

2021 (Giants)

- Appeared in 15 games and posted 46 catches for 408 yards and three TDs
- 11/7 vs L.V.: Recorded three receptions for 38 yards and one TD

2020 (Giants)

- Selected to his first Pro Bowl
- Finished the season with 63 receptions for 654 yards and one TD
- 11/8 at WAS: Recorded five receptions for 48 yards and one TD

2019 (Giants)

- Appeared in eight games with six starts and posted 44 receptions for 467 yards and three TDs
- 9/8 at DAL: Caught 11 passes for 116 yards and one TD

2018 (Giants)

- Finished the season with 45 receptions for 577 yards and three TDs
- 12/30 vs. DAL: Recorded five receptions for 81 yards and one TD



2017 (Giants)

- Recorded the fifth most receptions (64) and receiving yards (722) by a rookie in franchise history... He also had the seventh most touchdown receptions (6) by a rookie in franchise history
- 12/3 at OAK: Posted seven receptions for 99 yards and one TD

COLLEGE

- All-time Ole Miss leader in receptions (162), receiving yards (2,320) and TD catches (15) by a tight end
- First player in school history to earn All-SEC honors four times
- Ended his career as nation's leader among active TEs in career receiving yards
- · Among all Rebels, ranks fourth in career receptions, fifth in receiving yards and tied for sixth in TD catches
- Two-year team captain and started in 42 of 45 games played in his Rebel career

PERSONAL

- He and his wife Emily were married in the spring of 2024
- Sister, Mackenzie, played basketball at Georgia and was named Second Team All-SEC in her senior season (2017-18)
- Son of Michelle Zelina and Derrick Engram
- Made U.M.A.A. Honor Roll for Fall 2014
- Integrated marketing communications major
- Favorite music artist is Drake
- In June of 2022, traveled to England to participate in An Evening With Jaguars Stars, an event hosted by Sky Sports' Neil Reynolds, as a player panelist in London and Manchester

	EVAN ENGRAM'S NFL REGULAR SEASON RUSHING/RECEIVING STATISTICS												
					REC	EIVING				RU:	SHING		
DATE	TEAM	GP	GS	NO.	YDS.	AVG.	LG	TD	NO.	YDS.	AVG.	LG	TD
2017	Giants	15	11	64	722	11.3	35	6	1	14	14.0	14	0
2018	Giants	11	8	45	577	12.8	54	3	3	36	12.0	14	0
2019	Giants	8	6	44	467	10.6	75t	3	3	7	2.3	5	0
2020	Giants	16	14	63	654	10.4	53	1	6	26	4.3	9	1
2021	Giants	15	12	46	408	8.9	30t	3	1	-3	-3.0	-3	0
2022	Jaguars	17	14	73	766	10.5	36	4	2	13	6.5	13	0
2023	Jaguars	17	15	114	963	8.4	34	4	0	0	0.0	0	0
NFL TO	TOTALS 99 80 449 4,557 10.1 75T 24 16 93 5.8 14 1												

	EVAN ENGRAM'S NFL POSTSEASON RUSHING/RECEIVING STATISTICS												
				RU:	SHING								
DATE	TEAM	GP	GS	NO.	YDS.	AVG.	LG	TD	NO.	YDS.	AVG.	LG	TD
2022	Jaguars	2	2	12	124	10.3	24	1	0	0	0.0	0	0
NFL TO	TALS	2	2	12	124	10.3	24	1	0	0	0.0	0	0

SINGLE-GAME HIGHS: RUSHING/RECEIVING

Rush Attempts	2 at Philadelphia Eagles, Oct 22, 2020 2 at Dallas Cowboys, Oct 11, 2020	Receiving Average	25.7 at Washington Redskins, Dec 09, 2018 21.5 at Cincinnati Bengals, Nov 29, 2020
	2 more at 2.	Longest Receptions	75t at Tampa Bay Buccaneers, Sep 22, 2019
Rushing Yards	26 at Indianapolis Colts, Dec 23, 2018		54 vs. Tampa Bay Buccaneers, Nov 18, 2018
_	14 vs. Philadelphia Eagles, Dec 17, 2017	Receiving TDs	2 at Cleveland Browns, Dec 10, 2023
Longest Runs	14 at Indianapolis Colts, Dec 23, 2018		2 at Tennessee Titans, Dec 11, 2022
	14 vs. Philadelphia Eagles, Dec 17, 2017	All-Purpose Yards	162 at Tennessee Titans, Dec 11, 2022
Rushing TDs	1 at Dallas Cowboys, Oct 11, 2020		129 at Cincinnati Bengals, Nov 29, 2020
Receptions	11 at Cleveland Browns, Dec 10, 2023	Most TDs	2 at Cleveland Browns, Dec 10, 2023
	11 at Tennessee Titans, Dec 11, 2022		2 at Tennessee Titans, Dec 11, 2022
	1 more at 11.	Miscellaneous Tackles	2 at Tampa Bay Buccaneers, Dec 24, 2023
Receiving Yards	162 at Tennessee Titans, Dec 11, 2022		1 at Cleveland Browns, Dec 10, 2023
	129 at Cincinnati Bengals, Nov 29, 2020		7 more at 1.

SINGLE-GAME HIGHS - POSTSEASON: RECEIVING

Receptions 7 vs. Los Angeles Chargers, Jan 14, 2023

5 at Kansas City Chiefs, Jan 21, 2023

Receiving Yards 93 vs. Los Angeles Chargers, Jan 14, 2023

31 at Kansas City Chiefs, Jan 21, 2023

Receiving Average 13.3 vs. Los Angeles Chargers, Jan 14, 2023

6.2 at Kansas City Chiefs, Jan 21, 2023

Longest Receptions 24 vs. Los Angeles Chargers, Jan 14, 2023

21 vs. Los Angeles Chargers, Jan 14, 2023

Receiving TDs
All-Purpose Yards

1 vs. Los Angeles Chargers, Jan 14, 2023 93 vs. Los Angeles Chargers, Jan 14, 2023

31 at Kansas City Chiefs, Jan 21, 2023

Most TDs 1 vs. Los Angeles Chargers, Jan 14, 2023

Miscellaneous Tackles 2 vs. Los Angeles Chargers, Jan 14, 2023

100-YARD RECEIVING GAMES (5): REGULAR SEASON

DATE	TEAM	NO.	YDS.	AVG.	LG	TD
09/08/19	at Cowboys	11	116	10.5	22	1
09/22/19	at Buccaneers	6	113	18.8	75t	1
11/29/20	at Bengals	6	129	21.5	53	0
12/11/22	at Titans	11	162	14.7	25	2
12/22/22	at Jets	7	113	16.1	36	0

				REC	EIVING				RUS	HING				
DATE	OPPONENT	P/S	NO.	YDS.	AVG.	LG	TD	NO.	YDS.	AVG.	LG	TD	W/L	SCORE
09/10	at Colts	S	5	49	9.8	26	0	0	0	0.0	0	0	W	31-21
09/17	Chiefs	S	6	57	9.5	17	0	0	0	0.0	0	0	L	9-17
09/24	Texans	S	7	67	9.6	28	0	0	0	0.0	0	0	L	17-37
10/01	Falcons	S	7	59	8.4	19	0	0	0	0.0	0	0	W	23-7
10/08	at Bills	S	4	28	7.0	9	0	0	0	0.0	0	0	W	25-20
10/15	Colts	Р	7	41	5.9	19	0	0	0	0.0	0	0	W	37-20
10/19	at Saints	S	5	45	9.0	21	0	0	0	0.0	0	0	W	31-24
10/29	at Steelers	S	10	88	8.8	34	0	0	0	0.0	0	0	W	20-10
11/12	49ers	S	4	12	3.0	6	0	0	0	0.0	0	0	L	3-34
11/19	Titans	S	4	29	7.3	13	0	0	0	0.0	0	0	W	34-14
11/26	at Texans	S	5	49	9.8	21	0	0	0	0.0	0	0	W	24-21
12/04	Bengals	S	9	82	9.1	22t	1	0	0	0.0	0	0	L	31-34+
12/10	at Browns	S	11	95	8.6	23	2	0	0	0.0	0	0	L	27-31
12/17	Ravens	Р	4	28	7.0	11	0	0	0	0.0	0	0	L	7-23
12/24	at Buccaneers	S	10	95	9.5	14	0	0	0	0.0	0	0	L	12-30
12/31	Panthers	S	6	60	10.0	22	0	0	0	0.0	0	0	W	26-0
01/07	at Titans	S	10	79	7.9	17	1	0	0	0.0	0	0	L	20-28
2023 TO	DTALS	17-15	114	963	8.4	34	4	0	0	0.0	0	0	9-8	

^{+ -} Overtime



TRAVIS ETIENNE JR. | 1

POSITION: RUNNING BACK
HT: 5-10 | WT: 215 | DOB: 1-26-1999
COLLEGE: CLEMSON
HOMETOWN: JENNINGS, LA.
ACQ: D1-'21
EXP: 4th YEAR





KEY TRANSACTIONS

• Originally drafted by Jacksonville in the first round (25th overall) in the 2021 draft

PRI

2023 (Jaguars)

- Started in all 17 games this season... He recorded 267 rushing attempts for 1,008 yards and 11 touchdowns... He also caught 58 passes for 476 yards and one touchdown... Etienne totaled 1,484 scrimmage yards joining RB Maurice Jones-Drew as the only Jaguars to reach 1,000 scrimmage yards in their first two active NFL seasons
- 1/7 at TEN: Started at running back and rushed 16 times for 57 yards... Surpassed 1,000 rushing yards in the season for the second consecutive year... Marks the first Jaguar since 2010 to record consecutive 1,000-yard seasons
- 12/31 vs. CAR: Started at running back and rushed 16 times for 102 yards and two touchdowns... Eclipsed 2,000 rushing yards in his career... Became the first Jaguar since 2009 to record at least 10 rushing touchdowns in a single season... His 62-yard touchdown run tied his career-long
- 11/26 at HOU: Started at running back and rushed 20 times for 56 yards... Recorded four receptions for 30 yards... Now joins RB Maurice Jones-Drew as the only Jaguars to reach 1,000 scrimmage yards in their first two active NFL seasons... Surpassed 400-career rushes and 600-career receiving yards
- 10/8 at BUF: Started at running back and recorded 136 rushing yards on 26 attempts, four receptions for 48 receiving yards and two touchdowns... Posted the most scrimmage yards in a game in his career with 184 yards... Recorded the most scrimmage yards in a single game at Tottenham Hotspur Stadium in NFL history

2022 (Jaguars)

- He saw action in all 17 regular season games with 12 starts and started both postseason games... In the regular season he tallied 220 rushing attempts for 1,125 yards and five touchdowns... His 1,125 rushing yards ranked ninth in the NFL and was the second-most rushing yards for a player who had under 250 attempts, trailing 49ers RB Christian McCaffrey (1,139 yards) by only 14 yards... He also recorded 35 receptions for 316 yards... In the postseason he recorded 30 rushing attempts for 171 yards and one touchdown and 4 receptions for 30 yards
- 1/14 vs. LAC: Started at running back and rushed for 109 yards on 20 attempts, marking the second-most rushing yards by a player in franchise history in their first career postseason game, trailing only Fred Taylor (162 yards)
- 12/22 at NYJ: Started at running back and rushed for 83 yards on 22 attempts... Became the fourth player in franchise history to rush for 1,000 yards in his first 15 games
- 11/6 vs. L.V.: Started at running back and rushed for 109 yards and two touchdowns on 28 attempts... Caught two passes for 17 yards... Etienne joined Fred Taylor (twice) as the only players in team history to record three consecutive games with at least 100 rushing yards and one TD
- 10/23 vs. NYG: Started at running back and rushed for 114 yards on 14 carries and one touchdown and caught one pass for five yards... Etienne Jr. also recorded a two-point conversion, which marked the first time the Jaguars scored eight points on their opening drive in franchise history (courtesy of Elias Sports)

2021 (Jaguars)

• Missed the 2021 season with a foot injury suffered on 8/14 against New Orleans in the preseason

COLLEGE

- Rushed 686 times for 4,952 yards with 70 rushing touchdowns and caught 102 passes for 1,155 yards and eight receiving TDs
- NCAA FBS record holder for most career games scoring a touchdown (46 of 55 career games) and is the ACC career record-holder for
 rushing yards (4,952), total touchdowns (78), rushing touchdowns (70) and points (468)
- Named ACC Offensive Player of the Year in 2018 and 2019
- Finished his career ranked No. 1 in ACC history in both rushing yards (4,952) and rushing touchdowns (70)
- Part of a senior class that helped Clemson to four ACC titles, four College Football Playoff berths, two national championship appearances and a national title, all while becoming the first FBS senior class since 2010 to go undefeated at home

- Father (Bobby Joe Evans) was the 1994-95 Texas Gatorade High School Player of the Year in basketball and played at Oklahoma (lettered 1996-98)
- Brother (Tay) played linebacker at OU during the 2015 and 2016 seasons
- Younger brother (Trevor) spent the last two seasons as a running back at the University of Florida, and now is spending the 2024 season at the University of Georgia



	TRAVIS ETIENNE JR.'S NFL REGULAR SEASON RUSHING/RECEIVING STATISTICS													
	RUSHING RECEIVING													
DATE	TEAM	GP	GS	NO.	YDS.	AVG.	LG	TD	NO.	YDS.	AVG.	LG	TD	
2021	Jaguars	0	0	0	0	0.0	0	0	0	0	0.0	0	0	
2022	Jaguars	17	12	220	1,125	5.1	62t	5	35	316	9.0	30	0	
2023	Jaguars	17	17	267	1,008	3.8	62t	11	58	476	8.2	56t	1	
NFL TO	TALS	34	29	487	2,133	4.4	62T	16	93	792	8.5	56T	1	

	TRAVIS ETIENNE JR.'S NFL POSTSEASON RUSHING/RECEIVING STATISTICS													
	RUSHING RECEIVING													
DATE TEAM GP GS NO. YDS. AVG. LG TD NO. YDS. AVG. LG													TD	
2022	Jaguars	2	2	30	171	5.7	25	1	4	30	7.5	12	0	
NFL TO	NFL TOTALS 2 2 30 171 5.7 25 1 4 30 7.5 12											0		

SINGLE-GAME HIGHS: RUSHING/RECEIVING

Rush Attempts	28 vs. Las Vegas Raiders, Nov 06, 2022	Receiving Yards	70 at Pittsburgh Steelers, Oct 29, 2023
	26 at Buffalo Bills, Oct 08, 2023		50 vs. Houston Texans, Sep 24, 2023
Rushing Yards	156 vs. Denver Broncos, Oct 30, 2022	Receiving Average	23.3 at Pittsburgh Steelers, Oct 29, 2023
	136 at Buffalo Bills, Oct 08, 2023		14.3 vs. Houston Texans, Oct 09, 2022
Rushing Average	12.0 at Houston Texans, Jan 01, 2023	Longest Receptions	56t at Pittsburgh Steelers, Oct 29, 2023
	8.6 at Indianapolis Colts, Oct 16, 2022		30 at Houston Texans, Jan 01, 2023
Longest Runs	62t vs. Carolina Panthers, Dec 31, 2023	Receiving TDs	1 at Pittsburgh Steelers, Oct 29, 2023
	62t at Houston Texans, Jan 01, 2023	All-Purpose Yards	184 at Buffalo Bills, Oct 08, 2023
Rushing TDs	2 vs. Carolina Panthers, Dec 31, 2023		162 vs. Denver Broncos, Oct 30, 2022
	2 at New Orleans Saints, Oct 19, 2023	Most TDs	2 vs. Carolina Panthers, Dec 31, 2023
	3 more at 2.		2 at New Orleans Saints, Oct 19, 2023
Receptions	5 at Tennessee Titans, Jan 07, 2024		3 more at 2.
	5 at Indianapolis Colts, Sep 10, 2023		

SINGLE-GAME HIGHS - POSTSEASON: RUSHING/RECEIVING

	SINGLE DAME HIGHS - PUS	ISEASUN. KUSHINO/ KEULI	AINO
Rush Attempts	20 vs. Los Angeles Chargers, Jan 14, 2023	Receiving Yards	18 at Kansas City Chiefs, Jan 21, 2023
	10 at Kansas City Chiefs, Jan 21, 2023		12 vs. Los Angeles Chargers, Jan 14, 2023
Rushing Yards	109 vs. Los Angeles Chargers, Jan 14, 2023	Receiving Average	6.0 at Kansas City Chiefs, Jan 21, 2023
	62 at Kansas City Chiefs, Jan 21, 2023	Longest Receptions	12 vs. Los Angeles Chargers, Jan 14, 2023
Rushing Average	6.2 at Kansas City Chiefs, Jan 21, 2023		9 at Kansas City Chiefs, Jan 21, 2023
	5.5 vs. Los Angeles Chargers, Jan 14, 2023	All-Purpose Yards	121 vs. Los Angeles Chargers, Jan 14, 2023
Longest Runs	25 vs. Los Angeles Chargers, Jan 14, 2023		80 at Kansas City Chiefs, Jan 21, 2023
	19 at Kansas City Chiefs, Jan 21, 2023	Most TDs	1 at Kansas City Chiefs, Jan 21, 2023
Rushing TDs	1 at Kansas City Chiefs, Jan 21, 2023		
Receptions	3 at Kansas City Chiefs, Jan 21, 2023		
	1 vs. Los Angeles Chargers, Jan 14, 2023		

100-YARD RUSHING GAMES (7): REGULAR SEASON

DATE	TEAM	ATT.	YDS.	AVG.	LG	TD
10/23/22	GIANTS	14	114	8.1	49	1
10/30/22	BRONCOS	24	156	6.5	49	1
11/06/22	RAIDERS	28	109	3.9	18	2
12/18/22	COWBOYS	19	103	5.4	16	0
01/01/23	at Texans	9	108	12.0	62t	1
10/08/23	at Bills	26	136	5.2	35t	2
12/31/23	PANTHERS	16	102	6.4	62t	2
		100-YARD I	RUSHING GAMES (1): POST	SEASON		
DATE	TEAM	ATT.	YDS.	AVG.	LG	TD
01/14/23	CHARGERS	20	109	5.5	25	0



2023 GAME-BY-GAME REGULAR-SEASON STATISTICS (JAGUARS)

				RUS	SHING				REC	EIVING				
DATE	OPPONENT	P/S	NO.	YDS.	AVG.	LG	TD	NO.	YDS.	AVG.	LG	TD	W/L	SCORE
09/10	at Colts	S	18	77	4.3	26t	1	5	27	5.4	10	0	W	31-21
09/17	Chiefs	S	12	40	3.3	9	0	2	2	1.0	3	0	L	9-17
09/24	Texans	S	19	88	4.6	16	0	4	50	12.5	18	0	L	17-37
10/01	Falcons	S	20	55	2.8	7	0	3	17	5.7	8	0	W	23-7
10/08	at Bills	S	26	136	5.2	35t	2	4	48	12.0	22	0	W	25-20
10/15	Colts	S	18	55	3.1	22t	2	3	28	9.3	13	0	W	37-20
10/19	at Saints	S	14	53	3.8	17t	2	3	24	8.0	15	0	W	31-24
10/29	at Steelers	S	24	79	3.3	13	0	3	70	23.3	56t	1	W	20-10
11/12	49ers	S	9	35	3.9	16	0	2	9	4.5	5	0	L	3-34
11/19	Titans	S	14	52	3.7	11	0	3	7	2.3	5	0	W	34-14
11/26	at Texans	S	20	56	2.8	20	0	4	30	7.5	12	0	W	24-21
12/04	Bengals	S	11	45	4.1	13	1	4	34	8.5	19	0	L	31-34+
12/10	at Browns	S	14	35	2.5	16	1	4	37	9.3	18	0	L	27-31
12/17	Ravens	S	10	31	3.1	7	0	4	28	7.0	13	0	L	7-23
12/24	at Buccaneers	S	6	12	2.0	4	0	3	19	6.3	11	0	L	12-30
12/31	Panthers	S	16	102	6.4	62t	2	2	16	8.0	8	0	W	26-0
01/07	at Titans	S	16	57	3.6	12	0	5	30	6.0	13	0	L	20-28
2023 TO	OTALS	17-17	267	1,008	3.8	62T	11	58	476	8.2	56T	1	9-8	

^{+ -} Overtime

				RU:	SHING				REC	EIVING					
DATE	OPPONENT	P/S	NO.	YDS.	AVG.	LG	TD	NO.	YDS.	AVG.	LG	TD	W/L	SCORE	
09/12	at Texans					IN.	JURED RE	SERVE					L	21-37	
09/19	Broncos					IN.	JURED RE	SERVE					L	13-23	
09/26	Cardinals					IN.	JURED RE	SERVE					L	19-31	
09/30	at Bengals					IN.	JURED RE	SERVE					L	21-24	
10/10	Titans					IN.	JURED RE	SERVE					L	19-37	
10/17	Dolphins					IN.	JURED RE	SERVE					W	23-20	
10/31	at Seahawks					IN.	JURED RE	SERVE					L	7-31	
11/07	Bills			INJURED RESERVE W 9-6											
11/14	at Colts					IN.	JURED RE	SERVE					L	17-23	
11/21	49ers					IN.	JURED RE	SERVE					L	10-30	
11/28	Falcons					IN.	JURED RE	SERVE					L	14-21	
12/05	at Rams					IN.	JURED RE	SERVE					L	7-37	
12/12	at Titans					IN.	JURED RE	SERVE					L	0-20	
12/19	Texans					IN.	JURED RE	SERVE					L	16-30	
12/26	at Jets					RE:	SERVE/CO	OVID-19					L	21-26	
01/02	at Patriots					IN.	JURED RE	SERVE					L	10-50	
01/09	Colts					IN.	JURED RE	SERVE					W	26-11	
2021 TO	DTALS	0-0	0	0	0.0	0	0	0	0	0.0	0	0	3-14		



LUKE FARRELL | 89

POSITION: TIGHT END
HT: 6-5 | WT: 250 | DOB: 10-14-1997
COLLEGE: OHIO STATE
HOMETOWN: PERRY, OHIO

ACQ: D5-'21 EXP: 4th YEAR





KEY TRANSACTIONS

• Originally selected by Jacksonville in the fifth round (145th overall) in the 2021 Draft

PRI

2023 (Jaguars)

- Saw action in all 17 regular season games with eight starts... He recorded 13 receptions for 155 yards
- 12/17 vs. BAL: Started at tight end and recorded one reception for 28 yards... Saw action on special teams
- 11/26 at HOU: Posted three receptions for 55 yards including a 42-yard reception... Saw action on special teams
- 11/19 vs. TEN: Recorded two receptions for 21 yards and saw action on special teams

2022 (Jaguars)

- Saw action in 15 regular season games with four starts and two postseason games... In the regular season he recorded seven receptions for 56 yards
- 1/7 vs. TEN: Saw action at tight end and on special teams and caught one pass for 11 yards
- 12/4 at DET: Saw action at tight end and on special teams... Caught one pass for 3 yards
- 11/6 vs. L.V.: Saw action at tight end and on special teams... Caught one pass for 15 yards

2021 (Jaguars)

- Finished his rookie campaign with four starts in 15 games played... Compiled seven receptions for 56 yards
- 9/30 at CIN: Started at tight end for the first time in his career... Recorded a 7-yard reception
- 9/19 vs DEN: Saw action on offense and special teams in home debut... Recorded a 6-yard catch, his first career reception
- 9/12 at HOU: Appeared on offense and special teams in NFL debut

COLLEGE

- Played in 44 games for the Buckeyes and started 32 times
- Collegiate totals include 34 career receptions for 380 yards, four touchdowns and an 11.2 yards per reception average
- In 2020, caught a touchdown in the College Football Playoff semifinal versus Clemson

- Farrell was an Associated Press All-State selection as a senior in 2015 after catching 33 passes for 446 yards at Perry High School
- The ninth tight end to be drafted in Jaguars history
- Graduated with his degree in human development and family studies
- Is the son of Kelly and Matt Farrell
- Has an older brother, Nolan, who attended Ohio State, and a sister, Celeste
- His favorite movie is The Big Lebowski

	LUKE FARRELL'S NFL REGULAR SEASON RUSHING/RECEIVING STATISTICS													
	RECEIVING RUSHING DATE TEAM GP GS NO. YDS. AVG. LG TD NO. YDS. AVG. LG TD													
DATE	TEAM	GP	GS	TD	NO.	YDS.	AVG.	LG	TD					
2021	Jaguars	15	4	7	56	8.0	21	0	0	0	0.0	0	0	
2022	Jaguars	17	0	4	40	10.0	15	0	0	0	0.0	0	0	
2023	Jaguars	17	8	13	155	11.9	42	0	0	0	0.0	0	0	
NFL TO	NFL TOTALS 49 12 24 251 10.5 42 0 0 0 0.0 0 0											0		

			LU	IKE FARRELL	'S NFL POST	SEASON RUS	HING/REC	EIVING ST	TATISTICS				
	RECEIVING RUSHING												
DATE	DATE TEAM GP GS NO. YDS. AVG. LG TD NO. YDS. AVG. LG												
2022	2022 Jaguars 2 0 0 0 0.0 0									0	0.0	0	0
NFL TO	NFL TOTALS 2 0 0 0 0.0 0 0 0 0.0 0											0	



SINGLE-GAME HIGHS: RECEIVING

Receptions 3 at Houston Texans, Nov 26, 2023

2 vs. Tennessee Titans, Nov 19, 2023

...1 more at 2.

Receiving Yards 55 at Houston Texans, Nov 26, 2023

28 vs. Baltimore Ravens, Dec 17, 2023

Receiving Average 18.3 at Houston Texans, Nov 26, 2023 **Longest Receptions** 42 at Houston Texans, Nov 26, 2023

28 vs. Baltimore Ravens, Dec 17, 2023

All-Purpose Yards

55 at Houston Texans, Nov 26, 2023

28 vs. Baltimore Ravens, Dec 17, 2023

Special Teams Tackles 1 at Tampa Bay Buccaneers, Dec 24, 2023

1 vs. Las Vegas Raiders, Nov 06, 2022

Miscellaneous Tackles 1 at Pittsburgh Steelers, Oct 29, 2023

				REC	EIVING				RUS	HING				
DATE	OPPONENT	P/S	NO.	YDS.	AVG.	LG	TD	NO.	YDS.	AVG.	LG	TD V	V/L	SCORE
09/10	at Colts	Р	0	0	0.0	0	0	0	0	0.0	0	0	W	31-21
09/17	Chiefs	Р	0	0	0.0	0	0	0	0	0.0	0	0	L	9-17
09/24	Texans	S	1	4	4.0	4	0	0	0	0.0	0	0	L	17-37
10/01	Falcons	Р	2	10	5.0	7	0	0	0	0.0	0	0	W	23-7
10/08	at Bills	S	1	16	16.0	16	0	0	0	0.0	0	0	W	25-20
10/15	Colts	S	0	0	0.0	0	0	0	0	0.0	0	0	W	37-20
10/19	at Saints	Р	0	0	0.0	0	0	0	0	0.0	0	0	W	31-24
10/29	at Steelers	S	1	5	5.0	5	0	0	0	0.0	0	0	W	20-10
11/12	49ers	S	0	0	0.0	0	0	0	0	0.0	0	0	L	3-34
11/19	Titans	Р	2	21	10.5	14	0	0	0	0.0	0	0	W	34-14
11/26	at Texans	Р	3	55	18.3	42	0	0	0	0.0	0	0	W	24-21
12/04	Bengals	Р	1	9	9.0	9	0	0	0	0.0	0	0	L	31-34+
12/10	at Browns	Р	0	0	0.0	0	0	0	0	0.0	0	0	L	27-31
12/17	Ravens	S	1	28	28.0	28	0	0	0	0.0	0	0	L	7-23
12/24	at Buccaneers	S	0	0	0.0	0	0	0	0	0.0	0	0	L	12-30
12/31	Panthers	S	1	7	7.0	7	0	0	0	0.0	0	0	W	26-0
01/07	at Titans	Р	0	0	0.0	0	0	0	0	0.0	0	0	L	20-28
2023 TO	OTALS	17-8	13	155	11.9	42	0	0	0	0.0	0	0	9-8	

^{+ -} Overtime



LUKE FORTNER 79

POSITION: OFFENSIVE LINEMAN
HT: 6-4 | WT: 307 | DOB: 5-15-1998
COLLEGE: KENTUCKY
HOMETOWN: SYLVANIA, OHIO
ACQ: D3-'22





KEY TRANSACTIONS

• Originally drafted by Jacksonville in the third round (65th overall) in the 2022 draft

EXP: 3rd YEAR

PRI

2023 (Jaguars)

- Started all 17 games this season... Only missed two offensive snaps this seasons
- 11/26 at HOU: Started at center and played all 76 offensive snaps and five snaps on special teams
- 10/8 at BUF: Started at center and played all 88 offensive snaps and three snaps on special teams
- 9/24 vs. HOU: Started at center and played all 73 offensive snaps and one play on special teams

2022 (Jaguars)

- Started all 17 regular season games and both postseason games... He did not miss an offensive snap in all 19 games he appeared in
- 1/21 at K.C.: Started at center and played all 61 offensive snaps and four special teams snaps
- 1/14 vs. LAC: Started at center during his first playoff appearance and played all 74 offensive snaps and three special teams snaps
- 9/25 at LAC: Started at center and played all 76 offensive snaps and six special teams snaps

COLLEGE

- Played in 55 career games with 36 consecutive starts
- Elected as a team captain in his sixth season and finished as a Campbell Trophy finalist
- In 2020, started in all 10 games he appeared in
- During his junior season in 2019, started 13 games at right guard
- In 2018 appeared in 11 of 13 games... Blocked for All-SEC and All-American running back, Benny Snell Jr., UK's all-time leading rusher and the first player in school history to rush for 1,000 yards in three straight seasons
- As a redshirt freshman in 2017, saw action in eight games

- Graduated from Kentucky in December of 2019 with a degree in mechanical engineering ... Completed his master's degree requirements in aerospace engineering and officially graduated in May of 2022
- Uncle, Don Svec, played football at Youngstown St.
- Along with other UK engineering students and a team of Toyota Manufacturing engineers, Fortner worked for months to help design, test
 and manufacture a specially-built push cart vehicle through a project called "Lift Them Up"... The push cart vehicle provided a Kentucky
 Children's Hospital patient the chance to both accompany the Wildcats on the Cat Walk and attend a game at Kroger Field
- His favorite athlete growing up was Cleveland Browns offensive lineman Joe Thomas

				LUKE FORTNER'S NFL REGULAR SEASON STATISTICS
DATE	TEAM	GP	GS	
2022	Jaguars	17	17	
2023	Jaguars	17	17	
NFL TO	TALS	34	34	
				LUKE FORTNER'S NFL POSTSEASON STATISTICS
DATE	TEAM	GP	GS	
2022	Jaguars	2	2	
NFL TO	TALS	2	2	



DATE	OPPONENT	P/S	W/L	SCORE
09/10	at Colts	S	W	31-21
09/17	Chiefs	S	L	9-17
09/24	Texans	S	L	17-37
10/01	Falcons	S	W	23-7
10/08	at Bills	S	W	25-20
10/15	Colts	S	W	37-20
10/19	at Saints	S	W	31-24
10/29	at Steelers	S	W	20-10
11/12	49ers	S	L	3-34
11/19	Titans	S	W	34-14
11/26	at Texans	S	W	24-21
12/04	Bengals	S	L	31-34+
12/10	at Browns	S	L	27-31
12/17	Ravens	S	L	7-23
12/24	at Buccaneers	S	L	12-30
12/31	Panthers	S	W	26-0
01/07	at Titans	S	L	20-28
2023 TO	DTALS	17-17	9-8	

^{+ -} Overtime



JAVON FOSTER | 62

POSITION: OFFENSIVE LINEMAN
HT: 6-5 | WT: 313 | DOB: 3-31-2000
COLLEGE: MISSOURI
HOMETOWN: DETROIT, MICH.
ACQ: D4-'24





KEY TRANSACTIONS

• Originally drafted by Jacksonville in the fourth round (114th overall) in the 2024 draft

EXP: R

COLLEGE

- During the 2023 season, he was named Third-Team All-America (AP), 2023 First-Team All-SEC (AP and Coaches), and was a Joe Moore Award Semifinalist
- Appeared in 49 games with 38-straight starts

PERSONAL

• Attended West Bloomfield High School

				JAVON FOSTER'S COLLEGE STATISTICS
DATE	TEAM	GP	GS	
2019	Missouri	2	0	
2020	Missouri	9	2	
2021	Missouri	13	13	
2022	Missouri	12	12	
2023	Missouri	13	13	
TOTALS	5	49	40	

COLLEGE 2023 GAME-BY-GAME STATISTICS (MISSOURI)

DATE	OPPONENT	P/S	W/L	SCORE
08/31	South Dakota	S	W	35-10
09/09	Middle Tenn.	S	W	23-19
09/16	Kansas St.	S	W	30-27
09/23	Memphis	S	W	34-27
09/30	at Vanderbilt	S	W	38-21
10/07	LSU	S	L	39-49
10/14	at Kentucky	S	W	38-21
10/21	South Carolina	S	W	34-12
11/04	at Georgia	S	L	21-30
11/11	Tennessee	S	W	36-7
11/18	Florida	S	W	33-31
11/24	at Arkansas	S	W	48-14
12/29	at Ohio St.	S	W	14-3
2023 TO	TALS	13-13	11-2	



DAVON HAMILTON | 52

POSITION: DEFENSIVE TACKLE
HT: 6-4 | WT: 335 | DOB: 2-1-1997
COLLEGE: OHIO STATE
HOMETOWN: PICKERINGTON, OHIO
ACQ: D3-'20
EXP: 5th YEAR



KEY TRANSACTIONS

• Originally selected by Jacksonville in the third round (73rd overall) of the 2020 draft

PRI

2023 (Jaguars)

- Saw action in eight games (two starts) after opening the season on injured reserve... Recorded 12 tackles (seven solo), including one for loss
- 1/7 at TEN: Recorded a season-high four total tackles (three solo) and saw action on special teams
- 12/24 at T.B.: Posted three solo tackles and one tackle for loss

2022 (Jaguars)

- Saw action in all 17 regular season games with 14 starts and started both postseason games... In the regular season he posted 56 tackles (27 solo), five tackles for loss, 2.5 sacks and one pass defensed... In the postseason he posted eight tackles (three solo), two passes defensed, one tackle for loss, and one guarterback hit
- 1/21 at K.C.: Started at defensive tackle and posted five tackles (three solo), including one tackle for loss, one QB hit, and one pass defensed
- 12/22 at NYJ: Started at defensive tackle and recorded four tackles (two solo) and 1.0 sack
- 11/27 vs. BAL: Saw action on defense and on special teams and recorded three tackles (one solo) including one tackle for loss, 1.0 sack, one forced fumble, and one fumble recovery

2021 (Jaguars)

- Finished the season with 46 total tackles (26 solo) including two tackles for loss and two passes defensed in 16 games (eight starts)
- 12/19 vs. HOU: Started at defensive tackle and recorded three solo tackles, including one tackle for loss, and one pass defensed
- 10/10 vs. TEN: Started at defensive tackle and tied for a team-high seven total tackles (five solo) and one pass defensed

2020 (Jaguars)

- Saw action in 11 games during his rookie campaign, starting five, and totaled 30 tackles (14 solo), 1.0 sack, one fumble recovery, one pass defensed and one tackle for loss... Placed on injured reserve on Dec. 5 with a knee injury
- 10/4 at CIN: Saw action at defensive tackle and collected a career-high five tackles
- 10/25 at LAC: Started at defensive end and posted a career-high eight tackles, including one tackle for loss, and two quarterback hits

COLLEGE

- Played in 54 games with 17 starts during four seasons at Ohio State, accumulating 21 tackles for loss and 7.0 sacks
- Competed at the 2020 Senior Bowl
- Posted 33 reps on the bench press at the 2020 Combine, the most of any defensive lineman

- In July 2024, participated on a mission trip to Zimbabwe
- Named First-Team Associated Press All-State in 2014 after a 67-tackle, 13-tackle-for-loss season while helping Pickerington to an 11-1 record and into the second round of the state playoffs
- Named the Ohio Capital Conference's Ohio Division Player of the Year and Division I Central District Player of the Year as a senior
- Son of Sabrina and Damian Hamilton
- He and his wife Julia have one child, Ace
- Younger brother, Ty, is a senior at Ohio State
- Has two dogs- Charlie and Woods



				DAV	ON H	AMI	LTON'S	S NFL	REGL	ILAR S	EASON	DEF	ENSIV	E ST	ATIS	TICS											
	TACKLES INTERCEPTIONS O. FUMB ST MISI															SC											
DATE	TEAM	GP	GS	TK	S	Α	TFL	YDS	SK	YDS	QBH	NO	YDS	LG	TD	PD	FF	FR	TD	YDS	ΤK	S	Α	FF	FR	S	Α
2020	Jaguars	11	6	30	14	16	2	11	1.0	10.0	5	0	0	0	0	1	0	1	0	0	0	0	0	0	0	0	0
2021	Jaguars	16	8	46	26	20	2	13	1.0	12.0	2	0	0	0	0	2	0	1	0	0	0	0	0	0	0	0	0
2022	Jaguars	17	14	56	27	29	5	10	2.5	7.0	6	0	0	0	0	1	1	1	0	0	0	0	0	0	0	0	0
2023	Jaguars	8	2	12	7	5	1	4	0.0	0.0	0	0	0	0	0	0	0	0	0	0	0	0	0	0	0	0	0
NFL TO	TALS	52	74	70	10	38	4.5	29.0	13	0	0	0	0	4	1	3	0	0	0	0	0	0	0	0	0		

					AVI	JN I	HAMIL	.TON'S	NFL	POSTS	SEASOI	DE	ENSIV	E ST	ATIS	TICS											
							T/	ACKLE	S				NTERC	EPT	IONS	3		0. F	UMB	}			ST			MIS	SC
DATE	TEAM	GP	GS	TK	S	Α	TFL	YDS	SK	YDS	QBH	Ы	YDS	Ŋ	TD	PD	FF	FR	TD	YDS	TK	S	Α	FF	FR	S	Α
2022	Jaguars	2	2	8	3	5	1	3	0.0	0.0	1	0	0	0	0	2	0	0	0	0	0	0	0	0	0	0	0
NFL TO	TALS	2	2	8	3	5	1	3	0.0	0.0	1	0	0	0	0	2	0	0	0	0	0	0	0	0	0	0	0

SINGLE-GAME HIGHS: DEFENSIVE

Total Tackles 8 at Los Angeles Chargers, Oct 25, 2020 Forced Fumbles 1 vs. Baltimore Ravens, Nov 27, 2022

7 vs. New York Giants, Oct 23, 2022 Fumble Recoveries 1 vs. Indianapolis Colts, Jan 09, 2022

...1 more at 7. 1 vs. Houston Texans, Nov 08, 2020

Solo Tackles 4 at New England Patriots, Jan 02, 2022 Tackles For Loss 1 at New York Jets, Dec 22, 2022

4 vs. Tennessee Titans, Oct 10, 2021 1 vs. Baltimore Ravens, Nov 27, 2022

...7 more at 1.

Sacks 1.0 at New York Jets, Dec 22, 2022

1.0 vs. Baltimore Ravens, Nov 27, 2022

...2 more at 1.0.

Passes Defensed 1 vs. Dallas Cowboys, Dec 18, 2022

1 vs. Houston Texans, Dec 19, 2021

...2 more at 1.

SINGLE-GAME HIGHS - POSTSEASON: DEFENSIVE

Total Tackles 5 at Kansas City Chiefs, Jan 21, 2023 Passes Defensed 1 vs. Los Angeles Chargers, Jan 14, 2023

3 vs. Los Angeles Chargers, Jan 14, 2023 **Tackles For Loss** 1 at Kansas City Chiefs, Jan 21, 2023

Solo Tackles 3 at Kansas City Chiefs, Jan 21, 2023

2023 GAME-BY-GAME REGULAR-SEASON STATISTICS (JAGUARS)

						T	ACKL	ES			11	ITERC	EPTI	ONS			0. Fl	JMB				ST			MIS	С		
DATE	OPPONENT	P/S	TK	S	Α	SK	YDS	TFL	YDS	QBH	NO	YDS	LG	TD	PD	FF	FR	TD '	YDS	TK	S	Α	FF	FR	S	Α	W/L	SCORE
09/10	at Colts											INJUF	RED I	RESE	RVE	Ε											W	31-21
09/17	Chiefs											INJUF	RED I	RESE	RVE	Ε											L	9-17
09/24	Texans											INJUF	RED I	RESE	RVE	Ε											L	17-37
10/01	Falcons											INJUF	RED I	RESE	RVE	Ε											W	23-7
10/08	at Bills											INJUF	RED I	RESE	RVE	Ε											W	25-20
10/15	Colts								INJ	IURED	RES	ERVE -	- DES	SIGN	ATE	D FC	R R	ETUR	N								W	37-20
10/19	at Saints								INJ	URED	RES	ERVE ·	DES	SIGN	ATE	D FC	R RI	ETUR	N								W	31-24
10/29	at Steelers	Р	() (0	0.0	0.0	0	0	0	0	0	0	0	0	0	0	0	0	0	0	0	0	0	0	0	W	20-10
11/12	49ers	Р	1	C	1	0.0	0.0	0	0	0	0	0	0	0	0	0	0	0	0	0	0	0	0	0	0	0	L	3-34
11/19	Titans											ON IN	IACT	IVE I	LIST												W	34-14
11/26	at Texans											ON IN	IACT	IVE I	LIST												W	24-21
12/04	Bengals	Р	1	(1	0.0	0.0	0	0	0	0	0	0	0	0	0	0	0	0	0	0	0	0	0	0	0	L	31-34+
12/10	at Browns	S	() (0	0.0	0.0	0	0	0	0	0	0	0	0	0	0	0	0	0	0	0	0	0	0	0	L	27-31
12/17	Ravens	S	3	3 1	2	0.0	0.0	0	0	0	0	0	0	0	0	0	0	0	0	0	0	0	0	0	0	0	L	7-23
12/24	at Buccaneers	Р	3	3	0	0.0	0.0	1	4	0	0	0	0	0	0	0	0	0	0	0	0	0	0	0	0	0	L	12-30
12/31	Panthers	Р	() (0	0.0	0.0	0	0	0	0	0	0	0	0	0	0	0	0	0	0	0	0	0	0	0	W	26-0
01/07	at Titans	Р	4	1 3	1	0.0	0.0	0	0	0	0	0	0	0	0	0	0	0	0	0	0	0	0	0	0	0	L	20-28
2023 TO	OTALS	8-2	12	7	5	0.0	0.0	1	4	0	0	0	0	0	0	0	0	0	0	0	0	0	0	0	0	0	9-8	

+ - Overtime



ANTON HARRISON 77

POSITION: OFFENSIVE LINEMAN HT: 6-4 | WT: 315 | DOB: 2-2-2002 COLLEGE: OKLAHOMA HOMETOWN: WASHINGTON, D.C. ACQ: D1-'23



Ayee_Tonn



ayeetonn

KEY TRANSACTIONS

• Originally drafted by Jacksonville in the first round (27th overall) of the 2023 Draft

EXP: 2nd YEAR

PRO

2023 (Jaguars)

- Started all 17 games at right tackle
- 12/10 at CLE: Started at right tackle and played all 76 offensive snaps and three snaps on special teams
- 11/26 at HOU: Started at right tackle and played all 76 offensive snaps and five snaps on special teams
- 10/8 at BUF: Started at right tackle and played all 88 offensive snaps and three snaps on special teams

COLLEGE

- Played in 34 career games and made 24 starts in three seasons
- Started 23 games at left tackle and one game at right tackle
- Named to the All-Big 12 First Team by the league's coaches and AP in 2022
- In 2022, allowed just one sack and no QB hits in 447 pass-blocking plays

PERSONAL

- Was the No. 3 recruit in the Washington, D.C., area by Rivals, No. 4 by ESPN and No. 5 by 247Sports coming out of high school
- Was a dual athlete at Archbishop Carroll Catholic High School and was offered to play both basketball and football at the University of Maryland before deciding to commit to the University of Oklahoma
- Son of Andre Harrison and Crystal Wiley... Has two brothers Donte Harrison and Mehki Moore
- Majored in human relations
- Passionate about his controversial food takes stating that pineapples do not go on pizza and sugar belongs on spaghetti

)	ANTON HARRISON'S NFL REGULAR SEASON STATISTICS
DATE	TEAM	GP	GS	
2023	Jaguars	17	17	
NFL TO	TALS	17	17	

2023 GAME-BY-GAME REGULAR-SEASON STATISTICS (JAGUARS)

DATE	OPPONENT	P/S	W/L	S
09/10	at Colts	S	W	3
09/17	Chiefs	S	L	9
09/24	Texans	S	L	1
10/01	Falcons	S	W	2
10/08	at Bills	S	W	2
10/15	Colts	S	W	3'
10/19	at Saints	S	W	3
10/29	at Steelers	S	W	21
11/12	49ers	S	L	3
11/19	Titans	S	W	34
11/26	at Texans	S	W	2
12/04	Bengals	S	L	31
12/10	at Browns	S	L	2'
12/17	Ravens	S	L	7
12/24	at Buccaneers	S	L	12
12/31	Panthers	S	W	2
01/07	at Titans	S	L	2
2023 TC	TALS	17-17	9-8	

+ - Overtime





JOSH HINES-ALLEN 41

POSITION: DEFENSIVE END
HT: 6-5 | WT: 255 | DOB: 7-13-1997
COLLEGE: KENTUCKY
HOMETOWN: MONTCLAIR, N.J.
ACQ: D1-'19
EXP: 6th YEAR





KEY TRANSACTIONS

- Originally drafted by Jacksonville in the first round (7th overall) in the 2019 draft
- Resigned with Jacksonville on 4/10/24

PRO

2023 (Jaguars)

- Started all 17 games and finished the season with 66 tackles (43 solo), 33 quarterback hits, 17.5 sacks, 17 tackles for loss, two forced fumbles, one interception and one pass defensed
- His 17.5 sacks were a single-season franchise record and tied for second-most in the NFL
- Surpassed DL Yannick Ngakoue for second place in franchise history with 45.0 sacks
- Became the second player since 1982 to record four games with at least 2.5 sacks within a season, joining Pro Football Hall of Famer Lawrence Taylor (four games in 1986)
- Voted to his second Pro Bowl
- 12/31 vs. CAR: Started at outside linebacker and posted six total tackles (five solo), four passes defensed and 3.0 sacks... Marked his third time recording at least 3.0 sacks in a single game, the most in franchise history
- 10/1 vs. ATL: Recorded 3.0 sacks for the second time this season... Posted one forced fumble... Set the record for most sacks by a Jaguars player in the first four games of a season in franchise history
- 9/10 at IND: Posted 3.0 sacks, recording the second-most single-game sacks by a Jaguars player in Week 1... Set a single-game career high in sacks with 3.0... Recorded 10 total tackles (eight solo)

2022 (Jaguars)

- Voted a team captain for the 2022 season
- Started all 17 regular season games and both postseason games... In the regular season, he posted 58 tackles (36 solo), 11 tackles for loss, 7.0 sacks, four forced fumbles and two fumble recoveries, one leading to a 38-yard return for a touchdown... In the postseason, he started both games and posted 11 tackles (four solo), 1.0 sack, and one tackle for loss
- 1/7 vs. TEN: Started at outside linebacker and posted six tackles (four solo), including one tackle for loss, 1.0 sack, two QB hits, one forced fumble, and one fumble recovery that was returned 38 yards for his first career touchdown... His 38-yard touchdown return was the Jaguars longest fumble recovery for a touchdown since LB Telvin Smith returned a fumble for a 50-yard touchdown against the Steelers in the Divisional Round on 1/14/2018
- 9/25 at LAC: Recorded a career-high eight QB pressures in the game, according to NextGen Stats, bringing his season total to 15
- 9/18 vs. IND: Recorded 2.0 sacks, marking his second consecutive home game with at least 2.0 sacks... Hines-Allen forced a fumble for the second consecutive week, joining DE Yannick Ngakoue and DE Andre Branch as the only players to record two forced fumbles through the first two weeks of a season

2021 (Jaguars)

- Voted a team captain for the 2021 season
- 1/9 vs. IND: Sacked QB Carson Wentz twice in the first half, marking the fourth multi-sack game of his career... Finished the game with four total tackles (three solo), including 2.0 sacks
- 11/7 vs. BUF: Finished the game with a career-high eight tackles, including two tackles for loss and 1.0 sack... Hines-Allen also recorded the first INT of his career, becoming the second defensive lineman in franchise history to post at least 1.0 sack, one INT and one fumble recovery in a single game (DE Tony Brackens)... Hines-Allen is the only player in the NFL over the last three seasons (2019-21) to accomplish the feat... Prior to his name change, Hines-Allen sacked Bills QB Josh Allen, marking the first time a player sacked a QB with the same first and last name in NFL history
- 9/12 at HOU: Started at outside linebacker and recorded five total tackles, including 1.0 sack, and two QB hits... With his sack, Hines-Allen joined DE Yannick Ngakoue and DE Tony Brackens as the only players in franchise history to tally at least 14.0 sacks in their first 25 career games

2020 (Jaguars)

- Saw action in eight games, making seven starts
- Tallied 13 tackles (seven solo), 2.5 sacks, two tackles for loss and one pass defensed
- Named team captain as voted on by his teammates
- Placed on injured reserve on Nov. 24 with a knee injury
- 9/24 vs. MIA: Started at defensive end and tallied two solo tackles, including his first sack of the season
- 11/8 vs. HOU: Started at defensive end and made four tackles, including a half-sack



2019 (Jaguars)

- Appeared in all 16 games, making four starts, during his rookie campaign
- Became the seventh player in franchise history to compile double-digit sacks in a season
- Amassed 44 tackles (31 solo), 11 tackles for loss, 10.5 sacks and two forced fumbles
- Finished the year second on the team with 11 tackles for loss... His 10.5 sacks recorded in 2019 led all NFL rookies and were the most by a rookie in franchise history
- One of five NFL players over the last 10 seasons to post at least 10.0 sacks and multiple forced fumbles in their rookie seasons
- Became the first rookie in Jaguars history to make the Pro Bowl
- 10/13 vs. N.O.: Notched two tackles and 1.0 sack, becoming the third player in franchise history to post at least 4.0 sacks through six career games, joining DE Yannick Ngakoue and former DT John Henderson
- 10/27 vs. NYJ: Saw action at DE, amassing 2.0 sacks, one tackle for loss and a forced fumble... Became the first Jaguars rookie since DE Yannick Ngakoue in 2016 to post at least 1.0 sack in four straight games
- 12/15 at OAK: Saw action at DE and tallied three tackles (two solo), including 1.0 sack, his 10th of the season

COLLEGE

- Did not miss a game during his four-year career with the Wildcats, playing in all 51 games with 35 starts
- Career totals include 220 tackles, 31.5 sacks, 11 forced fumbles, eight passes defensed and two fumble recoveries
- Named SEC Defensive Player of the Year, earned consensus First-Team All American honors and was honored with the Bronco Nagurski Award, presented to the nation's top defensive player, as a senior in 2018
- Allen's 17.0 sacks in 2018 were the most by an SEC player in a single season since the NCAA started official sack records in 2000, finishing the season ranked second nationally in sacks (17.0), fourth in forced fumbles (five) and sixth in tackles for loss (21.5)

- He and his wife, Kaitlyn, have two sons, Wesley and Julian, and one daughter, Vanessa
- . Son of Kim Allen and Robert Allen
- Josh's sister, Myisha Hines-Allen, played collegiate basketball at Louisville and is currently a forward for the Washington Mystics, the 2019 WNBA champions
- Uncle, Gregory Hines, played college basketball at Hampton and went on to a 12-year pro career
- Majored in communications
- Changed his last name to Hines-Allen as a tribute to Joshua's maternal side of the family and the other relatives who have worn 'Hines' and 'Hines-Allen' on their jerseys, prior to the start of the 2024 season
- Attended the 2023 UK Player Tour with WR Jamal Agnew, LB Devin Lloyd, and six other players from different teams around the league
- In June of 2022, traveled to England to participate in An Evening With Jaguars Stars as a player panelist with Jaguars' fans in London and Manchester

				JOSH	HINE	S-A	LEN'S	S NFL	REGUI	LAR SE	ASON I	DEFE	NSIVE	STA	TIST	ICS											
							ΤA	CKLE	S			II	ITERC	EPT	IONS	3		0. F	UME	3		Ę	ST			MIS	SC.
DATE	TEAM	GP	GS	TK	S	Α	TFL	YDS	SK	YDS	QBH	NO	YDS	LG	TD	PD	FF	FR	TD	YDS	ΤK	S	Α	FF	FR	S	Α
2019	Jaguars	16	4	44	31	13	11	77	10.5	74.0	23	0	0	0	0	0	2	0	0	0	0	0	0	0	0	0	0
2020	Jaguars	8	7	13	7	6	2	9	2.5	7.0	11	0	0	0	0	1	0	0	0	0	0	0	0	0	0	0	0
2021	Jaguars	16	15	71	46	25	12	81	7.5	70.0	14	1	11	11	0	4	1	1	0	0	0	0	0	0	0	0	0
2022	Jaguars	17	17	58	36	22	11	46	7.0	45.0	22	0	0	0	0	2	4	2	1	38	0	0	0	0	0	0	0
2023	Jaguars	17	17	66	43	23	17	109	17.5	126.5	33	1	8	8	0	1	2	0	0	0	0	0	0	0	0	0	0
NFL TO	TALS	74	60	252	163	89	53	322	45.0	322.5	103	2	19	11	0	8	9	3	1	38	0	0	0	0	0	0	0

				ال	lk)¦	ill	NES-A	LLENE	S NFL	PUST	SEVEL	N DE	ENSI	VE S	All	XIIIX											
							T/	ACKLE	S				NTERO	EPT	ONS	;		0. F	UME	3			ST			MI:	SC
DATE	TEAM	GP	GS	TK	S	Α	TFL	YDS	SK	YDS	QBH	NO	YDS	LG	TD	PD	FF	FR	TD	YDS	TK	S	Α	FF	FR	S	Α
2022	Jaguars	2	2	11	4	7	1	6	1.0	6.0	4	0	0	0	0	0	0	0	0	0	0	0	0	0	0	0	0
NFL TO	TALS	2	2	11	4	7	1	6	1.0	6.0	4	0	0	0	0	0	0	0	0	0	0	0	0	0	0	0	0

SINGLE-GAME HIGHS: DEFENSIVE

Total Tackles 10 at Indianapolis Colts, Sep 10, 2023 **Fumble Recoveries** 1 vs. Tennessee Titans, Jan 07, 2023

10 vs. San Francisco 49ers, Nov 21, 2021 1 at Tennessee Titans, Dec 11, 2022

8 vs. Buffalo Bills, Nov 07, 2021 ...1 more at 1.

7 at Indianapolis Colts, Sep 10, 2023 **Tackles For Loss** 4 at Seattle Seahawks, Oct 31, 2021

3.0 vs. Carolina Panthers, Dec 31, 2023 3 vs. Carolina Panthers, Dec 31, 2023

3.0 vs. Atlanta Falcons, Oct 01, 2023 ...1 more at 3.

...1 more at 3.0. Interceptions 1 vs. Cincinnati Bengals, Dec 04, 2023

Passes Defensed 1 vs. Cincinnati Bengals, Dec 04, 2023 1 vs. Buffalo Bills, Nov 07, 2021

1 at Detroit Lions, Dec 04, 2022 Interception Return Yards 11 vs. Buffalo Bills, Nov 07, 2021

...6 more at 1. 8 vs. Cincinnati Bengals, Dec 04, 2023

1 vs. Indianapolis Colts, Oct 15, 2023 Longest Opp Fumble Return 1 at Tennessee Titans, Dec 11, 2022 1 vs. Atlanta Falcons, Oct 01, 2023

...7 more at 1.

SINGLE-GAME HIGHS - POSTSEASON: DEFENSIVE

Total Tackles 8 vs. Los Angeles Chargers, Jan 14, 2023 Sacks 1.0 vs. Los Angeles Chargers, Jan 14, 2023

3 at Kansas City Chiefs, Jan 21, 2023 **Tackles For Loss** 1 vs. Los Angeles Chargers, Jan 14, 2023

Solo Tackles 3 vs. Los Angeles Chargers, Jan 14, 2023

2023 GAME-BY-GAME REGULAR-SEASON STATISTICS (JAGUARS)

						TA	CKLES				IN	TERC	EPT	IONS			0. F	UMB	}		S	T			MIS	C		
DATE	OPPONENT	P/S	TK	S	Α	SK	YDS	TFL	YDS	QBH	NO	YDS	LG	TD	PD	FF	FR	TD	YDS	TK	S	A F	FF	R	S	Α	W/L	SCORE
09/10	at Colts	S	10	7	3	3.0	3.0	3	6	2	0	0	0	0	0	0	0	0	0	0	0)	0	0	0	0	W	31-21
09/17	Chiefs	S	1	1	0	0.0	0.0	0	0	1	0	0	0	0	0	0	0	0	0	0	0)	0	0	0	0	L	9-17
09/24	Texans	S	2	0	2	0.0	0.0	0	0	3	0	0	0	0	0	0	0	0	0	0	0)	0	0	0	0	L	17-37
10/01	Falcons	S	3	3	0	3.0	31.0	2	22	3	0	0	0	0	0	1	0	0	0	0	0)	0	0	0	0	W	23-7
10/08	at Bills	S	1	1	0	0.0	0.0	0	0	0	0	0	0	0	0	0	0	0	0	0	0)	0	0	0	0	W	25-20
10/15	Colts	S	4	3	1	1.0	6.0	1	4	2	0	0	0	0	0	1	0	0	0	0	0)	0	0	0	0	W	37-20
10/19	at Saints	S	2	1	1	0.0	0.0	0	0	3	0	0	0	0	0	0	0	0	0	0	0)	0	0	0	0	W	31-24
10/29	at Steelers	S	5	3	2	2.0	15.0	2	15	2	0	0	0	0	0	0	0	0	0	0	0)	0	0	0	0	W	20-10
11/12	49ers	S	3	2	1	0.0	0.0	0	0	1	0	0	0	0	0	0	0	0	0	0	0)	0	0	0	0	L	3-34
11/19	Titans	S	2	0	2	0.5	3.5	0	0	1	0	0	0	0	0	0	0	0	0	0	0)	0	0	0	0	W	34-14
11/26	at Texans	S	5	4	1	2.5	31.5	2	27	4	0	0	0	0	0	0	0	0	0	0	0)	0	0	0	0	W	24-21
12/04	Bengals	S	7	3	4	1.5	9.5	1	7	2	1	8	8	0	1	0	0	0	0	0	0)	0	0	0	0	L	31-34+
12/10	at Browns	S	5	5	0	0.0	0.0	2	1	0	0	0	0	0	0	0	0	0	0	0	0)	0	0	0	0	L	27-31
12/17	Ravens	S	4	2	2	0.0	0.0	0	0	2	0	0	0	0	0	0	0	0	0	0	0)	0	0	0	0	L	7-23
12/24	at Buccaneers	S	1	1	0	0.0	0.0	0	0	1	0	0	0	0	0	0	0	0	0	0	0)	0	0	0	0	L	12-30
12/31	Panthers	S	6	5	1	3.0	21.0	3	21	4	0	0	0	0	0	0	0	0	0	0	0)	0	0	0	0	W	26-0
01/07	at Titans	S	5	2	3	1.0	6.0	1	6	2	0	0	0	0	0	0	0	0	0	0	0)	0	0	0	0	L	20-28
2023 TO	TALS	17-17	66	43	23	17.5	126.5	17	109	33	1	8	8	0	1	2	0	0	0	0	0)	0	0	0	0	9-8	

+ - Overtime

Solo Tackles

Forced Fumbles

Sacks



COOPER HODGES | 75

POSITION: OFFENSIVE LINEMAN
HT: 6-4 | WT: 305 | DOB: 7-13-2000
COLLEGE: APPALACHIAN STATE
HOMETOWN: GLEN ST. MARY, FLA.
ACQ: D7-'23
EXP: 2nd YEAR



KEY TRANSACTIONS

• Originally drafted by Jacksonville in the seventh round (226th overall) of the 2023 Draft

PRO

2023 (Jaguars)

• Spent the 2023 season on the injured reserve list

COLLEGE

- A four-time All-Sun Belt selection including a two-time First-Team selection
- Appeared in 51 games and allowed just 7.0 sacks in 1,668 pass-blocking snaps
- Was invited to the NFLPA Collegiate Bowl

PERSONAL


- Played on the first Baker County High School team in history to reach the state championship
- Grew up just 30 miles west of Jacksonville
- Favorite country music singer is Tyler Childers

				COOPER HODGES' NFL REGULAR SEASON STATISTICS
DATE	TEAM	GP	GS	
2023	Jaguars	0	0	
NFL TO	TALS	0	0	

DATE	OPPONENT	P/S		W/L	SCORE
09/10	at Colts		INJURED RESERVE	W	31-21
09/17	Chiefs		INJURED RESERVE	L	9-17
09/24	Texans		INJURED RESERVE	L	17-37
10/01	Falcons		INJURED RESERVE	W	23-7
10/08	at Bills		INJURED RESERVE	W	25-20
10/15	Colts		INJURED RESERVE	W	37-20
10/19	at Saints		INJURED RESERVE	W	31-24
10/29	at Steelers		INJURED RESERVE	W	20-10
11/12	49ers		INJURED RESERVE	L	3-34
11/19	Titans		INJURED RESERVE	W	34-14
11/26	at Texans		INJURED RESERVE	W	24-21
12/04	Bengals		INJURED RESERVE	L	31-34+
12/10	at Browns		INJURED RESERVE	L	27-31
12/17	Ravens		INJURED RESERVE	L	7-23
12/24	at Buccaneers		INJURED RESERVE	L	12-30
12/31	Panthers		INJURED RESERVE	W	26-0
01/07	at Titans		INJURED RESERVE	L	20-28
2023 TO	OTALS	0-0		9-8	

^{+ -} Overtime





JORDAN JEFFERSON | 98

POSITION: DEFENSIVE TACKLE
HT: 6-2 | WT: 316 | DOB: 9-24-2001
COLLEGE: LSU
HOMETOWN: NAVARRE, FLA.
ACQ: D4-'24
EXP: R





KEY TRANSACTIONS

• Originally drafted by Jacksonville in the fourth round (116th overall) in the 2024 draft

COLLEGE

- Was awarded 2022 Academic All-Big 12 and 2021 Academic All-Big 12
- Played in 13 games (six starts) for LSU after appearing in 42 games (17 starts) for West Virginia from 2019-22
- Finished his college career with 90 tackles, 21.5 tackles for loss and 6.0 sacks

PERSONAL

- Played high school football at Navarre in Navarre, Fla.
- Father, AJ Jefferson, played college football at Alcorn State

					10	RDA	N JEFI	ERSO	N'S C	OLLEG	E DEF	NSIN	E ST/	ATISI	IICS												
							TA	CKLES				١١	ITERO	EPT	ION:	S		0. F	UME	}			ST			MIS	SC
DATE	TEAM	GP	GS	ΤK	S	Α	TFL	YDS	SK	YDS	QBH	NO	YDS	LG	TD	PD	FF	FR	TD	YDS	TK	S	Α	FF	FR	S	Α
2019	West Virginia	11	1	5	3	2	1.0	1.0	0.0	0.0	0	0	0	0	0	1	0	0	0	0	0	0	0	0	0	0	0
2020	West Virginia	6	0	1	0	1	0.0	0.0	0.0	0.0	0	0	0	0	0	0	0	0	0	0	0	0	0	0	0	0	0
2021	West Virginia	13	4	17	7	10	4.0	9.0	0.5	3.0	1	0	0	0	0	1	0	0	0	0	0	0	0	0	0	0	0
2022	West Virginia	12	12	31	13	18	9.5	28.0	3.0	17.0	0	0	0	0	0	5	0	0	0	0	0	0	0	0	0	0	0
2023	LSU	13	6	36	13	23	7.0	24.0	2.5	15.0	0	0	0	0	0	1	1	0	0	0	0	0	0	0	0	0	0
TOTALS	5	55	23	90	36	54	21.5	62.0	6.0	35.0	1	0	0	0	0	8	1	0	0	0	0	0	0	0	0	0	0

COLLEGE 2023 GAME-BY-GAME STATISTICS (LSU)

						TΑ	CKLE	S			IN	ITERCI	₽T	IONS	5		0. F	UME	3		S	Т			MIS	С		
DATE	OPPONENT	P/S	TK	S	Α	SK	YDS	TFL	YDS	QBH	NO	YDS	LG	TD	PD	FF	FR	TD	YDS	ΤK	S	A F	FI	FR	S	Α	W/L	SCORE
09/03	at Florida St.	Р	2	1	1	0.0	0.0	1.0	4.0	0	0	0	0	0	0	0	0	0	0	0	0	0	0	0	0	0	W	45-24
09/09	Grambling	Р	3	1	2	1.0	1.0	1.0	1.0	0	0	0	0	0	0	0	0	0	0	0	0	0	0	0	0	0	W	72-10
09/16	at Mississippi St.	Р	1	0	1	0.0	0.0	0.0	0.0	0	0	0	0	0	0	0	0	0	0	0	0	0	0	0	0	0	W	41-14
09/23	Arkansas	Р	3	0	3	0.0	0.0	0.5	2.0	0	0	0	0	0	0	0	0	0	0	0	0	0	0	0	0	0	W	34-31
09/30	at Ole Miss	Р	1	0	1	0.0	0.0	0.0	0.0	0	0	0	0	0	0	0	0	0	0	0	0	0	0	0	0	0	L	49-55
10/07	at Missouri	Р	1	1	0	0.0	0.0	1.0	1.0	0	0	0	0	0	0	0	0	0	0	0	0	0	0	0	0	0	W	49-39
10/14	Auburn	Р	4	0	4	0.0	0.0	0.0	0.0	0	0	0	0	0	1	0	0	0	0	0	0	0	0	0	0	0	W	48-18
10/21	Army West Point	S	6	3	3	0.0	0.0	1.0	1.0	0	0	0	0	0	0	0	0	0	0	0	0	0	0	0	0	0	W	62-0
11/04	at Alabama	S	1	0	1	0.0	0.0	0.0	0.0	0	0	0	0	0	0	0	0	0	0	0	0	0	0	0	0	0	L	28-42
11/11	Florida	S	6	2	4	0.5	1.0	0.5	1.0	0	0	0	0	0	0	0	0	0	0	0	0	0	0	0	0	0	W	52-35
11/18	Georgia St.	S	4	2	2	0.0	0.0	1.0	1.0	0	0	0	0	0	0	0	0	0	0	0	0	0	0	0	0	0	W	56-14
11/25	Texas A&M	S	2	1	1	0.0	0.0	0.0	0.0	0	0	0	0	0	0	0	0	0	0	0	0	0	0	0	0	0	W	42-30
01/01	Wisconsin	S	2	2	0	1.0	13.0	1.0	13.0	0	0	0	0	0	0	1	0	0	0	0	0	0	0	0	0	0	W	35-31
2023 TO	TALS	13-6	36	13	23	2.5	15.0	7.0	24.0	0	0	0	0	0	1	1	0	0	0	0	0	0	0	0	0	0	11-2	





ANTONIO JOHNSON | 26

POSITION: SAFETY

HT: 6-2 WT: 198 DOB: 10-29-2001

COLLEGE: TEXAS A&M

HOMETOWN: EAST ST. LOUIS, ILL.

ACQ: D5-'23 EXP: 2nd YEAR





KEY TRANSACTIONS

• Originally drafted by Jacksonville in the 5th round (160 overall) of the 2023 Draft

PRI

2023 (Jaguars)

- Appeared in 13 games with three starts as a rookie... Recorded 14 tackles (11 solo), three passes defensed, two interceptions, one forced fumble and one quarterback hit... Added three tackles (two solo) on special teams
- 12/31 vs. CAR: Started at safety and posted two solo tackles, one pass defensed and one interception for a 27-yard gain... Was one of six rookies to record multiple interceptions this season
- 12/10 at CLE: Posted two total tackles (one solo), one forced fumble, 1.0 sack and one pass defensed
- 10/29 at PIT: Recorded his first career interception, which he returned for 23 yards

COLLEGE

- Played in 28 games making 22 starts in three years at Texas A&M
- Recorded 164 total tackles (97 solo), 14 tackles for loss and eight passes defensed
- Was a member of the 2022 AP All-SEC First Team and 2021 PFF All-America First Team

PERSONAI

- Finished his senior season at East St. Louis High School in Illinois as an Army All-American
- Played both offense and defense in high school, recording 98 tackles, two interceptions, 39 receptions for 830 yards, and scored seven touchdowns
- Has one dog named Rambo
- Favorite player growing up was Troy Polamalu

				ANT	ONIO][IHNSO	N'S N	FL RE	GULAR	SEAS	ON D	EFENS	SIVE	STAT	ISTI	CS										
							TA	CKLE	S				NTERO					0. F					ST			MI:	SC
DATE	TEAM	GP	GS	TK	S	Α	TFL	YDS	SK	YDS	QBH	ИО	YDS	LG	TD	PD	FF	FR	TD	YDS	TK	S	Α	FF	FR	S	Α
2023	Jaguars	13	3	14	11	3	0	0	1.0	4.0	1	2	50	27	0	3	1	0	0	0	3	2	1	0	0	0	0
NFL TO	TALS	13	3	14	11	3	0	0	1.0	4.0	1	2	50	27	0	3	1	0	0	0	3	2	1	0	0	0	0

SINGLE-GAME HIGHS: DEFENSIVE

Special Teams Tackles

Total Tackles 5 vs. Cincinnati Bengals, Dec 04, 2023

2 at Tennessee Titans, Jan 07, 2024

...3 more at 2.

Solo Tackles 4 vs. Cincinnati Bengals, Dec 04, 2023

2 at Tennessee Titans, Jan 07, 2024

...2 more at 2.

Passes Defensed 1 vs. Carolina Panthers, Dec 31, 2023

1 at Cleveland Browns, Dec 10, 2023

...1 more at 1.

Interceptions 1 vs. Carolina Panthers, Dec 31, 2023

1 at Pittsburgh Steelers, Oct 29, 2023

Interception Return Yards 27 vs. Carolina Panthers, Dec 31, 2023

23 at Pittsburgh Steelers, Oct 29, 2023 2 vs. San Francisco 49ers, Nov 12, 2023

1 vs. Tennessee Titans, Nov 19, 2023



						TA	CKLE	S			IN	TERC	EPT	ONS			0. FL	JMB				ST			MIS	C		
DATE	OPPONENT	P/S	TK	S	A	SK	YDS	TFL	YDS	QBH	NO	YDS	LG	TD	PD	FF	FR	TD	YDS	TK	S	Α	FF	FR	S	Α	W/L	SCORE
09/10	at Colts											ON IN	IACT	IVE L	IST												W	31-21
09/17	Chiefs											ON IN	IACT	IVE L	IST												L	9-17
09/24	Texans											ON IN	IACT	IVE L	IST												L	17-37
10/01	Falcons											ON IN	IACT	IVE L	IST												W	23-7
10/08	at Bills	Р	0	0	0	0.0	0.0	0	0	0	0	0	0	0	0	0	0	0	0	0	0	0	0	0	0	0	W	25-20
10/15	Colts	Р	0	0	0	0.0	0.0	0	0	0	0	0	0	0	0	0	0	0	0	0	0	0	0	0	0	0	W	37-20
10/19	at Saints	Р	0	0	0	0.0	0.0	0	0	0	0	0	0	0	0	0	0	0	0	0	0	0	0	0	0	0	W	31-24
10/29	at Steelers	Р	0	0	0	0.0	0.0	0	0	0	1	23	23	0	1	0	0	0	0	0	0	0	0	0	0	0	W	20-10
11/12	49ers	Р	0	0	0	0.0	0.0	0	0	0	0	0	0	0	0	0	0	0	0	2	1	1	0	0	0	0	L	3-34
11/19	Titans	Р	0	0	0	0.0	0.0	0	0	0	0	0	0	0	0	0	0	0	0	1	1	0	0	0	0	0	W	34-14
11/26	at Texans	Р	0	0	0	0.0	0.0	0	0	0	0	0	0	0	0	0	0	0	0	0	0	0	0	0	0	0	W	24-21
12/04	Bengals	Р	5	4	1	0.0	0.0	0	0	0	0	0	0	0	0	0	0	0	0	0	0	0	0	0	0	0	L	31-34+
12/10	at Browns	Р	2	1	1	1.0	4.0	0	0	1	0	0	0	0	1	1	0	0	0	0	0	0	0	0	0	0	L	27-31
12/17	Ravens	Р	1	0	1	0.0	0.0	0	0	0	0	0	0	0	0	0	0	0	0	0	0	0	0	0	0	0	L	7-23
12/24	at Buccaneers	S	2	2	0	0.0	0.0	0	0	0	0	0	0	0	0	0	0	0	0	0	0	0	0	0	0	0	L	12-30
12/31	Panthers	S	2	2	0	0.0	0.0	0	0	0	1	27	27	0	1	0	0	0	0	0	0	0	0	0	0	0	W	26-0
01/07	at Titans	S	2	2	0	0.0	0.0	0	0	0	0	0	0	0	0	0	0	0	0	0	0	0	0	0	0	0	L	20-28
2023 TO	TALS	13-3	14	11	3	1.0	4.0	0	0	1	2	50	27	0	3	1	0	0	0	3	2	1	0	0	0	0	9-8	

^{+ -} Overtime



CALEB JOHNSON | 57

POSITION: LINEBACKER
HT: 6-2 | WT: 220 | DOB: 7-28-1998
COLLEGE: HOUSTON BAPTIST
HOMETOWN: POINT LOMA, CALIF.
ACQ: W (CHI)-'22



Special Teams Fumble Recoveries 1 at Cleveland Browns, Sep 26, 2021



KEY TRANSACTIONS

• Originally signed as a rookie free agent by Chicago on 5/14/21

EXP: 4th YEAR

- Claimed off of waivers by Jacksonville on 9/1/22
- Re-signed by Jacksonville on 3/13/24

PRO

2023 (Jaguars)

- Saw action in all 17 games primarily on special teams... Recorded five special teams tackles (four solo)
- 9/10 at IND: Saw action at linebacker and on special teams in season debut... Recorded one solo tackle on special teams

2022 (Jaguars)

- Saw action in 13 regular season games and both postseason games... In the regular season, on special teams, he posted 12 tackles (six solo) and one forced fumble... In the postseason he posted one special teams tackle
- 11/13 at K.C.: Saw action on 17 special teams snaps and recorded two special teams tackles and one forced fumble
- 9/11 at WAS: Saw action on 17 special teams snaps and recorded two special teams solo tackles

2021 (Bears)

- Played in 14 games with Chicago, primarily on special teams... Tallied seven special teams tackles and one fumble recovery
- 9/26/21 at CLE: Recovered a fumble on special teams

COLLEGE

- Three-year starter at Houston Baptist... Became the first player in Houston Baptist football's 11-year history to sign with an NFL team
- Named Southland Conference co-defensive player of the year in 2020 after recording 49 tackles while playing in just four games

 Ranks first all-time in school history with seven fumble recoveries, second with 10 	0.0 sacks and third with 278 tackles
---	--------------------------------------

				CAI	EB	JO	HNSO	N'S N	FL RE	GULAF	R SEAS	SONI	DEFENS	SIVE	STAT	IST	CS										
							T/	ACKLE	S				NTERC	EPT	IONS			0. F	UMB	}			ST			MIS	C
DATE	TEAM	GP	GS	TK	S	Α	TFL	YDS	SK	YDS	QBH	О	YDS	LG	TD	PD	FF	FR	TD	YDS	TK	S	Α	FF	FR	S	Α
2021	Bears	14	0	1	0	1	0	0	0.0	0.0	0	0	0	0	0	0	0	0	0	0	7	4	3	0	1	0	0
2022	Jaguars	13	0	0	0	0	0	0	0.0	0.0	0	0	0	0	0	0	0	0	0	0	16	10	6	1	0	0	0
								Went	from	Jacks	onville	to C	hicag	0.													
2022	Bears	0	0	0	0	0	0	0	0.0	0.0	0	0	Ō	0	0	0	0	0	0	0	0	0	0	0	0	0	0
2022	TOTAL	13	0	0	0	0	0	0	0.0	0.0	0	0	0	0	0	0	0	0	0	0	16	10	6	1	0	0	0
2023	Jaguars	17	0	0	0	0	0	0	0.0	0.0	0	0	0	0	0	0	0	0	0	0	5	4	1	0	0	0	0
NFL TO	TALS	44	0	1	0	1	0	0	0.0	0.0	0	0	0	0	0	0	0	0	0	0	28	18	10	1	1	0	0

					JALL	ili a	WilN	2NN.2	NHL	10818	EASUN	l UEt	ENSIV	4 31/	AIIS	IIUS											
							T/	ACKLE	S				NTERO	EPT	IONS	;		0. F	UME	3			ST			MI:	SC
DATE	TEAM	GP	GS	ΤK	S	Α	TFL	YDS	SK	YDS	QBH	NO	YDS	LG	TD	PD	FF	FR	TD	YDS	TK	S	Α	FF	FR	S	Α
2022	Jaguars	2	0	0	0	0	0	0	0.0	0.0	0	0	0	0	0	0	0	0	0	0	1	0	1	0	0	0	0
NFL TO	TALS	2	0	0	0	0	0	0	0.0	0.0	0	0	0	0	0	0	0	0	0	0	1	0	1	0	0	0	0

SINGLE-GAME HIGHS: DEFENSIVE

Total Tackles 1 at Detroit Lions, Nov 25, 2021 Special Teams Tackles 3 vs. Detroit Lions, Oct 03, 2021

2 at Houston Texans, Jan 01, 2023

...4 more at 2.


SINGLE-GAME HIGHS - POSTSEASON: DEFENSIVE

Special Teams Tackles 1 at Kansas City Chiefs, Jan 21, 2023



							ACKL	ES			11	ITERC	EPTI	ONS		(0. F	UMB	}			ST			MIS	C		
DATE	OPPONENT	P/S	TK	S	Α	SK	YDS	TFL	YDS	QBH	NO	YDS	LG	TD	PD	FF	FR	TD	YDS	TK	S	Α	FF	FR	S	Α	W/L	SCORE
09/10	at Colts	Р	0	0	0	0.0	0.0	0	0	0	0	0	0	0	0	0	0	0	0	1	1	0	0	0	0	0	W	31-21
09/17	Chiefs	Р	0	0	0	0.0	0.0	0	0	0	0	0	0	0	0	0	0	0	0	0	0	0	0	0	0	0	L	9-17
09/24	Texans	Р	0	0	0	0.0	0.0	0	0	0	0	0	0	0	0	0	0	0	0	1	0	1	0	0	0	0	L	17-37
10/01	Falcons	Р	0	0	0	0.0	0.0	0	0	0	0	0	0	0	0	0	0	0	0	0	0	0	0	0	0	0	W	23-7
10/08	at Bills	Р	0	0	0	0.0	0.0	0	0	0	0	0	0	0	0	0	0	0	0	0	0	0	0	0	0	0	W	25-20
10/15	Colts	Р	0	0	0	0.0	0.0	0	0	0	0	0	0	0	0	0	0	0	0	0	0	0	0	0	0	0	W	37-20
10/19	at Saints	Р	0	0	0	0.0	0.0	0	0	0	0	0	0	0	0	0	0	0	0	0	0	0	0	0	0	0	W	31-24
10/29	at Steelers	Р	0	0	0	0.0	0.0	0	0	0	0	0	0	0	0	0	0	0	0	1	1	0	0	0	0	0	W	20-10
11/12	49ers	Р	0	0	0	0.0	0.0	0	0	0	0	0	0	0	0	0	0	0	0	0	0	0	0	0	0	0	L	3-34
11/19	Titans	Р	0	0	0	0.0	0.0	0	0	0	0	0	0	0	0	0	0	0	0	0	0	0	0	0	0	0	W	34-14
11/26	at Texans	Р	0	0	0	0.0	0.0	0	0	0	0	0	0	0	0	0	0	0	0	0	0	0	0	0	0	0	W	24-21
12/04	Bengals	Р	0	0	0	0.0	0.0	0	0	0	0	0	0	0	0	0	0	0	0	0	0	0	0	0	0	0	L	31-34+
12/10	at Browns	Р	0	0	0	0.0	0.0	0	0	0	0	0	0	0	0	0	0	0	0	0	0	0	0	0	0	0	L	27-31
12/17	Ravens	Р	0	0	0	0.0	0.0	0	0	0	0	0	0	0	0	0	0	0	0	0	0	0	0	0	0	0	L	7-23
12/24	at Buccaneers	Р	0	0	0	0.0	0.0	0	0	0	0	0	0	0	0	0	0	0	0	1	1	0	0	0	0	0	L	12-30
12/31	Panthers	Р	0	0	0	0.0	0.0	0	0	0	0	0	0	0	0	0	0	0	0	1	1	0	0	0	0	0	W	26-0
01/07	at Titans	Р	0	0	0	0.0	0.0	0	0	0	0	0	0	0	0	0	0	0	0	0	0	0	0	0	0	0	L	20-28
2023 TO	OTALS	17-0	0	0	0	0.0	0.0	0	0	0	0	0	0	0	0	0	0	0	0	5	4	1	0	0	0	0	9-8	

^{+ -} Overtime



D'ERNEST JOHNSON 2

POSITION: RUNNING BACK
HT: 5-10 | WT: 208 | DOB: 2-27-1996
COLLEGE: SOUTH FLORIDA
HOMETOWN: IMMOKALEE, FLA.
ACQ: UFA (CLE) - '23
EXP: 6th YEAR





KEY TRANSACTIONS

- Originally signed with Cleveland on 5/16/19 after going undrafted in 2018
- Signed with Jacksonville as an unrestricted free agent on 3/22/23
- Re-signed by Jacksonville on 3/13/24

PRO

2023 (Jaguars)

- Appeared in 17 games and recorded 108 rushing yards on 41 attempts... He also recorded 10 receptions for 140 yards
- 11/26 at HOU: Rushed for 19 yards on seven attempts... Recorded one reception for 42 yards... Saw action on special teams
- 11/19 vs. TEN: Rushed for 20 yards on seven attempts... Posted one reception for 34 yards... Saw action on special teams
- 11/12 vs. S.F.: Rushed for 12 yards on three attempts... Recorded two receptions for 28 yards... Saw action on special teams

2022 (Browns)

Appeared in 15 games and rushed for 17 yards on four carries... Caught three passes for seven yards

2021 (Browns)

- Appeared in 17 games with two starts and rushed for 534 yards on 100 attempts and scored three touchdowns... Caught 19 passes for 137 yards
- Rushed for a career-high 146 yards on 22 carries and scored his first NFL touchdown against the Broncos on 10/21/21
- Returned six kickoffs for 139 yards

2020 (Browns)

- Appeared in 16 games and rushed for 166 yards on 33 attempts... Caught three passes for 14 yards
- Returned three punts for 13 yards and 14 kickoffs for 351 yards

2019 (Browns)

- Made his NFL debut in the season opener against Tennessee
- Appeared in 16 games and rushed for 21 yards on 4 carries... Caught six passes for 71 yards
- Returned two punts for nine yards and five kickoffs for 129 yards

COLLEGE

- Appeared in 50 games and rushed for 1,796 yards on 421 carries and scored 16 touchdowns
- Caught 73 passes for 909 yards and scored 12 touchdowns
- Returned 28 punts for 289 yards and returned 49 kickoffs for 1,192 yards
- Finished as USF's career leader in all-purpose yards (4,186), receptions by a running back (73), and receiving yards by a running back (909)

- Before being signed in 2019, spent six weeks working on a fishing boat in Key West reeling in mahi mahi
- Worked as a personal trainer in Gainesville

			D'ERNES	T JOHNSON	I'S NFL REGU	ILAR SEASON	I RUSHING	/RECEIVIN	IG STATISTI	CS			
					RUS	SHING				REC	EIVING		
DATE	TEAM	GP	GS	NO.	YDS.	AVG.	LG	TD	NO.	YDS.	AVG.	LG	TD
2019	Browns	16	0	4	21	5.3	13	0	6	71	11.8	27	0
2020	Browns	16	0	33	166	5.0	28	0	3	14	4.7	5	0
2021	Browns	17	2	100	534	5.3	30	3	19	137	7.2	18	0
2022	Browns	15	0	4	17	4.3	7	0	3	7	2.3	7	0
2023	Jaguars	17	0	41	108	2.6	19	0	10	140	14.0	42	0
NFL TO	TALS	81	2	182	846	4.6	30	3	41	369	9.0	42	0



			D'EI	RNEST JOHN	ISON'S NFL I	POSTSEASON	RUSHING	/RECEIVIN	NG STATISTIC	S					
	RUSHING RECEIVING														
DATE	TEAM	GP	GS	NO.	YDS.	AVG.	LG	TD	NO.	YDS.	AVG.	LG	TD		
2020	Browns	2	0	0	0	0.0	0	0	0	0	0.0	0	0		
NFL TO	TALS	2	0	0	0	0.0	0	0	0	0	0.0	0	0		

			D'ERNES	O'NOZNHOL T	NFL REGUL	AR SEASON	N RETURN S1	TATISTICS				
			KICKOFF	RETURNS					PUNT RETU	RNS		
DATE	TEAM	RET.	YDS.	AVG.	LG	TD	NO.	FC	YDS.	AVG.	LG	TD
2019	Browns	5	129	25.8	47	0	2	1	9	4.5	9	0
2020	Browns	14	351	25.1	43	0	3	4	13	4.3	10	0
2021	Browns	6	139	23.2	29	0	0	0	0	0.0	0	0
2022	Browns	1	27	27.0	27	0	0	0	0	0.0	0	0
2023	Jaguars	7	126	18.0	22	0	0	0	0	0.0	0	0
NFL TO	TALS	33	772	23.4	47	0	5	5	22	4.4	10	0

			D'ERNE	ST JOHNSON	'S NFL POS	TSEASON R	RETURN STA1	TISTICS				
			KICKOFF	RETURNS					PUNT RETU	RNS		
DATE	TEAM	RET.	YDS.	AVG.	LG	TD	NO.	FC	YDS.	AVG.	LG	TD
2020	Browns	5	120	24.0	33	0	0	0	0	0.0	0	0
NFL TO	TALS	5	120	24.0	33	0	0	0	0	0.0	0	0

SINGLE-GAME HIGHS: RUSHING/RECEIVING

Rush Attempts	25 vs. Cincinnati Bengals, Jan 09, 2022	Kickoff Returns	5 at Pittsburgh Steelers, Jan 03, 2022
	22 vs. Denver Broncos, Oct 21, 2021		4 vs. Pittsburgh Steelers, Jan 03, 2021
Rushing Yards	146 vs. Denver Broncos, Oct 21, 2021	Kickoff Return Yards	113 at Pittsburgh Steelers, Jan 03, 2022
	123 vs. Cincinnati Bengals, Jan 09, 2022		107 vs. Pittsburgh Steelers, Jan 03, 2021
Rushing Average	7.3 at Dallas Cowboys, Oct 04, 2020	Longest Kickoff Return	47 at Cincinnati Bengals, Dec 29, 2019
	6.6 vs. Denver Broncos, Oct 21, 2021		43 at Jacksonville Jaguars, Nov 29, 2020
Longest Runs	30 at Green Bay Packers, Dec 25, 2021	Fair Catches	4 at New York Jets, Dec 27, 2020
	28 vs. Indianapolis Colts, Oct 11, 2020		1 at Cincinnati Bengals, Dec 29, 2019
	1 more at 28.	Punt Return Yards	13 at New York Jets, Dec 27, 2020
Rushing TDs	1 vs. Cincinnati Bengals, Jan 09, 2022		9 at Cincinnati Bengals, Dec 29, 2019
	1 vs. Pittsburgh Steelers, Oct 31, 2021	Longest Punt Return	10 at New York Jets, Dec 27, 2020
	1 more at 1.		9 at Cincinnati Bengals, Dec 29, 2019
Receptions	7 at New England Patriots, Nov 14, 2021	Punt Returns	2 at New York Jets, Dec 27, 2020
	4 vs. Las Vegas Raiders, Dec 20, 2021		1 vs. Washington Football Team, Sep 27, 2020
Receiving Yards	58 at New England Patriots, Nov 14, 2021		2 more at 1.
	42 at Houston Texans, Nov 26, 2023	Kickoff Return Average	31.0 at Jacksonville Jaguars, Nov 29, 2020
	1 more at 42.		26.8 vs. Pittsburgh Steelers, Jan 03, 2021
Receiving Average	14.0 at New York Jets, Sep 16, 2019	Special Teams Tackles	2 at Cincinnati Bengals, Dec 29, 2019
	8.3 at New England Patriots, Nov 14, 2021		1 at Minnesota Vikings, Oct 03, 2021
Longest Receptions	42 at Houston Texans, Nov 26, 2023		5 more at 1.
	34 vs. Tennessee Titans, Nov 19, 2023	Most TDs	1 vs. Cincinnati Bengals, Jan 09, 2022
All-Purpose Yards	168 vs. Denver Broncos, Oct 21, 2021		1 vs. Pittsburgh Steelers, Oct 31, 2021
	157 at New England Patriots, Nov 14, 2021		1 more at 1.
	SINGLE-GAME HIGHS - POSTS	EASON: RUSHING/RECEIVIN	G
All-Purpose Yards	83 at Pittsburgh Steelers, Jan 10, 2021	Longest Kickoff Return	33 at Pittsburgh Steelers, Jan 10, 2021
•	37 at Kansas City Chiefs, Jan 17, 2021	-	30 at Pittsburgh Steelers, Jan 10, 2021
Kickoff Returns	3 at Pittsburgh Steelers, Jan 10, 2021	Kickoff Return Average	•
	2 at Kansas City Chiefs, Jan 17, 2021	Special Teams Tackles	3 at Pittsburgh Steelers, Jan 10, 2021
	-		-

100-YARD RUSHING GAMES (2): REGULAR SEASON

DATE	TEAM	ATT.	YDS.	AVG.	LG	TD
10/21/21	BRONCOS	22	146	6.6	20	1
01/09/22	BENGALS	25	123	4.9	13	1



37 at Kansas City Chiefs, Jan 17, 2021

Kickoff Return Yards 83 at Pittsburgh Steelers, Jan 10, 2021

1 at Kansas City Chiefs, Jan 17, 2021

				RU:	SHING				REC	EIVING				
DATE	OPPONENT	P/S	NO.	YDS.	AVG.	LG	TD	NO.	YDS.	AVG.	LG	TD	W/L	SCORE
09/10	at Colts	Р	1	-4	-4.0	-4	0	0	0	0.0	0	0	W	31-21
09/17	Chiefs	Р	1	8	8.0	8	0	1	9	9.0	9	0	L	9-17
09/24	Texans	Р	3	6	2.0	3	0	2	6	3.0	6	0	L	17-37
10/01	Falcons	Р	1	-2	-2.0	-2	0	0	0	0.0	0	0	W	23-7
10/08	at Bills	Р	0	0	0.0	0	0	0	0	0.0	0	0	W	25-20
10/15	Colts	Р	1	19	19.0	19	0	0	0	0.0	0	0	W	37-20
10/19	at Saints	Р	0	0	0.0	0	0	0	0	0.0	0	0	W	31-24
10/29	at Steelers	Р	2	8	4.0	4	0	0	0	0.0	0	0	W	20-10
11/12	49ers	Р	3	12	4.0	5	0	2	28	14.0	15	0	L	3-34
11/19	Titans	Р	7	20	2.9	9	0	1	34	34.0	34	0	W	34-14
11/26	at Texans	Р	7	19	2.7	7	0	1	42	42.0	42	0	W	24-21
12/04	Bengals	Р	5	4	8.0	4	0	1	5	5.0	5	0	L	31-34+
12/10	at Browns	Р	3	12	4.0	6	0	2	16	8.0	10	0	L	27-31
12/17	Ravens	Р	2	5	2.5	4	0	0	0	0.0	0	0	L	7-23
12/24	at Buccaneers	Р	1	2	2.0	2	0	0	0	0.0	0	0	L	12-30
12/31	Panthers	Р	3	0	0.0	1	0	0	0	0.0	0	0	W	26-0
01/07	at Titans	Р	1	-1	-1.0	-1	0	0	0	0.0	0	0	L	20-28
2023 TO	DTALS	17-0	41	108	2.6	19	0	10	140	14.0	42	0	9-8	

^{+ -} Overtime



JARRIAN JONES | 22

POSITION: CORNERBACK
HT: 5-11 | WT: 190 | DOB: 5-8-2001
COLLEGE: FLORIDA STATE
HOMETOWN: MAGEE, MISS.
ACQ: D3-'24
EXP: R





KEY TRANSACTIONS

• Originally drafted by Jacksonville in the third round (96th overall) in the 2024 draft

COLLEGE

- Appeared in 55 games with 29 starts and recorded 96 tackles, 12 passes defensed, five interceptions, 5.5 tackles for loss, two fumble recoveries and 1.0 sack at Florida State
- During his senior season (2023), he was named honorable mention all ACC and was awarded the Bobby Bowden Leadership Award
- First player in FSU history with 1.0 sack, one tackle for loss, one forced fumble, one fumble recovery and one interception in a single game
- Spent the 2019 season at Mississippi State before transferring to Florida State

PERSONAL


- Son of Rhonda Jones and Andrew Jones
- Attended Northwest Rankin High School in Flowood, Mississippi
- Rated as a four-star prospect and No. 13 in Mississippi by 247Sports and ESPN

						JAR	RIAN	JONES	' CO	LLEGE	DEFEN	SIVE	STATI	STIC	S												
							TA	CKLES	3			11	NTERC	EPT	ONS	3		0. F	UME	}			ST			MIS	C
DATE	TEAM	GP	GS	TK	S	Α	TFL	YDS	SK	YDS	QBH	ИО	YDS	LG	TD	PD	FF	FR	TD	YDS	TK	S	Α	FF	FR	S	Α
2019	Mississippi St.	11	1	12	7	5	0.0	0.0	0.0	0.0	0	0	0	0	0	2	0	1	0	0	0	0	0	0	0	0	0
2020	Florida St.	7	2	17	10	7	0.0	0.0	0.0	0.0	0	0	0	0	0	1	0	0	0	0	0	0	0	0	0	0	0
2021	Florida St.	12	6	22	18	4	0.5	1.0	0.0	0.0	0	1	0	0	0	2	0	0	0	0	0	0	0	0	0	0	0
2022	Florida St.	12	10	19	13	6	0.0	0.0	0.0	0.0	0	1	0	0	0	4	0	0	0	0	0	0	0	0	0	0	0
2023	Florida St.	13	9	25	16	9	5.0	22.0	1.0	13.0	0	3	32	30	1	3	1	1	0	3	0	0	0	0	0	0	0
TOTALS		55	28	95	64	31	5.5	23.0	1.0	13.0	0	5	32	30	1	12	1	2	0	3	0	0	0	0	0	0	0

COLLEGE 2023 GAME-BY-GAME STATISTICS (FLORIDA ST.)

						ACKL	ES			IN	ITERC	EPT	ONS	5		0. FI	UME	}		S	Τ			MIS	С		
DATE	OPPONENT	P/S	TK	S	A SK	YDS	TFL	YDS	QBH	NO	YDS	LG	TD	PD	FF	FR	TD	YDS	TK	S	A F	FF I	FR	S	A	W/L	SCORE
09/03	LSU	Р	5	4	1 0.0	0.0	0.0	0.0	0	0	0	0	0	0	0	0	0	0	0	0	0	0	0	0	0	L	24-45
09/09	Southern Miss.	Р	1	1	0.0	0.0	0.0	0.0	0	1	30	30	1	0	0	0	0	0	0	0	0	0	0	0	0	W	66-13
09/16	at Boston College	Р	3	3	0.0	0.0	1.0	1.0	0	0	0	0	0	0	0	0	0	0	0	0	0	0	0	0	0	W	31-29
09/23	at Clemson	S	1	1	0.0	0.0	0.0	0.0	0	0	0	0	0	1	0	0	0	0	0	0	0	0	0	0	0	W	31-24
10/07	Virginia Tech	S	3	2	1 0.0	0.0	0.0	0.0	0	0	0	0	0	1	0	0	0	0	0	0	0	0	0	0	0	W	39-17
10/14	Syracuse	S	2	1	1 0.0	0.0	0.0	0.0	0	0	0	0	0	0	0	0	0	0	0	0	0	0	0	0	0	W	41-3
10/21	Duke	S	1	0	1 0.0	0.0	0.0	0.0	0	0	0	0	0	0	0	0	0	0	0	0	0	0	0	0	0	W	38-20
10/28	at Wake Forest	S	2	0	2 0.0	0.0	0.0	0.0	0	0	0	0	0	0	0	0	0	0	0	0	0	0	0	0	0	W	41-16
11/04	at Pittsburgh								0	ID N	OT PL	AY (NON	-INJ	JURY	()										W	24-7
11/11	Miami (FL)	S	1	0	1 0.0	0.0	0.0	0.0	0	1	0	0	0	0	0	0	0	0	0	0	0	0	0	0	0	W	27-20
11/18	North Ala.	S	3	3	0 1.0	13.0	3.0	16.0	0	1	2	2	0	0	1	1	0	3	0	0	0	0	0	0	0	W	58-13
11/25	at Florida	S	2	1	1 0.0	0.0	1.0	5.0	0	0	0	0	0	1	0	0	0	0	0	0	0	0	0	0	0	W	24-15
12/02	Louisville	S	1	0	1 0.0	0.0	0.0	0.0	0	0	0	0	0	0	0	0	0	0	0	0	0	0	0	0	0	W	16-6
12/30	Georgia	Р	0	0	0.0	0.0	0.0	0.0	0	0	0	0	0	0	0	0	0	0	0	0	0	0	0	0	0	L	3-63
2023 TC	TALS	13-9	25	16	9 1.0	13.0	5.0	22.0	0	3	32	30	1	3	1	1	0	3	0	0	0	0	0	0	0	12-2	





MAC JONES | 10

POSITION: QUARTERBACK
HT: 6-3 | WT: 220 | DOB: 9-5-1998
COLLEGE: ALABAMA
HOMETOWN: JACKSONVILLE, FLA.

ACQ: T (N.E.)-'24 EXP: 4th YEAR







- Selected in the first round (15th overall) in the 2021 NFL Draft
- Acquired via trade by Jacksonville on 3/14/24

PRO

2023 (Patriots)

- Started in all 11 games he participated in... Completed 224-of-345 passes for 2,120 yards for 10 touchdowns and recorded 96 rushing yards on 26 attempts
- 10/22 vs. BUF: Recorded 25 completions on 30 attempts for 272 yards and two touchdowns... Posted a season-best completion percentage (83.3)
- 9/10 vs. PHI: Set a career-high in pass attempts and completions going 35-54 and a season-high three passing touchdowns with three... Threw for 316 yards, marking the fifth time in his career completing over 300 yards in a single game

2022 (Patriots)

- Named co-captain for the 2022 season
- Started in all 14 games he participated in... Completed 288-442 passes for 2,997 yards with 14 touchdowns and recorded 102 rushing yards on 47 attempts
- Posted four games throwing for multiple touchdowns in the regular season
- 11/24 at MIN: Recorded a career-high 382 passing yards and two touchdowns on 28 completions... Marked the second time recording at least 300 passing yards in a single game
- 9/25 vs. BAL: Completed 22 passes on 32 attempts for 321 yards

2021 (Patriots)

- Selected to the Pro Bowl and to the PFWA All-Rookie Team
- Started all 17 games and completed 352-of-521 passes for 3,801 yards with 22 touchdowns. Additionally, he had 44 rushing attempts for 129 yards
- He helped lead the Patriots to a 10-7 record and became the 12th rookie quarterback since 1970 to lead his team to a winning record and the eighth to lead his team to 10 or more wins during his rookie season
- 1/25 at BUF: Completed 24 passes on 38 attempts for 232 yards and two touchdowns in first NFL playoff appearance

COLLEGE

- Started during the 2020 BCS National Championship, where Alabama defeated Ohio State, 52-24
- Consensus first-team All-America and All-SEC first-team selection as a redshirt junior 2020
- Recorded four of the program's 400-plus yard passing performances in team history, most by any one quarterback at Alabama and tied for the most in a single-season in SEC history
- Led all Division I quarterbacks with a school-record 4,500 yards passing on 311-of-402 attempts with 41 touchdown passes and four interceptions in 2020
- Set the NCAA single-season completion percentage record (77.4) in 2020

- Born Michael McCorkle Jones on September 5, 1998, to parents Gordon and Holly Jones
- Father played tennis at Florida State University and Flagler College. Brother, Will, played soccer at Mercer University, while his sister, Sarah Jane, played tennis for the College of Charleston
- Selected by USA Football to play on the U.S. Under-19 National Team at the 2017 North American Championship against Canada
- Helped lead The Bolles School to the Florida 4A State Championship game as a senior in 2016, passing for 1,532 yards and 29 touchdowns
- Threw for 2,150 yards and 26 touchdowns as a junior in 2015, taking the Bulldogs to the state regional finals



				MAC JO	NES' NFL R	EGULAR SE	ASON PASS	ING STATIS	STICS					
DATE	TEAM	GP	GS	ATT.	CMP.	PCT.	YDS	AVG.	TD	INT.	LG	SK	LST	RATE
2021	Patriots	17	17	521	352	67.6	3,801	7.3	22	13	75t	28	241	92.5
2022	Patriots	14	14	442	288	65.2	2,997	6.8	14	11	48t	34	231	84.8
2023	Patriots	11	11	345	224	64.9	2,120	6.1	10	12	58t	22	127	77.0
TOTAL	S	42	42	1,308	864	66.1	8,918	6.8	46	36	75T	84	599	85.8

				MAC	JONES' NFL	POSTSEAS	SON PASSI	NG STATIS1	ICS					
DATE	TEAM	GP	GS	ATT.	CMP.	PCT.	YDS	AVG.	TD	INT.	LG	SK	LST	RATE
2021	Patriots	1	1	38	24	63.2	232	6.1	2	2	43	3	16	75.8
TOTALS	5	1	1	38	24	63.2	232	6.1	2	2	43	3	16	75.8

		MAC JON	IES' NFL I	REGULAR SEASON RUSHING STATIS	STICS	
DATE	TEAM	NO.	YDS.	AVG.	LG	TD
2021	Patriots	44	129	2.9	13	0
2022	Patriots	47	102	2.2	15	1
2023	Patriots	26	96	3.7	18	0
TOTALS		117	327	2.8	18	1

		MAC J	ONES' NF	L POSTSEASON RUSHING STATIS	STICS	
DATE	TEAM	NO.	YDS.	AVG.	LG	TD
2021	Patriots	2	18	9.0	16	0
TOTALS		2	18	9.0	16	0

				MAC JON	IES' NFL	REGUL	AR SEASI	ON PAS	SING/	RUSHIN	IG STA		S:						
								PASS	ING							RU:	SHING		
DATE	TEAM	GP	GS	ATT.	CMP.	PCT.	YDS	AVG.	TD	INT.	LG	SK	LST	RATE	NO.	YDS.	AVG.	LG	TD
2021	Patriots	17	17	521	352	67.6	3,801	7.3	22	13	75t	28	241	92.5	44	129	2.9	13	0
2022	Patriots	14	14	442	288	65.2	2,997	6.8	14	11	48t	34	231	84.8	47	102	2.2	15	1
2023	Patriots	11	11	345	224	64.9	2,120	6.1	10	12	58t	22	127	77.0	26	96	3.7	18	0
TOTALS	5	42	42	1,308	864	66.1	8,918	6.8	46	36	75T	84	599	85.8	117	327	2.8	18	1

	MAC JONES' NFL POSTSEASON PASSING/RUSHING STATISTICS																		
	PASSING														RU:	SHING			
DATE	TEAM	GP	GS	ATT.	CMP.	PCT.	YDS	AVG.	TD	INT.	LG	SK	LST	RATE	NO.	YDS.	AVG.	LG	TD
2021	Patriots	1	1	38	24	63.2	232	6.1	2	2	43	3	16	75.8	2	18	9.0	16	0
TOTALS	5	1	1	38	24	63.2	232	6.1	2	2	43	3	16	75.8	2	18	9.0	16	0

SINGLE-GAME HIGHS: QUARTERBACK

Pass Attempts	54 vs. Philadelphia Eagles, Sep 10, 2023 51 vs. New Orleans Saints, Sep 26, 2021	Passer Rating	142.1 vs. Cleveland Browns, Nov 14, 2021 128.1 vs. Jacksonville Jaguars, Jan 02, 2022
Pass Completions	35 vs. Philadelphia Eagles, Sep 10, 2023 31 vs. Miami Dolphins, Sep 17, 2023	Rush Attempts	7 at New York Jets, Oct 30, 2022 7 at Pittsburgh Steelers, Sep 18, 2022
	1 more at 31.	Rushing Yards	33 vs. Buffalo Bills, Dec 26, 2021
Yards Passing	382 at Minnesota Vikings, Nov 24, 2022		31 vs. Baltimore Ravens, Sep 25, 2022
	321 vs. Baltimore Ravens, Sep 25, 2022	Rushing Average	2.7 at New York Jets, Oct 30, 2022
TD Passes	3 vs. Philadelphia Eagles, Sep 10, 2023		0.9 at Pittsburgh Steelers, Sep 18, 2022
	3 at Buffalo Bills, Jan 08, 2023	Longest Runs	18 vs. Miami Dolphins, Sep 17, 2023
	2 more at 3.		15 vs. Indianapolis Colts, Nov 12, 2023
Long Passes	75t vs. Dallas Cowboys, Oct 17, 2021		1 more at 15.
	58t at New York Jets, Sep 24, 2023	Rushing TDs	1 vs. Baltimore Ravens, Sep 25, 2022
Completion Percentage	85.2 vs. New York Jets, Nov 20, 2022		
	84.6 at Atlanta Falcons, Nov 18, 2021		

SINGLE-GAME HIGHS - POSTSEASON: QUARTERBACK


Pass Attempts	38 at Buffalo Bills, Jan 15, 2022	Completion Percentage	63.2 at Buffalo Bills, Jan 15, 2022
Pass Completions	24 at Buffalo Bills, Jan 15, 2022	Passer Rating	75.8 at Buffalo Bills, Jan 15, 2022
Yards Passing	232 at Buffalo Bills, Jan 15, 2022	Rush Attempts	2 at Buffalo Bills, Jan 15, 2022
TD Passes	2 at Buffalo Bills, Jan 15, 2022	Rushing Yards	18 at Buffalo Bills, Jan 15, 2022
Long Passes	43 at Buffalo Bills, Jan 15, 2022	Longest Runs	16 at Buffalo Bills, Jan 15, 2022
	30 at Buffalo Bills, Jan 15, 2022		2 at Buffalo Bills, Jan 15, 2022



300-YARD PASSING GAMES (5): REGULAR SEASON

DATE	TEAM	NO.	YDS.	AVG.	LG	TD
10/24/21	JETS	24	307	12.8	46	2
11/28/21	TITANS	23	310	13.5	41t	2
09/25/22	RAVENS	22	321	14.6	40	0
11/24/22	at Vikings	28	382	13.6	40	2
09/10/23	EAGLES	35	316	9.0	32	3

							P/	ASSING							RUSHII	١G			
DATE	OPPONENT	P/S	ATT	CMP	YDS	PCT	Y/A	Y/C	TD	INT	LG	SK/YD	RATE	ATT	YDS	LG	TD	W/L	SCORE
09/10	Eagles	S	54	35	316	64.8	5.9	9.0	3	1	32	2/10	91.3	2	15	8	0	L	20-25
09/17	Dolphins	S	42	31	231	73.8	5.5	7.5	1	1	14	4/31	84.5	5	25	18	0	L	17-24
09/24	at Jets	S	29	15	201	51.7	6.9	13.4	1	0	58t	0/0	85.6	4	13	8	0	W	15-10
10/01	at Cowboys	S	21	12	150	57.1	7.1	12.5	0	2	42	1/0	39.9	3	7	4	0	L	3-38
10/08	Saints	S	22	12	110	54.5	5.0	9.2	0	2	28	2/21	30.5	1	0	0	0	L	0-34
10/15	at Raiders	S	33	24	200	72.7	6.1	8.3	0	1	36	3/19	75.3	1	-1	-1	0	L	17-21
10/22	Bills	S	30	25	272	83.3	9.1	10.9	2	0	34	1/4	126.7	3	11	5	0	W	29-25
10/29	at Dolphins	S	29	19	161	65.5	5.6	8.5	2	1	24t	3/20	88.4	1	-2	-2	0	L	17-31
11/05	Commanders	S	44	24	220	54.5	5.0	9.2	1	1	20	0/0	66.5	3	3	3	0	L	17-20
11/12	Colts	S	20	15	170	75.0	8.5	11.3	0	1	30	5/22	79.2	3	25	15	0	L	6-10
11/26	at Giants	S	21	12	89	57.1	4.2	7.4	0	2	19	1/0	27.8	0	0	0	0	L	7-10
12/03	Chargers							DID NO	T PLA	AY (NO	N-INJU	JRY)						L	0-6
12/07	at Steelers							DID NO	T PLA	AY (NO	JUNI-N	JRY)						W	21-18
12/17	Chiefs							DID NO	T PLA	AY (NO	N-INJU	JRY)						L	17-27
12/24	at Broncos							DID NO	T PLA	AY (NO	JUNI-N	JRY)						W	26-23
12/31	at Bills							DID NO	T PLA	AY (NO	N-INJU	JRY)						L	21-27
01/07	Jets							C	N INA	CTIVE	LIST							L	3-17
2023 TO	TALS	11-11	345	224	2,120	64.9	6.1	9.5	10	12	58T	22/127	77.0	26	96	18	0	4-13	



TIM JONES | 15

POSITION: WIDE RECEIVER
HT: 6-1 | WT: 200 | DOB: 5-15-1998
COLLEGE: SOUTHERN MISSISSIPPI
HOMETOWN: BILOXI, MISS.
ACQ: FA-'21
EXP: 4th YEAR



KEY TRANSACTIONS

• Originally signed with Jacksonville as an undrafted free agent on 5/1/2021

PRI

2023 (Jaguars)

- Saw action in 17 games with two starts... Hauled in 11 receptions for 83 yards
- 12/24 at T.B.: Recorded three receptions for 32 yards and saw action on special teams
- 11/12 vs. S.F.: Posted two receptions for 17 yards and saw action on special teams
- 10/19 at N.O.: Recorded two receptions for 17 yards, one of which was on a fake punt... Saw action on special teams

2022 (Jaguars)

- Saw action in 17 regular season games with one start and both postseason games... In the regular season he recorded three receptions for 30 yards and three special teams tackles (one solo)... In the postseason he recorded one special teams tackle
- 10/16 at IND: Saw action at wide receiver and on special teams... Caught one pass for 20 yards
- 10/2 at PHI: Made his first career NFL start at wide receiver and saw action on special teams

2021 (Jaguars)

• Spent season on the practice squad

COLLEGE

- At Southern Mississippi, played in six games during his senior campaign... Caught 30 passes for 480 yards and a career-best four touchdown receptions during the season... Finished his four-year career fourth in receptions at the school (150)
- Started in all 13 games his junior year and was voted Second Team All-Conference USA... Led the team in receptions (73) and second in receiving yards (902)

- Second-team Class 6A All-State selection by the Mississippi Association of Coaches at wide receiver
- Selected first-team 4-6A All-Region
- Finished prep career with 209 catches for 3,524 yards and 29 touchdowns
- Jones is an avid fisherman

	TIM JONES' NFL REGULAR SEASON RUSHING/RECEIVING STATISTICS														
	RECEIVING RUSHING														
DATE	TEAM	GP	GS	NO.	YDS.	AVG.	LG	TD	NO.	YDS.	AVG.	LG	TD		
2021	Jaguars	0	0	0	0	0.0	0	0	0	0	0.0	0	0		
2022	Jaguars	17	1	3	30	10.0	20	0	0	0	0.0	0	0		
2023	Jaguars	17	2	11	83	7.5	15	0	0	0	0.0	0	0		
NFL TO	TALS	34	3	14	113	8.1	20	0	0	0	0.0	0	0		

	TIM JONES' NFL POSTSEASON RUSHING/RECEIVING STATISTICS													
	RECEIVING RUSHING													
DATE	DATE TEAM GP GS NO. YDS. AVG. LG TD								NO.	YDS.	AVG.	LG	TD	
2022	Jaguars	2	0	0	0	0.0	0	0	0	0	0.0	0	0	
NFL TO	TALS	2	0	0	0	0.0	0	0	0	0	0.0	0	0	



SINGLE-GAME HIGHS: RECEIVING

Receptions 3 at Tampa Bay Buccaneers, Dec 24, 2023

2 vs. San Francisco 49ers, Nov 12, 2023

...2 more at 2.

Receiving Yards 32 at Tampa Bay Buccaneers, Dec 24, 2023

20 at Indianapolis Colts, Oct 16, 2022

Receiving Average 10.7 at Tampa Bay Buccaneers, Dec 24, 2023

Longest Receptions 20 at Indianapolis Colts, Oct 16, 2022

15 at Tampa Bay Buccaneers, Dec 24, 2023

All-Purpose Yards 32 at Tampa Bay Buccaneers, Dec 24, 2023

20 at Indianapolis Colts, Oct 16, 2022

Special Teams Tackles 1 at New York Jets, Dec 22, 2022

1 vs. Baltimore Ravens, Nov 27, 2022

...1 more at 1.

SINGLE-GAME HIGHS - POSTSEASON: RUSHING/RECEIVING

Special Teams Tackles 1 vs. Los Angeles Chargers, Jan 14, 2023

				REC	EIVING				RU:	SHING				
DATE	OPPONENT	P/S	NO.	YDS.	AVG.	LG	TD	NO.	YDS.	AVG.	LG	TD	W/L	SCORE
09/10	at Colts	Р	0	0	0.0	0	0	0	0	0.0	0	0	W	31-21
09/17	Chiefs	Р	0	0	0.0	0	0	0	0	0.0	0	0	L	9-17
09/24	Texans	Р	2	11	5.5	6	0	0	0	0.0	0	0	L	17-37
10/01	Falcons	S	1	-1	-1.0	-1	0	0	0	0.0	0	0	W	23-7
10/08	at Bills	P	0	0	0.0	0	0	0	0	0.0	0	0	W	25-20
10/15	Colts	Р	0	0	0.0	0	0	0	0	0.0	0	0	W	37-20
10/19	at Saints	Р	2	17	8.5	13	0	0	0	0.0	0	0	W	31-24
10/29	at Steelers	Р	0	0	0.0	0	0	0	0	0.0	0	0	W	20-10
11/12	49ers	P	2	17	8.5	12	0	0	0	0.0	0	0	L	3-34
11/19	Titans	P	0	0	0.0	0	0	0	0	0.0	0	0	W	34-14
11/26	at Texans	P	0	0	0.0	0	0	0	0	0.0	0	0	W	24-21
12/04	Bengals	Р	0	0	0.0	0	0	0	0	0.0	0	0	L	31-34+
12/10	at Browns	P	0	0	0.0	0	0	0	0	0.0	0	0	L	27-31
12/17	Ravens	Р	0	0	0.0	0	0	0	0	0.0	0	0	L	7-23
12/24	at Buccaneers	P	3	32	10.7	15	0	0	0	0.0	0	0	L	12-30
12/31	Panthers	Р	0	0	0.0	0	0	0	0	0.0	0	0	W	26-0
01/07	at Titans	S	1	7	7.0	7	0	0	0	0.0	0	0	L	20-28
2023 TO	OTALS	17-2	11	83	7.5	15	0	0	0	0.0	0	0	9-8	

^{+ -} Overtime



CHRISTIAN KIRK | 13

POSITION: WIDE RECEIVER
HT: 5-11 | WT: 200 | DOB: 11-16-1996
COLLEGE: TEXAS A&M
HOMETOWN: SCOTTSDALE, ARIZ.
ACQ: UFA (ARZ)-'22
EXP: 7th YEAR



KEY TRANSACTIONS

- Originally drafted by Arizona in the second round (47th overall) in the 2018 draft
- Signed by Jacksonville as an unrestricted free agent on 3/16/22

PRO

2023 (Jaguars)

- Started 12 games before being placed on injured reserve in Week 14... He hauled in 57 passes for 787 yards and three touchdowns
- 11/12 vs. S.F.: Started at wide receiver and recorded six receptions for 104 yards... Returned one punt for 15 yards... Recorded the third-most single-game receiving yards against the 49ers in team history
- 10/1 vs. ATL: Started at wide receiver and posted eight receptions for 84 yards... Recorded the most catches by a Jaguar at Wembley Stadium in franchise history
- 9/17 vs. K.C.: Started at wide receiver and posted 11 receptions for 110 yards... Recorded his eighth career 100-yard receiving game and fourth as a Jaquar

2022 (Jaguars)

- Started all 17 regular season games and both postseason games... In the regular season he led the Jaguars' receiving corps and recorded career-highs in receptions (84), receiving yards (1,108) yards and touchdowns (eight)... His 1,108 receiving yards is the most by a Jacksonville receiver since Allen Robinson recorded 1,400 receiving yards in 2015... He also rushed for 11 yards on five attempts... In the postseason he recorded 15 receptions for 130 yards and two touchdowns with one rushing attempt for 18 yards
- 1/1 at HOU: Started at wide receiver and caught two passes for 21 yards, surpassing 1,000 receiving yards for the season, joining WR Keenan McCardell as the only Jaguars players to reach 1,000 receiving yards in their first season in Jacksonville... Kirk also set a new career high in receptions in a season
- 11/13 at K.C.: Started at wide receiver and led the team in receptions (9) and yards (105) with two touchdown receptions... Kirk's second TD set a single-season career-high
- 9/18 vs. IND: Posted six receptions for 78 yards and two TDs, including a 10-yard TD reception to cap Jacksonville's opening drive... This marked his sixth career multi-TD game
- 9/11 at WAS: Started at wide receiver and surpassed 3,000 career receiving yards as he posted six receptions for 117 yards... Kirk joined Troy Edwards (2003) and Allen Hurns (2014) as the only players to post 100-plus receiving yards in their Jaguars debut

2021 (Cardinals)

- Appeared in every game, including 11 starts, for the first time in his career
- Led the team in receptions (77), receiving yards (982) and targets (103) for five TDs averaging 12.8 yards per catch
- 9/12 at TEN: scored two TDs and gained 70 yards on five receptions, marked the fourth multiple-TD game of his career
- 9/26 at JAX: caught seven passes for 104 yards (14.9 avg.), marked his fourth career 100-yard performance

2020 (Cardinals)

- Played in 14 games (10 starts) and posted 48 receptions for 621 yards and a career-high six TDs ... added 22 punt returns for 132 yards ...
- 9/20 vs. WAS: Had two receptions for 57 yards including a 49-yard catch to extend a second-quarter scoring drive
- 10/25 vs. SEA: Had five receptions for 37 yards and two TDs, becoming just the fifth different player in franchise history to have multiple TD receptions in back-to-back games
- 11/8 vs. MIA: Caught five passes for a season-high 123 yards and a 56-yard TD, marked his fifth-career TD reception of 50+ yards

2019 (Cardinals)

- Totaled 68 receptions for 709 yards and three TDs in 13 games (all starts) ... added 10 carries for 93 yards
- 9/15 at BAL: had his first career 100-yard performance with 114 yards on six receptions, joined Larry Fitzgerald as the first pair of Cardinals players with 100 receiving yards in a game since Fitzgerald (133) and Michael Floyd (101) vs. SF (11/13/16) ...
- 9/22 vs. CAR: established a career-high with 10 receptions and had a six-vard carry
- 12/8 vs. PIT: Posted game-high marks with eight receptions for 85 yards, his 100th-career reception in his 22nd-career game against the Steelers, becoming the second-fastest player in franchise history to reach the milestone behind only Anguan Boldin (16 games)

2018 (Cardinals)

• Turned in a highly productive rookie campaign with 43 receptions for 590 yards and three TDs, three carries for 35 yards and 21 punt



returns for 164 yards in 12 games (seven starts) prior to a season-ending foot injury

- Named to the PFWA All-Rookie team as a punt returner ...
- At the time of his injury, ranked second in the NFL in receptions (43) and third in receiving yards (590) among rookie WRs with TD catches of 75 and 59 yards, joined Giants RB Saquon Barkley (five), Browns RB Nick Chubb (two) and Falcons WR Calvin Ridley (two) as the only rookies with multiple TD catches of 50+ yards

COLLEGE

- During his three seasons at Texas A&M, started 36 of 39 games played and totaled 234 receptions for 2,856 yards and 26 receiving TDs, 23 rushing attempts for 120 yards, 48 kickoff returns for 1,048 yards and a TD, and 37 punt returns for 814 yards and six TDs
- Despite playing just three seasons, fell just 29 receptions shy of breaking the SEC all-time receptions record (262 by Jordan Matthews) and 19 receptions shy of breaking the Aggies career receptions leader (252 by Ryan Swope)
- Earned first-team All-SEC honors as a return man and as an all-purpose player in both 2016 and 2017
- Against New Mexico State in 2016, became the first player in A&M history with two punt return TDs in a game
- Left Texas A&M as the NCAA's career active leader in punt return average (22.0) and punt return TDs (6) ... his six career punt return TDs doubled the previous school career record

- He and his wife Ozzy were married in spring 2024
- Attended Saguaro (Scottsdale, AZ) High School where he was named an All-American by Under Armour, MaxPreps and PrepStar and was
 the Gatorade Player of the Year in Arizona as a senior in 2014
- Majored in University Studies with a concentration in Business at the Mays Business School
- Created the "Kicks from Kirk" program which offered fans the opportunity to win a free pair of Adidas shoes each week courtesy of Kirk by submitting a write up of someone who has significantly impacted their lives... Kirk selected a winner each week as part of the contest
- In the 2019 offseason, he teamed with the Stabler Foundation to provide backpacks for the Sunshine Pack Drive to benefit the Arizona Children's Cancer Foundation... Kirk donated 400 backpacks and took part in an event to help collect arts and crafts, books, journals, games, headphones and other small goods to include in the packs for children

			CHRIS	TIAN KIRK'S	S NFL REGUL <i>i</i>	AR SEASON F	RUSHING/RI	ECEIVING :	STATISTICS				
					REC	EIVING				RU:	SHING		
DATE	TEAM	GP	GS	NO.	TD	NO.	YDS.	AVG.	LG	TD			
2018	Cardinals	12	7	43	590	13.7	75t	3	3	35	11.7	23	0
2019	Cardinals	13	13	68	709	10.4	69t	3	10	93	9.3	28	0
2020	Cardinals	14	10	48	621	12.9	80t	6	2	3	1.5	3	0
2021	Cardinals	17	11	77	982	12.8	50	5	1	11	11.0	11	0
2022	Jaguars	17	17	84	1,108	13.2	49	8	5	11	2.2	5	0
2023	Jaguars	12	12	57	787	13.8	57	3	1	6	6.0	6	0
NFL TO	TALS	85	70	377	4,797	12.7	80T	28	22	159	7.2	28	0

	CHRISTIAN KIRK'S NFL PUSISEASUN RUSHING/RECEIVING STATISTICS													
						RU:	SHING							
DATE	TEAM	GP	GS	NO.	YDS.	AVG.	LG	TD	NO.	YDS.	AVG.	LG	TD	
2021	Cardinals	1	0	6	51	8.5	23	0	0	0	0.0	0	0	
2022	Jaguars	2	2	15	130	8.7	17	2	1	18	18.0	18	0	
NFL TO	TALS	3	2	21	181	8.6	23	2	1	18	18.0	18	0	

	CHRISTIAN KIRK'S NFL REGULAR SEASON RETURN STATISTICS														
			KICKOFF	RETURNS					PUNT RETU	RNS					
DATE	TEAM	RET.	YDS.	AVG.	LG	TD	NO.	FC	YDS.	AVG.	LG	TD			
2018	Cardinals	0	0	0.0	0	0	21	17	164	7.8	44	0			
2019	Cardinals	0	0	0.0	0	0	7	6	39	5.6	20	0			
2020	Cardinals	1	20	20.0	20	0	22	10	132	6.0	24	0			
2021	Cardinals	0	0	0.0	0	0	1	6	-5	-5.0	0	0			
2022	Jaguars	0	0	0.0	0	0	4	2	25	6.3	10	0			
2023	Jaguars	0	0	0.0	0	0	2	3	27	13.5	15	0			
NFL TO	TALS	1	20	20.0	20	0	57	44	382	6.7	44	0			

			CHRI	STIAN KIRK'S	NFL POSTS	SEASON RE	TURN STATIS	STICS				
			KICKOFF	RETURNS				PUNT RETU	RNS			
DATE	TEAM	RET.	YDS.	AVG.	LG	TD	NO.	FC	YDS.	AVG.	LG	TD
2021	Cardinals	0	0	0.0	0	0	1	1	0	0.0	0	0
2022	Jaguars	0	0	0.0	0	0	0	0	0	0.0	0	0
NFL TO	TALS	0	0	0.0	0	0	1	1	0	0.0	0	0

SINGLE-GAME HIGHS: RUSHING/RECEIVING

SINGLE DAME LIGHS: KOSHING/KECEIVING													
Rush Attempts	2 at Seattle Seahawks, Dec 22, 2019	Kickoff Return Yards	20 vs. Philadelphia Eagles, Dec 20, 2020										
	1 at Buffalo Bills, Oct 08, 2023	Longest Kickoff Return	20 vs. Philadelphia Eagles, Dec 20, 2020										
	19 more at 1.	Fair Catches	5 vs. San Francisco 49ers, Oct 28, 2018										
Rushing Yards	28 vs. Cleveland Browns, Dec 15, 2019		4 vs. Denver Broncos, Oct 18, 2018										
	23 at Green Bay Packers, Dec 02, 2018	Punt Return Yards	77 at New York Giants, Dec 13, 2020										
Longest Runs	28 vs. Cleveland Browns, Dec 15, 2019		44 vs. Washington Redskins, Sep 09, 2018										
	23 at Green Bay Packers, Dec 02, 2018	Longest Punt Return	44 vs. Washington Redskins, Sep 09, 2018										
Receptions	11 vs. Kansas City Chiefs, Sep 17, 2023		26 at Los Angeles Chargers, Nov 25, 2018										
	10 vs. Carolina Panthers, Sep 22, 2019	Punt Returns	6 at New York Giants, Dec 13, 2020										
Receiving Yards	138 at Tampa Bay Buccaneers, Nov 10, 2019		4 vs. Denver Broncos, Oct 30, 2022										
	123 vs. Miami Dolphins, Nov 08, 2020		1 more at 4.										
Receiving Average	28.7 vs. Los Angeles Rams, Dec 13, 2021	Punt Return Average	12.8 at New York Giants, Dec 13, 2020										
	28.3 at San Francisco 49ers, Oct 07, 2018		9.5 vs. Oakland Raiders, Nov 18, 2018										
Longest Receptions	80t at Dallas Cowboys, Oct 19, 2020	Most TDs	3 at Tampa Bay Buccaneers, Nov 10, 2019										
	75t at San Francisco 49ers, Oct 07, 2018		2 at Kansas City Chiefs, Nov 13, 2022										
Receiving TDs	3 at Tampa Bay Buccaneers, Nov 10, 2019		4 more at 2.										
	2 at Kansas City Chiefs, Nov 13, 2022	Miscellaneous Tackles	1 vs. Indianapolis Colts, Oct 15, 2023										
	4 more at 2.		1 vs. Denver Broncos, Oct 30, 2022										
All-Purpose Yards	138 at Tampa Bay Buccaneers, Nov 10, 2019		3 more at 1.										
	119 vs. San Francisco 49ers, Nov 12, 2023												
	1 more at 119.												
Kickoff Returns	1 vs. Philadelphia Eagles, Dec 20, 2020												
	SINGLE-GAME HIGHS - POSTS	EASON: RUSHING/RECEIVIN	G										
Rush Attempts	1 at Kansas City Chiefs, Jan 21, 2023	Longest Receptions 2	3 at Los Angeles Rams, Jan 17, 2022										
Rushing Yards	18 at Kansas City Chiefs, Jan 21, 2023	1	7 vs. Los Angeles Chargers, Jan 14, 2023										
Longest Runs	18 at Kansas City Chiefs, Jan 21, 2023	Receiving TDs 1	at Kansas City Chiefs, Jan 21, 2023										
Receptions	8 vs. Los Angeles Chargers, Jan 14, 2023	1	vs. Los Angeles Chargers, Jan 14, 2023										
	7 at Kansas City Chiefs, Jan 21, 2023	All-Purpose Yards 7	8 vs. Los Angeles Chargers, Jan 14, 2023										
Receiving Yards	78 vs. Los Angeles Chargers, Jan 14, 2023	7	0 at Kansas City Chiefs, Jan 21, 2023										
	52 at Kansas City Chiefs, Jan 21, 2023		at Los Angeles Rams, Jan 17, 2022										
Receiving Average	9.8 vs. Los Angeles Chargers, Jan 14, 2023		at Los Angeles Rams, Jan 17, 2022										
	8.5 at Los Angeles Rams, Jan 17, 2022	Most TDs 1	at Kansas City Chiefs, Jan 21, 2023										
		1	vs. Los Angeles Chargers, Jan 14, 2023										

100-YARD RECEIVING GAMES (9): REGULAR SEASON

DATE	TEAM	NO.	YDS.	AVG.	LG	TD
09/15/19	at Ravens	6	114	19.0	34	0
11/10/19	at Buccaneers	6	138	23.0	69t	3
11/08/20	DOLPHINS	5	123	24.6	56t	1
09/26/21	at Jaguars	7	104	14.9	33	0
09/11/22	at Commanders	6	117	19.5	49	0
11/13/22	at Chiefs	9	105	11.7	24	2
12/04/22	at Lions	6	104	17.3	37	0
09/17/23	CHIEFS	11	110	10.0	45	0
11/12/23	49ERS	6	104	17.3	39	0

				REC	EIVING				RU:	SHING				
DATE	OPPONENT	P/S	NO.	YDS.	AVG.	LG	TD	NO.	YDS.	AVG.	LG	TD	W/L	SCORE
09/10	at Colts	S	1	9	9.0	9	0	0	0	0.0	0	0	W	31-21
09/17	Chiefs	S	11	110	10.0	45	0	0	0	0.0	0	0	L	9-17
09/24	Texans	S	4	54	13.5	26t	1	0	0	0.0	0	0	L	17-37
10/01	Falcons	S	8	84	10.5	30	0	0	0	0.0	0	0	W	23-7
10/08	at Bills	S	6	78	13.0	30	0	1	6	6.0	6	0	W	25-20
10/15	Colts	S	3	49	16.3	29t	1	0	0	0.0	0	0	W	37-20
10/19	at Saints	S	6	90	15.0	44t	1	0	0	0.0	0	0	W	31-24
10/29	at Steelers	S	4	46	11.5	29	0	0	0	0.0	0	0	W	20-10
11/12	49ers	S	6	104	17.3	39	0	0	0	0.0	0	0	L	3-34
11/19	Titans	S	3	48	16.0	20	0	0	0	0.0	0	0	W	34-14
11/26	at Texans	S	4	89	22.3	57	0	0	0	0.0	0	0	W	24-21
12/04	Bengals	S	1	26	26.0	26	0	0	0	0.0	0	0	L	31-34+
12/10	at Browns					INJ	URED RES	SERVE					L	27-31
12/17	Ravens					INJ	URED RES	SERVE					L	7-23
12/24	at Buccaneers					INJ	URED RES	SERVE					L	12-30
12/31	Panthers					INJ	URED RES	SERVE					W	26-0
01/07	at Titans					ON	INACTIVI	E LIST					L	20-28
2023 TO	OTALS	12-12	57	787	13.8	57	3	1	6	6.0	6	0	9-8	

^{+ -} Overtime



TYLER LACY | 93

POSITION: DEFENSIVE TACKLE
HT: 6-4 | WT: 279 | DOB: 11-10-1999
COLLEGE: OKLAHOMA STATE
HOMETOWN: SACHSE, TEXAS

ACQ: D4-'23 EXP: 2nd YEAR



1 at Tampa Bay Buccaneers, Dec 24, 2023



KEY TRANSACTIONS

• Originally drafted by Jacksonville in the fourth round (130th overall) of the 2023 Draft

PRC

2023 (Jaguars)

- Appeared in 15 games as a rookie... Finished the season with 12 tackles (five solo), three quarterback hits, one tackle for loss and one pass defensed
- 12/24 at T.B.: Recorded two solo tackles and one tackle for loss
- 12/10 at CLE: Recorded one quarterback hit and one pass defensed
- 11/12 vs. S.F.: Assisted on three tackles and recorded one quarterback hit

COLLEGE

- Started 44 career games and recorded 113 career tackles (59 solo), 11.5 sacks and three forced fumbles
- Was a three-time All-Big 12 Honorable Mention
- Participated in the 2023 Reese's Senior Bowl

PERSONAL

• Majored in Sports Management

	TYLER LACY'S NFL REGULAR SEASON DEFENSIVE STATISTICS																										
							T	ACKLE	S			INTERCEPTIONS O. FUMB									ST				MISC		
DATE	TEAM	GP	GS	TK	S	Α	TFL	YDS	SK	YDS	QBH	ОИ	YDS	LG	TD	PD	FF	FR	TD	YDS	TK	S	Α	FF	FR	S	Α
2023	Jaguars	15	0	12	5	7	1	4	0.0	0.0	3	0	0	0	0	1	0	0	0	0	0	0	0	0	0	0	0
NFL TO	TALS	15	0	12	5	7	1	4	0.0	0.0	3	0	0	0	0	1	0	0	0	0	0	0	0	0	0	0	0

SINGLE-GAME HIGHS: DEFENSIVE

Tackles For Loss

Total Tackles 3 vs. San Francisco 49ers, Nov 12, 2023

2 at Tampa Bay Buccaneers, Dec 24, 2023

...1 more at 2.

Solo Tackles 2 at Tampa Bay Buccaneers, Dec 24, 2023

1 vs. Tennessee Titans, Nov 19, 2023

...2 more at 1.

				TACKLES							INTERCEPTIONS							O. FUMB							MIS	С		
DATE	OPPONENT	P/S	TK	S	Α	SK	YDS	TFL	YDS	QBH	NO	YDS	LG	TD I	PD	FF	FR	TD	YDS	TK	S	Α	FF	FR	S	Α	W/L	SCORE
09/10	at Colts											ON IN	IACT	IVE L	IST	•											W	31-21
09/17	Chiefs	Р	1	0	1	0.0	0.0	0	0	0	0	0	0	0	0	0	0	0	0	0	0	0	0	0	0	0	L	9-17
09/24	Texans	Р	0	0	0	0.0	0.0	0	0	0	0	0	0	0	0	0	0	0	0	0	0	0	0	0	0	0	L	17-37
10/01	Falcons	Р	0	0	0	0.0	0.0	0	0	0	0	0	0	0	0	0	0	0	0	0	0	0	0	0	0	0	W	23-7
10/08	at Bills	Р	1	1	0	0.0	0.0	0	0	0	0	0	0	0	0	0	0	0	0	0	0	0	0	0	0	0	W	25-20
10/15	Colts	Р	0	0	0	0.0	0.0	0	0	0	0	0	0	0	0	0	0	0	0	0	0	0	0	0	0	0	W	37-20
10/19	at Saints	Р	1	1	0	0.0	0.0	0	0	0	0	0	0	0	0	0	0	0	0	0	0	0	0	0	0	0	W	31-24
10/29	at Steelers											ON IN	IACT	IVE L	IST	•											W	20-10
11/12	49ers	Р	3	0	3	0.0	0.0	0	0	1	0	0	0	0	0	0	0	0	0	0	0	0	0	0	0	0	L	3-34
11/19	Titans	Р	2	1	1	0.0	0.0	0	0	0	0	0	0	0	0	0	0	0	0	0	0	0	0	0	0	0	W	34-14
11/26	at Texans	Р	0	0	0	0.0	0.0	0	0	0	0	0	0	0	0	0	0	0	0	0	0	0	0	0	0	0	W	24-21
12/04	Bengals	Р	0	0	0	0.0	0.0	0	0	0	0	0	0	0	0	0	0	0	0	0	0	0	0	0	0	0	L	31-34+
12/10	at Browns	Р	0	0	0	0.0	0.0	0	0	1	0	0	0	0	1	0	0	0	0	0	0	0	0	0	0	0	L	27-31
12/17	Ravens	Р	1	0	1	0.0	0.0	0	0	0	0	0	0	0	0	0	0	0	0	0	0	0	0	0	0	0	L	7-23
12/24	at Buccaneers	Р	2	2	0	0.0	0.0	1	4	0	0	0	0	0	0	0	0	0	0	0	0	0	0	0	0	0	L	12-30
12/31	Panthers	Р	1	0	1	0.0	0.0	0	0	0	0	0	0	0	0	0	0	0	0	0	0	0	0	0	0	0	W	26-0
01/07	at Titans	Р	0	0	0	0.0	0.0	0	0	1	0	0	0	0	0	0	0	0	0	0	0	0	0	0	0	0	L	20-28
2023 TO	TALS	15-0	12	5	7	0.0	0.0	1	4	3	0	0	0	0	1	0	0	0	0	0	0	0	0	0	0	0	9-8	

^{+ -} Overtime



TREVOR LAWRENCE | 16

POSITION: QUARTERBACK **HT:** 6-6 | **WT:** 220 | **DOB:** 10-6-1999

COLLEGE: CLEMSON

HOMETOWN: CARTERSVILLE, GA.

ACQ: D1-'21 EXP: 4th YEAR





KEY TRANSACTIONS

- Originally drafted by Jacksonville in the first round (1st overall) in the 2021 draft
- Signed a contract extension with Jacksonville on 6/14/24

PRO

Was named to the 2023 Pro Bowl Games

2023 (Jaguars)

- Was voted a team captain for the 2023 season
- Started in all 16 games he appeared in... He recorded 370 completions on 564 pass attempts for 4,016 yards and 21 touchdowns...

 Lawrence is the second quarterback in franchise history to record at least 300 completions in three consecutive seasons, and the only quarterback in franchise history to start his career with three seasons of at least 300 completions... Additionally, he posted 70 rushing attempts for 339 rushing yards and four touchdowns... His 339 rushing yards finished third in the NFL among quarterbacks who threw for at least 4,000 yards
- 1/7 at TEN: Completed 29 of 43 passes for 280 yards and two touchdowns... Rushed three times for 10 yards... Surpassed 4,000 passing yards for the second consecutive year
- 11/26 at HOU: Completed 23 passes on 38 attempts for 364 yards with one touchdown and one rushing touchdown... Recorded the most passing yards in a single game against the Texans in franchise history, passing QB Chad Henne (354) in Week 11 of the 2012 season... Set the second-most single-game passing yards in his career
- 11/19 vs. TEN: Completed 24 passes for 262 yards and two touchdowns... Rushed for 17 yards and two touchdowns on five attempts... Eclipsed 10,000 total career passing yards becoming the third youngest player in NFL history to reach 10,000 passing yards... Marked the first time in franchise history a quarterback recorded two passing touchdowns and two rushing touchdowns in a single game... Named AFC Offensive Player of the Week
- 10/29 at PIT: Completed 24 passes for 292 yards and a touchdown... Recorded his eighth consecutive game with at least 20 completions, setting a single-season franchise record... Posted the most completions by a Jaguar through Week 8 in team history

2022 (Jaguars)

- Was voted a team captain for the 2022 season
- Started all 17 regular season games and both playoff games... In the regular season he completed 387-of-584 passes for 4,113 yards and 25 touchdowns... His 4,113 passing yards ranked the ninth across the league and his 25 passing touchdowns ranked eighth... Had 62 rushing attempts for 291 yards and five touchdowns... In the postseason he completed 52-of-86 passes for 505 yards and five touchdowns and rushed four times for 34 yards... Despite only playing in two postseason games, Lawrence's five passing touchdowns tied with Cowboys Dak Prescott for second-most in the postseason only behind Chiefs QB Patrick Mahomes who completed seven passing touchdowns
- 1/14 vs. LAC: Completed 28-of-47 passes for 288 yards and four TDs in his first postseason contest... Lawrence's four TDs were the most thrown by any player in franchise history in a postseason game... Became the youngest player in postseason history to throw four touchdowns in one game
- 12/11 at TEN: Lawrence completed 30-of-42 passes for a career-high 368 yards, three passing touchdowns, one rushing touchdown, and a 121.9 rating... Lawrence surpassed 3,000 passing yards this season, becoming the first Jaguars QB to throw for at least 3,000 yards in each of the first two seasons of his career... Became the first player in franchise history with at least 300 passing yards, multiple passing touchdowns, and a rushing touchdown in a single game
- 11/27 vs. BAL: Lawrence completed 29-of-37 passes for 321 yards and 3 TDs, including a TD to WR Marvin Jones Jr. with 14 seconds remaining and a completion to WR Zay Jones for the game-winning two-point conversion... Finished with a career-high 129.8 rating, marking the highest in franchise history among quarterbacks with 37 or more passing attempts... It marked his fourth career game-winning drive
- 11/6 vs. L.V.: Completed 25-of-31 passes for 235 yards and one touchdown and a 109.0 QB rating... His 80.6 completion percentage was his third game over 80 percent, tying him with QB Mark Brunell and QB David Garrard for the most in franchise history... Rushed for a career-high 53 yards on six attempts

2021 (Jaguars)

- Voted a team captain for the 2021 season
- Finished his rookie season 359-of-602 for 3,641 passing yards and 12 touchdowns... Also compiled 334 rushing yards on 73 attempts and
- 1/9 vs. IND: Completed 23-of-32 passes for 223 yards and two TDs for a career-high passer rating of 111.8... Completed his first 12 passes of the game and capped off Jacksonville's first drive with a 2-yard TD pass to WR Laquon Treadwell
- 9/12 at HOU: Finished his Jaquars and NFL debut 28-of-51 for 332 yards, 3 TDs and 3 INTs... Lawrence's 332 yards passing was the fourth-



most by a rookie quarterback in their first start in NFL history... Lawrence is the only rookie in franchise history to throw for 300-plus yards and at least three TDs in a single game and is one of nine players in NFL history to throw for 300-plus yards and three TDs in their first career start

COLLEGE

- Started 36 of 40 games in three years at Clemson (2018-20)
- His career 34-2 record as a starter is the third-best winning percentage by a starting quarterback with at least 30 career starts since Division I split in 1978
- Completed 758-of-1138 career passes (66.6 percent) for 10,098 yards with 90 touchdowns
- Became the first quarterback in Atlantic Coast Conference history to win three ACC Championship games and was only the sixth quarterback in ACC history to record at least 10,000 career passing yards
- One of only 19 players in Clemson history to be a three-time All-ACC Academic Team honoree
- Holds Clemson career records in career winning percentage (.944), pass efficiency rating (164.3), yards per passing attempt (8.87) and tied for the most wins against Top 25 opponents (nine)
- 2018 ACC Rookie of the Year, ACC Offensive Rookie of the Year, Second-Team All-ACC, AP ACC Newcomer of the Year and All-ACC Academic selection
- 2019 First-team All-ACC selection and second straight All-ACC Academic selection
- 2020 voted ACC Player of the Year, ACC Offensive Player of the Year and First-Team All-ACC honoree

PFRSANAI

- He and his wife Marissa are expecting their first child
- Lawrence was the first No. 1 overall selection in Jaguars history
- Married his longtime girlfriend, Marissa, on April 10, 2021 shortly before the 2021 NFL Draft
- One of 19 players in Clemson history to be a three-time All-ACC Academic Team honoree
- Started growing out his hair on a dare with three teammates during his freshman year of high school
- Has two dogs, Indi and Jones
- Favorite band is Queen

			1	REVOR LAW	RENCE'S N	FL REGULA	R SEASON P	ASSING ST	ATISTICS					
DATE	TEAM	GP	GS	ATT.	CMP.	PCT.	YDS	AVG.	TD	INT.	LG	SK	LST	RATE
2021	Jaguars	17	17	602	359	59.6	3,641	6.0	12	17	58	32	238	71.9
2022	Jaguars	17	17	584	387	66.3	4,113	7.0	25	8	59t	27	184	95.2
2023	Jaguars	16	16	564	370	65.6	4,016	7.1	21	14	65t	35	224	88.5
TOTALS	5	50	50	1,750	1,116	63.8	11,770	6.7	58	39	65T	94	646	85.0

				TREVOR (AWRENCE'S	S NFL POST	SEASON P	ASSING ST	ATISTICS					
DATE	TEAM	GP	GS	ATT.	CMP.	PCT.	YDS	AVG.	TD	INT.	LG	SK	LST	RATE
2022	Jaguars	2	2	86	52	60.5	505	5.9	5	5	39t	4	27	72.1
TOTALS	5	2	2	86	52	60.5	505	5.9	5	5	39T	4	27	72.1

		TREVOR LAW	RENCE'S	NFL REGULAR SEASON RUSHING ST	TATISTICS	
DATE	TEAM	NO.	YDS.	AVG.	LG	TD
2021	Jaguars	73	334	4.6	26	2
2022	Jaguars	62	291	4.7	24	5
2023	Jaguars	70	339	4.8	26	4
TOTALS		205	964	4.7	26	11

		TREVOR LA	WRENCE'	S NFL POSTSEASON RUSHING S	TATISTICS	
DATE	TEAM	NO.	YDS.	AVG.	LG	TD
2022	Jaguars	4	34	8.5	12	0
TOTALS		4	34	8.5	12	0

			TRE	/OR LAW	RENCE'S	NFL RE	GULAR SE	ASON P	PASSII	NG/RUS	SHING	STATI	STICS						
								PASSI	NG							RUS	SHING		
DATE	TEAM	GP	GS	ATT.	CMP.	PCT.	YDS	AVG.	TD	INT.	LG	SK	LST	RATE	NO.	YDS.	AVG.	LG	TD
2021	Jaguars	17	17	602	359	59.6	3,641	6.0	12	17	58	32	238	71.9	73	334	4.6	26	2
2022	Jaguars	17	17	584	387	66.3	4,113	7.0	25	8	59t	27	184	95.2	62	291	4.7	24	5
2023	Jaguars	16	16	564	370	65.6	4,016	7.1	21	14	65t	35	224	88.5	70	339	4.8	26	4
TOTALS	;	50	50	1,750	1,116	63.8	11,770	6.7	58	39	65T	94	646	85.0	205	964	4.7	26	11

			TR	EVOR L	AWRENC	E'S NFL	POSTS	EASON F	PASSI	NG/RUS	SHING S	STATIS	TICS						
								PASS	SING							RU:	SHING		
DATE	TEAM	GP	GS	ATT.	CMP.	PCT.	YDS	AVG.	TD	INT.	LG	SK	LST	RATE	NO.	YDS.	AVG.	LG	TD
2022	Jaguars	2	2	86	52	60.5	505	5.9	5	5	39t	4	27	72.1	4	34	8.5	12	0
TOTALS	5	2	2	86	52	60.5	505	5.9	5	5	39T	4	27	72.1	4	34	8.5	12	0

SINGLE-GAME HIGHS: QUARTERBACK

Pass Attempts	54 at Seattle Seahawks, Oct 31, 2021	Passer Rating	129.8 vs. Baltimore Ravens, Nov 27, 2022
	51 at Houston Texans, Sep 12, 2021		125.4 vs. Cincinnati Bengals, Dec 04, 2023
Pass Completions	32 at Seattle Seahawks, Oct 31, 2021	Rush Attempts	10 vs. Indianapolis Colts, Jan 09, 2022
	30 at Tennessee Titans, Dec 11, 2022		8 at New Orleans Saints, Oct 19, 2023
Yards Passing	368 at Tennessee Titans, Dec 11, 2022		2 more at 8.
	364 at Houston Texans, Nov 26, 2023	Rushing Yards	59 at New Orleans Saints, Oct 19, 2023
TD Passes	4 vs. Dallas Cowboys, Dec 18, 2022		53 vs. Las Vegas Raiders, Nov 06, 2022
	3 at Cleveland Browns, Dec 10, 2023	Rushing Average	7.4 at New Orleans Saints, Oct 19, 2023
	4 more at 3.		7.3 at New York Jets, Dec 22, 2022
Long Passes	65t vs. Baltimore Ravens, Dec 17, 2023	Longest Runs	26 at New Orleans Saints, Oct 19, 2023
	59t at Tennessee Titans, Jan 07, 2024		26 at New York Jets, Dec 26, 2021
	1 more at 59.	Rushing TDs	2 vs. Tennessee Titans, Nov 19, 2023
Completion Percentage	90.9 at Indianapolis Colts, Oct 16, 2022		2 at Indianapolis Colts, Oct 16, 2022
	83.3 vs. Indianapolis Colts, Sep 18, 2022		

SINGLE-GAME HIGHS - POSTSEASON: QUARTERBACK

Pass Attempts	47 vs. Los Angeles Chargers, Jan 14, 2023	Completion Percentag	e 61.5 at Kansas City Chiefs, Jan 21, 2023
	39 at Kansas City Chiefs, Jan 21, 2023		59.6 vs. Los Angeles Chargers, Jan 14, 2023
Pass Completions	28 vs. Los Angeles Chargers, Jan 14, 2023	Passer Rating	74.4 at Kansas City Chiefs, Jan 21, 2023
	24 at Kansas City Chiefs, Jan 21, 2023		70.2 vs. Los Angeles Chargers, Jan 14, 2023
Yards Passing	288 vs. Los Angeles Chargers, Jan 14, 2023	Rush Attempts	3 at Kansas City Chiefs, Jan 21, 2023
	217 at Kansas City Chiefs, Jan 21, 2023		1 vs. Los Angeles Chargers, Jan 14, 2023
TD Passes	4 vs. Los Angeles Chargers, Jan 14, 2023	Rushing Yards	26 at Kansas City Chiefs, Jan 21, 2023
	1 at Kansas City Chiefs, Jan 21, 2023		8 vs. Los Angeles Chargers, Jan 14, 2023
Long Passes	39t vs. Los Angeles Chargers, Jan 14, 2023	Longest Runs	12 at Kansas City Chiefs, Jan 21, 2023
	37 at Kansas City Chiefs, Jan 21, 2023		11 at Kansas City Chiefs, Jan 21, 2023

300-YARD PASSING GAMES (8): REGULAR SEASON

		OCO TAND I ACCING CAL	ILO 10/1 NEODEAN DEAN	3011		
DATE	TEAM	NO.	YDS.	AVG.	LG	TD
09/12/21	at Texans	28	332	11.9	41t	3
10/17/21	DOLPHINS	25	319	12.8	29	1
10/23/22	GIANTS	22	310	14.1	34	0
11/27/22	RAVENS	29	321	11.1	29	3
12/11/22	at Titans	30	368	12.3	25	3
12/18/22	COWBOYS	27	318	11.8	59t	4
10/08/23	at Bills	25	315	12.6	32	1
11/26/23	at Texans	23	364	15.8	57	1

							P/	ASSING							RUSHII	NG			
DATE	OPPONENT	P/S	ATT	CMP	YDS	PCT	Y/A	Y/C	TD	INT	LG	SK/YD	RATE	ATT	YDS	LG	TD	W/L	SCORE
09/10	at Colts	S	32	24	241	75.0	7.5	10.0	2	1	29	2/4	103.8	7	21	11	0	W	31-21
09/17	Chiefs	S	41	22	216	53.7	5.3	9.8	0	0	45	4/18	68.8	5	26	18	0	L	9-17
09/24	Texans	S	40	27	279	67.5	7.0	10.3	1	1	28	0/0	85.3	3	12	8	0	L	17-37
10/01	Falcons	S	30	23	207	76.7	6.9	9.0	1	0	30t	2/12	105.8	8	42	22	0	W	23-7
10/08	at Bills	S	37	25	315	67.6	8.5	12.6	1	0	32	5/37	102.9	7	31	11	0	W	25-20
10/15	Colts	S	30	20	181	66.7	6.0	9.1	2	1	29t	3/33	91.1	3	15	8	0	W	37-20
10/19	at Saints	S	29	20	204	69.0	7.0	10.2	1	0	44t	0/0	100.4	8	59	26	0	W	31-24
10/29	at Steelers	S	32	24	292	75.0	9.1	12.2	1	1	56t	3/21	100.0	1	10	10	0	W	20-10
11/12	49ers	S	29	17	185	58.6	6.4	10.9	0	2	39	5/28	48.8	2	7	4	0	L	3-34
11/19	Titans	S	32	24	262	75.0	8.2	10.9	2	0	34	1/1	119.5	5	17	9t	2	W	34-14
11/26	at Texans	S	38	23	364	60.5	9.6	15.8	1	1	57	0/0	90.2	2	0	1t	1	W	24-21
12/04	Bengals	S	29	22	258	75.9	8.9	11.7	2	0	26	2/14	125.4	5	8	2	1	L	31-34+
12/10	at Browns	S	50	28	257	56.0	5.1	9.2	3	3	23	4/22	65.2	3	11	7	0	L	27-31
12/17	Ravens	S	43	25	264	58.1	6.1	10.6	1	0	65t	1/6	83.9	4	41	13	0	L	7-23
12/24	at Buccaneers	S	29	17	211	58.6	7.3	12.4	1	2	25	3/28	64.0	4	29	15	0	L	12-30
12/31	Panthers							C	N INA	CTIVE	LIST							W	26-0
01/07	at Titans	S	43	29	280	67.4	6.5	9.7	2	2	59t	0/0	81.5	3	10	8	0	L	20-28
2023 TO	TALS	16-16	564	370	4,016	65.6	7.1	10.9	21	14	65T	35/224	88.5	70	339	26	4	9-8	

^{+ -} Overtime



JEREMIAH LEDBETTER | 99

POSITION: DEFENSIVE TACKLE
HT: 6-3 | WT: 299 | DOB: 5-29-1994
COLLEGE: ARKANSAS
HOMETOWN: GAINESVILLE, GA.
ACQ: FA-'21
EXP: 8th YEAR



@leddy_55



@leddy5455



- Originally selected by Detroit in the sixth round (205th overall) of the 2017 Draft
- Signed to Tampa Bay's practice squad on 9/3/18
- Signed to Baltimore's practice squad on 10/2/19
- Signed to Tampa Bay's practice squad on 10/22/19
- Signed to Arizona's practice squad on 9/3/21
- Signed to Jacksonville's practice squad on 11/1/21
- Signed to Jacksonville's active roster on 12/28/22
- Re-signed by Jacksonville on 3/13/24

PRO

2023 (Jaguars)

- Saw action in all 17 games (two starts) and recorded 24 tackles (seven solo), one quarterback hit, one tackle for loss, one pass defensed and one fumble recovery
- 12/10 at CLE: Recorded four total tackles (two solo), one tackle for loss and one fumble recovery
- 10/15 vs. IND: Made his first career start on the defensive line and posted three total tackles

2022 (Jaguars)

- Spent most of the season on the practice squad and saw action against the Jets in Week 16
- 12/22 at NYJ: Saw action on defense

2021 (Jaguars)

· Spent the season on the practice squad

2020 (Buccaneers)

• Appeared in three games and recorded two tackles, including 1.0 sack, one tackle for loss and two QB hits

2019 (Ravens)

• Member of Ravens practice squad

2018 (Buccaneers)

· Appeared in one game and recorded one tackle

2017 (Lions)

Played in 16 games and recorded six total tackles including 0.5 sack and four QB Hits

COLLEGE

- In two seasons at Arkansas, compiled 104 tackles, including 15.0 for loss and 7.5 sacks... Started 25 of 26 games played
- Played two seasons at Hutchinson Community College (2013-14)... Finished his junior college career with 144 total tackles and 22.5 career sacks... His 22.5 career sacks ranks second in Blue Dragons history

PERSONAL

- Father, Weldon, played running back at Oklahoma from 1979-82 and was selected in the seventh round of the 1983 NFL Draft by the Tampa Bay Buccaneers
- Cousin, Isaac Byrd, played wide receiver at Kansas and was a sixth-round selection by the Tennessee Titans in the 1997 NFL Draft



			J	EREN	AIAH	(ED	BETTE	R'S N	FL RE	GULAI	R SEAS	SON E	EFENS	SIVE	STA		CS										
							TA	CKLES	5			١N	ITERC	EPT	ONS	;		0. F	UMB	}			ST			MIS	SC
DATE	TEAM	GP	GS	TK	S	Α	TFL	YDS	SK	YDS	QBH	NO	YDS	LG	TD	PD	FF	FR	TD	YDS	TK	S	Α	FF	FR	S	Α
2017	Lions	16	0	14	6	8	0	0	0.5	1.5	4	0	0	0	0	0	0	0	0	0	0	0	0	0	0	0	0
2018	Buccaneers	1	0	1	1	0	0	0	0.0	0.0	0	0	0	0	0	0	0	0	0	0	0	0	0	0	0	0	0
2019	Buccaneers	0	0	0	0	0	0	0	0.0	0.0	0	0	0	0	0	0	0	0	0	0	0	0	0	0	0	0	0
2020	Buccaneers	3	0	3	2	1	1	11	1.0	11.0	2	0	0	0	0	0	0	0	0	0	0	0	0	0	0	0	0
2021	Cardinals	0	0	0	0	0	0	0	0.0	0.0	0	0	0	0	0	0	0	0	0	0	0	0	0	0	0	0	0
							We	ent fro	m Ar	izona	to Jac	kson	ville.										Ţ,			Ċ	
2021	Jaguars	0	0	0	0	0	0	0	0.0	0.0	0	0	0	0	0	0	0	0	0	0	0	0	0	0	0	0	0
2021	TOTAL	0	0	0	0	0	0	0	0.0	0.0	0	0	0	0	0	0	0	0	0	0	0	0	0	0	0	0	0
2022	Jaguars	1	0	0	0	0	0	0	0.0	0.0	1	0	0	0	0	0	0	0	0	0	0	0	0	0	0	0	0
2023	Jaguars	17	2	24	7	17	1	0	0.0	0.0	1	0	0	0	0	1	0	1	0	0	0	0	0	0	0	0	0
NFL TO	TALS	38	2	42	16	26	2	11	1.5	12.5	8	0	0	0	0	1	0	1	0	0	0	0	0	0	0	0	0

SINGLE-GAME HIGHS: DEFENSIVE

Total Tackles 4 at Cleveland Browns, Dec 10, 2023

4 vs. Houston Texans, Sep 24, 2023

Solo Tackles 3 vs. Houston Texans, Sep 24, 2023

2 vs. Baltimore Ravens, Dec 17, 2023

...1 more at 2.

Sacks 1.0 at Detroit Lions, Dec 26, 2020

0.5 at Chicago Bears, Nov 19, 2017

Fumble Recoveries 1 at Cleveland Browns, Dec 10, 2023

Tackles For Loss 1 at Cleveland Browns, Dec 10, 2023

1 at Detroit Lions, Dec 26, 2020

2023 GAME-BY-GAME REGULAR-SEASON STATISTICS (JAGUARS)

							CKL	(3			IN	TERC		ONE			0. F	IIVI-				ŝΤ		-	MIS			
DATE	OPPONENT	P/S	TK	S	Α	SK	YDS	TFL	YDS	QBH	NO	YDS	LG	TD	PD	FF	FR	TD	YDS	TK	S	Α	FF	FR	S	Α	W/L	SCORE
09/10	at Colts	Р	1	0	1	0.0	0.0	0	0	0	0	0	0	0	0	0	0	0	0	0	0	0	0	0	0	0	W	31-21
09/17	Chiefs	Р	0	0	0	0.0	0.0	0	0	0	0	0	0	0	0	0	0	0	0	0	0	0	0	0	0	0	L	9-17
09/24	Texans	Р	4	3	1	0.0	0.0	0	0	0	0	0	0	0	0	0	0	0	0	0	0	0	0	0	0	0	L	17-37
10/01	Falcons	Р	0	0	0	0.0	0.0	0	0	0	0	0	0	0	0	0	0	0	0	0	0	0	0	0	0	0	W	23-7
10/08	at Bills	Р	0	0	0	0.0	0.0	0	0	1	0	0	0	0	0	0	0	0	0	0	0	0	0	0	0	0	W	25-20
10/15	Colts	S	3	0	3	0.0	0.0	0	0	0	0	0	0	0	0	0	0	0	0	0	0	0	0	0	0	0	W	37-20
10/19	at Saints	S	3	0	3	0.0	0.0	0	0	0	0	0	0	0	0	0	0	0	0	0	0	0	0	0	0	0	W	31-24
10/29	at Steelers	Р	0	0	0	0.0	0.0	0	0	0	0	0	0	0	0	0	0	0	0	0	0	0	0	0	0	0	W	20-10
11/12	49ers	Р	2	0	2	0.0	0.0	0	0	0	0	0	0	0	0	0	0	0	0	0	0	0	0	0	0	0	L	3-34
11/19	Titans	Р	1	0	1	0.0	0.0	0	0	0	0	0	0	0	0	0	0	0	0	0	0	0	0	0	0	0	W	34-14
11/26	at Texans	Р	0	0	0	0.0	0.0	0	0	0	0	0	0	0	1	0	0	0	0	0	0	0	0	0	0	0	W	24-21
12/04	Bengals	Р	1	0	1	0.0	0.0	0	0	0	0	0	0	0	0	0	0	0	0	0	0	0	0	0	0	0	L	31-34+
12/10	at Browns	Р	4	2	2	0.0	0.0	1	0	0	0	0	0	0	0	0	1	0	0	0	0	0	0	0	0	0	L	27-31
12/17	Ravens	Р	2	2	0	0.0	0.0	0	0	0	0	0	0	0	0	0	0	0	0	0	0	0	0	0	0	0	L	7-23
12/24	at Buccaneers	Р	1	0	1	0.0	0.0	0	0	0	0	0	0	0	0	0	0	0	0	0	0	0	0	0	0	0	L	12-30
12/31	Panthers	Р	1	0	1	0.0	0.0	0	0	0	0	0	0	0	0	0	0	0	0	0	0	0	0	0	0	0	W	26-0
01/07	at Titans	Р	1	0	1	0.0	0.0	0	0	0	0	0	0	0	0	0	0	0	0	0	0	0	0	0	0	0	L	20-28
2023 TC	TALS	17-2	24	7	17	0.0	0.0	1	0	1	0	0	0	0	1	0	1	0	0	0	0	0	0	0	0	0	9-8	

^{+ -} Overtime

2020 GAME-BY-GAME POSTSEASON STATISTICS (BUCCANEERS)

					I	ACKL	ES				NTERO	EPTI	ONS		0	. FUM	В		9	T		MI	SC		
DATE	OPPONENT	P/S	TK	S A	SK	YDS	TFL	YDS	QBH	NO	YDS	LG	TD F	D	FF F	R TI	YDS	TK	S	A F	F FF	S	Α	W/L	SCORE
01/09	at Football Team										ON I	NACT	IVE L	ST										W	31-23
01/17	at Saints										ON I	NACT	IVE L	ST										W	30-20
01/24	at Packers										ON I	NACT	IVE L	ST										W	31-26
02/07	Chiefs										ON I	NACT	IVE L	ST										W	31-9
2020 TO	TALS		0	0 0	0.0	0.0	0	0	0	0	0	0	0	0	0	0 (0	0	0	0	0 (0	0	4-0	





CAM LITTLE | 39

POSITION: KICKER

HT: 6-1 | WT: 172 | DOB: 8-17-2003

COLLEGE: ARKANSAS

HOMETOWN: MOORE, OKLA.

ACQ: D6-'24

EXP: R



KEY TRANSACTIONS

• Originally drafted by Jacksonville in the sixth round (212th overall) in the 2024 draft

COLLEGE

- Named 2023 First-Team All-SEC, 2022 Fall SEC Academic Honor Roll, 2021 Freshman All-American (PFF, FWAA, The Athletic), 2021 SEC All-Freshman Team (Coaches), and 2021 First-Year SEC Academic Honor Roll
- Converted 53 field goals on 64 attempts (82.8%) and converted 100% of his extra point attempts (129)... His 82.8 field goal percentage ranks first in school history
- Converted seven 50+ yard field goals which is the second most in school history

PERSONAL

- Son of Ronda and Todd Little
- Rated as a five-star kicker and punter in 2020
- Often volunteers in support of the Down syndrome community

				CAM LITTI	E'S COLLEGE	KICKING ST <i>i</i>	ATISTICS				
DATE	TEAM	GP	FGM	FGA	PCT.	LG	ХP	XPA	PCT.	BLK	PTS
2021	Arkansas	13	20	24	83.3	51	46	46	100.0	0	106
2022	Arkansas	12	12	15	80.0	51	45	45	100.0	0	81
2023	Arkansas	12	20	24	83.3	56	33	33	100.0	0	93
TOTALS	5	37	52	63	82.5	56	124	124	100.0	0	280

			CAM	LITTLE'S COLL	EGE FIELD-GO	AL ACCURACY	STATISTICS				
DATE	TEAM	1-19	PCT.	20-29	PCT.	30-39	PCT.	40-49	PCT.	50+	PCT.
2021	Arkansas	0-0	0.0	7-7	100.0	6-7	85.7	6-7	85.7	1-3	33.3
2022	Arkansas	0-0	0.0	4-4	100.0	5-5	100.0	1-3	33.3	2-3	66.7
2023	Arkansas	0-0	0.0	7-7	100.0	4-5	80.0	5-7	71.4	4-5	80.0
TOTALS	5	0-0	0.0	18-18	100.0	15-17	88.2	12-17	70.6	7-11	63.6

COLLEGE 2023 GAME-BY-GAME STATISTICS (ARKANSAS)


				FIELD GOA	LS			EXT	RA POINTS				
DATE	OPPONENT		FGM	FGA	PCT	LG	XP	XPA	PCT	BLK	PTS	W/L	SCORE
09/02	Western Caro.	Р	0	0	0.0	0	8	8	100.0	0	8	W	56-13
09/09	Kent St.	Р	0	0	0.0	0	4	4	100.0	0	4	W	7-3
09/16	BYU	Р	1	2	50.0	26	4	4	100.0	0	7	L	31-38
09/23	at LSU	Р	3	3	100.0	40	2	2	100.0	0	11	L	31-34
09/30	at Texas A&M	Р	3	3	100.0	52	1	1	100.0	0	10	L	22-34
10/07	at Ole Miss	Р	2	2	100.0	56	2	2	100.0	0	8	L	20-27
10/14	at Alabama	Р	2	2	100.0	55	1	1	100.0	0	7	L	21-24
10/21	Mississippi St.	Р	1	1	100.0	24	0	0	0.0	0	3	L	3-7
11/04	at Florida	Р	4	5	80.0	49	3	3	100.0	0	15	W	39-36
11/11	Auburn	Р	1	1	100.0	39	1	1	100.0	0	4	L	10-48
11/18	FIU	Р	3	5	60.0	41	5	5	100.0	0	14	W	44-20
11/24	Missouri	Р	0	0	0.0	0	2	2	100.0	0	2	L	14-48
2023 TO	OTALS	12	20	24	83.3	56	33	33	100.0	0	93	4-8	





WALKER LITTLE 72

POSITION: OFFENSIVE LINEMAN
HT: 6-7 | WT: 325 | DOB: 4-1-1999
COLLEGE: STANFORD
HOMETOWN: HOUSTON, TEXAS
ACQ: D2-'21
EXP: 4th YEAR





KEY TRANSACTIONS

• Originally drafted by Jacksonville in the second round (45th overall) in the 2021 draft

PRI

2023 (Jaguars)

- Saw action in 14 games with 11 starts... Seven starts at left tackle and four at left guard
- 11/26 at HOU: Started at left guard and played all 76 offensive snaps... Switched to left tackle in the first quarter due to an injury on the offensive line... Saw action on special teams
- 9/24 vs. HOU: Started at left tackle and played all 73 offensive snaps and five special teams snaps
- 9/10 at IND: Started at left tackle and played all 70 offensive snaps and five special teams snaps

2022 (Jaguars)

- · Saw action in all 17 regular season games with three starts and started both postseason games
- 1/14 vs. LAC: Started at left tackle and played all 74 offensive snaps and three special teams snaps
- 12/22 at NYJ: Started at left tackle and played all 72 offensive snaps and six special teams snaps

2021 (Jaguars)

- Appeared in nine games with three starts as a rookie
- 1/9 vs. IND: Started at left tackle and played all 68 offensive snaps
- 11/7 vs. BUF: Started at left tackle for the first time in his career and played all 61 offensive snaps... Replaced an injured Cam Robinson
- 10/17 vs. MIA: Saw action on RB James Robinson's 1-yard touchdown run in the second quarter... Helped Robinson score a rushing TD in his fourth straight game

COLLEGE

- Started 13 games in 2018 and earned All-Pac 12 First Team honors as a sophomore in 2018 prior to missing the 2019 season (knee injury)
- Opted out of the 2020 season due to COVID-19
- Voted Pac-12 Freshman Co-Offensive Player of the year as well as All-Pac-12 honorable mention in 2017
- Helped Bryce Love set single-game school record with 301 rushing yards (vs. Arizona State) in third career start
- Stanford's first true freshman to start at left tackle since 2000 (Kirk Chambers)

PERSONAL

- Is one-quarter Jamaican from his maternal grandmother and has visited Jamaica throughout his high school and college years
- Led his high school (Episcopal) to a state title in 2014
- Grandfather, Gene Little, played football at Rice and professionally for the New York Giants
- Uncle, Jack Little, played football at Texas A&M and professionally for the Baltimore Colts

				WALKER LITTLE'S NFL REGULAR SEASON STATISTICS
DATE	TEAM	GP	GS	
2021	Jaguars	9	3	
2022	Jaguars	17	3	
2023	Jaguars	14	11	
NFL TO	TALS	40	17	

				WALKER LITTLE'S NFL POSTSEASON STATISTICS
DATE	TEAM	GP	GS	
2022	Jaguars	2	2	
NFL TO	TALS	2	2	



DATE	OPPONENT	P/S		W/L	SCORE
09/10	at Colts	S		W	31-21
09/17	Chiefs	S		L	9-17
09/24	Texans	S		L	17-37
10/01	Falcons	S		W	23-7
10/08	at Bills	S		W	25-20
10/15	Colts		ON INACTIVE LIST	W	37-20
10/19	at Saints		INACTIVE	W	31-24
10/29	at Steelers	Р		W	20-10
11/12	49ers	S		L	3-34
11/19	Titans	S		W	34-14
11/26	at Texans	S		W	24-21
12/04	Bengals	S		L	31-34+
12/10	at Browns		ON INACTIVE LIST	L	27-31
12/17	Ravens	S		L	7-23
12/24	at Buccaneers	S		L	12-30
12/31	Panthers	Р		W	26-0
01/07	at Titans	Р		L	20-28
2023 TO	TALS	14-11		9-8	

^{+ -} Overtime



DEVIN LLOYD 33

POSITION: LINEBACKER
HT: 6-3 | WT: 235 | DOB: 9-30-1998
COLLEGE: UTAH
HOMETOWN: CHULA VISTA, CALIF.
ACQ: D1-'22





KEY TRANSACTIONS

• Originally drafted by Jacksonville in the first round (27th overall) in the 2022 draft

EXP: 3rd YEAR

PRI

2023 (Jaguars)

- Played in and started 15 games... Recorded 127 tackles (75 solo), seven passes defensed, two tackles for loss, two fumble recoveries and one quarterback hit
- 11/26 at HOU: Recorded eight total tackles (six solo) with one tackle for loss and one pass defensed... Achieved 100 career solo tackles
- 11/12 vs. S.F.: Recorded 10 total tackles (seven solo) and saw action on special teams... Tied for the third-most single-game tackles against the 49ers in team history
- 9/10 at IND: Started at linebacker and recorded his third career fumble recovery in the season debut

2022 (Jaguars)

- Started 15 out of 17 regular season games and started both postseason games... In the regular season he posted 115 tackles (59 solo), eight passes defensed, three interceptions, and two fumble recoveries... In the postseason he posted 13 tackles (seven solo), two quarterback hits, one tackle for loss, and one pass defensed... Lloyd's three interceptions tied for the most interceptions by a linebacker in the 2022 season
- Voted the Defensive Rookie of the Month for September after posting 24 total tackles, six passes defensed and two interceptions
- 10/2 at PHI: Started at linebacker and recorded a career-high 14 tackles (four solo)
- 9/25 at LAC: Posted an INT in his second consecutive game and is leading all NFL rookies in INTs... He is the first rookie in franchise history to record two INTs in their first three career games... Recorded seven tackles (five solo) and three passes defensed
- 9/18 vs. IND: Recorded a team-high six tackles (three solo) and one pass defensed... Posted his first career interception in his second career game
- 9/11 at WAS: Started at linebacker and recorded a team-high 11 tackles (8 solo) in his NFL debut... 11 tackles is the most by a player in his NFL debut since LB Devin Bush recorded 11 tackles in 2019

COLLEGE

- 47 career games as a Ute with 32 starts
- 2021 Consensus All-America, the tenth such Ute in program history
- Finished his career with 43 tackles for loss, fourth-most in program history
- Tied for second-most TFLs in a season (22 in 2021)
- Finished the 2021 season as the only active Pac-12 player with three career interception return TDs
- One of six Utes all-time with three-plus career interception return TDs
- Three games in 2021 with a 90-plus grade by PFF, leading all linebackers nationally
- Ten career All-America accolades, including eight First Team honors in 2021
- Two-time Butkus Award Finalist (2020, 2021)

PERSONAL

- In July 2024, participated on a mission trip to Zimbabwe
- Attended the 2023 UK Player Tour with WR Jamal Agnew, OLB Josh Hines-Allen, and six other players from different teams around the league
- Son of Joe Lloyd and Ronyta Johnson
- Both his mother and his father served in the military
- Communications major
- Born in Kansas City

				DI	EVIN 1	LOYD	'S NF	L REGI	ULAR	SEAS	ON DE	FENS	SIVE S	TATI	STIC	S											
							TAC	(LES				11	NTERC	EPT	IONS	3		0. F	UME	3			ST			MIS	SC
DATE	TEAM	GP	GS	TK	S	Α	TFL	YDS	SK	YDS	QBH	Ю	YDS	LG	TD	PD	FF	FR	TD	YDS	ΤK	S	Α	FF	FR	S	Α
2022	Jaguars	17	15	115	59	56	0	0	0.0	0.0	2	3	42	19	0	8	0	2	0	28	0	0	0	0	0	0	0
2023	Jaguars	15	15	127	75	52	2	3	0.0	0.0	1	0	0	0	0	7	0	2	0	13	0	0	0	0	0	0	0
NFL TO	TALS	32	30	242	134	108	2	3	0.0	0.0	3	3	42	19	0	15	0	4	0	41	0	0	0	0	0	0	0



					DE	VIN	LL0\	'D'S N	FL PO	STSE	ASON I	DEFEN	ISIVE	STAT	STIC	2S											
							T	ACKLE	S				NTERO	EPTI	ONS	;		0. F	UME	3			ST			MI:	SC
DATE	TEAM	GP	GS	TK	S	Α	TFL	YDS	SK	YDS	QBH	О	YDS	LG	TD	PD	FF	FR	TD	YDS	TK	S	A	FF	FR	S	Α
2022	Jaguars	2	2	13	7	6	1	0	0.0	0.0	2	0	0	0	0	1	0	0	0	0	0	0	0	0	0	0	0
NFL TO	TALS	2	2	13	7	6	1	0	0.0	0.0	2	0	0	0	0	1	0	0	0	0	0	0	0	0	0	0	0

SINGLE-GAME HIGHS: DEFENSIVE

Total Tackles	14 at Philadelphia Eagles, Oct 02, 2022 11 vs. Baltimore Ravens, Dec 17, 2023	Tackles For Loss	1 at Tampa Bay Buccaneers, Dec 24, 2023 1 at Houston Texans, Nov 26, 2023
	7 more at 11.	Interceptions	1 at New York Jets, Dec 22, 2022
Solo Tackles	8 vs. Baltimore Ravens, Dec 17, 2023		1 at Los Angeles Chargers, Sep 25, 2022
	8 vs. Cincinnati Bengals, Dec 04, 2023		1 more at 1.
	1 more at 8.	Interception Return Yards	19 at New York Jets, Dec 22, 2022
Passes Defensed	3 at Los Angeles Chargers, Sep 25, 2022		13 vs. Indianapolis Colts, Sep 18, 2022
	3 vs. Indianapolis Colts, Sep 18, 2022	Longest Opp Fumble Return	17 at Kansas City Chiefs, Nov 13, 2022
Fumble Recoveries	1 at Cleveland Browns, Dec 10, 2023		13 at Cleveland Browns, Dec 10, 2023
	1 at Indianapolis Colts, Sep 10, 2023		
	2 more at 1.		

SINGLE-GAME HIGHS - POSTSEASON: DEFENSIVE

Total Tackles8 at Kansas City Chiefs, Jan 21, 2023Passes Defensed1 vs. Los Angeles Chargers, Jan 14, 20235 vs. Los Angeles Chargers, Jan 14, 2023Tackles For Loss1 vs. Los Angeles Chargers, Jan 14, 2023Solo Tackles4 vs. Los Angeles Chargers, Jan 14, 2023

3 at Kansas City Chiefs, Jan 21, 2023

2023 GAME-BY-GAME REGULAR-SEASON STATISTICS (JAGUARS)

						TA	CKLES				IN	TERCI	ΕΡΤΙ	ONS			0. Fl	JMB	}		S	T		МІ	SC		
DATE	OPPONENT	P/S	TK	S	Α	SK	YDS	TFL	YDS	QBH	NO	YDS	LG	TD	PD	FF	FR	TD	YDS	TK	S	A FF	FR	S	Α	W/L	SCORE
09/10	at Colts	S	3	1	2	0.0	0.0	0	0	0	0	0	0	0	0	0	1	0	0	0	0 (0 0	0	0	0	W	31-21
09/17	Chiefs	S	11	5	6	0.0	0.0	0	0	0	0	0	0	0	2	0	0	0	0	0	0 (0 0	0	0	0	L	9-17
09/24	Texans	S	5	2	3	0.0	0.0	0	0	0	0	0	0	0	1	0	0	0	0	0	0 (0 0	0	0	0	L	17-37
10/01	Falcons										0	N INA	CTI\	/E LI	ST											W	23-7
10/08	at Bills										0	N INA	CTI	/E LI	ST											W	25-20
10/15	Colts	S	9	7	2	0.0	0.0	0	0	0	0	0	0	0	2	0	0	0	0	0	0 (0 0	0	0	0	W	37-20
10/19	at Saints	S	11	5	6	0.0	0.0	0	0	0	0	0	0	0	1	0	0	0	0	0	0 (0 0	0	0	0	W	31-24
10/29	at Steelers	S	9	7	2	0.0	0.0	0	0	0	0	0	0	0	0	0	0	0	0	0	0 (0 0	0	0	0	W	20-10
11/12	49ers	S	10	7	3	0.0	0.0	0	0	0	0	0	0	0	0	0	0	0	0	0	0 (0 0	0	0	0	L	3-34
11/19	Titans	S	11	5	6	0.0	0.0	0	0	0	0	0	0	0	0	0	0	0	0	0	0 (0 0	0	0	0	W	34-14
11/26	at Texans	S	8	6	2	0.0	0.0	1	1	0	0	0	0	0	1	0	0	0	0	0	0 (0 0	0	0	0	W	24-21
12/04	Bengals	S	11	8	3	0.0	0.0	0	0	0	0	0	0	0	0	0	0	0	0	0	0 (0 0	0	0	0	L	31-34+
12/10	at Browns	S	11	4	7	0.0	0.0	0	0	0	0	0	0	0	0	0	1	0	13	0	0 (0 0	0	0	0	L	27-31
12/17	Ravens	S	11	8	3	0.0	0.0	0	0	0	0	0	0	0	0	0	0	0	0	0	0 (0 0	0	0	0	L	7-23
12/24	at Buccaneers	S	5	3	2	0.0	0.0	1	2	0	0	0	0	0	0	0	0	0	0	0	0 (0 0	0	0	0	L	12-30
12/31	Panthers	S	6	3	3	0.0	0.0	0	0	0	0	0	0	0	0	0	0	0	0	0	0 (0 0	0	0	0	W	26-0
01/07	at Titans	S	6	4	2	0.0	0.0	0	0	1	0	0	0	0	0	0	0	0	0	0	0 (0 0	0	0	0	L	20-28
2023 TO	OTALS	15-15	127	75	52	0.0	0.0	2	3	1	0	0	0	0	7	0	2	0	13	0	0 (0 0	0	0	0	9-8	

+ - Overtime



ROSS MATISCIK | 46

POSITION: LONG SNAPPER
HT: 6-0 | WT: 240 | DOB: 9-13-1996
COLLEGE: BAYLOR
HOMETOWN: MCKINNEY, TEXAS
ACQ: FA-'20







KEY TRANSACTIONS

• Originally signed by Jacksonville as a rookie free agent on 4/28/20

EXP: 5th YEAR

PRO

2023 (Jaguars)

- Saw action in all 17 games and was named to the Associated Press All-Pro First Team and Pro Bowl Games for the first time in his career... On special teams, he totaled eight tackles, one forced fumble, and one fumble recovery... After recording one fumble and one fumble recovery in Week 11, he became the first long snapper since 49ers Brian Jennings in 2005 to record a forced fumble and a fumble recovery in the same game... His eight solo tackles on special teams led the NFL among long snappers
- 12/10 at CLE: Served as team's long snapper on 10 special teams snaps... Posted two tackles on special teams... Holds the most solo tackles by a long snapper in the NFL
- 11/19 vs. TEN: Recorded one tackle, one forced fumble and one fumble recovery on special teams... Became the first long snapper since 49ers' LS Brian Jennings (2005) to record a forced fumble and a fumble recovery in a single game
- 9/17 vs. K.C.: Served as team's long snapper on eight special teams snaps and recorded one special teams tackle

2022 (Jaguars)

- Handled long snapping duties in all 17 regular season games and both postseason games... He recorded four special teams tackles (one solo)
- 12/11 at TEN: Served as team's long snapper on six special teams snaps and recorded one special teams tackle
- 12/4 at DET: Served as team's long snapper on five special teams snaps and recorded one special teams tackle
- 10/16 at IND: Served as team's long snapper on six special teams snaps and recorded one special teams tackle

2021 (Jaguars)

- Handled long snapping duties in all 17 games in 2021
- 10/17 vs. MIA: Handled long snapping duties, helping K Matthew Wright convert on the game-tying 54-yard and game-winning 53-yard field goals
- 9/19 vs. DEN: Served as team's long snapper and recorded one special teams tackle on a punt return

2020 (Jaguars)

- Handled the team's long snapping duties in all 16 games of the season
- 9/13 vs. IND: Served as the team's long snapper in NFL debut

COLLEGE

- Appeared in 52 games throughout his college career, seeing time as a long snapper for punts and placekicks, while also appearing at linebacker
- Played in 14 games in 2019, snapping on all punts and kicks, and made 13 tackles, including 1.0 sack
- Served as the team's long snapper for all 13 games and made 11 tackles on defense in 2018
- Played in 12 games as a sophomore in 2017 and totaled four tackles, one fumble recovery and one forced fumble
- Played in 12 games as a freshman and served as the primary long snapper

PERSONAL

- · Attended McKinney Boyd (McKinney, Texas) High School and was a 2014 all-state selection at linebacker
- Father, Marty, played football at Bowling Green
- Brother, Paine, played football at Rice

		ROS	S MATISCIK'S NFL REGULAR SEASON STATISTICS
DATE	TEAM	GP	
2020	Jaguars	16	
2021	Jaguars	17	
2022	Jaguars	17	
2023	Jaguars	17	
NFL TO	TALS	67	



			ROSS MATISCIK'S NFL POSTSEASON STATISTICS
DATE	TEAM	GP	
2022	Jaguars	2	
NFL TO	TALS	2	

DATE	OPPONENT		W/L	S
09/10	at Colts	Р	W	3
	Chiefs	Р	L	١ ،
	Texans	Р	L	1
	Falcons	Р	W	2
	at Bills	Р	W	2
	Colts	Р	W	3
	at Saints	Р	W	3
10/29	at Steelers	Р	W	21
11/12	49ers	Р	L	3
	Titans	Р	W	34
	at Texans	Р	W	24
	Bengals	Р	L	31
	at Browns	Р	L	2'
	Ravens	Р	L	7
12/24	at Buccaneers	Р	L	1:
12/31	Panthers	Р	W	2
01/07	at Titans	Р	L	2
2023 TOT	TALS	17	9-8	

^{+ -} Overtime



VENTRELL MILLER | 51

POSITION: LINEBACKER **HT**: 6-0 | **WT**: 232 | **DOB**: 1-15-1999

COLLEGE: FLORIDA HOMETOWN: LAKELAND, FLA.

ACQ: D4-'23 EXP: 2nd YEAR





KEY TRANSACTIONS

• Originally drafted by Jacksonville in the fourth round (127th overall) of the 2023 Draft

PRO

2023 (Jaguars)

. Spent the season on injured reserve

COLLEGE

- Finished his career with 240 total tackles (124 solo), 23.5 tackles for loss, 7.5 sacks, two forced fumbles, two fumble recoveries and one interception in 49 games played
- Was a two-time SEC Defensive Player of the Week in 2020
- Recorded a career-high 16 total tackles against LSU on 12/12/20

PERSONAL

• Majored in Family, Youth and Community Sciences

				VEN	ITRI	11	MILLE	R'S N	FL RE	GULAI	R SEAS	ON D	EFENS	IVE S	IAI	ISTIC	S										
					NTERO	EPTI	ONS	;		0. F	UME	}			ST			MI	SC								
DATE	TEAM	GP	GS	ΤK	S	Α	TFL	YDS	SK	YDS	QBH	NO	YDS	LG	J	PD	FF	FR	TD	YDS	TK	S	Α	FF	FR	S	Α
2023	Jaguars	0	0	0	0	0	0	0	0.0	0.0	0	0	0	0	0	0	0	0	0	0	0	0	0	0	0	0	0
NFL TO	TALS	0	0	0	0	0	0	0	0.0	0.0	0	0	0	0	0	0	0	0	0	0	0	0	0	0	0	0	0

2023 GAME-BY-GAME REGULAR-SEASON STATISTICS (JAGUARS)

					TA	CKLE	S			NTERCE	PTIONS		O. FUME	3		ST		MIS	С		
DATE	OPPONENT	P/S	TK S	S A	SK	YDS 1	TFL YD	S QBH	H NO	YDS	.G TD P	D FF	FR TD	YDS	TK S	Α	FF FR	S	Α	W/L	SCORE
09/10	at Colts		1							INJUR	ED RESER	VE.								W	31-21
09/17	Chiefs		1							INJUR	ED RESER	VE								L	9-17
09/24	Texans		1							INJUR	ED RESER	VE								L	17-37
10/01	Falcons									INJUR	ED RESER	VE								W	23-7
10/08	at Bills		l							INJUR	ED RESER	VE								W	25-20
10/15	Colts									INJUR	ED RESER	VE								W	37-20
10/19	at Saints		ĺ							INJUR	ED RESER	VE								W	31-24
10/29	at Steelers									INJUR	ED RESER	VE								W	20-10
11/12	49ers		ĺ							INJUR	ED RESER	VE								L	3-34
11/19	Titans		1							INJUR	ED RESER	VE								W	34-14
11/26	at Texans									INJUR	ED RESER	VE								W	24-21
12/04	Bengals		ĺ							INJUR	ED RESER	VE								L	31-34+
12/10	at Browns									INJUR	ED RESER	VE								L	27-31
12/17	Ravens									INJUR	ED RESER	VE								L	7-23
12/24	at Buccaneers		1							INJUR	ED RESER	VE.								L	12-30
12/31	Panthers									INJUR	ED RESER	VE								W	26-0
01/07	at Titans									INJUR	ED RESER	VE								L	20-28
2023 TO	TALS		0 (0 0	0.0	0.0	0	0 (0 0	0	0 0	0 0	0 0	0	0 0	0	0 0	0	0	9-8	

+ - Overtime





MITCH MORSE | 65

POSITION: OFFENSIVE LINEMAN
HT: 6-6 | WT: 305 | DOB: 4-21-1992
COLLEGE: MISSOURI
HOMETOWN: AUSTIN, TX

ACQ: FA-24 EXP: 10th YEAR





KEY TRANSACTIONS

- Originally drafted by New England in the second round (49th overall) in the 2015 draft
- Signed with Buffalo on 3/13/19
- Signed with Jacksonville on 3/13/24

PRO

- Pro Bowl (2022)
- PFWA All-Rookie Team (2015)

2023 (Bills)

- Nominated by the Bills for the 2023 Art Rooney Sportsmanship Award
- Earned the "Kent Hull Stand Up Guy" award by the Buffalo PFWA for his positive dealings with the media
- · Started in all 17 games and both playoff contests

2022 (Bills)

- Was named a captain for the 2022 season
- Selected to his first career Pro Bowl
- Started in all 13 games he appeared in and both playoff contests

2021 (Bills)

• Started in all 17 games and both playoff contests for the Bills

2020 (Bills)

• Started in the 14 games he appeared in and one playoff game, missed some time due to a concussion

2019 (Bills)

• Started in all 16 regular season games and one playoff game and both playoff games

2018 (Chiefs)

• Started in all 11 games he appeared in, missed some time due to a concussion

2017 (Chiefs)

• Started in all seven games he appeared in and one playoff game, missed some time due to a foot injury

2016 (Chiefs)

• Started in all 16 games he appeared in

2015 (Chiefs)

- Named to the 2015 PFWA All-Rookie Team after starting at center
- Started in all 15 games he appeared in

COLLEGE

- Played four seasons at Missouri (2011-14)
- Received SEC Academic Honor Roll honors for three consecutive seasons (2012-14)
- Was named 2011 Academic All-Big 12 first team

PERSONAL

- Earned a degree in hospitality management with an emphasis in food and beverage at Missouri
- Competed in football, basketball, and track at St. Michael's Catholic Academy
- He and his wife, Caitlin, have a daughter Kennedy, and a son, Deacon



				MITCH MORSE'S NFL REGULAR SEASON STATISTICS
DATE	TEAM	GP	GS	
2015	Chiefs	15	15	
2016	Chiefs	16	16	
2017	Chiefs	7	7	
2018	Chiefs	11	11	
2019	Bills	16	16	
2020	Bills	14	14	
2021	Bills	17	17	
2022	Bills	13	13	
2023	Bills	17	17	
NFL TO	TALS	126	126	

				MITCH MORSE'S NFL POSTSEASON STATISTICS
DATE	TEAM	GP	GS	
2015	Chiefs	0	0	
2016	Chiefs	1	1	
2017	Chiefs	0	0	
2018	Chiefs	2	2	
2019	Bills	1	1	
2020	Bills	3	3	
2021	Bills	2	2	
2022	Bills	2	2	
2023	Bills	2	2	
NFL TO	TALS	13	13	

2023 GAME-BY-GAME REGULAR-SEASON STATISTICS (BILLS)

	OPPONENT	P/S	W/L	
/11	at Jets	S	L	Γ
17	Raiders	S	W	
/24	at Commanders	S	W	
0/01	Dolphins	S	W	
0/08	Jaguars	S	L	
0/15	Giants	S	W	
0/22	at Patriots	S	L	
0/26	Buccaneers	S	W	
1/05	at Bengals	S	L	
1/13	Broncos	S	L	
1/19	Jets	S	W	
1/26	at Eagles	S	L	
2/10	at Chiefs	S	W	
2/17	Cowboys	S	W	
2/23	at Chargers	S	W	
2/31	Patriots	S	W	
1/07	at Dolphins	S	W	
023 TO	TALS	17-17	11-6	ı

^{+ -} Overtime

2023 GAME-BY-GAME POSTSEASON STATISTICS (BILLS)

	OPPONENT	P/S	W/L	
15	Steelers	S	W	
/21	Chiefs	S	L	
023 T01	TALS	2-2	1-1	





CHAD MUMA 48

POSITION: LINEBACKER
HT: 6-3 | WT: 239 | DOB: 8-18-1999
COLLEGE: WYOMING
HOMETOWN: LONE TREE, COLO.
ACQ: D3-'22



KEY TRANSACTIONS

• Originally drafted by Jacksonville in the third round (70th overall) in the 2022 draft

EXP: 3rd YEAR

PRI

2023 (Jaguars)

- Played in 17 games (two starts) and recorded 12 tackles (five solo) and two passes defensed... Added three solo tackles on special teams
- 11/12 vs. S.F.: Recorded two tackles on special teams
- 10/8 at BUF: Started at linebacker and recorded three solo tackles... Posted one tackle on special teams
- 10/1 vs. ATL: Started at linebacker and posted a season-high seven tackles (three solo) and two passes defensed

2022 (Jaguars)

- Saw action in 16 regular season games with two and both postseason games... In the regular season, he posted 37 tackles (22 solo), three tackles for loss, three quarterback hits, 1.5 sacks and one pass defensed... On special teams, he posted nine tackles (five solo).... In the postseason he posted three solo tackles
- 1/7 vs. TEN: Saw action at linebacker and on special teams and posted seven tackles (five solo), including one tackle for loss
- 12/4 at DET: Started at linebacker and posted 11 tackles (seven solo) and 1.5 sack
- 11/27 vs. BAL: Made his first career start at linebacker and played all 72 defensive snaps and 9 special teams snaps... Muma recorded a career-high in tackles (9) and solo tackles (4)

COLLEGE

- Named 2021 Second-Team All-American by both the Walter Camp Football Foundation and Pro Football Focus (PFF)
- 2021 Third-Team All-America selection by Associated Press
- One of only six national finalists for this year's Butkus Award, honoring the nation's best linebacker, and he was one of 18 national semifinalists for the Chuck Bednarik Award, recognizing the nation's outstanding defensive player
- Ranked No. 3 in the nation in solo tackles (6.5 per game) and ranked No. 4 in the nation in total tackles (10.9 per game) for the 2021 season
- Tied for No. 2 in the nation in interceptions returned for touchdowns, with two "Pick Sixes" on the year
- Credited with 142 tackles for the 2021 season, which ranks as the fourth best single-season total in school history
- Tallied 267 career total tackles
- Elected a team captain as both a junior and senior at Wyoming

PERSONAL

- He and his wife Alyssa were married in the summer of 2024
- Nearing completion of his bachelor's degree in mechanical engineering
- Named to the National Football Foundation Hampshire Honor Society in 2022
- Earned Academic All-Mountain West Conference honors four consecutive years
- The son of former Wyoming Cowboy Ty Muma, who lettered for the Cowboys in 1990 and '91

				(CHAD	MUI	MA'S	NFL R	EGUL	AR SE	ASON I		NSIVE	STA	IISII	CS											
							ΤA	CKLES	;				NTERC	EPT	IONS	;		0. F	UME	3			ST			MI:	SC
DATE	TEAM	GP	GS	ΤK	S	Α	ΤFL	YDS	SK	YDS	QBH	NO	YDS	LG	TD	PD	FF	FR	TD	YDS	TK	S	Α	FF	FR	S	Α
2022	Jaguars	16	2	37	22	15	3	4	1.5	2.0	3	0	0	0	0	1	0	0	0	0	9	5	4	0	0	0	0
2023	Jaguars	17	2	12	5	7	0	0	0.0	0.0	0	0	0	0	0	2	0	0	0	0	3	3	0	0	0	0	0
NFL TO	TALS	33	4	49	27	22	3	4	1.5	2.0	3	0	0	0	0	3	0	0	0	0	12	8	4	0	0	0	0

					Cl	ŊΙ) MUN	IA'S N	FL PO	ISTSE/	ASON E	DEFE	ISIVE	STAT	ISTI	CS											
							I	ACKL	S				NTER	CEPT	IONS	;		0. F	UME	3			ST			MIS	С
DATE	TEAM	GP	GS	TK	S	Α	TFL	YDS	SK	YDS	QBH	NO	YDS	LG	TD	PD	FF	FR	TD	YDS	TK	S	Α	FF	FR	S	Α
2022	Jaguars	2	0	3	3	0	0	0	0.0	0.0	0	0	0	0	0	0	0	0	0	0	0	0	0	0	0	0	0
NFL TO	TALS	2	0	3	3	0	0	0	0.0	0.0	0	0	0	0	0	0	0	0	0	0	0	0	0	0	0	0	0



SINGLE-GAME HIGHS: DEFENSIVE

Total Tackles 11 at Detroit Lions, Dec 04, 2022 Passes Defensed 2 vs. Atlanta Falcons, Oct 01, 2023

9 vs. Baltimore Ravens, Nov 27, 2022 1 vs. Las Vegas Raiders, Nov 06, 2022

Solo Tackles 7 at Detroit Lions, Dec 04, 2022 Tackles For Loss 2 at Detroit Lions, Dec 04, 2022

5 vs. Tennessee Titans, Jan 07, 2023 Special Teams Tackles 3 vs. Indianapolis Colts, Sep 18, 2022

2 vs. San Francisco 49ers, Nov 12, 2023

...1 more at 2.

SINGLE-GAME HIGHS - POSTSEASON: DEFENSIVE

Total Tackles 3 vs. Los Angeles Chargers, Jan 14, 2023 Solo Tackles 3 vs. Los Angeles Chargers, Jan 14, 2023

2023 GAME-BY-GAME REGULAR-SEASON STATISTICS (JAGUARS)

						T	ACKL	ES			١N	TERC	EPT	ONS			0. F	UMB	}			ST			MIS	С		
DATE	OPPONENT	P/S	TK	S	A	SK	YDS	TFL	YDS	QBH	ИО	YDS	LG	TD	PD	FF	FR	TD	YDS	TK	S	Α	FF	FR	S	Α	W/L	SCORE
09/10	at Colts	Р	0	0	0	0.0	0.0	0	0	0	0	0	0	0	0	0	0	0	0	0	0	0	0	0	0	0	W	31-21
09/17	Chiefs	Р	0	0	0	0.0	0.0	0	0	0	0	0	0	0	0	0	0	0	0	0	0	0	0	0	0	0	L	9-17
09/24	Texans	Р	2	0	2	0.0	0.0	0	0	0	0	0	0	0	0	0	0	0	0	0	0	0	0	0	0	0	L	17-37
10/01	Falcons	S	7	3	4	0.0	0.0	0	0	0	0	0	0	0	2	0	0	0	0	0	0	0	0	0	0	0	W	23-7
10/08	at Bills	S	3	2	1	0.0	0.0	0	0	0	0	0	0	0	0	0	0	0	0	1	1	0	0	0	0	0	W	25-20
10/15	Colts	Р	0	0	0	0.0	0.0	0	0	0	0	0	0	0	0	0	0	0	0	0	0	0	0	0	0	0	W	37-20
10/19	at Saints	Р	0	0	0	0.0	0.0	0	0	0	0	0	0	0	0	0	0	0	0	0	0	0	0	0	0	0	W	31-24
10/29	at Steelers	Р	0	0	0	0.0	0.0	0	0	0	0	0	0	0	0	0	0	0	0	0	0	0	0	0	0	0	W	20-10
11/12	49ers	Р	0	0	0	0.0	0.0	0	0	0	0	0	0	0	0	0	0	0	0	2	2	0	0	0	0	0	L	3-34
11/19	Titans	Р	0	0	0	0.0	0.0	0	0	0	0	0	0	0	0	0	0	0	0	0	0	0	0	0	0	0	W	34-14
11/26	at Texans	Р	0	0	0	0.0	0.0	0	0	0	0	0	0	0	0	0	0	0	0	0	0	0	0	0	0	0	W	24-21
12/04	Bengals	Р	0	0	0	0.0	0.0	0	0	0	0	0	0	0	0	0	0	0	0	0	0	0	0	0	0	0	L	31-34+
12/10	at Browns	Р	0	0	0	0.0	0.0	0	0	0	0	0	0	0	0	0	0	0	0	0	0	0	0	0	0	0	L	27-31
12/17	Ravens	Р	0	0	0	0.0	0.0	0	0	0	0	0	0	0	0	0	0	0	0	0	0	0	0	0	0	0	L	7-23
12/24	at Buccaneers	Р	0	0	0	0.0	0.0	0	0	0	0	0	0	0	0	0	0	0	0	0	0	0	0	0	0	0	L	12-30
12/31	Panthers	Р	0	0	0	0.0	0.0	0	0	0	0	0	0	0	0	0	0	0	0	0	0	0	0	0	0	0	W	26-0
01/07	at Titans	Р	0	0	0	0.0	0.0	0	0	0	0	0	0	0	0	0	0	0	0	0	0	0	0	0	0	0	L	20-28
2023 TO	TALS	17-2	12	5	7	0.0	0.0	0	0	0	0	0	0	0	2	0	0	0	0	3	3	0	0	0	0	0	9-8	

^{+ -} Overtime

Sacks

1.5 at Detroit Lions, Dec 04, 2022



FOYESADE OLUOKUN 23

POSITION: LINEBACKER
HT: 6-2 | WT: 230 | DOB: 8-2-1995
COLLEGE: YALE
HOMETOWN: ST. LOUIS, MO.
ACQ: UFA (ATL)-'22





KEY TRANSACTIONS

• Originally drafted by Atlanta in the sixth round (200th overall) of the 2018 draft

EXP: 7th YEAR

- Signed by Jacksonville as an unrestricted free agent on 3/16/22
- Signed a contract extension with Jacksonville on 3/29/24

PRO

2023 (Jaguars)

- Voted a captain for the 2023 season
- Started all 17 games and recorded 173 tackles (111 solo), 10 quarterback hits, eight tackles for loss, six passes defensed, three fumble recoveries, one forced fumble and one interception he returned 24 yards for a touchdown... His 173 total tackles ranked fourth in the NFL
- 12/24 at T.B.: Posted 12 total tackles (seven solo) and one quarterback hit... Became the fifth player in the NFL since 2000 to record three consecutive seasons with at least 150 tackles... Reached 500-career solo tackles
- 11/12 vs. S.F.: Posted 2.0 sacks for a nine-yard loss, marking a single-game career-high sacks
- 10/19 at N.O.: Posted 14 total tackles (nine solo), two passes defensed and a 24-yard interception resulting in a touchdown for the first time in his career
- 10/15 vs. IND: Recorded 15 total tackles (10 solo), two passes defensed and one tackle for loss... Tied the most tackles in a single game against the Colts in team history

2022 (Jaguars)

- Voted a captain for the 2022 season
- Started all 17 games and both postseason games... In the regular season, he led the NFL with 184 tackles (128 solo), 12 tackles for loss, five passes defensed, 2.0 sacks, two forced fumbles and two fumble recoveries... In the postseason he posted 27 tackles (12 solo) and two quarterback hits... Oluokun's 184 single-season total tackles and 128 solo tackles are the most in franchise history
- 1/7 vs. TEN: Started at linebacker and recorded a team-leading 13 tackles (eight solo), 1.0 sack and one pass defensed
- 12/22 at NYJ: Started at linebacker and recorded six tackles (three solo), one QB hit, two passes defensed and two forced fumbles
- 12/18 vs. DAL: Started at linebacker and recorded 14 tackles (9 solo), including one tackle for loss... Oluokun surpassed 600 career tackles in the game
- 11/27 vs. BAL: Recorded a career-high 18 tackles (13 solo)... Oluokun's 18 tackles tied for the third-most single-game tackles in the 2022 season and were the most by any Jaguars player since LB Paul Posluszny recorded 18 in 2015

2021 (Falcons)

- Started all 17 games totaling 192 total tackles (102 solo), four tackles for loss, seven quarterback hits, one forced fumble, 2.0 sacks, three
 interceptions and six passes defensed
- In 2021, led the NFL in tackles (192) and also set new single-season career highs in passes defensed (six), interceptions (three)
- 9/26 at NYG: Matched his career-high with 14 total tackles (nine solo), one tackle for loss and one quarterback hit in Week 3 vs. the New York Giants

2020 (Falcons)

- Set single-season career-highs in sacks (3.0), forced fumbles (four) and quarterback hits (nine) in 15 games with 15 starts in 2020
- 11/8 vs. DEN: Recorded 10 tackles and 1.0 sack

2019 (Falcons)

• Recorded 56 tackles (32 solo), two tackles for loss and six special teams tackles in 16 games in 2019

2018 (Falcons)

• During rookie campaign, played in 16 games with seven starts, tallying 89 tackles (50 solo), two tackles for loss, two QB hits, one pass defensed and one special teams tackle

COLLEGE

- Played in 42 total games for the Bulldogs and tallied 271 total tackles, 13.5 tackles for loss and four interceptions
- Made 75 total stops in 2016, earning Ivy League Honor Roll in games against Cornell and Princeton
- Played in just three games before suffering an injury in 2015. Blocked two FG attempts with eight tackles and two pass breakups



- Earned second-team All-Ivy League honors after playing in all 10 games and tallying a team-high 79 total tackles (36 solo) with two interceptions, one blocked kick, two pass breakups and 1.5 tackles for a loss in 2014
- Named a second-team All-Ivy League performer after starting all 10 games during his freshman season... Received Yale's Charles Loftus Award for the most valuable freshman, posting 59 tackles, one tackle for loss and four pass breakups

PERSONAL

- Traveled to Bristol, Manchester and Dublin during the 2024 UK player tour
- Named all-league, all-district and first-team all-state during his senior year at Johns Burroughs High School
- Earned eight varsity letters between football and basketball and was a team captain, all-league and all-district in basketball
- Played high school football with Dallas Cowboys running back Ezekiel Elliott
- In 2019, he served as a celebrity chef at a March of Dimes fundraiser at the College Football Hall of Fame
- https://www.foyeoluokun.com/ (Has his own clothing line and website)

				OYES	SADE	OLUOI	KUN'S	NFL I	₹EGU	LAR S	EASON	DE	ENSIV	E ST	ATIS	TICS											
							TAC	KLES				П	NTERO	EPT	ONS	3		0. F	UME				ST			MIS	C
DATE	TEAM	GP	GS	TK	S	Α	TFL	YDS	SK	YDS	QBH	Ю	YDS	LG	TD	PD	FF	FR	TD	YDS	TK	S	Α	FF	FR	S	Α
2018	Falcons	16	7	89	55	34	2	4	0.0	0.0	2	0	0	0	0	1	1	0	0	0	2	1	1	0	0	0	0
2019	Falcons	16	3	56	32	24	2	3	0.0	0.0	0	0	0	0	0	0	1	0	0	0	6	4	2	0	0	0	0
2020	Falcons	15	15	117	78	39	4	18	3.0	19.0	9	2	65	51	0	4	4	1	0	0	0	0	0	0	0	0	0
2021	Falcons	17	17	192	102	90	4	19	2.0	14.0	7	3	80	56	0	6	1	0	0	0	0	0	0	0	0	0	0
2022	Jaguars	17	17	184	128	56	12	26	2.0	12.0	9	0	0	0	0	5	2	2	0	0	0	0	0	0	0	0	0
2023	Jaguars	17	17	173	111	62	8	21	2.5	13.0	10	1	24	24t	1	6	1	3	0	0	0	0	0	0	0	0	0
NFL TO	TALS	98	76	811	506	305	32	91	9.5	58.0	37	6	169	56	1	22	10	6	0	0	8	5	3	0	0	0	0

				FO	YES	ADE I	OLUOI	KUN'S	NFL	POSTS	EASON	DEF	ENSIV	E ST	ATIS	TICS											
							TA	CKLES	3				NTERC	EPT	IONS	3		0. F	UME	3			ST			MIS	SC
DATE	TEAM	GP	GS	ΤK	S	Α	TFL	YDS	SK	YDS	QBH	8	YDS	LG	TD	PD	FF	FR	TD	YDS	ΤK	S	Α	FF	FR	S	Α
2022	Jaguars	2	2	27	12	15	0	0	0.0	0.0	2	0	0	0	0	0	0	0	0	0	0	0	0	0	0	0	0
NFL TO	TALS	2	2	27	12	15	0	0	0.0	0.0	2	0	0	0	0	0	0	0	0	0	0	0	0	0	0	0	0

SINGLE-GAME HIGHS: DEFENSIVE

Total Tackles	18 vs. Baltimore Ravens, Nov 27, 2022 16 at Philadelphia Eagles, Oct 02, 2022 1 more at 16.	Fumble Recoveries	1 vs. Tennessee Titans, Nov 19, 2023 1 vs. Atlanta Falcons, Oct 01, 2023 4 more at 1.
Solo Tackles	13 vs. Baltimore Ravens, Nov 27, 2022 12 at Philadelphia Eagles, Oct 02, 2022 1 more at 12.	Tackles For Loss	3 vs. San Francisco 49ers, Nov 12, 2023 3 vs. Atlanta Falcons, Oct 01, 2023 2 more at 3.
Sacks	2.0 vs. San Francisco 49ers, Nov 12, 2023 1.0 vs. Tennessee Titans, Jan 07, 2023 6 more at 1.0.	Interceptions	1 at New Orleans Saints, Oct 19, 2023 1 at Buffalo Bills, Jan 02, 2022 4 more at 1.
Passes Defensed	2 at New Orleans Saints, Oct 19, 2023 2 vs. Indianapolis Colts, Oct 15, 2023		56 at Miami Dolphins, Oct 24, 2021 51 at Kansas City Chiefs, Dec 27, 2020
Forced Fumbles	2 more at 2. 3 at Dallas Cowboys, Sep 20, 2020 2 at New York Jets, Dec 22, 2022	Special Teams Tackles	2 vs. Los Angeles Rams, Oct 20, 2019 1 vs. Carolina Panthers, Dec 08, 2019 5 more at 1.

SINGLE-GAME HIGHS - POSTSEASON: DEFENSIVE

Total Tackles	14 at Kansas City Chiefs, Jan 21, 2023	Solo Tackles	8 vs. Los Angeles Chargers, Jan 14, 2023
	13 vs. Los Angeles Chargers, Jan 14, 2023		4 at Kansas City Chiefs, Jan 21, 2023

						TAC	KLES				11	ITERC	EPTI	ONS			0. F	UMB	}		S	T		MI:	SC		
DATE	OPPONENT	P/S	TK	S	Α	SK	YDS	TFL	YDS	QBH	NO	YDS	LG	TD	PD	FF	FR	TD	YDS	TK	S	\ FF	FR	S	Α	W/L	SCORE
09/10	at Colts	S	13	8	5	0.0	0.0	0	0	1	0	0	0	0	1	0	0	0	0	0	0 (0	0	0	0	W	31-21
09/17	Chiefs	S	10	6	4	0.0	0.0	0	0	0	0	0	0	0	0	0	1	0	0	0	0 (0 (0	0	0	L	9-17
09/24	Texans	S	14	8	6	0.0	0.0	0	0	0	0	0	0	0	0	0	0	0	0	0	0 (0 (0	0	0	L	17-37
10/01	Falcons	S	9	8	1	0.0	0.0	3	9	0	0	0	0	0	0	0	1	0	0	0	0 (0 (0	0	0	W	23-7
10/08	at Bills	S	6	4	2	0.0	0.0	0	0	1	0	0	0	0	0	0	0	0	0	0	0 (0	0	0	0	W	25-20
10/15	Colts	S	15	10	5	0.0	0.0	1	1	0	0	0	0	0	2	0	0	0	0	0	0 (0 (0	0	0	W	37-20
10/19	at Saints	S	14	9	5	0.0	0.0	0	0	0	1	24	24	1	2	0	0	0	0	0	0 (0	0	0	0	W	31-24
10/29	at Steelers	S	11	9	2	0.0	0.0	0	0	1	0	0	0	0	0	1	0	0	0	0	0 (0	0	0	0	W	20-10
11/12	49ers	S	9	6	3	2.0	9.0	3	11	2	0	0	0	0	0	0	0	0	0	0	0 (0 (0	0	0	L	3-34
11/19	Titans	S	6	1	5	0.5	4.0	0	0	1	0	0	0	0	0	0	1	0	0	0	0 (0 (0	0	0	W	34-14
11/26	at Texans	S	11	8	3	0.0	0.0	0	0	0	0	0	0	0	0	0	0	0	0	0	0 (0	0	0	0	W	24-21
12/04	Bengals	S	13	8	5	0.0	0.0	0	0	1	0	0	0	0	0	0	0	0	0	0	0 (0 (0	0	0	L	31-34+
12/10	at Browns	S	7	5	2	0.0	0.0	1	0	0	0	0	0	0	0	0	0	0	0	0	0 (0 (0	0	0	L	27-31
12/17	Ravens	S	10	8	2	0.0	0.0	0	0	1	0	0	0	0	0	0	0	0	0	0	0 (0 (0	0	0	L	7-23
12/24	at Buccaneers	S	12	7	5	0.0	0.0	0	0	1	0	0	0	0	0	0	0	0	0	0	0 (0 (0	0	0	L	12-30
12/31	Panthers	S	6	3	3	0.0	0.0	0	0	1	0	0	0	0	1	0	0	0	0	0	0 (0 (0	0	0	W	26-0
01/07	at Titans	S	7	3	4	0.0	0.0	0	0	0	0	0	0	0	0	0	0	0	0	0	0 (0 (0	0	0	L	20-28
2023 TC	TALS	17-17	173	111	62	2.5	13.0	8	21	10	1	24	24T	1	6	1	3	0	0	0	0 (0	0	0	0	9-8	

^{+ -} Overtime



ESEZI OTOMEWO | 90

POSITION: DEFENSIVE TACKLE **HT:** 6-5 | **WT:** 282 | **DOB:** 3-9-1999

COLLEGE: MINNESOTA

HOMETOWN: INDIANAPOLIS, IND.

ACQ: FA'-23 EXP: 3rd YEAR





KEY TRANSACTIONS

- Originally drafted by Minnesota in the fifth round (165th overall) of the 2022 draft
- Signed to Jacksonville's practice squad on 8/31/23

PRO

2023 (Jaguars)

• Spent the season on the practice squad

2022 (Vikings)

• Appeared in five games and recorded five tackles

COLLEGE

- Played three seasons at the University of Minnesota (2018-21)
- Started all 13 games in 2021, tallying 30 tackles, 4.5 tackles for loss, 3.0 sacks and one safety
- Played in seven games in 2020, totaling 15 tackles and one sack at Illinois
- Appeared in all 13 games in 2019, making 22 tackles, 5.0 tackles for loss and 2.5 sacks

PERSONAL

- Attended Red Lion Christian High School in Bear, Del.
- Played high school football with Bengals RB Chris Evans
- Has three sisters, one full and two half sisters
- Business and marketing major

				ES	7/	OT	DMEW	O'S NI	FL RE	GULAR	SEAS	ON D	EFENS	IVE S	STAT	STIC	S										
							T	ACKLE	S				NTERO	EPT	IONS	;		0. F	UMB	}			ST			MI:	SC
DATE	TEAM	GP	GS	TK	S	Α	TFL	YDS	SK	YDS	QBH	NO	YDS	LG	TD	PD	FF	FR	TD	YDS	TK	S	Α	FF	FR	S	Α
2022	Vikings	5	0	5	3	2	1	1	0.0	0.0	0	0	0	0	0	0	0	0	0	0	0	0	0	0	0	0	0
2023	Jaguars	0	0	0	0	0	0	0	0.0	0.0	0	0	0	0	0	0	0	0	0	0	0	0	0	0	0	0	0
NFL TO	TALS	5	0	5	3	2	1	1	0.0	0.0	0	0	0	0	0	0	0	0	0	0	0	0	0	0	0	0	0

					SH	/I O	TOME	WO'S	NFL I	POSTS	ASUN	DEF	ENSIV	Sil	ATIS	TICS											
							T/	ACKLE	S			П	NTERO	EPT	IONS	;		0. F	UME	3			ST			MI:	SC
DATE	TEAM	GP	GS	ΤK	S	A	TFL	YDS	SK	YDS	QBH	NO	YDS	LG	TD	PD	FF	FR	TD	YDS	TK	S	Α	FF	FR	S	Α
2022	Vikings	0	0	0	0	0	0	0	0.0	0.0	0	0	0	0	0	0	0	0	0	0	0	0	0	0	0	0	0
NFL TO	TALS	0	0	0	0	0	0	0	0.0	0.0	0	0	0	0	0	0	0	0	0	0	0	0	0	0	0	0	0

SINGLE-GAME HIGHS: DEFENSIVE

Total Tackles 1 at Chicago Bears, Jan 08, 2023

1 at Green Bay Packers, Jan 01, 2023

...3 more at 1.

Solo Tackles

1 at Chicago Bears, Jan 08, 2023 1 vs. New York Giants, Dec 24, 2022

...1 more at 1.



						ACKL	ES.			IN.	TERCE	PTIONS		0.	FUME	3		S			MISC		
DATE	OPPONENT	P/S	TK	S A	\ SK	YDS	TFL	YDS	QBH	NO	YDS L	.G TD	PD	FF FF	R TD	YDS	TK	S A	FF	FR	S	A W/	SCORE
09/10	at Colts										PRACT	ICE SQ	JAD									W	31-21
09/17	Chiefs		1								PRACT	ICE SQ	JAD									L	9-17
09/24	Texans										PRACT	ICE SQ	JAD									L	17-37
10/01	Falcons										PRACT	ICE SQ	JAD									W	23-7
10/08	at Bills										PRACT	ICE SQ	JAD									W	25-20
10/15	Colts		1								PRACT	ICE SQ	JAD									W	37-20
10/19	at Saints		1								PRACT	ICE SQ	JAD									W	31-24
10/29	at Steelers										PRACT	ICE SQ	JAD									W	20-10
11/12	49ers		1								PRACT	ICE SQ	JAD									L	3-34
11/19	Titans		1								PRACT	ICE SQ	JAD									W	34-14
11/26	at Texans										PRACT	ICE SQ	JAD									W	24-21
12/04	Bengals		1								PRACT	ICE SQ	JAD									L	31-34+
12/10	at Browns		1								PRACT	ICE SQ	JAD									L	27-31
12/17	Ravens										PRACT	ICE SQ	JAD									L	7-23
12/24	at Buccaneers		1								PRACT	ICE SQ	JAD									L	12-30
12/31	Panthers										PRACT	ICE SQ	JAD									W	26-0
01/07	at Titans										PRACT	ICE SQ	JAD									L	20-28
2023 TO	DTALS		0	0 (0.0	0.0	0	0	0	0	0	0 0	0	0 (0 0	0	0	0 (0	0	0	0 9-8	•

^{+ -} Overtime



DE'ANTRE PRINCE | 24

POSITION: CORNERBACK **HT:** 6-0 | **WT:** 183 | **DOB:** 10-12-2000

HOMETOWN: CHARLESTON, MISS.

COLLEGE: MISSISSIPPI

ACQ: D5-'24 EXP: R



KEY TRANSACTIONS

• Originally drafted by Jacksonville in the fifth round (153rd overall) in the 2024 draft

COLLEGE

- Participated in the 2024 East-West Bowl
- Appeared in 51 games and recorded 146 tackles (101 solo), six interceptions, six tackles for loss and 1.0 sack for Mississippi

PERSONAL

- Son of Jackie Prince and Brandon Brown
- Majored in Multi-disciplinary studies

					DE'	ANT	RE PR	INCE'S	S COI	LEGE	DEFEN	SIVE	STAT	STI	CS												
							TAC	KLES				١١	NTERC	EPT	IONS	3		0. F	UME	3			ST			MIS	SC
DATE	TEAM	GP	GS	TK	S	Α	TFL	YDS	SK	YDS	QBH	ИО	YDS	LG	TD	PD	FF	FR	TD	YDS	TK	S	Α	FF	FR	S	Α
2019	Ole Miss	12	4	25	18	7	0.0	0.0	0.0	0.0	0	2	21	21	0	2	0	0	0	0	0	0	0	0	0	0	0
2021	Ole Miss	13	7	45	33	12	0.0	0.0	0.0	0.0	0	2	15	15	0	3	1	0	0	0	0	0	0	0	0	0	0
2022	Ole Miss	13	13	39	26	13	1.0	3.0	0.0	0.0	0	1	0	0	0	11	0	0	0	0	0	0	0	0	0	0	0
2023	Ole Miss	13	13	36	24	12	5.0	9.0	1.0	1.0	0	1	44	44	0	5	1	0	0	0	0	0	0	0	0	0	0
TOTALS	3	51	37	145	101	44	6.0	12.0	1.0	1.0	0	6	80	44	0	21	2	0	0	0	0	0	0	0	0	0	0

COLLEGE 2023 GAME-BY-GAME STATISTICS (OLE MISS)

						TΑ	CKLE	S			IN	TERC	ΕPΤ	ONS		(). Fl	JMB	3			ŝΤ			MIS	C		
DATE	OPPONENT	P/S	TK	S	A	SK	YDS	TFL	YDS	QBH	NO	YDS	LG	TD	PD	FF	FR	TD	YDS	TK	S	Α	FF	FR	S	A	W/L	SCORE
09/02	Mercer	S	2	2	0	0.0	0.0	0.0	0.0	0	0	0	0	0	0	0	0	0	0	0	0	0	0	0	0	0	W	73-7
09/09	at Tulane	S	3	2	1	0.0	0.0	0.0	0.0	0	1	44	44	0	2	0	0	0	0	0	0	0	0	0	0	0	W	37-20
09/16	Georgia Tech	S	4	1	3	0.0	0.0	1.0	2.0	0	0	0	0	0	0	0	0	0	0	0	0	0	0	0	0	0	W	48-23
09/23	at Alabama	S	5	2	3	0.0	0.0	0.0	0.0	0	0	0	0	0	0	0	0	0	0	0	0	0	0	0	0	0	L	10-24
09/30	LSU	S	2	2	0	0.0	0.0	0.0	0.0	0	0	0	0	0	0	0	0	0	0	0	0	0	0	0	0	0	W	55-49
10/07	Arkansas	S	4	4	0	0.0	0.0	2.0	4.0	0	0	0	0	0	0	1	0	0	0	0	0	0	0	0	0	0	W	27-20
10/21	at Auburn	S	1	1	0	0.0	0.0	1.0	2.0	0	0	0	0	0	1	0	0	0	0	0	0	0	0	0	0	0	W	28-21
10/28	Vanderbilt	S	1	1	0	0.0	0.0	0.0	0.0	0	0	0	0	0	1	0	0	0	0	0	0	0	0	0	0	0	W	33-7
11/04	Texas A&M	S	6	4	2	0.0	0.0	0.0	0.0	0	0	0	0	0	0	0	0	0	0	0	0	0	0	0	0	0	W	38-35
11/11	at Georgia	S	2	1	1	0.0	0.0	0.0	0.0	0	0	0	0	0	1	0	0	0	0	0	0	0	0	0	0	0	L	17-52
11/18	ULM	S	2	0	2	0.0	0.0	0.0	0.0	0	0	0	0	0	0	0	0	0	0	0	0	0	0	0	0	0	W	35-3
11/23	at Mississippi St.	S	2	2	0	1.0	1.0	1.0	1.0	0	0	0	0	0	0	0	0	0	0	0	0	0	0	0	0	0	W	17-7
12/30	at Penn St.	S	2	2	0	0.0	0.0	0.0	0.0	0	0	0	0	0	0	0	0	0	0	0	0	0	0	0	0	0	W	38-25
2023 TO	TALS	13-13	36	24	12	1.0	1.0	5.0	9.0	0	1	44	44	0	5	1	0	0	0	0	0	0	0	0	0	0	11-2	





ROY ROBERTSON-HARRIS | 95

POSITION: DEFENSIVE TACKLE
HT: 6-5 | WT: 290 | DOB: 7-23-1993
COLLEGE: TEXAS-EL PASO
HOMETOWN: OAKLAND, CALIF.
ACQ: UFA (CHI)-'21
EXP: 8th YEAR



@BigXander95



@bigxander95



- Orginally signed by Chicago as an undrafted free agent on 5/9/16
- Signed by Jacksonville as an unrestricted free agent on 3/17/21

PRO

2023 (Jaguars)

- Played in and started all 17 games and recorded 34 tackles (16 solo), 11 quarterback hits, a career-high 3.5 sacks, three tackles for loss and one pass defensed
- Voted a captain for the 2023 season
- 12/31 vs. CAR: Posted one solo tackle, one tackle for loss and 1.0 sack
- 12/24 at T.B.: Recorded four total tackles (three solo), 1.0 sack and one tackle for loss
- 11/26 at HOU: Recorded one solo tackle and 1.0 sack for a seven-yard loss

2022 (Jaguars)

- Started all 17 regular season games and both postseason games... In the regular season he posted a career-high 45 tackles (28 solo), seven tackles for loss, four passes defensed and 3.0 sacks... In the postseason he posted 14 tackles (seven solo), five tackles for loss, two passes defensed and one sack
- 1/14 vs. LAC: Started at defensive end and recorded seven tackles (five solo), 1.0 sack and two passes defensed
- 12/22 at NYJ: Started at defensive end and recorded two tackles (one solo), 1.0 sack, and one pass defensed
- 10/2 at PHI: Started on the defensive line and recorded nine tackles (three solo)... His nine total tackles set a new career-high

2021 (Jaguars)

- Played in 14 games and recorded a career-high 37 tackles and 3.0 sacks
- 12/19 vs. HOU: Started along the defensive line and recorded five total tackles (two solo)
- 12/12 at TEN: Started along the defensive line and posted four total tackles (three solo), including 1.0 sack and one QB hit
- 11/28 vs. ATL: Started along the defensive line and posted two tackles and 1.0 sack, marking the first time in his career he has recorded at least 1.0 sack in back-to-back games
- 11/21 vs. S.F.: Started along the defensive line and totaled three tackles, including 1.0 sack and two QB hits
- 9/12 at HOU: Started at defensive end and recorded five total tackles (two solo) and one QB hit in Jaguars debut

2020 (Bears)

- Started the first four games along the defensive front
- 9/13 vs. DET: Recorded two QBHs in the win over the Lions
- Was placed on Injured Reserve prior to Week 10

2019 (Bears)

- Appeared in 15 games with seven starts, recording 30 tackles, 2.5 sacks, three pass defenses and three tackles for loss
- 9/5 vs. GB: Posted three tackles, 1.0 sack, two tackles for loss and three quarterback hits
- 9/29 vs. MIN: Had three tackles, 1.5 sacks for minus-13 yards and two quarterback hits

2018 (Bears)

- Appeared in 16 games, recording 20 tackles, 3.0 sacks and two passes defensed
- 9/9 at GB: Had 1.0 sack in the opener
- 1/6/19 vs. PHI: Appeared as a reserve in the Wild Card playoff game

2017 (Bears)

 Appeared in 13 games as a reserve, recording 12 tackles, 2.0 sacks, two tackles for loss, one pass defensed, one fumble recovery and one special teams tackle

COLLEGE

• Tallied 138 career tackles, 25 tackles for loss, 10.5 sacks and nine pass breakups in four seasons at UTEP (2012-15)



PERSONAL

- Attended South Grand Prairie High School
- Cousin, Carl Nicks, played for the New Orleans Saints and Tampa Bay Buccaneers and was a two-time Pro Bowler
- Multidisciplinary studies major at UTEP

			RO	Y RO	BERT	SON:	HARI	RIS' N	FL REC	GULAR S	EASO	N DE	FENSI	VE S	TAT	STIC	S										
							ΤA	CKLE	S			ΙN	TERC	EPT	ON:	3		0. F	UME	}			ST			MIS	SC
DATE	TEAM	GP	GS	TK	S	Α	TFL	YDS	SK	YDS	QBH	NO	YDS	LG	TD	PD	긖	FR	TD	YDS	TK	S	Α	FF	FR	S	Α
2017	Bears	13	0	12	7	5	2	7	2.0	7.0	4	0	0	0	0	1	0	0	0	0	1	1	0	0	1	0	0
2018	Bears	16	0	22	10	12	3	22	3.0	25.0	11	0	0	0	0	2	0	0	0	0	0	0	0	0	0	0	0
2019	Bears	15	7	30	22	8	3	21	2.5	23.5	10	0	0	0	0	3	0	0	0	0	0	0	0	0	0	0	0
2020	Bears	8	6	10	7	3	1	5	0.0	0.0	5	0	0	0	0	0	0	0	0	0	0	0	0	0	0	0	0
2021	Jaguars	14	13	37	21	16	4	23	3.0	23.0	9	0	0	0	0	2	0	0	0	0	0	0	0	0	0	0	0
2022	Jaguars	17	17	45	28	17	7	33	3.0	21.0	12	0	0	0	0	4	0	0	0	0	0	0	0	0	0	0	0
2023	Jaguars	17	17	34	16	18	3	22	3.5	26.5	11	0	0	0	0	1	0	0	0	0	0	0	0	0	0	0	0
NFL TO	TALS	100	60	190	111	79	23	133	17.0	126.0	62	0	0	0	0	13	0	0	0	0	1	1	0	0	1	0	0

				ROY	RO	BE	RTSON	-HARR	is' n	FL POS	STSEA	SON	DEFEN	SIVE	STA	IISII	CS										
							T/	ACKLE	S			I	NTERO	EPT	IONS	;		0. F	UME	}			ST			MIS	SC
DATE	TEAM	GP	GS	TK	S	Α	TFL	YDS	SK	YDS	QBH	NO	YDS	LG	TD	PD	FF	FR	TD	YDS	TK	S	Α	FF	FR	S	Α
2018	Bears	1	0	0	0	0	0	0	0.0	0.0	0	0	0	0	0	0	0	0	0	0	0	0	0	0	0	0	0
2020	Bears	0	0	0	0	0	0	0	0.0	0.0	0	0	0	0	0	0	0	0	0	0	0	0	0	0	0	0	0
2022	Jaguars	2	2	14	7	7	5	20	1.0	7.0	2	0	0	0	0	2	0	0	0	0	0	0	0	0	0	0	0
NFL TO	TALS	3	2	14	7	7	5	20	1.0	7.0	2	0	0	0	0	2	0	0	0	0	0	0	0	0	0	0	0

SINGLE-GAME HIGHS: DEFENSIVE

Total Tackles 9 at Philadelphia Eagles, Oct 02, 2022 Tackles For Loss 2 vs. Indianapolis Colts, Sep 18, 2022 5 vs. Houston Texans, Sep 24, 2023 2 at Tennessee Titans, Dec 12, 2021

> ...5 more at 5. ...1 more at 2.

Solo Tackles 5 vs. Dallas Cowboys, Dec 18, 2022 Special Teams Tackles 1 at Baltimore Ravens, Oct 15, 2017 Special Teams Fumble Recoveries 1 vs. Atlanta Falcons, Sep 10, 2017 4 at Tennessee Titans, Dec 12, 2021

...2 more at 4.

Sacks

1.5 vs. Minnesota Vikings, Sep 29, 2019

...10 more at 1.0.

Passes Defensed 1 vs. Baltimore Ravens, Dec 17, 2023

1 at New York Jets, Dec 22, 2022

1.0 vs. Tennessee Titans, Jan 07, 2023

...11 more at 1.

SINGLE-GAME HIGHS - POSTSEASON: DEFENSIVE

Total Tackles 7 at Kansas City Chiefs, Jan 21, 2023 **Passes Defensed** 2 vs. Los Angeles Chargers, Jan 14, 2023

7 vs. Los Angeles Chargers, Jan 14, 2023 Tackles For Loss 4 vs. Los Angeles Chargers, Jan 14, 2023

Solo Tackles 5 vs. Los Angeles Chargers, Jan 14, 2023 1 at Kansas City Chiefs, Jan 21, 2023

2 at Kansas City Chiefs, Jan 21, 2023 Sacks 1.0 vs. Los Angeles Chargers, Jan 14, 2023

						TΑ	CKLES	S			IN	TERC	ΕPΤ	ONS	1		0. Fl	JMB				šΤ			MIS	С		
DATE	OPPONENT	P/S	TK	S	Α	SK	YDS	TFL	YDS	QBH	NO	YDS	LG	TD	PD	FF	FR	TD	YDS	TK	S	A F	F I	₹R	S	Α	W/L	SCORE
09/10	at Colts	S	4	2	2	0.0	0.0	0	0	0	0	0	0	0	0	0	0	0	0	0	0	0	0	0	0	0	W	31-21
09/17	Chiefs	S	2	1	1	0.0	0.0	0	0	1	0	0	0	0	0	0	0	0	0	0	0	0	0	0	0	0	L	9-17
09/24	Texans	S	5	2	3	0.0	0.0	0	0	0	0	0	0	0	0	0	0	0	0	0	0	0	0	0	0	0	L	17-37
10/01	Falcons	S	2	1	1	0.0	0.0	0	0	1	0	0	0	0	0	0	0	0	0	0	0	0	0	0	0	0	W	23-7
10/08	at Bills	S	2	0	2	0.0	0.0	0	0	0	0	0	0	0	0	0	0	0	0	0	0	0	0	0	0	0	W	25-20
10/15	Colts	S	1	0	1	0.5	4.5	0	0	3	0	0	0	0	0	0	0	0	0	0	0	0	0	0	0	0	W	37-20
10/19	at Saints	S	2	1	1	0.0	0.0	0	0	1	0	0	0	0	0	0	0	0	0	0	0	0	0	0	0	0	W	31-24
10/29	at Steelers	S	3	1	2	0.0	0.0	0	0	1	0	0	0	0	0	0	0	0	0	0	0	0	0	0	0	0	W	20-10
11/12	49ers	S	1	0	1	0.0	0.0	0	0	0	0	0	0	0	0	0	0	0	0	0	0	0	0	0	0	0	L	3-34
11/19	Titans	S	1	0	1	0.0	0.0	0	0	0	0	0	0	0	0	0	0	0	0	0	0	0	0	0	0	0	W	34-14
11/26	at Texans	S	1	1	0	1.0	7.0	1	7	1	0	0	0	0	0	0	0	0	0	0	0	0	0	0	0	0	W	24-21
12/04	Bengals	S	0	0	0	0.0	0.0	0	0	1	0	0	0	0	0	0	0	0	0	0	0	0	0	0	0	0	L	31-34+
12/10	at Browns	S	1	1	0	0.0	0.0	0	0	0	0	0	0	0	0	0	0	0	0	0	0	0	0	0	0	0	L	27-31
12/17	Ravens	S	2	1	1	0.0	0.0	0	0	0	0	0	0	0	1	0	0	0	0	0	0	0	0	0	0	0	L	7-23
12/24	at Buccaneers	S	4	3	1	1.0	5.0	1	5	1	0	0	0	0	0	0	0	0	0	0	0	0	0	0	0	0	L	12-30
12/31	Panthers	S	1	1	0	1.0	10.0	1	10	1	0	0	0	0	0	0	0	0	0	0	0	0	0	0	0	0	W	26-0
01/07	at Titans	S	2	1	1	0.0	0.0	0	0	0	0	0	0	0	0	0	0	0	0	0	0	0	0	0	0	0	L	20-28
2023 TO	OTALS	17-17	34	16	18	3.5	26.5	3	22	11	0	0	0	0	1	0	0	0	0	0	0	0	0	0	0	0	9-8	

^{+ -} Overtime



CAM ROBINSON 74

POSITION: OFFENSIVE LINEMAN **HT:** 6-6 | **WT:** 335 | **DOB:** 10-9-1995

COLLEGE: ALABAMA

HOMETOWN: WEST MONROE, LA.

ACQ: D2-'17 EXP: 8th YEAR



@crobinson_68





- Originally drafted by Jacksonville in the second round (34th overall) of the 2017 draft on choice obtained from Seattle for Jaguars' second-round (35th) and sixth-round (187th overall) picks
- Jacksonville placed the franchise tag on Robinson on 3/9/21
- Reached a contract extension with Jacksonville on 6/13/22

PRO

2023 (Jaguars)

- Started all nine games he appeared in
- 1/7 at TEN: Started at left tackle and played all 71 offensive snaps
- 10/29 at PIT: Started at left tackle and played all 71 offensive snaps
- 10/8 at BUF: Started at left tackle and played 85 of 88 offensive snaps in season debut... Left the game briefly with an elbow injury but returned to action... Saw action on special teams

2022 (Jaguars)

- Started 14 regular season games before suffering a knee injury
- Placed on injured reserve on 12/26/22
- 12/11 at TEN: Started at left tackle and played all 72 offensive snaps
- 10/30 vs. DEN: Started at left tackle and played all 72 offensive snaps
- 10/9 vs. HOU: Started at left tackle and played all 75 offensive snaps and one special team snap
- 9/25 at LAC: Started at left tackle and played in 75 offensive snaps and two special teams snaps

2021 (Jaguars)

- Started 14 games at left tackle
- 12/26 at NYJ: Started at left tackle and played all 73 offensive snaps
- 11/28 vs. ATL: Started at left tackle and played all 73 offensive snaps
- 10/10 vs. TEN: Started at left tackle and helped RB James Robinson rush for a career-high 149 yards
- 9/26 vs. ARI: Started at left tackle and helped the offense rush for 159 yards on 29 attempts... Briefly left the game with a shoulder injury but returned to finish the contest

2020 (Jaguars)

- Started all 16 games in which he appeared at left tackle... Part of an offensive line that helped rookie RB James Robinson tally the most scrimmage yards (1,414) and the second-most rushing yards (1,070) by an undrafted rookie in NFL history
- 9/20 at TEN: Started at left tackle and helped the team rush for 165 yards

2019 (Jaguars)

- Saw action and started in 14 games at left tackle after missing the first two weeks of the season with a knee injury... Part of an offensive line that helped RB Leonard Fournette gain 1,674 yards from scrimmage... Fournette became the only Jaguars player since 2011 to post at least 1,500 scrimmage yards in a single season... Winner of the 2019 Ed Block Courage Award
- 9/29 at DEN: Started and aided in RB Leonard Fournette's career-high 225 yards rushing and an average of 7.1 yards per carry... The team finished with 269 total net rushing yards, the second-most in franchise history
- 10/6 at CAR: Started at left tackle, helping RB Leonard Fournette eclipse the 100-yard mark in back-to-back games for the first time since Fournette's rookie season in 2017

2018 (Jaguars)

• Started in the first two games of the season before having his 2018 campaign end early due to a knee injury

2017 (Jaguars)

- Part of an offensive line that helped the team lead the league in rushing for the first time in franchise history and allowed a franchise-low 24 sacks
- 9/10 at HOU: Made his NFL debut and started at left tackle and helped pave the way for the team to rush for 155 yards... Did not allow a



sack

• 1/14 at PIT: Started and helped the team rush for 164 yards and did not allow a sack

COLLEGE

- Started all 43 games at left tackle during his three seasons in Tuscaloosa
- Paved the way for 28 100-yard rushing performances
- Unanimous All-American and Outland Trophy winner, given annually to the nation's top interior lineman on offense or defense, in 2015
- Named First-Team All-SEC by both the conference coaches and the Associated Press
- Earned Freshman All-American honors by Sporting News and the Football Writers Association of America

PERSONAL

- Played at West Monroe (Louisiana) High School for Head Coach Jerry Arledge
- First-Team All-USA selection by USA Today
- Rated as the No. 2 player in the nation by Scout.com
- ESPN rated him the No. 1 offensive tackle, No. 2 player in the state and No. 2 prospect in the ESPN 300

				CAM ROBINSON'S NFL REGULAR SEASON STATISTICS
DATE	TEAM	GP	GS	
2017	Jaguars	15	15	
2018	Jaguars	2	2	
2019	Jaguars	14	14	
2020	Jaguars	16	16	
2021	Jaguars	14	14	
2022	Jaguars	14	14	
2023	Jaguars	9	9	
NFL TO	TALS	84	84	

				CAM ROBINSON'S NFL POSTSEASON STATISTICS
DATE	TEAM	GP	GS	
2017	Jaguars	3	3	
2022	Jaguars	0	0	
NFL TO	TALS	3	3	

2023 GAME-BY-GAME REGULAR-SEASON STATISTICS (JAGUARS)

DATE	OPPONENT	P/S		W/L	SCORE
09/10	at Colts		RESERVE/LEAGUE SUSP.	W	31-21
09/17	Chiefs		RESERVE/LEAGUE SUSP.	L	9-17
09/24	Texans		RESERVE/LEAGUE SUSP.	L	17-37
10/01	Falcons		RESERVE/LEAGUE SUSP.	W	23-7
10/08	at Bills	S		W	25-20
10/15	Colts	S		W	37-20
10/19	at Saints	S		W	31-24
10/29	at Steelers	S		W	20-10
11/12	49ers	S		L	3-34
11/19	Titans	S		W	34-14
11/26	at Texans	S		W	24-21
12/04	Bengals		INJURED RESERVE	L	31-34+
12/10	at Browns		INJURED RESERVE	L	27-31
12/17	Ravens		INJURED RESERVE	L	7-23
12/24	at Buccaneers		INJURED RESERVE	L	12-30
12/31	Panthers	S		W	26-0
01/07	at Titans	S		L	20-28
2023 TO	OTALS	9-9		9-8	

+ - Overtime



DARNELL SAVAGE | 6

POSITION: SAFETY
HT: 5-11 | WT: 198 | DOB: 7-30-1997
COLLEGE: MARYLAND
HOMETOWN: BEAR, DEL.
ACQ: UFA (GB) -'24





KEY TRANSACTIONS

• Originally drafted by Green Bay in the first round (21st overall) in the 2019 draft

EXP: 6th YEAR

Signed by Jacksonville as an unrestricted free agent on 4/22/22

PRO

2023 (Packers)

- Started all 10 games he appeared in and recorded 50 total tackles (35 solo), one tackle for loss and one pass defensed
- 1/14 at DAL (NFC Wild Card): Started and played 79 snaps on defense, recording four tackles (three solo), an interception and a pass defensed... Intercepted QB Dak Prescott in the second quarter and returned it 64 yards for a touchdown... His 64-yard return is the fourth-longest interception return in Packers playoff history
- 9/24 vs. N.O.: Played every snap on defense and recorded six total tackles (five solo)... Appeared on nine special teams snaps, recording a tackle that pinned the Saints at their own 17
- 9/17 at ATL: Was one of five players to play every snap on defense, recording eight tackles (six solo)
- 9/10 at CHI: Started and played 66 snaps on defense, leading the team with nine tackles (five solo) and a tackle for a loss (tied career high)

2022 (Packers)

- Played in 16 games with 13 starts... Recorded 57 tackles (42 solo), two tackles for a loss, five passes defensed, one interception (returned for first-career touchdown) and one fumble recovery
- 1/8 vs. DET: Finished with a team-high 11 tackles (seven solo), a tackle for a loss and a team-best two passes defensed
- 1/1 vs. MIN: Recorded two tackles (one solo), one pass defensed and one interception... Posted his first career pick-six with a 75-yard return... Marked the longest interception returned for a touchdown by a Packer since 2014

2021 (Packers)

- · Started all 17 contests and posted 63 tackles (48 solo), nine passes defensed, two interceptions and two tackles for loss
- 12/25 vs. CLE: Recorded a season-high eight total tackles (five solo), one pass defensed and one interception, leading to a drive that resulted in a touchdown
- 10/17 at CHI: Posted three solo tackles, one pass defensed and one interception on 51 defensive snaps

2020 (Packers)

- Started all 15 contests he appeared in during the regular season and recorded 75 total tackles (56 solo), 12 passes defensed, four interceptions, three tackles for loss, two quarterback hits, 1.0 sack and one fumble recovery
- Led the team in interceptions (four) and passes defensed (12)... Finished the season with the fourth-most tackles on the team
- Played every postseason defensive snap for the Packers, recording four total tackles (three solo) and one quarterback hit
- 12/27 vs. TEN: Posted five tackles (two solo), three passes defensed and one interception
- 12/13 at DET: Led the defense with eight tackles (all solo), one quarterback hit, one tackle for a loss and his first career sack
- 12/6 vs. PHI: Posted two solo tackles, one quarterback hit and one interception, marking his third interception in the last two games
- 11/29 vs. CHI: Recorded a career-best two interceptions, the first Packer with two interceptions in a single game since 2016
- 11/22 at IND: Posted six tackles (four solo), one pass defensed and his first career fumble recovery

2019 (Packers)

- Started all 14 games he appeared in and recorded 61 tackles (41 solo), seven passes defensed, two interceptions, a team-high two forced fumbles, one tackle for loss and one quarterback hit
- Was named to the PFWA All-Rookie team
- Started both playoff games and recorded 12 tackles (nine solo), including one tackle for a loss
- 9/22 vs. DEN: Matched his season high with seven tackles (five solo) and recorded his first interception in the NFL
- 9/5 at CHI: Became the first rookie safety to start for the Packers in Week 1 since 2010... Registered three tackles (all solo), one pass defensed and one quarterback hit

COLLEGE

- Played in 46 games with 37 starts in four seasons for Maryland, recording 182 tackles (139 solo), eight INTs (two returned for TDs), 22 passes defensed, 1.0 sack, one fumble recovery and one blocked punt he returned for a touchdown
- Earned All-Big Ten honors from the media and coaches in each of his final two years, being named honorable mention in 2017 and second



team in 2018

- Started all 36 games over his final three seasons
- Earned a degree in family science

PERSONAL

- He was born in Salisbury, Md.
- Good friend and college teammate, D.J. Moore, plays wide receiver for the Chicago Bears... He and Moore, who was drafted in the first round (No. 21 overall) by the Carolina Panthers in 2018, were the first Maryland players to be selected in the first round of the NFL Draft in back-to-back years since Merriman (No. 12 overall in 2005) and TE Vernon Davis (No. 6 overall in 2006)
- Switched his jersey number to No. 4 from No. 26 to follow in the footsteps of former Maryland All-American cornerback William Likely III, who was a mentor to him
- Helped lead Caravel Academy High School to the 2013 state championship

				DAR	NELL S	SAV	AGE'S	NFL I	REGU	LAR SI	EASON	DEF	ENSIV	E STA	TIST	ics											
							TAC	KLES					NTERO	EPTI	ONS	;		0. F	UME	3			ST			MIS	SC
DATE	TEAM	GP	GS	TK	S	Α	TFL	YDS	SK	YDS	QBH	NO	YDS	LG	TD	PD	FF	FR	TD	YDS	TK	S	Α	FF	FR	S	Α
2019	Packers	14	14	61	41	20	1	2	0.0	0.0	1	2	37	28	0	7	2	0	0	0	0	0	0	0	0	0	0
2020	Packers	15	15	75	56	19	3	14	1.0	10.0	2	4	13	9	0	12	0	1	0	0	0	0	0	0	0	0	0
2021	Packers	17	17	63	48	15	2	1	0.0	0.0	0	2	0	0	0	9	0	0	0	0	0	0	0	0	0	0	0
2022	Packers	16	13	57	42	15	2	6	0.0	0.0	0	1	75	75t	1	5	0	1	0	2	1	1	0	0	0	0	0
2023	Packers	10	10	50	35	15	1	7	0.0	0.0	0	0	0	0	0	1	0	0	0	0	1	1	0	0	0	0	0
NFL TO	TALS	72	69	306	222	84	9	30	1.0	10.0	3	9	125	75T	1	34	2	2	0	2	2	2	0	0	0	0	0

				I	ARN	ELL	SAV	AGE'S	NFL I	POSTS	EASON	DEF	ENSIV	E STA	TIST	ICS											
	119 Packers 2 2 12 9 3 1 4 0.0 0.0 0 0 0 0 0 0 0 0 0 0 0 0 0 0 0																										
DATE	TEAM	GP	GS	TK	S	Α	TFL	YDS	SK	YDS	QBH	ИО	YDS	LG	D	PD	FF	FR	TD	YDS	TK	S	Α	FF	FR	S	Α
2019	Packers	2		12	9	3	1	4	0.0	0.0	0	0	0	0	0	0	0	0	0	0	0	0	0	0	0	0	0
2020	Packers	2	2	4		1	0	0	0.0	0.0	1	0	0	0	0	0	0	0	0	0	0	0	0	0	0	0	0
2021	Packers	1	1	0	0	0	0	0	0.0	0.0	0	0	0	0	0	0	0	0	0	0	0	0	0	0	0	0	0
2023	Packers	2	2	8	5	3	0	0	0.0	0.0	0	1	64	64t	1	2	0	0	0	0	0	0	0	0	0	0	0
NFL TO	TALS	7	7	24	17	7	1	4	0.0	0.0	1	1	64	64T	1	2	0	0	0	0	0	0	0	0	0	0	0

SINGLE-GAME HIGHS: DEFENSIVE

Total Tackles	11 vs. Detroit Lions, Jan 08, 2023	Fumble Recoveries	1 at Indianapolis Colts, Nov 22, 2020
Solo Tackles	10 at Chicago Bears, Jan 03, 2021 8 at Chicago Bears, Jan 03, 2021 8 at Detroit Lions, Dec 13, 2020	Tackles For Loss	1 at Chicago Bears, Sep 10, 2023 1 vs. Detroit Lions, Jan 08, 2023 7 more at 1.
Sacks	1.0 at Detroit Lions, Dec 13, 2020	Interceptions	2 vs. Chicago Bears, Nov 29, 2020
Passes Defensed	3 vs. Tennessee Titans, Dec 27, 2020		1 vs. Cleveland Browns, Dec 25, 2021
	2 vs. Detroit Lions, Jan 08, 2023		5 more at 1.
	5 more at 2.	Interception Return Yards	28 at New York Giants, Dec 01, 2019
Forced Fumbles	1 vs. Washington Redskins, Dec 08, 2019		9 vs. Tennessee Titans, Dec 27, 2020
	1 vs. Minnesota Vikings, Sep 15, 2019		1 more at 9.
		Special Teams Tackles	1 vs. New Orleans Saints, Sep 24, 2023
			1 vs. Los Angeles Rams, Dec 19, 2022
	SINGLE-GAME HIGHS - P	OSTSEASON: DEFENSIVE	
Total Tackles	9 at San Francisco 49ers, Jan 19, 2020	Tackles For Loss	1 at San Francisco 49ers, Jan 19, 2020
	4 at San Francisco 49ers, Jan 20, 2024	Interceptions	1 at Dallas Cowboys, Jan 14, 2024
	1 more at 4.	Interception Return Yards	64 at Dallas Cowboys, Jan 14, 2024
Solo Tackles	6 at San Francisco 49ers, Jan 19, 2020		
	3 at Dallas Cowboys, Jan 14, 2024		
	1 more at 3.		
Passes Defensed	1 at Dallas Cowboys, Jan 14, 2024		

2023 GAME-BY-GAME REGULAR-SEASON STATISTICS (PACKERS)

						TA	CKLES	S			IN ⁻	TERC	EPTI	ONS			0. Fl	JMB				ST			MIS	С		
DATE	OPPONENT	P/S	TK	S	Α	SK	YDS	TFL	YDS	QBH	NO	YDS	LG	TD	PD	FF	FR	TD	YDS	ΤK	S	Α	FF	FR	S	Α	W/L	SCORE
09/10	at Bears	S	9	5	4	0.0	0.0	1	7	0	0	0	0	0	0	0	0	0	0	0	0	0	0	0	0	0	W	38-20
09/17	at Falcons	S	8	6	2	0.0	0.0	0	0	0	0	0	0	0	0	0	0	0	0	0	0	0	0	0	0	0	L	24-25
09/24	Saints	S	6	5	1	0.0	0.0	0	0	0	0	0	0	0	0	0	0	0	0	1	1	0	0	0	0	0	W	18-17
09/28	Lions	S	5	3	2	0.0	0.0	0	0	0	0	0	0	0	0	0	0	0	0	0	0	0	0	0	0	0	L	20-34
10/09	at Raiders	S	4	1	3	0.0	0.0	0	0	0	0	0	0	0	0	0	0	0	0	0	0	0	0	0	0	0	L	13-17
10/22	at Broncos	S	1	1	0	0.0	0.0	0	0	0	0	0	0	0	0	0	0	0	0	0	0	0	0	0	0	0	L	17-19
10/29	Vikings										IN	JURE	D R	ESEF	RVE				·								L	10-24
11/05	Rams										IN	JURE	D R	ESEF	RVE												W	20-3
11/12	at Steelers										IN	JURE	D R	ESEF	RVE												L	19-23
11/19	Chargers										IN	JURE	D R	ESEF	RVE												W	23-20
11/23	at Lions										IN	JURE	D R	ESEF	RVE												W	29-22
12/03	Chiefs	S	4	4	0	0.0	0.0	0	0	0	0	0	0	0	1	0	0	0	0	0	0	0	0	0	0	0	W	27-19
12/11	at Giants	S	7	6	1	0.0	0.0	0	0	0	0	0	0	0	0	0	0	0	0	0	0	0	0	0	0	0	L	22-24
12/17	Buccaneers										GAM	E INA	CTI\	/E/IN	IJÚ	RY											L	20-34
12/24	at Panthers										GAM	E INA	CTI	/E/IN	JJU	RY											W	33-30
12/31	at Vikings	S	1	1	0	0.0	0.0	0	0	0	0	0	0	0	0	0	0	0	0	0	0	0	0	0	0	0	W	33-10
01/07	Bears	S	5	3	2	0.0	0.0	0	0	0	0	0	0	0	0	0	0	0	0	0	0	0	0	0	0	0	W	17-9
2023 TO	TALS	10-10	50	35	15	0.0	0.0	1	7	0	0	0	0	0	1	0	0	0	0	1	1	0	0	0	0	0	9-8	

2023 GAME-BY-GAME POSTSEASON STATISTICS (PACKERS)

				T	ACKL	ES			NTERC	EPTI	ONS			0. F	JMB			S	Τ			MIS	C					
DATE	OPPONENT	P/S	TK	S	Α	SK	YDS	TFL	YDS	QBH	NO	YDS	LG	TD	PD	FF	FR	TD	YDS	TK	S	A F	FF	R	S	Α	W/L	SCORE
01/14	at Cowboys	S	4	3	1	0.0	0.0	0	0	0	1	64	64	1	1	0	0	0	0	0	0 (0	0	0	0	0	W	48-32
01/20	at 49ers	S	4	2	2	0.0	0.0	0	0	0	0	0	0	0	1	0	0	0	0	0	0 (0	0	0	0	0	L	21-24
2023 TO	OTALS	2-2	8	5	3	0.0	0.0	0	0	0	1	64	64T	1	2	0	0	0	0	0	0 ()	0	0	0	0	1-1	



BRANDON SCHERFF | 68

POSITION: OFFENSIVE LINEMAN **HT**: 6-5 | **WT**: 315 | **DOB**: 12-26-1991

COLLEGE: IOWA

HOMETOWN: DENISON, IOWA

ACQ: UFA (WAS)-'22 EXP: 10th YEAR



KEY TRANSACTIONS

- Originally drafted by Washington in the first round (5th overall) in the 2015 draft
- Signed by Jacksonville as an unrestricted free agent on 3/16/22

PRO

2023 (Jaguars)

- Voted a captain for the 2023 season
- Started all 17 games at right guard
- 11/26 at HOU: Started at right guard and played all 76 offensive snaps
- 10/8 at BUF: Started at right guard and played all 88 offensive snaps... Saw action on special teams
- 9/24 vs. HOU: Started at right guard and played all 73 offensive snaps

2022 (Jaguars)

- Voted a captain for the 2022 season
- Started all 17 regular season games and both postseason games
- 1/14 vs. LAC: Started at right guard and played all 74 offensive snaps
- 10/9 vs. HOU: Started at right guard and played all 75 offensive snaps
- 9/25 at LAC: Started at right guard and played 75 offensive snaps

2021 (Commanders)

- Started in 11 games and only allowed 2.0 sacks
- Finished the 2021-22 season as the fourth-highest ranked guard according to PFF... He registered a 86.3 overall grade

2020 (Commanders)

- Played and started in all 13 games he appeared in
- Named first-team All-Pro becoming the first Washington player to be named first-team All-Pro since punter Matt Turk in 1996
- Ranked 98th on the NFL Top 100 Players of 2021 list

2019 (Commanders)

Played and started in 11 games... Placed on injured reserve on 12/17... Only gave up 1.5 sacks

2018 (Commanders)

• Started in all eight games in which he appeared, allowing only one sack on the season

2017 (Commanders)

• Started all 14 games in which he appeared, earning his second Pro Bowl selection

2016 (Commanders)

- Earned first career Pro Bowl selection
- Started all 16 games at right guard, joining Chris Samuels (2000-01) and Jon Jansen (1999-2000) as the only Washington offensive linemen to open their careers by starting 16 games in each of their first two NFL seasons

2015 (Commanders)

- Started all 16 regular season games and one postseason game played by the organization, earning PFWA All-Rookie honors
- Missed only one offensive snap on the year, exiting the field momentarily after losing his shoe... Became only the third rookie offensive lineman to start 16 games for Washington (Jon Jansen in 1999 and Chris Samuels in 2000)

COLLEGE

- Played collegiately at Iowa from 2011-14, appearing in 43 games with 36 starts... In 2014, won the Outland Trophy, which is awarded annually to the nation's most outstanding interior lineman
- Started all 26 games over final two seasons at left tackle and had 36 career starts



• One of five seniors named to 2014 Leadership Group

PERSONAL

- Played for Jaguars Offensive Line Coach Phil Rauscher in Washington from 2018-19... Rauscher was the assistant offensive line coach for Washington in 2018 and was promoted to offensive line coach in 2019
- Played with Jaguars QB C.J. Beathard in college
- Attended Denison (Iowa) High School, where he was a five sport athlete, competing in football, basketball, baseball, tennis and track and field
- Has a wife, Jenni, a son, Easton and a daughter, Baylor
- Has two german shorthaired pointers dogs, Trigger and Rusty... Both also serve as hunting dogs
- · Avid fisherman and hunter... Hunted in South Dakota in the 2021 offseason and has also gone ice fishing
- Spends his offseason back home in Iowa

			Bl	RANDON SCHERFF'S NFL REGULAR SEASON STATISTICS
DATE	TEAM	GP	GS	
2015	Redskins	16	16	
2016	Redskins	16	16	
2017	Redskins	14	14	
2018	Redskins	8	8	
2019	Redskins	11	11	
2020	Football Team	13	13	
2021	Football Team	11	11	
2022	Jaguars	17	17	
2023	Jaguars	17	17	
NFL TO	TALS	123	123	

				BRANDON SCHERFF'S NFL POSTSEASON STATISTICS
DATE	TEAM	GP	GS	
2015	Redskins	1	1	
2020	Football Team	1	1	
2022	Jaguars	2	2	
NFL TO	TALS	4	4	

OP	PONENT	P/S	W/L	SC
10 at 0	Colts	S	W	31
17 Chi	efs	S	L	9
/24 Tex	ans	S	L	17
/01 Fal	cons	S	W	23
/08 at E	Bills	S	W	25
1/15 Col	ts	S	W	37
	Saints	S	W	31
	Steelers	S	W	20
I/12 49e	rs	S	L	3-
1/19 Tita	ins	S	W	34
	exans	S	W	24-
2/04 Ber	ngals	S	L	31-
2/10 at E	Browns	S	L	27
2/17 Rav	ens ens	S	L	7-
2/24 at E	Buccaneers	S	L	12
2/31 Par	nthers	S	W	26
/07 at 1	itans	S	L	20
23 TOTAL	S	17-17	9-8	

^{+ -} Overtime



MAASON SMITH | 94

POSITION: DEFENSIVE TACKLE
HT: 6-5 | WT: 306 | DOB: 10-13-2002
COLLEGE: LSU
HOMETOWN: HOUMA, LA.
ACQ: D2-'24





KEY TRANSACTIONS

• Originally drafted by Jacksonville in the second round (48th overall) in the 2024 draft

EXP: R

COLLEGE

- Appeared in 22 games with 17 starts at LSU and totaled 47 career tackles, 9.5 tackles for loss and 6.5 sacks
- Named 2021 Freshman All-America (Football Writers Association of America) and Freshman All-SEC

PERSONAL


- Son of mother, Cara M. Morgan and father, Malcolm Smith
- Ranked as the number two defensive line prospect and number 18 in the nation according to 247 Sports Composite

						MAA	SON	SMITH'	s co	LLEGE	DEFEN	SIVE	STAT	STIL	S												
							ΤA	CKLES	;			11	ITERC	EPT	IONS	3		0. F	UMB	3			ST			MIS	SC
DATE	TEAM	GP	GS	ΤK	S	Α	TFL	YDS	SK	YDS	QBH	NO	YDS	LG	TD	PD	FF	FR	TD	YDS	TK	S	Α	FF	FR	S	Α
2021	LSU	10	4	19	13	6	5.0	29.0	4.0	25.0	1	0	0	0	0	0	0	0	0	0	0	0	0	0	0	0	0
2022	LSU	2	1	0	0	0	0.0	0.0	0.0	0.0	0	0	0	0	0	0	0	0	0	0	0	0	0	0	0	0	0
2023	LSU	12	12	28	9	19	4.5	20.0	2.5	16.0	4	0	0	0	0	2	0	0	0	0	0	0	0	0	0	0	0
TOTALS		24	17	47	22	25	9.5	49.0	6.5	41.0	5	0	0	0	0	2	0	0	0	0	0	0	0	0	0	0	0

COLLEGE 2023 GAME-BY-GAME STATISTICS (LSU)

			TACKLES				INTERCEPTIONS 0. FUMB				ST MISC			С														
DATE	OPPONENT	P/S	TK	S	Α	SK	YDS	TFL	YDS	QBH	NO	YDS	LG	TD	PD	FF	FR	TD	YDS	TK	S	A F	FF	R	S	Α	W/L	SCORE
09/03	at Florida St.									D	ID NO	OT PLA	۱Y (۱	NON-	INJ	URY)										W	45-24
09/09	Grambling	S	1	1	0	0.0	0.0	1.0	2.0	0	0	0	0	0	0	0	0	0	0	0	0	0	0	0	0	0	W	72-10
09/16	at Mississippi St.	S	2	1	1	0.0	0.0	0.0	0.0	1	0	0	0	0	1	0	0	0	0	0	0	0	0	0	0	0	W	41-14
09/23	Arkansas	S	2	1	1	0.0	0.0	0.0	0.0	0	0	0	0	0	0	0	0	0	0	0	0	0	0	0	0	0	W	34-31
09/30	at Ole Miss	S	2	0	2	0.0	0.0	0.5	0.0	0	0	0	0	0	0	0	0	0	0	0	0	0	0	0	0	0	L	49-55
10/07	at Missouri	S	4	2	2	1.0	6.0	1.0	6.0	2	0	0	0	0	1	0	0	0	0	0	0	0	0	0	0	0	W	49-39
10/14	Auburn	S	1	0	1	0.0	0.0	0.0	0.0	0	0	0	0	0	0	0	0	0	0	0	0	0	0	0	0	0	W	48-18
10/21	Army West Point	S	3	1	2	0.0	0.0	0.5	2.0	0	0	0	0	0	0	0	0	0	0	0	0	0	0	0	0	0	W	62-0
11/04	at Alabama	S	1	0	1	0.0	0.0	0.0	0.0	0	0	0	0	0	0	0	0	0	0	0	0	0	0	0	0	0	L	28-42
11/11	Florida	S	1	0	1	0.0	0.0	0.0	0.0	0	0	0	0	0	0	0	0	0	0	0	0	0	0	0	0	0	W	52-35
11/18	Georgia St.	S	5	1	4	0.5	3.0	0.5	3.0	0	0	0	0	0	0	0	0	0	0	0	0	0	0	0	0	0	W	56-14
11/25	Texas A&M	S	5	1	4	0.0	0.0	0.0	0.0	1	0	0	0	0	0	0	0	0	0	0	0	0	0	0	0	0	W	42-30
01/01	Wisconsin	S	1	1	0	1.0	7.0	1.0	7.0	0	0	0	0	0	0	0	0	0	0	0	0	0	0	0	0	0	W	35-31
2023 TO	TALS	12-12	28	9	19	2.5	16.0	4.5	20.0	4	0	0	0	0	2	0	0	0	0	0	0	0	0	0	0	0	11-2	





BRENTON STRANGE | 85

POSITION: TIGHT END

HT: 6-4 WT: 253 DOB: 12-27-2000

COLLEGE: PENN STATE

HOMETOWN: PARKERSBURG, W. VA.

ACQ: D2-'23 EXP: 2nd YEAR





KEY TRANSACTIONS

• Originally drafted by Jacksonville in the second round (61st overall) in the 2023 NFL Draft

2023 (Jaguars)

- Appeared in 14 games with four starts during his rookie season... He recorded five receptions for 35 yards and one touchdown
- 10/15 vs. IND: Started at tight end and recorded two receptions for 27 yards and his first-career touchdown... Saw action on special teams
- 9/24 vs. HOU: Recorded two receptions for seven yards... Saw action on special teams
- 9/10 at IND: Saw action at tight end and on special teams in NFL debut

COLLEGE

- Appeared in 37 games while at Penn State, making 31 starts
- Caught 70 passes for 755 yards, scoring 11 touchdowns
- In 2022, caught a career-high six passes for 80 yards at Auburn on 9/17
- Was named to the 2022 Mackey Award watch list
- In his sophomore season, was named All-Big Ten honorable mention
- Redshirted his freshman year and played the next three seasons

PERSONAL

· Majored in Recreation, Park and Tourism Management

	BRENTON STRANGE'S NFL REGULAR SEASON RUSHING/RECEIVING STATISTICS													
				RUSHING										
DATE	TEAM	GP	GS	NO.	YDS.	AVG.	LG	TD	NO.	YDS.	AVG.	LG	TD	
2023	Jaguars	14	4	5	35	7.0	17	1	0	0	0.0	0	0	
NFL TOTALS 14 4			4	5	35	7.0	17	1	0	0	0.0	0	0	

	BRENTON STRANGE'S NFL REGULAR SEASON RETURN STATISTICS													
			KICKOFF	PUNT RETURNS										
DATE	TEAM	RET.	YDS.	AVG.	LG	TD	NO.	FC	YDS.	AVG.	LG	TD		
2023	Jaguars	0	0	0.0	0	0	0	0	0	0.0	0	0		
NFL TO	TALS	0	0	0.0	0	0	0	0	0	0.0	0	0		

SINGLE-GAME HIGHS: RECEIVING

Receptions 2 vs. Indianapolis Colts, Oct 15, 2023

2 vs. Houston Texans, Sep 24, 2023

Receiving Yards 27 vs. Indianapolis Colts, Oct 15, 2023

7 vs. Houston Texans, Sep 24, 2023

Longest Receptions 17 vs. Indianapolis Colts, Oct 15, 2023

10t vs. Indianapolis Colts, Oct 15, 2023

Receiving TDs All-Purpose Yards

Most TDs

1 vs. Indianapolis Colts, Oct 15, 2023

27 vs. Indianapolis Colts, Oct 15, 2023 7 vs. Houston Texans, Sep 24, 2023

1 vs. Indianapolis Colts, Oct 15, 2023



				REC	EIVING									
DATE	OPPONENT	P/S	NO.	YDS.	AVG.	LG	TD	NO.	YDS.	AVG.	LG	TD	W/L	SCORE
09/10	at Colts	Р	0	0	0.0	0	0	0	0	0.0	0	0	W	31-21
09/17	Chiefs	Р	0	0	0.0	0	0	0	0	0.0	0	0	L	9-17
09/24	Texans	Р	2	7	3.5	4	0	0	0	0.0	0	0	L	17-37
10/01	Falcons	Р	0	0	0.0	0	0	0	0	0.0	0	0	W	23-7
10/08	at Bills	Р	0	0	0.0	0	0	0	0	0.0	0	0	W	25-20
10/15	Colts	S	2	27	13.5	17	1	0	0	0.0	0	0	W	37-20
10/19	at Saints	Р	0	0	0.0	0	0	0	0	0.0	0	0	W	31-24
10/29	at Steelers	Р	0	0	0.0	0	0	0	0	0.0	0	0	W	20-10
11/12	49ers	Р	0	0	0.0	0	0	0	0	0.0	0	0	L	3-34
11/19	Titans	S	0	0	0.0	0	0	0	0	0.0	0	0	W	34-14
11/26	at Texans	Р	0	0	0.0	0	0	0	0	0.0	0	0	W	24-21
12/04	Bengals					ON	INACTIVE	ELIST					L	31-34+
12/10	at Browns					ON	INACTIVE	LIST					L	27-31
12/17	Ravens					ON	INACTIVE	ELIST					L	7-23
12/24	at Buccaneers	S	0	0	0.0	0	0	0	0	0.0	0	0	L	12-30
12/31	Panthers	S	1	1	1.0	1	0	0	0	0.0	0	0	W	26-0
01/07	at Titans	Р	0	0	0.0	0	0	0	0	0.0	0	0	L	20-28
2023 TO	OTALS	14-4	5	35	7.0	17	1	0	0	0.0	0	0	9-8	

^{+ -} Overtime



DANIEL THOMAS | 20

POSITION: SAFETY
HT: 5-10 | WT: 215 | DOB: 7-1-1998
COLLEGE: AUBURN
HOMETOWN: MONTGOMERY, ALA.
ACQ: D5A-'20





KEY TRANSACTIONS

• Originally drafted by Jacksonville in the fifth round (157th overall) of the 2020 draft

EXP: 5th YEAR

PRI

2023 (Jaguars)

- Appeared in 15 games and recorded seven special teams tackles and one tackle on defense
- 12/17 vs. BAL: Assisted on one tackle on defense and recorded one tackle on special teams
- 10/29 at PIT: Recorded a 21-yard kickoff return, the first return of his career
- 10/15 vs. IND: Recorded two solo tackles on special teams

2022 (Jaguars)

- Saw action in 15 regular season games and both postseason games... In the regular season, he posted three tackles (two solo) on defense and five tackles (three solo) on special teams
- 12/11 at TEN: Saw action on defense and special teams and recorded three tackles (two solo)
- 10/30 vs. DEN: Saw action on 20 special teams snaps and recorded one special teams tackle

2021 (Jaguars)

- Appeared in 16 games and posted 24 tackles
- 1/9 vs. IND: Started at safety and recorded four total tackles
- 1/2 at N.E.: Started at safety and posted eight total tackles (five solo)
- 12/26 at NYJ: Saw action on defense and special teams and recorded six total tackles (three solo)
- 9/19 vs. DEN: Saw action in 15 special teams snaps

2020 (Jaguars)

- Appeared in nine games, making one start, before being placed on the reserve/injured list on Nov. 24 with an arm injury... Season totals
 include 15 tackles (13 solo), three special teams tackles, two passes defensed and one INT... Also blocked a punt and returned it for a TD
 in Week 7 vs. LAC, becoming the first Jaguars player to score on a blocked punt since CB Mike Harris in 2012
- 9/13 vs. IND: Saw action on special teams in his NFL debut and made one special teams tackle
- 10/25 at LAC: Saw action at safety, posting one tackle, and on special teams, blocking a punt and returning it 16 yards for a third-quarter TN
- 11/22 vs. PIT: Made his second consecutive start, recording his first career interception off a pass from QB Ben Roethlisberger before exiting the game early with an arm injury

COLLEGE

- Played 51 games at Auburn during his four-year career, amassing 199 tackles (124 solo), 13 passes defensed, 9.0 tackles for loss, five INTs, three forced fumbles and two fumble recoveries
- Two-year starter at safety who was also a team captain during his senior campaign in 2019

PERSONAL

- In July 2024, participated on a mission trip to Zimbabwe
- Attended Robert E. Lee (Alabama) High School, where he recorded 87 tackles, seven INTs, five tackles for loss, three punt return TDs and two INT returns for a TD
- Also played basketball, track and tennis
- $\bullet\,$ Son of Regina and Stanley Thomas
- Has three brothers: Davy, Mario and Joshua
- Received the 2019 Hard-Fighting Soldier Award for his leadership in the Fellowship of Christian Athletes amid adversity



				D	ANIE	L TH	DMAS	' NFL	REGU	LAR S	EASON	DEF	ENSIV	E ST	ATIS	TICS											
	TACKLES INTERCEPTIONS O. FUMB ST MISC PATE TEAM GP GS TK S A TFL YDS SK YDS QBH NO YDS LG TD PD FF FR TD YDS TK S A FF FR S A															SC											
DATE	TEAM	GP	GS	TK	S	Α	ᆵ	YDS	SK	YDS	QBH	NO	YDS	LG	TD	PD	FF	FR	TD	YDS	TK	S	Α	FF	FR	S	Α
2020	Jaguars	10	2	15	13	2	0	0	0.0	0.0	0	1	53	53	0	2	0	0	0	0	3	3	0	0	0	0	0
2021	Jaguars	16	2	24	16	8	0	0	0.0	0.0	0	0	0	0	0	0	0	0	0	0	3	1	2	0	0	0	0
2022	Jaguars	15	0	3	2	1	0	0	0.0	0.0	0	0	0	0	0	0	0	0	0	0	5	3	2	0	0	0	0
2023	Jaguars	15	0	1	0	1	0	0	0.0	0.0	0	0	0	0	0	0	0	0	0	0	7	7	0	0	0	0	0
NFL TO	TALS	56	4	43	31	12	0	0	0.0	0.0	0	1	53	53	0	2	0	0	0	0	18	14	4	0	0	0	0

					DAN	NIE	L THO	MAS' I	NFL P	OSTSE	ASON	DEFE	NSIVE	STA	TIST	ICS											
	TACKLES INTERCEPTIONS O. FUMB ST MIS ATE TEAM GP GS TK S A TFL YDS SK YDS QBH NO YDS LG TD PD FF FR TD YDS TK S A FF FR S															SC											
DATE	TEAM	GP	GS	TK	S	Α	TFL	YDS	SK	YDS	QBH	О	YDS	LG	TD	PD	귀	FR	TD	YDS	TK	S	Α	FF	FR	S	Α
2022	Jaguars	2	0	0	0	0	0	0	0.0	0.0	0	0	0	0	0	0	0	0	0	0	1	0	1	0	0	0	0
NFL TO	TALS	2	0	0	0	0	0	0	0.0	0.0	0	0	0	0	0	0	0	0	0	0	1	0	1	0	0	0	0

SINGLE-GAME HIGHS: DEFENSIVE

Total Tackles 8 at New England Patriots, Jan 02, 2022

7 at Green Bay Packers, Nov 15, 2020

...1 more at 7.

Solo Tackles 7 at Houston Texans, Oct 11, 2020

5 at New England Patriots, Jan 02, 2022

...1 more at 5.

Passes Defensed 2 vs. Pittsburgh Steelers, Nov 22, 2020

Interceptions1 vs. Pittsburgh Steelers, Nov 22, 2020Interception Return Yards53 vs. Pittsburgh Steelers, Nov 22, 2020Special Teams Tackles2 vs. Indianapolis Colts, Oct 15, 20232 at Cincinnati Bengals, Sep 30, 2021

2023 GAME-BY-GAME REGULAR-SEASON STATISTICS (JAGUARS)

						T	ACKL	ES			IN	ITERC	EPT	ONS			0. Fl	JMB				ST			MIS	C		
DATE	OPPONENT	P/S	TK	S	Α	SK	YDS	TFL	YDS	QBH	ИО	YDS	LG	TD	PD	FF	FR	TD	YDS	TK	S	Α	FF	FR	S	Α	W/L	SCORE
09/10	at Colts	Р	0	0	0	0.0	0.0	0	0	0	0	0	0	0	0	0	0	0	0	1	1	0	0	0	0	0	W	31-21
09/17	Chiefs	Р	0	0	0	0.0	0.0	0	0	0	0	0	0	0	0	0	0	0	0	1	1	0	0	0	0	0	L	9-17
09/24	Texans	Р	0	0	0	0.0	0.0	0	0	0	0	0	0	0	0	0	0	0	0	1	1	0	0	0	0	0	L	17-37
10/01	Falcons	Р	0	0	0	0.0	0.0	0	0	0	0	0	0	0	0	0	0	0	0	0	0	0	0	0	0	0	W	23-7
10/08	at Bills	Р	0	0	0	0.0	0.0	0	0	0	0	0	0	0	0	0	0	0	0	0	0	0	0	0	0	0	W	25-20
10/15	Colts	Р	0	0	0	0.0	0.0	0	0	0	0	0	0	0	0	0	0	0	0	2	2	0	0	0	0	0	W	37-20
10/19	at Saints	Р	0	0	0	0.0	0.0	0	0	0	0	0	0	0	0	0	0	0	0	0	0	0	0	0	0	0	W	31-24
10/29	at Steelers	Р	0	0	0	0.0	0.0	0	0	0	0	0	0	0	0	0	0	0	0	0	0	0	0	0	0	0	W	20-10
11/12	49ers	Р	0	0	0	0.0	0.0	0	0	0	0	0	0	0	0	0	0	0	0	0	0	0	0	0	0	0	L	3-34
11/19	Titans	Р	0	0	0	0.0	0.0	0	0	0	0	0	0	0	0	0	0	0	0	0	0	0	0	0	0	0	W	34-14
11/26	at Texans	Р	0	0	0	0.0	0.0	0	0	0	0	0	0	0	0	0	0	0	0	0	0	0	0	0	0	0	W	24-21
12/04	Bengals	Р	0	0	0	0.0	0.0	0	0	0	0	0	0	0	0	0	0	0	0	0	0	0	0	0	0	0	L	31-34+
12/10	at Browns	Р	0	0	0	0.0	0.0	0	0	0	0	0	0	0	0	0	0	0	0	1	1	0	0	0	0	0	L	27-31
12/17	Ravens	Р	1	0	1	0.0	0.0	0	0	0	0	0	0	0	0	0	0	0	0	1	1	0	0	0	0	0	L	7-23
12/24	at Buccaneers	Р	0	0	0	0.0	0.0	0	0	0	0	0	0	0	0	0	0	0	0	0	0	0	0	0	0	0	L	12-30
12/31	Panthers											INJU	RED	RESE	RV	Ε											W	26-0
01/07	•								INJU	RED	RESE	RV	E											L	20-28			
2023 TO	TALS	15-0	1	0	1	0.0	0.0	0	0	0	0	0	0	0	0	0	0	0	0	7	7	0	0	0	0	0	9-8	

^{+ -} Overtime

2023 GAME-BY-GAME REGULAR-SEASON STATISTICS (JAGUARS)

				KICKOFF	RETURNS	;				PUNT RETU	JRNS				
DATE	OPPONENT	P/S	RET	YDS	AVG	LG	TD	NO	FC	YDS	AVG	LG	TD	W/L	SCORE
09/10	at Colts	Р	0	0	0.0	0	0	0	0	0	0.0	0	0	W	31-21
09/17	Chiefs	Р	0	0	0.0	0	0	0	0	0	0.0	0	0	L	9-17
09/24	Texans	Р	0	0	0.0	0	0	0	0	0	0.0	0	0	L	17-37
10/01	Falcons	Р	0	0	0.0	0	0	0	0	0	0.0	0	0	W	23-7
10/08	at Bills	Р	0	0	0.0	0	0	0	0	0	0.0	0	0	W	25-20
10/15	Colts	Р	0	0	0.0	0	0	0	0	0	0.0	0	0	W	37-20
10/19	at Saints	Р	0	0	0.0	0	0	0	0	0	0.0	0	0	W	31-24
10/29	at Steelers	Р	1	21	21.0	21	0	0	0	0	0.0	0	0	W	20-10
11/12	49ers	Р	0	0	0.0	0	0	0	0	0	0.0	0	0	L	3-34
11/19	Titans	Р	0	0	0.0	0	0	0	0	0	0.0	0	0	W	34-14
11/26	at Texans	Р	0	0	0.0	0	0	0	0	0	0.0	0	0	W	24-21
12/04	Bengals	Р	0	0	0.0	0	0	0	0	0	0.0	0	0	L	31-34+
12/10	at Browns	Р	0	0	0.0	0	0	0	0	0	0.0	0	0	L	27-31
12/17	Ravens	Р	0	0	0.0	0	0	0	0	0	0.0	0	0	L	7-23
12/24	at Buccaneers	Р	0	0	0.0	0	0	0	0	0	0.0	0	0	L	12-30
12/31	Panthers						INJURED	RESERV	E					W	26-0
01/07	at Titans						INJURED	RESERV	E					L	20-28
2023 TO	OTALS	15-0	1	21	21.0	21	0	0	0	0	0.0	0	0	9-8	

^{+ -} Overtime



BRIAN THOMAS JR. 7

POSITION: WIDE RECEIVER
HT: 6-2 | WT: 209 | DOB: 10-8-2002
COLLEGE: LSU
HOMETOWN: WALKER, LA.
ACQ: D1-'24





KEY TRANSACTIONS

• Originally drafted by Jacksonville in the first round (23rd overall) in the 2024 draft

EXP: R

COLLEGE

- In three seasons at LSU, he recorded 127 receptions for 1,897 yards and 24 touchdowns
- During his junior season (2023), he led the nation in receiving touchdowns with 17
- Named 2023 Third-Team All-America by Associated Press and named Second-Team All-SEC by Associated Press and coaches
- Thomas' 24 career receiving touchdowns tied for third-most in program history, alongside WR Justin Jefferson

PERSONAL

- Son of Brian Thomas Sr. and Sandra Thomas
- Ranked as the number four player in Louisiana in 2020 and participated in the Adidas All-American Bowl
- Recorded 30 passes for 507 yards and seven touchdowns as a senior (2020) and recorded 75 passes for 1,272 yards and 17 touchdowns as a junior (2019)
- Was a dual sport athlete in high school, also participating in basketball... named Most Outstanding Player in the state title game in 2018 after scoring 20 points and grabbing eight rebounds in a win over Landry-Walker High School

				BRIAN THO	MAS JR.'S C	OLLEGE RUSH	IING/RECE	IVING STA	TISTICS				
					RU	SHING				REC	IVING		
DATE	TEAM	GP	GS	NO.	YDS.	AVG.	LG	TD	NO.	YDS.	AVG.	LG	TD
2021	LSU	12	9	2	6	3.0	5	0	28	359	12.8	42	2
2022	LSU	13	6	0	0	0.0	0	0	31	361	11.6	57	5
2023	LSU	13	12	1	-6	-6.0	0	0	68	1,177	17.3	86	17
TOTALS	5	38	27	3	0	0.0	5	0	127	1,897	14.9	86	24

				BRIAN THOM	AS JR.'S CI	DLLEGE RE	TURN STATIS	STICS				
			KICKO	F RETURNS					PUNT RET	URNS		
DATE	TEAM	RET.	YDS.	AVG.	LG	TD	NO.	FC	YDS.	AVG.	LG	TD
2021	LSU	0	0	0.0	0	0	0	0	0	0.0	0	0
2022	LSU	0	0	0.0	0	0	0	0	0	0.0	0	0
2023	LSU	0	0	0.0	0	0	0	0	0	0.0	0	0
TOTALS	5	0	0	0.0	0	0	0	0	0	0.0	0	0

COLLEGE 2023 GAME-BY-GAME STATISTICS (LSU)

				RUS	SHING				REC	EIVING				
DATE	OPPONENT	P/S	NO.	YDS.	AVG.	LG	TD	NO.	YDS.	AVG.	LG	TD	W/L	SCORE
09/03	at Florida St.	S	0	0	0.0	0	0	7	142	20.3	75	1	W	45-24
09/09	Grambling	S	0	0	0.0	0	0	6	78	13.0	26	2	W	72-10
09/16	at Mississippi St.	Р	0	0	0.0	0	0	7	60	8.6	19	0	W	41-14
09/23	Arkansas	S	0	0	0.0	0	0	5	133	26.6	49	2	W	34-31
09/30	at Ole Miss	S	0	0	0.0	0	0	8	124	15.5	34	3	L	49-55
10/07	at Missouri	S	0	0	0.0	0	0	4	66	16.5	42	1	W	49-39
10/14	Auburn	S	0	0	0.0	0	0	2	7	3.5	4	0	W	48-18
10/21	Army West Point	S	0	0	0.0	0	0	3	122	40.7	86	2	W	62-0
11/04	at Alabama	S	0	0	0.0	0	0	3	36	12.0	23	0	L	28-42
11/11	Florida	S	0	0	0.0	0	0	6	150	25.0	52	2	W	52-35
11/18	Georgia St.	S	1	-6	-6.0	0	0	4	103	25.8	70	1	W	56-14
11/25	Texas A&M	S	0	0	0.0	0	0	5	58	11.6	23	1	W	42-30
01/01	Wisconsin	S	0	0	0.0	0	0	8	98	12.3	38	2	W	35-31
2023 TO	DTALS	13-12	1	-6	-6.0	0	0	68	1,177	17.3	86	17	11-2	





COLE VAN LANEN 70

POSITION: OFFENSIVE LINEMAN
HT: 6-5 | WT: 312 | DOB: 4-23-1998
COLLEGE: WISCONSIN
HOMETOWN: GREEN BAY, WIS.
ACQ: T (G.B.)-'22
EXP: 4th YEAR



KEY TRANSACTIONS

- Originally selected by Green Bay in the sixth round (214th overall) of the 2021 NFL Draft
- Traded to Jacksonville on 8/23/2022

PRO

2023 (Jaguars)

- · Saw action in nine games
- 12/24 at T.B.: Saw action on the offensive line and on special teams
- 9/24 vs. HOU: Replaced Anton Harrison on the offensive line after he left the game with an ankle injury... Also saw action on special teams

2022 (Jaguars)

- Saw action in 16 regular season games and both postseason games
- 1/1 at HOU: Saw action on offense and special teams
- 12/22 at NYJ: Saw action on offense and special teams

2021 (Jaguars)

• Spent majority of the season on the practice squad... Appeared in one game

COLLEGE

- Played in 45 games with 19 starts at left tackle in his four seasons with the Badgers, with 18 of those starts coming over his final two seasons
- Earned first-team All-Big Ten honors as a senior in 2020
- Helped the Badgers rank in the top 15 in the country in rushing in both 2018 (273.4 ypg, No. 6) and 2019 (233.1 ypg, No. 15) as RB Jonathan Taylor posted back-to-back 2,000-yard rushing seasons
- Received second-team All-Big Ten recognition from the coaches and media as a junior in 2019

PERSONAL

- Swept discus and shot put titles at 2015 Wisconsin Division 1 state meet as a junior
- Invited to 2016 U.S. Army All-American Bowl
- Earned his degree in personal finance
- Father, Thomas, won the Wisconsin Division 2 state titles in discus and shot put for West De Pere (Wis.) High School in 1994

			(COLE VAN LANEN'S NFL REGULAR SEASON STATISTICS
DATE	TEAM	GP	GS	
2021	Packers	1	0	
2022	Jaguars	16	0	
2023	Jaguars	9	0	
NFL TO	TALS	26	0	

				COLE VAN LANEN'S NFL POSTSEASON STATISTICS
DATE	TEAM	GP	GS	
2021	Packers	0	0	
2022	Jaguars	2	0	
NFL TO	TALS	2	0	



2023 GAME-BY-GAME REGULAR-SEASON STATISTICS (JAGUARS)

DATE	OPPONENT	P/S		W/L	SCORE
09/10	at Colts	Р		W	31-21
09/17	Chiefs	Р		L	9-17
09/24	Texans	Р		L	17-37
10/01	Falcons		DID NOT PLAY (NON-INJURY)	W	23-7
10/08	at Bills		ON INACTIVE LIST	W	25-20
10/15	Colts	Р		W	37-20
10/19	at Saints	Р		W	31-24
10/29	at Steelers		ON INACTIVE LIST	W	20-10
11/12	49ers		ON INACTIVE LIST	L	3-34
11/19	Titans		ON INACTIVE LIST	W	34-14
11/26	at Texans		ON INACTIVE LIST	W	24-21
12/04	Bengals	Р		L	31-34+
12/10	at Browns	Р		L	27-31
12/17	Ravens	Р		L	7-23
12/24	at Buccaneers	Р		L	12-30
12/31	Panthers		ON INACTIVE LIST	W	26-0
01/07	at Titans		ON INACTIVE LIST	L	20-28
2023 TO	TALS	9-0		9-8	

^{+ -} Overtime



TRAVON WALKER | 44

POSITION: DEFENSIVE END
HT: 6-5 | WT: 272 | DOB: 12-18-2000
COLLEGE: GEORGIA

HOMETOWN: THOMASTON, GA.

ACQ: D1-'22 EXP: 3rd YEAR





KEY TRANSACTIONS

• Originally drafted by Jacksonville in the first round (1st overall) in the 2022 draft

PRO

2023 (Jaguars)

- Started 17 games in 2023 and recorded 52 tackles (27 solo), 19 quarterback hits, 10.0 sacks, 10 tackles for loss, two passes defensed and one fumble recovery... His 10.0 sacks ranked second on the Jaquars
- 1/7 at TEN: Posted two total tackles (one solo), two quarterback hits, one tackle for loss and 1.0 sack... Achieved 100 career tackles... Recorded at least 0.5 sack in seven of the last eight games of the season
- 12/31 vs. CAR: Recorded six solo tackles, two tackles for loss and 2.0 sacks
- 12/24 at T.B.: Posted five total tackles (three solo), 1.0 sack and one tackle for loss
- 10/29 at PIT: Recorded two total tackles (one solo), two quarterback hits, one tackle for loss and 1.0 sack for five yards... Saw action on special teams

2022 (Jaguars)

- Started 14 of his 15 regular season game appearances and started both postseason games... In the regular season, he posted 49 tackles (24 solo), five tackles for loss, 3.5 sacks, one interception and one forced fumble... In the postseason, he posted five tackles (two solo), three quarterback hits, one tackle for loss, one pass defensed and 0.5 sacks
- 1/21 at K.C.: Started at outside linebacker and recorded three tackles (two solo), including one tackle for loss, one QB hit and one pass defensed
- 12/11 at TEN: Started at outside linebacker and recorded three tackles (two solo), 1.0 sack and one forced fumble
- 10/23 vs. NYG: Started at outside linebacker and recorded five tackles (two solo) and recorded 1.0 sack
- 9/11 at WAS: Started at outside linebacker and posted four tackles, including 1.0 sack, and one INT... Walker became the second player in franchise history (Kevin Hardy) to record at least 1.0 sack and one INT in their first career game... It's the first time a player has accomplished the feat in their NFL debut since 2018

COLLEGE

- In 2021, started at defensive tackle in all 15 games
- Finished with 37 total tackles, second among interior linemen and had 6.0 QB sacks, 7.5 tackles for loss, and a team-high 36 QB hurries
- Career-high seven QB pressures in CFP Championship Game vs. Alabama
- 2021 Pre-season third-team All-SEC, as voted by the league's 14 head coaches, as well as by attendees at SEC Media Days
- Freshman All-SEC Team, as voted by the league's 14 head coaches

PERSONAL

- His full name is Yury Travon Walker
- Father, Stead Walker, served in the Marine Corps
- Has two older sisters, Charmine and Nakeria
- Recipient of the Bill and Susan Robbins Family Football Scholarship
- Won back-to-back Class 4A state championships in basketball in high school
- His favorite athlete growing up was Kobe Bryant
- City officials proclaimed Jan. 18, 2022, Travon Walker Day in Walker's hometown, Thomaston, Ga.
- In May of 2023, Walker's No. 44 was officially retired at Upson-Lee High School in his hometown

				TRA	VON	WA	LKER'	S NFL	REGUI	LAR SE <i>i</i>	ASON D	DEFE	NSIVE	STA	TIST	ICS											
							T/	ACKLE	S			11	NTERC	EPT	ONS	3		0. F	UME	3			ST			MIS	C
DATE	TEAM	GP	GS	TK	S	Α	TFL	YDS	SK	YDS	QBH	NO	YDS	LG	TD	PD	FF	FR	TD	YDS	TK	S	Α	FF	FR	S	Α
2022	Jaguars	16	15	49	24	25	5	20	3.5	23.0	10	1	9	9	0	2	1	0	0	0	0	0	0	0	0	0	0
2023	Jaguars	17	17	52	27	25	10	69	10.0	77.5	19	0	0	0	0	2	0	1	0	0	0	0	0	0	0	0	0
NFL TO	TALS	33	32	101	51	50	15	89	13.5	100.5	29	1	9	9	0	4	1	1	0	0	0	0	0	0	0	0	0



				Ī	R۸۱	ON	WAL	KER'S	NFL	POSTS	EASO	I DEF	ENSIV	E ST/	ATIS	TICS											
							T	ACKLE	S				NTERC	EPTI	ONS			0. F	UME	3			ST			MI:	SC
DATE	TEAM	GP	GS	TK	S	Α	TFL	YDS	SK	YDS	QBH	ОИ	YDS	LG	TD	PD	FF	FR	TD	YDS	TK	S	Α	FF	FR	S	Α
2022	Jaguars	2	2	5	2	3	1	0	0.5	3.5	3	0	0	0	0	1	0	0	0	0	0	0	0	0	0	0	0
NFL TO	TALS	2	2	5	2	3	1	0	0.5	3.5	3	0	0	0	0	1	0	0	0	0	0	0	0	0	0	0	0

SINGLE-GAME HIGHS: DEFENSIVE

Total Tackles Fumble Recoveries 6 vs. Carolina Panthers, Dec 31, 2023 1 at Buffalo Bills, Oct 08, 2023

> Tackles For Loss 6 at Indianapolis Colts, Sep 10, 2023 2 vs. Carolina Panthers, Dec 31, 2023

Solo Tackles 6 vs. Carolina Panthers, Dec 31, 2023 2 vs. Houston Texans, Sep 24, 2023

> 3 at Tampa Bay Buccaneers, Dec 24, 2023 Interceptions 1 at Washington Commanders, Sep 11, 2022

...5 more at 3. Interception Return Yards 9 at Washington Commanders, Sep 11, 2022

Sacks 2.0 vs. Carolina Panthers, Dec 31, 2023

1.0 at Tennessee Titans, Jan 07, 2024 ...8 more at 1.0.

Passes Defensed 1 vs. Tennessee Titans, Nov 19, 2023

1 vs. San Francisco 49ers, Nov 12, 2023

...2 more at 1.

SINGLE-GAME HIGHS - POSTSEASON: DEFENSIVE

Total Tackles 3 at Kansas City Chiefs, Jan 21, 2023 **Passes Defensed** 1 at Kansas City Chiefs, Jan 21, 2023


2 vs. Los Angeles Chargers, Jan 14, 2023 Tackles For Loss 1 at Kansas City Chiefs, Jan 21, 2023

2 at Kansas City Chiefs, Jan 21, 2023 Solo Tackles Sacks 0.5 vs. Los Angeles Chargers, Jan 14, 2023

2023 GAME-BY-GAME REGULAR-SEASON STATISTICS (JAGUARS)

						TA	CKLES				IN	TERC	РΤ	ON:	5		0. Fl	JMB			S			Μ	ISC			
DATE	OPPONENT	P/S	TK	S	Α	SK	YDS	TFL	YDS	QBH	NO	YDS	LG	TD	PD	FF	FR	TD	YDS	ΤK	S A	FF	FR		S	Α	W/L	SCORE
09/10	at Colts	S	6	3	3	1.0	5.0	1	5	1	0	0	0	0	0	0	0	0	0	0	0 0	0	0		0	0	W	31-21
09/17	Chiefs	S	2	1	1	0.0	0.0	1	2	0	0	0	0	0	0	0	0	0	0	0	0 0	0	0		0	0	L	9-17
09/24	Texans	S	4	3	1	0.0	0.0	2	5	0	0	0	0	0	0	0	0	0	0	0	0 0	0	0		0	0	L	17-37
10/01	Falcons	S	2	2	0	1.0	0.0	0	0	2	0	0	0	0	0	0	0	0	0	0	0 0	0	0	1	0	0	W	23-7
10/08	at Bills	S	1	1	0	0.0	0.0	0	0	1	0	0	0	0	0	0	1	0	0	0	0 0	0	0		0	0	W	25-20
10/15	Colts	S	4	1	3	0.5	4.5	0	0	2	0	0	0	0	0	0	0	0	0	0	0 0	0	0		0	0	W	37-20
10/19	at Saints	S	1	0	1	0.0	0.0	0	0	0	0	0	0	0	0	0	0	0	0	0	0 0	0	0		0	0	W	31-24
10/29	at Steelers	S	2	1	1	1.0	5.0	1	5	2	0	0	0	0	0	0	0	0	0	0	0 0	0	0		0	0	W	20-10
11/12	49ers	S	0	0	0	0.0	0.0	0	0	2	0	0	0	0	1	0	0	0	0	0	0 0	0	0	1	0	0	L	3-34
11/19	Titans	S	4	1	3	0.5	4.0	0	0	1	0	0	0	0	1	0	0	0	0	0	0 0	0	0		0	0	W	34-14
11/26	at Texans	S	3	1	2	0.5	4.5	0	0	1	0	0	0	0	0	0	0	0	0	0	0 0	0	0	1	0	0	W	24-21
12/04	Bengals	S	4	0	4	0.5	2.5	0	0	1	0	0	0	0	0	0	0	0	0	0	0 0	0	0		0	0	L	31-34+
12/10	at Browns	S	2	1	1	0.0	0.0	0	0	0	0	0	0	0	0	0	0	0	0	0	0 0	0	0		0	0	L	27-31
12/17	Ravens	S	4	2	2	1.0	15.0	1	15	1	0	0	0	0	0	0	0	0	0	0	0 0	0	0		0	0	L	7-23
12/24	at Buccaneers	S	5	3	2	1.0	13.0	1	13	1	0	0	0	0	0	0	0	0	0	0	0 0	0	0	1	0	0	L	12-30
12/31	Panthers	S	6	6	0	2.0	14.0	2	14	2	0	0	0	0	0	0	0	0	0	0	0 0	0	0		0	0	W	26-0
01/07	at Titans	S	2	1	1	1.0	10.0	1	10	2	0	0	0	0	0	0	0	0	0	0	0 0	0	0		0	0	L	20-28
2023 TO	OTALS	17-17	52	27	25	10.0	77.5	10	69	19	0	0	0	0	2	0	1	0	0	0	0 0	0	0		0	0	9-8	

+ - Overtime



PARKER WASHINGTON 11

POSITION: WIDE RECEIVER
HT: 5-10 | WT: 204 | DOB: 3-21-2002
COLLEGE: PENN STATE

HOMETOWN: SUGARLAND, TEXAS

ACQ: D6-'23 EXP: 2nd YEAR





KEY TRANSACTIONS

• Originally drafted by Jacksonville in the sixth round (185th overall) of the 2023 NFL Draft

PRI

2023 (Jaguars)

- Saw action in nine games with start... He recorded 16 receptions for 132 yards and two touchdowns... On special teams he totaled 12 punt returns for 126 yards and two kick returns for 51 yards
- 12/10 at CLE: Posted two receptions for 27 yards and a touchdown... Returned five punts for 63 yards
- 12/4 vs. CIN: Recorded six receptions for 61 yards and his first-career touchdown... Returned two kicks for 51 yards
- 11/26 at HOU: Returned one punt for 22 yards and saw action at wide receiver

COLLEGE

- Caught a pass in every game of his college career, totaling 146 receptions, ranking 10th all-time at Penn State
- Recorded 1,920 receiving yards and scored 12 touchdowns
- Appeared in 32 games and made 24 starts in three seasons
- Was Penn State's primary punt returner in 2022, returning 18 punts for 99 yards

PERSONAL

- Sister, Ashton, is a player personnel coordinator for the Chicago Bears
- Cousin, Tyler Tolbert, plays baseball for the Kansas City Royals
- Cousin, QB Joshua Dobbs, plays football for the San Francisco 49ers
- . Enjoys fishing and hunting
- Majored in Recreation, Park and Tourism Management

			PARKER 1	WASHINGTO	IN'S NFL REC	GULAR SEASI	ON RUSHING	/RECEIVII	NG STATIST	CS			
					REC	EIVING				RU:	SHING		
DATE	TEAM	GP	GS	NO.	YDS.	AVG.	LG	TD	NO.	YDS.	AVG.	LG	TD
2023	Jaguars	9	1	16	132	8.3	19t	2	0	0	0.0	0	0
NFL TO	TALS	9	1	16	132	8.3	19T	2	0	0	0.0	0	0

			PARKER W	/ASHINGTON'S	S NFL REGU	LAR SEASO	DN RETURN S	TATISTICS				
			KICKOFF	RETURNS					PUNT RETU	RNS		
DATE	TEAM	RET.	YDS.	AVG.	LG	TD	NO.	FC	YDS.	AVG.	LG	TD
2023	Jaguars	2	51	25.5	33	0	12	5	126	10.5	26	0
NFL TO	TALS	2	51	25.5	33	0	12	5	126	10.5	26	0

			ľ	ARK	ER 1	WA	SHING	TON'S	NFL	REGUI	AR SE	ASON	DEFE	NSIV	E ST	ATIS	TICS										
							T	ACKLE	S			I	NTERO	EPT	IONS	;		0. F	UME	3			ST			MIS	C
DATE	TEAM	GP	GS	TK	S	Α	TFL	YDS	SK	YDS	QBH	ОИ	YDS	LG	TD	PD	FF	FR	TD	YDS	TK	S	Α	井	FR	S	Α
2023	Jaguars	9	1	0	0	0	0	0	0.0	0.0	0	0	0	0	0	0	0	1	0	0	0	0	0	0	1	0	0
NFL TO	TALS	9	1	0	0	0	0	0	0.0	0.0	0	0	0	0	0	0	0	1	0	0	0	0	0	0	1	0	0



SINGLE-GAME HIGHS: RUSHING/RECEIVING

Receptions	6 vs. Cincinnati Bengals, Dec 04, 2023	Longest Kickoff Return	3 , ,
Receiving Yards	4 vs. Baltimore Ravens, Dec 17, 2023 61 vs. Cincinnati Bengals, Dec 04, 2023	Fair Catches	18 vs. Cincinnati Bengals, Dec 04, 2023 3 at Houston Texans, Nov 26, 2023
Receiving raids	27 at Cleveland Browns, Dec 10, 2023	raii Catches	1 at Tennessee Titans, Jan 07, 2024
Receiving Average	10.2 vs. Cincinnati Bengals, Dec 04, 2023		1 more at 1.
	3.0 vs. Baltimore Ravens, Dec 17, 2023	Punt Return Yards	63 at Cleveland Browns, Dec 10, 2023
Longest Receptions	19t at Cleveland Browns, Dec 10, 2023		22 at Houston Texans, Nov 26, 2023
	18 vs. Cincinnati Bengals, Dec 04, 2023	Longest Punt Return	26 at Cleveland Browns, Dec 10, 2023
Receiving TDs	1 at Cleveland Browns, Dec 10, 2023		22 at Houston Texans, Nov 26, 2023
	1 vs. Cincinnati Bengals, Dec 04, 2023	Punt Returns	5 at Cleveland Browns, Dec 10, 2023
All-Purpose Yards	112 vs. Cincinnati Bengals, Dec 04, 2023		2 at Tennessee Titans, Jan 07, 2024
	90 at Cleveland Browns, Dec 10, 2023		1 more at 2.
Kickoff Returns	2 vs. Cincinnati Bengals, Dec 04, 2023	Punt Return Average	12.6 at Cleveland Browns, Dec 10, 2023
Kickoff Return Yards	51 vs. Cincinnati Bengals, Dec 04, 2023	Most TDs	1 at Cleveland Browns, Dec 10, 2023
			1 vs. Cincinnati Bengals, Dec 04, 2023

2023 GAME-BY-GAME REGULAR-SEASON STATISTICS (JAGUARS)

				REC	EIVING				RUS	HING				
DATE	OPPONENT	P/S	NO.	YDS.	AVG.	LG	TD	NO.	YDS.	AVG.	LG	TD	W/L	SCORE
09/10	at Colts					ON	INACTIVE	LIST					W	31-21
09/17	Chiefs					ON	INACTIVE	LIST					L	9-17
09/24	Texans					ON	INACTIVE	LIST					L	17-37
10/01	Falcons	Р	0	0	0.0	0	0	0	0	0.0	0	0	W	23-7
10/08	at Bills					INJ	URED RES	ERVE					W	25-20
10/15	Colts					INJ	URED RES	ERVE					W	37-20
10/19	at Saints					INJ	URED RES	ERVE					W	31-24
10/29	at Steelers					INJ	JRED RES	ERVE					W	20-10
11/12	49ers					INJ	URED RES	ERVE					L	3-34
11/19	Titans	Р	0	0	0.0	0	0	0	0	0.0	0	0	W	34-14
11/26	at Texans	Р	0	0	0.0	0	0	0	0	0.0	0	0	W	24-21
12/04	Bengals	Р	6	61	10.2	18	1	0	0	0.0	0	0	L	31-34+
12/10	at Browns	S	2	27	13.5	19t	1	0	0	0.0	0	0	L	27-31
12/17	Ravens	Р	4	12	3.0	6	0	0	0	0.0	0	0	L	7-23
12/24	at Buccaneers	Р	2	19	9.5	13	0	0	0	0.0	0	0	L	12-30
12/31	Panthers	Р	1	2	2.0	2	0	0	0	0.0	0	0	W	26-0
01/07	at Titans	Р	1	11	11.0	11	0	0	0	0.0	0	0	L	20-28
2023 TO	DTALS	9-1	16	132	8.3	19T	2	0	0	0.0	0	0	9-8	

^{+ -} Overtime

2023 GAME-BY-GAME REGULAR-SEASON STATISTICS (JAGUARS)

				KICKOF	RETURNS	S				PUNT RET	URNS				
DATE	OPPONENT	P/S	RET	YDS	AVG	LG	TD	NO	FC	YDS	AVG	LG	TD	W/L	SCORE
09/10	at Colts						ON INAC	CTIVE LIST	-					W	31-21
09/17	Chiefs						ON INAC	CTIVE LIST	-					L	9-17
09/24	Texans						ON INAC	CTIVE LIST	-					L	17-37
10/01	Falcons	Р	0	0	0.0	0	0	1	0	5	5.0	5	0	W	23-7
10/08	at Bills						INJURE	RESERV	E					W	25-20
10/15	Colts						INJURE	RESERV	E					W	37-20
10/19	at Saints						INJURE	RESERV	E					W	31-24
10/29	at Steelers						INJURE	RESERV	Ε					W	20-10
11/12	49ers						INJURE	RESERV	E					L	3-34
11/19	Titans	Р	0	0	0.0	0	0	0	0	0	0.0	0	0	W	34-14
11/26	at Texans	Р	0	0	0.0	0	0	1	3	22	22.0	22	0	W	24-21
12/04	Bengals	Р	2	51	25.5	33	0	1	0	0	0.0	0	0	L	31-34+
12/10	at Browns	S	0	0	0.0	0	0	5	1	63	12.6	26	0	L	27-31
12/17	Ravens	Р	0	0	0.0	0	0	0	0	0	0.0	0	0	L	7-23
12/24	at Buccaneers	Р	0	0	0.0	0	0	0	0	0	0.0	0	0	L	12-30
12/31	Panthers	Р	0	0	0.0	0	0	2	0	17	8.5	15	0	W	26-0
01/07	at Titans	Р	0	0	0.0	0	0	2	1	19	9.5	14	0	L	20-28
2023 TO	OTALS	9-1	2	51	25.5	33	0	12	5	126	10.5	26	0	9-8	

^{+ -} Overtime



2023 DEFENSIVE STATS

POS.	PLAYER	TKL.	AST.	TOTAL	TFL	SACKS/YDS.	PR	FR	FF	INT./YDS.	PD
LB	F. Oluokun	111	62	173	8	2.5/13.0	10	3	1	1/24	6
LB	D. Lloyd	75	52	127	2	0.0/0.0	1	2	0	0/0	7
S	R. Jenkins	66	34	100	7	1.0/8.0	1	0	0	2/42	9
DE	J. Hines-Allen	43	23	66	17	17.5/126.5	33	0	2	1/8	1
S	A. Cisco	42	20	62	1	0.5/3.5	1	0	1	4/68	5
СВ	T. Campbell	42	19	61	2	0.0/0.0	0	0	1	1/0	5
CB	D. Williams	44	9	53	3	0.0/0.0	0	0	2	4/72	19
DE	T. Walker	27	25	52	10	10.0/77.5	19	1	0	0/0	2
СВ	T. Herndon	30	15	45	1	0.0/0.0	3	0	1	0/0	9
S	A. Wingard	31	9	40	1	0.0/0.0	1	0	1	1/0	2
СВ	M. Brown	25	9	34	0	0.0/0.0	0	0	0	0/0	4
DT	R. Robertson-Harris	16	18	34	3	3.5/26.5	11	0	0	0/0	1
DT	A. Gotsis	18	8	26	3	1.0/3.0	7	0	0	0/0	4
DL	F. Fatukasi	16	8	24	3	0.0/0.0	2	0	0	0/0	1
DT	J. Ledbetter	7	17	24	1	0.0/0.0	1	1	0	0/0	1
S	A. Johnson	11	3	14	0	1.0/4.0	1	0	1	2/50	3
OLB	K. Chaisson	9	4	13	4	2.0/11.0	8	0	0	0/0	1
DT	A. Blackson	8	5	13	2	0.0/0.0	0	3	0	0/0	0
DT	D. Hamilton	7	5	12	1	0.0/0.0	0	0	0	0/0	0
DT	T. Lacy	5	7	12	1	0.0/0.0	3	0	0	0/0	1
LB	C. Muma	5	7	12	0	0.0/0.0	0	0	0	0/0	2
СВ	G. Junior	7	4	11	2	0.0/0.0	0	0	0	0/0	1
OLB	D. Smoot	8	2	10	0	1.0/6.0	4	0	1	0/0	0
LB	Y. Abdullah	1	0	1	0	0.0/0.0	1	0	0	0/0	0
TE	B. Strange	1	0	1	1	0.0/0.0	0	0	0	0/0	0
S	D. Thomas	0	1	1	0	0.0/0.0	0	0	0	0/0	0
	JAGUARS TOTALS	655	366	1,021	73	40.0/279.0	107	10	11	16/264	84
	OPP. TOTALS	712	355	1,067	83	41.0/251.0	92	15	19	14/114	73

Ast.=Assist, TFL=Tackle for a Loss, PR=Pressures, Int.=Interception, FR=Fumble Recovery, FF=Forced Fumble, PD=Pass Defense

	2023 JAGUARS SPE	CIAL TE	AMS	
POS.	PLAYER	TKL.	AST.	COMB.
LS	Matiscik, Ross	8	0	8
S	Thomas, Daniel	7	0	7
LB	Johnson, Caleb	4	1	5
S	Wingard, Andrew	4	1	5
LB	Muma, Chad	3	0	3
S	Johnson, Antonio	2	1	3
LB	Quarterman, Shaquille	1	1	2
TE	Farrell, Luke	1	0	1
CB	Herndon, Tre	1	0	1
K	McManus, Brandon	1	0	1
S	Jenkins, Rayshawn	0	1	1
	TOTALS	32	5	37

				DEFENSIVE STATS BY R	ANK				
SACKS		INTERCEPTIO	NS	TACKLES FOR LOS	S	PASSES DEFENSE	D	PRESSURES	
PLAYER	NO.	PLAYER	NO.	PLAYER	NO.	PLAYER	NO.	PLAYER	NO.
J. Hines-Allen	17.5	A. Cisco	4	J. Hines-Allen	17	D. Williams	19	J. Hines-Allen	33
T. Walker	10.0	D. Williams	4	T. Walker	10	T. Herndon	9	T. Walker	19
R. Robertson-Harris	3.5	R. Jenkins	2	F. Oluokun	8	R. Jenkins	9	R. Robertson-Harris	; 11
F. Oluokun	2.5	A. Johnson	2	R. Jenkins	7	D. Lloyd	7	F. Oluokun	10
K. Chaisson	2.0	T. Campbell	1	K. Chaisson	4	F. Oluokun	6	K. Chaisson	8
A. Gotsis	1.0	J. Hines-Allen	1	F. Fatukasi	3	T. Campbell	5	A. Gotsis	7
R. Jenkins	1.0	F. Oluokun	1	A. Gotsis	3	A. Cisco	5	D. Smoot	4
A. Johnson	1.0	A. Wingard	1	R. Robertson-Harris	3	M. Brown	4	T. Herndon	3
D. Smoot	1.0			D. Williams	3	A. Gotsis	4	T. Lacy	3
A. Cisco	0.5			A. Blackson	2	A. Johnson	3	F. Fatukasi	2
				T. Campbell	2	C. Muma	2	Y. Abdullah	1
				G. Junior	2	T. Walker	2	A. Cisco	1
				D. Lloyd	2	A. Wingard	2	R. Jenkins	1
				A. Cisco	1	K. Chaisson	1	A. Johnson	1
				D. Hamilton	1	F. Fatukasi	1	J. Ledbetter	1
				T. Herndon	1	J. Hines-Allen	1	D. Lloyd	1
				T. Lacy	1	G. Junior	1	A. Wingard	1
				J. Ledbetter	1	T. Lacy	1		
				B. Strange	1	J. Ledbetter	1		
				A. Wingard	1	R. Robertson-Harris	1		

2023 BIG PLAYS

		RUS	HES			RECEPTIO	NS			RETURNS		
DATE OPPONENT	GAIN	PLAYER	QTR	DR RESULT	GAIN	PLAYER	QTR	DR RESULT	GAIN	PLAYER	QTR	DR RESULT
09/10 at Indianapolis	11	Trevor Lawrence	4	TD	24	Calvin Ridley	1	TD	48	Jamal Agnew (PR)	4	Punt
or, to at malanapons	26t	Travis Etienne Jr.	4	TD	29	Calvin Ridley	2	TD		Jamat Agricw (111)		
		Travis Eticinic St.	•	.5	26	Evan Engram	3	FG				
09/17 Kansas City	18	Trevor Lawrence	4	Downs	26	Calvin Ridley	2	FG				
07/17 Naiisas City	10	lilevoi Lawience	-	DOWNS	45	Christian Kirk	3	FG				
00/2/ Haveter	11	Travis Etienne Jr.	3'	TD	28		3	FG	33	Jamal Agnew (KR)	3	TD
09/24 Houston	16		3	TD	21	Evan Engram	4'	TD	33	Jamai Agnew (KR)	3	10
	10	Travis Etienne Jr.	3	טו		Calvin Ridley	4	TD				
40/04 4:1	20		+ +	TD	26t	Christian Kirk	_		/1.			INIT
10/01 Atlanta	22	Trevor Lawrence	1 1	TD	30t	Calvin Ridley	1	TD	611	Darious Williams (INT)	2	INT
	10	Trevor Lawrence	4	FG	30	Christian Kirk	1	FG				
10/08 at Buffalo	11	Calvin Ridley	1	TD	30	Christian Kirk	1	TD				
	11	Trevor Lawrence	3'	Punt	20	Christian Kirk	1	FG				
	31	Travis Etienne Jr.	3'	Punt	22	Travis Etienne Jr.	2	Fumble				
	10	Travis Etienne Jr.	4'	TD	20	Calvin Ridley	4	TD				
	11	Travis Etienne Jr.	4'	TD	32	Calvin Ridley	4	TD				
	35t	Travis Etienne Jr.	4	TD								
10/15 Indianapolis	22t	Travis Etienne Jr.	2	TD	29t	Christian Kirk	2	TD	53	Jamal Agnew (KR)	4	FG
	19	D'Ernest Johnson	3	TD								
10/19 at New Orleans	26	Trevor Lawrence	2'	TD	21	Evan Engram	1	TD				
	17t	Travis Etienne Jr.	2'	TD	44t	Christian Kirk	4	TD				
	11	Travis Etienne Jr.	4	Punt								
	23	Trevor Lawrence	4	Punt								
10/29 at Pittsburgh	10	Trevor Lawrence	1	FG	26	Calvin Ridley	1	FG				
	12	Travis Etienne Jr.	2	INT	29	Christian Kirk	1	Fumble				
	10	Travis Etienne Jr.	2	FG	27	Calvin Ridley	2	INT				
	13	Travis Etienne Jr.	4	Punt	56t	Travis Etienne Jr.	3	TD				
					34	Evan Engram	4	FG				
11/12 San Francisco	16	Travis Etienne Jr.	2	Fumble	26	Christian Kirk	3	INT				
11/12 Sull Fruiteises		Travis Eticinic St.			39	Christian Kirk	3	Fumble				
11/19 Tennessee	18	Calvin Ridley	2	FG	20	Christian Kirk	1	TD				
11/17 10111103300	11	Travis Etienne Jr.	3	TD	34	Calvin Ridley	2	FG				
		Travis Edeline St.		.5	34	D'Ernest Johnson	3	TD				
					26	Calvin Ridley	3,	TD				
					20t	Calvin Ridley	3	TD				
11/26 at Houston	20	Travis Etienne Jr.	4	Punt	21	Evan Engram	1	FG				
11/20 at Houston	20	IT avis Etielille JI.	"	runt	42	D'Ernest Johnson	2	TD				
					42	Luke Farrell	2	FG				
					57		2	Half				
					45	Christian Kirk	3	TD				
10/0/ 0: : ::	10	0 I : D: II	1	TD	_	Calvin Ridley	_		22	D 1 14 1: (4/D)	2	Dunt
12/04 Cincinnati	10	Calvin Ridley	1	TD	26	Christian Kirk	1	TD	33	Parker Washington (KR)	3	Punt
	11	Travis Etienne Jr.	2	TD	21	Calvin Ridley	2'	TD				
	13	Travis Etienne Jr.	5	Punt	22t	Evan Engram	2'	TD				
					23	Zay Jones	3	TD				
						Evan Engram	4'	Miss FG				
						Zay Jones	4	Miss FG				
12/10 at Cleveland	16	Travis Etienne Jr.	1	Punt	23	Evan Engram	2	INT				
12/17 Baltimore	13	Trevor Lawrence	4'	Downs		Luke Farrell	1	Miss FG	38	Jamal Agnew (KR)	4	Downs
	13	Trevor Lawrence	4'	Downs	36	Zay Jones	2	Half				
	12	Trevor Lawrence	4	Downs	65t	Jamal Agnew	3	TD				
12/24 at Tampa Bay	15	Trevor Lawrence	3'	TD	23	Elijah Cooks	2	Miss FG	31	Jamal Agnew (KR)	1	INT
	12	Trevor Lawrence	3	TD	24	Calvin Ridley	3	Fumble				
					25	Calvin Ridley	3	Downs				
12/31 Carolina	62t	Travis Etienne Jr.	3	TD		Evan Engram	2	FG				
	19	C.J. Beathard	3	FG	48	Jamal Agnew	2	FG				
	10	Travis Etienne Jr.	4	TD								
	12	Tank Bigsby	4	Game								
01/07 at Tennessee	12	Travis Etienne Jr.	2	FG	59t	Calvin Ridley	2	TD	31	Tank Bigsby (KR)	1	Punt
1, 07 dt Tellilessee		re		. 0	3,1	outviii muley			J -	Tank Digaby (NN)		. dire

^{&#}x27; - result within the same drive

2023 BIG YARDAGE GAMES

				NI DIO VIDDI 05 0			
		ž	2023 REGULAR SEASO	IN BIG YARDAGE GA ASS RECEIVERS	AMES		
DATE	OPPONENT	PLAYER	REC.	YDS.	AVG.	LG	TD
9/10	at Colts	Calvin Ridley	8	101	12.6	29	1
9/17	vs. Chiefs	Christian Kirk	11	110	10.0	45	0
10/8	at Bills	Calvin Ridley	7	122	17.4	32	0
11/12	vs. 49ers	Christian Kirk	6	104	17.3	39	0
11/19	vs. Titans	Calvin Ridley	7	103	14.7	34	2
1/7	at Titans	Calvin Ridley	6	106	17.7	59T	1
		,	100-YARI	D RUSHERS			
DATE	OPPONENT	PLAYER	ATT.	YDS.	AVG.	LG	TD
10/8	at Bills	Travis Etienne Jr.	26	136	5.2	35T	2
12/31	vs. Panthers	Travis Etienne Jr.	16	102	6.4	62T	2
			300-YAR	D PASSERS			
DATE	OPPONENT	PLAYER	ATT.	YDS.	COMP.	LG	TD
10/8	at Bills	Trevor Lawrence	37	315	25	32	1
11/26	at Texans	Trevor Lawrence	38	364	23	57	1
			AAAA ABBANENES		-0		
				BIG YARDAGE GAMI ASS RECEIVERS	:5		
DATE	OPPONENT	PLAYER	REC.	YDS.	AVG.	LG	TD
9/24	vs. Texans	Tank Dell	5	145	29.0	68T	1
10/8	at Bills	Gabe Davis	6	100	16.7	29	1
10/8	at Bills	Stefon Diggs	8	121	15.1	48	1
10/15	vs. Colts	Michael Pittman Jr.	9	109	12.1	40	0
11/12	vs. 49ers	George Kittle	3	116	38.7	66T	1
11/26	at Texans	Nico Collins	7	104	14.9	24	1
12/4	vs. Bengals	Ja'Marr Chase	11	149	13.5	76T	1
,	J. J.		100-YARI	D RUSHERS			
DATE	OPPONENT	PLAYER	ATT.	YDS.	AVG.	LG	TD
10/1	vs. Falcons	Bijan Robinson	14	105	7.5	38	0
1/7	at Titans	Derrick Henry	19	153	8.1	69	1
			300-YAR	D PASSERS			
DATE	OPPONENT	PLAYER	ATT.	YDS.	COMP.	LG	TD
9/17	vs. Chiefs	Patrick Mahomes	41	305	29	54	2
10/8	at Bills	Josh Allen	40	359	27	48	2
10/15	vs. Colts	Gardner Minshew II	55	329	33	45	1
10/19	at Saints	Derek Carr	55	301	33	21	1
11/26	at Texans	C.J. Stroud	36	304	26	34	2
12/4	vs. Bengals	Jake Browning	37	354	32	76T	1
12/10	at Browns	Joe Flacco	45	311	26	41T	3

2023 TAKEAWAY/GIVEAWAY CHART

		FOF	RCED TURNO	/ERS		TUR	NOVERS CONV	/ERTED		OUTCOME
DATE	OPPONENT	FUM	INTS	TOTAL	TD	FG	PTS.	PTS. PCT.	TD PCT.	NET DIFF.
09/10	Jacksonville	2	1	3	1	0	7	33.3	100.0	+1
09/10	at Indianapolis	1	1	2	1	0	7	50.0	100.0	-1
09/17	Jacksonville	2	1	3	0	1	3	33.3	0.0	+2
09/17	Kansas City	1	0	1	0	0	0	0.0	0.0	-2
09/24	Jacksonville	0	0	0	0	0	0	0.0	0.0	-2
09/24	Houston	1	1	2	0	2	6	100.0	0.0	+2
10/01	Jacksonville	1	2	3	1	0	7	33.3	100.0	+3
10/01	Atlanta	0	0	0	0	0	0	0.0	0.0	-3
10/08	Jacksonville	1	1	2	1	0	7	50.0	100.0	0
10/08	at Buffalo	2	0	2	0	0	0	0.0	0.0	0
10/15	Jacksonville	1	3	4	2	1	17	75.0	66.7	+3
10/15	Indianapolis	0	1	1	0	0	0	0.0	0.0	-3
10/19	Jacksonville	0	1	1	1	0	7	100.0	100.0	-1
10/19	at New Orleans	2	0	2	0	2	6	100.0	0.0	+1
10/29	Jacksonville	0	2	2	0	1	3	50.0	0.0	-1
10/29	at Pittsburgh	2	1	3	0	1	3	33.3	0.0	+1
11/12	Jacksonville	0	0	0	0	0	0	0.0	0.0	-4
11/12	San Francisco	2	2	4	2	0	14	50.0	100.0	+4
11/19	Jacksonville	2	0	2	2	0	14	100.0	100.0	+2
11/19	Tennessee	0	0	0	0	0	0	0.0	0.0	-2
11/26	Jacksonville	0	0	0	0	0	0	0.0	0.0	-1
11/26	at Houston	0	1	1	1	0	7	100.0	100.0	+1
12/04	Jacksonville	0	1	1	1	0	7	100.0	100.0	+1
12/04	Cincinnati	0	0	0	0	0	0	0.0	0.0	-1
12/10	Jacksonville	2	1	3	2	0	14	66.7	100.0	-1
12/10	at Cleveland	1	3	4	2	0	14	50.0	100.0	+1
12/17	Jacksonville	0	1	1	0	0	0	0.0	0.0	-1
12/1/	Baltimore	2	0	2	1	1	10	100.0	50.0	+1
10/0/	Jacksonville	0	0	0	0	0	0	0.0	0.0	-4
12/24	at Tampa Bay	2	2	4	3	0	21	75.0	100.0	+4
12/21	Jacksonville	0	1	1	0	0	0	0.0	0.0	+1
12/31	Carolina	0	0	0	0	0	0	0.0	0.0	-1
01/07	Jacksonville	0	1	1	0	0	0	0.0	0.0	-1
01/0/	at Tennessee	0	2	2	1	0	7	50.0	100.0	+1
	JAGUARS	11	16	27	11	3	86	51.9	78.6	-3
	OPPONENTS	16	14	30	11	6	95	56.7	64.7	+3

2023 RED ZONE EFFICIENCY

								JAGI	JARS									
		Num				Miss			Blk/					Drive End	s		Score	
Date	Opponent	Drives	TD	PAT	2-Pt.	PAT	FG	FGA	MFG	INT	Fum	Dwns	Half	Game	Pts	TD%	Pct.	Pts/Poss
09/10	at Indianapolis	3	3	3	0	0	0	0	0	0	0	0	0	0	21	100.0	100.0	7.0
09/17	Kansas City	3	0	0	0	0	2	2	0	0	0	1	0	0	6	0.0	66.7	2.0
09/24	Houston	2	1	1	0	0	1	1	0	0	0	0	0	0	10	50.0	100.0	5.0
10/01	Atlanta	1	0	0	0	0	0	0	0	0	0	1	0	0	0	0.0	0.0	0.0
10/08	at Buffalo	4	2	1	1	0	0	0	0	0	1	0	0	1	15	50.0	50.0	3.8
10/15	Indianapolis	3	2	2	0	0	1	1	0	0	0	0	0	0	17	66.7	100.0	5.7
10/19	at New Orleans	2	2	2	0	0	0	0	0	0	0	0	0	0	14	100.0	100.0	7.0
10/29	at Pittsburgh	3	0	0	0	0	1	1	0	1	1	0	0	0	3	0.0	33.3	1.0
11/12	San Francisco	2	0	0	0	0	1	1	0	0	1	0	0	0	3	0.0	50.0	1.5
11/19	Tennessee	5	3	3	0	0	2	2	0	0	0	0	0	0	27	60.0	100.0	5.4
11/26	at Houston	3	2	1	1	0	0	0	0	0	0	0	1	0	15	66.7	66.7	5.0
12/04	Cincinnati	3	3	3	0	0	0	0	0	0	0	0	0	0	21	100.0	100.0	7.0
12/10	at Cleveland	4	4	3	0	0	0	0	0	0	0	0	0	0	27	100.0	100.0	6.8
12/17	Baltimore	3	0	0	0	0	0	0	0	0	1	1	1	0	0	0.0	0.0	0.0
12/24	at Tampa Bay	3	2	0	0	0	0	0	0	0	0	1	0	0	12	66.7	66.7	4.0
12/31	Carolina	5	1	1	0	0	4	4	0	0	0	0	0	0	19	20.0	100.0	3.8
01/07	at Tennessee	3	1	1	0	0	1	1	0	0	0	1	0	0	10	33.3	66.7	3.3
	TOTALS	52	26	21	2	0	13	13	0	1	4	5	2	1	220	50.0	75.0	4.2

								OPP0	NENT									
		Num				Miss			Blk/					Drive End	S		Score	
Date	Opponent	Drives	TD	PAT	2-Pt.	PAT	FG	FGA	MFG	INT	Fum	Dwns	Half	Game	Pts	TD%	Pct.	Pts/Poss
09/10	at Indianapolis	3	1	1	0	0	0	0	0	0	0	2	0	0	7	33.3	33.3	2.3
09/17	Kansas City	4	2	2	0	0	1	1	0	0	0	0	0	1	17	50.0	75.0	4.3
09/24	Houston	5	2	2	0	0	3	3	0	0	0	0	0	0	23	40.0	100.0	4.6
10/01	Atlanta	2	1	1	0	0	0	0	0	0	0	1	0	0	7	50.0	50.0	3.5
10/08	at Buffalo	3	3	2	0	0	0	0	0	0	0	0	0	0	20	100.0	100.0	6.7
10/15	Indianapolis	4	2	2	0	0	1	1	0	1	0	0	0	0	17	50.0	75.0	4.3
10/19	at New Orleans	5	2	1	1	0	2	2	0	0	0	1	0	0	21	40.0	80.0	4.2
10/29	at Pittsburgh	1	0	0	0	0	1	1	0	0	0	0	0	0	3	0.0	100.0	3.0
11/12	San Francisco	4	1	1	0	0	2	2	0	0	0	1	0	0	13	25.0	75.0	3.3
11/19	Tennessee	1	1	1	0	0	0	0	0	0	0	0	0	0	7	100.0	100.0	7.0
11/26	at Houston	3	3	3	0	0	0	0	0	0	0	0	0	0	21	100.0	100.0	7.0
12/04	Cincinnati	3	3	3	0	0	0	0	0	0	0	0	0	0	21	100.0	100.0	7.0
12/10	at Cleveland	1	1	1	0	0	0	0	0	0	0	0	0	0	7	100.0	100.0	7.0
12/17	Baltimore	5	2	2	0	0	3	3	0	0	0	0	0	0	23	40.0	100.0	4.6
12/24	at Tampa Bay	5	2	2	0	0	2	2	0	0	0	0	0	1	20	40.0	80.0	4.0
12/31	Carolina	0	0	0	0	0	0	0	0	0	0	0	0	0	0	0.0	0.0	0.0
01/07	at Tennessee	3	3	3	0	0	0	0	0	0	0	0	0	0	21	100.0	100.0	7.0
	TOTALS	52	29	27	1	0	15	15	0	1	0	5	0	2	248	55.8	84.6	4.8

2023 GOAL TO GO SITUATIONS

								JAGI	JARS									
						Miss			Blk/					Drive End	s		Score	
Date	Opponent	Pos	TD	PAT	2-Pt.	PAT	FG	FGA	MFG	INT	Fum	Dwns	Half	Game	Pts	TD%	Pct.	Pts/Poss
09/10	at Indianapolis	1	1	1	0	0	0	0	0	0	0	0	0	0	7	100.0	100.0	7.0
09/17	Kansas City	1	0	0	0	0	1	1	0	0	0	0	0	0	3	0.0	100.0	3.0
09/24	Houston	1	1	1	0	0	0	0	0	0	0	0	0	0	7	100.0	100.0	7.0
10/01	Atlanta	0	0	0	0	0	0	0	0	0	0	0	0	0	0	0.0	0.0	0.0
10/08	at Buffalo	2	2	1	1	0	0	0	0	0	0	0	0	0	15	100.0	100.0	7.5
10/15	Indianapolis	2	2	2	0	0	0	0	0	0	0	0	0	0	14	100.0	100.0	7.0
10/19	at New Orleans	1	1	1	0	0	0	0	0	0	0	0	0	0	7	100.0	100.0	7.0
10/29	at Pittsburgh	1	0	0	0	0	0	0	0	1	0	0	0	0	0	0.0	0.0	0.0
11/12	San Francisco	1	0	0	0	0	0	0	0	0	1	0	0	0	0	0.0	0.0	0.0
11/19	Tennessee	3	3	3	0	0	0	0	0	0	0	0	0	0	21	100.0	100.0	7.0
11/26	at Houston	3	2	1	1	0	0	0	0	0	0	0	1	0	15	66.7	66.7	5.0
12/04	Cincinnati	2	2	2	0	0	0	0	0	0	0	0	0	0	14	100.0	100.0	7.0
12/10	at Cleveland	2	2	1	0	0	0	0	0	0	0	0	0	0	13	100.0	100.0	6.5
12/17	Baltimore	1	0	0	0	0	0	0	0	0	0	0	1	0	0	0.0	0.0	0.0
12/24	at Tampa Bay	2	1	0	0	0	0	0	0	0	0	1	0	0	6	50.0	50.0	3.0
12/31	Carolina	2	1	1	0	0	1	1	0	0	0	0	0	0	10	50.0	100.0	5.0
01/07	at Tennessee	1	0	0	0	0	0	0	0	0	0	1	0	0	0	0.0	0.0	0.0
	TOTALS	26	18	14	2	0	2	2	0	1	1	2	2	0	132	69.2	76.9	5.1

								OPPO	NENT									
						Miss			Blk/					Drive End	S		Score	
Date	Opponent	Pos	TD	PAT	2-Pt.	PAT	FG	FGA	MFG	INT	Fum	Dwns	Half	Game	Pts	TD%	Pct.	Pts/Poss
09/10	at Indianapolis	2	1	1	0	0	0	0	0	0	0	1	0	0	7	50.0	50.0	3.5
09/17	Kansas City	3	1	1	0	0	1	1	0	0	0	0	0	1	10	33.3	66.7	3.3
09/24	Houston	2	1	1	0	0	1	1	0	0	0	0	0	0	10	50.0	100.0	5.0
10/01	Atlanta	0	0	0	0	0	0	0	0	0	0	0	0	0	0	0.0	0.0	0.0
10/08	at Buffalo	2	2	1	0	0	0	0	0	0	0	0	0	0	13	100.0	100.0	6.5
10/15	Indianapolis	2	2	2	0	0	0	0	0	0	0	0	0	0	14	100.0	100.0	7.0
10/19	at New Orleans	3	1	1	0	0	1	1	0	0	0	1	0	0	10	33.3	66.7	3.3
10/29	at Pittsburgh	1	0	0	0	0	1	1	0	0	0	0	0	0	3	0.0	100.0	3.0
11/12	San Francisco	1	0	0	0	0	0	0	0	0	0	1	0	0	0	0.0	0.0	0.0
11/19	Tennessee	1	1	1	0	0	0	0	0	0	0	0	0	0	7	100.0	100.0	7.0
11/26	at Houston	2	2	2	0	0	0	0	0	0	0	0	0	0	14	100.0	100.0	7.0
12/04	Cincinnati	3	3	3	0	0	0	0	0	0	0	0	0	0	21	100.0	100.0	7.0
12/10	at Cleveland	0	0	0	0	0	0	0	0	0	0	0	0	0	0	0.0	0.0	0.0
12/17	Baltimore	3	2	2	0	0	1	1	0	0	0	0	0	0	17	66.7	100.0	5.7
12/24	at Tampa Bay	3	2	2	0	0	1	1	0	0	0	0	0	0	17	66.7	100.0	5.7
12/31	Carolina	0	0	0	0	0	0	0	0	0	0	0	0	0	0	0.0	0.0	0.0
01/07	at Tennessee	2	2	2	0	0	0	0	0	0	0	0	0	0	14	100.0	100.0	7.0
	TOTALS	30	20	19	0	0	6	6	0	0	0	3	0	1	157	66.7	86.7	5.2

W	EEK 1	: JAG	UAF	RS 31, COLT	rs 21																	S	EP1	EMBE	R 10, 2023
No.	₱ JA0	UAR	S										C) COL	TS										
#	RECD	LOST	POSS	OBTAINED	BEGAN	PLAYS	YDS	PEN	NET	1ST	ENDED	GIVEN UP	#	RECD	LOST	POSS	OBTAINED	BEGAN	PLAYS	YDS	PEN	NET	1ST	ENDED	GIVEN UP
1	13:35	12:42	0:53	Punt	JAX 37	3	6	0	6	0	JAX 43	Punt	1	15:00	13:35	1:25	Kickoff	IND 25	3	0	0	0	0	IND 25	Punt
2	10:25	05:18	5:07	Punt	JAX 39	9	61	0	61	4	IND 9	Touchdown	2	12:42	10:25	2:17	Punt	IND 6	3	9	0	9	0	IND 15	Punt
3 14:57 13:08 1:49 Kickoff JAX 25 4 28 5 33 2 IND 42 Interception 3 05:18 14:57 5:21 Kickoff IND 25															IND 25	11	75	0	75	6	JAX 2	Touchdown			
4	11:55	10:16	1:39	Downs	JAX 16	3	4	0	4	0	JAX 20	Punt	4	13:08	11:55	1:13	Interception	JAX 25	4	9	0	9	0	JAX 16	Downs
5	08:51	04:56	3:55	Downs	JAX 43	7	57	0	57	3	IND 18	Touchdown	5	10:16	08:51	1:25	Punt	JAX 48	4	11	-5	6	0	JAX 42	Downs
6	04:09	01:03	3:06	Fumble	JAX 32	6	25	0	25	2	IND 43	Punt	6	04:56	04:09	0:47	Kickoff	IND 24	3	26	15	41	2	JAX 41	Fumble
7	15:00	14:00	1:00	Kickoff	JAX 16	3	-1	0	-1	0	JAX 15	Punt	7	01:03	00:00	1:03	Punt	IND 8	3	6	0	6	1	IND 19	End Half
8	11:25	08:31	2:54	Kickoff	JAX 25	8	48	0	48	2	IND 27	Field Goal	8	14:00	11:25	2:35	Punt	IND 37	6	63	0	63	4	JAX 39	Touchdown
9	06:28	04:25	2:03	Punt	JAX 42	4	9	0	9	0	IND 49	Downs	9	08:31	06:28	2:03	Kickoff	IND 25	3	-4	0	-4	0	IND 21	Punt
10	03:10	02:27	0:43	Fumble	JAX 46	1	-10	-10	-20	0	JAX 36	Fumble	10	04:25	03:10	1:15	Downs	IND 49	4	7	0	7	0	JAX 42	Fumble
11	02:27	01:03	1:24	Kickoff	JAX 25	3	7	0	7	0	JAX 32	Punt	11	01:03	14:47	1:16	Punt	IND 27	3	7	-10	-3	0	IND 24	Punt
12	14:47	12:52	1:55	Punt	JAX 43	4	9	0	9	0	IND 48	Downs	12	12:52	10:46	2:06	Downs	IND 48	3	-3	5	2	0		Punt
13	10:46	05:14	5:32	Punt	IND 46	10	46	0	46	5	IND 1	Touchdown	13	05:14	05:00	0:14	Kickoff	IND 25	2	0	0	0	0	IND 25	Interception
14	05:00	04:08	0:52	Interception	IND 44	3	44	0	44	2	IND 26	Touchdown	14	04:08	00:45	3:23	Kickoff	IND 25	17	74	0	74	5	JAX 1	Downs
15	nn-45	nn-nn	0.72	Downs	IAY 1	2	0	n	n	0	IAY 2	End Game													

١	WEEK 2	2: JAG	UAR	S 9, CHIEFS	17																		SEF	TEMBE	ER 17, 2023
ı	W JAC	JUARS											H	CHII	EFS										
#	RECD	LOST	POSS	OBTAINED	BEGAN	PLAYS	YDS	PEN	NET	1ST	ENDED	GIVEN UP	#	RECD	LOST	POSS	OBTAINED	BEGAN	PLAYS	YDS	PEN	NET	1ST	ENDED	GIVEN UP
1	15:00	10:52	4:08	Kickoff	JAX 25	7	29	0	29	2	KC 46	Punt	1	10:52	09:12	1:40	Punt	KC 10	3	9	0	9	0	KC 19	Punt
2	09:12	08:46	0:26	Punt	JAX 31	JAX 36	Punt	2	08:46	04:16	4:30	Punt	KC 14	9	59	-10	49	3	JAX 37	Punt					
3	04:16	14:51	4:25	Punt	JAX 34	3	12:59	10:57	2:02	Kickoff	KC 25	5	27	0	27	1	KC 39	Fumble							
4	14:51	12:59	1:52	Muffed Punt	KC 17	4	8	-5	3	0	KC 14	Field Goal	4	10:54	09:41	1:13	Fumble	KC 43	2	1	-5	-4	0	KC 39	Interception
5	10:57	10:54	0:03	Fumble	KC 37	1	-5	0	-5	0	KC 37	Fumble	5	04:04	00:27	3:37	Downs		7	55	-5	50	3	JAX 9	Touchdown
6	09:41	04:04	5:37	Interception	JAX 12	11	33	5	38	3	KC 45	Downs	6	15:00	11:30	3:30	Kickoff	KC 19	7	81	0	81	3	JAX 9	Touchdown
7	00:27	00:00	0:27	Kickoff	JAX 25	5	44	0	44	2	KC 31	Field Goal	7	08:25	04:45	3:40	Punt	KC 9	6	31	-18	13	1	KC 22	Punt
8	11:30	08:25	3:05	Kickoff	JAX 25	5	13	0	13	1	JAX 38	Punt	8	03:45	01:59	1:46	Punt	KC 23	3	-6	0	-6	0	KC 17	Punt
9	04:45	03:45	1:00	Punt	JAX 35	3	1	-5	-4	0	JAX 31	Punt	9	13:43	08:10	5:33	Kickoff	KC 25	13	65	-10	55	5	JAX 20	Field Goal
1	0 01:59	13:43	3:16	Punt	JAX 23	9	63	10	73	3	KC 4	Field Goal	10	04:18	00:00	4:18	Downs	KC 16	10	77	0	77	3	JAX 6	End Game
1	1 08:10	04:18	3:52	Kickoff	JAX 25	12	59	0	59	5	KC 16	Downs													

٧	VEEK 3	: JAG	UAR	S 17, TE	EXANS 3	37																SE	EPT	EMBER	24, 2023
*	🐯 JAG	UARS	;										\$	⊭ TEX	ANS										
#	RECD	LOST	POSS	OBTAINED	BEGAN	PLAYS	YDS	PEN	NET	1ST	ENDED	GIVEN UP	#	RECD	LOST	POSS	OBTAINED	BEGAN	PLAYS	YDS	PEN	NET	1ST	ENDED	GIVEN UP
1	13:25	11:32	1:53	Punt	HOU 48	6	18	0	18	1	HOU 30	Missed FG	1	15:00	13:25	1:35	Kickoff	H0U 13	3	5	0	5	0	HOU 18	Punt
2	07:35	04:25	3:10	Kickoff	JAX 25	5	26	-5	21	1	JAX 46	Punt	2	11:32	07:35	3:57	Missed FG	HOU 38	7	62	0	62	3	JAX 1	Touchdown
3	01:43	11:51	Punt	JAX 17	11	50	0	50	3	HOU 33	Blocked FG	3	04:25	01:43	2:42	Punt	HOU 20	6	35	-5	30	2		Punt	
4	07:27	04:55	2:32	Kickoff	JAX 23	4	27	-5	22	1	JAX 45	Punt	4	11:51	07:27	4:24	Blocked FG	JAX 41	7	46	-5	41	3	JAX 4	Touchdown
5	03:54	01:04	2:50	Punt	JAX 31	7	37	0	37	2	HOU 45	Fumble	5	04:55	03:54	1:01	Punt	HOU 15	3	5	-5	0	0	HOU 15	Punt
6	15:00	11:17	3:43	Kickoff	JAX 33	7	52	15	67	5	H0U 1	Touchdown	6	01:04	00:00	1:04	Fumble	H0U 34	9	56	0	56	3	JAX 10	Field Goal
7	09:19	04:35	4:44	Punt	JAX 32	8	53	0	53	2	H0U 15	Field Goal	7	11:17	09:19	1:58	Kickoff	HOU 25	4	12	-10	2	0	HOU 27	Punt
8	04:19	02:20	1:59	Kickoff	JAX 25	5	13	0	13	1	JAX 38	Interception	8	04:35	04:19	0:16	Kickoff	HOU 0	0	0	0	0	0	JAX 0	Touchdown
9	12:36	10:40	1:56	Kickoff	JAX 25	6	75	0	75	3	HOU 26	Touchdown	9	02:20	12:36	4:44	Interception	JAX 49	10	41	0	41	2	JAX 8	Field Goal
10	08:59	06:45	2:14	Kickoff	JAX 25	8	38	-19	19	2	JAX 44	Downs	10	10:40	08:59	1:41	Kickoff	HOU 25	3	75	0	75	1	HOU 32	Touchdown
11	02:10	00:00	2:10	Kickoff	JAX 13	5	15	0	15	1	JAX 27	End Game	11	06:45	02:10	4:35	Downs	JAX 44	7	29	0	29	1	JAX 15	Field Goal

W	EEK 4	: JAG	UAR	S 23, FALC	ONS 7																			OCTOE	ER 1, 2023
54	JAG	UAR:	S										1	FAL	CONS										
#	RECD	LOST	POSS	OBTAINED	BEGAN	PLAYS	YDS	PEN	NET	1ST	ENDED	GIVEN UP	#	RECD	LOST	POSS	OBTAINED	BEGAN	PLAYS	YDS	PEN	NET	1ST	ENDED	GIVEN UP
1	15:00	11:25	3:35	Kickoff	JAX 25	6	18	0	18	1	JAX 43	Punt	1	11:25	09:33	1:52	Punt	ATL 7	3	9	0	9	0	ATL 16	Punt
2	09:33	05:44	3:49	Punt	JAX 28	8	72	0	72	3	ATL 30	Touchdown	2	05:44	03:23	2:21	Kickoff	ATL 25	3	-4	5	1	0	ATL 26	Punt
3	03:23	14:51	3:32	Punt	JAX 16	8	56	-10	46	2	ATL 38	Field Goal	3	14:51	11:57	2:54	Kickoff	ATL 25	6	6	0	6	1	ATL 31	Punt
4	11:57	10:08	1:49	Punt	JAX 19	3	9	0	9	0	JAX 28	Punt	4	10:08	04:31	5:37	Punt	ATL 13	9	42	0	42	4	JAX 45	Interception
5	04:20	02:20	2:00	Interception	ATL 16	4	4	0	4	0	ATL 7	Downs	5	04:31	04:20	0:11	Kickoff	ATL 25	1	0	0	0	0	ATL 25	Interception
6	00:58	00:00	0:58	Punt	JAX 20	5	15	0	15	1	JAX 42	End Half	6	02:20	00:58	1:22	Downs	ATL 12	6	24	-5	19	1	ATL 31	Punt
7	11:38	07:24	4:14	Kickoff	JAX 25	7	21	0	21	2	JAX 46	Punt	7	15:00	11:38	3:22	Kickoff	ATL 25	8	75	0	75	3	JAX 15	Touchdown
8	02:57	10:36	7:21	Punt	JAX 10	13	75	-10	65	4	ATL 25	Field Goal	8	07:24	02:57	4:27	Punt	ATL 7	8	47	-5	42	3	ATL 49	Punt
9	06:01	01:56	4:05	Downs	JAX 6	10	34	40	74	3	ATL 20	Field Goal	9	10:36	06:01	4:35	Kickoff	ATL 25	10	69	0	69	3	JAX 6	Downs
10	01:28	00:00	1:28	Fumble	ATL 44	3	-4	0	-4	0	ATL 47	End Game	10	01:56	01:28	0:28	Kickoff	ATL 25	3	19	0	19	2	JAX 47	Fumble

W	EEK !	5: JA(UAR	S 25, BILI	LS 20																			ОСТОЕ	BER 8, 2023
		GUAR												<i></i> BIL											
1	15:00	12:34	2:26	Kickoff	JAX 15	PLAYS	25	_	N= 25	_	JAX 40	Punt	1	12:34	11:09	1:25			PLAYS 3	YDS 8	O DEM	N≢u 8		BUF 28	GIVEN UP Punt
2	11:09	06:59	4:10	Punt	JAX 27	9	68		73		BUF 6	Touchdown	2	06:59	05:03	1:56			3	9	0	-		BUF 34	Punt
3	05:03	01:13	3:50	Punt	JAX 30	9	44	_	44	_	BUF 26	Field Goal	3	01:13	14:08	2:05		BUF 25	6	18	0	18		BUF 43	Punt
5	14:08 07:51	10:15 05:44	3:53 2:07	Punt Punt	JAX 22 JAX 21	8	30 13	_	20	0	JAX 42 JAX 29	Punt Punt	5	10:15 05:44	07:51 01:14	2:24 4:30		BUF 7 BUF 14	4 11	19 86	0	19 86	1 5	BUF 26 JAX 15	Punt Touchdown
6	01:14	00:10	1:04	Kickoff	JAX 25	7	52	_	52		BUF 12	Fumble	6	00:10	00:00	0:10		BUF 23	1	-1	0	_		BUF 23	End Half
7	13:34	09:30	4:04	Punt	JAX 6	7	25	12	37	3	JAX 43	Punt	7	15:00	13:34	1:26	Kickoff	BUF 25	4	14	0	14	1	BUF 39	Punt
8	07:56	14:49	8:07	Punt	JAX 8	17	63		63		BUF 24	Fumble	8	09:30	07:56	1:34		BUF 10	4	48	0	48	1	JAX 42	Punt
9	13:06 04:03	07:44 02:56	5:22 1:07	Interception Kickoff	JAX 7 JAX 25	10 5	71 75	_	93 75		BUF 6 BUF 35	Touchdown Touchdown	9	14:49 07:44	13:06 04:03	1:43		BUF 32 BUF 25	4	19 81	-10 -6	9 75	1 5	BUF 41 JAX 19	Interception Touchdown
11	02:11	02.38	1:49	Kickoff	BUF 49	3	4	0	4	0	BUF 45	Punt	11	02:56	02:11	0:45		BUF 25	4	75	0		3	JAX 17 JAX 3	Touchdown
12	00:13	00:00	0:13	Fumble	BUF 18	1	-1	0	-1	0	BUF 18	End Game	12	00:22	00:13	0:09	Punt	BUF 6	1	12	0	12	0	BUF 6	Fumble
W	FFK	6. ΙΔ(LIAR	S 37, COL	TS 20																		n	CTORE	R 15, 2023
				3 07, 001	.13 20								8) co	LTS									OTOBL	10, 2020
	" JA(RECD	GUAR LOST		OBTAINED	BEGAN	PLAYS	YDS	PEN	NET	1ST	ENDED	GIVEN UP	#	RECD	LIS	POSS	OBTAINED	BEGAN	PLA	YS Y	DS PE	N NE	151	ENDED	GIVEN UP
1	06:27	14:17	7:10	Kickoff	JAX 25	13	65	_	75	6	IND 2	Touchdown	1	15:00	06:27	8:33	Kickoff	IND 25	_		5 0	_	5	JAX 10	Field Goal
2	14:10	14:01	0:09	Fumble	IND 22	1	22	0	22	1	IND 22	Touchdown	2	14:17	14:10	0:07	Kickoff	IND 25		-6	6 0	-6	0	IND 25	Fumble
3	12:57 08:08	10:42 06:44	2:15	Punt Punt	JAX 17 JAX 34	5	25 -4	0	25 -4	0	JAX 42 JAX 30	Punt Punt	3	14:01	12:57 08:08	1:04 2:34	Kickoff Punt	IND 25 IND 16		1	5 7 -8	8	0	IND 33 IND 25	Punt Punt
5	04:39	01:40	2:59	Interception	JAX 35	9	65	0	65	4	IND 29	Touchdown	5	06:44	04:39	2:05	Punt	IND 25			5 0	45	_	JAX 30	Interception
6	00:06	00:00	0:06	Kickoff	JAX 25	1	-1	0	-1	0	JAX 25	End Half	6	01:40	00:06	1:34	Kickoff	IND 25	9	3	7 0	37	2	JAX 38	Field Goal
7	15:00	14:33	0:27	Kickoff	JAX 25	3	0	0	0	0	JAX 25	Punt	7	14:33	12:31	2:02	Punt	IND 24	_		3 0	13	_	IND 37	Interception
8	12:31 08:33	10:44 03:51	1:47	Interception Punt	JAX 31	4	14 51	-5 18	9	5	IND 30 IND 10	Field Goal Touchdown	9	10:44 03:51	08:33	2:11	Kickoff Kickoff	IND 25 IND 25	_		2 0	-2 75		JAX 2	Punt Touchdown
10	14:14	13:24	0:50	Kickoff	JAX 25	3	6	0	6	0	JAX 31	Interception	10	13:24	11:06	2:18	Interception		_	_	0 5	25	_	JAX 15	Interception
11	11:06	08:42	2:24	Interception	JAX 20	3	-5	0	-5	0	JAX 15	Punt	11	08:42	07:14	1:28	Punt	IND 28			2 0	72		JAX 3	Touchdown
12	07:14 03:19	04:50 03:00	2:24 0:19	Kickoff	IND 37 IND 19	4	-9	-5	6 -14	0	IND 31 IND 33	Field Goal Field Goal	12	04:50	03:19	1:31	Kickoff Kickoff	IND 25 IND 25			7 0	-7 22	0	IND 18 IND 47	Downs
	01:45	00:00	1:45	Downs Downs	IND 17	3	-7	0	-14	0	IND 48	End Game	13	03:00	01.45	1:15	KICKUII	IND 23) /	Z	2 0	22	-	IND 47	Downs
W	CCV '																								
	EER.	7: JA(SUAR	S 31, SAII	NTS 24									Å									C	СТОВЕ	R 19, 2023
Sec.		7: JAC GUAR		S 31, SAII	NTS 24								6	∳ SA	INTS								0	СТОВЕ	R 19, 2023
#	JA(GUAR	S	OBTAINED E	BEGAN PL		YDS	PEN			ENDED	GIVEN UP	#	RECD	LOST	POSS			PLAYS	_	PEN	NET	1ST	ENDED	GIVEN UP
# 1 2	JA(RECD 15:00	GUAR LOST 09:44	S Poss 5:16	OBTAINED I	BEGAN PL	LAYS O	75	PEN 0	75	6	NO 2	Touchdown	1	RECD 09:44	05:16	4:28	Kickoff	NO 25	11	YDS 43 4	0	43	1 S T	JAX 32	GIVEN UP Missed FG
# 1	JA(GUAR	S	OBTAINED IN Kickoff Missed FG	BEGAN PL	0	75	0	75					RECD	LOST		Kickoff Fumble Muffed	NO 25 NO 41		43		43	1ST	ENDED	GIVEN UP
1 2 3	JA(RECD 15:00 05:16 01:26	O9:44 05:02 13:09	S 5:16 0:14 3:17	OBTAINED IN Kickoff IN Missed FG IN Kickoff IN Missed FG IN Kickoff IN MISSED IN MISSE	JAX 25 1 JAX 41 1 JAX 25 7	0	75 19 70	0 0 5	75 19 75	6 0 5	NO 2 JAX 41 NO 17	Touchdown Fumble Touchdown	1 2 3	09:44 05:02 03:36	05:16 03:36 01:26	4:28 1:26 2:10	Kickoff Fumble Muffed Punt	NO 25 NO 41 JAX 17	11 3 6	43 4 12	0 0 0	43 4 12	1 S T	JAX 32 NO 45 JAX 5	Missed FG Punt Field Goal
1 2	JA(RECD 15:00 05:16	GUAR LOST 09:44 05:02	S Poss 5:16 0:14	Kickoff . Kickoff . Kickoff . Kickoff .	BEGAN PI JAX 25 1 JAX 41 1	0	75 19 70	0 0	75 19 75	6 0	NO 2 JAX 41	Touchdown Fumble	1 2	09:44 05:02	05:16 03:36	4:28 1:26	Kickoff Fumble Muffed Punt	NO 25 NO 41 JAX 17 NO 25	11 3	43 4	0	43 4	1 S T	JAX 32 NO 45	GIVEN UP Missed FG Punt
# 1 2 3	JA(RECD 15:00 05:16 01:26	O9:44 05:02 13:09	S 5:16 0:14 3:17 0:56	Kickoff . Kickoff . Kickoff . Kickoff .	BEGAN PI JAX 25 11 JAX 41 1 JAX 25 7 JAX 45 3 JAX 18 3	0	75 19 70	0 0 5	75 19 75 0 7	6 0 5	NO 2 JAX 41 NO 17 JAX 45	Touchdown Fumble Touchdown Punt	# 1 2 3	09:44 05:02 03:36	05:16 03:36 01:26	4:28 1:26 2:10	Kickoff Fumble Muffed Punt Kickoff Punt	NO 25 NO 41 JAX 17 NO 25 NO 13	11 3 6	43 4 12 31	0 0 0	43 4 12 31	3 0 1	JAX 32 NO 45 JAX 5	GIVEN UP Missed FG Punt Field Goal Downs
1 2 3 4 5 6	JA(RECD 15:00 05:16 01:26 10:43 07:17 01:57	09:44 05:02 13:09 09:47 05:41 00:32 07:39	S 5:16 0:14 3:17 0:56 1:36 1:25 2:10	OBTAINED Kickoff Missed FG Kickoff Downs Punt Kickoff Kickoff	DEGAN PLANT OF THE	0	75 19 70 0 7 55	0 0 5 0	75 19 75 0 7 50 9	6 0 5 0 0	NO 2 JAX 41 NO 17 JAX 45 JAX 25 NO 25 JAX 34	Touchdown Fumble Touchdown Punt Punt Field Goal Punt	1 2 3 4 5 6 7	09:44 05:02 03:36 13:09 09:47	10:43 07:17 00:00	4:28 1:26 2:10 2:26 2:30	Kickoff Fumble Muffed Punt Kickoff Punt Punt	NO 25 NO 41 JAX 17 NO 25 NO 13	11 3 6 6 5	43 4 12 31 26	0 0 0 0	43 4 12 31 41 29 -6	3 0 1 1 2 1 0	JAX 32 NO 45 JAX 5 JAX 44 JAX 46 JAX 17 NO 25	GIVEN UP Missed FG Punt Field Goal Downs Punt
1 2 3 4 5 6 7	15:00 05:16 01:26 10:43 07:17 01:57 09:49 14:21	09:44 05:02 13:09 09:47 05:41 00:32 07:39 11:29	\$\frac{1}{5:16} \text{ 0:14} \\ 3:17 \\ 0:56 \\ 1:36 \\ 1:25 \\ 2:10 \\ 2:52	OBTAINED Kickoff Missed FG Kickoff Downs Punt Kickoff Kickoff Kickoff Kickoff	DEGAN PI JAX 25 11 JAX 41 1 1 JAX 25 7 JAX 45 3 JAX 18 3 JAX 25 1 JAX 25 3 JAX 25 4	0	75 19 70 0 7 55 14	0 0 5 0 0 -5 -5	75 19 75 0 7 50 9	6 0 5 0 0 3	NO 2 JAX 41 NO 17 JAX 45 JAX 25 NO 25 JAX 34 JAX 39	Touchdown Fumble Touchdown Punt Punt Field Goal Punt Punt	# 1 2 3 4 5 6 7 8	09:44 05:02 03:36 13:09 09:47 05:41 00:32	05:16 03:36 01:26 10:43 07:17 01:57 00:00 09:49	4:28 1:26 2:10 2:26 2:30 3:44 0:32 5:11	Kickoff Fumble Muffed Punt Kickoff Punt Punt Kickoff Kickoff Kickoff	NO 25 NO 41 JAX 17 NO 25 NO 13 JAX 46 NO 25 NO 25	11 3 6 5 8 1	43 4 12 31 26 29 -6	0 0 0 15 0 0	43 4 12 31 41 29 -6	3 0 1 1 2 1 0 3	JAX 32 NO 45 JAX 5 JAX 44 JAX 46 JAX 17 NO 25 JAX 23	Missed FG Punt Field Goal Downs Punt Field Goal End Half Field Goal
1 2 3 4 5 6	JA(RECD 15:00 05:16 01:26 10:43 07:17 01:57	09:44 05:02 13:09 09:47 05:41 00:32 07:39	S 2:10 2:52 2:58	OSTAINED Kickoff Missed FG Kickoff Downs Punt Kickoff Kickoff Kickoff Kickoff Funt	DEGAN PLANT OF THE	0	75 19 70 0 7 55 14 14 8	0 0 5 0 0 -5 -5	75 19 75 0 7 50 9	6 0 5 0 0 3	NO 2 JAX 41 NO 17 JAX 45 JAX 25 NO 25 JAX 34	Touchdown Fumble Touchdown Punt Punt Field Goal Punt	1 2 3 4 5 6 7	09:44 05:02 03:36 13:09 09:47 05:41 00:32	10:43 07:17 00:00	4:28 1:26 2:10 2:26 2:30 3:44 0:32	Kickoff Fumble Muffed Punt Kickoff Punt Punt Kickoff Kickoff Kickoff Punt	NO 25 NO 41 JAX 17 NO 25 NO 13 JAX 46 NO 25 NO 25 NO 13	11 3 6 6 5 8 1	43 4 12 31 26 29 -6	0 0 0 0 15 0	43 4 12 31 41 29 -6 52 0	3 0 1 1 2 1 0	JAX 32 NO 45 JAX 5 JAX 44 JAX 46 JAX 17 NO 25	Missed FG Punt Field Goal Downs Punt Field Goal End Half
1 2 3 4 5 6 7 8 9 10	15:00 05:16 01:26 10:43 07:17 01:57 09:49 14:21 10:27 06:38 03:45	GUAR LOST 09:44 05:02 13:09 09:47 05:41 00:32 07:39 11:29 07:29 04:30 03:08	S	Missed FG Kickoff Downs Punt Kickoff Kickoff Kickoff Kickoff Punt Kickoff Punt Kickoff Punt Kickoff	BEGAN PI JAX 25 1 JAX 25 7 JAX 45 3 JAX 18 3 JAX 25 1 JAX 25 1 JAX 25 4 JAX 25 4 JAX 25 5 NO 46 2	0	75 19 70 0 7 55 14 14 8 26 46	0 0 5 0 0 -5 -5	75 19 75 0 7 50 9 14 27 26 46	6 0 5 0 0 3 0	NO 2 JAX 41 NO 17 JAX 45 JAX 25 NO 25 JAX 34 JAX 39 NO 47 NO 49 NO 44	Touchdown Fumble Touchdown Punt Punt Field Goal Punt Punt Downs Punt Touchdown	1 2 3 4 5 6 7 8 9 10 11	09:44 05:02 03:36 13:09 09:47 05:41 00:32 15:00 07:39 06:47 11:29	05:16 03:36 01:26 10:43 07:17 01:57 00:00 09:49 06:47 14:21 10:27	4:28 1:26 2:10 2:26 2:30 3:44 0:32 5:11 0:52 7:26 1:02	Kickoff Fumble Muffed Punt Kickoff Punt Punt Kickoff Kickoff Kickoff Funt Kickoff Kickoff Kickoff	NO 25 NO 41 JAX 17 NO 25 NO 13 JAX 46 NO 25 NO 25 NO 13 NO 25 NO 7	11 3 6 5 8 1 111 3	43 4 12 31 26 29 -6 62 0 73 5	0 0 0 15 0 0 -10 0 2	43 4 12 31 41 29 -6 52 0 75 5	1ST 3 0 1 1 2 1 0 3 0 7	JAX 32 NO 45 JAX 5 JAX 44 JAX 46 JAX 17 NO 25 JAX 23 NO 13 JAX 1 NO 12	GIVEN UP Missed FG Punt Field Goal Downs Punt Field Goal End Half Field Goal Interception
1 2 3 4 5 6 7 8 9	15:00 05:16 01:26 10:43 07:17 01:57 09:49 14:21 10:27 06:38	GUAR LOST 09:44 05:02 13:09 09:47 05:41 00:32 07:39 11:29 07:29 04:30	S	Missed FG Kickoff Downs Punt Kickoff Kickoff Kickoff Kickoff Punt Kickoff Punt Kickoff Punt Kickoff	JAX 25 11 JAX 25 11 JAX 25 7 JAX 45 3 JAX 18 3 JAX 18 3 JAX 25 11 JAX 25 1 JAX 25 4 JAX 25 4 JAX 25 5	0	75 19 70 0 7 55 14 14 8 26 46	0 0 5 0 0 -5 -5 0 19	75 19 75 0 7 50 9 14 27 26 46	6 0 5 0 0 3 0	NO 2 JAX 41 NO 17 JAX 45 JAX 25 NO 25 JAX 34 JAX 39 NO 47 NO 49	Touchdown Fumble Touchdown Punt Punt Field Goal Punt Punt Downs Punt	1 2 3 4 5 6 7 8 9 10 11 12	09:44 05:02 03:36 13:09 09:47 05:41 00:32 15:00 07:39 06:47 11:29 07:29	05:16 03:36 01:26 10:43 07:17 01:57 00:00 09:49 06:47 14:21 10:27 06:38	4:28 1:26 2:10 2:26 2:30 3:44 0:32 5:11 0:52 7:26 1:02 0:51	Kickoff Fumble Muffed Punt Kickoff Punt Punt Kickoff Kickoff Kickoff Punt Kickoff Punt Lickoff Punt Lickoff Punt Lickoff Punt Downs	NO 25 NO 41 JAX 17 NO 25 NO 13 JAX 46 NO 25 NO 25 NO 13 NO 25 NO 7 NO 47	11 3 6 5 8 1 11 3	43 4 12 31 26 29 -6 62 0 73 5	0 0 0 15 0 0 -10 0 2 0	43 4 12 31 41 29 -6 52 0 75 5 53	1st 3 0 1 1 2 1 0 3 0 7 0 3 3	JAX 32 NO 45 JAX 5 JAX 44 JAX 46 JAX 17 NO 25 JAX 23 NO 13 JAX 1 NO 12 JAX 17	Missed FG Punt Field Goal Downs Punt Field Goal End Half Field Goal Interception Touchdown Punt Touchdown
1 2 3 4 5 6 7 8 9 10	15:00 05:16 01:26 10:43 07:17 01:57 09:49 14:21 10:27 06:38 03:45	GUAR LOST 09:44 05:02 13:09 09:47 05:41 00:32 07:39 11:29 07:29 04:30 03:08	S	Missed FG Kickoff Downs Punt Kickoff Kickoff Kickoff Kickoff Punt Kickoff Punt Kickoff Punt Kickoff	BEGAN PI JAX 25 1 JAX 25 7 JAX 45 3 JAX 18 3 JAX 25 1 JAX 25 1 JAX 25 4 JAX 25 4 JAX 25 5 NO 46 2	0	75 19 70 0 7 55 14 14 8 26 46	0 0 5 0 0 -5 -5 0 19 0	75 19 75 0 7 50 9 14 27 26 46	6 0 5 0 0 3 0 1 1 1	NO 2 JAX 41 NO 17 JAX 45 JAX 25 NO 25 JAX 34 JAX 39 NO 47 NO 49 NO 44	Touchdown Fumble Touchdown Punt Punt Field Goal Punt Punt Downs Punt Touchdown	1 1 2 3 3 4 5 6 7 8 9 10 11 12 13	09:44 05:02 03:36 13:09 09:47 05:41 00:32 15:00 07:39 06:47 11:29 07:29 04:30	05:16 03:36 01:26 10:43 07:17 01:57 00:00 09:49 06:47 14:21 10:27 06:38 03:45	4:28 1:26 2:10 2:26 2:30 3:44 0:32 5:11 0:52 7:26 1:02 0:51 0:45	Kickoff Fumble Muffed Muffed Punt Kickoff Punt Kickoff Kickoff Kickoff Punt Kickoff Punt Kickoff Punt Kickoff Punt Lickoff Punt Downs Punt	NO 25 NO 41 JAX 17 NO 25 NO 13 JAX 46 NO 25 NO 13 NO 25 NO 13 NO 25 NO 7 NO 47 NO 10	11 3 6 5 8 1 11 3 16 3 3	43 4 12 31 26 29 -6 62 0 73 5 53 6	0 0 0 15 0 0 -10 0 2 0 0	43 4 12 31 41 29 -6 52 0 75 5 53 6	3 0 1 1 2 1 0 3 0 7 0 3 3 0	JAX 32 NO 45 JAX 5 JAX 44 JAX 17 NO 25 JAX 23 NO 13 JAX 1 NO 12 JAX 17 NO 16	Missed FG Punt Field Goal Downs Punt Field Goal End Half Field Goal Interception Touchdown Punt Touchdown Punt
1 2 3 4 5 6 7 8 9 10	15:00 05:16 01:26 10:43 07:17 01:57 09:49 14:21 10:27 06:38 03:45	GUAR LOST 09:44 05:02 13:09 09:47 05:41 00:32 07:39 11:29 07:29 04:30 03:08	S	Missed FG Kickoff Downs Punt Kickoff Kickoff Kickoff Kickoff Punt Kickoff Punt Kickoff Punt Kickoff	BEGAN PI JAX 25 1 JAX 25 7 JAX 45 3 JAX 18 3 JAX 25 1 JAX 25 1 JAX 25 4 JAX 25 4 JAX 25 5 NO 46 2	0	75 19 70 0 7 55 14 14 8 26 46	0 0 5 0 0 -5 -5 0 19 0	75 19 75 0 7 50 9 14 27 26 46	6 0 5 0 0 3 0 1 1 1	NO 2 JAX 41 NO 17 JAX 45 JAX 25 NO 25 JAX 34 JAX 39 NO 47 NO 49 NO 44	Touchdown Fumble Touchdown Punt Punt Field Goal Punt Punt Downs Punt Touchdown	1 2 3 4 5 6 7 8 9 10 11 12	09:44 05:02 03:36 13:09 09:47 05:41 00:32 15:00 07:39 06:47 11:29 07:29 04:30	05:16 03:36 01:26 10:43 07:17 01:57 00:00 09:49 06:47 14:21 10:27 06:38	4:28 1:26 2:10 2:26 2:30 3:44 0:32 5:11 0:52 7:26 1:02 0:51	Kickoff Fumble Muffed Muffed Punt Kickoff Punt Kickoff Kickoff Kickoff Punt Kickoff Punt Kickoff Punt Kickoff Punt Lickoff Punt Downs Punt	NO 25 NO 41 JAX 17 NO 25 NO 13 JAX 46 NO 25 NO 25 NO 13 NO 25 NO 7 NO 47 NO 10	11 3 6 5 8 1 11 3 16 3	43 4 12 31 26 29 -6 62 0 73 5	0 0 0 15 0 0 -10 0 2 0	43 4 12 31 41 29 -6 52 0 75 5 53 6	1st 3 0 1 1 2 1 0 3 0 7 0 3 3	JAX 32 NO 45 JAX 5 JAX 44 JAX 46 JAX 17 NO 25 JAX 23 NO 13 JAX 1 NO 12 JAX 17	Missed FG Punt Field Goal Downs Punt Field Goal End Half Field Goal Interception Touchdown Punt Touchdown
# 1 2 3 4 5 6 7 8 9 10 11 12	15:00 05:16 01:26 10:43 07:17 01:57 09:49 14:21 10:27 06:38 03:45 00:21	09:44 05:02 13:09 09:47 05:41 00:32 07:39 11:29 07:29 04:30 03:08 00:00	S poss 5:16 0:14 3:17 0:56 6 1:25 2:10 2:52 2:58 2:08 0:37 0:21	Missed FG Kickoff Downs Punt Kickoff Kickoff Kickoff Kickoff Punt Kickoff Punt Kickoff Punt Kickoff	JAX 25 1 JAX 25 7 JAX 45 3 JAX 25 1 JAX 25 1 JAX 25 1 JAX 25 5 JAX 25 4 JAX 25 4 JAX 25 5 NO 46 2 JAX 7 3	0	75 19 70 0 7 55 14 14 8 26 46	0 0 5 0 0 -5 -5 0 19 0	75 19 75 0 7 50 9 14 27 26 46	6 0 5 0 0 3 0 1 1 1	NO 2 JAX 41 NO 17 JAX 45 JAX 25 NO 25 JAX 34 JAX 39 NO 47 NO 49 NO 44	Touchdown Fumble Touchdown Punt Punt Field Goal Punt Punt Downs Punt Touchdown	1 2 3 4 5 6 7 8 9 10 11 12 13 14	09:44 05:02 03:36 13:09 09:47 05:41 00:32 15:00 07:39 06:47 11:29 07:29 04:30 03:08	05:16 03:36 01:26 10:43 07:17 01:57 00:00 09:49 06:47 14:21 10:27 06:38 03:45 00:21	4:28 1:26 2:10 2:26 2:30 3:44 0:32 5:11 0:52 7:26 1:02 0:51 0:45 2:47	Kickoff Fumble Muffed Muffed Punt Kickoff Punt Kickoff Kickoff Kickoff Punt Kickoff Punt Kickoff Punt Kickoff Punt Lickoff Punt Downs Punt	NO 25 NO 41 JAX 17 NO 25 NO 13 JAX 46 NO 25 NO 13 NO 25 NO 13 NO 25 NO 7 NO 47 NO 10	11 3 6 5 8 1 11 3 16 3 3	43 4 12 31 26 29 -6 62 0 73 5 53 6	0 0 0 15 0 0 -10 0 2 0 0	43 4 12 31 41 29 -6 52 0 75 5 53 6	3 0 1 1 2 1 0 3 0 7 0 3 0 4	JAX 32 NO 45 JAX 5 JAX 44 JAX 17 NO 25 JAX 23 NO 13 JAX 1 NO 12 JAX 17 NO 16 JAX 6	Missed FG Punt Field Goal Downs Punt Field Goal End Half Field Goal Interception Touchdown Punt Touchdown Punt
1 2 3 4 5 6 7 8 9 10 11 12	15:00 05:16 01:26 10:43 07:17 01:57 09:49 14:21 10:27 06:38 03:45 00:21	09:447 09:444 05:02 13:09 09:47 05:41 00:32 07:39 07:29 04:30 03:08 00:00	S POSS 5:16 0:14 3:17 0:56 1:36 1:25 2:10 2:52 2:58 2:08 0:37 0:21	Kickoff Missed FG Kickoff Downs Punt Kickoff Kickoff Kickoff Vickoff Vickoff Punt Vickoff Punt Downs Punt Cickoff Punt Cickoff Punt Cickoff Punt Cickoff Cickoff Punt Cickoff	JAX 25 1 JAX 25 3 JAX 25 3 JAX 25 3 JAX 25 4 JAX 25 3 JAX 27 3	0	75 19 70 0 7 55 14 14 8 26 46 -4	0 0 5 0 0 -5 -5 0 19 0 0	75 19 75 0 7 50 9 14 27 26 46 4	6 0 5 0 0 0 3 0 1 1 1 1 0	NO 2 JAX 41 NO 17 JAX 45 JAX 25 NO 25 JAX 34 JAX 39 NO 47 NO 47 NO 44 JAX 4	Touchdown Fumble Touchdown Punt Punt Field Goal Punt Punt Downs Punt Touchdown End Game	# 1 2 3 4 5 6 7 7 8 9 100 111 122 133 144	09:44 05:02 03:36 13:09 09:47 05:41 00:32 15:00 07:39 06:47 11:29 07:29 04:30 03:08	05:16 03:36 01:26 10:43 07:17 01:57 00:00 09:49 06:47 14:21 10:27 06:38 03:45 00:21	4:28 1:26 2:10 2:26 2:30 3:44 0:32 5:11 0:52 7:26 1:02 0:51 0:45 2:47	Kickoff Fumble Muffed Punt Kickoff Punt Punt Kickoff Kickoff Kickoff Punt Lickoff Punt Lickoff Punt Lickoff Punt Lickoff Punt Lickoff Punt Lickoff Lickoff Runt Lickoff Lickoff Runt Lickoff Runt Lickoff Runt Lickoff Runt Lickoff Runt Lickoff	NO 25 NO 41 JAX 17 NO 25 NO 13 JAX 46 NO 25 NO 25 NO 25 NO 25 NO 7 NO 47 NO 10 NO 25	11 3 6 6 5 8 1 11 3 16 3 3 3 12	43 4 12 31 26 29 -6 62 0 73 5 53 6 69	0 0 0 115 0 0 0 -110 0 2 0 0 0	43 4 12 31 41 29 -6 52 0 75 5 5 5 6 69	1st 3 0 1 1 2 1 0 3 0 7 0 3 0 4	JAX 32 NO 45 JAX 5 JAX 44 JAX 46 JAX 17 NO 25 JAX 23 NO 13 JAX 1 NO 12 JAX 17 NO 16 JAX 6	Missed FG Punt Field Goal Downs Punt Field Goal End Half Field Goal Interception Touchdown Punt Touchdown Punt Downs R 29, 2023
1 2 3 4 5 6 7 8 9 10 11 12	15:00 05:16 01:26 10:43 07:17 01:57 09:49 14:21 10:27 06:38 03:45 00:21	GUAR 1051 1071 1071 1071 1071 1071 1071 1071	S Poss 5:166 0:144 3:17 0:566 1:25 2:100 2:52 2:58 2:58 0:37 0:21 COLUMN	Missed FG Kickoff Missed FG Kickoff Missed FG Kickoff Missed FG Kickoff Miscoff Mickoff Mickoff Mickoff Punt Kickoff Punt Mickoff Punt Mickoff Miscoff Miscoff Miscoff Miscoff Miscoff Miscoff Miscoff Miscoff Miscoff Misco	JAX 25 1 JAX 45 3 JAX 45 3 JAX 25 1 JAX 25 1 JAX 25 1 JAX 25 1 JAX 25 3 JAX 25 4 JAX 26 6 JAX 25 5 NO 46 2 JAX 7 3	0 0	75 19 70 0 7 55 14 14 8 26 46 -4	0 0 5 0 0 -5 -5 0 19 0 0	75 19 75 0 7 50 9 14 27 26 46 -4	6 0 5 0 0 0 3 0 1 1 1 1 0	NO 2 JAX 41 NO 17 JAX 45 JAX 25 NO 25 JAX 34 JAX 39 NO 47 NO 49 JAX 4	Touchdown Fumble Touchdown Punt Punt Field Goal Punt Punt Downs Punt Touchdown End Game	1 2 3 4 5 6 7 8 9 10 11 12 13 14	09:44 05:02 03:36 13:09 09:47 05:41 00:32 15:00 07:39 06:47 11:29 04:30 03:08	05:16 03:36 01:26 10:43 07:17 01:57 00:00 09:49 06:47 14:21 10:27 06:38 03:45 00:21	4:28 1:26 2:10 2:26 2:30 3:44 0:32 5:11 0:52 7:26 1:02 0:51 0:45 2:47	Kickoff Fumble Muffed Muffed Punt Kickoff Punt Kickoff Funt Kickoff Funt Kickoff Funt Kickoff Funt Kickoff Funt Common Funt Kickoff Funt Common Funt Kickoff	NO 25 NO 41 JAX 17 NO 25 NO 13 JAX 46 NO 25 NO 25 NO 13 NO 25 NO 17 NO 47 NO 10 NO 25	11 3 6 6 5 8 1 11 3 16 3 3 3 12	43 4 12 31 26 29 -6 62 0 73 5 53 6 69	0 0 0 115 0 0 -10 0 2 0 0 0	43 4 12 31 41 29 -6 52 0 75 5 53 6 69	1ST 3 0 1 1 2 1 0 0 3 0 7 0 3 0 4	JAX 32 NO 45 JAX 5 JAX 44 JAX 46 JAX 17 NO 25 JAX 23 NO 13 JAX 1 NO 12 JAX 17 NO 16 JAX 6	Missed FG Punt Field Goal Downs Punt Field Goal End Half Field Goal Interception Touchdown Punt Touchdown Punt Downs R 29, 2023
1 2 3 4 5 6 7 8 9 10 11 12	15:00 05:16 01:26 10:43 07:17 01:57 09:49 14:21 10:27 06:38 03:45 00:21	09:447 09:444 05:02 13:09 09:47 05:41 00:32 07:39 07:29 04:30 03:08 00:00	S POSS 5:16 0:14 3:17 0:56 1:36 1:25 2:10 2:52 2:58 2:08 0:37 0:21	Kickoff Missed FG Kickoff Downs Punt Kickoff Kickoff Kickoff Vickoff Vickoff Punt Vickoff Punt Downs Punt Cickoff Punt Cickoff Punt Cickoff Punt Cickoff Cickoff Punt Cickoff	JAX 25 1 JAX 25 3 JAX 25 3 JAX 25 3 JAX 25 4 JAX 25 3 JAX 27 3	0	75 19 70 0 7 55 14 14 8 26 46 -4	0 0 5 0 0 -5 -5 0 19 0 0 0	75 19 75 0 7 50 9 14 27 26 46 -4	6 0 5 0 0 3 0 1 1 1 1 0	NO 2 JAX 41 NO 17 JAX 45 JAX 25 NO 25 JAX 34 JAX 39 NO 47 NO 47 NO 44 JAX 4	Touchdown Fumble Touchdown Punt Punt Field Goal Punt Punt Downs Punt Touchdown End Game	# 1 2 3 3 4 5 6 7 8 9 100 111 122 13 144	09:44 05:02 03:36 13:09 09:47 05:41 00:32 15:00 07:39 06:47 11:29 07:29 04:30 03:08	05:16 03:36 01:26 10:43 07:17 01:57 00:00 09:49 06:47 14:21 10:27 06:38 03:45 00:21	4:28 1:26 2:10 2:26 2:30 3:44 0:32 5:11 0:52 7:26 1:02 0:51 0:45 2:47	Kickoff Fumble Muffed Punt Kickoff Punt Punt Kickoff Kickoff Kickoff Punt Lickoff Punt Lickoff Punt Lickoff Punt Lickoff Punt Lickoff Punt Lickoff Lickoff Runt Lickoff Lickoff Runt Lickoff Runt Lickoff Runt Lickoff Runt Lickoff Runt Lickoff	NO 25 NO 41 JAX 17 NO 25 NO 13 JAX 46 NO 25 NO 25 NO 25 NO 25 NO 7 NO 47 NO 10 NO 25	111 3 6 6 6 5 8 8 1 111 3 3 16 3 3 3 3 3 112	43 4 12 31 26 29 -6 62 0 73 5 53 6 69	0 0 0 115 0 0 -10 0 2 0 0 0	43 4 12 31 41 29 -6 52 0 75 5 5 5 6 69	1st 3 0 1 1 2 1 0 3 0 7 0 3 0 4	JAX 32 NO 45 JAX 5 JAX 44 JAX 46 JAX 17 NO 25 JAX 23 NO 13 JAX 1 NO 12 JAX 17 NO 16 JAX 6	Missed FG Punt Field Goal Downs Punt Field Goal End Half Field Goal Interception Touchdown Punt Touchdown Punt Downs R 29, 2023
1 2 3 4 5 6 7 8 9 10 11 12 W	JA(15:00 05:16 01:26 10:43 07:17 07:47 10:27 06:38 03:45 00:21 JA(14:03 09:23 09:23 04:27	09:44 09:44 05:02 06:02 06:02 07:39 07:39 07:29 04:30 03:08 00:00 00:00 00:00	S POSS S 1:16 S POSS S POSS S 1:25 S POSS S 1:16 3:29 4:04	OBTAINED Kickoff Missed FG Kickoff Downs Punt Kickoff Kickoff Kickoff Punt Kickoff Punt Downs S 20, STE OBTAINED Punt Punt Punt Punt	BEGAN PI JAX 25 1 JAX 41 1 JAX 25 7 JAX 45 3 JAX 25 3 JAX 25 4 JAX 25 5 NO 46 2 JAX 7 3	0 0	75 19 70 0 7 55 14 14 8 26 46 -4	0 0 0 5 0 0 -5 -5 0 0 0 0 0	75 19 75 0 7 50 9 14 27 26 46 -4	6 0 5 0 0 3 0 1 1 1 1 0	NO 2 JAX 41 NO 17 JAX 45 JAX 25 NO 25 JAX 34 JAX 39 NO 47 NO 47 NO 44 JAX 4	Touchdown Fumble Touchdown Punt Punt Field Goal Punt Downs Punt Touchdown End Game	# 1 2 3 4 5 6 6 7 8 9 10 11 12 13 14 1 2 3	09:44 05:02 03:36 13:09 09:47 05:41 00:32 15:00 07:39 06:47 11:29 07:29 04:30 03:08	05:16 03:36 01:26 10:43 07:17 10:57 00:00 99:49 06:47 14:21 10:27 06:38 03:45 00:21	4:28 1:26 2:10 2:26 2:30 3:44 0:32 5:11 0:52 7:26 1:02 0:51 0:45 2:47	Kickoff Fumble Muffed Punt Kickoff Punt Funt Kickoff Kickoff Punt Kickoff Punt Kickoff Punt Lowns Punt Kickoff Kickoff Kickoff Kickoff Kickoff Kickoff Kickoff Kickoff Kickoff	NO 25 NO 41 JAX 17 NO 25 NO 13 JAX 46 NO 25 NO 25 NO 25 NO 27 NO 47 NO 10 NO 25 PIT 25 PIT 25 PIT 25	111 3 6 6 6 5 5 8 8 1 1 111 3 3 16 3 3 3 3 12 PAA	43 4 12 31 26 29 -6 62 0 73 5 53 6 69	0 0 0 15 0 0 -10 0 0 0 0 0	43 4 12 31 41 29 -6 52 0 75 5 53 6 69	3 0 1 1 2 1 0 0 3 0 4 4 CC	JAX 32 NO 45 JAX 5 JAX 44 JAX 46 JAX 17 NO 25 JAX 23 NO 13 JAX 1 NO 12 JAX 17 NO 16 JAX 6	GIVEN UP Missed FG Punt Field Goal Downs Punt Field Goal End Half Field Goal Interception Touchdown Punt Touchdown Punt Downs R 29, 2023 GIVEN UP Punt Punt Punt Punt Punt Punt
# 1 2 3 4 5 6 7 8 9 10 11 12 W	JA(15:00 15:00 15:00 10:31 10:43 07:17 09:49 14:21 10:27 06:38 03:45 00:21 FEEK (14:03 04:27 13:35	GUAR 1051 1052 13:09 13:09 13:09 105:24 10:032 11:29 11:29 10:30 10:00	S POSS 3:16 0.24 4:04 3:20 4:04 3:20	Missed FG Kickoff Missed FG Kickoff Downs Punt Kickoff Kickoff Kickoff Punt Kickoff Punt Downs SS 20, STE OBTAINED Punt Punt Punt Punt	BEGAN PL JAX 25 1 JAX 45 3 JAX 25 7 JAX 45 3 JAX 25 1 JAX 25 4 JAX 25 5 NO 46 2 JAX 7 3 BEGAN JAX 47 JAX 32 JAX 32 JAX 37	0 0	75 19 70 0 7 55 14 14 8 26 46 -4	0 0 0 5 0 0 -5 -5 0 19 0 0 0	75 19 75 0 7 50 9 14 27 26 46 -4	6 0 5 0 0 3 0 1 1 1 1 1 0	NO 2 JAX 41 NO 17 JAX 45 JAX 25 NO 25 JAX 34 JAX 39 NO 47 NO 47 NO 44 JAX 4	Touchdown Fumble Touchdown Punt Punt Field Goal Punt Downs Punt Touchdown End Game GIVEN UP Field Goal Field Goal Field Goal Fumble Interception	# 1 2 3 4 5 6 6 7 8 8 9 10 11 12 13 14 1 2 3 4 4	09:44 05:02 03:36 13:09 09:47 05:41 00:32 15:00 07:39 06:47 11:29 07:29 04:30 03:08	05:16 03:36 01:26 10:43 07:17 00:00 09:49 06:47 14:21 10:27 06:38 03:45 00:21	4:28 1:26 2:10 2:26 2:30 3:44 0:32 5:11 0:52 7:26 1:02 0:51 0:45 2:47	Kickoff Fumble Muffed Punt Kickoff Punt Punt Kickoff Kickoff Funt Downs Punt Kickoff Funt Cobtained Kickoff Kickoff Funt Cobtained Kickoff Kickoff Kickoff Kickoff Kickoff Kickoff Kickoff Fumble	NO 25 NO 41 JAX 17 NO 25 NO 13 JAX 46 NO 25 NO 25 NO 25 NO 27 NO 47 NO 10 NO 25 PIT 25 PIT 25 PIT 25	111 3 6 6 6 5 8 8 1 1 111 3 16 3 3 3 112 PLA	43 4 12 31 26 29 -6 62 0 73 5 53 6 69	0 0 0 15 0 0 0 0 0 0 0 0 0 0 0 0 0 0 0 0	31 41 29 -6 52 0 75 5 53 6 69 N NEE 8 2	3 0 1 1 2 1 0 3 0 7 0 3 0 4	JAX 32 NO 45 JAX 5 JAX 44 JAX 46 JAX 17 NO 25 JAX 23 NO 13 JAX 1 NO 12 JAX 17 NO 16 JAX 6 CTOBE	Missed FG Punt Field Goal Downs Punt Field Goal End Half Field Goal Interception Touchdown Punt Touchdown Punt Downs R 29, 2023 GIVENUP Punt Punt Punt Punt Punt Punt Punt Pun
# 1 2 3 4 5 6 7 8 9 10 11 12 W	JAC RECO 115:00 05:16 01:26 10:43 07:17 01:57 09:49 14:21 10:27 06:38 00:21 FEEK 14:03 00:21 JAC RECO 14:03 00:23 04:27 13:35 03:59	GUAR 1057 09:444 05:02 13:09 09:477 05:41 00:32 07:39 11:29 04:30 00:00 88: JAC GUAR 10:47 05:54 10:47 05:54 00:23 10:15 10:104	S POSS 3:16 O.21 S POSS 3:16 O.22 S POSS	Missed FG Kickoff Missed FG Kickoff Downs Punt Kickoff Kickoff Kickoff Wickoff Wickoff Punt Downs SS 20, STE OBTAINED Punt Punt Punt Punt Kickoff	BEGAN PL JAX 25 1 JAX 45 3 JAX 25 7 JAX 45 3 JAX 25 1 JAX 25 4 JAX 26 6 JAX 27 3 BEELERS 1 BEGAN JAX 47 JAX 32 JAX 20 JAX 37 JAX 37	0 0	75 19 70 0 7 55 14 14 8 26 46 -4	0 0 0 5 0 0 -5 -5 0 19 0 0 0	75 19 75 0 7 50 9 14 27 26 46 -4 Na 21 36 53 57 43	6 0 5 0 0 3 0 1 1 1 1 1 0	NO 2 JAX 41 NO 17 JAX 45 JAX 25 NO 25 JAX 34 JAX 39 NO 47 NO 47 NO 44 JAX 4	Touchdown Fumble Touchdown Punt Punt Field Goal Punt Downs Punt Touchdown End Game GIVEN UP Field Goal Field Goal Fumble Interception Field Goal	# 1 2 3 4 5 6 7 8 9 10 11 12 13 14 1 2 3 3 4 5 5	09:44 05:02 03:36 13:09 09:47 05:41 00:32 15:00 07:39 06:47 11:29 07:29 04:30 03:08	05:16 03:36 01:26 10:43 07:17 00:00 09:49 06:47 14:21 10:27 06:38 03:45 00:21	4:28 1:26 2:10 2:26 2:30 3:44 0:32 5:11 0:52 7:26 1:02 0:51 0:45 2:47	Kickoff Fumble Muffed Punt Kickoff Punt Punt Kickoff Kickoff Punt Kickoff Punt Lickoff Punt Downs Punt Kickoff Fumble Interception	NO 25 NO 41 JAX 17 NO 25 NO 13 JAX 46 NO 25 NO 25 NO 25 NO 25 NO 27 NO 47 NO 10 NO 25 PIT 25 PIT 25 PIT 25 PIT 25	111 3 6 6 6 5 8 8 1 1 111 3 3 16 3 3 3 112 PLA	43 4 12 31 26 29 -6 62 0 73 5 53 6 69	0 0 0 15 0 0 0 0 0 0 0 0 0 0 0 0 0 1 32	43 4 12 31 41 29 -6 52 0 75 5 53 6 69 N NET 4 8 2 2 9 3	3 0 1 1 2 1 0 3 0 7 0 3 0 4	ENDED JAX 32 NO 45 JAX 5 JAX 44 JAX 46 JAX 17 NO 25 JAX 23 NO 13 JAX 17 NO 16 JAX 6 ENDED PIT 20 PIT 20 PIT 20 PIT 33 PIT 31 JAX 5	Missed FG Punt Field Goal Downs Punt Field Goal End Half Field Goal Interception Touchdown Punt Touchdown Punt Downs R 29, 2023 GIVEN UP Punt Punt Punt Punt Punt Punt Punt Pun
# 1 2 3 4 5 6 7 8 9 10 11 12 W	JA(15:00 15:00 15:00 10:31 10:43 07:17 09:49 14:21 10:27 06:38 03:45 00:21 FEEK (14:03 04:27 13:35	GUAR 1051 1052 13:09 13:09 13:09 105:24 10:032 11:29 11:29 10:30 10:00	S POSS 3:16 0.24 4:04 3:20 4:04 3:20	Missed FG Kickoff Missed FG Kickoff Downs Punt Kickoff Kickoff Kickoff Punt Kickoff Punt Downs SS 20, STE OBTAINED Punt Punt Punt Punt	BEGAN PL JAX 25 1 JAX 45 3 JAX 25 7 JAX 45 3 JAX 25 1 JAX 25 4 JAX 25 5 NO 46 2 JAX 7 3 BEGAN JAX 47 JAX 32 JAX 32 JAX 37	0 0	75 19 70 0 7 55 14 14 8 26 46 -4	0 0 0 5 0 0 -5 -5 0 19 0 0 0	75 19 75 0 7 50 9 14 27 26 46 -4	6 0 5 0 0 3 0 1 1 1 1 1 0	NO 2 JAX 41 NO 17 JAX 45 JAX 25 NO 25 JAX 34 JAX 39 NO 47 NO 47 NO 44 JAX 4	Touchdown Fumble Touchdown Punt Punt Field Goal Punt Downs Punt Touchdown End Game GIVEN UP Field Goal Field Goal Field Goal Fumble Interception	# 1 2 3 4 5 6 6 7 8 8 9 10 11 12 13 14 1 2 3 4 4	09:44 05:02 03:36 13:09 09:47 05:41 00:32 15:00 07:39 06:47 11:29 04:30 15:00 10:47 05:54 00:23 10:15	05:16 03:36 01:26 10:43 07:17 00:00 09:49 06:47 16:38 03:45 00:21 14:03 09:23 09:23 04:27 13:35 03:59 00:00	4:28 1:26 2:10 2:26 2:30 3:44 0:32 5:11 0:55 1:02 0:51 0:45 2:47	Kickoff Fumble Muffed Punt Kickoff Punt Punt Kickoff Kickoff Punt Kickoff Punt Kickoff Punt Downs Punt Kickoff	NO 25 NO 41 JAX 17 NO 25 NO 13 JAX 46 NO 25 NO 25 NO 25 NO 25 NO 27 NO 47 NO 10 NO 25 PIT 25 PIT 25 PIT 25 PIT 25 PIT 27 PIT 27	111 3 6 6 6 5 8 1 1 113 3 3 3 3 12 PLA	43 4 12 31 26 29 -6 62 0 73 5 53 6 69	0 0 0 0 15 0 0 0 -10 0 0 0 0 0 0 0 0 0 0	43 4 12 31 41 29 -6 52 0 75 5 53 6 69 N NET 4 8 2 2 9 3 3 4 1 8 2 9 4 1 8 1 8 1 8 1 8 1 8 1 8 1 8 1 8 1 8 1	1ST 3 0 1 1 2 1 0 3 3 0 4 4 CC	ENDED JAX 32 NO 45 JAX 5 JAX 44 JAX 46 JAX 17 NO 25 JAX 23 NO 13 JAX 17 NO 16 JAX 6 ENDED PIT 20 PIT 20 PIT 20 PIT 33 PIT 31 JAX 5 JAX 43	Missed FG Punt Field Goal Downs Punt Field Goal End Half Field Goal Interception Touchdown Punt Touchdown Punt Downs R 29, 2023 GIVEN UP Punt Punt Punt Punt Punt Punt Punt Pun
1 2 3 4 5 6 7 8 9 10 11 12 W	JA(15:00 05:16 01:26 10:43 07:17 01:57 09:49 14:21 10:27 06:38 03:45 00:21 EEK { JA(RECO) 14:03 09:23 04:27 03:59 15:00	GUAR 1051 13:09 14:40 15:05:05:05:05:05:05:05:05:05:05:05:05:05	S POSS 3:16 3:29 4:04 4:04 2:55 4:38	Kickoff Missed FG Kickoff Missed FG Kickoff Downs Punt Kickoff Kickoff Punt Kickoff Punt Downs S 20, STE OBTAINED Punt Punt Punt Punt Kickoff	BEGAN PL JAX 25 1 JAX 45 3 JAX 45 3 JAX 25 1 JAX 25 1 JAX 25 4 JAX 26 6 JAX 25 5 JAX 27 3 JAX 47 JAX 32 JAX 37 JAX 37 JAX 37 JAX 37	0 PLAYS 6 7 7 6 9 9	75 19 70 0 7 55 14 14 8 26 46 -4	0 0 0 5 0 0 -5 -5 0 19 0 0 0 0	75 19 75 0 7 50 9 14 27 26 46 -4 Ns 53 57 43	6 0 5 0 0 3 0 1 1 1 1 1 0	NO 2 JAX 41 NO 17 JAX 45 JAX 25 NO 25 JAX 34 JAX 39 NO 47 NO 44 JAX 4 ENDED PIT 32 PIT 32 PIT 32 PIT 18 PIT 6 PIT 20 PIT 35	Touchdown Fumble Touchdown Punt Punt Field Goal Punt Downs Punt Touchdown End Game GIVEN UP Field Goal Field Goal Fumble Interception Field Goal Fumble	1 1 2 3 4 5 6 7 7 8 9 10 11 12 13 14 1 2 3 3 4 5 5 6 6	09:44 05:02 03:36 13:09 09:47 05:41 00:32 15:00 07:39 06:47 11:29 07:29 04:30 03:08	05:16 03:36 01:26 10:43 07:17 00:00 09:49 06:47 14:21 10:27 06:38 03:45 00:21	4:28 1:26 2:10 2:26 2:30 3:44 0:32 5:11 0:52 7:26 1:02 0:51 0:45 2:47	Kickoff Fumble Muffed Punt Kickoff Punt Punt Kickoff Kickoff Punt Kickoff Punt Lickoff Punt Downs Punt Kickoff Fumble Interception	NO 25 NO 41 JAX 17 NO 25 NO 13 JAX 46 NO 25 NO 25 NO 25 NO 25 NO 27 NO 47 NO 10 NO 25 PIT 25 PIT 25 PIT 25 PIT 25	111 3 6 6 5 8 1 1 11 3 3 3 3 12 PLAY	43 4 12 31 26 29 -6 62 0 73 5 53 6 69	0 0 0 15 0 0 0 0 0 0 0 0 0 0 0 0 0 1 32 0 0 -5 7 0 0	43 4 12 31 41 29 -6 52 0 75 5 53 6 69 N NET 4 8 2 2 9 3	1ST 3 0 1 1 2 1 0 0 3 3 0 4 4 CC	ENDED JAX 32 NO 45 JAX 5 JAX 44 JAX 46 JAX 17 NO 25 JAX 23 NO 13 JAX 17 NO 16 JAX 6 ENDED PIT 20 PIT 20 PIT 20 PIT 33 PIT 31 JAX 5	Missed FG Punt Field Goal Downs Punt Field Goal End Half Field Goal Interception Touchdown Punt Touchdown Punt Downs R 29, 2023 GIVEN UP Punt Punt Punt Punt Punt Punt Punt Pun
1 2 3 4 5 6 7 8 9 10 11 12 W	JA(15:00 05:16 01:26 10:43 07:17 07:57 09:49 14:21 10:27 06:38 03:45 00:21 DIA(14:03 09:23 04:27 13:35 03:59 05:18 00:53	B: JAC GUAR 09:444 09:05:020 13:09 09:47 09:47 00:22 07:39 11:29 04:30 03:08 00:00 B: JAC GUAR 00:23 10:15 01:04 10:22 07:33 05:05 10:14	S 5:16 0:14 3:17 0:56 1:36 1:25 2:10 2:52 2:58 2:08 0:37 0:21 3:29 4:04 3:29 4:04 3:29 4:04 3:20 4:38 1:24 0:13 5:39	OSTAINED Kickoff Missed FG Kickoff Downs Punt Kickoff Kickoff Kickoff Funt Kickoff Punt Downs SS 20, STE OSTAINED Punt Punt Punt Punt Kickoff Punt Kickoff Kickoff Funt Correction Kickoff Kickoff Kickoff Rickoff Funt Funt Funt Funt Funt Funt Funt Funt	BB9AN JAX 25 1 JAX 25 7 JAX 25 3 JAX 25 1 JAX 25 3 JAX 25 4 JAX 25 5 NO 46 2 JAX 7 3 BB9AN JAX 47 JAX 32 JAX 20 JAX 37	0 PLAYS 6 7 7 6 9 9	75 19 70 0 7 555 14 14 8 26 46 -4 19 36 38 57 38 55 56 38	0 0 0 -5 -5 0 119 0 0 0 0 0 0 -5 0 0 0 0 0 0 0 0 0 0 0 0	75 19 75 0 7 50 9 14 27 26 46 -4 21 36 53 57 43 39 5 56 33	6 0 5 0 0 3 0 1 1 1 1 1 0	NO 2 JAX 41 NO 17 JAX 45 JAX 25 NO 25 JAX 34 JAX 39 NO 47 NO 47 NO 44 JAX 4 PIT 32 PIT 32 PIT 18 PIT 6 PIT 32 PIT 18 PIT 6 PIT 35 JAX 35 JAX 44 PIT 40	Touchdown Fumble Touchdown Punt Punt Field Goal Punt Downs Punt Touchdown End Game GIVEN UP Field Goal Field Goal Field Goal Fumble Interception Field Goal Fumble Punt Touchdown Punt	1 1 2 3 4 5 6 7 8 9 9 9 9 9 9 9 9 9 9 9 9 9 9 9 9 9 9	09:44 05:02 03:36 13:09 09:47 05:41 00:32 15:00 07:39 06:47 11:29 07:29 04:30 03:08 \$\infty\$ STI 15:00 10:47 05:54 00:23 10:15 10:02 07:39 00:23 10:15	05:16 03:36 01:26 10:43 07:17 00:00 09:49 06:47 14:21 10:27 06:38 03:45 00:21 14:03 09:23 04:27 13:35 03:59 00:00 08:57 05:18 00:53	4:28 1:26 2:10 2:262 2:30 3:44 0:32 5:11 0:52 7:26 1:02 0:51 0:45 2:47 8 8 8 8 9 8 9 1:27 1:27 1:48 6:16 6:16 6:16 1:04 5:21 5:21 5:21 5:21 5:21 5:21 5:21 5:21	Kickoff Fumble Muffed Punt Kickoff Punt Punt Kickoff Punt Kickoff Punt Kickoff Punt Kickoff Funt Costained Kickoff Kickoff Kickoff Kickoff Kickoff Kickoff Kickoff Kickoff Fumble Interception Kickoff Fumble Punt Kickoff	NO 25 NO 41 JAX 17 NO 25 NO 13 JAX 46 NO 25 NO 25 NO 25 NO 27 NO 47 NO 10 NO 25 PIT 25 PIT 25 PIT 29 PIT 29 PIT 32	111 3 6 6 5 8 8 1 111 3 3 116 3 3 3 3 112 PLAN	43 4 12 31 26 29 -6 62 0 73 5 53 6 69	0 0 0 15 0 0 0 0 0 0 0 0 0 0 0 0 0 0 0 0	43 44 12 31 41 29 -6 52 0 75 5 53 6 69 8 2 2 2 3 3 4 1 29 -6 5 4 4 4 5 5 5 6 6 6 7 7 7 7 7 7 7 7 7 7	1ST 3 0 1 1 2 1 0 0 3 0 4 4 CCCCCCCCCCCCCCCCCCCCCCCCCCC	JAX 32 NO 45 JAX 5 JAX 44 JAX 46 JAX 17 NO 25 JAX 23 NO 13 JAX 1 NO 12 JAX 17 NO 16 JAX 6 CTOBE	GIVEN UP Missed FG Punt Field Goal Downs Punt Field Goal End Half Field Goal Interception Touchdown Punt Touchdown Punt Downs R 29, 2023 GIVEN UP Punt Punt Punt Punt Punt Punt Punt Pun
1 2 3 4 5 6 7 8 9 10 11 12 1 2 3 4 5 6 7 8 9 10 10 10 10 10 10 10 10 10 10 10 10 10	JAC 15:00 05:16 01:26 10:43 07:17 01:57 09:49 14:21 10:27 06:38 00:21 FEEK 14:03 09:23 04:27 13:35 03:59 15:00 08:57 05:18 00:53	GUAR 1051 107-14 107-17 107-1	S POSS 3:16 0:21 4:38 1:24 4:04 3:20 2:55 4:38 1:24 4:34 5:39 4:45	Missed FG Kickoff Missed FG Kickoff Downs Punt Kickoff Kickoff Kickoff Punt Kickoff Punt Downs SS 20, STE OBTAINED Punt Punt Punt Punt Kickoff Kickoff Funt Kickoff Funt Cotton Kickoff Funt Cotton Kickoff Funt Funt Funt Funt Funt Funt Funt Funt	BEGAN JAX 25 1 JAX 25 1 JAX 25 7 JAX 45 3 JAX 25 1 JAX 25 1 JAX 25 4 JAX 25 5 NO 46 2 JAX 7 3 BEGAN JAX 47 JAX 32 JAX 20 JAX 37 JAX 41 JAX 27 JAX 41	0 0 PLAYS 6 7 7 6 9 9 3 2 10 7	75 19 70 0 7 555 14 14 8 26 46 -4 19 36 38 57 38 55 56 38 55	0 0 0 5 0 0 -5 -5 0 19 0 0 0 0 5 0 0 0 0 0 0 0 0 0 0 0 0 0 0	75 19 75 0 7 50 9 14 27 26 46 -4 21 36 53 57 43 39 5 56 33	6 0 5 0 0 3 0 1 1 1 1 1 0 0	NO 2 JAX 41 NO 17 JAX 45 JAX 25 NO 25 JAX 34 JAX 39 NO 47 NO 49 NO 44 JAX 4 ENDED PIT 32 PIT 32 PIT 18 PIT 6 PIT 20 PIT 35 JAX 35 JAX 35 JAX 35 JAX 44 PIT 40 PIT 19	Touchdown Fumble Touchdown Punt Punt Field Goal Punt Downs Punt Touchdown End Game GIVEN UP Field Goal Field Goal Field Goal Fumble Interception Field Goal Fumble Punt Touchdown Punt Field Goal	1 1 2 3 4 5 6 7 8 9 10 10 7 8 9 10 10 10 10 10 10 10 10 10 10 10 10 10	09:44 05:02 03:36 13:09 09:47 05:41 00:32 15:00 07:39 06:47 11:29 07:29 04:30 03:08 55:54 00:23 10:15 01:04 10:22 07:33 05:05 10:14	05:16 03:36 01:26 10:43 07:17 00:00 09:49 06:47 14:21 10:27 06:38 03:45 00:21 14:03 09:23 04:27 13:35 03:59 00:00 08:57 00:53 09:20	4:28 1:26 2:10 2:26 2:30 3:44 0:32 5:11 0:52 0:51 0:45 2:47 8 8 8 9 8 9 1:24 1:27 1:48 6:16 6:16 6:16 4:12 4:12 6:16 6:16 6:16 6:16 6:16 6:16 6:16 6	Kickoff Fumble Muffed Punt Kickoff Punt Punt Kickoff Kickoff Punt Unt Kickoff Kickoff Punt Downs Punt Kickoff Kickoff Funt Lickoff Kickoff Kickoff Kickoff Kickoff Kickoff Fumble Interception Kickoff Fumble Punt Kickoff Fumble Punt Kickoff	NO 25 NO 41 JAX 17 NO 25 NO 13 JAX 46 NO 25 NO 25 NO 25 NO 27 NO 47 NO 10 NO 25 PIT 25 PIT 29 PIT 29 PIT 29 PIT 32	111 3 6 6 6 5 8 8 1 1 11 3 3 16 3 3 3 3 3 12 2 2 6 6 3 5 5 3 6 5 5 6 8 8 0 2 2	43 4 12 31 26 29 -6 62 0 73 5 5 3 6 69	0 0 0 15 0 0 0 0 0 0 0 0 0 0 0 0 0 0 0 0	43 4 12 31 41 29 -6 52 0 75 5 5 3 6 69 8 2 2 9 3 2 5 7 7 7 7	15T 3 0 1 1 2 1 0 3 0 7 0 3 3 0 4 4 4 4 4 4 4 4 4 4 4 4 4 4 4 4	ENDED JAX 32 NO 45 JAX 44 JAX 46 JAX 17 NO 25 JAX 23 NO 13 JAX 1 NO 16 JAX 6 ENDED PIT 29 PIT 29 PIT 33 PIT 31 JAX 5 JAX 43 PIT 27 JAX 22 PIT 27	Missed FG Punt Field Goal Downs Punt Field Goal End Half Field Goal Interception Touchdown Punt Downs R 29, 2023 GIVEN UP Punt Punt Punt Punt Punt Punt Punt Pun
1 2 3 4 5 6 7 8 9 10 11 12 W	JA(15:00 05:16 01:26 10:43 07:17 07:57 09:49 14:21 10:27 06:38 03:45 00:21 DIA(14:03 09:23 04:27 13:35 03:59 05:18 00:53	B: JAC GUAR 09:444 09:05:020 13:09 09:47 09:47 00:22 07:39 11:29 04:30 03:08 00:00 B: JAC GUAR 00:23 10:15 01:04 10:22 07:33 05:05 10:14	S 5:16 0:14 3:17 0:56 1:36 1:25 2:10 2:52 2:58 2:08 0:37 0:21 3:29 4:04 3:29 4:04 3:29 4:04 3:20 4:38 1:24 0:13 5:39	OSTAINED Kickoff Missed FG Kickoff Downs Punt Kickoff Kickoff Kickoff Funt Kickoff Punt Downs SS 20, STE OSTAINED Punt Punt Punt Punt Kickoff Punt Kickoff Kickoff Funt Correction Kickoff Kickoff Kickoff Rickoff Funt Funt Funt Funt Funt Funt Funt Funt	BB9AN JAX 25 1 JAX 25 7 JAX 25 3 JAX 25 1 JAX 25 3 JAX 25 4 JAX 25 5 NO 46 2 JAX 7 3 BB9AN JAX 47 JAX 32 JAX 20 JAX 37	0 PLAYS 6 7 7 6 6 9 9 3 2 2	75 19 70 0 7 555 14 14 8 26 46 -4 19 36 38 57 38 55 56 38	0 0 0 -5 -5 0 119 0 0 0 0 0 0 -5 0 0 0 0 0 0 0 0 0 0 0 0	75 19 75 0 7 50 9 14 27 26 46 -4 21 36 53 57 43 39 5 56 33	6 0 5 0 0 3 0 1 1 1 1 1 0	NO 2 JAX 41 NO 17 JAX 45 JAX 25 NO 25 JAX 34 JAX 39 NO 47 NO 47 NO 44 JAX 4 PIT 32 PIT 32 PIT 18 PIT 6 PIT 32 PIT 18 PIT 6 PIT 35 JAX 35 JAX 44 PIT 40	Touchdown Fumble Touchdown Punt Punt Field Goal Punt Downs Punt Touchdown End Game GIVEN UP Field Goal Field Goal Field Goal Fumble Interception Field Goal Fumble Punt Touchdown Punt	1 1 2 3 4 5 6 7 8 9 9 9 9 9 9 9 9 9 9 9 9 9 9 9 9 9 9	09:44 05:02 03:36 13:09 09:47 05:41 00:32 15:00 07:39 06:47 11:29 07:39 04:30 15:00 03:08 55:54 00:23 10:15 00:23 10:10 10:47 05:54 00:23 10:10 10:47 05:54 00:23 10:10 10:47 05:54 10:47 05:54 00:23 10:47 05:54 00:23	05:16 03:36 01:26 10:43 07:17 00:00 09:49 06:47 14:21 10:27 06:38 03:45 00:21 14:03 09:23 04:27 13:35 03:59 00:00 08:57 05:18 00:53	4:28 1:26 2:10 2:262 2:30 3:44 0:32 5:11 0:52 7:26 1:02 0:51 0:45 2:47 8 8 8 8 9 8 9 1:27 1:27 1:48 6:16 6:16 6:16 1:04 5:21 5:21 5:21 5:21 5:21 5:21 5:21 5:21	Kickoff Fumble Muffed Punt Kickoff Punt Punt Kickoff Punt Kickoff Punt Kickoff Punt Kickoff Funt Costained Kickoff Kickoff Kickoff Kickoff Kickoff Kickoff Kickoff Kickoff Fumble Interception Kickoff Fumble Punt Kickoff	NO 25 NO 41 JAX 17 NO 25 NO 13 JAX 46 NO 25 NO 25 NO 25 NO 27 NO 47 NO 10 NO 25 PIT 25 PIT 25 PIT 29 PIT 29 PIT 32	111 3 6 6 6 5 8 8 1 1 11 3 3 16 3 3 3 3 3 12 2 2 6 6 3 5 5 3 6 5 5 6 8 8 0 2 2	43 4 12 31 26 29 -6 62 0 73 5 53 6 69	0 0 0 15 0 0 0 0 0 0 0 0 0 0 0 0 0 0 0 0	43 4 12 31 41 29 -6 52 0 75 5 5 53 6 6 69 N NEIT 4 8 2 9 3 4 8 2 9 7 5 4 8 8 9 9 1 1 1 1 1 1 1 1 1 1 1 1 1 1 1 1	1st 3 0 1 1 2 1 0 3 0 7 0 3 3 0 0 4 4 CCCCCCCCCCCCCCCCCCCCCCCCC	JAX 32 NO 45 JAX 5 JAX 44 JAX 46 JAX 17 NO 25 JAX 23 NO 13 JAX 1 NO 12 JAX 17 NO 16 JAX 6 CTOBE	GIVEN UP Missed FG Punt Field Goal Downs Punt Field Goal End Half Field Goal Interception Touchdown Punt Touchdown Punt Downs R 29, 2023 GIVEN UP Punt Punt Punt Punt Punt Punt Punt Pun

W	EEK 1	O: JAC	GUAF	RS 3, 49	ERS 34																	N	0٧	EMBER	12, 2023
V	🖣 JAG	UARS											(№ 49 E	RS										
#	RECD	LOST	POSS	OBTAINED	BEGAN	PLAYS	YDS	PEN	NET	1ST	ENDED	GIVEN UP	#	RECD	LOST	POSS	OBTAINED	BEGAN	PLAYS	YDS	PEN	NET	1ST	ENDED	GIVEN UP
1	15:00	13:39	1:21	Kickoff	JAX 25	3	-1	0	-1	0	JAX 24	Punt	1	13:39	11:34	2:05	Punt	SF 43	4	57	0	57	3	JAX 13	Touchdown
2	11:34	08:59	2:35	Kickoff	JAX 25	3	0	-5	-5	0	JAX 20	Punt	2	08:59	04:21	4:38	Punt	SF 38	10	41	0	41	3	JAX 21	Field Goal
3	04:21	01:31	2:50	Kickoff	JAX 23	6	21	0	21	1	JAX 44	Punt	3	01:31	14:50	1:41	Punt	SF 20	3	13	-10	3	0	SF 23	Punt
4	14:50	13:22	1:28	Punt	JAX 43	4	13	-5	8	1	SF 46	Fumble	4	13:22	11:56	1:26	Fumble	SF 49	3	4	-10	-6	0	SF 43	Punt
5	11:56	04:20	7:36	Punt	JAX 1	14	85	-5	80	5	SF 19	Field Goal	5	04:20	00:00	4:20	Kickoff	SF 22	11	59	2	61	4	JAX 17	Field Goal
6	14:10	10:37	3:33	Kickoff	JAX 25	6	41	0	41	1	SF 34	Interception	6	15:00	14:10	0:50	Kickoff	SF 25	2	75	0	75	1	SF 34	Touchdown
7	08:29	05:17	3:12	Punt	JAX 15	8	63	15	78	3	SF 9	Fumble	7	10:37	08:29	2:08	Interception	SF 43	3	6	0	6	0	SF 49	Punt
8	01:20	14:12	2:08	Kickoff	JAX 23	5	-3	23	20	1	JAX 43	Interception	8	05:17	01:20	3:57	Fumble	SF 19	7	81	0	81	4	JAX 23	Touchdown
9	12:40	11:47	0:53	Kickoff	JAX 25	3	-4	-5	-9	0	JAX 16	Punt	9	14:12	12:40	1:32	Interception	JAX 40	3	40	0	40	2	JAX 22	Touchdown
10	02:56	01:43	1:13	Downs	JAX 5	3	6	0	6	0	JAX 11	Punt	10	11:47	02:56	8:51	Punt	SF 31	13	64	0	64	3	JAX 5	Downs
													11	01:43	00:00	1:43	Punt	SF 35	3	-3	0	-3	0	SF 33	End Game

١	NEEK	l 1: JA	GUA	RS 34, 1	TITANS	14																	NO	VEMBE	R 19, 2023
	🤝 JA	GUAR!	S										7	TIT 🐨	ANS										
#	RECD	LOST	POSS	OBTAINED	BEGAN	PLAYS	YDS	PEN	NET	1ST	ENDED	GIVEN UP	#	RECD	LOST	POSS	OBTAINED	BEGAN	PLAYS	YDS	PEN	NET	1ST	ENDED	GIVEN UP
1	12:22	09:19	3:03	Punt	JAX 14	6	19	0	19	1	JAX 33	Punt	1	15:00	12:22	2:38	Kickoff	TEN 25	3	-5	5	0	0	TEN 25	Punt
2	07:41	02:58	4:43	Fumble	JAX 43	8	48	9	57	4	TEN 3	Touchdown	2	09:19	07:41	1:38	Punt	TEN 13	4	45	0	45	2	JAX 38	Fumble
3	08:59	02:43	6:16	Punt	JAX 11	11	50	27	77	4	TEN 12	Field Goal	3	02:58	08:59	8:59	Kickoff	TEN 26	13	30	4	34	3	JAX 40	Punt
4	01:48	00:14	1:34	Punt	JAX 29	11	60	5	65	3	TEN 6	Field Goal	4	02:43	01:48	0:55	Kickoff	TEN 21	3	9	0	9	0	TEN 30	Punt
5	15:00	09:12	5:48	Kickoff	JAX 27	9	73	0	73	4	TEN 9	Touchdown	5	00:14	00:00	0:14	Kickoff	TEN 25	1	-1	0	-1	0	TEN 25	End Half
6	06:51	03:22	3:29	Punt	JAX 20	6	80	0	80	4	TEN 20	Touchdown	6	09:12	06:51	2:21	Kickoff	TEN 18	3	14	-5	9	0	TEN 27	Punt
7	15:00	12:54	2:06	Kickoff	JAX 25	3	5	0	5	0	JAX 30	Punt	7	03:22	00:00	3:22	Kickoff	TEN 25	5	65	10	75	3	JAX 43	Touchdown
8	12:54	07:28	5:26	Fumble	TEN 36	9	36	0	36	3	TEN 5	Touchdown	8	07:28	04:28	3:00	Kickoff	TEN 25	5	75	0	75	4	JAX 2	Touchdown
9	04:28	00:27	4:01	Kickoff	TEN 46	8	18	0	18	1	TEN 28	Downs	9	00:27	00:00	0:27	Downs	TEN 28	1	-1	0	-1	0	TEN 28	End Game

W	EEK 1	2: JA	GUAI	RS 24, T	EXANS	21																N	07	EMBER	26, 2023
S	🖣 JAG	UARS											Ę.	TEX	ANS										
#	RECD	LOST	POSS	OBTAINED	BEGAN	PLAYS	YDS	PEN	NET	1ST	ENDED	GIVEN UP	#	RECD	LOST	POSS	OBTAINED	BEGAN	PLAYS	YDS	PEN	NET	1ST	ENDED	GIVEN UP
1	11:48	05:54	5:54	Punt	JAX 13	12	65	0	65	3	HOU 22	Field Goal	1	15:00	11:48	3:12	Kickoff	HOU 25	4	22	-6	16	1	HOU 41	Punt
2	04:24	03:34	0:50	Punt	JAX 45	3	4	0	4	0	JAX 49	Punt	2	05:54	04:24	1:30	Kickoff	HOU 25	3	9	-10	-1	0	HOU 24	Punt
3	14:22	09:43	4:39	Punt	JAX 32	8	64	4	68	4	HOU 1	Touchdown	3	03:34	14:22	4:12	Punt	HOU 9	6	19	-5	14	1	HOU 23	Punt
4	06:37	02:24	4:13	Kickoff	50	-5	45	2	HOU 30	Field Goal	4	09:43	06:37	3:06	Kickoff	HOU 25	5	75	0	75	3	JAX 7	Touchdown		
5													5	02:24	00:20	2:04	Kickoff	HOU 25	10	44	0	44	3	JAX 31	Missed FG
6	15:00	11:49	3:11	Kickoff	JAX 16	7	41	-5	36	2	HOU 48	Interception	6	11:49	08:10	3:39	Interception	JAX 46	7	46	0	46	3	JAX 1	Touchdown
7	08:10	04:29	3:41	Kickoff	JAX 25	8	56	19	75	4	H0U 1	Touchdown	7	04:29	02:33	1:56	Kickoff	HOU 25	4	16	0	16	1	HOU 41	Punt
8	02:33	11:20	6:13	Punt	JAX 11	10	64	-10	54	4	HOU 35	Field Goal	8	11:20	09:15	2:05	Kickoff	HOU 25	5	21	0	21	1	HOU 46	Downs
9	09:15	07:05	2:10	Downs	HOU 46	6	9	0	9	1	HOU 37	Missed FG	9	07:05	05:15	1:50	Missed FG	HOU 45	5	55	0	55	2	JAX 17	Touchdown
10													10	03:01	00:29	2:32	Punt	H0U 11	11	45	5	50	4	JAX 39	Missed FG
11	00:29	00:00	0:29	Missed	JAX 48	1	-1	0	-1	0	JAX 48	End Game													

W	EEK 1	EK 13: JAGUARS 31, BENGALS 34																					D	ECEMB	ER 4, 2023
S	🎙 JAG	UAR	S										1	🛭 BEN	IGALS										
#	RECD	LOST	POSS	OBTAINED	BEGAN	PLAYS	YDS	PEN	NET	1ST	ENDED	GIVEN UP	#	RECD	LOST	POSS	OBTAINED	BEGAN	PLAYS	YDS	PEN	NET	1ST	ENDED	GIVEN UP
1	10:40	06:51	3:49	Downs	JAX 49	7	51	0	51	4	CIN 4	Touchdown	1	15:00	10:40	4:20	Kickoff	CIN 22	8	14	15	29	2	JAX 44	Downs
2	02:13	01:16	0:57	Missed FG	JAX 47	3	6	0	6	0	CIN 47	Punt	2	06:51	02:13	4:38	Kickoff	CIN 16	7	46	0	46	2	JAX 38	Missed FG
3	12:24	06:24	6:00	Kickoff	JAX 25	10	80	-5	75	5	CIN 22	Touchdown	3	01:16	12:24	3:52	Punt	CIN 8	8	92	0	92	5	JAX 6	Touchdown
4	01:04	00:22	0:42	Kickoff	JAX 25	4	JAX 38	Punt	4	06:24	01:04	5:20	Kickoff	CIN 25	12	75	0	75	6	JAX 2	Touchdown				
5	15:00	13:21	1:39	Kickoff	JAX 32	3	9	0	9	0	JAX 41	Punt	5	00:22	00:00	0:22	Punt	CIN 25	1	5	0	5	0	CIN 25	End Half
6	11:50	05:26	6:24	Kickoff	JAX 16	12	79	5	84	5	CIN 14	Touchdown	6	13:21	11:50	1:31	Punt	CIN 16	3	84	0	84	1	CIN 24	Touchdown
7	05:16	03:10	2:06	Interception	CIN 9	4	9	0	9	1	CIN 1	Touchdown	7	05:26	05:16	0:10	Kickoff	CIN 25	1	0	0	0	0	CIN 25	Interception
8	00:50	14:43	1:07	Punt	JAX 9	3	7	-10	-3	0	JAX 6	Punt	8	03:10	00:50	2:20	Kickoff	CIN 25	4	33	0	33	1	JAX 42	Punt
9	09:27	04:59	4:28	Kickoff	JAX 25	8	45	0	45	3	CIN 30	Missed FG	9	14:43	09:27	5:16	Punt	JAX 48	9	43	5	48	5	JAX 1	Touchdown
10	02:28	00:26	2:02	Kickoff	JAX 25	9	53	0	53	2	CIN 22	Field Goal	10	04:59	02:28	2:31	Missed FG	CIN 38	7	36	-10	26	1	JAX 36	Field Goal
11	10:00	10:00 05:02 4:58 Kickoff JAX 25 7 26 -10 16 2 JAX 41 Punt												00:26	00:00	0:26	Kickoff	CIN 25	3	21	0	21	1	CIN 46	End Half
		•		•									12	05:02	01:45	3:17	Punt	CIN 28	12	42	0	42	3	JAX 30	Field Goal

W	EEK 1	K 14: JAGUARS 27, BROWNS 31																					DEC	EMBE	R 10, 202
3	🗦 JAG	UAR!	S											BR(OWNS										
#	RECD	LOST	POSS	OBTAINED	BEGAN	PLAYS	YDS	PEN	NET	1ST	ENDED	GIVEN UP	#	RECD	LOST	POSS	OBTAINED	BEGAN	PLAYS	YDS	PEN	NET	1ST	ENDED	GIVEN UP
1	11:39	09:18	2:21	Kickoff	JAX 16	3	7	0	7	0	JAX 23	Punt	1	15:00	11:39	3:21	Kickoff	CLE 25	6	75	0	75	3	JAX 34	Touchdown
2	07:48	05:32	2:16	Punt	JAX 16	6	45	-5	40	2	CLE 44	Punt	2	09:18	07:48	1:30	Punt	CLE 31	3	2	0	2	0	CLE 33	Punt
3	04:20	02:55	1:25	Punt	JAX 18	3	4	0	4	0	JAX 22	Punt	3	05:32	04:20	1:12	Punt	CLE 10	3	0	0	0	0	CLE 10	Punt
4	01:56	00:05	1:51	Punt	JAX 22	5	12	0	12	1	JAX 34	Punt	4	02:55	01:56	0:59	Punt	CLE 28	3	1	0	1	0	CLE 29	Punt
5	13:40 13:27 0:13 Kickoff JAX 22 1 0 0 0 0 JAX 22 Interceptio													00:05	13:40	1:25	Punt	CLE 28	4	72	0	72	3	JAX 30	Touchdown
6	10:41 07:03 3:38 Interception JAX 42 6 13 0 13 1 CLE 45 Punt													13:27	10:41	2:46	Interception	CLE 25	5	38	0	38	1	JAX 37	Interception
7	10:41 07:03 3:38 Interception JAX 42 6 13 0 13 1 CLE 45 Punt 06:53 06:14 0:39 Fumble CLE 12 2 12 0 12 1 CLE 10 Touchdown													07:03	06:53	0:10	Punt	CLE 5	1	17	0	17	0	CLE 5	Fumble
8	04:01	01:47	2:14	Punt	JAX 44	6	37	-5	32	2	CLE 24	Interception	8	06:14	04:01	2:13	Kickoff	CLE 25	3	18	-20	-2	0	CLE 23	Punt
9	01:07	00:47	0:20	Punt	JAX 23	3	0	0	0	0	JAX 23	Punt	9	01:47	01:07	0:40	Interception	CLE 19	5	23	-5	18	1	CLE 37	Punt
10	00:05	00:00	0:05	Punt	JAX 21	1	-1	0	-1	0	JAX 21	End Half	10	00:47	00:05	0:42	Punt	CLE 25	5	20	0	20	1	CLE 45	Punt
11	15:00	14:04	0:56	Kickoff	JAX 25	3	2	-5	-3	0	JAX 14	Fumble	11	14:04	09:39	4:25	Fumble	JAX 22	7	22	0	22	2	JAX 4	Touchdown
12	09:39	07:38	2:01	Kickoff	JAX 25	3	0	0	0	0	JAX 25	Punt	12	07:38	07:26	0:12	Punt	CLE 33	2	-4	0	-4	0	CLE 33	Fumble
13	07:26	04:59	2:27	Fumble	CLE 25	6	25	0	25	3	CLE 1	Touchdown	13	04:59	00:42	4:17	Kickoff	CLE 25	7	31	0	31	2	JAX 44	Punt
14	00:42	14:10	1:32	Punt	JAX 6	3	9	0	9	0	JAX 15	Interception	14	14:10	12:34	1:36	Interception	JAX 48	4	48	0	48	1	JAX 41	Touchdown
15	12:34													08:52	04:24	4:28	Kickoff	CLE 29	10	29	0	29	2	JAX 42	Punt
16	04:24													03:30	03:10	0:20	Downs	JAX 37	4	0	0	0	0	JAX 37	Field Goal
17	03:10	01:33	1:37	Kickoff	JAX 25	9	50	25	75	5	CLE 2	Touchdown	17	01:33	00:00	1:33	Kickoff	JAX 46	3	-3	0	-3	0	JAX 48	End Game

٧	VEEK 1	5: JA	GUA	RS 7, RAVE	NS 23																		DE	СЕМВЕ	R 17, 2023
*	🌄 JAG	UAR	S										级	► RAV	ENS										
#	RECD	LOST	POSS	OBTAINED	BEGAN	PLAYS	YDS	PEN	NET	1ST	ENDED	GIVEN UP	#	RECD	LOST	POSS	OBTAINED	BEGAN	PLAYS	YDS	PEN	NET	1ST	ENDED	GIVEN UP
1	15:00	12:12	2:48	Kickoff	JAX 21	6	23	0	23	1	JAX 44	Punt	1	12:12	06:21	5:51	Punt	BAL 11	11	76	-12	64	4	JAX 25	Field Goal
2	2 06:21 03:03 3:18 Kickoff JAX 25 7 43 0 43 2 BAL 32 Missed 3 00:59 13:01 2:58 Punt JAX 38 8 26 0 26 2 BAL 36 Missed													03:03	00:59	2:04	Missed FG	BAL 40	3	-12	0	-12	0	BAL 28	Punt
3												Missed FG	3	13:01	11:37	1:24	Missed FG	BAL 45	3	17	0	17	1	JAX 38	Interception
4	11:37	05:42	5:55	Interception	JAX 48	10	37	-5	32	2	BAL 23	Fumble	4	05:42	01:12	4:30	Fumble	BAL 40	13	85	-25	60	5	JAX 16	Touchdown
5	01:12	00:00	1:12	Kickoff	JAX 41	5	52	3	55	3	BAL 5	End Half	5	15:00	10:14	4:46	Kickoff	BAL 25	8	22	-4	18	2	BAL 43	Punt
6	10:14	07:15	2:59	Punt	JAX 12	5	88	0	88	2	JAX 35	Touchdown	6	07:15	04:14	3:01	Kickoff	BAL 25	7	37	-5	32	3	JAX 43	Punt
7	04:14	02:15	1:59	Punt	JAX 10	3	7	-16	-9	0	JAX 1	Punt	7	02:15	14:58	2:17	Punt	BAL 42	5	58	0	58	3	JAX 1	Touchdown
8	14:58	13:32	1:26	Kickoff	JAX 25	3	8	0	8	0	JAX 33	Punt	8	13:32	08:00	5:32	Punt	BAL 24	10	63	6	69	4	JAX 7	Field Goal
9	08:00	07:36	0:24	Kickoff	JAX 25	3	-6	0	-6	0	JAX 25	Fumble	9	07:36	06:01	1:35	Fumble	JAX 19	4	3	0	3	0	JAX 16	Field Goal
10	06:01	03:19	2:42	Kickoff	JAX 32	13	55	0	55	4	BAL 13	Downs	10	03:19	00:00	3:19	Downs	BAL 13	8	47	15	62	3	JAX 30	End Game

١	WEEK 1	16: JAGUARS 12, BUCCANEERS 30																				D	DEC	EMBEF	24, 2023
	🤝 JAG	UARS											A	🏿 BU	CCAN	EER!	5								
#	RECD	LOST	POSS	OBTAINED	BEGAN	PLAYS	YDS	PEN	NET	1ST	ENDED	GIVEN UP	#	RECD	LOST	POSS	OBTAINED	BEGAN	PLAYS	YDS	PEN	NET	1ST	ENDED	GIVEN UP
1	07:22	04:00	3:22	Kickoff	JAX 32	7	21	0	21	2	TB 47	Interception	1	15:00	07:22	7:38	Kickoff	TB 25	14	69	0	69	4	JAX 6	Field Goal
2	12:53	06:20	6:33	Kickoff	JAX 25	11	41	0	41	3	TB 34	Missed FG	2	04:00	12:53	6:07	Interception	TB 44	11	56	0	56	5	JAX 3	Touchdown
3	02:27	02:27 01:34 0:53 Kickoff JAX 23 4 18 0 18 1 JAX 41 Interception													02:27	3:53	Missed FG	TB 42	9	30	15	45	2	JAX 13	Field Goal
4	3 02:27 01:34 0:53 Kickoff JAX 23 4 18 0 18 1 JAX 41 Interception 4 00:45 00:10 0:35 Kickoff JAX 20 3 -1 0 -1 0 JAX 19 Punt													01:34	00:45	0:49	Interception	TB 35	7	70	-5	65	4	JAX 22	Touchdown
5	15:00	00:45 00:10 0:35 Kickoff JAX 20 3 -1 0 -1 0 JAX 19 Punt													00:00	0:10	Punt	TB 22	1	-1	0	-1	0	TB 22	End Half
6	11:30	09:21	2:09	Kickoff	JAX 25	7	40	-5	35	2	TB 40	Downs	6	13:33	11:30	2:03	Fumble	JAX 37	5	37	0	37	3	JAX 2	Touchdown
7	03:49	00:50	2:59	Kickoff	JAX 25	10	75	0	75	5	TB 18	Touchdown	7	09:21	03:49	5:32	Downs	TB 40	10	27	0	27	2	JAX 33	Field Goal
8	13:32	12:58	0:34	Punt	JAX 18	2	15	0	15	0	JAX 20	Fumble	8	00:50	13:32	2:18	Kickoff	TB 25	3	9	-5	4	0	TB 29	Punt
9	9 11:30 08:18 3:12 Downs JAX 27 10 39 15 54 4 TB 19 Downs											Downs	9	12:58	11:30	1:28	Fumble	JAX 34	4	13	-5	8	0	JAX 26	Downs
1	0 05:45	04:36	1:09	Punt	JAX 49	5	37	14	51	5	TB 1	Touchdown	10	08:18	05:45	2:33	Downs	TB 19	3	-6	0	-6	0	TB 13	Punt
													11	04:36	00:00	4:36	Kickoff	JAX 44	9	31	0	31	2	JAX 12	End Game

W	EEK 1	7: JA	GUA	RS 26, PAN	ITHERS	0																	DE	СЕМВЕ	R 31, 2023
S	🎤 JAG	UAR!	S											PAN	NTHER	RS									
#	RECD	LOST	POSS	OBTAINED	BEGAN	PLAYS	YDS	PEN	NET	1ST	ENDED	GIVEN UP	#	RECD	LOST	POSS	OBTAINED	BEGAN	PLAYS	YDS	PEN	NET	1ST	ENDED	GIVEN UP
1	15:00	08:36	6:24	Kickoff	JAX 40	13	43	0	43	3	CAR 17	Field Goal	1	08:36	02:10	6:26	Kickoff	CAR 25	13	44	0	44	3	JAX 21	Downs
2	02:10													14:46	13:05	1:41	Punt	CAR 22	3	-8	0	-8	0	CAR 14	Punt
3	13:05 07:18 5:47 Punt JAX 38 12 54 0 54 3 CAR 8 Field Go													07:18	04:35	2:43	Kickoff	CAR 25	3	-8	-5	-13	0	CAR 12	Punt
4														02:45	01:48	0:57	Kickoff	CAR 25	3	0	0	0	0	CAR 25	Punt
5	01:48	00:48	1:00	Punt	JAX 27	3	-3	0	-3	0	JAX 24	Punt	5	00:48	00:20	0:28	Punt	CAR 42	3	6	0	6	0	CAR 48	Punt
6	00:20	00:00	0:20	Punt	JAX 20	1	-1	0	-1	0	JAX 20	End Half	6	15:00	12:47	2:13	Kickoff	CAR 25	3	7	0	7	0	CAR 32	Punt
7	12:47	11:56	0:51	Punt	JAX 34	2	66	0	66	1	JAX 38	Touchdown	7	11:56	10:24	1:32	Kickoff	CAR 25	3	8	0	8	0	CAR 33	Punt
8	10:24	03:00	7:24	Punt	JAX 17	12	52	15	67	4	CAR 16	Field Goal	8	03:00	09:53	8:07	Kickoff	CAR 25	14	50	-4	46	3	JAX 29	Downs
9	3 10:24 03:00 7:24 Punt JAX 17 12 52 15 67 4 CAR 16 Field Goal 9 09:53 07:24 2:29 Downs JAX 30 3 7 0 7 0 JAX 37 Punt													07:24	06:24	1:00	Punt	CAR 10	4	5	0	5	0	CAR 15	Downs
10	06:24	04:16	2:08	Downs	CAR 15	4	15	0	15	2	CAR 1	Touchdown	10	04:16	02:52	1:24	Kickoff	CAR 25	4	20	0	20	1	CAR 45	Interception
11	02:52	00:00	2:52	Interception	CAR 39	5	12	0	12	1	CAR 26	End Game													

١	VEEK 1	8: J <i>A</i>	GUA	RS 20, TIT	ANS 28	3																	J	ANUA	RY 7, 2024
	W JAC	JUAR	S										8	TIT.	ANS										
#	RECD	LOST	POSS	OBTAINED	BEGAN	PLAYS	YDS	PEN	NET	1ST	ENDED	GIVEN UP	#	RECD	LOST	POSS	OBTAINED	BEGAN	PLAYS	YDS	PEN	NET	1ST	ENDED	GIVEN UP
1	15:00	09:45	5:15	Kickoff	JAX 25	11	49	0	49	3	TEN 26	Field Goal	1	09:45	05:57	3:48	Kickoff	TEN 25	7	75	0	75	4	JAX 28	Touchdown
2	05:57 03:54 2:03 Kickoff JAX 28 3 13 -10 3 0 JAX 31 Punt												2	03:54	01:54	2:00	Punt	TEN 26	5	18	-5	13	1	TEN 39	Punt
3	01:54 12:24 4:30 Punt JAX 12 7 93 -5 88 3 JAX 41 Touchdox												3	12:24	08:27	3:57	Kickoff	TEN 25	8	75	0	75	4	JAX 18	Touchdown
4	08:27	06:33	1:54	Kickoff	JAX 24	3	7	5	12	1	JAX 36	Interception	4	06:33	03:03	3:30	Interception	JAX 36	6	31	5	36	3	JAX 3	Touchdown
5	03:03	01:06	1:57	Kickoff	JAX 20	5	38	-5	33	2	TEN 47	Interception	5	01:06	00:22	0:44	Interception	TEN 38	6	0	0	0	1	TEN 44	Downs
6	00:22	00:00	0:22	Downs	TEN 38	4	26	0	26	2	TEN 12	Field Goal	6	15:00	12:45	2:15	Kickoff	TEN 25	4	75	0	75	2	JAX 6	Touchdown
7	12:45	07:09	5:36	Kickoff	JAX 29	12	33	9	42	3	TEN 33	Downs	7	07:09	05:08	2:01	Downs	TEN 29	3	8	-5	3	0	TEN 32	Punt
8	05:08	14:55	5:13	Punt	JAX 37	10	63	0	63	4	TEN 14	Touchdown	8	14:55	12:09	2:46	Kickoff	TEN 25	5	18	0	18	1	TEN 43	Interception
9	12:09													07:13	02:18	4:55	Downs	TEN 1	8	24	5	29	3	TEN 30	Punt
1	02:18	01:47	0:31	Punt	JAX 25	4	8	0	8	0	JAX 33	Downs	10	01:47	00:00	1:47	Downs	JAX 32	3	-3	0	-3	0	JAX 34	End Game

2023 INDIVIDUAL GAME-BY-GAME STATS: RUSHING

RUSHII	NG:		TRAV	IS ETIENN	IE JR.			TREV	OR LAWR	ENCE			<u>T/</u>	NK BIGSE	<u>sy</u>	
DATE	OPP.	NO.	YDS	AVG	LG	TD	NO.	YDS	AVG	LG	TD	NO.	YDS	AVG	LG	TD
09/10	@ Indianapolis	18	77	4.3	26t	1	7	21	3.0	11	0	7	13	1.9	4	1
09/17	vs. Kansas City	12	40	3.3	9	0	5	26	5.2	18	0	0	0	0.0		0
09/24	vs. Houston	19	88	4.6	16	0	3	12	4.0	8	0	2	10	5.0	9	1
10/01	vs. Atlanta	20	55	2.8	7	0	8	42	5.3	22	0	3	10	3.3	6	0
10/08	@ Buffalo	26	136	5.2	35t	2	7	31	4.4	11	0	3	8	2.7	7	0
10/15	vs. Indianapolis	18	55	3.1	22t	2	3	15	5.0	8	0	3	2	0.7	3	0
10/19	@ New Orleans	14	53	3.8	17t	2	8	59	7.4	26	0	2	2	1.0	2	0
10/29	@ Pittsburgh	24	79	3.3	13	0	1	10	10.0	10	0	3	9	3.0	9	0
11/12	vs. San Francisco	9	35	3.9	16	0	2	7	3.5	4	0	3	5	1.7	3	0
11/19	vs. Tennessee	14	52	3.7	11	0	5	17	3.4	9t	2	9	21	2.3	6	0
11/26	@ Houston	20	56	2.8	20	0	2	0	0.0	1t	1	1	6	6.0	6	0
12/04	vs. Cincinnati	11	45	4.1	13	1	5	8	1.6	2	1	0	0	0.0		0
12/10	@ Cleveland	14	35	2.5	16	1	3	11	3.7	7	0	0	0	0.0		0
12/17	vs. Baltimore	10	31	3.1	7	0	4	41	10.3	13	0	1	-2	-2.0	-2	0
12/24	@ Tampa Bay	6	12	2.0	4	0	4	29	7.3	15	0	0	0	0.0		0
12/31	vs. Carolina	16	102	6.4	62t	2		ON	INACTIVE I	LIST		10	32	3.2	12	0
01/07	@ Tennessee	16	57	3.6	12	0	3	10	3.3	8	0	3	16	5.3	8	0
TOTALS	5	267	1,008	3.8	62T	11	70	339	4.8	26	4	50	132	2.6	12	2

RUSHI	NG:		D'ERI	NEST JOHI	NSON			C.	J. BEATHA	RD			CA	LVIN RIDL	EY	
DATE	OPP.	NO.	YDS	AVG	LG	TD	NO.	YDS	AVG	LG	TD	NO.	YDS	AVG	LG	TD
09/10	@ Indianapolis	1	-4	-4.0	-4	0		DID NOT	PLAY (NON	I-INJURY)		0	0	0.0		0
09/17	vs. Kansas City	1	8	8.0	8	0		DID NOT	PLAY (NON	I-INJURY)		0	0	0.0		0
09/24	vs. Houston	3	6	2.0	3	0	0	0	0.0		0	0	0	0.0		0
10/01	vs. Atlanta	1	-2	-2.0	-2	0		DID NOT	PLAY (NON	I-INJURY)		0	0	0.0		0
10/08	@ Buffalo	0	0	0.0		0		DID NOT	PLAY (NON	N-INJURY)		2	14	7.0	11	0
10/15	vs. Indianapolis	1	19	19.0	19	0	3	-2	-0.7		0	1	-4	-4.0	-4	0
10/19	@ New Orleans	0	0	0.0		0		DID NOT	PLAY (NON	N-INJURY)		1	0	0.0		0
10/29	@ Pittsburgh	2	8	4.0	4	0		DID NOT	PLAY (NON	N-INJURY)		0	0	0.0		0
11/12	vs. San Francisco	3	12	4.0	5	0	0	0	0.0		0	0	0	0.0		0
11/19	vs. Tennessee	7	20	2.9	9	0	0	0	0.0		0	1	18	18.0	18	0
11/26	@ Houston	7	19	2.7	7	0		DID NOT	PLAY (NON	N-INJURY)		0	0	0.0		0
12/04	vs. Cincinnati	5	4	0.8	4	0	1	7	7.0	7	0	3	7	2.3	10	0
12/10	@ Cleveland	3	12	4.0	6	0		DID NOT	PLAY (NON	I-INJURY)		0	0	0.0		0
12/17	vs. Baltimore	2	5	2.5	4	0		DID NOT	PLAY (NON	N-INJURY)		0	0	0.0		0
12/24	@ Tampa Bay	1	2	2.0	2	0	1	6	6.0	6	0	1	-12	-12.0	-12	0
12/31	vs. Carolina	3	0	0.0	1	0	3	24	8.0	19	0	0	0	0.0		0
01/07	@ Tennessee	1	-1	-1.0	-1	0		DID NOT	PLAY (NON	I-INJURY)		0	0	0.0		0
TOTALS	;	41	108	2.6	19	0	8	35	4.4	19	0	9	23	2.6	18	0

RUSHIN	IG:		CHI	RISTIAN K	IRK			JA	MAL AGNE	W	
DATE	OPP.	NO.	YDS	AVG	LG	TD	NO.	YDS	AVG	LG	TD
09/10	@ Indianapolis	0	0	0.0		0	2	-2	-1.0		0
09/17	vs. Kansas City	0	0	0.0		0	0	0	0.0		0
09/24	vs. Houston	0	0	0.0		0	0	0	0.0		0
10/01	vs. Atlanta	0	0	0.0		0		ON	INACTIVE I	LIST	
10/08	@ Buffalo	1	6	6.0	6	0	1	1	1.0	1	0
10/15	vs. Indianapolis	0	0	0.0	-	0	0	0	0.0		0
10/19	@ New Orleans	0	0	0.0		0	1	-1	-1.0	-1	0
10/29	@ Pittsburgh	0	0	0.0		0	0	0	0.0		0
11/12	vs. San Francisco	0	0	0.0		0	0	0	0.0		0
11/19	vs. Tennessee	0	0	0.0		0		INJ	JRED RESE	RVE	
11/26	@ Houston	0	0	0.0		0		INJ	JRED RESE	RVE	
12/04	vs. Cincinnati	0	0	0.0	-	0		INJ	JRED RESE	RVE	
12/10	@ Cleveland		INJU	IRED RESE	RVE			INJ	JRED RESE	RVE	
12/17	vs. Baltimore		INJU	JRED RESE	RVE		0	0	0.0		0
12/24	@ Tampa Bay		INJU	JRED RESE	RVE		0	0	0.0		0
12/31	vs. Carolina		INJU	JRED RESE	RVE		0	0	0.0		0
01/07	@ Tennessee		ON	INACTIVE I	LIST			INJ	JRED RESE	RVE	
TOTALS	;	1	6	6.0	6	0	4	-2	-0.5	1	0

2023 INDIVIDUAL GAME-BY-GAME STATS: RECEIVING

RECEIV	ING:		CA	LVIN RIDL	<u>EY</u>			EV	AN ENGR	<u>AM</u>			CHI	RISTIAN K	IRK	
DATE	OPP.	NO.	YDS	AVG	LG	TD	NO.	YDS	AVG	LG	TD	NO.	YDS	AVG	LG	TD
09/10	@ Indianapolis	8	101	12.6	29	1	5	49	9.8	26	0	1	9	9.0	9	0
09/17	vs. Kansas City	2	32	16.0	26	0	6	57	9.5	17	0	11	110	10.0	45	0
09/24	vs. Houston	3	40	13.3	21	0	7	67	9.6	28	0	4	54	13.5	26t	1
10/01	vs. Atlanta	2	38	19.0	30t	1	7	59	8.4	19	0	8	84	10.5	30	0
10/08	@ Buffalo	7	122	17.4	32	0	4	28	7.0	9	0	6	78	13.0	30	0
10/15	vs. Indianapolis	4	30	7.5	10	0	7	41	5.9	19	0	3	49	16.3	29t	1
10/19	@ New Orleans	1	5	5.0	5	0	5	45	9.0	21	0	6	90	15.0	44t	1
10/29	@ Pittsburgh	6	83	13.8	27	0	10	88	8.8	34	0	4	46	11.5	29	0
11/12	vs. San Francisco	2	20	10.0	11	0	4	12	3.0	6	0	6	104	17.3	39	0
11/19	vs. Tennessee	7	103	14.7	34	2	4	29	7.3	13	0	3	48	16.0	20	0
11/26	@ Houston	5	89	17.8	45	1	5	49	9.8	21	0	4	89	22.3	57	0
12/04	vs. Cincinnati	4	26	6.5	21	0	9	82	9.1	22t	1	1	26	26.0	26	0
12/10	@ Cleveland	4	53	13.3	16	0	11	95	8.6	23	2		INJU	JRED RESE	RVE	
12/17	vs. Baltimore	5	39	7.8	13	0	4	28	7.0	11	0		INJU	JRED RESE	RVE	
12/24	@ Tampa Bay	6	90	15.0	25	2	10	95	9.5	14	0		INJU	JRED RESE	RVE	
12/31	vs. Carolina	4	39	9.8	14	0	6	60	10.0	22	0		INJU	JRED RESE	RVE	
01/07	@ Tennessee	6	106	17.7	59t	1	10	79	7.9	17	1		ON	INACTIVE I	IST	
TOTALS	5	76	1,016	13.4	59T	8	114	963	8.4	34	4	57	787	13.8	57	3

RECEIV	ING:		TRAV	IS ETIENN	E JR.			7	ZAY JONES	5			JA	MAL AGNE	W					
DATE	OPP.	NO.	YDS	AVG	LG	TD	NO.	YDS	AVG	LG	TD	NO.	YDS	AVG	LG	TD				
09/10	@ Indianapolis	5	27	5.4	10	0	5	55	11.0	18t	1	0	0	0.0		0				
09/17	vs. Kansas City	2	2	1.0	3	0	0	0	0.0		0	1	5	5.0	5	0				
09/24	vs. Houston	4	50	12.5	18	0		ON	INACTIVE I	LIST		4	49	12.3	14	0				
10/01	vs. Atlanta	3	17	5.7	8	0		ON	INACTIVE	LIST			ON	INACTIVE I	LIST					
10/08	@ Buffalo	4	48	12.0	22	0	3	23	7.7	10	1	0	0	0.0		0				
10/15	vs. Indianapolis	3	28	9.3	13	0		ON	INACTIVE I	LIST		0	0	0.0		0				
10/19	@ New Orleans	3	24	8.0	15	0			INACTIVE			4	36	9.0	14	0				
10/29	@ Pittsburgh	3	70	23.3	56t	1		ON	INACTIVE I	LIST		0	0	0.0		0				
11/12	vs. San Francisco	2	9	4.5	5	0		ON	INACTIVE	LIST		0	0	0.0		0				
11/19	vs. Tennessee	3	7	2.3	5	0	4	20	5.0	8	0		INJU	IRED RESE	RVE					
11/26	@ Houston	4	30	7.5	12	0	1	10	10.0	10	0		INJU	IRED RESE	RVE					
12/04	vs. Cincinnati	4	34	8.5	19	0	5	78	15.6	24	0		INJL	IRED RESE	RVE					
12/10	@ Cleveland	4	37	9.3	18	0	5	29	5.8	12	0		INJL	IRED RESE	RVE					
12/17	vs. Baltimore	4	28	7.0	13	0	5	59	11.8	36	0	2	70	35.0	65t	1				
12/24	@ Tampa Bay	3	19	6.3	11	0		ON	INACTIVE	LIST	1 12 12.0 12 0									
12/31	vs. Carolina	2	16	8.0	8	0		ON	INACTIVE	LIST		2	53	26.5						
01/07	@ Tennessee	5	30	6.0	13	0	6	47	7.8	11	0		INJU	IRED RESE	RVE					
TOTALS	;	58	476	8.2	56T	1	34	321	9.4	36	2	14	225	16.1	65T	1				

RECEIV	ING:		LU	IKE FARRE	LL			D'ERI	NEST JOHN	NSON			PARKE	R WASHIN	IGTON	
DATE	OPP.	NO.	YDS	AVG	LG	TD	NO.	YDS	AVG	LG	TD	NO.	YDS	AVG	LG	TD
09/10	@ Indianapolis	0	0	0.0		0	0	0	0.0		0		ON	INACTIVE I	LIST	
09/17	vs. Kansas City	0	0	0.0		0	1	9	9.0	9	0		ON	INACTIVE I	LIST	
09/24	vs. Houston	1	4	4.0	4	0	2	6	3.0	6	0		ON	INACTIVE I	LIST	
10/01	vs. Atlanta	2	10	5.0	7	0	0	0	0.0	-	0	0	0	0.0		0
10/08	@ Buffalo	1	16	16.0	16	0	0	0	0.0		0		INJU	IRED RESE	RVE	
10/15	vs. Indianapolis	0	0	0.0		0	0	0	0.0		0		INJU	IRED RESE	RVE	
10/19	@ New Orleans	0	0	0.0		0	0	0	0.0	-	0		INJU	IRED RESE	RVE	
10/29	@ Pittsburgh	1	5	5.0	5	0	0	0	0.0		0		INJU	IRED RESE	RVE	
11/12	vs. San Francisco	0	0	0.0		0	2	28	14.0	15	0		INJU	IRED RESE	RVE	
11/19	vs. Tennessee	2	21	10.5	14	0	1	34	34.0	34	0	0	0	0.0		0
11/26	@ Houston	3	55	18.3	42	0	1	42	42.0	42	0	0	0	0.0		0
12/04	vs. Cincinnati	1	9	9.0	9	0	1	5	5.0	5	0	6	61	10.2	18	1
12/10	@ Cleveland	0	0	0.0		0	2	16	8.0	10	0	2	27	13.5	19t	1
12/17	vs. Baltimore	1	28	28.0	28	0	0	0	0.0		0	4	12	3.0	6	0
12/24	@ Tampa Bay	0	0	0.0		0	0	0	0.0		0	2	19	9.5	13	0
12/31	vs. Carolina	1	7	7.0	7	0	0	0	0.0		0	1	2	2.0	2	0
01/07	@ Tennessee	0	0	0.0		0	0	0	0.0		0	1	11	11.0	11	0
TOTALS	;	13	155	11.9	42	0	10	140	14.0	42	0	16	132	8.3	19T	2

2023 INDIVIDUAL GAME-BY-GAME STATS: RECEIVING

RECEIV	ING:			TIM JONES				EL	IJAH COO	KS			BREN	NTON STRA	ANGE	
DATE	OPP.	NO.	YDS	AVG	LG	TD	NO.	YDS	AVG	LG	TD	NO.	YDS	AVG	LG	TD
09/10	@ Indianapolis	0	0	0.0		0		ON	INACTIVE	LIST		0	0	0.0		0
09/17	vs. Kansas City	0	0	0.0		0		ON	INACTIVE	LIST		0	0	0.0		0
09/24	vs. Houston	2	11	5.5	6	0		ON	INACTIVE	LIST		2	7	3.5	4	0
10/01	vs. Atlanta	1	-1	-1.0	-1	0		ON	INACTIVE	LIST		0	0	0.0		0
10/08	@ Buffalo	0	0	0.0		0		ON	INACTIVE	LIST		0	0	0.0		0
10/15	vs. Indianapolis	0	0	0.0		0	0	0	0.0		0	2	27	13.5	17	1
10/19	@ New Orleans	2	17	8.5	13	0	0	0	0.0	-	0	0	0	0.0		0
10/29	@ Pittsburgh	0	0	0.0		0	0	0	0.0		0	0	0	0.0		0
11/12	vs. San Francisco	2	17	8.5	12	0	0	0	0.0	-	0	0	0	0.0		0
11/19	vs. Tennessee	0	0	0.0		0		ON	INACTIVE	LIST		0	0	0.0		0
11/26	@ Houston	0	0	0.0		0		ON	INACTIVE	LIST		0	0	0.0		0
12/04	vs. Cincinnati	0	0	0.0		0		ON	INACTIVE	LIST			ON	INACTIVE	LIST	
12/10	@ Cleveland	0	0	0.0		0	0	0	0.0		0		ON	INACTIVE	LIST	
12/17	vs. Baltimore	0	0	0.0		0	0	0	0.0		0		ON	INACTIVE	LIST	
12/24	@ Tampa Bay	3	32	10.7	15	0	3	38	12.7	23	0	0	0	0.0		0
12/31	vs. Carolina	0	0	0.0		0	0	0	0.0		0	1	1	1.0	1	0
01/07	@ Tennessee	1	7	7.0	7	0	0	0	0.0		0	0	0	0.0		0
TOTALS		11	83	7.5	15	0	3	38	12.7	23	0	5	35	7.0	17	1

RECEIVI	NG:		T/	ANK BIGSE	SY.	
DATE	OPP.	NO.	YDS	AVG	LG	TD
09/10	@ Indianapolis	0	0	0.0		0
09/17	vs. Kansas City	0	0	0.0		0
09/24	vs. Houston	0	0	0.0		0
10/01	vs. Atlanta	0	0	0.0		0
10/08	@ Buffalo	0	0	0.0		0
10/15	vs. Indianapolis	1	6	6.0	6	0
10/19	@ New Orleans	0	0	0.0		0
10/29	@ Pittsburgh	0	0	0.0		0
11/12	vs. San Francisco	0	0	0.0		0
11/19	vs. Tennessee	0	0	0.0		0
11/26	@ Houston	0	0	0.0		0
12/04	vs. Cincinnati	0	0	0.0		0
12/10	@ Cleveland	0	0	0.0		0
12/17	vs. Baltimore	0	0	0.0		0
12/24	@ Tampa Bay	0	0	0.0		0
12/31	vs. Carolina	0	0	0.0		0
01/07	@ Tennessee	0	0	0.0		0
TOTALS		1	6	6.0	6	0

2023 INDIVIDUAL GAME-BY-GAME STATS: DEFENSIVE

						FOYE	SADE	OLUC	KUN									DI	EVIN L	LOY	'D									RAYS	HΑ\	VN JE	NKIN	IS		
DATE	OPP.	s	A	TK	TFL	TFLY	SK	SKY	INT	FR	FF	PR	PD	s	Α	TK	TFL	TFLY	SK	SKY	INT	FR	FF	PR	PD	s	A	TK	TFL	TFLY	SH	SKY	INT	FR	FF	PR P
09/10	@ Indianapolis	8	5	13	0	0	0.0	0.0	0	0	0	1	1	1	2	3	0	0	0.0	0.0	0	1	0	0	0	5	0	5	1	3	0.0	0.0	0	0	0	0 (
09/17	vs. Kansas City	6	4	10	0	0	0.0	0.0	0	1	0	0	0	5	6	11	0	0	0.0	0.0	0	0	0	0	2	6	2	8	0	0	0.0	0.0	0	0	0	0 2
09/24	vs. Houston	8	6	14	0	0	0.0	0.0	0	0	0	0	0	2	3	5	0	0	0.0	0.0	0	0	0	0	1	6	1	7	1	3	0.0	0.0	0	0	0	0 (
10/01	vs. Atlanta	8	1	9	3	9	0.0	0.0	0	1	0	0	0					ON	INACT	IVE L	IST					2	0	2	0	0	0.0	0.0	0	0	0	0 0
10/08	@ Buffalo	4	2	6	0	0	0.0	0.0	0	0	0	1	0					ON	INACT	IVE L	IST					5	0	5	1	6	0.0	0.0	0	0	0	0 1
10/15	vs. Indianapolis	10	5	15	1	1	0.0	0.0	0	0	0	0	2	7	2	9	0	0	0.0	0.0	0	0	0	0	2	3	5	8	0	0	0.0	0.0	1	0	0	0 1
10/19	@ New Orleans	9	5	14	0	0	0.0	0.0	1	0	0	0	2	5	6	11	0	0	0.0	0.0	0	0	0	0	1	3	6	9	0	0	0.0	0.0	0	0	0	0 (
10/29	@ Pittsburgh	9	2	11	0	0	0.0	0.0	0	0	1	1	0	7	2	9	0	0	0.0	0.0	0	0	0	0	0	3	0	3	0	0	0.0	0.0	0	0	0	0 (
11/12	vs. San Francisco	6	3	9	3	11	2.0	9.0	0	0	0	2	0	7	3	10	0	0	0.0	0.0	0	0	0	0	0	3	2	5	0	0	0.0	0.0	0	0	0	0 1
11/19	vs. Tennessee	1	5	6	0	0	0.5	4.0	0	1	0	1	0	5	6	11	0	0	0.0	0.0	0	0	0	0	0	1	2	3	0	0	0.0	0.0	0	0	0	0 (
11/26	@ Houston	8	3	11	0	0	0.0	0.0	0	0	0	0	0	6	2	8	1	1	0.0	0.0	0	0	0	0	1	5	4	9	0	0	0.0	0.0	0	0	0	0 1
12/04	vs. Cincinnati	8	5	13	0	0	0.0	0.0	0	0	0	1	0	8	3	11	0	0	0.0	0.0	0	0	0	0	0	5	2	7	1	1	0.0	0.0	0	0	0	0 (
12/10	@ Cleveland	5	2	7	1	0	0.0	0.0	0	0	0	0	0	4	7	11	0	0	0.0	0.0	0	1	0	0	0	5	1	6	0	0	0.0	0.0	0	0	0	0 1
12/17	vs. Baltimore	8	2	10	0	0	0.0	0.0	0	0	0	1	0	8	3	11	0	0	0.0	0.0	0	0	0	0	0	4	2	6	1	8	1.0	0.8	1	0	0	1 1
12/24	@ Tampa Bay	7	5	12	0	0	0.0	0.0	0	0	0	1	0	3	2	5	1	2	0.0	0.0	0	0	0	0	0	3	4	7	0	0	0.0	0.0	0	0	0	0 (
12/31	vs. Carolina	3	3	6	0	0	0.0	0.0	0	0	0	1	1	3	3	6	0	0	0.0	0.0	0	0	0	0	0	0	3	3	0	0	0.0	0.0	0	0	0	0 1
01/07	@ Tennessee	3	4	7	0	0	0.0	0.0	0	0	0	0	0	4	2	6	0	0	0.0	0.0	0	0	0	1	0	7	0	7	2	2	0.0	0.0	0	0	0	0 (
TOTALS		111	62	173	8	21	2.5	13.0	1	3	1	10	6	75	52	127	2	3	0.0	0.0	0	2	0	1	7	66	34	100	7	23	1.	0.8	2	0	0	1 9

						DARI	OUS	WILL	IAM:	5								Jos	H HIN	ES-AL	LEN									TYS	ON C	CAMP	BELL				
DATE	OPP.	s	Α	TK	TFL	TFLY	SK	SKY	INT	FR	FF	PR	PD	s	Α	TK	TFL	TFLY	SK	SKY	INT	FR	FF	PR	PD	s	А	TK	TFL	TFLY	SK	SKY	INT	FR	FF	PR	PD
09/10	@ Indianapolis	1	0	1	0	0	0.0	0.0	0	0	0	0	1	7	3	10	3	6	3.0	3.0	0	0	0	2	0	6	0	6	0	0	0.0	0.0	1	0	1	0	1
09/17	vs. Kansas City	4	1	5	1	0	0.0	0.0	0	0	1	0	1	1	0	1	0	0	0.0	0.0	0	0	0	1	0	3	5	8	0	0	0.0	0.0	0	0	0	0	0
09/24	vs. Houston	1	1	2	0	0	0.0	0.0	0	0	0	0	1	0	2	2	0	0	0.0	0.0	0	0	0	3	0	2	1	3	0	0	0.0	0.0	0	0	0	0	0
10/01	vs. Atlanta	4	1	5	0	0	0.0	0.0	1	0	0	0	3	3	0	3	2	22	3.0	31.0	0	0	1	3	0	5	1	6	0	0	0.0	0.0	0	0	0	0	2
10/08	@ Buffalo	7	0	7	0	0	0.0	0.0	1	0	1	0	1	1	0	1	0	0	0.0	0.0	0	0	0	0	0	3	2	5	1	1	0.0	0.0	0	0	0	0	1
10/15	vs. Indianapolis	3	0	3	0	0	0.0	0.0	1	0	0	0	2	3	1	4	1	4	1.0	6.0	0	0	1	2	0	1	2	3	0	0	0.0	0.0	0	0	0	0	0
10/19	@ New Orleans	4	1	5	0	0	0.0	0.0	0	0	0	0	2	1	1	2	0	0	0.0	0.0	0	0	0	3	0						INA	CTIVE					
10/29	@ Pittsburgh	2	0	2	0	0	0.0	0.0	0	0	0	0	3	3	2	5	2	15	2.0	15.0	0	0	0	2	0					01	I INAC	CTIVE L	IST				
11/12	vs. San Francisco	0	0	0	0	0	0.0	0.0	0	0	0	0	1	2	1	3	0	0	0.0	0.0	0	0	0	1	0	2	1	3	0	0	0.0	0.0	0	0	0	0	0
11/19	vs. Tennessee	1	1	2	0	0	0.0	0.0	0	0	0	0	1	0	2	2	0	0	0.5	3.5	0	0	0	1	0					01	I INAC	CTIVE L	IST				
11/26	@ Houston	1	0	1	0	0	0.0	0.0	0	0	0	0	0	4	1	5	2	27	2.5	31.5	0	0	0	4	0					01	INAC	CTIVE L	IST				
12/04	vs. Cincinnati	5	2	7	1	3	0.0	0.0	0	0	0	0	0	3	4	7	1	7	1.5	9.5	1	0	0	2	1	4	2	6	0	0	0.0	0.0	0	0	0	0	0
12/10	@ Cleveland	2	0	2	0	0	0.0	0.0	1	0	0	0	3	5	0	5	2	1	0.0	0.0	0	0	0	0	0					01	INAC	CTIVE L	IST				
12/17	vs. Baltimore	3	1	4	0	0	0.0	0.0	0	0	0	0	0	2	2	4	0	0	0.0	0.0	0	0	0	2	0					01	IINAC	CTIVE L	IST				
12/24	@ Tampa Bay	4	0	4	0	0	0.0	0.0	0	0	0	0	0	1	0	1	0	0	0.0	0.0	0	0	0	1	0	4	2	6	0	0	0.0	0.0	0	0	0	0	0
12/31	vs. Carolina	1	0	1	1	4	0.0	0.0	0	0	0	0	0	5	1	6	3	21	3.0	21.0	0	0	0	4	0	7	1	8	1	4	0.0	0.0	0	0	0	0	1
01/07	@ Tennessee	1	1	2	0	0	0.0	0.0	0	0	0	0	0	2	3	5	1	6	1.0	6.0	0	0	0	2	0	5	2	7	0	0	0.0	0.0	0	0	0	0	0
TOTALS		44	9	53	3	7	0.0	0.0	4	0	2	0	19	43	23	66	17	109	17.5	126.	1	0	2	33	1	42	19	61	2	5	0.0	0.0	1	0	1	0	5

						Α	NDRI	CIS	СО									AND	REW	WING	GARD)								TR	E HER	NDO	N				
DATE	OPP.	s	Α	TK	TFL	TFLY	SK	SKY	INT	FR	FF	PR	PD	s	Α	TK	TFL	TFLY	SK	SKY	INT	FR	FF	PR	PD	s	Α	TK	TFL	TFLY	SK S	KY	INT	FR	FF	PR	PD
09/10	@ Indianapolis	7	3	10	0	0	0.0	0.0	0	0	1	0	0	0	0	0	0	0	0.0	0.0	0	0	0	0	0	0	1	1	0	0	0.0	0.0	0	0	0	1	1
09/17	vs. Kansas City	1	1	2	0	0	0.0	0.0	1	0	0	0	2	1	0	1	0	0	0.0	0.0	0	0	0	0	0	4	3	7	0	0	0.0	0.0	0	0	1	0	1
09/24	vs. Houston	4	3	7	0	0	0.0	0.0	0	0	0	0	0	1	0	1	0	0	0.0	0.0	0	0	0	0	0	0	1	1	0	0	0.0	0.0	0	0	0	0	0
10/01	vs. Atlanta	4	0	4	1	1	0.0	0.0	1	0	0	0	1	2	0	2	0	0	0.0	0.0	0	0	0	0	0	3	1	4	0	0	0.0	0.0	0	0	0	0	1
10/08	@ Buffalo	3	1	4	0	0	0.0	0.0	0	0	0	0	0	0	0	0	0	0	0.0	0.0	0	0	0	0	0	2	0	2	0	0	0.0	0.0	0	0	0	1	0
10/15	vs. Indianapolis	5	0	5	0	0	0.0	0.0	1	0	0	0	1	1	0	1	0	0	0.0	0.0	0	0	0	0	0	2	1	3	0	0	0.0	0.0	0	0	0	0	1
10/19	@ New Orleans	1	1	2	0	0	0.0	0.0	0	0	0	0	0	4	1	5	0	0	0.0	0.0	0	0	0	0	0	5	2	7	0	0	0.0	0.0	0	0	0	1	2
10/29	@ Pittsburgh					01	INAC	TIVE	IST					5	1	6	0	0	0.0	0.0	1	0	0	0	2	1	1	2	1	1	0.0	0.0	0	0	0	0	0
11/12	vs. San Francisco	2	2	4	0	0	0.0	0.0	0	0	0	0	0	2	4	6	0	0	0.0	0.0	0	0	0	0	0	3	1	4	0	0	0.0	0.0	0	0	0	0	0
11/19	vs. Tennessee	1	4	5	0	0	0.5	3.5	0	0	0	1	0	0	0	0	0	0	0.0	0.0	0	0	0	0	0	1	0	1	0	0	0.0	0.0	0	0	0	0	0
11/26	@ Houston	1	2	3	0	0	0.0	0.0	0	0	0	0	0	0	0	0	0	0	0.0	0.0	0	0	0	0	0	3	1	4	0	0	0.0	0.0	0	0	0	0	0
12/04	vs. Cincinnati	6	1	7	0	0	0.0	0.0	0	0	0	0	0	1	1	2	0	0	0.0	0.0	0	0	0	0	0	1	0	1	0	0	0.0	0.0	0	0	0	0	0
12/10	@ Cleveland	3	0	3	0	0	0.0	0.0	0	0	0	0	0	2	1	3	0	0	0.0	0.0	0	0	1	1	0					ON	INACTI	VE LI	ST				
12/17	vs. Baltimore					01	INAC	TIVE	IST					10	1	11	0	0	0.0	0.0	0	0	0	0	0	0	0	0	0	0	0.0	0.0	0	0	0	0	0
12/24	@ Tampa Bay	1	0	1	0	0	0.0	0.0	0	0	0	0	0	2	0	2	1	3	0.0	0.0	0	0	0	0	0	2	3	5	0	0	0.0	0.0	0	0	0	0	2
12/31	vs. Carolina	2	1	3	0	0	0.0	0.0	0	0	0	0	0	0	0	0	0	0	0.0	0.0	0	0	0	0	0	3	0	3	0	0	0.0	0.0	0	0	0	0	0
01/07	@ Tennessee	1	1	2	0	0	0.0	0.0	1	0	0	0	1	0	0	0	0	0	0.0	0.0	0	0	0	0	0	0	0	0	0	0	0.0	0.0	0	0	0	0	1
TOTALS		42	20	62	1	1	0.5	3.5	4	0	1	1	5	31	9	40	1	3	0.0	0.0	1	0	1	1	2	30	15	45	1	1	0.0	.0	0	0	1	3	9

2023 INDIVIDUAL GAME-BY-GAME STATS: DEFENSIVE

						TR/	AVON	WAL	(ER									MON	TARIC B	RO۱	WN								A	DAM GOTS	SIS				
DATE	OPP.	s	Α	ΤK	TFL	TFLY	SK	SKY	INT	FR	FF	PR	PD	s	Α	TK	TFL	TFLY	SK SK	/ II	NT FR	FF	PR	PD	s	Α	TK	TFL	TFLY	SK SKY	INT	FR	FF	PR	PD
09/10	@ Indianapolis	3	3	6	1	5	1.0	5.0	0	0	0	1	0	0	0	0	0	0	0.0 0.0)	0 0	0	0	0	2	0	2	1	0	0.0 0.0	0	0	0	0	1
09/17	vs. Kansas City	1	1	2	1	2	0.0	0.0	0	0	0	0	0	0	0	0	0	0	0.0 0.0)	0 0	0	0	0	2	1	3	0	0	0.0 0.0	0	0	0	1	0
09/24	vs. Houston	3	1	4	2	5	0.0	0.0	0	0	0	0	0				DII	D NOT	PLAY (NO	N-IN	IJURY)				1	0	1	1	2	0.0 0.0	0	0	0	0	0
10/01	vs. Atlanta	2	0	2	0	0	1.0	0.0	0	0	0	2	0				DII	D NOT	PLAY (NO	N-IN	IJURY)				1	0	1	0	0	0.0 0.0	0	0	0	0	0
10/08	@ Buffalo	1	0	1	0	0	0.0	0.0	0	1	0	1	0	0	0	0	0	0	0.0 0.0)	0 0	0	0	0	1	0	1	0	0	0.0 0.0	0	0	0	1	0
10/15	vs. Indianapolis	1	3	4	0	0	0.5	4.5	0	0	0	2	0	2	2	4	0	0	0.0 0.0)	0 0	0	0	0	1	1	2	0	0	0.0 0.0	0	0	0	0	0
10/19	@ New Orleans	0	1	1	0	0	0.0	0.0	0	0	0	0	0	3	1	4	0	0	0.0 0.0)	0 0	0	0	2	2	0	2	0	0	0.0 0.0	0	0	0	1	0
10/29	@ Pittsburgh	1	1	2	1	5	1.0	5.0	0	0	0	2	0	1	2	3	0	0	0.0 0.0)	0 0	0	0	0	1	0	1	0	0	0.0 0.0	0	0	0	1	0
11/12	vs. San Francisco	0	0	0	0	0	0.0	0.0	0	0	0	2	1					01	INACTIVE	LIS	Т				1	2	3	0	0	0.0 0.0	0	0	0	0	0
11/19	vs. Tennessee	1	3	4	0	0	0.5	4.0	0	0	0	1	1	4	2	6	0	0	0.0 0.0)	0 0	0	0	1	1	0	1	0	0	0.0 0.0	0	0	0	1	0
11/26	@ Houston	1	2	3	0	0	0.5	4.5	0	0	0	1	0	4	1	5	0	0	0.0 0.0)	0 0	0	0	0	1	1	2	0	0	0.0 0.0	0	0	0	0	0
12/04	vs. Cincinnati	0	4	4	0	0	0.5	2.5	0	0	0	1	0					01	INACTIVE	LIS	T				0	2	2	0	0	0.0 0.0	0	0	0	0	0
12/10	@ Cleveland	1	1	2	0	0	0.0	0.0	0	0	0	0	0	7	0	7	0	0	0.0 0.0)	0 0	0	0	1	1	0	1	0	0	0.0 0.0	0	0	0	0	0
12/17	vs. Baltimore	2	2	4	1	15	1.0	15.0	0	0	0	1	0	4	1	5	0	0	0.0 0.0)	0 0	0	0	0	1	0	1	1	3	1.0 3.0	0	0	0	2	0
12/24	@ Tampa Bay	3	2	5	1	13	1.0	13.0	0	0	0	1	0	0	0	0	0	0	0.0 0.0)	0 0	0	0	0	2	0	2	0	0	0.0 0.0	0	0	0	0	3
12/31	vs. Carolina	6	0	6	2	14	2.0	14.0	0	0	0	2	0	0	0	0	0	0	0.0 0.0)	0 0	0	0	0	0	0	0	0	0	0.0 0.0	0	0	0	0	0
01/07	@ Tennessee	1	1	2	1	10	1.0	10.0	0	0	0	2	0				DII	D NOT	PLAY (NO	N-IN	IJURY)				0	1	1	0	0	0.0 0.0	0	0	0	0	0
TOTALS		27	25	52	10	69	10.0	77. 5	0	1	0	19	2	25	9	34	0	0	0.0 0.0		0 0	0	0	4	18	8	26	3	5	1.0 3.0	0	0	0	7	4

					RO	Y RO	BERT	SON-	HAR	RIS							FC	LOR	UNSC	FAT	UKA	SI								ANTO	нос оіис	NSO	N .			
DATE	OPP.	s	A	TK	_	TFLY		SKY	INT	FR	FF	PR	PD	s	Α	TK	TFL	TFLY		SKY	INT	FR	FF	PR	PD	s	A	TK					FR	FF	PR	PD
09/10	@ Indianapolis	2	2	4	0	0	0.0	0.0	0	0	0	0	0	2	1	3	0	0	0.0	0.0	0	0	0	1	0					01	INACTIVE	IST				
09/17	vs. Kansas City	1	1	2	0	0	0.0	0.0	0	0	0	1	0	0	0	0	0	0	0.0	0.0	0	0	0	0	0					ΟΛ	INACTIVE	IST				\Box
09/24	vs. Houston	2	3	5	0	0	0.0	0.0	0	0	0	0	0	2	0	2	1	0	0.0	0.0	0	0	0	0	0					OΛ	INACTIVE	IST				
10/01	vs. Atlanta	1	1	2	0	0	0.0	0.0	0	0	0	1	0	0	1	1	0	0	0.0	0.0	0	0	0	0	0					O٨	INACTIVE	IST				
10/08	@ Buffalo	0	2	2	0	0	0.0	0.0	0	0	0	0	0	1	0	1	1	0	0.0	0.0	0	0	0	0	0	0	0	0	0	0	0.0 0.0	0	0	0	0	0
10/15	vs. Indianapolis	0	1	1	0	0	0.5	4.5	0	0	0	3	0	1	0	1	0	0	0.0	0.0	0	0	0	0	0	0	0	0	0	0	0.0 0.0	0	0	0	0	0
10/19	@ New Orleans	1	1	2	0	0	0.0	0.0	0	0	0	1	0	1	1	2	0	0	0.0	0.0	0	0	0	0	0	0	0	0	0	0	0.0 0.0	0	0	0	0	0
10/29	@ Pittsburgh	1	2	3	0	0	0.0	0.0	0	0	0	1	0	1	1	2	0	0	0.0	0.0	0	0	0	0	0	0	0	0	0	0	0.0 0.0	1	0	0	0	1
11/12	vs. San Francisco	0	1	1	0	0	0.0	0.0	0	0	0	0	0	0	1	1	0	0	0.0	0.0	0	0	0	1	1	0	0	0	0	0	0.0 0.0	0	0	0	0	0
11/19	vs. Tennessee	0	1	1	0	0	0.0	0.0	0	0	0	0	0	1	1	2	0	0	0.0	0.0	0	0	0	0	0	0	0	0	0	0	0.0 0.0	0	0	0	0	0
11/26	@ Houston	1	0	1	1	7	1.0	7.0	0	0	0	1	0	2	0	2	1	2	0.0	0.0	0	0	0	0	0	0	0	0	0	0	0.0 0.0	0	0	0	0	0
12/04	vs. Cincinnati	0	0	0	0	0	0.0	0.0	0	0	0	1	0	0	1	1	0	0	0.0	0.0	0	0	0	0	0	4	1	5	0	0	0.0 0.0	0	0	0	0	0
12/10	@ Cleveland	1	0	1	0	0	0.0	0.0	0	0	0	0	0					ON	INACT	IVE L	IST					1	1	2	0	0	1.0 4.0	0	0	1	1	1
12/17	vs. Baltimore	1	1	2	0	0	0.0	0.0	0	0	0	0	1	1	1	2	0	0	0.0	0.0	0	0	0	0	0	0	1	1	0	0	0.0 0.0	0	0	0	0	0
12/24	@ Tampa Bay	3	1	4	1	5	1.0	5.0	0	0	0	1	0	2	0	2	0	0	0.0	0.0	0	0	0	0	0	2	0	2	0	0	0.0 0.0	0	0	0	0	0
12/31	vs. Carolina	1	0	1	1	10	1.0	10.0	0	0	0	1	0	2	0	2	0	0	0.0	0.0	0	0	0	0	0	2	0	2	0	0	0.0 0.0	1	0	0	0	1
01/07	@ Tennessee	1	1	2	0	0	0.0	0.0	0	0	0	0	0	0	0	0	0	0	0.0	0.0	0	0	0	0	0	2	0	2	0	0	0.0 0.0	0	0	0	0	0
TOTALS		16	18	34	3	22	3.5	26.5	0	0	0	11	1	16	8	24	3	2	0.0	0.0	0	0	0	2	1	11	3	14	0	0	1.0 4.0	2	0	1	1	3

						K'LA	VON	CHAIS	SON									DAV	VUANE SM	1001									ANGE	LO BLAC	KSOI	N			
DATE	OPP.	s	А	TK		TFLY	SK	SKY	INT	FR	FF	PR	PD	s	Α	TK		_	SK SKY		FR	FF	PR	PD	s	A	TK	_	TFLY	SK SKY	INT		FF	PR	PD
09/10	@ Indianapolis	0	0	0	0	0	0.0	0.0	0	0	0	0	0						ACTIVE/PUI	P					0	0	0	0	0	0.0 0.0	0	1	0	0	0
09/17	vs. Kansas City	1	1	2	1	7	1.0	7.0	0	0	0	1	0						ACTIVE/PUI	Р					1	1	2	0	0	0.0 0.0	0	0	0	0	0
09/24	vs. Houston	1	0	1	0	0	0.0	0.0	0	0	0	1	0						ACTIVE/PUI	Р					0	0	0	0	0	0.0 0.0	0	0	0	0	0
10/01	vs. Atlanta	0	0	0	0	0	0.0	0.0	0	0	0	1	0						ACTIVE/PUI	P					1	1	2	0	0	0.0 0.0	0	1	0	0	0
10/08	@ Buffalo	0	1	1	0	0	0.0	0.0	0	0	0	0	0						ACTIVE/PUI	Р					0	0	0	0	0	0.0 0.0	0	0	0	0	0
10/15	vs. Indianapolis	1	0	1	1	4	1.0	4.0	0	0	0	1	0	1	1	2	0	0	0.0 0.0	0	0	0	0	0	0	0	0	0	0	0.0 0.0	0	1	0	0	0
10/19	@ New Orleans	0	0	0	0	0	0.0	0.0	0	0	0	0	0	2	0	2	0	0	1.0 6.0	0	0	1	1	0	5	1	6	2	3	0.0 0.0	0	0	0	0	0
10/29	@ Pittsburgh	1	0	1	0	0	0.0	0.0	0	0	0	1	1	1	0	1	0	0	0.0 0.0	0	0	0	1	0	0	0	0	0	0	0.0 0.0	0	0	0	0	0
11/12	vs. San Francisco	1	0	1	0	0	0.0	0.0	0	0	0	0	0	2	0	2	0	0	0.0 0.0	0	0	0	0	0					ON	INACTIVE	IST				
11/19	vs. Tennessee	0	1	1	0	0	0.0	0.0	0	0	0	0	0	0	0	0	0	0	0.0 0.0	0	0	0	0	0	0	0	0	0	0	0.0 0.0	0	0	0	0	0
11/26	@ Houston	0	0	0	0	0	0.0	0.0	0	0	0	1	0	0	0	0	0	0	0.0 0.0	0	0	0	0	0	0	1	1	0	0	0.0 0.0	0	0	0	0	0
12/04	vs. Cincinnati	2	0	2	2	7	0.0	0.0	0	0	0	1	0	0	1	1	0	0	0.0 0.0	0	0	0	0	0					ON	INACTIVE	IST				
12/10	@ Cleveland	0	0	0	0	0	0.0	0.0	0	0	0	0	0	0	0	0	0	0	0.0 0.0	0	0	0	0	0	1	1	2	0	0	0.0 0.0	0	0	0	0	0
12/17	vs. Baltimore	1	0	1	0	0	0.0	0.0	0	0	0	1	0	0	0	0	0	0	0.0 0.0	0	0	0	1	0					ON	INACTIVE	IST				
12/24	@ Tampa Bay	1	1	2	0	0	0.0	0.0	0	0	0	0	0	2	0	2	0	0	0.0 0.0	0	0	0	0	0					ON	INACTIVE	IST				
12/31	vs. Carolina	0	0	0	0	0	0.0	0.0	0	0	0	0	0	0	0	0	0	0	0.0 0.0	0	0	0	0	0					ON	INACTIVE	IST				
01/07	@ Tennessee	0	0	0	0	0	0.0	0.0	0	0	0	0	0	0	0	0	0	0	0.0 0.0	0	0	0	1	0					ON	INACTIVE	IST				
TOTALS		9	4	13	4	18	2.0	11.0	0	0	0	8	1	8	2	10	0	0	1.0 6.0	0	0	1	4	0	8	5	13	2	3	0.0 0.0	0	3	0	0	0

2023 INDIVIDUAL GAME-BY-GAME STATS: DEFENSIVE

						DAV	ON	HAMII	TON								Ţ	EREM	IIAH	LEDB	ETTE	R								GRE	GORY	JUN	IIOR				
DATE	OPP.	s	Α	TK	TFL	TFLY	SK	SKY	INT	FR	FF	PR	PD	s	A	TK	TFL	TFLY	SK	SKY	INT	FR	FF	PR	PD	s	Α	TK	TFL	TFLY	SK	SKY	INT	FR	FF	PR	PD
09/10	@ Indianapolis					IN.	IURE	D RESE	RVE					0	1	1	0	0	0.0	0.0	0	0	0	0	0	0	0	0	0	0	0.0	0.0	0	0	0	0	0
09/17	vs. Kansas City					IN.	IURE	D RESE	RVE					0	0	0	0	0	0.0	0.0	0	0	0	0	0					INJ	IURED I	RESER	₹VE				
09/24	vs. Houston					IN.	IURE	D RESE	RVE					3	1	4	0	0	0.0	0.0	0	0	0	0	0					INJ	IURED I	RESER	RVE				
10/01	vs. Atlanta					IN.	IURE	D RESE	RVE					0	0	0	0	0	0.0	0.0	0	0	0	0	0					INJ	IURED I	RESER	₹VE				
10/08	@ Buffalo					IN.	IURE	D RESE	RVE					0	0	0	0	0	0.0	0.0	0	0	0	1	0					INJ	IURED I	RESER	₹VE				
10/15	vs. Indianapolis			INJUR	ED R	ESER	/E - D	ESIGNA	ATED I	OR R	ETURI	٧		0	3	3	0	0	0.0	0.0	0	0	0	0	0					INJ	IURED I	RESER	₹VE				
10/19	@ New Orleans			INJUR	ED R	ESER	/E - D	ESIGNA	ATED I	OR R	ETURI	٧		0	3	3	0	0	0.0	0.0	0	0	0	0	0					INJ	IURED I	RESER	₹VE				
10/29	@ Pittsburgh	0	0	0	0	0	0.0	0.0	0	0	0	0	0	0	0	0	0	0	0.0	0.0	0	0	0	0	0			INJUI	RED R	ESERV	/E - DES	SIGNA	TED F	OR RE	TURN	ī	
11/12	vs. San Francisco	0	1	1	0	0	0.0	0.0	0	0	0	0	0	0	2	2	0	0	0.0	0.0	0	0	0	0	0	1	1	2	0	0	0.0	0.0	0	0	0	0	0
11/19	vs. Tennessee					01	INA	CTIVE L	IST					0	1	1	0	0	0.0	0.0	0	0	0	0	0	0	0	0	0	0	0.0	0.0	0	0	0	0	0
11/26	@ Houston					01	INA	CTIVE L	IST					0	0	0	0	0	0.0	0.0	0	0	0	0	1	0	0	0	0	0	0.0	0.0	0	0	0	0	0
12/04	vs. Cincinnati	0	1	1	0	0	0.0	0.0	0	0	0	0	0	0	1	1	0	0	0.0	0.0	0	0	0	0	0	5	1	6	2	0	0.0	0.0	0	0	0	0	1
12/10	@ Cleveland	0	0	0	0	0	0.0	0.0	0	0	0	0	0	2	2	4	1	0	0.0	0.0	0	1	0	0	0	1	2	3	0	0	0.0	0.0	0	0	0	0	0
12/17	vs. Baltimore	1	2	3	0	0	0.0	0.0	0	0	0	0	0	2	0	2	0	0	0.0	0.0	0	0	0	0	0	0	0	0	0	0	0.0	0.0	0	0	0	0	0
12/24	@ Tampa Bay	3	0	3	1	4	0.0	0.0	0	0	0	0	0	0	1	1	0	0	0.0	0.0	0	0	0	0	0					01	INACT	IVE LI	IST				
12/31	vs. Carolina	0	0	0	0	0	0.0	0.0	0	0	0	0	0	0	1	1	0	0	0.0	0.0	0	0	0	0	0	0	0	0	0	0	0.0	0.0	0	0	0	0	0
01/07	@ Tennessee	3	1	4	0	0	0.0	0.0	0	0	0	0	0	0	1	1	0	0	0.0	0.0	0	0	0	0	0	0	0	0	0	0	0.0	0.0	0	0	0	0	0
TOTALS		7	5	12	1	4	0.0	0.0	0	0	0	0	0	7	17	24	1	0	0.0	0.0	0	1	0	1	1	7	4	11	2	0	0.0	0.0	0	0	0	0	1

																												_			_		_		
						<u>C</u>	HAD MUN	<u> 1A</u>									I	YLER L	CY									BRE	NT0	N STR	ANG	E			
DATE	OPP.	S	Α	TK	TFL	TFLY	SK SKY	INT	FR	FF	PR	PD	S	Α	TK	TFL	TFLY	SK SK	Y II	NT F	R FF	PR	PD	S	A	TK	TFL	. TFL	Y SK	SKY	INT	FR	FF	PR	PD
09/10	@ Indianapolis	0	0	0	0	0	0.0 0.0	0	0	0	0	0					ON	INACTIV	LIST	Т				0	0	0	0	0	0.0	0.0	0	0	0	0	0
09/17	vs. Kansas City	0	0	0	0	0	0.0 0.0	0	0	0	0	0	0	1	1	0	0	0.0 0.	ו כ	0 (0	0	0	0	0	0	0	0	0.0	0.0	0	0	0	0	0
09/24	vs. Houston	0	2	2	0	0	0.0 0.0	0	0	0	0	0	0	0	0	0	0	0.0 0.) (0 (0	0	0	0	0	0	0	0	0.0	0.0	0	0	0	0	0
10/01	vs. Atlanta	3	4	7	0	0	0.0 0.0	0	0	0	0	2	0	0	0	0	0	0.0 0.	ו כ	0 0	0	0	0	0	0	0	0	0	0.0	0.0	0	0	0	0	0
10/08	@ Buffalo	2	1	3	0	0	0.0 0.0	0	0	0	0	0	1	0	1	0	0	0.0 0.	ו כ	0 0	0	0	0	0	0	0	0	0	0.0	0.0	0	0	0	0	0
10/15	vs. Indianapolis	0	0	0	0	0	0.0 0.0	0	0	0	0	0	0	0	0	0	0	0.0 0.) (0 0	0	0	0	0	0	0	0	0	0.0	0.0	0	0	0	0	0
10/19	@ New Orleans	0	0	0	0	0	0.0 0.0	0	0	0	0	0	1	0	1	0	0	0.0 0.) (0 (0	0	0	0	0	0	0	0	0.0	0.0	0	0	0	0	0
10/29	@ Pittsburgh	0	0	0	0	0	0.0 0.0	0	0	0	0	0					ON	INACTIV	LIS	Т				0	0	0	0	0	0.0	0.0	0	0	0	0	0
11/12	vs. San Francisco	0	0	0	0	0	0.0 0.0	0	0	0	0	0	0	3	3	0	0	0.0 0.) (0 (0	1	0	0	0	0	0	0	0.0	0.0	0	0	0	0	0
11/19	vs. Tennessee	0	0	0	0	0	0.0 0.0	0	0	0	0	0	1	1	2	0	0	0.0 0.) (0 0	0	0	0	0	0	0	0	0	0.0	0.0	0	0	0	0	0
11/26	@ Houston	0	0	0	0	0	0.0 0.0	0	0	0	0	0	0	0	0	0	0	0.0 0.) (0 (0	0	0	0	0	0	0	0	0.0	0.0	0	0	0	0	0
12/04	vs. Cincinnati	0	0	0	0	0	0.0 0.0	0	0	0	0	0	0	0	0	0	0	0.0 0.) (0 0	0	0	0					0	N INA	CTIVE I	LIST				
12/10	@ Cleveland	0	0	0	0	0	0.0 0.0	0	0	0	0	0	0	0	0	0	0	0.0 0.) (0 (0	1	1					0	N INA	CTIVE I	LIST				
12/17	vs. Baltimore	0	0	0	0	0	0.0 0.0	0	0	0	0	0	0	1	1	0	0	0.0 0.) (0 0	0	0	0					0	N INA	CTIVE I	LIST				
12/24	@ Tampa Bay	0	0	0	0	0	0.0 0.0	0	0	0	0	0	2	0	2	1	4	0.0 0.) (0 0	0	0	0	0	0	0	0	0	0.0	0.0	0	0	0	0	0
12/31	vs. Carolina	0	0	0	0	0	0.0 0.0	0	0	0	0	0	0	1	1	0	0	0.0 0.) (0 0	0	0	0	0	0	0	0	0	0.0	0.0	0	0	0	0	0
01/07	@ Tennessee	0	0	0	0	0	0.0 0.0	0	0	0	0	0	0	0	0	0	0	0.0 0.) (0 0	0	1	0	1	0	1	1	6	0.0	0.0	0	0	0	0	0
TOTALS		5	7	12	7	0	0.0 0.0	0	0	0	0	2	5	7	12	1	4	0.0 0.	0 (0 (0	3	1	1	0	1	1	6	0.0	0.0	0	0	0	0	0

						YAS	IR A	BDUL	LAH									DA	NIEL	THOR	MAS				
DATE	OPP.	s	A	TK	TFL	TFLY	SK	SKY	INT	FR	FF	PR	PD	s	A	TK	TFL	TFLY	SK	SKY	INT	FR	FF	PR	PD
09/10	@ Indianapolis	0	0	0	0	0	0.0	0.0	0	0	0	0	0	0	0	0	0	0	0.0	0.0	0	0	0	0	0
09/17	vs. Kansas City	0	0	0	0	0	0.0	0.0	0	0	0	0	0	0	0	0	0	0	0.0	0.0	0	0	0	0	0
09/24	vs. Houston	0	0	0	0	0	0.0	0.0	0	0	0	0	0	0	0	0	0	0	0.0	0.0	0	0	0	0	0
10/01	vs. Atlanta	1	0	1	0	0	0.0	0.0	0	0	0	0	0	0	0	0	0	0	0.0	0.0	0	0	0	0	0
10/08	@ Buffalo	0	0	0	0	0	0.0	0.0	0	0	0	1	0	0	0	0	0	0	0.0	0.0	0	0	0	0	0
10/15	vs. Indianapolis					ON	INAC	TIVE L	IST					0	0	0	0	0	0.0	0.0	0	0	0	0	0
10/19	@ New Orleans						INA	CTIVE						0	0	0	0	0	0.0	0.0	0	0	0	0	0
10/29	@ Pittsburgh					ON	INAC	TIVE L	IST					0	0	0	0	0	0.0	0.0	0	0	0	0	0
11/12	vs. San Francisco					ON	INAC	TIVE L	.IST					0	0	0	0	0	0.0	0.0	0	0	0	0	0
11/19	vs. Tennessee					ON	INAC	TIVE L	IST					0	0	0	0	0	0.0	0.0	0	0	0	0	0
11/26	@ Houston					ON	INAC	TIVE L	IST					0	0	0	0	0	0.0	0.0	0	0	0	0	0
12/04	vs. Cincinnati					ON	INAC	TIVE L	.IST					0	0	0	0	0	0.0	0.0	0	0	0	0	0
12/10	@ Cleveland					ON	INAC	TIVE L	IST					0	0	0	0	0	0.0	0.0	0	0	0	0	0
12/17	vs. Baltimore					ON	INAC	TIVE L	IST					0	1	1	0	0	0.0	0.0	0	0	0	0	0
12/24	@ Tampa Bay					ON	INAC	TIVE L	IST					0	0	0	0	0	0.0	0.0	0	0	0	0	0
12/31	vs. Carolina					ON	INAC	TIVE L	IST									INJ	URED	RESE	RVE				
01/07	@ Tennessee					ON	INAC	TIVE L	IST									INJ	URED	RESE	RVE				
TOTALS		1	0	1	0	0	0.0	0.0	0	0	0	1	0	0	1	1	0	0	0.0	0.0	0	0	0	0	0

2023 GAME-BY-GAME TEAM OFFENSE

			2	122 DE(LIII AD	SEASON	IACIIA	DC CAN	AE-RV-C	SAME O	EEENCE	:						
	09/10	09/17	09/24	10/01	10/08	10/15	10/19	10/29	11/12	11/19	11/26	12/04	12/10	12/17	12/24	12/31	01/07	
	@	,	,	,	@	,	@	@	,	,	@	,	@	,	@	,	@	
	IND	KC	HOU	ATL	BUF	IND	NO	PIT	SF	TEN	HOU	CIN	CLE	BAL	TB	CAR	TEN	Totals
FIRST DOWNS		10	00			4.5	40		40	0.1	00	00	00	.,			00	221
Total	20 9	18	22	16 4	29 9	17 7	18	20	12 2	24 8	22	23 9	20	16	23	16	20	336 98
Rushing	9 10	1 14	8 13	4 11	9 16	6	7 9	6 11	7	8 13	5 13	13	2 16	6 9	4 17	6 9	5 12	98 199
Passing	1	3	1	1	4	4	2	3	3	3	4	1	2	1	2	1	3	39
Penalty	- '					4										<u>'</u>		37
THIRD DOWNS	12	12	13	14	18	14	11	13	12	12	13	15	17	13	9	16	14	228
Attempts Converted	3	3	5	5	10	4	2	6	4	4	7	6	7	3	3	7	8	87
Percentage	25.0%	25.0%	38.5%	35.7%	55.6%	28.6%	18.2%	46.2%	33.3%	33.3%	53.8%	40.0%	41.2%	23.1%	33.3%	43.8%	57.1%	38.2%
FOURTH DOWNS	20.070	23.070	30.370	33.770	33.070	20.070	10.270	40.270	00.070	00.070	30.070	40.070	41.270	20.170	00.070	40.070	37.170	001270
Attempts	3	2	1	2	0	1	2	0	1	4	0	2	1	3	3	1	3	29
Converted	1	0	Ö	1	0	1	1	0	Ö	3	0	2	Ö	2	1	1	0	13
Percentage	33.3%	0.0%	0.0%	50.0%	0	100.0%		Ö	0.0%	75.0%	0	100.0%	0.0%	66.7%	-	100.0%	0.0%	44.8%
TOT. OFFENSE																		
Net Yards	342	271	404	300	474	233	330	377	221	389	445	376	293	333	305	317	362	5,772
Plays	69	64	69	64	82	62	56	65	54	69	68	68	74	61	61	62	66	1,114
Avg./Play	5.0	4.2	5.9	4.7	5.8	3.8	5.9	5.8	4.1	5.6	6.5	5.5	4.0	5.5	5.0	5.1	5.5	5.2
RUSHING																		
Net Yards	105	74	116	105	196	85	113	106	59	128	81	71	58	75	37	155	82	1,646
Rush. Att.	35	18	27	32	40	29	26	30	17	36	30	25	20	17	13	35	23	453
Avg./Att.	3.0	4.1	4.3	3.3	4.9	2.9	4.3	3.5	3.5	3.6	2.7	2.8	2.9	4.4	2.8	4.4	3.6	3.6
PASSING																		
Net Yards	237	197	288	195	278	148	217	271	162	261	364	305	235	258	268	162	280	4,126
Attempts	32	42	42	30	37	30	30	32	32	32	38	39	50	43	44	24	43	620
Completions	24	23	29	23	25	20	21	24	18	24	23	31	28	25	28	17	29	412
Intercepted	1	0	1	0	0	1	0	1	2	0	1	0	3	0	2	0	2	14
Gross Yards	241	215	288	207	315	181	217	292	190	262	364	321	257	264	305	178	280	4,377
Sacked	2.0	4.0	0.0	2.0	5.0	3.0	0.0	3.0	5.0	1.0	0.0	4.0	4.0	1.0	4.0	3.0	0.0	41.0
Yards Lost	4	18	0	12	37	33	0	21	28	1	0	16	22	6	37	16	0	251
ADVANCES	0.5	10	0.17	20		00	0.4	20	15	0.4	00	0.5	00	10	10	05	00	
Rushes	35	18	27	32	40	29	26	30	17	36	30	25	20	17	13	35	23	453
Completions	24 59	23 41	29 56	23 55	25 65	20 49	21 47	24 54	18 35	24 60	23 53	31 56	28 48	25 42	28 41	17 52	29 52	412 865
Totals Total Drives	15	11	11	10	12	14	12	11	10	9	11	11	17	10	10	11	10	195
	13	- ' '		-10	12	14	12		10		- ' '		- ' '	10	- 10		10	173
PENALTIES Number	4	2	6	3	8	5	5	6	5	4	6	7	7	6	2	1	6	83
Yards	45	10	49	25	56	25	42	72	39	29	35	, 55	40	47	20	15	40	644
FUMBLES																10		
Number	3	3	1	2	4	0	2	2	2	0	0	3	1	2	3	0	0	28
Lost	1	1	1	0	2	0	2	2	2	0	0	0	1	2	2	0	0	16
PUNTING	•		•										•					
Yards	223	243	94	160	247	203	224	131	268	103	77	203	321	148	65	140	43	2,893
Punts	5	5	2	3	5	4	5	3	5	2	2	5	7	3	1	3	1	61
Net Avg.	40.6	47.0	37.0	53.3	43.6	47.5	44.8	37.0	43.6	44.0	38.5	38.4	43.1	48.3	59.0	43.7	43.0	43.8
Gross Avg.	44.6	48.6	47.0	53.3	49.4	50.8	44.8	43.7	53.6	51.5	38.5	40.6	45.9	49.3	65.0	46.7	43.0	47.4
SCORING																		
Points	31	9	17	23	25	37	31	20	3	34	24	31	27	7	12	26	20	377
Q1	7	0	0	7	11	0	7	6	0	7	3	7	0	0	0	3	3	61
Q2	7	6	0	10	0	21	10	3	3	6	10	7	7	0	0	6	10	106
Q3	3	0	10	0	0	10	7	8	0	14	8	14	7	7	6	10	0	104
Q4	14	3	7	6	14	6	7	3	0	7	3	3	13	0	6	7	7	106
ОТ	0	0	0	0	0	0	0	0	0	0	0	0	0	0	0	0	0	0
TD Rushing	2	0	1	0	2	2	2	0	0	2	1	2	1	0	0	2	0	17
TD Passing	2	0	1	1	1	2	1	1	0	2	1	2	3	1	2	0	2	22
TD KO Returns	0	0	0	0	0	0 0	0	0	0 0	0	0	0	0	0 0	0	0	0	0
TD Punt Returns	0 0	0 0	0 0	0 0	0 0	0	0 0	0 0	U 0	0 0	0	0 0	0 0	U 0	0 0	0 0	0 0	0
TD Sp. Teams TD Def. Returns	0	0	0	1	0	0	1	0	0	0	0	0	0	0	0	0	0	2
FG Attempts	1	3	3	3	1	3	1	4	1	2	4	2	0	2	1	4	2	37
FG Made	1	3	3 1	3	1	3	1	4	1	2	3	1	0	0	0	4	2	30
Safety	0	0	0	0	0	0	0	0	0	0	0	0	0	0	0	0	0	0
2-Pt Attempts	0	0	0	0	1	0	0	1	0	0	1	0	1	0	2	0	0	6
2-Pt Made	0	0	0	0	1	0	0	1	0	0	1	0	0	0	0	0	0	3
Time of Possession	33:37	28:11	32:03	32:51	38:12	28:41	23:50	34:16	26:49	36:26	33:54	34:12	28:11	25:41	22:53	33:29	32:17	525:33

2023 GAME-BY-GAME TEAM DEFENSE

			20	23 REG	UI AR S	FASON	JAGUA	ARS GA	MF-RY-	GAME DI	FEENSE	:						
	09/10	09/17	09/24	10/01	10/08	10/15	10/19	10/29	11/12	11/19	11/26	12/04	12/10	12/17	12/24	12/31	01/07	
	@				@		@	@			@		@		@		@	
	IND	KC	HOU	ATL	BUF	IND	NO_	PIT	SF	TEN	HOU	CIN	CLE	BAL	TB	CAR	TEN	Totals
FIRST DOWNS	18	19	15	17	18	18	25	17	20	12	19	27	16	25	22	7	19	314
Total Rushing	4	7	4	6	3	4	8	4	8	4	6	8	5	14	4	2	8	99
Passing	12	12	11	11	13	14	15	12	11	6	12	17	11	9	17	5	10	198
Penalty	2	0	0	0	2	0	2	1	1	2	1	2	0	2	1	Ö	1	17
THIRD DOWNS																	-	
Attempts	12	13	15	12	12	17	18	12	12	7	13	14	18	12	19	13	11	230
Converted	2	4	9	6	5	6	3	3	4	2	6	8	4	5	10	1	6	84
Percentage	16.7%	30.8%	60.0%	50.0%	41.7%	35.3%	16.7%	25.0%	33.3%	28.6%	46.2%	57.1%	22.2%	41.7%	52.6%	7.7%	54.5%	36.5%
FOURTH DOWNS																		
Attempts	5	2	0	1	0	6	6	2	2	1	1	2	3	1	2	6	1	41
Converted	1	2	0	0	0	3	4	0	1	1	0	1	3	1	1	3	0	21
Percentage	20.0%	100.0%	0	0.0%	0	50.0%	66.7%	0.0%	50.0%	100.0%	0.0%	50.0%	100.0%	100.0%	50.0%	50.0%	0.0%	51.2%
TOT. OFFENSE																		
Net Yards	280	399	366	287	388	354	407	261	437	235	352	491	389	396	335	124	327	5,828
Plays	69	64	56	57 5.0	54	75 / 7	87	64	60	38	58	72	74 5.2	69 5.7	73	53	55	1,078
Avg./Play	4.1	6.2	6.5	5.0	7.2	4.7	4.7	4.1	7.3	6.2	6.1	6.8	5.3	5.7	4.6	2.3	5.9	5.4
RUSHING Not Yards	65	101	86	127	29	44	112	70	144	92	91	156	82	251	70	57	175	1,752
Net Yards Rush. Att.	26	22	26	22	14	17	31	18	30	19	18	31	82 28	42	36	15	26	421
Avg./Att.	2.5	4.6	3.3	5.8	2.1	2.6	3.6	3.9	4.8	4.8	5.1	5.0	2.9	6.0	1.9	3.8	6.7	4.2
PASSING																		
Net Yards	215	298	280	160	359	310	295	191	293	143	261	335	307	145	265	67	152	4,076
Attempts	39	41	30	31	40	55	55	43	28	17	36	39	45	24	35	32	27	617
Completions	24	29	20	19	27	33	33	25	20	13	26	33	26	14	26	19	17	404
Intercepted	1	1	0	2	1	3	1	2	0	0	0	1	1	1	0	1	1	16
Gross Yards	223	305	280	191	359	329	301	211	302	158	304	347	311	171	283	112	168	4,355
Sacked	4.0	1.0	0.0	4.0	0.0	3.0	1.0	3.0	2.0	2.0	4.0	2.0	1.0	3.0	2.0	6.0	2.0	40.0
Yards Lost	8	7	0	31	0	19	6	20	9	15	43	12	4	26	18	45	16	279
ADVANCES	24	22	24	22	1.6	17	21	10	20	19	10	21	28	42	36	15	26	621
Rushes	26 24	29	26 20	22 19	14 27	17 33	31 33	18 25	30 20	13	18 26	31 33	26 26	42 14	36 26	19	26 17	421 404
Completions Totals	50	51	46	41	41	50	64	43	50	32	44	64	54	56	62	34	43	825
Total Drives	14	10	11	10	12	13	14	12	11	9	10	12	17	10	11	10	10	196
PENALTIES																		
Number	4	12	8	3	11	6	3	6	7	7	7	6	8	6	6	3	5	108
Yards	35	94	75	50	109	46	34	52	90	66	49	35	75	54	44	24	29	961
FUMBLES																		
Number	2	4	0	1	2	1	1	2	0	2	0	0	2	0	0	0	1	18
Lost	2	2	0	1	1	1	0	0	0	2	0	0	2	0	0	0	0	11
PUNTING																		
Yards	208	193	173	271	258	143	169	257	141	214	192	33	412	129	101	297	144	3,335
Punts	5	4	4	5	6	3	4	6	3	4	4	1	8	3	2	6	3	71
Net Avg.	30.0 41.6	47.0 48.3	43.3 43.3	50.8 54.2	42.2 43.0	45.7 47.7	40.0 42.3	37.2 42.8	42.0 47.0	48.5 53.5	42.5 48.0	33.0 33.0	41.1 51.5	37.3 43.0	45.5 50.5	43.3 49.5	41.7 48.0	41.9 47.0
Gross Avg.	41.0	40.3	43.3	J4.Z	43.0	47.7	42.3	42.0	47.0	33.5	40.0	33.0	31.3	43.0	30.3	47.5	40.0	47.0
SCORING Points	21	17	37	7	20	20	24	10	34	14	21	34	31	23	30	0	28	371
Q1	0	0	7	0	0	3	3	0	10	0	0	0	7	3	30	0	7	43
Q2	7	7	10	0	7	3	3	3	3	0	7	14	7	7	17	0	14	109
Q3	14	7	7	7	0	0	3	7	14	7	7	7	7	0	10	0	7	104
Q4	0	3	13	0	13	14	15	0	7	7	7	10	10	13	0	0	0	112
ОТ	0	0	0	0	0	0	0	0	0	0	0	3	0	0	0	0	0	3
TD Rushing	1	0	1	0	1	1	1	0	1	0	1	3	1	1	1	0	2	15
TD Passing	1	2	2	1	2	1	1	1	3	2	2	1	3	1	2	0	2	27
TD KO Returns	0	0	1	0 0	0	0	0	0	0	0	0 0	0	0 0	0	0	0	0	1
TD Punt Returns	0 0	0 0	0 0	U 0	0 0	0 0	0 0	0 0	0 0	0 0	0	0 0	0	0 0	0 0	0 0	0 0	0
TD Sp. Teams TD Def. Returns	U 1	0	0	0	0	0	0	0	0	0	0	0	0	0	0	0	0	1
FG Attempts	0	1	3	0	0	2	4	2	2	0	2	3	1	3	3	0	0	26
FG Made	0	1	3	0	0	2	3	1	2	0	0	2	1	3	3	0	0	21
Safety	0	0	0	0	0	0	0	0	0	Ö	0	0	Ö	0	0	0	0	0
2-Pt Attempts	0	0	0	0	1	0	1	0	0	0	0	0	0	0	0	0	0	2
2-Pt Made	0	0	0	0	0	0	1	0	0	0	0	0	0	0	0	0	0	1
Time of Possession	26:23	31:49	27:57	27:09	21:48	31:19	36:10	25:44	33:11	23:34	26:06	34:03	31:49	34:19	37:07	26:31	27:43	502:42
																		

2023 THIRD DOWN EFFICIENCY

	JAGUARS STATE OF THE PROPERTY												
Date	Opponent	3rd & 1	3rd & 2	3rd & 3	3rd & 4	3rd & 5	3rd & 6	3rd & 7	3rd & 8	3rd & 9	3rd & 10+	Total	
09/10	@ Indianapolis	2/3	0 / 1	0 / 1	0/2	0 / 1	0 / 1	1/1	0/0	0/0	0/2	3 / 12	
09/17	vs. Kansas City	0/0	0 / 1	0/0	1/2	1/2	1/2	0 / 1	0/0	0/0	0/4	3 / 12	
09/24	vs. Houston	2/2	1/2	0/0	2/2	0/0	0/2	0 / 1	0 / 1	0/2	0 / 1	5 / 13	
10/01	vs. Atlanta	0 / 1	1/3	1 / 1	1 / 1	0/3	1 / 1	1 / 1	0/0	0/1	0/2	5 / 14	
10/08	@ Buffalo	2/3	0 / 1	0/0	2/3	3/3	1/1	1/1	0 / 1	0/1	1/4	10 / 18	
10/15	vs. Indianapolis	2/3	0 / 1	0/0	0/2	0/0	1 / 1	0 / 1	0/0	0/1	1/5	4 / 14	
10/19	@ New Orleans	0 / 1	0 / 1	1 / 2	0/0	0 / 1	0 / 1	1 / 1	0 / 1	0/0	0/3	2 / 11	
10/29	@ Pittsburgh	2/2	0 / 1	1 / 1	1/1	1 / 1	0/0	1/1	0/0	0/1	0/5	6 / 13	
11/12	vs. San Francisco	1/2	1 / 1	0/0	2/4	0 / 1	0/0	0 / 1	0/0	0/0	0/3	4 / 12	
11/19	vs. Tennessee	0 / 1	1/2	1 / 2	0 / 1	0 / 1	0/0	1/2	0/0	0/1	1/2	4 / 12	
11/26	@ Houston	2/2	0/0	0/0	0/0	1 / 1	1 / 1	0/2	1 / 1	0/0	2/6	7 / 13	
12/04	vs. Cincinnati	3/5	0 / 1	0 / 1	0/1	0/0	1/1	1/1	0/0	1/2	0/3	6 / 15	
12/10	@ Cleveland	1/2	2/3	1 / 1	1/2	0/0	1 / 1	0/0	0 / 1	0/1	1/6	7 / 17	
12/17	vs. Baltimore	1 / 1	1/2	0/0	1 / 1	0/0	0/3	0/0	0 / 1	0/0	0/5	3 / 13	
12/24	@ Tampa Bay	0 / 1	0/0	0 / 1	0/0	0/0	1 / 1	1 / 1	0 / 1	0/0	1/4	3/9	
12/31	vs. Carolina	2/2	0/0	0 / 1	1/2	2/6	1/2	0/0	0/0	0/1	1/2	7 / 16	
01/07	@ Tennessee	2/3	2/3	0 / 1	0/0	1 / 1	2/2	0/2	0/0	1/1	0 / 1	8 / 14	
	TOTALS	22 / 34	9 / 23	5 / 12	12 / 24	9 / 21	11 / 20	8 / 17	1 / 7	2 / 12	8 / 58	87 / 228	
		64.7%	39.1%	41.7%	50.0%	42.9%	55.0%	47.1%	14.3%	16.7%	13.8%	38.2%	

	OPPONENT													
Date	Opponent	3rd & 1	3rd & 2	3rd & 3	3rd & 4	3rd & 5	3rd & 6	3rd & 7	3rd & 8	3rd & 9	3rd & 10+	Total		
09/10	@ Indianapolis	1/2	1/2	0 / 1	0/0	0/0	0/0	0/0	0/2	0/1	0/4	2 / 12		
09/17	vs. Kansas City	0 / 1	0/0	2/2	0/0	0/0	1/2	0/2	0/0	0/0	1/6	4 / 13		
09/24	vs. Houston	4/4	2/2	1 / 1	0/0	1/2	1 / 1	0/1	0/1	0/1	0/2	9 / 15		
10/01	vs. Atlanta	0/1	0 / 1	0/0	1/1	0/0	2/2	1/1	1/1	1/3	0/2	6 / 12		
10/08	@ Buffalo	2/2	1/2	0 / 1	1 / 1	0/0	1/2	0/1	0/0	0/0	0/3	5 / 12		
10/15	vs. Indianapolis	2/3	3 / 4	0 / 1	0/0	1/2	0 / 1	0/2	0/0	0/0	0/4	6 / 17		
10/19	@ New Orleans	0/1	1/2	1 / 2	1/3	0/2	0/4	0/1	0/1	0/0	0/2	3 / 18		
10/29	@ Pittsburgh	0/0	2/4	1 / 1	0/0	0 / 1	0 / 1	0/2	0/0	0/0	0/3	3 / 12		
11/12	vs. San Francisco	0/0	1 / 1	0/2	0 / 1	0/0	1/2	0/0	1 / 1	1 / 1	0/4	4 / 12		
11/19	vs. Tennessee	0/0	0 / 1	1 / 1	0/0	0 / 1	0/0	1/4	0/0	0/0	0/0	2/7		
11/26	@ Houston	3 / 4	0/0	0/0	1/1	0/0	1/2	0/0	1/1	0/2	0/3	6 / 13		
12/04	vs. Cincinnati	3/3	1 / 1	0 / 1	2/2	1 / 1	0/0	0 / 1	0/2	0/0	1/3	8 / 14		
12/10	@ Cleveland	2/4	0/0	1 / 2	0 / 1	0 / 1	0 / 1	1/3	0/0	0/1	0/5	4 / 18		
12/17	vs. Baltimore	3/3	0/0	0/0	0/0	0 / 1	1/1	0/5	0/0	0/1	1/1	5 / 12		
12/24	@ Tampa Bay	0/0	1 / 1	0 / 1	0/0	2/3	2/3	3/3	1 / 1	1/2	0/5	10 / 19		
12/31	vs. Carolina	0/0	1/2	0/2	0/1	0 / 1	0 / 1	0/2	0/2	0/0	0/2	1 / 13		
01/07	@ Tennessee	1/1	1/1	0/0	0/0	1 / 1	2/2	1/2	0/0	0/0	0/4	6 / 11		
	TOTALS	21 / 29	15 / 24	7 / 18	6 / 11	6 / 16	12 / 25	7 / 30	4 / 12	3 / 12	3 / 53	84 / 230		
		72.4%	62.5%	38.9%	54.5%	37.5%	48.0%	23.3%	33.3%	25.0%	5.7%	36.5%		

2023 FOURTH DOWN EFFICIENCY

				JAG	UARS	OPPONENT							
Date	Opponent	4th & 1	4th & 2	4th & 3	4th & 4	4th & 5+	Total	4th & 1	4th & 2	4th & 3	4th & 4	4th & 5+	Total
09/10	at Indianapolis	0/2	1 / 1	0/0	0/0	0/0	1/3	0/3	0/0	0/0	0/1	1/1	1 / 5
09/17	Kansas City	0/0	0/0	0/0	0/0	0/2	0/2	1 / 1	1/1	0/0	0/0	0/0	2/2
09/24	Houston	0/0	0/0	0/0	0/0	0 / 1	0 / 1	0/0	0/0	0/0	0/0	0/0	0/0
10/01	Atlanta	1/2	0/0	0/0	0/0	0/0	1/2	0/0	0/0	0/1	0/0	0/0	0 / 1
10/08	at Buffalo	0/0	0/0	0/0	0/0	0/0	0/0	0/0	0/0	0/0	0/0	0/0	0/0
10/15	Indianapolis	1/1	0/0	0/0	0/0	0/0	1/1	1 / 1	1 / 1	0/0	0/0	1 / 4	3/6
10/19	at New Orleans	0 / 1	1/1	0/0	0/0	0/0	1 / 2	2/2	1/2	1/1	0/0	0 / 1	4/6
10/29	at Pittsburgh	0/0	0/0	0/0	0/0	0/0	0/0	0/0	0/1	0/0	0/0	0/1	0/2
11/12	San Francisco	0/0	0/0	0/0	0/0	0/1	0 / 1	0/0	0/0	0/0	0/0	1 / 2	1 / 2
11/19	Tennessee	2/2	0/0	0/0	1 / 1	0 / 1	3 / 4	1 / 1	0/0	0/0	0/0	0/0	1 / 1
11/26	at Houston	0/0	0/0	0/0	0/0	0/0	0/0	0 / 1	0/0	0/0	0/0	0/0	0 / 1
12/04	Cincinnati	2/2	0/0	0/0	0/0	0/0	2/2	0/0	0/0	1/2	0/0	0/0	1 / 2
12/10	at Cleveland	0/0	0/0	0 / 1	0/0	0/0	0 / 1	2/2	0/0	1/1	0/0	0/0	3/3
12/17	Baltimore	0/0	1/1	0/0	1 / 1	0/1	2/3	0/0	0/0	1/1	0/0	0/0	1 / 1
12/24	at Tampa Bay	1/1	0/0	0/0	0/0	0/2	1/3	0/0	1/2	0/0	0/0	0/0	1 / 2
12/31	Carolina	1/1	0/0	0/0	0/0	0/0	1/1	0/0	1/1	1/1	0/0	1 / 4	3/6
01/07	at Tennessee	0 / 1	0 / 1	0/0	0/0	0 / 1	0/3	0/0	0/0	0/0	0/0	0 / 1	0 / 1
	TOTALS	8 / 13	3/4	0 / 1	2/2	0/9	13 / 29	7 / 11	5/8	5 / 7	0 / 1	4 / 14	21 / 41
		61.5%	75.0%	0.0%	100.0%	0.0%	44.8%	63.6%	62.5%	71.4%	0.0%	28.6%	51.2%