



01.14.23 | 8:15 P.M. | TIAA BANK FIELD

WILD CARD







JOHN DEVER | SENIOR VICE PRESIDENT AND CHIEF COMMUNICATIONS OFFICER | DEVERJ@NFL.JAGUARS.COM
AMANDA HOLT | DIRECTOR OF COMMUNICATIONS | HOLTAF@NFL.JAGUARS.COM
DAVID WOLF | MANAGER OF PUBLIC RELATIONS | WOLFD@NFL.JAGUARS.COM
DYLAN MORTON | PUBLIC RELATIONS COORDINATOR | MORTOND@NFL.JAGUARS.COM

@JAGUARS | @JAGUARSPR | JAGUARS.COM



JACKSONVILLE JAGUARS VS. LOS ANGELES CHARGERS I JANUARY 14 I 8:15 P.M. ET



JAGUARS HOST WILD CARD WEEKEND

The Jaguars host the Chargers on Saturday, Jan. 14, in the AFC Wild Card Round. It is the Jaguars fifth home postseason game and first since they defeated the Buffalo Bills, 10-3, on Jan. 7, 2018. Jacksonville has recorded a 3-1 record in home playoff games while Head Coach Doug Pederson has served as the head coach in three home playoff games and recorded a 2-1 record. It will be the second time the Jaguars have played a home postseason game on Saturday. In their lone Saturday home postseason contest, the Jaguars defeated the Dolphins, 62-7. The Jaguars are 7-7 all-time in the postseason.

In Week 18, with the AFC South title on the line, the Jaguars defeated the Titans, 20-16. Jacksonville trailed 16-13 and with 2:51 remaining, S Rayshawn Jenkins forced a fumble on a strip-sack, which OLB Josh Allen returned 37 yards for the game-winning touchdown.

"I just think this whole journey from where we were to where we are now, to earn this opportunity to go play in the playoffs, it's special," QB Trevor Lawrence said following the game. "So, I'm just proud of the team, of the staff, just everybody, all the work that's been put in to be here. It's taken a lot of work, and it's going to take more to keep going, and we're excited for that and ready for it. But, yeah, it makes it special for sure."

The game will be broadcast on NBC with Al Michaels (play-by-play), Tony Dungy (analyst) and Kaylee Hartung (sideline reporter) on the call.

NUMBERS TO KNOW



The Jaguars scored four defensive TDs (two fumble returns and two INTs returned) in 2022, tied for the third-most in the NFL. Jacksonville is the only team in the NFL to post defensive touchdowns in both Week 17 and Week 18



The Jaguars increased their win total by six wins (from three to nine) this season, tying Detroit for the largest improvement in wins in 2022. Jacksonville's six-win increase was the highest by any team with a new head coach.

104.6

Since Week 9, QB Trevor Lawrence recorded a 104.6 passer rating, the highest mark in the league during that span. Lawrence led the Jaguars to a 7-2 record in Jacksonville's final nine games.



LB Foye Oluokun posted a league-leading 184 tackles, marking the second consecutive year he led the league in tackles. Oluokun is the first player since 2000 to lead the league in tackles in back-to-back seasons.



TE Evan Engram recorded 73 catches for 766 yards and four TDs, marking the most receptions and receiving yards by any tight end in franchise history. Engram's 766 receiving yards were the fourth-most in the NFL among all tight ends.

DYNAMIC DUO

- WR Christian Kirk (84 receptions) and WR Zay Jones (82 receptions) were the only receiving duo in the NFL to each have 80-plus receptions. It marked the first time since 2001 the Jaguars had two players with at least 80 receptions in the same season.
- Jones and Kirk combined for 16 catches for 157 yards and two TDs in Jacksonville's 38-10 victory against the Chargers in Week 3.



80 RECEPTIONS, WR DUOS, SINGLE SEASON FRANCHISE HISTORY

| PLAYERS | RECEPTIONS | YARDS |
|---|------------|-------|
| WR Christian Kirk/WR Zay Jones (2022) | 166 | 1,931 |
| WR Jimmy Smith/WR Keenan McCardell (2001) | 205 | 2,483 |
| WR Jimmy Smith/WR Keenan McCardell (2000) | 359 | 3,641 |
| WR Jimmy Smith/WR Keenan McCardell (1997) | 167 | 2,488 |
| WR Jimmy Smith/WR Keenan McCardell (1996) | 168 | 2,373 |

| 2022 REGULAR SEASON SCHEDULE | | | |
|------------------------------|--------------------------|---------------|--|
| Date | Opponent | Time/(TV) | |
| Sun. Sept. 11 | at Washington Commanders | L, 28-22 | |
| Sun. Sept. 18 | Indianapolis Colts | W, 24-0 | |
| Sun. Sept. 25 | at Los Angeles Chargers | W, 38-10 | |
| Sun. Oct. 2 | at Philadelphia Eagles | L, 29-21 | |
| Sun. Oct. 9 | Houston Texans | L, 13-6 | |
| Sun. Oct. 16 | at Indianapolis Colts | L, 34-27 | |
| Sun. Oct. 23 | New York Giants | L, 23-17 | |
| Sun. Oct. 30 | Denver Broncos | L, 21-17 | |
| Sun. Nov. 6 | Las Vegas Raiders | W, 27-20 | |
| Sun. Nov. 13 | at Kansas City Chiefs | L, 27-17 | |
| | ВУЕ | | |
| Sun. Nov. 27 | Baltimore Ravens | W, 28-27 | |
| Sun. Dec. 4 | at Detroit Lions | L, 40-14 | |
| Sun. Dec. 11 | at Tennessee Titans | W, 36-22 | |
| Sun. Dec. 18 | Dallas Cowboys | W, 40-34 (OT) | |
| Thu. Dec. 22 | at New York Jets | W, 19-3 | |
| Sun. Jan. 1 | at Houston Texans | W, 31-3 | |
| Sat. Jan 7 | Tennessee Titans | W, 20-16 | |

JAGUARS INFORMATION

WILD CARD WEEK MEDIA SCHEDULE

WEDNESDAY, JANUARY 11

11:05 a.m.: Offensive Coordinator Press Taylor, Defensive Coordinator Mike Caldwell and Special Teams Coordinator Heath Farwell available in the TV Studio

12:50 - 1:15 p.m.: Practice open to media 2:35 - 3:20 p.m.: Locker Room open to media

THURSDAY, JANUARY 12

11:45 a.m.: Head Coach Doug Pederson available in the TV Studio

1 - 1:15 p.m.: Practice open to media 2:05 - 2:50 p.m.: Locker Room open to media

FRIDAY, JANUARY 13 NO MEDIA AVAILABILITY

SATURDAY, JANUARY 14

8:15 p.m.: Kickoff vs. Los Angeles Chargers (NBC)

RRNANCAST





Al Michaels (play-by-play)



Tony Dungy (analyst)



Kaylee Hartung (sideline reporter)





Frank Frangie (play-by-play)



Jeff Lageman (analyst)



Tony Boselli (analyst)



Bucky Brooks (field analyst)





Javier Carrero (play-by-play)



Victor Cora (analyst)

STRENGTH IN NUMBERS



In Week 18, the Jaguars defeated their division rival the Tennessee Titans to claim the AFC South title in front of 70,050 fans. This was the largest crowd at a game at TIAA Bank Field since Shad Khan took over ownership of the team in 2012.

MEDIA SITE

The Jaguars media website is NFLOMG.com. For customized access to the NFLOMG site, please utilize the username "jaguarsmedia" with the password "jaguarsmedia."

JAGUARS - CHARGERS SERIES

Head Coach: Brandon Staley (since 2021 · 19-15, .559) **Stadium:** SoFi Stadium (since 2020 · 70,240)

Regular Season Series: 4-9 (.308) Home Record: 3-4 (.429) Postseason Series: 0-0 (.000) Road Record: 1-5 (.167)

| Date Sept. 25, 2022 | <u>Location</u> Los Angeles | <u>Result</u> W, 38-10 | Attendance 67.964 |
|------------------------|--------------------------------|---------------------------|----------------------|
| Oct. 25, 2020 | Los Angeles | L, 39-29 | 0* |
| Dec. 8, 2019 | Jacksonville | L, 45-10 | 57,866 |
| Nov. 12, 2017 | Jacksonville | W, 20-17 (OT) | 60,835 |
| Sept. 18, 2016 | San Diego | L, 38-14 | 52,165 |
| Nov. 29, 2015 | Jacksonville | L, 31-25 | 59,477 |
| Sept. 28, 2014 | San Diego | L, 33-14 | 56,553 |
| Oct. 20, 2013 | Jacksonville | L, 24-6 | 59,550 |
| Dec. 5, 2011 | Jacksonville | L, 38-14 | 62,743 |
| Sept. 19, 2010 | San Diego | L, 38-13 | 62,691 |
| Nov. 18, 2007 | Jacksonville | W, 24-17 | 66,732 |
| Oct. 10, 2004 | San Diego | L, 34-21 | 52,101 |
| Oct. 5, 2003 | Jacksonville | W, 27-21 | 48,954 |

^{*}Due to Covid-19 no fans were allowed to attend.

YOUNG AND HUNGRY

This Saturday, 40 players on the Jaguars' active roster can make their postseason debut. Jacksonville has 13 players that have been on an active roster for a game in the postseason. CB Darious Williams leads the Jaguars with six games played in the playoffs. Last season, Williams won Super Bowl LVI as a member of the Los Angeles Rams.

JAGUARS PLAYERS PLAYOFF EXPERIENCE

| PLAYER | GAME(S) | TEAM(S) | YEAR(S) |
|-------------------------|---------|------------------|---------------------|
| TE Dan Arnold | 1 | N.O. | 2018 |
| OL Blake Hance | 2 | CLE | 2020 |
| RB JaMycal Hasty | 3 | S.F. | 2021 |
| S Rayshawn Jenkins | 2 | LAC | 2018 |
| WR Marvin Jones Jr. | 4 | CIN (3), DET (1) | 2012-13, 2015, 2016 |
| WR Zay Jones | 2 | BUF(1), L.V. (1) | 2017, 2021 |
| DL Arden Key | 3 | S.F. | 2021 |
| WR Christian Kirk | 1 | ARI | 2021 |
| DL Corey Peters | 5 | ATL (4), ARI(1) | 2010-12, 2021 |
| DL Roy Robertson-Harris | 1 | CHI | 2018 |
| OL Brandon Scherff | 2 | WAS | 2015, 2020 |
| OL Tyler Shatley | 3 | JAX | 2017 |
| CB Darious Williams | 6 | LAR | 2018, 2020, 2021 |

JAGUARS 2022 SEASON LEADERS

| DADUAND | ZUZZ JLAJUN LLAULNJ |
|-----------------------|---|
| CATEGORY | PLAYER (STATISTIC) |
| Passing Yards | Trevor Lawrence (4,113) |
| Completions | Trevor Lawrence (387) |
| Passing Touchdowns | Trevor Lawrence (25) |
| Rushing Attempts | Travis Etienne Jr. (220) |
| Rushing Yards | Travis Etienne Jr. (1,125) |
| Rushing Touchdowns | Travis Etienne Jr. & Trevor Lawrence (5) |
| Receptions | Christian Kirk (84) |
| Receiving Yards | Christian Kirk (1,108) |
| Total Touchdowns | Christian Kirk (8) |
| Total Tackles | Foyesade Oluokun (184) |
| Sacks | Josh Allen (6.0) |
| Passes Defensed | Darious Williams (16) |
| Interceptions | A. Cisco, T. Campbell, R. Jenkins, D. Lloyd (3) |
| Forced Fumbles | Josh Allen (4) |
| Special Teams Tackles | Caleb Johnson (16) |



1ST DOWNTOWN JACKSONVILLE

1ST DOWNTOWN JACKSONVILLE

As the Jacksonville Jaguars kick off their 28th season playing in Downtown Jacksonville, the team is hard at work establishing a vision for what the next quarter century will look like in and around the sports complex. On June 3, 2021, the Jaguars, together with their affiliated real estate development entity of Iguana Investments, announced development plans for Downtown Jacksonville including The Jacksonville Shipyards, a multi-faceted project that will feature a Four Seasons Hotel and Residences, a Class A office building and improvements to the city-owned marina and public spaces. The team also unveiled a vision for a football performance center, which will be the first step in creating the "Stadium of the Future" for Jaguars fans.



JACKSONVILLE

"My goal is for Downtown Jacksonville to be the envy of cities here in the U.S. and elsewhere, and I see no reason why we can't achieve that goal," said Jaguars team Owner Shad Khan. "I am confident we have the local leadership, spirit and commitment to revitalize Downtown Jacksonville in a manner that will make the world take notice while also serving the needs of the community and the people who make Jacksonville their home."

To learn more about the status of each of these projects, visit www.1stdowntownjax.com. 1st DownTown Jacksonville is an all-encompassing initiative that captures the Jaguars' commitment to Downtown development, establishes a destination for up-to-date information about the Jaguars' plans and offers everyone the opportunity to personally get involved in the effort.

THE SHIPYARDS

For over a century, the Jacksonville Shipyards located across the street from TIAA Bank Field bustled with activity as an economic port of call. Today, the Shipyards stand empty, but Shad Khan's vision looks to deliver a Downtown experience that blends urban design with entertainment. A modernized marina, a landmark five-star hotel and residences and a six-story office building will create hundreds of new jobs and generate vital tourism revenue.

On October 12, 2021, the Jacksonville City Council approved legislation for the Shipyards, which includes private investment of more than \$300 million dollars. On June 10, 2022, Iguana Investments closed on the final property purchase via the Downtown Investment Authority. The Jaguars and Iguana Investments began subsurface preparations earlier this summer with an anticipated completion in 2026.

mpletion in 2026.



MILLER ELECTRIC CENTER

On August 24, 2021, the Jacksonville City Council approved legislation for an all-new Sports Performance Center, and the Jaguars broke ground on the new facility in January 2022. A 50/50 public-private partnership between the Jaguars and the City of Jacksonville, the \$120 million facility is a state of the art 125,000 square-foot space that will house all of the team's football staff and football operations including locker rooms, training and medical facilities, office space and a draft room. It will include two full-size grass practice fields as well as one indoor field along with shaded public viewing stands, concession areas and a team store. On June 13, 2022, the team announced a multi-year naming rights partnership with Miller Electric Company, an electrical contractor headquartered in Jacksonville. The Miller Electric Center is scheduled to open next summer ahead of the 2023 season.



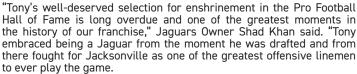


PRO FOOTBALL HALL OF FAME


TONY BOSELLI: PRO FOOTBALL HALL OF FAME


On Feb. 10, 2022, former Jaguars All-Pro left tackle Tony Boselli, the franchise's first-ever draft selection in 1995, cemented his place in NFL history as the Jaguars' first ever member of the Pro Football Hall of Fame. Boselli was officially enshrined in the Pro Football Hall of Fame and received his gold jacket in Canton with the rest of the 2022 Pro Football Hall of Fame class on Aug. 6, 2022. "There is nothing more important. There is nothing more powerful. The support and love of my family, in all of its forms and throughout my 50 years, is why I am here today. As the first Jacksonville Jaguar to be welcomed as a member of the Pro Football Hall of Fame. It is a profound honor, and I thank the Hall for the privilege, and I thank you for allowing me to be your teammates," Boselli said.





"Tony has also represented the Jaguars with class since the day he arrived. Beyond his exceptional on-field performance, since retirement he has been an integral member of the Jaguars family while calling Jacksonville home for more than 25 years. No one understands, defends, supports or loves the Jaguars and Duval like Tony Boselli. I think I speak for everyone when I say congratulations, Tony. Gold looks good on you."





Boselli was the second overall pick in the 1995 NFL Draft and the first-ever draft selection by the Jaguars. A five-time Pro Bowl selection (1996-2000) and three-time All-Pro (1997-99), he started 90 of 91 career games as well as six playoff games from 1995-2001. Boselli led the way for Jaguars all-time leading rusher RB Fred Taylor to post nearly 3,500 yards and 32 TDs in the four seasons during which he blocked for Taylor. In addition to clearing the way for Taylor, he protected Jaguars all-time leading passer QB Mark Brunell.

Boselli serves as a game day radio analyst and frequent contributor to Jaguars.com while also serving as the lead analyst for Thursday Night Football on Westwood One.

"You don't get here by yourself," Boselli said. "There's a bunch of people in my life that helped me get to this point. Part of it's the guys I played with in Jacksonville, the coaches I've had. To be able to represent that organization – since I got drafted there as the first pick in 1995 and now going into the Hall of Fame – is something I'm proud of," Boselli said. "I take it seriously, representing the organization, and it's something I love."







HC DOUG PEDERSON & GM TRENT BAALKE



DOUG PEDERSON HEAD COACH

The Jacksonville Jaguars hired two-time Super Bowl champion and former NFL QB Doug Pederson as head coach on Feb. 3, 2022.

Pederson, 54, joins the Jaguars after most recently spending five seasons as the head coach (2016-20) of the Philadelphia Eagles, compiling a 46-39-1 record during the regular season and postseason. During his time in Philadelphia, the Eagles made the postseason in three consecutive seasons (2017-19) and won two NFC East titles (2017 and 2019). In 2017, Pederson led the Eagles to their first-ever Super Bowl Championship in Super Bowl LII with a 41-33 victory against the Patriots.

Pederson was key in the development of QB Carson Wentz, who threw for 16,811 yards and 113 TDs from 2016-20. Wentz established several single-season franchise records during his time in Philadelphia, including in completions (388 in 2019), completion percentage (69,6 pct. in 2018), passing yards (4,039 in 2019) and passing touchdowns (33 in 2017) under Pederson's tutelage. In 2020, Wentz threw for 2,620 yards and 16 TDs while rookie QB Jalen Hurts threw for 1,061 yards and six TDs. The Eagles posted the NFL's third-most sacks (49) with Pro Bowl DE Brandon Graham leading the team with 8.0 sacks.

In 2019, the Eagles claimed their second NFC East division title in Pederson's tenure. Philadelphia made their third straight playoff appearance, posting four consecutive wins against divisional opponents to close the season.

In 2018, the Eagles offense ranked fifth in completions (422), eighth in passing yards (4,524) and eighth in passing yards per game (282.8) while Pederson's defense ranked seventh in rushing defense (1,551), tied for eighth in sacks (44), eighth in first downs allowed (308) and ninth in touchdowns allowed (37).

Pederson directed a historic campaign in 2017, as Philadelphia finished the regular season with a franchise-record-tying 13 wins, earned an NFC East title and the No. 1 seed in the NFC and delivered the first Super Bowl championship in Eagles history. Pederson became the eighth head coach in NFL history to win the Super Bowl in his first two seasons with a team and seventh to win the Super Bowl in his first playoff appearance. In 2017, Wentz earned Associated Press Second-Team All-Pro and Pro Bowl honors. From Weeks 1-14 – prior to suffering a season-ending injury – the second-year signal caller led the league in passing TDs (33), had the fourth-highest passer rating (101.9) and threw for the NFL's 10th-most passing yards (3,296).

As a first-year head coach in 2016, the Eagles finished with a 7-9 record while Wentz set Eagles rookie records in passing yards (3,782), completions (379) and passing touchdowns (16). The defense ranked tied for fifth in rushing TDs allowed (10), sixth in first downs allowed (300), tied for ninth in interceptions (16), 10th in passes defensed (77) and 11th in opposing QB passer rating (85.7). Prior to arriving in Philadelphia, Pederson served as the offensive coordinator of the Kansas City Chiefs from 2013-15, helping the team post a 31-17 regular season record over three seasons.

Before joining Kansas City, Pederson coached the quarterbacks in Philadelphia from 2011-12. In his first year in that role, Pederson saw Michael Vick become the second quarterback in NFL history to top the 3,000-yard passing and 500-yard rushing plateaus in consecutive seasons.

A 12-year NFL veteran, Pederson played quarterback for the Green Bay Packers, Miami Dolphins, Philadelphia Eagles and Cleveland Browns after originally being drafted by the Carolina Panthers in the 1995 expansion draft.

The Bellingham, Wash. native attended Northeast Louisiana (now Louisiana Monroe), where he was a three-year starter at quarterback. He finished his career with 6,445 yards and 33 touchdowns on 571-of-1,032 passing.

Pederson and his wife Jeannie, have three sons, Drew, Josh and Joel.

TRENT BAALKE

GENERAL MANAGER



Trent Baalke was hired as the Jaguars general manager on Jan. 21, 2021.

He originally joined the Jaguars in February 2020 as the team's director of player personnel before being named the interim general manager on Nov. 29, 2020.

In his first draft as general manager in Jacksonville, Baalke and the Jaguars selected QB Trevor Lawrence with the first overall selection of the 2021 draft. With the pick, Lawrence became both Baalke and Jacksonville's first-ever number one overall selection. The Clemson product set rookie franchise records in both completions (359) and passing yards (3,641) in his inaugural season with the Jaguars. Lawrence's 359 completions were also second in team history among all passers. Second-round selection CB Tyson Campbell finished his rookie season with 10 passes defensed, good for fifth all-time among rookies in franchise history. Seven of Baalke's nine 2021 draft selections saw playing time during the 2021 season.

Prior to arriving in Jacksonville, Baalke spent 12 seasons with the San Francisco 49ers, rising from the ranks of western region scout (2005-07) to director of player personnel (2008-09) to vice president of player personnel (2010) to general manager (2011-16). He was named Executive of the Year following the 2011 season by the Pro Football Writers of America and Pro Football Weekly after transforming a 6-10 team into a 13-3 team in his first season as general manager with San Francisco.

During Baalke's tenure in the Bay Area, the 49ers appeared in three consecutive NFC Championship games (2011-13) and Super Bowl XLVII, while tallying a 5-3 postseason record. After Baalke began overseeing all player acquisitions in 2010, six acquired players accounted for nine All-Pro selections while eight of those players earned Pro Bowl honors. Overall, the 49ers produced 24 All-Pro selections and 35 Pro Bowl nods from 2010-16.

He spent four years with the Washington Football Team's scouting staff where he served as the college scouting coordinator in his final season. From 2001-03, he served as Washington's national scout. Baalke started his NFL career as a personnel scout with the New York Jets from 1998-2000.

Prior to his NFL career, Baalke worked as a defensive line and strength and conditioning coach at South Dakota State from 1990-95 before working as the athletic director at Shanley High School in Fargo, N.D. in 1996 and 1997. He began his coaching career as a graduate assistant at North Dakota State in 1989 helping the team finish with a 14-0 record and Division II National Championship.

The Rosendale, Wis. native earned a bachelor's degree in health and physical education at Bemidji State (Minn.) where he played outside linebacker and was an All-Northern Sun Conference and All-Midwest Region honoree. He and his wife, Beth, have two daughters, Katy and Cassie.



ASSISTANT COACHES



Press Taylor - Offensive Coordinator NFL Experience: 10 | Jaquars Experience: 1

Last Position: Senior Offensive Assistant (Indianapolis Colts)

Press Taylor is in his first season as the offensive coordinator for the Jacksonville Jaguars in 2022. He spent the 2021 season as a senior offensive assistant with the Colts after spending eight seasons (2013-20) in a variety of roles with the Eagles. Taylor spent the 2013-20 seasons on Philadelphia's coaching staff, including five seasons with Jaguars Head Coach Doug Pederson from 2016-20. Prior to joining Philadelphia, Taylor served as a graduate assistant/quarterbacks coach for two seasons (2011-12) at Tulsa, where he helped the Golden Hurricane win the 2012 Conference USA Championship and Liberty Bowl title after finishing with a 10-3 record.



Mike Caldwell - Defensive Coordinator NFL Experience: 15 | Jaquars Experience: 1 Last Position: Inside Linebackers Coach (Tampa Bay Buccaneers)

Mike Caldwell enters his first season as the defensive coordinator for the Jaguars in 2022. Caldwell spent the last three seasons (2019-21) as the Buccaneers inside linebackers coach. During that span, the Buccaneers led the NFL in rushing defense (82.5 yards per game allowed) and defensive rushing average (3.72 yards per carry), produced the NFL's third most takeaways (82). An 11-year NFL veteran, Caldwell played with the Cleveland Browns (1993-95), Baltimore Ravens (1996), Arizona Cardinals (1997), Philadelphia Eagles (1998-2001), Chicago Bears (2002) and Carolina Panthers (2003). He attended Middle Tennessee State University, where his collegiate career earned him a spot in the Football Hall of Fame at MTSU.



Heath Farwell - Special Teams Coordinator NFL Experience: 7 | Jaguars Experience: 1 Last Position: Special Teams Coordinator (Buffalo Bills)

for seventh-longest in the NFL last season).

Heath Farwell enters his first season with the Jaguars as the team's special teams coordinator. Farwell spent the last three seasons (2019-21) as the Bills special teams coordinator after stops with the Panthers and Seahawks. Farwell brings six years of NFL coaching experience and 10 years as an NFL linebacker, playing for the Minnesota Vikings (2005-10) and Seattle Seahawks (2011-14). He served as the Seahawks special teams captain and won Super Bowl XLVIII during the 2013-14 season, In 2021, Farwell coached K Tyler Bass, who made 28-of-32 field goal attempts, including a 57-yard field goal (tied

ASSISTANT COACHES



Richard Angulo Tight Ends Coach



Andrew Breiner Assistant Quarterbacks Coach



Henry Burris Offensive Quality Control Coach



Jim Bob Cooter Passing Game Coordinator



Chris Jackson Wide Receivers Coach



Mike McCoy Quarterbacks Coach



Bernie Parmalee Running Backs Coach



Phil Rauscher Offensive Line Coach



Tyler Tettleton Assistant Running Backs Coach



Todd Washington Assistant Offensive Line Coach



Nick Williams Offensive Quality Control Coach



Brentson Buckner Defensive Line Coach Defensive Quality Inside Linebackers



Sean Cullina Control Coach



Tony Gilbert Coach



Cody Grimm Safeties Coach



Tee Mitchell Defensive Quality Control Coach



Patrick Reilly Control Coach



Rory Segrest Defensive Quality Assistant Defensive Line Coach



Luke Thompson **Assistant Special** Teams Coach



Bill Shuev Outside Linebackers Coach



Bob Sutton Senior Defensive Assistant



Deshea Townsend Passing Game Coordinator/ Cornerbacks Coach



FROM PLAYERS TO COACHES

The Jaguars coaching staff consists of 12 former NFL players, including Head Coach Doug Pederson. Seven members of the staff have won Super Bowls and eight coaches have previously coached with Pederson.



Doug Pederson

Current Title: Head Coach Playing Position: Quarterback College: Louisiana Monroe Teams: G.B., MIA, PHI, CLE



MIKE CALDWELL

Current Title: Defensive Coord. Playing Position: Linebacker College: Middle Tennessee State Teams: CLE, BAL, ARI, CHI, CAR



HEATH FARWELL

Current Title: Special Teams Coord. Plaiyng Position: Linebacker College: San Jose State/San Diego State Teams: MIN. SEA



MIKE McCoy

Curent Title: Quarterbacks Coach Playing Position: Quarterback College: Long Beach State/Utah Teams: DEN, ĞB, S.F., PHI



CHRIS JACKSON

Current Title: Wide Receivers Coach Current Title: Tight Ends Coach Playing Position: Wide Receiver **College:** Orange Coast/Washington State Teams: TEN, GB



RICHARD ANGULO

Playing Position: Tight End College: Western New Mexico Teams: STL, MIN, JAX




BERNIE PARMALEE

Current Title: Running Backs Coach Position: Running Back College: Ball State Teams: MIA, NYJ



TODD WASHINGTON

Title: Offensive Line Coach Position: Guard/Center College: Virginia Tech Teams: TB, HOU



Brentson Buckner

Title: Defensive Line Coach **Position:** Defensive Tackle College: Clemson Teams: PIT, CIN, S.F., CAR



Tony Gilbert

Title: Linebackers Coach Position: Linebacker College: Georgia Teams: JAX, ATL



CODY GRIMM

Title: Safeties Coach Position: Safety College: Virginia Tech

Teams: TB



DESHEA TOWNSEND

Title: Passing Game Coordinator/ Cornerbacks Coach

Position: Cornerback College: Alabama Teams: PIT, IND

JAGUARS NOTES

TOP OF HIS CLASS

QB Trevor Lawrence has completed 746 passes since entering the NFL, the most among all quarterbacks from the 2021 draft class.

CAREER COMPLETIONS, 2021 DRAFT CLASS

| RK. | PLAYER (TEAM) | COMPLETIONS |
|-----|--------------------------|-------------|
| 1. | QB Trevor Lawrence (JAX) | 746 |
| 2. | QB Mac Jones (N.E.) | 640 |
| 3. | QB Davis Mills (HOU) | 555 |
| 4. | QB Justin Fields (CHI) | 351 |
| 5. | QB Zach Wilson (NYJ) | 345 |

Lawrence's 7,754 passing yards are the most among all quarterbacks from the 2021 draft class.

CAREER PASSING YARDS, 2021 DRAFT CLASS

| RK. | PLAYER (TEAM) | PASS YARDS |
|-----|--------------------------|------------|
| 1. | QB Trevor Lawrence (JAX) | 7,754 |
| 2. | QB Mac Jones (N.E.) | 6,798 |
| 3. | QB Davis Mills (HOU) | 5,782 |
| 4. | QB Justin Fields (CHI) | 4,112 |
| 5. | QB Zach Wilson (NYJ) | 4,022 |

Lawrence has rushed for 625 yards since entering the NFL in 2021, the second-most among all quarterbacks from the 2021 draft class.

CAREER RUSHING YARDS, QUARTERBACKS, 2021 DRAFT CLASS

| RK. | PLAYER (TEAM) | ATTEMPTS | RUSH YDS |
|-----|--------------------------|----------|----------|
| 1. | QB Justin Fields (CHI) | 232 | 1,563 |
| 2. | QB Trevor Lawrence (JAX) | 135 | 625 |
| 3. | QB Zach Wilson (NYJ) | 57 | 287 |
| 4. | QB Trey Lance (S.F.) | 54 | 235 |
| 5. | QB Mac Jones (N.E.) | 91 | 231 |

QB Trevor Lawrence has thrown 37 touchdowns since the beginning of his NFL career. He currently leads all quarterbacks in the 2021 draft class for passing touchdowns.

| RK. | PLAYER | PASSING TDS |
|-----|--------------------------|-------------|
| 1. | QB Trevor Lawrence (JAX) | 37 |
| 2. | QB Mac Jones (N.E.) | 36 |
| 3. | QB Davis Mills (HOU) | 33 |
| 4. | QB Justin Fields (CHI) | 24 |
| 5. | QB Zach Wilson (NYJ) | 15 |

44 77 NOTE THE QUOTE: TREVOR LAWRENCE

"He just kind of handles his business the way he does and prepares the same, studies the same, and I think what you're seeing is just him learning from mistakes that were made previously in the season, opportunities that we've missed, and he's just capitalizing that. That's a good player that's just taking correction and coaching and understanding what we're asking him to do. Just being better as a player."

- Head Coach Doug Pederson

"I judge a man by how he comes to work every day and the things that he is able to do for his team, whether he's battling through injury or that he's going through something at home, whether he had a poor game last game, or whether he was written off last year. That's kind of how I view who a man is, and Trevor Lawrence has proved to me, if not anyone that he is here, and he's here to stay."

- WR Zay Jones

A MONTH TO REMEMBER

QB Trevor Lawrence had a single game best 129.8 passer rating to close out the Jaguars slate of games in November. His 108.2 passer rating in the months of November through December was the highest in the NFL.

PASSER RATING, NOV.-DEC. (Min. 150 attempts), NFL

| RK. | PLAYER | PASSER RATING |
|---------------------------------------|---------------------------|---------------|
| 1. | QB Trevor Lawrence (JAX) | 108.2 |
| 2. | QB Jalen Hurts (PHI) | 104.1 |
| QB Jared Goff (DET) | | 102.9 |
| 4. | QB Joe Burrow (CIN) | 102.6 |
| 5. | QB Patrick Mahomes (K.C.) | 101.5 |

Lawrence's 69.7 completion percentage in the months of November and December was the third-highest in the NFL. Lawrence only threw one interception in these two months.

COMPLETION PERCENTAGE, NOV.-DEC., NFL

| RK. | PLAYER | COMPLETION % |
|-----|--------------------------|--------------|
| 1. | QB Justin Herbert (LAC) | 69.9 |
| 2. | QB Dak Prescott (DAL) | 69.8 |
| 3. | QB Trevor Lawrence (JAX) | 69.7 |
| 4. | QB Geno Smith (SEA) | 68.8 |
| 5. | QB Joe Burrow (CIN) | 68.7 |

THROUGH THE AIR AND ON THE GROUND

QB Trevor Lawrence has thrown 25 TDs and rushed for five TDs this season. He is one of five four players in the NFL this season with at least 20 passing TDs and five rushing TDs.

PLAYERS WITH AT LEAST 20 PASSING TDS & FIVE RUSHING TDS, NFL, 2022

| PLAYER | PASSING TDS | RUSHING TDS |
|--------------------------|-------------|-------------|
| QB Trevor Lawrence (JAX) | 25 | 5 |
| QB Josh Allen (BUF) | 35 | 7 |
| QB Jalen Hurts (PHI) | 22 | 13 |
| QB Joe Burrow (CIN) | 35 | 5 |

RUSHING TDS, SINGLE SEASON, FRANCHISE HISTORY

| PLAYER | PASSING TDS | RUSHING TDS |
|---------------------------|-------------|-------------|
| QB David Garrard (2010) | 23 | 5 |
| QB Trevor Lawrence (2022) | 25 | 5 |
| QB Mark Brunell (1995) | 15 | 4 |

DUVAL WALL

The Jaguars offensive line gave up zero sacks in a game six times this season. Jacksonville surrendered 28 sacks through 17 games. Jaguars quarterbacks were sacked on just 4.49 percent of their dropbacks this year, the fourth lowest mark in the NFL.

SACK PERCENTAGE, NFL, 2022

| RK. | TEAM | SACK PERCENTAGE |
|-----|--------------|-----------------|
| 1. | Tampa | 2.85 |
| 2. | Kansas City | 3.84 |
| 3. | Detroit | 3.92 |
| 4. | Jacksonville | 4.49 |
| 5. | Dallas | 4.63 |



JAGUARS NOTES

HOW GOOD IS THAT?

In Weeks 9 through 18, QB Trevor Lawrence was at or near the top in several passing categories.

With a QB rating of **104.6**, Lawrence had the best rating of any quarterback in the NFL in Weeks 9 through 18. His eight games with a QB. through 18. His eight games with a QB rating of at least 100.0 this season is a franchise record.

Lawrence's **69.7** completion percentage is second in the NFL for Weeks 9 through 18. He completed at least 70 percent of his passes in five of his last nine games.

15

In his last nine games, Lawrence threw 15 touchdown passes including a single game career-high four in week 15 against Dallas.

In Weeks 9 through 18, Lawrence threw just two interceptions to 15 passing touchdowns, which is third in the NFL in interception percentage (0.7%).



RUNNING FREETIENE

RB Travis Etienne Jr. reached 1,000 rushing yards in Week 16 against the Jets. He became the fourth running back in franchise history to record at least 1,000 rushing yards in his first 15 career games. Through a player's first 17 games, Etienne's 1,125 yards is the fourthmost in franchise history.

RUSHING YARDS, FIRST 17 GAMES FRANCHISE HISTORY

| RK. | PLAYER | YEAR | YARDS |
|-----|-----------------------|---------|-------|
| 1. | RB Fred Taylor | 1998-99 | 1,324 |
| 2. | RB Leonard Fournette | 2017-18 | 1,259 |
| 3. | RB James Robinson | 2020-21 | 1,230 |
| 4. | RB Travis Etienne Jr. | 2022 | 1,125 |
| 5. | RB Maurice Jones-Drew | 2006-07 | 973 |

TE Evan Engram caught 73 passes for 766 yards and four TDs this season. With his Week 17 16-yard reception at the Texans, Engram set a new franchise record for receiving yards by a tight end. Engram's 73 receptions are third and his 766 yards are the fourth-most among tight ends in the NFL this season.

RECEPTIONS, TIGHT ENDS, NFL, 2022

| RK. | PLAYER (TEAM) | RECEPTIONS | YARDS |
|-----|-----------------------------|------------|-------|
| 1. | TE Travis Kelce (K.C.) | 110 | 1,338 |
| 2. | TE T.J. Hockenson (DET/MIN) | 86 | 914 |
| 3. | TE Evan Engram (JAX) | 73 | 766 |
| | TE Mark Andrews (BAL) | 73 | 847 |
| 5. | TE Tyler Higbee (LAR) | 72 | 620 |

RECEIVING YARDS BY TIGHT ENDS, SEASON, FRANCHISE HISTORY

| RK. | PLAYER (YEAR) | RECEPTIONS | YARDS |
|-----|--------------------------|------------|-------|
| 1. | TE Evan Engram (2022) | 73 | 766 |
| 2. | TE Kyle Brady (2000) | 64 | 729 |
| 3. | TE Marcedes Lewis (2010) | 58 | 700 |
| 4. | TE Pete Mitchell (1996) | 52 | 575 |
| 5. | TE Marcedes Lewis (2012) | 52 | 540 |

44 77 NOTE THE QUOTE: EVAN ENGRAM

"He's been awesome. The whole season, honestly. We've talked a lot about it, he's one of my favorite teammates, just the way he prepares, the way he works. I don't think there's a guy who practices harder than Evan. He works super hard, and to see that pay off finally in the stats. Obviously, there's a lot that he does that kind of goes unnoticed. I think he's had a great year.'

- QB Trevor Lawrence

TREMENDOUS TRIO



WR Zay Jones (82), WR Christian Kirk (84) and TE Evan Engram (73) each caught 70-plus passes this season. The Jaguars are one of only two teams in the NFL to have three players with 70-or-more receptions this season. This is the first time in franchise history that three players have had 70+ receptions in a season.

The Jaguars led the NFL with 95 passes defensed this season. Jacksonville recorded at least five passes defensed in 12 of 17 contests this season.

PASSES DEFENSED NFL, 2022

| RK. | TEAM | PASSES DEFENSED |
|-----|----------------------|-----------------|
| 1. | Jacksonville Jaguars | 95 |
| 2. | Buffalo Bills | 90 |
| 3. | Minnesota Vikings | 87 |
| 4. | Cleveland Browns | 85 |
| | Kansas City Chiefs | 85 |
| 6. | Philadelphia Eagles | 84 |
| 7. | Pittsburgh Steelers | 82 |
| 8. | Seattle Seahawks | 81 |
| | | |



JAGUARS NOTES

DYNAMIC DUO

Jaguars cornerbacks Darious Williams (16) and Tyson Campbell (15) both set new career highs in passes defensed this season. Both also rank in the top six in the NFL this season in passes defensed.

PASSES DEFENSED NFL, 2022

| RK. | PLAYER (TEAM) | PASSES DEFENSED |
|-----|-----------------------------|-----------------|
| 1. | CB Sauce Gardner (NYJ) | 20 |
| 2. | CB Jalen Ramsey (LAR) | 18 |
| 3. | CB James Bradberry (PHI) | 17 |
| 4. | CB Darious Williams (JAX) | 16 |
| | CB Tariq Woolen (SEA) | 16 |
| 6. | CB Tyson Campbell (JAX) | 15 |
| | CB Patrick Peterson (MIN) | 15 |
| | CB Cameron Sutton (PIT) | 15 |
| | CB Michael Davis (LAC) | 15 |
| | CB Martin Emerson Jr. (CLE) | 15 |
| | CB Denzel Ward (CLE) | 15 |

KEEP IT 100



LB Foye Oluokun (184 tackles), S Rayshawn Jenkins (116 tackles) and LB Devin Lloyd (115 tackles) all surpassed the 100 tackles mark this season. The Jaguars are one of two teams in the NFL with three players that had at least 110 tackles this season. Both Jenkins and Lloyd reached 100 total tackles for the first time in their career.

FOYELICIOUS

LB Foye Oluokun posted a team high 128 solo tackles this season. In four consecutive games against Baltimore, Tennessee, Detroit and Dallas, he produced double-digit solo tackle efforts. He led the NFL in both solo tackles (128) and total tackles (184).

SOLO TACKLES NFL, 2022

| RK. | PLAYER (TEAM) | SOLO TACKLES | TOTAL TACKLES |
|-----|-------------------------|--------------|---------------|
| 1. | LB Foye Oluokun (JAX) | 128 | 184 |
| 2. | LB Nick Bolton (K.C.) | 108 | 180 |
| 3. | Roquan Smith (CHI, BAL) | 103 | 169 |
| 4. | LB Jordyn Brooks (SEA) | 103 | 161 |
| 5. | LB Zaire Franklin (IND) | 102 | 167 |

Oluokun's 18 total tackles in Week 12 against Baltimore and S Rayshawn Jenkins' 18 total tackles in Week 15 against Dallas are tied for the third most in a single game in the NFL this season. This is the most in franchise history in a single game since 2015.

TACKLES IN A SINGLE GAME, NFL, 2022

| RK. | PLAYER | SOLO TACKLES | TACKLES |
|-----|----------------------------|--------------|---------|
| 1. | LB Alex Singleton (DEN) | 19 | 21 |
| 2. | LB Alex Singleton (DEN) | 13 | 20 |
| 3. | S Rayshawn Jenkins (JAX) | 9 | 18 |
| | LB Foye Oluokun (JAX) | 13 | 18 |
| | LB Kamu Grugier-Hill (HOU) | 14 | 18 |
| | LB Josey Sewell (DEN) | 8 | 18 |
| | LB Nick Bolton (K.C.) | 8 | 18 |

TAKETH AWAY

In Week 18 against Tennessee, the Jaguars defense forced two turnovers, including a fumble forced by S Rayshawn Jenkins that was returned by OLB Josh Allen 37 yards for a touchdown to win the game and clinch the division. Jacksonville finished fourth in 2022 with 27 takeaways.

TURNOVERS NFL, 2022

| RK. | TEAM | INTS | FUMBLES | TAKEAWAYS |
|-----|------|------|---------|-----------|
| 1. | DAL | 16 | 17 | 33 |
| 2. | S.F. | 20 | 10 | 30 |
| | N.E. | 19 | 11 | 30 |
| 4. | JAX | 14 | 13 | 27 |
| | PHI | 17 | 10 | 27 |
| | BUF | 17 | 10 | 27 |

MAKING HISTORY

S Rayshawn Jenkins posted a career high total (18) and solo (9) tackles to lead the Jaguars defense in Jacksonville's Week 15 victory against the Cowboys.

Jenkins recorded a single-game career-high two interceptions, one of which was returned for the game-winning touchdown in overtime. According to Pro Football Reference, Jenkins is the only player in NFL history to record at least 18 tackles and two INTs in a game.

Among players with two INTs in a single game in franchise history, S Rayshawn Jenkins is the only player with two INTs and 10-plus tackles.

The sixth-year safety was voted as the AFC Defensive Player of the Week for Week 15.



COOKE'S CORNER

In Week 18 vs. Tennessee, Cooke punted four times for a total of 204 yards with all four punts being downed inside the 20. Two of those punts were downed inside the 10. Cooke's net average of 50.5 was the highest in the NFL in Week 18.

NET PUNTING AVERAGE, NFL HISTORY MIN. 250 PUNTS

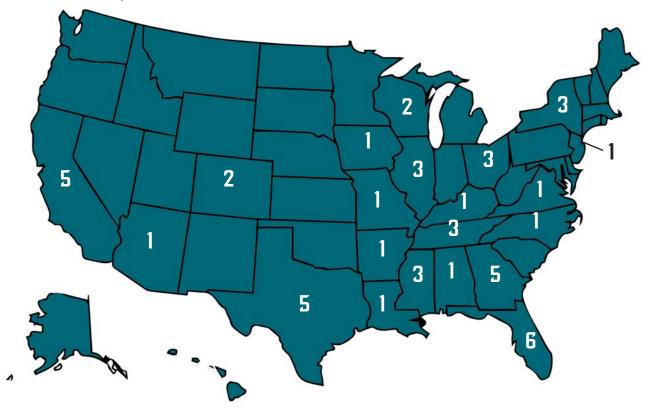
| RK. | PLAYER (TEAM/YEAR) | PUNTS | PUNTING AVG. |
|-----|---|-------|--------------|
| 1. | P Logan Cooke (JAX, 2018-2022) | 339 | 43.2 |
| 2. | P Johnny Hekker (2012-2022) | 808 | 43.0 |
| 3. | P Michael Dickson (SEA, 2018-2022) | 362 | 42.7 |
| 4. | P Cameron Johnston (PHI/HOU, 2018-2022) | 379 | 42.0 |
| 5. | P Thomas Morstead (2009-2022) | 798 | 41.5 |



JAGUARS STATE OF MIND

WHERE DOES THE JAGAURS ROSTER COME FROM?

Jaguars players on the active roster represent 20 states and two countries. The state with the most players is Florida with seven. Both DL Adam Gotsis and CB Tevaughn Campbell are the only two players not originally from the United States on the active roster. Gotsis is originally from Melbourne, Australia while Campbell is from Toronto, Canada.



ALABAMA (1)

S Daniel Thomas - Montgomery

ARIZONA (1)

WR Christian Kirk - Scottsdale

ARKANSAS (1)

CB Montaric Brown - Ashdown

CALIFORNIA (5)

DL Roy Robertson-Harris - Oakland LB Devin Lloyd - Chula Vista WR Marvin Jones Jr. - Long Beach WR Jamal Agnew - San Diego LB Caleb Johnson - Point Loma

COLORADO (2)

S Andrew Wingard - Arvada LB Chad Muma - Lone Tree

FLORIDA (6)

CB Darious Williams - Jacksonville OL Jawaan Taylor - Cocoa LB Shaquille Quarterman - Orange Park S Rayshawn Jenkins - St. Petersburg CB Tyson Campbell - Miramar S Tyree Gillespie - Ocala

GEORGIA (5)

OLB Travon Walker - Thomaston QB Trevor Lawrence - Cartersville OLB Arden Key - College Park TE Evan Engram - Powder Springs DL Jeremiah Ledbetter - Gainesville

ILLINOIS (3)

K Riley Patterson - Edwardsville WR Kendric Pryor - Hazel Crest OL Blake Hance - Jacksonville

IOWA (1)

OL Brandon Scherff - Denison

KENTUCKY (1)

DL Corey Peters - Louisville

LOUISIANA (1)

RB Travis Etienne Jr. - Jennings

MISSISSIPPI (3)

RB Snoop Conner - Hattiesburg P Logan Cooke - Darbun WR Tim Jones - Biloxi

MISSOURI (1)

LB Foyesade Oluokun - St. Louis

NEW JERSEY (1)

OLB Josh Allen - Montclair

NEW YORK (3)

S Andre Cisco - Queens DL Folorunso Fatukasi - Far Rockaway TE Chris Manhertz - Bronx

NORTH CAROLINA (1)

OL Tyler Shatley - Icard

OHIO (3)

TE Luke Farrell - Perry OL Luke Fortner - Sylvania DT DaVon Hamilton - Pickerington

TENNESSEE (3)

QB C.J. Beathard - Franklin CB Chris Claybrooks - Nashville CB Tre Herndon - Chattanooga

IEXAS (5)

WR Zay Jones - Austin OL Walker Little - Houston LS Ross Matiscik - Mckinney RB JaMycal Hasty - Longview OLB K'Lavon Chaisson - Houston

VIRGINIA (1)

OLB De'Shaan Dixon - Chesapeake

WISCONSIN (2)

TE Dan Arnold - Janesville OL Cole Van Lanen - Green Bay

AUSTRALIA (1)

DL Adam Gotsis - Melbourne

CANADA (1)

CB Tevaughn Campbell - Toronto



TEAM RANKINGS

| | AMERICAN | FOOTBALL CON | FERENCE | | | |
|--|--|--|---|--|---|---|
| | | OFFENSE | | | DEFENSE | |
| Dalkinsona Daviana | TOTAL 9 | RUSH *1 | PASS | TOTAL | RUSH | PASS |
| Baltimore Ravens | 2 | 3 | 15 5 | 6 *1 | 2 | 12 4 |
| Cincinnati Bengals | 8 | 14 | 4 | 3 | 4 | 8 |
| Cleveland Browns | 7 | 2 | 11 | 9 | 14 | 2 |
| Denver Broncos | 10 | 9 | 9 | 4 | 9 | 7 |
| Houston Texans | 16 | 16 | 14 | 16 | 16 | 5 |
| Indianapolis Colts | 14 | 10 | 12 | 10 | 13 | 6 |
| Jacksonville Jaguars | 5 | 5 | 6 | 14 | 10 | 14 |
| Kansas City Chiefs | *1 | 8 | *1 | 7 | 7 | 10 |
| Las Vegas Raiders | 6 4 | 7 15 | 7 2 | 15 12 | 12 15 | 15 3 |
| Los Angeles Chargers | 3 | 13 12 T | 3 | 11 | 5 | 13 |
| New England Patriots | 13 | 11 | 10 | 5 | 6 | 9 |
| New York Jets | 12 | 12 T | 8 | 2 | 11 | *1 |
| Pittsburgh Steelers | 11 | 6 | 13 | 8 | 8 | 11 |
| Tennessee Titans | 15 | 4 | 16 | 13 | *1 | 16 |
| | NATIONAL | FOOTBALL CON | FERENCE | | | |
| | | OFFENSE | | | DEFENSE | |
| | TOTAL | RUSH | PASS | TOTAL | RUSH | PASS |
| Arizona Cardinals | 12 | 13 | 10 | 9 | 4 | 13 |
| Atlanta Falcons | 13 | 2 7 | 15 | 13 | 10 | 14 |
| Carolina Panthers | 15 14 | 7 *1 | 14 16 | 10 14 | 7 16 | 12 9 |
| Chicago Bears | 14 5 | 6 | 7 | 6 | 9 | 5 |
| Detroit Lions | 2 | 8 | 3 | 16 | 14 | 15 |
| Green Bay Packers | 8 | 10 | 9 | 7 | 12 | 4 |
| Los Angeles Rams | 16 | 14 T | 13 | 8 | 3 | 11 |
| Minnesota Vikings | 4 | 14 T | 2 | 15 | 8 | 16 |
| New Orleans Saints | 10 | 12 | 8 | 4 | 11 | 2 |
| New York Giants | 9 | 3 | 12 | 11 | 13 | 8 |
| Philadelphia Eagles | *1 | 4 | 4 | 2 | 6 | *1 |
| San Francisco 49ers | 3 | 5 | 6 | *1 | *1 | 10 |
| Seattle Seahawks | 6 | 11 | 5 | 12 | 15 | 7 |
| Tampa Bay Buccaneers | 7 | 16 9 | *1 | 5 3 | 5 2 | 6 3 |
| Washington Commanders | 11 NATION | AL FOOTBALL LE | 11 EAGUE | 3 | 2 | 3 |
| | 10.11101 | | | | | |
| | | OFFENSE | | | DEFENSE | |
| | TOTAL | OFFENSE RUSH | PASS | TOTAL | DEFENSE RUSH | PASS |
| Arizona Cardinals | TOTAL 22 | | PASS 18 | TOTAL 21 | | PASS 24 |
| Arizona Cardinals | | RUSH | | 21 27 | RUSH | |
| Atlanta Falcons | 22 24 16 | RUSH 22 3 2 | 18 31 28 | 21 27 10 T | RUSH 14 23 3 | 24 25 26 |
| Atlanta Falcons | 22 24 16 4 | RUSH 22 3 2 9 | 18 31 28 8 | 21 27 10 T *1 | RUSH 14 23 3 4 | 24 25 26 9 |
| Atlanta Falcons | 22 24 16 4 29 | RUSH 22 3 2 9 10 | 18 31 28 8 29 | 21 27 10 T *1 22 | RUSH 14 23 3 4 18 | 24 25 26 9 23 |
| Atlanta Falcons | 22 24 16 4 29 28 | RUSH 22 3 2 9 10 *1 | 18 31 28 8 29 32 | 21 27 10 T *1 22 29 | RUSH 14 23 3 4 18 31 | 24 25 26 9 23 18 |
| Atlanta Falcons | 22 24 16 4 29 28 15 | RUSH 22 3 2 9 10 *1 29 | 18 31 28 8 29 32 7 | 21 27 10 T *1 22 29 7 | RUSH 14 23 3 4 18 31 5 | 24 25 26 9 23 18 |
| Atlanta Falcons Baltimore Ravens Buffalo Bills Carolina Panthers Chicago Bears Cincinnati Bengals Cleveland Browns | 22 24 16 4 29 28 15 | RUSH 22 3 2 9 10 *1 29 6 | 18 31 28 8 29 32 7 | 21 27 10 T *1 22 29 7 | RUSH 14 23 3 4 18 31 5 25 | 24 25 26 9 23 18 16 5 |
| Atlanta Falcons Baltimore Ravens Buffalo Bills Carolina Panthers Chicago Bears Cincinnati Bengals Cleveland Browns Dallas Cowboys | 22 24 16 4 29 28 15 13 | RUSH 22 3 2 9 10 *1 29 6 8 | 18 31 28 8 29 32 7 22 | 21 27 10 T *1 22 29 7 15 | RUSH 14 23 3 4 18 31 5 25 | 24 25 26 9 23 18 16 5 |
| Atlanta Falcons Baltimore Ravens Buffalo Bills Carolina Panthers Chicago Bears Cincinnati Bengals Cleveland Browns Dallas Cowboys Denver Broncos | 22 24 16 4 29 28 15 13 10 21 | RUSH 22 3 2 9 10 *1 29 6 8 21 | 18 31 28 8 29 32 7 22 14 | 21 27 10 T *1 22 29 7 15 13 8 | RUSH 14 23 3 4 18 31 5 25 22 | 24 25 26 9 23 18 16 5 8 |
| Atlanta Falcons Baltimore Ravens Buffalo Bills Carolina Panthers Chicago Bears Cincinnati Bengals Cleveland Browns Dallas Cowboys Denver Broncos Detroit Lions | 22 24 16 4 29 28 15 13 10 21 | RUSH 22 3 2 9 10 *1 29 6 8 21 | 18 31 28 8 29 32 7 22 14 19 6 | 21 27 10 T *1 22 29 7 15 13 8 | RUSH 14 23 3 4 18 31 5 25 22 10 29 | 24 25 26 9 23 18 16 5 8 13 |
| Atlanta Falcons Baltimore Ravens Buffalo Bills Carolina Panthers Chicago Bears Cincinnati Bengals Cleveland Browns Dallas Cowboys Denver Broncos Detroit Lions Green Bay Packers | 22 24 16 4 29 28 15 13 10 21 3 | RUSH 22 3 2 9 10 *1 29 6 8 21 11 | 18 31 28 8 29 32 7 22 14 | 21 27 10 T *1 22 29 7 15 13 8 | RUSH 14 23 3 4 18 31 5 25 22 10 29 26 | 24 25 26 9 23 18 16 5 8 |
| Atlanta Falcons Baltimore Ravens Buffalo Bills Carolina Panthers Chicago Bears Cincinnati Bengals Cleveland Browns Dallas Cowboys Denver Broncos Detroit Lions Green Bay Packers Houston Texans | 22 24 16 4 29 28 15 13 10 21 | RUSH 22 3 2 9 10 *1 29 6 8 21 | 18 31 28 8 29 32 7 22 14 19 6 | 21 27 10 T *1 22 29 7 15 13 8 32 | RUSH 14 23 3 4 18 31 5 25 22 10 29 | 24 25 26 9 23 18 16 5 8 13 30 |
| Atlanta Falcons Baltimore Ravens Buffalo Bills Carolina Panthers Chicago Bears Cincinnati Bengals Cleveland Browns Dallas Cowboys Denver Broncos Detroit Lions Green Bay Packers Houston Texans Indianapolis Colts | 22 24 16 4 29 28 15 13 10 21 3 17 | RUSH 22 3 2 9 10 *1 29 6 8 21 11 15 31 | 18 31 28 8 29 32 7 22 14 19 6 | 21 27 10 T *1 22 29 7 15 13 8 32 17 30 | RUSH 14 23 3 4 18 31 5 25 22 10 29 26 32 | 24 25 26 9 23 18 16 5 8 13 30 6 |
| Atlanta Falcons Baltimore Ravens Buffalo Bills Carolina Panthers Chicago Bears Cincinnati Bengals Cleveland Browns Dallas Cowboys Denver Broncos Detroit Lions Green Bay Packers Houston Texans Indianapolis Colts Jacksonville Jaguars | 22 24 16 4 29 28 15 13 10 21 3 17 31 27 | RUSH 22 3 2 9 10 *1 29 6 8 21 11 15 31 23 | 18 31 28 8 29 32 7 22 14 19 6 17 25 23 | 21 27 10 T *1 22 29 7 15 13 8 32 17 30 16 | RUSH 14 23 3 4 18 31 5 25 22 10 29 26 32 21 | 24 25 26 9 23 18 16 5 8 13 30 6 11 |
| Atlanta Falcons Baltimore Ravens Buffalo Bills Carolina Panthers Chicago Bears Cincinnati Bengals Cleveland Browns Dallas Cowboys Denver Broncos Detroit Lions Green Bay Packers Houston Texans Indianapolis Colts Jacksonville Jaguars Kansas City Chiefs Las Vegas Raiders | 22 24 16 4 29 28 15 13 10 21 3 17 31 27 9 | RUSH 22 3 2 9 10 *1 29 6 8 21 11 15 31 23 14 20 17 | 18 31 28 8 29 32 7 22 14 19 6 17 25 23 10 *1 | 21 27 10 T *1 22 29 7 15 13 8 32 17 30 16 24 12 T | RUSH 14 23 3 4 18 31 5 25 22 10 29 26 32 21 12 8 19 | 24 25 26 9 23 18 16 5 8 13 30 6 11 12 28 19 29 |
| Atlanta Falcons Baltimore Ravens Buffalo Bills Carolina Panthers Chicago Bears Cincinnati Bengals Cleveland Browns Dallas Cowboys Denver Broncos Detroit Lions Green Bay Packers Houston Texans Indianapolis Colts Jacksonville Jaguars Kansas City Chiefs Las Vegas Raiders Los Angeles Chargers | 22 24 16 4 29 28 15 13 10 21 3 17 31 27 9 | RUSH 22 3 2 9 10 *1 29 6 8 21 11 15 31 23 14 20 17 30 | 18 31 28 8 29 32 7 22 14 19 6 17 25 23 10 *1 11 | 21 27 10 T *1 22 29 7 15 13 8 32 17 30 16 24 12 T 28 20 | RUSH 14 23 3 4 18 31 5 25 22 10 29 26 32 21 12 8 19 28 | 24 25 26 9 23 18 16 5 8 13 30 6 11 12 28 19 29 7 |
| Atlanta Falcons Baltimore Ravens Buffalo Bills Carolina Panthers Chicago Bears Cincinnati Bengals Cleveland Browns Dallas Cowboys Denver Broncos Detroit Lions Green Bay Packers Houston Texans Indianapolis Colts Jacksonville Jaguars Kansas City Chiefs Las Vegas Raiders Los Angeles Chargers Los Angeles Rams | 22 24 16 4 29 28 15 13 10 21 3 17 31 27 9 *1 11 8 32 | RUSH 22 3 2 9 10 *1 29 6 8 21 11 15 31 23 14 20 17 30 27 T | 18 31 28 8 29 32 7 22 14 19 6 17 25 23 10 *1 11 3 | 21 27 10 T *1 22 29 7 15 13 8 32 17 30 16 24 12 T 28 20 19 | RUSH 14 23 3 4 18 31 5 25 22 10 29 26 32 21 12 8 19 28 13 | 24 25 26 9 23 18 16 5 8 13 30 6 11 12 28 19 29 7 22 |
| Atlanta Falcons Baltimore Ravens Buffalo Bills Carolina Panthers Chicago Bears Cincinnati Bengals Cleveland Browns Dallas Cowboys Denver Broncos Detroit Lions Green Bay Packers Houston Texans Indianapolis Colts Jacksonville Jaguars Kansas City Chiefs Las Vegas Raiders Los Angeles Chargers Los Angeles Rams Miami Dolphins | 22 24 16 4 29 28 15 13 10 21 3 17 31 27 9 *1 11 8 | RUSH 22 3 2 9 10 *1 29 6 8 21 11 15 31 23 14 20 17 30 27 T 25 T | 18 31 28 8 29 32 7 22 14 19 6 17 25 23 10 *1 11 3 27 | 21 27 10 T *1 22 29 7 15 13 8 32 17 30 16 24 12 T 28 20 19 18 | RUSH 14 23 3 4 18 31 5 25 22 10 29 26 32 21 12 8 19 28 13 6 | 24 25 26 9 23 18 16 5 8 13 30 6 11 12 28 19 29 7 22 27 |
| Atlanta Falcons Baltimore Ravens Buffalo Bills Carolina Panthers Chicago Bears Cincinnati Bengals Cleveland Browns Dallas Cowboys Denver Broncos Detroit Lions Green Bay Packers Houston Texans Indianapolis Colts Jacksonville Jaguars Kansas City Chiefs Las Vegas Raiders Los Angeles Rams Miami Dolphins Minnesota Vikings | 22 24 16 4 29 28 15 13 10 21 3 17 31 27 9 *1 11 8 32 6 7 | RUSH 22 3 2 9 10 *1 29 6 8 21 11 15 31 23 14 20 17 30 27 T 25 T 27 T | 18 31 28 8 29 32 7 22 14 19 6 17 25 23 10 *1 11 3 27 4 5 | 21 27 10 T *1 22 29 7 15 13 8 32 17 30 16 24 12 T 28 20 19 18 | RUSH 14 23 3 4 18 31 5 25 22 10 29 26 32 21 12 8 19 28 13 6 20 | 24 25 26 9 23 18 16 5 8 13 30 6 11 12 28 19 29 7 22 27 31 |
| Atlanta Falcons Baltimore Ravens Buffalo Bills Carolina Panthers Chicago Bears Cincinnati Bengals Cleveland Browns Dallas Cowboys Denver Broncos Detroit Lions Green Bay Packers Houston Texans Indianapolis Colts Jacksonville Jaguars Kansas City Chiefs Las Vegas Raiders Los Angeles Chargers Los Angeles Rams Miami Dolphins Minnesota Vikings New England Patriots | 22 24 16 4 29 28 15 13 10 21 3 17 31 27 9 *1 11 8 32 6 7 26 | RUSH 22 3 2 9 10 *1 29 6 8 21 11 15 31 23 14 20 17 30 27 T 25 T 27 T 24 | 18 31 28 8 29 32 7 22 14 19 6 17 25 23 10 *1 11 3 27 4 5 | 21 27 10 T *1 22 29 7 15 13 8 32 17 30 16 24 12 T 28 20 19 19 18 31 | RUSH 14 23 3 4 18 31 5 25 22 10 29 26 32 21 12 8 19 28 13 6 20 7 | 24 25 26 9 23 18 16 5 8 13 30 6 11 12 28 19 29 7 22 27 31 |
| Atlanta Falcons Baltimore Ravens Buffalo Bills Carolina Panthers Chicago Bears Cincinnati Bengals Cleveland Browns Dallas Cowboys Denver Broncos Detroit Lions Green Bay Packers Houston Texans Indianapolis Colts Jacksonville Jaguars Kansas City Chiefs Las Vegas Raiders Los Angeles Chargers Los Angeles Rams Miami Dolphins Minnesota Vikings New England Patriots New Orleans Saints | 22 24 16 4 29 28 15 13 10 21 3 17 31 27 9 *1 11 8 32 6 7 26 | RUSH 22 3 2 9 10 *1 29 6 8 21 11 15 31 23 14 20 17 30 27 T 25 T 27 T 24 19 | 18 31 28 8 8 29 32 7 22 14 19 6 17 25 23 10 *1 11 3 27 4 5 20 16 | 21 27 10 T *1 22 29 7 15 13 8 32 17 30 16 24 12 T 28 20 19 18 31 9 6 | RUSH 14 23 3 4 18 31 5 25 22 10 29 26 32 21 12 8 19 28 13 6 20 7 24 | 24 25 26 9 23 18 16 5 8 13 30 6 11 12 28 19 29 7 22 27 31 17 2 |
| Atlanta Falcons Baltimore Ravens Buffalo Bills Carolina Panthers Chicago Bears Chicago Bears Cleveland Browns Dallas Cowboys Denver Broncos Detroit Lions Green Bay Packers Houston Texans Indianapolis Colts Jacksonville Jaguars Kansas City Chiefs Las Vegas Raiders Los Angeles Chargers Los Angeles Rams Miami Dolphins Minnesota Vikings New England Patriots New Orleans Saints New York Giants | 22 24 16 4 29 28 15 13 10 21 3 17 31 27 9 *1 11 8 32 6 7 26 19 18 | RUSH 22 3 2 9 10 *1 29 6 8 21 11 15 31 23 14 20 17 30 27 T 25 T 27 T 24 19 4 | 18 31 28 8 9 32 7 22 14 19 6 17 25 23 10 *1 11 3 27 4 5 20 16 26 | 21 27 10 T *1 22 29 7 15 13 8 32 17 30 16 24 12 T 28 20 19 18 31 9 6 25 | RUSH 14 23 3 4 18 31 5 25 22 10 29 26 32 21 12 8 19 28 13 6 20 7 24 27 | 24 25 26 9 23 18 16 5 8 13 30 6 11 12 28 19 29 7 22 27 31 17 2 |
| Atlanta Falcons Baltimore Ravens Buffalo Bills Carolina Panthers Chicago Bears Chicago Bears Cleveland Browns Dallas Cowboys Denver Broncos Detroit Lions Green Bay Packers Houston Texans Indianapolis Colts Jacksonville Jaguars Kansas City Chiefs Las Vegas Raiders Los Angeles Chargers Los Angeles Rams Miami Dolphins Minnesota Vikings New England Patriots New Orleans Saints New York Giants New York Giants Saints Saints | 22 24 16 4 29 28 15 13 10 21 3 17 31 27 9 *1 11 8 32 6 7 26 19 19 19 19 19 10 10 11 11 11 12 13 14 15 16 17 17 18 18 18 18 18 18 18 18 18 18 | RUSH 22 3 2 9 10 *1 29 6 8 21 11 15 31 23 14 20 17 30 27 T 25 T 27 T 24 19 4 25 T | 18 31 28 8 29 32 7 22 14 19 6 17 25 23 10 *1 11 3 27 4 5 20 16 26 15 | 21 27 10 T *1 22 29 7 15 13 8 32 17 30 16 24 12 T 28 20 19 18 31 9 6 25 5 | RUSH 14 23 3 4 18 31 5 25 22 10 29 26 32 21 12 8 19 28 13 6 20 7 24 27 16 T | 24 25 26 9 23 18 16 5 8 13 30 6 11 12 28 19 29 7 22 27 31 17 2 15 3 |
| Atlanta Falcons Baltimore Ravens Buffalo Bills Carolina Panthers Chicago Bears Chicago Bears Cleveland Browns Dallas Cowboys Denver Broncos Detroit Lions Green Bay Packers Houston Texans Indianapolis Colts Jacksonville Jaguars Kansas City Chiefs Las Vegas Raiders Los Angeles Chargers Los Angeles Rams Miami Dolphins Minnesota Vikings New England Patriots New Orleans Saints New York Giants New York Jets Philadelphia Eagles | 22 24 16 4 29 28 15 13 10 21 3 17 31 27 9 *1 11 8 32 6 7 26 19 18 25 2 | RUSH 22 3 2 9 10 *1 29 6 8 21 11 15 31 23 14 20 17 30 27 T 25 T 27 T 24 19 4 25 T 5 | 18 31 28 8 29 32 7 22 14 19 6 17 25 23 10 *1 11 3 27 4 5 20 16 26 15 9 | 21 27 10 T *1 22 29 7 15 13 8 32 17 30 16 24 12 T 28 20 19 18 31 9 6 25 | RUSH 14 23 3 4 18 31 5 25 22 10 29 26 32 21 12 8 19 28 13 6 20 7 24 27 16 T 16 T | 24 25 26 9 23 18 16 5 8 13 30 6 11 12 28 19 29 7 22 27 31 17 2 15 3 *1 |
| Atlanta Falcons Baltimore Ravens Buffalo Bills Carolina Panthers Chicago Bears Cincinnati Bengals Cleveland Browns Dallas Cowboys Denver Broncos Detroit Lions Green Bay Packers Houston Texans Indianapolis Colts Jacksonville Jaguars Kansas City Chiefs Las Vegas Raiders Los Angeles Chargers Los Angeles Rams Miami Dolphins Minnesota Vikings New England Patriots New Orleans Saints New York Giants New York Jets Philadelphia Eagles Pittsburgh Steelers | 22 24 16 4 29 28 15 13 10 21 3 17 31 27 9 *1 11 8 32 6 7 26 19 19 19 19 19 10 10 11 11 11 12 13 14 15 16 17 17 18 18 18 18 18 18 18 18 18 18 | RUSH 22 3 2 9 10 *1 29 6 8 21 11 15 31 23 14 20 17 30 27 T 25 T 27 T 24 19 4 25 T | 18 31 28 8 29 32 7 22 14 19 6 17 25 23 10 *1 11 3 27 4 5 20 16 26 15 | 21 27 10 T *1 22 29 7 15 13 8 32 17 30 16 24 12 T 28 20 19 18 31 9 6 25 5 3 | RUSH 14 23 3 4 18 31 5 25 22 10 29 26 32 21 12 8 19 28 13 6 20 7 24 27 16 T | 24 25 26 9 23 18 16 5 8 13 30 6 11 12 28 19 29 7 22 27 31 17 2 15 3 |
| Atlanta Falcons Baltimore Ravens Buffalo Bills Carolina Panthers Chicago Bears Cincinnati Bengals Cleveland Browns Dallas Cowboys Denver Broncos Detroit Lions Green Bay Packers Houston Texans Indianapolis Colts Jacksonville Jaguars Kansas City Chiefs Las Vegas Raiders Los Angeles Rams Miami Dolphins Minnesota Vikings New England Patriots New Orleans Saints New York Giants New York Giants New York Jets Philadelphia Eagles Pittsburgh Steelers San Francisco 49ers | 22 24 16 4 29 28 15 13 10 21 3 17 31 27 9 *1 11 8 32 6 7 26 19 18 25 2 | RUSH 22 3 2 9 10 *1 29 6 8 21 11 15 31 23 14 20 17 30 27 T 25 T 27 T 24 19 4 25 T 5 | 18 31 28 8 29 32 7 22 14 19 6 17 25 23 10 *1 11 3 27 4 5 20 16 26 15 9 24 | 21 27 10 T *1 22 29 7 15 13 8 32 17 30 16 24 12 T 28 20 19 18 31 9 6 25 5 3 14 | RUSH 14 23 3 4 18 31 5 25 22 10 29 26 32 21 12 8 19 28 19 28 13 6 20 7 24 27 16 T 16 T 9 | 24 25 26 9 23 18 16 5 8 13 30 6 11 12 28 19 29 7 22 27 31 17 2 15 3 *1 |
| Atlanta Falcons Baltimore Ravens Buffalo Bills Carolina Panthers Chicago Bears Cincinnati Bengals Cleveland Browns Dallas Cowboys Denver Broncos Detroit Lions Green Bay Packers Houston Texans Indianapolis Colts Jacksonville Jaguars Kansas City Chiefs Las Vegas Raiders Los Angeles Chargers Los Angeles Rams Miami Dolphins Minnesota Vikings New England Patriots New Orleans Saints New York Giants New York Giants Pittsburgh Steelers San Francisco 49ers Seattle Seahawks | 22 24 16 4 29 28 15 13 10 21 3 17 31 27 9 *1 11 8 32 6 7 26 19 18 25 2 2 3 5 | RUSH 22 3 2 9 10 *1 29 6 8 21 11 15 31 23 14 20 17 30 27 T 25 T 27 T 24 19 4 25 T 5 16 7 | 18 31 28 8 8 29 32 7 22 14 19 6 17 25 23 10 *1 11 3 27 4 5 20 16 26 15 9 24 13 | 21 27 10 T *1 22 29 7 15 13 8 32 17 30 16 24 12 T 28 20 19 18 31 9 6 25 5 3 14 | RUSH 14 23 3 4 18 31 5 25 22 10 29 26 32 21 12 8 19 28 13 6 20 7 24 27 16 T 16 T 9 | 24 25 26 9 23 18 16 5 8 13 30 6 11 12 28 19 29 7 22 27 31 17 2 15 3 *1 20 21 |
| Atlanta Falcons Baltimore Ravens Buffalo Bills Carolina Panthers Chicago Bears Cincinnati Bengals Cleveland Browns Dallas Cowboys Denver Broncos Detroit Lions Green Bay Packers Houston Texans Indianapolis Colts Jacksonville Jaguars Kansas City Chiefs Las Vegas Raiders Los Angeles Chargers Los Angeles Rams Miami Dolphins Minnesota Vikings New England Patriots New Orleans Saints New York Jets Philadelphia Eagles Phitsburgh Steelers San Francisco 49ers Seattle Seahawks Tampa Bay Buccaneers | 22 24 16 4 29 28 15 13 10 21 3 17 31 27 9 *1 11 8 32 6 7 26 19 18 25 27 26 19 18 27 26 27 26 27 28 27 28 27 28 27 28 28 27 28 28 29 20 20 20 20 20 20 20 20 20 20 | RUSH 22 3 2 9 10 *1 29 6 8 21 11 15 31 23 14 20 17 30 27 T 25 T 27 T 24 19 4 25 T 5 16 7 18 | 18 31 28 8 29 32 7 22 14 19 6 17 25 23 10 *1 11 3 27 4 5 20 16 26 15 9 24 13 11 2 30 | 21 27 10 T *1 22 29 7 15 13 8 32 17 30 16 24 12 T 28 20 19 18 31 9 6 25 5 3 14 2 T 26 10 T 23 | RUSH 14 23 3 4 18 31 5 25 22 10 29 26 32 21 12 8 19 28 13 6 20 7 24 27 16 T 16 T 9 2 30 | 24 25 26 9 23 18 16 5 8 13 30 6 11 12 28 19 29 7 22 27 31 17 2 15 3 *1 20 21 |
| Atlanta Falcons | 22 24 16 4 29 28 15 13 10 21 3 17 31 27 9 *1 11 8 32 6 7 26 19 18 25 2 2 2 3 5 11 11 11 11 11 11 11 11 11 | RUSH 22 3 2 9 10 *1 29 6 8 21 11 15 31 23 14 20 17 30 27 T 25 T 27 T 24 19 4 25 T 5 16 7 18 32 | 18 31 28 8 29 32 7 22 14 19 6 17 25 23 10 *1 11 3 27 4 5 20 16 26 15 9 24 13 11 2 30 21 | 21 27 10 T *1 22 29 7 15 13 8 32 17 30 16 24 12 T 28 20 19 18 31 9 6 25 5 3 14 2 T 26 10 T | RUSH 14 23 3 4 18 31 5 25 22 10 29 26 32 21 12 8 19 28 13 6 20 7 24 27 16 T 16 T 9 2 30 15 | 24 25 26 9 23 18 16 5 8 13 30 6 11 12 28 19 29 7 22 27 31 17 2 15 3 *1 20 21 14 |



JAGUARS STATS

| JACKSONVILLE JA | GUARS / | REGUL | AR SE | ASON 1 | WEEK 18 | / THRO | UGH S | SATURD/ | AY, JANU | |
|---|--------------|------------|----------------|---------|----------------------|----------------------|-----------------|---------------|---------------------|--------------------------|
| WON 9, LOST 8 | | | | | | DOUG | PEDE | RSON (17 | GAMES) | * RUSHIN |
| | L 22 | -28 | | at W | Vashington | | | | 8,192 | T. Etienne J. Robinso |
| 09/11 09/18 | W 24 | | | | anapolis | | | 5 | 8,360 | T. Lawren |
| 09/25 | | -10 | | | .A. Charger | | | | 7,964 | J. Hasty |
| 10/02 | | -29 | | | hiladelphia | 1 | | 6 | 9,879 | J. Agnew |
| 10/09 10/16 | | -34 | | | iston ndianapolis | | | 6 | 0,018 5,749 | S. Conner |
| 10/16 | L 17 | -34 -23 | | NY | . Giants | | | | 5,664 | Z. Jones E. Engram |
| 10/30 | | -21 | | Den | | | | | 6,215 | C. Kirk |
| 11/06 | W 27 | -20 | | | Vegas | | | | 2,758 | C. Beatha |
| 11/13 11/27 | | -27 | | | Cansas City | | | | 3,493 | TEAM |
| 11/27 | | -27 | | | timore | | | | 9,560 | OPPONEN |
| 12/04 12/11 | | -40 -22 | | | etroit ennessee | | | | 0,743 8,409 | * RECEIVI |
| 12/18 | | -34 (OT) | | Dall | | | | 6 | 9,050 | C. Kirk |
| 12/22 | W 19 | -3 | | at N | I.Y. Jets | | | 7 | 0,043 | Z. Jones E. Engram |
| 01/01 | W 31 | | | | louston | | | 6 | 4,581 | M. Jones |
| 01/07 | W 20 | -16 | | Ten | nessee | | | 7 | 0,050 | T. Etienne |
| | | 20 | 22 TEAN | 1 STATI | STICS | | | | | J. Agnew |
| FIRST DOMING | | | | | | J/ | | | PP. | J. Hasty |
| FIRST DOWNS | | | | | | | 52 14 | | 350 114 | D. Arnold |
| Rushing Passing | | | | | | | 08 | | 211 | J. Robinso C. Manher |
| Penalty | | | | | | | 30 | | 25 | L. Farrell |
| Third Down- | -Made/Att | | | | | 90/2 | 15 | 95/ | | T. Jones |
| Third Down | Efficiency | | | | | 41.9 | | 43 | .2% | TEAM |
| Fourth Dow | | | | | | 14/2 | | 10 | /31 | OPPONEN |
| Fourth Down | n Efficiency | | | | | 51.9 6,0 7 | | | .3% 006 | * INTERC |
| Avg. Per Ga | me | | | | | 357 | | | 53.3 | A. Cisco |
| Total Plays | 1110 | | | | | 1,0 | | | 106 | R. Jenkins |
| Avg. Per Pla | ay | | | | | 5 | .7 | | 5.4 | D. Lloyd T. Campbe |
| NET YARDS RUSHING | | | | | | 2,11 | | | 951 | A. Wingar |
| Avg. Per Ga | | | | | | 124 | | | 14.8 | T. Walker |
| Total Rushe Avg. Per Ru | | | | | | | 48 7 | | 470 4.2 | TEAM |
| NET YARDS PASSING | 511 | | | | | 3,95 | | 4.0 | 4.2 055 | OPPONEN |
| Avg. Per Ga | me | | | | | 232 | .9 | | 38.5 | * FUMBLE |
| Sacked/Yar | ds Lost | | | | | 28/18 | 89 | 35/ | 203 | T. Lawren |
| Gross Yards | i | | | | | 4,14 | 48 | 4, | 258 | T. Etienne |
| Attempts/C | | | | | | 596/39 | | 601/ | 385 | C. Kirk T. Shatley |
| Pct. of Comp Had Interce | | | | | | 66.1 | % 9 | 64 | .1% 14 | L. Fortner |
| PUNTS/AVERAGE | pieu | | | | | 58/49 | | 60/4 | | J. Robinso |
| Net Punting | Average | | | | | 43 | 8.8 | 4 | 41.0 | TEAM |
| PUNT RETURN/AVG. | | | | | | 29/7 | .9 | 29/ | 7.0 | OPPONEN |
| KICKOFF RETURN/AV | | | | | | 29/24 | .9 | 41/2 | 1.5 | * PUNTIN |
| INTERCEPTION RETUR | RN/AVG. | | | | | 14/16 | | 9/ | 6.7 | L. Cooke |
| PENALTIES/YARDS FUMBLES/BALL LOST | | | | | | 90/67 19/1 | | 90/ | 683 /13 | TEAM |
| TOUCHDOWNS | | | | | | | 13 45 | 23 | /13 39 | OPPONEN |
| Rushing | | | | | | | 16 | | 14 | * PUNT R |
| Passing | | | | | | | 25 | | 25 | J. Agnew |
| Returns | | | | | | | 4 | | 0 | C. Kirk |
| EXTRA POINTS/ATTEN | APTS | | | | | 36/3 | 37 | | /32 | TEAM OPPONEN |
| TWO POINT CONVERS | | | | | | 4) 30/3 | /7 | 2, | 4/7 /27 | |
| FIELD GOALS/ATTEMF AVG. TIME OF POSSES | | | | | | 29:4 | | | /2 <i>1</i>):17 | * KICKOF J. Agnew |
| | SION | Q1 | | 22 | Q3 | Q4 | •5 | OT | PTS | J. Hasty |
| * SCORE BY PERIODS TEAM | | 69 | | 23 | 105 | 101 | | 6 | 404 | C. Clavbro |
| OPPONENTS | | 75 | i | 28 | 45 | 102 | | Ö | 350 | TEAM |
| SCORING | TD | DII | DΛ | DT | K-PAT | FG | 2PT | c | PTS | OPPONEN |
| R. Patterson | 0 | RU 0 | PA 0 | RT 0 | 36/37 | 30/35 | 0 | S 0 | 126 | * FIELD G |
| C. Kirk | 8 | 0 | 8 | 0 | 0/0 | 0/0 | 0 | 0 | 48 | R. Patters |
| T. Etienne Jr. | 5 | 5 | 0 | 0 | 0/0 | 0/0 | 1 | 0 | 32 | TEAM |
| Z. Jones | 5 | 0 | 5 | 0 | 0/0 | 0/0 | 1 | 0 | 32 | OPPONEN |
| T. Lawrence | 5 4 | 5 0 | 0 4 | 0 | 0/0 | 0/0 | 0 1 | 0 0 | 30 | |
| E. Engram J. Robinson | 4 | 3 | 1 | 0 | 0/0 0/0 | 0/0 0/0 | Ö | 0 | 26 24 | |
| J. Agnew | 3 | Ö | 3 | 0 | 0/0 | 0/0 | 2 | Ö | 22 | |
| J. Hasty | 3 | 2 | 1 | 0 | 0/0 | 0/0 | 0 | 0 | 18 | |
| M. Jones Jr. | 3 | 0 | 3 | 0 | 0/0 | 0/0 | 0 | 0 | 18 | |
| J. Allen | 1 | 0 | 0 | 1 | 0/0 | 0/0 | 0 | 0 | 6 | |
| T. Campbell | 1 | 0 | 0 0 | 1 | 0/0 | 0/0 | 0 | 0 | 6 | |
| A. Cisco S. Conner | 1 1 | U 1 | 0 | 1 0 | 0/0 0/0 | 0/0 0/0 | 0 | 0 0 | 6 | |
| R. Jenkins | i | Ó | Ö | 1 | 0/0 | 0/0 | Ö | 0 | 6 6 | |
| TEAM | 45 | 16 | 25 | Ż. | 36/37 | 0/0 30/35 | 5 | Ö | 404 | |
| OPPONENTS | 39 | 14 | 25 | 0 | 30/32 | 26/27 | 4 | 0 | 350 | |
| | | | | | | | | | | |

| 7, 2023 | | | | | | |
|-------------------|---------------|---------------------|-----------------------|-------------------|-------------|----------|
| * RUSHING | NO | YDS | AVG | | LONG | TD |
| T. Etienne Jr. | NO. 220 | YDS 1,125 | AVG 5.1 | | LONG 62t | 5 |
| J. Robinson | 81 | 340 | 4.2 | | 50t | 3 |
| T. Lawrence | 62 | 291 | 4.7 | | 24 | 5 |
| J. Hasty | 46 | 194 | 4.2 | | 61t | 2 |
| J. Agnew | 12 | 86 | 7.2 | | 30 | Ō |
| S. Conner | 12 | 42 | 3.5 | | 8 | 1 |
| Z. Jones | 4 | 18 | 4.5 | | 14 | Ó |
| E. Engram | 2 | 13 | 6.5 | | 13 | 0 |
| C. Kirk | 5 | 11 | 2.2 | | 5 | 0 |
| C. Beathard | 4 | -4 | -1.0 | | -1 | 0 |
| TEAM | 448 | 2,116 | 4.7 | | 62t | 16 |
| OPPONENTS | 470 | 1,949 | 4.1 | | 50 | 16 14 |
| | | | | | | |
| * RECEIVING | TAR 133 | NO. 84 | YDS 1,108 | AVG 13.2 | LONG 49 | TD |
| C. Kirk | 121 | 84 82 | 823 | 10.0 | 49 59t | 8 |
| Z. Jones | | | | | | 5 |
| E. Engram | 98 | 73 | 766 | 10.5 | 36 | 4 |
| M. Jones Jr. | 81 | 46 | 529 | 11.5 | 37 | 3 |
| T. Etienne Jr. | 45 | 35 | 316 | 9.0 | 30 | 0 |
| J. Agnew | 30 | 23 | 187 | 8.1 | 24 | 3 |
| J. Hasty | 26 | 20 | 126 | 6.3 | 28t | 1 |
| D. Arnold | 13 | 9 | 135 | 15.0 | 26 | 0 |
| J. Robinson | 11 | 9 | 46 | 5.1 | 10 | 1 |
| C. Manhertz | 8 | 6 | 42 | 7.0 | 21 | 0 |
| L. Farrell | 4 | 4 | 40 | 10.0 | 15 | 0 |
| T. Jones | 4 | 3 | 30 | 10.0 | 20 | 0 |
| TEAM | 574 | 394 | 4,148 | 10.5 | 59t | 25 |
| OPPONENTS | 577 | 385 | 4,258 | 11.1 | 62 | 25 |
| * INTERCEPTIONS | NO. | YDS | AVG | | LONG | TD |
| A. Cisco | 3 | 72 | 24.0 | | 59t | 1 |
| R. Jenkins | 3 | 64 | 21.3 | | 52t | i |
| D. Lloyd | 3 | 42 | 14.0 | | 19 | Ö |
| T. Campbell | 3 | 32 | 10.7 | | 29 | 0 |
| A. Wingard | 1 | 13 | 13.0 | | 13 | 0 |
| T. Walker | i | 9 | 9.0 | | 9 | 0 |
| TEAM | 14 | 232 | 16.6 | | 59t | 0 |
| OPPONENTS | 9 | 60 | 6.7 | | 29 | 2 0 |
| | | | | | | |
| * FUMBLES | FUM | LST | FF | | REC | TD |
| T. Lawrence | 12 | 9 | 0 | | 0 | 0 |
| T. Etienne Jr. | 5 | 3 | 0 | | 1 | 0 |
| C. Kirk | 1 | 1 | 0 | | 2 | 0 |
| T. Shatley | 0 | 0 | 0 | | 1 | 0 |
| L. Fortner | 0 | 0 | 0 | | 1 | 0 |
| J. Robinson | 1 | 0 | 0 | | 0 | 0 |
| TEAM | 19 | 13 | 0 | | 5 | 0 |
| OPPONENTS | 23 | 13 | 0 | | 2 | 0 |
| * PUNTING | NO. | YDS AVG | NET | ТВ | IN LO | ; В |
| L. Cooke | 58 | 2,862 49.3 | 43.8 | 6 | 24 70 | |
| TEAM | 58 | 2,862 49.3 | 43.8 | 6 | 24 70 | |
| OPPONENTS | 60 | 2,788 46.5 | 41.0 | 5 | 21 60 | ŏ |
| | | • | | | | |
| * PUNT RETURNS | RET 25 | FC 12 | YDS 205 | AVG 8.2 | LONG 22 | TD |
| J. Agnew | | | | | 10 | 0 |
| C. Kirk | 4 | 2 | 25 | 6.3 | | 0 |
| TEAM | 29 29 | 14 | 230 | 7.9 7.0 | 22 | 0 |
| OPPONENTS | 29 | 10 | 203 | 7.0 | 19 | 0 |
| * KICKOFF RETURNS | NO. | YDS | AVG | | LONG | TD |
| J. Agnew | 21 | 547 | AVG 26.0 | | 54 | 0 |
| J. Hasty | 4 | 97 | 24.3 | | 29 | Ŏ |
| C. Claybrooks | 4 | 77 | 19.3 | | 22 | ő |
| TEAM | 29 | 721 | 24.9 | | 54 | ŏ |
| OPPONENTS | 41 | 882 | 21.5 | | 39 | Ö |
| | | | | | | |
| * FIELD GOALS | 1-19 0/0 | 20-29 8/8 | 30-39 10/11 | | 40-49 | 50+ |
| R. Patterson | 0/0 | 8/8 | 10/11 | | 10/13 | 2/3 |
| TEAM | 0/0 | 8/8 | 10/11 | | 10/13 | 2/3 |
| OPPONENTS | 0/0 | 7/7 | 8/8 | | 5/5 | 6/7 |
| | | | | | | |

2-Pt Conv: Z. Jones 1, J. Agnew 1, E. Engram 1, J. Agnew 1, T. Etienne Jr. 1, TM 5-8, OPP 4-7

R. Patterson: (336, 37RU, 436, 456) (526) (226, 236, 236) (-) (266, 456) (-) (276) (376) (446, 41RU, 486) (51WL, 41WL, 356) (226, 296) (316, 426) (376, 436, 336) (336, 486) (326, 486) (326, 486) (326, 486) (326, 486) (326, 486) (326, 486) (326, 486) (326, 486) (326, 486) (326, 486) (326, 486) (326, 486) (326, 486) (326, 536) (286, 536) (386, 336, 346) (386, 386) (276, 296, 556, 246, 67SH) (456, 476, 386, 446) (246, 536) (376) (556) (516, 396, 416) (516, 396,

YDS/ATT 7.0 3.2 0.0 * PASSING 584 11 YDS 4,113 35 66.3 63.6 0.0 **TD** 25 0 1.4 9.1 0.0 **LON** 59t 11 95.2 30.5 0S 184 5 0 4.3 0.0 0.0 T. Lawrence C. Beathard

CHARGERS STATS

| | NOLINO / | | AR SE | ASUN | NEEK 18 | / THRO | UGH S | SUNDAY, | JANUARY |
|---|--|---|---|--------------------------------------|--|---|--|---------------------------------|---|
| ON 10, LOST 7 /11 | W 24 | -19 | | lan | Vegas | | | 7 | 0,240 |
| /15 | L 24 | | | | ansas City | | | | 3,461 |
| /25 | | -38 | | | ksonville | | | | 7,964 |
| | | -24 -28 | | | louston leveland | | | 6 | 9,071 7,431 |
| | | -20 -16 (OT) | | Den | | | | | 0,240 |
| 1/23 | L 23 | -37 | | Sea | ttle | | | 7 | 0,240 |
| / 00 | W 20 | | | | tlanta | | | | 9,299 |
| /13 | | -22 | | | an Francis | CO | | | 1,709 |
| /20 | | -30 -24 | | | sas City | | | | 0,240 |
| 1/27 2/04 | L 20 | -24 -27 | | | rizona as Vegas | | | | 3,628 2,123 |
| 2/11 | W 23 | | | Mia | | | | | 0,240 |
| | | -14 | | | nessee | | | 7 | 0,240 |
| ./.20 | W 20 W 31 | | | | ndianapolis | 3 | | 6 | 5,576 |
| /01 /08 | W 31 L 28 | | | | Rams | | | | 0,240 4,035 |
| 700 | | | 22 TEAI | M STAT | | | | | 4,000 |
| CT DOWNE | | | | | | L | AC 52 | 0 | PP. 318 |
| RST DOWNS Rushing | | | | | | 3 | 52 93 | | 318 119 |
| Passing | | | | | | 2 | 32 | | 175 |
| Penalty | | | | | | | 27 | | 24 |
| Third Down- | | | | | | 112/2 | | 78/ | |
| Third Down | | | | | | 43. | | | .2% |
| Fourth Dowr Fourth Dowr | | | | | | 15/ 51. | | | /15 .0% |
| OTAL NET YARDS | Linciency | | | | | 6,1 | 08 | | 884 |
| Avg. Per Gar | me | | | | | 35 | 9.3 | 34 | 46.1 |
| Total Plays | | | | | | | 54 | 1, | 002 |
| Avg. Per Pla ET YARDS RUSHING | У | | | | | 1,5 | 5.3 | 2 | 5.9 478 |
| Avg. Per Gar | me | | | | | | 2 4 9.6 | | 45.8 |
| Total Rushes | S | | | | | | 04 | | 457 |
| Avg. Per Rus | | | | | | | 3.8 | | 5.4 |
| ET YARDS PASSING | | | | | | 4,5 | | | 406 |
| Avg. Per Gar Sacked/Yard | me de Loct | | | | | 26 39/2 | | 40/ | 00.4 |
| Gross Yards | | | | | | 4,7 | | | 693 |
| Attempts/Co | | | | | | 711/4 | 85 | 505/ | 310 |
| Pct. of Comp | | | | | | 68. | | | .4% |
| Had Intercep | oted | | | | | | 10 | | 14 |
| UNTS/AVERAGE | | | | | | 73/4 | | 66/4 | |
| Net Punting UNT RETURN/AVG. | Average | | | | | 29/1 | 1.5 I 7 | 19/ | 42.8 /3 1 |
| ICKOFF RETURN/AV | G. | | | | | 27/19 | | 15/2 | |
| TERCEPTION RETUR | N/AVG. | | | | | 14/1 | 1.9 | 10/1 | 4.0 |
| ENALTIES/YARDS JMBLES/BALL LOST | | | | | | 81/6 | | 80/ | |
| DUCHDOWNS | | | | | | | /9 42 | 22 | /10 43 |
| Rushing | | | | | | | 15 | | 17 |
| Passing | | | | | | | 26 | | 24 |
| Returns | 4DTC | | | | | | 1 | ,_ | 2 |
| TRA POINTS/ATTEM VO POINT CONVERSI | | | | | | 40/ | 40 /2 | | /41 1/2 |
| ELD GOALS/ATTEMP | TS | | | | | 31/ | 33 | 28 | /35 |
| | SION | Q1 | | 02 | 03 | 30: | | |):32 |
| G. TIME OF POSSES | | 54 | | 93 | 49 | 92 | | OT 3 | PTS 391 |
| SCORE BY PERIODS | | 80 | | 15 | 90 | 99 | | 0 | 384 |
| CORE BY PERIODS AM PONENTS | | | | DT | K-PAT | FG | 2PT 0 | S | PTS 108 |
| CORE BY PERIODS AM PPONENTS CORING | TD | RU | PA | KI | | 0 /0 | | | |
| CORE BY PERIODS AM PONENTS ORING Ekeler | 18 | RU 13 | PA 5 | RT 0 | 0/0 | 0/0 | | 0 | |
| CORE BY PERIODS AM PONENTS ORING Ekeler Dicker | 18 0 | RU 13 0 | 0 | 0 | 0/0 22/22 | 0/0 19/20 9/10 | 0 | 0 | 79 |
| CORE BY PERIODS AM PONENTS ORING Ekeler Dicker Hopkins | 18 0 0 4 | RU 13 0 0 | 0 0 4 | 0 0 0 | 0/0 22/22 12/12 | 9/10 | | | 79 39 |
| CORE BY PERIODS AM PONENTS ORING Ekeler Dicker Hopkins Everett Allen | 18 0 0 4 4 | RU 13 0 0 0 | 0 0 4 4 | 0 0 0 0 | 0/0 22/22 12/12 0/0 0/0 | 9/10 0/0 0/0 | 0 0 1 0 | 0 0 0 0 | 79 39 26 24 |
| CORE BY PERIODS AM PONENTS ORING Ekeler Dicker Hopkins Everett Allen Williams | 18 0 0 4 4 4 | RU 13 0 0 0 0 | 0 0 4 4 4 | 0 0 0 0 | 0/0 22/22 12/12 0/0 0/0 0/0 | 9/10 0/0 0/0 0/0 | 0 0 1 0 | 0 0 0 0 | 79 39 26 24 24 |
| CORE BY PERIODS AM PONENTS ORING Ekeler Dicker Hopkins Everett Allen Williams Palmer | 18 0 0 4 4 4 | RU 13 0 0 0 0 | 0 0 4 4 4 3 | 0 0 0 0 0 | 0/0 22/22 12/12 0/0 0/0 0/0 0/0 | 9/10 0/0 0/0 0/0 0/0 | 0 0 1 0 0 | 0 0 0 0 0 | 79 39 26 24 24 20 |
| CORE BY PERIODS AM POPONENTS ORING EKeler Dicker Hopkins Everett Atlen Williams Palmer Carter | 18 0 0 4 4 4 3 3 | RU 13 0 0 0 0 0 | 0 0 4 4 4 3 3 | 0 0 0 0 0 | 0/0 22/22 12/12 0/0 0/0 0/0 0/0 0/0 | 9/10 0/0 0/0 0/0 0/0 0/0 | 0 0 1 0 0 1 | 0 0 0 0 0 | 79 39 26 24 24 20 18 |
| CORE BY PERIODS AM PONNENTS ORING Ekeler Dicker Hopkins Everett Allen Williams Palmer Carter Bertolet | 18 0 0 4 4 4 3 3 | RU 13 0 0 0 0 0 | 0 0 4 4 4 3 3 | 0 0 0 0 0 0 | 0/0 22/22 12/12 0/0 0/0 0/0 0/0 0/0 6/6 | 9/10 0/0 0/0 0/0 0/0 0/0 3/3 | 0 0 1 0 0 1 0 | 0 0 0 0 0 0 | 79 39 26 24 24 20 18 15 |
| CORE BY PERIODS AM PONENTS ORING Exeler Dicker Hopkins Everett Allen Williams Palmer Carter Bertolet Horvath | 18 0 0 4 4 4 3 3 | RU 13 0 0 0 0 0 | 0 0 4 4 4 3 3 | 0 0 0 0 0 | 0/0 22/22 12/12 0/0 0/0 0/0 0/0 0/0 6/6 0/0 | 9/10 0/0 0/0 0/0 0/0 0/0 3/3 0/0 | 0 0 1 0 0 1 | 0 0 0 0 0 | 79 39 26 24 24 20 18 15 |
| GC. TIME OF POSSES SCORE BY PERIODS SAM PPONENTS SORING Ekeler Dicker Hopkins Everett Allen Williams Palmer Carter Bertolet Horvath Kelley | 18 0 0 4 4 4 3 3 0 2 2 1 | RU 13 0 0 0 0 0 0 0 0 0 2 0 | 0 0 4 4 4 3 3 0 2 0 | 0 0 0 0 0 0 0 0 | 0/0 22/22 12/12 0/0 0/0 0/0 0/0 0/0 6/6 | 9/10 0/0 0/0 0/0 0/0 0/0 3/3 | 0 0 1 0 0 1 0 0 | 0 0 0 0 0 0 | 79 39 26 24 24 20 18 15 |
| CORE BY PERIODS AM POPONENTS ORING EKeler Dicker Hopkins Everett Allen Williams Palmer Carter Bertolet Horvath Kelley Callahan Parham Jr. | 18 0 0 4 4 4 3 3 0 2 2 2 1 | RU 13 0 0 0 0 0 0 0 0 0 0 0 0 0 0 0 0 0 0 | 0 0 4 4 4 3 3 0 2 0 0 | 0 0 0 0 0 0 0 0 | 0/0 22/22 12/12 0/0 0/0 0/0 0/0 0/0 6/6 0/0 0/0 0/0 | 9/10 0/0 0/0 0/0 0/0 0/0 3/3 0/0 0/0 0/0 | 0 0 1 0 0 1 0 0 0 0 | 0 0 0 0 0 0 0 | 79 39 26 24 24 20 18 15 12 12 6 |
| SCORE BY PERIODS AM PPONENTS POPONENTS PORING Ekeler Dicker Hopkins Everett Allen Williams Palmer Carter Bertolet Horvath Kelley Kelley | 18 0 0 4 4 4 3 3 0 2 2 1 | RU 13 0 0 0 0 0 0 0 0 0 2 0 | 0 0 4 4 4 3 3 0 2 0 | 0 0 0 0 0 0 0 0 | 0/0 22/22 12/12 0/0 0/0 0/0 0/0 0/0 6/6 0/0 0/0 | 9/10 0/0 0/0 0/0 0/0 0/0 0/0 3/3 0/0 0/0 | 0 0 1 0 0 1 0 0 | 0 0 0 0 0 0 | 79 39 26 24 24 20 18 15 12 12 |

| * RUSHING | NO. 204 | YDS 915 | AVG 4.5 | | LONG 72t | TD |
|--|--|--|--|--------------------------------------|---|---|
| A. Ekeler | 204 | 915 | 4.5 | | 72t | 13 2 0 |
| J. Kelley | 69 54 | 287 147 | 4.2 2.7 | | 22 23 | 2 |
| J. Herbert | 36 | 106 | 2.7 | | 12 | U |
| S. Michel | 18 | 41 | 2.9 | | 11 | 0 |
| I. Spiller | 13 | 19 | 2.3 1.5 | | 5 | 0 |
| L. Rountree III Z. Horvath | 4 | 8 | 2.0 | | 3 | 0 |
| K. Allen | 1 | 8 | 8.0 | | 8 | 0 |
| C. Daniel | i | 4 | 4.0 | | 4 | 0 |
| J. Palmer | i | 4 | 4.0 | | 4 | 0 |
| G. Everett | i | Ö | 0.0 | | Ö | ő |
| D. Carter | 2 | -15 | -7.5 | | -5 | 0 |
| TEAM | 404 | 1,524 2,478 | 3.8 | | 72t | 15 17 |
| DPPONENTS | 457 | | 5.4 | | 75t | |
| RECEIVING | TAR 128 | NO. 107 | YDS 722 | AVG 6.7 | LONG | TD 5 |
| A. Ekeler J. Palmer | 107 | 72 | 769 | 10.7 | 23 50t | 3 |
| M. Williams | 93 | 63 | 895 | 14.2 | 55 | 4 |
| K. Allen | 89 | 66 | 752 | 11.4 | 46 | 4 |
| 6. Everett | 87 | 58 | 555 | 9.6 | 26 | 4 |
|). Carter | 65 | 46 | 538 | 11.7 | 35 | 3 |
| . Kelley | 25 | 14 | 101 | 7.2 | 22 | Ö |
| 1. Bandy | 21 | 10 | 89 | 8.9 | 25 | ő |
| . McKitty | 18 | 10 | 72 | 7.2 | 12 | ő |
| i. Michel | 13 | 9 | 53 | 5.9 | 9 | ŏ |
| D. Parham Jr. | 12 | 10 | 130 | 13.0 | 24 | ĭ |
| . Horvath | 8 | 5 | 8 | 1.6 | 5 | 2 |
| S. Smartt | 5 | 4 | 17 | 4.3 | 8 | 0 |
| J. Guyton | 4 | 2 | 64 | 32.0 | 54 | 0 |
| . Spiller | 3 | 3 | 13 | 4.3 | 8 | 0 |
| R. Rodgers | 3 | 1 | 4 | 4.0 | 4 | 0 |
| Rountree III | 2 | 2 | 14 | 7.0 | 13 | 0 |
| J. Moore Jr. | 2 | 1 | 5 | 5.0 | 5 -2 | 0 |
| J. Herbert | 2 | 2 | -10 | -5.0 | -2 | 0 |
| TEAM Opponents | 687 479 | 485 310 | 4,791 3,693 | 9.9 11.9 | 55 60t | 26 24 |
| INTERCEPTIONS | | | | | LONG | TD |
| 3. Callahan | NO. 3 | YDS 37 | AVG 12.3 | | 26t | 1 |
| A. Samuel Jr. | 3 | 14 | 4.7 | | 11 | ó |
| N. Adderley | 2 | 30 | 15.0 | | 30 | Ö |
| D. James Jr. | 2 2 | 0 | 0.0 | | 0 | Ö |
| M. Davis | 1 | 30 | 30.0 | | 30 | 0 |
| D. Tranquill | 1 | 20 | 20.0 | | 20 | 0 |
| A. Gilman | 1 | 18 | 18.0 | | 18 | 0 |
| K. Murray Jr. | 1 | 16 | 16.0 | | 16 | 0 |
| S. Joseph-Day | 11 | 4 | 4.0 | | 4 | 0 |
| TEAM | 15 | 169 | 11.3 13.6 | | 30 | 1 |
| OPPONENTS | 11 | 150 | | | 99t | |
| FUMBLES | EHM | LOT | | | DEG | TD |
| A. Ekeler | FUM | LST | FF | | REC | |
| | FUM 5 | 3 | 0 | | 1 | 0 |
| | 8 | 3 3 | 0 0 | | 1 4 | 0 0 |
| D. Carter | 8 3 | 3 3 2 | 0 0 0 | | 1 4 0 | 0 0 0 |
| D. Carter K. Allen | 8 3 1 | 3 3 2 1 | 0 0 0 0 | | 1 4 0 0 | 0 0 0 0 |
| D. Carter K. Allen F. McKitty | 8 3 1 1 | 3 3 2 1 0 | 0 0 0 0 | | 1 4 0 0 1 | 0 0 0 0 |
| D. Carter K. Allen F. McKitty J. Palmer | 8 3 1 1 1 | 3 3 2 1 0 | 0 0 0 0 0 | | 1 4 0 0 1 | 0 0 0 0 0 |
| D. Carter K. Allen T. McKitty J. Palmer M. Bandy | 8 3 1 1 1 0 | 3 2 1 0 0 | 0 0 0 0 1 | | 1 4 0 0 1 0 | 0 0 0 0 0 0 |
| D. Carter K. Allen F. McKitty J. Palmer M. Bandy J. Salver | 8 3 1 1 1 0 0 | 3 2 1 0 0 0 | 0 0 0 0 1 0 | | 1 4 0 0 1 0 1 | 0 0 0 0 0 0 0 |
| D. Carter K. Allen F. McKitty J. Palmer M. Bandy J. Salyer TEAM | 8 3 1 1 1 0 0 | 3 2 1 0 0 0 | 0 0 0 0 1 0 | | 1 4 0 0 1 0 1 1 | 0 0 0 0 0 0 0 |
| D. Carter K. Allen I. McKitty J. Palmer M. Bandy J. Salyer TEAM DPPONENTS | 8 3 1 1 0 0 19 22 | 3 2 1 0 0 0 9 | 0 0 0 0 1 0 | T. | 1 4 0 0 1 0 1 1 1 8 | 0 0 0 0 0 0 0 |
| D. Carter K. Allen T. McKitty J. Palmer M. Bandy J. Salyer TEAM POPPONENTS PUNTING | 8 3 1 1 0 0 19 22 | 3 3 2 1 0 0 0 0 0 9 10 | 0 0 0 0 1 0 0 | TB 5 | 1 4 0 0 1 0 1 1 1 8 | 0 0 0 0 0 0 0 0 |
| D. Carter C. Allen T. McKitty J. Palmer M. Bandy J. Salyer TEAM JPPONENTS PUNTING J. Scott | 8 3 1 1 1 0 0 0 19 22 No. | 3 3 2 1 0 0 0 0 0 9 10 | 0 0 0 0 1 0 1 0 NET 41.5 | TB 5 5 | 1 4 0 0 1 1 1 1 8 5 | 0 0 0 0 0 0 0 0 0 |
| D. Carter C. Allen T. McKitty J. Palmer M. Bandy J. Salyer TEAM JPPONENTS PUNTING J. SCOTT TEAM | 8 3 1 1 0 0 19 22 | 3 3 2 1 0 0 0 0 0 9 10 | 0 0 0 0 1 0 0 | TB 5 5 3 | 1 4 0 0 1 0 1 1 1 8 | 0 0 0 0 0 0 0 0 |
| D. Carter (, Allen T. McKitty J. Palmer M. Bandy J. Salyer TEAM POPPONENTS PUNTING J. Scott TEAM DPPONENTS | 8 3 1 1 1 0 0 19 22 No. 73 73 66 | 3 3 2 1 0 0 0 0 9 10 YDS AVG 3,186 43.6 3,186 43.6 3,186 43.6 3,186 43.6 | 0 0 0 0 1 0 1 0 NET 41.5 41.5 42.8 | 5 3 | 1 4 4 0 0 0 1 1 0 1 1 1 1 8 5 5 1 1 1 1 2 8 60 60 28 60 60 26 74 | 0 0 0 0 0 0 0 0 |
| D. Carter (. Allen T. McKitty D. Palmer M. Bandy J. Salver TEAM DPPONENTS PUNTING J. SCOTT TEAM DPPONENTS PUNT RETURNS D. Carter D. C. Carter | 8 3 1 1 1 0 0 0 19 22 22 NO. 73 73 66 | 3 3 2 1 1 0 0 0 0 0 9 10 | 0 0 0 0 1 0 1 0 NET 41.5 41.5 42.8 YDS 339 | 5 3 AVG 11.7 | 1 4 4 0 0 0 0 1 1 0 0 1 1 1 1 1 1 1 1 1 | 0 0 0 0 0 0 0 0 0 0 0 0 0 0 0 0 0 0 0 |
| D. Carter (, Allen I. McKitty J. Palmer M. Bandy J. Salyer IEAM DOPPONENTS PUNTING J. SCOTT IEAM DIPPONENTS PUNT RETURNS D. Carter IEAM | 8 3 1 1 1 0 0 0 19 22 22 NO. 73 73 66 | 3 3 2 1 1 0 0 0 0 0 9 10 | 0 0 0 0 1 0 1 0 NET 41.5 41.5 42.8 YDS 339 | 5 3 AVG 11.7 | 1 4 4 0 0 0 0 1 1 0 0 1 1 1 1 1 1 1 1 1 | 0 0 0 0 0 0 0 0 0 0 0 0 0 0 0 0 0 0 0 |
| D. Carter (A. Allen I. McKitty J. Palmer M. Bandy J. Salyer FEAM DOPPONENTS PUNTING J. Scott FEAM DIPPONENTS PUNT RETURNS D. Carter FEAM DOPPONENTS | 8 3 1 1 1 0 0 19 222 NO. 73 73 66 RET 29 29 | 3 3 2 1 0 0 0 0 0 7 9 10 YDS AVG 3,186 43.6 3,186 43.6 3,223 48.8 FC 17 17 33 | 0 0 0 0 1 0 0 1 0 0 1 0 0 1 41.5 41.5 42.8 YDS 339 339 339 58 | 5 3 AVG | 1 4 4 0 0 0 0 1 1 0 0 1 1 1 1 8 8 5 5 1 1 1 1 1 8 8 5 28 60 28 60 26 70 26 26 70 28 28 15 | 0 0 0 0 0 0 0 0 0 0 0 0 0 0 0 0 0 0 0 |
| D. Carter (. Allen T. McKitty J. Palmer M. Bandy J. Salver TEAM DPPONENTS PUNTING J. SCOTT TEAM DPPONENTS PUNT RETURNS D. Carter TEAM DPPONENTS KICKOFF RETURNS KICKOFF RETURNS | 8 3 1 1 1 0 0 19 222 NO. 73 73 66 RET 29 29 | 3 3 2 1 0 0 0 0 0 7 9 10 YDS AVG 3,186 43.6 3,186 43.6 3,223 48.8 FC 17 17 33 | 0 0 0 0 1 0 0 1 0 0 1 0 0 1 41.5 41.5 42.8 YDS 339 339 339 58 | 5 3 AVG 11.7 | 1 4 4 0 0 0 0 1 1 0 0 1 1 1 1 8 8 5 5 1 1 1 1 1 8 8 5 28 60 28 60 26 70 26 26 70 28 28 15 | 0 0 0 0 0 0 0 0 0 0 0 0 0 0 0 0 0 0 0 |
| D. Carter A. Allen T. McKitty J. Palmer M. Bandy J. Salyer TEAM DPPONENTS PUNTING J. Scott TEAM DPPONENTS PUNT RETURNS D. Carter JEAM DPPONENTS LICENS ELICENS ELICENS LICENS LIC | 8 3 1 1 1 0 0 19 22 No. 73 66 RET 29 29 19 | 3 3 2 1 0 0 0 0 0 0 0 0 0 0 0 0 0 0 0 0 0 0 | 0 0 0 0 0 1 0 0 NET 41.5 41.5 42.8 YDS 339 339 58 | 5 3 AVG 11.7 | 1 4 4 0 0 0 0 1 1 0 0 1 1 1 1 8 5 1 1 1 1 1 8 5 1 1 1 1 1 1 1 | 0 0 0 0 0 0 0 0 0 0 0 0 0 0 0 0 0 0 0 |
| D. Carter C. Allen T. McKitty J. Palmer M. Bandy J. Salver TEAM DPPONENTS PUNTING J. Scott TEAM DPPONENTS PUNT RETURNS D. Carter TEAM DPPONENTS PUNT RETURNS D. Carter J. KCICKOFF RETURNS D. Carter J. Kelley J. Kelley | 8 3 1 1 1 0 0 19 22 NO. 73 73 66 RET 29 29 29 19 NO. 26 1 | 3 3 2 1 0 0 0 0 0 9 10 YDS AVG 43.6 3,186 43.6 3,1223 48.8 FC 17 17 33 497 15 | 0 0 0 0 0 1 0 0 1 0 0 1 0 0 1 1 0 0 1 1,5 41.5 42.8 YDS 339 339 58 | 5 3 AVG 11.7 | 1 4 4 0 0 0 0 1 1 0 0 1 1 1 1 1 1 1 1 1 | 0 0 0 0 0 0 0 0 0 0 0 0 0 0 0 0 0 0 0 |
| D. Carter (A. Allen I. McKitty J. Palmer M. Bandy J. Salver IEAM J. Salver J. Salver J. Salver J. Scott J. Scot | 8 3 1 1 1 0 0 19 22 NO. 73 73 66 RET 29 29 29 19 NO. 26 1 | 3 3 2 1 0 0 0 0 0 9 10 YDS AVG 43.6 3,186 43.6 3,1223 48.8 FC 17 17 33 497 15 | 0 0 0 0 0 1 0 0 1 0 0 1 0 0 1 1 0 0 1 1,5 41.5 42.8 YDS 339 339 58 | 5 3 AVG 11.7 | 1 4 4 0 0 0 0 1 1 0 0 1 1 1 1 1 1 1 1 1 | 0 0 0 0 0 0 0 0 0 0 0 0 0 0 0 0 0 0 0 |
| D. Carter A. Allen J. McKitty J. Palmer M. Bandy J. Salyer J. Salyer J. Sott J. Scott J. Scot | 8 3 1 1 1 0 0 19 22 NO. 73 73 66 RET 29 19 29 19 | 3 3 2 1 1 0 0 0 0 0 0 0 0 0 0 0 0 0 0 0 0 0 | 0 0 0 0 0 1 0 0 NET 41.5 41.5 42.8 YDS 339 339 58 AVG 19.0 19.0 21.1 | 5 3 AVG 11.7 | 1 4 4 0 0 0 0 1 1 0 0 1 1 1 1 8 5 5 1 1 1 1 8 5 5 1 1 1 1 1 1 | 0 0 0 0 0 0 0 0 0 0 0 0 0 0 0 0 0 0 0 |
| D. Carter K. Allen T. McKitty J. Palmer M. Bandy J. Salyer TEAM OPPONENTS PUNTING J. SCOTT TEAM OPPONENTS D. Carter TEAM OPPONENTS KICKOFF RETURNS D. Carter J. Kelley J. Kelley FIELD GOALS | 8 3 1 1 1 0 0 19 22 NO. 73 73 66 RET 29 19 29 19 | 3 3 2 1 1 0 0 0 0 0 0 0 0 0 0 0 0 0 0 0 0 0 | 0 0 0 0 0 1 0 0 NET 41.5 41.5 42.8 YDS 339 339 58 AVG 19.0 19.0 21.1 | 5 3 AVG 11.7 | 1 4 4 0 0 0 0 1 1 0 0 1 1 1 1 8 8 5 5 1 1 1 1 1 1 1 1 1 1 1 1 | 0 0 0 0 0 0 0 0 0 0 0 0 0 0 0 0 0 0 0 |
| D. Carter K. Allen T. McKitty J. Palmer M. Bandy J. Salyer TEAM OPPONENTS PUNTING J. Scott TEAM OPPONENTS PUNT RETURNS D. Carter TEAM OPPONENTS KICKOFF RETURNS D. Carter J. Kelley TEAM OPPONENTS FIELD GOALS D. Hopkins | 8 3 1 1 1 0 0 19 29 29 73 66 RET 29 19 29 19 29 19 19 27 15 15 15 15 15 15 15 15 15 15 15 15 15 | 3 3 2 1 1 0 0 0 0 0 9 10 | 0 0 0 0 0 1 0 0 NET 41.5 41.5 42.8 YDS 339 58 AVG 19.1 15.0 21.1 30-39 6/6 | 5 3 AVG 11.7 | 1 4 4 0 0 0 0 1 1 0 0 1 1 1 1 8 5 5 1 1 1 1 8 5 5 1 1 1 1 1 1 | 0 0 0 0 0 0 0 0 0 0 0 0 0 0 0 0 0 0 0 |
| D. Carter K. Allen T. McKitty J. Palmer M. Bandy J. Salyer TEAM OPPONENTS PUNTING J. SCOUT TEAM OPPONENTS PUNT RETURNS D. Carter TEAM OPPONENTS KICKOFF RETURNS D. Carter J. Kelley TEAM OPPONENTS PILL SALVEY J. KELLEY TEAM OPPONENTS D. Carter J. Kelley TEAM OPPONENTS FIELD GOALS D. Hopkins T. Bertolet | 8 3 1 1 1 0 0 19 22 NO. 73 73 66 RET 29 29 19 NO. 26 1 27 15 1-19 0,0 | 3 3 2 1 0 0 0 0 0 0 0 0 0 0 0 0 0 0 0 0 0 0 | 0 0 0 0 0 1 0 0 1 0 0 1 41.5 41.5 42.8 YDS 339 339 339 58 42.8 19.1 15.0 19.0 21.1 | 5 3 AVG 11.7 11.7 3.1 | 1 4 4 0 0 0 0 1 1 0 0 1 1 1 1 1 1 1 1 1 | 0 0 0 0 0 0 0 0 0 0 0 0 0 0 0 0 0 0 0 |
| TEAM OPPONENTS PUNTING J. Scott TEAM OPPONENTS PUNT RETURNS D. Carter TEAM OPPONENTS KICKOFF RETURNS D. Carter | 8 3 1 1 1 0 0 19 29 29 73 66 RET 29 19 29 19 29 19 19 27 15 15 15 15 15 15 15 15 15 15 15 15 15 | 3 3 2 1 1 0 0 0 0 0 9 10 | 0 0 0 0 0 1 0 0 NET 41.5 41.5 42.8 YDS 339 58 AVG 19.1 15.0 21.1 30-39 6/6 | 5 3 AVG 11.7 11.7 3.1 | 1 4 4 0 0 0 0 1 1 0 0 1 1 1 1 8 5 5 1 1 1 1 8 5 5 1 1 1 1 1 1 | 0 0 0 0 0 0 0 0 0 0 0 0 0 0 0 0 0 0 0 |

SACKS: K. Mack 8.0, M. Fox 6.5, D. Tranquill 5.0, K. Van Noy 5.0, D. James Jr. 4.0, J. Bosa 2.5, C. Rumph II 2.0, S. Joseph-Day 2.0, A. Johnson 1.0, J. Gaziano 1.0, M. Davis 1.0, K. Murray Jr. 1.0, J. Tillery 1.0, TM 40.0, OPP 39.0 FUM/LOST: J. Herbert 8/3, A. Ekeler 5/3, D. Carter 3/2, K. Allen 1/1, T. McKitty 1/0, J. Palmer 1/0, TM 19/9, OPP 22/10

| * PASSING | ATT | CMP | YDS | CMP% | YDS/ATT | TD | TD% | INT | INT% | LONG | SACK | LOST | RATING |
|------------|-----|-----|-------|------|---------|----|-----|-----|------|------|------|------|--------|
| J. Herbert | 699 | 477 | 4,739 | 68.2 | 6.8 | 25 | 3.6 | 10 | 1.4 | 55 | 38 | 206 | 93.2 |
| C. Daniel | 12 | 8 | 52 | 66.7 | 4.3 | 1 | 8.3 | 0 | 0.0 | 13 | 1 | 1 | 103.5 |
| TEAM | 711 | 485 | 4,791 | 68.2 | 6.7 | 26 | 3.7 | 10 | 1.4 | 55 | 39 | 207 | 93.3 |
| OPPONENTS | 505 | 310 | 3,693 | 61.4 | 7.3 | 24 | 4.8 | 14 | 2.8 | 60t | 40 | 287 | 0.88 |

²⁻Pt Conv: G. Everett 1, J. Palmer 1, **TM** 2-2, **0PP** 1-2

ÔPP: (236, 556) (19G, 316) (226, 23G, 23G) (46WL, 40G) (45WR, 54WR) (51G, 27G, 48G) (46G, 34G, 50G (29G, 50WR) (20G, 26G, 20G) (33G, 52G, 30G) (43G, 49WL) (55G, 52B, 25G) (55G) (51WR) (46G) (23G) (33G)

LAST MATCHUP VS. CHARGERS



2022 WEEK 3

67,964 ■ SoFi Stadium ■ Sep 25, 2022



| Jacksonville Jaguars | 0 | 16 | 15 | 7 | _ | 38 |
|----------------------|---|----|----|---|---|----|
| Los Angeles Chargers | | 7 | 3 | 0 | _ | 10 |

| SCORING DRIVES | | | | | | | | |
|----------------|----------|--|--|--|--|--|--|--|
| JAX | LAC | | | | | | | |
| 3 | 0 | | | | | | | |
| 6 | 0 | | | | | | | |
| 13 | 0 | | | | | | | |
| 13 | 7 | | | | | | | |
| 16 | 7 | | | | | | | |
| 16 | 10 | | | | | | | |
| 23 | 10 | | | | | | | |
| 31 | 10 | | | | | | | |
| 38 | 10 | | | | | | | |
| | 23 31 | | | | | | | |

| JACKSONVILLE JAGUARS | | | | | | | | | | |
|----------------------|-----|-----|-----|------------|------|----|-----|-------|--|--|
| PASSING | ATT | СР | YDS | SK/YD | TD | LG | INT | RTG | | |
| Trevor Lawrence | 39 | 28 | 262 | 0/0 | 3 | 35 | 0 | 115.5 | | |
| TOTAL | 39 | 28 | 262 | 0/0 | 3 | 35 | 0 | 115.5 | | |
| RUSHING | | ATT | YDS | ; <i>I</i> | AVG | | LG | TD | | |
| James Robinson | | 17 | 100 |) | 5.9 | 5 | 0t | 1 | | |
| Travis Etienne Jr. | | 13 | 45 | i | 3.5 | | 9 | C | | |
| Trevor Lawrence | | 3 | 7 | , | 2.3 | | 6 | C | | |
| Evan Engram | | 1 | C |) | 0.0 | | 0 | C | | |
| Zay Jones | | 1 | 0 |) | 0.0 | | 0 | C | | |
| C.J. Beathard | | 1 | -1 | | -1.0 | | -1 | C | | |
| TOTAL | | 36 | 151 | | 4.2 | 50 | DΤ | 1 | | |
| RECEIVING | | NO | YDS | | AVG | | G | TD | | |
| Zay Jones | | 10 | 85 | | 8.5 | | 16 | 1 | | |
| Christian Kirk | | 6 | 72 | | 12.0 | | 35 | 1 | | |
| Marvin Jones Jr. | | 4 | 33 | | 8.3 | 1 | 1t | 1 | | |
| Travis Etienne Jr. | | 3 | 30 | | 10.0 | | 16 | 0 | | |
| James Robinson | | 3 | 16 | | 5.3 | | 7 | 0 | | |
| Jamal Agnew | | 1 | 17 | | 17.0 | | 17 | 0 | | |
| Evan Engram | | 1 | 9 | | 9.0 | | 9 | 0 | | |
| TOTAL | | 28 | 262 | | 9.4 | 3 | 35 | 3 | | |

| FIELD COALC | FOM | /EOA | DED | DENIT | DEC | 111.72 |
|------------------|-----|------|-----|-------|-----|--------|
| Tre Herndon | 6 | 5 | 1 | 0.0 | 0.0 | 0 |
| Devin Lloyd | 7 | 5 | 2 | 0.0 | 0.0 | 1 |
| Foyesade Oluokun | 8 | 7 | 1 | 0.0 | 0.0 | 0 |

| FIELD GOALS | FGM/FGA | PERCENT | RESULTS |
|-----------------|---------|---------|--------------|
| Riley Patterson | 3-3 | 100.0 | (22, 23, 23) |
| TOTAL | 3-3 | 100.0 | |

| LUS ANGELES CHARGERS | | | | | | | | | | |
|----------------------|-----|----|-----|-------|----|----|-----|------|--|--|
| PASSING | ATT | CP | YDS | SK/YD | TD | LG | INT | RTG | | |
| Justin Herbert | 45 | 25 | 297 | 1/11 | 1 | 54 | 1 | 74.0 | | |
| TOTAL | 45 | 25 | 297 | 1/11 | 1 | 54 | 1 | 74.0 | | |

| RUSHING | ATT | YDS | AVG | LG | TD |
|----------------|-----|-----|------|----|----|
| Sony Michel | 5 | 22 | 4.4 | 8 | 0 |
| Justin Herbert | 1 | 7 | 7.0 | 7 | 0 |
| Austin Ekeler | 4 | 5 | 1.3 | 3 | 0 |
| Joshua Kelley | 1 | -3 | -3.0 | -3 | 0 |
| DeAndre Carter | 1 | -5 | -5.0 | -5 | 0 |
| TOTAL | 12 | 26 | 2.2 | 8 | 0 |

| RECEIVING | NO | YDS | AVG | LG | TD |
|----------------|----|-----|------|-----|----|
| Austin Ekeler | 8 | 48 | 6.0 | 12 | 0 |
| Joshua Palmer | 6 | 99 | 16.5 | 45 | 0 |
| DeAndre Carter | 3 | 31 | 10.3 | 17 | 0 |
| Jalen Guyton | 2 | 64 | 32.0 | 54 | 0 |
| Gerald Everett | 2 | 25 | 12.5 | 14 | 0 |
| Joshua Kelley | 2 | 6 | 3.0 | 8 | 0 |
| Mike Williams | 1 | 15 | 15.0 | 15t | 1 |
| Sony Michel | 1 | 9 | 9.0 | 9 | 0 |
| TOTAL | 25 | 297 | 11.9 | 54 | 1 |

| TOP DEFENSE | TOT | SOLO | AST | SCK | YDS | INT |
|-----------------|-----|------|-----|-----|-----|-----|
| Drue Tranquill | 11 | 9 | 2 | 0.0 | 0.0 | 0 |
| Michael Davis | 10 | 8 | 2 | 0.0 | 0.0 | 0 |
| Derwin James Jr | 9 | 4 | 5 | 0.0 | 0.0 | Ο |

| FIELD GOALS | FGM/FGA | PERCENT | RESULTS |
|----------------|---------|---------|---------|
| Dustin Hopkins | 1-1 | 100.0 | (25) |
| TOTAL | 1-1 | 100.0 | |

| Team Statistics | Jaguars | Chargers |
|------------------------------|----------|----------|
| First Downs | 25 | 16 |
| 3rd-Down Eff. (Made/Att/Pct) | 8/15/53% | 5/13/38% |
| 4th-Down Eff. (Made/Att/Pct) | 2/3/67% | 0/2/0% |
| Total Net Yards | 413 | 312 |
| Total Plays | 75 | 58 |
| Yards Per Play | 5.5 | 5.4 |
| Rushes/Net Yards | 36/151 | 12/26 |
| Net Passing | 262 | 286 |
| Pass Attempts/Completions | 39/28 | 45/25 |
| Had Intercepted | 0 | 1 |
| Sacked/Yards Lost | 0/0 | 1/11 |
| Punts/Average | 1/56.0 | 4/43.8 |
| Penalties/Yards | 2/10 | 7/54 |
| Fumbles/Lost | 0/0 | 1/1 |
| Possession Time | 38:27 | 21:33 |

ALPHABETICAL ROSTER

| NO. | NAME | POS | HT | WT | DOB | EXP | COLLEGE | HOMETOWN | HOW ACQ |
|--------|---------------------------------|-----------|------------|------------|-----------------------|--------|---|----------------------------------|------------------|
| 7 | Agnew, Jamal | WR | 5-10 | 190 | 4/3/1995 | 6 | San Diego | San Diego, Calif. | UFA (DET)-'21 |
| | Allen, Josh | OLB | 6-5 | 255 | 7/13/1997 | 4 | Kentucky | Montclair, N.J. | D1-'19 |
| | Arnold, Dan | TE | 6-6 | 240 | 3/15/1995 | 5 | Wisconsin-Platteville | Janesville, Wisc. | T (CAR)-'21 |
| | Beathard, C.J. | QB | 6-2 | 215 | 11/16/1993 | 6 | lowa | Franklin, Tenn. | UFA (S.F.)-'21 |
| | Brown, Montaric | CB | 6-0 | 190 | 8/24/1999 | R | Arkansas | Ashdown, Ark. | D7-'22 |
| | Campbell, Tevaughn | CB | 6-0 | 200 | 6/14/1993 | 4 | Regina | Toronto, Canada | FA-'22 |
| | Campbell, Tyson | CB | 6-1 | 195 | 3/17/2000 | 2 | Georgia | Miramar, Fla. | D2-'21 |
| | Chaisson, K'Lavon | OLB | 6-3 | 245 | 7/25/1999 | 3 | LSU | Houston, Texas | D1-'20 |
| | Cisco, Andre | S | 6-0 | 210 | 3/23/2000 | 2 | Syracuse | Queens, N.Y. | D3-'21 |
| | Claybrooks, Chris | СВ | 5-9 | 180 | 7/17/1997 | 3 | Memphis | Nashville, Tenn. | D7-'20 |
| | Conner, Snoop | RB | 5-10 | 222 | 8/1/2000 | R | Mississippi | Hattiesburg, Miss. | D5-'22 |
| | Cooke, Logan | P | 6-5 | 230 | 7/28/1995 | 5 | Mississippi State | Darbun, Miss. | D7b-'18 |
| | Dixon, De'Shaan | 0LB | 6-4 | 247 | 12/16/1998 | R | Norfolk State | Chesapeake, Va. | FA-'22 |
| | Engram, Evan | TE | 6-3 | 240 | 9/2/1994 | 6 | Ole Miss | Powder Springs, Ga. | UFA (NYG)-'22 |
| | Etienne Jr., Travis | RB | 5-10 | 215 | 1/26/1999 | 2 | Clemson | Jennings, La. | D1-'21 |
| | Farrell, Luke | TE | 6-5 | 250 | 10/14/1997 | 2 | Ohio State | Perry, Ohio | D5-'21 |
| | Fatukasi, Folorunso | DL | 6-4 | 318 | 3/4/1995 | 5 | Connecticut | Far Rockaway, N.Y. | UFA (NYJ)-'22 |
| | Fortner, Luke | OL. | 6-4 | 307 | 5/15/1998 | R | Kentucky | Sylvania, Ohio | D3-'22 |
| | | DL | 6-4 | 290 | 9/23/1992 | | | Melbourne, Australia | FA-'21 |
| | Gotsis, Adam | DT | 6-4 | 335 | | 6 3 | Georgia Tech Ohio State | | D3-'20 |
| | Hamilton, DaVon | | | | 2/1/1997 | | | Pickerington, Ohio | |
| | Hance, Blake | OL. | 6-5 | 310 | 1/11/1996 | 3 | Northwestern | Jacksonville, Ill. | W (S.F.)-'22 |
| | Hasty, JaMycal | RB | 5-8 | 205 | 9/12/1996 | 3 | Baylor | Longview, Texas | W (S.F.)-'22 |
| | Herndon, Tre | CB | 5-11 | 190 | 3/5/1996 | 5 | Vanderbilt | Chattanooga, Tenn. | FA-'18 |
| | Jenkins, Rayshawn | S | 6-1 | 200 | 1/25/1994 | 6 | Miami (Fla.) | St. Petersburg, Fla. | UFA (LAC)-'21 |
| | Johnson, Caleb | LB | 6-2 | 220 | 7/28/1998 | 2 | Houston Baptist | Point Loma, Calif. | W (CHI)-'22 |
| | Jones Jr., Marvin | WR | 6-2 | 199 | 3/12/1990 | 11 | California | Long Beach, Calif. | UFA (DET)-'21 |
| | Jones, Tim | WR | 6-1 | 200 | 5/15/1998 | 1 | Southern Mississippi | Biloxi, Miss. | FA-'21 |
| | Jones, Zay | WR | 6-2 | 200 | 3/30/1995 | 6 | East Carolina | Austin, Texas | UFA (L.V.)-'22 |
| | Junior, Gregory | CB | 6-0 | 190 | 6/21/1999 | R | Ouachita Baptist | Crossett, Ark. | D6-'22 |
| | Key, Arden | OLB | 6-5 | 240 | 5/3/1996 | 5 | LSU | College Park, Ga. | UFA (S.F.)-'22 |
| | Kirk, Christian | WR | 5-11 | 200 | 11/16/1996 | 5 | Texas A&M | Scottsdale, Ariz. | UFA (ARZ)-'22 |
| | Lawrence, Trevor | QB | 6-6 | 220 | 10/6/1999 | 2 | Clemson | Cartersville, Ga. | D1-'21 |
| | Ledbetter, Jeremiah | DL | 6-3 | 299 | 5/29/1994 | 3 | Arkansas | Gainesville, Ga. | FA-'21 |
| | Little, Walker | 0L | 6-7 | 325 | 4/1/1999 | 2 | Stanford | Houston, Texas | D2-'21 |
| | Lloyd, Devin | LB | 6-3 | 235 | 9/30/1998 | R | Utah | Chula Vista, Calif. | D1-'22 |
| | Manhertz, Chris | TE | 6-6 | 260 | 4/10/1992 | 7 | Canisius | Bronx, N.Y. | UFA (CAR)-'21 |
| | Matiscik, Ross | LS | 6-0 | 240 | 9/13/1996 | 3 | Baylor | McKinney, Texas | FA-'20 |
| | Muma, Chad | LB | 6-3 | 239 | 8/18/1999 | R | Wyoming | Lone Tree, Colo. | D3-'22 |
| | Oluokun, Foyesade | LB | 6-2 | 230 | 8/2/1995 | 5 | Yale | St. Louis, Mo. | UFA (ATL)-'22 |
| | Patterson, Riley | K | 6-0 | 190 | 9/7/1999 | 2 | Memphis | Edwardsville, Ill. | W (DET)-'22 |
| | Peters, Corey | DL | 6-3 | 335 | 6/8/1988 | 12 | Kentucky | Louisville, KY | FA-'22 |
| | Pryor, Kendric | WR | 5-11 | 189 | 1/6/1998 | R | Wisconsin | Hazel Crest, Ill. | W (CIN)-'22 |
| | Quarterman, Shaquille | LB | 6-0 | 240 | 10/28/1997 | 3 | Miami (Fla.) | Orange Park, Fla. | D4-'20 |
| | Robertson-Harris, Roy | DL | 6-5 | 290 | 7/23/1993 | 7 | Texas-El Paso | Oakland, Calif. | UFA (CHI)-'21 |
| | Scherff, Brandon | OL | 6-5 | 315 | 12/26/1991 | 8 | lowa | Denison, Iowa | UFA (WAS)-'22 |
| | Shatley, Tyler | 0L | 6-3 | 305 | 5/5/1991 | 9 | Clemson | Icard, N.C. | FA-'14 |
| | Taylor, Jawaan | OL. | 6-5 | 330 | 11/25/1997 | 4 | Florida | Cocoa, Fla. | D2-'19 |
| | Thomas, Daniel | S | 5-10 | 215 | 7/1/1998 | 3 | Auburn | Montgomery, Ala. | D5a-'20 |
| | Van Lanen, Cole | OL. | 6-5 | 312 | 4/23/1998 | 2 | Wisconsin | Green Bay, Wis. | T (G.B.)-'22 |
| | Walker, Travon | OLB | 6-5 | 272 | 12/18/2000 | R | Georgia | Thomaston, Ga. | D1-'22 |
| | Williams, Darious | CB | 5-9 | 187 | 3/15/1993 | 5 | Alabama-Birmingham | Jacksonville, Fla. | UFA (LAR)-'22 |
| | Wingard, Andrew | S | 6-0 | 200 | 12/5/1996 | 4 | Wyoming | Arvada, Colo. | FA-'19 |
| | Willigal d, Alldrew | 3 | 0-0 | 200 | 12/3/1770 | 4 | wyoning | Ai vaua, Coto. | FA- 17 |
| | | | | | | | - | | |
| actice | Squad (16) | | , . | 000 | 0/00/0 | - | N . B | 5 · · · · = | F. 100 |
| | Austin Jr., Kevin | WR | 6-2 | 200 | 3/30/2000 | R | Notre Dame | Fort Lauderdale, Fla. | FA-'22 |
| | Charlton, Taco | DE/OLB | 6-6 | 270 | 11/7/1994 | 6 | Michigan | Columbus, Ohio | FA-'22 |
| | Cronk, Coy | OL. | 6-4 | 318 | 1/18/1998 | 1 | lowa | Lafayette, Ind. | FA-'21 |
| | Gillespie, Tyree | S | 6-0 | 210 | 9/5/1997 | 2 | Missouri | Ocala, Fla. | W (TEN)-'22 |
| | McCourt, James | K | 6-1 | 216 | 11/9/1997 | R | Illinois | Parkland, Fla. | W (LAC)-'22 |
| | Moore, Jaylon | WR | 5-11 | 198 | 7/1/1997 | 1 | Tennessee-Martin | Memphis, TN | FA-'22 |
| | Murray, Jimmy | 0L | 6-5 | 318 | 5/5/1995 | 3 | Holy Cross | Evanston, IL | FA-'22 |
| | Oyelola, Ayo | S | 5-11 | 213 | 10/19/1998 | R | University of Nottingham | Essex, England | FA-'22 |
| | Perry, E.J. | QB | 6-2 | 210 | 1/1/1998 | R | Brown | Andover, Mass. | FA-'22 |
| | Prince, Gerrit | TE | 6-5 | 241 | 8/25/1997 | R | Alabama Birmingham | Shawnee, Kan. | FA-'22 |
| | Sanborn, Garrison | LS | 6-1 | 240 | 7/31/1985 | 10 | Florida State | Tampa, FL | FA-"22 |
| | Sargent, Mekhi | RB | 5-8 | 208 | 10/8/1997 | 2 | lowa | Key West, Fla. | W (LAR)-'21 |
| | Thompson, Deionte | S | 6-1 | 195 | 2/11/1997 | 4 | Alabama | Orange, TX | FA-'22 |
| | Thurman, Nick | DT | 6-4 | 295 | 6/12/1995 | 3 | Houston | Dallas, Texas | FA-'22 |
| | Williams, Darryl | OL. | 6-3 | 304 | 6/10/1997 | 2 | Mississippi State | Bessemer. Ala. | FA-'22 |
| | Williams, Seth | WR | 6-3 | 211 | 4/10/2000 | 2 | Auburn | Cottondale, Ala. | FA-'22 |
| | | **** | 5 5 | | 7, 10, 2000 | - | ,,,,,,,,,,,,,,,,,,,,,,,,,,,,,,,,,,,,,,, | oottonaate, Ata. | 10.44 |
| | Pasamia (4) | | | | | | - | | |
| ured F | Reserve (6) | ٥. | , . | 215 | T /00 /4 000 | ^ | Ch. labata (Att.) | D-:: +: 0 | D / 100 |
| | Bartch, Ben | OL | 6-6 | 315 | 7/22/1998 | 3 | St. John's (Minn.) | Dayton, Ore. | D4-'20 |
| | Griffin, Shaquill | CB | 6-0 | 200 | 7/20/1995 | 6 | Central Florida | St. Petersburg, Fla. | UFA (SEA)-'21 |
| | Johnson, Willie | WR | 6-0 | 178 | 12/23/1996 | R | Marshall | Fort Myers, Fla. | FA-'22 |
| | Robinson, Cam | OL | 6-6 | 335 | 10/9/1995 | 6 | Alabama | West Monroe, La. | D2-'17 |
| | | | | | | | | | |
| | Smith, Jordan Smoot, Dawuane | OLB DL | 6-7 6-3 | 250 275 | 4/10/1998 3/2/1995 | 2 6 | Alabama-Birmingham Illinois | Lithonia, Ga. Groveport, Ohio | D4-'21 D3-'17 |



NUMERICAL ROSTER

| NO. | NAME | POS | НТ | WT | DOB | AGE | EXP | COLLEGE | HOMETOWN | HOW ACQ |
|---------|---------------------------------|-----------|------|-----|-----------|----------|-----|--------------------------|-----------------------|------------------|
| | Etienne Jr., Travis | RB | 5-10 | 215 | 1/26/99 | 23 | 2 | Clemson | Jennings, La. | D1-'21 |
| | Jenkins, Rayshawn | S | 6-1 | 200 | 1/25/94 | 28 | 6 | Miami (Fla.) | St. Petersburg, Fla. | UFA (LAC)-'21 |
| | Beathard, C.J. | QB | 6-2 | 215 | 11/16/93 | 29 | 6 | lowa | Franklin, Tenn. | UFA (S.F.)-'21 |
| | Cisco, Andre | S | 6-0 | 210 | 3/23/00 | 22 | 2 | Syracuse | Queens, N.Y. | D3-'21 |
| | Claybrooks, Chris | CB | 5-9 | 180 | 7/17/97 | 25 | 3 | Memphis | Nashville, Tenn. | D7-'20 |
| | Jones. Zav | WR | 6-2 | 200 | 3/30/95 | 27 | 6 | East Carolina | Austin, Texas | UFA (L.V.)-'22 |
| | Cooke, Logan | P | 6-5 | 230 | 7/28/95 | 27 | 5 | Mississippi State | Darbun, Miss. | D7b-'18 |
| | Patterson, Riley | K | 6-0 | 190 | 9/7/99 | 23 | 2 | Memphis | Edwardsville, Ill. | W (DET)-'22 |
| | Jones Jr., Marvin | WR | 6-2 | 199 | 3/12/90 | 32 | 11 | California | Long Beach, Calif. | UFA (DET)-'21 |
| | Kirk, Christian | WR | 5-11 | 200 | 11/16/96 | 26 | 5 | Texas A&M | Scottsdale, Ariz. | UFA (ARZ)-'22 |
| | | WR | 5-11 | 189 | | 25 | R | Wisconsin | | |
| | Pryor, Kendric | | | | 1/6/98 | | | | Hazel Crest, Ill. | W (CIN)-'22 |
| | Jones, Tim | WR | 6-1 | 200 | 5/15/98 | 24 | 1 | Southern Mississippi | Biloxi, Miss. | FA-'21 |
| | Lawrence, Trevor | QB | 6-6 | 220 | 10/6/99 | 23 | 2 | Clemson | Cartersville, Ga. | D1-'21 |
| | Engram, Evan | TE | 6-3 | 240 | 9/2/94 | 28 | 6 | Ole Miss | Powder Springs, Ga. | UFA (NYG)-'22 |
| | Thomas, Daniel | S | 5-10 | 215 | 7/1/98 | 24 | 3 | Auburn | Montgomery, Ala. | D5a-'20 |
| | Hasty, JaMycal | RB | 5-8 | 205 | 9/12/96 | 26 | 3 | Baylor | Longview, Texas | W (S.F.)-'22 |
| | Oluokun, Foyesade | LB | 6-2 | 230 | 8/2/95 | 27 | 5 | Yale | St. Louis, Mo. | UFA (ATL)-'22 |
| | Conner, Snoop | RB | 5-10 | 222 | 8/1/00 | 22 | R | Mississippi | Hattiesburg, Miss. | D5-'22 |
| | Campbell, Tevaughn | CB | 6-0 | 200 | 6/14/93 | 29 | 4 | Regina | Toronto, Canada | FA-'22 |
| | Brown, Montaric | CB | 6-0 | 190 | 8/24/99 | 23 | R | Arkansas | Ashdown, Ark. | D7-'22 |
| | Williams, Darious | CB | 5-9 | 187 | 3/15/93 | 29 | 5 | Alabama-Birmingham | Jacksonville, Fla. | UFA (LAR)-'22 |
| | Campbell, Tyson | CB | 6-1 | 195 | 3/17/00 | 22 | 2 | Georgia | Miramar, Fla. | D2-'21 |
| | Lloyd, Devin | LB | 6-3 | 235 | 9/30/98 | 24 | R | Utah | Chula Vista, Calif. | D1-'22 |
| | Junior, Gregory | CB | 6-0 | 190 | 6/21/99 | 23 | R | Ouachita Baptist | Crossett. Ark. | D6-'22 |
| | Herndon, Tre | CB | 5-11 | 190 | 3/5/96 | 26 | 5 | Vanderbilt | Chattanooga, Tenn. | FA-'18 |
| | Agnew, Jamal | WR | 5-10 | 190 | 4/3/95 | 27 | 6 | San Diego | San Diego, Calif. | UFA (DET)-'21 |
| | | OLB | 6-5 | 255 | 7/13/97 | 25 | 4 | Kentucky | | D1-'19 |
| | Allen, Josh | | | | | | | | Montclair, N.J. | D1- 19 FA-'19 |
| | Wingard, Andrew | S | 6-0 | 200 | 12/5/96 | 26 | 4 | Wyoming Georgia | Arvada, Colo. | |
| | Walker, Travon | OLB | 6-5 | 272 | 12/18/00 | 22 | R | 9 . | Thomaston, Ga. | D1-'22 |
| | Chaisson, K'Lavon | OLB | 6-3 | 245 | 7/25/99 | 23 | 3 | LSU | Houston, Texas | D1-'20 |
| | Matiscik, Ross | LS | 6-0 | 240 | 9/13/96 | 26 | 3 | Baylor | McKinney, Texas | FA-'20 |
| | Dixon, De'Shaan | OLB | 6-4 | 247 | 12/16/98 | 24 | R | Norfolk State | Chesapeake, Va. | FA-'22 |
| | Muma, Chad | LB | 6-3 | 239 | 8/18/99 | 23 | R | Wyoming | Lone Tree, Colo. | D3-'22 |
| | Key, Arden | OLB | 6-5 | 240 | 5/3/96 | 26 | 5 | LSU | College Park, Ga. | UFA (S.F.)-'22 |
| | Quarterman, Shaquille | LB | 6-0 | 240 | 10/28/97 | 25 | 3 | Miami (Fla.) | Orange Park, Fla. | D4-'20 |
| | Hamilton, DaVon | DT | 6-4 | 335 | 2/1/97 | 25 | 3 | Ohio State | Pickerington, Ohio | D3-'20 |
| | Johnson, Caleb | LB | 6-2 | 220 | 7/28/98 | 24 | 2 | Houston Baptist | Point Loma, Calif. | W (CHI)-'22 |
| | Scherff, Brandon | OL | 6-5 | 315 | 12/26/91 | 31 | 8 | lowa | Denison, Iowa | UFA (WAS)-'22 |
| | Shatley, Tyler | OL. | 6-3 | 305 | 5/5/91 | 31 | 9 | Clemson | Icard, N.C. | FA-'14 |
| | Van Lanen, Cole | OL. | 6-5 | 312 | 4/23/98 | 24 | 2 | Wisconsin | Green Bay, Wis. | T (G.B.)-'22 |
| | Little, Walker | OL OL | 6-7 | 325 | 4/1/99 | 23 | 2 | Stanford | Houston, Texas | D2-'21 |
| | | OL OL | 6-5 | 310 | 1/11/96 | 26 | 3 | Northwestern | | |
| | Hance, Blake | | | 330 | | | 4 | | Jacksonville, Ill. | W (S.F.)-'22 |
| | Taylor, Jawaan | OL. | 6-5 | | 11/25/97 | 25 | | Florida | Cocoa, Fla. | D2-'19 |
| | Fortner, Luke | OL. | 6-4 | 307 | 5/15/98 | 24 | R | Kentucky | Sylvania, Ohio | D3-'22 |
| | Manhertz, Chris | TE | 6-6 | 260 | 4/10/92 | 30 | 7 | Canisius | Bronx, N.Y. | UFA (CAR)-'21 |
| | Arnold, Dan | TE | 6-6 | 240 | 3/15/95 | 27 | 5 | Wisconsin-Platteville | Janesville, Wisc. | T (CAR)-'21 |
| | Farrell, Luke | TE | 6-5 | 250 | 10/14/97 | 25 | 2 | Ohio State | Perry, Ohio | D5-'21 |
| | Fatukasi, Folorunso | DL | 6-4 | 318 | 3/4/95 | 27 | 5 | Connecticut | Far Rockaway, N.Y. | UFA (NYJ)-'22 |
| | Robertson-Harris, Roy | DL | 6-5 | 290 | 7/23/93 | 29 | 7 | Texas-El Paso | Oakland, Calif. | UFA (CHI)-'21 |
| | Gotsis, Adam | DL | 6-4 | 290 | 9/23/92 | 30 | 6 | Georgia Tech | Melbourne, Australia | FA-'21 |
| | Peters, Corey | DL | 6-3 | 335 | 6/8/88 | 34 | 12 | Kentucky | Louisville, KY | FA-'22 |
| | Ledbetter, Jeremiah | DL | 6-3 | 299 | 5/29/94 | 28 | 3 | Arkansas | Gainesville. Ga. | FA-'21 |
| | • • | | - | | | - | | | • | |
| ctice | Squad (16) | | | | | | • | | | |
| | Perry, E.J. | QB | 6-2 | 210 | 1/1/98 | 25 | R | Brown | Andover, Mass. | FA-'22 |
| | McCourt, James | K | 6-1 | 216 | 11/9/97 | 25 | R | Illinois | Parkland, Fla. | W (LAC)-'22 |
| | Thompson, Deionte | S | 6-1 | 195 | 2/11/97 | 25 | 4 | Alabama | Orange, TX | FA-'22 |
| | Gillespie, Tyree | S S | 6-0 | 210 | 9/5/97 | 25 25 | 2 | Missouri | | W (TEN)-'22 |
| | | | | | | | | | Ocala, Fla. | |
| | Oyelola, Ayo | S | 5-11 | 213 | 10/19/98 | 24 | R | University of Nottingham | Essex, England | FA-'22 |
| | Sargent, Mekhi | RB | 5-8 | 208 | 10/8/97 | 25 | 2 | lowa | Key West, Fla. | W (LAR)-'21 |
| | Sanborn, Garrison | LS | 6-1 | 240 | 7/31/85 | 37 | 10 | Florida State | Tampa, FL | FA-"22 |
| | Williams, Darryl | OL. | 6-3 | 304 | 6/10/97 | 25 | 2 | Mississippi State | Bessemer, Ala. | FA-'22 |
| | Murray, Jimmy | 0L | 6-5 | 318 | 5/5/95 | 27 | 3 | Holy Cross | Evanston, IL | FA-'22 |
| | Cronk, Coy | OL | 6-4 | 318 | 1/18/98 | 24 | 1 | lowa | Lafayette, Ind. | FA-'21 |
| | Austin Jr., Kevin | WR | 6-2 | 200 | 3/30/00 | 22 | R | Notre Dame | Fort Lauderdale, Fla. | FA-'22 |
| | Williams, Seth | WR | 6-3 | 211 | 4/10/00 | 22 | 2 | Auburn | Cottondale, Ala. | FA-'22 |
| | Moore, Jaylon | WR | 5-11 | 198 | 7/1/97 | 25 | 1 | Tennessee-Martin | Memphis, TN | FA-'22 |
| | Prince, Gerrit | TE | 6-5 | 241 | 8/25/97 | 25 | R | Alabama Birmingham | Shawnee, Kan. | FA-'22 |
| | Charlton, Taco | DE/OLB | 6-6 | 270 | 11/7/94 | 28 | 6 | Michigan | Columbus, Ohio | FA-'22 |
| | Thurman, Nick | DE/OLB | 6-4 | 295 | 6/12/95 | 27 | 3 | Houston | Dallas, Texas | FA-22 FA-22 |
| | . marriary Mick | 5. | J - | _,, | 5, 12, 15 | | | | Samus, Texas | |
| ıred F | Reserve (6) | | | | | | - | | | |
| _, cu r | Griffin, Shaquill | СВ | 6-0 | 200 | 7/20/95 | 27 | 6 | Central Florida | St. Petersburg, Fla. | UFA (SEA)-'21 |
| | | | | 335 | | | | Alabama | | D2-'17 |
| | Robinson, Cam | OL | 6-6 | | 10/9/95 | 27 | 6 | | West Monroe, La. | |
| | Bartch, Ben | OL. | 6-6 | 315 | 7/22/98 | 24 | 3 | St. John's (Minn.) | Dayton, Ore. | D4-'20 |
| | Johnson, Willie | WR | 6-0 | 178 | 12/23/96 | 26 | R | Marshall | Fort Myers, Fla. | FA-'22 |
| | | | 6-3 | 275 | 3/2/95 | 27 | 6 | Illinois | Groveport, Ohio | D3-'17 |
| | Smoot, Dawuane Smith, Jordan | DL OLB | 6-7 | 250 | 4/10/98 | 24 | 2 | Alabama-Birmingham | Lithonia, Ga. | D4-'21 |



DEPTH CHART

| | | | (0.000) | |
|----------|------------------------------|--------------------------------|-----------------|-----------------------------|
| | | (As of January | | |
| WID | | OFFEN | SE | |
| WR | 11 Marvin Jones Jr. | <u>14</u> <u>Kendric Pryor</u> | | |
| LT | 72 Walker Little | | | |
| LG | 69 Tyler Shatley | 73 Blake Hance | | |
| C | 79 Luke Fortner | | | |
| RG | 68 Brandon Scherff | 70 Cole Van Lane | n | |
| RT | 75 Jawaan Taylor | | | |
| TE | 84 Chris Manhertz | 89 Luke Farrell | | |
| TE | 17 Evan Engram | 85 Dan Arnold | | |
| QB | 16 Trevor Lawrence | 3 C.J. Beathard | | |
| RB | 1 Travis Etienne Jr. | 22 JaMycal Hasty | | 24 Snoop Conner |
| WR | 13 Christian Kirk | 39 Jamal Agnew | | |
| WR | 7 Zay Jones | 15 Tim Jones | | |
| | | DEFEN | SE | |
| NT | 52 DaVon Hamilton | | | |
| DE | 95 Roy Robertson-Harris | 96 Adam Gotsis | | 99 Jeremiah Ledbetter |
| DE | 94 Folorunso Fatukasi | 98 Corey Peters | | |
| WILL | 41 Josh Allen | 49 Arden Key | | 47 De'Shaan Dixon |
| SAM | 44 Travon Walker | 45 K'Lavon Chais | son | |
| LB | 23 Foyesade Oluokun | 48 Chad Muma | | |
| LB | 33 Devin Lloyd | 50 Shaquille Quai | rterman | 57 Caleb Johnson |
| СВ | 31 Darious Williams | 29 Tevaughn Can | npbell | 34 Gregory Junior |
| СВ | 32 Tyson Campbell | 30 Montaric Brow | <u>/n</u> | |
| СВ | 37 Tre Herndon | 6 Chris Claybroo | oks | |
| FS | 5 Andre Cisco | 20 Daniel Thomas | 5 | |
| SS | 2 Rayshawn Jenkins | 42 Andrew Winga | ırd | |
| | | SPECIAL | ISTS | |
| K | 10 Riley Patterson | 31 EOIAE | .1313 | |
| Н | 9 Logan Cooke | | | |
| LS | 46 Ross Matiscik | | | |
| Р | 9 Logan Cooke | | | |
| PR | 39 Jamal Agnew | 13 Christian Kirk | | |
| KR | 39 Jamal Agnew | 22 JaMycal Hasty | | 6 Chris Claybrooks |
| | | PRONUNCIAT | ION CHIDE | |
| C I Par | athard | | | juh-MY-kuh |
| | hn Campbell | | , , | jun-mr-kun Trav |
| | Chaisson | | | MATTA-sicl |
| | an Dixon | | Chad Muma | M00-ma |
| | Etienne Jr | | | Foy-eh-sa-day oh-LOU-a-kuhr |
| | rrellfav. | | | SCHER-ef |
| | so Fatukasi fow otsis fow | | | TRAY-vor |
| Dallan I | ULSIS | | Andrew willyard | vviing-urd |



POSITIONAL ROSTER

| 22 | NO. | NAME | POS. | HT. | WT. | AGE | EXP. | COLLEGE | HOMETOWN | HOW ACQ. |
|--|-----|---------------------------------------|------|------|------|------------------|---------------|----------------------|--------------------|----------------|
| Separate Control Con | | | | | | QUARTE | ERBACK | S (2) | | |
| | 3 | Beathard, C.J. | | | | | | | Franklin, Tenn. | UFA (S.F.)-'21 |
| Eleines Jr. Travis RB 5-10 215 23 2 Clemson Jeenings W(SF-)-72 26 Corner, Snoop RB 5-10 222 22 R Mississippi Mattlesburg, Miss. W(SF-)-72 27 Jones, Zay WR 6-2 200 27 6 East Carolina Long/leav, Teas W(FS-)-72 28 Jones, Zay WR 6-2 199 22 11 California Long Beach, Calif. UFA (LOF)-72 29 Jones, Jan WR 5-11 190 25 5 Toxas A&M Scottake, Arz. UFA (ART)-72 21 Jones, Fin WR 5-11 189 25 R Wiscosian Mississippi Bitol, Miss. Graph W(R) 29 Agnew, Janual WR 5-10 199 24 Southern Mississippi Bitol, Miss. FA-21 21 Engram, Evan TE 6-3 200 28 6 Old Miss Brown, Janual W(R) Southern Mississippi Bitol, Miss. FA-21 29 Farrell, LUke TE 6-3 200 28 6 Old Miss Brown, Mississippi Bitol, Miss. W(R) 29 Farrell, LUke TE 6-3 200 28 6 Old Miss Brown, Mississippi Bitol, Miss. W(R) 29 Farrell, LUke TE 6-3 200 28 6 Old Miss Brown, Mississippi Bitol, Miss. W(R) W(R) 29 Farrell, LUke TE 6-3 200 28 6 Old Miss Brown, Mississippi Bitol, Miss. W(R) | 16 | Lawrence, Trevor | QB | 6-6 | 220 | | | | Cartersville, Ga. | D1-'21 |
| 22 | | | | | | | | | | |
| Part | 1 | | | | | | | | <u> </u> | |
| WIDE RESCRIPTS (6) | | | | | | | | , | • | |
| 7 Jones, Zay | 24 | Conner, Snoop | ND | 3-10 | 222 | | | | Hattlesburg, Miss. | D5-22 |
| 11 | 7 | Janea Zev | W/D | 4.2 | 200 | | | | Aughin Taylor | HEV (L.M.) 133 |
| 13 Kirk, Orhestain | | | | | | | | | | |
| 14 | | | | | | | | | • | |
| Agnew, Jamal | | | WR | 5-11 | 189 | 25 | R | | | |
| Tight ENDS (4) Tight Property Tigh | 15 | Jones, Tim | | | | | | Southern Mississippi | Biloxi, Miss. | FA-'21 |
| 17 | 39 | Agnew, Jamal | WR | 5-10 | 190 | 27 | 6 | San Diego | San Diego, Calif. | UFA (DET)-'21 |
| Manhertz, Chris TE 6-6 2-60 30 7 Canisius Bronx, N.Y. UFA (CAR)-21 | | | | | | TIGHT | T ENDS I | (4) | | |
| ## Arnold, Dan ## Fe | | • | | | | | | | . • | |
| Farrell, Luke | | | | | | | | | • | |
| Scherff, Brandon | | • | | | | | | | | |
| Scherff, Brandon OL 6-5 315 31 8 lowa Denison, lowa UFA (NAS)-72 Shatley, Tyler OL 6-3 305 31 9 Clemson Izard, N.C. FA-1-L | 89 | Farrell, Luke | IE | 6-3 | 250 | | | | Perry, Unio | D5-21 |
| Shatley, Tyler | | | 2: | | 04.5 | | | | | |
| Yan Lanen, Cole | | | | | | | | | | |
| | | | | | | | | | | |
| Hance, Blake | | • | | | | | | | • | |
| Fortner, Luke | | • | | | | | | | * | |
| Section Content Cont | 75 | Taylor, Jawaan | OL | 6-5 | 330 | 25 | 4 | Florida | Cocoa, Fla. | D2-'19 |
| 1 | 79 | Fortner, Luke | OL | 6-4 | 307 | 24 | R | Kentucky | Sylvania, Ohio | D3-'22 |
| Lloyd, Devin LB 6-3 235 24 R Utah Chula Vista, Calif. D1-22 | | | | | | LINEBA | CKERS | (10) | | |
| Allen, Josh | 23 | Oluokun, Foyesade | | | | | | Yale | St. Louis, Mo. | UFA (ATL)-'22 |
| Walker, Travon | | | | | | | | | | |
| Chaisson, K'Lavon | | | | | | | | • | | |
| 47 Dixon, De'Shaan OLB 6-4 247 24 R Norfolk State Chesapeake, Va. FA-22 48 Muma, Chad LB 6-3 239 23 R Wyoming Lone Tree, Coto. 0.3-22 50 Quarterman, Shaquille LB 6-5 240 25 3 Miami (Fla.) Orange Park, Fla. D4-20 57 Johnson, Caleb LB 6-2 220 24 25 3 Miami (Fla.) Orange Park, Fla. D4-20 Defension, Caleb LB 6-2 220 24 2 Houston Baptist Point Lona, Calif. W (CHI)-22 Defension, Caleb LB 6-2 220 24 2 Houston Baptist Point Lona, Calif. W (CHI)-22 Defension, Caleb LB 6-2 220 24 8 Miami (Fla.) St. Petersburg, Fla. UFA (LAC)-21 Defension, Caleb S 6-1 200 28 6 Miami (Fla.) St. Petersburg, Fla. | | * | | | | | | • | | |
| 48 Muma, Chad LB 6-3 239 23 R Wyoming Lone Tree, Coto. D3-22 49 Key, Arden OLB 6-5 240 26 5 LSU College Park, Ga. UFA (S.F.)-22 50 Quarterman, Shaquille LB 6-2 220 24 2 Houston Baptist Point Loma, Calif. W (CHI)-22 DEFENSIVE BACKS (11) DEFENSIVE BACKS (11) 2 Jenkins, Rayshawn S 6-1 200 28 6 Miami (Fla.) St. Petersburg, Fla. UFA (LAC)-21 5 Cisco, Andre S 6-1 200 28 6 Miami (Fla.) St. Petersburg, Fla. UFA (LAC)-21 6 Claybrooks, Chris CB 5-9 180 25 3 Memphis Nashville, Tenn. D7-20 20 Thomas, Daniel S 5-10 215 24 3 Auburn Montgomery, Ala. D5-20 27 Campbell, Tevaughn C | | • | | | | | | | | |
| 49 Key, Arden OLB 6-5 240 26 5 LSU College Park, Ga. UFA (S.F.)-22 50 Quarterman, Shaquille LB 6-0 240 25 3 Miami (Fla.) Orange Park, Fla. DA-720 DEFENSIVE BACKS (11) DEFENSIVE BACKS (11) 2 Jenkins, Rayshawn S 6-1 200 28 6 Miami (Fla.) St. Petersburg, Fla. UFA (LAC)-21 5 Closco, Andre S 6-0 210 22 2 Syracuse Queens, N.Y. 03-21 6 Claybrooks, Chris CB 5-9 180 25 3 Memphis Nashville, Tenn. D7-20 20 Thomas, Daniel S 5-10 215 24 3 Auburn Montgomery, Ala. D5-20 29 Campbell, Tevaughn CB 6-0 200 29 4 Regina Toronto, Canada FA-72 31 Williams, Darious CB 5- | | · · | | | | | | | • | |
| Defensive Backs Defensive | 49 | | OLB | 6-5 | 240 | 26 | 5 | | | UFA (S.F.)-'22 |
| DEFENSIVE BACKS 11 | | Quarterman, Shaquille | | | | | | Miami (Fla.) | Orange Park, Fla. | |
| 2 Jenkins, Rayshawn S 6-1 200 28 6 Miami (Fla.) St. Petersburg, Fla. UFA (LAC)-21 5 Cisco, Andre S 6-0 210 22 2 Syracuse Queens, N.Y. 03-21 6 Claybrooks, Chris CB 5-9 180 25 3 Memphis Nashville, Tenn. D7-20 20 Thomas, Daniel S 5-10 215 24 3 Auburn Montgomery, Ala. D5a-20 29 Campbell, Tevaughn CB 6-0 200 29 4 Regina Toronto, Canada FA-22 30 Brown, Montaric CB 6-0 190 23 R Arkansas Ashdown, Ark. D7-22 31 Williams, Darious CB 6-1 195 22 2 Georgia Miramar, Fla. UFA (LAR)-22 32 Campbell, Tyson CB 6-1 195 22 2 Georgia Miramar, Fla. D2-21 | 57 | Johnson, Caleb | LB | 6-2 | 220 | 24 | 2 | Houston Baptist | Point Loma, Calif. | W (CHI)-'22 |
| 5 Cisco, Andre S 6-0 210 22 2 Syracuse Queens, N.Y. D3-21 6 Claybrooks, Chris CB 5-9 180 25 3 Memphis Nashville, Tenn. D7-20 20 Thomas, Daniel S 5-10 215 24 3 Auburn Montgomery, Ala. D5a-20 20 Campbelt, Tevaughn CB 6-0 200 29 4 Regina Toronto, Canada FA-22 30 Brown, Montaric CB 6-0 190 23 R Arkansas Ashdown, Ark. D7-22 31 Williams, Darious CB 5-9 187 29 5 Alabama-Birmingham Jacksonville, Fla. UFA (LAR)-22 31 Williams, Darious CB 6-1 195 22 2 Georgia Miramar, Fla. D2-21 34 Junior, Gregory CB 6-1 190 23 R Quachita Baptist Crossett, Ark. D6-22< | | | | | | DEFENSI \ | /E BACK | (S (11) | | |
| 6 Claybrooks, Chris CB 5-9 180 25 3 Memphis Nashville, Tenn. D7-20 20 Thomas, Daniel S 5-10 215 24 3 Auburn Montgomery, Ala. D5a-20 29 Campbell, Tevaughn CB 6-0 200 29 4 Regina Toronto, Canada FA-22 30 Brown, Montaric CB 6-0 190 23 R Arkansas Ashdown, Ark. D7-22 31 Williams, Darious CB 5-9 187 29 5 Alabama-Birmingham Jacksonville, Fla. UFA (LAR)-22 32 Campbell, Tyson CB 6-1 195 22 2 Georgia Miramar, Fla. 02-21 34 Junior, Gregory CB 6-1 190 23 R Quachita Baptist Crosett, Ark. D6-22 37 Herndon, Tre CB 5-11 190 26 5 Vanderbilt Chattanooga, Tenn. <t< td=""><td></td><td></td><td></td><td></td><td></td><td></td><td></td><td></td><td><u> </u></td><td></td></t<> | | | | | | | | | <u> </u> | |
| 20 Thomas, Daniel S 5-10 215 24 3 Auburn Montgomery, Ala. D5a-20 29 Campbell, Tevaughn CB 6-0 200 29 4 Regina Toronto, Canada FA-'22 30 Brown, Montaric CB 6-0 190 23 R Arkansas Ashdown, Ark. D7-'22 31 Williams, Darious CB 5-9 187 29 5 Alabama-Birmingham Jacksonville, Fla. UFA (LAR)-'22 32 Campbell, Tyson CB 6-1 195 22 2 Georgia Miramar, Fla. D2-'21 34 Junior, Gregory CB 6-0 190 23 R Ouachita Baptist Crossett, Ark. D6-'22 37 Herndon, Tre CB 5-11 190 26 5 Vanderbilt Chattanooga, Tenn. FA-'18 42 Wingard, Andrew S 6-0 200 26 4 Wyoming Arvada, Colo. | | | | | | | | • | | |
| 29 Campbell, Tevaughn CB 6-0 200 29 4 Regina Toronto, Canada FA-'22 30 Brown, Montaric CB 6-0 190 23 R Arkansas Ashdown, Ark. D7-'22 31 Williams, Darious CB 5-9 187 29 5 Alabama-Birmingham Jacksonville, Fla. UFA (LAR)-'22 32 Campbell, Tyson CB 6-1 195 22 2 Georgia Miramar, Fla. D2-'21 34 Junior, Gregory CB 6-0 190 23 R Ouachita Baptist Crossett, Ark. D6-'22 37 Herndon, Tre CB 5-11 190 26 5 Vanderbilt Chattanooga, Tenn. FA-'18 42 Wingard, Andrew S 6-0 200 26 4 Wyoming Arvada, Colo. FA-'19 52 Hamilton, DaVon DT 6-4 335 25 3 Ohio State Pickerington, Ohio | | | | | | | | | | |
| Serown, Montaric CB 6-0 190 23 R Arkansas Ashdown, Ark. D7-22 | | · · · · · · · · · · · · · · · · · · · | | | | | | | <u> </u> | |
| 31 Williams, Darious CB 5-9 187 29 5 Alabama-Birmingham Jacksonville, Fla. UFA (LAR)-'22 32 Campbell, Tyson CB 6-1 195 22 2 Georgia Miramar, Fla. D2-'21 34 Junior, Gregory CB 6-0 190 23 R Ouachita Baptist Crossett, Ark. D6-'22 37 Herndon, Tre CB 5-11 190 26 5 Vanderbilt Chattanooga, Tenn. FA-'18 42 Wingard, Andrew S 6-0 200 26 4 Wyoming Arvada, Colo. FA-'18 42 Wingard, Andrew S 6-0 200 26 4 Wyoming Arvada, Colo. FA-'18 42 Wingard, Andrew DT 6-4 335 25 3 Ohio State Pickerington, Ohio D3-'20 52 Hamilton, DaVon DT 6-4 318 27 5 Connecticut Far Rockaway, N.Y. <td></td> <td></td> <td></td> <td></td> <td></td> <td></td> <td></td> <td>-</td> <td></td> <td></td> | | | | | | | | - | | |
| 34 Junior, Gregory CB 6-0 190 23 R Ouachita Baptist Crossett, Ark. D6-22 37 Herndon, Tre CB 5-11 190 26 5 Vanderbilt Chattanooga, Tenn. FA-'18 42 Wingard, Andrew S 6-0 200 26 4 Wyoming Arvada, Colo. FA-'19 DEFENSIVE LINE (6) DEFENSIVE LINE (6) <td></td> <td></td> <td></td> <td>5-9</td> <td></td> <td></td> <td></td> <td></td> <td></td> <td>UFA (LAR)-'22</td> | | | | 5-9 | | | | | | UFA (LAR)-'22 |
| 37 Herndon, Tre CB 5-11 190 26 5 Vanderbilt Chattanooga, Tenn. FA-'18 42 Wingard, Andrew S 6-0 200 26 4 Wyoming Arvada, Colo. FA-'18 DEFENSIVE LINE (6) DEFENSIVE LINE (6) 52 Hamilton, DaVon DT 6-4 335 25 3 Ohio State Pickerington, Ohio D3-'20 94 Fatukasi, Folorunso DL 6-4 318 27 5 Connecticut Far Rockaway, N.Y. UFA (NYJ)-'22 95 Robertson-Harris, Roy DL 6-5 290 29 7 Texas-El Paso Oakland, Calif. UFA (CHI)-'21 96 Gotsis, Adam DL 6-4 290 30 6 Georgia Tech Melbourne, Australia FA-'21 98 Peters, Corey DL 6-3 335 34 12 Kentucky Louisville, KY FA-'21 SPECIALISTS (3) | | Campbell, Tyson | | | | | | • | • | D2-'21 |
| 42 Wingard, Andrew S 6-0 200 26 4 Wyoming Arvada, Colo. FA-19 **Texas | | | | | | | | | | D6-'22 |
| DEFENSIVE LINE (6) | | | | | | | | | 3 , | |
| 52 Hamilton, DaVon DT 6-4 335 25 3 Ohio State Pickerington, Ohio D3-'20 94 Fatukasi, Folorunso DL 6-4 318 27 5 Connecticut Far Rockaway, N.Y. UFA (NYJ)-'22 95 Robertson-Harris, Roy DL 6-5 290 29 7 Texas-El Paso Oakland, Calif. UFA (CHI)-'21 96 Gotsis, Adam DL 6-4 290 30 6 Georgia Tech Melbourne, Australia FA-'21 98 Peters, Corey DL 6-3 335 34 12 Kentucky Louisville, KY FA-'22 99 Ledbetter, Jeremiah DL 6-3 299 28 3 Arkansas Gainesville, Ga. FA-'21 SPECIALISTS (3) 9 Cooke, Logan P 6-5 230 27 5 Mississippi State Darbun, Miss. D7b-'18 10 Patterson, Riley K 6-0 190 | 42 | Wingard, Andrew | 3 | 0-0 | 200 | | | , , | Arvada, Colo. | FA- 19 |
| 94 Fatukasi, Folorunso DL 6-4 318 27 5 Connecticut Far Rockaway, N.Y. UFA (NYJ)-'22 95 Robertson-Harris, Roy DL 6-5 290 29 7 Texas-El Paso Oakland, Calif. UFA (CHI)-'21 96 Gotsis, Adam DL 6-4 290 30 6 Georgia Tech Melbourne, Australia FA-'21 98 Peters, Corey DL 6-3 335 34 12 Kentucky Louisville, KY FA-'22 99 Ledbetter, Jeremiah DL 6-3 299 28 3 Arkansas Gainesville, Ga. FA-'21 SPECIALISTS (3) 9 Cooke, Logan P 6-5 230 27 5 Mississippi State Darbun, Miss. D7b-'18 10 Patterson, Riley K 6-0 190 23 2 Memphis Edwardsville, Ill. W (DET)-'22 | | 11 25 5 7 | D.T. | , , | 005 | | | | Did it is a site | 20.00 |
| 95 Robertson-Harris, Roy DL 6-5 290 29 7 Texas-El Paso Oakland, Calif. UFA (CHI)-'21 96 Gotsis, Adam DL 6-4 290 30 6 Georgia Tech Melbourne, Australia FA-'21 98 Peters, Corey DL 6-3 335 34 12 Kentucky Louisville, KY FA-'22 99 Ledbetter, Jeremiah DL 6-3 299 28 3 Arkansas Gainesville, Ga. FA-'21 SPECIALISTS (3) 9 Cooke, Logan P 6-5 230 27 5 Mississippi State Darbun, Miss. D7b-'18 10 Patterson, Riley K 6-0 190 23 2 Memphis Edwardsville, Ill. W (DET)-'22 | | | | | | | | | • | |
| 96 Gotsis, Adam DL 6-4 290 30 6 Georgia Tech Melbourne, Australia FA-'21 98 Peters, Corey DL 6-3 335 34 12 Kentucky Louisville, KY FA-'22 99 Ledbetter, Jeremiah DL 6-3 299 28 3 Arkansas Gainesville, Ga. FA-'21 SPECIALISTS (3) 9 Cooke, Logan P 6-5 230 27 5 Mississippi State Darbun, Miss. D7b-'18 10 Patterson, Riley K 6-0 190 23 2 Memphis Edwardsville, Ill. W (DET)-'22 | | | | | | | | | | |
| 98 Peters, Corey DL 6-3 335 34 12 Kentucky Louisville, KY FA-'22 99 Ledbetter, Jeremiah DL 6-3 299 28 3 Arkansas Gainesville, Ga. FA-'21 SPECIALISTS (3) 9 Cooke, Logan P 6-5 230 27 5 Mississippi State Darbun, Miss. D7b-'18 10 Patterson, Riley K 6-0 190 23 2 Memphis Edwardsville, Ill. W (DET)-'22 | | | | | | | | | | |
| 99 Ledbetter, Jeremiah DL 6-3 299 28 3 Arkansas Gainesville, Ga. FA-'21 SPECIALISTS (3) 9 Cooke, Logan P 6-5 230 27 5 Mississippi State Darbun, Miss. D7b-'18 10 Patterson, Riley K 6-0 190 23 2 Memphis Edwardsville, Ill. W (DET)-'22 | | | | | | | | • | | FA-'22 |
| 9 Cooke, Logan P 6-5 230 27 5 Mississippi State Darbun, Miss. D7b-'18 10 Patterson, Riley K 6-0 190 23 2 Memphis Edwardsville, Ill. W (DET)-'22 | | | DL | 6-3 | 299 | 28 | 3 | • | | |
| 9 Cooke, Logan P 6-5 230 27 5 Mississippi State Darbun, Miss. D7b-'18 10 Patterson, Riley K 6-0 190 23 2 Memphis Edwardsville, Ill. W (DET)-'22 | | | | | | SPE <u>CI</u> | ALISTS | (3) | | |
| 10 Patterson, Riley K 6-0 190 23 2 Memphis Edwardsville, Ill. W (DET)-'22 | 9 | Cooke, Logan | Р | 6-5 | 230 | | | | Darbun, Miss. | D7b-'18 |
| 46 Matiscik, Ross LS 6-0 240 26 3 Baylor McKinney, Texas FA-'20 | 10 | | | | | | | | | W (DET)-'22 |
| | 46 | Matiscik, Ross | LS | 6-0 | 240 | 26 | 3 | Baylor | McKinney, Texas | FA-'20 |



HOW BUILT

| YEAR | DRAFTEES (21) | FREE AGENTS (20) | COLLEGE FREE AGENTS (5) | TRADES/WAIVERS (6) | PRACTICE SQUAD (0) | SUP. DRAFT (0) |
|------|--|---|---------------------------|--|--------------------|----------------|
| 2014 | | OL Tyler Shatley (FA-'14) | | | | |
| 2015 | | DL Corey Peters (FA-'22) | | | | |
| 2018 | P Logan Cooke (7) | | CB Tre Herndon (FA-'18) | | | |
| 2019 | OLB Josh Allen (1) OL Jawaan Taylor (2) | | S Andrew Wingard (FA-'19) | | | |
| 2020 | OLB K'Lavon Chaisson (1) DT DaVon Hamilton (3) LB Shaquille Quarterman (4) S Daniel Thomas (5) CB Chris Claybrooks (7) | | LS Ross Matiscik (FA-'20) | | | |
| 2021 | RB Travis Etienne Jr. (1) QB Trevor Lawrence (1) CB Tyson Campbell (2) OL Walker Little (2) S Andre Cisco (3) TE Luke Farrell (5) | WR Jamal Agnew (UFA DET -'21) QB C.J. Beathard (UFA S.F'21) DL Adam Gotsis (FA-'21) S Rayshawn Jenkins (UFA LAC - '21) WR Marvin Jones Jr. (UFA DET - '21) DL Jeremiah Ledbetter (FA-'21) TE Chris Manhertz (UFA CAR - '21) K Riley Patterson (W DET -'22) DL Roy Robertson-Harris (UFA CHI -'21) | WR Tim Jones (FA-'21) | TE Dan Arnold (T CAR -21) | | |
| 2022 | OLB Travon Walker (1) LB Devin Lloyd (1b) OL Luke Fortner (3) LB Chad Muma (3) RB Snoop Conner (5) CB Gregory Junior (6) CB Montaric Brown (7) | CB Tevaughn Campbell (FA-'22) TE Evan Engram (UFA NYG -'22) DL Folorunso Fatukasi (UFA NYJ -'22) WR Zay Jones (UFA L.V'22) OLB Arden Key (UFA S.F'22) WR Christian Kirk (UFA ARZ -'22) LB Foyesade Oluokun (UFA ATL -'22) OL Brandon Scherff (UFA WAS -'22) CB Darious Williams (UFA LAR -'22) | | OL Blake Hance (W S.F'22) RB JaMycal Hasty (W S.F'22) LB Caleb Johnson (W CHI -'22) WR Kendric Pryor (W CIN -'22) OL Cole Van Lanen (T G.B'22) | | |

PLAYER PARTICIPATION

| | @ WAS | IND | @ LAC | @ PHI | 2022 RI HOU | EGULAR S @ IND | EASON JA NYG | CKSONVI DEN | LLE JAGU LV | ARS PLAY | ER PART | ICIPATION @ DET | @ TEN | DAL | @ ИҮЈ | @ HOU | TEN | | | | |
|---|--|---|--|---|--|--|---|---------------------------------------|---------------------------------------|---------------------------------------|---------------------------------------|---|--|---------------------------------------|---|-------------------------------------|---------------------------------------|--|--|---|---|
| PLAYERS | 9/11 | 9/18 | 9/25 | 10/2 | 10/9 | 10/16 | 10/23 | 10/30 | 11/6 | 11/13 | 11/27 | 12/4 | 12/11 | 12/18 | 12/22 | 1/1 | 1/7 | GP | GS | DNP | IN |
| Jamal Agnew | Р | Р | Р | Р | Р | Р | 1 | N | Р | Р | Р | Р | Р | Р | Р | Р | Р | 15 | 0 | 0 | 1 |
| Josh Allen | WILL | WILL | WILL | WILL | WILL | WILL | WILL | WILL | WILL | WILL | WILL | WILL | WILL | WILL | WILL | WILL | WILL | 17 | 17 | 0 | 0 |
| Israel Antwine | PS | PS | PS | PS | PS | ^ | ^ | ^ | ^ | ^ | ^ | ^ | ^ | ^ | ^ | ^ | ^ | 0 | 0 | 0 | 0 |
| Dan Arnold | P | P | Р | P | P | P | Р | P | P | Р | Р | Р | P | P | P | Р | P | 17 | 0 | 0 | 0 |
| Kevin Austin Jr. | PS | PS | PS | PS | PS | PS | PS | PS | PS | PS | PS | PS | PS | PS | PS | PS | PS | 0 | 0 | 0 | 0 |
| Ben Bartch | LG | LG | LG | LG | LG | IR | IR | IR | IR | IR | IR | IR | IR | IR | IR D | IR D | IR | 5 | 5 | 0 | 0 |
| C.J. Beathard | X | X ^ | P ^ | X ^ | <i>X</i> | X | X | X | X | X | X | P | X | X | P | P | X | 4 | 0 | 13 | 0 |
| Rashod Berry | 1 | 1 | P | 1 | 1 | PS | PS P | PS P | PS P | PS P | PS P | PS CB | PS P | PS | PS | PS | PS | 0 | 0 | 0 | 0 |
| Montaric Brown Tyson Campbell | CB | CB | СВ | CB | CB | CB | CB | CB | СВ | СВ | CB | CB | СВ | CB | CB | CB | CB | 17 | 17 | 0 | 0 |
| K'Lavon Chaisson | P | P | P | 1 | P | IR | IR | IR | IR | IR | IRD | IRD | P | P | P | P | P | 9 | 0 | 0 | 0 |
| Andre Cisco | FS | FS | FS | FS | FS | FS | FS | FS | FS | FS | FS | 1 | <u> </u> | FS | FS | FS | FS | 15 | 15 | 0 | 0 |
| Chris Claybrooks | P | P | P | P | P | P | P | P | P | P | P | P | P | P | P | P | P | 17 | 0 | 0 | 0 |
| Snoop Conner | 1 | 1 | N | 1 | N | N | 1 | P | P | X | P | P | X | P | P | P | P | 8 | 0 | 2 | 3 |
| Logan Cooke | Р | Р | Р | Р | Р | Р | Р | Р | Р | Р | Р | Р | Р | Р | Р | Р | Р | 17 | 0 | 0 | 0 |
| Coy Cronk | PS | PS | PS | PS | PS | PS | PS | PS | PS | PS | PS | PS | PS | PS | Р | Р | Р | 3 | 0 | 0 | 0 |
| De'Shaan Dixon | 1 | 1 | - 1 | Р | - 1 | - 1 | Р | Р | 1 | 1 | 1 | - 1 | - 1 | 1 | - 1 | 1 | 1 | 3 | 0 | 0 | 0 |
| Mario Edwards Jr. | ^ | ^ | ^ | ^ | ^ | ^ | ^ | ^ | ^ | ^ | ^ | ^ | | ^ | ^ | ^ | ^ | 1 | 1 | 0 | 0 |
| Evan Engram | TE | TE | TE | Р | TE | TE | TE | TE | Р | Р | TE | TE | TE | TE | TE | TE | TE | 17 | 14 | 0 | 0 |
| Travis Etienne Jr. | P | P | P | P | P | RB | RB | RB | RB | RB | RB | RB | RB | RB | RB | RB | RB | 17 | 12 | 0 | 0 |
| Luke Farrell | P | Р | P | Р | P | Р | Р | Р | Р | Р | Р | Р | Р | Р | Р | Р | P | 17 | 0 | 0 | 0 |
| Folorunso Fatukasi | DE | DE | DE | DE | - 1 | 1 | Р | DE | DE | DE | DE | DE | DE | DE | - 1 | DE | DE | 14 | 13 | 0 | 0 |
| Nick Ford | PS | ^ | ^ | ^ | ^ | ^ | ^ | ^ | ^ | ^ | ^ | ^ | ^ | ^ | ^ | ^ | ^ | 0 | 0 | 0 | 0 |
| Luke Fortner | C | C | C | C | C | C | C | C | C | C | C | C | C | C | C | C | C | 17 | 17 | 0 | 0 |
| Tyree Gillespie | P | P | 1 | 1 | 1 | 1 | 1 | 1 | 1 | 1 | 1 | X | P | 1 | PS | PS | PS | 3 | 0 | 1 | 0 |
| Adam Gotsis | P | P | P | P | DE | P | 1 | N | P | P | P | P | P | P | P | P | P | 15 | 1 | 0 | 1 |
| Shaquill Griffin | CB | CB | N | CB | CB | CB | / | IR NT | IR NT | IR NT | IR D | IR D | IR NT | IR NT | IR NT | IR NT | IR NT | 17 | 5 | 0 | 1 |
| DaVon Hamilton Blake Hance | NT ^ | NT ^ | P | NT ^ | NT ^ | NT ^ | NT ^ | NT ^ | NT P | NT ^ | P ^ | P | NT ^ | NT ^ | NT ^ | NT ^ | NT ^ | 17 | 14 | 0 | 0 |
| JaMycal Hasty | P | P | P | P | P | P | P | P | P | P | P | P | P | P | P | P | P | 17 | 0 | 0 | 0 |
| Tre Herndon | P | P | CB | P | P | P | P | P | P | P | N | N | P | P | P | P | P | 15 | 1 | 0 | 2 |
| Rayshawn Jenkins | SS | SS | SS | SS | SS | SS | SS | SS | SS | SS | SS | SS | SS | SS | SS | SS | SS | 17 | 17 | 0 | 0 |
| Caleb Johnson | P | P | P | P | P | P | P | P | P | P | P | P | P | ^ | ^ | ^ | ^ | 13 | 0 | 0 | 0 |
| Willie Johnson | IR | IR. | IR. | IR | IR. | IR | IR. | IR. | IR | IR . | IR | IR. | IR | IR | IR | IR | IR | 0 | 0 | 0 | 0 |
| Marvin Jones Jr. | WR | WR | WR | WR | Р | N | Р | WR | WR | WR | Р | Р | WR | WR | P | WR | P | 16 | 10 | 0 | 1 |
| Tim Jones | Р | Р | Р | WR | Р | Р | Р | Р | Р | Р | Р | Р | Р | Р | Р | Р | P | 17 | 1 | 0 | 0 |
| Zay Jones | WR | Р | WR | - 1 | WR | WR | WR | WR | WR | WR | WR | WR | WR | WR | WR | WR | WR | 16 | 15 | 0 | 0 |
| Gregory Junior | PS | PS | PS | PS | PS | PS | PS | PS | PS | PS | PS | PS | PS | PS | N | Р | I | 1 | 0 | 0 | 1 |
| Arden Key | P | P | P | P | Р | P | P | P | P | Р | Р | P | P | DE | DE | DE | P | 17 | 3 | 0 | 0 |
| Christian Kirk | WR | WR | WR | WR | WR | WR | WR | WR | WR | WR | WR | WR | WR | WR | WR | WR | WR | 17 | 17 | 0 | 0 |
| Trevor Lawrence | QB | QB | QB | QB | QB | QB | QB | QB | QB | QB | QB | QB | QB | QB | QB | QB | QB | 17 | 17 | 0 | 0 |
| Jeremiah Ledbetter | ^ | ^ | ^ | ^ | ^ | PS | PS | PS | PS | PS | PS | PS | PS | PS | Р | N | I | 1 | 0 | 0 | 1 |
| Walker Little | P | P | P | P | P | P | P | P | P | P | P | P | P | P | RT | LT | LT | 17 | 3 | 0 | 0 |
| Devin Lloyd | LB P | LB TE | LB P | LB TE | LB TE | LB TE | LB TE | LB | LB TE | LB TE | P TE | P | LB P | LB | LB TE | LB | LB | 17 | 15 | 0 | 0 |
| Chris Manhertz Ross Matiscik | P | P | P | P | P | P | P | P P | P | P | P | TE P | P | P | P | P | TE P | 17 | 11 0 | 0 | 0 |
| James McCourt | PS | PS | PS | PS | PS | PS | PS | PS | PS | PS | PS | PS | PS | PS | PS | PS | PS | 0 | 0 | 0 | 0 |
| KC McDermott | ^ | ^ | ^ | ^ | ^ | ^ | NOT | ^ | ^ | ^ | ^ | ^ | ^ | ^ | ^ | PS | ^ | 0 | 0 | 0 | 0 |
| John Miller | ^ | ^ | ^ | ^ | ^ | Р | P | Р | N | - 1 | ^ | ^ | ^ | ^ | ^ | ^ | ^ | 3 | 0 | 0 | 1 |
| Jaylon Moore | PS | PS | PS | PS | PS | PS | PS | PS | PS | PS | PS | PS | PS | PS | PS | PS | PS | 0 | 0 | 0 | 0 |
| Grant Morgan | PS | ^ | ^ | ^ | ^ | ^ | ^ | ^ | ^ | ^ | ^ | ^ | ^ | ^ | ^ | ^ | ^ | 0 | 0 | 0 | 0 |
| Chad Muma | Р | Р | Р | Р | Р | Р | Р | Р | Р | Р | LB | LB | N | Р | Р | Р | Р | 16 | 2 | 0 | 1 |
| Jimmy Murray | ^ | PS | PS | PS | PS | PS | PS | PS | PS | PS | PS | PS | PS | PS | PS | PS | PS | 0 | 0 | 0 | 0 |
| Foyesade Oluokun | LB | LB | LB | LB | LB | LB | LB | LB | LB | LB | LB | LB | LB | LB | LB | LB | LB | 17 | 17 | 0 | 0 |
| Ayo Oyelola | PS | Active | Active | Active | Active | Active | Active | Active | Active | Active | Active | Active | Active | Active | Active | Active | Active | 0 | 0 | 0 | 0 |
| Riley Patterson | P | P | Р | P | Р | P | P | P | Р | P | P | Р | P | P | Р | Р | P | 17 | 0 | 0 | 0 |
| E.J. Perry | PS | PS | PS | PS | PS | PS | PS | PS | PS | PS | PS | PS | PS | PS | PS | PS | PS | 0 | 0 | 0 | 0 |
| Corey Peters | PS | PS | PS | PS | P | DE | DE | P | P | Р | P | P | N | P | DE | P | P | 12 | 3 | 0 | 1 |
| Gerrit Prince | PS | PS | PS | PS | PS | PS | PS | PS | PS | PS | PS | PS | PS | PS | PS | PS | PS | 0 | 0 | 0 | 0 |
| Kendric Pryor | 1 | 1 | 1 | 1 | 1 | X | X | X | 1 | 1 | 1 | 1 | 1 | 1 | WR | 1 | 1 | 1 | 1 | 3 | 0 |
| Shaquille Quarterman | P | P | P | P | P | P | P | P | P | P | P | P | P | P | P | P | P | 17 | 0 | 0 | 0 |
| Wyatt Ray | ^ | ^ DE | ^ DE | ^ DE | ^ | ^ DE | ^ DE | ^ DE | ^ DE | ^ DE | ^ | ^ DE | PS | ^ | ^ | ^ | PS | 0 | 0 | 0 | 0 |
| Roy Robertson-Harris | | DE | DE | DE | DE | DE | DE | DE | DE | DE | DE | DE | DE | DE | DE M | DE | DE | 17 | 17 | 0 | 0 |
| | DE | 1.7 | | LT | LT | LT | LT P | LT ^ | LT ^ | LT ^ | LT ^ | LT ^ | LT ^ | LT ^ | N N | IR ^ | IR ^ | 14 7 | 14 5 | 0 | 1 |
| Cam Robinson | LT | LT | LT | | DD | | | | | | | | | | IV I | | | | 5 | 0 | |
| Cam Robinson James Robinson | | RB | RB | RB | RB ^ | P ^ | ^ | ^ | ^ | ^ | ^ | ^ | _ ^ | ^ | ^ | DC | DC | _ | 0 | n | 1 |
| Cam Robinson James Robinson Garrison Sanborn | LT RB | RB ^ | RB | RB ^ | ^ | ^ | ^ | | | | ^ PS | ^ PS | ^ PS | ^ PS | ^ | PS PS | PS PS | 0 | 0 | 0 | 0 |
| Cam Robinson James Robinson Garrison Sanborn Mekhi Sargent | LT RB ^ PS | RB ^ PS | RB ^ PS | RB ^ PS | ^ PS | ^ PS | ^ PS | PS | PS | PS | PS | PS | PS | PS | ^ PS | PS | PS | 0 | 0 | 0 | 0 |
| Cam Robinson James Robinson Garrison Sanborn Mekhi Sargent Brandon Scherff | LT RB ^ PS RG | PS RG | PS RG | PS RG | PS RG | PS RG | PS RG | PS RG | PS RG | PS RG | PS RG | PS RG | PS RG | PS RG | PS RG | PS RG | PS RG | 0 0 17 | 0 17 | 0 | 0 0 |
| Cam Robinson James Robinson Garrison Sanborn Mekhi Sargent Brandon Scherff Tyler Shatley | LT RB ^ PS RG P | RB ^ PS | RB ^ PS RG P | RB ^ PS | PS RG P | ^ PS | ^ PS | PS | PS | PS RG LG | PS | PS RG LG | PS RG LG | PS RG LG | ^ PS | PS | PS RG LG | 0 | 0 | 0 | 0 |
| Cam Robinson James Robinson Garrison Sanborn Mekhi Sargent Brandon Scherff Tyler Shatley Jordan Smith | LT RB ^ PS RG | PS RG P | PS RG | PS RG P | PS RG | PS RG LG | PS RG LG | PS RG LG | PS RG LG | PS RG | PS RG LG | PS RG | PS RG | PS RG | PS RG LG | PS RG LG IR | PS RG LG IR | 0 0 17 17 | 0 17 12 0 | 0 0 0 | 0 0 0 0 |
| Cam Robinson James Robinson Garrison Sanborn Mekhi Sargent Brandon Scherff Tyler Shatley Jordan Smith Dawuane Smoot | LT RB PS RG P | PS RG P IR | PS RG P IR | PS RG P IR | PS RG P IR | PS RG LG IR | PS RG LG IR | PS RG LG IR | PS RG LG IR | PS RG LG IR | PS RG LG IR | PS RG LG IR | PS RG LG IR | PS RG LG IR | PS RG LG IR | PS RG LG | PS RG LG | 0 0 17 17 | 0 17 12 | 0 0 | 0 0 0 |
| Cam Robinson James Robinson Garrison Sanborn Mekhi Sargent Brandon Scherff Tyler Shatley Jordan Smith Dawuane Smoot Ty Summers | LT RB PS RG P IR P | PS RG P IR P | RB ^ PS RG P IR | PS RG P IR P | PS RG P IR P | PS RG LG IR P | PS RG LG IR P | PS RG LG IR P | PS RG LG IR P | PS RG LG IR P | PS RG LG IR P | PS RG LG IR P | PS RG LG IR P | PS RG LG IR P | PS RG LG IR P | PS RG LG IR IR | PS RG LG IR | 0 0 17 17 0 15 | 0 17 12 0 | 0 0 0 0 | 0 0 0 0 0 |
| Cam Robinson James Robinson Garrison Sanborn Mekhi Sargent Brandon Scherff Tyler Shatley Jordan Smith Dawuane Smoot Ty Summers Jawaan Taylor | PS RG P IR P PS | RB | RB | RB | PS RG P IR P PS RT P | PS RG LG IR P | PS RG LG IR P PS | PS RG LG IR P | PS RG LG IR P | PS RG LG IR P PS | PS RG LG IR P PS | PS RG LG IR P PS | PS RG LG IR P | PS RG LG IR P PS | PS RG LG IR P | PS RG LG IR IR | PS RG LG IR IR | 0 0 17 17 0 15 3 | 0 17 12 0 0 | 0 0 0 0 0 | 0 0 0 0 0 |
| Cam Robinson James Robinson Garrison Sanborn Mekhi Sargent Brandon Scherff Tyler Shatley Jordan Smith | LT RB PS RG P IR P PS RT | RB ^ PS RG P IR P PS RT | RB ^ PS RG P IR P PS RT P ^ | RB ^ PS RG P IR P RT | PS RG P IR P PS RT | PS RG LG IR P P RT | ^ | PS RG LG IR P PS RT P | PS RG LG IR P PS RT P | PS RG LG IR P PS RT P | PS RG LG IR P PS RT P | PS RG LG IR P PS RT P PS | PS RG LG IR P RT P | PS RG LG IR P PS RT P | PS RG LG IR P ^ RT P | PS RG LG IR IR P ^ | PS RG LG IR IR P | 0 0 17 17 0 15 3 | 0 17 12 0 0 0 | 0 0 0 0 0 0 | 0 0 0 0 0 0 |
| Cam Robinson James Robinson Garrison Sanborn Mekhi Sargent Brandon Scherff Tyler Shatley Jordan Smith Dawuane Smoot Ty Summers Jawaan Taylor Daniel Thomas Deionte Thompson Josh Thompson | LT RB PS RG P IR P PS RT I | RB | RB ^ PS RG P IR P PS RT P PS RT P PS | RB ^ PS RG P IR P RT P P RT P PS | ^ | ^ | PS RG LG IR P PS RT P | PS RG LG IR P PS RT P ^ | PS RG LG IR P PS RT P ^ | PS RG LG IR P PS RT P | PS RG LG IR P PS RT P | PS RG LG IR P PS RT P PS ^ | PS RG LG IR P RT P RT P | PS RG LG IR P PS RT P | PS RG LG IR P ^ A A A A A A A A A A A A A A A A A A | PS RG LG IR IR ^ RT P | PS RG LG IR IR P P | 0 0 17 17 0 15 3 17 15 0 | 0 17 12 0 0 0 17 0 | 0 0 0 0 0 0 0 0 | 0 0 0 0 0 0 0 0 |
| Cam Robinson James Robinson Garrison Sanborn Mekhi Sargent Brandon Scherff Tyler Shatley Jordan Smith Dawuane Smoot Ty Summers Jawaan Taylor Daniel Thomas Deionte Thompson Josh Thompson | LT RB A PS RC P IR P PS RT I A PS A | RB ^ PS RG P IR P PS RT I ^ PS RT I ^ | RB ^ PS RG P IR P PS RT P PS RT P ^ A | RB ^ PS RG P IR P RT P RT P A | PS RG P IR P PS RT P ^ ^ PS ^ ^ | ^ | PS RG LG IR P PS RT P ^ ^ ^ | PS RG LG IR P PS RT P ^ ^ | PS RG LG IR P PS RT P ^ ^ | PS RG LG IR P PS RT P ^ ^ | PS RG LG IR P PS RT P ^ ^ | PS RG LG IR P PS RT P PS ^ | PS RG LG IR P RT P P RT P P PS | PS RG LG IR P PS RT P ^ ^ | PS RG LG IR P ^ RT P ^ ^ | PS RG LG IR IR ^ RT P ^ ^ | PS RG LG IR IR P ^ P ^ | 0 0 17 17 0 15 3 17 15 0 2 | 0 17 12 0 0 0 17 0 0 | 0 0 0 0 0 0 0 0 0 | 0 0 0 0 0 0 0 0 0 |
| Cam Robinson James Robinson Garrison Sanborn Mekhi Sargent Brandon Scherff Tyler Shatley Jordan Smith Dawuane Smoot Ty Summers Jawaan Taylor Daniel Thomas Deionte Thompson Josh Thompson Nick Thurman Cole Van Lanen | LT RB PS RG P IR P PS RT I P PS RT I P PS RT P PS | RB ^ PS RG P IR P PS RT I ^ PS P P PS P P P P P P P P P P P P P | RB ^ PS RG P IR P PS RT P P PS A P P P PS | RB ^ PS RG P IR P RT P RT P I | ^ PS RG P IR P PS RT P P | PS RG LG IR P P RT P P P P P P P P P P P P P P P P | PS RG LG IR P PS RT P A A A P P | PS RG LG IR P PS RT P ^ ^ P | PS RG LG IR P PS RT P ^ ^ P | PS RG LG IR P PS RT P ^ ^ P P | PS RG LG IR P PS RT P ^ ^ P P | PS RG LG IR P PS RT P PS ^ ^ | PS RG LG IR P P RT P P P P P P P P P P P P P P P P | PS RG LG IR P PS RT P ^ ^ P | PS RG LG IR P ^ ^ RT P ^ ^ P | PS RG LG IR IR ^ RT P ^ ^ | PS RG LG IR IR ^ RT P ^ P P | 0 0 17 17 0 15 3 17 15 0 2 0 | 0 17 12 0 0 0 17 0 0 0 | 0 0 0 0 0 0 0 0 0 | 0 0 0 0 0 0 0 0 0 0 |
| Cam Robinson James Robinson Garrison Sanborn Mekhi Sargent Brandon Scherff Tyler Shattey Jordan Smith Dawuane Smoot Ty Summers Jawaan Taylor Daniel Thomas Deionte Thompson Josh Thompson Nick Thurman Cote Van Lanen Travon Walker | LT RB PS RG P IR P PS RT I PS RT PS SAM | RB ^ PS RG P IR P PS RT I ^ PS SAM | RB ^ PS RG P IR P PS RT P P SAM | RB ^ PS RG P IR P RT P ST SAM | PS RG P IR P PS RT P PS A P P SAM | PS RG LG IR P P RT P P SAM | PS RG LG IR P PS RT P P SAM | PS RG LG IR P PS RT P A A A SAM | PS RG LG IR P PS RT P A A P SAM | PS RG LG IR P PS RT P ^ ^ P SAM | PS RG LG IR P PS RT P A A A P SAM | PS RG LG IR P PS RT P PS A A P SAM | PS RG LG IR P P RT P P SAM | PS RG LG IR P PS RT P A A A P SAM | PS RG LG IR P A A A A A A A A A A A A A A A A A A | PS RG LG IR IR ^ RT P ^ P P | PS RG LG IR IR ^ RT P ^ P SAM | 0 0 17 17 0 15 3 17 15 0 2 0 16 | 0 17 12 0 0 0 17 0 0 0 0 0 | 0 0 0 0 0 0 0 0 0 0 | 0 0 0 0 0 0 0 0 0 0 0 0 |
| Cam Robinson James Robinson Garrison Sanborn Mekhi Sargent Brandon Scherff Tyler Shattey Jordan Smith Dawuane Smoot Ty Summers Jawaan Taylor Daniel Thomas Deionte Thompson Nick Thurman Coole Van Lanen Travon Walker Darious Robinson | LT RB PS RG P IR P PS RT I PS AD PS AD PS AD PD AD PS AD PD AD P | RB ^ PS RG P IR P PS RT I ^ P SAM P | RB ^ PS RG P IR P PS RT P SAM CB | RB ^ PS RG P IR P RT P ST SAM P | ^ PS RG P IR P PS RT P P SAM P | PS RG LG IR P P P RT P P SAM P | PS RG LG IR P SAM CB | PS RG LG IR P PS RT P ^ ^ P SAM CB | PS RG LG IR P PS RT P A A CB | PS RG LG IR P PS RT P A A CB | PS RG LG IR P PS RT P A A CB | PS RG LG IR P PS RT P PS A A CB | PS RG LG IR P P RT P P SAM CB | PS RG LG IR P PS RT P A A CB | PS RG LG IR P A A A A A A A A A A A A A A A A A A | PS RG LG IR IR ^ RT P ^ ^ P P CB | PS RG LG IR IR ^ RT P ^ P SAM CB | 0 0 17 17 0 15 3 17 15 0 2 0 16 16 | 0 17 12 0 0 0 17 0 0 0 0 0 0 0 17 0 0 0 0 0 17 0 0 0 0 | 0 0 0 0 0 0 0 0 0 0 0 | 0 0 0 0 0 0 0 0 0 0 0 0 0 |
| Cam Robinson James Robinson Garrison Sanborn Mekhi Sargent Brandon Scherff Tyler Shatley Jordan Smith Dawuane Smoot Ty Summers Jawaan Taylor Daniel Thomas Deionte Thompson Josh Thompson Nick Thurman Cole Van Lanen Travon Walker Darious Williams Darryt Williams | LT RB ^ PS RG P IR P PS T I P SS PS AM P PS AM P PS | RB | RB ^ PS RG P IR P PS RT P S SAM CB PS | RB ^ PS RG P IR P P RT P S S AM P PS | ^ PS RG P IR P PS RT P ^ PS AM P PS | PS RG LG IR P P RT P SAM P PS | PS RG LG IR P PS RT P A A A A A A A A A A A A A A A A A A | PS RG LG IR P PS RT P ^ ^ P SAM CB PS | PS RG LG IR P PS RT P ^ ^ P SAM CB PS | PS RG LG IR P PS RT P ^ ^ P SAM CB PS | PS RG LG IR P PS RT P ^ ^ P SAM CB PS | PS RG LG IR P PS RT P PS ^ ^ PS SAM CB PS | PS RG LG IR P RT P P SAM CB PS | PS RG LG IR P PS RT P ^ ^ P SAM CB PS | ^ PS RG LG IR P ^ ^ ^ ^ ^ ^ ^ ^ P P N CB PS | PS RG LG IR IR ^ A P A P CB PS | PS RG LG IR IR ^ RT P ^ P SAM CB PS | 0 0 17 17 0 15 3 17 15 0 2 0 16 16 17 | 0 17 12 0 0 0 17 0 0 0 0 0 0 0 17 0 0 0 0 17 0 0 0 0 | 0 0 0 0 0 0 0 0 0 0 0 0 | 0 0 0 0 0 0 0 0 0 0 0 0 0 0 0 0 |
| Cam Robinson James Robinson Garrison Sanborn Mekhi Sargent Brandon Scherff Tyler Shattey Jordan Smith Dawuane Smoot Ty Summers Jawaan Taylor Daniel Thomas Deionte Thompson Josh Thompson Nick Thurman Cole Van Lanen Travon Walker Darrious Williams Darryl Williams Raequan Williams | LT RB ^ PS RG P PS RT I PS SAM P PS SAM P PS RT I R PR RT R R R R R R R R R R R R R R R R | RB ^ PS RG P IR P PS RT I ^ PS SAM P PS A | RB ^ PS RG P IR P PS RT P SAM CB PS ^ | RB ^ PS RG P IR P P RT P S A I S AM P PS ^ | ^ PS RG P IR P PS A P P | PS RG LG IR P P P A A P P S AM P P S A P P P S A P P P S A P P P S A P P P P | PS RG LG IR P PS RT P A A A CB PS A | PS RG LG IR P PS RT P SAM CB PS | PS RG LG IR P PS RT P A A CB PS A | PS RG LG IR P PS RT P SAM CB PS | PS RG LG IR P PS RT P A A CB PS A | PS RG LG IR P PS RT P PS ^ ^ PS SAM CB PS | PS RG LG IR P RT P P SAM CB PS | PS RG LG IR P PS RT P A A A CB PS A | ^ | PS RG LG IR IR ^ RT P ^ ^ P CB PS | PS RG LG IR IR ^ RT P ^ P P SAM CB PS | 0 0 17 17 0 15 3 17 15 0 2 0 16 16 17 0 | 0 17 12 0 0 0 17 0 0 0 0 0 0 0 15 12 0 | 0 0 0 0 0 0 0 0 0 0 0 0 0 0 0 | 0 0 0 0 0 0 0 0 0 0 0 0 0 0 0 0 0 0 0 |
| Cam Robinson James Robinson James Robinson Garrison Sanborn Mekhi Sargent Brandon Scherff Tyler Shattey Jordan Smith Dawuane Smoot Ty Summers Jawaan Taylor Daniel Thomas Deionte Thompson Josh Walker Darious Williams Darryl Williams | LT RB ^ PS RG P IR P PS T I P SS PS AM P PS AM P PS | RB | RB ^ PS RG P IR P PS RT P S SAM CB PS | RB ^ PS RG P IR P P RT P S S AM P PS | ^ PS RG P IR P PS RT P ^ PS AM P PS | PS RG LG IR P P RT P SAM P PS | PS RG LG IR P PS RT P A A A A A A A A A A A A A A A A A A | PS RG LG IR P PS RT P ^ ^ P SAM CB PS | PS RG LG IR P PS RT P ^ ^ P SAM CB PS | PS RG LG IR P PS RT P ^ ^ P SAM CB PS | PS RG LG IR P PS RT P ^ ^ P SAM CB PS | PS RG LG IR P PS RT P PS ^ ^ PS SAM CB PS | PS RG LG IR P RT P P SAM CB PS | PS RG LG IR P PS RT P ^ ^ P SAM CB PS | ^ PS RG LG IR P ^ ^ ^ ^ ^ ^ ^ ^ P P N CB PS | PS RG LG IR IR ^ A P A P CB PS | PS RG LG IR IR ^ RT P ^ P SAM CB PS | 0 0 17 17 0 15 3 17 15 0 2 0 16 16 17 | 0 17 12 0 0 0 17 0 0 0 0 0 0 0 17 0 0 0 0 17 0 0 0 0 | 0 0 0 0 0 0 0 0 0 0 0 0 | 0 0 0 0 0 0 0 0 0 0 0 0 0 0 0 0 |

CAPS=Starter, P=Player was a substitution, X=Did Not Play (Non-injury), N=On Inactive List, NOT=Not on Roster, IR=Injured Reserve, PS=Practice Squad, I=Inactive, IRD=Injured Reserve - Designated For Return, NOTT=Not on any Team, ^=With Other Team



GAME-BY-GAME STARTERS

| | 2022 REGULAR SEASON | | | | | | | | | | | | |
|-------|---------------------|------------------|----------------|---------------|---------------|--------------|-----------------|---------------|----------------|-----------------|--------------------|------------------|----------------|
| | | | | | | | OFFENSE | | | | | | |
| DATE | OPPONENT | WR | WR | LT | LG | С | RG | RT | TE | QB | RB | WR | TE |
| 9/11 | at Washington | Marvin Jones Jr. | Zay Jones | Cam Robinson | Ben Bartch | Luke Fortner | Brandon Scherff | Jawaan Taylor | Evan Engram | Trevor Lawrence | James Robinson | Christian Kirk | |
| 9/18 | Indianapolis | Marvin Jones Jr. | Christian Kirk | Cam Robinson | Ben Bartch | Luke Fortner | Brandon Scherff | Jawaan Taylor | Evan Engram | Trevor Lawrence | James Robinson | | Chris Manhertz |
| 9/25 | at L.A. Chargers | Marvin Jones Jr. | Christian Kirk | Cam Robinson | Ben Bartch | Luke Fortner | Brandon Scherff | Jawaan Taylor | Evan Engram | Trevor Lawrence | James Robinson | Zay Jones | |
| 10/2 | at Philadelphia | Marvin Jones Jr. | Christian Kirk | Cam Robinson | Ben Bartch | Luke Fortner | Brandon Scherff | Jawaan Taylor | Chris Manhertz | Trevor Lawrence | James Robinson | Tim Jones | |
| 10/9 | Houston | Zay Jones | Christian Kirk | Cam Robinson | Ben Bartch | Luke Fortner | Brandon Scherff | Jawaan Taylor | Evan Engram | Trevor Lawrence | James Robinson | | Chris Manhertz |
| 10/16 | at Indianapolis | Zay Jones | Christian Kirk | Cam Robinson | Tyler Shatley | Luke Fortner | Brandon Scherff | Jawaan Taylor | Evan Engram | Trevor Lawrence | Travis Etienne Jr. | | Chris Manhertz |
| 10/23 | N.Y. Giants | Zay Jones | Christian Kirk | Cam Robinson | Tyler Shatley | Luke Fortner | Brandon Scherff | Jawaan Taylor | Evan Engram | Trevor Lawrence | Travis Etienne Jr. | | Chris Manhertz |
| 10/30 | Denver | Zay Jones | Christian Kirk | Cam Robinson | Tyler Shatley | Luke Fortner | Brandon Scherff | Jawaan Taylor | Evan Engram | Trevor Lawrence | Travis Etienne Jr. | Marvin Jones Jr. | |
| 11/6 | Las Vegas | Zay Jones | Christian Kirk | Cam Robinson | Tyler Shatley | Luke Fortner | Brandon Scherff | Jawaan Taylor | Chris Manhertz | Trevor Lawrence | Travis Etienne Jr. | Marvin Jones Jr. | |
| 11/13 | at Kansas City | Zay Jones | Christian Kirk | Cam Robinson | Tyler Shatley | Luke Fortner | Brandon Scherff | Jawaan Taylor | Chris Manhertz | Trevor Lawrence | Travis Etienne Jr. | Marvin Jones Jr. | |
| 11/27 | Baltimore | Zay Jones | Christian Kirk | Cam Robinson | Tyler Shatley | Luke Fortner | Brandon Scherff | Jawaan Taylor | Evan Engram | Trevor Lawrence | Travis Etienne Jr. | | Chris Manhertz |
| 12/4 | at Detroit | Zay Jones | Christian Kirk | Cam Robinson | Tyler Shatley | Luke Fortner | Brandon Scherff | Jawaan Taylor | Evan Engram | Trevor Lawrence | Travis Etienne Jr. | | Chris Manhertz |
| 12/11 | at Tennessee | Zay Jones | Christian Kirk | Cam Robinson | Tyler Shatley | Luke Fortner | Brandon Scherff | Jawaan Taylor | Evan Engram | Trevor Lawrence | Travis Etienne Jr. | Marvin Jones Jr. | |
| 12/18 | Dallas | Zay Jones | Christian Kirk | Cam Robinson | Tyler Shatley | Luke Fortner | Brandon Scherff | Jawaan Taylor | Evan Engram | Trevor Lawrence | Travis Etienne Jr. | Marvin Jones Jr. | |
| 12/22 | at N.Y. Jets | Zay Jones | Christian Kirk | Walker Little | Tyler Shatley | Luke Fortner | Brandon Scherff | Jawaan Taylor | Evan Engram | Trevor Lawrence | Travis Etienne Jr. | | Chris Manhertz |
| 1/1 | at Houston | Zay Jones | Christian Kirk | Walker Little | Tyler Shatley | Luke Fortner | Brandon Scherff | Jawaan Taylor | Evan Engram | Trevor Lawrence | Travis Etienne Jr. | Marvin Jones Jr. | |
| 1/7 | Tennessee | Zay Jones | Christian Kirk | Walker Little | Tyler Shatley | Luke Fortner | Brandon Scherff | Jawaan Taylor | Evan Engram | Trevor Lawrence | Travis Etienne Jr. | | Chris Manhertz |

| | 2022 REGULAR SEASON | | | | | | | | | | | | | |
|-------|---------------------|----------------|--------------------|----------------------|---------------|------------------|-------------|------------|----------------|------------------|----------------|------------------|------------------|----------------|
| | | | | | | DEF | ENSE | | | | | | | |
| DATE | OPPONENT | NT | DL | DL | OLB | LB | LB | OLB | СВ | СВ | FS | SS | NICKEL | s |
| 9/11 | at Washington | DaVon Hamilton | Folorunso Fatukasi | Roy Robertson-Harris | Travon Walker | Foyesade Oluokun | Devin Lloyd | Josh Allen | Tyson Campbell | Shaquill Griffin | Andre Cisco | Rayshawn Jenkins | | |
| 9/18 | Indianapolis | DaVon Hamilton | Folorunso Fatukasi | Roy Robertson-Harris | Travon Walker | Foyesade Oluokun | Devin Lloyd | Josh Allen | Tyson Campbell | Shaquill Griffin | Andre Cisco | Rayshawn Jenkins | | |
| 9/25 | at L.A. Chargers | | Folorunso Fatukasi | Roy Robertson-Harris | Travon Walker | Foyesade Oluokun | Devin Lloyd | Josh Allen | Tyson Campbell | Tre Herndon | Andre Cisco | Rayshawn Jenkins | Darious Williams | |
| 10/2 | at Philadelphia | DaVon Hamilton | Folorunso Fatukasi | Roy Robertson-Harris | Travon Walker | Foyesade Oluokun | Devin Lloyd | Josh Allen | Tyson Campbell | Shaquill Griffin | Andre Cisco | Rayshawn Jenkins | | |
| 10/9 | Houston | DaVon Hamilton | Adam Gotsis | Roy Robertson-Harris | Travon Walker | Foyesade Oluokun | Devin Lloyd | Josh Allen | Tyson Campbell | Shaquill Griffin | Andre Cisco | Rayshawn Jenkins | | |
| 10/16 | at Indianapolis | DaVon Hamilton | Corey Peters | Roy Robertson-Harris | Travon Walker | Foyesade Oluokun | Devin Lloyd | Josh Allen | Tyson Campbell | Shaquill Griffin | Andre Cisco | Rayshawn Jenkins | | |
| 10/23 | N.Y. Giants | DaVon Hamilton | Corey Peters | Roy Robertson-Harris | Travon Walker | Foyesade Oluokun | Devin Lloyd | Josh Allen | Tyson Campbell | Darious Williams | Andre Cisco | Rayshawn Jenkins | | |
| 10/30 | Denver | DaVon Hamilton | Folorunso Fatukasi | Roy Robertson-Harris | Travon Walker | Foyesade Oluokun | Devin Lloyd | Josh Allen | Tyson Campbell | Darious Williams | Andre Cisco | Rayshawn Jenkins | | |
| 11/6 | Las Vegas | DaVon Hamilton | Folorunso Fatukasi | Roy Robertson-Harris | Travon Walker | Foyesade Oluokun | Devin Lloyd | Josh Allen | Tyson Campbell | Darious Williams | Andre Cisco | Rayshawn Jenkins | | |
| 11/13 | at Kansas City | DaVon Hamilton | Folorunso Fatukasi | Roy Robertson-Harris | Travon Walker | Foyesade Oluokun | Devin Lloyd | Josh Allen | Tyson Campbell | Darious Williams | Andre Cisco | Rayshawn Jenkins | | |
| 11/27 | Baltimore | | Folorunso Fatukasi | Roy Robertson-Harris | Travon Walker | Foyesade Oluokun | Chad Muma | Josh Allen | Tyson Campbell | Darious Williams | Andre Cisco | Rayshawn Jenkins | | Andrew Wingard |
| 12/4 | at Detroit | | Folorunso Fatukasi | Roy Robertson-Harris | Travon Walker | Foyesade Oluokun | Chad Muma | Josh Allen | Tyson Campbell | Darious Williams | Andrew Wingard | Rayshawn Jenkins | Montaric Brown | Andre Cisco |
| 12/11 | at Tennessee | DaVon Hamilton | Folorunso Fatukasi | Roy Robertson-Harris | Travon Walker | Foyesade Oluokun | Devin Lloyd | Josh Allen | Tyson Campbell | Darious Williams | Andrew Wingard | Rayshawn Jenkins | | |
| 12/18 | Dallas | DaVon Hamilton | Folorunso Fatukasi | Roy Robertson-Harris | Arden Key | Foyesade Oluokun | Devin Lloyd | Josh Allen | Tyson Campbell | Darious Williams | Andre Cisco | Rayshawn Jenkins | | - |
| 12/22 | at N.Y. Jets | DaVon Hamilton | Corey Peters | Roy Robertson-Harris | Arden Key | Foyesade Oluokun | Devin Lloyd | Josh Allen | Tyson Campbell | Darious Williams | Andre Cisco | Rayshawn Jenkins | | - |
| 1/1 | at Houston | DaVon Hamilton | Folorunso Fatukasi | Roy Robertson-Harris | Arden Key | Foyesade Oluokun | Devin Lloyd | Josh Allen | Tyson Campbell | Darious Williams | Andre Cisco | Rayshawn Jenkins | | - |
| 1/7 | Tennessee | DaVon Hamilton | Folorunso Fatukasi | Roy Robertson-Harris | Travon Walker | Foyesade Oluokun | Devin Lloyd | Josh Allen | Tyson Campbell | Darious Williams | Andre Cisco | Rayshawn Jenkins | | |

Rookies underlined.

WEEK-BY-WEEK LEADERS

| | | | | | | | | | | | | | | | | | | | | RECOVERED | | | | | |
|-------|--------------------------|-----------------------------|-----|----------------|-----|--------------------------|-----|--------------|------|------------------------|-----|---|----|---|-----|---------------------------------------|------|---|-----|---|-----|-------------|-----|-------------------------------|------|
| | | SCORING | | RUSHING YAR | RDS | RECEPTION | s | RECEIVING Y | ARDS | TACKLES | | SOLO TACKLES | | SACKS | | INTERCEPTIONS | 5 | FORCED FUMB | LES | FUMBLES | | PASSING YAR | DS | CARRIES | |
| DATE | OPPONENT | PLAYER | NO. | PLAYER | NO. | PLAYER | NO. | PLAYER | NO. | PLAYER | NO. | PLAYER N | ٥. | PLAYER | NO. | PLAYER NO | O. F | PLAYER | NO. | PLAYER NO. | . P | LAYER | NO. | PLAYER | NO. |
| 09/11 | at Commanders | J. Robinson | 12 | J. Robinson | 66 | C. Kirk Z. Jones | 6 | C. Kirk | 117 | D. Lloyd | 11 | D. Lloyd 8 | 3 | T. Walker | 1.0 | T. Walker 1 T. Campbell | - | J. Allen | 1 | F. Oluokun 1 | T. | Lawrence | 275 | J. Robinson | 11 |
| 09/18 | Colts | C. Kirk | 12 | J. Robinson | 64 | E. Engram | 7 | C. Kirk | 78 | A. Cisco D. Lloyd | 6 | A. Cisco | | J. Allen | 2.0 | A. Cisco 1 D. Lloyd R. Jenkins | | J. Allen | 1 | | T. | Lawrence | 235 | J. Robinson | 23 |
| 09/25 | at Chargers | R. Patterson | 12 | J. Robinson | 100 | Z. Jones | 10 | Z. Jones | 85 | F. Oluokun | 8 | F. Oluokun 7 | 7 | D. Smoot | 1.0 | D. Lloyd 1 | 1 | D. Smoot | 1 | F. Oluokun 1 | Т. | Lawrence | 262 | J. Robinson | 17 |
| 10/02 | at Eagles | J. Agnew | 12 | T. Etienne Jr. | 32 | J. Agnew | 4 | C. Kirk | 60 | F. Oluokun | 16 | F. Oluokun 1: | 2 | J. Allen | 1.0 | A. Cisco 1 | - | - | | - | T. | Lawrence | 174 | J. Robinson F. Etienne Jr. | 8 |
| 10/09 | Texans | R. Patterson | 6 | T. Etienne Jr. | 71 | M. Jones Jr. | 7 | M. Jones Jr. | 104 | R. Jenkins | 12 | R. Jenkins 7 | 7 | F. Oluokun | 1.0 | - | Ī | - | | - | T. | Lawrence | 286 | J. Robinson F. Etienne Jr. | 10 |
| 10/16 | at Colts | T. Lawrence | 12 | T. Etienne Jr. | 86 | E. Engram Z. Jones | 5 | Z. Jones | 42 | F. Oluokun | 12 | S. Griffin 7 R. Jenkins T. Campbell | 7 | | | | 1 | r. Campbell | 1 | - | T. | Lawrence | 165 | J. Robinson | 12 |
| 10/23 | Giants | T. Etienne Jr. | 8 | T. Etienne Jr. | 114 | C. Kirk | 7 | C. Kirk | 96 | F. Oluokun | 12 | A. Cisco 7 | 7 | T. Walker | 1.0 | | T | - | | - | T. | Lawrence | 310 | Γ. Etienne Jr. | 14 |
| 10/30 | Broncos | T. Etienne Jr. E. Engram | 6 | T. Etienne Jr. | 156 | E. Engram | 4 | E. Engram | 55 | F. Oluokun | 9 | F. Oluokun 8 | 3 | D. Smoot | 1.5 | T. Campbell 1 | - | - | | | T. | Lawrence | 133 | Г. Etienne Jr. | 24 |
| 11/06 | Raiders | T. Etienne Jr. | 12 | T. Etienne Jr. | 109 | C. Kirk | 8 | C. Kirk | 76 | F. Oluokun | 9 | F. Oluokun 7 | 7 | D. Smoot | 2.0 | | 1 | Γ. Herndon | 1 | D. Lloyd 1 | T. | Lawrence | 235 | Γ. Etienne Jr. | 28 |
| 11/13 | at Chiefs | C. Kirk | 12 | T. Etienne Jr. | 45 | C. Kirk | 9 | C. Kirk | 105 | F. Oluokun J. Allen | 7 | F. Oluokun 7 | 7 | | | A. Cisco 1 | F | R. Jenkins | 1 | D. Lloyd 1 | T. | Lawrence | 259 | Г. Etienne Jr. | 11 |
| 11/27 | Ravens | R. Patterson | 8 | J. Hasty | 28 | Z. Jones | 11 | Z. Jones | 145 | F. Oluokun | 18 | F. Oluokun 1 | 3 | D. Hamilton | 1.0 | - | [| R. Jenkins D. Hamilton A. Wingard | 1 | D. Hamilton 1 T. Campbell | T. | Lawrence | 321 | J. Hasty | 12 |
| 12/04 | at Lions | E. Engram R. Patterson | 6 | T. Etienne Jr. | 54 | C. Kirk | 6 | C. Kirk | 104 | F. Oluokun | 15 | | | C. Muma | 1.5 | - | ŀ | - | | _ | T. | Lawrence | 179 | Γ. Etienne Jr. | 13 |
| 12/11 | at Titans | E. Engram R. Patterson | 12 | T. Etienne Jr. | 32 | E. Engram | 11 | E. Engram | 162 | F. Oluokun | 14 | F. Oluokun 1 | | A. Key J. Allen T. Walker F. Fatukasi | 1.0 | A. Wingard 1 | | r. Walker S. Quarterman | | A. Key 1 J. Allen D. Smoot | Т. | Lawrence | 368 | Г. Etienne Jr. | 17 |
| 12/18 | Cowboys | Z. Jones | 18 | T. Etienne Jr. | 103 | E. Engram | 8 | Z. Jones | 109 | R. Jenkins | 18 | R. Jenkins S F. Oluokun | 7 | A. Key | 1.5 | R. Jenkins 2 | 2 - | - | | - | T. | Lawrence | 318 | Γ. Etienne Jr. | 19 |
| 12/22 | at Jets | R. Patterson | 13 | T. Etienne Jr. | 83 | E. Engram | 7 | E. Engram | 113 | D. Lloyd | 9 | T. Campbell 7 | | D. Hamilton A. Cisco R. Robertson- Harris | 1.0 | D. Lloyd 1 | F | Oluokun | 2 | T. Herndon 1 | T. | Lawrence | 229 | Г. Etienne Jr. | 22 |
| 01/01 | at Texans | R. Patterson | 7 | T. Etienne Jr. | | J. Hasty M. Jones Jr. | | M. Jones Jr. | | F. Oluokun | | | | J. Allen K. Chaisson | 1.0 | | | J. Allen | 1 | T. Campbell 1 | T. | | | J. Hasty | 10 |
| 01/07 | Titans | R. Patterson | | T. Etienne Jr. | | C. Kirk | | C. Kirk | | F. Oluokun | | - rotackan | | F. Oluokun R. Jenkins R. Robertson- Harris | | T. Campbell 1 | - | R. Jenkins J. Allen | | J. Allen 1 | | | | Г. Etienne Jr. | 7 |
| | TIMES LED IDING TIES) | R. PATTERSON | 8 | T. ETIENNE JR. | 13 | C. KIRK E. ENGRAM | 6 | C. KIRK | 8 | F. OLUOKUN | 12 | F. OLUOKUN 1 | 1 | J. ALLEN | | T. CAMPBELL 3 A. CISCO D. LLOYD | | J. ALLEN | | F. OLUOKUN 2 D. LLOYD T. CAMPBELL J. ALLEN | T. | LAWRENCE | 17 | T. ETIENNE JE | . 11 |





JAMAL AGNEW 39

POSITION: WIDE RECEIVER HT: 5-10 | WT: 190 | DOB: 4-3-1995 **COLLEGE: SAN DIEGO** HOMETOWN: SAN DIEGO, CALIF. ACQ: UFA (DET)-'21



@jamalagnew



@two_6ix



Originally selected by Detroit in the fifth round (165th overall) of the 2017 Draft
 Signed by Jacksonville as an unrestricted free agent on 3/17/21

EXP: 6th YEAR

- Leads the NFL with seven return TDs (four punt returns, two kickoff returns and one field goal return) since he entered the league in 2017
 He is the fourth player in NFL history to record at least one rushing TD, one receiving TD, one kick return TD and one field goal return TD
- during their career

2022 (Jaguars)

- 1/7 vs. TEN: Returned two punts for 33 yards and four kickoffs for 125 yards... Caught one pass for 8 yards
 1/1 at HOU: Returned one kickoff for 20 yards and four punts for 36 yards... Caught one pass for 4 yards
 12/22 at NYJ: Returned one kickoff for 25 yards and one punt for 4 yards... Caught one pass for 8 yards
 12/18 vs. DAL: Returned one punt for 13 yards... Caught two passes for 12 yards and rushed for 52 yards on three attempts
 12/11 at TEN: Returned three punts for 20 yards and two kickoffs for 42 yards... Caught three passes for 36 yards and rushed for 8 yards on one attempt

 12/4 at DET: Rushed for 3 yards on one attempt... Returned two kickoffs for 46 yards... Caught a pass from QB Trevor Lawrence to
- 11/27 vs. BAL: Caught five passes for 37 yards and one touchdown
 11/13 at K.C.: Returned one punt for 19 yards and two kickoffs for 72 yards... Recorded three receptions for four yards
 11/6 vs. L.V.: Returned two punts for 16 yards and two kickoffs for 62 yards with a long of 52

- 11/6 vs. L.V.: Returned two punts for 16 yards and two kickoffs for 62 yards with a long or 52
 10/30 vs. DEN: Inactive (knee)
 10/23 vs. NYG: Inactive (knee)
 10/16 at IND: Saw action at wide receiver and on special teams... Caught one pass for 5 yards and rushed for 19 yards on one attempt... Returned one punt for 8 yards and one kickoff for 23 yards... Agnew left the game early with a knee injury
 10/9 vs. HOU: Saw action at wide receiver and on special teams... Returned two punts for 21 yards... Rushed one time for 3 yards
 10/2 at PHI: Saw action at wide receiver and on special teams... Recorded four receptions for 50 yards and two touchdowns... Returned two punts for eight yards... Posted one special teams tackle... Agnew posted multiple touchdowns for the first time in his career
 9/25 at LAC: Recorded one reception for 17 yards and three punt returns for 18 yards
 9/18 vs. IND: Saw action on offense and special teams
 9/11 at WAS: Rushed for 6 yards on one attempt... Caught one pass for 6 yards... Had one punt return for 2 yards

2021 (Jaguars)

- He is the second player in NFL history (Timmy Brown, 1962) to return a field goal for a TD, return a kickoff for a TD, catch a TD and run for a TD in the same season... Agnew and RB Maurice Jones-Drew are the only players in franchise history with a rushing TD, receiving TD and kickoff return for a TD in the same season
 Saw action in 10 games in 2021 and caught 24 passes for 229 yards and one touchdown and recorded seven rushes for 111 yards and a touchdown... He also returned 22 kicks for 525 yards and one touchdown
 Placed on injured reserve on 11/22 with a hip injury
 11/14 at IND: Recorded a 66-yard rushing TD, marking the longest rush by a wide receiver in franchise history with 1 minute remaining in the first quarter... His 66-yard run was also the longest run by an NFL wide receiver since 2016 (Tyreek Hill, Dec. 25, 2016)... Agnew's 66-yard rushing TD was the longest rushing TD by a Jaguars player since RB Leonard Fournette scored on a 75-yard TD against the Rams in Week 6 of the 2017 season
 9/26 ys. ARI: Returned a missed field goal 109 yards for a TD on the final play of the second quarter and tied the record for the longest
- 9/26 vs. ARI: Returned a missed field goal 109 yards for a TD on the final play of the second quarter and tied the record for the longest return in NFL history... Became the ninth player in NFL history with multiple 100-plus yard special teams returns in the same season and the 15th player in NFL history with two return touchdowns through the first three weeks of an NFL season... Agnew became the first player in NFL history with 100-plus yard TDs in consecutive games
 9/19 vs. DEN: Posted a career-long 102-yard kickoff return for a TD, marking his sixth career return touchdown (four punt and two
- kickoff)... His 102-yard return was the longest kick return in franchise history and the first kickoff return for a TD for the team since Dec. 18, 2016 against Houston

2020 (Lions)

- Topped 1,000 all-purpose yards in 2020 for the first time in his career
- Recorded 13 receptions for 89 yards
 Fielded 28 kickoffs for 783 yards (28.0 avg)

2019 (Lions)

- Returned 17 kickoffs for 454 yards (26.7 avg) including a 100-yard kickoff returned for a touchdown
- Had 19 punt returns for 175 yards and one returned for a touchdown
 Was the only player in the NFL to have a kickoff return touchdown and punt return touchdown in 2019

2018 (Lions)

- Played in six games, and averaged 27 yards on eight kickoff returns
- Had 12 punt returns for 57 yards

2017 (Lions)



- Voted First Team All-Pro as a punt returner in his rookie season
 NFC Special Teams Player of the Week in Week 2
 Led the NFL in punt return yards (447), punt return average (15.4) and punt return touchdowns (two)
 His 88-yard punt return for a touchdown was the league's longest of the season and the longest punt return touchdown by a rookie since WR Tavon Austin raced back a 98-yard return for the Rams in 2013

COLLEGE

- Played 44 games and recorded 148 total tackles (118 solo), 59 pass defenses, 12.5 tackles for loss, one sack and one fumble recovery
 In 2016, posted 31 tackles, 13 pass defenses and two interceptions
 In 2015, recorded 30 tackles, four interceptions and 11 pass breakups en route to being named the Torero's Defensive MVP
 Finished his 2014 campaign leading the nation in pass defenses for FCS players (2.1 per game)
 In his freshman season he started 10 of the 11 games on which he appeared and was All-Pioneer Football League Honorable Mention

- Named San Diego's Most Outstanding First Year Player.

PERSONAL

- Attended the 2022 DUUUVAL draft party at Daily's Place as a player panelist
 Attended Point Loma High School (San Diego, Calif)
 He is the youngest of five children (two brothers and two sisters)
 He is one of two players to be drafted from the University of San Diego (QB Josh Johnson)
 Shares his birthday (April 3) with his mother, Arlene

| | | | JAMA | L AGNEW'S | NFL REGULA | AR SEASON F | RUSHING/R | RECEIVING | STATISTICS | 3 | | | |
|--------|---------|----|------|-----------|------------|-------------|-----------|-----------|------------|------|-------|-----|----|
| | | | | | REC | EIVING | | | | RU | SHING | | |
| DATE | TEAM | GP | GS | NO. | YDS. | AVG. | LG | TD | NO. | YDS. | AVG. | LG | TD |
| 2017 | Lions | 13 | 0 | 2 | 18 | 9.0 | 12 | 0 | 2 | 9 | 4.5 | 5 | 0 |
| 2018 | Lions | 6 | 0 | 0 | 0 | 0.0 | 0 | 0 | 1 | 17 | 17.0 | 17 | 0 |
| 2019 | Lions | 13 | 0 | 1 | -2 | -2.0 | -2 | 0 | 1 | 9 | 9.0 | 9 | 0 |
| 2020 | Lions | 14 | 2 | 13 | 89 | 6.8 | 20 | 0 | 6 | 33 | 5.5 | 11 | 0 |
| 2021 | Jaguars | 10 | 2 | 24 | 229 | 9.5 | 29 | 1 | 7 | 111 | 15.9 | 66t | 1 |
| 2022 | Jaguars | 15 | 0 | 23 | 187 | 8.1 | 24 | 3 | 12 | 86 | 7.2 | 30 | 0 |
| NFL TO | TALS | 71 | 4 | 63 | 521 | 8.3 | 29 | 4 | 29 | 265 | 9.1 | 66T | 1 |

| | | | JAMAI | L AGNEW'S N | FL REGULAR | SEASON R | ETURN STAT | ISTICS | | | | |
|--------|---------|------|---------|-------------|------------|----------|------------|--------|------------------|------|-----|----|
| | | | KICKOFI | F RETURNS | | | | | PUNT RETU | RNS | | |
| DATE | TEAM | RET. | YDS. | AVG. | LG | TD | NO. | FC | YDS. | AVG. | LG | TD |
| 2017 | Lions | 11 | 196 | 17.8 | 25 | 0 | 29 | 16 | 447 | 15.4 | 88t | 2 |
| 2018 | Lions | 8 | 216 | 27.0 | 45 | 0 | 12 | 3 | 57 | 4.8 | 16 | 0 |
| 2019 | Lions | 17 | 454 | 26.7 | 100t | 1 | 19 | 13 | 175 | 9.2 | 64t | 1 |
| 2020 | Lions | 28 | 783 | 28.0 | 71 | 0 | 14 | 14 | 178 | 12.7 | 74t | 1 |
| 2021 | Jaguars | 22 | 525 | 23.9 | 102t | 1 | 11 | 21 | 74 | 6.7 | 14 | 0 |
| 2022 | Jaguars | 21 | 547 | 26.0 | 54 | 0 | 25 | 12 | 205 | 8.2 | 22 | 0 |
| NFL TO | TALS | 107 | 2,721 | 25.4 | 102T | 2 | 110 | 79 | 1,136 | 10.3 | 88T | 4 |

SINGLE-GAME HIGHS: RUSHING/RECEIVING

| Rush Attempts | 3 vs. Dallas Cowboys, Dec 18, 2022 | Longest Kickoff Return | 102t vs. Denver Broncos, Sep 19, 2021 |
|-----------------------------|---|------------------------|--|
| | 3 at Indianapolis Colts, Nov 14, 2021 | | 100t at Philadelphia Eagles, Sep 22, 2019 |
| Rushing Yards | 79 at Indianapolis Colts, Nov 14, 2021 | Kickoff Return TDs | 1 vs. Denver Broncos, Sep 19, 2021 |
| | 52 vs. Dallas Cowboys, Dec 18, 2022 | | 1 at Philadelphia Eagles, Sep 22, 2019 |
| Longest Runs | 66t at Indianapolis Colts, Nov 14, 2021 | Fair Catches | 6 at Chicago Bears, Nov 10, 2019 |
| | 30 vs. Dallas Cowboys, Dec 18, 2022 | | 4 at Cincinnati Bengals, Dec 24, 2017 |
| Rushing TDs | 1 at Indianapolis Colts, Nov 14, 2021 | Punt Return Yards | 106 at New Orleans Saints, Oct 15, 2017 |
| Receptions | 6 at Seattle Seahawks, Oct 31, 2021 | | 101 at New York Giants, Sep 18, 2017 |
| • | 6 vs. Tennessee Titans, Oct 10, 2021 | Longest Punt Return | 88t at New York Giants, Sep 18, 2017 |
| Receiving Yards | 78 vs. Miami Dolphins, Oct 17, 2021 | _ | 74t vs. Tampa Bay Buccaneers, Dec 26, 2020 |
| _ | 50 at Philadelphia Eagles, Oct 02, 2022 | | 1 more at 74. |
| Receiving Average | 15.6 vs. Miami Dolphins, Oct 17, 2021 | Punt Returns | 5 at Arizona Cardinals, Sep 08, 2019 |
| | 12.5 at Philadelphia Eagles, Oct 02, 2022 | | 5 vs. Minnesota Vikings, Dec 23, 2018 |
| Longest Receptions | 29 vs. Miami Dolphins, Oct 17, 2021 | Punt Return TDs | 1 vs. Tampa Bay Buccaneers, Dec 26, 2020 |
| | 27 at Cincinnati Bengals, Sep 30, 2021 | | 1 at Denver Broncos, Dec 22, 2019 |
| Receiving TDs | 2 at Philadelphia Eagles, Oct 02, 2022 | | 2 more at 1. |
| _ | 1 vs. Baltimore Ravens, Nov 27, 2022 | Punt Return Average | 33.7 at New York Giants, Sep 18, 2017 |
| | 1 more at 1. | _ | 26.5 at New Orleans Saints, Oct 15, 2017 |
| All-Purpose Yards | 210 at Indianapolis Colts, Nov 14, 2021 | Kickoff Return Average | 31.3 vs. Tennessee Titans, Jan 07, 2023 |
| • | 166 vs. Tennessee Titans, Jan 07, 2023 | _ | 29.0 at Tennessee Titans, Dec 20, 2020 |
| Kickoff Returns | 5 at Indianapolis Colts, Nov 14, 2021 | Special Teams Tackles | 2 vs. Tampa Bay Buccaneers, Dec 26, 2020 |
| | 5 at San Francisco 49ers, Sep 16, 2018 | • | 2 at Green Bay Packers, Oct 14, 2019 |
| Kickoff Return Yards | 144 at San Francisco 49ers, Sep 16, 2018 | | 1 more at 2. |
| | 125 vs. Tennessee Titans, Jan 07, 2023 | Most TDs | 2 at Philadelphia Eagles, Oct 02, 2022 |
| | | | 1 vs. Baltimore Ravens, Nov 27, 2022 |
| | | | 9 more at 1. |

2022 GAME-BY-GAME REGULAR-SEASON STATISTICS (JAGUARS)

| | | | | REC | EIVING | | | | RU: | SHING | | | | |
|----------|---------------|------|-----|------|--------|-----|---------|-----|------|-------|----|----|-----|--------|
| DATE | OPPONENT | P/S | NO. | YDS. | AVG. | LG | TD | NO. | YDS. | AVG. | LG | TD | W/L | SCORE |
| 09/11 | at Commanders | Р | 1 | 6 | 6.0 | 6 | 0 | 1 | 6 | 6.0 | 6 | 0 | L | 22-28 |
| 09/18 | Colts | Р | 0 | 0 | 0.0 | 0 | 0 | 2 | 1 | 0.5 | 2 | 0 | W | 24-0 |
| 09/25 | at Chargers | Р | 1 | 17 | 17.0 | 17 | 0 | 0 | 0 | 0.0 | 0 | 0 | W | 38-10 |
| 10/02 | at Eagles | Р | 4 | 50 | 12.5 | 24 | 2 | 0 | 0 | 0.0 | 0 | 0 | L | 21-29 |
| 10/09 | Texans | Р | 0 | 0 | 0.0 | 0 | 0 | 1 | 3 | 3.0 | 3 | 0 | L | 6-13 |
| 10/16 | at Colts | Р | 1 | 5 | 5.0 | 5 | 0 | 1 | 19 | 19.0 | 19 | 0 | L | 27-34 |
| 10/23 | Giants | | | | | | INACTIV | /E | | | | | L | 17-23 |
| 10/30 | Broncos | | | | | | INACTI\ | /E | | | | | L | 17-21 |
| 11/06 | Raiders | Р | 0 | 0 | 0.0 | 0 | 0 | 0 | 0 | 0.0 | 0 | 0 | W | 27-20 |
| 11/13 | at Chiefs | Р | 3 | 4 | 1.3 | 6 | 0 | 0 | 0 | 0.0 | 0 | 0 | L | 17-27 |
| 11/27 | Ravens | Р | 5 | 37 | 7.4 | 17 | 1 | 0 | 0 | 0.0 | 0 | 0 | W | 28-27 |
| 12/04 | at Lions | Р | 0 | 0 | 0.0 | 0 | 0 | 1 | 3 | 3.0 | 3 | 0 | L | 14-40 |
| 12/11 | at Titans | Р | 3 | 36 | 12.0 | 16 | 0 | 1 | 8 | 8.0 | 8 | 0 | W | 36-22 |
| 12/18 | Cowboys | Р | 2 | 12 | 6.0 | 7 | 0 | 3 | 52 | 17.3 | 30 | 0 | W | 40-34+ |
| 12/22 | at Jets | Р | 1 | 8 | 8.0 | 8 | 0 | 0 | 0 | 0.0 | 0 | 0 | W | 19-3 |
| 01/01 | at Texans | Р | 1 | 4 | 4.0 | 4 | 0 | 2 | -6 | -3.0 | 0 | 0 | W | 31-3 |
| | y Titans | Р | 1 | 8 | 8.0 | 8 | 0 | 0 | 0 | 0.0 | 0 | 0 | W | 20-16 |
| , Jan. 7 | | | | | | | | | | | | | | |
| 8:15 p.m | | 45.0 | 00 | 405 | 0.1 | 0.4 | | 10 | 0/ | T 0 | 00 | | 0.0 | |
| 2022 TO | JIALS | 15-0 | 23 | 187 | 8.1 | 24 | 3 | 12 | 86 | 7.2 | 30 | 0 | 9-8 | |

^{+ -} Overtime

2021 GAME-BY-GAME REGULAR-SEASON STATISTICS (JAGUARS)

| | | | | REC | EIVING | | | | RU | SHING | | | | |
|---------|-------------|------|-----|------|--------|-----|-----------------|-------|------|-------|-----|----|------|-------|
| DATE | OPPONENT | P/S | NO. | YDS. | AVG. | LG | TD | NO. | YDS. | AVG. | LG | TD | W/L | SCORE |
| 09/12 | at Texans | Р | 0 | 0 | 0.0 | 0 | 0 | 0 | 0 | 0.0 | 0 | 0 | L | 21-37 |
| 09/19 | Broncos | Р | 0 | 0 | 0.0 | 0 | 0 | 0 | 0 | 0.0 | 0 | 0 | L | 13-23 |
| 09/26 | Cardinals | Р | 0 | 0 | 0.0 | 0 | 0 | 0 | 0 | 0.0 | 0 | 0 | L | 19-31 |
| 09/30 | at Bengals | Р | 1 | 27 | 27.0 | 27 | 0 | 1 | 11 | 11.0 | 11 | 0 | L | 21-24 |
| 10/10 | Titans | Р | 6 | 41 | 6.8 | 8 | 0 | 1 | 8 | 8.0 | 8 | 0 | L | 19-37 |
| 10/17 | Dolphins | S | 5 | 78 | 15.6 | 29 | 0 | 0 | 0 | 0.0 | 0 | 0 | W | 23-20 |
| 10/31 | at Seahawks | S | 6 | 38 | 6.3 | 9t | 1 | 0 | 0 | 0.0 | 0 | 0 | L | 7-31 |
| 11/07 | Bills | Р | 3 | 27 | 9.0 | 23 | 0 | 1 | 11 | 11.0 | 11 | 0 | W | 9-6 |
| 11/14 | at Colts | Р | 0 | 0 | 0.0 | 0 | 0 | 3 | 79 | 26.3 | 66t | 1 | L | 17-23 |
| 11/21 | 49ers | Р | 3 | 18 | 6.0 | 8 | 0 | 1 | 2 | 2.0 | 2 | 0 | L | 10-30 |
| 11/28 | Falcons | | | | | IN. | IURED RE | SERVE | | | | | L | 14-21 |
| 12/05 | at Rams | | | | | IN. | JURED RE | SERVE | | | | | L | 7-37 |
| 12/12 | at Titans | | | | | IN. | JURED RE | SERVE | | | | | L | 0-20 |
| 12/19 | Texans | | | | | IN. | JURED RE | SERVE | | | | | L | 16-30 |
| 12/26 | at Jets | | | | | IN. | JURED RE | SERVE | | | | | L | 21-26 |
| 01/02 | at Patriots | | | | | | L | 10-50 | | | | | | |
| 01/09 | Colts | | | | | IN. | IURED RE | SERVE | | | | | W | 26-11 |
| 2021 TO | DTALS | 10-2 | 24 | 229 | 9.5 | 29 | 1 | 7 | 111 | 15.9 | 66T | 1 | 3-14 | |



JOSH ALLEN 41

POSITION: OUTSIDE LINEBACKER HT: 6-5 WT: 255 DOB: 7-13-1997 **COLLEGE: KENTUCKY** HOMETOWN: MONTCLAIR, N.J. ACQ: D1-'19 EXP: 4th YEAR



@JoshAllen41



joshallen_41



KEY TRANSACTIONS

• Originally drafted by Jacksonville in the first round (7th overall) in the 2019 draft

2022 (Jaguars)

Voted a team captain for the 2022 season

- 1/7 vs. TEN: Started at outside linebacker and recorded six tackles (four solo), including one tackle for loss, two QB hits, one forced fumble, and one fumble recovery that was returned 37 yards for his first career touchdown

 1/1 at HOU: Started at outside linebacker and recorded six tackles (three solo), 1.0 sack, and one forced fumble

 12/22 at NYJ: Started at outside linebacker and recorded two solo tackles, including one tackle for loss

 12/18 vs. DAL: Started at outside linebacker and recorded three tackles (two solo) and 1.0 sack

12/11 at TEN: Started at outside linebacker and recorded three solo tackles, 1.0 sack, and one fumble recovery

4 at DET: Started at outside linebacker and recorded two solo tackles and one pass defensed

11/27 vs. BAL: Started at outside linebacker and recorded five tackles (one solo), including one tackle for loss

11/13 at K.C.: Started at outside linebacker and posted seven tackles (four solo) and one QB hit 11/6 vs. L.V.: Started at outside linebacker and recorded three tackles (one solo)

- 10/30 vs. DEN: Started at outside linebacker and recorded two solo tackles and one QB hit 10/23 vs. NYG: Started at outside linebacker and recorded two tackles (one solo) and one QB hit 10/16 at IND: Started at outside linebacker and posted one tackle and one QB hit 10/9 vs. HOU: Started at outside linebacker and posted one tackle for loss

- 10/2 at PHI: Started at outside linebacker and recorded seven tackles (three solo) including 1.0 sack for 10 yards and two QB hits
- 9/25 at LAC: Recorded a career-high eight QB pressures in the game, according to NextGen Stats, bringing his season total to 15... Allen ranks second in the NFL in QB pressures this season, trailing only Browns DE Myles Garrett (16)... Recorded one tackle, four QB hits, and one pass defensed
- 9/18 vs. IND: Recorded 2.0 sacks, marking his second consecutive home game with at least 2.0 sacks... Allen forced a fumble for the second consecutive week, joining DE Yannick Ngakoue and DE Andre Branch as the only players to record two forced fumbles through the first two weeks of a season
- 9/11 at WAS: Recorded four total tackles (three solo), including two tackles for loss, and one forced fumble

2021 (Jaguars)

Voted a team captain for the 2021 season 1/9 vs. IND: Sacked QB Carson Wentz twice in the first half, marking the fourth multi-sack game of his career... Finished the game with

1/9 vs. IND: Sacked QB Carson Wentz twice in the first half, marking the fourth multi-sack game of his career... Finished the game with four total tackles (three solo), including 2.0 sacks
11/7 vs. BUF: Finished the game with a career-high eight tackles, including two tackles for loss and 1.0 sack... Allen also recorded the first INT of his career, becoming the second defensive lineman in franchise history to post at least 1.0 sack, one INT and one fumble recovery in a single game (DE Tony Brackens)... Allen is the only player in the NFL over the last three seasons (2019-21) to accomplish the feat... Allen sacked Bills QB Josh Allen, marking the first time a player sacked a QB with the same first and last name in NFL history
9/12 at HOU: Started at outside linebacker and recorded five total tackles, including 1.0 sack, and two QB hits... With his sack, Allen joined DE Yannick Ngakoue and DE Tony Brackens as the only players in franchise history to tally at least 14.0 sacks in their first 25 career

games

2020 (Jaguars)

- Saw action in eight games, making seven starts
 Tallied 13 tackles (seven solo), 2.5 sacks, two tackles for loss and one pass defensed
 Named team captain as voted on by his teammates
 Placed on injured reserve on Nov. 24 with a knee injury
 9/24 vs. MIA: Started at defensive end and tallied two solo tackles, including his first sack of the season
- 11/8 vs. HOU: Started at defensive end and made four tackles, including a half-sack

2019 (Jaguars)

Appeared in all 16 games, making four starts, during his rookie campaign

Became the seventh player in franchise history to compile double-digit sacks in a season

Amassed 44 tackles (31 solo), 11 tackles for loss, 10.5 sacks and two forced fumbles

Finished the year second on the team with 11 tackles for loss... His 10.5 sacks recorded in 2019 led all NFL rookies and were the most by a rookie in franchise history

One of five NFL players over the last 10 seasons to post at least 10.0 sacks and multiple forced fumbles in their rookie seasons
Became the first rookie in Jaguars history to make the Pro Bowl
10/13 vs. N.O.: Notched two tackles and 1.0 sack, becoming the third player in franchise history to post at least 4.0 sacks through six career games, joining DE Yannick Ngakoue and former DT John Henderson
10/27 vs. NYJ: Saw action at DE, amassing 2.0 sacks, one tackle for loss and a forced fumble... Became the first Jaguars rookie since DE Yannick Ngakoue in 2016 to post at least 1.0 sack in four straight games
12/15 at OAK: Saw action at DE and tallied three tackles (two solo), including 1.0 sack, his 10th of the season

COLLEGE

- Did not miss a game during his four-year career with the Wildcats, playing in all 51 games with 35 starts
 Career totals include 220 tackles, 31.5 sacks, 11 forced fumbles, eight passes defensed and two fumble recoveries



- Named SEC Defensive Player of the Year, earned consensus First Team All American honors and was honored with the Bronco Nagurski
- Award, presented to the nation's top defensive player, as a senior in 2018
 Allen's 17.0 sacks in 2018 were the most by an SEC player in a single season since the NCAA started official sack records in 2000, finishing the season ranked second nationally in sacks (17.0), fourth in forced fumbles (five) and sixth in tackles for loss (21.5)

PERSONAL

- He and his wife, Kaitlyn, have two sons, Wesley, Julian, and one daughter, Vanessa
- Son of Kim Allen and Robert Allen
- Josh's sister, Myisha Hines-Allen, played collegiate basketball at Louisville and is currently a forward for the Washington Mystics, the 2019 WNBA champions
- Uncle, Gregory Hines, played college basketball at Hampton and went on to a 12-year pro career

Majored in communications

In June of 2022, traveled to England to participate in An Evening With Jaguars Stars as a player panelist with Jaguars' fans in London and Manchester

| | | | | ال | DSH A | LLEN | N'S N | FL REC | GULAR | SEASO | N DEF | ENSI | VE ST | ATIS | TICS | | | | | | | | | | | | |
|--------|---------|----|----|-----|-------|------|-------|--------|-------|-------|-------|------|-------|------|------|----|----|------|-----|-----|----|---|----|----|----|-----|-----|
| | | | | | | | TA | CKLE | S | | | 11 | ITERO | EPT | IONS | 3 | | 0. F | UME | 3 | | | ST | | | MIS | SC. |
| DATE | TEAM | GP | GS | TK | S | Α | TFL | YDS | SK | YDS | QBH | NO | YDS | LG | TD | PD | FF | FR | TD | YDS | TK | S | Α | FF | FR | S | Α |
| 2019 | Jaguars | 16 | 4 | 44 | 31 | 13 | 11 | 77 | 10.5 | 74.0 | 23 | 0 | 0 | 0 | 0 | 0 | 2 | 0 | 0 | 0 | 0 | 0 | 0 | 0 | 0 | 0 | 0 |
| 2020 | Jaguars | 8 | 7 | 13 | 7 | 6 | 2 | 9 | 2.5 | 7.0 | 11 | 0 | 0 | 0 | 0 | 1 | 0 | 0 | 0 | 0 | 0 | 0 | 0 | 0 | 0 | 0 | 0 |
| 2021 | Jaguars | 16 | 15 | 71 | 46 | 25 | 12 | 81 | 7.5 | 70.0 | 14 | 1 | 11 | 11 | 0 | 4 | 1 | 1 | 0 | 0 | 0 | 0 | 0 | 0 | 0 | 0 | 0 |
| 2022 | Jaguars | 17 | 17 | 58 | 36 | 22 | 11 | 46 | 6.0 | 40.0 | 22 | 0 | 0 | 0 | 0 | 2 | 4 | 2 | 1 | 38 | 0 | 0 | 0 | 0 | 0 | 0 | 0 |
| NFL TO | TALS | 57 | 43 | 186 | 120 | 66 | 36 | 213 | 26.5 | 191.0 | 70 | 1 | 11 | 11 | 0 | 7 | 7 | 3 | 1 | 38 | 0 | 0 | 0 | 0 | 0 | 0 | 0 |
| | | | | | | | | | | | | | | | | | | | | | | | | | | | |

SINGLE-GAME HIGHS: DEFENSIVE

| Total Tackles | 10 vs. San Francisco 49ers, Nov 21, 2021 8 vs. Buffalo Bills, Nov 07, 2021 | Fumble Recoveries | 1 vs. Tennessee Titans, Jan 07, 2023 1 at Tennessee Titans, Dec 11, 2022 |
|-----------------|---|----------------------------------|---|
| Solo Tackles | 8 vs. Buffalo Bills, Nov 07, 2021 | | 1 more at 1. |
| | 5 at Seattle Seahawks, Oct 31, 2021 | Tackles For Loss | 4 at Seattle Seahawks, Oct 31, 2021 |
| | 1 more at 5. | | 2 vs. Dallas Cowboys, Dec 18, 2022 |
| Sacks | 2.0 vs. Indianapolis Colts, Sep 18, 2022 | | 6 more at 2. |
| | 2.0 vs. Indianapolis Colts, Jan 09, 2022 | Interceptions | 1 vs. Buffalo Bills, Nov 07, 2021 |
| | 3 more at 2.0. | Interception Return Yards | 11 vs. Buffalo Bills, Nov 07, 2021 |
| Passes Defensed | 1 at Detroit Lions, Dec 04, 2022 | Longest Opponent's Fumble Return | 1 1 at Tennessee Titans, Dec 11, 2022 |
| | 1 at Los Angeles Chargers, Sep 25, 2022 | | |

...5 more at 1. **Forced Fumbles** 1 vs. Tennessee Titans, Jan 07, 2023

1 at Houston Texans, Jan 01, 2023

...5 more at 1.


2022 GAME-BY-GAME REGULAR-SEASON STATISTICS (JAGUARS)

| | | | | | | TΑ | CKLES | S | | | ΙN | TERCE | PΤ | ONS | | | 0. Fl | JME | } | | S | | | MI | SC | | |
|------------|---------------|-------|----|----|----|------------|------------|-----|-----|-----|----|-------|----|-----|----|----|-------|-----|-----|----|-----|----|----|----|----|-----|--------|
| DATE | OPPONENT | P/S | TK | S | Α | SK | YDS | TFL | YDS | QBH | NO | YDS | LG | TD | PD | FF | FR | TD | YDS | TK | SA | FF | FR | S | Α | W/L | SCORE |
| 09/11 | at Commanders | S | 4 | 3 | 1 | 0.0 | 0.0 | 2 | 10 | 1 | 0 | 0 | 0 | 0 | 0 | 1 | 0 | 0 | 0 | 0 | 0 0 | 0 | 0 | 0 | 0 | L | 22-28 |
| 09/18 | Colts | S | 3 | 2 | 1 | 2.0 | 11.0 | 1 | 9 | 2 | 0 | 0 | 0 | 0 | 0 | 1 | 0 | 0 | 0 | 0 | 0 0 | 0 | 0 | 0 | 0 | W | 24-0 |
| 09/25 | at Chargers | S | 1 | 0 | 1 | 0.0 | 0.0 | 0 | 0 | 4 | 0 | 0 | 0 | 0 | 1 | 0 | 0 | 0 | 0 | 0 | 0 0 | 0 | 0 | 0 | 0 | W | 38-10 |
| 10/02 | at Eagles | S | 7 | 3 | 4 | 1.0 | 10.0 | 1 | 10 | 2 | 0 | 0 | 0 | 0 | 0 | 0 | 0 | 0 | 0 | 0 | 0 0 | 0 | 0 | 0 | 0 | L | 21-29 |
| 10/09 | Texans | S | 1 | 1 | 0 | 0.0 | 0.0 | 1 | 0 | 0 | 0 | 0 | 0 | 0 | 0 | 0 | 0 | 0 | 0 | 0 | 0 0 | 0 | 0 | 0 | 0 | L | 6-13 |
| 10/16 | at Colts | S | 1 | 1 | 0 | 0.0 | 0.0 | 0 | 0 | 1 | 0 | 0 | 0 | 0 | 0 | 0 | 0 | 0 | 0 | 0 | 0 0 | 0 | 0 | 0 | 0 | L | 27-34 |
| 10/23 | Giants | S | 2 | 1 | 1 | 0.0 | 0.0 | 0 | 0 | 1 | 0 | 0 | 0 | 0 | 0 | 0 | 0 | 0 | 0 | 0 | 0 0 | 0 | 0 | 0 | 0 | L | 17-23 |
| 10/30 | Broncos | S | 2 | 2 | 0 | 0.0 | 0.0 | 0 | 0 | 1 | 0 | 0 | 0 | 0 | 0 | 0 | 0 | 0 | 0 | 0 | 0 0 | 0 | 0 | 0 | 0 | L | 17-21 |
| 11/06 | Raiders | S | 3 | 1 | 2 | 0.0 | 0.0 | 0 | 0 | 0 | 0 | 0 | 0 | 0 | 0 | 0 | 0 | 0 | 0 | 0 | 0 0 | 0 | 0 | 0 | 0 | W | 27-20 |
| 11/13 | at Chiefs | S | 7 | 4 | 3 | 0.0 | 0.0 | 0 | 0 | 1 | 0 | 0 | 0 | 0 | 0 | 0 | 0 | 0 | 0 | 0 | 0 0 | 0 | 0 | 0 | 0 | L | 17-27 |
| 11/27 | Ravens | S | 5 | 2 | 3 | 0.0 | 0.0 | 1 | 4 | 0 | 0 | 0 | 0 | 0 | 0 | 0 | 0 | 0 | 0 | 0 | 0 0 | 0 | 0 | 0 | 0 | W | 28-27 |
| 12/04 | at Lions | S | 2 | 2 | 0 | 0.0 | 0.0 | 0 | 0 | 0 | 0 | 0 | 0 | 0 | 1 | 0 | 0 | 0 | 0 | 0 | 0 0 | 0 | 0 | 0 | 0 | L | 14-40 |
| 12/11 | at Titans | S | 3 | 3 | 0 | 1.0 | 8.0 | 1 | 8 | 2 | 0 | 0 | 0 | 0 | 0 | 0 | 1 | 0 | 1 | 0 | 0 0 | 0 | 0 | 0 | 0 | W | 36-22 |
| 12/18 | Cowboys | S | 3 | 2 | 1 | 1.0 | 2.0 | 2 | 4 | 2 | 0 | 0 | 0 | 0 | 0 | 0 | 0 | 0 | 0 | 0 | 0 0 | 0 | 0 | 0 | 0 | W | 40-34+ |
| 12/22 | at Jets | S | 2 | 2 | 0 | 0.0 | 0.0 | 1 | 0 | 0 | 0 | 0 | 0 | 0 | 0 | 0 | 0 | 0 | 0 | 0 | 0 0 | 0 | 0 | 0 | 0 | W | 19-3 |
| 01/01 | at Texans | S | 6 | 3 | 3 | 1.0 | 9.0 | 0 | 0 | 3 | 0 | 0 | 0 | 0 | 0 | 1 | 0 | 0 | 0 | 0 | 0 0 | 0 | 0 | 0 | 0 | W | 31-3 |
| Saturda | | S | 6 | 4 | 2 | 0.0 | 0.0 | 1 | 1 | 2 | 0 | 0 | 0 | 0 | 0 | 1 | 1 | 1 | 37 | 0 | 0 0 | 0 | 0 | 0 | 0 | W | 20-16 |
| , Jan. 7 I | | | | | | | | | | | | | | | | | | | | | | | | | | | |
| 8:15 p.m | | 4-4- | | ۰, | ^^ | <i>,</i> , | '00 | | | | | | _ | | | | | | | | | | | _ | | | |
| 2022 TO | TALS | 17-17 | 58 | 36 | 22 | 6.0 | 40.0 | 11 | 46 | 22 | 0 | 0 | 0 | 0 | 2 | 4 | 2 | 1 | 38 | 0 | 0 0 | 0 | 0 | 0 | 0 | 9-8 | |

+ - Overtime

2021 GAME-BY-GAME REGULAR-SEASON STATISTICS (JAGUARS)

| | | | | | | TΑ | CKLES | 5 | | | ΙN | TERC | EPT | IONS | ; | | 0. F | UME | 3 | | S | | | | MIS | С | | |
|---------|-------------|-------|----|----|----|-----|-------|-----|-----|-----|----|-------|------|------|------|----|------|-----|-----|----|---|-----|----|----|-----|---|------|-------|
| DATE | OPPONENT | P/S | TK | S | Α | SK | YDS | TFL | YDS | QBH | ИО | YDS | LG | TD | PD | FF | FR | TD | YDS | TK | S | A F | FΙ | FR | S | Α | W/L | SCORE |
| 09/12 | at Texans | S | 5 | 3 | 2 | 1.0 | 2.0 | 1 | 2 | 2 | 0 | 0 | 0 | 0 | 0 | 0 | 0 | 0 | 0 | 0 | 0 | 0 | 0 | 0 | 0 | 0 | L | 21-37 |
| 09/19 | Broncos | S | 3 | 1 | 2 | 1.0 | 16.0 | 1 | 16 | 1 | 0 | 0 | 0 | 0 | 0 | 0 | 0 | 0 | 0 | 0 | 0 | 0 | 0 | 0 | 0 | 0 | L | 13-23 |
| 09/26 | Cardinals | S | 1 | 0 | 1 | 0.0 | 0.0 | 0 | 0 | 0 | 0 | 0 | 0 | 0 | 0 | 0 | 0 | 0 | 0 | 0 | 0 | 0 | 0 | 0 | 0 | 0 | L | 19-31 |
| 09/30 | at Bengals | S | 2 | 1 | 1 | 0.0 | 0.0 | 0 | 0 | 0 | 0 | 0 | 0 | 0 | 1 | 0 | 0 | 0 | 0 | 0 | 0 | 0 | 0 | 0 | 0 | 0 | L | 21-24 |
| 10/10 | Titans | S | 7 | 5 | 2 | 0.5 | 0.0 | 0 | 0 | 2 | 0 | 0 | 0 | 0 | 1 | 0 | 0 | 0 | 0 | 0 | 0 | 0 | 0 | 0 | 0 | 0 | L | 19-37 |
| 10/17 | Dolphins | S | 7 | 4 | 3 | 0.0 | 0.0 | 0 | 0 | 1 | 0 | 0 | 0 | 0 | 1 | 0 | 0 | 0 | 0 | 0 | 0 | 0 | 0 | 0 | 0 | 0 | W | 23-20 |
| 10/31 | at Seahawks | S | 6 | 5 | 1 | 2.0 | 24.0 | 4 | 31 | 2 | 0 | 0 | 0 | 0 | 0 | 0 | 0 | 0 | 0 | 0 | 0 | 0 | 0 | 0 | 0 | 0 | L | 7-31 |
| 11/07 | Bills | S | 8 | 8 | 0 | 1.0 | 10.0 | 2 | 13 | 1 | 1 | 11 | 11 | 0 | 1 | 0 | 1 | 0 | 0 | 0 | 0 | 0 | 0 | 0 | 0 | 0 | W | 9-6 |
| 11/14 | at Colts | S | 2 | 2 | 0 | 0.0 | 0.0 | 0 | 0 | 3 | 0 | 0 | 0 | 0 | 0 | 0 | 0 | 0 | 0 | 0 | 0 | 0 | 0 | 0 | 0 | 0 | L | 17-23 |
| 11/21 | 49ers | S | 10 | 4 | 6 | 0.0 | 0.0 | 1 | 0 | 0 | 0 | 0 | 0 | 0 | 0 | 1 | 0 | 0 | 0 | 0 | 0 | 0 | 0 | 0 | 0 | 0 | L | 10-30 |
| 11/28 | Falcons | S | 3 | 2 | 1 | 0.0 | 0.0 | 0 | 0 | 0 | 0 | 0 | 0 | 0 | 0 | 0 | 0 | 0 | 0 | 0 | 0 | 0 | 0 | 0 | 0 | 0 | L | 14-21 |
| 12/05 | at Rams | S | 2 | 0 | 2 | 0.0 | 0.0 | 0 | 0 | 0 | 0 | 0 | 0 | 0 | 0 | 0 | 0 | 0 | 0 | 0 | 0 | 0 | 0 | 0 | 0 | 0 | L | 7-37 |
| 12/12 | at Titans | S | 2 | 2 | 0 | 0.0 | 0.0 | 0 | 0 | 0 | 0 | 0 | 0 | 0 | 0 | 0 | 0 | 0 | 0 | 0 | 0 | 0 | 0 | 0 | 0 | 0 | L | 0-20 |
| 12/19 | Texans | Р | 2 | 2 | 0 | 0.0 | 0.0 | 0 | 0 | 0 | 0 | 0 | 0 | 0 | 0 | 0 | 0 | 0 | 0 | 0 | 0 | 0 | 0 | 0 | 0 | 0 | L | 16-30 |
| 12/26 | at Jets | | | | | | | | | | R | ESERV | /E/C | OVIE | D-19 |) | | | | | | | | · | | | L | 21-26 |
| 01/02 | at Patriots | S | 7 | 4 | 3 | 0.0 | 0.0 | 1 | 1 | 0 | 0 | 0 | 0 | 0 | 0 | 0 | 0 | 0 | 0 | 0 | 0 | 0 | 0 | 0 | 0 | 0 | L | 10-50 |
| 01/09 | Colts | S | 4 | 3 | 1 | 2.0 | 18.0 | 2 | 18 | 2 | 0 | 0 | 0 | 0 | 0 | 0 | 0 | 0 | 0 | 0 | 0 | 0 | 0 | 0 | 0 | 0 | W | 26-11 |
| 2021 TO | OTALS | 16-15 | 71 | 46 | 25 | 7.5 | 70.0 | 12 | 81 | 14 | 1 | 11 | 11 | 0 | 4 | 1 | 1 | 0 | 0 | 0 | 0 | 0 | 0 | 0 | 0 | 0 | 3-14 | |



DAN ARNOLD 85

POSITION: TIGHT END HT: 6-6 WT: 240 DOB: 3-15-1995 **COLLEGE: WISCONSIN-PLATTEVILLE** HOMETOWN: JANESVILLE, WISC.

ACQ: T (CAR)-'21 **EXP: 5th YEAR**



@1darnold



@danarnold_85



- Signed as an undrafted free agent by New Orleans on 6/5/17
- Signed to the Saints practice squad on 9/1/19
 Claimed off waivers by Arizona on 12/5/19
- Signed as a free agent with Carolina on 3/22/21
 Traded to Jacksonville on 9/27/21

PRO

2022 (Jaguars)

- 1/7 vs. TEN: Saw action on special teams
- 1/1 at HOU: Saw action at tight end and on special teams
 12/22 at NYJ: Saw action at tight end and on special teams
 12/18 vs. DAL: Saw action at tight end and on special teams
 12/11 at TEN: Saw action at tight end and on special teams
 12/11 at TEN: Saw action at tight end and on special teams
 12/14 at DET: Saw action at tight end and on special teams

- 11/27 vs. BAL: Saw action at tight end and on special teams
- 11/13 at K.C.: Saw action at tight end and on special teams... Caught one pass for 8 yards 11/6 vs. L.V.: Saw action at tight end and on special teams... Caught one pass for 19 yards
- 10/30 vs. DEN: Saw action at tight end and on special teams... Caught one pass for 8 yards
 10/32 vs. NYG: Saw action at tight end and on special teams.... Caught one pass for 24 yards
 10/16 at IND: Saw action at tight end and on special teams.
 10/9 vs. HOU: Saw action at tight end and on special teams... Recorded one reception for 20 yards

- 10/2 at PHI: Saw action at tight end and recorded one reception for 26 yards 9/25 at LAC: Saw action on offense and special teams
- 9/18 vs. IND: Saw action on offense and special teams and caught one pass for 8 yards
- 9/11 at WAS: Saw action on offense and special teams

2021 (Panthers & Jaguars)

- Finished the 2021 campaign with 35 receptions for 408 yards in 11 games
 10/31 at SEA: Started at tight end for the first time as a Jaguar and led the team with a career-high eight receptions for 68 yards
 9/30 at CIN: Recorded two catches for 29 yards including a 17-yard reception in his Jaguars debut
- In three games with Carolina, registered seven receptions for 84 yards

2020 (Cardinals)

- Played in 16 games with five starts, recording career highs in receptions (31), yards (438) and touchdowns (438)
 12/6 vs. LAR: Recorded two receptions for 61 yards and two touchdowns, including a career-long 59-yard TD
 12/13 at NYG: Caught a touchdown in back-to-back games as he finished with two receptions for 27 yards and one touchdown

2019 (Saints & Cardinals)

 Spent first half of 2019 season on New Orleans practice squad... Promoted and played in two games for the Saints before being waived... Signed by Arizona and saw action in three games, making six catches for 102 yards and two touchdowns

Played in 10 games for New Orleans in 2018... Had 12 receptions for 150 yards and one touchdown

2017 (Saints)

Spent 2017 season on injured reserve with the Saints

- Played at Division III University of Wisconsin-Platteville for four seasons (2013-16)
- Had 2,097 receiving yards in final two seasons
 Won the conference championship in indoor 60-meter hurdles

- Went to Shanley High School in Fargo, N.D.
- Has a dog named Nola
 Considers himself a car enthusiast
- His favorite holiday is 4th of July



| | | | DAN | ARNOLD'S | NFL REGULAR | SEASON RU | SHING/REC | EIVING ST | ATISTICS | | | | |
|--------|-----------|----|-----|----------|-------------|-------------------|--------------|-----------|----------|------|-------|----|----|
| | | | | | REC | EIVING | | | | RU: | SHING | | |
| DATE | TEAM | GP | GS | NO. | YDS. | AVG. | LG | TD | NO. | YDS. | AVG. | LG | TD |
| 2018 | Saints | 10 | 1 | 12 | 150 | 12.5 | 25t | 1 | 0 | 0 | 0.0 | 0 | 0 |
| 2019 | Saints | 2 | 0 | 2 | 25 | 12.5 | 19 | 0 | 0 | 0 | 0.0 | 0 | 0 |
| | | | | | Went from | New Orlean | s to Arizona | a | | | | | |
| 2019 | Cardinals | 3 | 1 | 6 | 102 | 17.0 | 37 | 2 | 0 | 0 | 0.0 | 0 | 0 |
| 2019 | TOTAL | 5 | 1 | 8 | 127 | 15.9 | 37 | 2 | 0 | 0 | 0.0 | 0 | 0 |
| 2020 | Cardinals | 16 | 5 | 31 | 438 | 14.1 | 59t | 4 | 0 | 0 | 0.0 | 0 | 0 |
| 2021 | Panthers | 3 | 1 | 7 | 84 | 12.0 | 19 | 0 | 0 | 0 | 0.0 | 0 | 0 |
| | | | | | Went from | Carolina to . | Jacksonvill | е. | | | | | |
| 2021 | Jaguars | 8 | 4 | 28 | 324 | 11.6 | 28 | 0 | 0 | 0 | 0.0 | 0 | 0 |
| 2021 | TOTAL | 11 | 5 | 35 | 408 | 11.7 | 28 | 0 | 0 | 0 | 0.0 | 0 | 0 |
| 2022 | Jaguars | 17 | 0 | 9 | 135 | 15.0 | 26 | 0 | 0 | 0 | 0.0 | 0 | 0 |
| NFL TO | TALS | 59 | 12 | 95 | 1,258 | 13.2 | 59T | 7 | 0 | 0 | 0.0 | 0 | 0 |

| | | | D | AN ARNOLD' | S NFL POSTS | SEASON RUSI | HING/RECE | IVING ST | ATISTICS | | | | | | |
|--------|-------------------|----|----|------------|-------------|-------------|-----------|----------|----------|------|------|----|----|--|--|
| | RECEIVING RUSHING | | | | | | | | | | | | | | |
| DATE | TEAM | GP | GS | NO. | YDS. | AVG. | LG | TD | NO. | YDS. | AVG. | LG | TD | | |
| 2018 | Saints | 1 | 0 | 0 | 0 | 0.0 | 0 | 0 | 0 | 0 | 0.0 | 0 | 0 | | |
| NFL TO | TALS | 1 | 0 | 0 | 0 | 0.0 | 0 | 0 | 0 | 0 | 0.0 | 0 | 0 | | |

| | DAN ARNOLD'S NFL REGULAR SEASON RETURN STATISTICS | | | | | | | | | | | | | |
|--------|---|------|---------|---------|------------|-------------|---------|----|-----------|------|----|----|--|--|
| | | | KICKOFF | RETURNS | | | | | PUNT RETU | RNS | | | | |
| DATE | TEAM | RET. | YDS. | AVG. | LG | TD | NO. | FC | YDS. | AVG. | LG | TD | | |
| 2018 | Saints | 0 | 0 | 0.0 | 0 | 0 | 0 | 0 | 0 | 0.0 | 0 | 0 | | |
| 2019 | Saints | 0 | 0 | 0.0 | 0 | 0 | 0 | 0 | 0 | 0.0 | 0 | 0 | | |
| | Went from New Orleans to Arizona. | | | | | | | | | | | | | |
| 2019 | Cardinals | 0 | 0 | 0.0 | 0 | 0 | 0 | 0 | 0 | 0.0 | 0 | 0 | | |
| 2019 | TOTAL | 0 | 0 | 0.0 | 0 | 0 | 0 | 0 | 0 | 0.0 | 0 | 0 | | |
| 2020 | Cardinals | 0 | 0 | 0.0 | 0 | 0 | 0 | 0 | 0 | 0.0 | 0 | 0 | | |
| 2021 | Panthers | 0 | 0 | 0.0 | 0 | 0 | 0 | 0 | 0 | 0.0 | 0 | 0 | | |
| | | | | Went fr | om Carolin | a to Jackso | nville. | | | | | | | |
| 2021 | Jaguars | 1 | 13 | 13.0 | 13 | 0 | 0 | 0 | 0 | 0.0 | 0 | 0 | | |
| 2021 | TOTAL | 1 | 13 | 13.0 | 13 | 0 | 0 | 0 | 0 | 0.0 | 0 | 0 | | |
| 2022 | Jaguars | 0 | 0 | 0.0 | 0 | 0 | 0 | 0 | 0 | 0.0 | 0 | 0 | | |
| NFL TO | TALS | 1 | 13 | 13.0 | 13 | 0 | 0 | 0 | 0 | 0.0 | 0 | 0 | | |

| | DAN ARNOLD'S NFL POSTSEASON RETURN STATISTICS | | | | | | | | | | | | | | |
|--------|---|------|------|------|----|----|-----|-----|------|------|----|----|--|--|--|
| | KICKOFF RETURNS PUNT RETURNS | | | | | | | | | | | | | | |
| DATE | TEAM | RET. | YDS. | AVG. | LG | TD | NO. | FC | YDS. | AVG. | LG | TD | | | |
| 2018 | Saints | 0 | 0 | 0.0 | 0 | 0 | 0 | 0 | 0 | 0.0 | 0 | 0 | | | |
| NFL TO | TALS | 0 | 0 | 0 | 0 | 0 | 0 | 0.0 | 0 | 0 | | | | | |

SINGLE-GAME HIGHS: RUSHING/RECEIVING

Receptions 8 at Seattle Seahawks, Oct 31, 2021 6 vs. Tennessee Titans, Oct 10, 2021

76 at Los Angeles Rams, Dec 29, 2019 68 at Seattle Seahawks, Oct 31, 2021

Receiving Average 19.0 at Los Angeles Rams, Dec 29, 2019 18.3 vs. New Orleans Saints, Sep 19, 2021 Longest Receptions 59t vs. Los Angeles Rams, Dec 06, 2020

41 vs. Seattle Seahawks, Oct 25, 2020 2 vs. Los Angeles Rams, Dec 06, 2020 1 at New York Giants, Dec 13, 2020

...4 more at 1.

All-Purpose Yards

Kickoff Returns Kickoff Return Yards Longest Kickoff Return Most TDs 81 at Seattle Seahawks, Oct 31, 2021 76 at Los Angeles Rams, Dec 29, 2019 1 at Seattle Seahawks, Oct 31, 2021 13 at Seattle Seahawks, Oct 31, 2021 13 at Seattle Seahawks, Oct 31, 2021 2 vs. Los Angeles Rams, Dec 06, 2020 1 at New York Giants, Dec 13, 2020 ...4 more at 1.



Receiving Yards

Receiving TDs

2022 GAME-BY-GAME REGULAR-SEASON STATISTICS (JAGUARS)

| RECEIVING RUSHING | | | | | | | | | | | | | | |
|-------------------|---------------|------|-----|------|------|----|----|-----|------|------|----|----|-----|--------|
| DATE | OPPONENT | P/S | NO. | YDS. | AVG. | LG | TD | NO. | YDS. | AVG. | LG | TD | W/L | SCORE |
| 09/11 | at Commanders | Р | 0 | 0 | 0.0 | 0 | 0 | 0 | 0 | 0.0 | 0 | 0 | L | 22-28 |
| 09/18 | Colts | Р | 1 | 8 | 8.0 | 8 | 0 | 0 | 0 | 0.0 | 0 | 0 | W | 24-0 |
| 09/25 | at Chargers | Р | 0 | 0 | 0.0 | 0 | 0 | 0 | 0 | 0.0 | 0 | 0 | W | 38-10 |
| 10/02 | at Eagles | Р | 1 | 26 | 26.0 | 26 | 0 | 0 | 0 | 0.0 | 0 | 0 | L | 21-29 |
| 10/09 | Texans | Р | 1 | 20 | 20.0 | 20 | 0 | 0 | 0 | 0.0 | 0 | 0 | L | 6-13 |
| 10/16 | at Colts | Р | 0 | 0 | 0.0 | 0 | 0 | 0 | 0 | 0.0 | 0 | 0 | L | 27-34 |
| 10/23 | Giants | Р | 1 | 24 | 24.0 | 24 | 0 | 0 | 0 | 0.0 | 0 | 0 | L | 17-23 |
| 10/30 | Broncos | Р | 1 | 8 | 8.0 | 8 | 0 | 0 | 0 | 0.0 | 0 | 0 | L | 17-21 |
| 11/06 | Raiders | Р | 1 | 19 | 19.0 | 19 | 0 | 0 | 0 | 0.0 | 0 | 0 | W | 27-20 |
| 11/13 | at Chiefs | Р | 1 | 8 | 8.0 | 8 | 0 | 0 | 0 | 0.0 | 0 | 0 | L | 17-27 |
| 11/27 | Ravens | Р | 0 | 0 | 0.0 | 0 | 0 | 0 | 0 | 0.0 | 0 | 0 | W | 28-27 |
| 12/04 | at Lions | Р | 0 | 0 | 0.0 | 0 | 0 | 0 | 0 | 0.0 | 0 | 0 | L | 14-40 |
| 12/11 | at Titans | Р | 1 | 5 | 5.0 | 5 | 0 | 0 | 0 | 0.0 | 0 | 0 | W | 36-22 |
| 12/18 | Cowboys | Р | 0 | 0 | 0.0 | 0 | 0 | 0 | 0 | 0.0 | 0 | 0 | W | 40-34+ |
| 12/22 | at Jets | Р | 1 | 17 | 17.0 | 17 | 0 | 0 | 0 | 0.0 | 0 | 0 | W | 19-3 |
| 01/01 | at Texans | Р | 0 | 0 | 0.0 | 0 | 0 | 0 | 0 | 0.0 | 0 | 0 | W | 31-3 |
| | y Titans | Р | 0 | 0 | 0.0 | 0 | 0 | 0 | 0 | 0.0 | 0 | 0 | W | 20-16 |
| , Jan. 7 | l | | | | | | | | | | | | | l |
| 8:15 p.m | | 17.0 | | 105 | 15.0 | 2/ | | | | 0.0 | | | 0.0 | |
| 2022 TO | | 17-0 | 9 | 135 | 15.0 | 26 | 0 | 0 | 0 | 0.0 | 0 | 0 | 9-8 | |

^{+ -} Overtime

2021 GAME-BY-GAME REGULAR-SEASON STATISTICS (PANTHERS/JAGUARS)

| | | | | REC | EIVING | | | | RUS | SHING | | | | |
|---------|-------------|------|-----|------|--------|----------|-----------|-------------|----------|-------|----|----|------|-------|
| DATE | OPPONENT | P/S | NO. | YDS. | AVG. | LG | TD | NO. | YDS. | AVG. | LG | TD | W/L | SCORE |
| 09/12 | Jets | S | 2 | 6 | 3.0 | 5 | 0 | 0 | 0 | 0.0 | 0 | 0 | W | 19-14 |
| 09/19 | Saints | Р | 3 | 55 | 18.3 | 19 | 0 | 0 | 0 | 0.0 | 0 | 0 | W | 26-7 |
| 09/23 | at Texans | Р | 2 | 23 | 11.5 | 12 | 0 | 0 | 0 | 0.0 | 0 | 0 | W | 24-9 |
| | | | | | | | Panther: | s to Jaguar | ·S. | | | | | |
| 09/30 | at Bengals | Р | 2 | 29 | 14.5 | 17 | 0 | 0 | 0 | 0.0 | 0 | 0 | L | 21-24 |
| 10/10 | Titans | Р | 6 | 64 | 10.7 | 18 | 0 | 0 | 0 | 0.0 | 0 | 0 | L | 19-37 |
| 10/17 | Dolphins | Р | 2 | 27 | 13.5 | 19 | 0 | 0 | 0 | 0.0 | 0 | 0 | W | 23-20 |
| 10/31 | at Seahawks | S | 8 | 68 | 8.5 | 11 | 0 | 0 | 0 | 0.0 | 0 | 0 | L | 7-31 |
| 11/07 | Bills | S | 4 | 60 | 15.0 | 28 | 0 | 0 | 0 | 0.0 | 0 | 0 | W | 9-6 |
| 11/14 | at Colts | Р | 5 | 67 | 13.4 | 24 | 0 | 0 | 0 | 0.0 | 0 | 0 | L | 17-23 |
| 11/21 | 49ers | S | 0 | 0 | 0.0 | 0 | 0 | 0 | 0 | 0.0 | 0 | 0 | L | 10-30 |
| 11/28 | Falcons | S | 1 | 9 | 9.0 | 9 | 0 | 0 | 0 | 0.0 | 0 | 0 | L | 14-21 |
| 12/05 | at Rams | | | | | INJ | URED RES | SERVE | | | | | L | 7-37 |
| 12/12 | at Titans | | | | | INJ | URED RES | SERVE | | | | | L | 0-20 |
| 12/19 | Texans | | | | | INJ | URED RES | SERVE | | | | | L | 16-30 |
| 12/26 | at Jets | | | | INJURE | D RESERV | E - DESIG | NATED FO | R RETURN | | | | L | 21-26 |
| 01/02 | at Patriots | | | | | RES | ERVE/CO | VID-19 | | | | | L | 10-50 |
| 01/09 | Colts | | | | INJURE | D RESERV | E - DESIG | NATED FO | R RETURN | | | | W | 26-11 |
| 2021 TO | OTALS | 11-5 | 35 | 408 | 11.7 | 28 | 0 | 0 | 0 | 0.0 | 0 | 0 | 6-11 | |



C.J. BEATHARD 3

POSITION: QUARTERBACK HT: 6-2 WT: 215 DOB: 11-16-1993 **COLLEGE: IOWA** HOMETOWN: FRANKLIN, TENN. ACQ: UFA (S.F.)-'21 EXP: 6th YEAR



@cjbeathard



@ceejaybeat_hard



- Originally drafted by San Francisco in the third round (107th overall) in the 2017 Draft
- Signed by Jacksonville as an unrestricted free agent on 3/24/21

PRO

2022 (Jaguars)

- 1/7 vs. TEN: Did not play
 1/1 at HOU: Replaced QB Trevor Lawrence in the third quarter and completed five of eight passes for 29 yards
 12/22 at NYJ: Saw action on offense
- 12/18 vs. DAL: Did not play 12/11 at TEN: Did not play
- 12/4 at DET: Completed two of three passes for 6 yards 11/27 vs. BAL: Did not play
- 11/13 at K.C.: Did not play 11/6 vs. L.V.: Did not play

- 10/30 vs. DEN: Did not play 10/23 vs. NYG: Did not play 10/16 at IND: Did not play

- 10/9 vs. HOU: Did not play 10/2 at PHI: Did not play
- 9/25 at LAC: Saw action on offense
- 9/18 vs. IND: Did not play
- 9/11 at WAS: Did not play

2021 (Jaguars)

- Appeared in two games in 2021
 11/7 vs. BUF: Replaced QB Trevor Lawrence in the second quarter after Lawrence briefly left the game with an ankle injury... Finished the game 2-of-2 for 33 yards

Appeared in six games (two starts) and completed 66 of 104 attempts for 787 yards and six TDs.

2019 (49ers)

Did not play

2018 (49ers)

- Played in six games (five starts) and completed 102 of 169 attempts for 1,252 yards and eight TDs
 9/30 at LAC: Completed 23 of 37 attempts for 298 yards and tied his career high with two TDs

2017 (49ers)

- Played in seven games (five starts) and completed 123 of 224 attempts for 1,430 yards and four TDs. Set the single-season franchise record for attempts (224), completions (123) and passing yards (1,430) by a rookie quarterback
 Added 26 carries for 136 yards and three TDs rushing
 His three rushing TDs set the single-season franchise record for rushing TDs by a rookie quaterback

- In four seasons with lowa, played in 41 games (28 starts) and completed 454 of 782 attempts for 5,562 yards, 40 TDs and 19 INTs
 Finished his collegiate career ranked sixth in school history in career TD passes (40), seventh in completions (454) and attempts (782) and eighth in passing yards (5,562)
 In 2016, was named a captain and earned Academic All-Big Ten and honorable mention All-Big Ten honors

- As a junior, was named the team's Most Valuable Player (offense) and was named a captain
 Also earned Second-Team All-Big Ten honors, the "Extra Heartbeat" Award (offense) and Players' Choice Award (offense)

PERSONAL

- Attended Battle Ground Academy (Franklin, Tenn.) and led the state of Tennessee in passing yards, completions and TDs as a junior and
- Earned first-team all-state honors and was runner-up for "Mr. Football Award" in Tennessee as a senior Named first-team all-region and region MVP as a junior and senior Four-year letterman in both football and baseball

- Born Casey Jarrett Beathard
- Majored in leisure studies (recreation and sport business) at lowa
- Has one daughter named Lyla



| | C.J. BEATHARD'S NFL REGULAR SEASON PASSING STATISTICS | | | | | | | | | | | | | |
|--------|---|----|----|------|------|-------|-------|------|----|------|-----|----|-----|-------|
| DATE | TEAM | GP | GS | ATT. | CMP. | PCT. | YDS | AVG. | TD | INT. | LG | SK | LST | RATE |
| 2017 | 49ers | 7 | 5 | 224 | 123 | 54.9 | 1,430 | 6.4 | 4 | 6 | 83t | 19 | 141 | 69.2 |
| 2018 | 49ers | 6 | 5 | 169 | 102 | 60.4 | 1,252 | 7.4 | 8 | 7 | 82t | 18 | 156 | 81.8 |
| 2019 | 49ers | 0 | 0 | 0 | 0 | 0.0 | 0 | 0.0 | 0 | 0 | 0 | 0 | 0 | 0.0 |
| 2020 | 49ers | 6 | 2 | 104 | 66 | 63.5 | 787 | 7.6 | 6 | 0 | 49t | 9 | 71 | 105.7 |
| 2021 | Jaguars | 2 | 0 | 2 | 2 | 100.0 | 33 | 16.5 | 0 | 0 | 28 | 0 | 0 | 118.8 |
| 2022 | Jaguars | 4 | 0 | 11 | 7 | 63.6 | 35 | 3.2 | 0 | 1 | 11 | 1 | 5 | 30.5 |
| TOTAL: | 5 | 25 | 12 | 510 | 300 | 58.8 | 3,537 | 6.9 | 18 | 14 | 83T | 47 | 373 | 80.3 |

| | C.J. BEATHARD'S NFL POSTSEASON PASSING STATISTICS | | | | | | | | | | | | | |
|--------|---|----|----|------|------|------|-----|------|----|------|----|----|-----|------|
| DATE | TEAM | GP | GS | ATT. | CMP. | PCT. | YDS | AVG. | TD | INT. | LG | SK | LST | RATE |
| 2019 | 49ers | 0 | 0 | 0 | 0 | 0.0 | 0 | 0.0 | 0 | 0 | 0 | 0 | 0 | 0.0 |
| TOTALS | S | 0 | 0 | 0 | 0 | 0.0 | 0 | 0.0 | 0 | 0 | 0 | 0 | 0 | 0.0 |

| | | C.J. BEATH | ARD'S N | FL REGULAR SEASON RUSHING S | TATISTICS | |
|--------|---------|------------|---------|-----------------------------|-----------|----|
| DATE | TEAM | NO. | YDS. | AVG. | LG | TD |
| 2017 | 49ers | 26 | 136 | 5.2 | 16 | 3 |
| 2018 | 49ers | 19 | 69 | 3.6 | 13 | 1 |
| 2019 | 49ers | 0 | 0 | 0.0 | 0 | 0 |
| 2020 | 49ers | 6 | 28 | 4.7 | 17 | 0 |
| 2021 | Jaguars | 1 | 2 | 2.0 | 2 | 0 |
| 2022 | Jaguars | 4 | -4 | -1.0 | 0 | 0 |
| TOTALS | | 56 | 231 | 4.1 | 17 | 4 |

| | C.J. BEATHARD'S NFL POSTSEASON RUSHING STATISTICS | | | | | | | | | | | | |
|--------|---|-----|------|------|----|----|--|--|--|--|--|--|--|
| DATE | TEAM | NO. | YDS. | AVG. | LG | TD | | | | | | | |
| 2019 | 49ers | 0 | 0 | 0.0 | 0 | 0 | | | | | | | |
| TOTALS | | 0 | 0 | 0.0 | 0 | 0 | | | | | | | |

| | C.J. BEATHARD'S NFL REGULAR SEASON PASSING/RUSHING STATISTICS | | | | | | | | | | | | | | | | | | |
|--------|---|----|----|------|------|-------|-------|------|-----|------|-----|----|-----|-------|-----|------|-------|----|----|
| | | | | | | | | PASS | ING | | | | | | | RU: | SHING | | |
| DATE | TEAM | GP | GS | ATT. | CMP. | PCT. | YDS | AVG. | TD | INT. | LG | SK | LST | RATE | NO. | YDS. | AVG. | LG | TD |
| 2017 | 49ers | 7 | 5 | 224 | 123 | 54.9 | 1,430 | 6.4 | 4 | 6 | 83t | 19 | 141 | 69.2 | 26 | 136 | 5.2 | 16 | 3 |
| 2018 | 49ers | 6 | 5 | 169 | 102 | 60.4 | 1,252 | 7.4 | 8 | 7 | 82t | 18 | 156 | 81.8 | 19 | 69 | 3.6 | 13 | 1 |
| 2019 | 49ers | 0 | 0 | 0 | 0 | 0.0 | 0 | 0.0 | 0 | 0 | 0 | 0 | 0 | 0.0 | 0 | 0 | 0.0 | 0 | 0 |
| 2020 | 49ers | 6 | 2 | 104 | 66 | 63.5 | 787 | 7.6 | 6 | 0 | 49t | 9 | 71 | 105.7 | 6 | 28 | 4.7 | 17 | 0 |
| 2021 | Jaguars | 2 | 0 | 2 | 2 | 100.0 | 33 | 16.5 | 0 | 0 | 28 | 0 | 0 | 118.8 | 1 | 2 | 2.0 | 2 | 0 |
| 2022 | Jaguars | 4 | 0 | 11 | 7 | 63.6 | 35 | 3.2 | 0 | 1 | 11 | 1 | 5 | 30.5 | 4 | -4 | -1.0 | 0 | 0 |
| TOTALS | 5 | 25 | 12 | 510 | 300 | 58.8 | 3,537 | 6.9 | 18 | 14 | 83T | 47 | 373 | 80.3 | 56 | 231 | 4.1 | 17 | 4 |

| | C.J. BEATHARD'S NFL POSTSEASON PASSING/RUSHING STATISTICS | | | | | | | | | | | | | | | | | | |
|--------|---|----|----|------|------|------|-----|------|----|------|----|----|-----|------|-----|------|------|----|----|
| | PASSING RUSHING | | | | | | | | | | | | | | | | | | |
| DATE | TEAM | GP | GS | ATT. | CMP. | PCT. | YDS | AVG. | TD | INT. | LG | SK | LST | RATE | NO. | YDS. | AVG. | LG | TD |
| 2019 | 49ers | 0 | 0 | 0 | 0 | 0.0 | 0 | 0.0 | 0 | 0 | 0 | 0 | 0 | 0.0 | 0 | 0 | 0.0 | 0 | 0 |
| TOTALS | | 0 | 0 | 0 | 0 | 0.0 | 0 | 0.0 | 0 | 0 | 0 | 0 | 0 | 0.0 | 0 | 0 | 0.0 | 0 | 0 |

SINGLE-GAME HIGHS: QUARTERBACK

| Pass Attempts | 54 vs. Arizona Cardinals, Oct 07, 2018 | Passer Rating | 125.4 at Arizona Cardinals, Dec 26, 2020 |
|-----------------------|--|-----------------|---|
| | 51 vs. Arizona Cardinals, Nov 05, 2017 | | 123.4 vs. New York Giants, Nov 12, 2017 |
| Pass Completions | 34 vs. Arizona Cardinals, Oct 07, 2018 | Rush Attempts | 7 at Los Angeles Chargers, Sep 30, 2018 |
| - | 25 vs. Seattle Seahawks, Jan 03, 2021 | _ | 6 vs. Seattle Seahawks, Nov 26, 2017 |
| Yards Passing | 349 vs. Arizona Cardinals, Oct 07, 2018 | | 1 more at 6. |
| | 298 at Los Angeles Chargers, Sep 30, 2018 | Rushing Yards | 40 at Philadelphia Eagles, Oct 29, 2017 |
| TD Passes | 3 at Arizona Cardinals, Dec 26, 2020 | | 30 vs. Dallas Cowboys, Oct 22, 2017 |
| | 2 at Green Bay Packers, Oct 15, 2018 | Rushing Average | 2.7 at Los Angeles Chargers, Sep 30, 2018 |
| | 3 more at 2. | Longest Runs | 17 at Arizona Cardinals, Dec 26, 2020 |
| Long Passes | 83t vs. New York Giants, Nov 12, 2017 | · · | 16 vs. Dallas Cowboys, Oct 22, 2017 |
| | 82t at Los Angeles Chargers, Sep 30, 2018 | Rushing TDs | 1 vs. Arizona Cardinals, Oct 07, 2018 |
| Completion Percentage | 76.0 vs. New York Giants, Nov 12, 2017 | | 1 vs. New York Giants, Nov 12, 2017 |
| | 73.7 vs. Philadelphia Eagles, Oct 04, 2020 | | 2 more at 1. |

300-YARD PASSING GAMES (1): REGULAR SEASON

| DATE | TEAM | NO. | YDS. | AVG. | LG | TD |
|----------|-----------|-----|------|------|----|----|
| 10/07/18 | CARDINALS | 34 | 349 | 10.3 | 45 | 2 |



2022 GAME-BY-GAME REGULAR-SEASON STATISTICS (JAGUARS)

| | | | PASSING | | | | | | | | | | RUSHING | | | | | | |
|-----------------|---------------|-----|------------------------------------|-----|-----|------|--------|--------|--------|--------|--------|-------|---------|--------|-----|------|----|-------|-------|
| DATE | OPPONENT | P/S | ATT | CMP | YDS | PCT | Y/A | Y/C | TD | INT | LG | SK/YD | RATE | ATT | YDS | LG | TD | W/L | SCORE |
| 09/11 | at Commanders | | | | | | | DID NO | T PLA | Y (NON | J-INJU | JRY) | | | | | | L | 22-28 |
| 09/18 | Colts | | | | | | | | | | | | | | | 24-0 | | | |
| 09/25 | at Chargers | Р | 0 | 0 | 0 | 0.0 | 0.0 | 0.0 | 0 | 0 | 0 | 0/0 | 0.0 | 1 | -1 | -1 | 0 | W | 38-10 |
| 10/02 | at Eagles | | | | | | | DID NO | T PLA | Y (NON | J-INJU | JRY) | | | | | | L | 21-29 |
| 10/09 | Texans | | | | | | | DID NO | T PLA | Y (NON | 1-INJU | JRY) | | | | | | L | 6-13 |
| 10/16 | at Colts | | | | | | | DID NO | T PLA | Y (NON | J-INJU | JRY) | | | | | | L | 27-34 |
| 10/23 | Giants | | | | | | | DID NO | T PLA | Y (NON | 1-INJU | JRY) | | | | | | L | 17-23 |
| 10/30 | Broncos | | | | | | | DID NO | T PLA | Y (NON | 1-INJU | JRY) | | | | | | L | 17-21 |
| 11/06 | Raiders | | | | | | | DID NO | T PLA | Y (NON | 1-INJU | JRY) | | | | | | W | 27-20 |
| 11/13 | at Chiefs | | | | | | | DID NO | T PLA | Y (NON | 1-INJU | JRY) | | | | | | L | 17-27 |
| 11/27 | Ravens | | | | | | | DID NO | T PLA | Y (NON | 1-INJU | JRY) | | | | | | W | 28-27 |
| 12/04 | at Lions | Р | 3 | 2 | 6 | 66.7 | 2.0 | 3.0 | 0 | 0 | 3 | 0/0 | 70.1 | 0 | 0 | 0 | 0 | L | 14-40 |
| 12/11 | at Titans | | | | | | | DID NO | T PLA | Y (NON | 1-INJU | JRY) | | | | | | W | 36-22 |
| 12/18 | Cowboys | | DID NOT PLAY (NON-INJURY) W 40-34+ | | | | | | | | | | | 40-34+ | | | | | |
| 12/22 | at Jets | Р | 0 | 0 | 0 | 0.0 | 0.0 | 0.0 | 0 | 0 | 0 | 0/0 | 0.0 | 3 | -3 | -1 | 0 | W | 19-3 |
| 01/01 | at Texans | Р | 8 | 5 | 29 | 62.5 | 3.6 | 5.8 | 0 | 1 | 11 | 1/5 | 29.7 | 0 | 0 | 0 | 0 | W | 31-3 |
| Saturday Titans | | | | | | | DID NO | T PLA | Y (NON | J-INJU | JRY) | | | | | | W | 20-16 | |
| , Jan. 7 | | | | | | | | | | | | | | | | | | | |
| 8:15 p.m | | | 1.1 | - | 25 | (2./ | 2.2 | F 0 | _ | - | 11 | 1 /E | 20 F | , | , | | | 0.0 | |
| 2022 TO | TALS | 4-0 | 11 | 7 | 35 | 63.6 | 3.2 | 5.0 | 0 | | 11 | 1/5 | 30.5 | 4 | -4 | -1 | 0 | 9-8 | |

^{+ -} Overtime

2021 GAME-BY-GAME REGULAR-SEASON STATISTICS (JAGUARS)

| | | PASSING | | | | | | | | | | | RUSHING | | | | | | | |
|---------|-------------|---------|-----------------------------------|-----------------------------------|-----|-------|------|---------|------|----------|-------|-------|---------|-----|----|----|------|-------|--|--|
| DATE | OPPONENT | P/S | ATT | CMP | YDS | PCT | Y/A | Y/C | TD | INT LG | SK/YD | RATE | ATT | YDS | LG | TD | W/L | SCORE | | |
| 09/12 | at Texans | | | | | | | DID NOT | PLAY | (NON-INJ | URY) | | | | | | L | 21-37 | | |
| 09/19 | Broncos | | | | | | ı | DID NOT | PLAY | (NON-INJ | URY) | | | | | | L | 13-23 | | |
| 09/26 | Cardinals | | | | | | | DID NOT | PLAY | (NON-INJ | URY) | | | | | | L | 19-31 | | |
| 09/30 | at Bengals | | | | | | ı | DID NOT | PLAY | (NON-INJ | URY) | | | | | | L | 21-24 | | |
| 10/10 | Titans | | DID NOT PLAY (NON-INJURY) L 19-37 | | | | | | | | | | | | | | | | | |
| 10/17 | Dolphins | | DID NOT PLAY (NON-INJURY) W 23-20 | | | | | | | | | | | | | | | | | |
| 10/31 | at Seahawks | | | | | | | DID NOT | PLAY | (NON-INJ | URY) | | | | | | L | 7-31 | | |
| 11/07 | Bills | Р | 2 | 2 | 33 | 100.0 | 16.5 | 16.5 | 0 | 0 28 | 0/0 | 118.8 | 0 | 0 | 0 | 0 | W | 9-6 | | |
| 11/14 | at Colts | | | | | | | DID NOT | PLAY | (NON-INJ | URY) | | | | | | L | 17-23 | | |
| 11/21 | 49ers | | | DID NOT PLAY (NON-INJURY) L 10-30 | | | | | | | | | | | | | | | | |
| 11/28 | Falcons | | | | | | | DID NOT | PLAY | (NON-INJ | URY) | | | | | | L | 14-21 | | |
| 12/05 | at Rams | Р | 0 | 0 | 0 | 0.0 | 0.0 | 0.0 | 0 | 0 0 | 0/0 | 0.0 | 1 | 2 | 2 | 0 | L | 7-37 | | |
| 12/12 | at Titans | | | | | | | DID NOT | PLAY | (NON-INJ | URY) | | | | | | L | 0-20 | | |
| 12/19 | Texans | | | | | | | DID NOT | PLAY | (NON-INJ | URY) | | | | | | L | 16-30 | | |
| 12/26 | at Jets | | | | | | ı | DID NOT | PLAY | (NON-INJ | URY) | | | | | | L | 21-26 | | |
| 01/02 | at Patriots | | | | | | | DID NOT | PLAY | (NON-INJ | URY) | | | | | | L | 10-50 | | |
| 01/09 | Colts | | RESERVE/COVID-19 W 26-11 | | | | | | | | | | | | | | | | | |
| 2021 TO | TALS | 2-0 | 2 | 2 | 33 | 100.0 | 16.5 | 16.5 | 0 | 0 28 | 0/0 | 118.8 | 1 | 2 | 2 | 0 | 3-14 | | | |



MONTARIC BROWN 30

POSITION: CORNERBACK HT: 6-0 WT: 190 DOB: 8-24-1999 **COLLEGE: ARKANSAS**

HOMETOWN: ASHDOWN, ARK.

ACQ: D7-'22 EXP: R



KEY TRANSACTIONS

• Originally drafted by Jacksonville in the seventh round (222nd overall) in the 2022 draft

2022 (Jaguars)

- 1/7 vs. TEN: Inactive
- 1/1 at HOU: Inactive
- 12/22 at NYJ: Inactive 12/18 vs. DAL: Inactive
- 12/11 at TEN: Saw action on 11 special teams snaps
- 12/4 at DET: Saw action on defense and special teams... Recorded one special teams tackle
- 11/27 vs. BAL: Saw action on defense and special teams
- 11/13 at K.C.: Saw action on defense and special teams and recorded a career-high three solo tackles 11/6 vs. L.V.: Saw action on defense and posted two total tackles and saw action on special teams

- 10/30 vs. DEN: Saw action on special teams 10/23 vs. NYG: Saw action on special teams
- 10/16 at IND: Inactive
- 10/9 vs. HOU: Inactive
- 10/2 at PHI: Inactive
- 9/25 at LAC: Saw action on four special teams snaps in his regular season NFL debut
- 9/18 vs. IND: Inactive
- 9/11 at WAS: Inactive

- Started all 13 games for the Razorbacks in his final season leading the Southeastern Conference with five interceptions and making 54 total tackles to earn First-Team All-SEC honors... His five interceptions were the most by a Razorback since Tramain Thomas in 2011
 As a junior, played and started in eight games at cornerback... Logged 31 tackles (20 solo) with 2.0 tackles for loss, one interception and one forced fumble... Led the team with six passes broken up
 Started all 10 games at cornerback be played in for the Parchacks in 2019. Tataled 740 player according to the Football Focus, with 45
- Started all 10 games at cornerback he played in for the Razorbacks in 2019... Totaled 760 plays, according to Pro Football Focus, with 659 snaps on defense, also seeing time on Arkansas' various special teams units... Recorded 39 total tackles, 25 solo, with one for loss, as well as three pass breakups, an interception and a fumble recovery
- Played in 11 games, starting three for the Razorbacks as a freshman... Recorded nine tackles, eight unassisted, with one pass breakup

- No. 1 ranked player in Arkansas after his senior year of high school
- Chose Arkansas over Alabama, Auburn, LSU, Oklahoma, Oklahoma State, Baylor and Missouri
- His favorite athlete growing up was Sean Taylor

| | | | | MON | ÍΑ | RIC | BROV | VN'S N | FL RI | EGULA | R SEA | SON I | DEFEN | SIVE | STA | TISTI | CS | | | | | | | | | | |
|--------|---------|----|----|-----|----|-----|------|--------|-------|-------|-------|-------|-------|------|------|-------|----|------|-----|-----|----|---|----|----|----|-----|----|
| | | | | | | | T | ACKLE | S | | | | NTERO | EPT | IONS | ; | | 0. F | UME | } | | | ST | | | MIS | SC |
| DATE | TEAM | GP | GS | TK | S | Α | TFL | YDS | SK | YDS | QBH | NO | YDS | LG | TD | PD | FF | FR | TD | YDS | TK | S | Α | FF | FR | S | Α |
| 2022 | Jaguars | 8 | 1 | 5 | 4 | 1 | 0 | 0 | 0.0 | 0.0 | 0 | 0 | 0 | 0 | 0 | 0 | 0 | 0 | 0 | 0 | 1 | 0 | 1 | 0 | 0 | 0 | 0 |
| NFL TO | TALS | 8 | 1 | 5 | 4 | 1 | 0 | 0 | 0.0 | 0.0 | 0 | 0 | 0 | 0 | 0 | 0 | 0 | 0 | 0 | 0 | 1 | 0 | 1 | 0 | 0 | 0 | 0 |

SINGLE-GAME HIGHS: DEFENSIVE

Total Tackles Solo Tackles 3 at Kansas City Chiefs, Nov 13, 2022 3 at Kansas City Chiefs, Nov 13, 2022

2 vs. Las Vegas Raiders, Nov 06, 2022 1 vs. Las Vegas Raiders, Nov 06, 2022



| | | | | | | T/ | ACKL | ES | | | IN | TERC | PTI | ONS | | | 0. Fl | JMB | } | | | ST | | | MIS | C | | |
|----------|---------------|-----|----|---|---|-----|------|-----|-----|-----|----|------|-----|------|----|----|-------|-----|-----|----|---|----|----|----|-----|---|-----|--------|
| DATE | OPPONENT | P/S | TK | S | Α | SK | YDS | TFL | YDS | QBH | NO | YDS | LG | TD I | PD | FF | FR | TD | YDS | ΤK | S | Α | FF | FR | S | Α | W/L | SCORE |
| 09/11 | at Commanders | | | | | | | | | | | 11 | VAC | TIVE | | | | | | | | | | | | | L | 22-28 |
| 09/18 | Colts | | | | | | | | | | | 11 | VAC | ΓIVE | | | | | | | | | | | | | W | 24-0 |
| 09/25 | at Chargers | Р | 0 | 0 | 0 | 0.0 | 0.0 | 0 | 0 | 0 | 0 | 0 | 0 | 0 | 0 | 0 | 0 | 0 | 0 | 0 | 0 | 0 | 0 | 0 | 0 | 0 | W | 38-10 |
| 10/02 | at Eagles | | | | | | | | | | | 11 | VAC | ΓIVE | | | | | | | | | | | | | L | 21-29 |
| 10/09 | Texans | | | | | | | | | | | 11 | VAC | TIVE | | | | | | | | | | | | | L | 6-13 |
| 10/16 | at Colts | | | | | | | | | | | 11 | VAC | TIVE | | | | | | | | | | | | | L | 27-34 |
| 10/23 | Giants | Р | 0 | 0 | 0 | 0.0 | 0.0 | 0 | 0 | 0 | 0 | 0 | 0 | 0 | 0 | 0 | 0 | 0 | 0 | 0 | 0 | 0 | 0 | 0 | 0 | 0 | L | 17-23 |
| 10/30 | Broncos | Р | 0 | 0 | 0 | 0.0 | 0.0 | 0 | 0 | 0 | 0 | 0 | 0 | 0 | 0 | 0 | 0 | 0 | 0 | 0 | 0 | 0 | 0 | 0 | 0 | 0 | L | 17-21 |
| 11/06 | Raiders | Р | 2 | 1 | 1 | 0.0 | 0.0 | 0 | 0 | 0 | 0 | 0 | 0 | 0 | 0 | 0 | 0 | 0 | 0 | 0 | 0 | 0 | 0 | 0 | 0 | 0 | W | 27-20 |
| 11/13 | at Chiefs | Р | 3 | 3 | 0 | 0.0 | 0.0 | 0 | 0 | 0 | 0 | 0 | 0 | 0 | 0 | 0 | 0 | 0 | 0 | 0 | 0 | 0 | 0 | 0 | 0 | 0 | L | 17-27 |
| 11/27 | Ravens | Р | 0 | 0 | 0 | 0.0 | 0.0 | 0 | 0 | 0 | 0 | 0 | 0 | 0 | 0 | 0 | 0 | 0 | 0 | 0 | 0 | 0 | 0 | 0 | 0 | 0 | W | 28-27 |
| 12/04 | at Lions | S | 0 | 0 | 0 | 0.0 | 0.0 | 0 | 0 | 0 | 0 | 0 | 0 | 0 | 0 | 0 | 0 | 0 | 0 | 1 | 0 | 1 | 0 | 0 | 0 | 0 | L | 14-40 |
| 12/11 | at Titans | Р | 0 | 0 | 0 | 0.0 | 0.0 | 0 | 0 | 0 | 0 | 0 | 0 | 0 | 0 | 0 | 0 | 0 | 0 | 0 | 0 | 0 | 0 | 0 | 0 | 0 | W | 36-22 |
| 12/18 | Cowboys | | | | | | | | | | | 11 | VAC | ΓIVE | | | | | | | | | | | | | W | 40-34+ |
| 12/22 | at Jets | | | | | | | | | | | 11 | VAC | ΓIVE | | | | | | | | | | | | | W | 19-3 |
| 01/01 | at Texans | | | | | | | | | | | 11 | VAC | TIVE | | | | | | | | | | | | | W | 31-3 |
| Saturda | | | | | | | | | | | | 11 | VAC | TIVE | | | | | | | | | | | | | W | 20-16 |
| , Jan. 7 | | | | | | | | | | | | | | | | | | | | | | | | | | | | |
| 8:15 p.m | | 0.1 | | , | 1 | 0.0 | 0.0 | _ | | | _ | _ | | _ | | _ | | _ | _ | 4 | _ | 4 | | _ | _ | | 0.0 | |
| 2022 TO | TALS | 8-1 | 5 | 4 | Ш | 0.0 | 0.0 | 0 | 0 | 0 | 0 | 0 | 0 | 0 | 0 | 0 | 0 | 0 | 0 | 1 | 0 | | 0 | 0 | 0 | 0 | 9-8 | |

^{+ -} Overtime



TEVAUGHN CAMPBELL 29

POSITION: CORNERBACK HT: 6-0 WT: 200 DOB: 6-14-1993 **COLLEGE: REGINA**

HOMETOWN: TORONTO, CANADA

ACQ: FA-'22 EXP: 4th YEAR



KEY TRANSACTIONS

- Originally signed by the New York Jets as an undrafted free agent on 2/6/19
 Signed to the Los Angeles Chargers' practice squad on 9/11/19
 Signed by the Los Angeles Chargers on 12/30/19
 Signed to Las Vegas's practice squad on 10/17/22
 Signed by Jacksonville off the Raiders' practice squad on 10/26/22

PRO

2022 (Jaguars)

- 1/7 vs. TEN: Saw action on special teams
- 1/1 at HOU: Inactive
 12/22 at NYJ: Saw action on special teams
 12/18 vs. DAL: Saw action on special teams
- 12/11 at TEN: Inactive
- 12/4 at DET: Saw action on defense and special teams and recorded two solo tackles
- 11/27 vs. BAL: Saw action on defense and special teams and recorded one solo tackle
- 11/13 at K.C.: Inactive 11/6 vs. L.V.: Inactive 10/30 vs. DEN: Inactive

2021 (Chargers)

• Totaled 30 tackles (22 solo), four passes defensed, two forced fumbles, and one fumble recovery in 16 games with seven starts

2020 (Chargers)

Totaled 14 tackles (nine solo), one interception, one touchdown, three passes defensed and one forced fumble in 14 games with four starts

2019 (Chargers)

Spent two games on the active roster and 12 weeks on the practice squad

- In the 2014-15 season, Campbell started the team's first seven Canada West games at cornerback ... Missed the Week 8 game against Alberta and the postseason game at Calgary due to injury... Finished the season as the school's all-time leader in average yards per
- kickoff return (21.2) and No. 2 in average yards per punt return (10.48)
 In the 2013-14 season, Campbell enjoyed a breakout season, earning second-team All-Canadian honors as a defensive back and being named a Canada West all-star at both defensive back and kick returner... Started all eight games at cornerback for the Rams
 In the 2011-12 season, Campbell played in five of the team's eight Canada West games in his first season of eligibility

- A dual-sport athlete in college, Campbell ran track for the Rams and finished his career with four U SPORTS/CIS medals (one gold, three silver) and seven Canada West medals (five gold, one silver, one bronze)... Set the school record in the 60m (6.67)
 Competed with the Canada national rugby sevens team during the 2017 World Rugby Sevens Series during stops in New Zealand, Las
- Vegas, Vancouver, Hong Kong and Singapore Born in Toronto, Ontario, Canada

| | | | Ī | EVAL | GHN | CAI | MPBEI | ll's n | FL RE | GULAI | R SEAS | SON E | DEFENS | SIVE | STA | TISTI | CS | | | | | | | | | | |
|--------|----------|----|----|------|-----|-----|-------|---------|-------|--------|----------------|-------|--------|------|-----|-------|----|------|-----|-----|----|---|----|----|----|-----|---|
| | | | | | | | TAC | CKLES | ; | | | ١N | ITERC | EPTI | ONS | ; | | 0. F | UMB | } | | | ST | | | MIS | C |
| DATE | TEAM | GP | GS | TK | S | Α | TFL | YDS | SK | YDS | QBH | МО | YDS | LG | TD | PD | FF | FR | TD | YDS | TK | S | Α | FF | FR | S | Α |
| 2019 | Jets | 0 | 0 | 0 | 0 | 0 | 0 | 0 | 0.0 | 0.0 | 0 | 0 | 0 | 0 | 0 | 0 | 0 | 0 | 0 | 0 | 0 | 0 | 0 | 0 | 0 | 0 | 0 |
| | | | | | | Ċ | Wer | nt from | n N.Ý | . Jets | to L.A | . Cha | rgers. | | | | | į. | | | | | Ċ | | | | |
| 2019 | Chargers | 0 | 0 | 0 | 0 | 0 | 0 | 0 | 0.0 | 0.0 | 0 | 0 | 0 | 0 | 0 | 0 | 0 | 0 | 0 | 0 | 0 | 0 | 0 | 0 | 0 | 0 | 0 |
| 2019 | TOTAL | 0 | 0 | 0 | 0 | 0 | 0 | 0 | 0.0 | 0.0 | 0 | 0 | 0 | 0 | 0 | 0 | 0 | 0 | 0 | 0 | 0 | 0 | 0 | 0 | 0 | 0 | 0 |
| 2020 | Chargers | 14 | 4 | 19 | 14 | 5 | 0 | 0 | 0.0 | 0.0 | 1 | 1 | 6 | 6t | 1 | 3 | 0 | 0 | 0 | 0 | 3 | 2 | 1 | 1 | 0 | 0 | 0 |
| 2021 | Chargers | 16 | 7 | 38 | 30 | 8 | 0 | 0 | 0.0 | 0.0 | 0 | 0 | 0 | 0 | 0 | 4 | 2 | 1 | 1 | 61 | 2 | 1 | 1 | 0 | 0 | 0 | 0 |
| 2022 | Chargers | 0 | 0 | 0 | 0 | 0 | 0 | 0 | 0.0 | 0.0 | 0 | 0 | 0 | 0 | 0 | 0 | 0 | 0 | 0 | 0 | 0 | 0 | 0 | 0 | 0 | 0 | 0 |
| | | | | | | | Wen | t from | L.A. | Charg | jers to | Las | Vegas | | | | | | | | | | | | | | |
| 2022 | Raiders | 0 | 0 | 0 | 0 | 0 | 0 | 0 | 0.0 | 0.0 | 0 | 0 | 0 | 0 | 0 | 0 | 0 | 0 | 0 | 0 | 0 | 0 | 0 | 0 | 0 | 0 | 0 |
| 2022 | TOTAL | 0 | 0 | 0 | 0 | 0 | 0 | 0 | 0.0 | 0.0 | 0 | 0 | 0 | 0 | 0 | 0 | 0 | 0 | 0 | 0 | 0 | 0 | 0 | 0 | 0 | 0 | 0 |
| NFL TO | TALS | 30 | 11 | 57 | 44 | 13 | 0 | 0 | 0.0 | 0.0 | 1 | 1 | 6 | 6T | 1 | 7 | 2 | 1 | 1 | 61 | 5 | 3 | 2 | 1 | 0 | 0 | 0 |



SINGLE-GAME HIGHS: DEFENSIVE

Total Tackles 6 vs. Kansas City Chiefs, Dec 16, 2021

6 at Cincinnati Bengals, Dec 05, 2021

...1 more at 6.

Solo Tackles 6 vs. Minnesota Vikings, Nov 14, 2021

4 vs. Kansas City Chiefs, Dec 16, 2021

...2 more at 4.

Passes Defensed 2 at Kansas City Chiefs, Sep 26, 2021 2 vs. New York Jets, Nov 22, 2020

Forced Fumbles 2 at Kansas City Chiefs, Sep 26, 2021 Fumble Recoveries 1 at Cincinnati Bengals, Dec 05, 2021 Interceptions Interception Return Yards Special Teams Tackles 1 vs. New York Jets, Nov 22, 2020 6 vs. New York Jets, Nov 22, 2020 1 vs. Las Vegas Raiders, Oct 04, 2021 1 vs. Dallas Cowboys, Sep 19, 2021

...3 more at 1.

Special Teams Forced Fumbles 1 vs. Jacksonville Jaguars, Oct 25, 2020 **Longest Opponent's Fumble Return** 61 at Cincinnati Bengals, Dec 05, 2021


2022 GAME-BY-GAME REGULAR-SEASON STATISTICS (CHARGERS)

| | | | | TAC | KLES | | | IN | ITERCEP | TIONS | 0 | . FUME | 3 | | ST | | MI | SC | | |
|---------|--------------|-----|--------|-------|--------|-----|-----|----|----------------|--------|------|--------|-----|------|----|-------|-----|----|------|--------|
| DATE | OPPONENT | P/S | TK S A | SK YI | OS TFL | YDS | QBH | NO | YDS LG | TD PD | FF F | R TD | YDS | TK S | Α | FF FF | R S | Α | W/L | SCORE |
| 09/11 | Raiders | | Ì | | | | | | INJURED | RESERV | Έ | | | | | | | | W | 24-19 |
| 09/15 | at Chiefs | | i | | | | | | INJURED | RESERV | Έ | | | | | | | | L | 24-27 |
| 09/25 | Jaguars | | Ì | | | | | | INJURED | RESERV | Έ | | | | | | | | L | 10-38 |
| 10/02 | at Texans | | i | | | | | | INJURED | RESERV | Έ | | | | | | | | W | 34-24 |
| 10/09 | at Browns | | i | | | | | | INJURED | RESERV | Έ | | | | | | | | W | 30-28 |
| 10/17 | Broncos | | i | | | | | | INJURED | RESERV | Έ | | | | | | | | W | 19-16+ |
| 10/23 | Seahawks | | i | | | | | | INJURED | RESERV | Έ | | | | | | | | L | 23-37 |
| 11/06 | at Falcons | | i | | | | | | INJURED | RESERV | Έ | | | | | | | | W | 20-17 |
| 11/13 | at 49ers | | i | | | | | | INJURED | RESERV | Έ | | | | | | | | L | 16-22 |
| 11/20 | Chiefs | | i | | | | | | INJURED | RESERV | Έ | | | | | | | | L | 27-30 |
| 11/27 | at Cardinals | | i | | | | | | INJURED | RESERV | Έ | | | | | | | | W | 25-24 |
| 12/11 | Dolphins | | i | | | | | | INJURED | RESERV | Έ | | | | | | | | W | 23-17 |
| 12/18 | Titans | | i | | | | | | INJURED | RESERV | Έ | | | | | | | | W | 17-14 |
| 12/26 | at Colts | | i | | | | | | INJURED | RESERV | Έ | | | | | | | | W | 20-3 |
| 01/01 | Rams | | ì | | | | | | INJURED | RESERV | Έ | | | | | | | | W | 31-10 |
| 01/08 | at Broncos | | i | | | | | | INJURED | RESERV | Έ | | | | | | | | L | 28-31 |
| 2022 TO | TALS | | 0 0 0 | 0.0 | .0 0 | 0 | 0 | 0 | 0 0 | 0 0 | 0 | 0 0 | 0 | 0 0 | 0 | 0 (| 0 0 | 0 | 10-6 | |

^{+ -} Overtime

| | | | | | | TA | CKLE | S | | | ΙN | TERC | ΕΡΤ | ONS | | | 0. F | UME | 3 | | | ŜΤ | | | MI | SC | | |
|---------|------------------|------|----|----|---|-----|------|-----|-----|-----|----|-------|-----|------|------|----|------|-----|-----|----|---|----|----|----|----|----|-----|--------|
| DATE | OPPONENT | P/S | TK | S | Α | SK | YDS | TFL | YDS | QBH | ИО | YDS | LG | TD | PD | FF | FR | TD | YDS | ΤK | S | A | FF | FR | S | Α | W/L | SCORE |
| 09/12 | at Football Team | Р | 0 | 0 | 0 | 0.0 | 0.0 | 0 | 0 | 0 | 0 | 0 | 0 | 0 | 0 | 0 | 0 | 0 | 0 | 0 | 0 | 0 | 0 | 0 | 0 | 0 | W | 20-16 |
| 09/19 | Cowboys | Р | 0 | 0 | 0 | 0.0 | 0.0 | 0 | 0 | 0 | 0 | 0 | 0 | 0 | 0 | 0 | 0 | 0 | 0 | 1 | 0 | 1 | 0 | 0 | 0 | 0 | L | 17-20 |
| 09/26 | at Chiefs | S | 4 | 3 | 1 | 0.0 | 0.0 | 0 | 0 | 0 | 0 | 0 | 0 | 0 | 2 | 2 | 0 | 0 | 0 | 0 | 0 | 0 | 0 | 0 | 0 | 0 | W | 30-24 |
| 10/04 | Raiders | Р | 2 | 2 | 0 | 0.0 | 0.0 | 0 | 0 | 0 | 0 | 0 | 0 | 0 | 0 | 0 | 0 | 0 | 0 | 1 | 1 | 0 | 0 | 0 | 0 | 0 | W | 28-14 |
| 10/10 | Browns | Р | 2 | 2 | 0 | 0.0 | 0.0 | 0 | 0 | 0 | 0 | 0 | 0 | 0 | 0 | 0 | 0 | 0 | 0 | 0 | 0 | 0 | 0 | 0 | 0 | 0 | W | 47-42 |
| 10/17 | at Ravens | Р | 0 | 0 | 0 | 0.0 | 0.0 | 0 | 0 | 0 | 0 | 0 | 0 | 0 | 0 | 0 | 0 | 0 | 0 | 0 | 0 | 0 | 0 | 0 | 0 | 0 | L | 6-34 |
| 10/31 | Patriots | Р | 1 | 1 | 0 | 0.0 | 0.0 | 0 | 0 | 0 | 0 | 0 | 0 | 0 | 0 | 0 | 0 | 0 | 0 | 0 | 0 | 0 | 0 | 0 | 0 | 0 | L | 24-27 |
| 11/07 | at Eagles | S | 1 | 1 | 0 | 0.0 | 0.0 | 0 | 0 | 0 | 0 | 0 | 0 | 0 | 0 | 0 | 0 | 0 | 0 | 0 | 0 | 0 | 0 | 0 | 0 | 0 | W | 27-24 |
| 11/14 | Vikings | S | 6 | 6 | 0 | 0.0 | 0.0 | 0 | 0 | 0 | 0 | 0 | 0 | 0 | 0 | 0 | 0 | 0 | 0 | 0 | 0 | 0 | 0 | 0 | 0 | 0 | L | 20-27 |
| 11/21 | Steelers | Р | 4 | 4 | 0 | 0.0 | 0.0 | 0 | 0 | 0 | 0 | 0 | 0 | 0 | 1 | 0 | 0 | 0 | 0 | 0 | 0 | 0 | 0 | 0 | 0 | 0 | W | 41-37 |
| 11/28 | at Broncos | S | 5 | 2 | 3 | 0.0 | 0.0 | 0 | 0 | 0 | 0 | 0 | 0 | 0 | 0 | 0 | 0 | 0 | 0 | 0 | 0 | 0 | 0 | 0 | 0 | 0 | L | 13-28 |
| 12/05 | at Bengals | S | 6 | 4 | 2 | 0.0 | 0.0 | 0 | 0 | 0 | 0 | 0 | 0 | 0 | 0 | 0 | 1 | 1 | 61 | 0 | 0 | 0 | 0 | 0 | 0 | 0 | W | 41-22 |
| 12/12 | Giants | S | 1 | 1 | 0 | 0.0 | 0.0 | 0 | 0 | 0 | 0 | 0 | 0 | 0 | 1 | 0 | 0 | 0 | 0 | 0 | 0 | 0 | 0 | 0 | 0 | 0 | W | 37-21 |
| 12/16 | Chiefs | S | 6 | 4 | 2 | 0.0 | 0.0 | 0 | 0 | 0 | 0 | 0 | 0 | 0 | 0 | 0 | 0 | 0 | 0 | 0 | 0 | 0 | 0 | 0 | 0 | 0 | L | 28-34+ |
| 12/26 | at Texans | | | | | | | | | | F | ESER' | VE/ | COVI | ID-1 | 9 | | | | | | | | | | | L | 29-41 |
| 01/02 | Broncos | Р | 0 | 0 | 0 | 0.0 | 0.0 | 0 | 0 | 0 | 0 | 0 | 0 | 0 | 0 | 0 | 0 | 0 | 0 | 0 | 0 | 0 | 0 | 0 | 0 | 0 | W | 34-13 |
| 01/09 | at Raiders | Р | 0 | 0 | 0 | 0.0 | 0.0 | 0 | 0 | 0 | 0 | 0 | 0 | 0 | 0 | 0 | 0 | 0 | 0 | 0 | 0 | 0 | 0 | 0 | 0 | 0 | L | 32-35+ |
| 2021 TO | TALS | 16-7 | 38 | 30 | 8 | 0.0 | 0.0 | 0 | 0 | 0 | 0 | 0 | 0 | 0 | 4 | 2 | 1 | 1 | 61 | 2 | 1 | 1 | 0 | 0 | 0 | 0 | 9-8 | |

^{+ -} Overtime

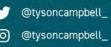


TYSON CAMPBELL 32

POSITION: CORNERBACK HT: 6-1 WT: 195 DOB: 3-17-2000 **COLLEGE: GEORGIA** HOMETOWN: MIRAMAR, FLA. ACQ: D2-'21









Originally drafted by Jacksonville in the second round (33rd overall) in the 2021 draft

EXP: 2nd YEAR

2022 (Jaguars)

- 1/7 vs. TEN: Started at cornerback and posted five tackles (three solo), one pass defensed, and one interception
- 1/1 at HOU: Started at cornerback and recorded three tackles (two solo) and one fumble recovery that he returned for his first career touchdown to put the Jaguars ahead 21-0

 12/22 at NYJ: Started at cornerback and posted seven solo tackles, including one tackle for loss, and two passes defensed

 12/18 vs. DAL: Started at cornerback and posted five tackles (four solo)... Was the sixth captain of the game

 12/11 at TEN: Started at cornerback and posted one tackle and a team-high three passes defensed

- 12/4 at DET: Started at cornerback and recorded four solo tackles and one pass defensed
- 11/27 vs. BAL: Started at cornerback and recorded one solo tackle and one fumble recovery
- 11/13 at K.C.: Started at cornerback and recorded two solo tackles
 11/6 vs. L.V.: Started at cornerback and recorded two solo tackles and one pass defensed
- 10/30 vs. DEN: Started at cornerback and recorded five total tackles (three solo), one interception and one pass defensed
- 10/30 vs. NYG: Started at cornerback and recorded six tackles (five solo)
 10/16 at IND: Started at cornerback and recorded six tackles (five solo), three passes defensed, and one forced fumble... Campbell surpassed 100 tackles for his career (101 total tackles)
 10/9 vs. HOU: Started at cornerback and recorded six tackles (four solo)
- 10/2 at PHI: Started at cornerback and recorded five tackles (two solo) and one pass defensed
- 9/25 at LAC: Started at cornerback and recorded four solo tackles, including one tackle for loss, and one pass defensed
- 9/18 vs. IND: Started at cornerback and posted three solo tackles
- 9/11 at WAS: Started at cornerback and recorded three tackles (two solo) and his third career interception... Campbell became the first Jaguars player since 2020 (S Andrew Wingard and CB CJ Henderson) to record an interception in Week 1

2021 (Jaguars)

- Concluded his rookie season with 14 starts in 15 games played... Had 73 total tackles, two interceptions and 10 passes defensed
 12/19 vs. HOU: Started at cornerback and recorded his second INT of the season, becoming the first Jaguars rookie cornerback since 2016 (Jalen Ramsey) to record at least two INTs in a season... Finished with four tackles, two passes defensed and one INT
 11/28 vs. ATL: Started at cornerback and posted the first INT of his career when he picked off Falcons QB Matt Ryan with 19 seconds remaining in the first half... Campbell finished the game with three tackles, three passes defensed and one INT... He is the fourth Jaguars rookie in the last 20 years to record at least three passes defensed and one INT in a single game, joining CBs CJ Henderson (2020), Jalen Ramsey (2016, twice) and S Marlon McCree (2002)

- Played in 33 games at Georgia, including 30 starts and recorded 89 tackles, 11 passes defensed, three fumble recoveries, one INT and one forced fumble
- In 2018 against Missouri, he forced, recovered and returned a first-quarter fumble for a 64-yard touchdown

- 2A state champion in the 100 meters and 200 meters
 Led American Heritage High School to a 50-5 record, including undefeated seasons as state champions in his junior and senior campaigns Favorite artist is Kodak Black

| | | | | TYSC | IN CA | MPB | ELL'S | NFL R | (EGU | LAR SI | EASON | Det | ENSIV | SI | ATIS | TICS | | | | | | | | | | | |
|--------|---------|----|----|------|-------|-----|-------|-------|------|--------|-------|-----|-------|-----|------|------|----|------|-----|-----|----|---|----|----|----|----|----|
| | | | | | | | TAC | KLES | | | | 11 | NTERC | EPT | IONS | | | 0. F | UME | 3 | | | ST | | | MI | SC |
| DATE | TEAM | GP | GS | TK | S | Α | TFL | YDS | SK | YDS | QBH | NO | YDS | LG | TD | PD | FF | FR | TD | YDS | TK | S | Α | FF | FR | S | Α |
| 2021 | Jaguars | 15 | 14 | 73 | 49 | 24 | 2 | 4 | 0.0 | 0.0 | 0 | 2 | 3 | 3 | 0 | 10 | 0 | 0 | 0 | 0 | 0 | 0 | 0 | 0 | 0 | 0 | 0 |
| 2022 | Jaguars | 17 | 17 | 70 | 55 | 15 | 2 | 9 | 0.0 | 0.0 | 0 | 3 | 32 | 29 | 0 | 15 | 1 | 2 | 1 | 12 | 0 | 0 | 0 | 0 | 0 | 0 | 0 |
| NFL TO | TALS | 32 | 31 | 143 | 104 | 39 | 4 | 13 | 0.0 | 0.0 | 0 | 5 | 35 | 29 | 0 | 25 | 1 | 2 | 1 | 12 | 0 | 0 | 0 | 0 | 0 | 0 | 0 |



SINGLE-GAME HIGHS: DEFENSIVE

Total Tackles 9 at Cincinnati Bengals, Sep 30, 2021

8 vs. Indianapolis Colts, Jan 09, 2022

...1 more at 8. 7 at New York Jets, Dec 22, 2022 Solo Tackles

7 at Indianapolis Colts, Oct 16, 2022 **Passes Defensed** 3 at Tennessee Titans, Dec 11, 2022 3 at Indianapolis Colts, Oct 16, 2022

...1 more at 3.

1 at Indianapolis Colts, Oct 16, 2022 1 vs. Baltimore Ravens, Nov 27, 2022 Forced Fumbles **Fumble Recoveries**

Tackles For Loss 1 at New York Jets, Dec 22, 2022

1 at Los Angeles Chargers, Sep 25, 2022

...2 more at 1.

Interceptions 1 vs. Tennessee Titans, Jan 07, 2023

1 vs. Denver Broncos, Oct 30, 2022

...3 more at 1.

Interception Return Yards 29 vs. Tennessee Titans, Jan 07, 2023

3 at Washington Commanders, Sep 11, 2022

...1 more at 3.


Longest Opponent's Fumble Return 12 at Houston Texans, Jan 01, 2023

2022 GAME-BY-GAME REGULAR-SEASON STATISTICS (JAGUARS)

| | | | | | | ΤA | CKLES | S | | | ΙN | TERC | EPT | IONS | S | | 0. F | UME | 3 | | 9 | T | | | MIS | C | | |
|-----------------------------------|---------------|-------|----|----|----|-----|-------|-----|-----|-----|----|------|-----|------|----|----|------|-----|-----|----|----|-----|------|----|-----|---|-----|--------|
| DATE | OPPONENT | P/S | TK | S | Α | SK | YDS | TFL | YDS | QBH | NO | YDS | LG | TD | PD | FF | FR | TD | YDS | TK | S. | A I | FF I | FR | S | Α | W/L | SCORE |
| 09/11 | at Commanders | S | 3 | 2 | 1 | 0.0 | 0.0 | 0 | 0 | 0 | 1 | 3 | 3 | 0 | 1 | 0 | 0 | 0 | 0 | 0 | 0 | 0 | 0 | 0 | 0 | 0 | L | 22-28 |
| 09/18 | Colts | S | 3 | 3 | 0 | 0.0 | 0.0 | 0 | 0 | 0 | 0 | 0 | 0 | 0 | 0 | 0 | 0 | 0 | 0 | 0 | 0 | 0 | 0 | 0 | 0 | 0 | W | 24-0 |
| 09/25 | at Chargers | S | 4 | 4 | 0 | 0.0 | 0.0 | 1 | 5 | 0 | 0 | 0 | 0 | 0 | 1 | 0 | 0 | 0 | 0 | 0 | 0 | 0 | 0 | 0 | 0 | 0 | W | 38-10 |
| 10/02 | at Eagles | S | 5 | 2 | 3 | 0.0 | 0.0 | 0 | 0 | 0 | 0 | 0 | 0 | 0 | 1 | 0 | 0 | 0 | 0 | 0 | 0 | 0 | 0 | 0 | 0 | 0 | L | 21-29 |
| 10/09 | Texans | S | 6 | 4 | 2 | 0.0 | 0.0 | 0 | 0 | 0 | 0 | 0 | 0 | 0 | 0 | 0 | 0 | 0 | 0 | 0 | 0 | 0 | 0 | 0 | 0 | 0 | L | 6-13 |
| 10/16 | at Colts | S | 7 | 7 | 0 | 0.0 | 0.0 | 0 | 0 | 0 | 0 | 0 | 0 | 0 | 3 | 1 | 0 | 0 | 0 | 0 | 0 | 0 | 0 | 0 | 0 | 0 | L | 27-34 |
| 10/23 | Giants | S | 7 | 5 | 2 | 0.0 | 0.0 | 0 | 0 | 0 | 0 | 0 | 0 | 0 | 0 | 0 | 0 | 0 | 0 | 0 | 0 | 0 | 0 | 0 | 0 | 0 | L | 17-23 |
| 10/30 | Broncos | S | 5 | 3 | 2 | 0.0 | 0.0 | 0 | 0 | 0 | 1 | 0 | 0 | 0 | 1 | 0 | 0 | 0 | 0 | 0 | 0 | 0 | 0 | 0 | 0 | 0 | L | 17-21 |
| 11/06 | Raiders | S | 2 | 2 | 0 | 0.0 | 0.0 | 0 | 0 | 0 | 0 | 0 | 0 | 0 | 1 | 0 | 0 | 0 | 0 | 0 | 0 | 0 | 0 | 0 | 0 | 0 | W | 27-20 |
| 11/13 | at Chiefs | S | 2 | 2 | 0 | 0.0 | 0.0 | 0 | 0 | 0 | 0 | 0 | 0 | 0 | 0 | 0 | 0 | 0 | 0 | 0 | 0 | 0 | 0 | 0 | 0 | 0 | L | 17-27 |
| 11/27 | Ravens | S | 1 | 1 | 0 | 0.0 | 0.0 | 0 | 0 | 0 | 0 | 0 | 0 | 0 | 0 | 0 | 1 | 0 | 0 | 0 | 0 | 0 | 0 | 0 | 0 | 0 | W | 28-27 |
| 12/04 | at Lions | S | 4 | 4 | 0 | 0.0 | 0.0 | 0 | 0 | 0 | 0 | 0 | 0 | 0 | 1 | 0 | 0 | 0 | 0 | 0 | 0 | 0 | 0 | 0 | 0 | 0 | L | 14-40 |
| 12/11 | at Titans | S | 1 | 0 | 1 | 0.0 | 0.0 | 0 | 0 | 0 | 0 | 0 | 0 | 0 | 3 | 0 | 0 | 0 | 0 | 0 | 0 | 0 | 0 | 0 | 0 | 0 | W | 36-22 |
| 12/18 | Cowboys | S | 5 | 4 | 1 | 0.0 | 0.0 | 0 | 0 | 0 | 0 | 0 | 0 | 0 | 0 | 0 | 0 | 0 | 0 | 0 | 0 | 0 | 0 | 0 | 0 | 0 | W | 40-34+ |
| 12/22 | at Jets | S | 7 | 7 | 0 | 0.0 | 0.0 | 1 | 4 | 0 | 0 | 0 | 0 | 0 | 2 | 0 | 0 | 0 | 0 | 0 | 0 | 0 | 0 | 0 | 0 | 0 | W | 19-3 |
| 01/01 | at Texans | S | 3 | 2 | 1 | 0.0 | 0.0 | 0 | 0 | 0 | 0 | 0 | 0 | 0 | 0 | 0 | 1 | 1 | 12 | 0 | 0 | 0 | 0 | 0 | 0 | 0 | W | 31-3 |
| Saturda , Jan. 7 I 8:15 p.m | • | S | 5 | 3 | 2 | 0.0 | 0.0 | 0 | 0 | 0 | 1 | 29 | 29 | 0 | 1 | 0 | 0 | 0 | 0 | 0 | 0 | 0 | 0 | 0 | 0 | 0 | W | 20-16 |
| 2022 TO | | 17-17 | 70 | 55 | 15 | 0.0 | 0.0 | 2 | 9 | 0 | 3 | 32 | 29 | 0 | 15 | 1 | 2 | 1 | 12 | 0 | 0 | 0 | 0 | 0 | 0 | 0 | 9-8 | |

^{+ -} Overtime

| | | | | | | TA | CKLE | S | | | IN | TERC | ΕΡΤ | IONS | | | 0. Fl | JMB | | | S | Т | | | MIS | C | | |
|---------|-------------|-------|----|----|----|-----|------|-----|-----|-----|----|------|-----|------|----|----|-------|-----|-----|----|---|-----|----|----|-----|---|------|-------|
| DATE | OPPONENT | P/S | TK | S | Α | SK | YDS | TFL | YDS | QBH | NO | YDS | LG | TD | PD | FF | FR | TD | YDS | TK | S | A F | FI | FR | S | Α | W/L | SCORE |
| 09/12 | at Texans | Р | 2 | 2 | 0 | 0.0 | 0.0 | 0 | 0 | 0 | 0 | 0 | 0 | 0 | 0 | 0 | 0 | 0 | 0 | 0 | 0 | 0 | 0 | 0 | 0 | 0 | L | 21-37 |
| 09/19 | Broncos | S | 3 | 2 | 1 | 0.0 | 0.0 | 0 | 0 | 0 | 0 | 0 | 0 | 0 | 1 | 0 | 0 | 0 | 0 | 0 | 0 | 0 | 0 | 0 | 0 | 0 | L | 13-23 |
| 09/26 | Cardinals | S | 8 | 6 | 2 | 0.0 | 0.0 | 0 | 0 | 0 | 0 | 0 | 0 | 0 | 1 | 0 | 0 | 0 | 0 | 0 | 0 | 0 | 0 | 0 | 0 | 0 | L | 19-31 |
| 09/30 | at Bengals | S | 9 | 4 | 5 | 0.0 | 0.0 | 1 | 2 | 0 | 0 | 0 | 0 | 0 | 0 | 0 | 0 | 0 | 0 | 0 | 0 | 0 | 0 | 0 | 0 | 0 | L | 21-24 |
| 10/10 | Titans | | | | | | | | | | | IN | ACT | IVE | | | | | | | | | | | | | L | 19-37 |
| 10/17 | Dolphins | | | | | | | | | | | IN | ACT | IVE | | | | | | | | | | | | | W | 23-20 |
| 10/31 | at Seahawks | S | 4 | 3 | 1 | 0.0 | 0.0 | 0 | 0 | 0 | 0 | 0 | 0 | 0 | 1 | 0 | 0 | 0 | 0 | 0 | 0 | 0 | 0 | 0 | 0 | 0 | L | 7-31 |
| 11/07 | Bills | S | 5 | 4 | 1 | 0.0 | 0.0 | 0 | 0 | 0 | 0 | 0 | 0 | 0 | 0 | 0 | 0 | 0 | 0 | 0 | 0 | 0 | 0 | 0 | 0 | 0 | W | 9-6 |
| 11/14 | at Colts | S | 5 | 4 | 1 | 0.0 | 0.0 | 0 | 0 | 0 | 0 | 0 | 0 | 0 | 1 | 0 | 0 | 0 | 0 | 0 | 0 | 0 | 0 | 0 | 0 | 0 | L | 17-23 |
| 11/21 | 49ers | S | 3 | 3 | 0 | 0.0 | 0.0 | 0 | 0 | 0 | 0 | 0 | 0 | 0 | 0 | 0 | 0 | 0 | 0 | 0 | 0 | 0 | 0 | 0 | 0 | 0 | L | 10-30 |
| 11/28 | Falcons | S | 3 | 2 | 1 | 0.0 | 0.0 | 0 | 0 | 0 | 1 | 0 | 0 | 0 | 3 | 0 | 0 | 0 | 0 | 0 | 0 | 0 | 0 | 0 | 0 | 0 | L | 14-21 |
| 12/05 | at Rams | S | 4 | 2 | 2 | 0.0 | 0.0 | 0 | 0 | 0 | 0 | 0 | 0 | 0 | 0 | 0 | 0 | 0 | 0 | 0 | 0 | 0 | 0 | 0 | 0 | 0 | L | 7-37 |
| 12/12 | at Titans | S | 4 | 2 | 2 | 0.0 | 0.0 | 0 | 0 | 0 | 0 | 0 | 0 | 0 | 0 | 0 | 0 | 0 | 0 | 0 | 0 | 0 | 0 | 0 | 0 | 0 | L | 0-20 |
| 12/19 | Texans | S | 4 | 3 | 1 | 0.0 | 0.0 | 0 | 0 | 0 | 1 | 3 | 3 | 0 | 2 | 0 | 0 | 0 | 0 | 0 | 0 | 0 | 0 | 0 | 0 | 0 | L | 16-30 |
| 12/26 | at Jets | S | 7 | 4 | 3 | 0.0 | 0.0 | 0 | 0 | 0 | 0 | 0 | 0 | 0 | 0 | 0 | 0 | 0 | 0 | 0 | 0 | 0 | 0 | 0 | 0 | 0 | L | 21-26 |
| 01/02 | at Patriots | S | 4 | 2 | 2 | 0.0 | 0.0 | 0 | 0 | 0 | 0 | 0 | 0 | 0 | 0 | 0 | 0 | 0 | 0 | 0 | 0 | 0 | 0 | 0 | 0 | 0 | L | 10-50 |
| 01/09 | Colts | S | 8 | 6 | 2 | 0.0 | 0.0 | 1 | 2 | 0 | 0 | 0 | 0 | 0 | 1 | 0 | 0 | 0 | 0 | 0 | 0 | 0 | 0 | 0 | 0 | 0 | W | 26-11 |
| 2021 TO | OTALS | 15-14 | 73 | 49 | 24 | 0.0 | 0.0 | 2 | 4 | 0 | 2 | 3 | 3 | 0 | 10 | 0 | 0 | 0 | 0 | 0 | 0 | 0 | 0 | 0 | 0 | 0 | 3-14 | |



K'LAVON CHAISSON 45

POSITION: OUTSIDE LINEBACKER HT: 6-3 WT: 245 DOB: 7-25-1999 **COLLEGE: LSU HOMETOWN: HOUSTON, TEXAS** ACQ: D1-'20



@S4CKGURU



@s4ckguru



• Originally drafted by Jacksonville in the first round (20th overall) in the 2020 draft... Pronounced KAY-luh-vahn Chase-on

2022 (Jaguars)

• 1/7 vs. TEN: Saw action on defense and special teams and recorded one solo tackle

EXP: 3rd YEAR

- 1/1 at HOU: Saw action on defense and special temas and posted four tackles (three solo) and 1.0 sack
- 12/22 at NYJ: Saw action on defense and special teams and recorded one solo tackle 12/18 vs. DAL: Saw action on defense and special teams and recorded one QB hit
- 12/11 at TEN: Returned to action on defense and special teams after missing the previous seven games with a knee injury... Recorded one
- 10/9 vs. HOU: Saw action on defense and special teams... Left the game early with a knee injury
- 10/2 at PHI: Inactive (ankle)
- 9/25 at LAC: Saw action on defense and special teams
- 9/18 vs. IND: Saw action on defense and special teams and recorded one tackle
- 9/11 at WAS: Recorded one tackle and one special teams tackle

2021 (Jaguars)

- Finished the season with eight starts in 15 games played... Produced 31 total tackles, four QB hits and 1.0 sack
 10/10 vs. TEN: Started at outside linebacker and finished with a career-high six tackles, including 1.0 sack, two tackles for loss and three QB hits
- 9/30 at CIN: Saw action on defense and had one tackle and one QB hit

2020 (Jaguars)

- Saw action in all 16 games as a rookie, starting three... Amassed 19 tackles (12 solo), three tackles for loss, 1.0 sack and one pass
- defensed 9/13 vs. IND: Saw extensive action (46 snaps) at defensive end in his NFL debut and posted two tackles (one solo)
- 9/20 at TEN: Saw action at defensive end and posted two tackles, including his first career sack
- 10/11 at HOU: Made his first career start at defensive end and tallied one tackle and one pass defensed

COLLEGE

- Played in 26 games with 17 starts in his three years with the Tigers
 Capped career with 92 tackles, 19.0 tackles for loss and 9.5 sacks
 Three-time member of the SEC Academic Honor Roll

PERSONAI

- Inspired by his late father, Kelvin, who was a linebacker at Baylor from 1999-2001
 "I'm not going to sit here and lie to you and say I've always dreamed of playing at the next level or I've always dreamed about playing in the NFL because that's not true. The inspiration to play the sport was something that ran deeper. With my size and the tradition in my family involving the sport, it was sort of an obligation or you were looked at differently."
 Created an Instagram account for his dog, Prince Nino: @lifeofnino
 Also passionate about financial literacy, the environment and social justice

| | | | | K'LA | VON | CH/ | AISSO | N'S NF | L RE | GULAR | SEASI | ON D | EFENS | IVE S | STAT | ISTIC | S | | | | | | | | | | |
|--------|--|----|----|------|-----|-----|-------|--------|------|-------|-------|------|-------|-------|------|-------|----|------|-----|-----|----|---|----|----|----|-----|-----|
| | TACKLES DATE TEAM OF OS THE SIA TELLYDS SHE VIDS OR HIN | | | | | | | | | | | | | | | 3 | | 0. F | UMB | } | | | ST | | | MIS | SC. |
| DATE | TEAM | GP | GS | TK | S | Α | TFL | YDS | SK | YDS | QBH | NO | YDS | LG | TD | PD | FF | FR | TD | YDS | TK | S | Α | FF | FR | S | Α |
| 2020 | Jaguars | 16 | 3 | 19 | 12 | 7 | 3 | 13 | 1.0 | 8.0 | 9 | 0 | 0 | 0 | 0 | 1 | 0 | 0 | 0 | 0 | 0 | 0 | 0 | 0 | 0 | 0 | 0 |
| 2021 | Jaguars | 15 | 8 | 31 | 20 | 11 | 3 | 5 | 1.0 | 2.0 | 4 | 0 | 0 | 0 | 0 | 0 | 0 | 0 | 0 | 0 | 0 | 0 | 0 | 0 | 0 | 0 | 0 |
| 2022 | Jaguars | 9 | 0 | 9 | 6 | 3 | 1 | 9 | 1.0 | 9.0 | 2 | 0 | 0 | 0 | 0 | 0 | 0 | 0 | 0 | 0 | 1 | 1 | 0 | 0 | 0 | 0 | 0 |
| NFL TO | TALS | 40 | 11 | 59 | 38 | 21 | 7 | 27 | 3.0 | 19.0 | 15 | 0 | 0 | 0 | 0 | 1 | 0 | 0 | 0 | 0 | 1 | 1 | 0 | 0 | 0 | 0 | 0 |



SINGLE-GAME HIGHS: DEFENSIVE

Total Tackles 6 vs. Tennessee Titans, Oct 10, 2021

4 at Houston Texans, Jan 01, 2023

...1 more at 4.

Solo Tackles 3 at Houston Texans, Jan 01, 2023

3 vs. San Francisco 49ers, Nov 21, 2021

...1 more at 3.

Sacks 1.0 at Houston Texans, Jan 01, 2023

1.0 vs. Tennessee Titans, Oct 10, 2021

...1 more at 1.0.

Passes Defensed Tackles For Loss

1 at Houston Texans, Oct 11, 2020 2 vs. Tennessee Titans, Oct 10, 2021

1 at Houston Texans, Jan 01, 2023

...4 more at 1.

Special Teams Tackles 1 at Washington Commanders, Sep 11, 2022

2022 GAME-BY-GAME REGULAR-SEASON STATISTICS (JAGUARS)

| | | | | | | T/ | ACKL | ES | | | IN | TERC | ЕРП | ONS | | |). F | UME | } | | | ST | | | MIS | С | | |
|------------|---------------|-----|----|---|---|-----|------|-----|-----|------|------|-------|-------|------|-----|------|------|-----|-----|----|---|----|----|----|-----|---|-----|--------|
| DATE | OPPONENT | P/S | TK | S | Α | SK | YDS | TFL | YDS | QBH | NO | YDS | LG | TD | PD | FF I | FR | TD | YDS | TK | S | Α | FF | FR | S | Α | W/L | SCORE |
| 09/11 | at Commanders | Р | 1 | 1 | 0 | 0.0 | 0.0 | 0 | 0 | 0 | 0 | 0 | 0 | 0 | 0 | 0 | 0 | 0 | 0 | 1 | 1 | 0 | 0 | 0 | 0 | 0 | L | 22-28 |
| 09/18 | Colts | Р | 1 | 0 | 1 | 0.0 | 0.0 | 0 | 0 | 0 | 0 | 0 | 0 | 0 | 0 | 0 | 0 | 0 | 0 | 0 | 0 | 0 | 0 | 0 | 0 | 0 | W | 24-0 |
| 09/25 | at Chargers | Р | 0 | 0 | 0 | 0.0 | 0.0 | 0 | 0 | 0 | 0 | 0 | 0 | 0 | 0 | 0 | 0 | 0 | 0 | 0 | 0 | 0 | 0 | 0 | 0 | 0 | W | 38-10 |
| 10/02 | at Eagles | | | | | | | | | | | - 11 | NAC | TIVE | | | | | | | | | | | | | L | 21-29 |
| 10/09 | Texans | Р | 0 | 0 | 0 | 0.0 | 0.0 | 0 | 0 | 0 | 0 | 0 | 0 | 0 | 0 | 0 | 0 | 0 | 0 | 0 | 0 | 0 | 0 | 0 | 0 | 0 | L | 6-13 |
| 10/16 | at Colts | | | | | | | | | | | INJUF | RED I | RESE | RVI | Ξ | | | | | | | | | | | L | 27-34 |
| 10/23 | Giants | | | | | | | | | | | INJUF | RED I | RESE | RVI | Ξ | | | | | | | | | | | L | 17-23 |
| 10/30 | Broncos | | | | | | | | | | | INJUF | RED I | RESE | RVI | Ξ | | | | | | | | | | | L | 17-21 |
| 11/06 | Raiders | | | | | | | | | | | INJUF | RED I | RESE | RVI | Ξ | | | | | | | | | | | W | 27-20 |
| 11/13 | at Chiefs | | | | | | | | | | | INJUF | RED I | RESE | RVI | Ξ | | | | | | | | | | | L | 17-27 |
| 11/27 | Ravens | | | | | | | | INJ | JRED | RESE | RVE - | DES | SIGN | ATE | D FO | R R | ETU | RN | | | | | | | | W | 28-27 |
| 12/04 | at Lions | | | | | | | | INJ | URED | RESE | RVE - | DES | SIGN | ATE | D FO | R R | ETU | RN | | | | | | | | L | 14-40 |
| 12/11 | at Titans | Р | 1 | 0 | 1 | 0.0 | 0.0 | 0 | 0 | 0 | 0 | 0 | 0 | 0 | 0 | 0 | 0 | 0 | 0 | 0 | 0 | 0 | 0 | 0 | 0 | 0 | W | 36-22 |
| 12/18 | Cowboys | Р | 0 | 0 | 0 | 0.0 | 0.0 | 0 | 0 | 1 | 0 | 0 | 0 | 0 | 0 | 0 | 0 | 0 | 0 | 0 | 0 | 0 | 0 | 0 | 0 | 0 | W | 40-34+ |
| 12/22 | at Jets | Р | 1 | 1 | 0 | 0.0 | 0.0 | 0 | 0 | 0 | 0 | 0 | 0 | 0 | 0 | 0 | 0 | 0 | 0 | 0 | 0 | 0 | 0 | 0 | 0 | 0 | W | 19-3 |
| 01/01 | at Texans | Р | 4 | 3 | 1 | 1.0 | 9.0 | 1 | 9 | 1 | 0 | 0 | 0 | 0 | 0 | 0 | 0 | 0 | 0 | 0 | 0 | 0 | 0 | 0 | 0 | 0 | W | 31-3 |
| Saturday | / Titans | Р | 1 | 1 | 0 | 0.0 | 0.0 | 0 | 0 | 0 | 0 | 0 | 0 | 0 | 0 | 0 | 0 | 0 | 0 | 0 | 0 | 0 | 0 | 0 | 0 | 0 | W | 20-16 |
| , Jan. 7 Í | | | | | | | | | | | | | | | | | | | | | | | | | | | | |
| 8:15 p.m | | | | | | | | | | | | | | | | | | | | | | | | | | | | |
| 2022 TO | | 9-0 | 9 | 6 | 3 | 1.0 | 9.0 | 1 | 9 | 2 | 0 | 0 | 0 | 0 | 0 | 0 | 0 | 0 | 0 | 1 | 1 | 0 | 0 | 0 | 0 | 0 | 9-8 | |

^{+ -} Overtime

| | | | | | | TΑ | CKLES | S | | | IN | TERC | ЕРΤ | ONS | ; | | 0. F | UME | 3 | | | ST | | | MI: | SC | | |
|---------|-------------|------|----|----|----|-----|-------|-------|-----|-----|----|-------|------|------|------|----|------|-----|-----|----|---|----|----|----|-----|----|------|-------|
| DATE | OPPONENT | P/S | TK | S | Α | SK | YDS | TFL ' | YDS | QBH | NO | YDS | LG | TD | PD | FF | FR | TD | YDS | TK | S | Α | FF | FR | S | Α | W/L | SCORE |
| 09/12 | at Texans | S | 2 | 1 | 1 | 0.0 | 0.0 | 0 | 0 | 0 | 0 | 0 | 0 | 0 | 0 | 0 | 0 | 0 | 0 | 0 | 0 | 0 | 0 | 0 | 0 | 0 | L | 21-37 |
| 09/19 | Broncos | Р | 3 | 1 | 2 | 0.0 | 0.0 | 0 | 0 | 0 | 0 | 0 | 0 | 0 | 0 | 0 | 0 | 0 | 0 | 0 | 0 | 0 | 0 | 0 | 0 | 0 | L | 13-23 |
| 09/26 | Cardinals | S | 3 | 2 | 1 | 0.0 | 0.0 | 0 | 0 | 0 | 0 | 0 | 0 | 0 | 0 | 0 | 0 | 0 | 0 | 0 | 0 | 0 | 0 | 0 | 0 | 0 | L | 19-31 |
| 09/30 | at Bengals | Р | 1 | 1 | 0 | 0.0 | 0.0 | 0 | 0 | 1 | 0 | 0 | 0 | 0 | 0 | 0 | 0 | 0 | 0 | 0 | 0 | 0 | 0 | 0 | 0 | 0 | L | 21-24 |
| 10/10 | Titans | S | 6 | 3 | 3 | 1.0 | 2.0 | 2 | 4 | 3 | 0 | 0 | 0 | 0 | 0 | 0 | 0 | 0 | 0 | 0 | 0 | 0 | 0 | 0 | 0 | 0 | L | 19-37 |
| 10/17 | Dolphins | Р | 0 | 0 | 0 | 0.0 | 0.0 | 0 | 0 | 0 | 0 | 0 | 0 | 0 | 0 | 0 | 0 | 0 | 0 | 0 | 0 | 0 | 0 | 0 | 0 | 0 | W | 23-20 |
| 10/31 | at Seahawks | S | 2 | 0 | 2 | 0.0 | 0.0 | 0 | 0 | 0 | 0 | 0 | 0 | 0 | 0 | 0 | 0 | 0 | 0 | 0 | 0 | 0 | 0 | 0 | 0 | 0 | L | 7-31 |
| 11/07 | Bills | Р | 1 | 0 | 1 | 0.0 | 0.0 | 0 | 0 | 0 | 0 | 0 | 0 | 0 | 0 | 0 | 0 | 0 | 0 | 0 | 0 | 0 | 0 | 0 | 0 | 0 | W | 9-6 |
| 11/14 | at Colts | Р | 2 | 2 | 0 | 0.0 | 0.0 | 0 | 0 | 0 | 0 | 0 | 0 | 0 | 0 | 0 | 0 | 0 | 0 | 0 | 0 | 0 | 0 | 0 | 0 | 0 | L | 17-23 |
| 11/21 | 49ers | S | 4 | 3 | 1 | 0.0 | 0.0 | 0 | 0 | 0 | 0 | 0 | 0 | 0 | 0 | 0 | 0 | 0 | 0 | 0 | 0 | 0 | 0 | 0 | 0 | 0 | L | 10-30 |
| 11/28 | Falcons | S | 0 | 0 | 0 | 0.0 | 0.0 | 0 | 0 | 0 | 0 | 0 | 0 | 0 | 0 | 0 | 0 | 0 | 0 | 0 | 0 | 0 | 0 | 0 | 0 | 0 | L | 14-21 |
| 12/05 | at Rams | Р | 1 | 1 | 0 | 0.0 | 0.0 | 0 | 0 | 0 | 0 | 0 | 0 | 0 | 0 | 0 | 0 | 0 | 0 | 0 | 0 | 0 | 0 | 0 | 0 | 0 | L | 7-37 |
| 12/12 | at Titans | Р | 2 | 2 | 0 | 0.0 | 0.0 | 1 | 1 | 0 | 0 | 0 | 0 | 0 | 0 | 0 | 0 | 0 | 0 | 0 | 0 | 0 | 0 | 0 | 0 | 0 | L | 0-20 |
| 12/19 | Texans | S | 2 | 2 | 0 | 0.0 | 0.0 | 0 | 0 | 0 | 0 | 0 | 0 | 0 | 0 | 0 | 0 | 0 | 0 | 0 | 0 | 0 | 0 | 0 | 0 | 0 | L | 16-30 |
| 12/26 | at Jets | S | 2 | 2 | 0 | 0.0 | 0.0 | 0 | 0 | 0 | 0 | 0 | 0 | 0 | 0 | 0 | 0 | 0 | 0 | 0 | 0 | 0 | 0 | 0 | 0 | 0 | L | 21-26 |
| 01/02 | at Patriots | | | | | | | | | · | R | ESERV | /E/C | OVII | D-19 | 9 | | | · | | | | | · | | | L | 10-50 |
| 01/09 | Colts | | | | | | | | | | R | ESERV | /E/C | OVII | D-19 | 9 | | | | | | | | | | | W | 26-11 |
| 2021 TC | TALS | 15-8 | 31 | 20 | 11 | 1.0 | 2.0 | 3 | 5 | 4 | 0 | 0 | 0 | 0 | 0 | 0 | 0 | 0 | 0 | 0 | 0 | 0 | 0 | 0 | 0 | 0 | 3-14 | |



ANDRE CISCO 5

POSITION: SAFETY HT: 6-0 WT: 210 DOB: 3-23-2000 **COLLEGE: SYRACUSE** HOMETOWN: QUEENS, N.Y. ACQ: D3-'21



andrecisco7



@ochocisco



• Originally drafted by Jacksonville in the third round (65th overall) in the 2021 draft

EXP: 2nd YEAR

2022 (Jaguars)

- 1/7 vs. TEN: Started at safety and recorded five tackles (one solo) and one pass defensed
- 1/1 at HOU: Started at safety and recorded one solo tackle
 12/22 at NYJ: Started at safety and recorded three tackles (one solo) and 1.0 sack... His sack in the first quarter marked the first of his
- 12/18 vs. DAL: Started at safety and recorded four tackles (two solo) and one special teams tackle 12/11 at TEN: Inactive (shoulder)
- 12/4 at DET: Inactive (shoulder)

- 11/27 vs. BAL: Started at safety and posted seven tackles (six solo) and two passes defensed
 11/13 at K.C.: Started at safety and posted three solo tackles, two passes defensed, and one interception
 11/6 vs. L.V.: Started at safety and recorded five tackles (two solo) and one pass defensed
 10/30 vs. DEN: Started at safety and recorded four total tackles (three solo) and one pass defensed
 10/23 vs. NYG: Started at safety and recorded eight tackles (seven solo) and one pass defensed
 10/16 at IND: Started at safety and posted a career-high nine tackles, including a career-high six solo
 10/9 vs. HOU: Started at safety and posted two tackles (one solo)
 10/2 at PHI: Started at safety and recorded three tackles (two solo) one pass defensed and one intercent

- 10/2 at PHI: Started at safety and recorded three tackles (two solo), one pass defensed, and one interception returned 59 yards for a touchdown... His pick six was the first of his career 9/25 at LAC: Started at safety and recorded four tackles (two solo) and one special teams tackle
- 9/18 vs. IND: Started at safety and recorded a team-high six tackles (four solo) and his first career interception
- 9/11 at WAS: Started at safety and recorded five solo tackles

2021 (Jaguars)

- Concluded his rookie season with 21 total tackles, two passes defensed and one forced fumble
- 1/9 vs. IND: Started at safety and recorded four total tackles (three solo) and one forced fumble 12/26 at NYJ: Made the first start of his NFL career... Recorded four total tackles (two solo) and one pass defensed
- 9/12 at HOU: Saw action on defense and special teams in his NFL debut... Recorded one solo tackle

COLLEGE

- Played in 24 games at Syracuse
 Finished his career with 136 total tackles (94 solo), 13 interceptions and 29 passes defensed
 Three-year starter for the Orange and two-time All-ACC selection
 His 12 INTs from 2018-19 were the most by any player in college football during that span

- Attended the 2022 DUUUVAL draft party at Daily's Place as a player panelist
- Has two sisters
- As a senior at IMG Academy, had 15 tackles, one interception, four passes defensed and recovered three fumbles as IMG finished ranked No. 2 in the USA Today Super 25 poll
 Says the best birthday gift he ever received was his first car

| | | | | Į. | NDR | E CI | sco's | S NFL I | REGU | LAR S | EASON | DEF | ENSIV | E STA | TIST | CS | | | | | | | | | | | |
|---------|---------|----|----|----|-----|------|-------|---------|------|-------|-------|-----|-------|-------|------|----|----|------|-----|-----|----|---|----|----|----|----|----|
| | | | | | | | TA | CKLE | S | | | | NTER | CEPTI | ONS | | | 0. F | UME | 3 | | | ST | | | MI | SC |
| DATE | TEAM | GP | GS | TK | S | Α | TFL | YDS | SK | YDS | QBH | NO | YDS | LG | TD | PD | FF | FR | TD | YDS | TK | S | Α | FF | FR | S | Α |
| 2021 | Jaguars | 17 | 3 | 21 | 17 | 4 | 0 | 0 | 0.0 | 0.0 | 0 | 0 | 0 | 0 | 0 | 2 | 1 | 0 | 0 | 0 | 5 | 2 | 3 | 1 | 0 | 0 | 0 |
| 2022 | Jaguars | 15 | 15 | 70 | 46 | 24 | 1 | 8 | 1.0 | 8.0 | 1 | 3 | 72 | 59t | 1 | 10 | 0 | 0 | 0 | 0 | 3 | 3 | 0 | 0 | 0 | 0 | 0 |
| NFL TOT | ALS | 32 | 18 | 91 | 63 | 28 | 1 | 8 | 1.0 | 8.0 | 1 | 3 | 72 | 59T | 1 | 12 | 1 | 0 | 0 | 0 | 8 | 5 | 3 | 1 | 0 | 0 | 0 |

SINGLE-GAME HIGHS: DEFENSIVE


| Total Tackles | 9 at Indianapolis Colts, Oct 16, 2022 8 vs. New York Giants, Oct 23, 2022 | Interceptions | 1 at Kansas City Chiefs, Nov 13, 2022 1 at Philadelphia Eagles, Oct 02, 2022 |
|-----------------|--|------------------------------|---|
| Solo Tackles | 7 vs. New York Giants, Oct 23, 2022 | | 1 more at 1. |
| | 6 vs. Baltimore Ravens, Nov 27, 2022 | Interception Return Yards | 1 vs. Indianapolis Colts, Sep 18, 2022 |
| | 1 more at 6. | Special Teams Tackles | 1 vs. Dallas Cowboys, Dec 18, 2022 |
| Passes Defensed | 2 vs. Baltimore Ravens, Nov 27, 2022 | | 1 at Philadelphia Eagles, Oct 02, 2022 |
| | 2 at Kansas City Chiefs, Nov 13, 2022 | | 6 more at 1. |
| Forced Fumbles | 1 vs. Indianapolis Colts, Jan 09, 2022 | Special Teams Forced Fumbles | 1 at Tennessee Titans, Dec 12, 2021 |



| | | | | | | TΑ | CKLES | | | | 11 | ITERC | EPTI | ONS | | (|). Fl | JME | 3 | | S | T | | М | ISC | | | |
|------------|---------------|-------|----|----|----|-----|-------|-----|-----|-----|----|-------|------|-----|----|----|-------|-----|-----|----|-----|------|----|-----|-----|---|-----|--------|
| DATE | OPPONENT | P/S | TK | S | Α | SK | YDS 1 | ΓFL | YDS | QBH | NO | YDS | LG | TD | PD | FF | FR | TD | YDS | ΤK | S | \ FF | FR | 2 | S | Α | W/L | SCORE |
| 09/11 | at Commanders | S | 5 | 5 | 0 | 0.0 | 0.0 | 0 | 0 | 0 | 0 | 0 | 0 | 0 | 0 | 0 | 0 | 0 | 0 | 0 | 0 (|) (| (|) (| 0 | 0 | L | 22-28 |
| 09/18 | Colts | S | 6 | 4 | 2 | 0.0 | 0.0 | 0 | 0 | 0 | 1 | 1 | 1 | 0 | 1 | 0 | 0 | 0 | 0 | 0 | 0 (|) (| (|) (| 0 | 0 | W | 24-0 |
| 09/25 | at Chargers | S | 4 | 2 | 2 | 0.0 | 0.0 | 0 | 0 | 0 | 0 | 0 | 0 | 0 | 0 | 0 | 0 | 0 | 0 | 1 | 1 (|) (| (|) (| 0 | 0 | W | 38-10 |
| 10/02 | at Eagles | S | 3 | 2 | 1 | 0.0 | 0.0 | 0 | 0 | 0 | 1 | 59 | 59 | 1 | 1 | 0 | 0 | 0 | 0 | 1 | 1 (|) (| (|) (| 0 | 0 | L | 21-29 |
| 10/09 | Texans | S | 2 | 1 | 1 | 0.0 | 0.0 | 0 | 0 | 0 | 0 | 0 | 0 | 0 | 0 | 0 | 0 | 0 | 0 | 0 | 0 (|) (| (|) (| 0 | 0 | L | 6-13 |
| 10/16 | at Colts | S | 9 | 6 | 3 | 0.0 | 0.0 | 0 | 0 | 0 | 0 | 0 | 0 | 0 | 0 | 0 | 0 | 0 | 0 | 0 | 0 (|) (| (|) (| 0 | 0 | L | 27-34 |
| 10/23 | Giants | S | 8 | 7 | 1 | 0.0 | 0.0 | 0 | 0 | 0 | 0 | 0 | 0 | 0 | 1 | 0 | 0 | 0 | 0 | 0 | 0 (|) (| (|) (| 0 | 0 | L | 17-23 |
| 10/30 | Broncos | S | 4 | 3 | 1 | 0.0 | 0.0 | 0 | 0 | 0 | 0 | 0 | 0 | 0 | 1 | 0 | 0 | 0 | 0 | 0 | 0 (|) (| (|) (| 0 | 0 | L | 17-21 |
| 11/06 | Raiders | S | 6 | 2 | 4 | 0.0 | 0.0 | 0 | 0 | 0 | 0 | 0 | 0 | 0 | 1 | 0 | 0 | 0 | 0 | 0 | 0 (|) (| (|) (| 0 | 0 | W | 27-20 |
| 11/13 | at Chiefs | S | 3 | 3 | 0 | 0.0 | 0.0 | 0 | 0 | 0 | 1 | 8 | 8 | 0 | 2 | 0 | 0 | 0 | 0 | 0 | 0 (|) (| (|) (| 0 | 0 | L | 17-27 |
| 11/27 | Ravens | S | 7 | 6 | 1 | 0.0 | 0.0 | 0 | 0 | 0 | 0 | 0 | 0 | 0 | 2 | 0 | 0 | 0 | 0 | 0 | 0 (|) (| (|) (| 0 | 0 | W | 28-27 |
| 12/04 | at Lions | | | | | | | | | | | IN | ACTI | VE | | | | | | | | | | | | | L | 14-40 |
| 12/11 | at Titans | | | | | | | | | | | IN | ACTI | VE | | | | | | | | | | | | | W | 36-22 |
| 12/18 | Cowboys | S | 4 | 2 | 2 | 0.0 | 0.0 | 0 | 0 | 0 | 0 | 0 | 0 | 0 | 0 | 0 | 0 | 0 | 0 | 1 | 1 (|) (| (|) (| 0 | 0 | W | 40-34+ |
| 12/22 | at Jets | S | 3 | 1 | 2 | 1.0 | 8.0 | 1 | 8 | 1 | 0 | 4 | 4 | 0 | 0 | 0 | 0 | 0 | 0 | 0 | 0 (|) (| (|) (| 0 | 0 | W | 19-3 |
| 01/01 | at Texans | S | 1 | 1 | 0 | 0.0 | 0.0 | 0 | 0 | 0 | 0 | 0 | 0 | 0 | 0 | 0 | 0 | 0 | 0 | 0 | 0 (|) (| (|) (| 0 | 0 | W | 31-3 |
| Saturday | / Titans | S | 5 | 1 | 4 | 0.0 | 0.0 | 0 | 0 | 0 | 0 | 0 | 0 | 0 | 1 | 0 | 0 | 0 | 0 | 0 | 0 (|) (| 0 |) (| 0 | 0 | W | 20-16 |
| , Jan. 7 l | | | | | | | | | | | | | | | | | | | | | | | | | | | | |
| 8:15 p.m | | | | | | | | | | | | | | | | | | | | | _ | _ | | ┖ | | | | |
| 2022 TO | TALS | 15-15 | 70 | 46 | 24 | 1.0 | 8.0 | 1 | 8 | 1 | 3 | 72 | 59T | 1 | 10 | 0 | 0 | 0 | 0 | 3 | 3 (|) (| 0 | | 0 | 0 | 9-8 | |

^{+ -} Overtime

| | | | | | | TA | CKLE | S | | | IN | TERCE | PΤ | ONS | | (| O. Fl | JMB | | | | ST | | | MIS | C | | |
|---------|-------------|------|----|----|---|-----|------|-----|-----|-----|----|-------|----|-----|----|----|-------|-----|-----|----|---|----|----|----|-----|---|------|-------|
| DATE | OPPONENT | P/S | TK | S | Α | SK | YDS | TFL | YDS | QBH | NO | YDS | LG | TD | PD | FF | FR | TD | YDS | TK | S | Α | FF | FR | S | Α | W/L | SCORE |
| 09/12 | at Texans | Р | 1 | 1 | 0 | 0.0 | 0.0 | 0 | 0 | 0 | 0 | 0 | 0 | 0 | 0 | 0 | 0 | 0 | 0 | 0 | 0 | 0 | 0 | 0 | 0 | 0 | L | 21-37 |
| 09/19 | Broncos | Р | 1 | 1 | 0 | 0.0 | 0.0 | 0 | 0 | 0 | 0 | 0 | 0 | 0 | 0 | 0 | 0 | 0 | 0 | 0 | 0 | 0 | 0 | 0 | 0 | 0 | L | 13-23 |
| 09/26 | Cardinals | Р | 0 | 0 | 0 | 0.0 | 0.0 | 0 | 0 | 0 | 0 | 0 | 0 | 0 | 0 | 0 | 0 | 0 | 0 | 0 | 0 | 0 | 0 | 0 | 0 | 0 | L | 19-31 |
| 09/30 | at Bengals | Р | 0 | 0 | 0 | 0.0 | 0.0 | 0 | 0 | 0 | 0 | 0 | 0 | 0 | 0 | 0 | 0 | 0 | 0 | 0 | 0 | 0 | 0 | 0 | 0 | 0 | L | 21-24 |
| 10/10 | Titans | Р | 0 | 0 | 0 | 0.0 | 0.0 | 0 | 0 | 0 | 0 | 0 | 0 | 0 | 0 | 0 | 0 | 0 | 0 | 0 | 0 | 0 | 0 | 0 | 0 | 0 | L | 19-37 |
| 10/17 | Dolphins | Р | 0 | 0 | 0 | 0.0 | 0.0 | 0 | 0 | 0 | 0 | 0 | 0 | 0 | 0 | 0 | 0 | 0 | 0 | 0 | 0 | 0 | 0 | 0 | 0 | 0 | W | 23-20 |
| 10/31 | at Seahawks | Р | 0 | 0 | 0 | 0.0 | 0.0 | 0 | 0 | 0 | 0 | 0 | 0 | 0 | 0 | 0 | 0 | 0 | 0 | 0 | 0 | 0 | 0 | 0 | 0 | 0 | L | 7-31 |
| 11/07 | Bills | Р | 0 | 0 | 0 | 0.0 | 0.0 | 0 | 0 | 0 | 0 | 0 | 0 | 0 | 0 | 0 | 0 | 0 | 0 | 1 | 0 | 1 | 0 | 0 | 0 | 0 | W | 9-6 |
| 11/14 | at Colts | Р | 0 | 0 | 0 | 0.0 | 0.0 | 0 | 0 | 0 | 0 | 0 | 0 | 0 | 0 | 0 | 0 | 0 | 0 | 1 | 1 | 0 | 0 | 0 | 0 | 0 | L | 17-23 |
| 11/21 | 49ers | Р | 3 | 3 | 0 | 0.0 | 0.0 | 0 | 0 | 0 | 0 | 0 | 0 | 0 | 0 | 0 | 0 | 0 | 0 | 1 | 1 | 0 | 0 | 0 | 0 | 0 | L | 10-30 |
| 11/28 | Falcons | Р | 0 | 0 | 0 | 0.0 | 0.0 | 0 | 0 | 0 | 0 | 0 | 0 | 0 | 0 | 0 | 0 | 0 | 0 | 0 | 0 | 0 | 0 | 0 | 0 | 0 | L | 14-21 |
| 12/05 | at Rams | Р | 1 | 1 | 0 | 0.0 | 0.0 | 0 | 0 | 0 | 0 | 0 | 0 | 0 | 0 | 0 | 0 | 0 | 0 | 0 | 0 | 0 | 0 | 0 | 0 | 0 | L | 7-37 |
| 12/12 | at Titans | Р | 0 | 0 | 0 | 0.0 | 0.0 | 0 | 0 | 0 | 0 | 0 | 0 | 0 | 0 | 0 | 0 | 0 | 0 | 1 | 0 | 1 | 1 | 0 | 0 | 0 | L | 0-20 |
| 12/19 | Texans | Р | 1 | 1 | 0 | 0.0 | 0.0 | 0 | 0 | 0 | 0 | 0 | 0 | 0 | 0 | 0 | 0 | 0 | 0 | 0 | 0 | 0 | 0 | 0 | 0 | 0 | L | 16-30 |
| 12/26 | at Jets | S | 4 | 2 | 2 | 0.0 | 0.0 | 0 | 0 | 0 | 0 | 0 | 0 | 0 | 1 | 0 | 0 | 0 | 0 | 1 | 0 | 1 | 0 | 0 | 0 | 0 | L | 21-26 |
| 01/02 | at Patriots | S | 6 | 5 | 1 | 0.0 | 0.0 | 0 | 0 | 0 | 0 | 0 | 0 | 0 | 1 | 0 | 0 | 0 | 0 | 0 | 0 | 0 | 0 | 0 | 0 | 0 | L | 10-50 |
| 01/09 | Colts | S | 4 | 3 | 1 | 0.0 | 0.0 | 0 | 0 | 0 | 0 | 0 | 0 | 0 | 0 | 1 | 0 | 0 | 0 | 0 | 0 | 0 | 0 | 0 | 0 | 0 | W | 26-11 |
| 2021 TO | TALS | 17-3 | 21 | 17 | 4 | 0.0 | 0.0 | 0 | 0 | 0 | 0 | 0 | 0 | 0 | 2 | 1 | 0 | 0 | 0 | 5 | 2 | 3 | 1 | 0 | 0 | 0 | 3-14 | |



CHRIS CLAYBROOKS | 6

POSITION: CORNERBACK HT: 5-9 WT: 180 DOB: 7-17-1997

COLLEGE: MEMPHIS

HOMETOWN: NASHVILLE, TENN.

ACQ: D7-'20 EXP: 3rd YEAR



@ChrisClaybrooks



@huncho_clay7



• Originally drafted by Jacksonville in the seventh round (223rd overall) in the 2020 draft

2022 (Jaguars)

- 1/7 vs. TEN: Saw action on defense and special teams and recorded one special teams tackle
- 1/1 at HOU: Saw action on defense and special teams and recorded one special teams tackle... Downed Logan Cooke's first punt at Houston's 1 yard line

 12/22 at NYJ: Saw action on special teams

 12/18 vs. DAL: Saw action on special teams

 12/11 at TEN: Saw action on 14 special teams snaps and recorded one special teams tackle

- 12/4 at DET: Saw action on defense and special teams... Recorded one solo tackle and two special teams tackles
- 11/27 vs. BAL: Saw action at cornerback and speical teams and recorded one solo tackle
- 11/13 at K.C.: Saw action on defense and special teams and posted one solo tackle 11/6 vs. L.V.: Saw action on 12 special teams snaps

- 10/30 vs. DEN: Saw action on special teams and recorded one special teams tackle 10/23 vs. NYG: Saw action on special teams and recorded one special teams tackle 10/16 at IND: Saw action on special teams and returned three kickoffs for 55 yards
- 10/9 vs. HOU: Saw action on 11 special teams snaps and recorded one special teams tackle
- 10/2 at PHI: Saw action on special teams and recorded one special teams tackle 9/25 at LAC: Saw action on 13 special teams snaps
- 9/18 vs. IND: Played 15 snaps on special teams
- 9/11 at WAS: Saw action on special teams

2021 (Jaguars)

- Played in 16 games and had two starts... Recorded 22 total tackles and two passes defensed 1/2 at N.E.: Started at cornerback and led the team with nine total tackles (six solo) and two passes defensed
- 10/10 vs. TEN: Started at cornerback and recorded two solo tackles

2020 (Jaguars)

- Saw action in 13 games as a rookie, starting in four... Tallied 38 tackles (32 solo), and three passes defensed... Also handled kickoff return duties, bringing back 12 returns for 289 yards (24.1 avg.)... Placed on injured reserve with a core muscle injury on Nov. 26... Activated from injured reserve on Dec. 19
- 10/11 at HOU: Earned his first career start at cornerback and totaled five tackles and two passes defensed
- 11/15 at G.B.: Saw action at cornerback, making one tackle for loss, and on special teams, where he downed two punts inside the Packers' 5-yard line
 • 11/22 vs. PIT: Started at cornerback and posted a career-high nine tackles

- Transferred to Memphis after two seasons of junior college at Fort Scott Community College (2016) and Coahoma Community College
- Moved to defensive back after playing high school and junior college careers on offense With the Tigers, played in 21 games and posted 54 tackles and had nine multi-tackle games... Added five passes defensed, two INTs, one forced fumble and 1.0 sack
- Also contributed on special teams, recording 11 kick returns for 338 yards and one TD
 Member of the Tiger 3.0 Club in the fall of 2018

- Member of the varsity squad all four years at McGavock (Nashville, Tenn.) High School Started career as a wide receiver and moved to running back Named to the 2014 All-City Team as selected by the Metro Nashville Football Coaches Association
- Also played basketball Son of Christena and Barry Claybrooks
- Has one son, Chris Claybróoks Jr.

| | | | | CHR | IS C | LAY | 3R001 | (S' NF | L REC | GULAR | SEAS | ON D | EFENS | IVE | STAT | ISTI | CS | | | | | | | | | | |
|--------|---------|----|----|-----|------|-----|-------|--------|-------|-------|------|------|-------|-----|------|------|----|------|-----|-----|----|----|----|----|----|-----|----|
| | | | | | | | TA | CKLES | 5 | | | | NTERC | EPT | IONS | ; | | 0. F | UME | 3 | | | ST | | | MI: | SC |
| DATE | TEAM | GP | GS | TK | S | Α | TFL | YDS | SK | YDS | QBH | NO | YDS | LG | TD | PD | FF | FR | TD | YDS | TK | S | Α | FF | FR | S | Α |
| 2020 | Jaguars | 13 | 4 | 38 | 32 | 6 | 1 | 3 | 0.0 | 0.0 | 0 | 0 | 0 | 0 | 0 | 3 | 0 | 0 | 0 | 0 | 1 | 1 | 0 | 0 | 0 | 0 | 0 |
| 2021 | Jaguars | 16 | 2 | 22 | 13 | 9 | 0 | 0 | 0.0 | 0.0 | 0 | 0 | 0 | 0 | 0 | 2 | 0 | 0 | 0 | 0 | 7 | 4 | 3 | 0 | 1 | 0 | 0 |
| 2022 | Jaguars | 17 | 0 | 3 | 3 | 0 | 0 | 0 | 0.0 | 0.0 | 0 | 0 | 0 | 0 | 0 | 0 | 0 | 0 | 0 | 0 | 10 | 7 | 3 | 0 | 0 | 0 | 0 |
| NFL TO | TALS | 46 | 6 | 63 | 48 | 15 | 1 | 3 | 0.0 | 0.0 | 0 | 0 | 0 | 0 | 0 | 5 | 0 | 0 | 0 | 0 | 18 | 12 | 6 | 0 | 1 | 0 | 0 |



SINGLE-GAME HIGHS: DEFENSIVE

9 at New England Patriots, Jan 02, 2022 9 vs. Pittsburgh Steelers, Nov 22, 2020 **Total Tackles**

Solo Tackles 7 vs. Pittsburgh Steelers, Nov 22, 2020 6 at New England Patriots, Jan 02, 2022

...2 more at 6.

2 at New England Patriots, Jan 02, 2022 2 at Houston Texans, Oct 11, 2020 **Passes Defensed**

1 at Green Bay Packers, Nov 15, 2020 2 at Detroit Lions, Dec 04, 2022 **Tackles For Loss Special Teams Tackles**

2 vs. Houston Texans, Oct 09, 2022

...1 more at 2.

Special Teams Fumble Recoveries 1 vs. Atlanta Falcons, Nov 28, 2021

2022 GAME-BY-GAME REGULAR-SEASON STATISTICS (JAGUARS)

| | | | | | | T | ACKL | ES | | | ΙN | TERC | EPTI | ONS | | | 0. F | UMB | } | | | ST | | | MIS | C | | |
|----------|---------------|------|----|---|---|-----|------|-----|-----|-----|----|------|------|------|----|----|------|-----|-----|----|---|----|----|----|-----|---|-----|--------|
| DATE | OPPONENT | P/S | TK | S | Α | SK | YDS | TFL | YDS | QBH | NO | YDS | LG | TD I | PD | FF | FR | TD | YDS | TK | S | Α | FF | FR | S | Α | W/L | SCORE |
| 09/11 | at Commanders | Р | 0 | 0 | 0 | 0.0 | 0.0 | 0 | 0 | 0 | 0 | 0 | 0 | 0 | 0 | 0 | 0 | 0 | 0 | 0 | 0 | 0 | 0 | 0 | 0 | 0 | L | 22-28 |
| 09/18 | Colts | Р | 0 | 0 | 0 | 0.0 | 0.0 | 0 | 0 | 0 | 0 | 0 | 0 | 0 | 0 | 0 | 0 | 0 | 0 | 0 | 0 | 0 | 0 | 0 | 0 | 0 | W | 24-0 |
| 09/25 | at Chargers | Р | 0 | 0 | 0 | 0.0 | 0.0 | 0 | 0 | 0 | 0 | 0 | 0 | 0 | 0 | 0 | 0 | 0 | 0 | 0 | 0 | 0 | 0 | 0 | 0 | 0 | W | 38-10 |
| 10/02 | at Eagles | Р | 0 | 0 | 0 | 0.0 | 0.0 | 0 | 0 | 0 | 0 | 0 | 0 | 0 | 0 | 0 | 0 | 0 | 0 | 1 | 0 | 1 | 0 | 0 | 0 | 0 | L | 21-29 |
| 10/09 | Texans | Р | 0 | 0 | 0 | 0.0 | 0.0 | 0 | 0 | 0 | 0 | 0 | 0 | 0 | 0 | 0 | 0 | 0 | 0 | 2 | 1 | 1 | 0 | 0 | 0 | 0 | L | 6-13 |
| 10/16 | at Colts | Р | 0 | 0 | 0 | 0.0 | 0.0 | 0 | 0 | 0 | 0 | 0 | 0 | 0 | 0 | 0 | 0 | 0 | 0 | 0 | 0 | 0 | 0 | 0 | 0 | 0 | L | 27-34 |
| 10/23 | Giants | Р | 0 | 0 | 0 | 0.0 | 0.0 | 0 | 0 | 0 | 0 | 0 | 0 | 0 | 0 | 0 | 0 | 0 | 0 | 1 | 0 | 1 | 0 | 0 | 0 | 0 | L | 17-23 |
| 10/30 | Broncos | Р | 0 | 0 | 0 | 0.0 | 0.0 | 0 | 0 | 0 | 0 | 0 | 0 | 0 | 0 | 0 | 0 | 0 | 0 | 1 | 1 | 0 | 0 | 0 | 0 | 0 | L | 17-21 |
| 11/06 | Raiders | Р | 0 | 0 | 0 | 0.0 | 0.0 | 0 | 0 | 0 | 0 | 0 | 0 | 0 | 0 | 0 | 0 | 0 | 0 | 0 | 0 | 0 | 0 | 0 | 0 | 0 | W | 27-20 |
| 11/13 | at Chiefs | Р | 1 | 1 | 0 | 0.0 | 0.0 | 0 | 0 | 0 | 0 | 0 | 0 | 0 | 0 | 0 | 0 | 0 | 0 | 0 | 0 | 0 | 0 | 0 | 0 | 0 | L | 17-27 |
| 11/27 | Ravens | Р | 1 | 1 | 0 | 0.0 | 0.0 | 0 | 0 | 0 | 0 | 0 | 0 | 0 | 0 | 0 | 0 | 0 | 0 | 0 | 0 | 0 | 0 | 0 | 0 | 0 | W | 28-27 |
| 12/04 | at Lions | Р | 1 | 1 | 0 | 0.0 | 0.0 | 0 | 0 | 0 | 0 | 0 | 0 | 0 | 0 | 0 | 0 | 0 | 0 | 2 | 2 | 0 | 0 | 0 | 0 | 0 | L | 14-40 |
| 12/11 | at Titans | Р | 0 | 0 | 0 | 0.0 | 0.0 | 0 | 0 | 0 | 0 | 0 | 0 | 0 | 0 | 0 | 0 | 0 | 0 | 1 | 1 | 0 | 0 | 0 | 0 | 0 | W | 36-22 |
| 12/18 | Cowboys | Р | 0 | 0 | 0 | 0.0 | 0.0 | 0 | 0 | 0 | 0 | 0 | 0 | 0 | 0 | 0 | 0 | 0 | 0 | 0 | 0 | 0 | 0 | 0 | 0 | 0 | W | 40-34+ |
| 12/22 | at Jets | Р | 0 | 0 | 0 | 0.0 | 0.0 | 0 | 0 | 0 | 0 | 0 | 0 | 0 | 0 | 0 | 0 | 0 | 0 | 0 | 0 | 0 | 0 | 0 | 0 | 0 | W | 19-3 |
| 01/01 | at Texans | Р | 0 | 0 | 0 | 0.0 | 0.0 | 0 | 0 | 0 | 0 | 0 | 0 | 0 | 0 | 0 | 0 | 0 | 0 | 1 | 1 | 0 | 0 | 0 | 0 | 0 | W | 31-3 |
| Saturda | | Р | 0 | 0 | 0 | 0.0 | 0.0 | 0 | 0 | 0 | 0 | 0 | 0 | 0 | 0 | 0 | 0 | 0 | 0 | 1 | 1 | 0 | 0 | 0 | 0 | 0 | W | 20-16 |
| , Jan. 7 | | | | | | | | | | | | | | | | | | | | | | | | | | | | |
| 8:15 p.m | | 4 | | | | | | | | | | | | | | | | | | | | | | | | | | |
| 2022 TO | TALS | 17-0 | 3 | 3 | 0 | 0.0 | 0.0 | 0 | 0 | 0 | 0 | 0 | 0 | 0 | 0 | 0 | 0 | 0 | 0 | 10 | 7 | 3 | 0 | 0 | 0 | 0 | 9-8 | |

^{+ -} Overtime

| | | | | | | · OAN | | OANE | | | ULNU | | | | | | | | | | | | | | | | |
|---------|-------------|------|----|----|-------|-------|-----|------|-----|----|------|------|------|----|----|-------|-----|-----|----|---|----|----|----|-----|---|-------|-------|
| | | | | | T | ACKLE | S | | | IN | TERC | ΕPΤ | IONS | | | O. Fl | JMB | | | | ŝΤ | | | MIS | C | | |
| DATE | OPPONENT | P/S | TK | S | A SK | YDS | TFL | YDS | QBH | NO | YDS | LG | TD | PD | FF | FR | TD | YDS | TK | S | Α | FF | FR | S | Α | W/L/T | SCORE |
| 09/12 | at Texans | Р | 1 | 0 | 1 0.0 | 0.0 | 0 | 0 | 0 | 0 | 0 | 0 | 0 | 0 | 0 | 0 | 0 | 0 | 1 | 0 | 1 | 0 | 0 | 0 | 0 | L | 21-37 |
| 09/19 | Broncos | Р | 4 | 2 | 2 0.0 | 0.0 | 0 | 0 | 0 | 0 | 0 | 0 | 0 | 0 | 0 | 0 | 0 | 0 | 0 | 0 | 0 | 0 | 0 | 0 | 0 | L | 13-23 |
| 09/26 | Cardinals | Р | 4 | 1 | 3 0.0 | 0.0 | 0 | 0 | 0 | 0 | 0 | 0 | 0 | 0 | 0 | 0 | 0 | 0 | 0 | 0 | 0 | 0 | 0 | 0 | 0 | L | 19-31 |
| 09/30 | at Bengals | Р | 0 | 0 | 0.0 | 0.0 | 0 | 0 | 0 | 0 | 0 | 0 | 0 | 0 | 0 | 0 | 0 | 0 | 0 | 0 | 0 | 0 | 0 | 0 | 0 | L | 21-24 |
| 10/10 | Titans | S | 2 | 2 | 0.0 | 0.0 | 0 | 0 | 0 | 0 | 0 | 0 | 0 | 0 | 0 | 0 | 0 | 0 | 0 | 0 | 0 | 0 | 0 | 0 | 0 | L | 19-37 |
| 10/17 | Dolphins | Р | 0 | 0 | 0.0 | 0.0 | 0 | 0 | 0 | 0 | 0 | 0 | 0 | 0 | 0 | 0 | 0 | 0 | 1 | 0 | 1 | 0 | 0 | 0 | 0 | W | 23-20 |
| 10/31 | at Seahawks | | | | | | | | | | IN | IACT | ΠVΕ | | | | | | | | | | | | | L | 7-31 |
| 11/07 | Bills | Р | 0 | 0 | 0.0 | 0.0 | 0 | 0 | 0 | 0 | 0 | 0 | 0 | 0 | 0 | 0 | 0 | 0 | 0 | 0 | 0 | 0 | 0 | 0 | 0 | W | 9-6 |
| 11/14 | at Colts | Р | 0 | 0 | 0.0 | 0.0 | 0 | 0 | 0 | 0 | 0 | 0 | 0 | 0 | 0 | 0 | 0 | 0 | 0 | 0 | 0 | 0 | 0 | 0 | 0 | L | 17-23 |
| 11/21 | 49ers | Р | 0 | 0 | 0.0 | 0.0 | 0 | 0 | 0 | 0 | 0 | 0 | 0 | 0 | 0 | 0 | 0 | 0 | 0 | 0 | 0 | 0 | 0 | 0 | 0 | L | 10-30 |
| 11/28 | Falcons | Р | 0 | 0 | 0.0 | 0.0 | 0 | 0 | 0 | 0 | 0 | 0 | 0 | 0 | 0 | 0 | 0 | 0 | 0 | 0 | 0 | 0 | 1 | 0 | 0 | L | 14-21 |
| 12/05 | at Rams | Р | 2 | 2 | 0.0 | 0.0 | 0 | 0 | 0 | 0 | 0 | 0 | 0 | 0 | 0 | 0 | 0 | 0 | 1 | 1 | 0 | 0 | 0 | 0 | 0 | L | 7-37 |
| 12/12 | at Titans | Р | 0 | 0 | 0.0 | 0.0 | 0 | 0 | 0 | 0 | 0 | 0 | 0 | 0 | 0 | 0 | 0 | 0 | 1 | 1 | 0 | 0 | 0 | 0 | 0 | L | 0-20 |
| 12/19 | Texans | Р | 0 | 0 | 0.0 | 0.0 | 0 | 0 | 0 | 0 | 0 | 0 | 0 | 0 | 0 | 0 | 0 | 0 | 0 | 0 | 0 | 0 | 0 | 0 | 0 | L | 16-30 |
| 12/26 | at Jets | Р | 0 | 0 | 0.0 | 0.0 | 0 | 0 | 0 | 0 | 0 | 0 | 0 | 0 | 0 | 0 | 0 | 0 | 2 | 1 | 1 | 0 | 0 | 0 | 0 | L | 21-26 |
| 01/02 | at Patriots | S | 9 | 6 | 3 0.0 | 0.0 | 0 | 0 | 0 | 0 | 0 | 0 | 0 | 2 | 0 | 0 | 0 | 0 | 0 | 0 | 0 | 0 | 0 | 0 | 0 | L | 10-50 |
| 01/09 | Colts | Р | 0 | 0 | 0.0 | 0.0 | 0 | 0 | 0 | 0 | 0 | 0 | 0 | 0 | 0 | 0 | 0 | 0 | 1 | 1 | 0 | 0 | 0 | 0 | 0 | W | 26-11 |
| 2021 TO | OTALS | 16-2 | 22 | 13 | 9 0.0 | 0.0 | 0 | 0 | 0 | 0 | 0 | 0 | 0 | 2 | 0 | 0 | 0 | 0 | 7 | 4 | 3 | 0 | 1 | 0 | 0 | 3-14 | |



SNOOP CONNER 24

POSITION: RUNNING BACK HT: 5-10 | WT: 222 | DOB: 8-1-2000 **COLLEGE: MISSISSIPPI** HOMETOWN: HATTIESBURG, MISS. ACQ: D5-'22 EXP: R



KEY TRANSACTIONS

• Originally drafted by Jacksonville in the fifth round (154th overall) in the 2022 draft

2022 (Jaguars)

- 1/7 vs. TEN: Saw action at running back
- 1/1 at HOU: Saw action at running back and rushed for 17 yards on 5 attempts... Scored his first career touchdown on a 3-yard rush 12/22 at NYJ: Saw action at running back and rushed for 5 yards on two attempts 12/18 vs. DAL: Saw action at running back and rushed for 3 yards on one attempt

- 12/11 at TEN: Did not play
- 12/4 at DET: Saw action at running back and rushed for 6 yards on one attempt
- 11/27 vs. BAL: Saw action at running back and rushed for 11 yards on three attempts
- 11/13 at K.C.: Did not play 11/6 vs. L.V.: Saw action at running back
- 10/30 vs. DEN: Saw action at running back
- 10/23 vs. NYG: Inactive
- 10/16 at IND: Inactive
- 10/9 vs. HOU: Inactive
- 10/2 at PHI: Inactive
- 9/25 at LAC: Inactive
- 9/18 vs. IND: Inactive
- 9/11 at WAS: Inactive

- Finished his junior season with 647 rushing yards on 130 attempts... Ranked third in the SEC and No. 24 nationally with 13 rushing touchdowns... His 13 rushing TDs rank fifth all-time by a Rebel during a single season... Also hauled in 14 catches for 82 yards during the 2021 campaign
- Appeared in all 10 games during his sophomore campaign, including one start at running back... Finished third on the team with 93 carries
- Played in 12 games as a true freshman... Carried the ball 81 times for 512 yards and five touchdowns... Averaged 6.3 yards per carry with a long of 84 yards

PERSONAL

- Son of JD Conner and Michelle Cole
 Full name is Jarod Devon Conner
- Integrated marketing communications major
- Has a french bulldog named Cali and a pocket bully named Chino

| | | | SNOO | P CONNER'S | S NFL REGUL | AR SEASON I | RUSHING/R | ECEIVING | STATISTICS | | | | |
|--------|---------|----|------|------------|-------------|-------------|-----------|----------|------------|------|--------|----|----|
| | | | | | RU: | SHING | | | | REC | EIVING | | |
| DATE | TEAM | GP | GS | NO. | YDS. | AVG. | LG | TD | NO. | YDS. | AVG. | LG | TD |
| 2022 | Jaguars | 8 | 0 | 12 | 42 | 3.5 | 8 | 1 | 0 | 0 | 0.0 | 0 | 0 |
| NFL TO | TALS | 8 | 0 | 12 | 42 | 3.5 | 8 | 1 | 0 | 0 | 0.0 | 0 | 0 |

| | | | SNOOP | CONNER'S N | FL REGULAF | R SEASON I | RETURN STA | TISTICS | | | | |
|--------|---------|------|---------|------------|------------|------------|------------|---------|------------------|------|----|----|
| | | | KICKOFF | RETURNS | | | | | PUNT RETU | RNS | | |
| DATE | TEAM | RET. | YDS. | AVG. | LG | TD | NO. | FC | YDS. | AVG. | LG | TD |
| 2022 | Jaguars | 0 | 0 | 0.0 | 0 | 0 | 0 | 0 | 0 | 0.0 | 0 | 0 |
| NFL TO | TALS | 0 | 0 | 0.0 | 0 | 0 | 0 | 0 | 0 | 0.0 | 0 | 0 |

SINGLE-GAME HIGHS: RUSHING/RECEIVING

Rush Attempts 5 at Houston Texans, Jan 01, 2023

3 vs. Baltimore Ravens, Nov 27, 2022

17 at Houston Texans, Jan 01, 2023 11 vs. Baltimore Ravens, Nov 27, 2022

Longest Runs 8 at Houston Texans, Jan 01, 2023 6 at Detroit Lions, Dec 04, 2022

All-Purpose Yards 17 at Houston Texans, Jan 01, 2023 11 vs. Baltimore Ravens, Nov 27, 2022 Most TDs

1 at Houston Texans, Jan 01, 2023



Rushing Yards

| | | | | RUS | HING | | | | REC | EIVING | | | | |
|----------|---------------|-----|-----|------|------|---------|-----------|-----------|------|--------|----|----|-----|--------|
| DATE | OPPONENT | P/S | NO. | YDS. | AVG. | LG | TD | NO. | YDS. | AVG. | LG | TD | W/L | SCORE |
| 09/11 | at Commanders | | | | | | INACTIV | Æ | | | | | L | 22-28 |
| 09/18 | Colts | | | | | | INACTIV | Æ | | | | | W | 24-0 |
| 09/25 | at Chargers | | | | | | INACTIV | Æ | | | | | W | 38-10 |
| 10/02 | at Eagles | | | | | | INACTIV | Æ | | | | | L | 21-29 |
| 10/09 | Texans | | | | | | INACTIV | Æ | | | | | L | 6-13 |
| 10/16 | at Colts | | | | | | INACTIV | Æ | | | | | L | 27-34 |
| 10/23 | Giants | | | | | | INACTIV | Æ | | | | | L | 17-23 |
| 10/30 | Broncos | Р | 0 | 0 | 0.0 | 0 | 0 | 0 | 0 | 0.0 | 0 | 0 | L | 17-21 |
| 11/06 | Raiders | Р | 0 | 0 | 0.0 | 0 | 0 | 0 | 0 | 0.0 | 0 | 0 | W | 27-20 |
| 11/13 | at Chiefs | | | | | DID NOT | ΓPLAY (NC | ON-INJURY |) | | | | L | 17-27 |
| 11/27 | Ravens | Р | 3 | 11 | 3.7 | 5 | 0 | 0 | 0 | 0.0 | 0 | 0 | W | 28-27 |
| 12/04 | at Lions | Р | 1 | 6 | 6.0 | 6 | 0 | 0 | 0 | 0.0 | 0 | 0 | L | 14-40 |
| 12/11 | at Titans | | | | | DID NOT | ΓPLAY (NO | ON-INJURY |) | | | | W | 36-22 |
| 12/18 | Cowboys | Р | 1 | 3 | 3.0 | 3 | 0 | 0 | 0 | 0.0 | 0 | 0 | W | 40-34+ |
| 12/22 | at Jets | Р | 2 | 5 | 2.5 | 3 | 0 | 0 | 0 | 0.0 | 0 | 0 | W | 19-3 |
| 01/01 | at Texans | Р | 5 | 17 | 3.4 | 8 | 1 | 0 | 0 | 0.0 | 0 | 0 | W | 31-3 |
| Saturda | y Titans | Р | 0 | 0 | 0.0 | 0 | 0 | 0 | 0 | 0.0 | 0 | 0 | W | 20-16 |
| , Jan. 7 | | | | | | | | | | | | | | |
| 8:15 p.m | | | 4.0 | | | | | | | | | | | |
| 2022 TO | DIALS | 8-0 | 12 | 42 | 3.5 | 8 | 1 | 0 | 0 | 0.0 | 0 | 0 | 9-8 | |

^{+ -} Overtime



LOGAN COOKE 9

POSITION: PUNTER HT: 6-5 WT: 230 DOB: 7-28-1995 **COLLEGE: MISSISSIPPI STATE** HOMETOWN: DARBUN, MISS. ACQ: D7B-'18



@LoganCooke2



@logancooke9



KEY TRANSACTIONS

• Originally drafted by Jacksonville in the seventh round (147th overall) of the 2018 draft

EXP: 5th YEAR

 Since net punting average began being tracked in 1976, Cooke's career 43.2 net punting average is the highest in NFL history (min. 250 punts).

2022 (Jaguars)

Was voted a captain for the 2022 season

- 1/7 vs. TEN: Punted four times for 204 yards with a long of 56... All four punts were downed inside the 20 with two punts downed inside
- 1/1 at HOU: Punted five times for 217 yards with a long of 57... Four punts were downed inside the 20... One punt was downed at the one

1/1 at H0U: Punted five times for 217 yards with a long of 57... Four punts were downed inside the 20... One punt was downed at the one yard line by CB Chris Claybrooks
12/22 at NYJ: Punted twice for 64 yards... Both punts were downed inside the 20
12/18 vs. DAL: Punted three times for 160 yards with a long of 61
12/11 at TEN: Punted three times for 133 yards with a long of 49... One punt was downed inside the 20
12/4 at DET: Punted three times for 137 yards with a long of 54... One punt was downed inside the 20
11/27 vs. BAL: Punted three times for 206 yards with a long of 70 yards, a season high. This is his second-longest career punt... One punt was downed inside the 20... Recorded a career high gross punting average (68.7) and net punting average (55.3)
11/13 at K.C.: Punted six times for 281 yards with a long of 63 yards... Two punts were downed inside the 20 including one punt inside the

11/13 at K.C.: Punted six times for 281 yards with a long or 63 yards... I wo punts were downed inside the 20 including one pant 10-yard line
11/6 vs. L.V.: Punted three times for 163 yards with a long of 60 yards
10/30 vs. DEN: Punted six times for a total of 287 yards with a long of 63 yards... Four punts were downed inside the 20
10/23 vs. NYG: Punted twice for 106 yards with a long of 57 yards
10/16 at IND: Punted three times for a total of 151 yards with a long of 61 yards... One punt was downed inside the 20
10/9 vs. HOU: Punted three times for a total of 159 yards with a long of 62 yards... One punt was downed inside the 20
10/2 at PHI: Punted three times for 160 yards with a long of 61 yards... Cooke's net average of 52.7 was the best in the NFL in Week 4
9/25 at LAC: Punted one time for 56 yards... His lone punt was downed inside the 20
9/18 vs. IND: Punted for 228 yards on five punts, the longest being 55 yards, with one punt downed inside the 20
9/11 at WAS: Punted three times for 150 yards with the longest being 61 yards, with one punt downed inside the 20

2021 (Jaguars)

- Handled the punting duties in 15 games and punted 64 times for a net average of 43.6 and a gross average of 47.3... He also placed 28
- punts inside the 20
 12/5 at LAR: Punted five times for 247 yards placing all five of his punts inside the 20... Cooke's net average of 49.4 was the third-highest in a single game in his career... Had a 68-yard punt downed on the 1-yard line

 • 11/28 vs. ATL: Punted three times for 130 yards, placing two of his three punts inside the 20... Cooke became the fourth punter in

franchise history to down at least 100 punts inside the 20
• 9/12 at HOU: Punted six times for 297 yards... Cooke's net punting average of 46.7 was the best among all punters in the NFL in Week 1

2020 (Jaguars)

Handled the team's punting duties in 14 games, punting 56 times for a gross punting average of 47.7, the second-highest season average
in franchise history... His 43.4 net punting average was the third-highest in the AFC and is also the second-highest season average in

• 9/24 vs. MIA: Punted three times for 157 yards, including a 63-yard punt
• 10/11 at HOU: Punted three times for 143 yards (44.7 net avg.) which were all downed inside the 20
• 11/22 vs. PIT: Punted six times for 324 yards (54.0 gross avg. and 47.5 net avg.) and placed one punt inside the 20... Had a season-long

2019 (Jaguars)

Finished the season with career-highs in gross punting average (46.8) and net punting average (44.5)... His 44.5 net punting average led all NFL punters (min. 10 punts) and set a new franchise record... Completed two passes for 16 yards
12/15 at OAK: Punted five times for 248 yards (49.6 gross avg.), including two punts inside the 20 and a season-long punt of 66 yards
12/22 at ATL: Punted five times for 254 yards (50.8 gross avg.), including one downed inside the 20... Completed one pass for 7 yards to S

Cody Davis on a fake punt that resulted in a first down in the second quarter

2018 (Jaguars)

• Downed 37 punts inside the 20, a franchise record and the third-most in the NFL... Punted 86 times, placing 43.0 percent of his punts inside the 20, the highest mark by a rookie in franchise history

COLLEGE

- Appeared in 45 career games serving as the primary punter his last three years and the primary kickoff specialist as a senior and
- Averaged 41.7 yards per punt during his career, which ranked seventh in school history
 Thirty Five of his 150 punts traveled more than 50 yards, and 60 were pinned inside the 20

PERSONAL



- Married the former Mary Menger Jones in February 2020, the couple has one son named Cooper born in 2021
 Attended Columbia (Miss.) Academy
 All-state punter tallied 24 punts for an average of 44.2 yards in his senior season, while also seeing action at wide receiver and defensive
- Avid hunter and fisherman, who also owns an outdoorsman company that specializes in turkey calls
 Involved with the Catch-A-Dream Foundation, which takes children with life-threatening illnesses on hunting and fishing adventures of a
- After he and wife learned of the limitations Kenyans have to clean water, they partnered with Zoe Ministries in the summer of 2021 to help fund the drilling of a water well in a remote village on the Kenya-Uganda border

| | | | | LOGAN CO | IOKE'S NFL I | REGULAR SE | ASON PUNT | ING STATISTIC | S | | | | |
|--------|---------|----|-----|----------|--------------|--------------|-----------|---------------|------|----|------|----|----|
| DATE | TEAM | GP | NO. | YDS. | AVG. | OPP. RET. | YDS. | NET YDS. | AVG. | ТВ | IN20 | LG | вк |
| 2018 | Jaguars | 16 | 86 | 3,872 | 45.0 | 36 | 184 | 3,548 | 41.3 | 7 | 37 | 72 | 0 |
| 2019 | Jaguars | 16 | 75 | 3,507 | 46.8 | 24 | 127 | 3,340 | 44.5 | 2 | 25 | 66 | 0 |
| 2020 | Jaguars | 14 | 56 | 2,669 | 47.7 | 21 | 148 | 2,421 | 43.2 | 5 | 19 | 67 | 0 |
| 2021 | Jaguars | 15 | 64 | 3,026 | 47.3 | 21 | 173 | 2,833 | 43.6 | 1 | 28 | 68 | 1 |
| 2022 | Jaguars | 17 | 58 | 2,862 | 49.3 | 29 | 203 | 2,539 | 43.8 | 6 | 24 | 70 | 0 |
| NFL TO | TALS | 78 | 339 | 15,936 | 47.0 | 131 | 835 | 14,681 | 43.2 | 21 | 133 | 72 | 1 |

SINGLE-GAME HIGHS: PUNTER

| Punts | 9 at Houston Texans, Dec 30, 2018 9 vs. Pittsburgh Steelers, Nov 18, 2018 | Inside the 20 | 5 at Los Angeles Rams, Dec 05, 2021 5 at Indianapolis Colts, Nov 14, 2021 |
|----------------------------|--|-----------------------|---|
| Gross Punting Yards | 449 at Houston Texans, Dec 30, 2018 | Pass Attempts | 1 at Atlanta Falcons, Dec 22, 2019 |
| Gross Punting Avg | 415 vs. Pittsburgh Steelers, Nov 18, 2018 68.7 vs. Baltimore Ravens, Nov 27, 2022 | | 1 vs. Los Angeles Chargers, Dec 08, 20191 more at 1. |
| No. B No. 1 | 56.8 vs. Denver Broncos, Sep 19, 2021 | Pass Completions | 1 at Atlanta Falcons, Dec 22, 2019 |
| Net Punting Yards | 393 at Houston Texans, Dec 30, 2018 342 vs. Pittsburgh Steelers, Nov 18, 2018 | | 1 vs. Los Angeles Chargers, Dec 08, 20191 more at 1. |
| Net Punting Avg | 55.3 vs. Baltimore Ravens, Nov 27, 2022 52.7 at Philadelphia Eagles, Oct 02, 2022 | Yards Passing | 9 vs. Los Angeles Chargers, Dec 08, 2019 7 at Atlanta Falcons, Dec 22, 2019 |
| Longest Punts | 72 vs. Washington Redskins, Dec 16, 2018 70 vs. Baltimore Ravens, Nov 27, 2022 | Special Teams Tackles | 1 vs. Houston Texans, Dec 19, 2021 1 vs. Arizona Cardinals, Sep 26, 2021 1 more at 1. |

| | | | | | | OPP. | | NET | | | | | | | |
|---------------------------------|---------------|----|-----|-------|------|------|------|-------|------|----|------|----|----|-----|--------|
| DATE | OPPONENT | | NO. | YDS. | AVG. | RET. | YDS. | YDS. | AVG | TB | IN20 | LG | BK | W/L | SCORE |
| 09/11 | at Commanders | Р | 3 | 150 | 50.0 | 2 | 22 | 128 | 42.7 | 0 | 1 | 61 | 0 | L | 22-28 |
| 09/18 | Colts | Р | 5 | 228 | 45.6 | 3 | 19 | 189 | 37.8 | 1 | 1 | 55 | 0 | W | 24-0 |
| 09/25 | at Chargers | Р | 1 | 56 | 56.0 | 1 | 6 | 50 | 50.0 | 0 | 1 | 56 | 0 | W | 38-10 |
| 10/02 | at Eagles | Р | 3 | 160 | 53.3 | 1 | 2 | 158 | 52.7 | 0 | 0 | 61 | 0 | L | 21-29 |
| 10/09 | Texans | Р | 3 | 159 | 53.0 | 2 | 13 | 146 | 48.7 | 0 | 1 | 62 | 0 | L | 6-13 |
| 10/16 | at Colts | Р | 3 | 151 | 50.3 | 2 | 19 | 132 | 44.0 | 0 | 1 | 61 | 0 | L | 27-34 |
| 10/23 | Giants | Р | 2 | 106 | 53.0 | 1 | 2 | 104 | 52.0 | 0 | 0 | 57 | 0 | L | 17-23 |
| 10/30 | Broncos | Р | 6 | 287 | 47.8 | 4 | 22 | 245 | 40.8 | 1 | 4 | 63 | 0 | L | 17-21 |
| 11/06 | Raiders | Р | 3 | 163 | 54.3 | 3 | 29 | 134 | 44.7 | 0 | 0 | 60 | 0 | W | 27-20 |
| 11/13 | at Chiefs | Р | 6 | 281 | 46.8 | 2 | 11 | 230 | 38.3 | 2 | 2 | 63 | 0 | L | 17-27 |
| 11/27 | Ravens | Р | 3 | 206 | 68.7 | 0 | 0 | 166 | 55.3 | 2 | 1 | 70 | 0 | W | 28-27 |
| 12/04 | at Lions | Р | 3 | 137 | 45.7 | 2 | 20 | 117 | 39.0 | 0 | 1 | 54 | 0 | L | 14-40 |
| 12/11 | at Titans | Р | 3 | 133 | 44.3 | 3 | 4 | 129 | 43.0 | 0 | 1 | 49 | 0 | W | 36-22 |
| 12/18 | Cowboys | Р | 3 | 160 | 53.3 | 1 | 16 | 144 | 48.0 | 0 | 0 | 61 | 0 | W | 40-34+ |
| 12/22 | at Jets | Р | 2 | 64 | 32.0 | 0 | 0 | 64 | 32.0 | 0 | 2 | 38 | 0 | W | 19-3 |
| 01/01 | at Texans | Р | 5 | 217 | 43.4 | 1 | 16 | 201 | 40.2 | 0 | 4 | 57 | 0 | W | 31-3 |
| Saturda , Jan. 7 8:15 p.m | ĺ | Р | 4 | 204 | 51.0 | 1 | 2 | 202 | 50.5 | 0 | 4 | 56 | 0 | W | 20-16 |
| 2022 TO | TALS | 17 | 58 | 2,862 | 49.3 | 29 | 203 | 2,539 | 43.8 | 6 | 24 | 70 | 0 | 9-8 | |

^{+ -} Overtime

| | | | | | | OPP. | | NET | | | | | | | |
|---------|-------------|----|-----|-------|------|------|-----------|---------|------|----|------|----|----|------|-------|
| DATE | OPPONENT | | NO. | YDS. | AVG. | RET. | YDS. | YDS. | AVG | TB | IN20 | LG | BK | W/L | SCORE |
| 09/12 | at Texans | Р | 6 | 297 | 49.5 | 3 | 17 | 280 | 46.7 | 0 | 1 | 58 | 0 | L | 21-37 |
| 09/19 | Broncos | Р | 4 | 227 | 56.8 | 2 | 29 | 198 | 49.5 | 0 | 1 | 64 | 0 | L | 13-23 |
| 09/26 | Cardinals | Р | 6 | 289 | 48.2 | 2 | 27 | 262 | 43.7 | 0 | 3 | 56 | 0 | L | 19-31 |
| 09/30 | at Bengals | Р | 4 | 183 | 45.8 | 2 | 9 | 174 | 43.5 | 0 | 3 | 57 | 0 | L | 21-24 |
| 10/10 | Titans | Р | 2 | 80 | 40.0 | 0 | 0 | 80 | 40.0 | 0 | 0 | 42 | 0 | L | 19-37 |
| 10/17 | Dolphins | Р | 4 | 152 | 38.0 | 0 | 0 | 152 | 38.0 | 0 | 1 | 45 | 0 | W | 23-20 |
| 10/31 | at Seahawks | Р | 4 | 195 | 48.8 | 1 | 20 | 155 | 38.8 | 1 | 0 | 54 | 0 | L | 7-31 |
| 11/07 | Bills | Р | 4 | 180 | 45.0 | 1 | 0 | 180 | 45.0 | 0 | 1 | 53 | 0 | W | 9-6 |
| 11/14 | at Colts | Р | 7 | 332 | 47.4 | 1 | 11 | 321 | 40.1 | 0 | 5 | 59 | 1 | L | 17-23 |
| 11/21 | 49ers | Р | 4 | 193 | 48.3 | 1 | 1 | 192 | 48.0 | 0 | 2 | 52 | 0 | L | 10-30 |
| 11/28 | Falcons | Р | 3 | 130 | 43.3 | 1 | 3 | 127 | 42.3 | 0 | 2 | 44 | 0 | L | 14-21 |
| 12/05 | at Rams | Р | 5 | 247 | 49.4 | 0 | 0 | 247 | 49.4 | 0 | 5 | 68 | 0 | L | 7-37 |
| 12/12 | at Titans | Р | 5 | 225 | 45.0 | 3 | 13 | 212 | 42.4 | 0 | 3 | 54 | 0 | L | 0-20 |
| 12/19 | Texans | Р | 5 | 237 | 47.4 | 3 | 31 | 206 | 41.2 | 0 | 1 | 54 | 0 | L | 16-30 |
| 12/26 | at Jets | Р | 1 | 59 | 59.0 | 1 | 12 | 47 | 47.0 | 0 | 0 | 59 | 0 | L | 21-26 |
| 01/02 | at Patriots | | | | | | INJURED I | RESERVE | | | | | | L | 10-50 |
| 01/09 | Colts | | | | | | INJURED I | RESERVE | | | | | | W | 26-11 |
| 2021 TO | OTALS | 15 | 64 | 3,026 | 47.3 | 21 | 173 | 2,833 | 43.6 | 1 | 28 | 68 | 1 | 3-14 | |



DE'SHAAN DIXON 47

POSITION: OUTSIDE LINEBACKER HT: 6-4 WT: 247 DOB: 12-16-1998 **COLLEGE: NORFOLK STATE** HOMETOWN: CHESAPEAKE, VA.

ACQ: FA-'22 EXP: R



@thenames18



@deshaan_dixon



Originally signed by Jacksonville as a rookie free agent on 5/2/22

2022 (Jaguars)

- 1/7 vs. TEN: Inactive
- 1/1 at HOU: Inactive
- 12/22 at NYJ: Inactive 12/18 vs. DAL: Inactive
- 12/11 at TEN: Inactive
- 12/4 at DET: Inactive
- 11/27 vs. BAL: Inactive
- 11/13 at K.C.: Inactive 11/6 vs. L.V.: Inactive

- 10/30 vs. DEN: Saw action on special teams 10/23 vs. NYG: Saw action on defense and recorded one tackle and saw action on special teams
- 10/16 at IND: Inactive
- 10/9 vs. HOU: Inactive
- 10/2 at PHI: Saw action on defense in his regular season NFL debut
- 9/25 at LAC: Inactive
- 9/18 vs. IND: Inactive
- 9/11 at WAS: Inactive

- Saw action in eight games as a freshman in 2017... Registered eight tackles, one sack, two pass breakups and a fumble recovery
 Played in all 11 games in his second season with four starts.... Totaled 31 tackles, one for loss, with one pass deflection and three
- quarterback hurries on the year

 Became an All-MEAC third-team selection in his junior season... Led all Spartan defensive linemen with 61 total tackles ... Also posted seven tackles for loss, including 4.5 sacks and a team-leading seven quarterback hurries... Broke up three passes and recovered one
- Appeared in 11 games in 2021 and tallied a career-high 9.0 sacks... Also added 54 total tackles and one forced fumble

PERSONAL


- Majored in sociology
 Finished his senior year of high school with 52 tackles, 18 tackles for loss, nine sacks and 23 quarterback hurries
- Has three dogs named Jackson, Dixon, and Lofton

| | | | | DE | SHA | AN | DIXO | N'S N | FL RE | GULAF | R SEAS | ON D | EFENS | IVE S | TAT | ISTIC | S | | | | | | | | | | |
|--------|---------|----|----|----|-----|----|------|-------|-------|-------|--------|------|-------|-------|-----|-------|----|------|-----|-----|----|---|----|---|----|-----|----|
| | | | | | | | T/ | ACKLE | S | | | | NTERC | EPTI | ONS | ; | | 0. F | UME | 3 | | | ST | | | MIS | SC |
| DATE | TEAM | GP | GS | TK | S | Α | TFL | YDS | SK | YDS | QBH | NO | YDS | LG | TD | PD | FF | FR | TD | YDS | TK | S | A | 井 | FR | S | Α |
| 2022 | Jaguars | 3 | 0 | 1 | 0 | 1 | 0 | 0 | 0.0 | 0.0 | 0 | 0 | 0 | 0 | 0 | 0 | 0 | 0 | 0 | 0 | 0 | 0 | 0 | 0 | 0 | 0 | 0 |
| NFL TO | TALS | 3 | 0 | 1 | 0 | 1 | 0 | 0 | 0.0 | 0.0 | 0 | 0 | 0 | 0 | 0 | 0 | 0 | 0 | 0 | 0 | 0 | 0 | 0 | 0 | 0 | 0 | 0 |



| | | | | | T | ACKL | ES | | | IN | TERCEPT | ONS | | (|). FU | ΜВ | | | 9 | T | | | MIS | С | | |
|-----------------------------|---------------|-----|----|---|------|------|-----|-----|-----|----|---------|------|---|------|-------|-----|-----|----|----|-----|------|----|-----|---|-----|--------|
| DATE | OPPONENT | P/S | TK | S | A SK | YDS | TFL | YDS | QBH | NO | YDS LG | TD F | D | FF I | FR 1 | D ' | YDS | TK | S. | A I | FF I | FR | S | A | W/L | SCORE |
| 09/11 | at Commanders | | | | | | | | | | INAC | TIVE | | | | | | | | | | | | | L | 22-28 |
| 09/18 | Colts | | | | | | | | | | INAC | TIVE | | | | | | | | | | | | | W | 24-0 |
| 09/25 | at Chargers | | | | | | | | | | INAC | TIVE | | | | | | | | | | | | | W | 38-10 |
| 10/02 | at Eagles | Р | 0 | 0 | 0.0 | 0.0 | 0 | 0 | 0 | 0 | 0 0 | 0 | 0 | 0 | 0 | 0 | 0 | 0 | 0 | 0 | 0 | 0 | 0 | 0 | L | 21-29 |
| 10/09 | Texans | | | | | | | | | | INAC | TIVE | | | | | | | | | | | | | L | 6-13 |
| 10/16 | at Colts | | | | | | | | | | INAC | TIVE | | | | | | | | | | | | | L | 27-34 |
| 10/23 | Giants | Р | 1 | 0 | 0.0 | 0.0 | 0 | 0 | 0 | 0 | 0 0 | 0 | 0 | 0 | 0 | 0 | 0 | 0 | 0 | 0 | 0 | 0 | 0 | 0 | L | 17-23 |
| 10/30 | Broncos | Р | 0 | 0 | 0.0 | 0.0 | 0 | 0 | 0 | 0 | 0 0 | 0 | 0 | 0 | 0 | 0 | 0 | 0 | 0 | 0 | 0 | 0 | 0 | 0 | L | 17-21 |
| 11/06 | Raiders | | | | | | | | | | INAC | TIVE | | | | | | | | | | | | | W | 27-20 |
| 11/13 | at Chiefs | | | | | | | | | | INAC | TIVE | | | | | | | | | | | | | L | 17-27 |
| 11/27 | Ravens | | | | | | | | | | INAC | TIVE | | | | | | | | | | | | | W | 28-27 |
| 12/04 | at Lions | | | | | | | | | | INAC | TIVE | | | | | | | | | | | | | L | 14-40 |
| 12/11 | at Titans | | | | | | | | | | INAC | TIVE | | | | | | | | | | | | | W | 36-22 |
| 12/18 | Cowboys | | | | | | | | | | INAC | TIVE | | | | | | | | | | | | | W | 40-34+ |
| 12/22 | at Jets | | | | | | | | | | INAC | TIVE | | | | | | | | | | | | | W | 19-3 |
| 01/01 | at Texans | | | | | | | | | | INAC | TIVE | | | | | | | | | | | | | W | 31-3 |
| Saturday , Jan. 7 I | • | | | | | | | | | | INAC | TIVE | | | | | | | | | | | | | W | 20-16 |
| 8:15 p.m 2022 T 0 | | 3-0 | 1 | 0 | 0.0 | 0.0 | 0 | 0 | 0 | 0 | 0 0 | 0 | 0 | 0 | 0 | 0 | 0 | 0 | 0 | 0 | 0 | 0 | 0 | 0 | 9-8 | |

^{+ -} Overtime



EVAN ENGRAM 17

POSITION: TIGHT END HT: 6-3 WT: 240 DOB: 9-2-1994 **COLLEGE: OLE MISS** HOMETOWN: POWDER SPRINGS, GA. ACQ: UFA (NYG)-'22



@eazyengram



@eazyengram



KEY TRANSACTIONS

Originally drafted by the New York Giants in the first round (23rd overall) in the 2017 draft
 Signed by Jacksonville as an unrestricted free agent on 3/16/22

EXP: 6th YEAR

PRO

2022 (Jaguars)

- 1/7 vs. TEN: Started at tight end and caught four passes for 27 yards
 1/1 at HOU: Started at tight end and caught one pass for 16 yards and rushed for 13 yards on one attempt... Set a new single-season franchise record for receiving yards by a tight end, surpassing TE Kyle Brady's 729 yards in 2000
 12/22 at NYJ: Started at tight end and caught seven passes for 113 yards... Broke Jaguars single-season record for receptions by a tight

- 12/18 vs. DAL: Started at tight end and caught eight passes for 62 yards
 12/11 at TEN: Started at tight end and caught 11 passes for a career high 162 yards and 2 touchdowns... Set a career high in receiving yards in a game... First multi-TD game of his career
- 12/4 at DET: Started at tight end and caught five passes for 30 yards and one touchdown
- 11/27 vs. BAL: Started at tight end and caught one pass for four yards

- 11/13 at K.C.: Saw action at tight end and caught three passes for 14 yards
 11/6 vs. L.V.: Saw action at tight end and caught one pass for 8 yards
 10/30 vs. DEN: Started at tight end and caught four passes for a team-high 55 yards and one touchdown marking his first touchdown as a
- 10/23 vs. NYG: Started at tight end and caught four passes for 67 yards 10/16 at IND: Started at tight end and surpassed 3,000 receiving yards for his career, catching five passes for 40 yards 10/9 vs. HOU: Was named the Jaguars honorary sixth captain... Started at tight end and caught six passes for 69 yards
- 10/2 at PHI: Recorded one reception for 16 yards
- 9/25 at LAC: Started at tight end and recorded one reception for 9 yards
- 9/18 vs. IND: Recorded a team-high seven receptions for 46 yards
- 9/11 at WAS: Recorded four receptions for 28 yards

2021 (Giants)

- Appeared in 15 games and posted 46 catches for 408 yards and three TDs
- 11/7 vs L.V.: Recorded three receptions for 38 yards and one TD

2020 (Giants)

- Selected to his first Pro Bowl
- Finished the season with 63 receptions for 654 yards and one TD
- 11/8 at WAS: Recorded five receptions for 48 yards and one TD

2019 (Giants)

- Appeared in eight games with six starts and posted 44 receptions for 467 yards and three TDs
- 9/8 at DAL: Caught 11 passes for 116 yards and one TD

2018 (Giants)

- Finished the season with 45 receptions for 577 yards and three TDs
- 12/30 vs. DAL: Recorded five receptions for 81 yards and one TD

2017 (Giants)

- Recorded the fifth most receptions (64) and receiving yards (722) by a rookie in franchise history... He also had the seventh most touchdown receptions (6) by a rookie in franchise history
 12/3 at OAK: Posted seven receptions for 99 yards and one TD

- All-time Ole Miss leader in receptions (162), receiving yards (2,320) and TD catches (15) by a tight end
 First player in school history to earn All-SEC honors four times
 Ended his career as nation's leader among active TEs in career receiving yards

- Among all Rebels, ranks fourth in career receptions, fifth in receiving yards and tied for sixth in TD catches
 Two-year team captain and started in 42 of 45 games played in his Rebel career

PERSONAL

- Sister, Mackenzie, played basketball at Georgia and was named Second Team All-SEC in her senior season (2017-18)
 Son of Michelle Zelina and Derrick Engram
- Made U.M.A.A. Honor Roll for Fall 2014
- Integrated marketing communications major Favorite musical artist is Drake
- In June of 2022, traveled to England to participate in An Evening With Jaguars Stars, an event hosted by Sky Sports' Neil Reynolds, as a player panelist in London and Manchester



| | | | EVAN | ENGRAM'S | NFL REGULA | R SEASON RI | USHING/RE | CEIVING S | TATISTICS | | | | |
|--------|---------|----|------|----------|------------|-------------|-----------|-----------|-----------|------|-------|----|----|
| | | | | | REC | EIVING | | | | RU: | SHING | | |
| DATE | TEAM | GP | GS | NO. | YDS. | AVG. | LG | TD | NO. | YDS. | AVG. | LG | TD |
| 2017 | Giants | 15 | 11 | 64 | 722 | 11.3 | 35 | 6 | 1 | 14 | 14.0 | 14 | 0 |
| 2018 | Giants | 11 | 8 | 45 | 577 | 12.8 | 54 | 3 | 3 | 36 | 12.0 | 14 | 0 |
| 2019 | Giants | 8 | 6 | 44 | 467 | 10.6 | 75t | 3 | 3 | 7 | 2.3 | 5 | 0 |
| 2020 | Giants | 16 | 14 | 63 | 654 | 10.4 | 53 | 1 | 6 | 26 | 4.3 | 9 | 1 |
| 2021 | Giants | 15 | 12 | 46 | 408 | 8.9 | 30t | 3 | 1 | -3 | -3.0 | -3 | 0 |
| 2022 | Jaguars | 17 | 14 | 73 | 766 | 10.5 | 36 | 4 | 2 | 13 | 6.5 | 13 | 0 |
| NFL TO | TALS | 82 | 65 | 335 | 3,594 | 10.7 | 75T | 20 | 16 | 93 | 5.8 | 14 | 1 |

SINGLE-GAME HIGHS: RUSHING/RECEIVING

| Rush Attempts | 2 at Philadelphia Eagles, Oct 22, 2020 | Receiving Average | 25.7 at Washington Redskins, Dec 09, 2018 |
|-----------------|---|-----------------------|---|
| | 2 at Dallas Cowboys, Oct 11, 2020 2 more at 2. | Longest Receptions | 21.5 at Cincinnati Bengals, Nov 29, 2020 75t at Tampa Bay Buccaneers, Sep 22, 2019 |
| Rushing Yards | 26 at Indianapolis Colts, Dec 23, 2018 | Longest Receptions | 54 vs. Tampa Bay Buccaneers, Nov 18, 2018 |
| 3 | 14 vs. Philadelphia Eagles, Dec 17, 2017 | Receiving TDs | 2 at Tennessee Titans, Dec 11, 2022 |
| Longest Runs | 14 at Indianapolis Colts, Dec 23, 2018 | • | 1 at Detroit Lions, Dec 04, 2022 |
| | 14 vs. Philadelphia Eagles, Dec 17, 2017 | | 17 more at 1. |
| Rushing TDs | 1 at Dallas Cowboys, Oct 11, 2020 | All-Purpose Yards | 162 at Tennessee Titans, Dec 11, 2022 |
| Receptions | 11 at Tennessee Titans, Dec 11, 2022 | | 129 at Cincinnati Bengals, Nov 29, 2020 |
| | 11 at Dallas Cowboys, Sep 08, 2019 | Most TDs | 2 at Tennessee Titans, Dec 11, 2022 |
| Receiving Yards | 162 at Tennessee Titans, Dec 11, 2022 | | 1 at Detroit Lions, Dec 04, 2022 |
| _ | 129 at Cincinnati Bengals, Nov 29, 2020 | | 18 more at 1. |
| | | Miscellaneous Tackles | 1 at Dallas Cowboys, Oct 10, 2021 |
| | | | 1 at Los Angeles Rams, Oct 04, 2020 |
| | | | |

100-YARD RECEIVING GAMES (5): REGULAR SEASON

...3 more at 1.

| DATE | TEAM | NO. | YDS. | AVG. | LG | TD |
|----------|---------------|-----|------|------|-----|----|
| 09/08/19 | at Cowboys | 11 | 116 | 10.5 | 22 | 1 |
| 09/22/19 | at Buccaneers | 6 | 113 | 18.8 | 75t | 1 |
| 11/29/20 | at Bengals | 6 | 129 | 21.5 | 53 | 0 |
| 12/11/22 | at Titans | 11 | 162 | 14.7 | 25 | 2 |
| 12/22/22 | at Jets | 7 | 113 | 16.1 | 36 | 0 |

| | | | | REC | EIVING | | | | RU: | SHING | | | | |
|---------------------------------|---------------|-------|-----|------|--------|-----|----|-----|------|-------|----|----|-----|--------|
| DATE | OPPONENT | P/S | NO. | YDS. | AVG. | LG | TD | NO. | YDS. | AVG. | LG | TD | W/L | SCORE |
| 09/11 | at Commanders | S | 4 | 28 | 7.0 | 11 | 0 | 0 | 0 | 0.0 | 0 | 0 | L | 22-28 |
| 09/18 | Colts | S | 7 | 46 | 6.6 | 12 | 0 | 0 | 0 | 0.0 | 0 | 0 | W | 24-0 |
| 09/25 | at Chargers | S | 1 | 9 | 9.0 | 9 | 0 | 1 | 0 | 0.0 | 0 | 0 | W | 38-10 |
| 10/02 | at Eagles | Р | 1 | 16 | 16.0 | 16 | 0 | 0 | 0 | 0.0 | 0 | 0 | L | 21-29 |
| 10/09 | Texans | S | 6 | 69 | 11.5 | 28 | 0 | 0 | 0 | 0.0 | 0 | 0 | L | 6-13 |
| 10/16 | at Colts | S | 5 | 40 | 8.0 | 16 | 0 | 0 | 0 | 0.0 | 0 | 0 | L | 27-34 |
| 10/23 | Giants | S | 4 | 67 | 16.8 | 28 | 0 | 0 | 0 | 0.0 | 0 | 0 | L | 17-23 |
| 10/30 | Broncos | S | 4 | 55 | 13.8 | 22t | 1 | 0 | 0 | 0.0 | 0 | 0 | L | 17-21 |
| 11/06 | Raiders | Р | 1 | 8 | 8.0 | 8 | 0 | 0 | 0 | 0.0 | 0 | 0 | W | 27-20 |
| 11/13 | at Chiefs | Р | 3 | 14 | 4.7 | 7 | 0 | 0 | 0 | 0.0 | 0 | 0 | L | 17-27 |
| 11/27 | Ravens | S | 1 | 4 | 4.0 | 4 | 0 | 0 | 0 | 0.0 | 0 | 0 | W | 28-27 |
| 12/04 | at Lions | S | 5 | 30 | 6.0 | 7 | 1 | 0 | 0 | 0.0 | 0 | 0 | L | 14-40 |
| 12/11 | at Titans | S | 11 | 162 | 14.7 | 25 | 2 | 0 | 0 | 0.0 | 0 | 0 | W | 36-22 |
| 12/18 | Cowboys | S | 8 | 62 | 7.8 | 13 | 0 | 0 | 0 | 0.0 | 0 | 0 | W | 40-34+ |
| 12/22 | at Jets | S | 7 | 113 | 16.1 | 36 | 0 | 0 | 0 | 0.0 | 0 | 0 | W | 19-3 |
| 01/01 | at Texans | S | 1 | 16 | 16.0 | 16 | 0 | 1 | 13 | 13.0 | 13 | 0 | W | 31-3 |
| Saturda , Jan. 7 8:15 p.m | | S | 4 | 27 | 6.8 | 10 | 0 | 0 | 0 | 0.0 | 0 | 0 | W | 20-16 |
| 2022 TO | OTALS | 17-14 | 73 | 766 | 10.5 | 36 | 4 | 2 | 13 | 6.5 | 13 | 0 | 9-8 | |

^{+ -} Overtime



| | | | | REC | EIVING | | | | RUS | SHING | | | | |
|---------|------------------|-------|-----|------|--------|-----|----------|------|------|-------|----|----|------|--------|
| DATE | OPPONENT | P/S | NO. | YDS. | AVG. | LG | TD | NO. | YDS. | AVG. | LG | TD | W/L | SCORE |
| 09/12 | Broncos | | | | | ON | INACTIVE | LIST | | | | | L | 13-27 |
| 09/16 | at Football Team | | | | | | INACTIV | E | | | | | L | 29-30 |
| 09/26 | Falcons | S | 2 | 21 | 10.5 | 13 | 0 | 0 | 0 | 0.0 | 0 | 0 | L | 14-17 |
| 10/03 | at Saints | Р | 5 | 27 | 5.4 | 8 | 0 | 1 | -3 | -3.0 | -3 | 0 | W | 27-21+ |
| 10/10 | at Cowboys | S | 4 | 55 | 13.8 | 18 | 0 | 0 | 0 | 0.0 | 0 | 0 | L | 20-44 |
| 10/17 | Rams | S | 3 | 24 | 8.0 | 11 | 0 | 0 | 0 | 0.0 | 0 | 0 | L | 11-38 |
| 10/24 | Panthers | S | 6 | 44 | 7.3 | 18 | 0 | 0 | 0 | 0.0 | 0 | 0 | W | 25-3 |
| 11/01 | at Chiefs | S | 3 | 15 | 5.0 | 7 | 1 | 0 | 0 | 0.0 | 0 | 0 | L | 17-20 |
| 11/07 | Raiders | S | 3 | 38 | 12.7 | 30t | 1 | 0 | 0 | 0.0 | 0 | 0 | W | 23-16 |
| 11/22 | at Buccaneers | S | 2 | 12 | 6.0 | 9 | 0 | 0 | 0 | 0.0 | 0 | 0 | L | 10-30 |
| 11/28 | Eagles | S | 3 | 37 | 12.3 | 20 | 0 | 0 | 0 | 0.0 | 0 | 0 | W | 13-7 |
| 12/05 | at Dolphins | S | 4 | 61 | 15.3 | 18 | 0 | 0 | 0 | 0.0 | 0 | 0 | L | 9-20 |
| 12/12 | at Chargers | S | 1 | 8 | 8.0 | 8 | 0 | 0 | 0 | 0.0 | 0 | 0 | L | 21-37 |
| 12/19 | Cowboys | Р | 4 | 33 | 8.3 | 15 | 0 | 0 | 0 | 0.0 | 0 | 0 | L | 6-21 |
| 12/26 | at Eagles | Р | 4 | 17 | 4.3 | 9t | 1 | 0 | 0 | 0.0 | 0 | 0 | L | 10-34 |
| 01/02 | at Bears | S | 1 | 12 | 12.0 | 12 | 0 | 0 | 0 | 0.0 | 0 | 0 | L | 3-29 |
| 01/09 | Football Team | S | 1 | 4 | 4.0 | 4 | 0 | 0 | 0 | 0.0 | 0 | 0 | L | 7-22 |
| 2021 TO | | 15-12 | 46 | 408 | 8.9 | 30T | 3 | 1 | -3 | -3.0 | -3 | 0 | 4-13 | |

^{+ -} Overtime



TRAVIS ETIENNE JR. | 1

POSITION: RUNNING BACK HT: 5-10 WT: 215 DOB: 1-26-1999 **COLLEGE: CLEMSON** HOMETOWN: JENNINGS, LA.

ACQ: D1-'21 **EXP: 2nd YEAR**



@swaggy_t1



@t.etiennejr



• Originally drafted by Jacksonville in the first round (25th overall) in the 2021 draft

2022 (Jaguars)

- 1/7 vs. TEN: Started at running back and rushed for 17 yards on seven attempts
- 1/1 at HOU: Started at running back and rushed for 108 yards on nine attempts, including a 62-yard rushing touchdown... Caught three
- passes for 32 yards
 12/22 at NYJ: Started at running back and rushed for 83 yards on 22 attempts... Became fourth player in franchise history to rush for 1,000 yards in his first 15 games
- 12/18 vs. DAL: Started at running back and rushed for 103 yards on 19 attempts marking his fourth 100-yard rushing game this season...
- Caught two passes for 24 yards
 12/11 at TEN: Started at running back and rushed for 32 yards on 17 attempts
 12/4 at DET: Started at running back and rushed for 54 yards on 13 attempts
- 11/27 vs. BAL: Started at running back and rushed for three yards on two attempts before leaving the game early due to a foot injury
- 11/13 at K.C.: Started at running back and rushed for 45 yards on 11 attempts... Caught three passes for 28 yards

 11/6 vs. L.V.: Started at running back and rushed for 109 yards and two touchdowns on 28 attempts... Caught two passes for 17 yards...

 Etienne joined Fred Taylor (twice) as the only players in team history to record three consecutive games with at least 100 rushing yards and one TD
- 10/30 vs. DEN: Started at running back and rushed for a career-high 156 yards and one touchdown on 24 attempts 10/23 vs. NYG: Started at running back and rushed for 114 yards on 14 carries and one touchdown and caught one pass for five yards... Etienne Jr. also recorded a two-point conversion, which marked the first time the Jaguars scored eight points on their opening drive in
- franchise history (courtesy of Elias Sports)

 10/16 at IND: Started at running back and rushed for a career-high 86 yards on 10 carries (8.6 yards per carry) and caught two passes for
- 22 yards, totaling 108 scrimmage yards
 10/9 vs. HOU: Rushed for 71 yards on 10 attempts and caught three passes for 43 yards... Totaled 114 scrimmage yards and surpassed 100 scrimmage yards for the first time in his career
- 10/2 at PHI: Rushed for a team-high 32 yards on eight carries
 9/25 at LAC: Rushed for 45 yards on 13 attempts and recorded three receptions for 30 yards
- 9/18 vs. IND: In his regular season home debut, rushed for 20 yards on nine attempts and caught three passes for 33 yards
 9/11 at WAS: Tallied 65 scrimmage yards (47 rushing and 18 receiving), marking the sixth-most of any Jaguars player in their NFL debut

2021 (Jaguars)

Missed the 2021 season with a foot injury suffered on 8/14 against New Orleans

- Rushed 686 times for 4,952 yards with 70 rushing touchdowns and caught 102 passes for 1,155 yards and eight receiving TDs
 NCAA FBS record holder for most career games scoring a touchdown (46 of 55 career games) and is the ACC career record-holder for rushing yards (4,952), total touchdowns (78), rushing touchdowns (70) and points (468)
 Named ACC Offensive Player of the Year in 2018 and 2019
- Finished his career ranked No. 1 in ACC history in both rushing yards (4,952) and rushing touchdowns (70)

 Part of a senior class that helped Clemson to four ACC titles, four College Football Playoff berths, two national championship appearances and a national title, all while becoming the first FBS senior class since 2010 to go undefeated at home

- Earned degree in sports communication in 2020
- Rushed for 2,459 yards on 211 attempts (11.7 yards per rush), had 35 rushing touchdowns and 39 total touchdowns his senior year at Jennings High in 2016
- His younger brother, Trevor, is a running back at the University of Florida College decision came down to Clemson, LSU, Texas A&M and Tennessee
- Has a mini bernedoodle named Uno

| | | | TRAVIS | ETIENNE JR | .'S NFL REGU | ILAR SEASON | RUSHING/ | RECEIVIN | G STATISTIC | CS | | | |
|--------|---------|----|--------|------------|--------------|-------------|----------|----------|-------------|------|--------|----|----|
| | | | | | RU: | SHING | | | | REC | EIVING | | |
| DATE | TEAM | GP | GS | NO. | YDS. | AVG. | LG | TD | NO. | YDS. | AVG. | LG | TD |
| 2021 | Jaguars | 0 | 0 | 0 | 0 | 0.0 | 0 | 0 | 0 | 0 | 0.0 | 0 | 0 |
| 2022 | Jaguars | 17 | 12 | 220 | 1,125 | 5.1 | 62t | 5 | 35 | 316 | 9.0 | 30 | 0 |
| NFL TO | TALS | 17 | 12 | 220 | 1,125 | 5.1 | 62T | 5 | 35 | 316 | 9.0 | 30 | 0 |



| | | | TRAVIS E | TIENNE JR.'S | NFL REGUL | AR SEASO | N RETURN S | TATISTICS | | | | |
|--------|---------|------|----------|--------------|-----------|----------|------------|-----------|------------------|------|----|----|
| | | | KICKOFF | RETURNS | | | | | PUNT RETU | RNS | | |
| DATE | TEAM | RET. | YDS. | AVG. | LG | TD | NO. | FC | YDS. | AVG. | LG | TD |
| 2021 | Jaguars | 0 | 0 | 0.0 | 0 | 0 | 0 | 0 | 0 | 0.0 | 0 | 0 |
| 2022 | Jaguars | 0 | 0 | 0.0 | 0 | 0 | 0 | 0 | 0 | 0.0 | 0 | 0 |
| NFL TO | TALS | 0 | 0 | 0.0 | 0 | 0 | 0 | 0 | 0 | 0.0 | 0 | 0 |

SINGLE-GAME HIGHS: RUSHING/RECEIVING

Rush Attempts 28 vs. Las Vegas Raiders, Nov 06, 2022 **Receiving Yards** 43 vs. Houston Texans, Oct 09, 2022 24 vs. Denver Broncos, Oct 30, 2022 33 vs. Indianapolis Colts, Sep 18, 2022 **Rushing Yards** 156 vs. Denver Broncos, Oct 30, 2022 **Receiving Average** 14.3 vs. Houston Texans, Oct 09, 2022 114 vs. New York Giants, Oct 23, 2022 11.0 vs. Indianapolis Colts, Sep 18, 2022 Rushing Average 12.0 at Houston Texans, Jan 01, 2023 **Longest Receptions** 30 at Houston Texans, Jan 01, 2023 8.6 at Indianapolis Colts, Oct 16, 2022 24 at Kansas City Chiefs, Nov 13, 2022 162 vs. Denver Broncos, Oct 30, 2022 Longest Runs 62t at Houston Texans, Jan 01, 2023 All-Purpose Yards 49 vs. Denver Broncos, Oct 30, 2022 140 at Houston Texans, Jan 01, 2023 **Most TDs** ...1 more at 49. 2 vs. Las Vegas Raiders, Nov 06, 2022 **Rushing TDs** 2 vs. Las Vegas Raiders, Nov 06, 2022 1 at Houston Texans, Jan 01, 2023 1 at Houston Texans, Jan 01, 2023 ...2 more at 1. ...2 more at 1. 3 at Houston Texans, Jan 01, 2023 Receptions

100-YARD RUSHING GAMES (5): REGULAR SEASON

| DATE | TEAM | ATT. | YDS. | AVG. | LG | TD |
|----------|-----------|------|------|------|-----|----|
| 10/23/22 | GIANTS | 14 | 114 | 8.1 | 49 | 1 |
| 10/30/22 | BRONCOS | 24 | 156 | 6.5 | 49 | 1 |
| 11/06/22 | RAIDERS | 28 | 109 | 3.9 | 18 | 2 |
| 12/18/22 | COWBOYS | 19 | 103 | 5.4 | 16 | 0 |
| 01/01/23 | at Texans | 9 | 108 | 12.0 | 62t | 1 |

2022 GAME-BY-GAME REGULAR-SEASON STATISTICS (JAGUARS)

| | | | | RUS | SHING | | | | REC | EIVING | | | | |
|----------|---------------|-------|-----|-------|-------|-----|----|-----|------|--------|----|----|-----|--------|
| DATE | OPPONENT | P/S | NO. | YDS. | AVG. | LG | TD | NO. | YDS. | AVG. | LG | TD | W/L | SCORE |
| 09/11 | at Commanders | Р | 4 | 47 | 11.8 | 27 | 0 | 2 | 18 | 9.0 | 23 | 0 | L | 22-28 |
| 09/18 | Colts | Р | 9 | 20 | 2.2 | 6 | 0 | 3 | 33 | 11.0 | 14 | 0 | W | 24-0 |
| 09/25 | at Chargers | Р | 13 | 45 | 3.5 | 9 | 0 | 3 | 30 | 10.0 | 16 | 0 | W | 38-10 |
| 10/02 | at Eagles | Р | 8 | 32 | 4.0 | 11 | 0 | 0 | 0 | 0.0 | 0 | 0 | L | 21-29 |
| 10/09 | Texans | Р | 10 | 71 | 7.1 | 30 | 0 | 3 | 43 | 14.3 | 20 | 0 | L | 6-13 |
| 10/16 | at Colts | S | 10 | 86 | 8.6 | 48 | 0 | 2 | 22 | 11.0 | 22 | 0 | L | 27-34 |
| 10/23 | Giants | S | 14 | 114 | 8.1 | 49 | 1 | 1 | 5 | 5.0 | 5 | 0 | L | 17-23 |
| 10/30 | Broncos | S | 24 | 156 | 6.5 | 49 | 1 | 3 | 6 | 2.0 | 6 | 0 | L | 17-21 |
| 11/06 | Raiders | S | 28 | 109 | 3.9 | 18 | 2 | 2 | 17 | 8.5 | 9 | 0 | W | 27-20 |
| 11/13 | at Chiefs | S | 11 | 45 | 4.1 | 10 | 0 | 3 | 28 | 9.3 | 24 | 0 | L | 17-27 |
| 11/27 | Ravens | S | 2 | 3 | 1.5 | 3 | 0 | 0 | 0 | 0.0 | 0 | 0 | W | 28-27 |
| 12/04 | at Lions | S | 13 | 54 | 4.2 | 13 | 0 | 3 | 12 | 4.0 | 13 | 0 | L | 14-40 |
| 12/11 | at Titans | S | 17 | 32 | 1.9 | 7 | 0 | 0 | 0 | 0.0 | 0 | 0 | W | 36-22 |
| 12/18 | Cowboys | S | 19 | 103 | 5.4 | 16 | 0 | 2 | 24 | 12.0 | 13 | 0 | W | 40-34+ |
| 12/22 | at Jets | S | 22 | 83 | 3.8 | 19 | 0 | 3 | 29 | 9.7 | 22 | 0 | W | 19-3 |
| 01/01 | at Texans | S | 9 | 108 | 12.0 | 62t | 1 | 3 | 32 | 10.7 | 30 | 0 | W | 31-3 |
| Saturda | | S | 7 | 17 | 2.4 | 7 | 0 | 2 | 17 | 8.5 | 9 | 0 | W | 20-16 |
| , Jan. 7 | | | | | | | | | | | | | | |
| 8:15 p.m | | | | | | | | | ~~ | | | | | |
| 2022 TO | OTALS | 17-12 | 220 | 1,125 | 5.1 | 62T | 5 | 35 | 316 | 9.0 | 30 | 0 | 9-8 | |

^{+ -} Overtime



3 at New York Jets, Dec 22, 2022

...6 more at 3.

| | | | | RUS | SHING | | | | RECI | EIVING | | | | |
|---------|-------------|-----|-----|------|-------|-----|---------|--------|------|--------|----|----|------|-------|
| DATE | OPPONENT | P/S | NO. | YDS. | AVG. | LG | TD | NO. | YDS. | AVG. | LG | TD | W/L | SCORE |
| 09/12 | at Texans | | | | | INJ | URED RE | SERVE | | | | | L | 21-37 |
| 09/19 | Broncos | | | | | INJ | URED RE | SERVE | | | | | L | 13-23 |
| 09/26 | Cardinals | | | | | INJ | URED RE | SERVE | | | | | L | 19-31 |
| 09/30 | at Bengals | | | | | INJ | URED RE | SERVE | | | | | L | 21-24 |
| 10/10 | Titans | | | | | INJ | URED RE | SERVE | | | | | L | 19-37 |
| 10/17 | Dolphins | | | | | INJ | URED RE | SERVE | | | | | W | 23-20 |
| 10/31 | at Seahawks | | | | | INJ | URED RE | SERVE | | | | | L | 7-31 |
| 11/07 | Bills | | | | | INJ | URED RE | SERVE | | | | | W | 9-6 |
| 11/14 | at Colts | | | | | INJ | URED RE | SERVE | | | | | L | 17-23 |
| 11/21 | 49ers | | | | | INJ | URED RE | SERVE | | | | | L | 10-30 |
| 11/28 | Falcons | | | | | INJ | URED RE | SERVE | | | | | L | 14-21 |
| 12/05 | at Rams | | | | | INJ | URED RE | SERVE | | | | | L | 7-37 |
| 12/12 | at Titans | | | | | INJ | URED RE | SERVE | | | | | L | 0-20 |
| 12/19 | Texans | | | | | INJ | URED RE | SERVE | | | | | L | 16-30 |
| 12/26 | at Jets | | | | | RES | ERVE/CC | VID-19 | | | | | L | 21-26 |
| 01/02 | at Patriots | | | | | INJ | URED RE | SERVE | | | | | L | 10-50 |
| 01/09 | Colts | | | | | INJ | URED RE | SERVE | | | | | W | 26-11 |
| 2021 TO | DTALS | 0-0 | 0 | 0 | 0.0 | 0 | 0 | 0 | 0 | 0.0 | 0 | 0 | 3-14 | |



LUKE FARRELL | 89

POSITION: TIGHT END

HT: 6-5 WT: 250 DOB: 10-14-1997

COLLEGE: OHIO STATE HOMETOWN: PERRY, OHIO

ACQ: D5-'21 **EXP: 2nd YEAR**



@LukeFarrell89



@lukefarrell89



• Originally selected in the fifth round (145th overall) in the 2021 Draft

2022 (Jaguars)

- 1/7 vs. TEN: Saw action at tight end and on special teams and caught one pass for 11 yards 1/1 at HOU: Saw action at tight end and on special teams

- 12/22 at NYJ: Saw action at tight end and on special teams
 12/18 vs. DAL: Saw action at tight end and on special teams
 12/11 at TEN: Saw action at tight end and on special teams
- 12/4 at DET: Saw action at tight end and on special teams... Caught one pass for 3 yards
- 11/27 vs. BAL: Saw action at tight end and on special teams
- 11/13 at K.C.: Saw action at tight end and on special teams
 11/6 vs. L.V.: Saw action at tight end and on special teams... Caught one pass for 15 yards
- 10/30 vs. DEN: Saw action on tight end and on special teams 10/23 vs. NYG: Saw action at tight end and on special teams
- 10/16 at IND: Saw action at tight end and on special teams
- 10/9 vs. HOU: Saw action at tight end and on special teams
- 10/2 at PHI: Saw action on special teams 9/25 at LAC: Saw action on offense and special teams
- 9/18 vs. IND: Saw action on offense and special teams
- 9/11 at WAS: Saw action on offense and special teams

2021 (Jaguars)

- Finished his rookie campaign with four starts in 15 games played... Compiled seven receptions for 56 yards
- 9/30 at CIN: Started at tight end for the first time in his career... Recorded a 7-yard reception 9/19 vs DEN: Saw action on offense and special teams in home debut... Recorded a 6-yard catch, his first career reception
- 9/12 at HOU: Appeared on offense and special teams in NFL debut

- Played in 44 games for the Buckeyes and started 32 times
 Collegiate totals include 34 career receptions for 380 yards, four touchdowns and an 11.2 yards per reception average
 In 2020, caught a touchdown in the College Football Playoff semifinal versus Clemson

- Farrell was an Associated Press All-State selection as a senior in 2015 after catching 33 passes for 446 yards at Perry High School

- The ninth tight end to be drafted in Jaguars history
 Graduated with his degree in human development and family studies
 Is the son of Kelly and Matt Farrell
 Has an older brother, Nolan, who attended Ohio State, and a sister, Celeste
 His favorite movie is The Big Lebowski

| | | | LUKI | FARRELL'S | NFL REGULA | R SEASON R | USHING/R | ECEIVING | STATISTICS | | | | | | |
|--------|--|----|------|-----------|------------|------------|----------|----------|------------|---|-----|---|---|--|--|
| | RECEIVING RUSHING TE TEAM GP GS NO YDS AVG LG TD NO YDS AVG LG TD | | | | | | | | | | | | | | |
| DATE | RECEIVING RUSHING E TEAM GP GS NO. YDS. AVG. LG TD NO. YDS. AVG. LG | | | | | | | | | | | | | | |
| 2021 | Jaguars | 15 | 4 | 7 | 56 | 8.0 | 21 | 0 | 0 | 0 | 0.0 | 0 | 0 | | |
| 2022 | Jaguars | 17 | 0 | 4 | 40 | 10.0 | 15 | 0 | 0 | 0 | 0.0 | 0 | 0 | | |
| NFL TO | TALS | 32 | 4 | 11 | 96 | 8.7 | 21 | 0 | 0 | 0 | 0.0 | 0 | 0 | | |

| | | | LUKE I | FARRELL'S NF | L REGULAR | SEASON R | RETURN STAT | ISTICS | | | | |
|--------|---------|------|---------|--------------|-----------|----------|-------------|--------|------------------|------|----|----|
| | | | KICKOFF | RETURNS | | | | | PUNT RETU | RNS | | |
| DATE | TEAM | RET. | YDS. | AVG. | LG | TD | NO. | FC | YDS. | AVG. | LG | TD |
| 2021 | Jaguars | 0 | 0 | 0.0 | 0 | 0 | 0 | 0 | 0 | 0.0 | 0 | 0 |
| 2022 | Jaguars | 0 | 0 | 0.0 | 0 | 0 | 0 | 0 | 0 | 0.0 | 0 | 0 |
| NFL TO | TALS | 0 | 0 | 0.0 | 0 | 0 | 0 | 0 | 0 | 0.0 | 0 | 0 |



SINGLE-GAME HIGHS: RECEIVING

1 at New England Patriots, Jan 02, 2022 1 at Seattle Seahawks, Oct 31, 2021 Receptions

...5 more at 1. 21 vs. Miami Dolphins, Oct 17, 2021 **Receiving Yards**

13 vs. Tennessee Titans, Oct 10, 2021

Longest Receptions

21 vs. Miami Dolphins, Oct 17, 2021 15 vs. Las Vegas Raiders, Nov 06, 2022

All-Purpose Yards

21 vs. Miami Dolphins, Oct 17, 2021 13 vs. Tennessee Titans, Oct 10, 2021

2022 GAME-BY-GAME REGULAR-SEASON STATISTICS (JAGUARS)

| | | | | REC | EIVING | | | | RUS | SHING | | | | |
|----------|---------------|------|-----|------|--------|----|----|-----|------|-------|----|----|-----|--------|
| DATE | OPPONENT | P/S | NO. | YDS. | AVG. | LG | TD | NO. | YDS. | AVG. | LG | TD | W/L | SCORE |
| 09/11 | at Commanders | Р | 0 | 0 | 0.0 | 0 | 0 | 0 | 0 | 0.0 | 0 | 0 | L | 22-28 |
| 09/18 | Colts | Р | 0 | 0 | 0.0 | 0 | 0 | 0 | 0 | 0.0 | 0 | 0 | W | 24-0 |
| 09/25 | at Chargers | Р | 0 | 0 | 0.0 | 0 | 0 | 0 | 0 | 0.0 | 0 | 0 | W | 38-10 |
| 10/02 | at Eagles | Р | 0 | 0 | 0.0 | 0 | 0 | 0 | 0 | 0.0 | 0 | 0 | L | 21-29 |
| 10/09 | Texans | Р | 0 | 0 | 0.0 | 0 | 0 | 0 | 0 | 0.0 | 0 | 0 | L | 6-13 |
| 10/16 | at Colts | Р | 1 | 11 | 11.0 | 11 | 0 | 0 | 0 | 0.0 | 0 | 0 | L | 27-34 |
| 10/23 | Giants | Р | 0 | 0 | 0.0 | 0 | 0 | 0 | 0 | 0.0 | 0 | 0 | L | 17-23 |
| 10/30 | Broncos | Р | 0 | 0 | 0.0 | 0 | 0 | 0 | 0 | 0.0 | 0 | 0 | L | 17-21 |
| 11/06 | Raiders | Р | 1 | 15 | 15.0 | 15 | 0 | 0 | 0 | 0.0 | 0 | 0 | W | 27-20 |
| 11/13 | at Chiefs | Р | 0 | 0 | 0.0 | 0 | 0 | 0 | 0 | 0.0 | 0 | 0 | L | 17-27 |
| 11/27 | Ravens | Р | 0 | 0 | 0.0 | 0 | 0 | 0 | 0 | 0.0 | 0 | 0 | W | 28-27 |
| 12/04 | at Lions | Р | 1 | 3 | 3.0 | 3 | 0 | 0 | 0 | 0.0 | 0 | 0 | L | 14-40 |
| 12/11 | at Titans | Р | 0 | 0 | 0.0 | 0 | 0 | 0 | 0 | 0.0 | 0 | 0 | W | 36-22 |
| 12/18 | Cowboys | Р | 0 | 0 | 0.0 | 0 | 0 | 0 | 0 | 0.0 | 0 | 0 | W | 40-34+ |
| 12/22 | at Jets | Р | 0 | 0 | 0.0 | 0 | 0 | 0 | 0 | 0.0 | 0 | 0 | W | 19-3 |
| 01/01 | at Texans | Р | 0 | 0 | 0.0 | 0 | 0 | 0 | 0 | 0.0 | 0 | 0 | W | 31-3 |
| Saturda | y Titans | Р | 1 | 11 | 11.0 | 11 | 0 | 0 | 0 | 0.0 | 0 | 0 | W | 20-16 |
| , Jan. 7 | | | | | | | | | | | | | | |
| 8:15 p.m | | | | | | | | | | | | | | |
| 2022 TO | TALS | 17-0 | 4 | 40 | 10.0 | 15 | 0 | 0 | 0 | 0.0 | 0 | 0 | 9-8 | |

^{+ -} Overtime

| | | | | REC | EIVING | | AOON OIP | | | SHING | | | | |
|--------|-------------|------|-----|------|--------|----|----------|-----|------|-------|----|----|------|-------|
| DATE | OPPONENT | P/S | NO. | YDS. | AVG. | LG | TD | NO. | YDS. | AVG. | LG | TD | W/L | SCORE |
| 09/12 | at Texans | Р | 0 | 0 | 0.0 | 0 | 0 | 0 | 0 | 0.0 | 0 | 0 | L | 21-37 |
| 09/19 | Broncos | Р | 1 | 6 | 6.0 | 6 | 0 | 0 | 0 | 0.0 | 0 | 0 | L | 13-23 |
| 09/26 | Cardinals | Р | 1 | -1 | -1.0 | -1 | 0 | 0 | 0 | 0.0 | 0 | 0 | L | 19-31 |
| 09/30 | at Bengals | S | 1 | 7 | 7.0 | 7 | 0 | 0 | 0 | 0.0 | 0 | 0 | L | 21-24 |
| 10/10 | Titans | Р | 1 | 13 | 13.0 | 13 | 0 | 0 | 0 | 0.0 | 0 | 0 | L | 19-37 |
| 10/17 | Dolphins | Р | 1 | 21 | 21.0 | 21 | 0 | 0 | 0 | 0.0 | 0 | 0 | W | 23-20 |
| 10/31 | at Seahawks | Р | 1 | 3 | 3.0 | 3 | 0 | 0 | 0 | 0.0 | 0 | 0 | L | 7-31 |
| 11/07 | Bills | Р | 0 | 0 | 0.0 | 0 | 0 | 0 | 0 | 0.0 | 0 | 0 | W | 9-6 |
| 11/14 | at Colts | S | 0 | 0 | 0.0 | 0 | 0 | 0 | 0 | 0.0 | 0 | 0 | L | 17-23 |
| 11/21 | 49ers | Р | 0 | 0 | 0.0 | 0 | 0 | 0 | 0 | 0.0 | 0 | 0 | L | 10-30 |
| 11/28 | Falcons | | | | | | INACTIV | Έ | | | | | L | 14-21 |
| 12/05 | at Rams | Р | 0 | 0 | 0.0 | 0 | 0 | 0 | 0 | 0.0 | 0 | 0 | L | 7-37 |
| 12/12 | at Titans | P | 0 | 0 | 0.0 | 0 | 0 | 0 | 0 | 0.0 | 0 | 0 | L | 0-20 |
| 12/19 | Texans | | | | | | INACTIV | Έ | | | | | L | 16-30 |
| 12/26 | at Jets | Р | 0 | 0 | 0.0 | 0 | 0 | 0 | 0 | 0.0 | 0 | 0 | L | 21-26 |
| 01/02 | at Patriots | S | 1 | 7 | 7.0 | 7 | 0 | 0 | 0 | 0.0 | 0 | 0 | L | 10-50 |
| 01/09 | Colts | S | 0 | 0 | 0.0 | 0 | 0 | 0 | 0 | 0.0 | 0 | 0 | W | 26-11 |
| 2021 T | OTALS | 15-4 | 7 | 56 | 8.0 | 21 | 0 | 0 | 0 | 0.0 | 0 | 0 | 3-14 | |



FOLORUNSO FATUKASI | 94

POSITION: DEFENSIVE LINEMAN HT: 6-4 WT: 318 DOB: 3-4-1995 **COLLEGE: CONNECTICUT** HOMETOWN: FAR ROCKAWAY, N.Y. ACQ: UFA (NYJ)-'22 EXP: 5th YEAR



PRO

2022 (Jaguars)

- 1/7 vs. TEN: Started at defensive end and recorded two tackles
- 1/1 at HOU: Started at defensive end and recorded one QB hit 12/22 at NYJ: Inactive (ankle)

- 12/18 vs. DAL: Started at defensive end and recorded one tackle and 0.5 sack 12/11 at TEN: Started at defensive end and recorded one solo tackle and 1.0 sack
- 12/4 at DET: Started at defensive end and recorded two tackles
- 11/27 vs. BAL: Started at defensive end and recorded one solo tackle
- 11/13 at K.C.: Started at defensive end and recorded two solo tackles including one tackle for loss 11/6 vs. L.V.: Started at defensive end and recorded three tackles (one solo)
- 10/30 vs. DEN: Started at defensive end and recorded five total tackles (one solo) and one pass defensed
- 10/23 vs. NYG: Saw action on defense and special teams and recorded four solo tackles
- 10/16 at IND: Inactive (quad) 10/9 vs. HOU: Inactive (quad)
- 10/2 at PHI: Named sixth captain for the game... Started on the defensive line and left the game early with a quad injury
- 9/25 at LAC: Started at defensive tackle
- 9/18 vs. IND: Started on the defensive line and recorded one solo tackle and one pass defensed
- 9/11 at WAS: Started at defensive tackle and recorded three solo tackles and one pass defensed

2021 (Jets)

- Started in 15 games and finished the season with 46 tackles, including five tackles for loss
- Registered a single-season career high with 15 quarterback pressures
- 1/22 vs. TB: Tallied four tackles, including two tackles for loss

2020 (Jets)

- Played in 15 games with eight starts and recorded 42 total tackles, 2.0 sacks, two passes defensed, one fumble recovery and one forced
- 12/13 at SEA: Recorded two tackles for loss and two quarterback hits

2019 (Jets)

- Saw action in 14 games and tallied 27 total tackles, 1.0 sack and one pass defensed
- 12/22 vs. PIT: Recorded four tackles and 1.0 sack

2018 (Jets)

Saw action in one game

- In 2016, started all 12 games at defensive tackle... Completed the season with 43 tackles, 2.5 tackles for loss, three sacks, four quarterback hurries and a blocked kick... Set a new career-high with 10 tackles and recorded a sack at ECU (Oct. 29)
- In 2015, named All-American Athletic Conference honorable mention. Also led the team with eight tackles for a loss and was third in sacks
- Played in all 12 games on the defensive line in 2014 and posted 31 tackles, including three tackles for loss

PERSONAL

- Selected by his teammates as a defensive captain at the start of the 2021 season
- Recipient of the Dennis Byrd Most Inspirational Player
 2019 Kyle Clifton "Good Guy" Award winner
- A communication sciences major
- His younger brother Olakunle attended Rutgers University and currently plays for the Tampa Bay Buccaneers

| | | | F | OLORI | UNS |) FA1 | TUKAS | SI'S NI | FL RE | GULAF | SEAS | ON D | EFENS | IVE | STA | TISTI | CS | | | | | | | | | | |
|--------|---------|----|----|-------|-----|-------|-------|---------|-------|-------|------|------|-------|-----|------|-------|----|------|-----|-----|----|---|----|----|----|-----|---|
| | | | | | | | TAC | CKLES | | | | II | ITERC | EPT | IONS | 3 | | 0. F | UME | } | | | ST | | | MIS | C |
| DATE | TEAM | GP | GS | TK | S | Α | TFL | YDS | SK | YDS | QBH | NO | YDS | LG | TD | PD | FF | FR | TD | YDS | TK | S | Α | FF | FR | S | Α |
| 2018 | Jets | 1 | 0 | 0 | 0 | 0 | 0 | 0 | 0.0 | 0.0 | 0 | 0 | 0 | 0 | 0 | 0 | 0 | 0 | 0 | 0 | 0 | 0 | 0 | 0 | 0 | 0 | 0 |
| 2019 | Jets | 14 | 0 | 27 | 14 | 13 | 7 | 20 | 1.0 | 5.0 | 3 | 0 | 0 | 0 | 0 | 1 | 0 | 0 | 0 | 0 | 0 | 0 | 0 | 0 | 0 | 0 | 0 |
| 2020 | Jets | 15 | 8 | 42 | 22 | 20 | 6 | 16 | 2.0 | 7.0 | 5 | 0 | 0 | 0 | 0 | 2 | 1 | 1 | 0 | 2 | 0 | 0 | 0 | 0 | 0 | 0 | 0 |
| 2021 | Jets | 15 | 15 | 45 | 25 | 20 | 5 | 24 | 0.0 | 0.0 | 5 | 0 | 0 | 0 | 0 | 0 | 0 | 0 | 0 | 0 | 0 | 0 | 0 | 0 | 0 | 0 | 0 |
| 2022 | Jaguars | 14 | 13 | 24 | 13 | 11 | 2 | 5 | 1.5 | 5.5 | 3 | 0 | 0 | 0 | 0 | 3 | 0 | 0 | 0 | 0 | 0 | 0 | 0 | 0 | 0 | 0 | 0 |
| NFL TO | TALS | 59 | 36 | 138 | 74 | 64 | 20 | 65 | 4.5 | 17.5 | 16 | 0 | 0 | 0 | 0 | 6 | 1 | 1 | 0 | 2 | 0 | 0 | 0 | 0 | 0 | 0 | 0 |
| | | | | | | | | | | | | | | | | | | | | | | | | | | | |



SINGLE-GAME HIGHS: DEFENSIVE

Total Tackles 7 vs. New England Patriots, Nov 09, 2020

6 at Los Angeles Chargers, Nov 22, 2020

Solo Tackles 4 vs. Tampa Bay Buccaneers, Jan 02, 2022

4 vs. Tennessee Titans, Oct 03, 2021

...1 more at 4.

Sacks 1.0 at Tennessee Titans, Dec 11, 2022

1.0 at Seattle Seahawks, Dec 13, 2020

...2 more at 1.0.

Passes Defensed 1 vs. Indianapolis Colts, Sep 18, 2022

1 at Washington Commanders, Sep 11, 2022

...3 more at 1.

Forced Fumbles 1 vs. New England Patriots, Nov 09, 2020 **Fumble Recoveries** 1 vs. Cleveland Browns, Dec 27, 2020 **Tackles For Loss** 2 vs. Tampa Bay Buccaneers, Jan 02, 2022 2 at Seattle Seahawks, Dec 13, 2020

...1 more at 2.

Longest Opponent's Fumble Return 2 vs. Cleveland Browns, Dec 27, 2020


2022 GAME-BY-GAME REGULAR-SEASON STATISTICS (JAGUARS)

| | | | | IN | TERCE | PΤ | IONS | ; | | 0. F | UME | 3 | | S | Г | | ì | MIS | С | | | | | | | | | |
|------------------------|---------------|-------|----|----|-------|-----|------|-----|-----|------|-----|-----|------------|-----|----|----|----|-----|-----|----|-----|------|-----|----|---|---|-----|--------|
| DATE | OPPONENT | P/S | TK | S | Α | SK | YDS | TFL | YDS | QBH | ИО | YDS | LG | TD | PD | FF | FR | TD | YDS | TK | S | \ FI | FF | ₹ | S | A | W/L | SCORE |
| 09/11 | at Commanders | S | 3 | 3 | 0 | 0.0 | 0.0 | 0 | 0 | 0 | 0 | 0 | 0 | 0 | 1 | 0 | 0 | 0 | 0 | 0 | 0 (|) (|) (| וכ | 0 | 0 | L | 22-28 |
| 09/18 | Colts | S | 1 | 1 | 0 | 0.0 | 0.0 | 0 | 0 | 0 | 0 | 0 | 0 | 0 | 1 | 0 | 0 | 0 | 0 | 0 | 0 (|) (|) (| וכ | 0 | 0 | W | 24-0 |
| 09/25 | at Chargers | S | 0 | 0 | 0 | 0.0 | 0.0 | 0 | 0 | 0 | 0 | 0 | 0 | 0 | 0 | 0 | 0 | 0 | 0 | 0 | 0 (|) (|) (| וכ | 0 | 0 | W | 38-10 |
| 10/02 | at Eagles | S | 0 | 0 | 0 | 0.0 | 0.0 | 0 | 0 | 0 | 0 | 0 | 0 | 0 | 0 | 0 | 0 | 0 | 0 | 0 | 0 (|) (|) (| וכ | 0 | 0 | L | 21-29 |
| 10/09 | Texans | | | | | | | | | | | INA | 4CT | IVE | | | | | | | | | | | | | L | 6-13 |
| 10/16 | at Colts | | | | | | | | | | | INA | 4CT | IVE | | | | | | | | | | | | | L | 27-34 |
| 10/23 | Giants | Р | 3 | 3 | 0 | 0.0 | 0.0 | 0 | 0 | 0 | 0 | 0 | 0 | 0 | 0 | 0 | 0 | 0 | 0 | 0 | 0 (|) (|) (| וכ | 0 | 0 | L | 17-23 |
| 10/30 | Broncos | S | 5 | 1 | 4 | 0.0 | 0.0 | 0 | 0 | 0 | 0 | 0 | 0 | 0 | 1 | 0 | 0 | 0 | 0 | 0 | 0 (|) (|) (| וכ | 0 | 0 | L | 17-21 |
| 11/06 | Raiders | S | 3 | 1 | 2 | 0.0 | 0.0 | 0 | 0 | 0 | 0 | 0 | 0 | 0 | 0 | 0 | 0 | 0 | 0 | 0 | 0 (|) (|) (| וכ | 0 | 0 | W | 27-20 |
| 11/13 | at Chiefs | S | 2 | 2 | 0 | 0.0 | 0.0 | 1 | 1 | 0 | 0 | 0 | 0 | 0 | 0 | 0 | 0 | 0 | 0 | 0 | 0 (|) (|) (| וכ | 0 | 0 | L | 17-27 |
| 11/27 | Ravens | S | 1 | 1 | 0 | 0.0 | 0.0 | 0 | 0 | 0 | 0 | 0 | 0 | 0 | 0 | 0 | 0 | 0 | 0 | 0 | 0 (|) (|) (| וכ | 0 | 0 | W | 28-27 |
| 12/04 | at Lions | S | 2 | 0 | 2 | 0.0 | 0.0 | 0 | 0 | 0 | 0 | 0 | 0 | 0 | 0 | 0 | 0 | 0 | 0 | 0 | 0 (|) (|) (| וכ | 0 | 0 | L | 14-40 |
| 12/11 | at Titans | S | 1 | 1 | 0 | 1.0 | 4.0 | 1 | 4 | 1 | 0 | 0 | 0 | 0 | 0 | 0 | 0 | 0 | 0 | 0 | 0 (|) (|) (| וכ | 0 | 0 | W | 36-22 |
| 12/18 | Cowboys | S | 1 | 0 | 1 | 0.5 | 1.5 | 0 | 0 | 1 | 0 | 0 | 0 | 0 | 0 | 0 | 0 | 0 | 0 | 0 | 0 (|) (|) (| וכ | 0 | 0 | W | 40-34+ |
| 12/22 | at Jets | | | | | | | | | | | INA | ACT | IVE | | | | | | | | | | | | | W | 19-3 |
| 01/01 | at Texans | S | 0 | 0 | 0 | 0.0 | 0.0 | 0 | 0 | 1 | 0 | 0 | 0 | 0 | 0 | 0 | 0 | 0 | 0 | 0 | 0 (|) (|) (| וכ | 0 | 0 | W | 31-3 |
| Saturda | | S | 2 | 0 | 2 | 0.0 | 0.0 | 0 | 0 | 0 | 0 | 0 | 0 | 0 | 0 | 0 | 0 | 0 | 0 | 0 | 0 (|) (|) (| וכ | 0 | 0 | W | 20-16 |
| , Jan. 7 I 8:15 p.m | | | | | | | | | | | | | | | | | | | | | | | | | | | | |
| 2022 TO | | 14-13 | 24 | 13 | 11 | 1.5 | 5.5 | 2 | 5 | 3 | 0 | 0 | 0 | 0 | 3 | 0 | 0 | 0 | 0 | 0 | 0 (| | | | 0 | 0 | 9-8 | |

^{+ -} Overtime

| | | | | | | TΑ | CKLE | S | | | IN | TERC | PΤ | IONS | ; | (| 0. F | UMB | | | | šΤ | | | MIS | C | | |
|---------|-------------|-------|----|----|----|-----|------|-----|-----|-----|----|-------|----|------|----|----|------|-----|-----|----|---|-----|---|----|-----|---|------|--------|
| DATE | OPPONENT | P/S | TK | S | Α | SK | YDS | TFL | YDS | QBH | ИО | YDS | LG | TD | PD | FF | FR | TD | YDS | ΤK | S | A I | Ŧ | FR | S | Α | W/L | SCORE |
| 09/12 | at Panthers | S | 3 | 2 | 1 | 0.0 | 0.0 | 0 | 0 | 1 | 0 | 0 | 0 | 0 | 0 | 0 | 0 | 0 | 0 | 0 | 0 | 0 | 0 | 0 | 0 | 0 | L | 14-19 |
| 09/19 | Patriots | S | 1 | 0 | 1 | 0.0 | 0.0 | 0 | 0 | 0 | 0 | 0 | 0 | 0 | 0 | 0 | 0 | 0 | 0 | 0 | 0 | 0 | 0 | 0 | 0 | 0 | L | 6-25 |
| 09/26 | at Broncos | S | 4 | 1 | 3 | 0.0 | 0.0 | 0 | 0 | 0 | 0 | 0 | 0 | 0 | 0 | 0 | 0 | 0 | 0 | 0 | 0 | 0 | 0 | 0 | 0 | 0 | L | 0-26 |
| 10/03 | Titans | S | 5 | 4 | 1 | 0.0 | 0.0 | 0 | 0 | 0 | 0 | 0 | 0 | 0 | 0 | 0 | 0 | 0 | 0 | 0 | 0 | 0 | 0 | 0 | 0 | 0 | W | 27-24+ |
| 10/10 | at Falcons | S | 4 | 2 | 2 | 0.0 | 0.0 | 0 | 0 | 1 | 0 | 0 | 0 | 0 | 0 | 0 | 0 | 0 | 0 | 0 | 0 | 0 | 0 | 0 | 0 | 0 | L | 20-27 |
| 10/24 | at Patriots | S | 2 | 2 | 0 | 0.0 | 0.0 | 1 | 0 | 1 | 0 | 0 | 0 | 0 | 0 | 0 | 0 | 0 | 0 | 0 | 0 | 0 | 0 | 0 | 0 | 0 | L | 13-54 |
| 10/31 | Bengals | S | 2 | 1 | 1 | 0.0 | 0.0 | 1 | 0 | 1 | 0 | 0 | 0 | 0 | 0 | 0 | 0 | 0 | 0 | 0 | 0 | 0 | 0 | 0 | 0 | 0 | W | 34-31 |
| 11/04 | at Colts | S | 4 | 3 | 1 | 0.0 | 0.0 | 0 | 0 | 1 | 0 | 0 | 0 | 0 | 0 | 0 | 0 | 0 | 0 | 0 | 0 | 0 | 0 | 0 | 0 | 0 | L | 30-45 |
| 11/14 | Bills | S | 1 | 0 | 1 | 0.0 | 0.0 | 0 | 0 | 0 | 0 | 0 | 0 | 0 | 0 | 0 | 0 | 0 | 0 | 0 | 0 | 0 | 0 | 0 | 0 | 0 | L | 17-45 |
| 11/21 | Dolphins | S | 1 | 0 | 1 | 0.0 | 0.0 | 0 | 0 | 0 | 0 | 0 | 0 | 0 | 0 | 0 | 0 | 0 | 0 | 0 | 0 | 0 | 0 | 0 | 0 | 0 | L | 17-24 |
| 11/28 | at Texans | S | 2 | 1 | 1 | 0.0 | 0.0 | 0 | 0 | 0 | 0 | 0 | 0 | 0 | 0 | 0 | 0 | 0 | 0 | 0 | 0 | 0 | 0 | 0 | 0 | 0 | W | 21-14 |
| 12/05 | Eagles | S | 5 | 3 | 2 | 0.0 | 0.0 | 0 | 0 | 0 | 0 | 0 | 0 | 0 | 0 | 0 | 0 | 0 | 0 | 0 | 0 | 0 | 0 | 0 | 0 | 0 | L | 18-33 |
| 12/12 | Saints | S | 5 | 1 | 4 | 0.0 | 0.0 | 1 | 1 | 0 | 0 | 0 | 0 | 0 | 0 | 0 | 0 | 0 | 0 | 0 | 0 | 0 | 0 | 0 | 0 | 0 | L | 9-30 |
| 12/19 | at Dolphins | | | | | | | | | | | DID N | TO | PLA | Υ | | | | | | | | | | | | L | 24-31 |
| 12/26 | Jaguars | | | | | | | | | | | DID N | TO | PLA | Υ | | | | | | | | | | | | W | 26-21 |
| 01/02 | Buccaneers | S | 4 | 4 | 0 | 0.0 | 0.0 | 2 | 23 | 0 | 0 | 0 | 0 | 0 | 0 | 0 | 0 | 0 | 0 | 0 | 0 | 0 | 0 | 0 | 0 | 0 | L | 24-28 |
| 01/09 | at Bills | S | 2 | 1 | 1 | 0.0 | 0.0 | 0 | 0 | 0 | 0 | 0 | 0 | 0 | 0 | 0 | 0 | 0 | 0 | 0 | 0 | 0 | 0 | 0 | 0 | 0 | L | 10-27 |
| 2021 TO | TALS | 15-15 | 45 | 25 | 20 | 0.0 | 0.0 | 5 | 24 | 5 | 0 | 0 | 0 | 0 | 0 | 0 | 0 | 0 | 0 | 0 | 0 | 0 | 0 | 0 | 0 | 0 | 4-13 | |

^{+ -} Overtime



LUKE FORTNER 79

POSITION: OFFENSIVE LINEMAN HT: 6-4 WT: 307 DOB: 5-15-1998 **COLLEGE: KENTUCKY** HOMETOWN: SYLVANIA, OHIO ACQ: D3-'22



@lukefortner79



@lfort79



• Originally drafted by Jacksonville in the third round (65th overall) in the 2022 draft

EXP: R

2022 (Jaguars)

- 1/7 vs. TEN: Started at center and played all 49 offensive snaps and four special teams snaps

- 1/1 at HOU: Started at center and played all 63 offensive snaps and five special teams snaps
 12/22 at NYJ: Started at center and played all 72 offensive snaps and six special teams snaps
 12/18 vs. DAL: Started at center and played all 70 offensive snaps and six special teams snaps
 12/11 at TEN: Started at center and played all 72 offensive snaps and six special teams snaps
 12/14 at DET: Started at center and played all 56 offensive snaps and two special teams snaps
 12/14 at DET: Started at center and played all 56 offensive snaps and two special teams snaps

- 11/27 vs. BAL: Started at center and played all 63 offensive snaps and four special teams snaps

- 11/13 at K.C.: Started at center and played all 64 offensive snaps and five special teams snaps 11/16 vs. L.V.: Started at center and played all 69 offensive snaps and six special teams snaps 10/30 vs. DEN: Started at center and played all 72 offensive snaps and three special teams snaps 10/23 vs. NYG: Started at center and played all 71 offensive snaps and three special teams snaps 10/16 at IND: Started at center and played all 63 offensive snaps and three special teams snaps 10/19 vs. HOU: Started at center and played all 75 offensive snaps and two special teams snaps 10/19 vs. HOU: Started at center and played all 75 offensive snaps and two special teams snaps 10/19 vs. HOU: Started at center and played all 75 offensive snaps and two special teams snaps 10/19 vs. HOU: Started at center and played all 75 offensive snaps and two special teams snaps 10/19 vs. HOU: Started at center and played all 75 offensive snaps and two special teams snaps 10/19 vs. HOU: Started at center and played all 47 offensive snaps and two special teams snaps 10/19 vs. HOU: Started at center and played all 47 offensive snaps and two special teams snaps 10/19 vs. HOU: Started at center and played all 47 offensive snaps and two special teams snaps 10/19 vs. HOU: Started at center and played all 47 offensive snaps and two special teams snaps 10/19 vs. HOU: Started at center and played all 47 offensive snaps and two special teams snaps 10/19 vs. HOU: Started at center and played all 47 offensive snaps and three special teams snaps 10/19 vs. HOU: Started at center and played all 47 offensive snaps and three special teams snaps 10/19 vs. HOU: Started at center and played all 47 offensive snaps and two special teams snaps 10/19 vs. HOU: Started at center and played all 47 offensive snaps and three special teams snaps 10/19 vs. HOU: Started at center and played all 47 offensive snaps and three special teams snaps 10/19 vs. HOU: Started at center and played all 47 offensive snaps and three special teams snaps 10/19 vs. HOU: Started at center a

- 10/2 at PHI: Started at center and played all 47 offensive snaps and three special teams snaps
- 9/25 at LAC: Started at center and played all 76 offensive snaps and six special teams snaps 9/18 vs. IND: Started at center and played all 71 offensive snaps and four special teams snaps
- 9/11 at WAS: Started at center and played all 70 offensive snaps and five special teams snaps

- Played in 55 career games with 36 consecutive starts

- Flayed in 35 career games with 36 consecutive starts
 Elected as a team captain in his sixth season and finished as a Campbell trophy finalist
 In 2020, started in all 10 games he appeared in
 During his junior season in 2019, started 13 games at right guard
 In 2018 appeared in 11 of 13 games... Blocked for All-SEC and All-American running back, Benny Snell Jr., UK's all-time leading rusher and the first player in school history to gue for 1000 yards in three straight spaces. the first player in school history to rush for 1,000 yards in three straight seasons

 As a redshirt freshman in 2017, saw action in eight games

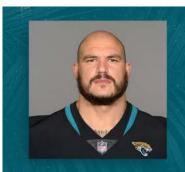
- Graduated from Kentucky in December of 2019 with a degree in mechanical engineering ... Completed his master's degree requirements in
- aerospace engineering and officially graduated in May of 2022
 Uncle, Don Svec, played football at Youngstown St.
 Along with other UK engineering students and a team of Toyota Manufacturing engineers, Fortner worked for months to help design, test and manufacture a specially-built push cart vehicle through a project called "Lift Them Up"... The push cart vehicle provided a Kentucky Children's Hospital patient the chance to both accompany the Wildcats on the Cat Walk and attend a game at Kroger Field
- His favorite athlete growing up was Cleveland Brown's offensive lineman Joe Thomas

| | | | | LUKE FORTNER'S NFL REGULAR SEASON STATISTICS |
|--------|-------------|----|----|--|
| DATE | TEAM | GP | GS | |
| 2022 | Jaguars | 17 | 17 | |
| NFL TO | TALS | 17 | 17 | |



| DATE | OPPONENT | P/S | W/L | SCORE |
|------------------------------------|---------------|-------|-----|--------|
| 09/11 | at Commanders | S | L | 22-28 |
| 09/18 | Colts | S | W | 24-0 |
| 09/25 | at Chargers | S | W | 38-10 |
| 10/02 | at Eagles | S | L | 21-29 |
| 10/09 | Texans | S | L | 6-13 |
| 10/16 | at Colts | S | L | 27-34 |
| 10/23 | Giants | S | L | 17-23 |
| 10/30 | Broncos | S | L | 17-21 |
| 11/06 | Raiders | S | W | 27-20 |
| 11/13 | at Chiefs | S | L | 17-27 |
| 11/27 | Ravens | S | W | 28-27 |
| 12/04 | at Lions | S | L | 14-40 |
| 12/11 | at Titans | S | W | 36-22 |
| 12/18 | Cowboys | S | W | 40-34+ |
| 12/22 | at Jets | S | W | 19-3 |
| 01/01 | at Texans | S | W | 31-3 |
| Saturday , Jan. 7 i 8:15 p.m | | S | W | 20-16 |
| 2022 TO | | 17-17 | 9-8 | |

^{+ -} Overtime



ADAM GOTSIS | 96

POSITION: DEFENSIVE LINEMAN HT: 6-4 WT: 290 DOB: 9-23-1992 **COLLEGE: GEORGIA TECH** HOMETOWN: MELBOURNE, AUSTRALIA

ACQ: FA-'21 EXP: 6th YEAR



@gotsis96



@adamgotsis



- Originally drafted by Denver in the second round (63rd overall) of the 2016 NFL Draft
 Signed by Jacksonville on 8/2/20
 Re-signed by Jacksonville on 5/4/22

PRO

2022 (Jaguars)

- 1/7 vs. TEN: Saw action on defense and special teams and posted two tackles (one solo), 0.5 sack, and one special teams tackle 1/1 at HOU: Saw action on defense and special teams and recorded two QB hits 12/22 at NYJ: Saw action on defense and special teams and recorded one solo tackle 12/18 vs. DAL: Saw action on defense and special teams and recorded one tackle 12/18 vs. DAL: Saw action on defense and special teams and recorded one DAL: Saw action on defense and special teams and recorded one Solo tackle 12/18 vs. DAL: Saw action on defense and special teams and recorded one Solo tackle 1/2/19 vs. DAL: Saw action on defense and special teams and recorded one Solo tackle 1/2/19 vs. Dalie tack

- 12/11 at TEN: Saw action on defense and special teams and recorded one QB hit... Played his 100th career NFL game
- 12/4 at DET: Saw action on defense and special teams
- 11/27 vs. BAL: Saw action on defense and special teams and recorded one tackle and one special teams tackle
- 11/13 at K.C.: Saw action on defense and special teams... Recorded one tackle and one fumble recovery 11/6 vs. L.V.: Saw action on defense and on 24 special teams snaps

- 10/30 vs. DEN: Inactive
 10/30 vs. NYG: Inactive
 10/16 at IND: Saw action on defense and special teams and recorded two tackles (one solo) including one tackle for loss
 10/9 vs. HOU: Started on the defensed
 10/9 vs. HOU: Started on the defensed including 0.5 cack, two OP bits, and one pass defensed
- 10/2 at PHI: Recorded four tackles, including 0.5 sack, two QB hits, and one pass defensed
- 9/25 at LAC: Saw action along the defensive line and recorded one tackle for loss
- 9/18 vs. IND: Recorded two solo tackles, including 1.0 sack... Also had three QB hits • 9/11 at WAS: Posted one tackle in 24 defensive snaps... Also played seven special teams snaps

2021 (Jaguars)

- Finished the season with three starts in 16 games... Posted 27 total tackles (20 solo), 3.0 sacks, and seven QB hits
- 1/9 vs. IND: Saw action along the defensive line and posted four solo tackles, including 1.0 sack
- 9/19 vs. DEN: Saw action along the defensive line and recorded two total tackles (two solo) including 1.0 sack, and two QB hits

2020 (Jaguars)

- Saw action in all 16 games, starting 13... Totaled 37 tackles (18 solo), four tackles for loss, three passes defensed and one forced fumble 10/18 vs. DET: Started at defensive end and posted two tackles, including one tackle for loss and one pass defensed
- 12/13 vs. TEN: Made his 40th career start at defensive end, assisting on three tackles and notching one tackle for loss

2019 (Broncos)

Appeared in nine games with three starts before missing the last three contests due to a knee injury

2018 (Broncos)

- Played in all 16 games and registered 38 tackles (25 solo), six passes defensed and 3.0 sacks
 12/15 vs. CLE: Tied a career high with six tackles, including a strip sack and a fourth-down tackle for loss in the fourth quarter

2017 (Broncos)

Totaled 41 tackles (28 solo), four passes defensed and 2.0 sacks

2016 (Broncos)

Tallied 14 tackles (five solo), one pass defensed and one fumble recovery in his rookie season

- Appeared in 48 games (37 starts), totaling 110 tackles (69 solo), 12.5 sacks, two INTs, two fumble recoveries and four blocked kicks
 Named to the All-ACC Second Team by both the media and coaches as a junior

- Attended Kew High School in Abbotsford, Victoria, Australia
 Competed in Australian Rules Football for eight years before playing American Rules Football in the Gridiron Victoria (club league with 13 teams across the state of Victoria) for the Monash Warriors in Melbourne
- Became the highest-drafted Australian-born player in NFL history



| | | | | A | DAM (| OTS | IS' N | FL REC | GULAR | SEAS | ON DE | ENS | IVE S | TATIS | STIC | S | | | | | | | | | | | |
|--------|---------|-----|----|-----|-------|-----|-------|--------|-------|------|-------|-----|-------|-------|------|----|----|------|-----|-----|----|---|----|----|----|-----|----|
| | | | | | | | TAC | CKLES | ; | | | II. | NTERC | EPT | ONS | 3 | | 0. F | UME | } | | | ST | | | MIS | SC |
| DATE | TEAM | GP | GS | TK | S | Α | TFL | YDS | SK | YDS | QBH | NO | YDS | LG | TD | PD | FF | FR | TD | YDS | ΤK | S | Α | FF | FR | S | Α |
| 2016 | Broncos | 16 | 0 | 14 | 5 | 9 | 0 | 0 | 0.0 | 0.0 | 3 | 0 | 0 | 0 | 0 | 1 | 0 | 1 | 0 | 0 | 0 | 0 | 0 | 0 | 0 | 0 | 0 |
| 2017 | Broncos | 16 | 13 | 41 | 28 | 13 | 4 | 10 | 2.0 | 4.0 | 5 | 0 | 0 | 0 | 0 | 4 | 0 | 1 | 0 | 0 | 0 | 0 | 0 | 0 | 0 | 0 | 0 |
| 2018 | Broncos | 16 | 12 | 38 | 25 | 13 | 4 | 16 | 3.0 | 17.0 | 7 | 0 | 0 | 0 | 0 | 6 | 2 | 1 | 0 | 0 | 0 | 0 | 0 | 0 | 0 | 0 | 0 |
| 2019 | Broncos | 9 | 3 | 16 | 11 | 5 | 1 | 2 | 0.0 | 0.0 | 0 | 0 | 0 | 0 | 0 | 2 | 0 | 0 | 0 | 0 | 0 | 0 | 0 | 0 | 0 | 0 | 0 |
| 2020 | Jaguars | 16 | 14 | 37 | 18 | 19 | 4 | 12 | 0.0 | 0.0 | 3 | 0 | 0 | 0 | 0 | 3 | 1 | 0 | 0 | 0 | 0 | 0 | 0 | 0 | 0 | 0 | 0 |
| 2021 | Jaguars | 16 | 3 | 27 | 20 | 7 | 6 | 24 | 3.0 | 17.0 | 7 | 0 | 0 | 0 | 0 | 0 | 0 | 0 | 0 | 0 | 0 | 0 | 0 | 0 | 0 | 0 | 0 |
| 2022 | Jaguars | 15 | 1 | 17 | 8 | 9 | 3 | 11 | 2.0 | 8.0 | 9 | 0 | 0 | 0 | 0 | 2 | 0 | 0 | 0 | 0 | 2 | 2 | 0 | 0 | 1 | 0 | 0 |
| NFL TO | TALS | 104 | 46 | 190 | 115 | 75 | 22 | 75 | 10.0 | 46.0 | 34 | 0 | 0 | 0 | 0 | 18 | 3 | 3 | 0 | 0 | 2 | 2 | 0 | 0 | 1 | 0 | 0 |
| | | | | | | | | | | | | | | | | | | | | | | | | | | | |

SINGLE-GAME HIGHS: DEFENSIVE

Total Tackles 6 vs. Cleveland Browns, Dec 15, 2018 **Fumble Recoveries** 1 at New York Jets, Oct 07, 2018 6 at Indianapolis Colts, Dec 14, 2017 1 vs. New York Jets, Dec 10, 2017 Solo Tackles 5 vs. Cleveland Browns, Dec 15, 2018 ...1 more at 1. Tackles For Loss 5 vs. Los Angeles Chargers, Sep 11, 2017 1 at Indianapolis Colts, Oct 16, 2022 Sacks 1.0 vs. Indianapolis Colts, Sep 18, 2022 1 at Los Angeles Chargers, Sep 25, 2022 ...20 more at 1. 1.0 vs. Indianapolis Colts, Jan 09, 2022 ...7 more at 1.0. Special Teams Tackles 1 vs. Tennessee Titans, Jan 07, 2023 2 vs. Seattle Seahawks, Sep 09, 2018 Passes Defensed 1 vs. Baltimore Ravens, Nov 27, 2022 2 vs. Cincinnati Bengals, Nov 19, 2017 Special Teams Fumble Recoveries 1 at Kansas City Chiefs, Nov 13, 2022 Forced Fumbles 1 at Baltimore Ravens, Dec 20, 2020

2022 GAME-BY-GAME REGULAR-SEASON STATISTICS (JAGUARS)

| | | | | | | T | ACKL | ES | | | IN. | TERC | EPT | ONS | | | 0. F | UMB | } | | | ST | | | MIS | C | | |
|----------|---------------|------|-----|-----|---|-----|------|-----|-----|-----|-----|------|-----|------|----|----|------|-----|-----|----|---|----|----|----|-----|----|-------|--------|
| DATE | OPPONENT | P/S | TK | S | Α | SK | YDS | TFL | YDS | QBH | NO | YDS | LG | TD | PD | FF | FR | TD | YDS | TK | S | Α | FF | FR | S | A١ | W/L/T | SCORE |
| 09/11 | at Commanders | Р | 1 | 1 | 0 | 0.0 | 0.0 | 0 | 0 | 0 | 0 | 0 | 0 | 0 | 0 | 0 | 0 | 0 | 0 | 0 | 0 | 0 | 0 | 0 | 0 | 0 | L | 22-28 |
| 09/18 | Colts | Р | 2 | 2 | 0 | 1.0 | 4.0 | 1 | 4 | 3 | 0 | 0 | 0 | 0 | 0 | 0 | 0 | 0 | 0 | 0 | 0 | 0 | 0 | 0 | 0 | 0 | W | 24-0 |
| 09/25 | at Chargers | Р | 1 | 1 | 0 | 0.0 | 0.0 | 1 | 3 | 0 | 0 | 0 | 0 | 0 | 0 | 0 | 0 | 0 | 0 | 0 | 0 | 0 | 0 | 0 | 0 | 0 | W | 38-10 |
| 10/02 | at Eagles | Р | 4 | 0 | 4 | 0.5 | 1.5 | 0 | 0 | 2 | 0 | 0 | 0 | 0 | 1 | 0 | 0 | 0 | 0 | 0 | 0 | 0 | 0 | 0 | 0 | 0 | L | 21-29 |
| 10/09 | Texans | S | 1 | 1 | 0 | 0.0 | 0.0 | 0 | 0 | 0 | 0 | 0 | 0 | 0 | 1 | 0 | 0 | 0 | 0 | 0 | 0 | 0 | 0 | 0 | 0 | 0 | L | 6-13 |
| 10/16 | at Colts | Р | 2 | 1 | 1 | 0.0 | 0.0 | 1 | 4 | 0 | 0 | 0 | 0 | 0 | 0 | 0 | 0 | 0 | 0 | 0 | 0 | 0 | 0 | 0 | 0 | 0 | L | 27-34 |
| 10/23 | Giants | | | | | | | | | | | П | NAC | TIVE | | | | | | | | | | | | | L | 17-23 |
| 10/30 | Broncos | | | | | | | | | | | П | NAC | TIVE | | | | | | | | | | | | | L | 17-21 |
| 11/06 | Raiders | Р | 0 | 0 | 0 | 0.0 | 0.0 | 0 | 0 | 0 | 0 | 0 | 0 | 0 | 0 | 0 | 0 | 0 | 0 | 0 | 0 | 0 | 0 | 0 | 0 | 0 | W | 27-20 |
| 11/13 | at Chiefs | Р | 1 | 0 | 1 | 0.0 | 0.0 | 0 | 0 | 0 | 0 | 0 | 0 | 0 | 0 | 0 | 0 | 0 | 0 | 0 | 0 | 0 | 0 | 1 | 0 | 0 | L | 17-27 |
| 11/27 | Ravens | Р | 1 | 0 | 1 | 0.0 | 0.0 | 0 | 0 | 0 | 0 | 0 | 0 | 0 | 0 | 0 | 0 | 0 | 0 | 1 | 1 | 0 | 0 | 0 | 0 | 0 | W | 28-27 |
| 12/04 | at Lions | Р | 0 | 0 | 0 | 0.0 | 0.0 | 0 | 0 | 0 | 0 | 0 | 0 | 0 | 0 | 0 | 0 | 0 | 0 | 0 | 0 | 0 | 0 | 0 | 0 | 0 | L | 14-40 |
| 12/11 | at Titans | Р | 0 | 0 | 0 | 0.0 | 0.0 | 0 | 0 | 1 | 0 | 0 | 0 | 0 | 0 | 0 | 0 | 0 | 0 | 0 | 0 | 0 | 0 | 0 | 0 | 0 | W | 36-22 |
| 12/18 | Cowboys | Р | 1 | 0 | 1 | 0.0 | 0.0 | 0 | 0 | 0 | 0 | 0 | 0 | 0 | 0 | 0 | 0 | 0 | 0 | 0 | 0 | 0 | 0 | 0 | 0 | 0 | W | 40-34+ |
| 12/22 | at Jets | Р | 1 | 1 | 0 | 0.0 | 0.0 | 0 | 0 | 0 | 0 | 0 | 0 | 0 | 0 | 0 | 0 | 0 | 0 | 0 | 0 | 0 | 0 | 0 | 0 | 0 | W | 19-3 |
| 01/01 | at Texans | Р | 0 | 0 | 0 | 0.0 | 0.0 | 0 | 0 | 2 | 0 | 0 | 0 | 0 | 0 | 0 | 0 | 0 | 0 | 0 | 0 | 0 | 0 | 0 | 0 | 0 | W | 31-3 |
| Saturda | | Р | 2 | 1 | 1 | 0.5 | 2.5 | 0 | 0 | 1 | 0 | 0 | 0 | 0 | 0 | 0 | 0 | 0 | 0 | 1 | 1 | 0 | 0 | 0 | 0 | 0 | W | 20-16 |
| , Jan. 7 | | | | | | | | | | | | | | | | | | | | | | | | | | | | |
| 8:15 p.m | | 45.4 | 4 5 | | _ | 0.0 | | _ | | | | | | | | | | | | _ | _ | | | | | | 0.0 | |
| 2022 TO | TALS | 15-1 | 17 | - 8 | 7 | 2.0 | 8.0 | 3 | 11 | 9 | 0 | 0 | 0 | 0 | 2 | 0 | 0 | 0 | 0 | 2 | 2 | U | 0 | 1 | 0 | 0 | 9-8 | |

^{+ -} Overtime

1 vs. Cleveland Browns, Dec 15, 2018

...1 more at 1.

| | | | | | | TACKL | ES | | | ΙN | TERCI | PΤ | ONS | , | | 0. F | JMB | | | Ş | ĬΤ | | C | | | | |
|---------|-------------|------|----|----|------|--------|-----|-----|-----|----|-------|-----|-----|----|----|------|-----|-----|----|---|-----|------|----|---|---|------|-------|
| DATE | OPPONENT | P/S | TK | S | A S | (YDS | TFL | YDS | QBH | NO | YDS | LG | TD | PD | FF | FR | TD | YDS | TK | S | A I | FF I | FR | S | Α | W/L | SCORE |
| 09/12 | at Texans | | | | | | | | | | IN | ACT | IVE | | | | | | | | | | | | | L | 21-37 |
| 09/19 | Broncos | Р | 2 | 2 | 0 1. | 0 9.0 | 1 | 9 | 2 | 0 | 0 | 0 | 0 | 0 | 0 | 0 | 0 | 0 | 0 | 0 | 0 | 0 | 0 | 0 | 0 | L | 13-23 |
| 09/26 | Cardinals | S | 4 | 2 | 2 0 | 0.0 | 1 | 3 | 0 | 0 | 0 | 0 | 0 | 0 | 0 | 0 | 0 | 0 | 0 | 0 | 0 | 0 | 0 | 0 | 0 | L | 19-31 |
| 09/30 | at Bengals | S | 3 | 2 | 1 1. | 0.6 | 1 | 6 | 1 | 0 | 0 | 0 | 0 | 0 | 0 | 0 | 0 | 0 | 0 | 0 | 0 | 0 | 0 | 0 | 0 | L | 21-24 |
| 10/10 | Titans | S | 1 | 1 | 0 0 | 0.0 | 0 | 0 | 0 | 0 | 0 | 0 | 0 | 0 | 0 | 0 | 0 | 0 | 0 | 0 | 0 | 0 | 0 | 0 | 0 | L | 19-37 |
| 10/17 | Dolphins | Р | 0 | 0 | 0 0 | 0.0 | 0 | 0 | 0 | 0 | 0 | 0 | 0 | 0 | 0 | 0 | 0 | 0 | 0 | 0 | 0 | 0 | 0 | 0 | 0 | W | 23-20 |
| 10/31 | at Seahawks | Р | 0 | 0 | 0 0 | 0.0 | 0 | 0 | 0 | 0 | 0 | 0 | 0 | 0 | 0 | 0 | 0 | 0 | 0 | 0 | 0 | 0 | 0 | 0 | 0 | L | 7-31 |
| 11/07 | Bills | Р | 0 | 0 | 0 0 | 0.0 | 0 | 0 | 1 | 0 | 0 | 0 | 0 | 0 | 0 | 0 | 0 | 0 | 0 | 0 | 0 | 0 | 0 | 0 | 0 | W | 9-6 |
| 11/14 | at Colts | Р | 2 | 2 | 0 0 | 0.0 | 0 | 0 | 1 | 0 | 0 | 0 | 0 | 0 | 0 | 0 | 0 | 0 | 0 | 0 | 0 | 0 | 0 | 0 | 0 | L | 17-23 |
| 11/21 | 49ers | Р | 0 | 0 | 0 0 | 0.0 | 0 | 0 | 0 | 0 | 0 | 0 | 0 | 0 | 0 | 0 | 0 | 0 | 0 | 0 | 0 | 0 | 0 | 0 | 0 | L | 10-30 |
| 11/28 | Falcons | Р | 3 | 2 | 1 0. | 0.0 | 1 | 2 | 0 | 0 | 0 | 0 | 0 | 0 | 0 | 0 | 0 | 0 | 0 | 0 | 0 | 0 | 0 | 0 | 0 | L | 14-21 |
| 12/05 | at Rams | Р | 2 | 1 | 1 0 | 0.0 | 1 | 2 | 0 | 0 | 0 | 0 | 0 | 0 | 0 | 0 | 0 | 0 | 0 | 0 | 0 | 0 | 0 | 0 | 0 | L | 7-37 |
| 12/12 | at Titans | Р | 1 | 0 | 1 0. | 0.0 | 0 | 0 | 1 | 0 | 0 | 0 | 0 | 0 | 0 | 0 | 0 | 0 | 0 | 0 | 0 | 0 | 0 | 0 | 0 | L | 0-20 |
| 12/19 | Texans | Р | 2 | 2 | 0 0 | 0.0 | 0 | 0 | 0 | 0 | 0 | 0 | 0 | 0 | 0 | 0 | 0 | 0 | 0 | 0 | 0 | 0 | 0 | 0 | 0 | L | 16-30 |
| 12/26 | at Jets | Р | 1 | 1 | 0 0 | 0.0 | 0 | 0 | 0 | 0 | 0 | 0 | 0 | 0 | 0 | 0 | 0 | 0 | 0 | 0 | 0 | 0 | 0 | 0 | 0 | L | 21-26 |
| 01/02 | at Patriots | Р | 2 | 1 | 1 0. | 0.0 | 0 | 0 | 0 | 0 | 0 | 0 | 0 | 0 | 0 | 0 | 0 | 0 | 0 | 0 | 0 | 0 | 0 | 0 | 0 | L | 10-50 |
| 01/09 | Colts | Р | 4 | 4 | 0 1. | 0 2.0 | 1 | 2 | 1 | 0 | 0 | 0 | 0 | 0 | 0 | 0 | 0 | 0 | 0 | 0 | 0 | 0 | 0 | 0 | 0 | W | 26-11 |
| 2021 TO | DTALS | 16-3 | 27 | 20 | 7 3. | 0 17.0 | 6 | 24 | 7 | 0 | 0 | 0 | 0 | 0 | 0 | 0 | 0 | 0 | 0 | 0 | 0 | 0 | 0 | 0 | 0 | 3-14 | |



DAVON HAMILTON 52

POSITION: DEFENSIVE TACKLE HT: 6-4 WT: 335 DOB: 2-1-1997

COLLEGE: OHIO STATE

HOMETOWN: PICKERINGTON, OHIO

ACQ: D3-'20 EXP: 3rd YEAR



@dmhamilton53



@davonhamilton53



• Originally drafted by Jacksonville in the third round (73rd overall) of the 2020 draft

2022 (Jaguars)

- 1/7 vs. TEN: Started at defensive tackle and posted six tackles (three solo)
- 1/1 at HOU: Started at defensive tackle and recorded two tackles (one solo)
- 12/22 at NYJ: Started at defensive tackle and recorded four tackles (two solo) and 1.0 sack 12/18 vs. DAL: Started at defensive tackle and recorded four tackles (three solo) and one pass defensed
- 12/11 at TEN: Started at defensive tackle and posted one solo tackle
- 12/4 at DET: Saw action on defense and special teams and posted five tackles and a half-sack
- 11/27 vs. BAL: Saw action on defense and on special teams and recorded three tackles (one solo) including one tackle for loss, 1.0 sack, one forced fumble, and one fumble recovery
- 11/13 at K.C.: Started at defensive tackle and recorded one solo tackle and one QB hit 11/6 vs. L.V.: Started at defensive tackle and recorded three tackles (one solo) including one tackle for loss
- 10/30 vs. DEN: Started at defensive tackle and recorded four total tackles (three solo)
- 10/23 vs. NYG: Started at defensive tackle and recorded six tackles (thee solo) including one tackle for loss 10/16 at IND: Started at defensive tackle and recorded six tackles (two solo) and one QB hit
- 10/9 vs. HOU: Started at defensive tackle and recorded two tackles (one solo) and one QB hit
- 10/2 at PHI: Started at defensive tackle and recorded five tackles (three solo)
- 9/25 at LAC: Saw action on the defensive line
- 9/18 vs. IND: Started at defensive tackle and recorded one tackle
- 9/11 at WAS: Started at defensive tackle and recorded two solo tackles including one tackle for loss

2021 (Jaguars)

- Finished the season with 46 total tackles (26 solo) including two tackles for loss and two passes defensed in 16 games (eight starts)
 12/19 vs. HOU: Started at defensive tackle and recorded three solo tackles, including one tackle for loss, and one pass defensed
- 10/10 vs. TEN: Started at defensive tackle and tied for a team-high seven total tackles (five solo) and one pass defensed

2020 (Jaguars)

- Saw action in 11 games during his rookie campaign, starting five, and totaled 30 tackles (14 solo), 1.0 sack, one fumble recovery, one pass
 defense and one tackle for loss... Placed on injured reserve on Dec. 5 with a knee injury
- 10/4 at CIN: Saw action at defensive tackle and collected a career-high five tackles
- 10/25 at LAC: Started at defensive end and posted a career-high eight tackles, including one tackle for loss, and two quarterback hits

COLLEGE

- Played in 54 games with 17 starts during four seasons in Columbus, accumulating 21 tackles for loss and 7.0 sacks
- Competed at the 2020 Senior Bowl
- Posted 33 reps on the bench press at the 2020 Combine, the most of any defensive lineman

PERSONAL

- Named First-Team Associated Press All-State in 2014 after a 67-tackle, 13-tackle-for-loss season while helping Pickerington to an 11-1 record and into the second round of the state playoffs
- Named the Ohio Capital Conference's Ohio Division Player of the Year and Division I Central District Player of the Year as a senior
- Son of Sabrina and Damian Hamilton
- Younger brother, Ty, will be a junior at Ohio State this year
 Has one dog named Charlie

| | DAVON HAMILTON'S NFL REGULAR SEASON DEFENSIVE STATISTICS | | | | | | | | | | | | | | | | | | | | | | | | | | |
|--------|--|----|----|-----|----|----|-----|-------|-----|------|-----|----|-------|-----|-----|----|----|------|-----|-----|----|---|----|----|----|-----|---|
| | | | | | | | TA | CKLES | | | | 11 | ITERC | EPT | ONS | ; | | 0. F | UME | 3 | | | ST | | | MIS | C |
| DATE | TEAM | GP | GS | TK | S | Α | TFL | YDS | SK | YDS | QBH | NO | YDS | LG | TD | PD | FF | FR | TD | YDS | TK | S | Α | FF | FR | S | Α |
| 2020 | Jaguars | 11 | 6 | 30 | 14 | 16 | 2 | 11 | 1.0 | 10.0 | 5 | 0 | 0 | 0 | 0 | 1 | 0 | 1 | 0 | 0 | 0 | 0 | 0 | 0 | 0 | 0 | 0 |
| 2021 | Jaguars | 16 | 8 | 46 | 26 | 20 | 2 | 13 | 1.0 | 12.0 | 2 | 0 | 0 | 0 | 0 | 2 | 0 | 1 | 0 | 0 | 0 | 0 | 0 | 0 | 0 | 0 | 0 |
| 2022 | Jaguars | 17 | 14 | 56 | 27 | 29 | 5 | 10 | 2.5 | 7.0 | 6 | 0 | 0 | 0 | 0 | 1 | 1 | 1 | 0 | 0 | 0 | 0 | 0 | 0 | 0 | 0 | 0 |
| NFL TO | TALS | 44 | 28 | 132 | 67 | 65 | 9 | 34 | 4.5 | 29.0 | 13 | 0 | 0 | 0 | 0 | 4 | 1 | 3 | 0 | 0 | 0 | 0 | 0 | 0 | 0 | 0 | 0 |



SINGLE-GAME HIGHS: DEFENSIVE

Total Tackles 8 at Los Angeles Chargers, Oct 25, 2020

7 vs. New York Giants, Oct 23, 2022

...1 more at 7.

Solo Tackles 4 at New England Patriots, Jan 02, 2022

4 vs. Tennessee Titans, Oct 10, 2021

...2 more at 4.

Sacks 1.0 at New York Jets, Dec 22, 2022

1.0 vs. Baltimore Ravens, Nov 27, 2022

...2 more at 1.0.

Passes Defensed 1 vs. Dallas Cowboys, Dec 18, 2022

1 vs. Houston Texans, Dec 19, 2021

...2 more at 1.

Forced Fumbles Fumble Recoveries

Tackles For Loss

1 vs. Baltimore Ravens, Nov 27, 2022s 1 vs. Indianapolis Colts, Jan 09, 20221 vs. Houston Texans, Nov 08, 2020

1 at New York Jets, Dec 22, 2022 1 vs. Baltimore Ravens, Nov 27, 2022

...7 more at 1.

2022 GAME-BY-GAME REGULAR-SEASON STATISTICS (JAGUARS)

| | | | | | | | UMITE | | 3/AIHE | IVEUU | | ULMUU | | | | | | | | | | | | | | | | |
|------------|---------------|-------|----|----|----|-----|-------|-----|--------|-------|----|--------|-----|-----|----|----|------|-----|-----|---------|---|---|----|----|---|---|-----|--------|
| | | | | | | TA | CKLES | 5 | | | IN | ITERCI | РΤΙ | ONS | | | 0. F | JMB | | ST MISC | | | | | | | | |
| DATE | OPPONENT | P/S | TK | S | Α | SK | YDS ' | TFL | YDS | QBH | ИО | YDS | LG | TD | PD | FF | FR | TD | YDS | TK | S | Α | FF | FR | S | Α | W/L | SCORE |
| 09/11 | at Commanders | S | 2 | 1 | 1 | 0.0 | 0.0 | 1 | 1 | 0 | 0 | 0 | 0 | 0 | 0 | 0 | 0 | 0 | 0 | 0 | 0 | 0 | 0 | 0 | 0 | 0 | L | 22-28 |
| 09/18 | Colts | S | 1 | 1 | 0 | 0.0 | 0.0 | 0 | 0 | 0 | 0 | 0 | 0 | 0 | 0 | 0 | 0 | 0 | 0 | 0 | 0 | 0 | 0 | 0 | 0 | 0 | W | 24-0 |
| 09/25 | at Chargers | Р | 0 | 0 | 0 | 0.0 | 0.0 | 0 | 0 | 0 | 0 | 0 | 0 | 0 | 0 | 0 | 0 | 0 | 0 | 0 | 0 | 0 | 0 | 0 | 0 | 0 | W | 38-10 |
| 10/02 | at Eagles | S | 5 | 3 | 2 | 0.0 | 0.0 | 0 | 0 | 0 | 0 | 0 | 0 | 0 | 0 | 0 | 0 | 0 | 0 | 0 | 0 | 0 | 0 | 0 | 0 | 0 | L | 21-29 |
| 10/09 | Texans | S | 2 | 1 | 1 | 0.0 | 0.0 | 0 | 0 | 1 | 0 | 0 | 0 | 0 | 0 | 0 | 0 | 0 | 0 | 0 | 0 | 0 | 0 | 0 | 0 | 0 | L | 6-13 |
| 10/16 | at Colts | S | 6 | 2 | 4 | 0.0 | 0.0 | 0 | 0 | 1 | 0 | 0 | 0 | 0 | 0 | 0 | 0 | 0 | 0 | 0 | 0 | 0 | 0 | 0 | 0 | 0 | L | 27-34 |
| 10/23 | Giants | S | 7 | 3 | 4 | 0.0 | 0.0 | 1 | 1 | 0 | 0 | 0 | 0 | 0 | 0 | 0 | 0 | 0 | 0 | 0 | 0 | 0 | 0 | 0 | 0 | 0 | L | 17-23 |
| 10/30 | Broncos | S | 4 | 3 | 1 | 0.0 | 0.0 | 0 | 0 | 0 | 0 | 0 | 0 | 0 | 0 | 0 | 0 | 0 | 0 | 0 | 0 | 0 | 0 | 0 | 0 | 0 | L | 17-21 |
| 11/06 | Raiders | S | 3 | 1 | 2 | 0.0 | 0.0 | 1 | 2 | 0 | 0 | 0 | 0 | 0 | 0 | 0 | 0 | 0 | 0 | 0 | 0 | 0 | 0 | 0 | 0 | 0 | W | 27-20 |
| 11/13 | at Chiefs | S | 1 | 1 | 0 | 0.0 | 0.0 | 0 | 0 | 1 | 0 | 0 | 0 | 0 | 0 | 0 | 0 | 0 | 0 | 0 | 0 | 0 | 0 | 0 | 0 | 0 | L | 17-27 |
| 11/27 | Ravens | Р | 3 | 1 | 2 | 1.0 | 1.0 | 1 | 1 | 1 | 0 | 0 | 0 | 0 | 0 | 1 | 1 | 0 | 0 | 0 | 0 | 0 | 0 | 0 | 0 | 0 | W | 28-27 |
| 12/04 | at Lions | Р | 5 | 0 | 5 | 0.5 | 1.0 | 0 | 0 | 1 | 0 | 0 | 0 | 0 | 0 | 0 | 0 | 0 | 0 | 0 | 0 | 0 | 0 | 0 | 0 | 0 | L | 14-40 |
| 12/11 | at Titans | S | 1 | 1 | 0 | 0.0 | 0.0 | 0 | 0 | 0 | 0 | 0 | 0 | 0 | 0 | 0 | 0 | 0 | 0 | 0 | 0 | 0 | 0 | 0 | 0 | 0 | W | 36-22 |
| 12/18 | Cowboys | S | 4 | 3 | 1 | 0.0 | 0.0 | 0 | 0 | 0 | 0 | 0 | 0 | 0 | 1 | 0 | 0 | 0 | 0 | 0 | 0 | 0 | 0 | 0 | 0 | 0 | W | 40-34+ |
| 12/22 | at Jets | S | 4 | 2 | 2 | 1.0 | 5.0 | 1 | 5 | 1 | 0 | 0 | 0 | 0 | 0 | 0 | 0 | 0 | 0 | 0 | 0 | 0 | 0 | 0 | 0 | 0 | W | 19-3 |
| 01/01 | at Texans | S | 2 | 1 | 1 | 0.0 | 0.0 | 0 | 0 | 0 | 0 | 0 | 0 | 0 | 0 | 0 | 0 | 0 | 0 | 0 | 0 | 0 | 0 | 0 | 0 | 0 | W | 31-3 |
| Saturday | / Titans | S | 6 | 3 | 3 | 0.0 | 0.0 | 0 | 0 | 0 | 0 | 0 | 0 | 0 | 0 | 0 | 0 | 0 | 0 | 0 | 0 | 0 | 0 | 0 | 0 | 0 | W | 20-16 |
| , Jan. 7 I | | | | | | | | | | | | | | | | | | | | | | | | | | | | |
| 8:15 p.m | | | | | | | | | | | | | | | | | | | | | | | | | | | | |
| 2022 TO | TALS | 17-14 | 56 | 27 | 29 | 2.5 | 7.0 | 5 | 10 | 6 | 0 | 0 | 0 | 0 | 1 | 1 | 1 | 0 | 0 | 0 | 0 | 0 | 0 | 0 | 0 | 0 | 9-8 | |

^{+ -} Overtime

| | | | TACKLES | | | | | | | | INTERCEPTIONS | | | | | | | | } | | 9 | šΤ | | | MIS | C | | |
|---------|-------------|------|---------|----|----|-----|------|-----|-----|-----|---------------|-----|-----|-----|----|----|----|----|-----|----|---|----|----|----|-----|---|------|-------|
| DATE | OPPONENT | P/S | TK | S | Α | SK | YDS | TFL | YDS | QBH | NO | YDS | LG | TD | PD | FF | FR | TD | YDS | TK | S | ΑI | FF | FR | S | Α | W/L | SCORE |
| 09/12 | at Texans | S | 4 | 0 | 4 | 0.0 | 0.0 | 0 | 0 | 0 | 0 | 0 | 0 | 0 | 0 | 0 | 0 | 0 | 0 | 0 | 0 | 0 | 0 | 0 | 0 | 0 | L | 21-37 |
| 09/19 | Broncos | Р | 5 | 3 | 2 | 0.0 | 0.0 | 0 | 0 | 0 | 0 | 0 | 0 | 0 | 0 | 0 | 0 | 0 | 0 | 0 | 0 | 0 | 0 | 0 | 0 | 0 | L | 13-23 |
| 09/26 | Cardinals | S | 1 | 0 | 1 | 0.0 | 0.0 | 0 | 0 | 0 | 0 | 0 | 0 | 0 | 0 | 0 | 0 | 0 | 0 | 0 | 0 | 0 | 0 | 0 | 0 | 0 | L | 19-31 |
| 09/30 | at Bengals | Р | 3 | 2 | 1 | 0.0 | 0.0 | 0 | 0 | 0 | 0 | 0 | 0 | 0 | 0 | 0 | 0 | 0 | 0 | 0 | 0 | 0 | 0 | 0 | 0 | 0 | L | 21-24 |
| 10/10 | Titans | S | 7 | 4 | 3 | 0.0 | 0.0 | 0 | 0 | 0 | 0 | 0 | 0 | 0 | 1 | 0 | 0 | 0 | 0 | 0 | 0 | 0 | 0 | 0 | 0 | 0 | L | 19-37 |
| 10/17 | Dolphins | Р | 0 | 0 | 0 | 0.0 | 0.0 | 0 | 0 | 0 | 0 | 0 | 0 | 0 | 0 | 0 | 0 | 0 | 0 | 0 | 0 | 0 | 0 | 0 | 0 | 0 | W | 23-20 |
| 10/31 | at Seahawks | S | 1 | 0 | 1 | 0.0 | 0.0 | 0 | 0 | 0 | 0 | 0 | 0 | 0 | 0 | 0 | 0 | 0 | 0 | 0 | 0 | 0 | 0 | 0 | 0 | 0 | L | 7-31 |
| 11/07 | Bills | Р | 1 | 0 | 1 | 0.0 | 0.0 | 0 | 0 | 0 | 0 | 0 | 0 | 0 | 0 | 0 | 0 | 0 | 0 | 0 | 0 | 0 | 0 | 0 | 0 | 0 | W | 9-6 |
| 11/14 | at Colts | Р | 2 | 2 | 0 | 1.0 | 12.0 | 1 | 12 | 1 | 0 | 0 | 0 | 0 | 0 | 0 | 0 | 0 | 0 | 0 | 0 | 0 | 0 | 0 | 0 | 0 | L | 17-23 |
| 11/21 | 49ers | S | 2 | 0 | 2 | 0.0 | 0.0 | 0 | 0 | 0 | 0 | 0 | 0 | 0 | 0 | 0 | 0 | 0 | 0 | 0 | 0 | 0 | 0 | 0 | 0 | 0 | L | 10-30 |
| 11/28 | Falcons | S | 0 | 0 | 0 | 0.0 | 0.0 | 0 | 0 | 1 | 0 | 0 | 0 | 0 | 0 | 0 | 0 | 0 | 0 | 0 | 0 | 0 | 0 | 0 | 0 | 0 | L | 14-21 |
| 12/05 | at Rams | | | | | | | | | | | IN | ACT | IVE | | | | | | | | | | | | | L | 7-37 |
| 12/12 | at Titans | Р | 4 | 3 | 1 | 0.0 | 0.0 | 0 | 0 | 0 | 0 | 0 | 0 | 0 | 0 | 0 | 0 | 0 | 0 | 0 | 0 | 0 | 0 | 0 | 0 | 0 | L | 0-20 |
| 12/19 | Texans | S | 3 | 3 | 0 | 0.0 | 0.0 | 1 | 1 | 0 | 0 | 0 | 0 | 0 | 1 | 0 | 0 | 0 | 0 | 0 | 0 | 0 | 0 | 0 | 0 | 0 | L | 16-30 |
| 12/26 | at Jets | S | 6 | 3 | 3 | 0.0 | 0.0 | 0 | 0 | 0 | 0 | 0 | 0 | 0 | 0 | 0 | 0 | 0 | 0 | 0 | 0 | 0 | 0 | 0 | 0 | 0 | L | 21-26 |
| 01/02 | at Patriots | Р | 5 | 4 | 1 | 0.0 | 0.0 | 0 | 0 | 0 | 0 | 0 | 0 | 0 | 0 | 0 | 0 | 0 | 0 | 0 | 0 | 0 | 0 | 0 | 0 | 0 | L | 10-50 |
| 01/09 | Colts | Р | 2 | 2 | 0 | 0.0 | 0.0 | 0 | 0 | 0 | 0 | 0 | 0 | 0 | 0 | 0 | 1 | 0 | 0 | 0 | 0 | 0 | 0 | 0 | 0 | 0 | W | 26-11 |
| 2021 TO | OTALS | 16-8 | 46 | 26 | 20 | 1.0 | 12.0 | 2 | 13 | 2 | 0 | 0 | 0 | 0 | 2 | 0 | 1 | 0 | 0 | 0 | 0 | 0 | 0 | 0 | 0 | 0 | 3-14 | |



BLAKE HANCE 73

POSITION: OFFENSIVE LINEMAN HT: 6-5 WT: 310 DOB: 1-11-1996 **COLLEGE: NORTHWESTERN** HOMETOWN: JACKSONVILLE, ILL.

ACQ: W (S.F.)-'22 EXP: 3rd YEAR



KEY TRANSACTIONS

- Originally signed by Buffalo as a rookie free agent on 5/9/19
 Signed by Washington on 6/3/19
 Signed to Jacksonville's practice squad on 9/2/19
 Signed by the New York Jets on 9/23/20

- Signed by Cleveland on 1/2/21
 Re-signed by Cleveland on 4/13/22
- Claimed off waivers by San Francisco on 8/31/22
- Claimed off waivers by Jacksonville on 11/1/22

PRO

Jaguars (2022)

- 1/7 vs. TEN: Saw action on special teams
 1/1 at HOU: Saw action on offense and special teams
 12/22 at NYJ: Replaced Brandon Scherff after he briefly left the game with an ankle injury and saw action on special teams
- 12/18 vs. DAL: Saw action on special teams
- 12/11 at TEN: Saw action on special teams
- 12/4 at DET: Saw action at guard and on special teams
- 11/27 vs. BAL: Saw action on special teams
 11/13 at K.C.: Saw action on special teams
 11/6 vs. L.V.: Saw action on special teams

49ers (2022)

• Played in six games and allowed zero sacks

Browns (2021)

• Played in 17 games with eight starts

- Appeared in 51 games with 46 starts in four years at Northwestern
 Started all 13 games in 2017, four at left guard and nine at left tackle
 Started 8 games as a freshman in 2015 and was named to the Big Ten All-Freshman Team

- Attended Jacksonville High School in Ilinois where he earned four varisty letters as a tight end, defensive end, and long snapper
 Recorded 113 catches for 1,459 yards and seven touchdowns as well as 104 tackles and 9.0 sacks
 Also played four years of varsity basketball, earning the team's offensive MVP honor and was a two-year starting pitcher in varsity
- Earned an undergraduate degree in economics and master's degree in management studies

| | | | | BLAKE HANCE'S NFL REGULAR SEASON STATISTICS |
|--------|----------|----|----|---|
| DATE | TEAM | GP | GS | |
| 2019 | Redskins | 0 | 0 | |
| 2020 | Jets | 0 | 0 | |
| 2021 | Browns | 17 | 8 | |
| 2022 | Browns | 0 | 0 | |
| | | | | Went from Cleveland to San Francisco. |
| 2022 | 49ers | 6 | 0 | |
| | | | | Went from San Francisco to Jacksonville. |
| 2022 | Jaguars | 1 | 0 | |
| 2022 | TOTAL | 7 | 0 | |
| NFL TO | TALS | 24 | 8 | |
| | | | | |

| | BLAKE HANCE'S NFL POSTSEASON STATISTICS | | | | | | | | | | | |
|--------|---|----|----|--|--|--|--|--|--|--|--|--|
| DATE | TEAM | GP | GS | | | | | | | | | |
| 2020 | Browns | 2 | 0 | | | | | | | | | |
| NFL TO | TALS | 2 | 0 | | | | | | | | | |



2022 GAME-BY-GAME REGULAR-SEASON STATISTICS (BROWNS/49ERS/JAGUARS)

| DATE | OPPONENT | P/S | | W/L | SCORE |
|--------|--------------|-----|--|------|--------|
| 09/11 | at Panthers | | DID NOT PLAY | W | 26-24 |
| | | | Went from Browns to 49ers . | | |
| 09/18 | Seahawks | Р | | W | 27-7 |
| 09/25 | at Broncos | Р | | L | 10-11 |
| 10/03 | Rams | Р | | W | 24-9 |
| 10/09 | at Panthers | Р | | W | 37-15 |
| 10/16 | at Falcons | Р | | L | 14-28 |
| 10/23 | Chiefs | Р | | L | 23-44 |
| 10/30 | at Rams | | DID NOT PLAY | W | 31-14 |
| | | | Went from 49ers to Jaguars . | | |
| 11/06 | Raiders | Р | - | W | 27-20 |
| | | | Went from Jaguars to 49ers . | | |
| 11/13 | Chargers | | DID NOT PLAY | W | 22-16 |
| 11/21 | at Cardinals | | DID NOT PLAY | W | 38-10 |
| 11/27 | Saints | | DID NOT PLAY | W | 13-0 |
| 12/04 | Dolphins | | DID NOT PLAY | W | 33-17 |
| 12/11 | Buccaneers | | DID NOT PLAY | W | 35-7 |
| 12/15 | at Seahawks | | DID NOT PLAY | W | 21-13 |
| 12/24 | Commanders | | DID NOT PLAY | W | 37-20 |
| 01/01 | at Raiders | | DID NOT PLAY | W | 37-34+ |
| 01/08 | Cardinals | | DID NOT PLAY | W | 38-13 |
| 2022 T | OTALS | 7-0 | | 15-3 | |

^{+ -} Overtime

2021 GAME-BY-GAME REGULAR-SEASON STATISTICS (BROWNS)

| DATE | OPPONENT | P/S | W/L | SCORE |
|---------|-------------|------|-----|-------|
| 09/12 | at Chiefs | Р | L | 29-33 |
| 09/19 | Texans | Р | W | 31-21 |
| 09/26 | Bears | Р | W | 26-6 |
| 10/03 | at Vikings | Р | W | 14-7 |
| 10/10 | at Chargers | S | L | 42-47 |
| 10/17 | Cardinals | S | L | 14-37 |
| 10/21 | Broncos | S | W | 17-14 |
| 10/31 | Steelers | Р | L | 10-15 |
| 11/07 | at Bengals | S | W | 41-16 |
| 11/14 | at Patriots | S | L | 7-45 |
| 11/21 | Lions | S | W | 13-10 |
| 11/28 | at Ravens | Р | L | 10-16 |
| 12/12 | Ravens | Р | W | 24-22 |
| 12/20 | Raiders | S | L | 14-16 |
| 12/25 | at Packers | S | L | 22-24 |
| 01/03 | at Steelers | Р | L | 14-26 |
| 01/09 | Bengals | Р | W | 21-16 |
| 2021 TO | OTALS | 17-8 | 8-9 | |



JAMYCAL HASTY 22

POSITION: RUNNING BACK HT: 5-8 WT: 205 DOB: 9-12-1996 **COLLEGE: BAYLOR HOMETOWN: LONGVIEW, TEXAS**

ACQ: W (S.F.)-'22 EXP: 3rd YEAR



KEY TRANSACTIONS

- Originally signed with San Francisco on 4/28/20
 Signed to San Francisco's practice squad on 9/6/20
 Waived by San Francisco on 8/30/22

- Claimed off waivers by Jacksonville on 8/31/22

PRO

2022 (Jaguars)

- 1/7 vs. TEN: Saw action at running back and on special teams... Rushed for 5 yards on three attempts
- 1/1 at HOU: Saw action at running back and on special teams... Rushed for 33 yards on 10 attempts, including one touchdown... Caught six
- passes for 23 yards
 12/22 at NYJ: Saw action at running back and on special teams... Rushed for 10 yards on three attempts and caught one pass for 11 yards
 12/18 vs. DAL: Saw action at running back and on special teams and rushed for 13 yards on one attempt
- 12/11 at TEN: Saw action at running back and on special teams and rushed for 13 yards on four attempts
- /4 at DET: Saw action at running back and on special teams
- 11/27 vs. BAL: Saw action at running back and rushed for 28 yards on 12 attempts... Caught five passes for 67 yards and the first touchdown reception of his career, which was also the longest reception of his career... Hasty finished with a career-high 95 scrimmage
- 11/13 at K.C.: Saw action at running back and on special teams.... Rushed for 4 yards on one attempt
 11/6 vs. L.V.: Saw action at running back and on special teams... Rushed for 6 yards on three attempts and caught one pass for five yards
 10/30 vs. DEN: Saw action at running back and on special teams... Rushed for 13 yards on four attempts... Recorded one special teams

- 10/23 vs. NYG: Saw action at running back and on special teams... Rushed for six yards on one attempt 10/16 at IND: Saw action at running back and on special teams... Rushed for 57 yards on three attempts to tie his career high and scored one touchdown on a career-long 61-yard run
- 10/9 vs. HOU: Saw action at running back and rushed for 6 yards on one attempt
- 10/2 at PHI: Saw action on offense and special teams and recorded two receptions for 22 yards
- 9/25 at LAC: Saw action on offense and special teams
- 9/18 vs. IND: Saw action on special teams
- 9/11 at WAS: Saw action at running back and on special teams

2021 (49ers)

Played in 11 games and rushed for 68 yards

2020 (49ers)

Played in eight games and rushed for 148 yards

- 2019 All-Big 12 honorable mention
 Played 45 games with 16 career starts
- Rushed for 1,998 yards on 386 attempts and 15 touchdows

Earned a degree in Health, Kinesiology, and Leisure Studies

| | JAMYCAL HASTY'S NFL REGULAR SEASON RUSHING/RECEIVING STATISTICS | | | | | | | | | | | | |
|--------|---|----|----|-----|------|------|-----|----|-----|------|------|-----|----|
| | RUSHING RECEIVING | | | | | | | | | | | | |
| DATE | TEAM | GP | GS | NO. | YDS. | AVG. | LG | TD | NO. | YDS. | AVG. | LG | TD |
| 2020 | 49ers | 8 | 0 | 39 | 148 | 3.8 | 20 | 1 | 7 | 33 | 4.7 | 16 | 0 |
| 2021 | 49ers | 11 | 0 | 16 | 68 | 4.3 | 21 | 1 | 23 | 157 | 6.8 | 23 | 0 |
| 2022 | Jaguars | 17 | 0 | 46 | 194 | 4.2 | 61t | 2 | 20 | 126 | 6.3 | 28t | 1 |
| NFL TO | TALS | 36 | 0 | 101 | 410 | 4.1 | 61T | 4 | 50 | 316 | 6.3 | 28T | 1 |

| | JAMYCAL HASTY'S NFL POSTSEASON RUSHING/RECEIVING STATISTICS | | | | | | | | | | | | |
|--------|---|----|----|-----|------|------|----|----|-----|------|------|----|----|
| | RUSHING RECEIVING | | | | | | | | | | | | |
| DATE | TEAM | GP | GS | NO. | YDS. | AVG. | LG | TD | NO. | YDS. | AVG. | LG | TD |
| 2021 | 49ers | 3 | 0 | 0 | 0 | 0.0 | 0 | 0 | 1 | 6 | 6.0 | 6 | 0 |
| NFL TO | TALS | 3 | 0 | 0 | 0 | 0.0 | 0 | 0 | 1 | 6 | 6.0 | 6 | 0 |



| | JAMYCAL HASTY'S NFL REGULAR SEASON RETURN STATISTICS | | | | | | | | | | | | |
|--------|--|------|------|------|----|----|-----|----|------|------|----|----|--|
| | KICKOFF RETURNS PUNT RETURNS | | | | | | | | | | | | |
| DATE | TEAM | RET. | YDS. | AVG. | LG | TD | NO. | FC | YDS. | AVG. | LG | TD | |
| 2020 | 49ers | 3 | 57 | 19.0 | 21 | 0 | 0 | 0 | 0 | 0.0 | 0 | 0 | |
| 2021 | 49ers | 9 | 145 | 16.1 | 28 | 0 | 0 | 0 | 0 | 0.0 | 0 | 0 | |
| 2022 | Jaguars | 4 | 97 | 24.3 | 29 | 0 | 0 | 0 | 0 | 0.0 | 0 | 0 | |
| NFL TO | TALS | 16 | 299 | 18.7 | 0 | 0 | 0 | 0 | 0.0 | 0 | 0 | | |

| | JAMYCAL HASTY'S NFL POSTSEASON RETURN STATISTICS | | | | | | | | | | | | |
|--------|--|------|------|------|----|----|-----|----|------|------|----|----|--|
| | KICKOFF RETURNS PUNT RETURNS | | | | | | | | | | | | |
| DATE | TEAM | RET. | YDS. | AVG. | LG | TD | NO. | FC | YDS. | AVG. | LG | TD | |
| 2021 | 49ers | 3 | 61 | 20.3 | 32 | 0 | 0 | 0 | 0 | 0.0 | 0 | 0 | |
| NFL TO | TALS | 3 | 61 | 20.3 | 32 | 0 | 0 | 0 | 0 | 0.0 | 0 | 0 | |

SINGLE-GAME HIGHS: RUSHING/RECEIVING

| Rush Attempts | 12 vs. Baltimore Ravens, Nov 27, 2022 | All-Purpose Yards | 95 vs. Baltimore Ravens, Nov 27, 2022 |
|--------------------|---|------------------------|--|
| | 12 at Seattle Seahawks, Nov 01, 2020 | | 74 vs. New York Giants, Oct 23, 2022 |
| Rushing Yards | 57 at Indianapolis Colts, Oct 16, 2022 | Kickoff Returns | 3 vs. New York Giants, Oct 23, 2022 |
| | 57 at New England Patriots, Oct 25, 2020 | | 3 at Cincinnati Bengals, Dec 12, 2021 |
| Rushing Average | 6.3 at New England Patriots, Oct 25, 2020 | Kickoff Return Yards | 68 vs. New York Giants, Oct 23, 2022 |
| | 4.1 vs. Los Angeles Rams, Oct 18, 2020 | | 63 at Cincinnati Bengals, Dec 12, 2021 |
| Longest Runs | 61t at Indianapolis Colts, Oct 16, 2022 | Longest Kickoff Return | 29 vs. Denver Broncos, Oct 30, 2022 |
| | 21 at Philadelphia Eagles, Sep 19, 2021 | | 28 vs. Houston Texans, Jan 02, 2022 |
| Rushing TDs | 1 at Detroit Lions, Sep 12, 2021 | Kickoff Return Average | 22.7 vs. New York Giants, Oct 23, 2022 |
| | 1 at Seattle Seahawks, Nov 01, 2020 | | 21.0 at Cincinnati Bengals, Dec 12, 2021 |
| Receptions | 6 at Houston Texans, Jan 01, 2023 | Special Teams Tackles | 1 vs. Houston Texans, Jan 02, 2022 |
| | 5 vs. Baltimore Ravens, Nov 27, 2022 | | 1 at Seattle Seahawks, Dec 05, 2021 |
| Receiving Yards | 67 vs. Baltimore Ravens, Nov 27, 2022 | | 4 more at 1. |
| | 29 at Chicago Bears, Oct 31, 2021 | Most TDs | 1 at Houston Texans, Jan 01, 2023 |
| Receiving Average | 13.4 vs. Baltimore Ravens, Nov 27, 2022 | | 1 vs. Baltimore Ravens, Nov 27, 2022 |
| | 8.7 at Tennessee Titans, Dec 23, 2021 | | 3 more at 1. |
| Longest Receptions | 28t vs. Baltimore Ravens, Nov 27, 2022 | Miscellaneous Tackles | 1 vs. Indianapolis Colts, Oct 24, 2021 |
| | 24 vs. Baltimore Ravens, Nov 27, 2022 | | |

SINGLE-GAME HIGHS - POSTSEASON: RUSHING/RECEIVING

| Receptions | 1 at Los |
|--------------------|----------|
| Receiving Yards | 6 at Los |
| Longest Receptions | 6 at Los |
| All-Purpose Yards | 32 at Gr |
| | 00 . 0 |

1 at Los Angeles Rams, Jan 30, 2022 6 at Los Angeles Rams, Jan 30, 2022 6 at Los Angeles Rams, Jan 30, 2022 32 at Green Bay Packers, Jan 22, 2022 29 at Dallas Cowboys, Jan 16, 2022 Kickoff Returns

Kickoff Return Yards

Longest Kickoff Return

2 at Dallas Cowboys, Jan 16, 2022 1 at Green Bay Packers, Jan 22, 2022 32 at Green Bay Packers, Jan 22, 2022 29 at Dallas Cowboys, Jan 16, 2022 32 at Green Bay Packers, Jan 22, 2022 16 at Dallas Cowboys, Jan 16, 2022

2022 GAME-BY-GAME REGULAR-SEASON STATISTICS (JAGUARS)

| | | | | RU | SHING | | | RECEIVING | | | | | | |
|---------------------------------|---------------|------|-----|------|-------|-----|----|-----------|------|------|-----|----|-----|--------|
| DATE | OPPONENT | P/S | NO. | YDS. | AVG. | LG | TD | NO. | YDS. | AVG. | LG | TD | W/L | SCORE |
| 09/11 | at Commanders | Р | 0 | 0 | 0.0 | 0 | 0 | 0 | 0 | 0.0 | 0 | 0 | L | 22-28 |
| 09/18 | Colts | Р | 0 | 0 | 0.0 | 0 | 0 | 0 | 0 | 0.0 | 0 | 0 | W | 24-0 |
| 09/25 | at Chargers | Р | 0 | 0 | 0.0 | 0 | 0 | 0 | 0 | 0.0 | 0 | 0 | W | 38-10 |
| 10/02 | at Eagles | Р | 0 | 0 | 0.0 | 0 | 0 | 2 | 22 | 11.0 | 15 | 0 | L | 21-29 |
| 10/09 | Texans | Р | 1 | 6 | 6.0 | 6 | 0 | 0 | 0 | 0.0 | 0 | 0 | L | 6-13 |
| 10/16 | at Colts | Р | 3 | 57 | 19.0 | 61t | 1 | 0 | 0 | 0.0 | 0 | 0 | L | 27-34 |
| 10/23 | Giants | Р | 1 | 6 | 6.0 | 6 | 0 | 0 | 0 | 0.0 | 0 | 0 | L | 17-23 |
| 10/30 | Broncos | Р | 4 | 13 | 3.3 | 12 | 0 | 3 | -3 | -1.0 | 3 | 0 | L | 17-21 |
| 11/06 | Raiders | Р | 3 | 6 | 2.0 | 4 | 0 | 1 | 5 | 5.0 | 5 | 0 | W | 27-20 |
| 11/13 | at Chiefs | Р | 1 | 4 | 4.0 | 4 | 0 | 1 | -1 | -1.0 | -1 | 0 | L | 17-27 |
| 11/27 | Ravens | Р | 12 | 28 | 2.3 | 13 | 0 | 5 | 67 | 13.4 | 28t | 1 | W | 28-27 |
| 12/04 | at Lions | Р | 0 | 0 | 0.0 | 0 | 0 | 0 | 0 | 0.0 | 0 | 0 | L | 14-40 |
| 12/11 | at Titans | Р | 4 | 13 | 3.3 | 10 | 0 | 0 | 0 | 0.0 | 0 | 0 | W | 36-22 |
| 12/18 | Cowboys | Р | 1 | 13 | 13.0 | 13 | 0 | 1 | 2 | 2.0 | 2 | 0 | W | 40-34+ |
| 12/22 | at Jets | Р | 3 | 10 | 3.3 | 6 | 0 | 1 | 11 | 11.0 | 11 | 0 | W | 19-3 |
| 01/01 | at Texans | Р | 10 | 33 | 3.3 | 11 | 1 | 6 | 23 | 3.8 | 11 | 0 | W | 31-3 |
| Saturda , Jan. 7 8:15 p.m | ĺ | Р | 3 | 5 | 1.7 | 3 | 0 | 0 | 0 | 0.0 | 0 | 0 | W | 20-16 |
| 2022 TO | | 17-0 | 46 | 194 | 4.2 | 61T | 2 | 20 | 126 | 6.3 | 28T | 1 | 9-8 | |

+ - Overtime



2021 GAME-BY-GAME REGULAR-SEASON STATISTICS (49ERS)

| | | | | RU: | SHING | | | | REC | EIVING | | | | |
|---------|--------------|------|-----|------|-------|----|-----------|--------|------|--------|----|----|------|--------|
| DATE | OPPONENT | P/S | NO. | YDS. | AVG. | LG | TD | NO. | YDS. | AVG. | LG | TD | W/L | SCORE |
| 09/12 | at Lions | Р | 1 | 3 | 3.0 | 3t | 1 | 1 | 15 | 15.0 | 15 | 0 | W | 41-33 |
| 09/19 | at Eagles | Р | 5 | 38 | 7.6 | 21 | 0 | 4 | 21 | 5.3 | 8 | 0 | W | 17-11 |
| 09/26 | Packers | | | | | [| DID NOT P | PLAY | | | | | L | 28-30 |
| 10/03 | Seahawks | | | | | [| DID NOT P | PLAY | | | | | L | 21-28 |
| 10/10 | at Cardinals | | | | | [| DID NOT P | PLAY | | | | | L | 10-17 |
| 10/24 | Colts | Р | 3 | 1 | 0.3 | 2 | 0 | 3 | 15 | 5.0 | 9 | 0 | L | 18-30 |
| 10/31 | at Bears | Р | 3 | 4 | 1.3 | 2 | 0 | 2 | 29 | 14.5 | 23 | 0 | W | 33-22 |
| 11/07 | Cardinals | Р | 1 | 2 | 2.0 | 2 | 0 | 3 | 11 | 3.7 | 5 | 0 | L | 17-31 |
| 11/15 | Rams | | | | | 0N | INACTIV | E LIST | | | | | W | 31-10 |
| 11/21 | at Jaguars | | | | | 0N | INACTIV | E LIST | | | | | W | 30-10 |
| 11/28 | Vikings | | | | | 0N | INACTIV | E LIST | | | | | W | 34-26 |
| 12/05 | at Seahawks | Р | 0 | 0 | 0.0 | 0 | 0 | 0 | 0 | 0.0 | 0 | 0 | L | 23-30 |
| 12/12 | at Bengals | Р | 0 | 0 | 0.0 | 0 | 0 | 3 | 10 | 3.3 | 4 | 0 | W | 26-23+ |
| 12/19 | Falcons | Р | 1 | 13 | 13.0 | 13 | 0 | 1 | 3 | 3.0 | 3 | 0 | W | 31-13 |
| 12/23 | at Titans | Р | 1 | 3 | 3.0 | 3 | 0 | 3 | 26 | 8.7 | 12 | 0 | L | 17-20 |
| 01/02 | Texans | Р | 0 | 0 | 0.0 | 0 | 0 | 1 | 6 | 6.0 | 6 | 0 | W | 23-7 |
| 01/09 | at Rams | Р | 1 | 4 | 4.0 | 4 | 0 | 2 | 21 | 10.5 | 13 | 0 | W | 27-24+ |
| 2021 TO | OTALS | 11-0 | 16 | 68 | 4.3 | 21 | 1 | 23 | 157 | 6.8 | 23 | 0 | 10-7 | |

^{+ -} Overtime

2021 GAME-BY-GAME POSTSEASON STATISTICS (49ERS)

| | | | | RUS | HING | | | | REC | EIVING | | | | |
|---------|------------|-----|-----|------|------|----|----|-----|------|--------|----|----|-----|-------|
| DATE | OPPONENT | P/S | NO. | YDS. | AVG. | LG | TD | NO. | YDS. | AVG. | LG | TD | W/L | SCORE |
| 01/16 | at Cowboys | Р | 0 | 0 | 0.0 | 0 | 0 | 0 | 0 | 0.0 | 0 | 0 | W | 23-17 |
| 01/22 | at Packers | Р | 0 | 0 | 0.0 | 0 | 0 | 0 | 0 | 0.0 | 0 | 0 | W | 13-10 |
| 01/30 | at Rams | Р | 0 | 0 | 0.0 | 0 | 0 | 1 | 6 | 6.0 | 6 | 0 | L | 17-20 |
| 2021 TO | DTALS | 3-0 | 0 | 0 | 0.0 | 0 | 0 | 1 | 6 | 6.0 | 6 | 0 | 2-1 | |



TRE HERNDON 37

POSITION: CORNERBACK HT: 5-11 | WT: 190 | DOB: 3-5-1996 **COLLEGE: VANDERBILT** HOMETOWN: CHATTANOOGA, TENN.

ACQ: FA-'18 **EXP: 5th YEAR**



@ 423hern



@423hern_



Originally signed by Jacksonville as an undrafted rookie on 4/30/18

2022 (Jaguars)

- 1/7 vs. TEN: Saw action on defense and special teams and recorded two tackles (one solo), including one tackle for loss, and one QB hit
- 1/1 at HOU: Saw action on defense and special teams and recorded three tackles (two solo)
 12/22 at NYJ: Saw action at cornerback and on special teams and recorded four solo tackles, including one tackle for loss, and one fumble
- 12/18 vs. DAL: Saw action at cornerback and on special teams and recorded four solo tackles
 12/11 at TEN: Saw action at cornerback and recorded three total tackles (two solo) and two passes defensed
- 12/4 at DET: Inactive
- 11/27 vs. BAL: Inactive
- 11/13 at K.C.: Saw action at cornerback and on special teams and recorded one solo tackle
 11/6 vs. L.V.: Saw action at cornerback and on special teams... Recorded three total tackles, one pass defensed and one forced fumble
- 10/30 vs. DEN: Saw action at cornerback and on special teams and recorded five solo tackles
- 10/23 vs. NYG: Saw action at cornerback and on special teams and recorded three tackles (two solo) and one pass defensed 10/16 at IND: Saw action on special teams and recorded one special teams tackle
- 10/9 vs. HOU: Saw action on special teams
- 10/2 at PHI: Saw action on special teams 9/25 at LAC: Started at cornerback and recorded six tackles (five solo) and one pass defensed
- 9/18 vs. IND: Saw action on defense and special teams
- 9/11 at WAS: Saw action on special teams

2021 (Jaguars)

- Appeared in nine games making three starts... Had 17 total tackles inclduing one tackle for loss
 10/17 vs. MIA: Started at nickel cornerback and recorded five total tackles (three solo), including one tackle for loss
- 9/30 at CIN: Started at nickel in his first game of the 2021 season... Recorded five solo tackles

2020 (Jaguars)

- Saw action in all 16 games on the year, starting in 12... Amassed a career-high 76 tackles (64 solo), five passes defensed and 1.0 sack
- 11/22 vs. PIT: Started at cornerback and notched a season-high seven tackles and one pass defensed
- 12/13 vs. TEN: Started at cornerback, tying a career-best nine tackles (seven solo) and notched one pass defensed

2019 (Jaguars)

- Appeared in all 16 games, making 14 starts and led the team in both passes defensed (13) and INTs (three)... Also amassed 54 tackles (41
- 9/15 at HOU: Recorded his first career start at cornerback, registering four tackles (three solo) and one pass defensed
- 12/22 at ATL: Started and posted three solo tackles, two passes defensed and one INT

- Tallied seven tackles (six solo) in 11 appearances
- 9/9 at NYG: Saw action on special teams and recorded one special teams tackle in his NFL debut

- Played both outside cornerback and nickel back for the Commodores
 Appeared in 48 career games with 36 starts and totaled 126 tackles (93 solo), 25 passes defensed, 2.5 tackles for a loss, 2.0 sacks and two INTs
- Started 29 consecutive games starting his sophomore to senior season

- Three-year starter at East Hamilton (Chattanooga, Tenn.) High School where he helped the Hurricanes to a 10-3 record and 5A state playoffs in his senior year
 Named to Chattanooga Times-Free Press' "Best of Preps Team" and sportswriters' first-team all-state squad
 First football player from East Hamilton High School to sign a SEC scholarship
 Engaged to his fiancé, Treyleana, on July 17, 2021
 Son of Sabrina and Willie Herndon Jr.

- Has two dogs, a hound mix named Rambo and an American bull dog named Ali
- Herndon, along with his fiancé, Treyleana, donated 10,000 meals to Feeding Northeast Florida to those in need during COVID-19
- Has a strong passion for real estate investment



| | | | | TR | E HER | NDO | N'S N | FL RE | GULA | R SEA | SON D | EFEN | ISIVE | STA | 1811 | CS | | | | | | | | | | | |
|--------|--|----|----|-----|-------|-----|-------|-------|------|-------|-------|------|-------|-----|------|----|---|----|----|-----|----|---|---|----|----|---|---|
| | 018 Jaguars 11 0 7 6 1 0 0 0.0 0.0 0 0 0 0 0 0 0 0 0 0 0 6 4 2 0 0 0 0 0 0 0 0 0 0 0 0 0 0 0 0 0 0 | | | | | | | | | | | | | | SC | | | | | | | | | | | | |
| DATE | TEAM | GP | GS | TK | S | Α | TFL | YDS | SK | YDS | QBH | NO | YDS | G | TD | PD | 픾 | FR | TD | YDS | TK | S | Α | FF | FR | S | Α |
| 2018 | Jaguars | 11 | 0 | 7 | 6 | 1 | 0 | 0 | 0.0 | 0.0 | 0 | 0 | 0 | 0 | 0 | 0 | 0 | 0 | 0 | 0 | 6 | 4 | 2 | 0 | 0 | 0 | 0 |
| 2019 | Jaguars | 16 | 14 | 54 | 41 | 13 | 1 | 5 | 0.0 | 0.0 | 0 | 3 | 0 | 0 | 0 | 13 | 0 | 0 | 0 | 0 | 1 | 1 | 0 | 0 | 0 | 0 | 0 |
| 2020 | Jaguars | 16 | 12 | 76 | 64 | 12 | 4 | 16 | 1.0 | 8.0 | 2 | 0 | 0 | 0 | 0 | 5 | 0 | 0 | 0 | 0 | 0 | 0 | 0 | 0 | 0 | 0 | 0 |
| 2021 | Jaguars | 9 | 3 | 17 | 12 | 5 | 1 | 0 | 0.0 | 0.0 | 0 | 0 | 0 | 0 | 0 | 0 | 0 | 0 | 0 | 0 | 0 | 0 | 0 | 0 | 0 | 0 | 0 |
| 2022 | Jaguars | 15 | 1 | 34 | 27 | 7 | 2 | 2 | 0.0 | 0.0 | 1 | 0 | 0 | 0 | 0 | 5 | 1 | 1 | 0 | 14 | 2 | 0 | 2 | 0 | 0 | 0 | 0 |
| NFL TO | TALS | 67 | 30 | 188 | 150 | 38 | 8 | 23 | 1.0 | 8.0 | 3 | 3 | 0 | 0 | 0 | 23 | 1 | 1 | 0 | 14 | 9 | 5 | 4 | 0 | 0 | 0 | 0 |

SINGLE-GAME HIGHS: DEFENSIVE

| Total Tackles | 9 vs. Tennessee Titans, Dec 13, 2020 9 at Minnesota Vikings, Dec 06, 2020 | Fumble Recoveries Tackles For Loss | 1 at New York Jets, Dec 22, 2022 2 vs. Houston Texans, Nov 08, 2020 |
|-----------------|--|---------------------------------------|--|
| | 1 more at 9. | | 1 vs. Tennessee Titans, Jan 07, 2023 |
| Solo Tackles | 8 at Minnesota Vikings, Dec 06, 2020 | | 5 more at 1. |
| | 7 at Indianapolis Colts, Jan 03, 2021 | Interceptions | 2 vs. New York Jets, Oct 27, 2019 |
| | 2 more at 7. | · | 1 at Atlanta Falcons, Dec 22, 2019 |
| Sacks | 1.0 vs. Houston Texans, Nov 08, 2020 | Special Teams Tackles | 2 vs. Tennessee Titans, Sep 23, 2018 |
| Passes Defensed | 2 at Tennessee Titans, Dec 11, 2022 | · | 1 at Los Angeles Chargers, Sep 25, 2022 |
| | 2 at Atlanta Falcons, Dec 22, 2019 | | 5 more at 1. |
| | 3 more at 2. | Longest Opponent's Fumble Ret | urn 14 at New York Jets, Dec 22, 2022 |
| Forced Fumbles | 1 vs. Las Vegas Raiders, Nov 06, 2022 | | |

2022 GAME-BY-GAME REGULAR-SEASON STATISTICS (JAGUARS)


| | | | | | | TΑ | CKLE | S | | | ١N | ITERCI | ΕPΤ | IONS | | | 0. F | UMB | 3 | | | ST | | | MIS | C | | |
|-----------------------------------|---------------|------|----|----|---|-----|------|-----|-----|-----|----|--------|-----|------|----|----|------|-----|-----|----|---|----|----|----|-----|---|-----|--------|
| DATE | OPPONENT | P/S | TK | S | Α | SK | YDS | TFL | YDS | QBH | NO | YDS | LG | TD | PD | FF | FR | TD | YDS | TK | S | A | FF | FR | S | Α | W/L | SCORE |
| 09/11 | at Commanders | Р | 0 | 0 | 0 | 0.0 | 0.0 | 0 | 0 | 0 | 0 | 0 | 0 | 0 | 0 | 0 | 0 | 0 | 0 | 0 | 0 | 0 | 0 | 0 | 0 | 0 | L | 22-28 |
| 09/18 | Colts | Р | 0 | 0 | 0 | 0.0 | 0.0 | 0 | 0 | 0 | 0 | 0 | 0 | 0 | 0 | 0 | 0 | 0 | 0 | 0 | 0 | 0 | 0 | 0 | 0 | 0 | W | 24-0 |
| 09/25 | at Chargers | S | 6 | 5 | 1 | 0.0 | 0.0 | 0 | 0 | 0 | 0 | 0 | 0 | 0 | 1 | 0 | 0 | 0 | 0 | 1 | 0 | 1 | 0 | 0 | 0 | 0 | W | 38-10 |
| 10/02 | at Eagles | Р | 0 | 0 | 0 | 0.0 | 0.0 | 0 | 0 | 0 | 0 | 0 | 0 | 0 | 0 | 0 | 0 | 0 | 0 | 0 | 0 | 0 | 0 | 0 | 0 | 0 | L | 21-29 |
| 10/09 | Texans | Р | 0 | 0 | 0 | 0.0 | 0.0 | 0 | 0 | 0 | 0 | 0 | 0 | 0 | 0 | 0 | 0 | 0 | 0 | 0 | 0 | 0 | 0 | 0 | 0 | 0 | L | 6-13 |
| 10/16 | at Colts | Р | 0 | 0 | 0 | 0.0 | 0.0 | 0 | 0 | 0 | 0 | 0 | 0 | 0 | 0 | 0 | 0 | 0 | 0 | 1 | 0 | 1 | 0 | 0 | 0 | 0 | L | 27-34 |
| 10/23 | Giants | Р | 3 | 1 | 2 | 0.0 | 0.0 | 0 | 0 | 0 | 0 | 0 | 0 | 0 | 1 | 0 | 0 | 0 | 0 | 0 | 0 | 0 | 0 | 0 | 0 | 0 | L | 17-23 |
| 10/30 | Broncos | Р | 5 | 5 | 0 | 0.0 | 0.0 | 0 | 0 | 0 | 0 | 0 | 0 | 0 | 0 | 0 | 0 | 0 | 0 | 0 | 0 | 0 | 0 | 0 | 0 | 0 | L | 17-21 |
| 11/06 | Raiders | Р | 3 | 3 | 0 | 0.0 | 0.0 | 0 | 0 | 0 | 0 | 0 | 0 | 0 | 1 | 1 | 0 | 0 | 0 | 0 | 0 | 0 | 0 | 0 | 0 | 0 | W | 27-20 |
| 11/13 | at Chiefs | Р | 1 | 1 | 0 | 0.0 | 0.0 | 0 | 0 | 0 | 0 | 0 | 0 | 0 | 0 | 0 | 0 | 0 | 0 | 0 | 0 | 0 | 0 | 0 | 0 | 0 | L | 17-27 |
| 11/27 | Ravens | | | | | | | | | | | IN | IAC | TIVE | | | | | | | | | | | | | W | 28-27 |
| 12/04 | at Lions | | | | | | | | | | | IN | IAC | TIVE | | | | | | | | | | | | | L | 14-40 |
| 12/11 | at Titans | Р | 3 | 1 | 2 | 0.0 | 0.0 | 0 | 0 | 0 | 0 | 0 | 0 | 0 | 2 | 0 | 0 | 0 | 0 | 0 | 0 | 0 | 0 | 0 | 0 | 0 | W | 36-22 |
| 12/18 | Cowboys | Р | 4 | 4 | 0 | 0.0 | 0.0 | 0 | 0 | 0 | 0 | 0 | 0 | 0 | 0 | 0 | 0 | 0 | 0 | 0 | 0 | 0 | 0 | 0 | 0 | 0 | W | 40-34+ |
| 12/22 | at Jets | Р | 4 | 4 | 0 | 0.0 | 0.0 | 1 | 1 | 0 | 0 | 0 | 0 | 0 | 0 | 0 | 1 | 0 | 14 | 0 | 0 | 0 | 0 | 0 | 0 | 0 | W | 19-3 |
| 01/01 | at Texans | Р | 3 | 2 | 1 | 0.0 | 0.0 | 0 | 0 | 0 | 0 | 0 | 0 | 0 | 0 | 0 | 0 | 0 | 0 | 0 | 0 | 0 | 0 | 0 | 0 | 0 | W | 31-3 |
| Saturda , Jan. 7 I 8:15 p.m | | Р | 2 | 1 | 1 | 0.0 | 0.0 | 1 | 1 | 1 | 0 | 0 | 0 | 0 | 0 | 0 | 0 | 0 | 0 | 0 | 0 | 0 | 0 | 0 | 0 | 0 | W | 20-16 |
| 2022 TO | TALS | 15-1 | 34 | 27 | 7 | 0.0 | 0.0 | 2 | 2 | 1 | 0 | 0 | 0 | 0 | 5 | 1 | 1 | 0 | 14 | 2 | 0 | 2 | 0 | 0 | 0 | 0 | 9-8 | |

^{+ -} Overtime

2021 GAME-BY-GAME REGULAR-SEASON STATISTICS (JAGUARS)

| | | | | | | TA | CKLE | S | | | I | NTER | CEP | TIC | ONS | | (|). Fl | JMB | | | | ŝΤ | | | MIS | C | | |
|---------|-------------|-----|----|----|---|-----|------|-----|-----|-----|-------|-------|------|-------------|------|-----|-----|-------|-----|-----|----|---|----|----|----|-----|---|------|-------|
| DATE | OPPONENT | P/S | TK | S | Α | SK | YDS | TFL | YDS | QBH | NO | YD | S L | G 1 | TD I | PD | FF | FR | TD | YDS | ΤK | S | Α | FF | FR | S | Α | W/L | SCORE |
| 09/12 | at Texans | | | | | | | | | | | | INA | CTI | VE | | | | | | | | | | | | | L | 21-37 |
| 09/19 | Broncos | | | | | | | | | | | | INA | CTI | VE | | | | | | | | | | | | | L | 13-23 |
| 09/26 | Cardinals | | | | | | | | | | | | INA | CTI | VE | | | | | | | | | | | | | L | 19-31 |
| 09/30 | at Bengals | S | 5 | 5 | 0 | 0.0 | 0.0 | 0 | 0 | 0 | 0 | | 0 | 0 | 0 | 0 | 0 | 0 | 0 | 0 | 0 | 0 | 0 | 0 | 0 | 0 | 0 | L | 21-24 |
| 10/10 | Titans | Р | 3 | 2 | 1 | 0.0 | 0.0 | 0 | 0 | 0 | 0 | | 0 | 0 | 0 | 0 | 0 | 0 | 0 | 0 | 0 | 0 | 0 | 0 | 0 | 0 | 0 | L | 19-37 |
| 10/17 | Dolphins | S | 5 | 3 | 2 | 0.0 | 0.0 | 1 | 0 | 0 | 0 | | 0 | 0 | 0 | 0 | 0 | 0 | 0 | 0 | 0 | 0 | 0 | 0 | 0 | 0 | 0 | W | 23-20 |
| 10/31 | at Seahawks | Р | 0 | 0 | 0 | 0.0 | 0.0 | 0 | 0 | 0 | 0 | | 0 | 0 | 0 | 0 | 0 | 0 | 0 | 0 | 0 | 0 | 0 | 0 | 0 | 0 | 0 | L | 7-31 |
| 11/07 | Bills | | | | | | | | | | | | INA | СТІ | VE | Ċ | | | | · | | | | | | | | W | 9-6 |
| 11/14 | at Colts | | | | | | | | | | | | INA | СТІ | VE | | | | | | | | | | | | | L | 17-23 |
| 11/21 | 49ers | | | | | | | | | | | | INA | СТІ | VE | | | | | | | | | | | | | L | 10-30 |
| 11/28 | Falcons | Р | 0 | 0 | 0 | 0.0 | 0.0 | 0 | 0 | 0 | 0 | | 0 | 0 | 0 | 0 | 0 | 0 | 0 | 0 | 0 | 0 | 0 | 0 | 0 | 0 | 0 | L | 14-21 |
| 12/05 | at Rams | Р | 0 | 0 | 0 | 0.0 | 0.0 | 0 | 0 | 0 | 0 | | 0 | 0 | 0 | 0 | 0 | 0 | 0 | 0 | 0 | 0 | 0 | 0 | 0 | 0 | 0 | L | 7-37 |
| 12/12 | at Titans | | | | | | | | | , | | | INA | СТІ | VE | Ţ, | | | | | | | | | ď | | | L | 0-20 |
| 12/19 | Texans | Р | 0 | 0 | 0 | 0.0 | 0.0 | 0 | 0 | 0 | 0 | | 0 | 0 | 0 | 0 | 0 | 0 | 0 | 0 | 0 | 0 | 0 | 0 | 0 | 0 | 0 | L | 16-30 |
| 12/26 | at Jets | | | | | | | | | Ċ |)ID N | NOT I | PLAY | / (N | ION- | INĴ | URY |) | | | | | | | | | | L | 21-26 |
| 01/02 | at Patriots | S | 1 | 0 | 1 | 0.0 | 0.0 | 0 | 0 | 0 | 0 | | 0 | 0 | 0 | 0 | 0 | 0 | 0 | 0 | 0 | 0 | 0 | 0 | 0 | 0 | 0 | L | 10-50 |
| 01/09 | Colts | Р | 3 | 2 | 1 | 0.0 | 0.0 | 0 | 0 | 0 | 0 | | 0 | 0 | 0 | 0 | 0 | 0 | 0 | 0 | 0 | 0 | 0 | 0 | 0 | 0 | 0 | W | 26-11 |
| 2021 TO | TALS | 9-3 | 17 | 12 | 5 | 0.0 | 0.0 | 1 | 0 | 0 | 0 | | 0 | 0 | 0 | 0 | 0 | 0 | 0 | 0 | 0 | 0 | 0 | 0 | 0 | 0 | 0 | 3-14 | |





RAYSHAWN JENKINS 2

POSITION: SAFETY HT: 6-1 WT: 200 DOB: 1-25-1994 COLLEGE: MIAMI (FLA.)

HOMETOWN: ST. PETERSBURG, FLA.

ACQ: UFA (LAC)-'21 EXP: 6th YEAR



Jenkz 26



@jenkz_26



- Originally drafted by the Los Angeles Chargers in the fourth round (113th overall) of the 2017 draft
 Signed by Jacksonville as an unrestricted free agent on 3/15/21

PRO

2022 (Jaguars)

- 1/7 vs. TEN: Started at safety and recorded seven tackles (four solo), 1.0 sack, one pass defensed, and one forced fumble that was returned by OLB Josh Allen for the game-winnig touchdown to secure the AFC South title
 1/1 at HOU: Started at safety and recorded five tackles (four solo), including one tackle for loss
 12/22 at NYJ: Started at safety and recorded eight tackles (four solo), including one tackle for loss
 12/18 vs. DAL: Started at safety and recorded a career-high 18 tackles (nine solo) and a single-game career-high two interceptions, including a pick-6 to give the Jaguars the win in overtime... Accorning to Pro Football Reference, Jenkins is the only player in NFL history to record at least 18 tackles and two interceptions in a game
 12/11 at TEN: Started at safety and posted four tackles (three solo)
 12/11 at TEN: Started at safety and posted five tackles (three solo)
- 12/4 at DET: Started at safety and posted five tackles (three solo)
- 11/27 vs. BAL: Started at safety and recorded seven tackles (five solo) and one forced fumble
- 11/13 at K.C.: Started at safety and recorded five tackles (four solo) and one forced fumble
 11/6 vs. L.V.: Started at safety and posted five tackles (two solo), including one tackle for loss, before leaving the game early with a head
- 10/30 vs. DEN: Started at safety and recorded nine tackles (eight solo)
 10/23 vs. NYG: Started at safety and recorded five takles (three solo) and two passes defensed
 10/16 at IND: Started at safety and recorded eight tackles (seven solo) and one pass defensed

- 10/9 vs. HOU: Started at safety and recorded a career-high 12 tackles (seven solo) 10/2 at PHI: Started at safety and recorded six tackles (four solo) and one pass defensed
- 9/25 at LAC: Started at safety and recorded five tackles (four solo)
- 9/18 vs. IND: Started at safety and recorded three tackles (two solo), four passes defensed and one interception
- 9/11 at WAS: Started at safety and recorded two tackles (one solo), one QB hit and one pass defensed

2021 (Jaguars)

- Voted a team captain for the 2021 season
- Started in 14 games and tallied 66 tackles (49 solo), including one tackle for loss and recorded three passes defensed 11/14 at IND: Started at safety and recorded six total tackles (four solo) and one special teams tackle
- 9/12 at HOU: Started at safety and had six solo tackles, one tackle for loss, one pass defensed and one QB hit in his Jaguars debut

2020 (Chargersn

• Played and started in 15 games... Had a career-high 84 tackles (58 solo), four tackles for loss and two interceptions... Also had 1.0 sack and tied a career high with four passes defensed

2019 (Chargers)

- Started all 16 games at safety, registering 52 tackles (34 solo) and two tackles for loss
 Recorded three INTs and four passes defensed on the year... Had three tackles on special teams

2018 (Chargers)

- Appeared in 15 contests with one start at safety Posted 13 tackles (eight solo)... Recorded a half-sack, the first of his career, and 1.5 tackles for loss... Registered 10 tackles on special
- Started both postseason games at safety, recording 12 tackles (eight solo)... Added a special teams tackle

2017 (Chargers)

- Played in 15 games, missing one with a concussion
 Totaled five tackles (four solo), a pass defensed and 11 tackles on special teams, pinning the opponent inside their own 20 four times

- Played four seasons (2012-13, '15-16) at Miami with a medical redshirt in 2014, appearing in 49 career games with 33 starts
- Finished with 201 tackles, including eight tackles for loss and 1.5 sacks
- Posted nine INTs, 28 passes defensed and a fumble recovery
- Earned honorable mention All-Atlantic Coast Conference as a senior when he ranked third on the team with 76 tackles (56 solo) while leading the team with two INTs.

PERSONAL

- Attended the 2022 DUUUVAL draft party at Daily's Place as a player panelist
- Has 17 siblings
- Played youth football with teammate Shaquill Griffin
- Earned a degree in criminology with a minor in sports administration from Miami
- Played quarterback, wide receiver, running back and defensive back at Admiral Farragut Academy in St. Petersburg, Fla.



- Also ran track as was named the school's Athlete of the Year after winning the 1A state title in the 110-meter hurdles and finishing second in the 300-meter hurdles.
- Lettered four years in football and three in track & field

| | | | | RAYS | HAWI | N JEN | KINS | ' NFL | REGL | ILAR S | SEASO | N DE | FENSI | VE S1 | ATI | STICS | 3 | | | | | | | | | | |
|--------|----------|----|----|------|------|-------|------|-------|------|--------|-------|------|-------|-------|-----|-------|----|------|-----|-----|----|----|----|----|----|-----|---|
| | | | | | | | TAC | KLES | | | | | NTER | CEPTI | ONS | ; | | 0. F | UME | 3 | | | ST | | | MIS | C |
| DATE | TEAM | GP | GS | TK | S | Α | TFL | YDS | SK | YDS | QBH | NO | YDS | LG | TD | PD | FF | FR | TD | YDS | TK | S | Α | FF | FR | S | Α |
| 2017 | Chargers | 15 | 0 | 5 | 4 | 1 | 0 | 0 | 0.0 | 0.0 | 1 | 0 | 0 | 0 | 0 | 1 | 0 | 0 | 0 | 0 | 8 | 6 | 2 | 0 | 0 | 0 | 0 |
| 2018 | Chargers | 15 | 1 | 13 | 8 | 5 | 1 | 1 | 0.5 | 3.5 | 2 | 0 | 0 | 0 | 0 | 0 | 0 | 0 | 0 | 0 | 10 | 5 | 5 | 0 | 0 | 0 | 0 |
| 2019 | Chargers | 16 | 16 | 53 | 34 | 19 | 2 | 9 | 0.0 | 0.0 | 0 | 3 | 10 | 8 | 0 | 4 | 0 | 0 | 0 | 0 | 1 | 0 | 1 | 0 | 0 | 0 | 0 |
| 2020 | Chargers | 15 | 15 | 81 | 56 | 25 | 4 | 9 | 1.0 | 6.0 | 1 | 2 | 23 | 23 | 0 | 4 | 0 | 0 | 0 | 0 | 3 | 2 | 1 | 0 | 0 | 0 | 0 |
| 2021 | Jaguars | 14 | 14 | 66 | 49 | 17 | 1 | 0 | 0.0 | 0.0 | 1 | 0 | 0 | 0 | 0 | 3 | 0 | 0 | 0 | 0 | 7 | 7 | 0 | 0 | 0 | 0 | 0 |
| 2022 | Jaguars | 17 | 17 | 112 | 71 | 41 | 3 | 9 | 1.0 | 0.0 | 2 | 3 | 64 | 52t | 1 | 12 | 3 | 0 | 0 | 0 | 4 | 2 | 2 | 0 | 0 | 0 | 0 |
| NFL TO | TALS | 92 | 63 | 330 | 222 | 108 | 11 | 28 | 2.5 | 9.5 | 7 | 8 | 97 | 52T | 1 | 24 | 3 | 0 | 0 | 0 | 33 | 22 | 11 | 0 | 0 | 0 | 0 |

| | | | | R/ | IYS | ΑV | VN JE | NKINS | ' NFL | POST | SEASO | IN DE | FENSI | VE S | ATI | STICS | S | | | | | | | | | | |
|--------|----------|----|----|----|-----|----|-------|-------|-------|------|-------|-------|-------|------|-----|-------|----|------|-----|-----|----|---|----|----|----|-----|----|
| | | | | | | | T/ | ACKLE | S | | | | NTERO | EPTI | ONS | 3 | | 0. F | UME | 3 | | | ST | | | MI: | SC |
| DATE | TEAM | GP | GS | TK | S | Α | TFL | YDS | SK | YDS | QBH | NO | YDS | LG | TD | PD | FF | FR | TD | YDS | TK | S | Α | FF | FR | S | Α |
| 2018 | Chargers | 2 | 2 | 12 | 8 | 4 | 0 | 0 | 0.0 | 0.0 | 0 | 0 | 0 | 0 | 0 | 0 | 0 | 0 | 0 | 0 | 1 | 0 | 1 | 0 | 0 | 0 | 0 |
| NFL TO | TALS | 2 | 2 | 12 | 8 | 4 | 0 | 0 | 0.0 | 0.0 | 0 | 0 | 0 | 0 | 0 | 0 | 0 | 0 | 0 | 0 | 1 | 0 | 1 | 0 | 0 | 0 | 0 |

SINGLE-GAME HIGHS: DEFENSIVE

| Total Tackles | 18 vs. Dallas Cowboys, Dec 18, 2022 12 vs. Houston Texans, Oct 09, 2022 | Tackles For Loss | 2 vs. Carolina Panthers, Sep 27, 2020 2 at Miami Dolphins, Sep 29, 2019 |
|-----------------|--|---------------------------|--|
| Solo Tackles | 9 vs. Dallas Cowboys, Dec 18, 2022 7 at Indianapolis Colts, Oct 16, 2022 4 more at 7. | Interceptions | 2 vs. Dallas Cowboys, Dec 18, 2022 1 vs. Indianapolis Colts, Sep 18, 2022 5 more at 1. |
| Sacks | 1.0 vs. Tennessee Titans, Jan 07, 2023 1.0 vs. Carolina Panthers, Sep 27, 2020 | Interception Return Yards | 54 vs. Dallas Cowboys, Dec 18, 2022 23 at Denver Broncos, Nov 01, 2020 |
| Passes Defensed | 4 vs. Indianapolis Colts, Sep 18, 2022 2 vs. Dallas Cowboys, Dec 18, 2022 2 more at 2. | Special Teams Tackles | 3 vs. Denver Broncos, Nov 18, 2018 3 at Cleveland Browns, Oct 14, 2018 |
| Forced Fumbles | 1 vs. Tennessee Titans, Jan 07, 2023 1 vs. Baltimore Ravens, Nov 27, 2022 1 more at 1. | | |

SINGLE-GAME HIGHS - POSTSEASON: DEFENSIVE

| Total Tackles | 9 at New England Patriots, Jan 13, 2019 | Special Teams Tackles | 1 at Baltimore Ravens, Jan 06, 2019 |
|----------------------|---|-----------------------|-------------------------------------|
| | 3 at Baltimore Ravens, Jan 06, 2019 | | |

Solo Tackles 5 at New England Patriots, Jan 13, 2019 3 at Baltimore Ravens, Jan 06, 2019

2022 GAME-BY-GAME REGULAR-SEASON STATISTICS (JAGUARS)

| | | | | | | TA | CKLES | 5 | | | II. | ITERC | EPTI | ONS | | | 0. F | UME | } | | S | T | | MI | SC | | |
|------------------------------------|---------------|-------|-----|----|----|-----|-------|-----|-----|-----|-----|-------|------|-----|----|----|------|-----|-----|----|-----|------|----|----|----|-----|--------|
| DATE | OPPONENT | P/S | TK | S | Α | SK | YDS | TFL | YDS | QBH | ИО | YDS | LG | TD | PD | FF | FR | TD | YDS | TK | SA | \ FF | FR | S | Α | W/L | SCORE |
| 09/11 | at Commanders | S | 2 | 1 | 1 | 0.0 | 0.0 | 0 | 0 | 1 | 0 | 0 | 0 | 0 | 1 | 0 | 0 | 0 | 0 | 0 | 0 (| 0 (| 0 | 0 | 0 | L | 22-28 |
| 09/18 | Colts | S | 3 | 2 | 1 | 0.0 | 0.0 | 0 | 0 | 0 | 1 | 10 | 10 | 0 | 4 | 0 | 0 | 0 | 0 | 0 | 0 (| 0 (| 0 | 0 | 0 | W | 24-0 |
| 09/25 | at Chargers | S | 5 | 4 | 1 | 0.0 | 0.0 | 0 | 0 | 0 | 0 | 0 | 0 | 0 | 0 | 0 | 0 | 0 | 0 | 0 | 0 (| 0 (| 0 | 0 | 0 | W | 38-10 |
| 10/02 | at Eagles | S | 6 | 4 | 2 | 0.0 | 0.0 | 0 | 0 | 0 | 0 | 0 | 0 | 0 | 1 | 0 | 0 | 0 | 0 | 0 | 0 (| 0 (| 0 | 0 | 0 | L | 21-29 |
| 10/09 | Texans | S | 12 | 7 | 5 | 0.0 | 0.0 | 0 | 0 | 0 | 0 | 0 | 0 | 0 | 0 | 0 | 0 | 0 | 0 | 0 | 0 (| 0 (| 0 | 0 | 0 | L | 6-13 |
| 10/16 | at Colts | S | 8 | 7 | 1 | 0.0 | 0.0 | 0 | 0 | 0 | 0 | 0 | 0 | 0 | 1 | 0 | 0 | 0 | 0 | 0 | 0 (| 0 (| 0 | 0 | 0 | L | 27-34 |
| 10/23 | Giants | S | 5 | 3 | 2 | 0.0 | 0.0 | 0 | 0 | 0 | 0 | 0 | 0 | 0 | 2 | 0 | 0 | 0 | 0 | 0 | 0 (| 0 (| 0 | 0 | 0 | L | 17-23 |
| 10/30 | Broncos | S | 7 | 5 | 2 | 0.0 | 0.0 | 0 | 0 | 0 | 0 | 0 | 0 | 0 | 0 | 0 | 0 | 0 | 0 | 1 | 0 | 0 | 0 | 0 | 0 | L | 17-21 |
| 11/06 | Raiders | S | 5 | 2 | 3 | 0.0 | 0.0 | 1 | 2 | 0 | 0 | 0 | 0 | 0 | 0 | 0 | 0 | 0 | 0 | 0 | 0 (| 0 (| 0 | 0 | 0 | W | 27-20 |
| 11/13 | at Chiefs | S | 5 | 4 | 1 | 0.0 | 0.0 | 0 | 0 | 0 | 0 | 0 | 0 | 0 | 0 | 1 | 0 | 0 | 0 | 0 | 0 (| 0 (| 0 | 0 | 0 | L | 17-27 |
| 11/27 | Ravens | S | 7 | 5 | 2 | 0.0 | 0.0 | 0 | 0 | 0 | 0 | 0 | 0 | 0 | 0 | 1 | 0 | 0 | 0 | 0 | 0 (| 0 (| 0 | 0 | 0 | W | 28-27 |
| 12/04 | at Lions | S | 5 | 3 | 2 | 0.0 | 0.0 | 0 | 0 | 0 | 0 | 0 | 0 | 0 | 0 | 0 | 0 | 0 | 0 | 0 | 0 (| 0 (| 0 | 0 | 0 | L | 14-40 |
| 12/11 | at Titans | S | 4 | 3 | 1 | 0.0 | 0.0 | 0 | 0 | 0 | 0 | 0 | 0 | 0 | 0 | 0 | 0 | 0 | 0 | 2 | 1 | 0 | 0 | 0 | 0 | W | 36-22 |
| 12/18 | Cowboys | S | 18 | 9 | 9 | 0.0 | 0.0 | 0 | 0 | 0 | 2 | 54 | 52 | 1 | 2 | 0 | 0 | 0 | 0 | 0 | 0 (| 0 (| 0 | 0 | 0 | W | 40-34+ |
| 12/22 | at Jets | S | 8 | 4 | 4 | 0.0 | 0.0 | 1 | 7 | 0 | 0 | 0 | 0 | 0 | 0 | 0 | 0 | 0 | 0 | 1 | 1 (| 0 (| 0 | 0 | 0 | W | 19-3 |
| 01/01 | at Texans | S | 5 | 4 | 1 | 0.0 | 0.0 | 1 | 0 | 0 | 0 | 0 | 0 | 0 | 0 | 0 | 0 | 0 | 0 | 0 | 0 (| 0 (| 0 | 0 | 0 | W | 31-3 |
| Saturday , Jan. 7 l 8:15 p.m | | S | 7 | 4 | 3 | 1.0 | 0.0 | 0 | 0 | 1 | 0 | 0 | 0 | 0 | 1 | 1 | 0 | 0 | 0 | 0 | 0 (| 0 | 0 | 0 | 0 | W | 20-16 |
| 2022 TO | TALS | 17-17 | 112 | 71 | 41 | 1.0 | 0.0 | 3 | 9 | 2 | 3 | 64 | 52T | 1 | 12 | 3 | 0 | 0 | 0 | 4 | 2 2 | 2 0 | 0 | 0 | 0 | 9-8 | |

+ - Overtime

2021 GAME-BY-GAME REGULAR-SEASON STATISTICS (JAGUARS)

| | | | | | | ΤA | CKLES | 5 | | | IN | ITERCI | РΤ | IONS | | | 0. F | UME | 3 | | 5 | T | | | MIS | С | | |
|---------|-------------|-------|----|----|----|-----|-------|-----|-----|-----|------|--------|----|------|-----|----|------|-----|-----|----|----|-----|---|----|-----|---|------|-------|
| DATE | OPPONENT | P/S | TK | S | Α | SK | YDS | TFL | YDS | QBH | NO | YDS | LG | TD | PD | FF | FR | TD | YDS | ΤK | S. | A F | F | FR | S | Α | W/L | SCORE |
| 09/12 | at Texans | S | 6 | 6 | 0 | 0.0 | 0.0 | 1 | 0 | 1 | 0 | 0 | 0 | 0 | 1 | 0 | 0 | 0 | 0 | 0 | 0 | 0 | 0 | 0 | 0 | 0 | L | 21-37 |
| 09/19 | Broncos | S | 6 | 6 | 0 | 0.0 | 0.0 | 0 | 0 | 0 | 0 | 0 | 0 | 0 | 1 | 0 | 0 | 0 | 0 | 0 | 0 | 0 | 0 | 0 | 0 | 0 | L | 13-23 |
| 09/26 | Cardinals | S | 2 | 2 | 0 | 0.0 | 0.0 | 0 | 0 | 0 | 0 | 0 | 0 | 0 | 0 | 0 | 0 | 0 | 0 | 0 | 0 | 0 | 0 | 0 | 0 | 0 | L | 19-31 |
| 09/30 | at Bengals | S | 7 | 3 | 4 | 0.0 | 0.0 | 0 | 0 | 0 | 0 | 0 | 0 | 0 | 0 | 0 | 0 | 0 | 0 | 1 | 1 | 0 | 0 | 0 | 0 | 0 | L | 21-24 |
| 10/10 | Titans | S | 5 | 4 | 1 | 0.0 | 0.0 | 0 | 0 | 0 | 0 | 0 | 0 | 0 | 0 | 0 | 0 | 0 | 0 | 0 | 0 | 0 | 0 | 0 | 0 | 0 | L | 19-37 |
| 10/17 | Dolphins | S | 9 | 6 | 3 | 0.0 | 0.0 | 0 | 0 | 0 | 0 | 0 | 0 | 0 | 1 | 0 | 0 | 0 | 0 | 1 | 1 | 0 | 0 | 0 | 0 | 0 | W | 23-20 |
| 10/31 | at Seahawks | S | 6 | 4 | 2 | 0.0 | 0.0 | 0 | 0 | 0 | 0 | 0 | 0 | 0 | 0 | 0 | 0 | 0 | 0 | 0 | 0 | 0 | 0 | 0 | 0 | 0 | L | 7-31 |
| 11/07 | Bills | S | 2 | 2 | 0 | 0.0 | 0.0 | 0 | 0 | 0 | 0 | 0 | 0 | 0 | 0 | 0 | 0 | 0 | 0 | 2 | 2 | 0 | 0 | 0 | 0 | 0 | W | 9-6 |
| 11/14 | at Colts | S | 6 | 4 | 2 | 0.0 | 0.0 | 0 | 0 | 0 | 0 | 0 | 0 | 0 | 0 | 0 | 0 | 0 | 0 | 1 | 1 | 0 | 0 | 0 | 0 | 0 | L | 17-23 |
| 11/21 | 49ers | S | 2 | 2 | 0 | 0.0 | 0.0 | 0 | 0 | 0 | 0 | 0 | 0 | 0 | 0 | 0 | 0 | 0 | 0 | 0 | 0 | 0 | 0 | 0 | 0 | 0 | L | 10-30 |
| 11/28 | Falcons | S | 6 | 5 | 1 | 0.0 | 0.0 | 0 | 0 | 0 | 0 | 0 | 0 | 0 | 0 | 0 | 0 | 0 | 0 | 2 | 2 | 0 | 0 | 0 | 0 | 0 | L | 14-21 |
| 12/05 | at Rams | S | 6 | 2 | 4 | 0.0 | 0.0 | 0 | 0 | 0 | 0 | 0 | 0 | 0 | 0 | 0 | 0 | 0 | 0 | 0 | 0 | 0 | 0 | 0 | 0 | 0 | L | 7-37 |
| 12/12 | at Titans | S | 3 | 3 | 0 | 0.0 | 0.0 | 0 | 0 | 0 | 0 | 0 | 0 | 0 | 0 | 0 | 0 | 0 | 0 | 0 | 0 | 0 | 0 | 0 | 0 | 0 | L | 0-20 |
| 12/19 | Texans | S | 0 | 0 | 0 | 0.0 | 0.0 | 0 | 0 | 0 | 0 | 0 | 0 | 0 | 0 | 0 | 0 | 0 | 0 | 0 | 0 | 0 | 0 | 0 | 0 | 0 | L | 16-30 |
| 12/26 | at Jets | | | | | | | | | | | NJURE | DR | ESEF | RVE | | | | | | | | | | | | L | 21-26 |
| 01/02 | at Patriots | | | | | | | | | | П | NJURE | DR | ESEF | RVE | | | | | | | | | | | | L | 10-50 |
| 01/09 | Colts | | | | | | | | | | - 11 | NJURE | DR | ESEF | RVE | | | | | | | | | | | | W | 26-11 |
| 2021 TO | TALS | 14-14 | 66 | 49 | 17 | 0.0 | 0.0 | 1 | 0 | 1 | 0 | 0 | 0 | 0 | 3 | 0 | 0 | 0 | 0 | 7 | 7 | 0 | 0 | 0 | 0 | 0 | 3-14 | |



CALEB JOHNSON 57

POSITION: LINEBACKER HT: 6-2 WT: 220 DOB: 7-28-1998 **COLLEGE: HOUSTON BAPTIST** HOMETOWN: POINT LOMA, CALIF. ACQ: W (CHI)-'22 EXP: 2nd YEAR



KEY TRANSACTIONS

- Originally signed as a rookie free agent by Chicago on 5/14/21
 Claimed off of waivers by Jacksonville on 9/1/22

PRO

2022 (Jaguars)

- 1/7 vs. TEN: Saw action on 15 special teams snaps and recorded one special teams tackle
- 1/1 at HOU: Saw action on 17 special teams snaps and recorded two special teams tackles 12/22 at NYJ: Saw action on 14 special teams snaps 12/18 vs. DAL: Saw action on 21 special teams snaps 12/11 at TEN: Saw action on 17 special teams snaps 12/11 at TEN: Saw action on 17 special teams snaps

- 12/4 at DET: Saw action on 16 special teams snaps and recorded one special teams tackle 11/27 vs. BAL: Saw action on 17 special teams snaps
- 11/27 vs. BAL: Saw action on 17 special teams snaps
 11/13 at K.C.: Saw action on 17 special teams snaps and recorded two special teams tackles and one forced fumble
 11/6 vs. L.V.: Saw action on 17 special teams snaps and recorded one special teams tackle
 10/30 vs. DEN: Saw action on 20 special teams snaps
 10/23 vs. NYG: Saw action on 13 special teams snaps
 10/16 at IND: Saw action on 17 special teams snaps and recorded two special teams tackles
 10/9 vs. HOU: Saw action on 15 special teams snaps

- 10/9 vs. HOU: Saw action on 15 special teams snaps
- 10/2 at PHI: Saw action on 16 special teams snaps and recorded one special teams tackle 9/25 at LAC: Saw action on 16 special teams snaps

- 9/18 vs. IND: Saw action on 16 special teams snaps
 9/11 at WAS: Saw action on 17 special teams snaps

2021 (Bears)

- Played in 14 games with Chicago, primarily on special teams... Tallied seven special teams tackles and one fumble recovery
 9/26/21 at CLE: Recovered a fumble on special teams

COLLEGE

- Three-year starter at Houston Baptist... Became first player in Houston Baptist football program's seven-year history to sign with NFL team
 Named Southland Conference co-defensive player of the year in 2020 after recording 49 tackles while playing in just four games
 Ranks first all-time in school history with seven fumble recoveries, second with 10.0 sacks and third with 278 tackles

| | | | | CA | LEB | J01 | INSO | N'S N | 1 (1 | GULAK | SEAS | ON D | EFENS | WE | SIA | Bill | 8 | | | | | | | | | | |
|--------|---|----|----|----|-----|-----|------|-------|------|-------|------|------|-------|-----|------|------|----|------|------------|-----|----|----|----|----|----|-----|----|
| | | | | | | | T/ | ACKLE | S | | | 11 | ITERC | EPT | IONS | | | 0. F | JMB | | | | ST | | | MIS | SC |
| DATE | TEAM | GP | GS | TK | S | Α | TFL | YDS | SK | YDS | QBH | NO | YDS | LG | TD | PD | FF | FR | TD | YDS | TK | S | Α | FF | FR | S | Α |
| 2021 | Bears | 14 | 0 | 1 | 0 | 1 | 0 | 0 | 0.0 | 0.0 | 0 | 0 | 0 | 0 | 0 | 0 | 0 | 0 | 0 | 0 | 7 | 4 | 3 | 0 | 1 | 0 | 0 |
| 2022 | Jaguars | 13 | 0 | 0 | 0 | 0 | 0 | 0 | 0.0 | 0.0 | | 0 | | | 0 | 0 | 0 | 0 | 0 | 0 | 16 | 10 | 6 | 1 | 0 | 0 | 0 |
| | DATE TEAM GP GS TK S A TFL YDS SK YDS QBH NO YDS LG TD PD FF FR TD YDS TK S A FF FR S 2021 Bears 14 0 1 0 1 0 | | | | | | | | | | | | | | | | | | | | | | | | | | |
| 2022 | Bears | 0 | 0 | 0 | 0 | 0 | 0 | | | | | | | | 0 | 0 | 0 | 0 | 0 | 0 | 0 | 0 | 0 | 0 | 0 | 0 | 0 |
| 2022 | TOTAL | 13 | 0 | 0 | 0 | 0 | 0 | 0 | 0.0 | 0.0 | 0 | 0 | 0 | 0 | 0 | 0 | 0 | 0 | 0 | 0 | 16 | 10 | 6 | 1 | 0 | 0 | 0 |
| NFL TO | TALS | 27 | 0 | 1 | 0 | 1 | 0 | 0 | 0.0 | 0.0 | 0 | 0 | 0 | 0 | 0 | 0 | 0 | 0 | 0 | 0 | 23 | 14 | 9 | 1 | 1 | 0 | 0 |

SINGLE-GAME HIGHS: DEFENSIVE

Total Tackles Special Teams Tackles

1 at Detroit Lions, Nov 25, 2021 3 vs. Detroit Lions, Oct 03, 2021 2 at Houston Texans, Jan 01, 2023 ...4 more at 2.

Special Teams Fumble Recoveries 1 at Cleveland Browns, Sep 26, 2021




2022 GAME-BY-GAME REGULAR-SEASON STATISTICS (JAGUARS)

| | | | | | | T/ | ACKL | ES | | | IN | TERC | EPT | ONS | | | 0. F | UMB | | | | ST | | | MIS | С | | |
|---------|---------------|------|----|---|---|-----|------|-----|-----|-----|----|------|-----|-----|----|----|------|-----|-----|----|---|----|----|----|-----|---|-----|-------|
| DATE | OPPONENT | P/S | TK | S | Α | SK | YDS | TFL | YDS | QBH | NO | YDS | LG | TD | PD | FF | FR | TD | YDS | TK | S | Α | FF | FR | S | Α | W/L | SCORE |
| 09/11 | at Commanders | Р | 0 | 0 | 0 | 0.0 | 0.0 | 0 | 0 | 0 | 0 | 0 | 0 | 0 | 0 | 0 | 0 | 0 | 0 | 2 | 2 | 0 | 0 | 0 | 0 | 0 | L | 22-28 |
| 09/18 | Colts | Р | 0 | 0 | 0 | 0.0 | 0.0 | 0 | 0 | 0 | 0 | 0 | 0 | 0 | 0 | 0 | 0 | 0 | 0 | 1 | 0 | 1 | 0 | 0 | 0 | 0 | W | 24-0 |
| 09/25 | at Chargers | Р | 0 | 0 | 0 | 0.0 | 0.0 | 0 | 0 | 0 | 0 | 0 | 0 | 0 | 0 | 0 | 0 | 0 | 0 | 0 | 0 | 0 | 0 | 0 | 0 | 0 | W | 38-10 |
| 10/02 | at Eagles | Р | 0 | 0 | 0 | 0.0 | 0.0 | 0 | 0 | 0 | 0 | 0 | 0 | 0 | 0 | 0 | 0 | 0 | 0 | 1 | 0 | 1 | 0 | 0 | 0 | 0 | L | 21-29 |
| 10/09 | Texans | Р | 0 | 0 | 0 | 0.0 | 0.0 | 0 | 0 | 0 | 0 | 0 | 0 | 0 | 0 | 0 | 0 | 0 | 0 | 0 | 0 | 0 | 0 | 0 | 0 | 0 | L | 6-13 |
| 10/16 | at Colts | Р | 0 | 0 | 0 | 0.0 | 0.0 | 0 | 0 | 0 | 0 | 0 | 0 | 0 | 0 | 0 | 0 | 0 | 0 | 2 | 0 | 2 | 0 | 0 | 0 | 0 | L | 27-34 |
| 10/23 | Giants | Р | 0 | 0 | 0 | 0.0 | 0.0 | 0 | 0 | 0 | 0 | 0 | 0 | 0 | 0 | 0 | 0 | 0 | 0 | 0 | 0 | 0 | 0 | 0 | 0 | 0 | L | 17-23 |
| 10/30 | Broncos | Р | 0 | 0 | 0 | 0.0 | 0.0 | 0 | 0 | 0 | 0 | 0 | 0 | 0 | 0 | 0 | 0 | 0 | 0 | 0 | 0 | 0 | 0 | 0 | 0 | 0 | L | 17-21 |
| 11/06 | Raiders | Р | 0 | 0 | 0 | 0.0 | 0.0 | 0 | 0 | 0 | 0 | 0 | 0 | 0 | 0 | 0 | 0 | 0 | 0 | 1 | 1 | 0 | 0 | 0 | 0 | 0 | W | 27-20 |
| 11/13 | at Chiefs | Р | 0 | 0 | 0 | 0.0 | 0.0 | 0 | 0 | 0 | 0 | 0 | 0 | 0 | 0 | 0 | 0 | 0 | 0 | 2 | 2 | 0 | 1 | 0 | 0 | 0 | L | 17-27 |
| 11/27 | Ravens | Р | 0 | 0 | 0 | 0.0 | 0.0 | 0 | 0 | 0 | 0 | 0 | 0 | 0 | 0 | 0 | 0 | 0 | 0 | 2 | 0 | 2 | 0 | 0 | 0 | 0 | W | 28-27 |
| 12/04 | at Lions | Р | 0 | 0 | 0 | 0.0 | 0.0 | 0 | 0 | 0 | 0 | 0 | 0 | 0 | 0 | 0 | 0 | 0 | 0 | 1 | 1 | 0 | 0 | 0 | 0 | 0 | L | 14-40 |
| 12/11 | at Titans | Р | 0 | 0 | 0 | 0.0 | 0.0 | 0 | 0 | 0 | 0 | 0 | 0 | 0 | 0 | 0 | 0 | 0 | 0 | 0 | 0 | 0 | 0 | 0 | 0 | 0 | W | 36-22 |
| 2022 TO | TALS | 13-0 | 0 | 0 | 0 | 0.0 | 0.0 | 0 | 0 | 0 | 0 | 0 | 0 | 0 | 0 | 0 | 0 | 0 | 0 | 12 | 6 | 6 | 1 | 0 | 0 | 0 | 5-8 | |

2021 GAME-BY-GAME REGULAR-SEASON STATISTICS (BEARS)

| | | | | | | T | ACKL | ES | | | IN | TERC | ΕΡΤΙ | ONS | | (|). Fl | UMB | | | | ST | | | MIS | C | | |
|---------|---------------|------|----|---|---|-----|------|-----|-----|-----|----|-------|------|-------|------|----|-------|-----|-----|----|---|----|----|----|-----|---|-------|-------|
| DATE | OPPONENT | P/S | TK | S | Α | SK | YDS | TFL | YDS | QBH | NO | YDS | LG | TD | PD | FF | FR | TD | YDS | ΤK | S | Α | FF | FR | S | Α | W/L/T | SCORE |
| 09/12 | at Rams | Р | 0 | 0 | 0 | 0.0 | 0.0 | 0 | 0 | 0 | 0 | 0 | 0 | 0 | 0 | 0 | 0 | 0 | 0 | 0 | 0 | 0 | 0 | 0 | 0 | 0 | L | 14-34 |
| 09/19 | Bengals | Р | 0 | 0 | 0 | 0.0 | 0.0 | 0 | 0 | 0 | 0 | 0 | 0 | 0 | 0 | 0 | 0 | 0 | 0 | 0 | 0 | 0 | 0 | 0 | 0 | 0 | W | 20-17 |
| 09/26 | at Browns | Р | 0 | 0 | 0 | 0.0 | 0.0 | 0 | 0 | 0 | 0 | 0 | 0 | 0 | 0 | 0 | 0 | 0 | 0 | 1 | 1 | 0 | 0 | 1 | 0 | 0 | L | 6-26 |
| 10/03 | Lions | Р | 0 | 0 | 0 | 0.0 | 0.0 | 0 | 0 | 0 | 0 | 0 | 0 | 0 | 0 | 0 | 0 | 0 | 0 | 3 | 2 | 1 | 0 | 0 | 0 | 0 | W | 24-14 |
| 10/10 | at Raiders | Р | 0 | 0 | 0 | 0.0 | 0.0 | 0 | 0 | 0 | 0 | 0 | 0 | 0 | 0 | 0 | 0 | 0 | 0 | 0 | 0 | 0 | 0 | 0 | 0 | 0 | W | 20-9 |
| 10/17 | Packers | | | | | | | | | | | ON IN | IACT | IVE I | LIST | • | | | | | | | | | | | L | 14-24 |
| 10/24 | at Buccaneers | | | | | | | | | | F | RESER | VE/ | COV | ID-1 | 9 | | | | | | | | | | | L | 3-38 |
| 10/31 | 49ers | | | | | | | | | | | ON IN | ACT | IVE I | LIST | • | | | | | | | | | | | L | 22-33 |
| 11/08 | at Steelers | Р | 0 | 0 | 0 | 0.0 | 0.0 | 0 | 0 | 0 | 0 | 0 | 0 | 0 | 0 | 0 | 0 | 0 | 0 | 0 | 0 | 0 | 0 | 0 | 0 | 0 | L | 27-29 |
| 11/21 | Ravens | Р | 0 | 0 | 0 | 0.0 | 0.0 | 0 | 0 | 0 | 0 | 0 | 0 | 0 | 0 | 0 | 0 | 0 | 0 | 0 | 0 | 0 | 0 | 0 | 0 | 0 | L | 13-16 |
| 11/25 | at Lions | Р | 1 | 0 | 1 | 0.0 | 0.0 | 0 | 0 | 0 | 0 | 0 | 0 | 0 | 0 | 0 | 0 | 0 | 0 | 0 | 0 | 0 | 0 | 0 | 0 | 0 | W | 16-14 |
| 12/05 | Cardinals | Р | 0 | 0 | 0 | 0.0 | 0.0 | 0 | 0 | 0 | 0 | 0 | 0 | 0 | 0 | 0 | 0 | 0 | 0 | 1 | 1 | 0 | 0 | 0 | 0 | 0 | L | 22-33 |
| 12/12 | at Packers | Р | 0 | 0 | 0 | 0.0 | 0.0 | 0 | 0 | 0 | 0 | 0 | 0 | 0 | 0 | 0 | 0 | 0 | 0 | 1 | 0 | 1 | 0 | 0 | 0 | 0 | L | 30-45 |
| 12/20 | Vikings | Р | 0 | 0 | 0 | 0.0 | 0.0 | 0 | 0 | 0 | 0 | 0 | 0 | 0 | 0 | 0 | 0 | 0 | 0 | 0 | 0 | 0 | 0 | 0 | 0 | 0 | L | 9-17 |
| 12/26 | at Seahawks | Р | 0 | 0 | 0 | 0.0 | 0.0 | 0 | 0 | 0 | 0 | 0 | 0 | 0 | 0 | 0 | 0 | 0 | 0 | 1 | 0 | 1 | 0 | 0 | 0 | 0 | W | 25-24 |
| 01/02 | Giants | Р | 0 | 0 | 0 | 0.0 | 0.0 | 0 | 0 | 0 | 0 | 0 | 0 | 0 | 0 | 0 | 0 | 0 | 0 | 0 | 0 | 0 | 0 | 0 | 0 | 0 | W | 29-3 |
| 01/09 | at Vikings | Р | 0 | 0 | 0 | 0.0 | 0.0 | 0 | 0 | 0 | 0 | 0 | 0 | 0 | 0 | 0 | 0 | 0 | 0 | 0 | 0 | 0 | 0 | 0 | 0 | 0 | L | 17-31 |
| 2021 TO | TALS | 14-0 | 1 | 0 | 1 | 0.0 | 0.0 | 0 | 0 | 0 | 0 | 0 | 0 | 0 | 0 | 0 | 0 | 0 | 0 | 7 | 4 | 3 | 0 | 1 | 0 | 0 | 6-11 | |



TIM JONES 15

POSITION: WIDE RECEIVER HT: 6-1 WT: 200 DOB: 5-15-1998 **COLLEGE: SOUTHERN MISSISSIPPI** HOMETOWN: BILOXI, MISS. ACQ: FA-'21



@Timnjones5



@timnjones



Originally signed with Jacksonville as an undrafted free agent on 5/1/2021

EXP: 1st YEAR

2022 (Jaguars)

- 1/7 vs. TEN: Saw action at wide receiver
- 1/1 at HOU: Saw action at wide receiver and on special teams
- 12/22 at NYJ: Saw action at wide receiver and on special teams... Had one special teams tackle 12/18 vs. DAL: Saw action at wide receiver and on special teams
- 12/11 at TEN: Saw action at wide receiver and on special teams
- 12/4 at DET: Saw action at wide receiver and on special teams... Caught one pass for 3 yards
- 11/27 vs. BAL: Saw action at wide receiver and on special teams
- 11/13 at K.C.: Saw action at wide receiver and on special teams 11/6 vs. L.V.: Saw action at wide receiver and on special teams

- 10/30 vs. DEN: Saw action at wide receiver and on special teams 10/23 vs. NYG: Saw action at wide receiver and caught one pass for seven yards... Saw action on special teams
- 10/16 at IND: Saw action at wide receiver and on special teams... Caught one pass for 20 yards
- 10/9 vs. HOU: Saw action at wide receiver and on special teams
- 10/2 at PHI: Made his first career NFL start at wide receiver and saw action on special teams
- 9/25 at LAC: Saw action at wide receiver and on special teams
- 9/18 vs. IND: Played 15 special teams snaps
- 9/11 at WAS: Saw action at wide recevier and on special teams

2021 (Jaguars)

Spent season on the practice squad

COLLEGE

- At Southern Mississippie, played in six games during his senior campaign... Caught 30 passes for 480 yards and a career-best four touchdown receptions during the season... Finished his four-year career fourth in receptions at the school (150)
 Started in all 13 games his junior year and was voted Second Team All-Conference USA... Led the team in receptions (73) and second in receiving yards (902)

PERSONAL

- Second-team Class 6A All-State selection by the Mississippi Association of Coaches at wide receiver
 Selected first-team 4-6A All-Region
- Finished prep career with 209 catches for 3,524 yards and 29 touchdowns

| | | | TIN | A JONES' N | FL REGULAR | SEASON RUS | HING/REC | EIVING ST | ATISTICS | | | | |
|--------|---------|----|-----|------------|------------|------------|----------|-----------|----------|------|-------|----|----|
| | | | | | REC | EIVING | | | | RUS | SHING | | |
| DATE | TEAM | GP | GS | NO. | YDS. | AVG. | LG | TD | NO. | YDS. | AVG. | LG | TD |
| 2021 | Jaguars | 0 | 0 | 0 | 0 | 0.0 | 0 | 0 | 0 | 0 | 0.0 | 0 | 0 |
| 2022 | Jaguars | 17 | 1 | 3 | 30 | 10.0 | 20 | 0 | 0 | 0 | 0.0 | 0 | 0 |
| NFL TO | TALS | 17 | 1 | 3 | 30 | 10.0 | 20 | 0 | 0 | 0 | 0.0 | 0 | 0 |

| | | | TIM | JONES' NFL I | REGULAR S | EASON RE1 | TURN STATIS | TICS | | | | |
|--------|---------|------|---------|--------------|-----------|-----------|-------------|------|------------------|------|----|----|
| | | | KICKOFF | RETURNS | | | | | PUNT RETU | RNS | | |
| DATE | TEAM | RET. | YDS. | AVG. | LG | TD | NO. | FC | YDS. | AVG. | LG | TD |
| 2021 | Jaguars | 0 | 0 | 0.0 | 0 | 0 | 0 | 0 | 0 | 0.0 | 0 | 0 |
| 2022 | Jaguars | 0 | 0 | 0.0 | 0 | 0 | 0 | 0 | 0 | 0.0 | 0 | 0 |
| NFL TO | TALS | 0 | 0 | 0.0 | 0 | 0 | 0 | 0 | 0 | 0.0 | 0 | 0 |

SINGLE-GAME HIGHS: RECEIVING

Longest Receptions 20 at Indianapolis Colts, Oct 16, 2022

7 vs. New York Giants, Oct 23, 2022



2022 JACKSONVILLE JAGUARS WEEKLY RELEASE


2022 GAME-BY-GAME REGULAR-SEASON STATISTICS (JAGUARS)

| | | | | REC | EIVING | | | | RU: | SHING | | | | |
|---------------------------------|---------------|------|-----|------|--------|----|----|-----|------|-------|----|----|-----|--------|
| DATE | OPPONENT | P/S | NO. | YDS. | AVG. | LG | TD | NO. | YDS. | AVG. | LG | TD | W/L | SCORE |
| 09/11 | at Commanders | Р | 0 | 0 | 0.0 | 0 | 0 | 0 | 0 | 0.0 | 0 | 0 | L | 22-28 |
| 09/18 | Colts | Р | 0 | 0 | 0.0 | 0 | 0 | 0 | 0 | 0.0 | 0 | 0 | W | 24-0 |
| 09/25 | at Chargers | Р | 0 | 0 | 0.0 | 0 | 0 | 0 | 0 | 0.0 | 0 | 0 | W | 38-10 |
| 10/02 | at Eagles | S | 0 | 0 | 0.0 | 0 | 0 | 0 | 0 | 0.0 | 0 | 0 | L | 21-29 |
| 10/09 | Texans | Р | 0 | 0 | 0.0 | 0 | 0 | 0 | 0 | 0.0 | 0 | 0 | L | 6-13 |
| 10/16 | at Colts | Р | 1 | 20 | 20.0 | 20 | 0 | 0 | 0 | 0.0 | 0 | 0 | L | 27-34 |
| 10/23 | Giants | Р | 1 | 7 | 7.0 | 7 | 0 | 0 | 0 | 0.0 | 0 | 0 | L | 17-23 |
| 10/30 | Broncos | Р | 0 | 0 | 0.0 | 0 | 0 | 0 | 0 | 0.0 | 0 | 0 | L | 17-21 |
| 11/06 | Raiders | Р | 0 | 0 | 0.0 | 0 | 0 | 0 | 0 | 0.0 | 0 | 0 | W | 27-20 |
| 11/13 | at Chiefs | Р | 0 | 0 | 0.0 | 0 | 0 | 0 | 0 | 0.0 | 0 | 0 | L | 17-27 |
| 11/27 | Ravens | Р | 0 | 0 | 0.0 | 0 | 0 | 0 | 0 | 0.0 | 0 | 0 | W | 28-27 |
| 12/04 | at Lions | Р | 1 | 3 | 3.0 | 3 | 0 | 0 | 0 | 0.0 | 0 | 0 | L | 14-40 |
| 12/11 | at Titans | Р | 0 | 0 | 0.0 | 0 | 0 | 0 | 0 | 0.0 | 0 | 0 | W | 36-22 |
| 12/18 | Cowboys | Р | 0 | 0 | 0.0 | 0 | 0 | 0 | 0 | 0.0 | 0 | 0 | W | 40-34+ |
| 12/22 | at Jets | Р | 0 | 0 | 0.0 | 0 | 0 | 0 | 0 | 0.0 | 0 | 0 | W | 19-3 |
| 01/01 | at Texans | Р | 0 | 0 | 0.0 | 0 | 0 | 0 | 0 | 0.0 | 0 | 0 | W | 31-3 |
| Saturda , Jan. 7 8:15 p.m | ĺ | Р | 0 | 0 | 0.0 | 0 | 0 | 0 | 0 | 0.0 | 0 | 0 | W | 20-16 |
| 2022 TO | | 17-1 | 3 | 30 | 10.0 | 20 | 0 | 0 | 0 | 0.0 | 0 | 0 | 9-8 | |

^{+ -} Overtime

2021 GAME-BY-GAME REGULAR-SEASON STATISTICS (JAGUARS)

| | | | | REC | EIVING | | | | RUS | HING | | | | |
|---------|-------------|-----|-----|------|--------|----|-----------|------|------|------|----|----|------|-------|
| DATE | OPPONENT | P/S | NO. | YDS. | AVG. | LG | TD | NO. | YDS. | AVG. | LG | TD | W/L | SCORE |
| 09/12 | at Texans | | | | | N | OT ON ROS | STER | | | | | L | 21-37 |
| 09/19 | Broncos | | | | | N | OT ON ROS | STER | | | | | L | 13-23 |
| 09/26 | Cardinals | | | | | PR | ACTICE S | QUAD | | | | | L | 19-31 |
| 09/30 | at Bengals | | | | | PR | ACTICE S | QUAD | | | | | L | 21-24 |
| 10/10 | Titans | | | | | PR | ACTICE S | QUAD | | | | | L | 19-37 |
| 10/17 | Dolphins | | | | | PR | ACTICE S | QUAD | | | | | W | 23-20 |
| 10/31 | at Seahawks | | | | | PR | ACTICE S | QUAD | | | | | L | 7-31 |
| 11/07 | Bills | | | | | PR | ACTICE S | QUAD | | | | | W | 9-6 |
| 11/14 | at Colts | | | | | PR | ACTICE S | QUAD | | | | | L | 17-23 |
| 11/21 | 49ers | | | | | PR | ACTICE S | QUAD | | | | | L | 10-30 |
| 11/28 | Falcons | | | | | PR | ACTICE S | QUAD | | | | | L | 14-21 |
| 12/05 | at Rams | | | | | PR | ACTICE S | QUAD | | | | | L | 7-37 |
| 12/12 | at Titans | | | | | PR | ACTICE S | QUAD | | | | | L | 0-20 |
| 12/19 | Texans | | | | | PR | ACTICE S | QUAD | | | | | L | 16-30 |
| 12/26 | at Jets | | | | | PR | ACTICE S | QUAD | | | | | L | 21-26 |
| 01/02 | at Patriots | | | | | PR | ACTICE S | QUAD | | | | | L | 10-50 |
| 01/09 | Colts | | | | | PR | ACTICE S | QUAD | | | | | W | 26-11 |
| 2021 TO | DTALS | 0-0 | 0 | 0 | 0.0 | 0 | 0 | 0 | 0 | 0.0 | 0 | 0 | 3-14 | |



ZAY JONES 7

POSITION: WIDE RECEIVER HT: 6-2 WT: 200 DOB: 3-30-1995 **COLLEGE: EAST CAROLINA HOMETOWN: AUSTIN, TEXAS** ACQ: UFA (L.V.)-'22 EXP: 6th YEAR



@zayjones11



@zay



- Originally drafted by Buffalo in the second round (37th overall) in the 2017 draft
 Acquired via trade by Las Vegas from Buffalo on 3/19/19
 Signed by Jacksonville as an unrestricted free agent on 3/16/22

2022 (Jaguars)

- 1/7 vs. TEN: Started at wide receiver and caught four passes for 21 yards
 1/1 at HOU: Started at wide receiver and caught three passes for 24 yards
 12/22 at NYJ: Started at wide receiver and caught one pass for 14 yards
 12/18 vs. DAL: Started at wide receiver and caught six passes for 109 yards and a career-high three touchdowns, marking the third mulit-touchdown game of his career... Jones' 59-yard touchdown reception was the longest of his career... Jones joined Marcedes Lewis (2017), Allen Robinson (2015) and Jimmy Smith (2000) as the only players in franchise history with three receiving TDs in a single game
 12/11 at TEN: Started at wide receiver and caught eight passes for 77 yards and one touchdown
 12/4 at DET: Started at wide receiver and caught two passes for 16 yards
 11/27 vs. BAL: Started at wide receiver and set career highs in receptions (11) and receiving yards (145)... Caught the game-winning two-point conversion

- point conversion

- 11/13 at K.C.: Started at wide receiver and caught eight passes for 68 yards
 11/6 vs. L.V.: Started at wide receiver and caught five passes for 40 yards
 10/30 vs. DEN: Started at wide receiver and caught three passes for 28 yards and rushed one time for 7 yards
 10/23 vs. NYG: Started at wide receiver and caught four passees for 54 yards and rushed for 14 yards on one attempt
- 10/16 at IND: Started at wide receiver and caught five passes for a team-high 42 yards
- 10/9 vs. HOU: Started at wide receiver and posted three receptions for 12 yards
- 10/2 at PHI: Inactive (ankle)
- 9/25 at LAC: Started at wide receiver and had 10 receptions for 85 yards and one TD... His 10 receptions and 85 receiving yards both led
- 9/18 vs. IND: Recorded three receptions for 23 yards
- 9/11 at WAS: Started at wide receiver and caught six passes for 65 yards

2021 (Raiders)

- Appeared in all 17 games and made nine starts, compiling 47 receptions for 546 yards and one TD...Finished third on the team in receptions (47) and fourth in receiving yards (546)
 1/15/22 at CIN: In wild card game against Cincinnati started and recorded five receptions for 61 yards with one TD
- 1/2/22 at IND: Set career highs in receptions (eight) and receiving yards (120)...Marked his first career 100-yard receiving game

2020 (Raiders)

· Appeared in all 16 games for the second time in his career with two starts...Recorded 14 receptions for 154 yards with one TD in his second season with the Raiders

2019 (Bills/Raiders)

- Appeared in 15 games with nine starts between Buffalo and Oakland
- Recorded 20 catches for 147 yards after joining the Silver and Black prior to the Week 7 matchup
 Ended the season with 27 receptions for 216 yards

2018 (Bills)

- Appeared in 16 games for the first time in his career, making 15 starts and logged a career-high 56 receptions for 652 yards and seven TDs. His seven TDs were tied for the second-most in the NFL by a second-year wide receiver in 2018
- Logged five TDs in December, the second-most by a player in December in franchise history...His five TD receptions over the last five games were tied for the most in the NFL with WR Julio Jones

2017 (Bills)

Appeared in 15 contests as a rookie, making 10 starts and compiled 27 receptions for 316 yards (11.7 avg.) and two TDs

- Played four seasons at East Carolina and appeared in 50 games with 41 starts over his four years (2013-16) with the program
 Owns FBS, American Athletic Conference and ECU career (399) and single-season (158) standards in receptions... Fred Biletnikoff Award, William V. Campbell Trophy and Senior CLASS Award Finalist in 2016
 Stands 13th on the all-time NCAA (FBS) receiving yards list with 4,279 yards... Became 19th player in FBS history with 4,000-plus receiving
- yards

 Was named first team All-American in 2016 at East Carolina after he led all NCAA FBS receivers with 158 receptions and 1,746 yards.
- Set a NCAA FBS record with 399 receptions during his collegiate career (2013-16)

- Attended Stephen F. Austin (Texas) High School
- A first-team All-District (15-5A) selection at wide receiver and kick returner in 2012



- Father is Robert Jones, who played 10 seasons in the NFL for the Cowboys, Rams, Dolphins and Washington... He was drafted in the first round of the 1992 NFL Draft and won three super bowls with the Cowboys
 His brother Cayleb Jones also played in the NFL for the Philadelphia Eagles and Minnesota Vikings

| | | | ZA | Y JONES' N | FL REGULAR S | SEASON RUS | HING/RECE | IVING STA | TISTICS | | | | |
|--------|---------|----|----|------------|--------------|----------------------|-----------|-----------|---------|------|-------|----|----|
| | | | | | REC | EIVING | | | | RU: | SHING | | |
| DATE | TEAM | GP | GS | NO. | YDS. | AVG. | LG | TD | NO. | YDS. | AVG. | LG | TD |
| 2017 | Bills | 15 | 10 | 27 | 316 | 11.7 | 33 | 2 | 0 | 0 | 0.0 | 0 | 0 |
| 2018 | Bills | 16 | 15 | 56 | 652 | 11.6 | 57 | 7 | 1 | 0 | 0.0 | 0 | 0 |
| 2019 | Bills | 5 | 2 | 7 | 69 | 9.9 | 23 | 0 | 0 | 0 | 0.0 | 0 | 0 |
| | | | | | Went fro | om Buffalo to | Oakland. | | | | | | |
| 2019 | Raiders | 10 | 7 | 20 | 147 | 7.4 | 16 | 0 | 1 | 3 | 3.0 | 3 | 0 |
| 2019 | TOTAL | 15 | 9 | 27 | 216 | 8.0 | 23 | 0 | 1 | 3 | 3.0 | 3 | 0 |
| 2020 | Raiders | 16 | 2 | 14 | 154 | 11.0 | 37 | 1 | 0 | 0 | 0.0 | 0 | 0 |
| 2021 | Raiders | 17 | 9 | 47 | 546 | 11.6 | 43 | 1 | 2 | 3 | 1.5 | 4 | 0 |
| 2022 | Jaguars | 16 | 15 | 82 | 823 | 10.0 | 59t | 5 | 4 | 18 | 4.5 | 14 | 0 |
| NFL TO | TALS | 95 | 60 | 253 | 2,707 | 10.7 | 59T | 16 | 8 | 24 | 3.0 | 14 | 0 |

| | | | | ZAY JONES' | NFL POSTSE | ASON RUSH | ING/RECEI | VING STA1 | ISTICS | | | | |
|--------|---------|----|----|------------|------------|-----------|-----------|-----------|--------|------|-------|----|----|
| | | | | | REC | EIVING | | | | RU: | SHING | | |
| DATE | TEAM | GP | GS | NO. | YDS. | AVG. | LG | TD | NO. | YDS. | AVG. | LG | TD |
| 2017 | Bills | 1 | 0 | 2 | 20 | 10.0 | 15 | 0 | 0 | 0 | 0.0 | 0 | 0 |
| 2021 | Raiders | 1 | 1 | 5 | 61 | 12.2 | 17 | 1 | 0 | 0 | 0.0 | 0 | 0 |
| NFL TO | TALS | 2 | 1 | 7 | 81 | 11.6 | 17 | 1 | 0 | 0 | 0.0 | 0 | 0 |

SINGLE-GAME HIGHS: RUSHING/RECEIVING

| Rush Attempts | 1 at Indianapolis Colts, Jan 02, 2022 1 at Dallas Cowboys, Nov 25, 2021 2 more at 1. | Longest Receptions Receiving TDs | 59t vs. Dallas Cowboys, Dec 18, 2022 57 vs. Los Angeles Chargers, Sep 16, 2018 3 vs. Dallas Cowboys, Dec 18, 2022 |
|-------------------|--|----------------------------------|---|
| Rushing Yards | 14 vs. New York Giants, Oct 23, 2022 7 vs. Denver Broncos, Oct 30, 2022 | Receiving 105 | 2 vs. Miami Dolphins, Dec 30, 20181 more at 2. |
| Longest Runs | 14 vs. New York Giants, Oct 23, 2022 7 vs. Denver Broncos, Oct 30, 2022 | All-Purpose Yards | 145 vs. Baltimore Ravens, Nov 27, 2022 119 at Indianapolis Colts, Jan 02, 2022 |
| Receptions | 11 vs. Baltimore Ravens, Nov 27, 2022 10 at Los Angeles Chargers, Sep 25, 2022 | Special Teams Tackles | 1 vs. Cincinnati Bengals, Nov 21, 2021 1 vs. Miami Dolphins, Sep 26, 2021 |
| Receiving Yards | 145 vs. Baltimore Ravens, Nov 27, 2022 120 at Indianapolis Colts, Jan 02, 2022 | Most TDs | 3 vs. Dallas Cowboys, Dec 18, 2022 2 vs. Miami Dolphins, Dec 30, 2018 |
| Receiving Average | 18.2 vs. Dallas Cowboys, Dec 18, 2022 17.0 at Los Angeles Chargers, Nov 19, 2017 | Miscellaneous Tackles | 1 more at 2. |

SINGLE-GAME HIGHS - POSTSEASON: RECEIVING

| | OINCLE OANL IIIOIIO | I GOTOLAGON. KLOLIVING | |
|--------------------|--|------------------------------------|---|
| Receptions | 5 at Cincinnati Bengals, Jan 15, 2022 2 at Jacksonville Jaguars, Jan 07, 2018 | Receiving TDs All-Purpose Yards | 1 at Cincinnati Bengals, Jan 15, 2022 61 at Cincinnati Bengals, Jan 15, 2022 |
| Receiving Yards | 61 at Cincinnati Bengals, Jan 15, 2022 | • | 20 at Jacksonville Jaguars, Jan 07, 2018 |
| Receiving Average | 20 at Jacksonville Jaguars, Jan 07, 2018 12.2 at Cincinnati Bengals, Jan 15, 2022 | Most TDs Miscellaneous Tackles | 1 at Cincinnati Bengals, Jan 15, 2022 1 at Cincinnati Bengals, Jan 15, 2022 |
| Longest Receptions | 17 at Cincinnati Bengals, Jan 15, 2022 15 at Jacksonville Jaguars, Jan 07, 2018 | | • |
| | | | |

100-YARD RECEIVING GAMES (3): REGULAR SEASON

| DATE | TEAM | NO. | YDS. | AVG. | LG | TD |
|----------|----------|-----|------|------|-----|----|
| 01/02/22 | at Colts | 8 | 120 | 15.0 | 42 | 0 |
| 11/27/22 | RAVENS | 11 | 145 | 13.2 | 29 | 0 |
| 12/10/22 | CUMBUAC | L | 100 | 10.2 | 50+ | 2 |

2022 GAME-BY-GAME REGULAR-SEASON STATISTICS (JAGUARS)

| | | | | REC | EIVING | | | | RU: | SHING | | | | |
|----------|---------------|-------|-----|------|--------|-----|---------|-----|------|-------|----|----|-----|--------|
| DATE | OPPONENT | P/S | NO. | YDS. | AVG. | LG | TD | NO. | YDS. | AVG. | LG | TD | W/L | SCORE |
| 09/11 | at Commanders | S | 6 | 65 | 10.8 | 18 | 0 | 0 | 0 | 0.0 | 0 | 0 | L | 22-28 |
| 09/18 | Colts | Р | 3 | 23 | 7.7 | 10 | 0 | 0 | 0 | 0.0 | 0 | 0 | W | 24-0 |
| 09/25 | at Chargers | S | 10 | 85 | 8.5 | 16 | 1 | 1 | 0 | 0.0 | 0 | 0 | W | 38-10 |
| 10/02 | at Eagles | | | | | | INACTIV | /E | | | | | L | 21-29 |
| 10/09 | Texans | S | 3 | 12 | 4.0 | 7 | 0 | 0 | 0 | 0.0 | 0 | 0 | L | 6-13 |
| 10/16 | at Colts | S | 5 | 42 | 8.4 | 18 | 0 | 0 | 0 | 0.0 | 0 | 0 | L | 27-34 |
| 10/23 | Giants | S | 4 | 54 | 13.5 | 20 | 0 | 1 | 14 | 14.0 | 14 | 0 | L | 17-23 |
| 10/30 | Broncos | S | 3 | 28 | 9.3 | 17 | 0 | 1 | 7 | 7.0 | 7 | 0 | L | 17-21 |
| 11/06 | Raiders | S | 5 | 40 | 8.0 | 22 | 0 | 0 | 0 | 0.0 | 0 | 0 | W | 27-20 |
| 11/13 | at Chiefs | S | 8 | 68 | 8.5 | 14 | 0 | 0 | 0 | 0.0 | 0 | 0 | L | 17-27 |
| 11/27 | Ravens | S | 11 | 145 | 13.2 | 29 | 0 | 0 | 0 | 0.0 | 0 | 0 | W | 28-27 |
| 12/04 | at Lions | S | 2 | 16 | 8.0 | 10 | 0 | 0 | 0 | 0.0 | 0 | 0 | L | 14-40 |
| 12/11 | at Titans | S | 8 | 77 | 9.6 | 20t | 1 | 0 | 0 | 0.0 | 0 | 0 | W | 36-22 |
| 12/18 | Cowboys | S | 6 | 109 | 18.2 | 59t | 3 | 0 | 0 | 0.0 | 0 | 0 | W | 40-34+ |
| 12/22 | at Jets | S | 1 | 14 | 14.0 | 14 | 0 | 1 | -3 | -3.0 | -3 | 0 | W | 19-3 |
| 01/01 | at Texans | S | 3 | 24 | 8.0 | 11 | 0 | 0 | 0 | 0.0 | 0 | 0 | W | 31-3 |
| Saturda | | S | 4 | 21 | 5.3 | 8 | 0 | 0 | 0 | 0.0 | 0 | 0 | W | 20-16 |
| , Jan. 7 | | | | | | | | | | | | | | |
| 8:15 p.m | | 4/ 45 | 20 | 000 | 10.0 | FOT | | | 10 | | 11 | | 0.0 | |
| 2022 TO | DIALS | 16-15 | 82 | 823 | 10.0 | 59T | 5 | 4 | 18 | 4.5 | 14 | 0 | 9-8 | |

^{+ -} Overtime


2021 GAME-BY-GAME REGULAR-SEASON STATISTICS (RAIDERS)

| | | | | REC | EIVING | | | | RUS | HING | | | | |
|---------|---------------|------|-----|------|--------|-----|----|-----|------|------|----|----|------|--------|
| DATE | OPPONENT | P/S | NO. | YDS. | AVG. | LG | TD | NO. | YDS. | AVG. | LG | TD | W/L | SCORE |
| 09/13 | Ravens | Р | 2 | 46 | 23.0 | 31t | 1 | 0 | 0 | 0.0 | 0 | 0 | W | 33-27+ |
| 09/19 | at Steelers | Р | 0 | 0 | 0.0 | 0 | 0 | 0 | 0 | 0.0 | 0 | 0 | W | 26-17 |
| 09/26 | Dolphins | Р | 1 | 15 | 15.0 | 15 | 0 | 0 | 0 | 0.0 | 0 | 0 | W | 31-28+ |
| 10/04 | at Chargers | Р | 1 | 5 | 5.0 | 5 | 0 | 0 | 0 | 0.0 | 0 | 0 | L | 14-28 |
| 10/10 | Bears | Р | 1 | 6 | 6.0 | 6 | 0 | 0 | 0 | 0.0 | 0 | 0 | L | 9-20 |
| 10/17 | at Broncos | Р | 0 | 0 | 0.0 | 0 | 0 | 0 | 0 | 0.0 | 0 | 0 | W | 34-24 |
| 10/24 | Eagles | Р | 1 | 43 | 43.0 | 43 | 0 | 0 | 0 | 0.0 | 0 | 0 | W | 33-22 |
| 11/07 | at Giants | S | 1 | 20 | 20.0 | 20 | 0 | 0 | 0 | 0.0 | 0 | 0 | L | 16-23 |
| 11/14 | Chiefs | S | 1 | 22 | 22.0 | 22 | 0 | 0 | 0 | 0.0 | 0 | 0 | L | 14-41 |
| 11/21 | Bengals | S | 1 | 20 | 20.0 | 20 | 0 | 0 | 0 | 0.0 | 0 | 0 | L | 13-32 |
| 11/25 | at Cowboys | Р | 5 | 59 | 11.8 | 35 | 0 | 1 | 4 | 4.0 | 4 | 0 | W | 36-33+ |
| 12/05 | Football Team | S | 3 | 21 | 7.0 | 13 | 0 | 0 | 0 | 0.0 | 0 | 0 | L | 15-17 |
| 12/12 | at Chiefs | S | 5 | 25 | 5.0 | 9 | 0 | 0 | 0 | 0.0 | 0 | 0 | L | 9-48 |
| 12/20 | at Browns | S | 6 | 67 | 11.2 | 16 | 0 | 0 | 0 | 0.0 | 0 | 0 | W | 16-14 |
| 12/26 | Broncos | S | 6 | 50 | 8.3 | 15 | 0 | 0 | 0 | 0.0 | 0 | 0 | W | 17-13 |
| 01/02 | at Colts | S | 8 | 120 | 15.0 | 42 | 0 | 1 | -1 | -1.0 | -1 | 0 | W | 23-20 |
| 01/09 | Chargers | S | 5 | 27 | 5.4 | 11 | 0 | 0 | 0 | 0.0 | 0 | 0 | W | 35-32+ |
| 2021 TO | DTALS | 17-9 | 47 | 546 | 11.6 | 43 | 1 | 2 | 3 | 1.5 | 4 | 0 | 10-7 | |

^{+ -} Overtime

2021 GAME-BY-GAME POSTSEASON STATISTICS (RAIDERS)

| | | | | REC | EIVING | | | | RUS | SHING | | | | |
|---------|------------|-----|-----|------|--------|----|----|-----|------|-------|----|----|-----|-------|
| DATE | OPPONENT | P/S | NO. | YDS. | AVG. | LG | TD | NO. | YDS. | AVG. | LG | TD | W/L | SCORE |
| 01/15 | at Bengals | S | 5 | 61 | 12.2 | 17 | 1 | 0 | 0 | 0.0 | 0 | 0 | L | 19-26 |
| 2021 TO | OTALS | 1-1 | 5 | 61 | 12.2 | 17 | 1 | 0 | 0 | 0.0 | 0 | 0 | 0-1 | |



MARVIN JONES JR. 11

POSITION: WIDE RECEIVER HT: 6-2 WT: 199 DOB: 3-12-1990 **COLLEGE: CALIFORNIA** HOMETOWN: LONG BEACH, CALIF. ACQ: UFA (DET)-'21 EXP: 11th YEAR



@MarvinJonesJr



@marvinjonesjr



- Originally drafted by Cincinnati in the fifth round (166th overall) of the 2012 draft
 Signed by Detroit as an unrestricted free agent on 3/16/16
- Signed with Jacksonville as an unrestricted free agent on 3/17/21

2022 (Jaguars)

- 1/7 vs. TEN: Caught two passes for 29 yards
 1/1 at HOU: Started at wide receiver and caught six passes for 61 yards
 12/22 at NYJ: Caught three passes for 15 yards
 12/18 vs. DAL: Started at wide receiver and caught two passes for 17 yards and one touchdown
 12/11 at TEN: Started at wide receiver and caught one passes for 23 yards
- 12/11 at TEN: Started at wide receiver and caught one pass for 22 yards
- 12/1 at IEN: Started at wide receiver and caught one pass for 22 yards
 12/4 at DET: Caught one pass for 17 yards
 11/27 vs. BAL: Caught three passes for 22 yards and a touchdown reception with 14 seconds remaining to bring the Jaguars within one point, setting up a game-winning two-point conversion
 11/13 at K.C.: Started at wide receiver and caught one pass for 33 yards
 11/6 vs. L.V.: Started at wide receiver and caught five passes for 48 yards
 10/30 vs. DEN: Started at wide receiver
 10/23 vs. NYG: Caught four passes for 57 yards
 10/16 at IND: Inactive (hamstring)

- 10/16 at IND: Inactive (hamstring)
- 10/9 vs. HOU: Caught seven passes for a team-leading 104 yards to surpass 7,000 receiving yards in his career
- 10/2 at PHI: Started at wide receiver
- 9/25 at LAC: Started at wide receiver and caught four passes for 33 yards, extending his streak to 117 consecutive games with a reception... Jones Jr. caught an 11-yard touchdown pass in the fourth quarter

 • 9/18 vs. IND: Caught three passes for 33 yards, marking his 116th consecutive game with a reception

 • 9/11 at WAS: Started at wide receiver and caught four passes for 38 yards

2021 (Jaguars)

- Voted a team captain for the 2021 season
- Jones has had a reception in 114 straight games, the sixth-longest active streak in the NFL
 Finished 2021 with 73 receptions for 832 yards and 4 touchdowns in 17 games (16 starts)
- 1/9 vs. IND: Started at wide receiver and led the team in receptions (seven) and receiving yards (88)... Also had one receiving touchdown 12/12 at TEN: Started for the 100th time in his career and recorded six receptions for 70 yards
- 10/17 vs. MIA: Hauled in seven receptions for a team-high 100 yards and one touchdown, marking the 13th 100-yard receiving game of his
- 9/19 vs. DEN: Caught six passes for 55 yards, including a 25-yard TD on the team's opening drive
 9/12 at HOU: Started at wide receiver and had five receptions for 77 yards and one TD in his Jaguars debut

2020 (Lions)

- Recorded three 100-yard performances, tying his single-season career high... Appeared in 16 games (all starts) and finished with 76 receptions for 978 yards (12.9 avg.) and nine touchdowns
 11/15 at WAS: Recorded eight receptions for 96 yards (12.0 avg.) and one touchdown
 12/6 at CHI: Produced the 10th 100-yard game of his carer with eight receptions for 116 yards (14.5 avg.) and a touchdown
 1/3/21 vs. MIN: Registered eight receptions for 180 yards (22.5 avg.) and two touchdowns

2019 (Lions)

- Finished the season with 62 receptions for 779 yards and nine touchdowns, tying for fourth in the NFL for receiving touchdowns, despite being placed on IR in Week 15
- 9/22 at PHI: Totaled six receptions for 101 yards (16.8 avg.), including the game-winning receiving touchdown
 10/20 vs. MIN: Set a career-high with 10 receptions for 93 yards (9.3 avg.) and tied a career high and franchise high with four receiving touchdowns, including three in the first half... It marked his second career game with four receiving touchdowns, joining Jerry Rice and Sterling Sharpe as the only players in NFL history with multiple four receiving touchdown games since 1950

2018 (Lions)

- Totaled 62 catches, 779 yards and nine touchdowns
 10/28 vs. SEA: Recorded seven receptions for 117 yards (16.7 avg.) and two touchdowns

2017 (Lions)

- Finished the year with 61 receptions, a career-high 1,101 yards and nine touchdowns
- 10/15 at NO: Hauled in six receptions for 96 yards and one touchdown
- 10/29 vs. PIT: Recorded 128 yards on six receptions and surpassed 3,000 career yards

2016 (Lions)

- In his first season with Detroit, totaled 930 receiving yards on 55 receptions
 9/18 vs. TEN: Recorded his second-career 100-yard receiving game by catching eight balls for 118 yards



• 9/25 GB: His 205 receiving yards set a new career single-game high, including a career long 73-yard TD reception

2015 (Bengals)

- Rebounded from his season-ending injury in 2014 to start 13 of 16 games in his final season in Cincinnati
 Finished the season with career highs in receptions (65) and receiving yards (816) and also tallied four touchdowns

2014 (Bengals)

- · Missed the first three games of the regular season with a foot injury
- Injured his ankle upon returning to practice in late September and was placed on Reserve/Injured for the remainder of the season

2013 (Bengals)

- Played in all 16 games (three starts) for the first time in his career, hauling in 51 receptions for 712 yards and a career-high 10
- touchdowns

 10/27 vs. NYJ: Set a franchise record by racking up four touchdowns to go along with eight receptions for 122 yards

2012 (Bengals)

- As a rookie, appeared in 11 games with five starts and totaled 18 receptions for 201 yards and one touchdown
 Moved into a starting role during the season's final stretch, catching 10 passes for 110 yards over the final two games
 12/30 vs. BAL: Scored his first-career touchdown on an 11-yard pass from QB Andy Dalton

- Played four seasons (2008-11) at California, seeing action in 43 games and had all 38 of his starts in his last three seasons
 His 156 career receptions tied for seventh in school history, his 2,270 yards ranked sixth and his 13 receiving touchdowns tied for eighth

- Last offseason, commemorated Juneteenth by performing Lift Ev'ry Voice and Sing at the historic Ritz Theatre in Jacksonville
 Started learning spanish in 2016 and is now a fluent spanish speaker
 He began singing in his church choir at the age of three, and as he grew older, he was offered an opportunity to receive his own music deal
 Auditioned on American Idol in 2017
- He and his wife, Jasymn, have five children together Marvin III, Mareon, Murrell, Mya and Marlo
 Majored in African American Studies at California

| | | | MARVII | N JONES JR | .'S NFL REGU | LAR SEASON | RUSHING/ | RECEIVING | STATISTIC | S | | | |
|--------|---------|-----|--------|------------|--------------|------------|----------|-----------|-----------|------|-------|----|----|
| | | | | | REC | EIVING | | | | RU: | SHING | | |
| DATE | TEAM | GP | GS | NO. | YDS. | AVG. | LG | TD | NO. | YDS. | AVG. | LG | TD |
| 2012 | Bengals | 11 | 5 | 18 | 201 | 11.2 | 23 | 1 | 3 | 47 | 15.7 | 37 | 0 |
| 2013 | Bengals | 16 | 3 | 51 | 712 | 14.0 | 45 | 10 | 8 | 65 | 8.1 | 34 | 0 |
| 2014 | Bengals | 0 | 0 | 0 | 0 | 0.0 | 0 | 0 | 0 | 0 | 0.0 | 0 | 0 |
| 2015 | Bengals | 16 | 13 | 65 | 816 | 12.6 | 47 | 4 | 5 | 33 | 6.6 | 30 | 0 |
| 2016 | Lions | 15 | 15 | 55 | 930 | 16.9 | 73t | 4 | 1 | 3 | 3.0 | 3 | 0 |
| 2017 | Lions | 16 | 16 | 61 | 1,101 | 18.0 | 58 | 9 | 0 | 0 | 0.0 | 0 | 0 |
| 2018 | Lions | 9 | 9 | 35 | 508 | 14.5 | 39t | 5 | 0 | 0 | 0.0 | 0 | 0 |
| 2019 | Lions | 13 | 11 | 62 | 779 | 12.6 | 47 | 9 | 2 | 0 | 0.0 | 4 | 0 |
| 2020 | Lions | 16 | 16 | 76 | 978 | 12.9 | 43t | 9 | 0 | 0 | 0.0 | 0 | 0 |
| 2021 | Jaguars | 17 | 16 | 73 | 832 | 11.4 | 33 | 4 | 0 | 0 | 0.0 | 0 | 0 |
| 2022 | Jaguars | 16 | 10 | 46 | 529 | 11.5 | 37 | 3 | 0 | 0 | 0.0 | 0 | 0 |
| NFL TO | TALS | 145 | 114 | 542 | 7,386 | 13.6 | 73T | 58 | 19 | 148 | 7.8 | 37 | 0 |

| | | | MARV | IN JONES J | IR.'S NFL PO | STSEASON R | USHING/R | ECEIVING | STATISTICS | | | | |
|--------|---------|----|------|------------|--------------|------------|----------|-----------------|------------|------|-------|----|----|
| | | | | | REC | EIVING | | | | RU: | SHING | | |
| DATE | TEAM | GP | GS | NO. | YDS. | AVG. | LG | TD | NO. | YDS. | AVG. | LG | TD |
| 2012 | Bengals | 1 | 1 | 3 | 34 | 11.3 | 15 | 0 | 0 | 0 | 0.0 | 0 | 0 |
| 2013 | Bengals | 1 | 0 | 8 | 130 | 16.3 | 49 | 0 | 0 | 0 | 0.0 | 0 | 0 |
| 2015 | Bengals | 1 | 1 | 4 | 32 | 8.0 | 13 | 0 | 0 | 0 | 0.0 | 0 | 0 |
| 2016 | Lions | 1 | 1 | 4 | 81 | 20.3 | 30 | 0 | 0 | 0 | 0.0 | 0 | 0 |
| NFL TO | TALS | 4 | 3 | 19 | 277 | 14.6 | 49 | 0 | 0 | 0 | 0.0 | 0 | 0 |

| | | | MARVIN (| JONES JR.'S | NFL REGUL <i>i</i> | AR SEASON | RETURN ST | ATISTICS | | | | |
|--------|---------|------|----------|-------------|--------------------|-----------|-----------|----------|-----------|------|----|----|
| | | | KICKOFF | RETURNS | | | | | PUNT RETU | RNS | | |
| DATE | TEAM | RET. | YDS. | AVG. | LG | TD | NO. | FC | YDS. | AVG. | LG | TD |
| 2012 | Bengals | 0 | 0 | 0.0 | 0 | 0 | 0 | 0 | 0 | 0.0 | 0 | 0 |
| 2013 | Bengals | 0 | 0 | 0.0 | 0 | 0 | 0 | 0 | 0 | 0.0 | 0 | 0 |
| 2014 | Bengals | 0 | 0 | 0.0 | 0 | 0 | 0 | 0 | 0 | 0.0 | 0 | 0 |
| 2015 | Bengals | 0 | 0 | 0.0 | 0 | 0 | 0 | 0 | 0 | 0.0 | 0 | 0 |
| 2016 | Lions | 0 | 0 | 0.0 | 0 | 0 | 0 | 0 | 0 | 0.0 | 0 | 0 |
| 2017 | Lions | 0 | 0 | 0.0 | 0 | 0 | 0 | 0 | 0 | 0.0 | 0 | 0 |
| 2018 | Lions | 0 | 0 | 0.0 | 0 | 0 | 0 | 0 | 0 | 0.0 | 0 | 0 |
| 2019 | Lions | 0 | 0 | 0.0 | 0 | 0 | 0 | 0 | 0 | 0.0 | 0 | 0 |
| 2020 | Lions | 0 | 0 | 0.0 | 0 | 0 | 0 | 0 | 0 | 0.0 | 0 | 0 |
| 2021 | Jaguars | 0 | 0 | 0.0 | 0 | 0 | 0 | 0 | 0 | 0.0 | 0 | 0 |
| 2022 | Jaguars | 0 | 0 | 0.0 | 0 | 0 | 0 | 0 | 0 | 0.0 | 0 | 0 |
| NFL TO | TALS | 0 | 0 | 0.0 | 0 | 0 | 0 | 0 | 0 | 0.0 | 0 | 0 |



| | | | MARVI | N JONES JR. | 'S NFL POS | TSEASON R | ETURN STA1 | ISTICS | | | | |
|--------|---------|------|---------|-------------|------------|-----------|------------|--------|-----------|------|----|----|
| | | | KICKOFF | RETURNS | | | | | PUNT RETU | RNS | | |
| DATE | TEAM | RET. | YDS. | AVG. | LG | TD | NO. | FC | YDS. | AVG. | LG | TD |
| 2012 | Bengals | 0 | 0 | 0.0 | 0 | 0 | 0 | 0 | 0 | 0.0 | 0 | 0 |
| 2013 | Bengals | 0 | 0 | 0.0 | 0 | 0 | 0 | 0 | 0 | 0.0 | 0 | 0 |
| 2015 | Bengals | 0 | 0 | 0.0 | 0 | 0 | 0 | 0 | 0 | 0.0 | 0 | 0 |
| 2016 | Lions | 0 | 0 | 0.0 | 0 | 0 | 0 | 0 | 0 | 0.0 | 0 | 0 |
| NFL TO | TALS | 0 | 0 | 0.0 | 0 | 0 | 0 | 0 | 0 | 0.0 | 0 | 0 |

SINGLE-GAME HIGHS: RUSHING/RECEIVING

| Rush Attempts | 2 vs. Minnesota Vikings, Dec 22, 2013 | Longest Receptions | 73t at Green Bay Packers, Sep 25, 2016 |
|-------------------|---|-----------------------|--|
| | 1 vs. Dallas Cowboys, Nov 17, 2019 | | 58 vs. Chicago Bears, Dec 16, 2017 |
| | 16 more at 1. | Receiving TDs | 4 vs. Minnesota Vikings, Oct 20, 2019 |
| Rushing Yards | 37 vs. Dallas Cowboys, Dec 09, 2012 | | 4 vs. New York Jets, Oct 27, 2013 |
| | 34 at Buffalo Bills, Oct 13, 2013 | All-Purpose Yards | 205 at Green Bay Packers, Sep 25, 2016 |
| Longest Runs | 37 vs. Dallas Cowboys, Dec 09, 2012 | | 180 vs. Minnesota Vikings, Jan 03, 2021 |
| | 34 at Buffalo Bills, Oct 13, 2013 | Special Teams Tackles | 2 vs. New England Patriots, Oct 06, 2013 |
| Receptions | 10 at Tennessee Titans, Dec 20, 2020 | | 1 at Buffalo Bills, Oct 13, 2013 |
| | 10 vs. Minnesota Vikings, Oct 20, 2019 | | 1 more at 1. |
| Receiving Yards | 205 at Green Bay Packers, Sep 25, 2016 | Most TDs | 4 vs. Minnesota Vikings, Oct 20, 2019 |
| | 180 vs. Minnesota Vikings, Jan 03, 2021 | | 4 vs. New York Jets, Oct 27, 2013 |
| Receiving Average | 34.2 at Green Bay Packers, Sep 25, 2016 | Miscellaneous Tackles | 1 at Tennessee Titans, Dec 12, 2021 |
| | 28.3 vs. Chicago Bears, Dec 16, 2017 | | 1 vs. Minnesota Vikings, Jan 03, 2021 |
| | | | 10 more at 1. |
| | SINGLE-GAME HIGHS - P | OSTSEASON: RECEIVING | |
| Receptions | 8 vs. San Diego Chargers, Jan 05, 2014 | Longest Receptions | 49 vs. San Diego Chargers, Jan 05, 2014 |
| - | - · · · · · · · · · · · · · · · · · · · | | |

4 at Seattle Seahawks, Jan 07, 2017 ...1 more at 4.

Receiving Yards

130 vs. San Diego Chargers, Jan 05, 2014 81 at Seattle Seahawks, Jan 07, 2017

Receiving Average 20.3 at Seattle Seahawks, Jan 07, 2017

16.3 vs. San Diego Chargers, Jan 05, 2014

All-Purpose Yards

49 vs. San Diego Chargers, Jan 05, 2014 30 at Seattle Seahawks, Jan 07, 2017

130 vs. San Diego Chargers, Jan 05, 2014 81 at Seattle Seahawks, Jan 07, 2017

Miscellaneous Tackles 1 vs. San Diego Chargers, Jan 05, 2014

100-YARD RECEIVING GAMES (14): REGULAR SEASON

| DATE | TEAM | NO. | YDS. | AVG. | LG | TD |
|----------|------------|------------|--------------------------|----------|-----|----|
| 10/27/13 | JETS | 8 | 122 | 15.3 | 45 | 4 |
| 09/18/16 | TITANS | 8 | 118 | 14.8 | 47 | 0 |
| 09/25/16 | at Packers | 6 | 205 | 34.2 | 73t | 2 |
| 10/29/17 | STEELERS | 6 | 128 | 21.3 | 43 | 0 |
| 11/06/17 | at Packers | 7 | 107 | 15.3 | 25t | 2 |
| 11/23/17 | VIKINGS | 6 | 109 | 18.2 | 43t | 2 |
| 10/28/18 | SEAHAWKS | 7 | 117 | 16.7 | 39t | 2 |
| 09/22/19 | at Eagles | 6 | 101 | 16.8 | 27 | 1 |
| 11/03/19 | at Raiders | 8 | 126 | 15.8 | 47 | 1 |
| 12/06/20 | at Bears | 8 | 116 | 14.5 | 25t | 1 |
| 12/20/20 | at Titans | 10 | 112 | 11.2 | 39 | 1 |
| 01/03/21 | VIKINGS | 8 | 180 | 22.5 | 43t | 2 |
| 10/17/21 | DOLPHINS | 7 | 100 | 14.3 | 28t | 1 |
| 10/09/22 | TEXANS | 7 | 104 | 14.9 | 37 | 0 |
| | | 100-YARD F | RECEIVING GAMES (1): POS | STSEASON | | |
| DATE | TEAM | NO. | YDS. | AVG. | LG | TD |
| 01/05/14 | CHARGERS | 8 | 130 | 16.3 | 49 | 0 |



2022 GAME-BY-GAME REGULAR-SEASON STATISTICS (JAGUARS)

| | | | | REC | EIVING | | | | RUS | SHING | | | | |
|----------|---------------|-------|-----|------|--------|-----|---------|-----|------|-------|----|----|-----|--------|
| DATE | OPPONENT | P/S | NO. | YDS. | AVG. | LG | TD | NO. | YDS. | AVG. | LG | TD | W/L | SCORE |
| 09/11 | at Commanders | S | 4 | 38 | 9.5 | 12 | 0 | 0 | 0 | 0.0 | 0 | 0 | L | 22-28 |
| 09/18 | Colts | S | 3 | 33 | 11.0 | 13 | 0 | 0 | 0 | 0.0 | 0 | 0 | W | 24-0 |
| 09/25 | at Chargers | S | 4 | 33 | 8.3 | 11t | 1 | 0 | 0 | 0.0 | 0 | 0 | W | 38-10 |
| 10/02 | at Eagles | S | 0 | 0 | 0.0 | 0 | 0 | 0 | 0 | 0.0 | 0 | 0 | L | 21-29 |
| 10/09 | Texans | Р | 7 | 104 | 14.9 | 37 | 0 | 0 | 0 | 0.0 | 0 | 0 | L | 6-13 |
| 10/16 | at Colts | | | | | | INACTIV | Έ | | | | | L | 27-34 |
| 10/23 | Giants | Р | 4 | 57 | 14.3 | 28 | 0 | 0 | 0 | 0.0 | 0 | 0 | L | 17-23 |
| 10/30 | Broncos | S | 0 | 0 | 0.0 | 0 | 0 | 0 | 0 | 0.0 | 0 | 0 | L | 17-21 |
| 11/06 | Raiders | S | 5 | 48 | 9.6 | 15 | 0 | 0 | 0 | 0.0 | 0 | 0 | W | 27-20 |
| 11/13 | at Chiefs | S | 1 | 33 | 33.0 | 33 | 0 | 0 | 0 | 0.0 | 0 | 0 | L | 17-27 |
| 11/27 | Ravens | Р | 3 | 22 | 7.3 | 10t | 1 | 0 | 0 | 0.0 | 0 | 0 | W | 28-27 |
| 12/04 | at Lions | Р | 1 | 17 | 17.0 | 17 | 0 | 0 | 0 | 0.0 | 0 | 0 | L | 14-40 |
| 12/11 | at Titans | S | 1 | 22 | 22.0 | 22 | 0 | 0 | 0 | 0.0 | 0 | 0 | W | 36-22 |
| 12/18 | Cowboys | S | 2 | 17 | 8.5 | 10t | 1 | 0 | 0 | 0.0 | 0 | 0 | W | 40-34+ |
| 12/22 | at Jets | Р | 3 | 15 | 5.0 | 7 | 0 | 0 | 0 | 0.0 | 0 | 0 | W | 19-3 |
| 01/01 | at Texans | S | 6 | 61 | 10.2 | 17 | 0 | 0 | 0 | 0.0 | 0 | 0 | W | 31-3 |
| Saturda | | Р | 2 | 29 | 14.5 | 21 | 0 | 0 | 0 | 0.0 | 0 | 0 | W | 20-16 |
| , Jan. 7 | I | | | | | | | | | | | | | |
| 8:15 p.m | | 1/ 10 | | E00- | 44.5 | 0.7 | | | | 0.0 | | | 0.0 | |
| 2022 TO | DIALS | 16-10 | 46 | 529 | 11.5 | 37 | 3 | 0 | 0 | 0.0 | 0 | 0 | 9-8 | |

^{+ -} Overtime

2021 GAME-BY-GAME REGULAR-SEASON STATISTICS (JAGUARS)

| | | | | REC | EIVING | | | | RUS | SHING | | | |
|---------|-------------|-------|-----|------|--------|-----|----|-----|------|-------|----|--------|-------|
| DATE | OPPONENT | P/S | NO. | YDS. | AVG. | LG | TD | NO. | YDS. | AVG. | LG | TD W/L | SCORE |
| 09/12 | at Texans | S | 5 | 77 | 15.4 | 33 | 1 | 0 | 0 | 0.0 | 0 | 0 L | 21-37 |
| 09/19 | Broncos | S | 6 | 55 | 9.2 | 25t | 1 | 0 | 0 | 0.0 | 0 | 0 L | 13-23 |
| 09/26 | Cardinals | S | 6 | 62 | 10.3 | 14 | 0 | 0 | 0 | 0.0 | 0 | 0 L | 19-31 |
| 09/30 | at Bengals | Р | 3 | 24 | 8.0 | 10 | 0 | 0 | 0 | 0.0 | 0 | 0 L | 21-24 |
| 10/10 | Titans | S | 1 | 25 | 25.0 | 25 | 0 | 0 | 0 | 0.0 | 0 | 0 L | 19-37 |
| 10/17 | Dolphins | S | 7 | 100 | 14.3 | 28t | 1 | 0 | 0 | 0.0 | 0 | 0 W | 23-20 |
| 10/31 | at Seahawks | S | 5 | 35 | 7.0 | 13 | 0 | 0 | 0 | 0.0 | 0 | 0 L | 7-31 |
| 11/07 | Bills | S | 3 | 21 | 7.0 | 12 | 0 | 0 | 0 | 0.0 | 0 | 0 W | 9-6 |
| 11/14 | at Colts | S | 2 | 35 | 17.5 | 23 | 0 | 0 | 0 | 0.0 | 0 | 0 L | 17-23 |
| 11/21 | 49ers | S | 4 | 52 | 13.0 | 22 | 0 | 0 | 0 | 0.0 | 0 | 0 L | 10-30 |
| 11/28 | Falcons | S | 4 | 43 | 10.8 | 21 | 0 | 0 | 0 | 0.0 | 0 | 0 L | 14-21 |
| 12/05 | at Rams | S | 2 | 11 | 5.5 | 6 | 0 | 0 | 0 | 0.0 | 0 | 0 L | 7-37 |
| 12/12 | at Titans | S | 6 | 70 | 11.7 | 31 | 0 | 0 | 0 | 0.0 | 0 | 0 L | 0-20 |
| 12/19 | Texans | S | 2 | 14 | 7.0 | 9 | 0 | 0 | 0 | 0.0 | 0 | 0 L | 16-30 |
| 12/26 | at Jets | S | 8 | 74 | 9.3 | 19 | 0 | 0 | 0 | 0.0 | 0 | 0 L | 21-26 |
| 01/02 | at Patriots | S | 2 | 46 | 23.0 | 24 | 0 | 0 | 0 | 0.0 | 0 | 0 L | 10-50 |
| 01/09 | Colts | S | 7 | 88 | 12.6 | 29 | 1 | 0 | 0 | 0.0 | 0 | 0 W | 26-11 |
| 2021 TO | TALS | 17-16 | 73 | 832 | 11.4 | 33 | 4 | 0 | 0 | 0.0 | 0 | 0 3-14 | · |



GREGORY JUNIOR 34

POSITION: CORNERBACK HT: 6-0 WT: 190 DOB: 6-21-1999 **COLLEGE: OUACHITA BAPTIST** HOMETOWN: CROSSETT, ARK. ACQ: D6-'22



@objunior27



@objunior_



• Originally drafted by Jacksonville in the sixth round (197th overall) in the 2022 draft

2022 (Jaguars)

- 1/7 vs. TEN: Inactive
- 1/1 at HOU: Appeared in his first career game and recorded six tackles (five solo)
 12/22 at NYJ: Inactive

EXP: R

- Appeared in 11 games in 2021 and totaled 46 tackles (33 solo) and seven passes defensed
 In 2019, played in nine games and had 26 tackles and one pass defensed
 In his sophomore season, saw action in 13 games and recorded 42 tackles (26 solo), five passes defensed and one INT
 In 2017, played in 10 games and recorded 14 tackles (13 solo) and three passes defensed

- Became the first ever draft pick in the history of Ouachita Baptist University
 Graduated with a degree in kinesiology and pre-professional studies
 Favorite athlete growing up was LeBron James

| | | | | GRE | GOI | łY، | JUNIC | IR'S N | FL RE | GULAI | R SEAS | SON D | EFENS | SIVE | STA1 | ISTI | LS | | | | | | | | | | |
|--------|---------|----|----|-----|-----|-----|-------|--------|-------|-------|--------|-------|-------|------|------|------|----|------|-----|-----|----|---|----|----|----|-----|---|
| | | | | | | | T/ | ACKLE | S | | | | NTERC | EPT | IONS | 3 | | 0. F | UME | } | | | ST | | | MIS | C |
| DATE | TEAM | GP | GS | ΤK | S | Α | TFL | YDS | SK | YDS | QBH | NO | YDS | Ŋ | TD | PD | 井 | FR | TD | YDS | TK | S | Α | FF | FR | S | Α |
| 2022 | Jaguars | 1 | 0 | 6 | 4 | 2 | 0 | 0 | 0.0 | 0.0 | 0 | 0 | 0 | 0 | 0 | 0 | 0 | 0 | 0 | 0 | 0 | 0 | 0 | 0 | 0 | 0 | 0 |
| NFL TO | TALS | 1 | 0 | 6 | 4 | 2 | 0 | 0 | 0.0 | 0.0 | 0 | 0 | 0 | 0 | 0 | 0 | 0 | 0 | 0 | 0 | 0 | 0 | 0 | 0 | 0 | 0 | 0 |

SINGLE-GAME HIGHS: DEFENSIVE

Total Tackles 6 at Houston Texans, Jan 01, 2023 Solo Tackles 4 at Houston Texans, Jan 01, 2023

2022 GAME-BY-GAME REGULAR-SEASON STATISTICS (JAGUARS)

| | | | | | T | ACKLE | S | | | 11 | NTERO | EPTIC | NS | | 0. F | UME | 3 | | | ST | | | MIS | С | | |
|-----------------------------------|---------------|-----|----|---|-------|-------|-----|-----|-----|----|-------|-------|-------|-----|------|-----|-----|----|---|----|----|----|-----|---|-----|--------|
| DATE | OPPONENT | P/S | TK | S | A SK | YDS | TFL | YDS | QBH | NO | YDS | LG 1 | TD PE | FF | F FR | TD | YDS | TK | S | Α | FF | FR | S | Α | W/L | SCORE |
| 09/11 | at Commanders | | | | | | | | | | PRA | CTICE | SQUA | D | | | | | | | | | | | L | 22-28 |
| 09/18 | Colts | | | | | | | | | | PRA | CTICE | SQUA | D | | | | | | | | | | | W | 24-0 |
| 09/25 | at Chargers | | | | | | | | | | PRA | CTICE | SQUA | D | | | | | | | | | | | W | 38-10 |
| 10/02 | at Eagles | | | | | | | | | | PRA | CTICE | SQUA | D | | | | | | | | | | | L | 21-29 |
| 10/09 | Texans | | | | | | | | | | PRA | CTICE | SQUA | D | | | | | | | | | | | L | 6-13 |
| 10/16 | at Colts | | | | | | | | | | PRA | CTICE | SQUA | D | | | | | | | | | | | L | 27-34 |
| 10/23 | Giants | | | | | | | | | | PRA | CTICE | SQUA | D | | | | | | | | | | | L | 17-23 |
| 10/30 | Broncos | | | | | | | | | | PRA | CTICE | SQUA | D | | | | | | | | | | | L | 17-21 |
| 11/06 | Raiders | | | | | | | | | | PRA | CTICE | SQUA | D | | | | | | | | | | | W | 27-20 |
| 11/13 | at Chiefs | | | | | | | | | | PRA | CTICE | SQUA | D | | | | | | | | | | | L | 17-27 |
| 11/27 | Ravens | | | | | | | | | | PRA | CTICE | SQUA | D | | | | | | | | | | | W | 28-27 |
| 12/04 | at Lions | | | | | | | | | | PRA | CTICE | SQUA | D | | | | | | | | | | | L | 14-40 |
| 12/11 | at Titans | | | | | | | | | | PRA | CTICE | SQUA | D | | | | | | | | | | | W | 36-22 |
| 12/18 | Cowboys | | | | | | | | | | PRA | CTICE | SQUA | D | | | | | | | | | | | W | 40-34+ |
| 12/22 | at Jets | | | | | | | | | | | INACT | IVE | | | | | | | | | | | | W | 19-3 |
| 01/01 | at Texans | Р | 6 | 4 | 2 0.0 | 0.0 | 0 | 0 | 0 | 0 | 0 | 0 | 0 (|) (| 0 0 | 0 | 0 | 0 | 0 | 0 | 0 | 0 | 0 | 0 | W | 31-3 |
| Saturda , Jan. 7 l 8:15 p.m | ĺ | | | | | | | | · | | | INACT | IVE | | | | , | | | | | · | | | W | 20-16 |
| 2022 TO | TALS | 1-0 | 6 | 4 | 2 0.0 | 0.0 | 0 | 0 | 0 | 0 | 0 | 0 | 0 (|) (| 0 0 | 0 | 0 | 0 | 0 | 0 | 0 | 0 | 0 | 0 | 9-8 | |

+ - Overtime





ARDEN KEY 49

POSITION: OUTSIDE LINEBACKER HT: 6-5 WT: 240 DOB: 5-3-1996

COLLEGE: LSU

HOMETOWN: COLLEGE PARK, GA.

ACQ: UFA (S.F.)-'22 **EXP: 5th YEAR**





KEY TRANSACTIONS

- Orginally selected by Las Vegas in the third round (87th overall) of the 2018 Draft
- Signed by San Francisco as an unrestricted free agent on 4/23/
- Signed by Jacksonville as an undrestricted free agent on 3/30/22

PRO

2022 (Jaguars)

- 1/7 vs. TEN: Saw action on defense and special teams and recorded three tackles (one solo) and three QB hits
- 1/1 at HOU: Started at outside linebacker and recorded two tackles (one solo) and one QB hit
 12/22 at NYJ: Started at outside linebacker and saw action on special teams and recorded one tackle and one QB hit
- 12/18 vs. DAL: Started at outside linebacker and saw action on special teams and recorded three tackles (one solo) two QB hits, and 1.5
- 12/11 at TEN: Saw action on defense and on special teams and recorded four tackles (two solo), 1.0 sack, and one fumble recovery
- 12/4 at DET: Saw action on defense and special teams and recoreded three tackles (two solo)
- 11/27 vs. BAL: Saw action on defense and special teams and recorded one QB hit and one pass defensed
- 11/13 at K.C.: Saw action on defense and on special teams and posted two solo tackles
 11/6 vs. L.V.: Saw action on defense and on special teams and posted one tackle
- 10/30 vs. DEN: Saw action on defense and special teams and posted two total tackles (one solo) including one tackle for loss, 1.0 sack, and one pass defensed

 10/23 vs. NYG: Saw action on defense and on special teams and posted two solo tackles

 and special teams and posted one tackle
- 10/16 at IND: Saw action on defense and special teams and posted one tackle
- 10/9 vs. HOU: Saw action on defense and special teams and posted two QB hits
- 10/2 at PHI: Saw action on defense and special teams and recorded one solo tackle
- 9/25 at LAC: Saw action along the defensive line and posted one tackle for loss
- 9/18 vs. IND: Posted 1.0 sack and played 15 defensive snaps
- 9/11 at WAS: Saw action on defense

2021 (49ers)

- Appeared in all 17 games and totaled 22 tackles (11 solo), 6.5 sacks and one pass defensed
- 11/15 vs. LAR: Registered two tackles and 1.0 sack

2020 (Raiders)

• Saw action in 14 games and compiled 15 tackles, including two tackles for loss, 11 QB hits and two passes defensed

2019 (Raiders)

Played in seven games and totaled four tackles and 2.0 sacks

2018 (Raiders)

Appeared in all 16 contests and made 10 starts... Registered 30 total tackles and 1.0 sack

- Played in 31 games making 27 starts in three seasons at LSU... Recorded 131 total tackles, 26.5 tackles for loss and 21.0 sacks
 Selected First-Team All SEC in 2016 after compiling 56 total tackles, 12.0 sacks and 14.5 tackles for loss.. His 12.0 sacks set the singleseason LSU sack record

- Attended Hapeville Charter Academy in Atlanta, Ga
- Son of Nicole Spencer and Arden Key Sr
- Majored in interdisciplinary studies at LSU

| | | | | | ARD | EN K | EY'S | NFL R | GUIA | R SEAS | ON DE | FENS | IVE S | TATI | STIC | S | | | | | | | | | | | |
|--------|---------|----|-----|----|-----|------|------|-------|------|--------|-------|------|-------|------|------|----|----|------|-----|-----|----|---|----|----|----|-----|---|
| | | | | | | | T | ACKL | ES | | | II. | NTERC | EPT | IONS | 3 | | 0. F | UMB | } | | | ST | | | MIS | C |
| DATE | TEAM | GF | GS | TK | S | Α | TFL | YDS | SK | YDS | QBH | NO | YDS | LG | TD | PD | FF | FR | TD | YDS | ΤK | S | Α | FF | FR | S | Α |
| 2018 | Raiders | 16 | 10 | 30 | 21 | 9 | 4 | 10 | 1.0 | 8.0 | 11 | 0 | 0 | 0 | 0 | 0 | 0 | 0 | 0 | 0 | 0 | 0 | 0 | 0 | 0 | 0 | 0 |
| 2019 | Raiders | 7 | 0 | 4 | 3 | 1 | 2 | 23 | 2.0 | 23.0 | 4 | 0 | 0 | 0 | 0 | 0 | 0 | 0 | 0 | 0 | 0 | 0 | 0 | 0 | 0 | 0 | 0 |
| 2020 | Raiders | 14 | . 0 | 15 | 10 | 5 | 2 | 3 | 0.0 | 0.0 | 11 | 0 | 0 | 0 | 0 | 2 | 0 | 0 | 0 | 0 | 0 | 0 | 0 | 0 | 0 | 0 | 0 |
| 2021 | 49ers | 17 | ' 0 | 22 | 11 | 11 | 5 | 38 | 6.5 | 51.5 | 17 | 0 | 0 | 0 | 0 | 1 | 0 | 0 | 0 | 0 | 0 | 0 | 0 | 0 | 0 | 0 | 0 |
| 2022 | Jaguars | 17 | ' 3 | 27 | 16 | 11 | 5 | 29 | 4.5 | 30.5 | 15 | 0 | 0 | 0 | 0 | 2 | 0 | 1 | 0 | 0 | 0 | 0 | 0 | 0 | 0 | 0 | 0 |
| NFL TO | TALS | 71 | 13 | 98 | 61 | 37 | 18 | 103 | 14.0 | 113.0 | 58 | 0 | 0 | 0 | 0 | 5 | 0 | 1 | 0 | 0 | 0 | 0 | 0 | 0 | 0 | 0 | 0 |



| | | | | | A | {[]} | N KE | Y'S NF | L POS | STSEA | SON D | EFEN | SIVE S | TATI | STIC | S | | | | | | | | | | | |
|--------|-------|----|----|----|---|------|------|--------|-------|-------|-------|------|--------|------|------|----|----|------|-----|-----|----|---|----|----|----|-----|----|
| | | | | | | | T/ | ACKLE | S | | | | NTERO | EPTI | ONS | ; | | 0. F | UME | 3 | | | ST | | | MIS | SC |
| DATE | TEAM | GP | GS | TK | S | Α | TFL | YDS | SK | YDS | QBH | NO | YDS | LG | TD | PD | FF | FR | TD | YDS | TK | S | Α | FF | FR | S | Α |
| 2021 | 49ers | 3 | 0 | 2 | 1 | 1 | 0 | 0 | 0.0 | 0.0 | 0 | 0 | 0 | 0 | 0 | 0 | 0 | 0 | 0 | 0 | 0 | 0 | 0 | 0 | 0 | 0 | 0 |
| NFL TO | OTALS | 3 | 0 | 2 | 1 | 1 | 0 | 0 | 0.0 | 0.0 | 0 | 0 | 0 | 0 | 0 | 0 | 0 | 0 | 0 | 0 | 0 | 0 | 0 | 0 | 0 | 0 | 0 |

SINGLE-GAME HIGHS: DEFENSIVE

Total Tackles 4 at Tennessee Titans, Dec 11, 2022 Passes Defensed 1 vs. Baltimore Ravens, Nov 27, 2022

4 vs. Los Angeles Chargers, Nov 11, 2018 1 vs. Denver Broncos, Oct 30, 2022

...1 more at 4.

4 vs. Seattle Seahawks, Oct 14, 2018

Fumble Recoveries

...3 more at 1.

1 at Tennessee Titans, Dec 11, 2022

3 vs. Los Angeles Chargers, Nov 11, 2018 Tackles For Loss 1 vs. Dallas Cowboys, Dec 18, 2022 1 at Tennessee Titans, Dec 11, 2022

1.5 vs. Dallas Cowboys, Dec 18, 2022 1.0 at Tennessee Titans, Dec 11, 2022 ...16 more at 1.

...10 more at 1.0.

SINGLE-GAME HIGHS - POSTSEASON: DEFENSIVE

Total Tackles 1 at Green Bay Packers, Jan 22, 2022 Solo Tackles 1 at Dallas Cowboys, Jan 16, 2022

1 at Dallas Cowboys, Jan 16, 2022

2022 GAME-BY-GAME REGULAR-SEASON STATISTICS (JAGUARS)

| | | | | | | TΑ | CKLES | | | | IN | TERC | PΤ | ONS | 5 | | 0. F | JME | 3 | | S | Γ | | М | ISC | | | |
|-----------------------------------|---------------|------|----|----|----|-----|-------|-----|-----|-----|----|------|----|-----|----|----|------|-----|-----|----|-----|-----|----|---|----------|-----|----------|--------|
| DATE | OPPONENT | P/S | TK | S | Α | SK | YDS | TFL | YDS | QBH | NO | YDS | LG | TD | PD | FF | FR | TD | YDS | TK | S A | FF | FR | 5 | A | W, | L. | SCORE |
| 09/11 | at Commanders | Р | 0 | 0 | 0 | 0.0 | 0.0 | 0 | 0 | 0 | 0 | 0 | 0 | 0 | 0 | 0 | 0 | 0 | 0 | 0 | 0 0 | 0 | 0 | (|) (| L | . | 22-28 |
| 09/18 | Colts | Р | 1 | 1 | 0 | 1.0 | 8.0 | 1 | 8 | 1 | 0 | 0 | 0 | 0 | 0 | 0 | 0 | 0 | 0 | 0 | 0 0 | 0 | 0 | (|) (| ı v | / | 24-0 |
| 09/25 | at Chargers | Р | 1 | 1 | 0 | 0.0 | 0.0 | 1 | 0 | 0 | 0 | 0 | 0 | 0 | 0 | 0 | 0 | 0 | 0 | 0 | 0 0 | 0 (| 0 | (|) (| l M | / | 38-10 |
| 10/02 | at Eagles | Р | 1 | 1 | 0 | 0.0 | 0.0 | 0 | 0 | 0 | 0 | 0 | 0 | 0 | 0 | 0 | 0 | 0 | 0 | 0 | 0 0 | 0 | 0 | (|) (| L | . | 21-29 |
| 10/09 | Texans | Р | 0 | 0 | 0 | 0.0 | 0.0 | 0 | 0 | 2 | 0 | 0 | 0 | 0 | 0 | 0 | 0 | 0 | 0 | 0 | 0 0 | 0 (| 0 | (|) (| L | . | 6-13 |
| 10/16 | at Colts | Р | 1 | 1 | 0 | 0.0 | 0.0 | 0 | 0 | 0 | 0 | 0 | 0 | 0 | 0 | 0 | 0 | 0 | 0 | 0 | 0 0 | 0 | 0 | (|) (| L | . | 27-34 |
| 10/23 | Giants | Р | 2 | 2 | 0 | 0.0 | 0.0 | 0 | 0 | 0 | 0 | 0 | 0 | 0 | 0 | 0 | 0 | 0 | 0 | 0 | 0 0 | 0 (| 0 | (|) (| L | . | 17-23 |
| 10/30 | Broncos | Р | 2 | 1 | 1 | 1.0 | 7.0 | 1 | 7 | 2 | 0 | 0 | 0 | 0 | 1 | 0 | 0 | 0 | 0 | 0 | 0 0 | 0 | 0 | (|) (| L | . | 17-21 |
| 11/06 | Raiders | Р | 1 | 0 | 1 | 0.0 | 0.0 | 0 | 0 | 0 | 0 | 0 | 0 | 0 | 0 | 0 | 0 | 0 | 0 | 0 | 0 0 | 0 | 0 | (|) (| V V | / | 27-20 |
| 11/13 | at Chiefs | Р | 2 | 2 | 0 | 0.0 | 0.0 | 0 | 0 | 0 | 0 | 0 | 0 | 0 | 0 | 0 | 0 | 0 | 0 | 0 | 0 0 | 0 (| 0 | (|) (| L | . | 17-27 |
| 11/27 | Ravens | Р | 0 | 0 | 0 | 0.0 | 0.0 | 0 | 0 | 1 | 0 | 0 | 0 | 0 | 1 | 0 | 0 | 0 | 0 | 0 | 0 0 | 0 | 0 | (|) (| l V | / | 28-27 |
| 12/04 | at Lions | Р | 3 | 2 | 1 | 0.0 | 0.0 | 0 | 0 | 0 | 0 | 0 | 0 | 0 | 0 | 0 | 0 | 0 | 0 | 0 | 0 0 | 0 (| 0 | (|) (| L | . | 14-40 |
| 12/11 | at Titans | Р | 4 | 2 | 2 | 1.0 | 6.0 | 1 | 6 | 2 | 0 | 0 | 0 | 0 | 0 | 0 | 1 | 0 | 0 | 0 | 0 0 | 0 | 0 | (|) (| l V | / | 36-22 |
| 12/18 | Cowboys | S | 3 | 1 | 2 | 1.5 | 9.5 | 1 | 8 | 2 | 0 | 0 | 0 | 0 | 0 | 0 | 0 | 0 | 0 | 0 | 0 0 | 0 | 0 | (|) (| V V | / | 40-34+ |
| 12/22 | at Jets | S | 1 | 0 | 1 | 0.0 | 0.0 | 0 | 0 | 1 | 0 | 0 | 0 | 0 | 0 | 0 | 0 | 0 | 0 | 0 | 0 0 | 0 | 0 | (|) (| l V | / | 19-3 |
| 01/01 | at Texans | S | 2 | 1 | 1 | 0.0 | 0.0 | 0 | 0 | 1 | 0 | 0 | 0 | 0 | 0 | 0 | 0 | 0 | 0 | 0 | 0 0 | 0 | 0 | (|) (| ı v | / | 31-3 |
| Saturda , Jan. 7 i 8:15 p.m | | Р | 3 | 1 | 2 | 0.0 | 0.0 | 0 | 0 | 3 | 0 | 0 | 0 | 0 | 0 | 0 | 0 | 0 | 0 | 0 | 0 0 |) 0 | 0 | (|) (| V | <i>'</i> | 20-16 |
| 2022 TO | | 17-3 | 27 | 16 | 11 | 4.5 | 30.5 | 5 | 29 | 15 | 0 | 0 | 0 | 0 | 2 | 0 | 1 | 0 | 0 | 0 | 0 0 | 0 | 0 | (|) (| 9- | 8 | |

^{+ -} Overtime

Solo Tackles

2021 GAME-BY-GAME REGULAR-SEASON STATISTICS (49ERS)

| | | | | | | TΛ | CKLE | S | | | IIN | ITERC | 321 | ONS | | | 0. E | UME | 2 | | | ST | | | MIS | C | | |
|--------|--------------|------|----|---|----|-----|------|-----|-----|-----|-----|-------|------|------|----|---|------|-----|---|----|---|----|----|---|-----|---|------|--------|
| DATE | OPPONENT | P/S | TK | S | Α | SK | YDS | TFL | YDS | QBH | | YDS | | | | | | | | TK | | _ | FF | | S | Α | W/L | SCORE |
| 09/12 | at Lions | Р | 1 | 1 | 0 | 0.0 | 0.0 | 0 | 0 | 0 | 0 | 0 | 0 | 0 | 0 | 0 | 0 | 0 | 0 | 0 | 0 | 0 | 0 | 0 | 0 | 0 | W | 41-33 |
| 09/19 | at Eagles | Р | 1 | 1 | 0 | 0.0 | 0.0 | 0 | 0 | 1 | 0 | 0 | 0 | 0 | 1 | 0 | 0 | 0 | 0 | 0 | 0 | 0 | 0 | 0 | 0 | 0 | W | 17-11 |
| 09/26 | Packers | Р | 0 | 0 | 0 | 0.0 | 0.0 | 0 | 0 | 0 | 0 | 0 | 0 | 0 | 0 | 0 | 0 | 0 | 0 | 0 | 0 | 0 | 0 | 0 | 0 | 0 | L | 28-30 |
| 10/03 | Seahawks | Р | 2 | 1 | 1 | 0.0 | 0.0 | 0 | 0 | 0 | 0 | 0 | 0 | 0 | 0 | 0 | 0 | 0 | 0 | 0 | 0 | 0 | 0 | 0 | 0 | 0 | L | 21-28 |
| 10/10 | at Cardinals | Р | 1 | 0 | 1 | 0.0 | 0.0 | 0 | 0 | 0 | 0 | 0 | 0 | 0 | 0 | 0 | 0 | 0 | 0 | 0 | 0 | 0 | 0 | 0 | 0 | 0 | L | 10-17 |
| 10/24 | Colts | | | | | | | | | | | NOT (| ON F | ROST | ER | | | | | | | | | | | | L | 18-30 |
| 10/31 | at Bears | | | | | | | | | | | NOT (| ON F | ROST | ER | | | | | | | | | | | | W | 33-22 |
| 11/07 | Cardinals | | | | | | | | | | | NOT (| ON F | ROST | ER | | | | | | | | | | | | L | 17-31 |
| 11/15 | Rams | Р | 2 | 2 | 0 | 1.0 | 8.0 | 1 | 8 | 1 | 0 | 0 | 0 | 0 | 0 | 0 | 0 | 0 | 0 | 0 | 0 | 0 | 0 | 0 | 0 | 0 | W | 31-10 |
| 11/21 | at Jaguars | Р | 2 | 1 | 1 | 1.0 | 6.0 | 1 | 6 | 1 | 0 | 0 | 0 | 0 | 0 | 0 | 0 | 0 | 0 | 0 | 0 | 0 | 0 | 0 | 0 | 0 | W | 30-10 |
| 11/28 | Vikings | Р | 2 | 0 | 2 | 0.0 | 0.0 | 0 | 0 | 0 | 0 | 0 | 0 | 0 | 0 | 0 | 0 | 0 | 0 | 0 | 0 | 0 | 0 | 0 | 0 | 0 | W | 34-26 |
| 12/05 | at Seahawks | Р | 3 | 0 | 3 | 0.5 | 4.0 | 0 | 0 | 1 | 0 | 0 | 0 | 0 | 0 | 0 | 0 | 0 | 0 | 0 | 0 | 0 | 0 | 0 | 0 | 0 | L | 23-30 |
| 12/12 | at Bengals | Р | 1 | 0 | 1 | 0.5 | 4.5 | 0 | 0 | 0 | 0 | 0 | 0 | 0 | 0 | 0 | 0 | 0 | 0 | 0 | 0 | 0 | 0 | 0 | 0 | 0 | W | 26-23+ |
| 12/19 | Falcons | Р | 1 | 1 | 0 | 1.0 | 11.0 | 1 | 11 | 2 | 0 | 0 | 0 | 0 | 0 | 0 | 0 | 0 | 0 | 0 | 0 | 0 | 0 | 0 | 0 | 0 | W | 31-13 |
| 12/23 | at Titans | Р | 1 | 0 | 1 | 0.0 | 0.0 | 0 | 0 | 1 | 0 | 0 | 0 | 0 | 0 | 0 | 0 | 0 | 0 | 0 | 0 | 0 | 0 | 0 | 0 | 0 | L | 17-20 |
| 01/02 | Texans | Р | 1 | 1 | 0 | 1.0 | 9.0 | 1 | 9 | 4 | 0 | 0 | 0 | 0 | 0 | 0 | 0 | 0 | 0 | 0 | 0 | 0 | 0 | 0 | 0 | 0 | W | 23-7 |
| 01/09 | at Rams | Р | 1 | 0 | 1 | 0.5 | 5.0 | 0 | 0 | 3 | 0 | 0 | 0 | 0 | 0 | 0 | 0 | 0 | 0 | 0 | 0 | 0 | 0 | 0 | 0 | 0 | W | 27-24+ |
| 2021 T | OTALS | 14-0 | 19 | 8 | 11 | 5.5 | 47.5 | 4 | 34 | 14 | 0 | 0 | 0 | 0 | 1 | 0 | 0 | 0 | 0 | 0 | 0 | 0 | 0 | 0 | 0 | 0 | 10-7 | |

^{+ -} Overtime



2021 GAME-BY-GAME POSTSEASON STATISTICS (49ERS)

| | | | | | | T | ACKL | ES | | | IN | TERC | EPT | ONS | | | 0. F | UME | 3 | | | ST | | | MIS | С | | |
|---------|------------|-----|----|---|---|-----|------|-----|-----|-----|----|------|-----|-----|----|----|------|-----|-----|----|---|----|----|----|-----|---|-----|-------|
| DATE | OPPONENT | P/S | TK | S | Α | SK | YDS | TFL | YDS | QBH | NO | YDS | LG | TD | PD | FF | FR | TD | YDS | TK | S | Α | FF | FR | S | Α | W/L | SCORE |
| 01/16 | at Cowboys | Р | 1 | 1 | 0 | 0.0 | 0.0 | 0 | 0 | 0 | 0 | 0 | 0 | 0 | 0 | 0 | 0 | 0 | 0 | 0 | 0 | 0 | 0 | 0 | 0 | 0 | W | 23-17 |
| 01/22 | at Packers | Р | 1 | 0 | 1 | 0.0 | 0.0 | 0 | 0 | 0 | 0 | 0 | 0 | 0 | 0 | 0 | 0 | 0 | 0 | 0 | 0 | 0 | 0 | 0 | 0 | 0 | W | 13-10 |
| 01/30 | at Rams | Р | 0 | 0 | 0 | 0.0 | 0.0 | 0 | 0 | 0 | 0 | 0 | 0 | 0 | 0 | 0 | 0 | 0 | 0 | 0 | 0 | 0 | 0 | 0 | 0 | 0 | L | 17-20 |
| 2021 TO | TALS | 3-0 | 2 | 1 | 1 | 0.0 | 0.0 | 0 | 0 | 0 | 0 | 0 | 0 | 0 | 0 | 0 | 0 | 0 | 0 | 0 | 0 | 0 | 0 | 0 | 0 | 0 | 2-1 | |



CHRISTIAN KIRK 13

POSITION: WIDE RECEIVER HT: 5-11 | WT: 200 | DOB: 11-16-1996 **COLLEGE: TEXAS A&M** HOMETOWN: SCOTTSDALE, ARIZ. ACQ: UFA (ARZ)-'22 EXP: 5th YEAR



@ckirk



@ckirk



KEY TRANSACTIONS

- Originally drafted by Arizona in the second round (47th overall) in the 2018 draft
 Signed by Jacksonville as an unrestricted free agent on 3/16/22

2022 (Jaguars)

- 1/7 vs. TEN: Started at wide receiver and caught six passes for a team-leading 99 yards, including one touchdown
- 1/1 at HOU: Started at wide receiver and caught two passes for 21 yards, surpassing 1,000 receiving yards for the season, joining WR Keenaan high and the season in Jacksonville... Kirk also set a new career high in receptions in a season

 12/22 at NYJ: Started at wide receiver and caught three passes for 22 yards... Rushed for 4 yards on one attempt

- 12/18 vs. DAL: Started at wide receiver and caught six passes for 92 yards... Surpassed 300 receptions for his career
- 12/4 at DET: Started at wide receiver and led the team with six receptions for 104 yards
- 11/27 vs. BAL: Started at wide receiver and caught four passes for 46 yards
 11/13 at K.C.: Started at wide receiver and led the team in receptions (9) and yards (105) with two touchdown receptions... Kirk's second TD set a single season career high
- 11/6 vs. L.V.: Started at wide recevier and led the team in receptions (8) and receiving yards (76) with one TD reception
- 10/30 vs. DEN: Started at wide receiver and caught three passes for 40 yards 10/23 vs. NYG: Started at wide receiver and caught seven passes for a team-leading 96 yards

- 10/16 at IND: Started at wide receiver and caught four passes for 24 yards and one touchdown
 10/9 vs. HOU: Started at wide receiver and caught four passes for 11 yards
 10/2 at PHI: Started at wide receiver and caught one pass for 11 yards
 10/2 at PHI: Started at wide receiver and rushed for 3 yards on one attempt and caught two passes for a team high 60 yards
 9/25 at LAC: Started at wide receiver and posted six receptions for 72 yards and one touchdown
 9/18 vs. IND: Posted six receptions for 78 yards and two TDs, including a 10-yard TD reception to cap Jacksonville's opening drive... This marked his sixth career multi-TD game
- 9/11 at WAS: Started at wide receiver and surpassed 3,000 career receiving yards as he posted six receptions for 117 yards... Kirk joined Troy Edwards (2003) and Allen Hurns (2014) as the only players to post 100-plus receiving yards in their Jaguars debut

2021 (Cardinals)

- Appeared in every game, including 11 starts, for the first time in his career
 Led the team in receptions (77), receiving yards (982) and targets (103) for five TDs averaging 12.8 yards per catch
 9/12 at TEN: scored two TDs and gained 70 yards on five receptions, marked the fourth multiple-TD game of his career
 9/26 at JAX: caught seven passes for 104 yards (14.9 avg.), marked his fourth career 100-yard performance

2020 (Cardinals)

- Played in 14 games (10 starts) and posted 48 receptions for 621 yards and a career-high six TDs ... added 22 punt returns for 132 yards ... **9/20 vs. WAS**: Had two receptions for 57 yards including a 49-yard catch to extend a second quarter scoring drive **10/25 vs. SEA**: Had five receptions for 37 yards and two TDs, becoming just the fifth different player in franchise history to have multiple TD receptions in back-to-back games
- 11/8 vs. MIA: Caught five passes for a season-high 123 yards and a 56-yard TD, marked his fifth-career TD reception of 50+ yards

2019 (Cardinals)

- Totaled 68 receptions for 709 yards and three TDs in 13 games (all starts) ... added 10 carries for 93 yards
 9/15 at BAL: had his first career 100-yard performance with a 114 yards on six receptions, joined Larry Fitzgerald as the first pair of Cardinals players with 100 receiving yards in a game since Fitzgerald (133) and Michael Floyd (101) vs. SF (11/13/16) ...
 9/22 vs. CAR: established a career high with 10 receptions and had a six-yard carry
 12/8 vs. PIT: Posted game-high marks with eight receptions for 85 yards, his 100th-career reception in his 22nd-career game against the
- Steelers, becoming the second-fastest player in franchise history to reach the milestone behind only Anguan Boldin (16 games)

2018 (Cardinals)

- Turned in a highly productive rookie campaign with 43 receptions for 590 yards and three TDs, three carries for 35 yards and 21 punt returns for 164 yards in 12 games (seven starts) prior to a season-ending foot injury
 Named to the PFWA All-Rookie team as a punt returner ...
 At the time of his injury, ranked second in the NFL in receptions (43) and third in receiving yards (590) among rookie WRs with TD catches of 75 and 59 yards, joined Giants RB Saquon Barkley (five), Browns RB Nick Chubb (two) and Falcons WR Calvin Ridley (two) as the only rookies with mutliple TD catches of 50+ yards

- During his three seasons at Texas A&M, started 36 of 39 games played and totaled 234 receptions for 2,856 yards and 26 receiving TDs, 23 rushing attempts for 120 yards, 48 kickoff returns for 1,048 yards and a TD, and 37 punt returns for 814 yards and six TDs
 Despite playing just three seasons, fell just 29 receptions shy of breaking the SEC all-time receptions record (262 by Jordan Matthews) and 19 receptions shy of breaking the Aggies career receptions leader (252 by Ryan Swope)

- Earned first-team All-SEC honors as a return man and as an all-purpose player in both 2016 and 2017
 Against New Mexico State in 2016, became the first player in A&M history with two punt return TDs in a game
 Left Texas A&M as the NCAA's career active leader in punt return average (22.0) and punt return TDs (6) ... his six career punt return TDs doubled the previous school career record



PERSONAL

- Attended Saguaro (Scottsdale, AZ) High School where he was named an All-American by Under Armour, MaxPreps and PrepStar and was the Gatorade Player of the Year in Arizona as a senior in 2014
 Majored in University Studies with a concentration in Business at the Mays Business School
 Created the "Kicks from Kirk" program which offered fans the opportunity to win a free pair of Adidas shoes each week courtesy of Kirk by submitting a write up of someone who has significantly impacted their lives... Kirk selected a winner each week as part of the contest
 In the 2019 offseason, he teamed with the Stabler Foundation to provide backpacks for the Sunshine Pack Drive to benefit the Arizona Children's Cancer Foundation. Kirk donated 400 backpacks and took part in an event to help collect arts and crafts, books, journals, games, headphones and other small goods to include in the packs for children

| | | | CHRIS | TIAN KIRK' | S NFL REGUL <i>i</i> | AR SEASON F | RUSHING/RI | ECEIVING S | STATISTICS | | | | |
|--------|-----------|----|-------|------------|----------------------|-------------|------------|------------|------------|------|-------|----|----|
| | | | | | REC | EIVING | | | | RU: | SHING | | |
| DATE | TEAM | GP | GS | NO. | YDS. | AVG. | LG | TD | NO. | YDS. | AVG. | LG | TD |
| 2018 | Cardinals | 12 | 7 | 43 | 590 | 13.7 | 75t | 3 | 3 | 35 | 11.7 | 23 | 0 |
| 2019 | Cardinals | 13 | 13 | 68 | 709 | 10.4 | 69t | 3 | 10 | 93 | 9.3 | 28 | 0 |
| 2020 | Cardinals | 14 | 10 | 48 | 621 | 12.9 | 80t | 6 | 2 | 3 | 1.5 | 3 | 0 |
| 2021 | Cardinals | 17 | 11 | 77 | 982 | 12.8 | 50 | 5 | 1 | 11 | 11.0 | 11 | 0 |
| 2022 | Jaguars | 17 | 17 | 84 | 1,108 | 13.2 | 49 | 8 | 5 | 11 | 2.2 | 5 | 0 |
| NFL TO | TALS | 73 | 58 | 320 | 4,010 | 12.5 | 80T | 25 | 21 | 153 | 7.3 | 28 | 0 |

| | | | CHI | RISTIAN KIRI | K'S NFL POS | TSEASON RU | SHING/RE | CEIVING S | TATISTICS | | | | |
|--------|-----------|----|-----|--------------|-------------|------------|----------|-----------|-----------|------|-------|----|----|
| | | | | | REC | EIVING | | | | RUS | SHING | | |
| DATE | TEAM | GP | GS | NO. | YDS. | AVG. | LG | TD | NO. | YDS. | AVG. | LG | TD |
| 2021 | Cardinals | 1 | 0 | 6 | 51 | 8.5 | 23 | 0 | 0 | 0 | 0.0 | 0 | 0 |
| NFL TO | TALS | 1 | 0 | 6 | 51 | 8.5 | 23 | 0 | 0 | 0 | 0.0 | 0 | 0 |

| | | | CHRIST | IAN KIRK'S N | FL REGULA | R SEASON I | RETURN STA | TISTICS | | | | |
|--------|-----------|------|---------|--------------|-----------|------------|------------|---------|------------------|------|----|----|
| | | | KICKOFF | RETURNS | | | | | PUNT RETU | RNS | | |
| DATE | TEAM | RET. | YDS. | AVG. | LG | TD | NO. | FC | YDS. | AVG. | LG | TD |
| 2018 | Cardinals | 0 | 0 | 0.0 | 0 | 0 | 21 | 17 | 164 | 7.8 | 44 | 0 |
| 2019 | Cardinals | 0 | 0 | 0.0 | 0 | 0 | 7 | 6 | 39 | 5.6 | 20 | 0 |
| 2020 | Cardinals | 1 | 20 | 20.0 | 20 | 0 | 22 | 10 | 132 | 6.0 | 24 | 0 |
| 2021 | Cardinals | 0 | 0 | 0.0 | 0 | 0 | 1 | 6 | -5 | -5.0 | 0 | 0 |
| 2022 | Jaguars | 0 | 0 | 0.0 | 0 | 0 | 4 | 2 | 25 | 6.3 | 10 | 0 |
| NFL TO | TALS | 1 | 20 | 20.0 | 20 | 0 | 55 | 41 | 355 | 6.5 | 44 | 0 |

| | | | CHRI | STIAN KIRK'S | NFL POSTS | SEASON RE | TURN STATIS | STICS | | | | |
|--------|-----------|------|---------|--------------|-----------|-----------|-------------|-------|------------------|------|----|----|
| | | | KICKOFF | RETURNS | | | | | PUNT RETU | RNS | | |
| DATE | TEAM | RET. | YDS. | AVG. | LG | TD | NO. | FC | YDS. | AVG. | LG | TD |
| 2021 | Cardinals | 0 | 0 | 0.0 | 0 | 0 | 1 | 1 | 0 | 0.0 | 0 | 0 |
| NFL TO | TALS | 0 | 0 | 0.0 | 0 | 0 | 1 | 1 | 0 | 0.0 | 0 | 0 |

SINGLE-GAME HIGHS: RUSHING/RECEIVING

| Rush Attempts | 2 at Seattle Seahawks, Dec 22, 2019 1 vs. San Francisco 49ers, Oct 10, 2021 13 more at 1. | Kickoff Return Yards Longest Kickoff Return Fair Catches | 20 vs. Philadelphia Eagles, Dec 20, 2020 20 vs. Philadelphia Eagles, Dec 20, 2020 5 vs. San Francisco 49ers, Oct 28, 2018 |
|--------------------|--|--|---|
| Rushing Yards | 28 vs. Cleveland Browns, Dec 15, 2019 | Punt Return Yards | 4 vs. Denver Broncos, Oct 18, 2018 |
| Longest Runs | 23 at Green Bay Packers, Dec 02, 2018 28 vs. Cleveland Browns, Dec 15, 2019 | | 77 at New York Giants, Dec 13, 2020 44 vs. Washington Redskins, Sep 09, 2018 |
| Receptions | 23 at Green Bay Packers, Dec 02, 2018 10 vs. Carolina Panthers, Sep 22, 2019 | Longest Punt Return | 44 vs. Washington Redskins, Sep 09, 2018 26 at Los Angeles Chargers, Nov 25, 2018 |
| | 9 at Kansas City Chiefs, Nov 13, 2022 1 more at 9. | Punt Returns | 6 at New York Giants, Dec 13, 2020 4 vs. Denver Broncos, Oct 30, 2022 |
| Receiving Yards | 138 at Tampa Bay Buccaneers, Nov 10, 2019 | Punt Return Average | 1 more at 4. |
| Receiving Average | 123 vs. Miami Dolphins, Nov 08, 2020 28.7 vs. Los Angeles Rams, Dec 13, 2021 | • | 12.8 at New York Giants, Dec 13, 2020 9.5 vs. Oakland Raiders, Nov 18, 2018 |
| Longest Receptions | 28.3 at San Francisco 49ers, Oct 07, 2018 80t at Dallas Cowboys, Oct 19, 2020 | Most TDs | 3 at Tampa Bay Buccaneers, Nov 10, 2019 2 at Kansas City Chiefs, Nov 13, 2022 |
| | 75t at San Francisco 49ers, Oct 07, 2018 | | 4 more at 2. |
| Receiving TDs | 3 at Tampa Bay Buccaneers, Nov 10, 2019 2 at Kansas City Chiefs, Nov 13, 2022 4 more at 2. | Miscellaneous Tackles | 1 vs. Pittsburgh Steelers, Dec 08, 2019 1 at Los Angeles Chargers, Nov 25, 2018 1 more at 1. |
| All-Purpose Yards | 138 at Tampa Bay Buccaneers, Nov 10, 2019 119 vs. Miami Dolphins, Nov 08, 2020 | | |
| 1/1 1 // B : | 4 5 5 5 5 5 6 6 6 6 6 6 6 6 6 6 6 6 6 6 | | |

Kickoff Returns

1 vs. Philadelphia Eagles, Dec 20, 2020

SINGLE-GAME HIGHS - POSTSEASON: RUSHING/RECEIVING

Receptions Receiving Yards Receiving Average Longest Receptions 6 at Los Angeles Rams, Jan 17, 2022 51 at Los Angeles Rams, Jan 17, 2022 8.5 at Los Angeles Rams, Jan 17, 2022 23 at Los Angeles Rams, Jan 17, 2022 8 at Los Angeles Rams, Jan 17, 2022 All-Purpose Yards Fair Catches Punt Returns 51 at Los Angeles Rams, Jan 17, 2022 1 at Los Angeles Rams, Jan 17, 2022 1 at Los Angeles Rams, Jan 17, 2022

100-YARD RECEIVING GAMES (7): REGULAR SEASON

| DATE | TEAM | NO. | YDS. | AVG. | LG | TD |
|----------|---------------|-----|------|------|-----|----|
| 09/15/19 | at Ravens | 6 | 114 | 19.0 | 34 | 0 |
| 11/10/19 | at Buccaneers | 6 | 138 | 23.0 | 69t | 3 |
| 11/08/20 | DOLPHINS | 5 | 123 | 24.6 | 56t | 1 |
| 09/26/21 | at Jaguars | 7 | 104 | 14.9 | 33 | 0 |
| 09/11/22 | at Commanders | 6 | 117 | 19.5 | 49 | 0 |
| 11/13/22 | at Chiefs | 9 | 105 | 11.7 | 24 | 2 |
| 12/04/22 | at Lions | 6 | 104 | 17.3 | 37 | 0 |

2022 GAME-BY-GAME REGULAR-SEASON STATISTICS (JAGUARS)

| | | | | RECE | IVING | | | | RUS | SHING | | | | |
|---------------------------------|---------------|-------|-----|-------|-------|----|----|-----|------|-------|----|----|-----|--------|
| DATE | OPPONENT | P/S | NO. | YDS. | AVG. | LG | TD | NO. | YDS. | AVG. | LG | TD | W/L | SCORE |
| 09/11 | at Commanders | S | 6 | 117 | 19.5 | 49 | 0 | 0 | 0 | 0.0 | 0 | 0 | L | 22-28 |
| 09/18 | Colts | S | 6 | 78 | 13.0 | 26 | 2 | 0 | 0 | 0.0 | 0 | 0 | W | 24-0 |
| 09/25 | at Chargers | S | 6 | 72 | 12.0 | 35 | 1 | 0 | 0 | 0.0 | 0 | 0 | W | 38-10 |
| 10/02 | at Eagles | S | 2 | 60 | 30.0 | 45 | 0 | 1 | 3 | 3.0 | 3 | 0 | L | 21-29 |
| 10/09 | Texans | S | 1 | 11 | 11.0 | 6 | 0 | 0 | 0 | 0.0 | 0 | 0 | L | 6-13 |
| 10/16 | at Colts | S | 4 | 24 | 6.0 | 12 | 1 | 1 | 4 | 4.0 | 4 | 0 | L | 27-34 |
| 10/23 | Giants | S | 7 | 96 | 13.7 | 34 | 0 | 1 | 5 | 5.0 | 5 | 0 | L | 17-23 |
| 10/30 | Broncos | S | 3 | 40 | 13.3 | 25 | 0 | 0 | 0 | 0.0 | 0 | 0 | L | 17-21 |
| 11/06 | Raiders | S | 8 | 76 | 9.5 | 23 | 1 | 0 | 0 | 0.0 | 0 | 0 | W | 27-20 |
| 11/13 | at Chiefs | S | 9 | 105 | 11.7 | 24 | 2 | 0 | 0 | 0.0 | 0 | 0 | L | 17-27 |
| 11/27 | Ravens | S | 4 | 46 | 11.5 | 17 | 0 | 1 | -5 | -5.0 | -5 | 0 | W | 28-27 |
| 12/04 | at Lions | S | 6 | 104 | 17.3 | 37 | 0 | 0 | 0 | 0.0 | 0 | 0 | L | 14-40 |
| 12/11 | at Titans | S | 5 | 45 | 9.0 | 23 | 0 | 0 | 0 | 0.0 | 0 | 0 | W | 36-22 |
| 12/18 | Cowboys | S | 6 | 92 | 15.3 | 30 | 0 | 0 | 0 | 0.0 | 0 | 0 | W | 40-34+ |
| 12/22 | at Jets | S | 3 | 22 | 7.3 | 12 | 0 | 1 | 4 | 4.0 | 4 | 0 | w | 19-3 |
| 01/01 | at Texans | S | 2 | 21 | 10.5 | 13 | 0 | 0 | 0 | 0.0 | 0 | 0 | W | 31-3 |
| Saturda , Jan. 7 8:15 p.m | ĺ | S | 6 | 99 | 16.5 | 33 | 1 | 0 | 0 | 0.0 | 0 | 0 | W | 20-16 |
| 2022 TO | TALS | 17-17 | 84 | 1,108 | 13.2 | 49 | 8 | 5 | 11 | 2.2 | 5 | 0 | 9-8 | |

^{+ -} Overtime

2021 GAME-BY-GAME REGULAR-SEASON STATISTICS (CARDINALS)

| | | | 20. | | I DAME NEC | JOENIN GER | 10011 017 | 111011100 10 | | | | | | |
|---------|-------------|-------|-----|------|------------|------------|-----------|--------------|------|-------|----|----|------|-------|
| | | | | REC | EIVING | | | | RU: | SHING | | | | |
| DATE | OPPONENT | P/S | NO. | YDS. | AVG. | LG | TD | NO. | YDS. | AVG. | LG | TD | W/L | SCORE |
| 09/12 | at Titans | Р | 5 | 70 | 14.0 | 26t | 2 | 0 | 0 | 0.0 | 0 | 0 | W | 38-13 |
| 09/19 | Vikings | S | 3 | 65 | 21.7 | 35 | 0 | 0 | 0 | 0.0 | 0 | 0 | W | 34-33 |
| 09/26 | at Jaguars | Р | 7 | 104 | 14.9 | 33 | 0 | 0 | 0 | 0.0 | 0 | 0 | W | 31-19 |
| 10/03 | at Rams | S | 1 | 5 | 5.0 | 5 | 0 | 0 | 0 | 0.0 | 0 | 0 | W | 37-20 |
| 10/10 | 49ers | S | 5 | 39 | 7.8 | 9 | 0 | 1 | 11 | 11.0 | 11 | 0 | W | 17-10 |
| 10/17 | at Browns | S | 5 | 75 | 15.0 | 21t | 1 | 0 | 0 | 0.0 | 0 | 0 | W | 37-14 |
| 10/24 | Texans | Р | 4 | 50 | 12.5 | 19 | 1 | 0 | 0 | 0.0 | 0 | 0 | W | 31-5 |
| 10/28 | Packers | S | 4 | 46 | 11.5 | 29 | 0 | 0 | 0 | 0.0 | 0 | 0 | L | 21-24 |
| 11/07 | at 49ers | S | 6 | 91 | 15.2 | 50 | 0 | 0 | 0 | 0.0 | 0 | 0 | W | 31-17 |
| 11/14 | Panthers | S | 7 | 58 | 8.3 | 20 | 0 | 0 | 0 | 0.0 | 0 | 0 | L | 10-34 |
| 11/21 | at Seahawks | S | 2 | 25 | 12.5 | 14 | 0 | 0 | 0 | 0.0 | 0 | 0 | W | 23-13 |
| 12/05 | at Bears | Р | 1 | 4 | 4.0 | 4 | 0 | 0 | 0 | 0.0 | 0 | 0 | W | 33-22 |
| 12/13 | Rams | S | 3 | 86 | 28.7 | 47 | 0 | 0 | 0 | 0.0 | 0 | 0 | L | 23-30 |
| 12/19 | at Lions | S | 9 | 94 | 10.4 | 26t | 1 | 0 | 0 | 0.0 | 0 | 0 | L | 12-30 |
| 12/25 | Colts | Р | 7 | 48 | 6.9 | 14 | 0 | 0 | 0 | 0.0 | 0 | 0 | L | 16-22 |
| 01/02 | at Cowboys | Р | 6 | 79 | 13.2 | 43 | 0 | 0 | 0 | 0.0 | 0 | 0 | W | 25-22 |
| 01/09 | Seahawks | S | 2 | 43 | 21.5 | 35 | 0 | 0 | 0 | 0.0 | 0 | 0 | L | 30-38 |
| 2021 TO | DTALS | 17-11 | 77 | 982 | 12.8 | 50 | 5 | 1 | 11 | 11.0 | 11 | 0 | 11-6 | |

2021 GAME-BY-GAME POSTSEASON STATISTICS (CARDINALS)

| | | | REC | EIVING | | | | RU: | SHING | | | | |
|---------------|-----|-----|------|--------|----|----|-----|------|-------|----|----|-----|-------|
| DATE OPPONENT | P/S | NO. | YDS. | AVG. | LG | TD | NO. | YDS. | AVG. | LG | TD | W/L | SCORE |
| 01/17 at Rams | Р | 6 | 51 | 8.5 | 23 | 0 | 0 | 0 | 0.0 | 0 | 0 | L | 11-34 |
| 2021 TOTALS | 1-0 | 6 | 51 | 8.5 | 23 | 0 | 0 | 0 | 0.0 | 0 | 0 | 0-1 | |





TREVOR LAWRENCE 16

POSITION: QUARTERBACK HT: 6-6 WT: 220 DOB: 10-6-1999 **COLLEGE: CLEMSON** HOMETOWN: CARTERSVILLE, GA. ACQ: D1-'21



@Trevorlawrencee



@tlawrence16



KEY TRANSACTIONS

• Originally drafted by Jacksonville in the first round (1st overall) in the 2021 draft

EXP: 2nd YEAR

2022 (Jaguars)

Was voted a team captain for the 2022 season

- 1/7 vs. TEN: Completed 20-of-32 passes for 212 yards and one touchdown... Surpassed 4,000 yards and set a single-season completion
- 1/1 at HOU: Completed 17-of-21 passes for 152 yards before leaving the game in the third quarter with the Jaguars holding a 28-0 lead 12/22 at NYJ: Completed 20-of-31 passes for 229 yards and rushed for 51 yards on seven attempts and one touchdown 12/18 vs. DAL: Completed 27-of-42 passes for 318 yards, four passing touchdowns, and a 109.9 rating... Marked the first four-touchdown

- 12/11 at TEN: Lawrence completed 30-of-42 passes for a career high 368 yards, three passing touchdowns, one rushing touchdown, and a 121.9 rating... Lawrence surpassed 3,000 passing yards this season, becoming the first Jaguars QB to throw for at least 3,000 yards in each of the first two seasons of his career... Became the first player in franchise history with at least 300 passing yards, multiple passing

- each of the first two seasons of his career... Became the first player in franchise history with at least 300 passing yards, multiple passing touchdowns, and a rushing touchdown in a single game

 12/4 at DET: Completed 17-of-31 passes for 179 yards and one touchdown

 11/27 vs. BAL: Lawrence completed 29-of-37 passes for 321 yards and 3 TDs, including a TD to WR Marvin Jones Jr. with 14 seconds remaining and a completion to Zay Jones for the game-winning two-point conversion... Finished with a career-high 129.8 rating, marking the highest in franchise history among quarterbacks with 37-or-more passing attempts... It marked his fourth career game-winning drive the highest in franchise history among quarterbacks with 37-or-more passing attempts... It marked his fourth career game-winning drive 11/6 vs. L.V.: Completed 29-of-40 passes for 259 yards and two touchdowns and a 106.1 QB rating

 11/6 vs. L.V.: Completed 29-of-31 passes for 235 yards and one touchdown and a 109.0 QB rating... His 80.6 completion percetage was his third game over 80 percent, tying him with QB Mark Brunell and QB David Garrard for the most in franchise history... Rushed for a career-high 53 yards on six attempts

 10/30 vs. DEN: Completed 18-of-31 passes for 133 yards and one touchdown... Rushed for 15 yards on three attempts

 10/23 vs. NYG: Completed 22-of-43 passes for 310 yards and one rushing touchdown... Lawrence became the first QB to post a rushing touchdown in back-to-back games since Blake Bortles in 2015...

 10/16 at IND: Completed 20-of-22 passes for 163 yards including one touchdown and rushed for 23 yards on six carries... Lawrence rushed for a career-high two touchdowns... His 90.9 completion percentage was a career high... Lawrence surpassed 5,000 career passing yards (5,036 yards).

- rushed for a career-high two touchdowns... His YU.Y completion percentage was a career ringri... Lawrence surpassed 3,000 career passing yards (5,036 yards).

 10/9 vs HOU: Completed 25-of-47 passes for 286 yards
 10/2 at PHI: Completed 11-of-23 passes for 174 yards and two touchdowns
 9/25 at LAC: Completed 28-of-39 passes for 262 yards and three TDs and a 115.5 passer rating... Lawrence has recorded a 6-1 TD to INT ratio this season, the second-best in the NFL behind only Chiefs QB Patrick Mahomes (8-1)... Lawrence has now thrown a TD in five consecutive games, the longest streak of his career
 9/18 vs. IND: Completed 25-of-30 passes for 235 yards and two TDs... Set single-game career highs with a 121.5 passer rating and 83.3 completion percentage... Dating back to last season, the game marked his fourth consecutive game with a passing TD
 9/11 at WAS: Completed 24-of-42 passes for 275 yards and one touchdown

2021 (Jaguars)

Voted a team captain for the 2021 season
Finished his rookie season 359-of-602 for 3,641 passing yards and 12 touchdowns... Also compiled 334 rushing yards on 73 attempts and two touchdowns

1/9 vs. IND: Completed 23-of-32 passes for 223 yards and two TDs for a career-high passer rating of 111.8... Completed his first 12 passes of the game and capped off Jacksonville's first drive with a 2-yard TD pass to WR Laquon Treadwell
 9/12 at HOU: Finished his Jaguars and NFL debut 28-of-51 for 332 yards, 3 TDs and 3 INTs... Lawrence's 332 yards passing was the fourth-

most by a rookie quarterback in their first start in NFL history... Lawrence is the only rookie in franchise history to throw for 300-plus yards and at least three TDs in a single game and is one of nine players in NFL history to throw for 300-plus yards and three TDs in their first career start

COLLEGE

Started 36 of 40 games in three years at Clemson (2018-20)

· His career 34-2 record as a starter is the third-best winning percentage by a starting quarterback with at least 30 career starts since Division I split in 1978

Completed 758-of-1138 career passes (66.6 percent) for 10,098 yards with 90 touchdowns

Became the first quarterback in Atlantic Coast Conference history to win three ACC Championship games and was only the sixth quarterback in ACC history to record at least 10,000 career passing yards

One of only 19 players in Clemson history to be a three-time All-ACC Academic Team honoree

- Holds Clemson career records in career winning percentage (.944), pass efficiency rating (164.3), yards per passing attempt (8.87) and tied for the most wins against Top 25 opponents (nine)

 2018 ACC Rookie of the Year, ACC Offensive Rookie of the Year, Second-Team All-ACC, AP ACC Newcomer of the Year and All-ACC

2019 First-team All-ACC selection and second straight All-ACC Academic selection
 2020 voted ACC Player of the Year, ACC Offensive Player of the Year and First-Team All-ACC honoree

Lawrence was the first No. 1 overall selection in Jaguars history
 Married his longtime girlfriend, Marissa, on April 10, 2021 shortly before the 2021 NFL Draft



One of 19 players in Clemson history to be a three-time All-ACC Academic Team honoree
Brother Chase, 27, is an award-winning painter
Started growing out his hair on a dare with three teammates during his freshman year of high school
Has two dogs, Indi and Jones

| | | | 1 | TREVOR LAW | RENCE'S N | FL REGULA | R SEASON I | PASSING S | TATISTIC | S | | | | |
|---|---------|----|----|------------|-----------|-----------|------------|-----------|----------|----|-----|----|-----|------|
| DATE TEAM GP GS ATT. CMP. PCT. YDS AVG. TD INT. LG SK LST R | | | | | | | | | | | | | | |
| 2021 | Jaguars | 17 | 17 | 602 | 359 | 59.6 | 3,641 | 6.0 | 12 | 17 | 58 | 32 | 238 | 71.9 |
| 2022 | Jaguars | 17 | 17 | 584 | 387 | 66.3 | 4,113 | 7.0 | 25 | 8 | 59t | 27 | 184 | 95.2 |
| TOTAL! | S | 34 | 34 | 1,186 | 746 | 62.9 | 7,754 | 6.5 | 37 | 25 | 59T | 59 | 422 | 83.4 |

| | | TREVOR LAW | RENCE'S | NFL REGULAR SEASON RUSHING | STATISTICS | |
|--------|---------|------------|---------|----------------------------|------------|----|
| DATE | TEAM | NO. | YDS. | AVG. | LG | TD |
| 2021 | Jaguars | 73 | 334 | 4.6 | 26 | 2 |
| 2022 | Jaguars | 62 | 291 | 4.7 | 24 | 5 |
| TOTALS | | 135 | 625 | 4.6 | 26 | 7 |

| | | | TREV | OR LAW | RENCE'S | NFL RE | GULAR S | EASON | PASS | ING/RU | SHING | STAT | ISTICS | | | | | | |
|--------|---------|----|------|--------|---------|--------|---------|-------|------|--------|-------|------|--------|------|-----|------|-------|----|----|
| | | | | | | | | PASSI | NG | | | | | | | RU: | SHING | | |
| DATE | TEAM | GP | GS | ATT. | CMP. | PCT. | YDS | AVG. | TD | INT. | LG | SK | LST | RATE | NO. | YDS. | AVG. | LG | TD |
| 2021 | Jaguars | 17 | 17 | 602 | 359 | 59.6 | 3,641 | 6.0 | 12 | 17 | 58 | 32 | 238 | 71.9 | 73 | 334 | 4.6 | 26 | 2 |
| 2022 | Jaguars | 17 | 17 | 584 | 387 | 66.3 | 4,113 | 7.0 | 25 | 8 | 59t | 27 | 184 | 95.2 | 62 | 291 | 4.7 | 24 | 5 |
| TOTALS | 3 | 34 | 34 | 1,186 | 746 | 62.9 | 7,754 | 6.5 | 37 | 25 | 59T | 59 | 422 | 83.4 | 135 | 625 | 4.6 | 26 | 7 |

SINGLE-GAME HIGHS: QUARTERBACK

| Pass Attempts | 54 at Seattle Seahawks, Oct 31, 2021 51 at Houston Texans, Sep 12, 2021 | Passer Rating | 129.8 vs. Baltimore Ravens, Nov 27, 2022 121.9 at Tennessee Titans, Dec 11, 2022 |
|-----------------------|--|-----------------|---|
| Pass Completions | 32 at Seattle Seahawks, Oct 31, 2021 30 at Tennessee Titans, Dec 11, 2022 | Rush Attempts | 10 vs. Indianapolis Colts, Jan 09, 2022 8 at Cincinnati Bengals, Sep 30, 2021 |
| Yards Passing | 368 at Tennessee Titans, Dec 11, 2022 332 at Houston Texans, Sep 12, 2021 | Rushing Yards | 53 vs. Las Vegas Raiders, Nov 06, 2022 51 at New York Jets, Dec 22, 2022 |
| TD Passes | 4 vs. Dallas Cowboys, Dec 18, 2022 3 at Tennessee Titans, Dec 11, 2022 | Rushing Average | 7.3 at New York Jets, Dec 22, 2022 4.5 at Cincinnati Bengals, Sep 30, 2021 |
| | 3 more at 3. | Longest Runs | 26 at New York Jets, Dec 26, 2021 |
| Long Passes | 59t vs. Dallas Cowboys, Dec 18, 2022 | - | 24 vs. Las Vegas Raiders, Nov 06, 2022 |
| Completion Percentage | 58 vs. Tennessee Titans, Oct 10, 2021 90.9 at Indianapolis Colts, Oct 16, 2022 83.3 vs. Indianapolis Colts, Sep 18, 2022 | Rushing TDs | 2 at Indianapolis Colts, Oct 16, 2022 1 at New York Jets, Dec 22, 2022 4 more at 1. |

300-YARD PASSING GAMES (6): REGULAR SEASON

| DATE | TEAM | NO. | YDS. | AVG. | LG | TD |
|----------|-----------|-----|------|------|-----|----|
| 09/12/21 | at Texans | 28 | 332 | 11.9 | 41t | 3 |
| 10/17/21 | DOLPHINS | 25 | 319 | 12.8 | 29 | 1 |
| 10/23/22 | GIANTS | 22 | 310 | 14.1 | 34 | 0 |
| 11/27/22 | RAVENS | 29 | 321 | 11.1 | 29 | 3 |
| 12/11/22 | at Titans | 30 | 368 | 12.3 | 25 | 3 |
| 12/18/22 | COWBOYS | 27 | 318 | 11.8 | 59t | 4 |

2022 GAME-BY-GAME REGULAR-SEASON STATISTICS (JAGUARS)

| | | | | | | | P/ | ASSING | | | | | | | RUSHII | NG | | | |
|----------|---------------|-------|-----|-----|-------|------|-----|--------|----|-----|-----|--------|-------|-----|--------|----|----|-----|--------|
| DATE | OPPONENT | P/S | ATT | CMP | YDS | PCT | Y/A | Y/C | TD | INT | LG | SK/YD | RATE | ATT | YDS | LG | TD | W/L | SCORE |
| 09/11 | at Commanders | S | 42 | 24 | 275 | 57.1 | 6.5 | 11.5 | 1 | 1 | 49 | 2/15 | 75.0 | 2 | 4 | 6 | 0 | L | 22-28 |
| 09/18 | Colts | S | 30 | 25 | 235 | 83.3 | 7.8 | 9.4 | 2 | 0 | 26 | 0/0 | 121.5 | 3 | 11 | 8 | 0 | W | 24-0 |
| 09/25 | at Chargers | S | 39 | 28 | 262 | 71.8 | 6.7 | 9.4 | 3 | 0 | 35 | 0/0 | 115.5 | 3 | 7 | 6 | 0 | W | 38-10 |
| 10/02 | at Eagles | S | 23 | 11 | 174 | 47.8 | 7.6 | 15.8 | 2 | 1 | 45 | 4/26 | 84.3 | 2 | 7 | 7 | 0 | L | 21-29 |
| 10/09 | Texans | S | 47 | 25 | 286 | 53.2 | 6.1 | 11.4 | 0 | 2 | 37 | 0/0 | 54.0 | 4 | 29 | 12 | 0 | L | 6-13 |
| 10/16 | at Colts | S | 22 | 20 | 165 | 90.9 | 7.5 | 8.3 | 1 | 0 | 22 | 4/29 | 113.1 | 6 | 23 | 13 | 2 | L | 27-34 |
| 10/23 | Giants | S | 43 | 22 | 310 | 51.2 | 7.2 | 14.1 | 0 | 0 | 34 | 0/0 | 74.8 | 4 | 3 | 1t | 1 | L | 17-23 |
| 10/30 | Broncos | S | 31 | 18 | 133 | 58.1 | 4.3 | 7.4 | 1 | 2 | 25 | 2/19 | 52.2 | 3 | 15 | 9 | 0 | L | 17-21 |
| 11/06 | Raiders | S | 31 | 25 | 235 | 80.6 | 7.6 | 9.4 | 1 | 0 | 23 | 0/0 | 109.0 | 6 | 53 | 24 | 0 | W | 27-20 |
| 11/13 | at Chiefs | S | 40 | 29 | 259 | 72.5 | 6.5 | 8.9 | 2 | 0 | 33 | 5/19 | 106.1 | 4 | 26 | 18 | 0 | L | 17-27 |
| 11/27 | Ravens | S | 37 | 29 | 321 | 78.4 | 8.7 | 11.1 | 3 | 0 | 29 | 4/27 | 129.8 | 2 | 1 | 1 | 0 | W | 28-27 |
| 12/04 | at Lions | S | 31 | 17 | 179 | 54.8 | 5.8 | 10.5 | 1 | 0 | 37 | 2/14 | 82.6 | 4 | 32 | 12 | 0 | L | 14-40 |
| 12/11 | at Titans | S | 42 | 30 | 368 | 71.4 | 8.8 | 12.3 | 3 | 0 | 25 | 0/0 | 121.9 | 3 | 7 | 7 | 1 | W | 36-22 |
| 12/18 | Cowboys | S | 42 | 27 | 318 | 64.3 | 7.6 | 11.8 | 4 | 1 | 59t | 1/7 | 109.0 | 3 | 21 | 11 | 0 | W | 40-34+ |
| 12/22 | at Jets | S | 31 | 20 | 229 | 64.5 | 7.4 | 11.5 | 0 | 0 | 36 | 1/11 | 86.6 | 7 | 51 | 15 | 1 | W | 19-3 |
| 01/01 | at Texans | S | 21 | 17 | 152 | 81.0 | 7.2 | 8.9 | 0 | 1 | 30 | 1/8 | 77.0 | 2 | 4 | 4 | 0 | W | 31-3 |
| Saturda | | S | 32 | 20 | 212 | 62.5 | 6.6 | 10.6 | 1 | 0 | 33 | 1/9 | 92.2 | 4 | -3 | 1 | 0 | W | 20-16 |
| , Jan. 7 | | | | | | | | | | | | | | | | | | | |
| 8:15 p.m | | 4- 4- | | | | | | 40.7 | ^- | | | 0=/40/ | 0-0 | | 201 | ٠, | | | |
| 2022 TO | TALS | 17-17 | 584 | 387 | 4,113 | 66.3 | 7.0 | 10.6 | 25 | 8 | 59T | 27/184 | 95.2 | 62 | 291 | 24 | 5 | 9-8 | |

^{+ -} Overtime

2021 GAME-BY-GAME REGULAR-SEASON STATISTICS (JAGUARS)

| | | | | | | | PA | SSING | | | | | | | RUSHII | ١G | | | |
|---------|-------------|-------|-----|-----|-------|------|-----|-------|----|-----|-----|--------|-------|-----|--------|----|----|------|-------|
| DATE | OPPONENT | P/S | ATT | CMP | YDS | PCT | Y/A | Y/C | TD | INT | LG | SK/YD | RATE | ATT | YDS | LG | TD | W/L | SCORE |
| 09/12 | at Texans | S | 51 | 28 | 332 | 54.9 | 6.5 | 11.9 | 3 | 3 | 41t | 1/13 | 70.1 | 1 | -2 | -2 | 0 | L | 21-37 |
| 09/19 | Broncos | S | 33 | 14 | 118 | 42.4 | 3.6 | 8.4 | 1 | 2 | 25t | 1/4 | 37.2 | 2 | 21 | 11 | 0 | L | 13-23 |
| 09/26 | Cardinals | S | 34 | 22 | 219 | 64.7 | 6.4 | 10.0 | 1 | 2 | 25 | 3/17 | 68.1 | 6 | 27 | 10 | 0 | L | 19-31 |
| 09/30 | at Bengals | S | 24 | 17 | 204 | 70.8 | 8.5 | 12.0 | 0 | 0 | 52 | 1/2 | 96.5 | 8 | 36 | 11 | 1 | L | 21-24 |
| 10/10 | Titans | S | 33 | 23 | 273 | 69.7 | 8.3 | 11.9 | 1 | 1 | 58 | 2/17 | 92.1 | 7 | 28 | 8 | 1 | L | 19-37 |
| 10/17 | Dolphins | S | 41 | 25 | 319 | 61.0 | 7.8 | 12.8 | 1 | 0 | 29 | 2/7 | 93.4 | 2 | 11 | 12 | 0 | W | 23-20 |
| 10/31 | at Seahawks | S | 54 | 32 | 238 | 59.3 | 4.4 | 7.4 | 1 | 1 | 17 | 1/11 | 68.3 | 3 | 11 | 8 | 0 | L | 7-31 |
| 11/07 | Bills | S | 26 | 15 | 118 | 57.7 | 4.5 | 7.9 | 0 | 0 | 23 | 2/12 | 69.1 | 3 | 4 | 3 | 0 | W | 9-6 |
| 11/14 | at Colts | S | 35 | 16 | 162 | 45.7 | 4.6 | 10.1 | 0 | 0 | 24 | 3/10 | 59.5 | 5 | 33 | 12 | 0 | L | 17-23 |
| 11/21 | 49ers | S | 25 | 16 | 158 | 64.0 | 6.3 | 9.9 | 0 | 0 | 22 | 3/12 | 81.8 | 3 | 23 | 10 | 0 | L | 10-30 |
| 11/28 | Falcons | S | 42 | 23 | 228 | 54.8 | 5.4 | 9.9 | 1 | 1 | 26 | 1/12 | 68.4 | 5 | 39 | 10 | 0 | L | 14-21 |
| 12/05 | at Rams | S | 28 | 16 | 145 | 57.1 | 5.2 | 9.1 | 0 | 0 | 28 | 2/9 | 71.3 | 4 | 10 | 9 | 0 | L | 7-37 |
| 12/12 | at Titans | S | 40 | 24 | 221 | 60.0 | 5.5 | 9.2 | 0 | 4 | 41 | 3/37 | 35.5 | 1 | 2 | 2 | 0 | L | 0-20 |
| 12/19 | Texans | S | 38 | 22 | 210 | 57.9 | 5.5 | 9.5 | 0 | 0 | 30 | 3/21 | 73.4 | 5 | 21 | 10 | 0 | L | 16-30 |
| 12/26 | at Jets | S | 39 | 26 | 280 | 66.7 | 7.2 | 10.8 | 0 | 0 | 25 | 1/28 | 87.6 | 6 | 37 | 26 | 0 | L | 21-26 |
| 01/02 | at Patriots | S | 27 | 17 | 193 | 63.0 | 7.1 | 11.4 | 1 | 3 | 40 | 2/20 | 57.1 | 2 | 16 | 15 | 0 | L | 10-50 |
| 01/09 | Colts | S | 32 | 23 | 223 | 71.9 | 7.0 | 9.7 | 2 | 0 | 29 | 1/6 | 111.8 | 10 | 17 | 8 | 0 | W | 26-11 |
| 2021 TO | TALS | 17-17 | 602 | 359 | 3,641 | 59.6 | 6.0 | 10.1 | 12 | 17 | 58 | 32/238 | 71.9 | 73 | 334 | 26 | 2 | 3-14 | |



JEREMIAH LEDBETTER | 99

POSITION: DEFENSIVE LINEMAN HT: 6-3 WT: 299 DOB: 5-29-1994

COLLEGE: ARKANSAS

HOMETOWN: GAINESVILLE, GA.

ACQ: FA-'21 **EXP: 3rd YEAR**



@leddy_55



@leddy5455



- Originally selected by Detroit in the sixth round (205th overall) of the 2017 Draft
 Signed to Tampa Bay's practice squad on 9/3/18
 Signed to Baltimore's practice squad on 10/2/19

- Signed to Tampa Bay's practice squad on 10/22/19
- Signed to Arizona's practice squad on 9/3/21
 Signed to Jacksonville's practice squad on 11/1/21
- Signed to Jacksonville's active roster on 12/28/22

2022 (Jaguars)

- 1/7 vs. TEN: Inactive
- 1/1 at HOU: Inactive
- 12/22 at NYJ: Saw action on defense

2021 (Jaguars)

· Spent the season on the practice squad

2020 (Buccaneers)

Appeared in three games and recorded two tackles, incuding 1.0 sack, one tackle for loss and two QB hits

2019 (Ravens)

. Member of Ravens practice squad

2018 (Buccaneers)

Appeared in one game and recorded one tackle

2017 (Lions)

• Played in 16 games and recorded six total tackles including 0.5 sack and four QB Hits

- In two seasons at Arkansas, compiled 104 tackles, including 15.0 for loss and 7.5 sacks... Started 25 of 26 games played
 Played two seasons at Hutchinson Community College (2013-14)... Finished his junior college career with 144 total tackles and 22.5 career sacks ... His 22.5 career sacks ranks second in Blue Dragons history

- Father, Weldon, played running back at Oklahoma from 1979-82 and was selected in the seventh round of the 1983 NFL Draft by the Tampa Bay Buccaneers

 Cousin, Isaac Byrd, played wide receiver at Kansas and was a sixth round selection by the Tennessee Titans in the 1997 NFL Draft

| | | | ال | ERE | ΠA | ł LE | DBET | TER'S | NFL | REGUL | AR SE | ASON | DEFE | NSIV | E ST | AIISI | ICS | | | | | | | | | | |
|--------|------------|----|----|-----|----|------|------|--------|-----|--------|---------|-------|---------|------|------|-------|-----|------|-----|-----|----|---|----|----|----|-----|---|
| | | | | | | | T/ | ACKLE | S | | | | NTERC | EPT | ONS | | | 0. F | JME | | | | ST | | | MIS | C |
| DATE | TEAM | GP | GS | ΤK | S | Α | TFL | YDS | SK | YDS | QBH | NO | YDS | LG | TD | PD | FF | FR | TD | YDS | TK | S | Α | FF | FR | S | Α |
| 2017 | Lions | 16 | 0 | 14 | 6 | 8 | 0 | 0 | 0.5 | 1.5 | 4 | 0 | 0 | 0 | 0 | 0 | 0 | 0 | 0 | 0 | 0 | 0 | 0 | 0 | 0 | 0 | 0 |
| 2018 | Buccaneers | 1 | 0 | 1 | 1 | 0 | 0 | 0 | 0.0 | 0.0 | 0 | 0 | 0 | 0 | 0 | 0 | 0 | 0 | 0 | 0 | 0 | 0 | 0 | 0 | 0 | 0 | 0 |
| 2019 | Buccaneers | 0 | 0 | 0 | 0 | 0 | 0 | 0 | 0.0 | 0.0 | 0 | 0 | 0 | 0 | 0 | 0 | 0 | 0 | 0 | 0 | 0 | 0 | 0 | 0 | 0 | 0 | 0 |
| 2020 | Buccaneers | 3 | 0 | 3 | 2 | 1 | 1 | 11 | 1.0 | 11.0 | 2 | 0 | 0 | 0 | 0 | 0 | 0 | 0 | 0 | 0 | 0 | 0 | 0 | 0 | 0 | 0 | 0 |
| 2021 | Cardinals | 0 | 0 | 0 | 0 | 0 | 0 | 0 | 0.0 | 0.0 | 0 | 0 | 0 | 0 | 0 | 0 | 0 | 0 | 0 | 0 | 0 | 0 | 0 | 0 | 0 | 0 | 0 |
| | | | | | | | ١ | Went i | rom | Arizon | a to Ja | ickso | nville. | | | | | | | | | | Ċ | | | | |
| 2021 | Jaguars | 0 | 0 | 0 | 0 | 0 | 0 | 0 | 0.0 | 0.0 | 0 | 0 | 0 | 0 | 0 | 0 | 0 | 0 | 0 | 0 | 0 | 0 | 0 | 0 | 0 | 0 | 0 |
| 2021 | TOTAL | 0 | 0 | 0 | 0 | 0 | 0 | 0 | 0.0 | 0.0 | 0 | 0 | 0 | 0 | 0 | 0 | 0 | 0 | 0 | 0 | 0 | 0 | 0 | 0 | 0 | 0 | 0 |
| 2022 | Jaguars | 1 | 0 | 0 | 0 | 0 | 0 | 0 | 0.0 | 0.0 | 1 | 0 | 0 | 0 | 0 | 0 | 0 | 0 | 0 | 0 | 0 | 0 | 0 | 0 | 0 | 0 | 0 |
| NFL TO | TALS | 21 | 0 | 18 | 9 | 9 | 1 | 11 | 1.5 | 12.5 | 7 | 0 | 0 | 0 | 0 | 0 | 0 | 0 | 0 | 0 | 0 | 0 | 0 | 0 | 0 | 0 | 0 |
| | | | | | | | | | | | | | | | | | | | | | | | | | | | |



SINGLE-GAME HIGHS: DEFENSIVE

Total Tackles

2 vs. Green Bay Packers, Oct 18, 2020 2 vs. Green Bay Packers, Dec 31, 2017

...1 more at 2.

Solo Tackles 1 at Detroit Lions, Dec 26, 2020

1 vs. Green Bay Packers, Oct 18, 2020

...7 more at 1.

Sacks 1.0 at Detroit Lions, Dec 26, 2020

0.5 at Chicago Bears, Nov 19, 2017

1 at Detroit Lions, Dec 26, 2020 **Tackles For Loss**

2022 GAME-BY-GAME REGULAR-SEASON STATISTICS (JAGUARS)

| | | | | | T | ACKL | ES | | | | INTER | RCEPT | IONS | | | 0. F | UMB | | | 9 | T | | | MIS | C | | |
|-----------------------------------|-----------|-----|------|-----|-----|------|-----|-----|-----|----|-------|-------|------|-----|----|------|-----|-----|----|---|-----|----|----|-----|---|-----|--------|
| DATE | OPPONENT | P/S | TK S | A | SK | YDS | TFL | YDS | QBH | NO | O YD | S LG | TD | PD | FF | FR | TD | YDS | ΤK | S | A F | FΙ | FR | S | Α | W/L | SCORE |
| 10/16 | at Colts | | | | | | | | | | PR | ACTIC | E SQ | UAD | | | | | | | | | | | | L | 27-34 |
| 10/23 | Giants | | | | | | | | | | PR | ACTIC | E SQ | UAD | | | | | | | | | | | | L | 17-23 |
| 10/30 | Broncos | | | | | | | | | | PR | ACTIC | E SQ | UAD | | | | | | | | | | | | L | 17-21 |
| 11/06 | Raiders | | | | | | | | | | PR | ACTIC | E SQ | UAD | | | | | | | | | | | | W | 27-20 |
| 11/13 | at Chiefs | | | | | | | | | | PR | ACTIC | E SQ | UAD | | | | | | | | | | | | L | 17-27 |
| 11/27 | Ravens | | | | | | | | | | PR | ACTIC | E SQ | UAD | | | | | | | | | | | | W | 28-27 |
| 12/04 | at Lions | | | | | | | | | | PR | ACTIC | E SQ | UAD | | | | | | | | | | | | L | 14-40 |
| 12/11 | at Titans | | | | | | | | | | PR | ACTIC | E SQ | UAD | | | | | | | | | | | | W | 36-22 |
| 12/18 | Cowboys | | | | | | | | | | PR | ACTIC | E SQ | UAD | | | | | | | | | | | | W | 40-34+ |
| 12/22 | at Jets | Р | 0 (| 0 (| 0.0 | 0.0 | 0 | 0 | 1 | (| 0 | 0 0 | 0 | 0 | 0 | 0 | 0 | 0 | 0 | 0 | 0 | 0 | 0 | 0 | 0 | W | 19-3 |
| 01/01 | at Texans | | | | | | | | | ' | | INAC | TIVE | | | | | | | | | | | | | W | 31-3 |
| Saturda , Jan. 7 I 8:15 p.m | | | | | | | | | | | | INAC | TIVE | | | | | | | | | | | | | W | 20-16 |
| 2022 TO | TALS | 1-0 | 0 (| 0 (| 0.0 | 0.0 | 0 | 0 | 1 | | 0 | 0 0 | 0 | 0 | 0 | 0 | 0 | 0 | 0 | 0 | 0 | 0 | 0 | 0 | 0 | 7-5 | |

^{+ -} Overtime

2021 GAME-BY-GAME REGULAR-SEASON STATISTICS (CARDINALS/JAGUARS)

| | | | | | TACKLES | | | INT | ERCEP | TIONS | | O. FUME | 3 | S | T | | ISC | | |
|---------|-------------|-----|------|------|---------|--------|-----|---------|----------|-------------|-------|---------|-------|--------|------|----|------------|------|-------|
| DATE | OPPONENT | P/S | TK S | A SK | YDS T | FL YDS | QBH | NO Y | YDS LG | TD PD | FF | FR TD | YDS 1 | TK S A | A FF | FR | SA | W/L | SCORE |
| 09/12 | at Titans | | | | | | | | NOT ON | ROSTER | ? | | | | | | | W | 38-13 |
| 09/19 | Vikings | | | | | | | | NOT ON | ROSTER | } | | | | | | | W | 34-33 |
| 09/26 | at Jaguars | | | | | | | | NOT ON | ROSTER | } | | | | | | | W | 31-19 |
| 10/03 | at Rams | | | | | | | | NOT ON | ROSTER | } | | | | | | | W | 37-20 |
| 10/10 | 49ers | | | | | | | | NOT ON | ROSTER | ? | | | | | | | W | 17-10 |
| 10/17 | at Browns | | | | | | | | NOT ON | ROSTER | ₹ | | | | | | | W | 37-14 |
| 10/24 | Texans | | | | | | | | NOT ON | ROSTER | } | | | | | | | W | 31-5 |
| 10/28 | Packers | | | | | | | | NOT ON | ROSTER | ? | | | | | | | L | 21-24 |
| 11/07 | at 49ers | | | | | | | F | PRACTION | CE SQUAI | D | | | | | | | W | 31-17 |
| 11/14 | Panthers | | | | | | | F | PRACTION | CE SQUAI | D | | | | | | | L | 10-34 |
| 11/21 | at Seahawks | | | | | | | F | PRACTION | CE SQUAI | D | | | | | | | W | 23-13 |
| | | | | | | | W | ent fro | om Card | linals to . | Jagua | ars. | | | | | | | |
| 11/28 | Falcons | | | | | | | F | PRACTION | CE SQUAI | D | | | | | | | L | 14-21 |
| 12/05 | at Rams | | | | | | | F | PRACTION | CE SQUAI | D | | | | | | | L | 7-37 |
| 12/12 | at Titans | | | | | | | F | PRACTION | CE SQUAI | D | | | | | | | L | 0-20 |
| 12/19 | Texans | | | | | | | F | PRACTION | CE SQUAI | D | | | | | | | L | 16-30 |
| 12/26 | at Jets | | | | | | | F | PRACTION | CE SQUAI | D | | | | | | | L | 21-26 |
| 01/02 | at Patriots | | | | | | | F | PRACTION | CE SQUAI | D | | | | | | | L | 10-50 |
| 01/09 | Colts | | | | | | | F | PRACTION | CE SQUAI | D | | | | | | | W | 26-11 |
| 2021 TO | TALS | | 0 0 | 0.0 | 0.0 | 0 0 | 0 | 0 | 0 0 | 0 0 | 0 | 0 0 | 0 | 0 0 0 | 0 0 | 0 | 0 0 | 10-8 | |

2020 GAME-BY-GAME POSTSEASON STATISTICS (BUCCANEERS)

| | | | TACKLES | | | | | | II. | INTERCEPTIONS | | | | | O. FUMB | | | | | ST | | | SC | | | |
|---------|------------------|-----|---------|-----|-----|-----|-----|-----|-----|---------------|-------|------|-------|------|---------|------|------|----|----|-----|------|----|----|---|-----|-------|
| DATE | OPPONENT | P/S | TK S | 5 A | SK | YDS | TFL | YDS | QBH | NO | YDS | LG | TD | PD | FF | FR 1 | TD Y | DS | ΤK | S | \ FF | FR | S | Α | W/L | SCORE |
| 01/09 | at Football Team | | | | | | | | | | ON II | NACT | IVE I | LIST | • | | | | | | | | | | W | 31-23 |
| 01/17 | at Saints | | | | | | | | | | ON II | NACT | IVE I | LIST | | | | | | | | | | | W | 30-20 |
| 01/24 | at Packers | | | | | | | | | | ON II | NACT | IVE I | LIST | | | | | | | | | | | W | 31-26 |
| 02/07 | Chiefs | | | | | | | | | | ON II | NACT | IVE I | LIST | | | | | | | | | | | W | 31-9 |
| 2020 TC | TALS | | 0 (| 0 0 | 0.0 | 0.0 | 0 | 0 | 0 | 0 | 0 | 0 | 0 | 0 | 0 | 0 | 0 | 0 | 0 | 0 (|) (| 0 | 0 | 0 | 4-0 | |



WALKER LITTLE 72

POSITION: OFFENSIVE LINEMAN HT: 6-7 WT: 325 DOB: 4-1-1999 **COLLEGE: STANFORD HOMETOWN: HOUSTON, TEXAS** ACQ: D2-'21



@walkerlittle45



@walker_little



• Originally drafted by Jacksonville in the second round (45th overall) in the 2021 draft

EXP: 2nd YEAR

2022 (Jaguars)

- 1/7 vs. TEN: Started at left tackle and played all 49 offensive snaps and four special teams snaps
- 1/1 at HOU: Started at left tackle and played all 47 offensive snaps and five special teams snaps
 12/22 at NYJ: Started at left tackle and played all 72 offensive snaps and five special teams snaps
 12/18 vs. DAL: Saw action at tackle and on special teams
 12/11 at TEN: Saw action on special teams

- 12/4 at DET: Saw action on offense and special teams
- 11/27 vs. BAL: Saw action on offense and special teams
- 11/13 at K.C.: Saw action on special teams
 11/6 vs. L.V.: Saw action on offense and special teams
- 10/30 vs. DEN: Saw action on special teams 10/23 vs. NYG: Saw action on the offensive line and special teams
- 10/16 at IND: Saw action on the offensive line and special teams 10/9 vs HOU: Saw action on special teams

- 10/2 at PHI: Saw action on special teams 9/25 at LAC: Saw action on offense and special teams
- 9/18 vs. IND: Saw action on special teams
- 9/11 at WAS: Saw action on the offensive line and five special teams snaps

2021 (Jaguars)

- Appeared in nine games with three starts as a rookie 1/9 vs. IND: Started at left tackle and playd all 68 offensive snaps 11/7 vs. BUF: Started at left tackle for the first time in his career and played all 61 offensive snaps... Replaced an injured Cam Robinson
- 10/17 vs. MIA: Saw action on RB James Robinson's 1-yard touchdown run in the second quarter... Helped Robinson'score a rushing TD in his fourth straight game

- Started 13 games in 2018 and earned All-Pac 12 First Team honors as a sophomore in 2018 prior to missing the 2019 season (knee injury)
 Opted out of the 2020 season due to COVID-19
 Voted Pac-12 Freshman Co-Offensive Player of the year as well as All-Pac-12 honorable mention in 2017
 Helped Bryce Love set single-game school record with 301 rushing yards (vs. Arizona State) in third career start
 Stanford's first true freshman to start at left tackle since 2000 (Kirk Chambers)

- Is one-quarter Jamaican from his maternal grandmother and has visited Jamaica throughout his high school and college years
 Led his high school (Episcopal) to a state title in 2014
- Grandfather, Gene Little, played football at Rice and professionally for the New York Giants
 Uncle, Jack Little, played football at Texas A&M and professionally for the Baltimore Colts

| | WALKER LITTLE'S NFL REGULAR SEASON STATISTICS | | | | | | | | | | | | |
|--------|---|----|----|--|--|--|--|--|--|--|--|--|--|
| DATE | TEAM | GP | GS | | | | | | | | | | |
| 2021 | Jaguars | 9 | 3 | | | | | | | | | | |
| 2022 | Jaguars | 17 | 3 | | | | | | | | | | |
| NFL TO | TALS | 26 | 6 | | | | | | | | | | |



2022 GAME-BY-GAME REGULAR-SEASON STATISTICS (JAGUARS)

| DATE | OPPONENT | P/S | W/L | SCORE |
|-----------------------------------|---------------|------|-----|--------|
| 09/11 | at Commanders | Р | L | 22-28 |
| 09/18 | Colts | Р | W | 24-0 |
| 09/25 | at Chargers | Р | W | 38-10 |
| 10/02 | at Eagles | Р | L | 21-29 |
| 10/09 | Texans | Р | L | 6-13 |
| 10/16 | at Colts | Р | L | 27-34 |
| 10/23 | Giants | Р | L | 17-23 |
| 10/30 | Broncos | Р | L | 17-21 |
| 11/06 | Raiders | Р | W | 27-20 |
| 11/13 | at Chiefs | Р | L | 17-27 |
| 11/27 | Ravens | Р | W | 28-27 |
| 12/04 | at Lions | Р | L | 14-40 |
| 12/11 | at Titans | Р | W | 36-22 |
| 12/18 | Cowboys | Р | W | 40-34+ |
| 12/22 | at Jets | S | W | 19-3 |
| 01/01 | at Texans | S | W | 31-3 |
| Saturda , Jan. 7 I 8:15 p.m | | S | W | 20-16 |
| 2022 TO | | 17-3 | 9-8 | |

^{+ -} Overtime

2021 GAME-BY-GAME REGULAR-SEASON STATISTICS (JAGUARS)

| DATE | OPPONENT | P/S | | W/L | SCORE |
|---------|-------------|-----|---------------------------|------|-------|
| 09/12 | at Texans | | INACTIVE | L | 21-37 |
| 09/19 | Broncos | ļ | INACTIVE | L | 13-23 |
| 09/26 | Cardinals | ļ | RESERVE/COVID-19 | L | 19-31 |
| 09/30 | at Bengals | | RESERVE/COVID-19 | L | 21-24 |
| 10/10 | Titans | ļ | DID NOT PLAY (NON-INJURY) | L | 19-37 |
| 10/17 | Dolphins | Р | | W | 23-20 |
| 10/31 | at Seahawks | Р | | L | 7-31 |
| 11/07 | Bills | S | | W | 9-6 |
| 11/14 | at Colts | ļ | DID NOT PLAY (NON-INJURY) | L | 17-23 |
| 11/21 | 49ers | Р | | L | 10-30 |
| 11/28 | Falcons | ļ | DID NOT PLAY (NON-INJURY) | L | 14-21 |
| 12/05 | at Rams | Р | | L | 7-37 |
| 12/12 | at Titans | ļ | DID NOT PLAY (NON-INJURY) | L | 0-20 |
| 12/19 | Texans | Р | | L | 16-30 |
| 12/26 | at Jets | Р | | L | 21-26 |
| 01/02 | at Patriots | S | | L | 10-50 |
| 01/09 | Colts | S | | W | 26-11 |
| 2021 TO | OTALS | 9-3 | | 3-14 | |



DEVIN LLOYD 33

POSITION: LINEBACKER HT: 6-3 WT: 235 DOB: 9-30-1998 **COLLEGE: UTAH** HOMETOWN: CHULA VISTA, CALIF.

ACQ: D1-'22

EXP: R



@DevinLloyd_



@devinlloyd_

KEY TRANSACTIONS

• Originally drafted by Jacksonville in the first round (27th overall) in the 2022 draft

2022 (Jaguars)

- 1/7 vs. TEN: Started at linebacker and recorded two tackles (one solo)
- 1/1 at HOU: Started at linebacker and recorded five tackles (one solo)
 12/22 at NYJ: Started at linebacker and recorded five tackles (one solo)
 12/18 vs. DAL: Started at linebacker and recorded nine tackles (six solo), one interception and one pass defensed
 12/18 vs. DAL: Started at linebacker and recorded nine tackles (seven solo)
- 12/11 at TEN: Started at linebacker and recorded eight tackles (four solo)
- 12/4 at DET: Saw action on defense and special teams
- 11/27 vs. BAL: Saw action on defense and special teams and recorded two solo tackles
- 11/13 at K.C.: Started at linebacker and posted three tackles (two solo) and one fumble recovery
 11/6 vs. L.V.: Started at linebacker and posted one solo tackle, one QB hit, one pass defensed, and one fumble recovery
 10/30 vs. DEN: Started at linebacker and recorded five tackles and one QB hit
 10/23 vs. NYG: Started at linebacker and recorded seven tackles (two solo)
 10/14 vs. LND: Started at linebacker and recorded seven tackles (two solo)

- 10/16 at IND: Started at linebacker and posted seven tackles (five solo)
- 10/9 vs. HOU: Started at linebacker and posted 11 tackles (six solo)
- 10/2 at PHI: Started at linebacker and recorded 14 tackles (four solo)
- 9/25 at LAC: Posted an INT in his second consecutive game and is leading all NFL rookies in INTs... He is the first rookie in franchise history to record two INTs in their first three career games... Recorded seven tackles (five solo) and three passes defensed

 • 9/18 vs. IND: Recorded a team-high six tackles (three solo) and one pass defensed... Posted his first career interception in second career
- game 9/11 at WAS: Started at linebacker and recorded a team-high 11 tackles (8 solo) in his NFL debut... 11 tackles is the most by a player in his NFL debut since LB Devin Bush recorded 11 tackles in 2019

- 47 career games as a Ute with 32 starts
 2021 Consensus All-America, the tenth such Ute in program history
- Finished his career with 43 tackles for loss, fourth-most in program history
 Tied for second-most TFLs in a season (22 in 2021)
- Finished the 2021 season as the only active Pac-12 player with three career interception return TDs One of six Utes all-time with three-plus career interception return TDs Three games in 2021 with a 90-plus grade by PFF, leading all linebackers nationally

- Ten career All-America accolades, including eight First Team honors in 2021
 Two-time Butkus Award Finalist (2020, 2021)

PERSONAL

- Son of Joe Lloyd and Ronyta Johnson
- Both his mother and his father served in the military
- Communications major
- Born in Kansas City

REGULAR SEASON COMPARISON: DEFENSIVE - LOS ANGELES CHARGERS

| | TACKLES | | | | | | | | | | | | | |
|-------------------|---------|-------|-----|------|------|------|------|-----|-----|----|-----|----|----|----|
| DATE OPP | W/L | GP/GS | TOT | SOLO | ASST | SACK | YDS. | INT | TFL | PD | QBH | TD | FF | FR |
| 9/25/22 JAX @ LAC | W | S | 7 | 5 | 2 | 0.0 | 0.0 | 1 | 0 | 3 | 0 | 0 | 0 | 0 |
| TOTALS | 1/0 | 1/1 | 7 | 5 | 2 | 0.0 | 0.0 | 1 | 0 | 3 | 0 | 0 | 0 | 0 |

| | DEVIN LLOYD'S NFL REGULAR SEASON DEFENSIVE STATISTICS | | | | | | | | | | | | | | | | | | | | | | | | | | |
|---------|---|----|----|-----|----|----|-----|-----|-----------------------|-----|-----|----|-----|----|----|----|----|----|----|-----|------|---|---|----|----|---|---|
| TACKLES | | | | | | | | | INTERCEPTIONS O. FUMB | | | | | | | ST | | | | | MISC | | | | | | |
| DATE | TEAM | GP | GS | TK | S | Α | TFL | YDS | SK | YDS | QBH | NO | YDS | LG | TD | PD | FF | FR | TD | YDS | TK | S | A | FF | FR | S | Α |
| 2022 | Jaguars | 17 | 15 | 115 | 59 | 56 | 0 | 0 | 0.0 | 0.0 | 2 | 3 | 42 | 19 | 0 | 8 | 0 | 2 | 0 | 28 | 0 | 0 | 0 | 0 | 0 | 0 | 0 |
| NFL TO | TALS | 17 | 15 | 115 | 59 | 56 | 0 | 0 | 0.0 | 0.0 | 2 | 3 | 42 | 19 | 0 | 8 | 0 | 2 | 0 | 28 | 0 | 0 | 0 | 0 | 0 | 0 | 0 |



SINGLE-GAME HIGHS: DEFENSIVE

Total Tackles 14 at Philadelphia Eagles, Oct 02, 2022

11 vs. Houston Texans, Oct 09, 2022

...1 more at 11.

Solo Tackles 8 at Washington Commanders, Sep 11, 2022

7 vs. Dallas Cowboys, Dec 18, 2022

Passes Defensed 3 at Los Angeles Chargers, Sep 25, 2022

3 vs. Indianapolis Colts, Sep 18, 2022

Fumble Recoveries

1 at Kansas City Chiefs, Nov 13, 2022 1 vs. Las Vegas Raiders, Nov 06, 2022

Interceptions 1 at New York Jets, Dec 22, 2022

1 at Los Angeles Chargers, Sep 25, 2022

...1 more at 1.

Interception Return Yards 19 at New York Jets, Dec 22, 2022

13 vs. Indianapolis Colts, Sep 18, 2022

| | | | | | | TAC | CKLES | 5 | | | IN | TERC | EPTI | ONS | , | | 0. Fl | JMB | | | S | I | | Μ | IISC | ; | | |
|------------|---------------|-------|-----|----|----|-----|-------|-----|-----|-----|----|------|------|-----|----|----|-------|-----|-----|----|-----|------|----|---|------|---|-----|--------|
| DATE | OPPONENT | P/S | TK | S | Α | SK | YDS | TFL | YDS | QBH | ИО | YDS | LG | TD | PD | FF | FR | TD | YDS | TK | S | \ FF | FR | | S I | A | W/L | SCORE |
| 09/11 | at Commanders | S | 11 | 8 | 3 | 0.0 | 0.0 | 0 | 0 | 0 | 0 | 0 | 0 | 0 | 0 | 0 | 0 | 0 | 0 | 0 | 0 (|) (| C | | 0 | 0 | L | 22-28 |
| 09/18 | Colts | S | 6 | 3 | 3 | 0.0 | 0.0 | 0 | 0 | 0 | 1 | 13 | 13 | 0 | 3 | 0 | 0 | 0 | 0 | 0 | 0 (|) (| 0 | | 0 | 0 | w | 24-0 |
| 09/25 | at Chargers | S | 7 | 5 | 2 | 0.0 | 0.0 | 0 | 0 | 0 | 1 | 10 | 10 | 0 | 3 | 0 | 0 | 0 | 0 | 0 | 0 (|) (| 0 | | 0 | 0 | w | 38-10 |
| 10/02 | at Eagles | S | 14 | 4 | 10 | 0.0 | 0.0 | 0 | 0 | 0 | 0 | 0 | 0 | 0 | 0 | 0 | 0 | 0 | 0 | 0 | 0 (|) (| C | | 0 | 0 | L | 21-29 |
| 10/09 | Texans | S | 11 | 6 | 5 | 0.0 | 0.0 | 0 | 0 | 0 | 0 | 0 | 0 | 0 | 0 | 0 | 0 | 0 | 0 | 0 | 0 (|) (| C | | 0 | 0 | L | 6-13 |
| 10/16 | at Colts | S | 7 | 5 | 2 | 0.0 | 0.0 | 0 | 0 | 0 | 0 | 0 | 0 | 0 | 0 | 0 | 0 | 0 | 0 | 0 | 0 (|) (| 0 | | 0 | 0 | L | 27-34 |
| 10/23 | Giants | S | 7 | 2 | 5 | 0.0 | 0.0 | 0 | 0 | 0 | 0 | 0 | 0 | 0 | 0 | 0 | 0 | 0 | 0 | 0 | 0 (|) (| C | | 0 | 0 | L | 17-23 |
| 10/30 | Broncos | S | 5 | 0 | 5 | 0.0 | 0.0 | 0 | 0 | 1 | 0 | 0 | 0 | 0 | 0 | 0 | 0 | 0 | 0 | 0 | 0 (|) (| C | | 0 | 0 | L | 17-21 |
| 11/06 | Raiders | S | 1 | 1 | 0 | 0.0 | 0.0 | 0 | 0 | 1 | 0 | 0 | 0 | 0 | 1 | 0 | 1 | 0 | 11 | 0 | 0 (|) (| 0 | | 0 | 0 | W | 27-20 |
| 11/13 | at Chiefs | S | 3 | 2 | 1 | 0.0 | 0.0 | 0 | 0 | 0 | 0 | 0 | 0 | 0 | 0 | 0 | 1 | 0 | 17 | 0 | 0 (|) (| C | | 0 | 0 | L | 17-27 |
| 11/27 | Ravens | Р | 3 | 2 | 1 | 0.0 | 0.0 | 0 | 0 | 0 | 0 | 0 | 0 | 0 | 0 | 0 | 0 | 0 | 0 | 0 | 0 (|) (| 0 | | 0 | 0 | W | 28-27 |
| 12/04 | at Lions | Р | 6 | 2 | 4 | 0.0 | 0.0 | 0 | 0 | 0 | 0 | 0 | 0 | 0 | 0 | 0 | 0 | 0 | 0 | 0 | 0 (|) (| 0 | | 0 | 0 | L | 14-40 |
| 12/11 | at Titans | S | 8 | 4 | 4 | 0.0 | 0.0 | 0 | 0 | 0 | 0 | 0 | 0 | 0 | 0 | 0 | 0 | 0 | 0 | 0 | 0 (|) (| 0 | | 0 | 0 | W | 36-22 |
| 12/18 | Cowboys | S | 9 | 7 | 2 | 0.0 | 0.0 | 0 | 0 | 0 | 0 | 0 | 0 | 0 | 0 | 0 | 0 | 0 | 0 | 0 | 0 (|) (| 0 | | 0 | 0 | W | 40-34+ |
| 12/22 | at Jets | S | 9 | 6 | 3 | 0.0 | 0.0 | 0 | 0 | 0 | 1 | 19 | 19 | 0 | 1 | 0 | 0 | 0 | 0 | 0 | 0 (|) (| C | | 0 | 0 | W | 19-3 |
| 01/01 | at Texans | S | 6 | 1 | 5 | 0.0 | 0.0 | 0 | 0 | 0 | 0 | 0 | 0 | 0 | 0 | 0 | 0 | 0 | 0 | 0 | 0 (|) (| C | | 0 | 0 | W | 31-3 |
| Saturda | | S | 2 | 1 | 1 | 0.0 | 0.0 | 0 | 0 | 0 | 0 | 0 | 0 | 0 | 0 | 0 | 0 | 0 | 0 | 0 | 0 (|) (| C | | 0 | 0 | W | 20-16 |
| , Jan. 7 I | | | | | | | | | | | | | | | | | | | | | | | | | | | | |
| 8:15 p.m | | 48.45 | 445 | EΔ | -/ | 0.0 | 0.0 | _ | _ | _ | | | 10 | _ | | | • | _ | 00 | | | | _ | ┖ | | | 0.0 | |
| 2022 TO | | 17-15 | 115 | 59 | 56 | 0.0 | 0.0 | 0 | 0 | 2 | 3 | 42 | 19 | 0 | 8 | 0 | 2 | 0 | 28 | U | 0 (| 0 | 0 | | 0 (| 0 | 9-8 | |

^{+ -} Overtime



CHRIS MANHERTZ 84

POSITION: TIGHT END HT: 6-6 WT: 260 DOB: 4-10-1992 **COLLEGE: CANISIUS** HOMETOWN: BRONX, N.Y. ACQ: UFA (CAR)-'21

EXP: 7th YEAR



@C_Manhertz



@c_manhertz



KEY TRANSACTIONS

- Signed as a free agent by Buffalo on 12/30/14
 Signed as a free agent by New Orleans on 8/24/15
 Signed to practice squad by New Orleans on 9/7/15
 Claimed off waivers by Carolina on 10/17/16
 Signed two-year contract with Carolina on 1/29/19
 Signed as a free agent by Jacksonville on 3/17/21

PRO

2022 (Jaguars)

- 1/7 vs. TEN: Started at tight end and saw action on special teams 1/1 at HOU: Saw action at tight end and special teams 12/22 at NYJ: Started at tight end and saw action on special teams

- 12/18 vs. DAL: Saw action at tight end and on special teams
 12/11 at TEN: Saw action at tight end and on special teams
 12/14 at DET: Started at tight end and saw action on special teams
 12/4 at DET: Started at tight end and saw action on special teams

- 11/27 vs. BAL: Started at tight end and saw action on special teams
 11/13 at K.C.: Started at tight end and saw action on special teams
 11/6 vs. L.V.: Started at tight end and caught one pass for seven yards... Saw action on special teams
 10/30 vs. DEN: Saw action at tight end and on special teams
 10/23 vs. NYG: Started at tight end and saw action on special teams

- 10/16 at IND: Started at tight end and saw action on special teams 10/9 vs. HOU: Started at tight end and recorded two receptions for 15 yards... Saw action on special teams

- 10/2 at PHI: Started at tight end and recorded one reception... Saw action on special teams
 9/25 at LAC: Saw action on 36 offensive snaps and nine special teams snaps
 9/18 vs. IND: Started at tight end and played 33 offensive snaps and five special teams snaps
- 9/11 at WAS: Saw action at tight end and played in 25 offensive and 10 special teams snaps

2021 (Jaguars)

- Finished 2021 with six receptions for 71 yards and one touchdown in 16 games (10 starts)
 9/26 vs. ARI: Started at tight end and helped the offense rush for 159 yards on 29 attempts
 9/12 at HOU: Started at tight end and recorded one reception for 22 yards and a touchdown... Manhertz caught QB Trevor Lawrence's first career passing touchdown with 5:05 remaining in the second quarter

2020 (Panthers)

- Played in all 16 games making 12 starts
- Finished the season with six receptions for 52 yards

2019 (Panthers)

 Played in 15 games with six starts in 2019, primarily as a blocking tight end... Made one catch for 11 yards... Helped running back Christian McCaffrey rush for 1,387 yards, ranking third in the NFL

2018 (Panthers)

Recorded first NFL touchdown on a career-long 50-yard reception from RB Christian McCaffrey

2017 (Panthers)

 Saw action in all 16 games in 2017 with four starts before landing on injured reserve prior to the playoffs... Made two receptions for 17 yards

2016 (Saints & Panthers)

Played in four games for Carolina and an additional three games with two starts for New Orleans in 2016

COLLEGE

- Played basketball at Canisius
- Appeared in 116 games with 94 starts... Averaged 6.5 points and 6.8 rebounds per game... Finished career ranked fourth in school history with 789 rebounds
- Led the Golden Griffins in rebounding three consecutive seasons as sophomore (2011-12), junior (2012-13) and senior (2013-14)

PERSONAL

- Attended Cardinal Spellman HS in the Bronx, N.Y.
 Majored in health and wellness at Canisius
- Son, Chris Jr. was born shortly before the start of the 2021 season



| | | | CHRIS | MANHERTZ' | 'S NFL REGUL | AR SEASON | RUSHING/I | RECEIVING | STATISTICS | S | | | |
|--------|----------|-----|-------|-----------|--------------|------------|--------------|-----------|------------|------|-------|----|----|
| | | | | | REC | EIVING | | | | RU: | SHING | | |
| DATE | TEAM | GP | GS | NO. | YDS. | AVG. | LG | TD | NO. | YDS. | AVG. | LG | TD |
| 2016 | Saints | 3 | 2 | 0 | 0 | 0.0 | 0 | 0 | 0 | 0 | 0.0 | 0 | 0 |
| | | | | | Went from | New Orlean | s to Carolin | na. | | | | | |
| 2016 | Panthers | 4 | 0 | 1 | 10 | 10.0 | 10 | 0 | 0 | 0 | 0.0 | 0 | 0 |
| 2016 | TOTAL | 7 | 2 | 1 | 10 | 10.0 | 10 | 0 | 0 | 0 | 0.0 | 0 | 0 |
| 2017 | Panthers | 16 | 4 | 2 | 17 | 8.5 | 11 | 0 | 0 | 0 | 0.0 | 0 | 0 |
| 2018 | Panthers | 16 | 4 | 2 | 52 | 26.0 | 50t | 1 | 0 | 0 | 0.0 | 0 | 0 |
| 2019 | Panthers | 15 | 6 | 1 | 11 | 11.0 | 11 | 0 | 0 | 0 | 0.0 | 0 | 0 |
| 2020 | Panthers | 16 | 12 | 6 | 52 | 8.7 | 17 | 0 | 0 | 0 | 0.0 | 0 | 0 |
| 2021 | Jaguars | 17 | 10 | 6 | 71 | 11.8 | 22t | 1 | 0 | 0 | 0.0 | 0 | 0 |
| 2022 | Jaguars | 17 | 11 | 6 | 42 | 7.0 | 21 | 0 | 0 | 0 | 0.0 | 0 | 0 |
| NFL TO | TALS | 104 | 49 | 24 | 255 | 10.6 | 50T | 2 | 0 | 0 | 0.0 | 0 | 0 |

| | | | CHR | IS MANHER1 | Z'S NFL POS | STSEASON RI | JSHING/RE | CEIVING S | STATISTICS | | | | |
|--------|----------|----|-----|------------|-------------|-------------|-----------|-----------|------------|------|-------|----|----|
| | | | | | REC | EIVING | | | | RU: | SHING | | |
| DATE | TEAM | GP | GS | NO. | YDS. | AVG. | LG | TD | NO. | YDS. | AVG. | LG | TD |
| 2017 | Panthers | 0 | 0 | 0 | 0 | 0.0 | 0 | 0 | 0 | 0 | 0.0 | 0 | 0 |
| NFL TO | TALS | 0 | 0 | 0 | 0 | 0.0 | 0 | 0 | 0 | 0 | 0.0 | 0 | 0 |

| | | | CHRIS M | IANHERTZ'S N | IFL REGULA | R SEASON | RETURN ST | ATISTICS | | | | |
|--------|----------|------|---------|--------------|------------|-------------|-----------|----------|-----------|------|----|----|
| | | | KICKOFF | RETURNS | | | | | PUNT RETU | RNS | | |
| DATE | TEAM | RET. | YDS. | AVG. | LG | TD | NO. | FC | YDS. | AVG. | LG | TD |
| 2016 | Saints | 0 | 0 | 0.0 | 0 | 0 | 0 | 0 | 0 | 0.0 | 0 | 0 |
| | | | | Went fr | om New Or | leans to Ca | rolina. | | | | | |
| 2016 | Panthers | 0 | 0 | 0.0 | 0 | 0 | 0 | 0 | 0 | 0.0 | 0 | 0 |
| 2016 | TOTAL | 0 | 0 | 0.0 | 0 | 0 | 0 | 0 | 0 | 0.0 | 0 | 0 |
| 2017 | Panthers | 0 | 0 | 0.0 | 0 | 0 | 0 | 0 | 0 | 0.0 | 0 | 0 |
| 2018 | Panthers | 0 | 0 | 0.0 | 0 | 0 | 0 | 0 | 0 | 0.0 | 0 | 0 |
| 2019 | Panthers | 0 | 0 | 0.0 | 0 | 0 | 0 | 0 | 0 | 0.0 | 0 | 0 |
| 2020 | Panthers | 0 | 0 | 0.0 | 0 | 0 | 0 | 0 | 0 | 0.0 | 0 | 0 |
| 2021 | Jaguars | 0 | 0 | 0.0 | 0 | 0 | 0 | 0 | 0 | 0.0 | 0 | 0 |
| 2022 | Jaguars | 0 | 0 | 0.0 | 0 | 0 | 0 | 0 | 0 | 0.0 | 0 | 0 |
| NFL TO | TALS | 0 | 0 | 0.0 | 0 | 0 | 0 | 0 | 0 | 0.0 | 0 | 0 |

| | | | CHRIS | S MANHERTZ'S | S NFL PUST | SEASUN RI | ETURN STATI | STICS | | | | |
|--------|----------|------|---------|--------------|------------|-----------|-------------|-------|------------------|------|----|----|
| | | | KICKOFF | RETURNS | | | | | PUNT RETU | RNS | | |
| DATE | TEAM | RET. | YDS. | AVG. | LG | TD | NO. | FC | YDS. | AVG. | LG | TD |
| 2017 | Panthers | 0 | 0 | 0.0 | 0 | 0 | 0 | 0 | 0 | 0.0 | 0 | 0 |
| NFL TO | TALS | 0 | 0 | 0.0 | 0 | 0 | 0 | 0 | 0 | 0.0 | 0 | 0 |

SINGLE-GAME HIGHS: RECEIVING

Receptions **Receiving TDs** 2 vs. Houston Texans, Oct 09, 2022 1 vs. Las Vegas Raiders, Nov 06, 2022

...20 more at 1.

Receiving Yards 50 vs. New Orleans Saints, Dec 17, 2018 22 at Houston Texans, Sep 12, 2021

Longest Receptions 50t vs. New Orleans Saints, Dec 17, 2018

22t at Houston Texans, Sep 12, 2021

All-Purpose Yards

Most TDs


1 at Houston Texans, Sep 12, 2021 1 vs. New Orleans Saints, Dec 17, 2018 50 vs. New Orleans Saints, Dec 17, 2018 22 at Houston Texans, Sep 12, 2021 1 at Houston Texans, Sep 12, 2021 1 vs. New Orleans Saints, Dec 17, 2018



| | | | | REC | EIVING | | | | RUS | SHING | | | | |
|----------|---------------|-------|-----|------|--------|-----|----|-----|------|-------|----|----|-----|--------|
| DATE | OPPONENT | P/S | NO. | YDS. | AVG. | LG | TD | NO. | YDS. | AVG. | LG | TD | W/L | SCORE |
| 09/11 | at Commanders | Р | 0 | 0 | 0.0 | 0 | 0 | 0 | 0 | 0.0 | 0 | 0 | L | 22-28 |
| 09/18 | Colts | S | 0 | 0 | 0.0 | 0 | 0 | 0 | 0 | 0.0 | 0 | 0 | W | 24-0 |
| 09/25 | at Chargers | Р | 0 | 0 | 0.0 | 0 | 0 | 0 | 0 | 0.0 | 0 | 0 | W | 38-10 |
| 10/02 | at Eagles | S | 1 | 0 | 0.0 | 0 | 0 | 0 | 0 | 0.0 | 0 | 0 | L | 21-29 |
| 10/09 | Texans | S | 2 | 15 | 7.5 | 12 | 0 | 0 | 0 | 0.0 | 0 | 0 | L | 6-13 |
| 10/16 | at Colts | S | 0 | 0 | 0.0 | 0 | 0 | 0 | 0 | 0.0 | 0 | 0 | L | 27-34 |
| 10/23 | Giants | S | 0 | 0 | 0.0 | 0 | 0 | 0 | 0 | 0.0 | 0 | 0 | L | 17-23 |
| 10/30 | Broncos | Р | 1 | -1 | -1.0 | -1 | 0 | 0 | 0 | 0.0 | 0 | 0 | L | 17-21 |
| 11/06 | Raiders | S | 1 | 7 | 7.0 | 7 | 0 | 0 | 0 | 0.0 | 0 | 0 | W | 27-20 |
| 11/13 | at Chiefs | S | 0 | 0 | 0.0 | 0 | 0 | 0 | 0 | 0.0 | 0 | 0 | L | 17-27 |
| 11/27 | Ravens | S | 0 | 0 | 0.0 | 0 | 0 | 0 | 0 | 0.0 | 0 | 0 | W | 28-27 |
| 12/04 | at Lions | S | 0 | 0 | 0.0 | 0 | 0 | 0 | 0 | 0.0 | 0 | 0 | L | 14-40 |
| 12/11 | at Titans | Р | 1 | 21 | 21.0 | 21 | 0 | 0 | 0 | 0.0 | 0 | 0 | W | 36-22 |
| 12/18 | Cowboys | Р | 0 | 0 | 0.0 | 0 | 0 | 0 | 0 | 0.0 | 0 | 0 | W | 40-34+ |
| 12/22 | at Jets | S | 0 | 0 | 0.0 | 0 | 0 | 0 | 0 | 0.0 | 0 | 0 | W | 19-3 |
| 01/01 | at Texans | Р | 0 | 0 | 0.0 | 0 | 0 | 0 | 0 | 0.0 | 0 | 0 | W | 31-3 |
| | y Titans | S | 0 | 0 | 0.0 | 0 | 0 | 0 | 0 | 0.0 | 0 | 0 | W | 20-16 |
| , Jan. 7 | | | | | | | | | | | | | | |
| 8:15 p.m | | 45.44 | | /0 | T 0 | 0.1 | | | | 0.0 | _ | | 0.0 | |
| 2022 TO | DIALS | 17-11 | 6 | 42 | 7.0 | 21 | 0 | 0 | 0 | 0.0 | 0 | 0 | 9-8 | |

^{+ -} Overtime

| | | | | REC | EIVING | | | | RUS | HING | | | |
|---------|-------------|-------|-----|------|--------|-----|----|-----|------|------|----|--------|-------|
| DATE | OPPONENT | P/S | NO. | YDS. | AVG. | LG | TD | NO. | YDS. | AVG. | LG | TD W/L | SCORE |
| 09/12 | at Texans | S | 1 | 22 | 22.0 | 22t | 1 | 0 | 0 | 0.0 | 0 | 0 L | 21-37 |
| 09/19 | Broncos | S | 0 | 0 | 0.0 | 0 | 0 | 0 | 0 | 0.0 | 0 | 0 L | 13-23 |
| 09/26 | Cardinals | S | 0 | 0 | 0.0 | 0 | 0 | 0 | 0 | 0.0 | 0 | 0 L | 19-31 |
| 09/30 | at Bengals | S | 1 | 7 | 7.0 | 7 | 0 | 0 | 0 | 0.0 | 0 | 0 L | 21-24 |
| 10/10 | Titans | S | 0 | 0 | 0.0 | 0 | 0 | 0 | 0 | 0.0 | 0 | 0 L | 19-37 |
| 10/17 | Dolphins | S | 1 | 11 | 11.0 | 11 | 0 | 0 | 0 | 0.0 | 0 | 0 W | 23-20 |
| 10/31 | at Seahawks | Р | 0 | 0 | 0.0 | 0 | 0 | 0 | 0 | 0.0 | 0 | 0 L | 7-31 |
| 11/07 | Bills | Р | 1 | 9 | 9.0 | 9 | 0 | 0 | 0 | 0.0 | 0 | 0 W | 9-6 |
| 11/14 | at Colts | S | 0 | 0 | 0.0 | 0 | 0 | 0 | 0 | 0.0 | 0 | 0 L | 17-23 |
| 11/21 | 49ers | Р | 0 | 0 | 0.0 | 0 | 0 | 0 | 0 | 0.0 | 0 | 0 L | 10-30 |
| 11/28 | Falcons | S | 1 | 11 | 11.0 | 11 | 0 | 0 | 0 | 0.0 | 0 | 0 L | 14-21 |
| 12/05 | at Rams | S | 0 | 0 | 0.0 | 0 | 0 | 0 | 0 | 0.0 | 0 | 0 L | 7-37 |
| 12/12 | at Titans | Р | 0 | 0 | 0.0 | 0 | 0 | 0 | 0 | 0.0 | 0 | 0 L | 0-20 |
| 12/19 | Texans | Р | 1 | 11 | 11.0 | 11 | 0 | 0 | 0 | 0.0 | 0 | 0 L | 16-30 |
| 12/26 | at Jets | Р | 0 | 0 | 0.0 | 0 | 0 | 0 | 0 | 0.0 | 0 | 0 L | 21-26 |
| 01/02 | at Patriots | Р | 0 | 0 | 0.0 | 0 | 0 | 0 | 0 | 0.0 | 0 | 0 L | 10-50 |
| 01/09 | Colts | S | 0 | 0 | 0.0 | 0 | 0 | 0 | 0 | 0.0 | 0 | 0 W | 26-11 |
| 2021 TO | DTALS | 17-10 | 6 | 71 | 11.8 | 22T | 1 | 0 | 0 | 0.0 | 0 | 0 3-14 | |



ROSS MATISCIK 46

POSITION: LONG SNAPPER HT: 6-0 WT: 240 DOB: 9-13-1996 **COLLEGE: BAYLOR HOMETOWN: MCKINNEY, TEXAS** ACQ: FA-'20



@rossmatiscik



@ross_matiscik



KEY TRANSACTIONS

Originally signed by Jacksonville as a rookie free agent on 4/28/20

2022 (Jaguars)

- 1/7 vs. TEN: Served as team's long snapper on eight special teams snaps
- 1/1 at HOU: Served as team's long snapper on ten special teams snaps

EXP: 3rd YEAR

- 12/22 at NYJ: Served as team's long snapper on eight special teams snaps
 12/18 vs. DAL: Served as team's long snapper on nine special teams snaps
 12/11 at TEN: Served as team's long snapper on six special teams snaps
 12/11 at TEN: Served as team's long snapper on six special teams snaps and recorded one special teams tackle
- 12/4 at DET: Served as team's long snapper on five special teams snaps and recorded one special teams tackle
- 11/27 vs. BAL: Served as team's long snapper on seven special teams snaps
- 11/13 at K.C.: Served as team's long snapper on 11 special teams snaps 11/6 vs. L.V.: Served as team's long snapper on nine special teams snaps
- 10/30 vs. DEN: Served as team's long snapper on nine special teams snaps 10/23 vs. NYG: Served as team's long snapper on five special teams snaps
- 10/16 at IND: Served as team's long snapper on six special teams snaps and recorded one special teams tackle
- 10/9 vs. HOU: Served as team's long snapper on five special teams snaps
- 10/2 at PHI: Served as team's long snapper on six special teams snaps 9/25 at LAC: Served as team's long snapper on seven special teams snaps
- 9/18 vs. IND: Served as team's long snapper on nine special teams snaps
- 9/11 at WAS: Served as team's long snapper on eight special teams snaps

2021 (Jaguars)

- Handled long snapping duties in all 17 games in 2021
 10/17 vs. MIA: Handled long snapping duties, helping K Matthew Wright convert on the game-tying 54-yard and game-winning 53-yard field goals
- 9/19 vs. DEN: Served as team's long snapper and recorded one special teams tackle on a punt return

2020 (Jaguars)

- Handled the team's long snapping duties in all 16 games on the season
- 9/13 vs. IND: Served as the team's long snapper in NFL debut

- Appeared in 52 games throughout his college career, seeing time as a longsnapper for punts and place kicks, while also appearing at linebacker
- Played in 14 games in 2019, snapping on all punts and kicks and made 13 tackles, including 1.0 sack
 Served as the team's longsnapper for all 13 games and made 11 tackles on defense in 2018
 Played in 12 games as a sophomore in 2017 and totaled four tackles, one fumble recovery and one forced fumble

- Played in 12 games as a freshman and served as the primary long snapper

PERSONAL

- Attended McKinney Boyd (McKinney, Texas) High School and was a 2014 all-state selection at linebacker
- Father, Marty, played football at Bowling Green
 Brother, Paine, played football at Rice

| | | RO | SS MATISCIK'S NFL REGULAR SEASON STATISTICS |
|--------|-------------|----|---|
| DATE | TEAM | GP | |
| 2020 | Jaguars | 16 | |
| 2021 | Jaguars | 17 | |
| 2022 | Jaguars | 17 | |
| NFL TO | TALS | 50 | |



| DATE | OPPONENT | | W/L | SCORE |
|---------------------------------|---------------|----|-----|--------|
| 09/11 | at Commanders | Р | L | 22-28 |
| 09/18 | Colts | Р | W | 24-0 |
| 09/25 | at Chargers | Р | W | 38-10 |
| 10/02 | at Eagles | Р | L | 21-29 |
| 10/09 | Texans | Р | L | 6-13 |
| 10/16 | at Colts | Р | L | 27-34 |
| 10/23 | Giants | Р | L | 17-23 |
| 10/30 | Broncos | Р | L | 17-21 |
| 11/06 | Raiders | Р | W | 27-20 |
| 11/13 | at Chiefs | Р | L | 17-27 |
| 11/27 | Ravens | Р | W | 28-27 |
| 12/04 | at Lions | Р | L | 14-40 |
| 12/11 | at Titans | Р | W | 36-22 |
| 12/18 | Cowboys | Р | W | 40-34+ |
| 12/22 | at Jets | Р | W | 19-3 |
| 01/01 | at Texans | Р | W | 31-3 |
| Saturda , Jan. 7 8:15 p.m | ĺ | Р | W | 20-16 |
| 2022 TO | TALS | 17 | 9-8 | |

+ - Overtime

| DATE | OPPONENT | | W/L | SCC |
|---------|-------------|----|------|-----|
| 09/12 | at Texans | Р | L | 21- |
| 09/19 | Broncos | Р | L | 13- |
| 09/26 | Cardinals | Р | L | 19- |
| 09/30 | at Bengals | Р | L | 21- |
| 10/10 | Titans | Р | L | 19- |
| 10/17 | Dolphins | Р | W | 23- |
| 10/31 | at Seahawks | Р | L | 7-3 |
| 11/07 | Bills | Р | W | 9- |
| 11/14 | at Colts | Р | L | 17- |
| 11/21 | 49ers | Р | L | 10- |
| 11/28 | Falcons | Р | L | 14- |
| 12/05 | at Rams | Р | L | 7-3 |
| 12/12 | at Titans | Р | L | 0-2 |
| 12/19 | Texans | Р | L | 16- |
| 12/26 | at Jets | Р | L | 21- |
| 01/02 | at Patriots | Р | L | 10- |
| 01/09 | Colts | Р | W | 26- |
| 2021 TO | DTALS | 17 | 3-14 | |



CHAD MUMA 48

POSITION: LINEBACKER HT: 6-3 WT: 239 DOB: 8-18-1999 **COLLEGE: WYOMING** HOMETOWN: LONE TREE, COLO. ACQ: D3-'22



@chad_muma



@ chad_muma



• Originally drafted by Jacksonville in the third round (70th overall) in the 2022 draft

EXP: R

2022 (Jaguars)

- 1/7 vs. TEN: Saw action at linebacker and on special teams and posted seven tackles (five solo), including one tackle for loss
- 1/1 at HOU: Saw action at linebacker and on special teams and posted five tackles (three solo) and one QB hit
- 12/22 at NYJ: Saw action at linebacker and on special teams
 12/18 vs. DAL: Saw action at linebacker and on special teams and recorded one special teams tackle
- 12/11 at TEN: Inactive (ankle)
- 12/4 at DET: Started at linebacker and posted 11 tackles (seven solo) and 1.5 sack
- 11/27 vs. BAL: Made his first career start at linebacker and played all 72 defensive snaps and 9 special teams snaps... Muma recorded a career high in tackles (9) and solo tackles (4)
 11/13 at K.C.: Saw action at linebacker and on special teams... Recorded a career-high five tackles (three solo)
 11/6 vs. L.V.: Saw action at linebacker and on 17 special teams snaps... Recorded one pass defensed and one special teams tackle

- 10/30 vs. DEN: Saw action at linebacker and on special teams 10/23 vs. NYG: Saw action at linebacker and on special teams 10/16 at IND: Saw action at linebacker and on special teams 10/16 at IND: Saw action at linebacker and on special teams
- 10/9 vs. HOU: Saw action at linebacker and on special teams... Recorded one tackle
- 10/2 at PHI: Saw action on defense and special teams 9/25 at LAC: Saw action on 16 special teams snaps
- 9/18 vs. IND: Saw action on 16 special teams snaps and recorded two special teams tackles (one solo)
- 9/11 at WAS: Saw action at linebacker and played in eight defensive and 17 special teams snaps

- Named 2021 Second Team All American by both the Walter Camp Football Foundation and Pro Football Focus (PFF)
 2021 Third Team All merica selection by Associated Press
 One of only six national finalists for this year's Butkus Award, honoring the nation's best linebacker, and he was one of 18 national One of only six national finalists for this year's Butkus Award, honoring the nation's best linebacker, and he was one of 18 national semifinalists for the Chuck Bednarik Award, recognizing the nation's outstanding defensive player
 Ranked No. 3 in the nation in solo tackles (6.5 per game) and ranked No. 4 in the nation in total tackles (10.9 per game) for the 2021 season Tied for No. 2 in the nation in interceptions returned for touchdowns, with two "Pick Sixes" on the year
 Credited with 142 tackles for the 2021 season, which ranks as the fourth best single†eason total in school history
 Tallied 267 career total tackles
 Elected a team captain as both a junior and senior at Wyoming

- Nearing completion of his bachelor's degree in mechanical engineering
- Named to the National Football Foundation Hampshire Honor Society in 2022 and earned Academic All†ountain West Conference honors four consecutive years
- The son of former Wyoming Cowboy Ty Muma, who lettered for the Cowboys in 1990 and '91

| | | | | | HAD | MU | MA'S | NFL RE | GUL | AR SE | ASON I | JEFE | NSIVE | STA | 181 | CS | | | | | | | | | | | |
|--------|---------|----|----|----|-----|----|------|--------|-----|-------|--------|------|-------|-----|-----|----|----|------|-----|-----|----|---|----|----|----|-----|----|
| | | | | | | | TA | CKLES | ; | | | | NTERC | EPT | ONS | 3 | | 0. F | UME | 3 | | | ST | | | MIS | SC |
| DATE | TEAM | GP | GS | TK | S | Α | TFL | YDS | SK | YDS | QBH | О | YDS | LG | TD | PD | FF | FR | TD | YDS | ΤK | S | Α | FF | FR | S | Α |
| 2022 | Jaguars | 16 | 2 | 37 | 22 | 15 | 3 | 4 | 1.5 | 2.0 | 3 | 0 | 0 | 0 | 0 | 1 | 0 | 0 | 0 | 0 | 9 | 5 | 4 | 0 | 0 | 0 | 0 |
| NFL TO | TALS | 16 | 2 | 37 | 22 | 15 | 3 | 4 | 1.5 | 2.0 | 3 | 0 | 0 | 0 | 0 | 1 | 0 | 0 | 0 | 0 | 9 | 5 | 4 | 0 | 0 | 0 | 0 |

SINGLE-GAME HIGHS: DEFENSIVE

Total Tackles Passes Defensed 1 vs. Las Vegas Raiders, Nov 06, 2022 11 at Detroit Lions, Dec 04, 2022 9 vs. Baltimore Ravens, Nov 27, 2022 Tackles For Loss 2 at Detroit Lions, Dec 04, 2022 Solo Tackles 7 at Detroit Lions, Dec 04, 2022 Special Teams Tackles 3 vs. Indianapolis Colts, Sep 18, 2022

5 vs. Tennessee Titans, Jan 07, 2023 2 vs. Denver Broncos, Oct 30, 2022 Sacks 1.5 at Detroit Lions, Dec 04, 2022



| | | | | | | TΑ | CKLES | S | | | IN | ITERCI | ₽T | IONS | ; | | 0. F | UMB | 3 | | S | T | | | MIS | C | | |
|------------|---------------|-------|----|----|----|-----|-------|-----|-----|-----|----|--------|-----|------|----|----|------|-----|-----|----|-----|-----|----|---------|-----|---|-----|--------|
| DATE | OPPONENT | P/S | TK | S | Α | SK | YDS | TFL | YDS | QBH | NO | YDS | LG | TD | PD | FF | FR | TD | YDS | TK | S | A F | FF | R | S | Α | W/L | SCORE |
| 09/11 | at Commanders | Р | 0 | 0 | 0 | 0.0 | 0.0 | 0 | 0 | 0 | 0 | 0 | 0 | 0 | 0 | 0 | 0 | 0 | 0 | 1 | 0 | 1 | 0 | 0 | 0 | 0 | L | 22-28 |
| 09/18 | Colts | Р | 0 | 0 | 0 | 0.0 | 0.0 | 0 | 0 | 0 | 0 | 0 | 0 | 0 | 0 | 0 | 0 | 0 | 0 | 3 | 1 : | 2 | 0 | 0 | 0 | 0 | W | 24-0 |
| 09/25 | at Chargers | Р | 0 | 0 | 0 | 0.0 | 0.0 | 0 | 0 | 0 | 0 | 0 | 0 | 0 | 0 | 0 | 0 | 0 | 0 | 0 | 0 | 0 | 0 | 0 | 0 | 0 | W | 38-10 |
| 10/02 | at Eagles | Р | 0 | 0 | 0 | 0.0 | 0.0 | 0 | 0 | 0 | 0 | 0 | 0 | 0 | 0 | 0 | 0 | 0 | 0 | 0 | 0 |) | 0 | 0 | 0 | 0 | L | 21-29 |
| 10/09 | Texans | Р | 1 | 0 | 1 | 0.0 | 0.0 | 0 | 0 | 0 | 0 | 0 | 0 | 0 | 0 | 0 | 0 | 0 | 0 | 0 | 0 | 0 | 0 | 0 | 0 | 0 | L | 6-13 |
| 10/16 | at Colts | Р | 0 | 0 | 0 | 0.0 | 0.0 | 0 | 0 | 0 | 0 | 0 | 0 | 0 | 0 | 0 | 0 | 0 | 0 | 0 | 0 |) | 0 | 0 | 0 | 0 | L | 27-34 |
| 10/23 | Giants | Р | 0 | 0 | 0 | 0.0 | 0.0 | 0 | 0 | 0 | 0 | 0 | 0 | 0 | 0 | 0 | 0 | 0 | 0 | 0 | 0 | 0 | 0 | 0 | 0 | 0 | L | 17-23 |
| 10/30 | Broncos | Р | 0 | 0 | 0 | 0.0 | 0.0 | 0 | 0 | 0 | 0 | 0 | 0 | 0 | 0 | 0 | 0 | 0 | 0 | 2 | 1 | 1 | 0 | 0 | 0 | 0 | L | 17-21 |
| 11/06 | Raiders | Р | 0 | 0 | 0 | 0.0 | 0.0 | 0 | 0 | 0 | 0 | 0 | 0 | 0 | 1 | 0 | 0 | 0 | 0 | 1 | 1 |) | 0 | 0 | 0 | 0 | W | 27-20 |
| 11/13 | at Chiefs | Р | 5 | 3 | 2 | 0.0 | 0.0 | 0 | 0 | 0 | 0 | 0 | 0 | 0 | 0 | 0 | 0 | 0 | 0 | 0 | 0 | 0 | 0 | 0 | 0 | 0 | L | 17-27 |
| 11/27 | Ravens | S | 9 | 4 | 5 | 0.0 | 0.0 | 0 | 0 | 0 | 0 | 0 | 0 | 0 | 0 | 0 | 0 | 0 | 0 | 0 | 0 |) | 0 | 0 | 0 | 0 | W | 28-27 |
| 12/04 | at Lions | S | 11 | 7 | 4 | 1.5 | 2.0 | 2 | 2 | 2 | 0 | 0 | 0 | 0 | 0 | 0 | 0 | 0 | 0 | 0 | 0 | 0 | 0 | 0 | 0 | 0 | L | 14-40 |
| 12/11 | at Titans | | | | | | | | | | | IN. | ACT | IVE | | | | | | | | | | | | | W | 36-22 |
| 12/18 | Cowboys | Р | 0 | 0 | 0 | 0.0 | 0.0 | 0 | 0 | 0 | 0 | 0 | 0 | 0 | 0 | 0 | 0 | 0 | 0 | 1 | 1 | 0 | 0 | 0 | 0 | 0 | W | 40-34+ |
| 12/22 | at Jets | Р | 0 | 0 | 0 | 0.0 | 0.0 | 0 | 0 | 0 | 0 | 0 | 0 | 0 | 0 | 0 | 0 | 0 | 0 | 0 | 0 |) | 0 | 0 | 0 | 0 | W | 19-3 |
| 01/01 | at Texans | Р | 4 | 3 | 1 | 0.0 | 0.0 | 0 | 0 | 1 | 0 | 0 | 0 | 0 | 0 | 0 | 0 | 0 | 0 | 1 | 1 (|) | 0 | 0 | 0 | 0 | W | 31-3 |
| Saturda | y Titans | Р | 7 | 5 | 2 | 0.0 | 0.0 | 1 | 2 | 0 | 0 | 0 | 0 | 0 | 0 | 0 | 0 | 0 | 0 | 0 | 0 |) | 0 | 0 | 0 | 0 | W | 20-16 |
| , Jan. 7 I | | | | | | | | | | | | | | | | | | | | | | | | | | | | l |
| 8:15 p.m | | 4.4.0 | ^= | | _ | | | | | | | | _ | | | | | _ | | | | | _ | \perp | _ | | | |
| 2022 TO | TALS | 16-2 | 37 | 22 | 15 | 1.5 | 2.0 | 3 | 4 | 3 | 0 | 0 | 0 | 0 | 1 | 0 | 0 | 0 | 0 | 9 | 5 | 4 | 0 | 0 | 0 | 0 | 9-8 | |

^{+ -} Overtime



FOYESADE OLUOKUN 23

POSITION: LINEBACKER HT: 6-2 WT: 230 DOB: 8-2-1995 **COLLEGE: YALE** HOMETOWN: ST. LOUIS, MO. ACQ: UFA (ATL)-'22 **EXP: 5th YEAR**



@foyelicious



@foyelicious



- Originally drafted by Atlanta in the sixth round (200th overall) of the 2018 draft
 Signed by Jacksonville as an unrestricted free agent on 3/16/22

2022 (Jaguars)

- Voted a captain for the 2022 season
 1/7 vs. TEN: Started at linebacker and recorded a team-leading 13 tackles (eight solo), 1.0 sack, and one pass defensed
 1/1 at HOU: Started at linebacker and recorded nine tackles (four solo) and one pass defensed
 12/22 at NYJ: Started at linebacker and recorded six tackles (three solo), one QB hit, two passes defensed, and two forced fumbles
 12/18 vs. DAL: Started at linebacker and recorded 14 tackles (9 solo), including one tackle for loss... Oluokun surpassed 600 career tackles in the game
 12/11 at TEN: Started at linebacker and led the team with 14 tackles (10 solo)... Surpassed 100 solo tackles for the season
- 12/4 at DET: Started at linebacker and led the team with 15 tackles (11 solo) and posted one QB hit
- 12/4 at DET: Started at Unebacker and led the team with 15 tackles (11 solo) and posted one QB nit
 11/27 vs. BAL: Recorded a career-high 18 tackles (13 solo), tied for the second-most by any player in the NFL this season... Oluokun's 18 tackles were the most by any Jaguars player since LB Paul Posluszny recorded 18 in 2015
 11/13 at K.C.: Started at linebacker and led the team with seven solo tackles
 11/6 vs. L.V.: Started at linebacker and recorded a team-high nine tackles (seven solo), including one tackle for loss
 10/30 vs. DEN: Started at linebacker and recorded a team-high nine tackles (eight solo)
 10/23 vs. NYG: Started at linebacker and recorded a team-high 12 tackles (7 solo) including one tackle for loss
 10/16 at IND: Started at linebacker and posted a team-high 12 tackles (six solo) and one QB hit... Saw action on special teams
 10/9 vs. HOU: Started at linebacker and recorded eight tackles (six solo) including 1.0 sack and two QB hits

- 10/2 at PHI: Started at linebacker and led the team with 16 tackles (12 solo)... His 16 total tackles tied a career high (10/31/21) 9/25 at LAC: Started at linebacker and recorded a team-leading eight tackles (seven solo), one fumble recovery, and one QB hit
- 9/18 vs. IND: Started at linebacker and posted four tackles (three solo), two quarterback hits, and one pass defensed
- 9/11 at WAS: Started at linebacker and recorded 10 tackles (six solo) and one fumble recovery

2021 (Falcons)

- Started all 17 games totaling 192 total tackles (102 solo), four tackles for loss, seven quarterback hits, one forced fumble, 2.0 sacks, three interceptions and six passes defensed
- In 2021, led the NFL in tackles (192) and also set new single-season career-highs in passes defensed (six), interceptions (three)
- 9/26 at NYG: Matched his career-high with 14 total tackles (nine solo), one tackle for loss and one quarterback hit in Week 3 vs. the New York Giants

2020 (Falcons)

- Set single-season career-highs in sacks (3.0), forced fumbles (four) and quarterback hits (nine) in 15 games with 15 starts in 2020
 11/8 vs. DEN: Recorded 10 tackles and 1.0 sack

2019 (Falcons)

Recorded 56 tackles (32 solo), two tackles for loss and six special teams tackles in 16 games in 2019

2018 (Falcons)

• During rookie campaign, played in 16 games with seven starts, tallying 89 tackles (50 solo), two tackles for loss, two QB hits, one pass defensed and one special teams tackle

- Played in 42 total games for the Bulldogs and tallied 271 total tackles, 13.5 tackles for loss, and four interceptions
 Made 75 total stops in 2016, earning lvy League Honor Roll in games against Cornell and Princeton
 Played in just three games before suffering an injury in 2015. Blocked two FG attempts with eight tackles and two pass breakups
 Earned second-team All-lvy League honors after playing in all 10 games and tallying a team-high 79 total tackles (36 solo) with two interceptions, one blocked kick, two pass breakups, and 1.5 tackles for a loss in 2014
 Named a second-team All-lvy League performer after starting all 10 games during his freshman season... Received Yale's Charles Loftus Award for the most valuable freshman, posting 59 tackles, one tackle for loss, and four pass breakups

- Named all-league, all-district, and first-team all-state during his senior year at Johns Burroughs High School
 Earned eight varsity letters between football and basketball and was a team captain, all-league, and all-district in basketball
 Played high school football with Dallas Cowboys running back Ezekiel Elliott
- In 2019, he served as a celebrity chef at a March of Dimes fundraiser at the College Football Hall of Fame
 https://www.foyeoluokun.com/ (Has his own clothing line and website)



| | | | | OYES | SADE | OLUOI | (UN'S | NFL | REGU | LAR SI | EASON | DEF | ENSIV | E ST | ATIS | TICS | } | | | | | | | | | | |
|--------|---------|----|----|------|------|-------|-------|------|------|--------|-------|-----|-------|------|------|------|----|------|-----|-----|----|---|----|----|----|-----|---|
| | | | | | | | TAC | KLES | | | | II. | NTERC | EPT | ONS | 3 | | 0. F | UME | 3 | | | ìΤ | | | MIS | C |
| DATE | TEAM | GP | GS | TK | S | Α | TFL | YDS | SK | YDS | QBH | NO | YDS | LG | TD | PD | FF | FR | TD | YDS | TK | S | Α | FF | FR | S | Α |
| 2018 | Falcons | 16 | 7 | 89 | 55 | 34 | 2 | 4 | 0.0 | 0.0 | 2 | 0 | 0 | 0 | 0 | 1 | 1 | 0 | 0 | 0 | 2 | 1 | 1 | 0 | 0 | 0 | 0 |
| 2019 | Falcons | 16 | 3 | 56 | 32 | 24 | 2 | 3 | 0.0 | 0.0 | 0 | 0 | 0 | 0 | 0 | 0 | 1 | 0 | 0 | 0 | 6 | 4 | 2 | 0 | 0 | 0 | 0 |
| 2020 | Falcons | 15 | 15 | 117 | 78 | 39 | 4 | 18 | 3.0 | 19.0 | 9 | 2 | 65 | 51 | 0 | 4 | 4 | 1 | 0 | 0 | 0 | 0 | 0 | 0 | 0 | 0 | 0 |
| 2021 | Falcons | 17 | 17 | 192 | 102 | 90 | 4 | 19 | 2.0 | 14.0 | 7 | 3 | 80 | 56 | 0 | 6 | 1 | 0 | 0 | 0 | 0 | 0 | 0 | 0 | 0 | 0 | 0 |
| 2022 | Jaguars | 17 | 17 | 184 | 127 | 57 | 12 | 26 | 2.0 | 12.0 | 9 | 0 | 0 | 0 | 0 | 5 | 2 | 2 | 0 | 0 | 0 | 0 | 0 | 0 | 0 | 0 | 0 |
| NFL TO | TALS | 81 | 59 | 638 | 394 | 244 | 24 | 70 | 7.0 | 45.0 | 27 | 5 | 145 | 56 | 0 | 16 | 9 | 3 | 0 | 0 | 8 | 5 | 3 | 0 | 0 | 0 | 0 |

SINGLE-GAME HIGHS: DEFENSIVE

| Total Tackles | 18 vs. Baltimore Ravens, Nov 27, 2022 16 at Philadelphia Eagles, Oct 02, 2022 1 more at 16. | Fumble Recoveries | 1 at Los Angeles Chargers, Sep 25, 2022 1 at Washington Commanders, Sep 11, 2022 1 more at 1. |
|-----------------|---|--------------------------|---|
| Solo Tackles | 13 vs. Baltimore Ravens, Nov 27, 2022 12 at Philadelphia Eagles, Oct 02, 2022 | Tackles For Loss | 3 vs. Baltimore Ravens, Nov 27, 2022 3 at Philadelphia Eagles, Oct 02, 2022 |
| | 1 more at 12. | Interceptions | 1 at Buffalo Bills, Jan 02, 2022 |
| Sacks | 1.0 vs. Tennessee Titans, Jan 07, 2023 | | 1 vs. Detroit Lions, Dec 26, 2021 |
| | 1.0 vs. Houston Texans, Oct 09, 2022 | | 3 more at 1. |
| | 5 more at 1.0. | Interception Return Yard | ds 56 at Miami Dolphins, Oct 24, 2021 |
| Passes Defensed | 2 at New York Jets, Dec 22, 2022 | • | 51 at Kansas City Chiefs, Dec 27, 2020 |
| | 2 at Buffalo Bills, Jan 02, 2022 | Special Teams Tackles | 2 vs. Los Angeles Rams, Oct 20, 2019 |
| Forced Fumbles | 3 at Dallas Cowboys, Sep 20, 2020 | • | 1 vs. Carolina Panthers, Dec 08, 2019 |
| | 2 at New York Jets, Dec 22, 2022 | | 5 more at 1. |

2022 GAME-BY-GAME REGULAR-SEASON STATISTICS (JAGUARS)

| | | | | | TAC | KLES | | | | IN | TERC | EPT | ONS | ; | | 0. Fl | JME | 3 | | S | T | | N | ٩IS | С | | |
|----------|---------------|-------|-----|-----|--------|------|-----|-----|-----|----|------|-----|-----|----|----|-------|-----|-----|----|-----|------|-----|----|-----|---|-----|--------|
| DATE | OPPONENT | P/S | TK | S | A SK | YDS | TFL | YDS | QBH | NO | YDS | LG | TD | PD | FF | FR ' | TD | YDS | TK | SA | \ FF | FF | ₹ | S | Α | W/L | SCORE |
| 09/11 | at Commanders | S | 10 | 6 | 4 0.0 | 0.0 | 0 | 0 | 0 | 0 | 0 | 0 | 0 | 0 | 0 | 1 | 0 | 0 | 0 | 0 (|) (|) (| כו | 0 | 0 | L | 22-28 |
| 09/18 | Colts | S | 4 | 3 | 1 0.0 | 0.0 | 0 | 0 | 2 | 0 | 0 | 0 | 0 | 1 | 0 | 0 | 0 | 0 | 0 | 0 (|) (|) (| וכ | 0 | 0 | W | 24-0 |
| 09/25 | at Chargers | S | 8 | 7 | 1 0.0 | 0.0 | 0 | 0 | 1 | 0 | 0 | 0 | 0 | 0 | 0 | 1 | 0 | 0 | 0 | 0 (|) (|) (| כ | 0 | 0 | W | 38-10 |
| 10/02 | at Eagles | S | 16 | 12 | 4 0.0 | 0.0 | 3 | 4 | 0 | 0 | 0 | 0 | 0 | 0 | 0 | 0 | 0 | 0 | 0 | 0 (|) (|) (| וכ | 0 | 0 | L | 21-29 |
| 10/09 | Texans | S | 8 | 6 | 2 1.0 | 8.0 | 2 | 8 | 2 | 0 | 0 | 0 | 0 | 0 | 0 | 0 | 0 | 0 | 0 | 0 (|) (|) (| כו | 0 | 0 | L | 6-13 |
| 10/16 | at Colts | S | 12 | 6 | 6 0.0 | 0.0 | 0 | 0 | 1 | 0 | 0 | 0 | 0 | 0 | 0 | 0 | 0 | 0 | 0 | 0 (|) (|) (| וכ | 0 | 0 | L | 27-34 |
| 10/23 | Giants | S | 12 | 6 | 6 0.0 | 0.0 | 1 | 1 | 0 | 0 | 0 | 0 | 0 | 0 | 0 | 0 | 0 | 0 | 0 | 0 (|) (|) (| כו | 0 | 0 | L | 17-23 |
| 10/30 | Broncos | S | 9 | 8 | 1 0.0 | 0.0 | 0 | 0 | 0 | 0 | 0 | 0 | 0 | 0 | 0 | 0 | 0 | 0 | 0 | 0 (|) (|) (| כ | 0 | 0 | L | 17-21 |
| 11/06 | Raiders | S | 9 | 7 | 2 0.0 | 0.0 | 1 | 0 | 0 | 0 | 0 | 0 | 0 | 0 | 0 | 0 | 0 | 0 | 0 | 0 (|) (|) (| וכ | 0 | 0 | W | 27-20 |
| 11/13 | at Chiefs | S | 7 | 7 | 0.0 | 0.0 | 0 | 0 | 0 | 0 | 0 | 0 | 0 | 0 | 0 | 0 | 0 | 0 | 0 | 0 (|) (|) (| כו | 0 | 0 | L | 17-27 |
| 11/27 | Ravens | S | 18 | 13 | 5 0.0 | 0.0 | 3 | 2 | 0 | 0 | 0 | 0 | 0 | 0 | 0 | 0 | 0 | 0 | 0 | 0 (|) (|) (| וכ | 0 | 0 | W | 28-27 |
| 12/04 | at Lions | S | 15 | 11 | 4 0.0 | 0.0 | 0 | 0 | 1 | 0 | 0 | 0 | 0 | 0 | 0 | 0 | 0 | 0 | 0 | 0 (|) (|) (| כו | 0 | 0 | L | 14-40 |
| 12/11 | at Titans | S | 14 | 10 | 4 0.0 | 0.0 | 0 | 0 | 0 | 0 | 0 | 0 | 0 | 0 | 0 | 0 | 0 | 0 | 0 | 0 (|) (|) (| וכ | 0 | 0 | W | 36-22 |
| 12/18 | Cowboys | S | 14 | 9 | 5 0.0 | 0.0 | 1 | 7 | 0 | 0 | 0 | 0 | 0 | 0 | 0 | 0 | 0 | 0 | 0 | 0 (|) (|) (| כו | 0 | 0 | W | 40-34+ |
| 12/22 | at Jets | S | 6 | 3 | 3 0.0 | 0.0 | 0 | 0 | 1 | 0 | 0 | 0 | 0 | 2 | 2 | 0 | 0 | 0 | 0 | 0 (|) (|) (| וכ | 0 | 0 | W | 19-3 |
| 01/01 | at Texans | S | 9 | 5 | 4 0.0 | 0.0 | 0 | 0 | 0 | 0 | 0 | 0 | 0 | 1 | 0 | 0 | 0 | 0 | 0 | 0 (|) (|) (| כ | 0 | 0 | W | 31-3 |
| Saturda | y Titans | S | 13 | 8 | 5 1.0 | 4.0 | 1 | 4 | 1 | 0 | 0 | 0 | 0 | 1 | 0 | 0 | 0 | 0 | 0 | 0 (|) (|) (| וכ | 0 | 0 | W | 20-16 |
| , Jan. 7 | | | | | | | | | | | | | | | | | | | | | | | | | | | |
| 8:15 p.m | | | | | | | | | | | | | | | | | | | | | | | | | | | |
| 2022 TO | OTALS | 17-17 | 184 | 127 | 57 2.0 | 12.0 | 12 | 26 | 9 | 0 | 0 | 0 | 0 | 5 | 2 | 2 | 0 | 0 | 0 | 0 (|) (| |) | 0 | 0 | 9-8 | |

^{+ -} Overtime

2021 GAME-BY-GAME REGULAR-SEASON STATISTICS (FALCONS)

| | | | | | TAC | CKLES | | | | IN' | TERC | EPT | ONS | | | 0. Fl | JME | 3 | | S | T | | | MIS | C | | |
|---------|---------------|-------|-----|-----|--------|-------|-----|-----|-----|-----|------|-----|-----|----|----|-------|-----|-----|----|---|------|----|---|-----|---|------|-------|
| DATE | OPPONENT | P/S | TK | S | A SK | YDS | TFL | YDS | QBH | NO | YDS | LG | TD | PD | FF | FR | TD | YDS | TK | S | A FI | FF | R | S | Α | W/L | SCORE |
| 09/12 | Eagles | S | 8 | 4 | 4 0.0 | 0.0 | 0 | 0 | 1 | 0 | 0 | 0 | 0 | 0 | 0 | 0 | 0 | 0 | 0 | 0 | 0 (|) | 0 | 0 | 0 | L | 6-32 |
| 09/19 | at Buccaneers | S | 9 | 4 | 5 0.0 | 0.0 | 0 | 0 | 0 | 0 | 0 | 0 | 0 | 0 | 1 | 0 | 0 | 0 | 0 | 0 | 0 (|) | 0 | 0 | 0 | L | 25-48 |
| 09/26 | at Giants | S | 14 | 9 | 5 0.0 | 0.0 | 1 | 3 | 1 | 0 | 0 | 0 | 0 | 0 | 0 | 0 | 0 | 0 | 0 | 0 | 0 (|) | 0 | 0 | 0 | W | 17-14 |
| 10/03 | Football Team | S | 12 | 6 | 6 1.0 | 0.0 | 0 | 0 | 2 | 0 | 0 | 0 | 0 | 1 | 0 | 0 | 0 | 0 | 0 | 0 | 0 (|) | 0 | 0 | 0 | L | 30-34 |
| 10/10 | Jets | S | 5 | 2 | 3 0.0 | 0.0 | 0 | 0 | 0 | 0 | 0 | 0 | 0 | 0 | 0 | 0 | 0 | 0 | 0 | 0 | 0 (|) | 0 | 0 | 0 | W | 27-20 |
| 10/24 | at Dolphins | S | 13 | 8 | 5 0.0 | 0.0 | 0 | 0 | 0 | 1 | 56 | 56 | 0 | 1 | 0 | 0 | 0 | 0 | 0 | 0 | 0 (|) | 0 | 0 | 0 | W | 30-28 |
| 10/31 | Panthers | S | 16 | 10 | 6 0.0 | 0.0 | 0 | 0 | 1 | 0 | 0 | 0 | 0 | 0 | 0 | 0 | 0 | 0 | 0 | 0 | 0 (|) | 0 | 0 | 0 | L | 13-19 |
| 11/07 | at Saints | S | 9 | 3 | 6 0.0 | 0.0 | 0 | 0 | 1 | 0 | 0 | 0 | 0 | 0 | 0 | 0 | 0 | 0 | 0 | 0 | 0 (|) | 0 | 0 | 0 | W | 27-25 |
| 11/14 | at Cowboys | S | 14 | 7 | 7 0.0 | 0.0 | 1 | 0 | 0 | 0 | 0 | 0 | 0 | 0 | 0 | 0 | 0 | 0 | 0 | 0 | 0 (|) | 0 | 0 | 0 | L | 3-43 |
| 11/18 | Patriots | S | 10 | 4 | 6 1.0 | 14.0 | 1 | 14 | 1 | 0 | 0 | 0 | 0 | 0 | 0 | 0 | 0 | 0 | 0 | 0 | 0 (|) | 0 | 0 | 0 | L | 0-25 |
| 11/28 | at Jaguars | S | 10 | 5 | 5 0.0 | 0.0 | 0 | 0 | 0 | 0 | 0 | 0 | 0 | 0 | 0 | 0 | 0 | 0 | 0 | 0 | 0 (|) | 0 | 0 | 0 | W | 21-14 |
| 12/05 | Buccaneers | S | 15 | 8 | 7 0.0 | 0.0 | 0 | 0 | 0 | 0 | 0 | 0 | 0 | 0 | 0 | 0 | 0 | 0 | 0 | 0 | 0 (|) | 0 | 0 | 0 | L | 17-30 |
| 12/12 | at Panthers | S | 7 | 3 | 4 0.0 | 0.0 | 0 | 0 | 0 | 0 | 0 | 0 | 0 | 1 | 0 | 0 | 0 | 0 | 0 | 0 | 0 (|) | 0 | 0 | 0 | W | 29-21 |
| 12/19 | at 49ers | S | 10 | 7 | 3 0.0 | 0.0 | 0 | 0 | 0 | 0 | 0 | 0 | 0 | 0 | 0 | 0 | 0 | 0 | 0 | 0 | 0 (|) | 0 | 0 | 0 | L | 13-31 |
| 12/26 | Lions | S | 14 | 8 | 6 0.0 | 0.0 | 1 | 2 | 0 | 1 | 6 | 6 | 0 | 1 | 0 | 0 | 0 | 0 | 0 | 0 | 0 (|) | 0 | 0 | 0 | W | 20-16 |
| 01/02 | at Bills | S | 13 | 7 | 6 0.0 | 0.0 | 0 | 0 | 0 | 1 | 18 | 18 | 0 | 2 | 0 | 0 | 0 | 0 | 0 | 0 | 0 (|) | 0 | 0 | 0 | L | 15-29 |
| 01/09 | Saints | S | 13 | 7 | 6 0.0 | 0.0 | 0 | 0 | 0 | 0 | 0 | 0 | 0 | 0 | 0 | 0 | 0 | 0 | 0 | 0 | 0 (|) | 0 | 0 | 0 | L | 20-30 |
| 2021 TO | OTALS | 17-17 | 192 | 102 | 90 2.0 | 14.0 | 4 | 19 | 7 | 3 | 80 | 56 | 0 | 6 | 1 | 0 | 0 | 0 | 0 | 0 | 0 (|) | 0 | 0 | 0 | 7-10 | |





RILEY PATTERSON 10

POSITION: KICKER

HT: 6-0 WT: 190 DOB: 9-7-1999

COLLEGE: MEMPHIS

HOMETOWN: EDWARDSVILLE, ILL.

ACQ: W (DET)-'22 **EXP: 2nd YEAR**



KEY TRANSACTIONS

- Originally signed as a rookie free agent by Minnesota on 5/5/21
 Signed to to New England's practice squad on 10/19/21
 Signed by Detroit on 11/16/21

- Claimed off of waivers by Jacksonville on 8/31/22

PRO

2022 (Jaguars)

- 1/7 vs. TEN: Connected on two (26 and 36-yard) field goal attempts
 1/1 at HOU: Connected on a career long 53-yard field goal
 12/22 at NYJ: Connected on four (32, 35, 41, and 37 yard) field goal attempts
 12/18 vs. DAL: Connected on two (33 and 48 yard) field goals... His 48-yard field goal as time expired sent the game into overtime
 12/11 at TEN: Connected on three (37, 43, 33 yard) field goal attempts
 12/4 at DET: Connected on two (31 and 42 yard) field goal attempts
 11/27 vs. BAL: Connected on two (22 and 29 yards) field goal attempts
 11/13 at K.C.: Connected on a 35 yard field goal... Opened the game with an onside kick and recovered the ball
 11/6 vs. LV:: Connected on two (44 and 48 yards) field goal attempts
 10/30 vs. DEN: Connected on a 37 yard field goal attempt
 10/10 at IND: Made all three extra point attempts

- 10/16 at IND: Made all three extra point attempts
- 10/9 vs. HOU: Connected on two of two (26 and 45 yards) field goal attempts
- 10/2 at PHI: Made all three extra point attempts
- 9/25 at LAC: Connected on three of three (22, 23, and 23 yards) field goal attempts
 9/18 vs. IND: Connected on a career-long 52-yard field goal
 9/11 at WAS: Connected on three of four (33, 43, 45 yards) field goal attempts

2021 (Lions)

- Appeared in seven games for the Lions
- Converted 10-straight field goals to start his career in 2021 12/26 vs. ARZ: Converted 3-of-3 field goal attempts and made his only extra point opportunity... Was named NFC Special Teams Plaer of the Week

- Played four seasons at Memphis, where he went 64-83 (77.1%) on field-goal attempts with a career-long of 56 yards and went 240-246 (97.6%) on point-after tries, accruing 432 points
 Patterson ranks second in Memphis history in field-goal percentage (77.1%) and points (432)... He also ranks third in program history in field-goals made (64) and field-goals attempted (83)

- Attended Edwardsville (III.) High School, where he earned First-Team All-Southwestern Conference honors and named to the St. Louis
 Post-Dispatch All-Metro Third-Team in 2016.
 Ranked as the fourth-best kicker in the 2017 high school recruiting class by Kohl's Kicking and Punting
- Interned with St. Jude in their Sports Marketing department in the summer of 2019
 Son of Kevin and Tracy Patterson

| | | | RILE | Y PATTERSON | 'S NFL REGUL | AR SEASON | I KICKING ST | ATISTICS | | | |
|--------|----------|----|------|-------------|----------------------|----------------------------|--------------|----------|-------|-----|-----|
| DATE | TEAM | GP | FGM | FGA | PCT. | LG | ХР | XPA | PCT. | BLK | PTS |
| 2021 | Patriots | 0 | 0 | 0 | 0.0 | 0 | 0 | 0 | 0.0 | 0 | 0 |
| | | | | We | nt from New I | England to I | Detroit. | | | | |
| 2021 | Lions | 7 | 13 | 14 | 92.9 | 49 | 16 | 16 | 100.0 | 0 | 55 |
| 2021 | TOTAL | 7 | 13 | 14 | 92.9 | 49 | 16 | 16 | 100.0 | 0 | 55 |
| 2022 | Jaguars | 17 | 30 | 35 | 85.7 | 53 | 36 | 37 | 97.3 | 0 | 126 |
| NFL TO | TALS | 24 | 43 | 49 | 87.8 | 53 | 52 | 53 | 98.1 | 0 | 181 |

| | | RII | LEY PATTERS | ON'S NFL REG | ULAR SEASON | I FIELD-GOAL A | CCURACY ST | ATISTICS | | | |
|--------|----------|------|-------------|--------------|-------------|-----------------|------------|----------|-------|-----|------|
| DATE | TEAM | 1-19 | PCT. | 20-29 | PCT. | 30-39 | PCT. | 40-49 | PCT. | 50+ | PCT. |
| 2021 | Patriots | 0-0 | 0.0 | 0-0 | 0.0 | 0-0 | 0.0 | 0-0 | 0.0 | 0-0 | 0.0 |
| | | | | Went fr | om New Engl | and to Detroit. | | | | | |
| 2021 | Lions | 0-0 | 0.0 | 3-3 | 100.0 | 6-6 | 100.0 | 4-4 | 100.0 | 0-1 | 0.0 |
| 2021 | TOTAL | 0-0 | 0.0 | 3-3 | 100.0 | 6-6 | 100.0 | 4-4 | 100.0 | 0-1 | 0.0 |
| 2022 | Jaguars | 0-0 | 0.0 | 8-8 | 100.0 | 10-11 | 90.9 | 10-13 | 76.9 | 2-3 | 66.7 |
| NFL TO | TALS | 0-0 | 0.0 | 11-11 | 100.0 | 16-17 | 94.1 | 14-17 | 82.4 | 2-4 | 50.0 |



SINGLE-GAME HIGHS: KICKER

Field Goals Made 4 at New York Jets, Dec 22, 2022

3 at Tennessee Titans, Dec 11, 2022

...6 more at 3.

Field Goal Attempts 5 at New York Jets, Dec 22, 2022

4 at Washington Commanders, Sep 11, 2022

Longest Field Goals Made 53 at Houston Texans, Jan 01, 2023 52 vs. Indianapolis Colts, Sep 18, 2022

Longest Field Goals Attempt 55 at Seattle Seahawks, Jan 02, 2022 52 vs. Indianapolis Colts, Sep 18, 2022 **PATs Made**

4 at Houston Texans, Jan 01, 2023 4 vs. Dallas Cowboys, Dec 18, 2022

...1 more at 4.

PAT Attempts 4 at Houston Texans, Jan 01, 2023

4 vs. Dallas Cowboys, Dec 18, 2022

...1 more at 4.

Points 13 at New York Jets, Dec 22, 2022

13 vs. Green Bay Packers, Jan 09, 2022 Special Teams Tackles 1 at Seattle Seahawks, Jan 02, 2022

Kickoff Average 65.2 vs. Dallas Cowboys, Dec 18, 2022 64.8 at Los Angeles Chargers, Sep 25, 2022

Field Goal Percentage 80.0 at New York Jets, Dec 22, 2022

75.0 at Washington Commanders, Sep 11, 2022

2022 GAME-BY-GAME REGULAR-SEASON STATISTICS (JAGUARS)

| | | | | FIELD GOA | LS | | | EXT | RA POINTS | | | | |
|---------------------------------|---------------|----|-----|-----------|-------|----|----|-----|-----------|-----|-----|-----|--------|
| DATE | OPPONENT | | FGM | FGA | PCT | LG | XP | XPA | PCT | BLK | PTS | W/L | SCORE |
| 09/11 | at Commanders | Р | 3 | 4 | 75.0 | 45 | 1 | 1 | 100.0 | 0 | 10 | L | 22-28 |
| 09/18 | Colts | Р | 1 | 1 | 100.0 | 52 | 3 | 3 | 100.0 | 0 | 6 | W | 24-0 |
| 09/25 | at Chargers | Р | 3 | 3 | 100.0 | 23 | 3 | 3 | 100.0 | 0 | 12 | W | 38-10 |
| 10/02 | at Eagles | Р | 0 | 0 | 0.0 | 0 | 3 | 3 | 100.0 | 0 | 3 | L | 21-29 |
| 10/09 | Texans | Р | 2 | 2 | 100.0 | 45 | 0 | 0 | 0.0 | 0 | 6 | L | 6-13 |
| 10/16 | at Colts | Р | 0 | 0 | 0.0 | 0 | 3 | 3 | 100.0 | 0 | 3 | L | 27-34 |
| 10/23 | Giants | Р | 1 | 1 | 100.0 | 27 | 0 | 1 | 0.0 | 1 | 3 | L | 17-23 |
| 10/30 | Broncos | Р | 1 | 1 | 100.0 | 37 | 2 | 2 | 100.0 | 0 | 5 | L | 17-21 |
| 11/06 | Raiders | Р | 2 | 3 | 66.7 | 48 | 3 | 3 | 100.0 | 0 | 9 | W | 27-20 |
| 11/13 | at Chiefs | Р | 1 | 3 | 33.3 | 35 | 2 | 2 | 100.0 | 0 | 5 | L | 17-27 |
| 11/27 | Ravens | Р | 2 | 2 | 100.0 | 29 | 2 | 2 | 100.0 | 0 | 8 | W | 28-27 |
| 12/04 | at Lions | Р | 2 | 2 | 100.0 | 42 | 0 | 0 | 0.0 | 0 | 6 | L | 14-40 |
| 12/11 | at Titans | Р | 3 | 3 | 100.0 | 43 | 3 | 3 | 100.0 | 0 | 12 | W | 36-22 |
| 12/18 | Cowboys | Р | 2 | 2 | 100.0 | 48 | 4 | 4 | 100.0 | 0 | 10 | W | 40-34+ |
| 12/22 | at Jets | Р | 4 | 5 | 80.0 | 45 | 1 | 1 | 100.0 | 0 | 13 | W | 19-3 |
| 01/01 | at Texans | Р | 1 | 1 | 100.0 | 53 | 4 | 4 | 100.0 | 0 | 7 | W | 31-3 |
| Saturda , Jan. 7 8:15 p.m | ĺ | Р | 2 | 2 | 100.0 | 36 | 2 | 2 | 100.0 | 0 | 8 | W | 20-16 |
| 2022 TO | | 17 | 30 | 35 | 85.7 | 53 | 36 | 37 | 97.3 | 1 | 126 | 9-8 | |

^{+ -} Overtime

2021 GAME-BY-GAME REGULAR-SEASON STATISTICS (PATRIOTS/LIONS)

| | | | | FIELD GOA | LS | | | EXT | RA POINTS | | • | | |
|---------|-------------|---|-----|-----------|-------|-------------|---------------|--------|-----------|-----|-----|-----|--------|
| DATE | OPPONENT | | FGM | FGA | PCT | LG | XP | XPA | PCT | BLK | PTS | W/L | SCORE |
| 09/12 | Dolphins | | | | | NOT C | N ROSTER | | | | | L | 16-17 |
| 09/19 | at Jets | | | | | NOT C | N ROSTER | | | | | W | 25-6 |
| 09/26 | Saints | | | | | NOT C | N ROSTER | | | | | L | 13-28 |
| 10/03 | Buccaneers | | | | | NOT C | N ROSTER | | | | | L | 17-19 |
| 10/10 | at Texans | | | | | NOT C | N ROSTER | | | | | W | 25-22 |
| 10/17 | Cowboys | | | | | NOT C | N ROSTER | | | | | L | 29-35+ |
| 10/24 | Jets | | | | | PRAC1 | TICE SQUAD |) | | | | W | 54-13 |
| 10/31 | at Chargers | | | | | PRAC1 | TICE SQUAD |) | | | | W | 27-24 |
| 11/07 | at Panthers | | | | | PRAC1 | TICE SQUAD |) | | | | W | 24-6 |
| 11/14 | Browns | | | | | PRAC1 | TICE SQUAD |) | | | | W | 45-7 |
| | | | | | V | lent from I | Patriots to I | Lions. | | | | | |
| 11/21 | at Browns | | | | | ON INA | ACTIVE LIST | Γ | | | | L | 10-13 |
| 11/25 | Bears | Р | 0 | 0 | 0.0 | 0 | 2 | 2 | 100.0 | 0 | 2 | L | 14-16 |
| 12/05 | Vikings | Р | 3 | 3 | 100.0 | 49 | 2 | 2 | 100.0 | 0 | 11 | W | 29-27 |
| 12/12 | at Broncos | Р | 1 | 1 | 100.0 | 36 | 1 | 1 | 100.0 | 0 | 4 | L | 10-38 |
| 12/19 | Cardinals | Р | 3 | 3 | 100.0 | 47 | 3 | 3 | 100.0 | 0 | 12 | W | 30-12 |
| 12/26 | at Falcons | Р | 3 | 3 | 100.0 | 37 | 1 | 1 | 100.0 | 0 | 10 | L | 16-20 |
| 01/02 | at Seahawks | Р | 0 | 1 | 0.0 | 0 | 3 | 3 | 100.0 | 0 | 3 | L | 29-51 |
| 01/09 | Packers | Р | 3 | 3 | 100.0 | 36 | 4 | 4 | 100.0 | 0 | 13 | W | 37-30 |
| 2021 TO | DTALS | 7 | 13 | 14 | 92.9 | 49 | 16 | 16 | 100.0 | 0 | 55 | 9-9 | |

^{+ -} Overtime



COREY PETERS | 98

POSITION: DEFENSIVE LINEMAN HT: 6-3 WT: 335 DOB: 6-8-1988

COLLEGE: KENTUCKY HOMETOWN: LOUISVILLE, KY

ACQ: FA-'22



KEY TRANSACTIONS

Originally drafted by Atlanta in the third round (83rd overall) of the 2010 NFL Draft
 Re-signed (one-year contract) with the Falcons on 3/4/14

EXP: 12th YEAR

- Signed a three-year contract with the Cardinals as an unrestricted free agent on 3/11/15
- Signed a three-year contract extension with the Cardinals on 12/1/17
 Signed a one-year contract with the Cardinals on 8/2/21.
 Signed to Jacksonville's practice squad on 9/12/22

PRO

2022 (Jaguars)

- 1/7 vs. TEN: Saw action on defense and recorded seven tackles (four solo), including one tackle for loss, and 0.5 sack
- 1/1 at HOU: Saw action on defense and posted two tackles (one solo) 12/22 at NYJ: Saw action on defense
- 12/18 vs. DAL: Saw action on defense and recorded one solo tackle 12/11 at TEN: Inactive 12/4 at DET: Saw action on defense

- 11/27 vs. BAL: Saw action on defense and recorded two tackles (one solo), including one tackle for loss
- 11/27 vs. BAL: Saw action on defense and posted one solo tackle for loss
 11/13 at K.C.: Saw action on defense and posted one solo tackle for loss
 11/6 vs. L.V.: Saw action on defense and posted two total tackles, including one tackle for loss
 10/30 vs. DEN: Saw action on defense
 10/23 vs. NYG: Started on the defensive line and recorded one tackle

- 10/16 at IND: Started at defensive end and posted one QB hit
- 10/9 vs. HOU: Saw ation on defense and special teams and recorded four tackles (two solo)

2021 (Cardinals)

- Saw action in 14 contests making 11 starts and totaling 24 tackles (10 solo), three tackles for loss, one pass defensed and one fumble recovery
- In his first game back from injury (knee), recorded two tackles (both solo), two tackles for loss and one fumble recovery @ Ten (9/12); advanced his fumble recovery to the Titans one-yard line leading to a Cardinals TD on the next drive

2020 (Cardinals)

- Named a team captain for the third consecutive season and selected as the Arizona Cardinals/Walter Payton NFL Man of the Year
- Totaled 15 tackles, three tackles for loss, 2.0 sacks, four QB hits and a pass defensed in nine games (all starts) before suffering a seasonending knee injury

2019 (Cardinals)

- After being selected as a team captain for the second consecutive season, started all 16 games for the first time in his career and totaled 47 tackles, six tackles for loss, 2.5 sacks and six QB hits
- Registered a season-high five tackles, a tackle for loss, a QB pressure and a half-sack vs. Atl (10/13)

2018 (Cardinals)

- After being selected as a team captain for the first time in his career, started all 15 games played and had a career-high 51 tackles, nine tackles for loss, 2.5 sacks, a pass defensed, a fumble recovery, six QB pressure and five QB hits
 Selected as the Cardinals Art Rooney Sportsmanship Award nominee and named the Steve Schoenfeld Media Good Guy by the local PFWA
- Set a career-high with eight tackles, including a career-high-tying six solo tackles and a tackle for loss vs. Oak (11/18)

2017 (Cardinals)

Started all 12 games in which he played and totaled 30 tackles, eight for loss, a sack, a pass defensed, nine QB pressures and five QB hits
for the NFL's sixth ranked defense

2016 (Cardinals)

- Started 14 of 15 games played and had 30 tackles, including eight for loss, while adding 13 QB pressures and two QB hits
 Made his Cardinals debut after missing 2015 season with Achilles injury and had one tackle vs. NE (9/11)
 Tackled LeSean McCoy in the end zone for a safety in the fourth quarter @ Buf (9/25); had two solo tackles with one for loss
- Posted a season-high six tackles, with one for loss @ Atl (11/27)

2015 (Falcons)

Suffered a torn left Achilles during training camp and was placed on injured reserve on 8/21.

2014 (Falcons)

• Making his return from a torn right Achilles suffered late in the 2013 season, appeared in 14 games (two starts) and had 32 tackles and two sacks... Tied for second on the team with six tackles for loss

2013 (Falcons)



- Started 15 games and had 48 total tackles (35 solo) and five sacks, while also adding six tackles for loss and two passes defensed ... had one of the best games of his career in the season opener @ NO (9/8), setting a career high with six solo tackles while taking down Drew Brees for his first sack of the season
- Registered his fifth sack of the season, a single-season career high, when he took down Colin Kaepernick on a third down play in the first half @ SF (12/23); suffered a torn right achilles later in the game that ended his season.

2012 (Falcons)

- After spending the first six weeks of the season on the reserve/non-football injury list, went on to appear in 10 regular season games (eight starts) and started both postseason contests
- Recorded 21 tackles, a pass defensed and his first career forced fumble in the regular season and added six tackles, a sack and a pass defensed in postseason play
 Started at DT in the NFC Championship Game vs. SF (1/20/13) and finished with four tackles, a sack, a tackle for loss and a pass defensed;
- took down Colin Kaepernick for a nine-yard loss on third down in the first quarter, forcing a 49ers punt.

2011 (Falcons)

- Started all 15 games he played during the regular season and started the team's Wild Card matchup against the Giants ... named the Falcons Walter Payton Man of the Year
- Had 33 tackles, thrée sacks, his first career INT and his first career fumble recovery (which he returned 13 yards for his first career TD)

2010 (Falcons)

- Made an immediate impact during his rookie season, starting 15 of 16 regular season contests and the Divisional Playoff vs. Green Bay
- Totaled 40 tackles, a sack and a pass defensed
 Posted a season-high five tackles (four solo) @ Cle (10/10)
- Tied his season high with five tackles @ Car (12/12)

COLLEGE

- Three-year starter who totaled 146 tackles (83 solo), 27 tackles for loss, 11.5 sacks, 11 passes defensed, three fumble recoveries and a forced fumble
- Two-time SEC Academic Honor Roll member (2007-08)
- Named the Wildcats Most Outstanding Defensive Player as a senior in 2009 after posting a career-high 56 tackles, four sacks, 12 tackles Named the Witchest Most obtained and a forced fumble
 Totaled 36 tackles while appearing in 13 games as a junior in 2008, adding 10 tackles for loss and 4.0 sacks
 As a sophomore in 2007, was named Most Improved Defensive Player as chosen by the Wildcat coaches
 Totaled 43 tackles on the season, including four for loss and 2.5 sacks
 As a freshman in 2006, appeared in 11 games (two starts) and totaled 18 tackles on the season

- Attended Central (Louisville, KY) High School where he was a four-year letterman and three-year starter on the defensive line
 First-team (Louisville Courier-Journal) and second-team (AP) All-State selection as a senior with 91 tackles, 15 sacks, three INTs, five forced fumbles, three fumble recoveries and seven passes defensed
 Played in the Kentucky-Tennessee High School All-Star game
- Part of a Central team that went to the state playoffs all three years he was a starter
- Lettered and advanced to the state meet four consecutive years in wrestling
- Participated in baseball and track and field
- In June of 2019, was inducted into the Kentucky Pro Football Hall of Fame
- Earned a degree in Secondary Education

| | | | | CO | REY P | ETER | S' NE | L REG | ULAR | SEASO | N DEFE | NSIN | IE ST <i>i</i> | ATIS1 | ics | | | | | | | | | | | |
|--------|-----------|-----|-----|-----|-------|------|-------|-------|------|-------|--------|------|----------------|-------|-----|----|----|------|-----|-----|----|-----|-----|------|-----|----|
| | | | | | | | TAC | KLES | | | | ΙN | TERC | ΕPΤΙ | ONS | ; | | 0. F | UME | 3 | | S | П | | MI | SC |
| DATE | TEAM | GP | GS | TK | S | Α | TFL | YDS | SK | YDS | QBH | NO | YDS | LG | TD | PD | FF | FR | TD | YDS | TK | S | ۱F | F FF | ₹ S | Α |
| 2010 | Falcons | 16 | 15 | 40 | 30 | 10 | 2 | 0 | 1.0 | 4.0 | 1 | 0 | 0 | 0 | 0 | 1 | 0 | 0 | 0 | 0 | 1 | 1 (| וכ | 0 (| 0 0 | 0 |
| 2011 | Falcons | 15 | 15 | 33 | 26 | 7 | 6 | 0 | 3.0 | 29.0 | 6 | 1 | 1 | 1 | 0 | 2 | 0 | 1 | 1 | 13 | 0 | 0 (| ן (| 0 (| 0 0 | 0 |
| 2012 | Falcons | 10 | 8 | 21 | 15 | 6 | 0 | 0 | 0.0 | 0.0 | 0 | 0 | 0 | 0 | 0 | 1 | 1 | 0 | 0 | 0 | 0 | 0 (| וכ | 0 (| 0 0 | 0 |
| 2013 | Falcons | 15 | 15 | 53 | 37 | 16 | 6 | 46 | 5.0 | 41.0 | 7 | 0 | 0 | 0 | 0 | 2 | 0 | 0 | 0 | 0 | 0 | 0 (| וכ | 0 (| 0 0 | 0 |
| 2014 | Falcons | 15 | 2 | 32 | 18 | 14 | 6 | 42 | 2.0 | 14.0 | 5 | 0 | 0 | 0 | 0 | 0 | 0 | 0 | 0 | 0 | 0 | 0 (| וכ | 0 (| 0 0 | 0 |
| 2015 | Cardinals | 0 | 0 | 0 | 0 | 0 | 0 | 0 | 0.0 | 0.0 | 0 | 0 | 0 | 0 | 0 | 0 | 0 | 0 | 0 | 0 | 0 | 0 (| וכ | 0 (| 0 0 | 0 |
| 2016 | Cardinals | 15 | 14 | 30 | 23 | 7 | 8 | 7 | 0.0 | 0.0 | 2 | 0 | 0 | 0 | 0 | 0 | 0 | 0 | 0 | 0 | 0 | 0 (| ן (| 0 (| 0 0 | 0 |
| 2017 | Cardinals | 12 | 12 | 30 | 21 | 9 | 8 | 11 | 1.0 | 6.0 | 5 | 0 | 0 | 0 | 0 | 1 | 0 | 0 | 0 | 0 | 0 | 0 (| וכ | 0 (| 0 0 | 0 |
| 2018 | Cardinals | 15 | 15 | 51 | 31 | 20 | 9 | 17 | 2.5 | 11.0 | 5 | 0 | 0 | 0 | 0 | 1 | 0 | 1 | 0 | 0 | 0 | 0 (| וכ | 0 (| 0 0 | 0 |
| 2019 | Cardinals | 16 | 16 | 47 | 28 | 19 | 6 | 22 | 2.5 | 17.5 | 6 | 0 | 0 | 0 | 0 | 0 | 0 | 0 | 0 | 0 | 1 | 1 (| וכ | 0 (| 0 0 | 0 |
| 2020 | Cardinals | 9 | 9 | 15 | 10 | 5 | 3 | 20 | 2.0 | 19.0 | 4 | 0 | 0 | 0 | 0 | 1 | 0 | 0 | 0 | 0 | 0 | 0 (| וכ | 0 (| 0 0 | 0 |
| 2021 | Cardinals | 14 | 11 | 24 | 10 | 14 | 3 | 3 | 0.0 | 0.0 | 0 | 0 | 0 | 0 | 0 | 1 | 0 | 1 | 0 | 4 | 0 | 0 0 | וכ | 0 (| 0 0 | 0 |
| 2022 | Jaguars | 12 | 3 | 20 | 11 | 9 | 5 | 6 | 0.5 | 2.5 | 2 | 0 | 0 | 0 | 0 | 0 | 0 | 0 | 0 | 0 | 0 | 0 (| וכ | 0 (|) 0 | 0 |
| NFL TO | TALS | 164 | 135 | 396 | 260 | 136 | 62 | 174 | 19.5 | 144.0 | 43 | 1 | 1 | 1 | 0 | 10 | 1 | 3 | 1 | 17 | 2 | 2 (|) | 0 (| 0 0 | 0 |

| | | | | | COK | {EY | PETE | rs' nf | L PO | STSEA | SON D | HH | SIVE S | IAI | SIII | S | | | | | | | | | | | |
|--------|-----------|----|----|----|-----|-----|------|--------|------|-------|-------|----|--------|-----|------|----|----|------|-----|-----|----|---|----|----|----|-----|---|
| | | | | | | | TΑ | CKLES | 3 | | | П | NTERC | EPT | ONS | 3 | | 0. F | UMB | } | | | ST | | | MIS | C |
| DATE | TEAM | GP | GS | TK | S | Α | TFL | YDS | SK | YDS | QBH | NO | YDS | LG | TD | PD | FF | FR | TD | YDS | ΤK | S | Α | FF | FR | S | Α |
| 2010 | Falcons | 1 | 1 | 5 | 4 | 1 | 1 | 0 | 0.0 | 0.0 | 0 | 0 | 0 | 0 | 0 | 0 | 0 | 0 | 0 | 0 | 0 | 0 | 0 | 0 | 0 | 0 | 0 |
| 2011 | Falcons | 1 | 1 | 1 | 1 | 0 | 1 | 0 | 0.0 | 0.0 | 0 | 0 | 0 | 0 | 0 | 0 | 0 | 0 | 0 | 0 | 0 | 0 | 0 | 0 | 0 | 0 | 0 |
| 2012 | Falcons | 2 | 2 | 6 | 5 | 1 | 1 | 0 | 1.0 | 9.0 | 1 | 0 | 0 | 0 | 0 | 1 | 0 | 0 | 0 | 0 | 0 | 0 | 0 | 0 | 0 | 0 | 0 |
| 2021 | Cardinals | 1 | 1 | 2 | 2 | 0 | 1 | 2 | 0.0 | 0.0 | 1 | 0 | 0 | 0 | 0 | 0 | 0 | 0 | 0 | 0 | 0 | 0 | 0 | 0 | 0 | 0 | 0 |
| NFL TO | TALS | 5 | 5 | 14 | 12 | 2 | 4 | 2 | 1.0 | 9.0 | 2 | 0 | 0 | 0 | 0 | 1 | 0 | 0 | 0 | 0 | 0 | 0 | 0 | 0 | 0 | 0 | 0 |

SINGLE-GAME HIGHS: DEFENSIVE

Tackles For Loss

Interception Return Yards

Special Teams Tackles

Interceptions

Safeties

Total Tackles 8 vs. Oakland Raiders, Nov 18, 2018

7 vs. Tennessee Titans, Jan 07, 2023

...3 more at 7.

Solo Tackles 6 vs. Oakland Raiders, Nov 18, 2018

6 at New Orleans Saints, Sep 08, 2013
Sacks 2.0 at Minnesota Vikings, Oct 14, 2018
1.0 vs. Detroit Lions, Sep 27, 2020

...15 more at 1.0.

Passes Defensed 1 at Dallas Cowboys, Jan 02, 2022

1 at Dallas Cowboys, Oct 19, 2020

...8 more at 1.

Forced Fumbles 1 at Detroit Lions, Dec 22, 2012 Fumble Recoveries 1 at Tennessee Titans, Sep 12, 2021

1 vs. Chicago Bears, Sep 23, 2018

...1 more at 1.

18

5 vs. Green Bay Packers, Jan 15, 2011

4 vs. San Francisco 49ers, Jan 20, 2013

Solo Tackles 4 vs. Green Bay Packers, Jan 15, 2011 3 vs. San Francisco 49ers, Jan 20, 2013

Sacks 1.0 vs. San Francisco 49ers, Jan 20, 2013

SINGLE-GAME HIGHS - POSTSEASON: DEFENSIVE
2011 Passes Defensed 1
2013 Tackles For Loss 1

1 vs. San Francisco 49ers, Jan 20, 2013 1 at Los Angeles Rams, Jan 17, 2022

...10 more at 2.

Longest Opponent's Fumble Return 13 vs. Jacksonville Jaguars, Dec 15, 2011

1 vs. San Francisco 49ers, Jan 20, 2013

4 vs. Tampa Bay Buccaneers, Sep 18, 2014

2 vs. Tennessee Titans, Jan 07, 2023

1 vs. Carolina Panthers, Oct 16, 2011

1 vs. Carolina Panthers, Oct 16, 2011

1 at Seattle Seahawks, Dec 22, 2019

4 at Tennessee Titans, Sep 12, 2021

1 vs. Cincinnati Bengals, Oct 24, 2010

1 at Buffalo Bills, Sep 25, 2016

...2 more at 1.

2022 GAME-BY-GAME REGULAR-SEASON STATISTICS (JAGUARS)

| | | | | | | T/ | CKLE | S | | | IN | TERC | ŧΡΤ | ONS | | | 0. Fl | JMB | | | 9 | Τ | | | MIS | C | | |
|------------|---------------|------|----|---|---|-----|------|-----|-----|-----|----|------|-----|-------|-----|----|-------|-----|-----|----|----|-----|----|----|-----|---|-----|--------|
| DATE | OPPONENT | P/S | TK | S | Α | SK | YDS | TFL | YDS | QBH | NO | YDS | LG | TD | PD | FF | FR | TD | YDS | TK | S. | A I | FF | FR | S | Α | W/L | SCORE |
| 09/11 | at Commanders | | | | | | | | | | | PRAC | TIC | E SQI | JAD |) | | | | | | | | | | | L | 22-28 |
| 09/18 | Colts | | | | | | | | | | | PRAC | TIC | E SQI | JAD |) | | | | | | | | | | | W | 24-0 |
| 09/25 | at Chargers | | | | | | | | | | | PRAC | TIC | E SQI | JAD |) | | | | | | | | | | | W | 38-10 |
| 10/02 | at Eagles | | | | | | | | | | | PRAC | TIC | E SQI | JAD |) | | | | | | | | | | | L | 21-29 |
| 10/09 | Texans | | | | | | | | | | | PRAC | TIC | E SQI | JAD |) | | | | | | | | | | | L | 6-13 |
| 10/16 | at Colts | S | 0 | 0 | 0 | 0.0 | 0.0 | 0 | 0 | 1 | 0 | 0 | 0 | 0 | 0 | 0 | 0 | 0 | 0 | 0 | 0 | 0 | 0 | 0 | 0 | 0 | L | 27-34 |
| 10/23 | Giants | S | 1 | 0 | 1 | 0.0 | 0.0 | 0 | 0 | 0 | 0 | 0 | 0 | 0 | 0 | 0 | 0 | 0 | 0 | 0 | 0 | 0 | 0 | 0 | 0 | 0 | L | 17-23 |
| 10/30 | Broncos | Р | 0 | 0 | 0 | 0.0 | 0.0 | 0 | 0 | 0 | 0 | 0 | 0 | 0 | 0 | 0 | 0 | 0 | 0 | 0 | 0 | 0 | 0 | 0 | 0 | 0 | L | 17-21 |
| 11/06 | Raiders | Р | 2 | 1 | 1 | 0.0 | 0.0 | 1 | 1 | 0 | 0 | 0 | 0 | 0 | 0 | 0 | 0 | 0 | 0 | 0 | 0 | 0 | 0 | 0 | 0 | 0 | W | 27-20 |
| 11/13 | at Chiefs | Р | 1 | 1 | 0 | 0.0 | 0.0 | 1 | 3 | 0 | 0 | 0 | 0 | 0 | 0 | 0 | 0 | 0 | 0 | 0 | 0 | 0 | 0 | 0 | 0 | 0 | L | 17-27 |
| 11/27 | Ravens | Р | 2 | 1 | 1 | 0.0 | 0.0 | 1 | 0 | 0 | 0 | 0 | 0 | 0 | 0 | 0 | 0 | 0 | 0 | 0 | 0 | 0 | 0 | 0 | 0 | 0 | W | 28-27 |
| 12/04 | at Lions | Р | 0 | 0 | 0 | 0.0 | 0.0 | 0 | 0 | 0 | 0 | 0 | 0 | 0 | 0 | 0 | 0 | 0 | 0 | 0 | 0 | 0 | 0 | 0 | 0 | 0 | L | 14-40 |
| 12/11 | at Titans | | | | | | | | | | | ll. | NAC | TIVE | | | | | | | | | | | | | W | 36-22 |
| 12/18 | Cowboys | Р | 1 | 1 | 0 | 0.0 | 0.0 | 0 | 0 | 0 | 0 | 0 | 0 | 0 | 0 | 0 | 0 | 0 | 0 | 0 | 0 | 0 | 0 | 0 | 0 | 0 | W | 40-34+ |
| 12/22 | at Jets | S | 0 | 0 | 0 | 0.0 | 0.0 | 0 | 0 | 0 | 0 | 0 | 0 | 0 | 0 | 0 | 0 | 0 | 0 | 0 | 0 | 0 | 0 | 0 | 0 | 0 | W | 19-3 |
| 01/01 | at Texans | Р | 2 | 1 | 1 | 0.0 | 0.0 | 0 | 0 | 0 | 0 | 0 | 0 | 0 | 0 | 0 | 0 | 0 | 0 | 0 | 0 | 0 | 0 | 0 | 0 | 0 | W | 31-3 |
| Saturda | y Titans | Р | 7 | 4 | 3 | 0.5 | 2.5 | 2 | 2 | 1 | 0 | 0 | 0 | 0 | 0 | 0 | 0 | 0 | 0 | 0 | 0 | 0 | 0 | 0 | 0 | 0 | W | 20-16 |
| , Jan. 7 I | | | | | | | | | | | | | | | | | | | | | | | | | | | | |
| 8:15 p.m | | 44.0 | | | | | | | | | | | | | | | | | | _ | | _ | _ | | | | | |
| 2022 TO | TALS | 11-3 | 16 | 9 | 7 | 0.5 | 2.5 | 5 | 6 | 2 | 0 | 0 | 0 | 0 | 0 | 0 | 0 | 0 | 0 | 0 | 0 | 0 | 0 | 0 | 0 | 0 | 9-8 | |

^{+ -} Overtime


Total Tackles

2021 GAME-BY-GAME REGULAR-SEASON STATISTICS (CARDINALS)

| | | | | | | TΑ | CKLE | S | | | IN | ITERCI | PΤI | IONS | | | 0. FI | UMB | } | | S | T | | | MIS | C | | |
|---------|-------------|-------|----|----|----|-----|------|-----|-----|-----|----|--------------|-----|------|------|----|-------|-----|-----|----|-----|-----|----|----|-----|---|------|-------|
| DATE | OPPONENT | P/S | TK | S | Α | SK | YDS | TFL | YDS | QBH | ИО | YDS | LG | TD | PD | FF | FR | TD | YDS | ΤK | S | A F | FI | FR | S | Α | W/L | SCORE |
| 09/12 | at Titans | Р | 2 | 2 | 0 | 0.0 | 0.0 | 2 | 2 | 0 | 0 | 0 | 0 | 0 | 0 | 0 | 1 | 0 | 4 | 0 | 0 | 0 | 0 | 0 | 0 | 0 | W | 38-13 |
| 09/19 | Vikings | S | 2 | 1 | 1 | 0.0 | 0.0 | 0 | 0 | 0 | 0 | 0 | 0 | 0 | 0 | 0 | 0 | 0 | 0 | 0 | 0 | 0 | 0 | 0 | 0 | 0 | W | 34-33 |
| 09/26 | at Jaguars | Р | 2 | 1 | 1 | 0.0 | 0.0 | 0 | 0 | 0 | 0 | 0 | 0 | 0 | 0 | 0 | 0 | 0 | 0 | 0 | 0 | 0 | 0 | 0 | 0 | 0 | W | 31-19 |
| 10/03 | at Rams | Р | 0 | 0 | 0 | 0.0 | 0.0 | 0 | 0 | 0 | 0 | 0 | 0 | 0 | 0 | 0 | 0 | 0 | 0 | 0 | 0 | 0 | 0 | 0 | 0 | 0 | W | 37-20 |
| 10/10 | 49ers | S | 0 | 0 | 0 | 0.0 | 0.0 | 0 | 0 | 0 | 0 | 0 | 0 | 0 | 0 | 0 | 0 | 0 | 0 | 0 | 0 | 0 | 0 | 0 | 0 | 0 | W | 17-10 |
| 10/17 | at Browns | | | | | | | | | | R | ESERV | E/C | OVII | D-19 | 7 | | | | | | | | | | | W | 37-14 |
| 10/24 | Texans | | | | | | | | | | R | ESERV | E/C | OVII | D-19 | 7 | | | | | | | | | | | W | 31-5 |
| 10/28 | Packers | | | | | | | | | | R | ESER\ | E/C | OVII | D-19 | 7 | | | | | | | | | | | L | 21-24 |
| 11/07 | at 49ers | S | 0 | 0 | 0 | 0.0 | 0.0 | 0 | 0 | 0 | 0 | 0 | 0 | 0 | 0 | 0 | 0 | 0 | 0 | 0 | 0 | 0 | 0 | 0 | 0 | 0 | W | 31-17 |
| 11/14 | Panthers | S | 2 | 1 | 1 | 0.0 | 0.0 | 0 | 0 | 0 | 0 | 0 | 0 | 0 | 0 | 0 | 0 | 0 | 0 | 0 | 0 | 0 | 0 | 0 | 0 | 0 | L | 10-34 |
| 11/21 | at Seahawks | S | 2 | 0 | 2 | 0.0 | 0.0 | 0 | 0 | 0 | 0 | 0 | 0 | 0 | 0 | 0 | 0 | 0 | 0 | 0 | 0 | 0 | 0 | 0 | 0 | 0 | W | 23-13 |
| 12/05 | at Bears | S | 1 | 0 | 1 | 0.0 | 0.0 | 0 | 0 | 0 | 0 | 0 | 0 | 0 | 0 | 0 | 0 | 0 | 0 | 0 | 0 | 0 | 0 | 0 | 0 | 0 | W | 33-22 |
| 12/13 | Rams | S | 3 | 1 | 2 | 0.0 | 0.0 | 0 | 0 | 0 | 0 | 0 | 0 | 0 | 0 | 0 | 0 | 0 | 0 | 0 | 0 | 0 | 0 | 0 | 0 | 0 | L | 23-30 |
| 12/19 | at Lions | S | 1 | 0 | 1 | 0.0 | 0.0 | 0 | 0 | 0 | 0 | 0 | 0 | 0 | 0 | 0 | 0 | 0 | 0 | 0 | 0 | 0 | 0 | 0 | 0 | 0 | L | 12-30 |
| 12/25 | Colts | S | 3 | 1 | 2 | 0.0 | 0.0 | 0 | 0 | 0 | 0 | 0 | 0 | 0 | 0 | 0 | 0 | 0 | 0 | 0 | 0 | 0 | 0 | 0 | 0 | 0 | L | 16-22 |
| 01/02 | at Cowboys | S | 2 | 1 | 1 | 0.0 | 0.0 | 1 | 1 | 0 | 0 | 0 | 0 | 0 | 1 | 0 | 0 | 0 | 0 | 0 | 0 | 0 | 0 | 0 | 0 | 0 | W | 25-22 |
| 01/09 | Seahawks | S | 4 | 2 | 2 | 0.0 | 0.0 | 0 | 0 | 0 | 0 | 0 | 0 | 0 | 0 | 0 | 0 | 0 | 0 | 0 | 0 | 0 | 0 | 0 | 0 | 0 | L | 30-38 |
| 2021 TO | TALS | 14-11 | 24 | 10 | 14 | 0.0 | 0.0 | 3 | 3 | 0 | 0 | 0 | 0 | 0 | 1 | 0 | 1 | 0 | 4 | 0 | 0 (|) | 0 | 0 | 0 | 0 | 11-6 | |

2021 GAME-BY-GAME POSTSEASON STATISTICS (CARDINALS)

| | | | | | | T | ACKL | ES | | | IN | TERC | EPT | IONS | | | 0. F | UMB | | | Sī | | | М | SC | | |
|---------|----------|-----|----|---|---|-----|------|-----|-----|-----|----|------|-----|------|----|----|------|-----|-----|----|-----|----|----|---|----|-----|-------|
| DATE | OPPONENT | P/S | TK | S | Α | SK | YDS | TFL | YDS | QBH | NO | YDS | LG | TD | PD | FF | FR | TD | YDS | TK | S A | FF | FR | S | A | W/L | SCORE |
| 01/17 | at Rams | S | 2 | 2 | 0 | 0.0 | 0.0 | 1 | 2 | 1 | 0 | 0 | 0 | 0 | 0 | 0 | 0 | 0 | 0 | 0 | 0 0 | 0 | 0 | 0 | 0 | L | 11-34 |
| 2021 TO | TALS | 1-1 | 2 | 2 | 0 | 0.0 | 0.0 | 1 | 2 | 1 | 0 | 0 | 0 | 0 | 0 | 0 | 0 | 0 | 0 | 0 | 0 0 | 0 | 0 | 0 | 0 | 0-1 | |



KENDRIC PRYOR 14

POSITION: WIDE RECEIVER HT: 5-11 | WT: 189 | DOB: 1-6-1998 **COLLEGE: WISCONSIN** HOMETOWN: HAZEL CREST, ILL. ACQ: W (CIN)-'22 EXP: R



KEY TRANSACTIONS

- Originally singed by Cincinnati on 5/13/22
 Waived by Cincinnati on 8/30/22
- Claimed off waivers by Jacksonville on 8/31/22

PRO

2022 (Jaguars)

- 1/7 vs. TEN: Inactive
 1/1 at HOU: Inactive
 12/22 at NYJ: Inactive
 12/18 vs. DAL: Inactive
 12/11 at TEN Inactive
- 12/11 at TEN: Inactive
- 12/4 at DET: Inactive 11/27 vs. BAL: Inactive

- 11/27 VS. BAL: INACTIVE
 11/13 at K.C.: Inactive
 11/6 vs. L.V.: Inactive
 10/30 vs. DEN: Did not play
 10/23 vs. NYG: Did not play
 10/16 at IND: Did not play
 10/9 vs. HOU: Inactive

- 10/2 at PHI: Inactive
- 9/25 at LAC: Inactive
- 9/18 vs. IND: Inactive • 9/11 at WAS: Inactive

- Was on the Senior Bowl Watch List
 Played in 53 games with 37 starts at wide receiver
 Recorded 99 catches for 1,265 yards and seven touchdowns
 Rushed for 409 yards and five touchdowns on 40 rushing attempts

• Majored in Life Sciences Communication and Community and Environmental Sociology

| | | | KEND | ORIC PRYOR' | S NFL REGUL | AR SEASON | RUSHING/ | RECEIVING | STATISTICS | | | | |
|--------|---------|----|------|-------------|-------------|-----------|----------|-----------|------------|------|-------|----|----|
| | | | | | REC | EIVING | | | | RU: | SHING | | |
| DATE | TEAM | GP | GS | NO. | YDS. | AVG. | LG | TD | NO. | YDS. | AVG. | LG | TD |
| 2022 | Jaguars | 1 | 1 | 0 | 0 | 0.0 | 0 | 0 | 0 | 0 | 0.0 | 0 | 0 |
| NFL TO | TALS | 1 | 1 | 0 | 0 | 0.0 | 0 | 0 | 0 | 0 | 0.0 | 0 | 0 |

| | | | KENDR | IC PRYOR'S | NFL REGULA | R SEASON | N RETURN STA | TISTICS | | | | |
|--------|---------|------|--------|------------|------------|----------|--------------|---------|------------------|------|----|----|
| | | | KICKOF | F RETURNS | | | | | PUNT RETU | RNS | | |
| DATE | TEAM | RET. | YDS. | AVG. | LG | TD | NO. | FC | YDS. | AVG. | LG | TD |
| 2022 | Jaguars | 0 | 0 | 0.0 | 0 | 0 | 0 | 0 | 0 | 0.0 | 0 | 0 |
| NFL TO | TALS | 0 | 0 | 0.0 | 0 | 0 | 0 | 0 | 0 | 0.0 | 0 | 0 |



| | | | | REC | EIVING | | | | RU: | SHING | | | | |
|----------|---------------|-----|-----|------|--------|--------|------------|----------|------|-------|----|----|-----|--------|
| DATE | OPPONENT | P/S | NO. | YDS. | AVG. | LG | TD | NO. | YDS. | AVG. | LG | TD | W/L | SCORE |
| 09/11 | at Commanders | | | | | | INACTIV | E | | | | | L | 22-28 |
| 09/18 | Colts | | | | | | INACTIV | E | | | | | W | 24-0 |
| 09/25 | at Chargers | | | | | | INACTIV | E | | | | | W | 38-10 |
| 10/02 | at Eagles | | | | | | INACTIV | E | | | | | L | 21-29 |
| 10/09 | Texans | | | | | | INACTIV | E | | | | | L | 6-13 |
| 10/16 | at Colts | | | | | DID NO | T PLAY (NO | N-INJURY |) | | | | L | 27-34 |
| 10/23 | Giants | | | | | DID NO | T PLAY (NO | N-INJURY | ·) | | | | L | 17-23 |
| 10/30 | Broncos | | | | | DID NO | T PLAY (NO | N-INJURY |) | | | | L | 17-21 |
| 11/06 | Raiders | | | | | | INACTIV | E | | | | | W | 27-20 |
| 11/13 | at Chiefs | | | | | | INACTIV | E | | | | | L | 17-27 |
| 11/27 | Ravens | | | | | | INACTIV | E | | | | | W | 28-27 |
| 12/04 | at Lions | | | | | | INACTIV | E | | | | | L | 14-40 |
| 12/11 | at Titans | | | | | | INACTIV | E | | | | | W | 36-22 |
| 12/18 | Cowboys | | | | | | INACTIV | E | | | | | W | 40-34+ |
| 12/22 | at Jets | | | | | | INACTIV | E | | | | | W | 19-3 |
| 01/01 | at Texans | | | | | | INACTIV | E | | | | | W | 31-3 |
| Saturda | | | | | | | INACTIV | E | | | | | W | 20-16 |
| , Jan. 7 | | | | | | | | | | | | | | |
| 8:15 p.m | | | | | | | | | | | | | | |
| 2022 TO | TALS | 0-0 | 0 | 0 | 0.0 | 0 | 0 | 0 | 0 | 0.0 | 0 | 0 | 9-8 | |

^{+ -} Overtime



SHAQUILLE QUARTERMAN 50

POSITION: LINEBACKER HT: 6-0 WT: 240 DOB: 10-28-1997 COLLEGE: MIAMI (FLA.)

HOMETOWN: ORANGE PARK, FLA.

ACQ: D4-'20 EXP: 3rd YEAR







• Originally drafted by Jacksonville in the fourth round (140th overall) of the 2020 draft

2022 (Jaguars)

- 1/7 vs. TEN: Saw action on special teams and posted one special teams tackle
- 1/1 at HOU: Saw action at linebacker and on special teams and recorded three tackles (two solo)
- 12/22 at NYJ: Saw action on 14 special teams snaps
 12/18 vs. DAL: Saw action on 21 special teams snaps and recorded one special teams tackle
- 12/11 at TEN: Saw action on defense and special teams and posted one solo tackle, one forced fumble, and two special teams tackles
- 12/4 at DET: Saw action on 16 special teams snaps 11/27 vs. BAL: Saw action on 17 special teams snaps
- 11/13 at K.C.: Saw action on 17 special teams snaps and recorded one special teams tackle 11/6 vs. L.V.: Saw action on 17 special teams snaps and recorded one special teams tackle
- 10/30 vs. DEN: Saw action on 20 special teams snaps 10/23 vs. NYG: Saw action on 13 special teams snaps
- 10/16 at IND: Saw action on 17 special teams snaps and recorded one special teams tackle
- 10/9 vs. HOU: Saw action on 15 special teams snaps
- 10/2 at PHI: Saw action on 16 special teams snaps 9/25 at LAC: Saw action on 16 special teams snaps
- 9/18 vs. IND: Saw action on 16 special teams snaps
- 9/11 at WAS: Saw action on special teams

2021 (Jaguars)

- Appeared in all 17 games and posted 25 tackles from scrimmage and five special teams tackles
- 1/2 at N.E.: Saw action on defense and posted six total tackles (four solo)
- 12/26 at NYJ: Saw action on defense and special teams... Finished the game with four total tackles (two solo)
- 11/28 vs. ATL: Saw action on defense and special teams... Recorded five total tackles (three solo)
- 9/12 at HOU: Saw action on defense and special teams... Recorded two assisted tackles and one assisted special teams tackle

2020 (Jaguars)

- Saw action in 12 games during his rookie campaign, playing primarily on special teams and posting five special teams tackles... Placed on injured reserve on Nov. 7 with a knee injury... Activated from injured reserve on Dec. 5
- 9/13 vs. IND: Saw 13 snaps on special téams in NFL debut
- 10/4 at CIN: Saw action on special teams and tallied one special teams tackle

- Only player in Miami (Fla.) history to start 52 games without missing a single start
 Finished his career with 356 tackles, which ranks ninth place in Miami (Fla.) history... Totaled 46.5 tackles for loss, 13.0 sacks, 13 passes defensed, five fumble recoveries, five fumble recoveries and one INT
 Named to the All-ACC team all four seasons, including earning First-Team honors as a junior and a senior

- Attended Oakleaf (Orange Park, Fla.) High School, which is fewer than 25 miles from TIAA Bank Field
 Considers former Miami Hurricanes (and Panthers/Giants) LB Jon Beason his mentor
 Played Pop Warner football for the Orange Park Pee Wee Cyclones
 Was gathered with family in Jacksonville when he was drafted by the Jaguars

- Big fan of battle rap

| | | | SH | AQU | LLE | QUA | RTER | MAN'S | NFL | REGU | LAR SI | ASI | IN DEF | ENS | VE S | TATI | STIC | S | | | | | | | | | |
|--------|---------|----|----|-----|-----|-----|------|-------|-----|------|--------|-----|--------|-----|------|------|------|------|-----|-----|----|----|----|----|----|----|----|
| | | | | | | | TA | CKLES | 5 | | | | NTERO | EPT | ION: | 3 | | 0. F | UME | 3 | | | ST | | | MI | SC |
| DATE | TEAM | GP | GS | TK | S | Α | TFL | YDS | SK | YDS | QBH | NO | YDS | LG | TD | PD | 7 | FR | TD | YDS | TK | S | Α | FF | FR | S | Α |
| 2020 | Jaguars | 12 | 0 | 0 | 0 | 0 | 0 | 0 | 0.0 | 0.0 | 0 | 0 | 0 | 0 | 0 | 0 | 0 | 0 | 0 | 0 | 6 | 4 | 2 | 0 | 0 | 0 | 0 |
| 2021 | Jaguars | 17 | 0 | 25 | 13 | 12 | 1 | 1 | 0.0 | 0.0 | 0 | 0 | 0 | 0 | 0 | 0 | 0 | 0 | 0 | 0 | 5 | 3 | 2 | 0 | 0 | 0 | 0 |
| 2022 | Jaguars | 17 | 0 | 4 | 3 | 1 | 0 | 0 | 0.0 | 0.0 | 0 | 0 | 0 | 0 | 0 | 0 | 1 | 0 | 0 | 0 | 12 | 5 | 7 | 0 | 0 | 0 | 0 |
| NFL TO | TALS | 46 | 0 | 29 | 16 | 13 | 1 | 1 | 0.0 | 0.0 | 0 | 0 | 0 | 0 | 0 | 0 | 1 | 0 | 0 | 0 | 23 | 12 | 11 | 0 | 0 | 0 | 0 |



SINGLE-GAME HIGHS: DEFENSIVE

Total Tackles 6 at New England Patriots, Jan 02, 2022

5 vs. Atlanta Falcons, Nov 28, 2021 4 at New England Patriots, Jan 02, 2022

3 vs. Atlanta Falcons, Nov 28, 2021

Forced Fumbles 1 at Tennessee Titans, Dec 11, 2022

Tackles For Loss Special Teams Tackles 1 vs. Denver Broncos, Sep 19, 2021 2 at Tennessee Titans, Dec 11, 2022 2 vs. Denver Broncos, Oct 30, 2022

...4 more at 2.


2022 GAME-BY-GAME REGULAR-SEASON STATISTICS (JAGUARS)

| | | | | | | T/ | CKLE | S | | | IN. | TERC | EPΤ | IONS | | | 0. F | JMB | } | | | ST | | | MIS | C | | |
|-----------------------------------|---------------|------|----|---|---|-----|-------|-----|-----|-----|-----|------|-----|------|----|----|------|-----|-----|----|---|----|----|----|-----|---|-----|--------|
| DATE | OPPONENT | P/S | TK | S | Α | SK | YDS : | ΓFL | YDS | QBH | NO | YDS | LG | TD | PD | FF | FR | TD | YDS | TK | S | Α | FF | FR | S | Α | W/L | SCORE |
| 09/11 | at Commanders | Р | 0 | 0 | 0 | 0.0 | 0.0 | 0 | 0 | 0 | 0 | 0 | 0 | 0 | 0 | 0 | 0 | 0 | 0 | 0 | 0 | 0 | 0 | 0 | 0 | 0 | L | 22-28 |
| 09/18 | Colts | Р | 0 | 0 | 0 | 0.0 | 0.0 | 0 | 0 | 0 | 0 | 0 | 0 | 0 | 0 | 0 | 0 | 0 | 0 | 2 | 0 | 2 | 0 | 0 | 0 | 0 | W | 24-0 |
| 09/25 | at Chargers | Р | 0 | 0 | 0 | 0.0 | 0.0 | 0 | 0 | 0 | 0 | 0 | 0 | 0 | 0 | 0 | 0 | 0 | 0 | 0 | 0 | 0 | 0 | 0 | 0 | 0 | W | 38-10 |
| 10/02 | at Eagles | Р | 0 | 0 | 0 | 0.0 | 0.0 | 0 | 0 | 0 | 0 | 0 | 0 | 0 | 0 | 0 | 0 | 0 | 0 | 0 | 0 | 0 | 0 | 0 | 0 | 0 | L | 21-29 |
| 10/09 | Texans | Р | 0 | 0 | 0 | 0.0 | 0.0 | 0 | 0 | 0 | 0 | 0 | 0 | 0 | 0 | 0 | 0 | 0 | 0 | 1 | 1 | 0 | 0 | 0 | 0 | 0 | L | 6-13 |
| 10/16 | at Colts | Р | 0 | 0 | 0 | 0.0 | 0.0 | 0 | 0 | 0 | 0 | 0 | 0 | 0 | 0 | 0 | 0 | 0 | 0 | 1 | 1 | 0 | 0 | 0 | 0 | 0 | L | 27-34 |
| 10/23 | Giants | Р | 0 | 0 | 0 | 0.0 | 0.0 | 0 | 0 | 0 | 0 | 0 | 0 | 0 | 0 | 0 | 0 | 0 | 0 | 0 | 0 | 0 | 0 | 0 | 0 | 0 | L | 17-23 |
| 10/30 | Broncos | Р | 0 | 0 | 0 | 0.0 | 0.0 | 0 | 0 | 0 | 0 | 0 | 0 | 0 | 0 | 0 | 0 | 0 | 0 | 2 | 1 | 1 | 0 | 0 | 0 | 0 | L | 17-21 |
| 11/06 | Raiders | Р | 0 | 0 | 0 | 0.0 | 0.0 | 0 | 0 | 0 | 0 | 0 | 0 | 0 | 0 | 0 | 0 | 0 | 0 | 1 | 0 | 1 | 0 | 0 | 0 | 0 | W | 27-20 |
| 11/13 | at Chiefs | Р | 0 | 0 | 0 | 0.0 | 0.0 | 0 | 0 | 0 | 0 | 0 | 0 | 0 | 0 | 0 | 0 | 0 | 0 | 1 | 0 | 1 | 0 | 0 | 0 | 0 | L | 17-27 |
| 11/27 | Ravens | Р | 0 | 0 | 0 | 0.0 | 0.0 | 0 | 0 | 0 | 0 | 0 | 0 | 0 | 0 | 0 | 0 | 0 | 0 | 0 | 0 | 0 | 0 | 0 | 0 | 0 | W | 28-27 |
| 12/04 | at Lions | Р | 0 | 0 | 0 | 0.0 | 0.0 | 0 | 0 | 0 | 0 | 0 | 0 | 0 | 0 | 0 | 0 | 0 | 0 | 0 | 0 | 0 | 0 | 0 | 0 | 0 | L | 14-40 |
| 12/11 | at Titans | Р | 1 | 1 | 0 | 0.0 | 0.0 | 0 | 0 | 0 | 0 | 0 | 0 | 0 | 0 | 1 | 0 | 0 | 0 | 2 | 0 | 2 | 0 | 0 | 0 | 0 | W | 36-22 |
| 12/18 | Cowboys | Р | 0 | 0 | 0 | 0.0 | 0.0 | 0 | 0 | 0 | 0 | 0 | 0 | 0 | 0 | 0 | 0 | 0 | 0 | 1 | 1 | 0 | 0 | 0 | 0 | 0 | W | 40-34+ |
| 12/22 | at Jets | Р | 0 | 0 | 0 | 0.0 | 0.0 | 0 | 0 | 0 | 0 | 0 | 0 | 0 | 0 | 0 | 0 | 0 | 0 | 0 | 0 | 0 | 0 | 0 | 0 | 0 | W | 19-3 |
| 01/01 | at Texans | Р | 3 | 2 | 1 | 0.0 | 0.0 | 0 | 0 | 0 | 0 | 0 | 0 | 0 | 0 | 0 | 0 | 0 | 0 | 0 | 0 | 0 | 0 | 0 | 0 | 0 | W | 31-3 |
| Saturda , Jan. 7 I 8:15 p.m | • | Р | 0 | 0 | 0 | 0.0 | 0.0 | 0 | 0 | 0 | 0 | 0 | 0 | 0 | 0 | 0 | 0 | 0 | 0 | 1 | 1 | 0 | 0 | 0 | 0 | 0 | W | 20-16 |
| 2022 TO | | 17-0 | 4 | 3 | 1 | 0.0 | 0.0 | 0 | 0 | 0 | 0 | 0 | 0 | 0 | 0 | 1 | 0 | 0 | 0 | 12 | 5 | 7 | 0 | 0 | 0 | 0 | 9-8 | |

^{+ -} Overtime

Solo Tackles

| | | | | | | TA | CKLES | S | | | ١N | ITERCI | PΤ | ONS | | | 0. F | UMB | } | | S | T | | ì | MIS | С | | |
|---------|-------------|------|----|----|----|-----|-------|-----|-----|-----|----|--------|----|-----|----|----|------|-----|-----|----|---|------|-----|----|-----|---|------|-------|
| DATE | OPPONENT | P/S | TK | S | Α | SK | YDS | TFL | YDS | QBH | NO | YDS | LG | TD | PD | FF | FR | TD | YDS | TK | S | A FF | FI | ₹ | S | Α | W/L | SCORE |
| 09/12 | at Texans | Р | 2 | 0 | 2 | 0.0 | 0.0 | 0 | 0 | 0 | 0 | 0 | 0 | 0 | 0 | 0 | 0 | 0 | 0 | 1 | 0 | 1 (|) (| כו | 0 | 0 | L | 21-37 |
| 09/19 | Broncos | Р | 4 | 2 | 2 | 0.0 | 0.0 | 1 | 1 | 0 | 0 | 0 | 0 | 0 | 0 | 0 | 0 | 0 | 0 | 0 | 0 | 0 (|) (| כו | 0 | 0 | L | 13-23 |
| 09/26 | Cardinals | Р | 0 | 0 | 0 | 0.0 | 0.0 | 0 | 0 | 0 | 0 | 0 | 0 | 0 | 0 | 0 | 0 | 0 | 0 | 0 | 0 | 0 (|) (| וכ | 0 | 0 | L | 19-31 |
| 09/30 | at Bengals | Р | 0 | 0 | 0 | 0.0 | 0.0 | 0 | 0 | 0 | 0 | 0 | 0 | 0 | 0 | 0 | 0 | 0 | 0 | 0 | 0 | 0 (|) (| וכ | 0 | 0 | L | 21-24 |
| 10/10 | Titans | Р | 2 | 1 | 1 | 0.0 | 0.0 | 0 | 0 | 0 | 0 | 0 | 0 | 0 | 0 | 0 | 0 | 0 | 0 | 0 | 0 | 0 (|) (| כ | 0 | 0 | L | 19-37 |
| 10/17 | Dolphins | Р | 1 | 0 | 1 | 0.0 | 0.0 | 0 | 0 | 0 | 0 | 0 | 0 | 0 | 0 | 0 | 0 | 0 | 0 | 0 | 0 | 0 (|) (| וכ | 0 | 0 | W | 23-20 |
| 10/31 | at Seahawks | Р | 0 | 0 | 0 | 0.0 | 0.0 | 0 | 0 | 0 | 0 | 0 | 0 | 0 | 0 | 0 | 0 | 0 | 0 | 0 | 0 | 0 (|) (| כ | 0 | 0 | L | 7-31 |
| 11/07 | Bills | Р | 0 | 0 | 0 | 0.0 | 0.0 | 0 | 0 | 0 | 0 | 0 | 0 | 0 | 0 | 0 | 0 | 0 | 0 | 0 | 0 | 0 (|) (| וכ | 0 | 0 | W | 9-6 |
| 11/14 | at Colts | Р | 0 | 0 | 0 | 0.0 | 0.0 | 0 | 0 | 0 | 0 | 0 | 0 | 0 | 0 | 0 | 0 | 0 | 0 | 0 | 0 | 0 (|) (| וכ | 0 | 0 | L | 17-23 |
| 11/21 | 49ers | Р | 0 | 0 | 0 | 0.0 | 0.0 | 0 | 0 | 0 | 0 | 0 | 0 | 0 | 0 | 0 | 0 | 0 | 0 | 0 | 0 | 0 (|) (| כ | 0 | 0 | L | 10-30 |
| 11/28 | Falcons | Р | 5 | 3 | 2 | 0.0 | 0.0 | 0 | 0 | 0 | 0 | 0 | 0 | 0 | 0 | 0 | 0 | 0 | 0 | 2 | 2 | 0 (|) (| וכ | 0 | 0 | L | 14-21 |
| 12/05 | at Rams | Р | 1 | 1 | 0 | 0.0 | 0.0 | 0 | 0 | 0 | 0 | 0 | 0 | 0 | 0 | 0 | 0 | 0 | 0 | 0 | 0 | 0 (|) (| כ | 0 | 0 | L | 7-37 |
| 12/12 | at Titans | Р | 0 | 0 | 0 | 0.0 | 0.0 | 0 | 0 | 0 | 0 | 0 | 0 | 0 | 0 | 0 | 0 | 0 | 0 | 1 | 0 | 1 (|) (| וכ | 0 | 0 | L | 0-20 |
| 12/19 | Texans | Р | 0 | 0 | 0 | 0.0 | 0.0 | 0 | 0 | 0 | 0 | 0 | 0 | 0 | 0 | 0 | 0 | 0 | 0 | 1 | 1 | 0 (|) (| וכ | 0 | 0 | L | 16-30 |
| 12/26 | at Jets | Р | 4 | 2 | 2 | 0.0 | 0.0 | 0 | 0 | 0 | 0 | 0 | 0 | 0 | 0 | 0 | 0 | 0 | 0 | 0 | 0 | 0 (|) (| כ | 0 | 0 | L | 21-26 |
| 01/02 | at Patriots | Р | 6 | 4 | 2 | 0.0 | 0.0 | 0 | 0 | 0 | 0 | 0 | 0 | 0 | 0 | 0 | 0 | 0 | 0 | 0 | 0 | 0 (|) (| וכ | 0 | 0 | L | 10-50 |
| 01/09 | Colts | Р | 0 | 0 | 0 | 0.0 | 0.0 | 0 | 0 | 0 | 0 | 0 | 0 | 0 | 0 | 0 | 0 | 0 | 0 | 0 | 0 | 0 (|) (| כו | 0 | 0 | W | 26-11 |
| 2021 TO | TALS | 17-0 | 25 | 13 | 12 | 0.0 | 0.0 | 1 | 1 | 0 | 0 | 0 | 0 | 0 | 0 | 0 | 0 | 0 | 0 | 5 | 3 | 2 (| |) | 0 | 0 | 3-14 | |



ROY ROBERTSON-HARRIS | 95

POSITION: DEFENSIVE LINEMAN HT: 6-5 WT: 290 DOB: 7-23-1993 **COLLEGE: TEXAS-EL PASO** HOMETOWN: OAKLAND, CALIF. ACQ: UFA (CHI)-'21



@BigXander95



@bigxander95



- Orginally signed by Chicago as an undrafted free agent on 5/9/16
 Signed by Jacksonville as an unrestricted free agent on 3/17/21

PRO

2022 (Jaguars)

1/7 vs. TEN: Started at defensive end and recorded two solo tackles and 1.0 sack

EXP: 7th YEAR

- 1/1 at HOU: Started at defensive end and recorded two solo tackles (one solo) and two QB hits
 12/22 at NYJ: Started at defensive end and recorded two tackles (one solo), 1.0 sack, and one pass defensed
 12/18 vs. DAL: Started at defensive end and recorded five solo tackles
 12/11 at TEN: Started at defensive end and recorded three tackles (one solo) and one pass defensed

- 12/4 at DET: Started at defensive end and recorded one takle
- 11/27 vs. BAL: Started at defensive end and recorded one tackle
- 11/13 at K.C.: Started at defensive end and recorded two solo tackles and one QB hit 11/6 vs. L.V.: Started at defensive end and recorded two solo tackles including one tackle for loss
- 10/30 vs. DEN: Started at defensive end and recorded four tackles (three solo)
 10/23 vs. NYG: Started at defensive end and posted two solo tackles including one tackle for loss and one QB hit
 10/16 at IND: Started on the defensive line and recorded two tackles, one QB hit, and one pass defensed
- 10/9 vs. HOU: Started on the defensive line and posted one solo tackle
- 10/2 at PHI: Started on the defensive line and recorded nine tackles (three solo)... His nine total tackles set a new career high
- 9/25 at LAC: Started on the defensive line and posted one solo tackle
- 9/18 vs. IND: Started on the defensive line and recorded three solo tackles, including 1.0 sack and two tackles for loss
- 9/11 at WAS: Started on the defensive line and recorded two tackles (one solo) and one pass defensed

2021 (Jaguars)

- Played in 14 games and recorded a career-high 37 tackles and 3.0 sacks
- 19 vs. HOU: Started along the defensive line and recorded five total tackles (two solo)
- 12/12 at TEN: Started along the defensive line and posted four total tackles (three solo), including 1.0 sack and one QB hit
- 11/28 vs. ATL: Started along the defensive line and posted two tackles and 1.0 sack, marking the first time in his career he has recorded at least 1.0 sack in back-to-back games
 11/21 vs. S.F.: Started along the defensive line and totaled three tackles, including 1.0 sack and two QB hits
 9/12 at HOU: Started at defensive end and recorded five total tackles (two solo) and one QB hit in Jaguars debut :

2020 (Bears)

- Started the first four games along the defensive front 9/13 vs. DET: Recorded two QBHs in the win over the Lions
- Was placed on Injured Reserve prior to Week 10

2019 (Bears)

- Appeared in 15 games with seven starts, recording 30 tackles, 2.5 sacks, three pass defenses and three tackles for loss
 9/5 vs. GB: Posted three tackles, 1.0 sack, two tackles for loss and three quarterback hits
 9/29 vs. MIN: Had three tackles, 1.5 sacks for minus-13 yards and two quarterback hits

2018 (Bears)

- Appeared in 16 games, recording 20 tackles, 3.0 sacks, two passes defensed **9/9 at GB**: Had 1.0 sack in the opener **1/6/19 vs. PHI**: Appeared as a reserve in Wild Card playoff game

 Appeared in 13 games as a reserve, recording 12 tackles, 2.0 sacks, two tackles for loss, one pass defensed, one fumble recovery and one special teams tackle

Tallied 138 career tackles, 25 tackles for loss, 10.5 sacks and nine pass breakups in four seasons at UTEP (2012-15)

- Attended South Grand Prairie High School
 Cousin, Carl Nicks, played for the New Orleans Saints and Tampa Bay Buccaneers and was a two-time Pro Bowler
 Multidisciplinary studies major at UTEP



| | | | RO | IY RO | BER | TSON | N-HAR | RIS' N | IFL RE | GULAR | SEAS | ON D | EFENS | IVE | STA | IISII | CS | | | | | | | | | | |
|--------|---------|----|----|-------|-----|------|-------|--------|--------|-------|------|------|-------|-----|------|-------|----|------|-----|-----|----|---|----|----|----|-----|----|
| | | | | | | | TA | CKLES | S | | | 11 | NTERC | EPT | IONS | 5 | | 0. F | UMB | } | | | ST | | | MIS | SC |
| DATE | TEAM | GP | GS | TK | S | Α | TFL | YDS | SK | YDS | QBH | NO | YDS | LG | TD | PD | FF | FR | TD | YDS | TK | S | Α | FF | FR | S | Α |
| 2017 | Bears | 13 | 0 | 12 | 7 | 5 | 2 | 7 | 2.0 | 7.0 | 4 | 0 | 0 | 0 | 0 | 1 | 0 | 0 | 0 | 0 | 1 | 1 | 0 | 0 | 1 | 0 | 0 |
| 2018 | Bears | 16 | 0 | 22 | 10 | 12 | 3 | 22 | 3.0 | 25.0 | 11 | 0 | 0 | 0 | 0 | 2 | 0 | 0 | 0 | 0 | 0 | 0 | 0 | 0 | 0 | 0 | 0 |
| 2019 | Bears | 15 | 7 | 30 | 22 | 8 | 3 | 21 | 2.5 | 23.5 | 10 | 0 | 0 | 0 | 0 | 3 | 0 | 0 | 0 | 0 | 0 | 0 | 0 | 0 | 0 | 0 | 0 |
| 2020 | Bears | 8 | 6 | 10 | 7 | 3 | 1 | 5 | 0.0 | 0.0 | 5 | 0 | 0 | 0 | 0 | 0 | 0 | 0 | 0 | 0 | 0 | 0 | 0 | 0 | 0 | 0 | 0 |
| 2021 | Jaguars | 14 | 13 | 37 | 21 | 16 | 4 | 23 | 3.0 | 23.0 | 9 | 0 | 0 | 0 | 0 | 2 | 0 | 0 | 0 | 0 | 0 | 0 | 0 | 0 | 0 | 0 | 0 |
| 2022 | Jaguars | 17 | 17 | 45 | 28 | 17 | 7 | 33 | 3.0 | 21.0 | 11 | 0 | 0 | 0 | 0 | 4 | 0 | 0 | 0 | 0 | 0 | 0 | 0 | 0 | 0 | 0 | 0 |
| NFL TO | TALS | 83 | 43 | 156 | 95 | 61 | 20 | 111 | 13.5 | 99.5 | 50 | 0 | 0 | 0 | 0 | 12 | 0 | 0 | 0 | 0 | 1 | 1 | 0 | 0 | 1 | 0 | 0 |

| | | | | ROY | RO | B | RTSON | -HARR | ris' n | IFL PO | STSEA | SON | DEFEN | SIVE | STA | TISTI | CS | | | | | | | | | | |
|--------|-------|----|----|-----|----|---|-------|-------|--------|--------|-------|-----|-------|------|-----|-------|----|------|-----|-----|----|---|----|----|----|----|----|
| | | | | | | | T/ | ACKLE | S | | | | NTERO | EPT | ONS | ; | | 0. F | UME | } | | | ST | | | MI | SC |
| DATE | TEAM | GP | GS | TK | S | Α | TFL | YDS | SK | YDS | QBH | NO | YDS | LG | TD | PD | FF | FR | TD | YDS | TK | S | A | FF | FR | S | Α |
| 2018 | Bears | 1 | 0 | 0 | 0 | 0 | 0 | 0 | 0.0 | 0.0 | 0 | 0 | 0 | 0 | 0 | 0 | 0 | 0 | 0 | 0 | 0 | 0 | 0 | 0 | 0 | 0 | 0 |
| 2020 | Bears | 0 | 0 | 0 | 0 | 0 | 0 | 0 | 0.0 | 0.0 | 0 | 0 | 0 | 0 | 0 | 0 | 0 | 0 | 0 | 0 | 0 | 0 | 0 | 0 | 0 | 0 | 0 |
| NFL TO | TALS | 1 | 0 | 0 | 0 | 0 | 0 | 0 | 0.0 | 0.0 | 0 | 0 | 0 | 0 | 0 | 0 | 0 | 0 | 0 | 0 | 0 | 0 | 0 | 0 | 0 | 0 | 0 |

SINGLE-GAME HIGHS: DEFENSIVE

Tackles For Loss

Special Teams Tackles

Total Tackles 9 at Philadelphia Eagles, Oct 02, 2022

5 vs. Dallas Cowboys, Dec 18, 2022

...4 more at 5.

Solo Tackles 5 vs. Dallas Cowboys, Dec 18, 2022

4 at Tennessee Titans, Dec 12, 2021

...2 more at 4.

Sacks 1.5 vs. Minnesota Vikings, Sep 29, 2019

1.0 vs. Tennessee Titans, Jan 07, 2023

...10 more at 1.0.

Passes Defensed 1 at New York Jets, Dec 22, 2022

1 at Tennessee Titans, Dec 11, 2022

...10 more at 1.

2022 GAME-BY-GAME REGULAR-SEASON STATISTICS (JAGUARS)

| | | | | | | TΑ | CKLES | ; | | | ΙN | TERC | PΤ | ONS | 5 | | 0. F | UME | 3 | | S | Т | | ì | MIS | С | | |
|-----------------------------------|---------------|-------|----|----|----|-----|-------|-----|-----|-----|----|------|----|-----|----|----|------|-----|-----|----|---|------|------|---|-----|---|-----|--------|
| DATE | OPPONENT | P/S | TK | S | Α | SK | YDS ' | TFL | YDS | QBH | ИО | YDS | LG | TD | PD | FF | FR | TD | YDS | TK | S | A FI | F FI | R | S | Α | W/L | SCORE |
| 09/11 | at Commanders | S | 3 | 1 | 2 | 0.0 | 0.0 | 0 | 0 | 0 | 0 | 0 | 0 | 0 | 1 | 0 | 0 | 0 | 0 | 0 | 0 | 0 (| 0 | 0 | 0 | 0 | L | 22-28 |
| 09/18 | Colts | S | 3 | 3 | 0 | 1.0 | 8.0 | 2 | 12 | 2 | 0 | 0 | 0 | 0 | 0 | 0 | 0 | 0 | 0 | 0 | 0 | 0 (| 0 | 0 | 0 | 0 | W | 24-0 |
| 09/25 | at Chargers | S | 1 | 1 | 0 | 0.0 | 0.0 | 0 | 0 | 0 | 0 | 0 | 0 | 0 | 0 | 0 | 0 | 0 | 0 | 0 | 0 | 0 (| 0 | 0 | 0 | 0 | W | 38-10 |
| 10/02 | at Eagles | S | 9 | 3 | 6 | 0.0 | 0.0 | 1 | 1 | 0 | 0 | 0 | 0 | 0 | 0 | 0 | 0 | 0 | 0 | 0 | 0 | 0 (| 0 | 0 | 0 | 0 | L | 21-29 |
| 10/09 | Texans | S | 1 | 1 | 0 | 0.0 | 0.0 | 0 | 0 | 0 | 0 | 0 | 0 | 0 | 0 | 0 | 0 | 0 | 0 | 0 | 0 | 0 (| 0 | 0 | 0 | 0 | L | 6-13 |
| 10/16 | at Colts | S | 2 | 0 | 2 | 0.0 | 0.0 | 0 | 0 | 1 | 0 | 0 | 0 | 0 | 1 | 0 | 0 | 0 | 0 | 0 | 0 | 0 (| 0 | 0 | 0 | 0 | L | 27-34 |
| 10/23 | Giants | S | 2 | 2 | 0 | 0.0 | 0.0 | 1 | 4 | 1 | 0 | 0 | 0 | 0 | 0 | 0 | 0 | 0 | 0 | 0 | 0 | 0 (| 0 | 0 | 0 | 0 | L | 17-23 |
| 10/30 | Broncos | S | 4 | 3 | 1 | 0.0 | 0.0 | 0 | 0 | 0 | 0 | 0 | 0 | 0 | 0 | 0 | 0 | 0 | 0 | 0 | 0 | 0 (| 0 | 0 | 0 | 0 | L | 17-21 |
| 11/06 | Raiders | S | 2 | 2 | 0 | 0.0 | 0.0 | 1 | 3 | 0 | 0 | 0 | 0 | 0 | 0 | 0 | 0 | 0 | 0 | 0 | 0 | 0 (| 0 | 0 | 0 | 0 | W | 27-20 |
| 11/13 | at Chiefs | S | 2 | 2 | 0 | 0.0 | 0.0 | 0 | 0 | 1 | 0 | 0 | 0 | 0 | 0 | 0 | 0 | 0 | 0 | 0 | 0 | 0 (| 0 | 0 | 0 | 0 | L | 17-27 |
| 11/27 | Ravens | S | 1 | 0 | 1 | 0.0 | 0.0 | 0 | 0 | 0 | 0 | 0 | 0 | 0 | 0 | 0 | 0 | 0 | 0 | 0 | 0 | 0 (| 0 | 0 | 0 | 0 | W | 28-27 |
| 12/04 | at Lions | S | 1 | 0 | 1 | 0.0 | 0.0 | 0 | 0 | 0 | 0 | 0 | 0 | 0 | 0 | 0 | 0 | 0 | 0 | 0 | 0 | 0 (| 0 | 0 | 0 | 0 | L | 14-40 |
| 12/11 | at Titans | S | 3 | 1 | 2 | 0.0 | 0.0 | 0 | 0 | 0 | 0 | 0 | 0 | 0 | 1 | 0 | 0 | 0 | 0 | 0 | 0 | 0 (| 0 | 0 | 0 | 0 | W | 36-22 |
| 12/18 | Cowboys | S | 5 | 5 | 0 | 0.0 | 0.0 | 0 | 0 | 0 | 0 | 0 | 0 | 0 | 0 | 0 | 0 | 0 | 0 | 0 | 0 | 0 (| 0 | 0 | 0 | 0 | W | 40-34+ |
| 12/22 | at Jets | S | 2 | 1 | 1 | 1.0 | 8.0 | 1 | 8 | 2 | 0 | 0 | 0 | 0 | 1 | 0 | 0 | 0 | 0 | 0 | 0 | 0 (| 0 | 0 | 0 | 0 | W | 19-3 |
| 01/01 | at Texans | S | 2 | 1 | 1 | 0.0 | 0.0 | 0 | 0 | 2 | 0 | 0 | 0 | 0 | 0 | 0 | 0 | 0 | 0 | 0 | 0 | 0 (| 0 | 0 | 0 | 0 | W | 31-3 |
| Saturda , Jan. 7 l 8:15 p.m | | S | 2 | 2 | 0 | 1.0 | 5.0 | 1 | 5 | 2 | 0 | 0 | 0 | 0 | 0 | 0 | 0 | 0 | 0 | 0 | 0 | 0 (| 0 | 0 | 0 | 0 | W | 20-16 |
| 2022 TO | TALS | 17-17 | 45 | 28 | 17 | 3.0 | 21.0 | 7 | 33 | 11 | 0 | 0 | 0 | 0 | 4 | 0 | 0 | 0 | 0 | 0 | 0 | 0 (| 0 | 0 | 0 | 0 | 9-8 | |

+ - Overtime

2 vs. Indianapolis Colts, Sep 18, 2022

2 at Tennessee Titans, Dec 12, 2021

1 at Baltimore Ravens, Oct 15, 2017

...1 more at 2.

Special Teams Fumble Recoveries 1 vs. Atlanta Falcons, Sep 10, 2017

| | | | | | | ΤA | CKLES | 3 | | | IN | TERCE | PΤ | ONS | | | 0. Fl | JME | 3 | | S | | | Μ | ISC | | |
|---------|-------------|-------|----|----|----|-----|-------|-----|-----|-----|----|-------|-------------|-----|----|----|-------|-----|-----|----|-----|-----|----|---|-----|------|-------|
| DATE | OPPONENT | P/S | TK | S | Α | SK | YDS | TFL | YDS | QBH | NO | YDS | LG | TD | PD | FF | FR | TD | YDS | ΤK | SA | FF | FR | | S A | W/L | SCORE |
| 09/12 | at Texans | S | 5 | 2 | 3 | 0.0 | 0.0 | 0 | 0 | 1 | 0 | 0 | 0 | 0 | 0 | 0 | 0 | 0 | 0 | 0 | 0 (|) (| 0 | | 0 0 | L | 21-37 |
| 09/19 | Broncos | S | 2 | 2 | 0 | 0.0 | 0.0 | 0 | 0 | 0 | 0 | 0 | 0 | 0 | 0 | 0 | 0 | 0 | 0 | 0 | 0 (|) (| 0 | | 0 0 | L | 13-23 |
| 09/26 | Cardinals | | | | | | | | | | | INA | ACTI | IVE | | | | | | | | | | | | L | 19-31 |
| 09/30 | at Bengals | | | | | | | | | | | INA | 4CTI | IVE | | | | | | | | | | | | L | 21-24 |
| 10/10 | Titans | | | | | | | | | | | INA | ACTI | IVE | | | | | | | | | | | | L | 19-37 |
| 10/17 | Dolphins | S | 1 | 0 | 1 | 0.0 | 0.0 | 0 | 0 | 0 | 0 | 0 | 0 | 0 | 0 | 0 | 0 | 0 | 0 | 0 | 0 0 |) (| 0 | | 0 0 | W | 23-20 |
| 10/31 | at Seahawks | Р | 1 | 0 | 1 | 0.0 | 0.0 | 0 | 0 | 0 | 0 | 0 | 0 | 0 | 0 | 0 | 0 | 0 | 0 | 0 | 0 0 |) (| 0 | | 0 0 | L | 7-31 |
| 11/07 | Bills | S | 2 | 2 | 0 | 0.0 | 0.0 | 0 | 0 | 0 | 0 | 0 | 0 | 0 | 0 | 0 | 0 | 0 | 0 | 0 | 0 0 |) (| 0 | | 0 0 | W | 9-6 |
| 11/14 | at Colts | S | 2 | 2 | 0 | 0.0 | 0.0 | 0 | 0 | 0 | 0 | 0 | 0 | 0 | 1 | 0 | 0 | 0 | 0 | 0 | 0 0 |) (| 0 | | 0 0 | L | 17-23 |
| 11/21 | 49ers | S | 4 | 2 | 2 | 1.0 | 8.0 | 1 | 8 | 2 | 0 | 0 | 0 | 0 | 0 | 0 | 0 | 0 | 0 | 0 | 0 0 |) (| 0 | | 0 0 | L | 10-30 |
| 11/28 | Falcons | S | 2 | 2 | 0 | 1.0 | 7.0 | 1 | 7 | 1 | 0 | 0 | 0 | 0 | 0 | 0 | 0 | 0 | 0 | 0 | 0 0 |) (| 0 | | 0 0 | L | 14-21 |
| 12/05 | at Rams | S | 1 | 0 | 1 | 0.0 | 0.0 | 0 | 0 | 0 | 0 | 0 | 0 | 0 | 0 | 0 | 0 | 0 | 0 | 0 | 0 0 |) (| 0 | | 0 0 | L | 7-37 |
| 12/12 | at Titans | S | 5 | 4 | 1 | 1.0 | 8.0 | 2 | 8 | 2 | 0 | 0 | 0 | 0 | 0 | 0 | 0 | 0 | 0 | 0 | 0 0 |) (| 0 | | 0 0 | L | 0-20 |
| 12/19 | Texans | S | 5 | 2 | 3 | 0.0 | 0.0 | 0 | 0 | 0 | 0 | 0 | 0 | 0 | 0 | 0 | 0 | 0 | 0 | 0 | 0 (|) (| 0 | | 0 0 | L | 16-30 |
| 12/26 | at Jets | S | 4 | 1 | 3 | 0.0 | 0.0 | 0 | 0 | 0 | 0 | 0 | 0 | 0 | 1 | 0 | 0 | 0 | 0 | 0 | 0 0 |) (| 0 | | 0 0 | L | 21-26 |
| 01/02 | at Patriots | S | 3 | 2 | 1 | 0.0 | 0.0 | 0 | 0 | 0 | 0 | 0 | 0 | 0 | 0 | 0 | 0 | 0 | 0 | 0 | 0 0 |) (| 0 | | 0 0 | L | 10-50 |
| 01/09 | Colts | S | 0 | 0 | 0 | 0.0 | 0.0 | 0 | 0 | 3 | 0 | 0 | 0 | 0 | 0 | 0 | 0 | 0 | 0 | 0 | 0 0 |) (| 0 | | 0 0 | W | 26-11 |
| 2021 TO | TALS | 14-13 | 37 | 21 | 16 | 3.0 | 23.0 | 4 | 23 | 9 | 0 | 0 | 0 | 0 | 2 | 0 | 0 | 0 | 0 | 0 | 0 0 | 0 | 0 | | 0 0 | 3-14 | |



BRANDON SCHERFF | 68

POSITION: OFFENSIVE LINEMAN HT: 6-5 WT: 315 DOB: 12-26-1991 **COLLEGE: IOWA** HOMETOWN: DENISON, IOWA ACQ: UFA (WAS)-'22 EXP: 8th YEAR





KEY TRANSACTIONS

- Originally drafted by Washington in the first round (5th overall) in the 2015 draft
 Signed by Jacksonville as an unrestricted free agent on 3/16/22

PRO

2022 (Jaguars)

- Voted a captain for the 2022 season

 1/7 vs. TEN: Started at right guard and played all 49 offensive snaps

 1/1 at HOU: Started at right guard and played 44 offensive snaps

 1/2 at NYJ: Started at right guard and played 68 offensive snaps... Briefly left the game with an ankle injury

 12/18 vs. DAL: Started at right guard and played all 70 offensive snaps and one special teams snap

 12/11 at TEN: Started at right guard and played all 72 offensive snaps

 12/4 at DET: Started at right guard and played 52 offensive snaps

 11/27 vs. BAL: Started at right guard and played all 63 offensive snaps... Started his 100th career game

 11/13 at K.C.: Started at right guard and played all 64 offensive snaps

 10/30 vs. DEN: Started at right guard and played all 72 offensive snaps

 10/23 vs. NYG: Started at right guard and played 65 offensive snaps

 10/16 at IND: Started at right guard and played all 75 offensive snaps

 10/2 at PHI: Started at right guard and played all 47 offensive snaps

 9/25 at LAC: Started at right guard and played all 71 offensive snaps

 9/18 vs. IND: Started at right guard and played all 71 offensive snaps

 9/18 vs. IND: Started at right guard and played all 71 offensive snaps

- 9/11 at WAS: Started at right guard and played in all 70 offensive snaps

2021 (Washington)

- Started in 11 games and only allowed 2.0 sacks
- Finished the 2021-22 season as the fourth-highest ranked guard according to PFF... He registered a 86.3 overall grade

2020 (Washington)

- Played and started in all 13 games he appeared in
 Named first-team All-Pro becoming the first Washington player to be named first-team All-Pro since punter Matt Turk in 1996
 Ranked 98th on the NFL Top 100 Players of 2021 list

2019 (Washington)

Played and started in 11 games... Placed on injured reserve on [12/17].... Only gave up one and half sacks

2018 (Washington)

Started in all eight games in which he appeared, allowing only one sack on the season

2017 (Washington)

Started all 14 games in which he appeared, earning his second Pro Bowl selection

2016 (Washington)

- Earned first career Pro Bowl selection
- Started all 16 games at right guard, joining Chris Samuels (2000-01) and Jon Jansen (1999-2000) as the only Washington offensive linemen to open their careers by starting 16 games in each of their first two NFL seasons

2015 (Washington)

- Started all 16 regular season games and one postseason game played by the organization, earning PFWA All-Rookie honors
 Missed only one offensive snap on the year, exiting the field momentarily after losing his shoe... Became only the third rookie offensive lineman to start 16 games for Washington (Jon Jansen in 1999 and Chris Samuels in 2000)

- Played collegiately at Iowa from 2011-14, appearing in 43 games with 36 starts... In 2014, won the Outland Trophy, which is awarded annually to the nation's most outstanding interior lineman
 Started all 26 games over final two seasons at left tackle and had 36 career starts
 One of five seniors named to 2014 Leadership Group

- Played for Jaguars Offensive Line Coach Phil Rauscher in Washington from 2018-19... Rauscher was the assistant offensive line coach for Washington in 2018 and promoted to offensive line coach in 2019
 Played with Jaguars QB C.J. Beathard in college



- Attended Denison (Iowa) High School, where he was a five sport athlete, competing in football, basketball, baseball, tennis and track and field

- Has a wife, Jenni, and a 5-year old son, Easton and a daughter, Baylor
 Has two german shorthaired pointers dogs, Trigger and Rusty... Both also serve as hunting dogs
 Avid fisherman and hunter... Hunted in South Dakota in the 2021 offseason and has also went ice fishing
 Spends his offseason back home in Iowa

| | | | В | RANDON SCHERFF'S NFL REGULAR SEASON STATISTICS |
|--------|---------------|-----|-----|--|
| DATE | TEAM | GP | GS | |
| 2015 | Redskins | 16 | 16 | |
| 2016 | Redskins | 16 | 16 | |
| 2017 | Redskins | 14 | 14 | |
| 2018 | Redskins | 8 | 8 | |
| 2019 | Redskins | 11 | 11 | |
| 2020 | Football Team | 13 | 13 | |
| 2021 | Football Team | 11 | 11 | |
| 2022 | Jaguars | 17 | 17 | |
| NFL TO | TALS | 106 | 106 | |
| | | | | |

| | | | | BRANDON SCHERFF'S NFL POSTSEASON STATISTICS |
|--------|---------------|----|----|---|
| DATE | TEAM | GP | GS | |
| 2015 | Redskins | 1 | 1 | |
| 2020 | Football Team | 1 | 1 | |
| NFL TO | TALS | 2 | 2 | |

| DATE | OPPONENT | P/S | W/L | SCORE |
|----------|---------------|-------|-----|--------|
| 09/11 | at Commanders | S | L | 22-28 |
| 09/18 | Colts | S | W | 24-0 |
| 09/25 | at Chargers | S | W | 38-10 |
| 10/02 | at Eagles | S | L | 21-29 |
| 10/09 | Texans | S | L | 6-13 |
| 10/16 | at Colts | S | L | 27-34 |
| 10/23 | Giants | S | L | 17-23 |
| 10/30 | Broncos | S | L | 17-21 |
| 11/06 | Raiders | S | W | 27-20 |
| 11/13 | at Chiefs | S | L | 17-27 |
| 11/27 | Ravens | S | W | 28-27 |
| 12/04 | at Lions | S | L | 14-40 |
| 12/11 | at Titans | S | W | 36-22 |
| 12/18 | Cowboys | S | W | 40-34+ |
| 12/22 | at Jets | S | W | 19-3 |
| 01/01 | at Texans | S | W | 31-3 |
| Saturda | | S | W | 20-16 |
| , Jan. 7 | | | | |
| 8:15 p.m | | 45.45 | 0.0 | |
| 2022 TO | DIALS | 17-17 | 9-8 | |

^{+ -} Overtime

2021 GAME-BY-GAME REGULAR-SEASON STATISTICS (FOOTBALL TEAM)

| DATE | OPPONENT | P/S | | W/L | SCORE |
|---------|-------------|-------|------------------|------|-------|
| 09/12 | Chargers | S | | L | 16-20 |
| 09/16 | Giants | S | | W | 30-29 |
| 09/26 | at Bills | S | | L | 21-43 |
| 10/03 | at Falcons | S | | W | 34-30 |
| 10/10 | Saints | | ON INACTIVE LIST | L | 22-33 |
| 10/17 | Chiefs | | ON INACTIVE LIST | L | 13-31 |
| 10/24 | at Packers | | ON INACTIVE LIST | L | 10-24 |
| 10/31 | at Broncos | | ON INACTIVE LIST | L | 10-17 |
| 11/14 | Buccaneers | S | | W | 29-19 |
| 11/21 | at Panthers | S | | W | 27-21 |
| 11/29 | Seahawks | S | | W | 17-15 |
| 12/05 | at Raiders | S | | W | 17-15 |
| 12/12 | Cowboys | S | | L | 20-27 |
| 12/21 | at Eagles | | DID NOT PLAY | L | 17-27 |
| 12/26 | at Cowboys | | DID NOT PLAY | L | 14-56 |
| 01/02 | Eagles | S | | L | 16-20 |
| 01/09 | at Giants | S | | W | 22-7 |
| 2021 TO | OTALS | 11-11 | | 7-10 | |



TYLER SHATLEY 69

POSITION: OFFENSIVE LINEMAN HT: 6-3 WT: 305 DOB: 5-5-1991 **COLLEGE: CLEMSON** HOMETOWN: ICARD, N.C. ACQ: FA-'14



@tyler_shatley



@tyler.shatley



KEY TRANSACTIONS

Originally signed by Jacksonville as an undrafted rookie on 5/12/14
 Re-signed with Jacksonville on 3/29/19

EXP: 9th YEAR

PRO

2022 (Jaguars)

- 1/7 vs. TEN: Started at left guard and played all 49 offensive snaps and four special teams snaps

- 1/1 vs. TEN: Started at left guard and played all 49 offensive snaps and four special teams snaps
 1/1 at HOU: Started at left guard and played 60 offensive snaps and five special teams snaps
 12/22 at NYJ: Started at left guard and played 69 offensive snaps and six special teams snaps
 12/18 vs. DAL: Started at left guard and played all 70 offensive snaps and six special teams snaps... Surpassed DR John Henderson for sole possession of 10th place in franchise history in games played (125)
 12/11 at TEN: Started at left guard and played all 72 offensive snaps and six special teams snaps... Tied DT John Henderson for 10th all time in franchise history in games played (124)
 12/4 at DET: Started at left guard and played 32 offensive snaps and four special teams snaps
 11/27 vs. BAL: Started at left guard and played all 63 offensive snaps and four special teams snaps

- 11/27 vs. BAL: Started at left guard and played all 64 offensive snaps and four special teams snaps
 11/13 at K.C.: Started at left guard and played all 64 offensive snaps and five special teams snaps
 11/6 vs. L.V.: Started at left guard and played all 69 offensive snaps and six special teams snaps
 10/30 vs. DEN: Started at left guard and played all 72 offensive snaps and three special teams snaps... Recorded one fumble recovery
 10/23 vs. NYG: Started at left guard and played all 71 offensive snaps
 10/16 at IND: Started at left guard and played all 63 offensive snaps and three special teams snaps
 10/9 vs. HOU: Replaced Ben Bartch at right guard after Bartch left the game with a knee injury in the second quarter... Also saw action on special teams
- 10/2 at PHI: Saw action on special teams
 9/25 at LAC: Saw action on offense and special teams
- 9/18 vs. IND: Saw action on special teams
 9/11 at WAS: Saw action on the offensive line

2021 (Jaguars)

- Appeared in 17 games and made eight starts

- Appeared in 17 games and made eight starts
 1/9 vs. IND: Started at center and played all 68 offensive snaps
 11/14 at IND: Started at center and played all 66 offensive snaps
 11/7 vs. BUF: Started at center and played all 61 offensive snaps
 10/31 at SEA: Started at center and played all 76 offensive snaps
 10/17 vs. MIA: Started at center and played all 66 offensive snaps

2020 (Jaguars)

- Appeared in all 16 games, making 10 starts along the offensive line... Part of an offensive line that helped rookie RB James Robinson tally the most scrimmage yards (1,414) and the second-most rushing yards (1,070), by an undrafted rookie in NFL history
 9/20 at TEN: Saw action at center, replacing 0L Brandon Linder after he left the game with a knee injury in the third quarter, and on special teams... Helped the team rush for 165 yards

2019 (Jaguars)

· Appeared in all 16 games, primarily assisting on special teams

2018 (Jaguars)

Stepped in as the starting center after OL Brandon Linder was placed on injured reserve prior to Week 11

2017 (Jaguars)

- Part of an offensive line that helped the team lead the league in rushing for the first time in franchise history and allowed a franchise-low
- 11/5 vs. CIN: Started at center and helped the team rush for 149 yards... Part of a unit that did not allow a sack for the third time this season

2016 (Jaguars)

Made two starts at center and two at left guard while seeing action in all 16 games

2015 (Jaguars)

Saw action in 13 games, primarily on special teams

2014 (Jaguars)

Earned spot on opening day roster after joining club as a rookie free agent... Was inactive for 15 games



COLLEGE

- Began his career as a fullback for the Tigers, before moving to the defensive line in 2010 and the offensive line in the spring of 2012
 Played in 51 games with 27 starts
 Started 25 games on offense over his final two seasons and registered 60 knockdowns on 1,776 snaps
 As a senior in 2013, was a team captain and earned Third-Team All-ACC honors
 As a junior in 2013, named a Strength & Conditioning All-American by the NSCA

- Graduated with a degree in civil engineering

- Attended East Burke (Icard, N.C.) High School where he was the No. 3 rated fullback in the nation by Tom Lemming
 Did not play on the offensive line in high school
 As a fullback, had 2,000 rushing yards and 31 TDs in his junior and senior seasons
 Also served as the team's punter and averaged 40.7 yards per punt
 Full name is Christian Tyler Shatley
 He and his wife, Natalie, have two sons, Boone and Deacon, and a daughter, Sutton

- Is an avid fisherman

| | TYLER SHATLEY'S NFL REGULAR SEASON STATISTICS | | | | | | | | | | | | | |
|--------|---|-----|----|--|--|--|--|--|--|--|--|--|--|--|
| DATE | TEAM | GP | GS | | | | | | | | | | | |
| 2014 | Jaguars | 1 | 0 | | | | | | | | | | | |
| 2015 | Jaguars | 13 | 0 | | | | | | | | | | | |
| 2016 | Jaguars | 16 | 4 | | | | | | | | | | | |
| 2017 | Jaguars | 16 | 4 | | | | | | | | | | | |
| 2018 | Jaguars | 16 | 7 | | | | | | | | | | | |
| 2019 | Jaguars | 16 | 0 | | | | | | | | | | | |
| 2020 | Jaguars | 16 | 10 | | | | | | | | | | | |
| 2021 | Jaguars | 17 | 8 | | | | | | | | | | | |
| 2022 | Jaguars | 17 | 12 | | | | | | | | | | | |
| NFL TO | TALS | 128 | 45 | | | | | | | | | | | |

| | | | | TYLER SHATLEY'S NFL POSTSEASON STATISTICS |
|--------|---------|----|----|---|
| DATE | TEAM | GP | GS | |
| 2017 | Jaguars | 3 | 0 | |
| NFL TO | TALS | 3 | 0 | |

2022 GAME-BY-GAME REGULAR-SEASON STATISTICS (JAGUARS)

| DATE | OPPONENT | P/S | W/L | SCORE |
|----------|---------------|-------|-----|--------|
| 09/11 | at Commanders | Р | L | 22-28 |
| 09/18 | Colts | Р | W | 24-0 |
| 09/25 | at Chargers | Р | W | 38-10 |
| 10/02 | at Eagles | Р | L | 21-29 |
| 10/09 | Texans | Р | L | 6-13 |
| 10/16 | at Colts | S | L | 27-34 |
| 10/23 | Giants | S | L | 17-23 |
| 10/30 | Broncos | S | L | 17-21 |
| 11/06 | Raiders | S | W | 27-20 |
| 11/13 | at Chiefs | S | L | 17-27 |
| 11/27 | Ravens | S | W | 28-27 |
| 12/04 | at Lions | S | L | 14-40 |
| 12/11 | at Titans | S | W | 36-22 |
| 12/18 | Cowboys | S | W | 40-34+ |
| 12/22 | at Jets | S | W | 19-3 |
| 01/01 | at Texans | S | W | 31-3 |
| Saturda | | S | W | 20-16 |
| , Jan. 7 | | | | |
| 8:15 p.m | | 45.40 | 0.0 | |
| 2022 TO | DIALS | 17-12 | 9-8 | |

+ - Overtime

| DATE | OPPONENT | P/S | W/I | . S |
|----------|-------------|------|------|-----|
| | at Texans | Р | L | - 2 |
| | Broncos | Р | L | |
| | Cardinals | Р | L | |
| 09/30 | at Bengals | Р | L | : |
| 10/10 | Titans | Р | L | |
| | Dolphins | S | W | |
| 10/31 | at Seahawks | S | L | |
| | Bills | S | W | |
| 11/14 | at Colts | S | L | |
| 11/21 | 49ers | S | L | |
| | Falcons | Р | L | |
| | at Rams | Р | L | |
| | at Titans | S | L | |
| | Texans | Р | L | |
| 12/26 | at Jets | Р | L | : |
| | at Patriots | S | L | |
| 01/09 | Colts | S | W | |
| 2021 TOT | TALS | 17-8 | 3-1/ | |



JAWAAN TAYLOR 75

POSITION: OFFENSIVE LINEMAN HT: 6-5 WT: 330 DOB: 11-25-1997 **COLLEGE: FLORIDA** HOMETOWN: COCOA, FLA. ACQ: D2-'19



@jawaan_taylor74



@jawaan.



• Originally drafted by Jacksonville in the second round (35th overall) of the 2019 draft

EXP: 4th YEAR

2022 (Jaguars)

- 1/7 vs. TEN: Started at right tackle and played all 49 offensive snaps
- 1/1 at HOU: Started at right tackle and played 60 offensive snaps
 12/22 at NYJ: Started at right tackle and played 69 offensive snaps
- 12/18 vs. DAL: Started at right tackle and played 55 offensive snaps and two special teams snaps... Briefly left the game with a hamstring
- 12/11 at TEN: Started at right tackle and played all 72 offensive snaps and six special teams snaps
- 12/4 at DET: Started at right tackle and played all 56 offensive snaps and two special teams snaps 11/27 vs. BAL: Started at right tackle and played all 63 offensive snaps and four special teams snaps

- 11/27 vs. BAL: Started at right tackle and played all 63 offensive snaps and four special teams snaps 11/13 at K.C.: Started at right tackle and played all 64 offensive snaps and five special teams snaps 11/6 vs. L.V.: Started at right tackle and played all 69 offensive snaps and six special teams snaps 10/30 vs. DEN: Started at right tackle and played all 72 offensive snaps and three special teams snaps 10/16 at IND: Started at right tackle and played all 63 offensive snaps and three special teams snaps 10/9 vs. HOU: Started at right tackle and played all 75 offensive snaps and three special teams snaps 10/2 at PHI: Started at right tackle and played all 47 offensive snaps and three special teams snaps 9/25 at LAC: Started at right tackle and played in 75 offensive snaps and two special teams snaps 9/18 vs. IND: Started at right tackle and played all 71 offensive snaps and four special teams snaps 9/11 at WAS: Started at right tackle and played 65 offensive snaps and four special teams snaps

- 9/11 at WAS: Started at right tackle and played 65 offensive and five special teams snaps

2021 (Jaguars)

- 12/19 vs. HOU: Started at right tackle and played all 70 offensive snaps... Surpassed 3,000 consecutive snaps played
- 9/12 at HOU: Started at right tackle and appeared in all 74 offensive snaps

2020 (Jaguars)

Started all 16 games in which he appeared at right tackle... Part of an offensive line that helped rookie RB James Robinson tally the most scrimmage yards (1,414) and the second-most rushing yards (1,070) by an undrafted rookie in NFL history

2019 (Jaguars)

 Started in all 16 games, becoming the first Jaguars rookie on offense to start in all 16 games since OL Maurice Williams in 2001... Part of an offensive line that helped RB Leonard Fournette gain 1,674 yards from scrimmage... Fournette became the only Jaguars player since 2011 to post at least 1,500 scrimmage yards in a single season

COLLEGE

- Did not miss a game in his three-year career for the Gators, playing in all 37 games with 35 starts (33 at right tackle, two at left tackle)
 Was part of a Gator offensive line in 2018 that allowed 18 sacks, the 20th-fewest in the NCAA and third-fewest in the SEC, garnering Second-Team All-SEC accolades from Athlon Sports
 Declared for the NFL Draft following his junior season

- Attended Cocoa (Fla.) High School
 Member of the 2015 Florida Class 4A First Team All-State
 As a senior, helped his team to a 10-3 record and reach the Class 4A State Semifinals
 Son of Robert and Wendy Taylor
 Learned to play the drugs in church

- Learned to play the drums in church Avid fisherman and caught a 400 lb. goliath grouper while fishing in 2020

| | JAWAAN TAYLOR'S NFL REGULAR SEASON STATISTICS | | | | | | | | | | | | | |
|------|---|----|----|--|--|--|--|--|--|--|--|--|--|--|
| DATE | TEAM | GP | GS | | | | | | | | | | | |
| 2019 | Jaguars | 16 | 16 | | | | | | | | | | | |
| 2020 | Jaguars | 16 | 16 | | | | | | | | | | | |
| 2021 | Jaguars | 17 | 17 | | | | | | | | | | | |
| 2022 | Jaguars | 17 | 17 | | | | | | | | | | | |
| | NFL TOTALS 66 66 | | | | | | | | | | | | | |



| DATE | OPPONENT | P/S | W/L | SCORE |
|---------------------------------|---------------|-------|-----|--------|
| 09/11 | at Commanders | S | L | 22-28 |
| 09/18 | Colts | S | W | 24-0 |
| 09/25 | at Chargers | S | W | 38-10 |
| 10/02 | at Eagles | S | L | 21-29 |
| 10/09 | Texans | S | L | 6-13 |
| 10/16 | at Colts | S | L | 27-34 |
| 10/23 | Giants | S | L | 17-23 |
| 10/30 | Broncos | S | L | 17-21 |
| 11/06 | Raiders | S | W | 27-20 |
| 11/13 | at Chiefs | S | L | 17-27 |
| 11/27 | Ravens | S | W | 28-27 |
| 12/04 | at Lions | S | L | 14-40 |
| 12/11 | at Titans | S | W | 36-22 |
| 12/18 | Cowboys | S | W | 40-34+ |
| 12/22 | at Jets | S | W | 19-3 |
| 01/01 | at Texans | S | W | 31-3 |
| Saturda , Jan. 7 8:15 p.m | | S | W | 20-16 |
| 2022 TO | OTALS | 17-17 | 9-8 | |

+ - Overtime

| DATE | OPPONENT | P/S | W/L | SCORE |
|---------|-------------|-------|------|-------|
| 09/12 | at Texans | S | L | 21-37 |
| 09/19 | Broncos | S | L | 13-23 |
| 09/26 | Cardinals | S | L | 19-31 |
| 09/30 | at Bengals | S | L | 21-24 |
| 10/10 | Titans | S | L | 19-37 |
| 10/17 | Dolphins | S | W | 23-20 |
| 10/31 | at Seahawks | S | L | 7-31 |
| 11/07 | Bills | S | W | 9-6 |
| 11/14 | at Colts | S | L | 17-23 |
| 11/21 | 49ers | S | L | 10-30 |
| 11/28 | Falcons | S | L | 14-21 |
| 12/05 | at Rams | S | L | 7-37 |
| 12/12 | at Titans | S | L | 0-20 |
| 12/19 | Texans | S | L | 16-30 |
| 12/26 | at Jets | S | L | 21-26 |
| 01/02 | at Patriots | S | L | 10-50 |
| 01/09 | Colts | S | W | 26-11 |
| 2021 TO | DTALS | 17-17 | 3-14 | |



DANIEL THOMAS 20

POSITION: SAFETY HT: 5-10 WT: 215 DOB: 7-1-1998 **COLLEGE: AUBURN** HOMETOWN: MONTGOMERY, ALA. ACQ: D5A-'20



@gamechanger021



@daniel__dt21



• Originally drafted by Jacksonville in the fifth round (157th overall) of the 2020 draft

EXP: 3rd YEAR

2022 (Jaguars)

- 1/7 vs. TEN: Saw action on 15 special teams snaps
- 1/1 at HOU: Saw action on defense and special teams
- 12/22 at NYJ: Saw action on 14 special teams snaps 12/18 vs. DAL: Saw action on 21 special teams snaps
- 12/11 at TEN: Saw action on defense and special teams and recorded three tackles (two solo)
- 12/4 at DET: Saw action on defense and special teams
- 11/27 vs. BAL: Saw action on 17 special teams snaps
- 11/13 at K.C.: Saw action on 17 special teams snaps 11/6 vs. L.V.: Saw action on 17 special teams snaps
- 10/30 vs. DEN: Saw action on 20 special teams snaps and recorded one special teams tackle 10/23 vs. NYG: Saw action on 13 special teams snaps
- 10/16 at IND: Saw action on 17 special teams snaps and recorded one special teams tackle
- 10/9 vs. HOU: Saw action on 15 special teams snaps
- 10/2 at PHI: Saw action on 16 special teams snaps
- 9/25 at LAC: Saw action on 16 special teams snaps and recorded one special teams solo tackle
- 9/18 vs. IND: Inactive
- 9/11 at WAS: Inactive

2021 (Jaguars)

- Appeared in 16 games and posted 24 tackles
- 1/9 vs. IND: Started at safety and recorded four total tackles
- 1/2 at N.E.: Started at safety and posted eight total tackles (five solo)
- 12/26 at NYJ: Saw action on defense and special teams and recorded six total tackles (three solo)
- 9/19 vs. DEN: Saw action in 15 special teams snaps

2020 (Jaguars)

- Appeared in nine games, making one start, before being placed on the reserve/injured list on Nov. 24 with an arm injury... Season totals include 15 tackles (13 solo), three special teams tackles, two passes defensed and one INT... Also blocked a punt and returned it for a TD in Week 7 vs. LAC, becoming the first Jaguars player to score on a blocked punt since CB Mike Harris in 2012 **9/13 vs. IND:** Saw action on special teams in his NFL debut and made one special teams tackle
- 10/25 at LAC: Saw action at safety, posting one tackle, and on special teams, blocking a punt and returning it 16 yards for a third-quarter
- 11/22 vs. PIT: Made his second consecutive start, recording his first career interception off a pass from QB Ben Roethlisberger before exiting the game early with an arm injury

COLLEGE

- Played 51 games at Auburn during his four-year career, amassing 199 tackles (124 solo), 13 passes defensed, 9.0 tackles for loss, five _INTs, three forced fumbles and two fumble recoveries
- Two-year starter at safety who was also a team captain during his senior campaign in 2019

PERSONAL

- Attended Robert E. Lee (Alabama) High School, where he recorded 87 tackles, seven INTs, five tackles for loss, three punt return TDs and two INT returns for a TD
- Also played basketball, track and tennis

- Son of Regina and Stanley Thomas
 Has three brothers: Davy, Mario and Joshua
 Received the 2019 Hard-Fighting Soldier Award for his leadership in Fellowship of Christian Athletes amid adversity

| | | | | D/ | ANIE | . TH | DMAS | NFL F | REGU | LAR S | EASON | DEF | ENSIV | ST | ATIS | rics | | | | | | | | | | | |
|--------|----------------------------------|----|----|----|------|------|------|-------|------|-------|-------|-----|-------|----|------|------|----|----|----|-----|----|---|---|----|----|---|---|
| | TACKLES INTERCEPTIONS O. FUMB ST | | | | | | | | | | | | | | | MIS | SC | | | | | | | | | | |
| DATE | TEAM | GP | GS | ΤK | S | A | TFL | YDS | SK | YDS | QBH | ОИ | YDS | LG | TD | PD | FF | FR | TD | YDS | ΤK | S | Α | FF | FR | S | Α |
| 2020 | Jaguars | 10 | 2 | 15 | 13 | 2 | 0 | 0 | 0.0 | 0.0 | 0 | 1 | 53 | 53 | 0 | 2 | 0 | 0 | 0 | 0 | 3 | 3 | 0 | 0 | 0 | 0 | 0 |
| 2021 | Jaguars | 16 | 2 | 24 | 16 | 8 | 0 | 0 | 0.0 | 0.0 | 0 | 0 | 0 | 0 | 0 | 0 | 0 | 0 | 0 | 0 | 3 | 1 | 2 | 0 | 0 | 0 | 0 |
| 2022 | Jaguars | 15 | 0 | 3 | 2 | 1 | 0 | 0 | 0.0 | 0.0 | 0 | 0 | 0 | 0 | 0 | 0 | 0 | 0 | 0 | 0 | 5 | 3 | 2 | 0 | 0 | 0 | 0 |
| NFL TO | TALS | 41 | 4 | 42 | 31 | 11 | 0 | 0 | 0.0 | 0.0 | 0 | 1 | 53 | 53 | 0 | 2 | 0 | 0 | 0 | 0 | 11 | 7 | 4 | 0 | 0 | 0 | 0 |



SINGLE-GAME HIGHS: DEFENSIVE

8 at New England Patriots, Jan 02, 2022 7 at Green Bay Packers, Nov 15, 2020 **Total Tackles**

...1 more at 7.

Solo Tackles 7 at Houston Texans, Oct 11, 2020

5 at New England Patriots, Jan 02, 2022

...1 more at 5.

Passes Defensed 2 vs. Pittsburgh Steelers, Nov 22, 2020 Interceptions Special Teams Tackles

1 vs. Pittsburgh Steelers, Nov 22, 2020 Interception Return Yards 53 vs. Pittsburgh Steelers, Nov 22, 2020 2 at Cincinnati Bengals, Sep 30, 2021 1 at Kansas City Chiefs, Nov 13, 2022

...8 more at 1.

2022 GAME-BY-GAME REGULAR-SEASON STATISTICS (JAGUARS)

| | | | | | T | ACKL | ES | | | INT | TERC | PΤΙ | ONS | | | 0. F | JMB | } | | 9 | Τ | | | MIS | С | | |
|------------|---------------|------|------|-----|-----|------|-----|-----|-----|-----|------|-----|------|----|----|------|-----|-----|----|---|-----|------|----|-----|---|-----|--------|
| DATE | OPPONENT | P/S | TK : | S A | SK | YDS | TFL | YDS | QBH | NO | YDS | LG | TD | PD | FF | FR | TD | YDS | TK | S | A I | FF I | FR | S | Α | W/L | SCORE |
| 09/11 | at Commanders | | | | | | | | | | 11 | VAC | TIVE | | | | | | | | | | | | | L | 22-28 |
| 09/18 | Colts | | | | | | | | | | 11 | VAC | TIVE | | | | | | | | | | | | | W | 24-0 |
| 09/25 | at Chargers | Р | 0 | 0 0 | 0.0 | 0.0 | 0 | 0 | 0 | 0 | 0 | 0 | 0 | 0 | 0 | 0 | 0 | 0 | 1 | 1 | 0 | 0 | 0 | 0 | 0 | W | 38-10 |
| 10/02 | at Eagles | Р | 0 | 0 0 | 0.0 | 0.0 | 0 | 0 | 0 | 0 | 0 | 0 | 0 | 0 | 0 | 0 | 0 | 0 | 0 | 0 | 0 | 0 | 0 | 0 | 0 | L | 21-29 |
| 10/09 | Texans | Р | 0 | 0 0 | 0.0 | 0.0 | 0 | 0 | 0 | 0 | 0 | 0 | 0 | 0 | 0 | 0 | 0 | 0 | 1 | 0 | 1 | 0 | 0 | 0 | 0 | L | 6-13 |
| 10/16 | at Colts | Р | 0 | 0 0 | 0.0 | 0.0 | 0 | 0 | 0 | 0 | 0 | 0 | 0 | 0 | 0 | 0 | 0 | 0 | 1 | 1 | 0 | 0 | 0 | 0 | 0 | L | 27-34 |
| 10/23 | Giants | Р | 0 | 0 0 | 0.0 | 0.0 | 0 | 0 | 0 | 0 | 0 | 0 | 0 | 0 | 0 | 0 | 0 | 0 | 0 | 0 | 0 | 0 | 0 | 0 | 0 | L | 17-23 |
| 10/30 | Broncos | Р | 0 | 0 0 | 0.0 | 0.0 | 0 | 0 | 0 | 0 | 0 | 0 | 0 | 0 | 0 | 0 | 0 | 0 | 1 | 0 | 1 | 0 | 0 | 0 | 0 | L | 17-21 |
| 11/06 | Raiders | Р | 0 | 0 0 | 0.0 | 0.0 | 0 | 0 | 0 | 0 | 0 | 0 | 0 | 0 | 0 | 0 | 0 | 0 | 0 | 0 | 0 | 0 | 0 | 0 | 0 | W | 27-20 |
| 11/13 | at Chiefs | Р | 0 | 0 0 | 0.0 | 0.0 | 0 | 0 | 0 | 0 | 0 | 0 | 0 | 0 | 0 | 0 | 0 | 0 | 1 | 1 | 0 | 0 | 0 | 0 | 0 | L | 17-27 |
| 11/27 | Ravens | Р | 0 | 0 0 | 0.0 | 0.0 | 0 | 0 | 0 | 0 | 0 | 0 | 0 | 0 | 0 | 0 | 0 | 0 | 0 | 0 | 0 | 0 | 0 | 0 | 0 | W | 28-27 |
| 12/04 | at Lions | Р | 0 | 0 0 | 0.0 | 0.0 | 0 | 0 | 0 | 0 | 0 | 0 | 0 | 0 | 0 | 0 | 0 | 0 | 0 | 0 | 0 | 0 | 0 | 0 | 0 | L | 14-40 |
| 12/11 | at Titans | Р | 3 | 2 1 | 0.0 | 0.0 | 0 | 0 | 0 | 0 | 0 | 0 | 0 | 0 | 0 | 0 | 0 | 0 | 0 | 0 | 0 | 0 | 0 | 0 | 0 | W | 36-22 |
| 12/18 | Cowboys | Р | 0 | 0 0 | 0.0 | 0.0 | 0 | 0 | 0 | 0 | 0 | 0 | 0 | 0 | 0 | 0 | 0 | 0 | 0 | 0 | 0 | 0 | 0 | 0 | 0 | W | 40-34+ |
| 12/22 | at Jets | Р | 0 | 0 0 | 0.0 | 0.0 | 0 | 0 | 0 | 0 | 0 | 0 | 0 | 0 | 0 | 0 | 0 | 0 | 0 | 0 | 0 | 0 | 0 | 0 | 0 | W | 19-3 |
| 01/01 | at Texans | Р | 0 | 0 0 | 0.0 | 0.0 | 0 | 0 | 0 | 0 | 0 | 0 | 0 | 0 | 0 | 0 | 0 | 0 | 0 | 0 | 0 | 0 | 0 | 0 | 0 | W | 31-3 |
| Saturda | y Titans | Р | 0 | 0 0 | 0.0 | 0.0 | 0 | 0 | 0 | 0 | 0 | 0 | 0 | 0 | 0 | 0 | 0 | 0 | 0 | 0 | 0 | 0 | 0 | 0 | 0 | W | 20-16 |
| , Jan. 7 I | | | | | | | | | | | | | | | | | | | | | | | | | | | |
| 8:15 p.m | | 4-0 | | | | | | | | | | | | | | | _ | | | | _ | | | | | | |
| 2022 TO | | 15-0 | 3 | 2 1 | 0.0 | 0.0 | 0 | 0 | 0 | 0 | 0 | 0 | 0 | 0 | 0 | 0 | 0 | 0 | 5 | 3 | 2 | 0 | 0 | 0 | 0 | 9-8 | |

^{+ -} Overtime

| | | | | | T | ACKLE | S | | | IN | TERCE | PΤ | ONS | 1 | | 0. Fl | JMB | | | | ST | | | MIS | С | | |
|---------|-------------|------|----|----|-------|-------|-----|-----|-----|----|-------|-----|-----|----|----|-------|-----|-----|----|---|----|----|----|-----|---|------|-------|
| DATE | OPPONENT | P/S | TK | S | A SK | YDS | TFL | YDS | QBH | NO | YDS | LG | TD | PD | FF | FR | TD | YDS | TK | S | Α | FF | FR | S | Α | W/L | SCORE |
| 09/12 | at Texans | | | | | | | | | | IN | ACT | IVE | | | | | | | | | | | | | L | 21-37 |
| 09/19 | Broncos | Р | 0 | 0 | 0.0 | 0.0 | 0 | 0 | 0 | 0 | 0 | 0 | 0 | 0 | 0 | 0 | 0 | 0 | 0 | 0 | 0 | 0 | 0 | 0 | 0 | L | 13-23 |
| 09/26 | Cardinals | Р | 0 | 0 | 0.0 | 0.0 | 0 | 0 | 0 | 0 | 0 | 0 | 0 | 0 | 0 | 0 | 0 | 0 | 0 | 0 | 0 | 0 | 0 | 0 | 0 | L | 19-31 |
| 09/30 | at Bengals | Р | 0 | 0 | 0.0 | 0.0 | 0 | 0 | 0 | 0 | 0 | 0 | 0 | 0 | 0 | 0 | 0 | 0 | 2 | 0 | 2 | 0 | 0 | 0 | 0 | L | 21-24 |
| 10/10 | Titans | Р | 0 | 0 | 0.0 | 0.0 | 0 | 0 | 0 | 0 | 0 | 0 | 0 | 0 | 0 | 0 | 0 | 0 | 0 | 0 | 0 | 0 | 0 | 0 | 0 | L | 19-37 |
| 10/17 | Dolphins | Р | 0 | 0 | 0.0 | 0.0 | 0 | 0 | 0 | 0 | 0 | 0 | 0 | 0 | 0 | 0 | 0 | 0 | 0 | 0 | 0 | 0 | 0 | 0 | 0 | W | 23-20 |
| 10/31 | at Seahawks | Р | 0 | 0 | 0.0 | 0.0 | 0 | 0 | 0 | 0 | 0 | 0 | 0 | 0 | 0 | 0 | 0 | 0 | 0 | 0 | 0 | 0 | 0 | 0 | 0 | L | 7-31 |
| 11/07 | Bills | Р | 0 | 0 | 0.0 | 0.0 | 0 | 0 | 0 | 0 | 0 | 0 | 0 | 0 | 0 | 0 | 0 | 0 | 0 | 0 | 0 | 0 | 0 | 0 | 0 | W | 9-6 |
| 11/14 | at Colts | Р | 0 | 0 | 0.0 | 0.0 | 0 | 0 | 0 | 0 | 0 | 0 | 0 | 0 | 0 | 0 | 0 | 0 | 0 | 0 | 0 | 0 | 0 | 0 | 0 | L | 17-23 |
| 11/21 | 49ers | Р | 4 | 2 | 2 0.0 | 0.0 | 0 | 0 | 0 | 0 | 0 | 0 | 0 | 0 | 0 | 0 | 0 | 0 | 0 | 0 | 0 | 0 | 0 | 0 | 0 | L | 10-30 |
| 11/28 | Falcons | Р | 0 | 0 | 0.0 | 0.0 | 0 | 0 | 0 | 0 | 0 | 0 | 0 | 0 | 0 | 0 | 0 | 0 | 0 | 0 | 0 | 0 | 0 | 0 | 0 | L | 14-21 |
| 12/05 | at Rams | Р | 0 | 0 | 0.0 | 0.0 | 0 | 0 | 0 | 0 | 0 | 0 | 0 | 0 | 0 | 0 | 0 | 0 | 0 | 0 | 0 | 0 | 0 | 0 | 0 | L | 7-37 |
| 12/12 | at Titans | Р | 0 | 0 | 0.0 | 0.0 | 0 | 0 | 0 | 0 | 0 | 0 | 0 | 0 | 0 | 0 | 0 | 0 | 0 | 0 | 0 | 0 | 0 | 0 | 0 | L | 0-20 |
| 12/19 | Texans | Р | 2 | 1 | 1 0.0 | 0.0 | 0 | 0 | 0 | 0 | 0 | 0 | 0 | 0 | 0 | 0 | 0 | 0 | 1 | 1 | 0 | 0 | 0 | 0 | 0 | L | 16-30 |
| 12/26 | at Jets | Р | 6 | 4 | 2 0.0 | 0.0 | 0 | 0 | 0 | 0 | 0 | 0 | 0 | 0 | 0 | 0 | 0 | 0 | 0 | 0 | 0 | 0 | 0 | 0 | 0 | L | 21-26 |
| 01/02 | at Patriots | S | 8 | 5 | 3 0.0 | 0.0 | 0 | 0 | 0 | 0 | 0 | 0 | 0 | 0 | 0 | 0 | 0 | 0 | 0 | 0 | 0 | 0 | 0 | 0 | 0 | L | 10-50 |
| 01/09 | Colts | S | 4 | 4 | 0.0 | 0.0 | 0 | 0 | 0 | 0 | 0 | 0 | 0 | 0 | 0 | 0 | 0 | 0 | 0 | 0 | 0 | 0 | 0 | 0 | 0 | W | 26-11 |
| 2021 TO | TALS | 16-2 | 24 | 16 | 8 0.0 | 0.0 | 0 | 0 | 0 | 0 | 0 | 0 | 0 | 0 | 0 | 0 | 0 | 0 | 3 | 1 | 2 | 0 | 0 | 0 | 0 | 3-14 | |



COLE VAN LANEN 70

POSITION: OFFENSIVE LINEMAN HT: 6-5 WT: 312 DOB: 4-23-1998 **COLLEGE: WISCONSIN** HOMETOWN: GREEN BAY, WIS.

ACQ: T (G.B.)-'22 EXP: 2nd YEAR



KEY TRANSACTIONS

- Originally selected by Green Bay in the sixth round (214th overall) of the 2021 Draft
 Traded to Jacksonville on 8/23/222

PRO

2022 (Jaguars)

- 1/7 vs. TEN: Saw action on special teams
- 1/1 at HOU: Saw action on offense and special teams 12/22 at NYJ: Saw action on offense and special teams
- 12/18 vs. DAL: Saw action on special teams 12/11 at TEN: Saw action on special teams
- 12/4 at DET: Saw action at guard and on special teams
- 11/27 vs. BAL: Saw action on special teams
- 11/13 at K.C.: Saw action on special teams 11/6 vs. L.V.: Saw action on special teams
- 10/30 vs. DEN: Saw action on special teams
- 10/23 vs. NYG: Saw action at guard and on special teams 10/16 at IND: Saw action at guard and on special teams
- 10/9 vs. HOU: Saw action on special teams
- 10/2 at PHI: Inactive (hamstring)
- 9/25 at LAC: Saw action on special teams
- 9/18 vs. IND: Saw action on special teams
- 9/11 at WAS: Saw action at guard

2021 (Packers)

Spent majority of the season on the practice squad... Appeared in one game

- Played in 45 games with 19 starts at left tackle in his four seasons with the Badgers, with 18 of those starts coming over his final two seasons
- Earned first-team All-Big Ten honors as a senior in 2020.
 Helped the Badgers rank in the top 15 in the country in rushing in both 2018 (273.4 ypg, No. 6) and 2019 (233.1 ypg, No. 15) as RB Jonathan Taylor posted back-to-back 2,000-yard rushing seasons.
- Received second-team All-Big Ten recognition from the coaches and media as a junior in 2019

- Swept discus and shot put titles at 2015 Wisconsin Division 1 state meet as a junior
- Invited to 2016 U.S. Army All-American Bowl
- Earned his degree in personal finance Father, Thomas, won the Wisconsin Division 2 state titles in discus and shot put for West De Pere (Wis.) High School in 1994

| | | | | COLE VAN LANEN'S NFL REGULAR SEASON STATISTICS |
|--------|---------|----|----|--|
| DATE | TEAM | GP | GS | |
| 2021 | Packers | 1 | 0 | |
| 2022 | Jaguars | 16 | 0 | |
| NFL TO | TALS | 17 | 0 | |

| | | | | COLE VAN LANEN'S NFL POSTSEASON STATISTICS |
|--------|---------|----|----|--|
| DATE | TEAM | GP | GS | |
| 2021 | Packers | 0 | 0 | |
| NFL TO | TALS | 0 | 0 | |



| DATE | OPPONENT | P/S | | W/L | SCORE |
|---------------------------------|---------------|------|----------|-----|--------|
| 09/11 | at Commanders | Р | | L | 22-28 |
| 09/18 | Colts | Р | | W | 24-0 |
| 09/25 | at Chargers | Р | | W | 38-10 |
| 10/02 | at Eagles | | INACTIVE | L | 21-29 |
| 10/09 | Texans | Р | | L | 6-13 |
| 10/16 | at Colts | Р | | L | 27-34 |
| 10/23 | Giants | Р | | L | 17-23 |
| 10/30 | Broncos | Р | | L | 17-21 |
| 11/06 | Raiders | Р | | W | 27-20 |
| 11/13 | at Chiefs | Р | | L | 17-27 |
| 11/27 | Ravens | Р | | W | 28-27 |
| 12/04 | at Lions | Р | | L | 14-40 |
| 12/11 | at Titans | Р | | W | 36-22 |
| 12/18 | Cowboys | Р | | W | 40-34+ |
| 12/22 | at Jets | Р | | W | 19-3 |
| 01/01 | at Texans | Р | | W | 31-3 |
| Saturda , Jan. 7 8:15 p.m | ĺ | Р | | W | 20-16 |
| 2022 TO | | 16-0 | | 9-8 | |

^{+ -} Overtime

2021 GAME-BY-GAME REGULAR-SEASON STATISTICS (PACKERS)

| DATE | OPPONENT | P/S | | W/L | SCORE |
|---------|---------------|-----|---------------------------|------|--------|
| 09/12 | at Saints | | PRACTICE SQUAD | L | 3-38 |
| 09/20 | Lions | | PRACTICE SQUAD | W | 35-17 |
| 09/26 | at 49ers | | PRACTICE SQUAD | W | 30-28 |
| 10/03 | Steelers | | PRACTICE SQUAD | W | 27-17 |
| 10/10 | at Bengals | | PRACTICE SQUAD | W | 25-22+ |
| 10/17 | at Bears | | PRACTICE SQUAD | W | 24-14 |
| 10/24 | Football Team | | PRACTICE SQUAD | W | 24-10 |
| 10/28 | at Cardinals | | PRACTICE SQUAD | W | 24-21 |
| 11/07 | at Chiefs | | PRACTICE SQUAD | L | 7-13 |
| 11/14 | Seahawks | | PRACTICE SQUAD | W | 17-0 |
| 11/21 | at Vikings | | PRACTICE SQUAD | L | 31-34 |
| 11/28 | Rams | | PRACTICE SQUAD | W | 36-28 |
| 12/12 | Bears | | PRACTICE SQUAD | W | 45-30 |
| 12/19 | at Ravens | | DID NOT PLAY (NON-INJURY) | W | 31-30 |
| 12/25 | Browns | | DID NOT PLAY (NON-INJURY) | W | 24-22 |
| 01/02 | Vikings | Р | | W | 37-10 |
| 01/09 | at Lions | | PRACTICE SQUAD | L | 30-37 |
| 2021 TO | OTALS | 1-0 | | 13-4 | |

^{+ -} Overtime

2021 GAME-BY-GAME POSTSEASON STATISTICS (PACKERS)

| DATE | OPPONENT | P/S | | W/L | SCORE |
|--------|----------|-----|----------------|-----|-------|
| 01/22 | 49ers | | PRACTICE SQUAD | L | 10-13 |
| 2021 T | OTALS | 0-0 | | 0-1 | |



TRAVON WALKER 44

POSITION: OUTSIDE LINEBACKER HT: 6-5 WT: 272 DOB: 12-18-2000 **COLLEGE: GEORGIA**

HOMETOWN: THOMASTON, GA.

ACQ: D1-'22

EXP: R





KEY TRANSACTIONS

• Originally drafted by Jacksonville in the first round (first overall) in the 2022 draft

2022 (Jaguars)

- 1/7 vs. TEN: Started at outside linebacker and recorded four tackles (two solo), including one tackle for loss and one QB hit
- 1/1 at HOU: Saw action on defense and special teams and recorded one QB hit

- 12/22 at NYJ: Inactive (ankle)
 12/18 vs. DAL: Inactive (ankle)
 12/11 at TEN: Started at outside linebacker and recorded three tackles (two solo), 1.0 sack, and one forced fumble
- 12/4 at DET: Started at outside linebacker and recorded five tackles (two solo), including one tackle for loss, and one QB hit
- 11/27 vs. BAL: Started at outside linebacker and recoreded one tackle
- 11/13 at K.C.: Started at outside linebacker and recorded two tackles (one solo) and one QB hit 11/6 vs. L.V.: Started at outside linebacker and posted two solo tackles
- 10/30 vs. DEN: Started at outside linebacker and tied his season high with five tackles (one solo) and 0.5 sack 10/23 vs. NYG: Started at outside linebacker and recorded five tackles (two solo) and recorded 1.0 sack
- 10/16 at IND: Started at outside linebacker and recorded four tackles (one solo) and one QB hit
- 10/9 vs. HOU: Started at outside linebacker and posted five tackles (three solo)
- 10/2 at PHI: Started at outside linebacker and posted five tackles (three solo), including one tackle for loss 9/25 at LAC: Started at outside linebacker and posted two tackles and one pass defensed
- 9/18 vs. IND: Started at outside linebacker and recorded two solo tackles and one quarterback hit
- 9/11 at WAS: Started at outside linebacker and posted four tackles, including 1.0 sack, and one INT... Walker became the second player in franchise history (Kevin Hardy) to record at least 1.0 sack and one INT in their first career game... It's the first time a player has accomplished the feat in their NFL debut since 2018

- In 2021, Started at defensive tackle in all 15 games
- Finished with 37 total tackles, second among interior linemen and had 6.0 QB sacks, 7.5 tackles for loss, and a team-high 36 QB hurries
 Career-high seven QB pressures in CFP Championship Game vs. Alabama
 2021 Pre-season third-team All-SEC, as voted by the league's 14 head coaches, as well as by attendees at SEC Media Days
 Freshman All-SEC Team, as voted by the league's 14 head coaches

- His full name is Yury Travon Walker
 Father, Stead Walker served in the Marine Corps
- Has two older sisters, Charmine and Nakeria
- Recipient of the Bill and Susan Robbins Family Football Scholarship
- Won back to back Class 4A state championships in basketball in high school
- His favorite athlete growing up was Kobe Bryant
 City officials proclaimed Jan. 18, 2022, Travon Walker Day in Walker's hometown, Thomaston, Ga.

REGULAR SEASON COMPARISON: DEFENSIVE - LOS ANGELES CHARGERS

| | | | 1 | ACKLES | | | | | | | | | MISC | |
|-------------------|-----|-------|-----|--------|------|------|------|-----|-----|----|-----|----|------|----|
| DATE OPP | W/L | GP/GS | TOT | S0L0 | ASST | SACK | YDS. | INT | TFL | PD | QBH | TD | FF | FR |
| 9/25/22 JAX @ LAC | W | S | 2 | 0 | 2 | 0.0 | 0.0 | 0 | 0 | 1 | 0 | 0 | 0 | 0 |
| TOTALS | 1/0 | 1/1 | 2 | 0 | 2 | 0.0 | 0.0 | n | 0 | 1 | 0 | 0 | 0 | 0 |

| | | | | TR/ | AVON | W A | LKER' | 'S NFL | REG | ULAR S | SEASOI | N DEI | FENSIN | IE SI | ATIS | STICS | 3 | | | | | | | | | | |
|--------|---------|----|----|-----|------|-----|-------|--------|-----|--------|--------|-------|--------|-------|------|-------|---|------|-----|-----|----|---|----|----|----|-----|----|
| | | | | | | | TA | CKLES | 3 | | | II. | NTERC | EPT | IONS | ; | | 0. F | UME | 3 | | | ST | | | MIS | SC |
| DATE | TEAM | GP | GS | ΤK | S | Α | TFL | YDS | SK | YDS | QBH | NO | YDS | LG | TD | PD | 귀 | FR | TD | YDS | TK | S | Α | FF | FR | S | Α |
| 2022 | Jaguars | 16 | 15 | 49 | 24 | 25 | 5 | 20 | 3.5 | 23.0 | 10 | 1 | 9 | 9 | 0 | 2 | 1 | 0 | 0 | 0 | 0 | 0 | 0 | 0 | 0 | 0 | 0 |
| NFL TO | TALS | 16 | 15 | 49 | 24 | 25 | 5 | 20 | 3.5 | 23.0 | 10 | 1 | 9 | 9 | 0 | 2 | 1 | 0 | 0 | 0 | 0 | 0 | 0 | 0 | 0 | 0 | 0 |



SINGLE-GAME HIGHS: DEFENSIVE

Total Tackles 5 at Detroit Lions, Dec 04, 2022

5 vs. Denver Broncos, Oct 30, 2022

...3 more at 5.

Solo Tackles 3 vs. Houston Texans, Oct 09, 2022

3 at Philadelphia Eagles, Oct 02, 2022

...1 more at 3.

Sacks

1.0 at Tennessee Titans, Dec 11, 2022 1.0 vs. New York Giants, Oct 23, 2022

...1 more at 1.0.

Passes Defensed 1 at Los Angeles Chargers, Sep 25, 2022 1 at Washington Commanders, Sep 11, 2022

Tackles For Loss

1 vs. Tennessee Titans, Jan 07, 2023

1 at Detroit Lions, Dec 04, 2022

...3 more at 1.

Interceptions 1 at Washington Commanders, Sep 11, 2022

Interception Return Yards 9 at Washington Commanders, Sep 11, 2022

| | | | | | | TA | CKLES | | | | IN | TERC | ŧΡΤ | ONS | | | 0. FL | JME | 3 | | 9 | T | | | MIS | С | | |
|------------------------|---------------|-------|----|----|----|-----|-------|-----|-----|-----|----|------|-----|-----|----|----|-------|-----|-----|----|---|-----|----|----|-----|---|-----|--------|
| DATE | OPPONENT | P/S | TK | S | Α | SK | YDS ' | TFL | YDS | QBH | NO | YDS | LG | TD | PD | FF | FR | TD | YDS | TK | S | A F | FΙ | FR | S | Α | W/L | SCORE |
| 09/11 | at Commanders | S | 4 | 3 | 1 | 1.0 | 8.0 | 1 | 8 | 1 | 1 | 9 | 9 | 0 | 1 | 0 | 0 | 0 | 0 | 0 | 0 | 0 | 0 | 0 | 0 | 0 | L | 22-28 |
| 09/18 | Colts | S | 2 | 2 | 0 | 0.0 | 0.0 | 0 | 0 | 1 | 0 | 0 | 0 | 0 | 0 | 0 | 0 | 0 | 0 | 0 | 0 | 0 | 0 | 0 | 0 | 0 | W | 24-0 |
| 09/25 | at Chargers | S | 2 | 0 | 2 | 0.0 | 0.0 | 0 | 0 | 0 | 0 | 0 | 0 | 0 | 1 | 0 | 0 | 0 | 0 | 0 | 0 | 0 | 0 | 0 | 0 | 0 | W | 38-10 |
| 10/02 | at Eagles | S | 5 | 3 | 2 | 0.0 | 0.0 | 1 | 2 | 0 | 0 | 0 | 0 | 0 | 0 | 0 | 0 | 0 | 0 | 0 | 0 | 0 | 0 | 0 | 0 | 0 | L | 21-29 |
| 10/09 | Texans | S | 5 | 3 | 2 | 0.0 | 0.0 | 0 | 0 | 0 | 0 | 0 | 0 | 0 | 0 | 0 | 0 | 0 | 0 | 0 | 0 | 0 | 0 | 0 | 0 | 0 | L | 6-13 |
| 10/16 | at Colts | S | 4 | 1 | 3 | 0.0 | 0.0 | 0 | 0 | 1 | 0 | 0 | 0 | 0 | 0 | 0 | 0 | 0 | 0 | 0 | 0 | 0 | 0 | 0 | 0 | 0 | L | 27-34 |
| 10/23 | Giants | S | 5 | 2 | 3 | 1.0 | 2.0 | 1 | 2 | 1 | 0 | 0 | 0 | 0 | 0 | 0 | 0 | 0 | 0 | 0 | 0 | 0 | 0 | 0 | 0 | 0 | L | 17-23 |
| 10/30 | Broncos | S | 5 | 1 | 4 | 0.5 | 4.0 | 0 | 0 | 1 | 0 | 0 | 0 | 0 | 0 | 0 | 0 | 0 | 0 | 0 | 0 | 0 | 0 | 0 | 0 | 0 | L | 17-21 |
| 11/06 | Raiders | S | 2 | 2 | 0 | 0.0 | 0.0 | 0 | 0 | 0 | 0 | 0 | 0 | 0 | 0 | 0 | 0 | 0 | 0 | 0 | 0 | 0 | 0 | 0 | 0 | 0 | W | 27-20 |
| 11/13 | at Chiefs | S | 2 | 1 | 1 | 0.0 | 0.0 | 0 | 0 | 1 | 0 | 0 | 0 | 0 | 0 | 0 | 0 | 0 | 0 | 0 | 0 | 0 | 0 | 0 | 0 | 0 | L | 17-27 |
| 11/27 | Ravens | S | 1 | 0 | 1 | 0.0 | 0.0 | 0 | 0 | 0 | 0 | 0 | 0 | 0 | 0 | 0 | 0 | 0 | 0 | 0 | 0 | 0 | 0 | 0 | 0 | 0 | W | 28-27 |
| 12/04 | at Lions | S | 5 | 2 | 3 | 0.0 | 0.0 | 1 | 6 | 1 | 0 | 0 | 0 | 0 | 0 | 0 | 0 | 0 | 0 | 0 | 0 | 0 | 0 | 0 | 0 | 0 | L | 14-40 |
| 12/11 | at Titans | S | 3 | 2 | 1 | 1.0 | 9.0 | 0 | 0 | 1 | 0 | 0 | 0 | 0 | 0 | 1 | 0 | 0 | 0 | 0 | 0 | 0 | 0 | 0 | 0 | 0 | W | 36-22 |
| 12/18 | Cowboys | | | | | | | | | | | IN | 4CT | IVE | | | | | | | | | | | | | W | 40-34+ |
| 12/22 | at Jets | | | | | | | | | | | IN | 4CT | IVE | | | | | | | | | | | | | W | 19-3 |
| 01/01 | at Texans | Р | 0 | 0 | 0 | 0.0 | 0.0 | 0 | 0 | 1 | 0 | 0 | 0 | 0 | 0 | 0 | 0 | 0 | 0 | 0 | 0 | 0 | 0 | 0 | 0 | 0 | W | 31-3 |
| Saturda | | S | 4 | 2 | 2 | 0.0 | 0.0 | 1 | 2 | 1 | 0 | 0 | 0 | 0 | 0 | 0 | 0 | 0 | 0 | 0 | 0 | 0 | 0 | 0 | 0 | 0 | W | 20-16 |
| , Jan. 7 8:15 p.m | | | | | | | | | | | | | | | | | | | | | | | | | | | | |
| 2022 TO | | 15-14 | 49 | 24 | 25 | 3.5 | 23.0 | 5 | 20 | 10 | 1 | 9 | 9 | 0 | 2 | 1 | 0 | 0 | 0 | 0 | 0 | 0 | 0 | 0 | 0 | 0 | 9-8 | |

^{+ -} Overtime



DARIOUS WILLIAMS 31

POSITION: CORNERBACK HT: 5-9 WT: 187 DOB: 3-15-1993 **COLLEGE: ALABAMA-BIRMINGHAM** HOMETOWN: JACKSONVILLE, FLA.

ACQ: UFA (LAR)-'22 EXP: 5th YEAR





KEY TRANSACTIONS

- Originally signed as an undrafted rookie by Baltimore following the 2018 draft
 Claimed off of waivers by the Los Angeles Rams on 10/8/18
 Signed by Jacksonville as an unrestricted free agent on 3/16/22

2022 (Jaguars)

- 1/7 vs. TEN: Started at cornerback and recorded eight tackles (six solo) and one pass defensed
- 1/1 at HOU: Started at cornerback and recorded four tackles (two solo)
 12/22 at NYJ: Started at cornerback and recorded one solo tackle and two passes defensed
- 12/18 vs. DAL: Started at cornerback and recorded two tackles (one solo) and one pass defensed
- 12/11 at TEN: Started at cornerback and posted three tackles (two solo), including one tackle for loss, and one pass defensed 12/4 at DET: Startee at cornerback and recorded three tackles (two solo) and two passes defensed
- 11/27 vs. BAL: Started at cornerback and recorded three tackles (two solo)

- 11/27 vs. BAL: Started at cornerback and recorded three tackles (two solo)
 11/13 at K.C.: Started at cornerback and posted three solo tackles
 11/6 vs. L.V.: Started at cornerback and posted four tackles (three solo) and one pass defensed... Saw action on special teams
 10/30 vs. DEN: Started at cornerback and saw action on special teams... Recorded three tackles and one pass defensed
 10/23 vs. NYG: Started at cornerback and saw action on special teams... Recorded eight tackles (five solo) and three passes defensed
 10/16 at IND: Saw action on at cornerback and on special teams and recorded two tackles (one solo)
 10/9 vs. HOU: Saw action at cornerback and on special teams and recorded one pass defensed
- 10/2 at PHI: Recorded one solo tackle and one pass defensed... Saw action on special teams
- 9/25 at LAC: Started at cornerback and posted four tackles (three solo) and two passes defensed
- 9/18 vs. IND: Saw action at cornerback and played in 33 defensive snaps, assisting on one tackle, and one special teams snap
 9/11 at WAS: Saw action at cornerback and played in 53 defensive and two special teams snaps

2021 (Rams)

- Appeared in 14 games (13 starts) and posted 71 total tackles, nine passes defensed and one fumble recovery
- Won Super Bowl LVI with the Rams

2020 (Rams)

- Played in all 16 games (10 starts) and tallied 44 tackles, 14 passes defensed and four INTs (including one pick-six)
 Finished tied for third in the NFC in interceptions (four) and was ranked the fourth-best cornerback in the league by PFF... Also led the team in interceptions (four) and passes defensed (14) and registered a career-best 44 tackles

2019 (Rams)

Played in four games with three starts and recorded 11 tackles, four passes defensed and two INTs

2018 (Rams/Ravens)

Saw action in four games

- Attended Alabama Birmingham and was named First Team All-America by Pro Football Focus...First Team All-Conference USA
 Started all 13 games at the cornerback position and led Conference USA and ranked fifth in the NCAA in passes defended with 20 (1.5/game) Earned first-team All-SEC honors as a return man and as an all-purpose player in both 2016 and 2017

PERSONAL

- Son of Dexter and Renita Williams
- Has one brother, Dexter
- Majored in Communications and Nutrition
- Attended Creekside High School in Jacksvonille

| | | | | DARI | OUS \ | WILL | AMS' | NFL F | REGU | LAR S | EASON | DEF | ENSIV | E ST | ATIS | TICS | | | | | | | | | | | |
|--------|--|----|----|------|-------|------|------|-------|------|-------|-------|-----|-------|------|------|------|----|------|-----|-----|----|---|----|----|----|-----|---|
| | | | | | | | TAC | KLES | | | | 11 | ITERC | EPT | IONS | ; | | 0. F | UMB | | | | ST | | | MIS | C |
| DATE | TEAM | GP | GS | TK | S | Α | TFL | YDS | SK | YDS | QBH | NO | YDS | LG | TD | PD | FF | FR | TD | YDS | TK | S | A | FF | FR | S | Α |
| 2018 | Ravens | 3 | 0 | 0 | 0 | 0 | 0 | 0 | 0.0 | 0.0 | 0 | 0 | 0 | 0 | 0 | 0 | 0 | 0 | 0 | 0 | 0 | 0 | 0 | 0 | 0 | 0 | 0 |
| | Went from Baltimore to L.A. Rams . | | | | | | | | | | | | | | | | | | | | | | | | | | |
| 2018 | Rams | 1 | 0 | 0 | 0 | 0 | 0 | 0 | 0.0 | 0.0 | 0 | 0 | 0 | 0 | 0 | 0 | 0 | 0 | 0 | 0 | 0 | 0 | 0 | 0 | 0 | 0 | 0 |
| 2018 | TOTAL | 4 | 0 | 0 | 0 | 0 | 0 | 0 | 0.0 | 0.0 | 0 | 0 | 0 | 0 | 0 | 0 | 0 | 0 | 0 | 0 | 0 | 0 | 0 | 0 | 0 | 0 | 0 |
| 2019 | Rams | 12 | 3 | 12 | 11 | 1 | 1 | 3 | 0.0 | 0.0 | 0 | 2 | 0 | 0 | 0 | 4 | 0 | 0 | 1 | 0 | 3 | 3 | 0 | 0 | 1 | 0 | 0 |
| 2020 | Rams | 16 | 10 | 44 | 37 | 7 | 1 | 1 | 0.0 | 0.0 | 0 | 4 | 21 | 19 | 0 | 14 | 0 | 0 | 0 | 0 | 0 | 0 | 0 | 0 | 0 | 0 | 0 |
| 2021 | Rams | 14 | 13 | 71 | 60 | 11 | 3 | 4 | 0.0 | 0.0 | 0 | 0 | 0 | 0 | 0 | 9 | 0 | 1 | 0 | 0 | 0 | 0 | 0 | 0 | 0 | 0 | 0 |
| 2022 | Jaguars | 17 | 12 | 53 | 35 | 18 | 2 | 1 | 0.0 | 0.0 | 0 | 0 | 0 | 0 | 0 | 16 | 0 | 0 | 0 | 0 | 0 | 0 | 0 | 0 | 0 | 0 | 0 |
| NFL TO | TALS | 63 | 38 | 180 | 143 | 37 | 7 | 9 | 0.0 | 0.0 | 0 | 6 | 21 | 19 | 0 | 43 | 0 | 1 | 1 | 0 | 3 | 3 | 0 | 0 | 1 | 0 | 0 |



| | | | | | ARIC | OUS | WILLI | AMS' I | NFL P | OSTS | ASON | DEF | NSIV | STA | 181 | CS | | | | | | | | | | | |
|--------|------|----|----|----|------|-----|-------|--------|-------|------|------|-----|------|-------|-----|----|----|------|-----|-----|----|---|----|----|----|-----|----|
| | | | | | | | TA | CKLES | 3 | | | I | NTER | CEPTI | ONS | | | 0. F | UMB | } | | | ST | | | MIS | SC |
| DATE | TEAM | GP | GS | TK | S | A | TFL | YDS | SK | YDS | QBH | NO | YDS | LG | TD | PD | FF | FR | TD | YDS | ΤK | S | A | FF | FR | S | Α |
| 2018 | Rams | 0 | 0 | 0 | 0 | 0 | 0 | 0 | 0.0 | 0.0 | 0 | 0 | 0 | 0 | 0 | 0 | 0 | 0 | 0 | 0 | 0 | 0 | 0 | 0 | 0 | 0 | 0 |
| 2020 | Rams | 2 | 1 | 7 | 6 | 1 | 0 | 0 | 0.0 | 0.0 | 0 | 1 | 42 | 42t | 1 | 2 | 0 | 0 | 0 | 0 | 0 | 0 | 0 | 0 | 0 | 0 | 0 |
| 2021 | Rams | 4 | 4 | 24 | 13 | 11 | 1 | 2 | 0.0 | 0.0 | 0 | 0 | 0 | 0 | 0 | 3 | 0 | 0 | 0 | 0 | 0 | 0 | 0 | 0 | 0 | 0 | 0 |
| NFL TO | TALS | 6 | 5 | 31 | 19 | 12 | 1 | 2 | 0.0 | 0.0 | 0 | 1 | 42 | 42T | 1 | 5 | 0 | 0 | 0 | 0 | 0 | 0 | 0 | 0 | 0 | 0 | 0 |

SINGLE-GAME HIGHS: DEFENSIVE

Total Tackles 8 vs. Tennessee Titans, Jan 07, 2023 Interceptions 2 vs. Seattle Seahawks, Nov 15, 2020 8 vs. New York Giants, Oct 23, 2022 1 vs. New York Giants, Oct 04, 2020 Solo Tackles 7 at Green Bay Packers, Nov 28, 2021 ...3 more at 1. 7 at Indianapolis Colts, Sep 19, 2021 Interception Return Yards 19 vs. Seattle Seahawks, Nov 15, 2020 3 vs. New York Giants, Oct 23, 2022 Passes Defensed 2 vs. New York Giants, Oct 04, 2020 3 at Arizona Cardinals, Dec 13, 2021 2 at Atlanta Falcons, Oct 20, 2019 Special Teams Tackles ...1 more at 3. 1 at Cleveland Browns, Sep 22, 2019 Fumble Recoveries 1 at Baltimore Ravens, Jan 02, 2022 Special Teams Fumble Recoveries 1 at Atlanta Falcons, Oct 20, 2019

Tackles For Loss 1 at Tennessee Titans, Dec 11, 2022

1 at Washington Commanders, Sep 11, 2022

...5 more at 1.

SINGLE-GAME HIGHS - POSTSEASON: DEFENSIVE

Total Tackles8 at Cincinnati Bengals, Feb 13, 2022Tackles For Loss1 at Tampa Bay Buccaneers, Jan 23, 20227 at Tampa Bay Buccaneers, Jan 23, 2022Interceptions1 at Seattle Seahawks, Jan 09, 2021Solo Tackles5 at Tampa Bay Buccaneers, Jan 23, 2022Interception Return Yards42 at Seattle Seahawks, Jan 09, 2021

3 at Cincinnati Bengals, Feb 13, 2022 ...3 more at 3.

Passes Defensed 1 at Cincinnati Bengals, Feb 13, 2022

1 vs. San Francisco 49ers, Jan 30, 2022

...3 more at 1.

2022 GAME-BY-GAME REGULAR-SEASON STATISTICS (JAGUARS)

| | | | | | | TΑ | CKLES | S | | | ΙN | ITERCI | EPΤ | IONS | 3 | | 0. F | UME | 3 | | Sī | | | MIS | SC | | |
|----------|---------------|-------|----|----|----|-----|-------|-----|-----|-----|----|--------|-----|------|----|----|------|-----|-----|----|-----|----|----|-----|----|-----|--------|
| DATE | OPPONENT | P/S | TK | S | Α | SK | YDS | TFL | YDS | QBH | NO | YDS | LG | TD | PD | FF | FR | TD | YDS | TK | S A | FF | FR | S | Α | W/L | SCORE |
| 09/11 | at Commanders | Р | 3 | 3 | 0 | 0.0 | 0.0 | 1 | 1 | 0 | 0 | 0 | 0 | 0 | 0 | 0 | 0 | 0 | 0 | 0 | 0 0 | 0 | 0 | 0 | 0 | L | 22-28 |
| 09/18 | Colts | Р | 1 | 0 | 1 | 0.0 | 0.0 | 0 | 0 | 0 | 0 | 0 | 0 | 0 | 0 | 0 | 0 | 0 | 0 | 0 | 0 0 | 0 | 0 | 0 | 0 | W | 24-0 |
| 09/25 | at Chargers | S | 4 | 3 | 1 | 0.0 | 0.0 | 0 | 0 | 0 | 0 | 0 | 0 | 0 | 2 | 0 | 0 | 0 | 0 | 0 | 0 0 | 0 | 0 | 0 | 0 | W | 38-10 |
| 10/02 | at Eagles | Р | 1 | 1 | 0 | 0.0 | 0.0 | 0 | 0 | 0 | 0 | 0 | 0 | 0 | 1 | 0 | 0 | 0 | 0 | 0 | 0 0 | 0 | 0 | 0 | 0 | L | 21-29 |
| 10/09 | Texans | Р | 0 | 0 | 0 | 0.0 | 0.0 | 0 | 0 | 0 | 0 | 0 | 0 | 0 | 1 | 0 | 0 | 0 | 0 | 0 | 0 0 | 0 | 0 | 0 | 0 | L | 6-13 |
| 10/16 | at Colts | Р | 2 | 1 | 1 | 0.0 | 0.0 | 0 | 0 | 0 | 0 | 0 | 0 | 0 | 0 | 0 | 0 | 0 | 0 | 0 | 0 0 | 0 | 0 | 0 | 0 | L | 27-34 |
| 10/23 | Giants | S | 8 | 5 | 3 | 0.0 | 0.0 | 0 | 0 | 0 | 0 | 0 | 0 | 0 | 3 | 0 | 0 | 0 | 0 | 0 | 0 0 | 0 | 0 | 0 | 0 | L | 17-23 |
| 10/30 | Broncos | S | 3 | 0 | 3 | 0.0 | 0.0 | 0 | 0 | 0 | 0 | 0 | 0 | 0 | 1 | 0 | 0 | 0 | 0 | 0 | 0 0 | 0 | 0 | 0 | 0 | L | 17-21 |
| 11/06 | Raiders | S | 4 | 3 | 1 | 0.0 | 0.0 | 0 | 0 | 0 | 0 | 0 | 0 | 0 | 1 | 0 | 0 | 0 | 0 | 0 | 0 0 | 0 | 0 | 0 | 0 | W | 27-20 |
| 11/13 | at Chiefs | S | 3 | 3 | 0 | 0.0 | 0.0 | 0 | 0 | 0 | 0 | 0 | 0 | 0 | 0 | 0 | 0 | 0 | 0 | 0 | 0 0 | 0 | 0 | 0 | 0 | L | 17-27 |
| 11/27 | Ravens | S | 3 | 2 | 1 | 0.0 | 0.0 | 0 | 0 | 0 | 0 | 0 | 0 | 0 | 0 | 0 | 0 | 0 | 0 | 0 | 0 0 | 0 | 0 | 0 | 0 | W | 28-27 |
| 12/04 | at Lions | S | 3 | 2 | 1 | 0.0 | 0.0 | 0 | 0 | 0 | 0 | 0 | 0 | 0 | 2 | 0 | 0 | 0 | 0 | 0 | 0 0 | 0 | 0 | 0 | 0 | L | 14-40 |
| 12/11 | at Titans | S | 3 | 2 | 1 | 0.0 | 0.0 | 1 | 0 | 0 | 0 | 0 | 0 | 0 | 1 | 0 | 0 | 0 | 0 | 0 | 0 0 | 0 | 0 | 0 | 0 | W | 36-22 |
| 12/18 | Cowboys | S | 2 | 1 | 1 | 0.0 | 0.0 | 0 | 0 | 0 | 0 | 0 | 0 | 0 | 1 | 0 | 0 | 0 | 0 | 0 | 0 0 | 0 | 0 | 0 | 0 | W | 40-34+ |
| 12/22 | at Jets | S | 1 | 1 | 0 | 0.0 | 0.0 | 0 | 0 | 0 | 0 | 0 | 0 | 0 | 2 | 0 | 0 | 0 | 0 | 0 | 0 0 | 0 | 0 | 0 | 0 | W | 19-3 |
| 01/01 | at Texans | S | 4 | 2 | 2 | 0.0 | 0.0 | 0 | 0 | 0 | 0 | 0 | 0 | 0 | 0 | 0 | 0 | 0 | 0 | 0 | 0 0 | 0 | 0 | 0 | 0 | W | 31-3 |
| Saturda | y Titans | S | 8 | 6 | 2 | 0.0 | 0.0 | 0 | 0 | 0 | 0 | 0 | 0 | 0 | 1 | 0 | 0 | 0 | 0 | 0 | 0 0 | 0 | 0 | 0 | 0 | W | 20-16 |
| , Jan. 7 | | | | | | | | | | | | | | | | | | | | | | | | | | | |
| 8:15 p.m | | | | _ | _ | | | | | | | | | | | | | | | | | | | | | | |
| 2022 TO | TALS | 17-12 | 53 | 35 | 18 | 0.0 | 0.0 | 2 | 1 | 0 | 0 | 0 | 0 | 0 | 16 | 0 | 0 | 0 | 0 | 0 | 0 0 | 0 | 0 | 0 | 0 | 9-8 | |

+ - Overtime

2021 GAME-BY-GAME REGULAR-SEASON STATISTICS (RAMS)

| | | | | | | TΑ | CKLES | S | | | IN | TERC | PΤΙ | ONS | ; | (| 0. Fl | JMB | 3 | | S | T | | | MIS | C | | |
|---------|--------------|-------|----|----|----|-----|-------|-----|-----|-----|----|-------|-----|------|----|----|-------|-----|-----|----|---|-----|----|---|-----|---|------|--------|
| DATE | OPPONENT | P/S | TK | S | Α | SK | YDS | TFL | YDS | QBH | NO | YDS | LG | TD | PD | FF | FR | TD | YDS | TK | S | A F | FF | R | S | Α | W/L | SCORE |
| 09/12 | Bears | S | 7 | 5 | 2 | 0.0 | 0.0 | 0 | 0 | 0 | 0 | 0 | 0 | 0 | 1 | 0 | 0 | 0 | 0 | 0 | 0 | 0 | 0 | 0 | 0 | 0 | W | 34-14 |
| 09/19 | at Colts | S | 7 | 7 | 0 | 0.0 | 0.0 | 0 | 0 | 0 | 0 | 0 | 0 | 0 | 1 | 0 | 0 | 0 | 0 | 0 | 0 | 0 | 0 | 0 | 0 | 0 | W | 27-24 |
| 09/26 | Buccaneers | S | 6 | 5 | 1 | 0.0 | 0.0 | 0 | 0 | 0 | 0 | 0 | 0 | 0 | 0 | 0 | 0 | 0 | 0 | 0 | 0 | 0 | 0 | 0 | 0 | 0 | W | 34-24 |
| 10/03 | Cardinals | S | 5 | 4 | 1 | 0.0 | 0.0 | 0 | 0 | 0 | 0 | 0 | 0 | 0 | 0 | 0 | 0 | 0 | 0 | 0 | 0 | 0 | 0 | 0 | 0 | 0 | L | 20-37 |
| 10/07 | at Seahawks | S | 4 | 3 | 1 | 0.0 | 0.0 | 0 | 0 | 0 | 0 | 0 | 0 | 0 | 0 | 0 | 0 | 0 | 0 | 0 | 0 | 0 | 0 | 0 | 0 | 0 | W | 26-17 |
| 10/17 | at Giants | | | | | | | | | | | DID N | TO | PLA | Υ | | | | | | | | | | | | W | 38-11 |
| 10/24 | Lions | | | | | | | | | | | RESE | RVE | /NF | IN | | | | | | | | | | | | W | 28-19 |
| 10/31 | at Texans | | | | | | | | | | | NOT 0 | ΝR | OSTI | ER | | | | | | | | | | | | W | 38-22 |
| 11/07 | Titans | | | | | | | | | | | NOT 0 | ΝR | OSTI | ER | | | | | | | | | | | | L | 16-28 |
| 11/15 | at 49ers | | | | | | | | | | | NOT 0 | ΝR | 0STI | ER | | | | | | | | | | | | L | 10-31 |
| 11/28 | at Packers | S | 7 | 7 | 0 | 0.0 | 0.0 | 0 | 0 | 0 | 0 | 0 | 0 | 0 | 1 | 0 | 0 | 0 | 0 | 0 | 0 | 0 | 0 | 0 | 0 | 0 | L | 28-36 |
| 12/05 | Jaguars | S | 4 | 4 | 0 | 0.0 | 0.0 | 1 | 2 | 0 | 0 | 0 | 0 | 0 | 1 | 0 | 0 | 0 | 0 | 0 | 0 | 0 | 0 | 0 | 0 | 0 | W | 37-7 |
| 12/13 | at Cardinals | S | 6 | 6 | 0 | 0.0 | 0.0 | 1 | 2 | 0 | 0 | 0 | 0 | 0 | 3 | 0 | 0 | 0 | 0 | 0 | 0 | 0 | 0 | 0 | 0 | 0 | W | 30-23 |
| 12/21 | Seahawks | S | 4 | 3 | 1 | 0.0 | 0.0 | 0 | 0 | 0 | 0 | 0 | 0 | 0 | 0 | 0 | 0 | 0 | 0 | 0 | 0 | 0 | 0 | 0 | 0 | 0 | W | 20-10 |
| 12/26 | at Vikings | S | 4 | 3 | 1 | 0.0 | 0.0 | 1 | 0 | 0 | 0 | 0 | 0 | 0 | 1 | 0 | 0 | 0 | 0 | 0 | 0 | 0 | 0 | 0 | 0 | 0 | W | 30-23 |
| 01/02 | at Ravens | S | 6 | 4 | 2 | 0.0 | 0.0 | 0 | 0 | 0 | 0 | 0 | 0 | 0 | 1 | 0 | 1 | 0 | 0 | 0 | 0 | 0 | 0 | 0 | 0 | 0 | W | 20-19 |
| 01/09 | 49ers | S | 6 | 4 | 2 | 0.0 | 0.0 | 0 | 0 | 0 | 0 | 0 | 0 | 0 | 0 | 0 | 0 | 0 | 0 | 0 | 0 | 0 | 0 | 0 | 0 | 0 | L | 24-27+ |
| 2021 TO | TALS | 12-12 | 66 | 55 | 11 | 0.0 | 0.0 | 3 | 4 | 0 | 0 | 0 | 0 | 0 | 9 | 0 | 1 | 0 | 0 | 0 | 0 | 0 | 0 | 0 | 0 | 0 | 12-5 | |

^{+ -} Overtime

2021 GAME-BY-GAME POSTSEASON STATISTICS (RAMS)

| | | | | | | | J U | | D . O. | | | LACO | | | | | | •• | | | | | | | | | | |
|---------|---------------|-----|----|----|----|-----|------|-----|--------|-----|----|-------|-----|------|----|----|------|-----|-----|----|---|-----|------|---|-----|---|-----|-------|
| | | | | | | TΑ | CKLE | S | | | IN | ITERC | EPT | IONS | S | | 0. F | UME | 3 | | S | Τ | | | MIS | C | | |
| DATE | OPPONENT | P/S | TK | S | Α | SK | YDS | TFL | YDS | QBH | NO | YDS | LG | TD | PD | FF | FR | TD | YDS | TK | S | A I | FF F | R | S | Α | W/L | SCORE |
| 01/17 | Cardinals | S | 5 | 3 | 2 | 0.0 | 0.0 | 0 | 0 | 0 | 0 | 0 | 0 | 0 | 0 | 0 | 0 | 0 | 0 | 0 | 0 | 0 | 0 | 0 | 0 | 0 | W | 34-11 |
| 01/23 | at Buccaneers | S | 7 | 5 | 2 | 0.0 | 0.0 | 1 | 2 | 0 | 0 | 0 | 0 | 0 | 1 | 0 | 0 | 0 | 0 | 0 | 0 | 0 | 0 | 0 | 0 | 0 | W | 30-27 |
| 01/30 | 49ers | S | 4 | 2 | 2 | 0.0 | 0.0 | 0 | 0 | 0 | 0 | 0 | 0 | 0 | 1 | 0 | 0 | 0 | 0 | 0 | 0 | 0 | 0 | 0 | 0 | 0 | W | 20-17 |
| 02/13 | at Bengals | S | 8 | 3 | 5 | 0.0 | 0.0 | 0 | 0 | 0 | 0 | 0 | 0 | 0 | 1 | 0 | 0 | 0 | 0 | 0 | 0 | 0 | 0 | 0 | 0 | 0 | W | 23-20 |
| 2021 TO | TALS | 4-4 | 24 | 13 | 11 | 0.0 | 0.0 | 1 | 2 | 0 | 0 | 0 | 0 | 0 | 3 | 0 | 0 | 0 | 0 | 0 | 0 | 0 | 0 | 0 | 0 | 0 | 4-0 | |



ANDREW WINGARD | 42

POSITION: SAFETY HT: 6-0 WT: 200 DOB: 12-5-1996 **COLLEGE: WYOMING** HOMETOWN: ARVADA, COLO. ACQ: FA-'19



KEY TRANSACTIONS

Originally signed by Jacksonville as an undrafted rookie on 5/10/19

EXP: 4th YEAR

2022 (Jaguars)

- 1/7 vs. TEN: Saw action on defense and special teams and recorded one solo tackle
- 1/1 at HOU: Saw action on defense and special teams and recorded two solo tackles and one special teams tackle
- 12/22 at NYJ: Saw action on offense and special teams and recorded one solo tackle, including one tackle for loss 12/18 vs. DAL: Saw action on 21 special teams snaps and recorded one special teams tackle
- 12/11 at TEN: Started at safety and recorded seven tackles (six solo), including one tackle for loss, one QB hit, and one interception
- /4 at DET: Started at safety and recorded a season-high nine tackles (7 solo)
- 11/27 vs. BAL: Started at safety and saw action on special teams... Recorded two tackles (one solo), one forced fumble, and one special
- 11/13 at K.C.: Saw action on 17 special teams snaps and recorded one special teams tackle
 11/6 vs. L.V.: Saw action at safety and on special teams... Replaced S Rayshawn Jenkins after he left the game with a head injury... Recorded one solo tackle and one special teams tackle
- 10/30 vs. DEN: Saw action on defense and on 20 special teams snaps and recorded one special teams tackle 10/23 vs. NYG: Saw action on 13 special teams snaps and recorded one special teams tackle 10/16 at IND: Saw action on defense and special teams 10/9 vs. HOU: Saw action on 15 special teams snaps and recorded one special teams tackle 10/24 vs. HOU: Saw action on 15 special teams snaps and recorded one special teams tackle 10/24 vs. HOU: Saw action on 15 special teams snaps and recorded one special teams tackle 10/24 vs. HOU: Saw action on 15 special teams snaps and recorded one special teams tackle 10/24 vs. HOU: Saw action on 15 special teams snaps and recorded one special teams tackle 10/24 vs. HOU: Saw action on 15 special teams snaps and recorded one special teams tackle 10/24 vs. HOU: Saw action on 15 special teams snaps and recorded one special teams tackle 10/24 vs. HOU: Saw action on 15 special teams snaps and recorded one special teams tackle 10/24 vs. HOU: Saw action on 15 special teams snaps and recorded one special teams tackle 10/24 vs. HOU: Saw action on 15 special teams snaps and recorded one special teams tackle 10/24 vs. HOU: Saw action on 15 special teams snaps and recorded one special teams tackle 10/24 vs. HOU: Saw action on 15 special teams snaps and recorded one special teams tackle 10/24 vs. HOU: Saw action on 15 special teams snaps and recorded one special teams tackle 10/24 vs. HOU: Saw action on 15 special teams snaps and recorded one special teams tackle 10/24 vs. HOU: Saw action on 15 special teams snaps and recorded one special teams tackle 10/24 vs. HOU: Saw action on 15 special teams tackle 10/24 vs. HOU: Saw action on 15 special teams tackle 10/24 vs. HOU: Saw action on 15 special teams tackle 10/24 vs. HOU: Saw action on 15 special teams tackle 10/24 vs. HOU: Saw action on 15 special teams tackle 10/24 vs. HOU: Saw action on 15 special teams tackle 10/24 vs. HOU: Saw action on 15 special teams tackle 10/24 vs. HOU: Saw action on 15 special teams tackle 10/24 vs. HOU: Saw actio

- 10/2 at PHI: Saw action on 16 special teams snaps and recorded two special teams tackles
- 9/25 at LAC: Saw action on 16 special teams snaps
- 9/18 vs. IND: Saw action on 16 special teams snaps
- 9/11 at WAS: Saw action on special teams

2021 (Jaguars)

- Finished the season with 86 total tackles (56 solo), 1.0 sack and one interception in 15 games played (15 starts)
- 10/17 vs. MIA: Started at safety and totaled seven tackles (five solo), including one tackle for loss
- 9/26 vs. ARI: Started at safety and recorded seven total tackles (four solo), one interception and one pass defensed... Recorded the third INT of his career when he intercepted QB Kyler Murray and returned it 22 yards in the third quarter
- 9/19 vs. DEN: Started at safety and tallied a team-high eight tackles, including his second career sack

2020 (Jaguars)

- Saw action in 13 games, starting four... Tallied 42 tackles (30), five passes defensed, two INTs and one fumble recovery... Also made eight stops on special teams
- 9/13 vs. IND: Saw action at free safety, recording his first career INT in the fourth quarter, and on special teams, leading the team with two special teams stops
- 9/20 at TEN: Started at free safety and posted a career-high nine tackles (seven solo)
- 11/29 vs. CLE: Started at safety and tallied three tackles (one solo), one pass defensed and his first-career fumble recovery, which he returned for 17 yards

2019 (Jaguars)

- Apppeared in all 16 games, making two starts, while compiling 19 tackles (14 solo), 1.0 sack and one forced fumble... Led the team with 11
- 9/8 vs. K.C.: Made his NFL debut, seeing action at safety and on special teams and totaled one solo tackle and two special teams tackles
- 12/1 vs. T.B.: Made his first career start at strong safety, recording six tackles (five solo), including a strip-sack, marking the first sack of his career

COLLEGE

- Finished second in Wyoming school history with 454 tackles while adding 18 passes defensed, 10 INTs and five forced fumbles
 Recorded 87 tackles (46 solo), three passes defensed and two INTs as a senior in 2018, earning First-Team All-Mountain West honors
 Named First-Team All-Mountain West as a junior in 2017 after totaling 114 tackles and a career-high five INTs
- Recorded 131 total tackles in 2016, which ranked fourth in the FBS and first in the Mountain West
 Played in all 12 games (11 starts) as a freshman in 2015 and registered 122 total tackles
 His 6.9 solo tackles per game ranked No. 1 in the Mountain West and No. 4 in the NCAA

- Attended Ralston Valley (Arvada, Colo.) High School and rushed for 1,653 yards on 190 carries in his senior season
 Earned first-team all-state honors after totaling 2,702 all-purpose yards
 Father, Dan, was a punter at the University of Nebraska

 Avid skips and solfer.

- Avid skier and golfer



| | | | | AND | REW V | VING | ARD' | S NFL | REGI | JLAR S | SEASO | N DE | FENSI | VE S | TAT | STIC | S | | | | | | | | | | |
|--------|---------|----|----|-----|-------|------|------|-------|------|--------|-------|------|-------|------|------|------|----|------|-----|-----|----|----|----|----|----|-----|----|
| | | | | | | | TAC | KLES | | | | ΙN | TERC | EPT | IONS | 3 | | 0. F | UME | 3 | | | ST | | | MIS | SC |
| DATE | TEAM | GP | GS | TK | S | Α | TFL | YDS | SK | YDS | QBH | ИО | YDS | LG | TD | PD | FF | FR | D | YDS | ΤK | S | Α | FF | FR | S | Α |
| 2019 | Jaguars | 16 | 2 | 19 | 14 | 5 | 0 | 0 | 1.0 | 3.0 | 2 | 0 | 0 | 0 | 0 | 0 | 1 | 0 | 0 | 0 | 11 | 8 | 3 | 0 | 0 | 0 | 0 |
| 2020 | Jaguars | 13 | 4 | 42 | 30 | 12 | 3 | 8 | 0.0 | 0.0 | 0 | 2 | 31 | 19 | 0 | 5 | 0 | 1 | 0 | 17 | 8 | 5 | 3 | 0 | 0 | 0 | 0 |
| 2021 | Jaguars | 15 | 15 | 86 | 56 | 30 | 2 | 2 | 1.0 | 1.0 | 1 | 1 | 23 | 23 | 0 | 1 | 0 | 0 | 0 | 0 | 2 | 1 | 1 | 0 | 0 | 0 | 0 |
| 2022 | Jaguars | 17 | 3 | 23 | 19 | 4 | 2 | 1 | 0.0 | 0.0 | 1 | 1 | 13 | 13 | 0 | 1 | 1 | 0 | 0 | 0 | 14 | 8 | 6 | 0 | 0 | 0 | 0 |
| NFL TO | TALS | 61 | 24 | 170 | 119 | 51 | 7 | 11 | 2.0 | 4.0 | 4 | 4 | 67 | 23 | 0 | 7 | 2 | 1 | 0 | 17 | 35 | 22 | 13 | 0 | 0 | 0 | 0 |

SINGLE-GAME HIGHS: DEFENSIVE

| Total Tackles | 9 at Detroit Lions, Dec 04, 2022 9 vs. Houston Texans, Dec 19, 2021 2 more at 9. | Tackles For Loss | 3 at Indianapolis Colts, Jan 03, 2021 1 at Tennessee Titans, Dec 11, 2022 2 more at 1. |
|-------------------|--|-------------------------------------|--|
| Solo Tackles | 7 at Detroit Lions, Dec 04, 2022 7 at Tennessee Titans, Sep 20, 2020 | Interceptions | 1 at Tennessee Titans, Dec 11, 2022 1 vs. Arizona Cardinals, Sep 26, 2021 |
| Sacks | 1.0 vs. Denver Broncos, Sep 19, 2021 1.0 vs. Tampa Bay Buccaneers, Dec 01, 2019 | Interception Return Yards | 2 more at 1. 23 vs. Arizona Cardinals, Sep 26, 2021 |
| Passes Defensed | 1 at Tennessee Titans, Dec 11, 2022 | interception Return raius | 19 at Indianapolis Colts, Jan 03, 2021 |
| | 1 vs. Arizona Cardinals, Sep 26, 2021 5 more at 1. | Special Teams Tackles | 3 at Atlanta Falcons, Dec 22, 2019 2 vs. Las Vegas Raiders, Nov 06, 2022 |
| Forced Fumbles | 1 vs. Baltimore Ravens, Nov 27, 2022 | Language One an anti- Frenchia Bate | 5 more at 2. |
| Fumble Recoveries | 1 vs. Tampa Bay Buccaneers, Dec 01, 2019 1 vs. Cleveland Browns, Nov 29, 2020 | Longest Opponent's Fumble Retu | ırn 17 vs. Cleveland Browns, Nov 29, 2020 |

2022 GAME-BY-GAME REGULAR-SEASON STATISTICS (JAGUARS)

| | | | | | | TA | CKLES | S | | | IN | TERC | EΡΤ | ONS | , | | 0. FI | UMB | | | | ST | | | MIS | C | | |
|------------|---------------|------|----|----|---|-----|-------|-----|-----|-----|----|------|-----|-----|----|----|-------|-----|-----|-----|---|----|----|----|-----|---|-----|--------|
| DATE | OPPONENT | P/S | TK | S | Α | SK | YDS ' | TFL | YDS | QBH | NO | YDS | LG | TD | PD | FF | FR | TD | YDS | TK | S | Α | FF | FR | S | Α | W/L | SCORE |
| 09/11 | at Commanders | Р | 0 | 0 | 0 | 0.0 | 0.0 | 0 | 0 | 0 | 0 | 0 | 0 | 0 | 0 | 0 | 0 | 0 | 0 | 1 | 1 | 0 | 0 | 0 | 0 | 0 | L | 22-28 |
| 09/18 | Colts | Р | 0 | 0 | 0 | 0.0 | 0.0 | 0 | 0 | 0 | 0 | 0 | 0 | 0 | 0 | 0 | 0 | 0 | 0 | 2 | 1 | 1 | 0 | 0 | 0 | 0 | W | 24-0 |
| 09/25 | at Chargers | Р | 0 | 0 | 0 | 0.0 | 0.0 | 0 | 0 | 0 | 0 | 0 | 0 | 0 | 0 | 0 | 0 | 0 | 0 | 0 | 0 | 0 | 0 | 0 | 0 | 0 | W | 38-10 |
| 10/02 | at Eagles | Р | 0 | 0 | 0 | 0.0 | 0.0 | 0 | 0 | 0 | 0 | 0 | 0 | 0 | 0 | 0 | 0 | 0 | 0 | 2 | 2 | 0 | 0 | 0 | 0 | 0 | L | 21-29 |
| 10/09 | Texans | Р | 0 | 0 | 0 | 0.0 | 0.0 | 0 | 0 | 0 | 0 | 0 | 0 | 0 | 0 | 0 | 0 | 0 | 0 | 1 | 1 | 0 | 0 | 0 | 0 | 0 | L | 6-13 |
| 10/16 | at Colts | Р | 0 | 0 | 0 | 0.0 | 0.0 | 0 | 0 | 0 | 0 | 0 | 0 | 0 | 0 | 0 | 0 | 0 | 0 | 0 | 0 | 0 | 0 | 0 | 0 | 0 | L | 27-34 |
| 10/23 | Giants | Р | 0 | 0 | 0 | 0.0 | 0.0 | 0 | 0 | 0 | 0 | 0 | 0 | 0 | 0 | 0 | 0 | 0 | 0 | 1 | 0 | 1 | 0 | 0 | 0 | 0 | L | 17-23 |
| 10/30 | Broncos | Р | 0 | 0 | 0 | 0.0 | 0.0 | 0 | 0 | 0 | 0 | 0 | 0 | 0 | 0 | 0 | 0 | 0 | 0 | 1 | 0 | 1 | 0 | 0 | 0 | 0 | L | 17-21 |
| 11/06 | Raiders | Р | 1 | 1 | 0 | 0.0 | 0.0 | 0 | 0 | 0 | 0 | 0 | 0 | 0 | 0 | 0 | 0 | 0 | 0 | 2 | 1 | 1 | 0 | 0 | 0 | 0 | W | 27-20 |
| 11/13 | at Chiefs | Р | 0 | 0 | 0 | 0.0 | 0.0 | 0 | 0 | 0 | 0 | 0 | 0 | 0 | 0 | 0 | 0 | 0 | 0 | 1 | 0 | 1 | 0 | 0 | 0 | 0 | L | 17-27 |
| 11/27 | Ravens | S | 2 | 1 | 1 | 0.0 | 0.0 | 0 | 0 | 0 | 0 | 0 | 0 | 0 | 0 | 1 | 0 | 0 | 0 | 1 | 0 | 1 | 0 | 0 | 0 | 0 | W | 28-27 |
| 12/04 | at Lions | S | 9 | 7 | 2 | 0.0 | 0.0 | 0 | 0 | 0 | 0 | 0 | 0 | 0 | 0 | 0 | 0 | 0 | 0 | 0 | 0 | 0 | 0 | 0 | 0 | 0 | L | 14-40 |
| 12/11 | at Titans | S | 7 | 6 | 1 | 0.0 | 0.0 | 1 | 1 | 1 | 1 | 13 | 13 | 0 | 1 | 0 | 0 | 0 | 0 | 0 | 0 | 0 | 0 | 0 | 0 | 0 | W | 36-22 |
| 12/18 | Cowboys | Р | 0 | 0 | 0 | 0.0 | 0.0 | 0 | 0 | 0 | 0 | 0 | 0 | 0 | 0 | 0 | 0 | 0 | 0 | 1 | 1 | 0 | 0 | 0 | 0 | 0 | W | 40-34+ |
| 12/22 | at Jets | Р | 1 | 1 | 0 | 0.0 | 0.0 | 1 | 0 | 0 | 0 | 0 | 0 | 0 | 0 | 0 | 0 | 0 | 0 | 0 | 0 | 0 | 0 | 0 | 0 | 0 | W | 19-3 |
| 01/01 | at Texans | Р | 2 | 2 | 0 | 0.0 | 0.0 | 0 | 0 | 0 | 0 | 0 | 0 | 0 | 0 | 0 | 0 | 0 | 0 | 1 | 1 | 0 | 0 | 0 | 0 | 0 | W | 31-3 |
| Saturda | | Р | 1 | 1 | 0 | 0.0 | 0.0 | 0 | 0 | 0 | 0 | 0 | 0 | 0 | 0 | 0 | 0 | 0 | 0 | 0 | 0 | 0 | 0 | 0 | 0 | 0 | W | 20-16 |
| , Jan. 7 I | | | | | | | | | | | | | | | | | | | | | | | | | | | | |
| 8:15 p.m | | 15.0 | 22 | 10 | , | 0.0 | 0.0 | _ | | 4 | | 10 | 10 | _ | | | 0 | • | _ | 1.7 | • | , | 0 | | _ | ^ | 0.0 | |
| 2022 TO | TALS | 17-3 | 23 | 19 | 4 | 0.0 | 0.0 | 2 | 1 | 1 | 1 | 13 | 13 | 0 | 1 | 1 | 0 | 0 | 0 | 14 | 8 | 6 | 0 | 0 | 0 | 0 | 9-8 | |

^{+ -} Overtime

2021 GAME-BY-GAME REGULAR-SEASON STATISTICS (JAGUARS)

| | | | | | | TA | CKLES | 5 | | | ΙN | TERC | EPT | ONS | ; | | 0. Fl | JME | } | | 5 | ĬΤ | | | MIS | С | | |
|---------|-------------|-------|----|----|----|-----|-------|-----|-----|-----|----|-------|------|------|------|----|-------|-----|-----|----|---|----|------|----|-----|---|------|-------|
| DATE | OPPONENT | P/S | TK | S | Α | SK | YDS | TFL | YDS | QBH | NO | YDS | LG | TD | PD | FF | FR | TD | YDS | TK | S | ΑI | FF I | FR | S | Α | W/L | SCORE |
| 09/12 | at Texans | S | 5 | 4 | 1 | 0.0 | 0.0 | 0 | 0 | 0 | 0 | 0 | 0 | 0 | 0 | 0 | 0 | 0 | 0 | 1 | 0 | 1 | 0 | 0 | 0 | 0 | L | 21-37 |
| 09/19 | Broncos | S | 8 | 5 | 3 | 1.0 | 1.0 | 1 | 1 | 1 | 0 | 0 | 0 | 0 | 0 | 0 | 0 | 0 | 0 | 0 | 0 | 0 | 0 | 0 | 0 | 0 | L | 13-23 |
| 09/26 | Cardinals | S | 7 | 4 | 3 | 0.0 | 0.0 | 0 | 0 | 0 | 1 | 23 | 23 | 0 | 1 | 0 | 0 | 0 | 0 | 0 | 0 | 0 | 0 | 0 | 0 | 0 | L | 19-31 |
| 09/30 | at Bengals | S | 6 | 4 | 2 | 0.0 | 0.0 | 0 | 0 | 0 | 0 | 0 | 0 | 0 | 0 | 0 | 0 | 0 | 0 | 1 | 1 | 0 | 0 | 0 | 0 | 0 | L | 21-24 |
| 10/10 | Titans | S | 5 | 5 | 0 | 0.0 | 0.0 | 0 | 0 | 0 | 0 | 0 | 0 | 0 | 0 | 0 | 0 | 0 | 0 | 0 | 0 | 0 | 0 | 0 | 0 | 0 | L | 19-37 |
| 10/17 | Dolphins | S | 7 | 5 | 2 | 0.0 | 0.0 | 1 | 1 | 0 | 0 | 0 | 0 | 0 | 0 | 0 | 0 | 0 | 0 | 0 | 0 | 0 | 0 | 0 | 0 | 0 | W | 23-20 |
| 10/31 | at Seahawks | S | 2 | 0 | 2 | 0.0 | 0.0 | 0 | 0 | 0 | 0 | 0 | 0 | 0 | 0 | 0 | 0 | 0 | 0 | 0 | 0 | 0 | 0 | 0 | 0 | 0 | L | 7-31 |
| 11/07 | Bills | S | 2 | 2 | 0 | 0.0 | 0.0 | 0 | 0 | 0 | 0 | 0 | 0 | 0 | 0 | 0 | 0 | 0 | 0 | 0 | 0 | 0 | 0 | 0 | 0 | 0 | W | 9-6 |
| 11/14 | at Colts | S | 3 | 2 | 1 | 0.0 | 0.0 | 0 | 0 | 0 | 0 | 0 | 0 | 0 | 0 | 0 | 0 | 0 | 0 | 0 | 0 | 0 | 0 | 0 | 0 | 0 | L | 17-23 |
| 11/21 | 49ers | S | 7 | 4 | 3 | 0.0 | 0.0 | 0 | 0 | 0 | 0 | 0 | 0 | 0 | 0 | 0 | 0 | 0 | 0 | 0 | 0 | 0 | 0 | 0 | 0 | 0 | L | 10-30 |
| 11/28 | Falcons | S | 5 | 5 | 0 | 0.0 | 0.0 | 0 | 0 | 0 | 0 | 0 | 0 | 0 | 0 | 0 | 0 | 0 | 0 | 0 | 0 | 0 | 0 | 0 | 0 | 0 | L | 14-21 |
| 12/05 | at Rams | S | 8 | 3 | 5 | 0.0 | 0.0 | 0 | 0 | 0 | 0 | 0 | 0 | 0 | 0 | 0 | 0 | 0 | 0 | 0 | 0 | 0 | 0 | 0 | 0 | 0 | L | 7-37 |
| 12/12 | at Titans | S | 8 | 5 | 3 | 0.0 | 0.0 | 0 | 0 | 0 | 0 | 0 | 0 | 0 | 0 | 0 | 0 | 0 | 0 | 0 | 0 | 0 | 0 | 0 | 0 | 0 | L | 0-20 |
| 12/19 | Texans | S | 9 | 5 | 4 | 0.0 | 0.0 | 0 | 0 | 0 | 0 | 0 | 0 | 0 | 0 | 0 | 0 | 0 | 0 | 0 | 0 | 0 | 0 | 0 | 0 | 0 | L | 16-30 |
| 12/26 | at Jets | S | 4 | 3 | 1 | 0.0 | 0.0 | 0 | 0 | 0 | 0 | 0 | 0 | 0 | 0 | 0 | 0 | 0 | 0 | 0 | 0 | 0 | 0 | 0 | 0 | 0 | L | 21-26 |
| 01/02 | at Patriots | | | | | | | | | | R | ESER\ | /E/C | OVII | D-19 |) | | | | | | | | | | | L | 10-50 |
| 01/09 | Colts | | | | | | | | | | R | ESER\ | /E/C | OVII | D-19 |) | | | | | | | | | | | W | 26-11 |
| 2021 TO | TALS | 15-15 | 86 | 56 | 30 | 1.0 | 1.0 | 2 | 2 | 1 | 1 | 23 | 23 | 0 | 1 | 0 | 0 | 0 | 0 | 2 | 1 | 1 | 0 | 0 | 0 | 0 | 3-14 | |



DEFENSIVE STATS

| POS. | PLAYER | TKL. | AST. | TOTAL | TFL | SACKS/YDS. | PR | FR | FF | INT./YDS. | PD |
|------|----------------------|------|------|-------|-----|------------|-----|----|----|-----------|----|
| LB | Foyesade Oluokun | 127 | 57 | 184 | 12 | 2.0/12.0 | 9 | 2 | 2 | 0/0 | 5 |
| LB | Devin Lloyd | 59 | 56 | 115 | 0 | 0.0/0.0 | 2 | 2 | 0 | 3/42 | 8 |
| S | Rayshawn Jenkins | 71 | 41 | 112 | 3 | 1.0/0.0 | 2 | 0 | 3 | 3/64 | 12 |
| CB | Tyson Campbell | 55 | 15 | 70 | 2 | 0.0/0.0 | 0 | 2 | 1 | 3/32 | 15 |
| S | Andre Cisco | 46 | 24 | 70 | 1 | 1.0/8.0 | 1 | 0 | 0 | 3/68 | 10 |
| OLB | Josh Allen | 36 | 22 | 58 | 11 | 6.0/40.0 | 22 | 2 | 4 | 0/0 | 2 |
| DT | DaVon Hamilton | 27 | 29 | 56 | 5 | 2.5/7.0 | 6 | 1 | 1 | 0/0 | 1 |
| CB | Darious Williams | 35 | 18 | 53 | 2 | 0.0/0.0 | 0 | 0 | 0 | 0/0 | 16 |
| OLB | Travon Walker | 24 | 25 | 49 | 5 | 3.5/23.0 | 10 | 0 | 1 | 1/9 | 2 |
| DL | Roy Robertson-Harris | 28 | 17 | 45 | 7 | 3.0/21.0 | 11 | 0 | 0 | 0/0 | 4 |
| LB | Chad Muma | 22 | 15 | 37 | 3 | 1.5/2.0 | 3 | 0 | 0 | 0/0 | 1 |
| CB | Tre Herndon | 27 | 7 | 34 | 2 | 0.0/0.0 | 1 | 1 | 1 | 0/0 | 5 |
| CB | Shaquill Griffin | 23 | 6 | 29 | 3 | 0.0/0.0 | 0 | 0 | 0 | 0/0 | 4 |
| OLB | Arden Key | 16 | 11 | 27 | 5 | 4.5/30.5 | 15 | 1 | 0 | 0/0 | 2 |
| DL | Folorunso Fatukasi | 13 | 11 | 24 | 2 | 1.5/5.5 | 3 | 0 | 0 | 0/0 | 3 |
| S | Andrew Wingard | 19 | 4 | 23 | 2 | 0.0/0.0 | 1 | 0 | 1 | 1/13 | 1 |
| DL | Dawuane Smoot | 14 | 8 | 22 | 6 | 5.0/34.5 | 12 | 1 | 1 | 0/0 | 2 |
| DL | Corey Peters | 11 | 9 | 20 | 5 | 0.5/2.5 | 2 | 0 | 0 | 0/0 | 0 |
| DL | Adam Gotsis | 8 | 9 | 17 | 3 | 2.0/8.0 | 9 | 0 | 0 | 0/0 | 2 |
| OLB | K'Lavon Chaisson | 6 | 3 | 9 | 1 | 1.0/9.0 | 2 | 0 | 0 | 0/0 | 0 |
| CB | Gregory Junior | 4 | 2 | 6 | 0 | 0.0/0.0 | 0 | 0 | 0 | 0/0 | 0 |
| CB | Montaric Brown | 4 | 1 | 5 | 0 | 0.0/0.0 | 0 | 0 | 0 | 0/0 | 0 |
| LB | Shaquille Quarterman | 3 | 1 | 4 | 0 | 0.0/0.0 | 0 | 0 | 1 | 0/0 | 0 |
| CB | Tevaughn Campbell | 3 | 0 | 3 | 0 | 0.0/0.0 | 0 | 0 | 0 | 0/0 | 0 |
| CB | Chris Claybrooks | 3 | 0 | 3 | 0 | 0.0/0.0 | 0 | 0 | 0 | 0/0 | 0 |
| S | Daniel Thomas | 2 | 1 | 3 | 0 | 0.0/0.0 | 0 | 0 | 0 | 0/0 | 0 |
| OLB | De'Shaan Dixon | 0 | 1 | 1 | 0 | 0.0/0.0 | 0 | 0 | 0 | 0/0 | 0 |
| DL | Jeremiah Ledbetter | 0 | 0 | 0 | 0 | 0.0/0.0 | 11 | 0 | 0 | 0/0 | 0 |
| | JAGUARS TOTALS | 686 | 393 | 1,079 | 80 | 35.0/203.0 | 112 | 12 | 16 | 14/228 | 95 |
| | OPP. TOTALS | 683 | 329 | 1.012 | 79 | 27.0/178.0 | 64 | 13 | 12 | 9/60 | 63 |

| A30. A33130, 11 E | racke for a 2000, Fix Fredom Co, Inc. Interception, Fix Fair |
|-------------------|--|
| | 2022 JAGUARS SPECIAL TEAMS |

| | ZUZZ JAGUARS SFE | CIAL TE | AIMO | |
|------|-----------------------|---------|------|-------|
| POS. | PLAYER | TKL. | AST. | COMB. |
| LB | Johnson, Caleb | 10 | 6 | 16 |
| S | Wingard, Andrew | 8 | 6 | 14 |
| LB | Quarterman, Shaquille | 5 | 7 | 12 |
| CB | Claybrooks, Chris | 7 | 3 | 10 |
| LB | Muma, Chad | 5 | 4 | 9 |
| S | Thomas, Daniel | 3 | 2 | 5 |
| S | Jenkins, Rayshawn | 2 | 2 | 4 |
| LB | Summers, Ty | 2 | 2 | 4 |
| LS | Matiscik, Ross | 1 | 3 | 4 |
| S | Cisco, Andre | 3 | 0 | 3 |
| WR | Jones, Tim | 1 | 2 | 3 |
| DL | Gotsis, Adam | 2 | 0 | 2 |
| CB | Herndon, Tre | 0 | 2 | 2 |
| OLB | Chaisson, K'Lavon | 1 | 0 | 1 |
| TE | Farrell, Luke | 1 | 0 | 1 |
| CB | Brown, Montaric | 0 | 1 | 1 |
| RB | Hasty, JaMycal | 0 | 1 | 1 |
| | TOTALS | 51 | 41 | 92 |

| mble, FD-Fass belefise | | | | | | | | | |
|------------------------|-----|-------------|-----|----------------------|-----|---------------------|-----|-----------------|----------|
| | | | | DEFENSIVE STATS BY R | ANK | | | | |
| SACKS | | INTERCEPTIO | NS | TACKLES FOR LOS | S | PASSES DEFENSE | D | PRESSURI | S |
| PLAYER | NO. | PLAYER | NO. | PLAYER | NO. | PLAYER | NO. | PLAYER | NO. |
| J. Allen | 6.0 | T. Campbell | 3 | F. Oluokun | 12 | D. Williams | 16 | J. Allen | 22 |
| D. Smoot | 5.0 | A. Cisco | 3 | J. Allen | 11 | T. Campbell | 15 | A. Key | 15 |
| A. Key | 4.5 | R. Jenkins | 3 | R. Robertson-Harris | 7 | R. Jenkins | 12 | D. Smoot | 12 |
| T. Walker | 3.5 | D. Lloyd | 3 | D. Smoot | 6 | A. Cisco | 10 | R. Robertson-Ha | arris 11 |
| R. Robertson-Harris | 3.0 | T. Walker | 1 | D. Hamilton | 5 | D. Lloyd | 8 | T. Walker | 10 |
| D. Hamilton | 2.5 | A. Wingard | 1 | A. Key | 5 | T. Herndon | 5 | A. Gotsis | 9 |
| A. Gotsis | 2.0 | | | C. Peters | 5 | F. Oluokun | 5 | F. Oluokun | 9 |
| F. Oluokun | 2.0 | | | T. Walker | 5 | S. Griffin | 4 | D. Hamilton | 6 |
| F. Fatukasi | 1.5 | | | A. Gotsis | 3 | R. Robertson-Harris | 5 4 | F. Fatukasi | 3 |
| C. Muma | 1.5 | | | S. Griffin | 3 | F. Fatukasi | 3 | C. Muma | 3 |
| K. Chaisson | 1.0 | | | R. Jenkins | 3 | J. Allen | 2 | K. Chaisson | 2 |
| A. Cisco | 1.0 | | | C. Muma | 3 | A. Gotsis | 2 | R. Jenkins | 2 |
| R. Jenkins | 1.0 | | | T. Campbell | 2 | A. Key | 2 | D. Lloyd | 2 |
| C. Peters | 0.5 | | | F. Fatukasi | 2 | D. Smoot | 2 | C. Peters | 2 |
| | | | | T. Herndon | 2 | T. Walker | 2 | A. Cisco | 1 |
| | | | | D. Williams | 2 | D. Hamilton | 1 | T. Herndon | 1 |
| | | | | A. Wingard | 2 | C. Muma | 1 | J. Ledbetter | 1 |
| | | | | K. Chaisson | 1 | A. Wingard | 1 | A. Wingard | 1 |
| | | | | A Cicco | 1 | | | | |

BIG PLAYS

| | | | RUSHES | | | REC | EPTIONS | | | RETURNS | 5 | |
|-----------------------|-----------|---------------------------------------|--------|-----------|-----------|------------------------------------|---------|-----------|----------|--------------------------------------|----------|--------------|
| DATE OPPONENT | GAIN | PLAYER | QTR | DR RESULT | GAIN | PLAYER | QTR | DR RESULT | GAIN | PLAYER | QTR | DR RESULT |
| 09/11 at Washington | 22 | James Robinson | 1 | FG | 25 | Christian Kirk | 1 | FG | | | | |
| , | 12 | Travis Etienne Jr. | 2 | Downs | 23 | Travis Etienne Jr. | 2 | Downs | | | | |
| | 11t | James Robinson | 4 | TD | 49 | Christian Kirk | 3 | TD | | | | |
| | 27 | Travis Etienne Jr. | 4 | Punt | | | | | | | | |
| 09/18 Indianapolis | 37t | James Robinson | 2 | TD | 26 | Christian Kirk | 2 | TD | | | | |
| | | | | | 21 | Christian Kirk | 3 | TD | | | | |
| 09/25 at L.A. Charger | | James Robinson | 1 | Downs | 35 | Christian Kirk | 2 | FG | | | | |
| | 13 | James Robinson | 1 | FG | | | | | | | | |
| | 50t | James Robinson | 3 | TD | | | 4. | | | | . | |
| 10/02 at Philadelphia | 11 | Travis Etienne Jr. | 4 | Fumble | 24 | Jamal Agnew | 1' | TD | 59t | Andre Cisco (INT) | 1 | INT |
| | | | | | 26 | Dan Arnold | 1' | TD | | | | |
| 10/00 11 11 | 10 | T | 1' | Punt | 45 20 | Christian Kirk | 4 | TD FG | | | | |
| 10/09 Houston | 18 | Travis Etienne Jr. Travis Etienne Jr. | 1. | Punt | 37 | Travis Etienne Jr. | 2 | Downs | | | | |
| | 12 | Trevor Lawrence | 4 | Downs | 25 | Marvin Jones Jr. Evan Engram | 2' | FG | | | | |
| | '2 | lifevoi Lawrence | 4 | DOWIIS | 20 | Dan Arnold | 2' | FG | | | | |
| | | | | | 28 | Evan Engram | 3 | INT | | | | |
| | | | | | 20 | Marvin Jones Jr. | 3 | Downs | | | | |
| 10/16 at Indianapolis | 48 | Travis Etienne Jr. | 1 | Punt | 22 | Travis Etienne Jr. | 1 | TD | | | | |
| | 14 | James Robinson | 1' | TD | 20 | Tim Jones | 3 | TD | | | | |
| | 19 | Jamal Agnew | 1' | TD | | | | | | | | |
| | 61t | JaMycal Hasty | 2 | TD | | | | | | | | |
| | 27 | Travis Etienne Jr. | 3 | TD | | | | | | | | |
| | 11 | James Robinson | 3 | Downs | | | | | | | | |
| | 13 | Trevor Lawrence | 4 | TD | | | | | | | | |
| 10/23 N.Y. Giants | 14 | Zay Jones | 1 | TD | 24 | Dan Arnold | 1 | TD | | | | |
| | 15 | Travis Etienne Jr. | 1 | FG | 28 | Evan Engram | 1 | FG | | | | |
| | 12 | Travis Etienne Jr. | 2 | Fumble | 34 | Christian Kirk | 2 | Fumble | | | | |
| | 49 | Travis Etienne Jr. | 3 | TD | 20 | Zay Jones | 4 | Downs | | | | |
| | | | | | 28 | Marvin Jones Jr. | 4 | Game | | | | |
| 10/30 Denver | 15 | Travis Etienne Jr. | 1 | TD | 22t | Evan Engram | 1 | TD | | | | |
| | 12 | Travis Etienne Jr. | 2 | INT FG | 25 | Christian Kirk | 4 | TD | | | | |
| | 49 12 | Travis Etienne Jr. | 2 3 | Punt | | | | | | | | |
| | 11 | JaMycal Hasty Travis Etienne Jr. | 4 | TD | | | | | | | | |
| 11/06 Las Vegas | 16 | Trevor Lawrence | 2' | TD | 23 | Christian Kirk | 1 | Fumble | 52 | Jamal Agnew (KR) | 3 | TD |
| 11/00 Las vegas | 13 | Travis Etienne Jr. | 2' | TD | 22 | Zay Jones | 2 | TD | 32 | Janial Agriew (KK) | " | 15 |
| | 24 | Trevor Lawrence | 2 | FG | | Luy Jones | - | .5 | | | | |
| | 16 | Travis Etienne Jr. | 4' | Miss FG | | | | | | | | |
| | 18 | Travis Etienne Jr. | 4 | Miss FG | | | | | | | | |
| 11/13 at Kansas City | 18 | Trevor Lawrence | 2 | TD | 24 | Christian Kirk | 1 | Punt | 33 | Jamal Agnew (KR) | 1 | Punt |
| • | 10 | Travis Etienne Jr. | 3 | FG | 24 | Travis Etienne Jr. | 2 | Miss FG | 39 | Jamal Agnew (KR) | 2 | TD |
| | | | | | 33 | Marvin Jones Jr. | 2 | TD | | | | |
| 11/27 Baltimore | 13 | JaMycal Hasty | 2 | TD | 24 | Zay Jones | 1 | Downs | | | | |
| | | | | | 28t | JaMycal Hasty | 2 | TD | | | | |
| | | | | | 24 | JaMycal Hasty | 2 | FG | | | | |
| | | | | | 27 | Zay Jones | 4 | TD | | | | |
| | | | | | 29 | Zay Jones | 4 | TD | | | | |
| 12/04 at Detroit | 13 | Travis Etienne Jr. | 1 | Fumble | 37 | Christian Kirk | 1 | FG | | | | |
| | 10 | Trevor Lawrence | 2 | FG | 25 | Christian Kirk | 2 | FG | | | | |
| 10/11 | 12 | Trevor Lawrence | 3 | TD | 20 | Christian Kirk | 3 | TD | - 01 | 1 | 2 | TD |
| 12/11 at Tennessee | 10 | JaMycal Hasty | 3 | TD | 25 | Evan Engram | 2 | FG | 31 | Jamal Agnew (KR) | 3 | TD |
| | | | | | 23 20t | Christian Kirk | 2' 2' | TD TD | | | | |
| | | | | | 201 | Zay Jones Evan Engram | 3, | TD | | | | |
| | | | | | 21 21t | Evan Engram Evan Engram | 3, | TD | | | | |
| | | | | | 22 | Marvin Jones Jr. | 3 | Downs | | | | |
| | | | | | 21 | Chris Manhertz | 4 | Punt | | | | |
| 12/18 Dallas | 11 | Travis Etienne Jr. | 1 | Fumble | 30 | Christian Kirk | 3 | FG | 52t | Rayshawn Jenkins (INT) | 5 | INT |
| , . Julius | 18 | Jamal Agnew | 2 | TD | 59t | Zay Jones | 3 | TD | | | 1 | |
| | 15 | Travis Etienne Jr. | 2 | Half | 27 | Christian Kirk | 4 | TD | | | 1 | |
| | 10 | Travis Etienne Jr. | 3 | TD | | | | | | | 1 | |
| | 30 | Jamal Agnew | 3 | TD | | | | | | | 1 | |
| | 16 | Travis Etienne Jr. | 4' | TD | | | | | | | | |
| | 13 | JaMycal Hasty | 4' | TD | | | | | | | | |
| | 11 | Trevor Lawrence | 4 | Fumble | | | | | | | | |
| 12/22 at N.Y. Jets | 19 | Travis Etienne Jr. | 1 | FG | 22 | Evan Engram | 1 | FG | | | | |
| | 13 | Trevor Lawrence | 1 | TD | 36 | Evan Engram | 2 | FG | | | | |
| | 15 | Trevor Lawrence | 2 | FG | 22 | Travis Etienne Jr. | 2 | Miss FG | | | | |
| | | | | | 23 | Evan Engram | 3 | FG | | | | |
| | | Travis Etienne Jr. | 1 | Punt | 30 | Travis Etienne Jr. | 2 | Half | | | | |
| 01/01 at Houston | 27 | | | | | 1 | | | 1 | 1 | 1 | 1 |
| 01/01 at Houston | 62t | Travis Etienne Jr. | 2 | TD | | | | | | | | |
| 01/01 at Houston | 62t 11 | JaMycal Hasty | 2 | Half | | | | | | | | |
| | 62t | 1 | | | 251 | Obsisting Viel | | TD | 21 | Inmal Agent (I/D) | 1 | E |
| 01/01 at Houston | 62t 11 | JaMycal Hasty | 2 | Half | 25t 21 | Christian Kirk Marvin Jones Jr. | 2 3 | TD FG | 31 54 | Jamal Agnew (KR) Jamal Agnew (KR) | 1 2 | Fumble TD |

^{&#}x27; - result within the same drive



BIG YARDAGE GAMES

| | | | 2022 REGULAR SEASO | N BIG YARDAGE G | AMES | | |
|----------------|-------------------------|---------------------------------|--------------------|--------------------|--------------------|------------------|----------------|
| | | | | SS RECEIVERS | Al·iES | | |
| DATE | OPPONENT | PLAYER | REC. | YDS. | AVG. | LG | TD |
| 9/11 | at Commanders | Christian Kirk | 6 | 117 | 19.5 | 49 | 0 |
| 10/9 | vs. Texans | Marvin Jones Jr. | 7 | 104 | 14.9 | 37 | 0 |
| 11/13 | at Chiefs | Christian Kirk | 9 | 105 | 11.7 | 24 | 2 |
| 11/27 | vs. Ravens | Zay Jones | 11 | 145 | 13.2 | 29 | 0 |
| 12/4 | at Lions | Christian Kirk | 6 | 104 | 17.3 | 37 | 0 |
| 12/11 | at Titans | Evan Engram | 11 | 162 | 14.7 | 25 | 2 |
| 12/18 | vs. Cowboys | Zay Jones | 6 | 109 | 18.2 | 59T | 3 |
| 12/22 | at Jets | Evan Engram | 7 | 113 | 16.1 | 36 | 0 |
| | | | 100-YARD | RUSHERS | | | |
| DATE | OPPONENT | PLAYER | ATT. | YDS. | AVG. | LG | TD |
| 9/25 | at Chargers | James Robinson | 17 | 100 | 5.9 | 50T | 1 |
| 10/23 | vs. Giants | Travis Etienne Jr. | 14 | 114 | 8.1 | 49 | 1 |
| 10/30 | vs. Broncos | Travis Etienne Jr. | 24 | 156 | 6.5 | 49 | 1 |
| 11/6 | vs. Raiders | Travis Etienne Jr. | 28 | 109 | 3.9 | 18 | 2 |
| 12/18 | vs. Cowboys | Travis Etienne Jr. | 19 | 103 | 5.4 | 16 | 0 |
| 1/1 | at Texans | Travis Etienne Jr. | 9 | 108 | 12.0 | 62T | 1 |
| DATE | ODDONENT | DIAVED | | PASSERS | 20112 | | |
| DATE | OPPONENT | PLAYER | ATT. 43 | YDS. 310 | COMP. 22 | LG 34 | TD 0 |
| 10/23 | vs. Giants | Trevor Lawrence | 43 37 | 310 | 29 | 34 29 | 3 |
| 11/27 12/11 | vs. Ravens at Titans | Trevor Lawrence Trevor Lawrence | 42 | 368 | 30 | 25 | 3 |
| | | | 42 | 318 | 27 | 59T | 4 |
| 12/18 | vs. Cowboys | Trevor Lawrence | 42 | 310 | 21 | 371 | 4 |
| | | | 2022 OPPONENTS B | IG YARDAGE GAM | IFS | | |
| | | | | SS RECEIVERS | | | |
| DATE | OPPONENT | PLAYER | REC. | YDS. | AVG. | LG | TD |
| 10/16 | at Colts | Michael Pittman Jr. | 13 | 134 | 10.3 | 20 | 0 |
| 11/6 | vs. Raiders | Davante Adams | 10 | 146 | 14.6 | 38T | 2 |
| 12/4 | at Lions | Amon-Ra St. Brown | 11 | 114 | 10.4 | 15 | 2 |
| 12/18 | vs. Cowboys | CeeDee Lamb | 7 | 126 | 18.0 | 39 | 0 |
| | | | 100-YARD | RUSHERS | | | |
| DATE | OPPONENT | PLAYER | ATT. | YDS. | AVG. | LG | TD |
| 10/2 | at Eagles | Miles Sanders | 27 | 134 | 5.0 | 35 | 2 |
| 10/23 | vs. Giants | Saquon Barkley | 24 | 110 | 4.6 | 20 | 0 |
| 10/23 | vs. Giants | Daniel Jones | 11 | 107 | 9.7 | 24 | 1 |
| 12/11 | at Titans | Derrick Henry | 17 | 121 | 7.1 | 50 | 1 |
| 1/7 | vs. Titans | Derrick Henry | 30 | 109 | 3.6 | 14 | 0 |
| DATE | ODDONENT | DI AVED | | PASSERS | 20112 | | |
| DATE | OPPONENT | PLAYER | ATT. 41 | YDS. 313 | COMP. 27 | LG 49T | TD 4 |
| 9/11 | at Commanders | Carson Wentz | 58 | 313 | 42 | 491 32T | 3 |
| 10/16 | at Colts | Matt Ryan | 58 35 | 389 331 | 26 | 321 46 | 3 4 |
| 11/13 | at Chiefs | Patrick Mahomes | | | | | |
| 12/4 | at Lions | Jared Goff | 41 | 340 | 31 | 41 | 2 |

TAKEAWAY/GIVEAWAY CHART

| | | FOF | RCED TURNOV | 'ERS | | TUR | NOVERS CONV | ERTED | | OUTCOME |
|-------|------------------|-----|-------------|-------|----|-----|-------------|-----------|---------|-----------|
| DATE | OPPONENT | FUM | INTS | TOTAL | TD | FG | PTS. | PTS. PCT. | TD PCT. | NET DIFF. |
| 09/11 | Jacksonville | 1 | 2 | 3 | 1 | 1 | 10 | 66.7 | 50.0 | +2 |
| 09/11 | at Washington | 0 | 1 | 1 | 0 | 0 | 0 | 0.0 | 0.0 | -2 |
| 00/10 | Jacksonville | 0 | 3 | 3 | 1 | 0 | 7 | 33.3 | 100.0 | +3 |
| 09/18 | Indianapolis | 0 | 0 | 0 | 0 | 0 | 0 | 0.0 | 0.0 | -3 |
| 09/25 | Jacksonville | 1 | 1 | 2 | 1 | 1 | 10 | 100.0 | 50.0 | +2 |
| 09/25 | at L.A. Chargers | 0 | 0 | 0 | 0 | 0 | 0 | 0.0 | 0.0 | -2 |
| 10/02 | Jacksonville | 0 | 1 | 1 | 1 | 0 | 6 | 100.0 | 100.0 | -4 |
| 10/02 | at Philadelphia | 4 | 1 | 5 | 3 | 1 | 22 | 80.0 | 75.0 | +4 |
| 10/09 | Jacksonville | 0 | 0 | 0 | 0 | 0 | 0 | 0.0 | 0.0 | -2 |
| 10/09 | Houston | 0 | 2 | 2 | 0 | 0 | 0 | 0.0 | 0.0 | +2 |
| 10/1/ | Jacksonville | 0 | 0 | 0 | 0 | 0 | 0 | 0.0 | 0.0 | -1 |
| 10/16 | at Indianapolis | 1 | 0 | 1 | 0 | 0 | 0 | 0.0 | 0.0 | +1 |
| 10/23 | Jacksonville | 0 | 0 | 0 | 0 | 0 | 0 | 0.0 | 0.0 | -1 |
| 10/23 | N.Y. Giants | 1 | 0 | 1 | 0 | 1 | 3 | 100.0 | 0.0 | +1 |
| 10/20 | Jacksonville | 0 | 1 | 1 | 1 | 0 | 7 | 100.0 | 100.0 | -1 |
| 10/30 | Denver | 0 | 2 | 2 | 0 | 0 | 0 | 0.0 | 0.0 | +1 |
| 11/0/ | Jacksonville | 1 | 0 | 1 | 0 | 0 | 0 | 0.0 | 0.0 | 0 |
| 11/06 | Las Vegas | 1 | 0 | 1 | 1 | 0 | 7 | 100.0 | 100.0 | 0 |
| 11/13 | Jacksonville | 2 | 1 | 3 | 1 | 0 | 7 | 33.3 | 100.0 | +3 |
| 11/13 | at Kansas City | 0 | 0 | 0 | 0 | 0 | 0 | 0.0 | 0.0 | -3 |
| 11/07 | Jacksonville | 2 | 0 | 2 | 1 | 1 | 10 | 100.0 | 50.0 | +1 |
| 11/27 | Baltimore | 1 | 0 | 1 | 1 | 0 | 7 | 100.0 | 100.0 | -1 |
| 10/0/ | Jacksonville | 0 | 0 | 0 | 0 | 0 | 0 | 0.0 | 0.0 | -1 |
| 12/04 | at Detroit | 1 | 0 | 1 | 1 | 0 | 7 | 100.0 | 100.0 | +1 |
| 12/11 | Jacksonville | 3 | 1 | 4 | 2 | 2 | 20 | 100.0 | 50.0 | +4 |
| 12/11 | at Tennessee | 0 | 0 | 0 | 0 | 0 | 0 | 0.0 | 0.0 | -4 |
| 12/18 | Jacksonville | 0 | 2 | 2 | 2 | 0 | 13 | 100.0 | 100.0 | -1 |
| 12/18 | Dallas | 2 | 1 | 3 | 1 | 1 | 10 | 66.7 | 50.0 | +1 |
| 10/00 | Jacksonville | 1 | 1 | 2 | 0 | 1 | 3 | 50.0 | 0.0 | +1 |
| 12/22 | at N.Y. Jets | 1 | 0 | 1 | 0 | 1 | 3 | 100.0 | 0.0 | -1 |
| 01/01 | Jacksonville | 1 | 0 | 1 | 1 | 0 | 6 | 100.0 | 100.0 | -1 |
| 01/01 | at Houston | 0 | 2 | 2 | 0 | 0 | 0 | 0.0 | 0.0 | +1 |
| 01/07 | Jacksonville | 1 | 1 | 2 | 1 | 1 | 9 | 100.0 | 50.0 | +1 |
| 01/07 | Tennessee | 1 | 0 | 1 | 1 | 0 | 7 | 100.0 | 100.0 | -1 |
| | JAGUARS | 13 | 14 | 27 | 13 | 7 | 108 | 74.1 | 65.0 | +5 |
| | OPPONENTS | 13 | 9 | 22 | 8 | 4 | 66 | 54.5 | 66.7 | -5 |

RED ZONE EFFICIENCY

| | | | | | | | | JAGI | JARS | | | | | | | | | |
|-------|------------------|--------|----|-----|-------|------|----|------|------|-----|-----|------|------|-----------|-----|-------|-------|----------|
| | | Num | | | | Miss | | | Blk/ | | | | | Drive End | S | | Score | |
| Date | Opponent | Drives | TD | PAT | 2-Pt. | PAT | FG | FGA | MFG | INT | Fum | Dwns | Half | Game | Pts | TD% | Pct. | Pts/Poss |
| 09/11 | at Washington | 5 | 2 | 1 | 0 | 0 | 1 | 2 | 1 | 0 | 0 | 1 | 0 | 0 | 16 | 40.0 | 60.0 | 3.2 |
| 09/18 | Indianapolis | 2 | 2 | 2 | 0 | 0 | 0 | 0 | 0 | 0 | 0 | 0 | 0 | 0 | 14 | 100.0 | 100.0 | 7.0 |
| 09/25 | at L.A. Chargers | 6 | 3 | 2 | 1 | 0 | 3 | 3 | 0 | 0 | 0 | 0 | 0 | 0 | 31 | 50.0 | 100.0 | 5.2 |
| 10/02 | at Philadelphia | 3 | 2 | 2 | 0 | 0 | 0 | 0 | 0 | 1 | 0 | 0 | 0 | 0 | 14 | 66.7 | 66.7 | 4.7 |
| 10/09 | Houston | 3 | 0 | 0 | 0 | 0 | 2 | 2 | 0 | 1 | 0 | 0 | 0 | 0 | 6 | 0.0 | 66.7 | 2.0 |
| 10/16 | at Indianapolis | 3 | 3 | 2 | 0 | 0 | 0 | 0 | 0 | 0 | 0 | 0 | 0 | 0 | 20 | 100.0 | 100.0 | 6.7 |
| 10/23 | N.Y. Giants | 5 | 2 | 0 | 1 | 1 | 1 | 1 | 0 | 0 | 1 | 0 | 0 | 1 | 17 | 40.0 | 60.0 | 3.4 |
| 10/30 | Denver | 3 | 1 | 1 | 0 | 0 | 1 | 1 | 0 | 1 | 0 | 0 | 0 | 0 | 10 | 33.3 | 66.7 | 3.3 |
| 11/06 | Las Vegas | 4 | 3 | 3 | 0 | 0 | 0 | 0 | 0 | 0 | 0 | 0 | 0 | 1 | 21 | 75.0 | 75.0 | 5.3 |
| 11/13 | at Kansas City | 3 | 2 | 2 | 0 | 0 | 1 | 1 | 0 | 0 | 0 | 0 | 0 | 0 | 17 | 66.7 | 100.0 | 5.7 |
| 11/27 | Baltimore | 4 | 2 | 1 | 1 | 0 | 2 | 2 | 0 | 0 | 0 | 0 | 0 | 0 | 21 | 50.0 | 100.0 | 5.3 |
| 12/04 | at Detroit | 2 | 1 | 0 | 1 | 0 | 1 | 1 | 0 | 0 | 0 | 0 | 0 | 0 | 11 | 50.0 | 100.0 | 5.5 |
| 12/11 | at Tennessee | 4 | 2 | 2 | 0 | 0 | 2 | 2 | 0 | 0 | 0 | 0 | 0 | 0 | 20 | 50.0 | 100.0 | 5.0 |
| 12/18 | Dallas | 4 | 3 | 3 | 0 | 0 | 1 | 1 | 0 | 0 | 0 | 0 | 0 | 0 | 24 | 75.0 | 100.0 | 6.0 |
| 12/22 | at N.Y. Jets | 3 | 1 | 1 | 0 | 0 | 2 | 2 | 0 | 0 | 0 | 0 | 0 | 0 | 13 | 33.3 | 100.0 | 4.3 |
| 01/01 | at Houston | 2 | 2 | 2 | 0 | 0 | 0 | 0 | 0 | 0 | 0 | 0 | 0 | 0 | 14 | 100.0 | 100.0 | 7.0 |
| 01/07 | Tennessee | 2 | 0 | 0 | 0 | 0 | 2 | 2 | 0 | 0 | 0 | 0 | 0 | 0 | 6 | 0.0 | 100.0 | 3.0 |
| | TOTALS | 58 | 31 | 24 | 4 | 1 | 19 | 20 | 1 | 3 | 1 | 1 | 0 | 2 | 275 | 53.4 | 86.2 | 4.7 |

| | | | | | | | | OPPO | NENT | | | | | | | | | |
|-------|------------------|--------|----|-----|-------|------|----|------|------|-----|-----|------|------|-----------|-----|-------|-------|----------|
| | | Num | | | | Miss | | | Blk/ | | | | | Drive End | S | | Score | |
| Date | Opponent | Drives | TD | PAT | 2-Pt. | PAT | FG | FGA | MFG | INT | Fum | Dwns | Half | Game | Pts | TD% | Pct. | Pts/Poss |
| 09/11 | at Washington | 2 | 2 | 2 | 0 | 0 | 0 | 0 | 0 | 0 | 0 | 0 | 0 | 0 | 14 | 100.0 | 100.0 | 7.0 |
| 09/18 | Indianapolis | 2 | 0 | 0 | 0 | 0 | 0 | 0 | 0 | 0 | 0 | 2 | 0 | 0 | 0 | 0.0 | 0.0 | 0.0 |
| 09/25 | at L.A. Chargers | 3 | 1 | 1 | 0 | 0 | 1 | 1 | 0 | 0 | 0 | 1 | 0 | 0 | 10 | 33.3 | 66.7 | 3.3 |
| 10/02 | at Philadelphia | 6 | 4 | 2 | 0 | 1 | 1 | 1 | 0 | 0 | 0 | 0 | 0 | 1 | 29 | 66.7 | 83.3 | 4.8 |
| 10/09 | Houston | 1 | 1 | 1 | 0 | 0 | 0 | 0 | 0 | 0 | 0 | 0 | 0 | 0 | 7 | 100.0 | 100.0 | 7.0 |
| 10/16 | at Indianapolis | 4 | 3 | 2 | 0 | 0 | 1 | 1 | 0 | 0 | 0 | 0 | 0 | 0 | 23 | 75.0 | 100.0 | 5.8 |
| 10/23 | N.Y. Giants | 5 | 1 | 1 | 0 | 0 | 3 | 3 | 0 | 0 | 0 | 1 | 0 | 0 | 16 | 20.0 | 80.0 | 3.2 |
| 10/30 | Denver | 3 | 3 | 3 | 0 | 0 | 0 | 0 | 0 | 0 | 0 | 0 | 0 | 0 | 21 | 100.0 | 100.0 | 7.0 |
| 11/06 | Las Vegas | 1 | 0 | 0 | 0 | 0 | 1 | 1 | 0 | 0 | 0 | 0 | 0 | 0 | 3 | 0.0 | 100.0 | 3.0 |
| 11/13 | at Kansas City | 5 | 4 | 3 | 0 | 1 | 0 | 0 | 0 | 0 | 1 | 0 | 0 | 0 | 27 | 80.0 | 80.0 | 5.4 |
| 11/27 | Baltimore | 5 | 2 | 1 | 1 | 0 | 3 | 3 | 0 | 0 | 0 | 0 | 0 | 0 | 24 | 40.0 | 100.0 | 4.8 |
| 12/04 | at Detroit | 4 | 4 | 4 | 0 | 0 | 0 | 0 | 0 | 0 | 0 | 0 | 0 | 0 | 28 | 100.0 | 100.0 | 7.0 |
| 12/11 | at Tennessee | 3 | 3 | 2 | 1 | 0 | 0 | 0 | 0 | 0 | 0 | 0 | 0 | 0 | 22 | 100.0 | 100.0 | 7.3 |
| 12/18 | Dallas | 4 | 3 | 3 | 0 | 0 | 1 | 1 | 0 | 0 | 0 | 0 | 0 | 0 | 24 | 75.0 | 100.0 | 6.0 |
| 12/22 | at N.Y. Jets | 2 | 0 | 0 | 0 | 0 | 1 | 1 | 0 | 0 | 0 | 1 | 0 | 0 | 3 | 0.0 | 50.0 | 1.5 |
| 01/01 | at Houston | 1 | 0 | 0 | 0 | 0 | 0 | 0 | 0 | 0 | 0 | 1 | 0 | 0 | 0 | 0.0 | 0.0 | 0.0 |
| 01/07 | Tennessee | 1 | 0 | 0 | 0 | 0 | 1 | 1 | 0 | 0 | 0 | 0 | 0 | 0 | 3 | 0.0 | 100.0 | 3.0 |
| | TOTALS | 52 | 31 | 25 | 2 | 2 | 13 | 13 | 0 | 0 | 1 | 6 | 0 | 1 | 254 | 59.6 | 84.6 | 4.9 |

GOAL TO GO SITUATIONS

| | | | | | | | | JAGI | JARS | | | | | | | | | |
|-------|------------------|-----|----|-----|-------|------|----|------|------|-----|-----|------|------|-----------|-----|-------|-------|----------|
| | | | | | | Miss | | | Blk/ | | | | | Drive End | s | | Score | |
| Date | Opponent | Pos | TD | PAT | 2-Pt. | PAT | FG | FGA | MFG | INT | Fum | Dwns | Half | Game | Pts | TD% | Pct. | Pts/Poss |
| 09/11 | at Washington | 2 | 1 | 0 | 0 | 0 | 0 | 0 | 0 | 0 | 0 | 1 | 0 | 0 | 6 | 50.0 | 50.0 | 3.0 |
| 09/18 | Indianapolis | 0 | 0 | 0 | 0 | 0 | 0 | 0 | 0 | 0 | 0 | 0 | 0 | 0 | 0 | 0.0 | 0.0 | 0.0 |
| 09/25 | at L.A. Chargers | 4 | 2 | 1 | 1 | 0 | 2 | 2 | 0 | 0 | 0 | 0 | 0 | 0 | 21 | 50.0 | 100.0 | 5.3 |
| 10/02 | at Philadelphia | 2 | 2 | 2 | 0 | 0 | 0 | 0 | 0 | 0 | 0 | 0 | 0 | 0 | 14 | 100.0 | 100.0 | 7.0 |
| 10/09 | Houston | 1 | 0 | 0 | 0 | 0 | 1 | 1 | 0 | 0 | 0 | 0 | 0 | 0 | 3 | 0.0 | 100.0 | 3.0 |
| 10/16 | at Indianapolis | 3 | 3 | 2 | 0 | 0 | 0 | 0 | 0 | 0 | 0 | 0 | 0 | 0 | 20 | 100.0 | 100.0 | 6.7 |
| 10/23 | N.Y. Giants | 2 | 2 | 0 | 1 | 1 | 0 | 0 | 0 | 0 | 0 | 0 | 0 | 0 | 14 | 100.0 | 100.0 | 7.0 |
| 10/30 | Denver | 1 | 1 | 1 | 0 | 0 | 0 | 0 | 0 | 0 | 0 | 0 | 0 | 0 | 7 | 100.0 | 100.0 | 7.0 |
| 11/06 | Las Vegas | 2 | 2 | 2 | 0 | 0 | 0 | 0 | 0 | 0 | 0 | 0 | 0 | 0 | 14 | 100.0 | 100.0 | 7.0 |
| 11/13 | at Kansas City | 2 | 1 | 1 | 0 | 0 | 1 | 1 | 0 | 0 | 0 | 0 | 0 | 0 | 10 | 50.0 | 100.0 | 5.0 |
| 11/27 | Baltimore | 3 | 2 | 1 | 1 | 0 | 1 | 1 | 0 | 0 | 0 | 0 | 0 | 0 | 18 | 66.7 | 100.0 | 6.0 |
| 12/04 | at Detroit | 1 | 1 | 0 | 1 | 0 | 0 | 0 | 0 | 0 | 0 | 0 | 0 | 0 | 8 | 100.0 | 100.0 | 8.0 |
| 12/11 | at Tennessee | 1 | 1 | 1 | 0 | 0 | 0 | 0 | 0 | 0 | 0 | 0 | 0 | 0 | 7 | 100.0 | 100.0 | 7.0 |
| 12/18 | Dallas | 3 | 3 | 3 | 0 | 0 | 0 | 0 | 0 | 0 | 0 | 0 | 0 | 0 | 21 | 100.0 | 100.0 | 7.0 |
| 12/22 | at N.Y. Jets | 1 | 1 | 1 | 0 | 0 | 0 | 0 | 0 | 0 | 0 | 0 | 0 | 0 | 7 | 100.0 | 100.0 | 7.0 |
| 01/01 | at Houston | 2 | 2 | 2 | 0 | 0 | 0 | 0 | 0 | 0 | 0 | 0 | 0 | 0 | 14 | 100.0 | 100.0 | 7.0 |
| 01/07 | Tennessee | 0 | 0 | 0 | 0 | 0 | 0 | 0 | 0 | 0 | 0 | 0 | 0 | 0 | 0 | 0.0 | 0.0 | 0.0 |
| | TOTALS | 30 | 24 | 17 | 4 | 1 | 5 | 5 | 0 | 0 | 0 | 1 | 0 | 0 | 184 | 80.0 | 96.7 | 6.1 |

| | | | | | | | | OPP0 | NENT | | | | | | | | | |
|-------|------------------|-----|----|-----|-------|------|----|------|------|-----|-----|------|------|-----------|-----|-------|-------|----------|
| | | | | | | Miss | | | Blk/ | | | | | Drive End | S | | Score | |
| Date | Opponent | Pos | TD | PAT | 2-Pt. | PAT | FG | FGA | MFG | INT | Fum | Dwns | Half | Game | Pts | TD% | Pct. | Pts/Poss |
| 09/11 | at Washington | 1 | 1 | 1 | 0 | 0 | 0 | 0 | 0 | 0 | 0 | 0 | 0 | 0 | 7 | 100.0 | 100.0 | 7.0 |
| 09/18 | Indianapolis | 1 | 0 | 0 | 0 | 0 | 0 | 0 | 0 | 0 | 0 | 1 | 0 | 0 | 0 | 0.0 | 0.0 | 0.0 |
| 09/25 | at L.A. Chargers | 1 | 0 | 0 | 0 | 0 | 1 | 1 | 0 | 0 | 0 | 0 | 0 | 0 | 3 | 0.0 | 100.0 | 3.0 |
| 10/02 | at Philadelphia | 2 | 2 | 1 | 0 | 1 | 0 | 0 | 0 | 0 | 0 | 0 | 0 | 0 | 13 | 100.0 | 100.0 | 6.5 |
| 10/09 | Houston | 1 | 1 | 1 | 0 | 0 | 0 | 0 | 0 | 0 | 0 | 0 | 0 | 0 | 7 | 100.0 | 100.0 | 7.0 |
| 10/16 | at Indianapolis | 4 | 3 | 2 | 0 | 0 | 1 | 1 | 0 | 0 | 0 | 0 | 0 | 0 | 23 | 75.0 | 100.0 | 5.8 |
| 10/23 | N.Y. Giants | 1 | 1 | 1 | 0 | 0 | 0 | 0 | 0 | 0 | 0 | 0 | 0 | 0 | 7 | 100.0 | 100.0 | 7.0 |
| 10/30 | Denver | 3 | 3 | 3 | 0 | 0 | 0 | 0 | 0 | 0 | 0 | 0 | 0 | 0 | 21 | 100.0 | 100.0 | 7.0 |
| 11/06 | Las Vegas | 0 | 0 | 0 | 0 | 0 | 0 | 0 | 0 | 0 | 0 | 0 | 0 | 0 | 0 | 0.0 | 0.0 | 0.0 |
| 11/13 | at Kansas City | 2 | 2 | 2 | 0 | 0 | 0 | 0 | 0 | 0 | 0 | 0 | 0 | 0 | 14 | 100.0 | 100.0 | 7.0 |
| 11/27 | Baltimore | 3 | 1 | 1 | 0 | 0 | 2 | 2 | 0 | 0 | 0 | 0 | 0 | 0 | 13 | 33.3 | 100.0 | 4.3 |
| 12/04 | at Detroit | 4 | 4 | 4 | 0 | 0 | 0 | 0 | 0 | 0 | 0 | 0 | 0 | 0 | 28 | 100.0 | 100.0 | 7.0 |
| 12/11 | at Tennessee | 2 | 2 | 1 | 1 | 0 | 0 | 0 | 0 | 0 | 0 | 0 | 0 | 0 | 15 | 100.0 | 100.0 | 7.5 |
| 12/18 | Dallas | 1 | 1 | 1 | 0 | 0 | 0 | 0 | 0 | 0 | 0 | 0 | 0 | 0 | 7 | 100.0 | 100.0 | 7.0 |
| 12/22 | at N.Y. Jets | 0 | 0 | 0 | 0 | 0 | 0 | 0 | 0 | 0 | 0 | 0 | 0 | 0 | 0 | 0.0 | 0.0 | 0.0 |
| 01/01 | at Houston | 0 | 0 | 0 | 0 | 0 | 0 | 0 | 0 | 0 | 0 | 0 | 0 | 0 | 0 | 0.0 | 0.0 | 0.0 |
| 01/07 | Tennessee | 0 | 0 | 0 | 0 | 0 | 0 | 0 | 0 | 0 | 0 | 0 | 0 | 0 | 0 | 0.0 | 0.0 | 0.0 |
| | TOTALS | 26 | 21 | 18 | 1 | 1 | 4 | 4 | 0 | 0 | 0 | 1 | 0 | 0 | 158 | 80.8 | 96.2 | 6.1 |

| W | EEK 1 | : JAC | JUAF | RS 22, COM | IMANDE | ERS 2 | 28 | | | | | | | | | | | | | | | S | EP | ТЕМВЕ | R 11, 2022 |
|----|-------|--|------|--------------|--------|-------|-----|-----|-----|-----|--------|------------|----|-------|-------|------|--------------|--------|-------|-----|-----|-----|-----|--------|--------------|
| 1 | 🖣 JAC | JUAR | S | | | | | | | | | | V | V COI | MMAI | NDEF | RS | | | | | | | | |
| # | RECD | LOST | POSS | OBTAINED | BEGAN | PLAYS | YDS | PEN | NET | 1ST | ENDED | GIVEN UP | # | RECD | LOST | POSS | OBTAINED | BEGAN | PLAYS | YDS | PEN | NET | 1ST | ENDED | GIVEN UP |
| 1 | 15:00 | 11:57 | 3:03 | Kickoff | JAX 25 | 7 | 60 | 0 | 60 | 4 | WAS 15 | Field Goal | 1 | 11:57 | 07:36 | 4:21 | Kickoff | WAS 26 | 8 | 74 | 0 | 74 | 4 | JAX 3 | Touchdown |
| 2 | 07:36 | 04:18 | 3:18 | Kickoff | JAX 25 | 6 | 8 | -10 | -2 | 1 | JAX 23 | Punt | 2 | 04:18 | 11:47 | 7:31 | Punt | WAS 29 | 14 | 54 | 17 | 71 | 6 | JAX 7 | Touchdown |
| 3 | 11:47 | 10:42 | 1:05 | Kickoff | JAX 25 | 3 | 5 | 0 | 5 | 0 | JAX 30 | Punt | 3 | 10:42 | 09:07 | 1:35 | Punt | WAS 28 | 3 | 3 | 0 | 3 | 0 | WAS 31 | Punt |
| 4 | 09:07 | 04:59 | 4:08 | Punt | JAX 29 | 8 | 47 | 21 | 68 | 4 | WAS 3 | Downs | 4 | 04:59 | 01:22 | 3:37 | Downs | WAS 3 | 8 | 58 | 0 | 58 | 3 | JAX 39 | Fumble |
| 5 | 01:22 | 00:16 | 1:06 | Fumble | JAX 34 | 10 | 52 | -5 | 47 | 3 | WAS 19 | Missed FG | 5 | 00:16 | 00:00 | 0:16 | Missed FG | WAS 27 | 1 | -1 | 0 | -1 | 0 | WAS 27 | End Half |
| 6 | 11:58 | 08:50 | 3:08 | Punt | JAX 20 | 6 | 80 | 0 | 80 | 4 | WAS 3 | Touchdown | 6 | 15:00 | 11:58 | 3:02 | Kickoff | WAS 25 | 5 | 7 | 0 | 7 | 1 | WAS 32 | Punt |
| 7 | 06:45 | 01:16 | 5:29 | Punt | JAX 20 | 11 | 50 | 5 | 55 | 4 | WAS 25 | Field Goal | 7 | 08:50 | 06:45 | 2:05 | Kickoff | WAS 25 | 5 | 12 | 6 | 18 | 1 | WAS 43 | Punt |
| 8 | 14:19 | 12:04 | 2:15 | Interception | WAS 45 | 6 | 31 | -12 | 19 | 1 | WAS 26 | Field Goal | 8 | 01:16 | 14:19 | 1:57 | Kickoff | WAS 25 | 4 | 9 | 5 | 14 | 1 | WAS 39 | Interception |
| 9 | 11:52 | 11:45 | 0:07 | Interception | WAS 11 | 1 | 11 | 0 | 11 | 1 | WAS 11 | Touchdown | 9 | 12:04 | 11:52 | 0:12 | Kickoff | WAS 25 | 1 | 0 | 0 | 0 | 0 | WAS 25 | Interception |
| 10 | 09:36 | 06:48 | 2:48 | Kickoff | JAX 25 | 4 | 27 | 0 | 27 | 1 | WAS 48 | Punt | 10 | 11:45 | 09:36 | 2:09 | Kickoff | WAS 22 | 4 | 78 | 0 | 78 | 2 | JAX 49 | Touchdown |
| 11 | 01:46 | 46 01:10 0:36 Kickoff JAX 25 4 12 7 19 1 JAX 44 Interception | | | | | | | | | | | | | 01:46 | 5:02 | Punt | WAS 10 | 13 | 90 | 0 | 90 | 7 | JAX 24 | Touchdown |
| | | 12 | | | | | | | | | | | | | 00:00 | 1:10 | Interception | WAS 26 | 4 | 6 | 5 | 11 | 1 | WAS 38 | End Game |

| | WEE | EK 2 | : JAG | UAR | S 24, COLT | S 0 | | | | | | | | | | | | | | | | | : | SEF | ТЕМВЕ | R 18, 2022 |
|---|----------|------|-------|------|--------------|--------|-------|-----|-----|-----|-----|--------|------------|----|-------|-------|------|----------|--------|-------|-----|-----|-----|-----|--------|--------------|
| | S | JAG | UAR | S | | | | | | | | | | 0 |) COL | .TS | | | | | | | | | | |
| ı | # RE | CD | LOST | POSS | OBTAINED | BEGAN | PLAYS | YDS | PEN | NET | 1ST | ENDED | GIVEN UP | # | RECD | LOST | POSS | OBTAINED | BEGAN | PLAYS | YDS | PEN | NET | 1ST | ENDED | GIVEN UP |
| ſ | 1 11 | 1:32 | 02:21 | 9:11 | Interception | JAX 32 | 15 | 68 | 0 | 68 | 5 | IND 10 | Touchdown | 1 | 15:00 | 11:32 | 3:28 | Kickoff | IND 25 | 7 | 35 | 0 | 35 | 2 | JAX 40 | Interception |
| | 2 15 | 5:00 | 13:30 | 1:30 | Punt | JAX 16 | 3 | 0 | 0 | 0 | 0 | JAX 16 | Punt | 2 | 02:21 | 00:00 | 2:21 | Kickoff | IND 38 | 3 | 5 | 0 | 5 | 0 | IND 43 | Punt |
| | 3 11 | 1:32 | 07:52 | 3:40 | Punt | JAX 21 | 6 | 89 | -10 | 79 | 4 | IND 37 | Touchdown | 3 | 13:30 | 11:32 | 1:58 | Punt | IND 44 | 3 | -6 | 0 | -6 | 0 | IND 38 | Punt |
| | 4 05 | 5:43 | 01:43 | 4:00 | Punt | JAX 25 | 10 | 41 | 0 | 41 | 3 | IND 34 | Field Goal | 4 | 07:52 | 05:43 | 2:09 | Kickoff | IND 22 | 3 | 9 | -5 | 4 | 0 | IND 26 | Punt |
| | 5 00 | 0:12 | 00:00 | 0:12 | Punt | JAX 17 | 1 | -1 | 0 | -1 | 0 | JAX 17 | End Half | 5 | 01:43 | 00:12 | 1:31 | Kickoff | IND 25 | 5 | 25 | -5 | 20 | 1 | IND 45 | Punt |
| ſ | 6 15 | 5:00 | 10:09 | 4:51 | Kickoff | JAX 25 | 8 | 29 | -5 | 24 | 2 | JAX 49 | Punt | 6 | 10:09 | 07:59 | 2:10 | Punt | IND 20 | 5 | 21 | 0 | 21 | 1 | IND 41 | Punt |
| П | 7 07 | 7:59 | 00:17 | 7:42 | Punt | JAX 8 | 12 | 82 | 10 | 92 | 7 | IND 5 | Touchdown | 7 | 00:17 | 10:29 | 4:48 | Kickoff | IND 23 | 10 | 70 | -6 | 64 | 3 | JAX 13 | Downs |
| | B 10 | 0:29 | 08:21 | 2:08 | Downs | JAX 13 | 3 | 7 | 0 | 7 | 0 | JAX 20 | Punt | 8 | 08:21 | 06:16 | 2:05 | Punt | IND 33 | 7 | 59 | 0 | 59 | 2 | JAX 8 | Downs |
| | 9 06 | 5:16 | 05:12 | 1:04 | Downs | JAX 9 | 3 | 2 | 0 | 2 | 0 | JAX 11 | Punt | 9 | 05:12 | 04:24 | 0:48 | Punt | JAX 42 | 2 | 0 | 0 | 0 | 0 | JAX 42 | Interception |
| | 10 04 | 4:24 | 02:37 | 1:47 | Interception | JAX 46 | 3 | 5 | 0 | 5 | 0 | IND 49 | Punt | 10 | 02:37 | 02:31 | 0:06 | Punt | IND 13 | 1 | 0 | 0 | 0 | 0 | IND 13 | Interception |
| Г | 11 02 | 2:31 | 00:21 | 2:10 | Interception | IND 34 | 4 | 9 | 0 | 9 | 0 | IND 29 | Downs | 11 | 00:21 | 00:00 | 0:21 | Downs | IND 25 | 2 | -3 | 0 | -3 | 0 | IND 26 | End Game |

| ٧ | VEEK 3 | 3: JAG | UAR | S 38, CHAI | RGERS | 10 | | | | | | | | | | | | | | | | | SEP | ТЕМВЕ | R 25, 2022 |
|----|--------|---|------|--------------|--------|-------|-----|-----|-----|-----|--------|------------|----|-------|-------|------|----------|--------|-------|-----|-----|-----|-----|--------|--------------|
| | 🌄 JA(| GUAR | S | | | | | | | | | | | CH/ | ARGEF | RS | | | | | | | | | |
| # | RECD | LOST | POSS | OBTAINED | BEGAN | PLAYS | YDS | PEN | NET | 1ST | ENDED | GIVEN UP | # | RECD | LOST | POSS | OBTAINED | BEGAN | PLAYS | YDS | PEN | NET | 1ST | ENDED | GIVEN UP |
| 1 | 15:00 | 12:08 | 2:52 | Kickoff | JAX 25 | 6 | 31 | 5 | 36 | 2 | LAC 39 | Downs | 1 | 12:08 | 10:40 | 1:28 | Downs | LAC 40 | 3 | 3 | 0 | 3 | 0 | LAC 43 | Punt |
| 2 | 10:40 | 07:18 | 3:22 | Punt | JAX 15 | 5 | 20 | 0 | 20 | 1 | JAX 35 | Punt | 2 | 07:18 | 05:11 | 2:07 | Punt | LAC 15 | 3 | 19 | -10 | 9 | 0 | LAC 24 | Punt |
| 3 | 05:11 | 14:57 | 5:14 | Punt | JAX 33 | 12 | 68 | -5 | 63 | 4 | LAC 4 | Field Goal | 3 | 14:57 | 14:41 | 0:16 | Kickoff | LAC 9 | 1 | 0 | 0 | 0 | 0 | LAC 9 | Interception |
| 4 | 14:41 | 13:52 | 0:49 | Interception | LAC 5 | 4 | 0 | 0 | 0 | 0 | LAC 5 | Field Goal | 4 | 13:52 | 12:21 | 1:31 | Kickoff | LAC 25 | 5 | 3 | 0 | 3 | 1 | LAC 39 | Fumble |
| 5 | 12:21 | 10:23 | 1:58 | Fumble | LAC 28 | 5 | 28 | 0 | 28 | 2 | LAC 14 | Touchdown | 5 | 10:23 | 06:10 | 4:13 | Kickoff | LAC 25 | 9 | 75 | 0 | 75 | 5 | JAX 15 | Touchdown |
| 6 | 06:10 | 01:02 | 5:08 | Kickoff | JAX 25 | 11 | 70 | 0 | 70 | 3 | LAC 5 | Field Goal | 6 | 01:02 | 00:11 | 0:51 | Kickoff | LAC 25 | 4 | 16 | -5 | 11 | 1 | LAC 36 | Punt |
| 7 | 00:11 | 00:00 | 0:11 | Punt | JAX 21 | 1 | -1 | 0 | -1 | 0 | JAX 21 | End Half | 7 | 15:00 | 11:51 | 3:09 | Kickoff | LAC 25 | 10 | 78 | -10 | 68 | 2 | JAX 7 | Field Goal |
| 8 | 11:51 | 10:38 | 1:13 | Kickoff | JAX 25 | 5 | 75 | 0 | 75 | 2 | | Touchdown | 8 | 10:38 | 09:42 | 0:56 | Kickoff | LAC 25 | 3 | 6 | 0 | 6 | 0 | LAC 31 | Punt |
| 9 | 09:42 | 99:42 01:15 8:27 Punt JAX 40 14 55 5 60 6 LAC 4 Touchdo | | | | | | | | | | | | | 14:04 | 2:11 | Kickoff | LAC 25 | 7 | 53 | -10 | 43 | 1 | JAX 32 | Downs |
| 10 | 14:04 | 04:54 | 9:10 | Downs | JAX 32 | 14 | 68 | 0 | 68 | 5 | LAC 11 | Touchdown | 10 | 04:54 | 00:03 | 4:51 | Kickoff | LAC 25 | 14 | 59 | 5 | 64 | 6 | JAX 11 | Downs |
| 1 | 00:03 | 00:03 00:00 0:03 Downs JAX 11 1 -1 0 -1 0 JAX 11 End Game | | | | | | | | | | | | | | | | | | | | | | | |

| W | IEEK 4 | : JAG | UARS | S 21, EA | GLES 2 | 9 | | | | | | | | | | | | | | | | | C | СТОВ | ER 2, 2022 |
|-----|--------|---|------|----------|--------|-------|-----|-----|-----|-----|--------|--------------|----|-------|-------|------|--------------|--------|-------|-----|-----|-----|-----|--------|--------------|
| 100 | 🕏 JAG | UARS | | | | | | | | | | | A. | ₹ EAG | ELES | | | | | | | | | | |
| # | RECD | LOST | POSS | OBTAINED | BEGAN | PLAYS | YDS | PEN | NET | 1ST | ENDED | GIVEN UP | # | RECD | LOST | POSS | OBTAINED | BEGAN | PLAYS | YDS | PEN | NET | 1ST | ENDED | GIVEN UP |
| 1 | 15:00 | 14:00 | 1:00 | Kickoff | JAX 23 | 3 | 5 | 0 | 5 | 0 | JAX 28 | Punt | 1 | 14:00 | 11:15 | 2:45 | Punt | PHI 21 | 6 | 20 | -5 | 15 | 1 | PHI 36 | Interception |
| 2 | 08:22 | 03:50 | 4:32 | Punt | JAX 20 | 8 | 80 | 0 | 80 | 4 | PHI 4 | Touchdown | 2 | 11:15 | 08:22 | 2:53 | Kickoff | PHI 29 | 5 | 18 | 0 | 18 | 1 | PHI 47 | Punt |
| 3 | 01:14 | 13:26 | 2:48 | Downs | JAX 40 | 6 | 15 | 0 | 15 | 1 | PHI 34 | Fumble | 3 | 03:50 | 01:14 | 2:36 | Kickoff | PHI 22 | 5 | 38 | 0 | 38 | 1 | JAX 40 | Downs |
| 4 | 09:13 | 08:24 | 0:49 | Kickoff | JAX 25 | 3 | 0 | 0 | 0 | 0 | JAX 25 | Punt | 4 | 13:26 | 09:13 | 4:13 | Fumble | PHI 43 | 7 | 62 | -5 | 57 | 4 | JAX 3 | Touchdown |
| 5 | 03:55 | 03:00 | 0:55 | Kickoff | JAX 25 | 3 | 9 | 0 | 9 | 0 | JAX 34 | Fumble | 5 | 08:24 | 03:55 | 4:29 | Punt | PHI 29 | 9 | 66 | 5 | 71 | 5 | JAX 10 | Touchdown |
| 6 | 00:26 | 00:00 | 0:26 | Kickoff | JAX 25 | 1 | 3 | 0 | 3 | 0 | JAX 25 | End Half | 6 | 03:00 | 00:26 | 2:34 | Fumble | JAX 35 | 8 | 35 | 0 | 35 | 3 | JAX 10 | Touchdown |
| 7 | 12:41 | 11:39 | 1:02 | Punt | JAX 17 | 3 | 0 | 0 | 0 | 0 | JAX 17 | Punt | 7 | 15:00 | 12:41 | 2:19 | Kickoff | PHI 30 | 4 | 23 | 0 | 23 | 1 | JAX 47 | Punt |
| 8 | 09:42 | 04:17 | 5:25 | Punt | JAX 28 | 9 | 51 | 5 | 56 | 4 | PHI 16 | Interception | 8 | 11:39 | 09:42 | 1:57 | Punt | PHI 22 | 3 | 7 | 0 | 7 | 0 | PHI 29 | Punt |
| 9 | 13:42 | 12:06 | 1:36 | Kickoff | JAX 20 | 3 | 3 | 0 | 3 | 1 | JAX 31 | Fumble | 9 | 04:17 | 13:42 | 5:35 | Interception | PHI 12 | 11 | 50 | 28 | 78 | 4 | JAX 10 | Field Goal |
| 10 | 08:49 | | | | | | | | | | | | | | 08:49 | 3:17 | Fumble | JAX 24 | 6 | 24 | 0 | 24 | 2 | JAX 5 | Touchdown |
| 11 | 01:54 | 01:54 01:48 0:06 Downs JAX 21 1 -7 0 -7 0 JAX 21 Fumble | | | | | | | | | | | | 07:19 | 01:54 | 5:25 | Kickoff | PHI 25 | 11 | 54 | 0 | 54 | 3 | JAX 21 | Downs |
| | | | | | | | | | | | | | 12 | 01:48 | 00:00 | 1:48 | Fumble | JAX 13 | 3 | -3 | 0 | -3 | 0 | JAX 15 | End Game |

| ١ | WEEK 5: JAGUARS 6, TEXANS 13 | | | | | | | | | | | | | | | | | | | | | | C | СТОВЕ | R 9, 2022 |
|---|--|-------|------|---------|--------|----|----|-----|----|---|--------|--------------|----|--------------|-------|------|--------------|--------|-------|-----|-----|-----|-----|--------|------------|
| | 💎 JAG | UARS | 5 | | | | | | | | | | Ę. | ∤ TE> | ANS | | | | | | | | | | |
| # | # RECD LOST POSS OBTAINED BEGAN PLAYS YDS PEN NET 1ST ENDED GIVEN UP # | | | | | | | | | | | | | | LOST | POSS | OBTAINED | BEGAN | PLAYS | YDS | PEN | NET | 1ST | ENDED | GIVEN UP |
| 1 | 1 13:58 12:21 1:37 Punt JAX 20 3 1 0 1 0 JAX 21 Punt 1 | | | | | | | | | | | | | | 13:58 | 1:02 | Kickoff | HOU 25 | 3 | 4 | 0 | 4 | 0 | HOU 29 | Punt |
| 2 | 10:13 07:10 3:03 Punt JAX 3 6 54 0 54 2 HOU 43 Punt 2 | | | | | | | | | | | | | | | 2:08 | Punt | HOU 31 | 4 | 21 | 0 | 21 | 1 | JAX 48 | Punt |
| 3 | | | | | | | | | | | | | | | | 1:45 | Punt | HOU 4 | 4 | 22 | 0 | 22 | 1 | HOU 26 | Punt |
| 4 | 12:24 | | | | | | | | | | | | | | | | Kickoff | HOU 25 | 8 | 44 | 0 | 44 | 2 | JAX 31 | Field Goal |
| 5 | 03:23 | 00:06 | 3:17 | Kickoff | JAX 23 | 9 | 66 | -15 | 51 | 3 | HOU 26 | Field Goal | 5 | 08:07 | 03:23 | 4:44 | Downs | HOU 37 | 8 | 30 | 0 | 30 | 3 | JAX 33 | Field Goal |
| 6 | 15:00 | 10:04 | 4:56 | Kickoff | JAX 25 | 9 | 68 | 0 | 68 | 3 | H0U 7 | Interception | 6 | 00:06 | 00:00 | 0:06 | Kickoff | HOU 25 | 1 | -1 | 0 | -1 | 0 | HOU 25 | End Half |
| 7 | 01:54 | 12:27 | 4:27 | Punt | JAX 9 | 10 | 48 | 5 | 53 | 3 | HOU 38 | Downs | 7 | 10:04 | 01:54 | 8:10 | Interception | HOU 2 | 12 | 49 | 0 | 49 | 3 | JAX 49 | Punt |
| 8 | | | | | | | | | | | | | | | 10:21 | 2:06 | Downs | HOU 38 | 3 | 4 | 0 | 4 | 0 | HOU 42 | Punt |
| 9 | 03:11 | | | | | | | | | | | | | | | 6:48 | Punt | HOU 26 | 12 | 74 | 0 | 74 | 5 | JAX 1 | Touchdown |
| 1 | 00:41 | 00:00 | 0:41 | Punt | JAX 13 | 7 | 34 | 0 | 34 | 3 | JAX 47 | Interception | 10 | 01:41 | 00:41 | 1:00 | Downs | | 3 | 1 | 0 | 1 | 0 | JAX 49 | Punt |
| | | | | | | | | | | | | | | | | | | | | | | | | | |

| WEEK 6: JAGUARS 27, COLTS 34 STAGUARS A STAGUARS | | | | | | | | | | | | | | | | | | | | | | C | СТОВЕ | R 16, 2022 | |
|--|---|-------|-------|---------|--------|----|----|----|----|---|--------|-----------|---|-------|-------|------|----------|--------|-------|-----|-----|-----|-------|------------|------------|
| 100 | ₽ JAG | UARS | | | | | | | | | | | (| U co | LTS | | | | | | | | | | |
| # | # RECD LOST POSS OBTAINED BEGAN PLAYS YDS PEN NET 1ST ENDED GIVEN UP # RI | | | | | | | | | | | | | | LOST | POSS | OBTAINED | BEGAN | PLAYS | YDS | PEN | NET | 1ST | ENDED | GIVEN UP |
| 1 | I 12:11 09:04 3:07 Punt JAX 15 6 45 0 45 2 IND 40 Punt 1 11 2 07:18 03:48 3:30 Punt JAX 44 6 56 0 56 4 IND 1 Touchdown 2 0 | | | | | | | | | | | | | | 12:11 | 2:49 | Kickoff | IND 14 | 7 | 48 | -10 | 38 | 2 | JAX 48 | Punt |
| 2 | 2 07:18 03:48 3:30 Punt JAX 44 6 56 0 56 4 IND 1 Touchdown 2 0 | | | | | | | | | | | | | | 07:18 | 1:46 | Punt | IND 10 | 3 | 9 | 0 | 9 | 0 | IND 19 | Punt |
| 3 | 3 13:56 11:27 2:29 Kickoff JAX 25 4 70 5 75 2 JAX 39 Touchdown 3 0 | | | | | | | | | | | | | | 13:56 | 4:52 | Kickoff | IND 23 | 13 | 67 | 0 | 67 | 4 | JAX 10 | Field Goal |
| 4 | 13:56 11:27 2:29 Kickoff JAX 25 4 70 5 75 2 JAX 39 Touchdown 3 0 08:43 06:34 2:09 Punt JAX 12 3 0 0 0 0 JAX 12 Punt 4 | | | | | | | | | | | | | | 08:43 | 2:44 | Kickoff | IND 25 | 6 | 41 | -10 | 31 | 2 | JAX 44 | Punt |
| 5 | 02:06 | 01:31 | 0:35 | Kickoff | JAX 23 | 3 | -4 | 0 | -4 | 0 | JAX 19 | Punt | 5 | 06:34 | 02:06 | 4:28 | Punt | IND 46 | 8 | 55 | -1 | 54 | 4 | JAX 4 | Touchdown |
| 6 | 00:21 | 00:00 | 0:21 | Kickoff | JAX 25 | 1 | -1 | 0 | -1 | 0 | JAX 25 | End Half | 6 | 01:31 | 00:21 | 1:10 | Punt | IND 39 | 9 | 37 | 0 | 37 | 2 | JAX 24 | Field Goal |
| 7 | 15:00 | 10:55 | 4:05 | Kickoff | JAX 25 | 7 | 75 | 0 | 75 | 5 | IND 2 | Touchdown | 7 | 10:55 | 05:44 | 5:11 | Kickoff | IND 25 | 10 | 60 | 15 | 75 | 6 | JAX 3 | Touchdown |
| 8 | 05:44 | 01:09 | 4:35 | Kickoff | JAX 19 | 9 | 47 | 0 | 47 | 3 | IND 32 | Downs | 8 | 01:09 | 12:47 | 3:22 | Downs | IND 34 | 9 | 51 | 15 | 66 | 5 | JAX 10 | Touchdown |
| 9 | 12:47 | 02:44 | 10:03 | Kickoff | JAX 16 | 18 | 72 | 12 | 84 | 8 | IND 4 | Touchdown | 9 | 02:44 | 00:17 | 2:27 | Kickoff | IND 34 | 11 | 66 | 0 | 66 | 4 | JAX 32 | Touchdown |
| 10 | 00:17 | 00:00 | 0:17 | Kickoff | JAX 25 | 2 | 13 | 0 | 13 | 1 | JAX 41 | Fumble | | | | | | | | | | | | | |

| W | WEEK 7: JAGUARS 17, GIANTS 23 Solution JAGUARS | | | | | | | | | | | | | | | | | | | | | | (| ОСТОВЕ | R 23, 2022 |
|-----|---|-------|------|---------|--------|----|----|----|----|---|--------|----------|---|-------|-------|------|----------|--------|-------|-----|-----|-----|-----|--------|------------|
| 100 | 🗞 JA(| GUAR | S | | | | | | | | | | | 👊 GIA | ANTS | | | | | | | | | | |
| # | RECD LOST POSS OBTAINED BEGAN PLAYS YDS PEN NET 1ST ENDED GIVEN UP # | | | | | | | | | | | | | | LOST | POSS | OBTAINED | BEGAN | PLAYS | YDS | PEN | NET | 1ST | ENDED | GIVEN UP |
| 1 | 10:21 06:58 3:23 Kickoff JAX 30 6 70 0 70 5 NYG 7 Touchdown 1 | | | | | | | | | | | | | | 10:21 | 4:39 | Kickoff | NYG 25 | 9 | 75 | 0 | 75 | 4 | JAX 32 | Touchdown |
| 2 | | | | | | | | | | | | | | | 04:07 | 2:51 | Kickoff | NYG 25 | 7 | 20 | 0 | 20 | 2 | NYG 45 | Punt |
| 3 | 04:07 13:23 5:44 Punt JAX 21 12 70 0 70 4 NYG 9 Field Goal 2 07:27 03:26 4:01 Kickoff JAX 19 8 81 -5 76 4 NYG 17 Fumble 3 | | | | | | | | | | | | | | 07:27 | 5:56 | Kickoff | NYG 25 | 10 | 69 | -9 | 60 | 3 | JAX 15 | Field Goal |
| 4 | 00:28 | 00:00 | 0:28 | Kickoff | JAX 25 | 5 | 25 | 0 | 25 | 1 | | Downs | 4 | 03:26 | 00:28 | 2:58 | Fumble | NYG 20 | 12 | 65 | 0 | 65 | 4 | JAX 15 | Field Goal |
| 5 | 15:00 11:45 3:15 Kickoff JAX 27 7 66 7 73 4 NYG 1 Touchdown | | | | | | | | | | | | | 11:45 | 06:20 | 5:25 | Kickoff | NYG 25 | 11 | 61 | 11 | 72 | 4 | JAX 3 | Downs |
| 6 | 06:20 | 04:53 | 1:27 | Downs | JAX 4 | 3 | 6 | 0 | 6 | 0 | JAX 10 | Punt | 6 | 04:53 | 01:51 | 3:02 | Punt | NYG 33 | 5 | 16 | 5 | 21 | 1 | JAX 46 | Punt |
| 7 | 01:51 11:25 5:26 Punt JAX 20 12 70 -10 60 3 NYG 20 Downs | | | | | | | | | | | | | | 05:31 | 5:54 | Downs | NYG 21 | 10 | 69 | 10 | 79 | 6 | JAX 1 | Touchdown |
| 8 | 05:31 | 04:29 | 1:02 | Kickoff | JAX 25 | 3 | 10 | -5 | 5 | 0 | JAX 30 | Punt | 8 | 04:29 | 01:04 | 3:25 | Punt | NYG 23 | 9 | 61 | 0 | 61 | 3 | JAX 16 | Field Goal |
| 9 | ∩1·∩4 | กก·กก | 1.04 | Kickoff | JAX 25 | 10 | 54 | 20 | 74 | 6 | NYG 17 | End Game | Г | | | | | | | | | | | | |

| W | WEEK 8: JAGUARS 17, BRONCOS 21 | | | | | | | | | | | | | | | | | | | | | | 00 | ТОВЕ | R 30, 2022 |
|----|---|-------|------|----------|--------|-------|-----|-----|-----|-----|--------|--------------|----|-------|-------|------|--------------|--------|-------|-----|-----|-----|-----|--------|--------------|
| 15 | 💝 JAC | SUAR | S | | | | | | | | | | 4 | ► BR0 | ONCO | S | | | | | | | | | |
| # | RECD | LOST | POSS | OBTAINED | BEGAN | PLAYS | YDS | PEN | NET | 1ST | ENDED | GIVEN UP | # | RECD | LOST | POSS | OBTAINED | BEGAN | PLAYS | YDS | PEN | NET | 1ST | ENDED | GIVEN UP |
| 1 | 13:28 | 11:08 | 2:20 | Punt | JAX 27 | 4 | 9 | 5 | 14 | 1 | JAX 41 | Punt | 1 | 15:00 | 13:28 | 1:32 | Kickoff | DEN 22 | 3 | -3 | 0 | -3 | 0 | DEN 19 | Punt |
| 2 | 10:36 07:40 2:56 Interception DEN 37 5 47 -10 37 2 DEN 22 Touchdown 2 | | | | | | | | | | | | | | 10:36 | 0:32 | Punt | DEN 17 | 2 | 2 | 0 | 2 | 0 | DEN 19 | Interception |
| 3 | 05:04 12:42 7:22 Punt JAX 19 13 44 36 80 8 DEN 1 Interception 3 | | | | | | | | | | | | | | 05:04 | 2:36 | Kickoff | DEN 25 | 4 | 22 | -15 | 7 | 0 | DEN 32 | Punt |
| 4 | 10:52 08:43 2:09 Punt JAX 27 6 54 0 54 1 DEN 19 Field Goal 4 | | | | | | | | | | | | | | 10:52 | 1:50 | Interception | DEN 20 | 3 | 9 | -4 | 5 | 0 | DEN 25 | Punt |
| 5 | 02:44 01:01 1:43 Kickoff JAX 33 7 24 -9 15 2 JAX 48 Punt 5 | | | | | | | | | | | | | | 02:44 | 5:59 | Kickoff | DEN 25 | 11 | 75 | 0 | 75 | 5 | JAX 6 | Touchdown |
| 6 | 15:00 | 09:29 | 5:31 | Kickoff | JAX 24 | 8 | 29 | 0 | 29 | 2 | DEN 47 | Punt | 6 | 01:01 | 00:00 | 1:01 | Punt | DEN 9 | 9 | 36 | 0 | 36 | 3 | DEN 45 | Downs |
| 7 | 05:07 | 02:06 | 3:01 | Kickoff | JAX 25 | 5 | 14 | 5 | 19 | 2 | JAX 44 | Punt | 7 | 09:29 | 05:07 | 4:22 | Punt | DEN 2 | 9 | 98 | 0 | 98 | 5 | JAX 1 | Touchdown |
| 8 | 00:30 | 14:20 | 1:10 | Punt | JAX 39 | 3 | 3 | -5 | -2 | 0 | JAX 37 | Punt | 8 | 02:06 | 00:30 | 1:36 | Punt | DEN 25 | 3 | -6 | 0 | -6 | 0 | DEN 19 | Punt |
| 9 | 12:51 08:18 4:33 Punt | | | | | | | | | | | | | 14:20 | 12:51 | 1:29 | Punt | DEN 20 | 3 | 8 | -5 | 3 | 0 | DEN 23 | Punt |
| 10 | | | | | | | | | | | | | | 08:18 | 07:06 | 1:12 | Punt | DEN 7 | 3 | 0 | 0 | 0 | 0 | DEN 7 | Punt |
| 11 | 01:43 | 01:36 | 0:07 | Kickoff | JAX 25 | 1 | 0 | 0 | 0 | 0 | JAX 25 | Interception | 11 | 03:54 | 01:43 | 2:11 | Kickoff | DEN 20 | 7 | 80 | 0 | 80 | 4 | JAX 2 | Touchdown |
| | | | | | | | | | | | | | 12 | 01:36 | 00:00 | 1:36 | Interception | JAX 35 | 4 | 10 | 0 | 10 | 1 | JAX 26 | End Game |

| W | WEEK 9: JAGUARS 27, RAIDERS 20 Spaguars | | | | | | | | | | | | | | | | | | | | | | N | OVEMB | ER 6, 2022 |
|-------------------------|--|-------|------|----------|--------|-------|-----|-----|-----|-----|-------|------------|-----|-------|-------|------|-----------|-------|-------|-----|-----|-----|-----|--------|------------|
| 13 | 🖣 JAG | UARS | | | | | | | | | | | No. | RAII | DERS | | | | | | | | | | |
| # | RECD | LOST | POSS | OBTAINED | BEGAN | PLAYS | YDS | PEN | NET | 1ST | ENDED | GIVEN UP | # | RECD | LOST | POSS | OBTAINED | BEGAN | PLAYS | YDS | PEN | NET | 1ST | ENDED | GIVEN UP |
| 1 | 13:31 10:13 3:18 Punt JAX 30 7 41 0 41 2 LV 26 Fumble 1 | | | | | | | | | | | | | | 13:31 | 1:29 | Kickoff | LV 25 | 3 | 0 | 0 | 0 | 0 | LV 25 | Punt |
| 2 | 04:45 03:04 1:41 Kickoff JAX 8 3 4 0 4 0 JAX 12 Punt 2 | | | | | | | | | | | | | | 04:45 | 5:28 | Fumble | LV 29 | 10 | 91 | -20 | 71 | 4 | JAX 25 | Touchdown |
| 3 | 3 14:08 12:33 1:35 Kickoff JAX 25 3 6 0 6 0 JAX 31 Punt 3 | | | | | | | | | | | | | | 14:08 | 3:56 | Punt | LV 45 | 8 | 36 | 0 | 36 | 2 | JAX 19 | Field Goal |
| 4 | 10:51 | 04:50 | 6:01 | Kickoff | JAX 25 | 10 | 75 | 0 | 75 | 5 | LV 1 | Touchdown | 4 | 12:33 | 10:51 | 1:42 | Punt | LV 31 | 3 | 69 | 0 | 69 | 2 | JAX 38 | Touchdown |
| 5 | 00:45 | 00:00 | 0:45 | Kickoff | JAX 25 | 8 | 49 | 0 | 49 | 2 | LV 26 | Field Goal | 5 | 04:50 | 00:45 | 4:05 | Kickoff | LV 25 | 10 | 55 | 0 | 55 | 4 | JAX 20 | Field Goal |
| 6 | 5 00:45 00:00 0:45 Kickoff JAX 25 8 49 0 49 2 LV 26 Field Goal 5 6 15:00 10:15 4:45 Kickoff LV 45 9 55 -10 45 4 LV 7 Touchdown 6 | | | | | | | | | | | | | | 07:02 | 3:13 | Kickoff | LV 18 | 5 | 22 | 0 | 22 | 1 | LV 40 | Punt |
| 7 | 07:02 | 14:56 | 7:06 | Punt | JAX 18 | 12 | 82 | 0 | 82 | 5 | LV 5 | Touchdown | 7 | 14:56 | 09:56 | 5:00 | Kickoff | LV 18 | 9 | 37 | 0 | 37 | 3 | JAX 45 | Punt |
| 8 09:56 07:28 2:28 Punt | | | | | | | | | | | | | | 07:28 | 06:19 | 1:09 | Punt | LV 27 | 3 | 3 | -5 | -2 | 0 | LV 25 | Punt |
| 9 | 9 06:19 03:03 3:16 Punt JAX 9 5 21 0 21 1 JAX 30 Punt 8 06:19 03:03 3:16 Punt JAX 18 9 59 0 59 3 LV 23 Missed FG 9 | | | | | | | | | | | | | | 02:25 | 0:38 | Missed FG | LV 31 | 4 | 8 | 0 | 8 | 0 | LV 39 | Downs |
| 10 | 02:25 | 01:03 | 1:22 | Downs | LV 39 | 4 | 9 | 0 | 9 | 0 | LV 30 | Field Goal | 10 | 01:03 | 00:08 | 0:55 | Kickoff | LV 25 | 4 | 0 | 0 | 0 | 0 | LV 18 | Fumble |
| 11 | 00:08 | 00:00 | 0:08 | Fumble | LV 14 | 1 | -1 | 0 | -1 | 0 | LV 14 | End Game | | | | | | | | | | | | | |



| ٧ | VEEK 1 | O: JA | GUA | RS 17, CHI | EFS 27 | 1 | | | | | | | | | | | | | | | | | NC | VEMBE | R 13, 2022 |
|----|---|-------|------|--------------|--------|-------|-----|-----|-----|-----|--------|-----------|----|--------|-------|------|-----------|-------|-------|-----|-----|-----|-----|--------|--------------|
| | W JAC | UAR | S | | | | | | | | | | 地 | ► CHII | EFS | | | | | | | | | | |
| # | RECD | LOST | POSS | OBTAINED | BEGAN | PLAYS | YDS | PEN | NET | 1ST | ENDED | GIVEN UP | # | RECD | LOST | POSS | OBTAINED | BEGAN | PLAYS | YDS | PEN | NET | 1ST | ENDED | GIVEN UP |
| 1 | 15:00 | 12:49 | 2:11 | Onside Kick | JAX 46 | 5 | 15 | 0 | 15 | 1 | KC 39 | Punt | 1 | 12:49 | 08:56 | 3:53 | Punt | KC 20 | 9 | 71 | 0 | 71 | 3 | JAX 13 | Fumble |
| 2 | 2 08:56 06:10 2:46 Fumble JAX 24 4 32 0 32 1 KC 44 Punt 2 | | | | | | | | | | | | | | 03:32 | 2:38 | Punt | KC 20 | 5 | 80 | 0 | 80 | 4 | JAX 6 | Touchdown |
| 3 | 3 03:32 01:12 2:20 Kickoff JAX 33 3 -6 0 -6 0 JAX 27 Punt 3 | | | | | | | | | | | | | | 14:35 | 1:37 | Punt | KC 21 | 5 | 12 | 0 | 12 | 1 | KC 33 | Punt |
| 4 | 4 14:35 11:18 3:17 Punt JAX 46 7 26 -5 21 1 KC 33 Missed FG 4 | | | | | | | | | | | | | | 09:55 | 1:23 | Missed FG | KC 41 | 3 | 59 | 0 | 59 | 2 | JAX 18 | Touchdown |
| 5 | 4 14:35 11:18 3:17 Punt JAX 46 7 26 5 21 1 KC 33 Missed FG 4 5 09:55 07:49 2:06 Kickoff JAX 25 3 13 -10 3 0 JAX 28 Punt 5 | | | | | | | | | | | | | | 06:25 | 1:24 | Punt | KC 37 | 3 | 6 | 0 | 6 | 0 | KC 43 | Punt |
| 6 | 6 06:25 03:21 3:04 Punt | | | | | | | | | | | | | | 00:46 | 2:35 | Punt | KC 14 | 8 | 76 | 10 | 86 | 6 | JAX 13 | Touchdown |
| 7 | 00:46 | 00:11 | 0:35 | Kickoff | JAX 39 | 5 | 61 | 0 | 61 | 3 | KC 3 | Touchdown | 7 | 00:11 | 00:07 | 0:04 | Kickoff | | 0 | 0 | 0 | 0 | 0 | | Fumble |
| 8 | 00:07 | 00:00 | 0:07 | Fumble | KC 32 | 2 | 9 | 0 | 9 | 0 | KC 23 | Missed FG | 8 | 05:46 | 00:38 | 5:08 | Kickoff | KC 25 | 10 | 75 | 0 | 75 | 4 | JAX 7 | Touchdown |
| 9 | 9 15:00 05:46 9:14 Kickoff JAX 25 17 63 -5 58 5 KC 17 Field Goal 9 | | | | | | | | | | | | | 12:08 | 07:55 | 4:13 | Punt | KC 7 | 8 | 43 | 0 | 43 | 3 | | Interception |
| 10 | 00:38 | 12:08 | 3:30 | Kickoff | JAX 25 | 6 | 24 | 0 | 24 | 2 | JAX 49 | Punt | 10 | 05:26 | 00:00 | 5:26 | Kickoff | KC 10 | 11 | 61 | 0 | 61 | 3 | JAX 28 | End Game |
| 1 | 07:55 | 05:26 | 2:29 | Interception | JAX 46 | 8 | 54 | 0 | 54 | 3 | KC 19 | Touchdown | | | | | | | | | | | | | |

| V | VEEK 1 | 2: JA(| SUAF | RS 28, R | AVENS | 27 | | | | | | | | | | | | | | | | | ИΟΊ | VEMBE | R 27, 2022 |
|---|--------|--------|------|----------|--------|-------|-----|-----|-----|-----|--------|------------|----|-------|------------|------|----------|--------|-------|-----|-----|-----|-----|--------|------------|
| * | 🐯 JAG | UARS | | | | | | | | | | | 级 | ≥ RAV | ENS | | | | | | | | | | |
| # | RECD | LOST | POSS | OBTAINED | BEGAN | PLAYS | YDS | PEN | NET | 1ST | ENDED | GIVEN UP | # | RECD | LOST | POSS | OBTAINED | BEGAN | PLAYS | YDS | PEN | NET | 1ST | ENDED | GIVEN UP |
| 1 09:23 06:01 3:22 Kickoff JAX 25 6 25 0 25 1 Downs 1 | | | | | | | | | | | | | 1 | 15:00 | 09:23 | 5:37 | Kickoff | BAL 25 | 11 | 70 | -5 | 65 | 3 | JAX 10 | Field Goal |
| 2 | 02:03 | 00:51 | 1:12 | Kickoff | JAX 25 | 3 | 5 | 0 | 5 | 0 | JAX 30 | Punt | 2 | 06:01 | 02:03 | 3:58 | Downs | | 8 | 38 | 0 | 38 | 2 | JAX 12 | Field Goal |
| 3 | 11:52 | 09:57 | 1:55 | Fumble | | 4 | 50 | 0 | 50 | 3 | BAL 28 | Touchdown | 3 | 00:51 | 11:52 | 3:59 | Punt | BAL 20 | 7 | 30 | 0 | 30 | 1 | | Fumble |
| 4 | 04:51 | 00:09 | 4:42 | Kickoff | JAX 25 | 12 | 71 | 0 | 71 | 4 | BAL 4 | Field Goal | 4 | 09:57 | 04:51 | 5:06 | Kickoff | BAL 25 | 12 | 38 | 0 | 38 | 3 | JAX 37 | Field Goal |
| 5 | 15:00 | 13:20 | 1:40 | Kickoff | JAX 25 | 3 | 7 | 0 | 7 | 0 | JAX 32 | Punt | 5 | 00:09 | 00:00 | 0:09 | Kickoff | BAL 29 | 1 | -1 | 0 | -1 | 0 | BAL 29 | End Half |
| 6 | 07:51 | 06:09 | 1:42 | Kickoff | JAX 25 | 3 | 9 | -4 | 5 | 0 | JAX 30 | Punt | 6 | 13:20 | 07:51 | 5:29 | Punt | BAL 20 | 10 | 74 | 0 | 74 | 4 | JAX 6 | Field Goal |
| 7 | 02:44 | 00:19 | 2:25 | Punt | JAX 20 | 4 | 5 | 0 | 5 | 1 | JAX 28 | Fumble | 7 | 06:09 | 02:44 | 3:25 | Punt | BAL 2 | 8 | 40 | 5 | 45 | 4 | BAL 47 | Punt |
| 8 | 13:07 | 05:55 | 7:12 | Kickoff | JAX 25 | 14 | 75 | 0 | 75 | 5 | BAL 1 | Touchdown | 8 | 00:19 | 13:07 | 2:12 | Fumble | JAX 25 | 7 | 25 | 0 | 25 | 3 | JAX 1 | Touchdown |
| 9 | 05:42 | 04:19 | 1:23 | Fumble | BAL 16 | 4 | 5 | 0 | 5 | 0 | BAL 11 | Field Goal | 9 | 05:55 | 05:42 | 0:13 | Kickoff | BAL 6 | 1 | 4 | 0 | 4 | 0 | BAL 6 | Fumble |
| 10 | 02:02 | 00:14 | 1:48 | Kickoff | JAX 25 | 10 | 80 | -5 | 75 | 4 | BAL 10 | Touchdown | 10 | 04:19 | 02:02 | 2:17 | Kickoff | BAL 25 | 6 | 85 | -10 | 75 | 3 | JAX 12 | Touchdown |
| | | | | | | | | | | | | | 11 | 00:14 | 00:00 | 0:14 | Kickoff | BAL 39 | 2 | 12 | 0 | 12 | 1 | JAX 49 | Missed FG |

| ١ | VEEK ' | 13: JA | GUA | RS 14, L | IONS 4 | 0 | | | | | | | | | | | | | | | | | D | ЕСЕМВ | ER 4, 2022 |
|---|--------|--------|------|----------|--------|-------|-----|-----|-----|-----|--------|------------|---|-------|-------|------|----------|--------|-------|-----|-----|-----|-----|--------|------------|
| | | | | | | | | | | | | | | 🔑 LIO | NS | | | | | | | | | | |
| # | RECD | LOST | POSS | OBTAINED | BEGAN | PLAYS | YDS | PEN | NET | 1ST | ENDED | GIVEN UP | # | RECD | LOST | POSS | OBTAINED | BEGAN | PLAYS | YDS | PEN | NET | 1ST | ENDED | GIVEN UP |
| 1 | 15:00 | 14:08 | 0:52 | Kickoff | JAX 21 | 2 | 17 | 0 | 17 | 0 | JAX 25 | Fumble | 1 | 14:08 | 10:55 | 3:13 | Fumble | JAX 38 | 7 | 38 | 0 | 38 | 4 | JAX 1 | Touchdown |
| 2 | 10:55 | 07:42 | 3:13 | Kickoff | JAX 25 | 10 | 67 | -5 | 62 | 3 | DET 13 | Field Goal | 2 | 07:42 | 04:04 | 3:38 | Kickoff | DET 25 | 7 | 75 | 0 | 75 | 4 | JAX 10 | Touchdown |
| 3 | 04:04 | 00:56 | 3:08 | Kickoff | JAX 25 | 7 | 30 | 0 | 30 | 2 | DET 45 | Punt | 3 | 00:56 | 12:39 | 3:17 | Punt | DET 15 | 9 | 59 | 0 | 59 | 3 | JAX 26 | Field Goal |
| 4 | 12:39 | 11:32 | 1:07 | Kickoff | JAX 25 | 3 | 3 | 0 | 3 | 0 | JAX 28 | Punt | 4 | 11:32 | 06:58 | 4:34 | Punt | DET 30 | 8 | 41 | 0 | 41 | 2 | JAX 29 | Field Goal |
| 5 | 06:58 | 04:15 | 2:43 | Kickoff | JAX 25 | 9 | 51 | 0 | 51 | 2 | DET 24 | Field Goal | 5 | 04:15 | 00:31 | 3:44 | Kickoff | DET 33 | 11 | 47 | 0 | 47 | 3 | JAX 20 | Field Goal |
| 6 | 00:31 | 00:00 | 0:31 | Kickoff | JAX 25 | 3 | 8 | 0 | 8 | 1 | JAX 42 | End Half | 6 | 15:00 | 10:35 | 4:25 | Kickoff | DET 39 | 10 | 56 | 5 | 61 | 5 | JAX 1 | Touchdown |
| 7 | 10:35 | 02:54 | 7:41 | Kickoff | JAX 25 | 16 | 80 | -5 | 75 | 6 | DET 3 | Touchdown | 7 | 02:54 | 12:21 | 5:33 | Kickoff | DET 25 | 12 | 54 | -5 | 49 | 4 | JAX 26 | Field Goal |
| 8 | 12:21 | 10:16 | 2:05 | Kickoff | JAX 25 | 3 | -2 | 0 | -2 | 0 | JAX 23 | Punt | 8 | 10:16 | 02:43 | 7:33 | Punt | DET 32 | 12 | 68 | 0 | 68 | 6 | JAX 4 | Touchdown |
| 9 | 02:43 | 00:53 | 1:50 | Kickoff | JAX 23 | 4 | 12 | -4 | 8 | 0 | JAX 28 | Downs | 9 | 00:53 | 00:00 | 0:53 | Downs | JAX 31 | 2 | -1 | 0 | -1 | 0 | JAX 31 | End Game |

| W | WEEK 14: JAGUARS 36, TITANS 22 TJAGUARS | | | | | | | | | | | | | | | | | | | | | | DE | CEMBE | R 11, 2022 |
|----|--|-------|------|--------------|--------|-------|-----|-----|-----|-----|--------|------------|----|-------|-------|------|----------|--------|-------|-----|-----|-----|-----|--------|--------------|
| S | 🦫 JAG | UAR! | S | | | | | | | | | | S. | TIT | ANS | | | | | | | | | | |
| # | RECD | LOST | POSS | OBTAINED | BEGAN | PLAYS | YDS | PEN | NET | 1ST | ENDED | GIVEN UP | # | RECD | LOST | POSS | OBTAINED | BEGAN | PLAYS | YDS | PEN | NET | 1ST | ENDED | GIVEN UP |
| 1 | 09:09 | 08:13 | 0:56 | Kickoff | JAX 25 | 3 | 5 | 0 | 5 | 0 | JAX 30 | Punt | 1 | 15:00 | 09:09 | 5:51 | Kickoff | TEN 24 | 10 | 66 | 10 | 76 | 6 | JAX 3 | Touchdown |
| 2 | 06:46 | 06:01 | 0:45 | Fumble | TEN 20 | 3 | 20 | 0 | 20 | 1 | TEN 12 | Touchdown | 2 | 08:13 | 06:46 | 1:27 | Punt | TEN 24 | 3 | -5 | 0 | -5 | 0 | TEN 28 | Fumble |
| 3 | 03:03 | 00:22 | 2:41 | Kickoff | JAX 25 | 5 | 12 | 0 | 12 | 1 | JAX 37 | Punt | 3 | 06:01 | 03:03 | 2:58 | Kickoff | TEN 25 | 6 | 75 | 0 | 75 | 3 | JAX 10 | Touchdown |
| 4 | 12:56 | 08:52 | 4:04 | Interception | JAX 46 | 7 | 55 | -20 | 35 | 2 | TEN 19 | Field Goal | 4 | 00:22 | 12:56 | 2:26 | Punt | TEN 29 | 5 | 33 | 0 | 33 | 2 | JAX 38 | Interception |
| 5 | 07:16 | 03:10 | 4:06 | Punt | JAX 29 | 10 | 46 | 0 | 46 | 3 | TEN 25 | Field Goal | 5 | 08:52 | 07:16 | 1:36 | Kickoff | TEN 25 | 3 | 6 | 0 | 6 | 0 | TEN 31 | Punt |
| 6 | 01:49 | 00:11 | 1:38 | Fumble | JAX 22 | 6 | 78 | 0 | 78 | 3 | TEN 20 | Touchdown | 6 | 03:10 | 01:49 | 1:21 | Kickoff | TEN 40 | 3 | 39 | 0 | 39 | 1 | JAX 37 | Fumble |
| 7 | 15:00 | 07:53 | 7:07 | Kickoff | JAX 28 | 12 | 79 | -7 | 72 | 5 | TEN 1 | Touchdown | 7 | 00:11 | 00:00 | 0:11 | Kickoff | TEN 40 | 2 | 16 | 0 | 16 | 1 | JAX 48 | End Half |
| 8 | 05:16 | 03:07 | 2:09 | Punt | JAX 37 | 5 | 43 | 20 | 63 | 3 | TEN 21 | Touchdown | 8 | 07:53 | 05:16 | 2:37 | Kickoff | TEN 25 | 3 | -8 | -12 | -20 | 0 | TEN 5 | Punt |
| 9 | 01:33 | 14:09 | 2:24 | Punt | JAX 35 | 5 | 34 | -5 | 29 | 1 | TEN 36 | Downs | 9 | 03:07 | 01:33 | 1:34 | Kickoff | TEN 23 | 3 | 0 | 0 | 0 | 0 | TEN 23 | Punt |
| 10 | 14:04 | 10:52 | 3:12 | Fumble | TEN 30 | 6 | 16 | 0 | 16 | 1 | TEN 14 | Field Goal | 10 | 14:09 | 14:04 | 0:05 | Downs | TEN 36 | 1 | -6 | 0 | -6 | 0 | TEN 36 | Fumble |
| 11 | 07:15 | 05:24 | 1:51 | Kickoff | JAX 14 | 4 | 28 | 0 | 28 | 1 | JAX 42 | Punt | 11 | 10:52 | 07:15 | 3:37 | Kickoff | TEN 36 | 10 | 79 | -15 | 64 | 5 | JAX 2 | Touchdown |
| 12 | 01:59 | 00:00 | 1:59 | Downs | JAX 28 | 4 | 12 | 0 | 12 | 1 | JAX 41 | End Game | 12 | 05:24 | 01:59 | 3:25 | Punt | TEN 9 | 13 | 63 | 0 | 63 | 4 | JAX 28 | Downs |

| WEEK 15: JAGUARS 40, COWBOYS 34 STAGUARS | | | | | | | | | | | | | | | | | | | | | | | DEC | EMBE | R 18, 2022 |
|--|-------|-------|------|--------------|--------|-------|-----|-----|-----|-----|--------|------------|----|-------|-------------|------|--------------|--------|-------|-----|-----|-----|-----|--------|--------------|
| * | JAC | SUAR | S | | | | | | | | | | × | COI | NBOY | 'S | | | | | | | | | |
| # | RECD | LOST | POSS | OBTAINED | BEGAN | PLAYS | YDS | PEN | NET | 1ST | ENDED | GIVEN UP | # | RECD | LOST | POSS | OBTAINED | BEGAN | PLAYS | YDS | PEN | NET | 1ST | ENDED | GIVEN UP |
| 1 | 10:37 | 07:25 | 3:12 | Punt | JAX 9 | 7 | 32 | 0 | 32 | 2 | JAX 43 | Fumble | 1 | 15:00 | 10:37 | 4:23 | Kickoff | DAL 25 | 8 | 34 | -5 | 29 | 2 | JAX 46 | Punt |
| 2 | 04:31 | 02:51 | 1:40 | Kickoff | JAX 25 | 3 | 3 | 0 | 3 | 0 | JAX 28 | Punt | 2 | 07:25 | 04:31 | 2:54 | Fumble | JAX 41 | 6 | 41 | 0 | 41 | 3 | JAX 10 | Touchdown |
| 3 13:01 07:45 5:16 Kickoff JAX 25 9 75 0 75 6 DAL 5 Touchdown 3 | | | | | | | | | | | | | | 02:51 | 13:01 | 4:50 | Punt | DAL 14 | 10 | 69 | 17 | 86 | 5 | JAX 20 | Touchdown |
| 4 01:55 01:31 0:24 Kickoff JAX 25 3 6 -5 1 0 JAX 26 Punt 4 | | | | | | | | | | | | | | 07:45 | 01:55 | 5:50 | Kickoff | DAL 34 | 11 | 66 | 0 | 66 | 5 | JAX 1 | Touchdown |
| 5 00:41 00:00 0:41 Punt JAX 14 5 36 0 36 2 JAX 35 End Half 5 | | | | | | | | | | | | | | 01:31 | 00:41 | 0:50 | Punt | DAL 23 | 4 | 13 | 0 | 13 | 1 | DAL 36 | Punt |
| 6 15:00 10:35 4:25 Kickoff JAX 25 10 61 0 61 3 DAL 14 Field Goal 6 | | | | | | | | | | | | | | 10:35 | 07:36 | 2:59 | Kickoff | DAL 25 | 8 | 69 | 0 | 69 | 2 | JAX 6 | Field Goal |
| 7 07:36 06:27 1:09 Kickoff JAX 25 10 61 0 61 3 DAL 14 Field Goal 6 | | | | | | | | | | | | | | 06:27 | 05:21 | 1:06 | Interception | JAX 42 | 4 | 7 | 0 | 7 | 0 | JAX 35 | Field Goal |
| 8 | | | | | | | | | | | | | | 03:57 | 02:53 | 1:04 | Kickoff | DAL 16 | 2 | -8 | 0 | -8 | 0 | DAL 8 | Interception |
| 9 | 02:53 | 01:23 | 1:30 | Interception | DAL 39 | 4 | 39 | 0 | 39 | 2 | DAL 10 | Touchdown | 9 | 01:23 | 14:17 | 2:06 | Kickoff | DAL 19 | 3 | 4 | 0 | 4 | 0 | DAL 23 | Punt |
| 10 14:17 10:03 4:14 Punt JAX 25 8 75 0 75 4 DAL 3 Touchdown | | | | | | | | | | | | | 10 | 10:03 | 03:02 | 7:01 | Kickoff | DAL 25 | 13 | 75 | 0 | 75 | 5 | JAX 13 | Touchdown |
| 11 03:02 01:28 1:34 Kickoff JAX 25 6 36 0 36 2 Fumble 1 | | | | | | | | | | | | | 11 | 01:28 | 01:01 | 0:27 | Fumble | DAL 38 | 3 | 0 | 0 | 0 | 0 | DAL 38 | Punt |
| 12 | 01:01 | 00:00 | 1:01 | Punt | JAX 29 | 7 | 41 | 0 | 41 | 2 | DAL 30 | Field Goal | 12 | 08:48 | 06:52 | 1:56 | Punt | DAL 20 | 4 | 27 | 0 | 27 | 1 | DAL 47 | Interception |
| 13 | 10:00 | 08:48 | 1:12 | Kickoff | JAX 25 | 3 | 12 | -5 | 7 | 0 | JAX 32 | Punt | | | | | | | | | | | | | |

| V | VEEK 1 | 6: JA | GUAI | RS 19, J | ETS 3 | | | | | | | | | | | | | | | | | | DE | СЕМВЕ | R 22, 2022 |
|----|--------|-------|------|----------|--------|-------|-----|-----|-----|-----|--------|------------|----|-------|-------|------|-----------|--------|-------|-----|-----|-----|-----|--------|--------------|
| * | W JAC | UARS | | | | | | | | | | | - | JET | S | | | | | | | | | | |
| # | RECD | LOST | POSS | OBTAINED | BEGAN | PLAYS | YDS | PEN | NET | 1ST | ENDED | GIVEN UP | # | RECD | LOST | POSS | OBTAINED | BEGAN | PLAYS | YDS | PEN | NET | 1ST | ENDED | GIVEN UP |
| 1 | 15:00 | 13:36 | 1:24 | Kickoff | JAX 25 | 3 | -7 | 0 | -7 | 0 | JAX 29 | Fumble | 1 | 13:36 | 11:37 | 1:59 | Fumble | JAX 16 | 4 | -3 | 0 | -3 | 0 | JAX 19 | Field Goal |
| 2 | 11:37 | 07:15 | 4:22 | Kickoff | JAX 25 | 10 | 61 | 0 | 61 | 2 | NYJ 14 | Field Goal | 2 | 07:15 | 04:41 | 2:34 | Kickoff | NYJ 25 | 6 | 33 | -5 | 28 | 1 | JAX 47 | Punt |
| 3 | 04:41 | 11:26 | 8:15 | Punt | JAX 4 | 16 | 96 | 0 | 96 | 8 | NYJ 1 | Touchdown | 3 | 11:26 | 07:39 | 3:47 | Kickoff | NYJ 33 | 5 | 32 | -9 | 23 | 2 | JAX 44 | Punt |
| 4 | 07:39 | 02:55 | 4:44 | Punt | JAX 12 | 8 | 61 | 0 | 61 | 2 | NYJ 27 | Field Goal | 4 | 02:55 | 01:51 | 1:04 | Kickoff | NYJ 25 | 3 | -2 | 0 | -2 | 0 | NYJ 23 | Punt |
| 5 | 01:51 | 00:25 | 1:26 | Punt | JAX 33 | 7 | 40 | 0 | 40 | 1 | NYJ 27 | Missed FG | 5 | 00:25 | 00:00 | 0:25 | Missed FG | NYJ 34 | 4 | 6 | -5 | 1 | 0 | NYJ 35 | Interception |
| 6 | 13:30 | 07:06 | 6:24 | Punt | JAX 28 | 12 | 59 | -10 | 49 | 3 | NYJ 23 | Field Goal | 6 | 15:00 | 13:30 | 1:30 | Kickoff | NYJ 17 | 3 | 9 | -5 | 4 | 0 | NYJ 21 | Punt |
| 7 | 05:04 | 03:31 | 1:33 | Punt | NYJ 45 | 3 | 5 | 0 | 5 | 0 | NYJ 40 | Punt | 7 | 07:06 | 05:04 | 2:02 | Kickoff | NYJ 40 | 3 | 3 | -10 | -7 | 0 | NYJ 33 | Punt |
| 8 | 10:24 | 05:39 | 4:45 | Downs | JAX 13 | 10 | 48 | 0 | 48 | 3 | NYJ 39 | Punt | 8 | 03:31 | 10:24 | 8:07 | Punt | NYJ 14 | 16 | 83 | -10 | 73 | 4 | JAX 13 | Downs |
| 9 | 04:10 | 03:46 | 0:24 | Fumble | NYJ 24 | 4 | 5 | 0 | 5 | 0 | NYJ 19 | Field Goal | 9 | 05:39 | 04:10 | 1:29 | Punt | NYJ 1 | 5 | 21 | 15 | 36 | 1 | NYJ 28 | Fumble |
| 10 | 01:35 | 00:00 | 1:35 | Downs | JAX 34 | 3 | -3 | 0 | -3 | 0 | JAX 32 | End Game | 10 | 03:46 | 01:35 | 2:11 | Kickoff | NYJ 26 | 8 | 45 | -5 | 40 | 2 | JAX 34 | Downs |

| ٧ | WEEK 17: JAGUARS 31, TEXANS 3 Sylvant JAGUARS | | | | | | | | | | | | | | | | | | | | | | JAN | IUARY | 1, 2023 |
|----|---|-------|------|----------|--------|-------|-----|-----|-----|-----|--------|--------------|----|------------|-------|------|--------------|--------|-------|-----|-----|-----|-----|--------|------------|
| ¥ | 💎 JAG | UARS | ; | | | | | | | | | | 85 | TEX | ANS | | | | | | | | | | |
| # | RECD | LOST | POSS | OBTAINED | BEGAN | PLAYS | YDS | PEN | NET | 1ST | ENDED | GIVEN UP | # | RECD | LOST | POSS | OBTAINED | BEGAN | PLAYS | YDS | PEN | NET | 1ST | ENDED | GIVEN UP |
| 1 | 11:30 | 08:24 | 3:06 | Downs | HOU 45 | 8 | 45 | 0 | 45 | 4 | HOU 5 | Touchdown | 1 | 15:00 | 11:30 | 3:30 | Kickoff | HOU 26 | 7 | 19 | 0 | 19 | 1 | HOU 45 | Downs |
| 2 | 06:50 | 03:41 | 3:09 | Punt | JAX 23 | 5 | 32 | 5 | 37 | 2 | HOU 40 | Punt | 2 | 08:24 | 06:50 | 1:34 | Kickoff | HOU 26 | 3 | 7 | 0 | 7 | 0 | HOU 33 | Punt |
| 3 | 01:14 14:13 2:01 Punt JAX 35 5 12 5 17 1 H0U 48 Punt 3 | | | | | | | | | | | | | | | 2:27 | Punt | HOU 1 | 4 | 8 | 21 | 29 | 1 | HOU 30 | Punt |
| 4 | 12:30 12:21 0:09 Punt JAX 38 1 62 0 62 1 JAX 38 Touchdown 4 | | | | | | | | | | | | | | | 1:43 | Punt | H0U 11 | 3 | 6 | 0 | 6 | 0 | H0U 17 | Punt |
| 5 | 09:07 08:21 0:46 Punt JAX 9 2 5 0 5 0 JAX 14 Interception 5 | | | | | | | | | | | | | | | 0:46 | Kickoff | HOU 23 | 2 | -7 | 0 | -7 | 0 | HOU 25 | Fumble |
| 6 | 09:07 08:21 0:46 Punt JAX 9 2 5 0 5 0 JAX 14 Interception 5 06:49 04:45 2:04 Downs JAX 10 3 7 0 7 0 JAX 17 Punt 6 | | | | | | | | | | | | | | | 2:28 | Kickoff | HOU 25 | 3 | 14 | -5 | 9 | 0 | HOU 34 | Punt |
| 7 | 01:53 | 00:00 | 1:53 | Punt | JAX 10 | 6 | 39 | 0 | 39 | 1 | JAX 38 | End Half | 7 | 08:21 | 06:49 | 1:32 | Interception | JAX 41 | 5 | 31 | 0 | 31 | 1 | JAX 10 | Downs |
| 8 | 15:00 | 09:28 | 5:32 | Kickoff | JAX 25 | 11 | 65 | 10 | 75 | 7 | HOU 3 | Touchdown | 8 | 04:45 | 01:53 | 2:52 | Punt | HOU 42 | 6 | 16 | 0 | 16 | 1 | JAX 42 | Punt |
| 9 | 05:49 | 00:45 | 5:04 | Kickoff | JAX 21 | 10 | 58 | 0 | 58 | 4 | H0U 21 | Interception | 9 | 09:28 | 05:49 | 3:39 | Kickoff | HOU 25 | 7 | 47 | -10 | 37 | 2 | JAX 38 | Field Goal |
| 10 | | | | | | | | | | | | | | | 11:38 | 4:07 | Interception | HOU 10 | 11 | 39 | 0 | 39 | 3 | HOU 49 | Downs |
| 11 | 08:15 06:06 2:09 Punt HOU 40 4 5 0 5 0 HOU 35 Field Goal | | | | | | | | | | | | | | 08:15 | 1:45 | Punt | HOU 10 | 3 | -5 | 0 | -5 | 0 | HOU 5 | Punt |
| 12 | 03:53 | 01:54 | 1:59 | Downs | JAX 41 | 3 | 6 | 0 | 6 | 0 | JAX 47 | Punt | 12 | 06:06 | 03:53 | 2:13 | Kickoff | HOU 31 | 7 | 38 | -10 | 28 | 1 | HOU 47 | Downs |
| | | | | | | | | | | | | | 13 | 01:54 | 00:00 | 1:54 | Punt | HOU 11 | 7 | 64 | 0 | 64 | 3 | HOU 46 | End Game |

| ٧ | VEEK | 18: J <i>i</i> | 4GU/ | ARS 20, TIT | | | | | | | | | | | | | | AUNA | RY 7, 2023 | | | | | | |
|---|-------|----------------|------|--|---|-------|-----|-----|-----|-----|--------|------------|----|-------|-------|------|----------|-------------|------------|-----|-----|-----|-----|--------|--------------|
| * | 💝 JA | GUAR | lS. | | | | | | | | | | E. | TIT/ | ANS | | | | | | | | | | |
| # | RECD | LOST | POSS | OBTAINED | BEGAN | PLAYS | YDS | PEN | NET | 1ST | ENDED | GIVEN UP | # | RECD | LOST | POSS | OBTAINED | BEGAN | PLAYS | YDS | PEN | NET | 1ST | ENDED | GIVEN UP |
| 1 | 13:29 | 11:22 | 2:07 | Punt | JAX 20 | 3 | 9 | 1 | 10 | 1 | JAX 30 | Punt | 1 | 15:00 | 13:29 | 1:31 | Kickoff | TEN 25 | 3 | 6 | 0 | 6 | 0 | TEN 31 | Punt |
| 2 | 01:23 | 09:24 | 6:59 | :59 Kickoff JAX 28 11 46 -5 41 4 TEN 22 Fur :56 Kickoff JAX 0 6 50 0 50 3 TEN 0 Tou | | | | | | | | Fumble | 2 | 11:22 | 01:23 | 9:59 | Punt | TEN 16 | 17 | 66 | -15 | 51 | 4 | JAX 33 | Field Goal |
| 3 | 05:32 | 02:36 | 2:56 | Kickoff | koff JAX 28 11 46 -5 41 4 TEN 22 1 JAX 0 6 50 0 50 3 TEN 0 | | | | | | | Touchdown | 3 | 09:24 | 05:32 | 3:52 | Fumble | TEN 31 | 7 | 69 | 0 | 69 | 4 | JAX 21 | Touchdown |
| 4 | 15:00 | 10:09 | 4:51 | Kickoff | f JAX 0 6 50 0 50 3 TEN 0 To f JAX 28 12 69 -5 64 4 TEN 8 Fi | | | | | | | Field Goal | 4 | 02:36 | 00:00 | 2:36 | Kickoff | TEN 29 | 11 | 55 | -5 | 50 | 3 | JAX 21 | Field Goal |
| 5 | 06:02 | 04:02 | 2:00 | Kickoff | JAX 14 | 5 | 33 | 0 | 33 | 1 | JAX 47 | Punt | 5 | 10:09 | 06:02 | 4:07 | Kickoff | TEN 32 | 10 | 34 | 11 | 45 | 3 | JAX 23 | Field Goal |
| 6 | 00:41 | 14:49 | 0:52 | Interception | TEN 25 | 4 | 7 | 0 | 7 | 0 | TEN 18 | Field Goal | 6 | 04:02 | 00:41 | 3:21 | Punt | TEN 9 | 5 | 14 | -10 | 4 | 1 | TEN 13 | Interception |
| 7 | 12:28 | 11:34 | 0:54 | Punt | JAX 43 | 3 | 3 | 0 | 3 | 0 | JAX 46 | Punt | 7 | 14:49 | 12:28 | 2:21 | Kickoff | TEN 26 | 3 | -2 | 0 | -2 | 0 | TEN 24 | Punt |
| 8 | 09:45 | 08:06 | 1:39 | Punt | JAX 34 | 3 | 0 | 0 | 0 | 0 | JAX 34 | Punt | 8 | 11:34 | 09:45 | 1:49 | Punt | TEN 6 | 3 | 9 | 0 | 9 | 0 | TEN 15 | Punt |
| 9 | 01:30 | 00:00 | 1:30 | Downs | JAX 44 | 2 | -4 | 0 | -4 | 0 | JAX 42 | End Game | 9 | 08:06 | 02:51 | 5:15 | Punt | TEN 10 | 9 | 25 | 0 | 25 | 2 | TEN 35 | Fumble |
| | | | | | | | | | | | | | 10 | 02:51 | 01:30 | 1:21 | Kickoff | TEN 25 | 7 | 36 | -5 | 31 | 2 | TEN 47 | Downs |

INDIVIDUAL GAME-BY-GAME STATS: RUSHING

| RUSHI | NG: | | TRAV | IS ETIENN | E JR. | | | JAM | IES ROBIN | SON | | | TREV | OR LAWR | ENCE | |
|--------------------|------------------|-----|-------|-----------|-------|----|-----|-----|-----------|-----|----|-----|------|---------|------|----|
| DATE | OPP. | NO. | YDS | AVG | LG | TD | NO. | YDS | AVG | LG | TD | NO. | YDS | AVG | LG | TD |
| 09/11 | at Washington | 4 | 47 | 11.8 | 27 | 0 | 11 | 66 | 6.0 | 22 | 1 | 2 | 4 | 2.0 | 6 | 0 |
| 09/18 | Indianapolis | 9 | 20 | 2.2 | 6 | 0 | 23 | 64 | 2.8 | 37t | 1 | 3 | 11 | 3.7 | 8 | 0 |
| 09/25 | at L.A. Chargers | 13 | 45 | 3.5 | 9 | 0 | 17 | 100 | 5.9 | 50t | 1 | 3 | 7 | 2.3 | 6 | 0 |
| 10/02 | at Philadelphia | 8 | 32 | 4.0 | 11 | 0 | 8 | 29 | 3.6 | 9 | 0 | 2 | 7 | 3.5 | 7 | 0 |
| 10/09 | Houston | 10 | 71 | 7.1 | 30 | 0 | 10 | 27 | 2.7 | 9 | 0 | 4 | 29 | 7.3 | 12 | 0 |
| 10/16 | at Indianapolis | 10 | 86 | 8.6 | 48 | 0 | 12 | 54 | 4.5 | 14 | 0 | 6 | 23 | 3.8 | 13 | 2 |
| 10/23 | N.Y. Giants | 14 | 114 | 8.1 | 49 | 1 | 0 | 0 | 0.0 | | 0 | 4 | 3 | 0.8 | 1t | 1 |
| 10/30 | Denver | 24 | 156 | 6.5 | 49 | 1 | | | | | | 3 | 15 | 5.0 | 9 | 0 |
| 11/06 | Las Vegas | 28 | 109 | 3.9 | 18 | 2 | | | | | | 6 | 53 | 8.8 | 24 | 0 |
| 11/13 | at Kansas City | 11 | 45 | 4.1 | 10 | 0 | | | | | | 4 | 26 | 6.5 | 18 | 0 |
| 11/27 | Baltimore | 2 | 3 | 1.5 | 3 | 0 | | | | | | 2 | 1 | 0.5 | 1 | 0 |
| 12/04 | at Detroit | 13 | 54 | 4.2 | 13 | 0 | | | | | | 4 | 32 | 8.0 | 12 | 0 |
| 12/11 | | | 32 | 1.9 | 7 | 0 | | | | | | 3 | 7 | 2.3 | 7 | 1 |
| 12/18 Dallas | | 19 | 103 | 5.4 | 16 | 0 | | | | | | 3 | 21 | 7.0 | 11 | 0 |
| 12/22 at N.Y. Jets | | 22 | 83 | 3.8 | 19 | 0 | | | INACTIVE | | | 7 | 51 | 7.3 | 15 | 1 |
| 01/01 | at Houston | 9 | 108 | 12.0 | 62t | 1 | | | | | | 2 | 4 | 2.0 | 4 | 0 |
| 01/07 | Tennessee | 7 | 17 | 2.4 | 7 | 0 | | | | | | 4 | -3 | -0.8 | 1 | 0 |
| TOTALS | 5 | 220 | 1,125 | 5.1 | 62T | 5 | 81 | 340 | 4.2 | 50T | 3 | 62 | 291 | 4.7 | 24 | 5 |

| RUSHING: | | | JAN | YCAL HA | STY | | | J <i>F</i> | MAL AGNE | W | | | SN | IOOP CONN | IER | |
|-----------|----------------|-----|-----|---------|-----|-----------|-----|------------|----------|----|----|-----|---------|-----------|-----------|----|
| DATE OF | PP. | NO. | YDS | AVG | LG | TD | NO. | YDS | AVG | LG | TD | NO. | YDS | AVG | LG | TD |
| 09/11 at | : Washington | 0 | 0 | 0.0 | | 0 | 1 | 6 | 6.0 | 6 | 0 | | | INACTIVE | | |
| 09/18 Ind | dianapolis | 0 | 0 | 0.0 | | 0 | 2 | 1 | 0.5 | 2 | 0 | | | INACTIVE | | |
| 09/25 at | L.A. Chargers | 0 | 0 | 0.0 | | 0 0 0 0.0 | | | | | | | | INACTIVE | | |
| 10/02 at | : Philadelphia | 0 | 0 | 0.0 | | 0 | 0 | 0 | 0.0 | | 0 | | | INACTIVE | | |
| 10/09 Ho | ouston | 1 | 6 | 6.0 | 6 | 0 | 1 | 3 | 3.0 | 3 | 0 | | | INACTIVE | | |
| 10/16 at | Indianapolis | 3 | 57 | 19.0 | 61t | 1 | 1 | 19 | 19.0 | 19 | 0 | | | INACTIVE | | |
| 10/23 N. | .Y. Giants | 1 | 6 | 6.0 | 6 | 0 | | | INACTIVE | | | | | INACTIVE | | |
| 10/30 De | enver | 4 | 13 | 3.3 | 12 | 0 | | | INACTIVE | | | 0 | 0 | 0.0 | | 0 |
| 11/06 La | as Vegas | 3 | 6 | 2.0 | 4 | 0 | 0 | 0 | 0.0 | | 0 | 0 | 0 | 0.0 | | 0 |
| 11/13 at | : Kansas City | 1 | 4 | 4.0 | 4 | 0 | 0 | 0 | 0.0 | | 0 | | DID NOT | PLAY (NON | I-INJURY) | |
| 11/27 Ba | altimore | 12 | 28 | 2.3 | 13 | 0 | 0 | 0 | 0.0 | - | 0 | 3 | 11 | 3.7 | 5 | 0 |
| 12/04 at | : Detroit | 0 | 0 | 0.0 | | 0 | 1 | 3 | 3.0 | 3 | 0 | 1 | 6 | 6.0 | 6 | 0 |
| 12/11 at | Tennessee | 4 | 13 | 3.3 | 10 | 0 | 1 | 8 | 8.0 | 8 | 0 | | DID NOT | PLAY (NON | I-INJURY) | |
| 12/18 Da | allas | 1 | 13 | 13.0 | 13 | 0 | 3 | 52 | 17.3 | 30 | 0 | 1 | 3 | 3.0 | 3 | 0 |
| 12/22 at | : N.Y. Jets | 3 | 10 | 3.3 | 6 | 0 | 0 | 0 | 0.0 | | 0 | 2 | 5 | 2.5 | 3 | 0 |
| 01/01 at | : Houston | 10 | 33 | 3.3 | 11 | 1 | 2 | -6 | -3.0 | | 0 | 5 | 17 | 3.4 | 8 | 1 |
| 01/07 Te | ennessee | 3 | 5 | 1.7 | 3 | 0 | 0 | 0 | 0.0 | | 0 | 0 | 0 | 0.0 | | 0 |
| TOTALS | | 46 | 194 | 4.2 | 61T | 2 | 12 | 86 | 7.2 | 30 | 0 | 12 | 42 | 3.5 | 8 | 1 |

| RUSHIN | IG: | | 7 | ZAY JONES | | | | EV | AN ENGRA | AM | | | CHI | RISTIAN K | IRK | |
|--------|------------------|-----|-----|-----------|----|----|-----|-----|----------|----|----|-----|-----|-----------|-----|----|
| DATE | OPP. | NO. | YDS | AVG | LG | TD | NO. | YDS | AVG | LG | TD | NO. | YDS | AVG | LG | TD |
| 09/11 | at Washington | 0 | 0 | 0.0 | | 0 | 0 | 0 | 0.0 | | 0 | 0 | 0 | 0.0 | | 0 |
| 09/18 | Indianapolis | 0 | 0 | 0.0 | | 0 | 0 | 0 | 0.0 | | 0 | 0 | 0 | 0.0 | | 0 |
| 09/25 | at L.A. Chargers | 1 | 0 | 0.0 | | 0 | 1 | 0 | 0.0 | | 0 | 0 | 0 | 0.0 | | 0 |
| 10/02 | at Philadelphia | | | INACTIVE | | | 0 | 0 | 0.0 | | 0 | 1 | 3 | 3.0 | 3 | 0 |
| 10/09 | Houston | 0 | 0 | 0.0 | | 0 | 0 | 0 | 0.0 | | 0 | 0 | 0 | 0.0 | | 0 |
| 10/16 | at Indianapolis | 0 | 0 | 0.0 | | 0 | 0 | 0 | 0.0 | | 0 | 1 | 4 | 4.0 | 4 | 0 |
| 10/23 | N.Y. Giants | 1 | 14 | 14.0 | 14 | 0 | 0 | 0 | 0.0 | | 0 | 1 | 5 | 5.0 | 5 | 0 |
| 10/30 | Denver | 1 | 7 | 7.0 | 7 | 0 | 0 | 0 | 0.0 | | 0 | 0 | 0 | 0.0 | | 0 |
| 11/06 | Las Vegas | 0 | 0 | 0.0 | | 0 | 0 | 0 | 0.0 | | 0 | 0 | 0 | 0.0 | | 0 |
| 11/13 | at Kansas City | 0 | 0 | 0.0 | | 0 | 0 | 0 | 0.0 | | 0 | 0 | 0 | 0.0 | | 0 |
| 11/27 | Baltimore | 0 | 0 | 0.0 | | 0 | 0 | 0 | 0.0 | | 0 | 1 | -5 | -5.0 | -5 | 0 |
| 12/04 | at Detroit | 0 | 0 | 0.0 | | 0 | 0 | 0 | 0.0 | | 0 | 0 | 0 | 0.0 | | 0 |
| 12/11 | at Tennessee | 0 | 0 | 0.0 | | 0 | 0 | 0 | 0.0 | | 0 | 0 | 0 | 0.0 | | 0 |
| 12/18 | Dallas | 0 | 0 | 0.0 | | 0 | 0 | 0 | 0.0 | | 0 | 0 | 0 | 0.0 | | 0 |
| 12/22 | at N.Y. Jets | 1 | -3 | -3.0 | -3 | 0 | 0 | 0 | 0.0 | | 0 | 1 | 4 | 4.0 | 4 | 0 |
| 01/01 | at Houston | 0 | 0 | 0.0 | | 0 | 1 | 13 | 13.0 | 13 | 0 | 0 | 0 | 0.0 | | 0 |
| 01/07 | Tennessee | 0 | 0 | 0.0 | | 0 | 0 | 0 | 0.0 | | 0 | 0 | 0 | 0.0 | | 0 |
| TOTALS | ; | 4 | 18 | 4.5 | 14 | 0 | 2 | 13 | 6.5 | 13 | 0 | 5 | 11 | 2.2 | 5 | 0 |

INDIVIDUAL GAME-BY-GAME STATS: RUSHING

| RUSHIN | <u>G:</u> | | C.J | J. BEATHA | RD | |
|--------|------------------|-----|-----------|-----------|-----------|----|
| DATE | OPP. | NO. | YDS | AVG | LG | TD |
| 09/11 | at Washington | | DID NOT I | PLAY (NON | I-INJURY) | |
| 09/18 | Indianapolis | | DID NOT I | PLAY (NON | I-INJURY) | |
| 09/25 | at L.A. Chargers | 1 | -1 | -1.0 | -1 | 0 |
| 10/02 | at Philadelphia | | DID NOT I | PLAY (NON | I-INJURY) | |
| 10/09 | Houston | | DID NOT I | PLAY (NON | I-INJURY) | |
| 10/16 | at Indianapolis | | DID NOT I | PLAY (NON | I-INJURY) | |
| 10/23 | N.Y. Giants | | DID NOT I | PLAY (NON | I-INJURY) | |
| 10/30 | Denver | | DID NOT I | PLAY (NON | I-INJURY) | |
| 11/06 | Las Vegas | | DID NOT I | PLAY (NON | I-INJURY) | |
| 11/13 | at Kansas City | | DID NOT I | PLAY (NON | I-INJURY) | |
| 11/27 | Baltimore | | DID NOT I | PLAY (NON | I-INJURY) | |
| 12/04 | at Detroit | 0 | 0 | 0.0 | | 0 |
| 12/11 | at Tennessee | | DID NOT I | PLAY (NON | I-INJURY) | |
| 12/18 | Dallas | | DID NOT I | PLAY (NON | I-INJURY) | |
| 12/22 | at N.Y. Jets | 3 | -3 | -1.0 | -1 | 0 |
| 01/01 | at Houston | 0 | 0 | 0.0 | | 0 |
| 01/07 | Tennessee | | DID NOT I | PLAY (NON | I-INJURY) | |
| TOTALS | | 4 | -4 | -1.0 | -1 | 0 |

INDIVIDUAL GAME-BY-GAME STATS: RECEIVING

| RECEIV | ING: | | CHI | RISTIAN K | <u>IRK</u> | | | 2 | ZAY JONES | 5 | | | EV | AN ENGRA | <u>\M</u> | |
|---------------|------------------|-----|-------|-----------|------------|----|-----|-----|-----------|-----|----|-----|-----|----------|-----------|----|
| DATE | OPP. | NO. | YDS | AVG | LG | TD | NO. | YDS | AVG | LG | TD | NO. | YDS | AVG | LG | TD |
| 09/11 | at Washington | 6 | 117 | 19.5 | 49 | 0 | 6 | 65 | 10.8 | 18 | 0 | 4 | 28 | 7.0 | 11 | 0 |
| 09/18 | Indianapolis | 6 | 78 | 13.0 | 26 | 2 | 3 | 23 | 7.7 | 10 | 0 | 7 | 46 | 6.6 | 12 | 0 |
| 09/25 | at L.A. Chargers | 6 | 72 | 12.0 | 35 | 1 | 10 | 85 | 8.5 | 16 | 1 | 1 | 9 | 9.0 | 9 | 0 |
| 10/02 | | | 60 | 30.0 | 45 | 0 | | | INACTIVE | | | 1 | 16 | 16.0 | 16 | 0 |
| 10/09 | Houston | 1 | 11 | 11.0 | 6 | 0 | 3 | 12 | 4.0 | 7 | 0 | 6 | 69 | 11.5 | 28 | 0 |
| 10/16 | at Indianapolis | 4 | 24 | 6.0 | 12 | 1 | 5 | 42 | 8.4 | 18 | 0 | 5 | 40 | 8.0 | 16 | 0 |
| 10/23 | N.Y. Giants | 7 | 96 | 13.7 | 34 | 0 | 4 | 54 | 13.5 | 20 | 0 | 4 | 67 | 16.8 | 28 | 0 |
| 10/30 | Denver | 3 | 40 | 13.3 | 25 | 0 | 3 | 28 | 9.3 | 17 | 0 | 4 | 55 | 13.8 | 22t | 1 |
| 11/06 | Las Vegas | 8 | 76 | 9.5 | 23 | 1 | 5 | 40 | 8.0 | 22 | 0 | 1 | 8 | 8.0 | 8 | 0 |
| 11/13 | at Kansas City | 9 | 105 | 11.7 | 24 | 2 | 8 | 68 | 8.5 | 14 | 0 | 3 | 14 | 4.7 | 7 | 0 |
| 11/27 | Baltimore | 4 | 46 | 11.5 | 17 | 0 | 11 | 145 | 13.2 | 29 | 0 | 1 | 4 | 4.0 | 4 | 0 |
| 12/04 | at Detroit | 6 | 104 | 17.3 | 37 | 0 | 2 | 16 | 8.0 | 10 | 0 | 5 | 30 | 6.0 | 7 | 1 |
| 12/11 | at Tennessee | 5 | 45 | 9.0 | 23 | 0 | 8 | 77 | 9.6 | 20t | 1 | 11 | 162 | 14.7 | 25 | 2 |
| 12/18 | · | | 92 | 15.3 | 30 | 0 | 6 | 109 | 18.2 | 59t | 3 | 8 | 62 | 7.8 | 13 | 0 |
| 12/22 | | | 22 | 7.3 | 12 | 0 | 1 | 14 | 14.0 | 14 | 0 | 7 | 113 | 16.1 | 36 | 0 |
| 01/01 | at Houston | 2 | 21 | 10.5 | 13 | 0 | 3 | 24 | 8.0 | 11 | 0 | 1 | 16 | 16.0 | 16 | 0 |
| 01/07 | Tennessee | 6 | 99 | 16.5 | 33 | 1 | 4 | 21 | 5.3 | 8 | 0 | 4 | 27 | 6.8 | 10 | 0 |
| TOTALS | 3 | 84 | 1,108 | 13.2 | 49 | 8 | 82 | 823 | 10.0 | 59T | 5 | 73 | 766 | 10.5 | 36 | 4 |

| RECEIV | 'ING: | | MAR | VIN JONES | S JR. | | | TRAV | IS ETIENN | E JR. | | | JA | AMAL AGNE | W | |
|------------------------------------|-----------------------|-----|-----|-----------|-------|----|-----|------|-----------|-------|----|-----|-----|-----------|----|----|
| DATE | OPP. | NO. | YDS | AVG | LG | TD | NO. | YDS | AVG | LG | TD | NO. | YDS | AVG | LG | TD |
| 09/11 | at Washington | 4 | 38 | 9.5 | 12 | 0 | 2 | 18 | 9.0 | 23 | 0 | 1 | 6 | 6.0 | 6 | 0 |
| 09/18 | Indianapolis | 3 | 33 | 11.0 | 13 | 0 | 3 | 33 | 11.0 | 14 | 0 | 0 | 0 | 0.0 | | 0 |
| 09/25 | at L.A. Chargers | 4 | 33 | 8.3 | 11t | 1 | 3 | 30 | 10.0 | 16 | 0 | 1 | 17 | 17.0 | 17 | 0 |
| 10/02 | 10/02 at Philadelphia | | 0 | 0.0 | | 0 | 0 | 0 | 0.0 | | 0 | 4 | 50 | 12.5 | 24 | 2 |
| 10/09 | Houston | 7 | 104 | 14.9 | 37 | 0 | 3 | 43 | 14.3 | 20 | 0 | 0 | 0 | 0.0 | | 0 |
| 10/16 | at Indianapolis | | | INACTIVE | | | 2 | 22 | 11.0 | 22 | 0 | 1 | 5 | 5.0 | 5 | 0 |
| 10/23 | N.Y. Giants | 4 | 57 | 14.3 | 28 | 0 | 1 | 5 | 5.0 | 5 | 0 | | | INACTIVE | | |
| 10/30 | Denver | 0 | 0 | 0.0 | | 0 | 3 | 6 | 2.0 | 6 | 0 | | | INACTIVE | | |
| 11/06 | Las Vegas | 5 | 48 | 9.6 | 15 | 0 | 2 | 17 | 8.5 | 9 | 0 | 0 | 0 | 0.0 | | 0 |
| 11/13 | at Kansas City | 1 | 33 | 33.0 | 33 | 0 | 3 | 28 | 9.3 | 24 | 0 | 3 | 4 | 1.3 | 6 | 0 |
| 11/27 | Baltimore | 3 | 22 | 7.3 | 10t | 1 | 0 | 0 | 0.0 | - | 0 | 5 | 37 | 7.4 | 17 | 1 |
| 12/04 | at Detroit | 1 | 17 | 17.0 | 17 | 0 | 3 | 12 | 4.0 | 13 | 0 | 0 | 0 | 0.0 | | 0 |
| 12/11 at Tennessee | | 1 | 22 | 22.0 | 22 | 0 | 0 | 0 | 0.0 | | 0 | 3 | 36 | 12.0 | 16 | 0 |
| 12/18 Dallas | | 2 | 17 | 8.5 | 10t | 1 | 2 | 24 | 12.0 | 13 | 0 | 2 | 12 | 6.0 | 7 | 0 |
| 12/10 Battas 12/22 at N.Y. Jets | | 3 | 15 | 5.0 | 7 | 0 | 3 | 29 | 9.7 | 22 | 0 | 1 | 8 | 8.0 | 8 | 0 |
| 01/01 | at Houston | 6 | 61 | 10.2 | 17 | 0 | 3 | 32 | 10.7 | 30 | 0 | 1 | 4 | 4.0 | 4 | 0 |
| 01/07 | Tennessee | 2 | 29 | 14.5 | 21 | 0 | 2 | 17 | 8.5 | 9 | 0 | 1 | 8 | 8.0 | 8 | 0 |
| TOTALS | 5 | 46 | 529 | 11.5 | 37 | 3 | 35 | 316 | 9.0 | 30 | 0 | 23 | 187 | 8.1 | 24 | 3 |

| RECEIV | ING: | | D | AN ARNOL | D | | | JAL | YCAL HA | STY | | | JAM | IES ROBINS | SON | |
|--------|------------------|-----|-----|----------|----|----|-----|-----|---------|-----|----|-----|-----|------------|-----|----|
| DATE | OPP. | NO. | YDS | AVG | LG | TD | NO. | YDS | AVG | LG | TD | NO. | YDS | AVG | LG | TD |
| 09/11 | at Washington | 0 | 0 | 0.0 | | 0 | 0 | 0 | 0.0 | | 0 | 1 | 3 | 3.0 | 3t | 1 |
| 09/18 | Indianapolis | 1 | 8 | 8.0 | 8 | 0 | 0 | 0 | 0.0 | | 0 | 2 | 14 | 7.0 | 10 | 0 |
| 09/25 | at L.A. Chargers | 0 | 0 | 0.0 | | 0 | 0 | 0 | 0.0 | - | 0 | 3 | 16 | 5.3 | 7 | 0 |
| 10/02 | at Philadelphia | 1 | 26 | 26.0 | 26 | 0 | 2 | 22 | 11.0 | 15 | 0 | 0 | 0 | 0.0 | | 0 |
| 10/09 | Houston | 1 | 20 | 20.0 | 20 | 0 | 0 | 0 | 0.0 | | 0 | 2 | 12 | 6.0 | 10 | 0 |
| 10/16 | at Indianapolis | 0 | 0 | 0.0 | | 0 | 0 | 0 | 0.0 | | 0 | 1 | 1 | 1.0 | 1 | 0 |
| 10/23 | N.Y. Giants | 1 | 24 | 24.0 | 24 | 0 | 0 | 0 | 0.0 | - | 0 | 0 | 0 | 0.0 | | 0 |
| 10/30 | Denver | 1 | 8 | 8.0 | 8 | 0 | 3 | -3 | -1.0 | 3 | 0 | | | | | |
| 11/06 | Las Vegas | 1 | 19 | 19.0 | 19 | 0 | 1 | 5 | 5.0 | 5 | 0 | | | | | |
| 11/13 | at Kansas City | 1 | 8 | 8.0 | 8 | 0 | 1 | -1 | -1.0 | -1 | 0 | | | | | |
| 11/27 | Baltimore | 0 | 0 | 0.0 | | 0 | 5 | 67 | 13.4 | 28t | 1 | | | | | |
| 12/04 | at Detroit | 0 | 0 | 0.0 | | 0 | 0 | 0 | 0.0 | | 0 | | | | | |
| 12/11 | at Tennessee | 1 | 5 | 5.0 | 5 | 0 | 0 | 0 | 0.0 | - | 0 | | | | | |
| 12/18 | Dallas | 0 | 0 | 0.0 | | 0 | 1 | 2 | 2.0 | 2 | 0 | | | | | |
| 12/22 | at N.Y. Jets | 1 | 17 | 17.0 | 17 | 0 | 1 | 11 | 11.0 | 11 | 0 | | | INACTIVE | | |
| 01/01 | at Houston | 0 | 0 | 0.0 | | 0 | 6 | 23 | 3.8 | 11 | 0 | | | | | - |
| 01/07 | Tennessee | 0 | 0 | 0.0 | | 0 | 0 | 0 | 0.0 | | 0 | | | | | |
| TOTALS | | 9 | 135 | 15.0 | 26 | 0 | 20 | 126 | 6.3 | 28T | 1 | 9 | 46 | 5.1 | 10 | 1 |

INDIVIDUAL GAME-BY-GAME STATS: RECEIVING

| RECEIVING: | | | CHR | IS MANHE | RTZ | | | LU | KE FARRE | LL | | | | TIM JONES | | |
|----------------------|-----|-----|-----|----------|-----|----|-----|-----|----------|----|----|-----|-----|-----------|----|----|
| DATE OPP. | | NO. | YDS | AVG | LG | TD | NO. | YDS | AVG | LG | TD | NO. | YDS | AVG | LG | TD |
| 09/11 at Washingto | n | 0 | 0 | 0.0 | - | 0 | 0 | 0 | 0.0 | - | 0 | 0 | 0 | 0.0 | | 0 |
| 09/18 Indianapolis | | 0 | 0 | 0.0 | | 0 | 0 | 0 | 0.0 | | 0 | 0 | 0 | 0.0 | | 0 |
| 09/25 at L.A. Charge | ers | 0 | 0 | 0.0 | | 0 | 0 | 0 | 0.0 | - | 0 | 0 | 0 | 0.0 | | 0 |
| 10/02 at Philadelph | | | 0 | 0.0 | | 0 | 0 | 0 | 0.0 | | 0 | 0 | 0 | 0.0 | | 0 |
| 10/09 Houston | | 2 | 15 | 7.5 | 12 | 0 | 0 | 0 | 0.0 | - | 0 | 0 | 0 | 0.0 | | 0 |
| 10/16 at Indianapol | s | 0 | 0 | 0.0 | | 0 | 1 | 11 | 11.0 | 11 | 0 | 1 | 20 | 20.0 | 20 | 0 |
| 10/23 N.Y. Giants | | 0 | 0 | 0.0 | | 0 | 0 | 0 | 0.0 | | 0 | 1 | 7 | 7.0 | 7 | 0 |
| 10/30 Denver | | 1 | -1 | -1.0 | -1 | 0 | 0 | 0 | 0.0 | | 0 | 0 | 0 | 0.0 | | 0 |
| 11/06 Las Vegas | | 1 | 7 | 7.0 | 7 | 0 | 1 | 15 | 15.0 | 15 | 0 | 0 | 0 | 0.0 | | 0 |
| 11/13 at Kansas Cit | y | 0 | 0 | 0.0 | | 0 | 0 | 0 | 0.0 | | 0 | 0 | 0 | 0.0 | | 0 |
| 11/27 Baltimore | | 0 | 0 | 0.0 | | 0 | 0 | 0 | 0.0 | | 0 | 0 | 0 | 0.0 | | 0 |
| 12/04 at Detroit | | 0 | 0 | 0.0 | | 0 | 1 | 3 | 3.0 | 3 | 0 | 1 | 3 | 3.0 | 3 | 0 |
| 12/11 at Tennessee | | 1 | 21 | 21.0 | 21 | 0 | 0 | 0 | 0.0 | | 0 | 0 | 0 | 0.0 | | 0 |
| 12/18 Dallas | | 0 | 0 | 0.0 | | 0 | 0 | 0 | 0.0 | | 0 | 0 | 0 | 0.0 | | 0 |
| 12/22 at N.Y. Jets | | 0 | 0 | 0.0 | | 0 | 0 | 0 | 0.0 | - | 0 | 0 | 0 | 0.0 | | 0 |
| 01/01 at Houston | | 0 | 0 | 0.0 | | 0 | 0 | 0 | 0.0 | | 0 | 0 | 0 | 0.0 | | 0 |
| 01/07 Tennessee | | 0 | 0 | 0.0 | | 0 | 1 | 11 | 11.0 | 11 | 0 | 0 | 0 | 0.0 | | 0 |
| TOTALS | | 6 | 42 | 7.0 | 21 | 0 | 4 | 40 | 10.0 | 15 | 0 | 3 | 30 | 10.0 | 20 | 0 |

INDIVIDUAL GAME-BY-GAME STATS: DEFENSIVE

| | | | | | Ē | OYE | SADE | OLU | DKUN | <u>I</u> | | | | | | | <u>R</u> | AYS | HAW | N JEI | NKIN: | <u>s</u> | | | | | | | | D | EVIN | LLO | <u>′D</u> | | | | |
|--------|------------------|-----|----|-----|-----|------|------|------|------|----------|----|----|----|----|----|-----|----------|------|-----|-------|-------|----------|----|----|----|----|----|-----|-----|------|------|-----|-----------|----|----|----|----|
| DATE | OPP. | s | Α | TK | TFL | TFLY | SK | SKY | INT | FR | FF | PR | PD | s | A | TK | TFL | TFLY | SK | SKY | INT | FR | FF | PR | PD | s | Α | TK | TFL | TFLY | SK | SKY | INT | FR | FF | PR | PD |
| 09/11 | at Washington | 6 | 4 | 10 | 0 | 0 | 0.0 | 0.0 | 0 | 1 | 0 | 0 | 0 | 1 | 1 | 2 | 0 | 0 | 0.0 | 0.0 | 0 | 0 | 0 | 1 | 1 | 8 | 3 | 11 | 0 | 0 | 0.0 | 0.0 | 0 | 0 | 0 | 0 | 0 |
| 09/18 | Indianapolis | 3 | 1 | 4 | 0 | 0 | 0.0 | 0.0 | 0 | 0 | 0 | 2 | 1 | 2 | 1 | 3 | 0 | 0 | 0.0 | 0.0 | 1 | 0 | 0 | 0 | 4 | 3 | 3 | 6 | 0 | 0 | 0.0 | 0.0 | 1 | 0 | 0 | 0 | 3 |
| 09/25 | at L.A. Chargers | 7 | 1 | 8 | 0 | 0 | 0.0 | 0.0 | 0 | 1 | 0 | 1 | 0 | 4 | 1 | 5 | 0 | 0 | 0.0 | 0.0 | 0 | 0 | 0 | 0 | 0 | 5 | 2 | 7 | 0 | 0 | 0.0 | 0.0 | 1 | 0 | 0 | 0 | 3 |
| 10/02 | at Philadelphia | 12 | 4 | 16 | 3 | 4 | 0.0 | 0.0 | 0 | 0 | 0 | 0 | 0 | 4 | 2 | 6 | 0 | 0 | 0.0 | 0.0 | 0 | 0 | 0 | 0 | 1 | 4 | 10 | 14 | 0 | 0 | 0.0 | 0.0 | 0 | 0 | 0 | 0 | 0 |
| 10/09 | Houston | 6 | 2 | 8 | 2 | 8 | 1.0 | 8.0 | 0 | 0 | 0 | 2 | 0 | 7 | 5 | 12 | 0 | 0 | 0.0 | 0.0 | 0 | 0 | 0 | 0 | 0 | 6 | 5 | 11 | 0 | 0 | 0.0 | 0.0 | 0 | 0 | 0 | 0 | 0 |
| 10/16 | at Indianapolis | 6 | 6 | 12 | 0 | 0 | 0.0 | 0.0 | 0 | 0 | 0 | 1 | 0 | 7 | 1 | 8 | 0 | 0 | 0.0 | 0.0 | 0 | 0 | 0 | 0 | 1 | 5 | 2 | 7 | 0 | 0 | 0.0 | 0.0 | 0 | 0 | 0 | 0 | 0 |
| 10/23 | N.Y. Giants | 6 | 6 | 12 | 1 | 1 | 0.0 | 0.0 | 0 | 0 | 0 | 0 | 0 | 3 | 2 | 5 | 0 | 0 | 0.0 | 0.0 | 0 | 0 | 0 | 0 | 2 | 2 | 5 | 7 | 0 | 0 | 0.0 | 0.0 | 0 | 0 | 0 | 0 | 0 |
| 10/30 | Denver | 8 | 1 | 9 | 0 | 0 | 0.0 | 0.0 | 0 | 0 | 0 | 0 | 0 | 5 | 2 | 7 | 0 | 0 | 0.0 | 0.0 | 0 | 0 | 0 | 0 | 0 | 0 | 5 | 5 | 0 | 0 | 0.0 | 0.0 | 0 | 0 | 0 | 1 | 0 |
| 11/06 | Las Vegas | 7 | 2 | 9 | 1 | 0 | 0.0 | 0.0 | 0 | 0 | 0 | 0 | 0 | 2 | 3 | 5 | 1 | 2 | 0.0 | 0.0 | 0 | 0 | 0 | 0 | 0 | 1 | 0 | 1 | 0 | 0 | 0.0 | 0.0 | 0 | 1 | 0 | 1 | 1 |
| 11/13 | at Kansas City | 7 | 0 | 7 | 0 | 0 | 0.0 | 0.0 | 0 | 0 | 0 | 0 | 0 | 4 | 1 | 5 | 0 | 0 | 0.0 | 0.0 | 0 | 0 | 1 | 0 | 0 | 2 | 1 | 3 | 0 | 0 | 0.0 | 0.0 | 0 | 1 | 0 | 0 | 0 |
| 11/27 | Baltimore | 13 | 5 | 18 | 3 | 2 | 0.0 | 0.0 | 0 | 0 | 0 | 0 | 0 | 5 | 2 | 7 | 0 | 0 | 0.0 | 0.0 | 0 | 0 | 1 | 0 | 0 | 2 | 1 | 3 | 0 | 0 | 0.0 | 0.0 | 0 | 0 | 0 | 0 | 0 |
| 12/04 | at Detroit | 11 | 4 | 15 | 0 | 0 | 0.0 | 0.0 | 0 | 0 | 0 | 1 | 0 | 3 | 2 | 5 | 0 | 0 | 0.0 | 0.0 | 0 | 0 | 0 | 0 | 0 | 2 | 4 | 6 | 0 | 0 | 0.0 | 0.0 | 0 | 0 | 0 | 0 | 0 |
| 12/11 | at Tennessee | 10 | 4 | 14 | 0 | 0 | 0.0 | 0.0 | 0 | 0 | 0 | 0 | 0 | 3 | 1 | 4 | 0 | 0 | 0.0 | 0.0 | 0 | 0 | 0 | 0 | 0 | 4 | 4 | 8 | 0 | 0 | 0.0 | 0.0 | 0 | 0 | 0 | 0 | 0 |
| 12/18 | Dallas | 9 | 5 | 14 | 1 | 7 | 0.0 | 0.0 | 0 | 0 | 0 | 0 | 0 | 9 | 9 | 18 | 0 | 0 | 0.0 | 0.0 | 2 | 0 | 0 | 0 | 2 | 7 | 2 | 9 | 0 | 0 | 0.0 | 0.0 | 0 | 0 | 0 | 0 | 0 |
| 12/22 | at N.Y. Jets | 3 | 3 | 6 | 0 | 0 | 0.0 | 0.0 | 0 | 0 | 2 | 1 | 2 | 4 | 4 | 8 | 1 | 7 | 0.0 | 0.0 | 0 | 0 | 0 | 0 | 0 | 6 | 3 | 9 | 0 | 0 | 0.0 | 0.0 | 1 | 0 | 0 | 0 | 1 |
| 01/01 | at Houston | 5 | 4 | 9 | 0 | 0 | 0.0 | 0.0 | 0 | 0 | 0 | 0 | 1 | 4 | 1 | 5 | 1 | 0 | 0.0 | 0.0 | 0 | 0 | 0 | 0 | 0 | 1 | 5 | 6 | 0 | 0 | 0.0 | 0.0 | 0 | 0 | 0 | 0 | 0 |
| 01/07 | Tennessee | 8 | 5 | 13 | 1 | 4 | 1.0 | 4.0 | 0 | 0 | 0 | 1 | 1 | 4 | 3 | 7 | 0 | 0 | 1.0 | 0.0 | 0 | 0 | 1 | 1 | 1 | 1 | 1 | 2 | 0 | 0 | 0.0 | 0.0 | 0 | 0 | 0 | 0 | 0 |
| TOTALS | | 127 | 57 | 184 | 12 | 26 | 2.0 | 12.0 | 0 | 2 | 2 | 9 | 5 | 71 | 41 | 112 | 3 | 9 | 1.0 | 0.0 | 3 | 0 | 3 | 2 | 12 | 59 | 56 | 115 | 0 | 0 | 0.0 | 0.0 | 3 | 2 | 0 | 2 | 8 |

| | | | | | | TYS | ON CAMP | BELL | | | | | | | | | <u>Al</u> | IDRE CIS | <u>co</u> | | | | | | | | | اِ | OSH | ALLEN | 1 | | | | |
|--------|------------------|----|----|----|-----|------|---------|------|----|----|----|----|----|----|----|-----|-----------|----------|-----------|----|----|----|----|----|----|----|-----|------|-----|-------|-----|----|----|------|----|
| DATE | OPP. | S | A | TK | TFL | TFLY | SK SKY | INT | FR | FF | PR | PD | S | Α | TK | TFL | TFLY | SK SKY | INT | FR | FF | PR | PD | S | A | TK | TFL | TFLY | SK | SKY | INT | FR | FF | PR P | D |
| 09/11 | at Washington | 2 | 1 | 3 | 0 | 0 | 0.0 0.0 | 1 | 0 | 0 | 0 | 1 | 5 | 0 | 5 | 0 | 0 | 0.0 0.0 | 0 | 0 | 0 | 0 | 0 | 3 | 1 | 4 | 2 | 10 | 0.0 | 0.0 | 0 | 0 | 1 | 1 (| 0 |
| 09/18 | Indianapolis | 3 | 0 | 3 | 0 | 0 | 0.0 0.0 | 0 | 0 | 0 | 0 | 0 | 4 | 2 | 6 | 0 | 0 | 0.0 0.0 | 1 | 0 | 0 | 0 | 1 | 2 | 1 | 3 | 1 | 9 | 2.0 | 11.0 | 0 | 0 | 1 | 2 0 | 0 |
| 09/25 | at L.A. Chargers | 4 | 0 | 4 | 1 | 5 | 0.0 0.0 | 0 | 0 | 0 | 0 | 1 | 2 | 2 | 4 | 0 | 0 | 0.0 0.0 | 0 | 0 | 0 | 0 | 0 | 0 | 1 | 1 | 0 | 0 | 0.0 | 0.0 | 0 | 0 | 0 | 4 1 | ı |
| 10/02 | at Philadelphia | 2 | 3 | 5 | 0 | 0 | 0.0 0.0 | 0 | 0 | 0 | 0 | 1 | 2 | 1 | 3 | 0 | 0 | 0.0 0.0 | 1 | 0 | 0 | 0 | 1 | 3 | 4 | 7 | 1 | 10 | 1.0 | 10.0 | 0 | 0 | 0 | 2 0 | 0 |
| 10/09 | Houston | 4 | 2 | 6 | 0 | 0 | 0.0 0.0 | 0 | 0 | 0 | 0 | 0 | 1 | 1 | 2 | 0 | 0 | 0.0 0.0 | 0 | 0 | 0 | 0 | 0 | 1 | 0 | 1 | 1 | 0 | 0.0 | 0.0 | 0 | 0 | 0 | 0 0 | ונ |
| 10/16 | at Indianapolis | 7 | 0 | 7 | 0 | 0 | 0.0 0.0 | 0 | 0 | 1 | 0 | 3 | 6 | 3 | 9 | 0 | 0 | 0.0 0.0 | 0 | 0 | 0 | 0 | 0 | 1 | 0 | 1 | 0 | 0 | 0.0 | 0.0 | 0 | 0 | 0 | 1 (| 0 |
| 10/23 | N.Y. Giants | 5 | 2 | 7 | 0 | 0 | 0.0 0.0 | 0 | 0 | 0 | 0 | 0 | 7 | 1 | 8 | 0 | 0 | 0.0 0.0 | 0 | 0 | 0 | 0 | 1 | 1 | 1 | 2 | 0 | 0 | 0.0 | 0.0 | 0 | 0 | 0 | 1 (| 0 |
| 10/30 | Denver | 3 | 2 | 5 | 0 | 0 | 0.0 0.0 | 1 | 0 | 0 | 0 | 1 | 3 | 1 | 4 | 0 | 0 | 0.0 0.0 | 0 | 0 | 0 | 0 | 1 | 2 | 0 | 2 | 0 | 0 | 0.0 | 0.0 | 0 | 0 | 0 | 1 (| 0 |
| 11/06 | Las Vegas | 2 | 0 | 2 | 0 | 0 | 0.0 0.0 | 0 | 0 | 0 | 0 | 1 | 2 | 4 | 6 | 0 | 0 | 0.0 0.0 | 0 | 0 | 0 | 0 | 1 | 1 | 2 | 3 | 0 | 0 | 0.0 | 0.0 | 0 | 0 | 0 | 0 0 | 0 |
| 11/13 | at Kansas City | 2 | 0 | 2 | 0 | 0 | 0.0 0.0 | 0 | 0 | 0 | 0 | 0 | 3 | 0 | 3 | 0 | 0 | 0.0 0.0 | 1 | 0 | 0 | 0 | 2 | 4 | 3 | 7 | 0 | 0 | 0.0 | 0.0 | 0 | 0 | 0 | 1 (| 0 |
| 11/27 | Baltimore | 1 | 0 | 1 | 0 | 0 | 0.0 0.0 | 0 | 1 | 0 | 0 | 0 | 6 | 1 | 7 | 0 | 0 | 0.0 0.0 | 0 | 0 | 0 | 0 | 2 | 2 | 3 | 5 | 1 | 4 | 0.0 | 0.0 | 0 | 0 | 0 | 0 0 | 0 |
| 12/04 | at Detroit | 4 | 0 | 4 | 0 | 0 | 0.0 0.0 | 0 | 0 | 0 | 0 | 1 | | | | | | INACTIVE | | | | | | 2 | 0 | 2 | 0 | 0 | 0.0 | 0.0 | 0 | 0 | 0 | 0 1 | П |
| 12/11 | at Tennessee | 0 | 1 | 1 | 0 | 0 | 0.0 0.0 | 0 | 0 | 0 | 0 | 3 | | | | | | INACTIVE | | | | | | 3 | 0 | 3 | 1 | 8 | 1.0 | 8.0 | 0 | 1 | 0 | 2 0 | o |
| 12/18 | Dallas | 4 | 1 | 5 | 0 | 0 | 0.0 0.0 | 0 | 0 | 0 | 0 | 0 | 2 | 2 | 4 | 0 | 0 | 0.0 0.0 | 0 | 0 | 0 | 0 | 0 | 2 | 1 | 3 | 2 | 4 | 1.0 | 2.0 | 0 | 0 | 0 | 2 (| 0 |
| 12/22 | at N.Y. Jets | 7 | 0 | 7 | 1 | 4 | 0.0 0.0 | 0 | 0 | 0 | 0 | 2 | 1 | 2 | 3 | 1 | 8 | 1.0 8.0 | 0 | 0 | 0 | 1 | 0 | 2 | 0 | 2 | 1 | 0 | 0.0 | 0.0 | 0 | 0 | 0 | 0 0 | 0 |
| 01/01 | at Houston | 2 | 1 | 3 | 0 | 0 | 0.0 0.0 | 0 | 1 | 0 | 0 | 0 | 1 | 0 | 1 | 0 | 0 | 0.0 0.0 | 0 | 0 | 0 | 0 | 0 | 3 | 3 | 6 | 0 | 0 | 1.0 | 9.0 | 0 | 0 | 1 | 3 (| o |
| 01/07 | Tennessee | 3 | 2 | 5 | 0 | 0 | 0.0 0.0 | 1 | 0 | 0 | 0 | 1 | 1 | 4 | 5 | 0 | 0 | 0.0 0.0 | 0 | 0 | 0 | 0 | 1 | 4 | 2 | 6 | 1 | 1 | 0.0 | 0.0 | 0 | 1 | 1 | 2 (| 0 |
| TOTALS | | 55 | 15 | 70 | 2 | 9 | 0.0 0.0 | 3 | 2 | 1 | 0 | 15 | 46 | 24 | 70 | 1 | 8 | 1.0 8.0 | 3 | 0 | 0 | 1 | 10 | 36 | 22 | 58 | 11 | 46 | 6.0 | 40.0 | 0 | 2 | 4 | 22 2 | 2 |

| | | | | | | DARI | OLIC | MAZII I | LANG | | | | | | | | D.O | V D0 | DEDI | SON- | HADE | NC. | | | | | | | | TE | E HEDND | ON | | | | |
|--------|------------------|----|----|----|-----|------|------|---------|------|----|----|----|----|----|----|----|-----|------|------|------|------|-----|----|----|----|----|---|----|-----|------|----------|-----|----|----|-------|----|
| | 455 | | | | | | | | | | | | | | | | _ | | | | | | | | | | | | | | E HERND | _ | | | | |
| DATE | OPP. | s | A | TK | TFL | TFLY | SK | SKY | INT | FR | FF | PR | PD | _s | A | TK | TFL | TFLY | SK | SKY | INT | FR | FF | PR | PD | s | Α | TK | TFL | TFLY | SK SKY | INT | FR | FF | PR PI | 2 |
| 09/11 | at Washington | 3 | 0 | 3 | 1 | 1 | 0.0 | 0.0 | 0 | 0 | 0 | 0 | 0 | 1 | 2 | 3 | 0 | 0 | 0.0 | 0.0 | 0 | 0 | 0 | 0 | 1 | 0 | 0 | 0 | 0 | 0 | 0.0 0.0 | 0 | 0 | 0 | 0 0 |) |
| 09/18 | Indianapolis | 0 | 1 | 1 | 0 | 0 | 0.0 | 0.0 | 0 | 0 | 0 | 0 | 0 | 3 | 0 | 3 | 2 | 12 | 1.0 | 8.0 | 0 | 0 | 0 | 2 | 0 | 0 | 0 | 0 | 0 | 0 | 0.0 0.0 | 0 | 0 | 0 | 0 0 | ו |
| 09/25 | at L.A. Chargers | 3 | 1 | 4 | 0 | 0 | 0.0 | 0.0 | 0 | 0 | 0 | 0 | 2 | 1 | 0 | 1 | 0 | 0 | 0.0 | 0.0 | 0 | 0 | 0 | 0 | 0 | 5 | 1 | 6 | 0 | 0 | 0.0 0.0 | 0 | 0 | 0 | 0 1 | П |
| 10/02 | at Philadelphia | 1 | 0 | 1 | 0 | 0 | 0.0 | 0.0 | 0 | 0 | 0 | 0 | 1 | 3 | 6 | 9 | 1 | 1 | 0.0 | 0.0 | 0 | 0 | 0 | 0 | 0 | 0 | 0 | 0 | 0 | 0 | 0.0 0.0 | 0 | 0 | 0 | 0 0 |) |
| 10/09 | Houston | 0 | 0 | 0 | 0 | 0 | 0.0 | 0.0 | 0 | 0 | 0 | 0 | 1 | 1 | 0 | 1 | 0 | 0 | 0.0 | 0.0 | 0 | 0 | 0 | 0 | 0 | 0 | 0 | 0 | 0 | 0 | 0.0 0.0 | 0 | 0 | 0 | 0 0 |) |
| 10/16 | at Indianapolis | 1 | 1 | 2 | 0 | 0 | 0.0 | 0.0 | 0 | 0 | 0 | 0 | 0 | 0 | 2 | 2 | 0 | 0 | 0.0 | 0.0 | 0 | 0 | 0 | 1 | 1 | 0 | 0 | 0 | 0 | 0 | 0.0 0.0 | 0 | 0 | 0 | 0 0 |) |
| 10/23 | N.Y. Giants | 5 | 3 | 8 | 0 | 0 | 0.0 | 0.0 | 0 | 0 | 0 | 0 | 3 | 2 | 0 | 2 | 1 | 4 | 0.0 | 0.0 | 0 | 0 | 0 | 1 | 0 | 1 | 2 | 3 | 0 | 0 | 0.0 0.0 | 0 | 0 | 0 | 0 1 | |
| 10/30 | Denver | 0 | 3 | 3 | 0 | 0 | 0.0 | 0.0 | 0 | 0 | 0 | 0 | 1 | 3 | 1 | 4 | 0 | 0 | 0.0 | 0.0 | 0 | 0 | 0 | 0 | 0 | 5 | 0 | 5 | 0 | 0 | 0.0 0.0 | 0 | 0 | 0 | 0 0 | , |
| 11/06 | Las Vegas | 3 | 1 | 4 | 0 | 0 | 0.0 | 0.0 | 0 | 0 | 0 | 0 | 1 | 2 | 0 | 2 | 1 | 3 | 0.0 | 0.0 | 0 | 0 | 0 | 0 | 0 | 3 | 0 | 3 | 0 | 0 | 0.0 0.0 | 0 | 0 | 1 | 0 1 | П |
| 11/13 | at Kansas City | 3 | 0 | 3 | 0 | 0 | 0.0 | 0.0 | 0 | 0 | 0 | 0 | 0 | 2 | 0 | 2 | 0 | 0 | 0.0 | 0.0 | 0 | 0 | 0 | 1 | 0 | 1 | 0 | 1 | 0 | 0 | 0.0 0.0 | 0 | 0 | 0 | 0 0 |) |
| 11/27 | Baltimore | 2 | 1 | 3 | 0 | 0 | 0.0 | 0.0 | 0 | 0 | 0 | 0 | 0 | 0 | 1 | 1 | 0 | 0 | 0.0 | 0.0 | 0 | 0 | 0 | 0 | 0 | | | | | | INACTIVE | | | | | |
| 12/04 | at Detroit | 2 | 1 | 3 | 0 | 0 | 0.0 | 0.0 | 0 | 0 | 0 | 0 | 2 | 0 | 1 | 1 | 0 | 0 | 0.0 | 0.0 | 0 | 0 | 0 | 0 | 0 | | | | | | INACTIVE | | | | | |
| 12/11 | at Tennessee | 2 | 1 | 3 | 1 | 0 | 0.0 | 0.0 | 0 | 0 | 0 | 0 | 1 | 1 | 2 | 3 | 0 | 0 | 0.0 | 0.0 | 0 | 0 | 0 | 0 | 1 | 1 | 2 | 3 | 0 | 0 | 0.0 0.0 | 0 | 0 | 0 | 0 2 | 2 |
| 12/18 | Dallas | 1 | 1 | 2 | 0 | 0 | 0.0 | 0.0 | 0 | 0 | 0 | 0 | 1 | 5 | 0 | 5 | 0 | 0 | 0.0 | 0.0 | 0 | 0 | 0 | 0 | 0 | 4 | 0 | 4 | 0 | 0 | 0.0 0.0 | 0 | 0 | 0 | 0 0 | ıΠ |
| 12/22 | at N.Y. Jets | 1 | 0 | 1 | 0 | 0 | 0.0 | 0.0 | 0 | 0 | 0 | 0 | 2 | 1 | 1 | 2 | 1 | 8 | 1.0 | 8.0 | 0 | 0 | 0 | 2 | 1 | 4 | 0 | 4 | 1 | 1 | 0.0 0.0 | 0 | 1 | 0 | 0 0 |) |
| 01/01 | at Houston | 2 | 2 | 4 | 0 | 0 | 0.0 | 0.0 | 0 | 0 | 0 | 0 | 0 | 1 | 1 | 2 | 0 | 0 | 0.0 | 0.0 | 0 | 0 | 0 | 2 | 0 | 2 | 1 | 3 | 0 | 0 | 0.0 0.0 | 0 | 0 | 0 | 0 0 |) |
| 01/07 | Tennessee | 6 | 2 | 8 | 0 | 0 | 0.0 | 0.0 | 0 | 0 | 0 | 0 | 1 | 2 | 0 | 2 | 1 | 5 | 1.0 | 5.0 | 0 | 0 | 0 | 2 | 0 | 1 | 1 | 2 | 1 | 1 | 0.0 0.0 | 0 | 0 | 0 | 1 0 |) |
| TOTALS | | 35 | 18 | 53 | 2 | 1 | 0.0 | 0.0 | 0 | 0 | 0 | 0 | 16 | 28 | 17 | 45 | 7 | 33 | 3.0 | 21.0 | 0 | 0 | 0 | 11 | 4 | 27 | 7 | 34 | 2 | 2 | 0.0 0.0 | 0 | 1 | 1 | 1 5 | I |

INDIVIDUAL GAME-BY-GAME STATS: DEFENSIVE

| | | | | | | DAV | ON HAMIL | .TON | | | | | | | | | TR/ | NON | WAL | KER | | | | | | | | | SHA | QUILL G | RIFFI | N | | | |
|--------|------------------|----|----|----|-----|------|----------|------|----|----|----|----|----|----|----|-----|------|------|------|-----|----|----|----|----|----|---|----|-----|------|---------|-------|----|----|----|----|
| DATE | OPP. | s | Α | ΤK | TFL | TFLY | SK SKY | INT | FR | FF | PR | PD | s | Α | ΤK | TFL | TFLY | SK | SKY | INT | FR | FF | PR | PD | s | Α | ΤK | TFL | TFLY | SK SK | Y IN | FF | FF | PR | PD |
| 09/11 | at Washington | 1 | 1 | 2 | 1 | 1 | 0.0 0.0 | 0 | 0 | 0 | 0 | 0 | 3 | 1 | 4 | 1 | 8 | 1.0 | 8.0 | 1 | 0 | 0 | 1 | 1 | 3 | 1 | 4 | 0 | 0 | 0.0 0. | 0 0 | 0 | 0 | 0 | 1 |
| 09/18 | Indianapolis | 1 | 0 | 1 | 0 | 0 | 0.0 0.0 | 0 | 0 | 0 | 0 | 0 | 2 | 0 | 2 | 0 | 0 | 0.0 | 0.0 | 0 | 0 | 0 | 1 | 0 | 3 | 1 | 4 | 0 | 0 | 0.0 0. | 0 0 | 0 | 0 | 0 | 1 |
| 09/25 | at L.A. Chargers | 0 | 0 | 0 | 0 | 0 | 0.0 0.0 | 0 | 0 | 0 | 0 | 0 | 0 | 2 | 2 | 0 | 0 | 0.0 | 0.0 | 0 | 0 | 0 | 0 | 1 | | | | | | INACTIV | Έ | | | | |
| 10/02 | at Philadelphia | 3 | 2 | 5 | 0 | 0 | 0.0 0.0 | 0 | 0 | 0 | 0 | 0 | 3 | 2 | 5 | 1 | 2 | 0.0 | 0.0 | 0 | 0 | 0 | 0 | 0 | 4 | 2 | 6 | 0 | 0 | 0.0 0. | 0 0 | 0 | 0 | 0 | 0 |
| 10/09 | Houston | 1 | 1 | 2 | 0 | 0 | 0.0 0.0 | 0 | 0 | 0 | 1 | 0 | 3 | 2 | 5 | 0 | 0 | 0.0 | 0.0 | 0 | 0 | 0 | 0 | 0 | 6 | 0 | 6 | 1 | 0 | 0.0 0. | 0 0 | 0 | 0 | 0 | 0 |
| 10/16 | at Indianapolis | 2 | 4 | 6 | 0 | 0 | 0.0 0.0 | 0 | 0 | 0 | 1 | 0 | 1 | 3 | 4 | 0 | 0 | 0.0 | 0.0 | 0 | 0 | 0 | 1 | 0 | 7 | 2 | 9 | 2 | 4 | 0.0 0. | 0 0 | 0 | 0 | 0 | 2 |
| 10/23 | N.Y. Giants | 3 | 4 | 7 | 1 | 1 | 0.0 0.0 | 0 | 0 | 0 | 0 | 0 | 2 | 3 | 5 | 1 | 2 | 1.0 | 2.0 | 0 | 0 | 0 | 1 | 0 | | | | | | INACTIV | Έ | | | | |
| 10/30 | Denver | 3 | 1 | 4 | 0 | 0 | 0.0 0.0 | 0 | 0 | 0 | 0 | 0 | 1 | 4 | 5 | 0 | 0 | 0.5 | 4.0 | 0 | 0 | 0 | 1 | 0 | | | | | INJ | URED RE | SERVE | | | | |
| 11/06 | Las Vegas | 1 | 2 | 3 | 1 | 2 | 0.0 0.0 | 0 | 0 | 0 | 0 | 0 | 2 | 0 | 2 | 0 | 0 | 0.0 | 0.0 | 0 | 0 | 0 | 0 | 0 | | | | | INJ | URED RE | SERVE | | | | |
| 11/13 | at Kansas City | 1 | 0 | 1 | 0 | 0 | 0.0 0.0 | 0 | 0 | 0 | 1 | 0 | 1 | 1 | 2 | 0 | 0 | 0.0 | 0.0 | 0 | 0 | 0 | 1 | 0 | | | | | INJ | URED RE | SERVE | | | | |
| 11/27 | Baltimore | 1 | 2 | 3 | 1 | 1 | 1.0 1.0 | 0 | 1 | 1 | 1 | 0 | 0 | 1 | 1 | 0 | 0 | 0.0 | 0.0 | 0 | 0 | 0 | 0 | 0 | | | | | INJ | URED RE | SERVE | | | | |
| 12/04 | at Detroit | 0 | 5 | 5 | 0 | 0 | 0.5 1.0 | 0 | 0 | 0 | 1 | 0 | 2 | 3 | 5 | 1 | 6 | 0.0 | 0.0 | 0 | 0 | 0 | 1 | 0 | | | | | INJ | URED RE | SERVE | | | | |
| 12/11 | at Tennessee | 1 | 0 | 1 | 0 | 0 | 0.0 0.0 | 0 | 0 | 0 | 0 | 0 | 2 | 1 | 3 | 0 | 0 | 1.0 | 9.0 | 0 | 0 | 1 | 1 | 0 | | | | | INJ | URED RE | SERVE | | | | |
| 12/18 | Dallas | 3 | 1 | 4 | 0 | 0 | 0.0 0.0 | 0 | 0 | 0 | 0 | 1 | | | | | | INAC | TIVE | | | | | | | | | | INJ | URED RE | SERVE | | | | |
| 12/22 | at N.Y. Jets | 2 | 2 | 4 | 1 | 5 | 1.0 5.0 | 0 | 0 | 0 | 1 | 0 | | | | | | INAC | TIVE | | | | | | | | | | INJ | URED RE | SERVE | | | | |
| 01/01 | at Houston | 1 | 1 | 2 | 0 | 0 | 0.0 0.0 | 0 | 0 | 0 | 0 | 0 | 0 | 0 | 0 | 0 | 0 | 0.0 | 0.0 | 0 | 0 | 0 | 1 | 0 | | | | | INJ | URED RE | SERVE | | | | |
| 01/07 | Tennessee | 3 | 3 | 6 | 0 | 0 | 0.0 0.0 | 0 | 0 | 0 | 0 | 0 | 2 | 2 | 4 | 1 | 2 | 0.0 | 0.0 | 0 | 0 | 0 | 1 | 0 | | | | | INJ | URED RE | SERVE | | | | |
| TOTALS | | 27 | 29 | 56 | 5 | 10 | 2.5 7.0 | 0 | 1 | 1 | 6 | 1 | 24 | 25 | 49 | 5 | 20 | 3.5 | 23.0 | 1 | 0 | 1 | 10 | 2 | 23 | 6 | 29 | 3 | 4 | 0.0 0. | 0 0 | 0 | 0 | 0 | 4 |
| | - | | | | | | | | | | | | | | | | | | | | | | | | | | | | | | | | | | |

| | | | | | | CI | HAD MUN | Α | | | | | | | | | AND | REW WIN | IGAR | D | | | | | | | | | ARDE | N KE | Y | | | |
|--------|------------------|----|----|----|-----|------|----------|-----|----|----|----|----|----|---|----|-----|------|---------|------|----|----|----|----|----|----|----|-----|------|------|------|-----|----|----|-------|
| DATE | OPP. | s | Α | TK | TFL | TFLY | SK SKY | INT | FR | FF | PR | PD | s | Α | ΤK | TFL | TFLY | SK SKY | INT | FR | FF | PR | PD | s | Α | ΤK | TFL | TFLY | SK | SKY | INT | FR | FF | PR PD |
| 09/11 | at Washington | 0 | 0 | 0 | 0 | 0 | 0.0 0.0 | 0 | 0 | 0 | 0 | 0 | 0 | 0 | 0 | 0 | 0 | 0.0 0.0 | 0 | 0 | 0 | 0 | 0 | 0 | 0 | 0 | 0 | 0 | 0.0 | 0.0 | 0 | 0 | 0 | 0 0 |
| 09/18 | Indianapolis | 0 | 0 | 0 | 0 | 0 | 0.0 0.0 | 0 | 0 | 0 | 0 | 0 | 0 | 0 | 0 | 0 | 0 | 0.0 0.0 | 0 | 0 | 0 | 0 | 0 | 1 | 0 | 1 | 1 | 8 | 1.0 | 8.0 | 0 | 0 | 0 | 1 0 |
| 09/25 | at L.A. Chargers | 0 | 0 | 0 | 0 | 0 | 0.0 0.0 | 0 | 0 | 0 | 0 | 0 | 0 | 0 | 0 | 0 | 0 | 0.0 0.0 | 0 | 0 | 0 | 0 | 0 | 1 | 0 | 1 | 1 | 0 | 0.0 | 0.0 | 0 | 0 | 0 | 0 0 |
| 10/02 | at Philadelphia | 0 | 0 | 0 | 0 | 0 | 0.0 0.0 | 0 | 0 | 0 | 0 | 0 | 0 | 0 | 0 | 0 | 0 | 0.0 0.0 | 0 | 0 | 0 | 0 | 0 | 1 | 0 | 1 | 0 | 0 | 0.0 | 0.0 | 0 | 0 | 0 | 0 0 |
| 10/09 | Houston | 0 | 1 | 1 | 0 | 0 | 0.0 0.0 | 0 | 0 | 0 | 0 | 0 | 0 | 0 | 0 | 0 | 0 | 0.0 0.0 | 0 | 0 | 0 | 0 | 0 | 0 | 0 | 0 | 0 | 0 | 0.0 | 0.0 | 0 | 0 | 0 | 2 0 |
| 10/16 | at Indianapolis | 0 | 0 | 0 | 0 | 0 | 0.0 0.0 | 0 | 0 | 0 | 0 | 0 | 0 | 0 | 0 | 0 | 0 | 0.0 0.0 | 0 | 0 | 0 | 0 | 0 | 1 | 0 | 1 | 0 | 0 | 0.0 | 0.0 | 0 | 0 | 0 | 0 0 |
| 10/23 | N.Y. Giants | 0 | 0 | 0 | 0 | 0 | 0.0 0.0 | 0 | 0 | 0 | 0 | 0 | 0 | 0 | 0 | 0 | 0 | 0.0 0.0 | 0 | 0 | 0 | 0 | 0 | 2 | 0 | 2 | 0 | 0 | 0.0 | 0.0 | 0 | 0 | 0 | 0 0 |
| 10/30 | Denver | 0 | 0 | 0 | 0 | 0 | 0.0 0.0 | 0 | 0 | 0 | 0 | 0 | 0 | 0 | 0 | 0 | 0 | 0.0 0.0 | 0 | 0 | 0 | 0 | 0 | 1 | 1 | 2 | 1 | 7 | 1.0 | 7.0 | 0 | 0 | 0 | 2 1 |
| 11/06 | Las Vegas | 0 | 0 | 0 | 0 | 0 | 0.0 0.0 | 0 | 0 | 0 | 0 | 1 | 1 | 0 | 1 | 0 | 0 | 0.0 0.0 | 0 | 0 | 0 | 0 | 0 | 0 | 1 | 1 | 0 | 0 | 0.0 | 0.0 | 0 | 0 | 0 | 0 0 |
| 11/13 | at Kansas City | 3 | 2 | 5 | 0 | 0 | 0.0 0.0 | 0 | 0 | 0 | 0 | 0 | 0 | 0 | 0 | 0 | 0 | 0.0 0.0 | 0 | 0 | 0 | 0 | 0 | 2 | 0 | 2 | 0 | 0 | 0.0 | 0.0 | 0 | 0 | 0 | 0 0 |
| 11/27 | Baltimore | 4 | 5 | 9 | 0 | 0 | 0.0 0.0 | 0 | 0 | 0 | 0 | 0 | 1 | 1 | 2 | 0 | 0 | 0.0 0.0 | 0 | 0 | 1 | 0 | 0 | 0 | 0 | 0 | 0 | 0 | 0.0 | 0.0 | 0 | 0 | 0 | 1 1 |
| 12/04 | at Detroit | 7 | 4 | 11 | 2 | 2 | 1.5 2.0 | 0 | 0 | 0 | 2 | 0 | 7 | 2 | 9 | 0 | 0 | 0.0 0.0 | 0 | 0 | 0 | 0 | 0 | 2 | 1 | 3 | 0 | 0 | 0.0 | 0.0 | 0 | 0 | 0 | 0 0 |
| 12/11 | at Tennessee | | | | | | INACTIVE | | | | | | 6 | 1 | 7 | 1 | 1 | 0.0 0.0 | 1 | 0 | 0 | 1 | 1 | 2 | 2 | 4 | 1 | 6 | 1.0 | 6.0 | 0 | 1 | 0 | 2 0 |
| 12/18 | Dallas | 0 | 0 | 0 | 0 | 0 | 0.0 0.0 | 0 | 0 | 0 | 0 | 0 | 0 | 0 | 0 | 0 | 0 | 0.0 0.0 | 0 | 0 | 0 | 0 | 0 | 1 | 2 | 3 | 1 | 8 | 1.5 | 9.5 | 0 | 0 | 0 | 2 0 |
| 12/22 | at N.Y. Jets | 0 | 0 | 0 | 0 | 0 | 0.0 0.0 | 0 | 0 | 0 | 0 | 0 | 1 | 0 | 1 | 1 | 0 | 0.0 0.0 | 0 | 0 | 0 | 0 | 0 | 0 | 1 | 1 | 0 | 0 | 0.0 | 0.0 | 0 | 0 | 0 | 1 0 |
| 01/01 | at Houston | 3 | 1 | 4 | 0 | 0 | 0.0 0.0 | 0 | 0 | 0 | 1 | 0 | 2 | 0 | 2 | 0 | 0 | 0.0 0.0 | 0 | 0 | 0 | 0 | 0 | 1 | 1 | 2 | 0 | 0 | 0.0 | 0.0 | 0 | 0 | 0 | 1 0 |
| 01/07 | Tennessee | 5 | 2 | 7 | 1 | 2 | 0.0 0.0 | 0 | 0 | 0 | 0 | 0 | 1 | 0 | 1 | 0 | 0 | 0.0 0.0 | 0 | 0 | 0 | 0 | 0 | 1 | 2 | 3 | 0 | 0 | 0.0 | 0.0 | 0 | 0 | 0 | 3 0 |
| TOTALS | | 22 | 15 | 37 | 3 | 4 | 1.5 2.0 | 0 | 0 | 0 | 3 | 1 | 19 | 4 | 23 | 2 | 1 | 0.0 0.0 | 1 | 0 | 1 | 1 | 1 | 16 | 11 | 27 | 5 | 29 | 4.5 | 30.5 | 0 | 1 | 0 | 15 2 |

| | | | | | | DAY | A/LLA | NE SM | ООТ | | | | | | | | Er | I OP | UNSC | EAT | TIKA | CI. | | | | | | | | CC | REY PET | EDC | | | | |
|--------|------------------|----|---|----|-----|------|-------|-------|-----|----|----|----|----|----|----|----|-----|------|------|------|------|-----|----|----|----|---|---|----|-----|------|------------|-----|----|----|----|--------|
| DATE | OPP. | s | Α | TK | TFL | TFLY | SK | SKY | INT | FR | FF | PR | PD | s | Α | TK | TFL | TFLY | SK | SKY | INT | FR | FF | PR | PD | s | Α | TK | TEL | TFLY | | | FR | FF | PR | PD |
| 09/11 | at Washington | 1 | 0 | 1 | 0 | 0 | 0.0 | 0.0 | 0 | 0 | 0 | 1 | 0 | 3 | 0 | 3 | 0 | 0 | 0.0 | 0.0 | 0 | 0 | 0 | 0 | 1 | | | | | | RACTICE SO | _ | | | | |
| 09/18 | Indianapolis | 0 | 0 | 0 | 0 | 0 | 0.0 | 0.0 | 0 | 0 | 0 | 0 | 0 | 1 | 0 | 1 | 0 | 0 | 0.0 | 0.0 | 0 | 0 | 0 | 0 | 1 | | | | | PF | RACTICE SO | UAD | | | | \neg |
| 09/25 | at L.A. Chargers | 2 | 0 | 2 | 0 | 0 | 1.0 | 11.0 | 0 | 0 | 1 | 1 | 0 | 0 | 0 | 0 | 0 | 0 | 0.0 | 0.0 | 0 | 0 | 0 | 0 | 0 | | | | | PF | RACTICE SO | UAD | | | | |
| 10/02 | at Philadelphia | 0 | 1 | 1 | 0 | 0 | 0.5 | 1.5 | 0 | 0 | 0 | 1 | 0 | 0 | 0 | 0 | 0 | 0 | 0.0 | 0.0 | 0 | 0 | 0 | 0 | 0 | | | | | PF | RACTICE SO | UAD | _ | | | \neg |
| 10/09 | Houston | 1 | 0 | 1 | 0 | 0 | 0.0 | 0.0 | 0 | 0 | 0 | 0 | 0 | | | | | | INAC | TIVE | | | | | | | | | | PF | RACTICE SO | UAD | | | | |
| 10/16 | at Indianapolis | 0 | 0 | 0 | 0 | 0 | 0.0 | 0.0 | 0 | 0 | 0 | 0 | 0 | | | | | | INAC | TIVE | | | | | | 0 | 0 | 0 | 0 | 0 | 0.0 0.0 | 0 | 0 | 0 | 1 | 0 |
| 10/23 | N.Y. Giants | 0 | 1 | 1 | 0 | 0 | 0.0 | 0.0 | 0 | 0 | 0 | 0 | 1 | 3 | 0 | 3 | 0 | 0 | 0.0 | 0.0 | 0 | 0 | 0 | 0 | 0 | 0 | 1 | 1 | 0 | 0 | 0.0 0.0 | 0 | 0 | 0 | 0 | 0 |
| 10/30 | Denver | 1 | 2 | 3 | 1 | 7 | 1.5 | 11.0 | 0 | 0 | 0 | 3 | 0 | 1 | 4 | 5 | 0 | 0 | 0.0 | 0.0 | 0 | 0 | 0 | 0 | 1 | 0 | 0 | 0 | 0 | 0 | 0.0 0.0 | 0 | 0 | 0 | 0 | 0 |
| 11/06 | Las Vegas | 2 | 0 | 2 | 2 | 11 | 2.0 | 11.0 | 0 | 0 | 0 | 2 | 0 | 1 | 2 | 3 | 0 | 0 | 0.0 | 0.0 | 0 | 0 | 0 | 0 | 0 | 1 | 1 | 2 | 1 | 1 | 0.0 0.0 | 0 | 0 | 0 | 0 | 0 |
| 11/13 | at Kansas City | 1 | 0 | 1 | 0 | 0 | 0.0 | 0.0 | 0 | 0 | 0 | 0 | 0 | 2 | 0 | 2 | 1 | 1 | 0.0 | 0.0 | 0 | 0 | 0 | 0 | 0 | 1 | 0 | 1 | 1 | 3 | 0.0 0.0 | 0 | 0 | 0 | 0 | 0 |
| 11/27 | Baltimore | 0 | 0 | 0 | 0 | 0 | 0.0 | 0.0 | 0 | 0 | 0 | 1 | 0 | 1 | 0 | 1 | 0 | 0 | 0.0 | 0.0 | 0 | 0 | 0 | 0 | 0 | 1 | 1 | 2 | 1 | 0 | 0.0 0.0 | 0 | 0 | 0 | 0 | 0 |
| 12/04 | at Detroit | 1 | 2 | 3 | 0 | 0 | 0.0 | 0.0 | 0 | 0 | 0 | 0 | 0 | 0 | 2 | 2 | 0 | 0 | 0.0 | 0.0 | 0 | 0 | 0 | 0 | 0 | 0 | 0 | 0 | 0 | 0 | 0.0 0.0 | 0 | 0 | 0 | 0 | 0 |
| 12/11 | at Tennessee | 0 | 0 | 0 | 0 | 0 | 0.0 | 0.0 | 0 | 1 | 0 | 1 | 0 | 1 | 0 | 1 | 1 | 4 | 1.0 | 4.0 | 0 | 0 | 0 | 1 | 0 | | | | | | INACTIVI | | | | | |
| 12/18 | Dallas | 4 | 2 | 6 | 3 | 3 | 0.0 | 0.0 | 0 | 0 | 0 | 2 | 1 | 0 | 1 | 1 | 0 | 0 | 0.5 | 1.5 | 0 | 0 | 0 | 1 | 0 | 1 | 0 | 1 | 0 | 0 | 0.0 0.0 | 0 | 0 | 0 | 0 | 0 |
| 12/22 | at N.Y. Jets | 1 | 0 | 1 | 0 | 0 | 0.0 | 0.0 | 0 | 0 | 0 | 0 | 0 | | | | | | INAC | TIVE | | | | | | 0 | 0 | 0 | 0 | 0 | 0.0 0.0 | 0 | 0 | 0 | 0 | 0 |
| 01/01 | at Houston | | | | • | IN. | JUREL | RESER | RVE | | | | | 0 | 0 | 0 | 0 | 0 | 0.0 | 0.0 | 0 | 0 | 0 | 1 | 0 | 1 | 1 | 2 | 0 | 0 | 0.0 0.0 | 0 | 0 | 0 | 0 | 0 |
| 01/07 | Tennessee | | | | | IN. | JUREL | RESER | ?VE | | | | | 0 | 2 | 2 | 0 | 0 | 0.0 | 0.0 | 0 | 0 | 0 | 0 | 0 | 4 | 3 | 7 | 2 | 2 | 0.5 2.5 | 0 | 0 | 0 | 1 | 0 |
| TOTALS | | 14 | 8 | 22 | 6 | 21 | 5.0 | 34.5 | 0 | 1 | 1 | 12 | 2 | 13 | 11 | 24 | 2 | 5 | 1.5 | 5.5 | 0 | 0 | 0 | 3 | 3 | 9 | 7 | 16 | 5 | 6 | 0.5 2.5 | 0 | 0 | 0 | 2 | 0 |

INDIVIDUAL GAME-BY-GAME STATS: DEFENSIVE

| | | | | | | A | DAM (| GOTS | IS | | | | | | | | | K'LA\ | VON CH | AIS | SON | | | | | | | | 10M | NTARI | C BR | OWN | | | | |
|--------|------------------|---|---|----|-----|------|-------|------|-----|----|----|----|----|---|---|-------|-------|-------|-----------|-----|---------|-------|----|----|---|---|----|-----|------|-------|------|-----|----|----|----|----|
| DATE | OPP. | s | Α | TK | TFL | TFLY | sĸ | SKY | INT | FR | FF | PR | PD | s | Α | ΤK | TFL | TFLY | SK SK | Υ | INT F | R FF | PR | PD | s | Α | ΤK | TFL | TFLY | SK | SKY | INT | FR | FF | PR | PD |
| 09/11 | at Washington | 1 | 0 | 1 | 0 | 0 | 0.0 | 0.0 | 0 | 0 | 0 | 0 | 0 | 1 | 0 | 1 | 0 | 0 | 0.0 0. | 0 | 0 (| 0 | 0 | 0 | | | | | | INAC | TIVE | | | | | |
| 09/18 | Indianapolis | 2 | 0 | 2 | 1 | 4 | 1.0 | 4.0 | 0 | 0 | 0 | 3 | 0 | 0 | 1 | 1 | 0 | 0 | 0.0 0. | 0 | 0 (| 0 | 0 | 0 | | | | | | INAC | TIVE | | | | | |
| 09/25 | at L.A. Chargers | 1 | 0 | 1 | 1 | 3 | 0.0 | 0.0 | 0 | 0 | 0 | 0 | 0 | 0 | 0 | 0 | 0 | 0 | 0.0 0. | 0 | 0 (| 0 | 0 | 0 | 0 | 0 | 0 | 0 | 0 | 0.0 | 0.0 | 0 | 0 | 0 | 0 | 0 |
| 10/02 | at Philadelphia | 0 | 4 | 4 | 0 | 0 | 0.5 | 1.5 | 0 | 0 | 0 | 2 | 1 | | | | • | | INACTIN | Έ | | | | | | | | | | INAC | TIVE | | | | | |
| 10/09 | Houston | 1 | 0 | 1 | 0 | 0 | 0.0 | 0.0 | 0 | 0 | 0 | 0 | 1 | 0 | 0 | 0 | 0 | 0 | 0.0 0. | 0 | 0 (| 0 | 0 | 0 | | | | | | INAC | TIVE | | | | | |
| 10/16 | at Indianapolis | 1 | 1 | 2 | 1 | 4 | 0.0 | 0.0 | 0 | 0 | 0 | 0 | 0 | | | | | INJ | URED RE | SER | VE | | | | | | | | | INAC | TIVE | | | | | |
| 10/23 | N.Y. Giants | | | | | | INAC | TIVE | | | | | | | | | | INJ | URED RE | SER | VE | | | | 0 | 0 | 0 | 0 | 0 | 0.0 | 0.0 | 0 | 0 | 0 | 0 | 0 |
| 10/30 | Denver | | | | | | INAC | TIVE | | | | | | | | | | INJ | URED RE | SER | VE | | | | 0 | 0 | 0 | 0 | 0 | 0.0 | 0.0 | 0 | 0 | 0 | 0 | 0 |
| 11/06 | Las Vegas | 0 | 0 | 0 | 0 | 0 | 0.0 | 0.0 | 0 | 0 | 0 | 0 | 0 | | | | | INJ | URED RE | SER | VE | | | | 1 | 1 | 2 | 0 | 0 | 0.0 | 0.0 | 0 | 0 | 0 | 0 | 0 |
| 11/13 | at Kansas City | 0 | 1 | 1 | 0 | 0 | 0.0 | 0.0 | 0 | 0 | 0 | 0 | 0 | | | | | INJ | URED RE | SER | VE | | | | 3 | 0 | 3 | 0 | 0 | 0.0 | 0.0 | 0 | 0 | 0 | 0 | 0 |
| 11/27 | Baltimore | 0 | 1 | 1 | 0 | 0 | 0.0 | 0.0 | 0 | 0 | 0 | 0 | 0 | | | INJUF | RED R | ESERV | E - DESIG | NA7 | TED FOR | RETUR | N | | 0 | 0 | 0 | 0 | 0 | 0.0 | 0.0 | 0 | 0 | 0 | 0 | 0 |
| 12/04 | at Detroit | 0 | 0 | 0 | 0 | 0 | 0.0 | 0.0 | 0 | 0 | 0 | 0 | 0 | | | INJUF | RED R | ESERV | E - DESIG | NA7 | TED FOR | RETUR | N | | 0 | 0 | 0 | 0 | 0 | 0.0 | 0.0 | 0 | 0 | 0 | 0 | 0 |
| 12/11 | at Tennessee | 0 | 0 | 0 | 0 | 0 | 0.0 | 0.0 | 0 | 0 | 0 | 1 | 0 | 0 | 1 | 1 | 0 | 0 | 0.0 0. | 0 | 0 (| 0 | 0 | 0 | 0 | 0 | 0 | 0 | 0 | 0.0 | 0.0 | 0 | 0 | 0 | 0 | 0 |
| 12/18 | Dallas | 0 | 1 | 1 | 0 | 0 | 0.0 | 0.0 | 0 | 0 | 0 | 0 | 0 | 0 | 0 | 0 | 0 | 0 | 0.0 0. | 0 | 0 (| 0 | 1 | 0 | | | | | | INAC | TIVE | | | | | |
| 12/22 | at N.Y. Jets | 1 | 0 | 1 | 0 | 0 | 0.0 | 0.0 | 0 | 0 | 0 | 0 | 0 | 1 | 0 | 1 | 0 | 0 | 0.0 0. | 0 | 0 (| 0 | 0 | 0 | | | | | | INAC | TIVE | | | | | |
| 01/01 | at Houston | 0 | 0 | 0 | 0 | 0 | 0.0 | 0.0 | 0 | 0 | 0 | 2 | 0 | 3 | 1 | 4 | 1 | 9 | 1.0 9. | 0 | 0 (| 0 | 1 | 0 | | | | | | INAC | TIVE | | | | | |
| 01/07 | Tennessee | 1 | 1 | 2 | 0 | 0 | 0.5 | 2.5 | 0 | 0 | 0 | 1 | 0 | 1 | 0 | 1 | 0 | 0 | 0.0 0. | 0 | 0 (| 0 | 0 | 0 | | | | | | INAC | TIVE | | | | | |
| TOTALS | | 8 | 9 | 17 | 3 | 11 | 2.0 | 8.0 | 0 | 0 | 0 | 9 | 2 | 6 | 3 | 9 | 1 | 9 | 1.0 9. | 0 | 0 (| 0 | 2 | 0 | 4 | 1 | 5 | 0 | 0 | 0.0 | 0.0 | 0 | 0 | 0 | 0 | 0 |

| | | GREGORY JUNIOR | | | | SH | AQUII | LE QUAR | TERN | 1AN | | | | | | CHRI | S CLAYBR | оок | S | | |
|--------|------------------|--|---|---|----|-----|-------|---------|------|-------|-----|------|---|---|----|----------|----------|-----|----|----|-------|
| DATE | OPP. | S A TK TFL TFLY SK SKY INT FR FF PR PD | s | Α | TK | TFL | TFLY | SK SKY | INT | FR FF | Р | R PD | s | Α | TK | TFL TFLY | SK SKY | INT | FR | FF | PR PD |
| 09/11 | at Washington | PRACTICE SQUAD | 0 | 0 | 0 | 0 | 0 | 0.0 0.0 | 0 | 0 0 | (| 0 | 0 | 0 | 0 | 0 0 | 0.0 0.0 | 0 | 0 | 0 | 0 0 |
| 09/18 | Indianapolis | PRACTICE SQUAD | 0 | 0 | 0 | 0 | 0 | 0.0 0.0 | 0 | 0 0 | 1 | 0 | 0 | 0 | 0 | 0 0 | 0.0 0.0 | 0 | 0 | 0 | 0 0 |
| 09/25 | at L.A. Chargers | PRACTICE SQUAD | 0 | 0 | 0 | 0 | 0 | 0.0 0.0 | 0 | 0 0 | (| 0 | 0 | 0 | 0 | 0 0 | 0.0 0.0 | 0 | 0 | 0 | 0 0 |
| 10/02 | at Philadelphia | PRACTICE SQUAD | 0 | 0 | 0 | 0 | 0 | 0.0 0.0 | 0 | 0 0 | (| 0 | 0 | 0 | 0 | 0 0 | 0.0 0.0 | 0 | 0 | 0 | 0 0 |
| 10/09 | Houston | PRACTICE SQUAD | 0 | 0 | 0 | 0 | 0 | 0.0 0.0 | 0 | 0 0 | (| 0 | 0 | 0 | 0 | 0 0 | 0.0 0.0 | 0 | 0 | 0 | 0 0 |
| 10/16 | at Indianapolis | PRACTICE SQUAD | 0 | 0 | 0 | 0 | 0 | 0.0 0.0 | 0 | 0 0 | 1 | 0 | 0 | 0 | 0 | 0 0 | 0.0 0.0 | 0 | 0 | 0 | 0 0 |
| 10/23 | N.Y. Giants | PRACTICE SQUAD | 0 | 0 | 0 | 0 | 0 | 0.0 0.0 | 0 | 0 0 | (| 0 | 0 | 0 | 0 | 0 0 | 0.0 0.0 | 0 | 0 | 0 | 0 0 |
| 10/30 | Denver | PRACTICE SQUAD | 0 | 0 | 0 | 0 | 0 | 0.0 0.0 | 0 | 0 0 | 1 | 0 | 0 | 0 | 0 | 0 0 | 0.0 0.0 | 0 | 0 | 0 | 0 0 |
| 11/06 | Las Vegas | PRACTICE SQUAD | 0 | 0 | 0 | 0 | 0 | 0.0 0.0 | 0 | 0 0 | (| 0 | 0 | 0 | 0 | 0 0 | 0.0 0.0 | 0 | 0 | 0 | 0 0 |
| 11/13 | at Kansas City | PRACTICE SQUAD | 0 | 0 | 0 | 0 | 0 | 0.0 0.0 | 0 | 0 0 | 7 | 0 | 1 | 0 | 1 | 0 0 | 0.0 0.0 | 0 | 0 | 0 | 0 0 |
| 11/27 | Baltimore | PRACTICE SQUAD | 0 | 0 | 0 | 0 | 0 | 0.0 0.0 | 0 | 0 0 | (| 0 | 1 | 0 | 1 | 0 0 | 0.0 0.0 | 0 | 0 | 0 | 0 0 |
| 12/04 | at Detroit | PRACTICE SQUAD | 0 | 0 | 0 | 0 | 0 | 0.0 0.0 | 0 | 0 0 | 1 | 0 | 1 | 0 | 1 | 0 0 | 0.0 0.0 | 0 | 0 | 0 | 0 0 |
| 12/11 | at Tennessee | PRACTICE SQUAD | 1 | 0 | 1 | 0 | 0 | 0.0 0.0 | 0 | 0 1 | (| 0 | 0 | 0 | 0 | 0 0 | 0.0 0.0 | 0 | 0 | 0 | 0 0 |
| 12/18 | Dallas | PRACTICE SQUAD | 0 | 0 | 0 | 0 | 0 | 0.0 0.0 | 0 | 0 0 | (| 0 | 0 | 0 | 0 | 0 0 | 0.0 0.0 | 0 | 0 | 0 | 0 0 |
| 12/22 | at N.Y. Jets | INACTIVE | 0 | 0 | 0 | 0 | 0 | 0.0 0.0 | 0 | 0 0 | (| 0 | 0 | 0 | 0 | 0 0 | 0.0 0.0 | 0 | 0 | 0 | 0 0 |
| 01/01 | at Houston | 4 2 6 0 0 0.0 0.0 0 0 0 0 0 | 2 | 1 | 3 | 0 | 0 | 0.0 0.0 | 0 | 0 0 | 1 | 0 | 0 | 0 | 0 | 0 0 | 0.0 0.0 | 0 | 0 | 0 | 0 0 |
| 01/07 | Tennessee | INACTIVE | 0 | 0 | 0 | 0 | 0 | 0.0 0.0 | 0 | 0 0 | (| 0 | 0 | 0 | 0 | 0 0 | 0.0 0.0 | 0 | 0 | 0 | 0 0 |
| TOTALS | | 4 2 6 0 0 0.0 0.0 0 0 0 0 | 3 | 1 | 4 | 0 | 0 | 0.0 0.0 | 0 | 0 1 | - (| 0 | 3 | 0 | 3 | 0 0 | 0.0 0.0 | 0 | 0 | 0 | 0 0 |

| | | | | | | DΔ | NIEL THO | MΔS | | | | | | | | JER | EMI | AH LE | DBFT | TFR | | | | | | | | DF | 'SH/ | AAN DI | XON | | | | |
|--------|------------------|---|---|----|-----|----|----------|-----|---|----|----|----|---|---|----|-------|-----|---------|------|-----|-----|-----|----|---|---|----|-----|----|------|--------|-----|----|----|----|----|
| DATE | OPP. | s | Α | TK | TFL | _ | SK SKY | | | FF | PR | PD | s | Α | TK | TFL T | | | | | R F | F P | PD | s | Α | TK | TFL | _ | | K SKY | | FR | FF | PR | PD |
| 09/11 | at Washington | | | | | | INACTIVE | | | | | | | | | | | | | | | | | | | | | | IN. | ACTIVE | | | | | |
| 09/18 | Indianapolis | | | | | | INACTIVE | : | | | | | | | | | | | | | | | | | | | | | IN. | ACTIVE | | | | | |
| 09/25 | at L.A. Chargers | 0 | 0 | 0 | 0 | 0 | 0.0 0.0 | 0 | 0 | 0 | 0 | 0 | | | | | | | | | | | | | | | | | IN. | ACTIVE | | | | | |
| 10/02 | at Philadelphia | 0 | 0 | 0 | 0 | 0 | 0.0 0.0 | 0 | 0 | 0 | 0 | 0 | | | | | | | | | | | | 0 | 0 | 0 | 0 | 0 | 0.0 | 0.0 | 0 | 0 | 0 | 0 | 0 |
| 10/09 | Houston | 0 | 0 | 0 | 0 | 0 | 0.0 0.0 | 0 | 0 | 0 | 0 | 0 | | | | | | | | | | | | | | | | | IN. | ACTIVE | | | | | |
| 10/16 | at Indianapolis | 0 | 0 | 0 | 0 | 0 | 0.0 0.0 | 0 | 0 | 0 | 0 | 0 | | | | | PRA | CTICE S | QUAL |) | | | | | | | | | IN. | ACTIVE | | | | | |
| 10/23 | N.Y. Giants | 0 | 0 | 0 | 0 | 0 | 0.0 0.0 | 0 | 0 | 0 | 0 | 0 | | | | | PRA | CTICE S | QUAL |) | | | | 0 | 1 | 1 | 0 | 0 | 0.0 | 0.0 | 0 | 0 | 0 | 0 | 0 |
| 10/30 | Denver | 0 | 0 | 0 | 0 | 0 | 0.0 0.0 | 0 | 0 | 0 | 0 | 0 | | | | | PRA | CTICE S | QUAL |) | | | | 0 | 0 | 0 | 0 | 0 | 0.0 | 0.0 | 0 | 0 | 0 | 0 | 0 |
| 11/06 | Las Vegas | 0 | 0 | 0 | 0 | 0 | 0.0 0.0 | 0 | 0 | 0 | 0 | 0 | | | | | PRA | CTICE S | QUAL |) | | | | | | | | | IN. | ACTIVE | | | • | | |
| 11/13 | at Kansas City | 0 | 0 | 0 | 0 | 0 | 0.0 0.0 | 0 | 0 | 0 | 0 | 0 | | | | | PRA | CTICE S | QUAL |) | | | | | | | | | IN. | ACTIVE | | | | | |
| 11/27 | Baltimore | 0 | 0 | 0 | 0 | 0 | 0.0 0.0 | 0 | 0 | 0 | 0 | 0 | | | | | PRA | CTICE S | QUAL |) | | | | | | | | | IN. | ACTIVE | | | | | |
| 12/04 | at Detroit | 0 | 0 | 0 | 0 | 0 | 0.0 0.0 | 0 | 0 | 0 | 0 | 0 | | | | | PRA | CTICE S | QUAL |) | | | | | | | | | IN. | ACTIVE | | | | | |
| 12/11 | at Tennessee | 2 | 1 | 3 | 0 | 0 | 0.0 0.0 | 0 | 0 | 0 | 0 | 0 | | | | | PRA | CTICE S | QUAL |) | | | | | | | | | IN. | ACTIVE | | | | | |
| 12/18 | Dallas | 0 | 0 | 0 | 0 | 0 | 0.0 0.0 | 0 | 0 | 0 | 0 | 0 | | | | | PRA | CTICE S | QUAL |) | | | | | | | | | IN. | ACTIVE | | | | | |
| 12/22 | at N.Y. Jets | 0 | 0 | 0 | 0 | 0 | 0.0 0.0 | 0 | 0 | 0 | 0 | 0 | 0 | 0 | 0 | 0 | 0 | 0.0 | .0 | 0 0 | (|) 1 | 0 | | | | | | IN. | ACTIVE | | | | | |
| 01/01 | at Houston | 0 | 0 | 0 | 0 | 0 | 0.0 0.0 | 0 | 0 | 0 | 0 | 0 | | | | | | INACTI | /E | | | - | | | | | | | IN. | ACTIVE | | | | | |
| 01/07 | Tennessee | 0 | 0 | 0 | 0 | 0 | 0.0 0.0 | 0 | 0 | 0 | 0 | 0 | | | | | | INACTI | /E | | | | | | | | | | IN. | ACTIVE | | | | | |
| TOTALS | | 2 | 1 | 3 | 0 | 0 | 0.0 0.0 | 0 | 0 | 0 | 0 | 0 | 0 | 0 | 0 | 0 | 0 | 0.0 0. | 0 (|) (| (|) 1 | 0 | 0 | 1 | 1 | 0 | 0 | 0. | 0.0 | 0 | 0 | 0 | 0 | 0 |

GAME-BY-GAME TEAM OFFENSE

| Compleitions | | | | 20 | 22 DEC | III AD G | EASON | LIACIIA | ADC CAN | ME DV (| CAME OF | EENCE | | | | | | | |
|--|--|--------|--------|-------------|--------|----------|--------|---------|---------|---------------|---------|--------|--------|--------|--------|--------|--------|--------|--------|
| Part | | N9/11 | 09/18 | | | | | | | | | | 12/04 | 12/11 | 12/18 | 12/22 | 01/01 | 01/07 | |
| FIRST DOWNS TOTAL 24 25 33 22 25 27 24 22 17 18 14 22 25 17 20 13 39 20 14 16 97 17 18 14 15 15 97 18 18 18 18 18 18 18 1 | | | 07/10 | - | | 10,07 | | 10/20 | 10,00 | 11,00 | | 11/2/ | | | 12, 10 | | | 01/07 | |
| Trotal | | WAS | IND | LAC | PHI | HOU | IND | NYG | DEN | LV | KC | BAL | DET | TEN | DAL | NYJ | HOU | TEN | Totals |
| Rushing | | | | | | | | | | | | | | | | | | | |
| PASSING PASSIN | | | | | | | | | | | | | | | | | | | |
| Penalty 5 1 1 1 1 4 5 5 6 0 0 0 1 0 0 1 0 0 0 3 1 00 THIND DOWNS THI | 3 | | | | | | | | | | | | | | | | | | |
| THIND DOWNS 1 | 9 | | | | | | | | | | | | | | | | | | |
| Attempts 12 15 15 7 14 10 13 11 15 14 13 12 13 12 16 12 10 12 15 19 19 Percentage 250% 400% 53.9% 28.5% 42.9% 50.0% 42.7% 50.0% 40.0% 28.6% 30.0% 25.0% 40.2% 43.0% 33.0% 35.0% 45.5% 41.0% 30.0 0 2 2 3 4 1 0 0 0 0 0 0 0 0 0 | | 5 | | | | _ ' | 4 | 5 | 0 | U | U | | U | | U | U | 3 | | 30 |
| Convertincy 25.0% 46 8 2 6 5 6 5 4 9 9 4 4 9 38 8 5 6 8 7 4 4 5 9 9 4 4 6 8 8 7 4 4 5 9 9 1 1 4 1 1 1 1 1 1 1 1 1 1 1 1 1 1 1 | | 10 | 15 | 15 | 7 | 1/ | 10 | 10 | 11 | 15 | 1/ | 10 | 10 | 10 | 10 | 1/ | 10 | 11 | 215 |
| Percentage 25.0% 40.0% 53.7% 28.6% 42.9% 50.0% 46.7% 56.0% 60.0% 28.6% 30.0% 25.0% 46.2% 66.7% 43.8% 33.9% 45.9% 45.0% 45.0% 43.8% 33.9% 45.0% | • | | | | | | | | | | | | | | | | | | |
| FOLIET HOWNS Attempts 1 3 3 3 1 3 2 4 0 0 0 2 3 4 1 0 0 0 0 0 0 0 0 77 Converted 0 0 2 0 0 1 2 0 0 0 0 0 0 0 0 0 0 1 27 Converted 0 0 2 0 0 0 1 0 0 0 0 0 0 0 0 1 14 Converted 0 0 2 0 0 0 1 0 0 0 0 0 0 0 0 1 14 Converted 0 0 2 0 0 0 0 0 0 0 0 0 0 0 0 1 14 Converted 0 0 2 0 0 0 0 0 0 0 0 0 0 0 1 14 Converted 0 0 2 0 0 0 0 0 0 0 0 0 0 0 0 1 14 Converted 0 0 0 0 0 0 0 0 0 0 0 0 1 14 Converted 0 0 0 0 0 0 0 0 0 0 0 0 0 1 14 Converted 0 0 0 0 0 0 0 0 0 0 0 1 14 Converted 0 0 0 0 0 0 0 0 0 0 0 0 1 14 Converted 0 0 0 0 0 0 0 0 0 0 1 14 Converted 0 0 0 0 0 0 0 0 0 0 0 1 14 Converted 0 0 0 0 0 0 0 0 0 0 0 1 14 Converted 0 0 0 0 0 0 0 0 0 0 1 14 Converted 0 0 0 0 0 0 0 0 0 0 0 1 14 Converted 0 0 0 0 0 0 0 0 0 0 1 14 Converted 0 0 0 0 0 0 0 0 0 0 0 1 14 Converted 0 0 0 0 0 0 0 0 0 0 0 1 14 Converted 0 0 0 0 0 0 0 0 0 0 1 14 Converted 0 0 0 0 0 0 0 0 0 0 0 1 14 Converted 0 0 0 0 0 0 0 0 0 0 0 1 14 Converted 0 0 0 0 0 0 0 0 0 0 0 0 1 14 Converted 0 0 0 0 0 0 0 0 0 0 0 0 0 0 0 0 0 0 0 | | | | | | | | | | | | | | _ | | | | | _ |
| Attempts | | 23.076 | 40.076 | 33.376 | 20.076 | 42.770 | 30.076 | 40.270 | 30.470 | 00.076 | 20.076 | 30.076 | 23.076 | 40.270 | 00.770 | 43.070 | 33.370 | 43.376 | 41.770 |
| Converted O, 6, 7% 6, 7% 6, 7% 6, 7% 6, 7% 6, 7% 6, 7% 6, 7% 6, 7% 78, 7 | | 1 | 2 | 2 | 1 | 2 | 2 | | 0 | 0 | 2 | 2 | | 1 | 0 | 0 | 0 | 0 | 27 |
| Percentage | | | | | | | | | | | | | | - | | | | | |
| No. Post-No. No. | | - | | | | | - | | | | | | | | | | | | |
| Net Yards | | 0.070 | 00.770 | 00.770 | 0.070 | 0.070 | 30.070 | 30.070 | | | 100.070 | 00.770 | 75.070 | 0.070 | | | | | 011770 |
| Plays | | 383 | 331 | / 13 | 219 | 422 | 379 | 452 | 305 | / /1/3 | 315 | 332 | 266 | /28 | 503 | 365 | 337 | 222 | 6.075 |
| More | | | | | | | | | | | | | | | | | | | |
| Net Yards 123 | | | | | | | | | | | | | | | | | | | - |
| Net Yards | • • | | | | | | | | | | | | | | | | | | |
| Rush. Att. 18 37 36 19 26 33 21 32 37 16 20 19 25 27 39 29 14 448 Avg./Att. 68 26 42 37 52 74 68 Net Yards Attempts 260 235 262 148 286 135 310 114 235 240 294 171 388 311 218 188 203 3,959 Attempts 42 30 39 23 47 22 44 31 31 40 37 34 42 42 31 29 32 596 Completions 14 25 28 11 25 20 22 18 25 20 29 29 19 30 30 27 20 22 20 39 Attempts 27 28 28 11 25 20 22 18 25 29 29 29 19 30 27 20 22 20 39 Attempts 28 27 37 38 29 11 25 20 20 20 0 0 0 0 0 0 0 0 0 0 0 0 0 0 | | 123 | 96 | 151 | 71 | 136 | 243 | 142 | 191 | 168 | 75 | 38 | 95 | 60 | 192 | 147 | 169 | 19 | 2,116 |
| Avg)Art. 6.8 2.6 4.2 3.7 5.2 7.4 6.8 6.0 4.5 4.7 1.9 5.0 2.4 7.1 3.8 5.8 1.4 4.7 PASSING Net Yards 260 235 262 148 28 61 34 310 114 225 240 294 171 368 311 218 168 203 3.959 27 141 191 191 25 20 22 18 25 240 294 171 368 311 218 168 203 3.959 25 160 200 10 0 0 0 0 0 0 0 0 0 0 0 0 0 0 0 0 | | | | | | | | | | | | | | | | | | | |
| PASSING | | | | | | | | | | | | | | | | | | | |
| Net Yards | _ | | | | | | | | | | | | | | | | | | |
| Attemptis | | 260 | 235 | 262 | 148 | 286 | 136 | 310 | 114 | 235 | 240 | 294 | 171 | 368 | 311 | 218 | 168 | 203 | 3,959 |
| Completions 24 25 28 11 25 20 22 18 25 29 29 19 30 27 20 22 20 39 | Attempts | | | | | | | | | | | | | | | | | | |
| Intercepted 1 0 0 0 1 2 0 0 0 2 0 0 0 0 0 0 1 0 0 2 0 9 9 0 0 0 0 0 0 1 0 0 2 0 9 9 0 0 0 9 0 1 1 0 0 2 0 9 9 0 0 0 0 0 0 1 1 0 0 2 0 9 9 0 0 0 0 0 0 1 1 0 0 2 0 1 0 2 0 0 9 0 0 0 0 0 1 1 0 0 2 0 1 0 2 0 0 1 0 0 0 0 | The Proof of the Control of the Cont | | | | | | | | | | | | | | | | | | 394 |
| Gross Yards 275 235 262 174 286 165 310 133 255 259 321 185 368 318 229 181 212 4,148 Sacked 2,0 0,0 0,0 4,0 0,0 0,0 4,0 0,0 2,0 0,0 5,0 0,0 5,0 4,0 2,0 0,0 5,0 4 Yards Lost 15 0 0 0 26 0 29 0 19 0 19 0 19 27 14 0 7 11 13 9 189 **MOVANCES*** **Rushes** 8 18 37 36 17 26 33 21 32 37 16 20 17 25 27 39 29 14 448 **Completions** 24 25 28 11 25 20 22 18 25 29 29 19 30 27 20 22 20 394 **Totals** 11 11 11 11 11 11 11 11 11 11 11 11 10 10 | • | 1 | 0 | 0 | 1 | 2 | 0 | 0 | 2 | 0 | 0 | 0 | 0 | 0 | 1 | 0 | 2 | 0 | 9 |
| Yards Lost 15 0 0 26 0 29 0 19 0 19 27 14 0 7 11 13 9 189 ADVANCES Rushes 18 37 36 19 26 33 21 32 37 16 20 19 25 27 39 29 14 448 Completions 24 25 28 11 25 20 22 18 25 29 29 19 30 27 20 22 20 394 Total Drives 11 11 11 11 10 10 9 11 11 10 12 9 181 3 2 4 6 4 13 5 4 5 9 4 3 2 4 90 Vards 90 19 10 38 48 44 81 | Gross Yards | 275 | 235 | 262 | 174 | 286 | 165 | 310 | 133 | 235 | 259 | 321 | 185 | 368 | 318 | 229 | 181 | 212 | 4,148 |
| AUVANCES Rushes | Sacked | 2.0 | 0.0 | 0.0 | 4.0 | 0.0 | 4.0 | 0.0 | 2.0 | 0.0 | 5.0 | 4.0 | 2.0 | 0.0 | 1.0 | 1.0 | 2.0 | 1.0 | 28.0 |
| Rushes | Yards Lost | 15 | 0 | 0 | 26 | 0 | 29 | 0 | 19 | 0 | 19 | 27 | 14 | 0 | 7 | 11 | 13 | 9 | 189 |
| Completions | ADVANCES | | | | | | | | | | | | | | | | | | |
| Total Drives | Rushes | 18 | | 36 | 19 | | 33 | | 32 | | 16 | 20 | | 25 | 27 | 39 | 29 | | 448 |
| Total Drives | Completions | | | | | | | | | | | | | | | | | | 394 |
| PENALTIES Number | Totals | | | | | | | | | | | | | | | | | | |
| Number 13 3 2 4 6 6 4 13 5 5 4 5 9 9 4 3 2 2 4 90 Yards 90 19 10 38 48 44 81 54 30 30 19 24 70 37 25 30 25 674 FUMBLES Number 1 0 0 0 5 5 0 2 1 1 1 1 1 0 0 2 1 1 0 2 1 1 1 1 1 1 | Total Drives | 11 | 11 | 11 | 11 | 10 | 10 | 9 | 11 | 11 | 11 | 10 | 9 | 12 | 13 | 10 | 12 | 9 | 181 |
| Yards 90 19 10 38 48 44 81 54 30 30 19 24 70 37 25 30 25 674 FUMBLES US Use Control 0 0 0 5 0 2 1 1 0 2 1 1 0 1 1 1 0 2 1 1 1 1 1 0 2 1 1 0 1 1 0 2 1 1 1 1 1 0 2 1 1 1 1 1 1 0 2 1 1 0 1 | PENALTIES | | | | | | | | | | | | | | | | | | |
| FUMBLES Number | Number | | | | | | | | | | | | | | | | | | |
| Number | Yards | 90 | 19 | 10 | 38 | 48 | 44 | 81 | 54 | 30 | 30 | 19 | 24 | 70 | 37 | 25 | 30 | 25 | 674 |
| Designation Column Colum | FUMBLES | | | | | | | | | | | | | | | | | | |
| PUNTING Yards | Number | - | | | | | | | | | | | | | | | | | 19 |
| Yards 150 228 56 160 159 151 106 287 163 281 206 137 133 160 64 217 204 2,862 Punts 3 5 1 3 3 3 2 6 3 6 3 3 3 2 5 4 58 Net Avg. 42.7 37.8 50.0 52.7 48.7 44.0 52.0 40.8 44.7 38.3 53.3 30.0 40.2 50.5 49.3 Scoring 50.0 45.6 56.0 53.3 53.0 50.3 47.8 54.3 46.8 68.7 45.7 44.3 53.3 32.0 43.4 46.9 42.7 48.7 40.0 44.3 43.3 40.0 19.3 31.0 40.4 40.9 40.4 40.9 40.4 40.9 40.4 40.9 40.4 40.9 40.4 40.9 40.1 40.4 4 | Lost | 0 | 0 | 0 | 4 | 0 | 1 | 1 | 0 | 1 | 0 | 1 | 1 | 0 | 2 | 1 | 0 | 1 | 13 |
| Punts | PUNTING | | | | | | | | | | | | | | | | | | |
| Net Avg. | Yards | | | | | | | | | | | | | | | | | | |
| Gross Avg. | Punts | | | - | | | _ | | _ | | | | | _ | | | _ | | |
| SCORING Points 22 24 38 21 6 27 17 17 27 17 28 14 36 40 19 31 20 404 Q1 3 7 0 14 3 7 8 7 0 0 0 3 7 0 69 Q2 0 10 16 0 3 7 3 3 10 7 10 3 7 0 69 Q3 9 7 15 0 0 7 6 0 7 3 0 8 13 17 3 7 3 10 Q4 10 0 7 7 0 6 0 7 10 7 18 0 3 10 11 10 10 10 1 1 1 1 1 1 1 1 1 | | | | | | | | | | | | | | | | | | | |
| Points 22 24 38 21 6 27 17 17 27 17 28 14 36 40 19 31 20 404 Q1 3 7 0 14 3 7 8 7 0 0 3 7 0 3 7 0 69 Q2 0 10 16 0 3 7 3 3 10 7 10 3 13 7 10 14 7 123 Q3 9 7 15 0 0 7 6 0 7 3 0 8 13 17 3 10 16 Q4 10 0 7 7 0 6 0 7 18 0 3 10 13 10 10 10 10 1 1 1 1 1 1 1 1 | • | 50.0 | 45.6 | 56.0 | 53.3 | 53.0 | 50.3 | 53.0 | 47.8 | 54.3 | 46.8 | 68.7 | 45.7 | 44.3 | 53.3 | 32.0 | 43.4 | 51.0 | 49.3 |
| Q1 | SCORING | | | | | | | | | | | | | | , - | | | | |
| Q2 0 10 16 0 3 7 3 3 10 7 10 3 13 7 10 14 7 123 Q3 9 7 15 0 0 7 6 0 7 3 0 8 13 17 3 7 3 105 Q4 10 0 7 7 0 6 0 7 10 7 18 0 3 10 3 3 10 101 OT 0 </td <td>Points</td> <td></td> <td>-</td> | Points | | | | | | | | | | | | | | | | | | - |
| Q3 9 7 15 0 0 7 6 0 7 3 0 8 13 17 3 7 3 105 Q4 10 0 7 7 0 6 0 7 10 7 18 0 3 10 3 3 10 101 OT 0 0 0 0 0 0 0 0 0 0 0 0 0 0 0 0 0 6 0 0 0 6 TD Rushing 1 1 1 1 1 0 0 0 3 2 1 2 0 0 0 0 1 0 1 0 1 3 0 16 TD Passing 1 2 3 2 0 1 0 1 1 1 2 3 1 3 4 0 0 0 1 25 TD KO Returns 0 0 0 0 0 0 0 0 0 0 0 0 0 0 0 0 0 0 0 | Q1 | | | | | | | | | | | | | | - | | | | |
| Q4 10 0 7 7 7 0 6 0 7 10 7 18 0 3 10 3 3 10 101 OT OT 0 0 0 0 0 0 0 0 0 0 0 0 0 0 0 0 0 | | | | | | | | | | | | | | | | | | | |
| OT | | | | | | | | | | | | | | | | | | | |
| TD Rushing 1 1 1 1 0 0 0 3 2 1 2 0 0 0 0 1 0 1 3 0 16 TD Passing 1 2 3 2 0 1 0 1 1 2 3 1 3 4 0 0 1 25 TD KO Returns 0 0 0 0 0 0 0 0 0 0 0 0 0 0 0 0 0 0 0 | | | | | | | | | | | | | | | | | | | - |
| TD Passing 1 2 3 2 0 1 0 1 1 2 3 1 3 4 0 0 1 25 TD KO Returns 0 0 0 0 0 0 0 0 0 0 0 0 0 0 0 0 0 0 0 | | | | | | | | | - | | | | | | | | | | |
| TD KO Returns 0 0 0 0 0 0 0 0 0 0 0 0 0 0 0 0 0 0 0 | | | | - | | | | | | | | | | • | | | | | |
| TD Punt Returns 0 0 0 0 0 0 0 0 0 0 0 0 0 0 0 0 0 0 0 | | - | | | | | | | • | | | | | | | | | | _ |
| TD Sp. Teams 0 0 0 0 0 0 0 0 0 0 0 0 0 0 0 0 0 0 0 | | | | | | | | | | | | - | | | - | | - | | - |
| TD Def. Returns 0 0 0 0 1 0 0 0 0 0 0 0 0 0 0 0 1 1 4 4 FG Attempts 4 1 3 0 2 0 1 1 3 3 3 2 2 3 2 5 1 2 35 FG Made 3 1 3 0 2 0 1 1 2 1 2 2 3 2 4 1 2 30 Safety 0 0 0 0 0 0 0 0 0 0 0 0 0 0 0 0 0 0 0 | | | | | | | | | | | | - | | | - | | | | - |
| FG Attempts | | - | | | | | | | - | | | - | | | | | - | | - |
| FG Made 3 1 3 0 2 0 1 1 2 1 2 2 3 2 4 1 2 30 Safety 0 0 0 0 0 0 0 0 0 0 0 0 0 0 0 0 0 0 0 | FG Attempts | - | | | | | | | 1 | | - | | | | - | | | | |
| Safety 0 7 2-Pt Made 0 0 1 0 0 0 1 1 0 0 0 0 4 | FG Made | | | | | | 0 | | 1 | | | | | | | | 1 | | |
| 2-Pt Attempts 1 0 1 0 0 1 1 0 0 0 1 1 1 0 0 0 0 7 2-Pt Made 0 0 1 0 0 0 1 0 0 0 1 1 0 0 0 4 | Safety | | 0 | | 0 | | 0 | 0 | 0 | | 0 | | | | | 0 | 0 | | 0 |
| 2 T T T T T T T T T T T T T T T T T T T | 2-Pt Attempts | 1 | 0 | 1 | 0 | 0 | 1 | 1 | 0 | 0 | 0 | 1 | 1 | 1 | 0 | 0 | 0 | 0 | |
| Time of Possession 27:03 38:15 38:27 20:09 28:13 31:11 25:50 34:04 32:25 31:39 27:21 23:10 32:52 27:42 34:52 29:30 23:48 506:31 | 2-Pt Made | - | | - | | - | | | | | | | | | - | | - | | |
| | Time of Possession | 27:03 | 38:15 | 38:27 | 20:09 | 28:13 | 31:11 | 25:50 | 34:04 | 32:25 | 31:39 | 27:21 | 23:10 | 32:52 | 27:42 | 34:52 | 29:30 | 23:48 | 506:31 |

GAME-BY-GAME TEAM DEFENSE

| | | | 20 | 122 DEC | III AD G | EASON | IACIIA | DC CAI | ME_BV_0 | SAME DE | EENCE | | | | | | | |
|--------------------------|------------|------------|------------|------------|------------|------------|------------|------------|------------|------------|------------|------------|------------|------------|------------|------------|------------|---------------|
| | 09/11 | 09/18 | 09/25 | 10/02 | 10/09 | 10/16 | 10/23 | 10/30 | 11/06 | 11/13 | 11/27 | 12/04 | 12/11 | 12/18 | 12/22 | 01/01 | 01/07 | |
| | @ | · | @ | @ | | @ | • | • | · | @ | · | @ | @ | · | @ | @ | • | |
| | WAS | IND | LAC | PHI | HOU | IND | NYG | DEN | LV | KC | BAL | DET | TEN | DAL | NYJ | HOU | TEN | Totals |
| FIRST DOWNS | 26 | 9 | 16 | 25 | 15 | 29 | 27 | 18 | 16 | 26 | 24 | 31 | 22 | 24 | 10 | 13 | 19 | 350 |
| Total Rushing | 26 7 | 3 | 2 | 25 14 | 7 | 29 4 | 13 | 7 | 5 | 26 7 | 13 | 8 | 7 | 9 | 10 | 3 | 4 | 114 |
| Passing | 16 | 6 | 13 | 8 | 6 | 22 | 11 | 11 | 11 | , 17 | 10 | 21 | 14 | 14 | 8 | 9 | 14 | 211 |
| Penalty | 3 | 0 | 1 | 3 | 2 | 3 | 3 | 0 | 0 | 2 | 1 | 2 | 1 | 1 | 1 | 1 | 1 | 25 |
| THIRD DOWNS | | | - | | | | | | | | • | | • | • | • | • | • | |
| Attempts | 10 | 10 | 13 | 15 | 13 | 15 | 12 | 11 | 12 | 10 | 14 | 12 | 10 | 16 | 13 | 17 | 17 | 220 |
| Converted | 7 | 2 | 5 | 4 | 5 | 10 | 6 | 2 | 3 | 7 | 8 | 8 | 5 | 9 | 2 | 6 | 6 | 95 |
| Percentage | 70.0% | | 38.5% | | 38.5% | 66.7% | 50.0% | 18.2% | | 70.0% | 57.1% | 66.7% | 50.0% | 56.3% | 15.4% | 35.3% | | 43.2% |
| FOURTH DOWNS | | | | | | | | | | | | | | | | | | |
| Attempts | 0 | 2 | 2 | 5 | 0 | 0 | 1 | 3 | 3 | 1 | 1 | 0 | 1 | 0 | 5 | 4 | 3 | 31 |
| Converted | 0 | 0 | 0 | 3 | 0 | 0 | 0 | 2 | 1 | 1 | 0 | 0 | 0 | 0 | 1 | 0 | 2 | 10 |
| Percentage | 0 | 0.0% | 0.0% | 60.0% | 0 | 0 | 0.0% | 66.7% | 33.3% | 100.0% | 0.0% | 0 | 0.0% | 0 | 20.0% | 0.0% | 66.7% | 32.3% |
| TOT. OFFENSE | | | | | | | | | | | | | | | | | | |
| Net Yards | 390 | 218 | 312 | 401 | 248 | 434 | 436 | 331 | 321 | 486 | 415 | 437 | 364 | 397 | 227 | 277 | 312 | 6,006 |
| Plays | 70 | 48 | 58 | 77 | 56 | 74 | 70 | 61 | 57 | 62 | 68 | 74 | 62 | 74 | 56 | 67 | 72 | 1,106 |
| Avg./Play | 5.6 | 4.5 | 5.4 | 5.2 | 4.4 | 5.9 | 6.2 | 5.4 | 5.6 | 7.8 | 6.1 | 5.9 | 5.9 | 5.4 | 4.1 | 4.1 | 4.3 | 5.4 |
| RUSHING | | | | | | | | | | | | | | | | | | |
| Net Yards | 85 | 54 | 26 | 210 | 116 | 45 | 236 | 101 | 73 | 155 | 162 | 100 | 137 | 154 | 66 | 84 | 147 | 1,951 |
| Rush. Att. | 28 | 13 | 12 | 50 | 31 | 16 | 39 | 28 | 19 | 27 | 35 | 31 | 20 | 41 | 20 | 21 | 39 | 470 |
| Avg./Att. | 3.0 | 4.2 | 2.2 | 4.2 | 3.7 | 2.8 | 6.1 | 3.6 | 3.8 | 5.7 | 4.6 | 3.2 | 6.9 | 3.8 | 3.3 | 4.0 | 3.8 | 4.2 |
| PASSING | | | | | | | | | | | | | | | | | | |
| Net Yards | 305 | 164 | 286 | 191 | 132 | 389 | 200 | 230 | 248 | 331 | 253 | 337 | 227 | 243 | 161 | 193 | 165 | 4,055 |
| Attempts | 41 | 30 | 45 | 25 | 24 | 58 | 30 | 30 | 36 | 35 | 32 | 41 | 38 | 30 | 33 | 44 | 29 | 601 |
| Completions | 27 | 16 | 25 | 16 | 16 | 42 | 19 | 18 | 21 | 26 | 16 | 31 | 25 | 23 | 19 | 25 | 20 | 385 |
| Intercepted | 2 | 3 | 1 | 1 | 0 | 0 | 0 | 1 | 0 | 1 | 0 | 0 | 1 | 2 | 1 | 0 | 170 | 14 |
| Gross Yards | 313 1.0 | 195 5.0 | 297 1.0 | 204 2.0 | 140 1.0 | 389 0.0 | 202 1.0 | 252 3.0 | 259 2.0 | 331 0.0 | 254 1.0 | 340 2.0 | 254 4.0 | 256 3.0 | 182 3.0 | 211 2.0 | 179 4.0 | 4,258 35.0 |
| Sacked Yards Lost | 8 | 31 | 1.0 | 13 | 8 | 0.0 | 2 | 22 | 2.0 11 | 0.0 | 1.0 | 3 | 4.0 27 | 3.0 13 | 21 | 2.0 18 | 14 | 203 |
| | - 0 | J1 | | - 13 | - 0 | | | | | | - ' | | | 13 | | 10 | 14 | 203 |
| ADVANCES Rushes | 28 | 13 | 12 | 50 | 31 | 16 | 39 | 28 | 19 | 27 | 35 | 31 | 20 | 41 | 20 | 21 | 39 | 470 |
| Completions | 27 | 16 | 25 | 16 | 16 | 42 | 19 | 18 | 21 | 26 | 16 | 31 | 25 | 23 | 19 | 25 | 20 | 385 |
| Totals | 55 | 29 | 37 | 66 | 47 | 58 | 58 | 46 | 40 | 53 | 51 | 62 | 45 | 64 | 39 | 46 | 59 | 855 |
| Total Drives | 12 | 11 | 10 | 12 | 10 | 9 | 8 | 12 | 10 | 10 | 11 | 9 | 12 | 12 | 10 | 13 | 10 | 181 |
| PENALTIES | | | | | | | | | | | | | | | | | | |
| Number | 6 | 5 | 7 | 3 | 4 | 7 | 8 | 12 | 5 | 0 | 3 | 1 | 5 | 2 | 9 | 7 | 6 | 90 |
| Yards | 63 | 30 | 54 | 20 | 25 | 52 | 67 | 80 | 45 | 0 | 20 | 10 | 50 | 18 | 64 | 45 | 40 | 683 |
| FUMBLES | | | | | | | | | | | | | | | | | | |
| Number | 1 | 2 | 1 | 1 | 0 | 2 | 0 | 0 | 1 | 3 | 3 | 0 | 4 | 0 | 2 | 1 | 2 | 23 |
| Lost | 1 | 0 | 1 | 0 | 0 | 0 | 0 | 0 | 1 | 2 | 2 | 0 | 3 | 0 | 1 | 1 | 1 | 13 |
| PUNTING | | | | | | | | | | | | | | | | | | |
| Yards | 147 | 227 | 175 | 134 | 293 | 110 | 80 | 306 | 196 | 91 | 53 | 0 | 150 | 185 | 201 | 274 | 166 | 2,788 |
| Punts | 3 | 5 | 4 | 3 | 6 | 3 | 2 | 6 | 4 | 2 | 1 | 0 | 3 | 4 | 5 | 6 | 3 | 60 |
| Net Avg. | 41.7 | 44.0 | 39.3 | 35.3 | 42.0 | 34.0 | 30.0 | 46.8 | 45.0 | 36.0 | 33.0 | 0.0 | 43.3 | 43.0 | 39.4 | 39.7 | 44.3 | 41.0 |
| Gross Avg. | 49.0 | 45.4 | 43.8 | 44.7 | 48.8 | 36.7 | 40.0 | 51.0 | 49.0 | 45.5 | 53.0 | 0.0 | 50.0 | 46.3 | 40.2 | 45.7 | 55.3 | 46.5 |
| SCORING | | | | | | | | | | | | | | | | | | |
| Points | 28 | 0 | 10 | 29 | 13 | 34 | 23 | 21 | 20 | 27 | 27 | 40 | 22 | 34 | 3 | 3 | 16 | 350 |
| Q1 | 7 | 0 | 0 | 0 | 0 | 0 | 7 | 0 | 7 | 7 | 6 | 14 | 14 | 7 | 3 | 0 | 3 | 75 |
| Q2 | 7 | 0 | 7 | 20 | 6 | 13 | 6 | 7 | 13 | 13 | 3 | 9 | 0 | 14 | 0 | 0 | 10 | 128 |
| Q3 | 0 | 0 | 3 | 0 | 0 | 6 | 0 | 7 | 0 | 7 | 3 | 7 | 0 | 6 | 0 | 3 | 3 | 45 |
| Q4 | 14 | 0 | 0 | 9 | 7 | 15 | 10 | 7 | 0 | 0 | 15 | 10 | 8 | 7 | 0 | 0 | 0 | 102 |
| OT TD Durking | 0 0 | 0 0 | 0 | 0 | 0 | 0 | 0 | 0 | 0 0 | 0 0 | 0 | 0 | 0 1 | 0 1 | 0 | 0 | 0 0 | 0 14 |
| TD Rushing | U 4 | 0 | 0 1 | 4 0 | 1 0 | 1 3 | 1 1 | 2 1 | U 2 | U 4 | 1 1 | 2 2 | 2 | 3 | 0 0 | 0 0 | U 1 | 14 25 |
| TD Passing TD KO Returns | 0 | 0 | 0 | 0 | 0 | 0 | 0 | 0 | 0 | 0 | 0 | 0 | 0 | 0 | 0 | 0 | 0 | 0 |
| TD Punt Returns | 0 | 0 | 0 | 0 | 0 | 0 | 0 | 0 | 0 | 0 | 0 | 0 | 0 | 0 | 0 | 0 | 0 | 0 |
| TD Sp. Teams | 0 | 0 | 0 | 0 | 0 | 0 | 0 | 0 | 0 | 0 | 0 | 0 | 0 | 0 | 0 | 0 | 0 | 0 |
| TD Def. Returns | 0 | 0 | 0 | 0 | 0 | 0 | 0 | 0 | 0 | 0 | 0 | 0 | 0 | 0 | 0 | 0 | 0 | Ö |
| FG Attempts | 0 | 0 | 1 | 1 | 2 | 2 | 3 | 0 | 2 | Ö | 5 | 4 | 0 | 2 | 1 | 1 | 3 | 27 |
| FG Made | Ö | 0 | 1 | 1 | 2 | 2 | 3 | 0 | 2 | 0 | 4 | 4 | Ö | 2 | 1 | 1 | 3 | 26 |
| Safety | 0 | 0 | 0 | 0 | 0 | 0 | 0 | 0 | 0 | 0 | 0 | 0 | 0 | 0 | 0 | 0 | 0 | 0 |
| 2-Pt Attempts | 2 | 0 | 0 | 1 | 0 | 2 | 0 | 0 | 0 | 0 | 1 | 0 | 1 | 0 | 0 | 0 | 0 | 7 |
| 2-Pt Made | 1 | 0 | 0 | 0 | 0 | 1 | 0 | 0 | 0 | 0 | 1 | 0 | 1 | 0 | 0 | 0 | 0 | 4 |
| Time of Possession | 32:57 | 21:45 | 21:33 | 39:51 | 31:47 | 28:49 | 34:10 | 25:56 | 27:35 | 28:21 | 32:39 | 36:50 | 27:08 | 35:26 | 25:08 | 30:30 | 36.12 | 516:37 |

THIRD DOWN EFFICIENCY

| | | | | | J | AGUARS | | | | | | |
|-------|------------------|---------|---------|---------|---------|---------|---------|---------|---------|---------|-----------|----------|
| Date | Opponent | 3rd & 1 | 3rd & 2 | 3rd & 3 | 3rd & 4 | 3rd & 5 | 3rd & 6 | 3rd & 7 | 3rd & 8 | 3rd & 9 | 3rd & 10+ | Total |
| 09/11 | at Washington | 1 / 1 | 0/0 | 0 / 1 | 0 / 1 | 1/3 | 0 / 1 | 0/0 | 0/0 | 1 / 1 | 0/4 | 3 / 12 |
| 09/18 | Indianapolis | 1/2 | 1/1 | 0/0 | 1/1 | 0/2 | 1 / 2 | 0/0 | 2/4 | 0/1 | 0/2 | 6 / 15 |
| 09/25 | at L.A. Chargers | 0/3 | 2/2 | 1 / 1 | 0/0 | 1/3 | 2/2 | 0/0 | 1 / 1 | 0 / 1 | 1/2 | 8 / 15 |
| 10/02 | at Philadelphia | 0 / 1 | 0/0 | 0 / 1 | 0/0 | 1/2 | 0/0 | 0/0 | 0/0 | 0/0 | 1/3 | 2/7 |
| 10/09 | Houston | 1 / 1 | 1 / 1 | 0/0 | 1 / 1 | 1/1 | 0/0 | 0/2 | 1/3 | 0/1 | 1/4 | 6 / 14 |
| 10/16 | at Indianapolis | 2/3 | 0/2 | 1 / 1 | 0/0 | 0/0 | 0/0 | 0/0 | 0/0 | 1/2 | 1/2 | 5 / 10 |
| 10/23 | N.Y. Giants | 2/3 | 0 / 1 | 0 / 1 | 0 / 1 | 0 / 1 | 0/0 | 0/0 | 1 / 1 | 0/0 | 3 / 5 | 6 / 13 |
| 10/30 | Denver | 3/3 | 0/0 | 0/0 | 0/0 | 0/0 | 1 / 1 | 0/1 | 0/2 | 0/1 | 0/3 | 4 / 11 |
| 11/06 | Las Vegas | 3/5 | 1 / 1 | 2/3 | 2/3 | 0/1 | 0/0 | 0/1 | 1/1 | 0/0 | 0/0 | 9 / 15 |
| 11/13 | at Kansas City | 0/0 | 0 / 1 | 1/3 | 0 / 1 | 1/1 | 0/0 | 1/4 | 0/0 | 0/2 | 1/2 | 4 / 14 |
| 11/27 | Baltimore | 0 / 1 | 2/2 | 1 / 1 | 0 / 1 | 0/3 | 1 / 1 | 0/0 | 0 / 1 | 0 / 1 | 0/2 | 4 / 13 |
| 12/04 | at Detroit | 0/2 | 0/0 | 0 / 1 | 0/0 | 0/2 | 1/2 | 2/3 | 0/1 | 0/0 | 0/1 | 3 / 12 |
| 12/11 | at Tennessee | 0/0 | 2/2 | 1 / 1 | 0 / 1 | 1/2 | 2/2 | 0/0 | 0/0 | 0/0 | 0/5 | 6 / 13 |
| 12/18 | Dallas | 2/2 | 0/0 | 2/2 | 0/0 | 1/2 | 0/0 | 0 / 1 | 0/0 | 0 / 1 | 3 / 4 | 8 / 12 |
| 12/22 | at N.Y. Jets | 4/4 | 0/0 | 0 / 1 | 0/0 | 0/2 | 1/3 | 1/1 | 0/0 | 1 / 1 | 0/4 | 7 / 16 |
| 01/01 | at Houston | 0/0 | 2/2 | 0 / 1 | 0/0 | 1/4 | 0 / 1 | 1/1 | 0/0 | 0/0 | 0/3 | 4 / 12 |
| 01/07 | Tennessee | 1 / 1 | 0/0 | 0 / 1 | 0/0 | 0/0 | 1 / 1 | 2/4 | 0/0 | 0 / 1 | 1/3 | 5 / 11 |
| | TOTALS | 20 / 32 | 11 / 15 | 9 / 19 | 4 / 10 | 8 / 29 | 10 / 16 | 7 / 18 | 6 / 14 | 3 / 13 | 12 / 49 | 90 / 215 |
| | | 62.5% | 73.3% | 47.4% | 40.0% | 27.6% | 62.5% | 38.9% | 42.9% | 23.1% | 24.5% | 41.9% |

| | | | | | 0 | PPONENT | | | | | | |
|-------|------------------|------------------|------------------|-----------------|-----------------|-----------------|-----------------|------------------|------------------|----------------|------------------|-------------------|
| Date | Opponent | 3rd & 1 | 3rd & 2 | 3rd & 3 | 3rd & 4 | 3rd & 5 | 3rd & 6 | 3rd & 7 | 3rd & 8 | 3rd & 9 | 3rd & 10+ | Total |
| 09/11 | at Washington | 1 / 1 | 0/1 | 0/0 | 0/0 | 2/2 | 0/0 | 0/0 | 3/3 | 0/0 | 1/3 | 7 / 10 |
| 09/18 | Indianapolis | 0/0 | 1/1 | 0/1 | 1/1 | 0/0 | 0 / 1 | 0/2 | 0/0 | 0/0 | 0/4 | 2 / 10 |
| 09/25 | at L.A. Chargers | 0/1 | 0/1 | 0/0 | 0/0 | 0/0 | 2/2 | 1/3 | 0/0 | 0/0 | 2/6 | 5 / 13 |
| 10/02 | at Philadelphia | 1 / 2 | 0 / 1 | 1/2 | 0/0 | 2/3 | 0 / 1 | 0/1 | 0/2 | 0/0 | 0/3 | 4 / 15 |
| 10/09 | Houston | 1 / 1 | 1/2 | 0/0 | 0/1 | 1/2 | 1/2 | 0/1 | 0 / 1 | 0/1 | 1/2 | 5 / 13 |
| 10/16 | at Indianapolis | 1/1 | 1/1 | 0/0 | 2/3 | 0 / 1 | 0 / 1 | 3 / 4 | 0/0 | 0/0 | 3 / 4 | 10 / 15 |
| 10/23 | N.Y. Giants | 1 / 1 | 2/3 | 2/2 | 0/2 | 1 / 1 | 0/0 | 0/0 | 0/0 | 0/0 | 0/3 | 6 / 12 |
| 10/30 | Denver | 0/2 | 0/0 | 0/0 | 0/1 | 1 / 1 | 0 / 1 | 1/2 | 0 / 1 | 0/0 | 0/3 | 2 / 11 |
| 11/06 | Las Vegas | 0/0 | 0/1 | 0 / 1 | 0/0 | 0/0 | 0 / 1 | 0/1 | 1 / 1 | 2/2 | 0/5 | 3 / 12 |
| 11/13 | at Kansas City | 0/1 | 1/1 | 0/0 | 2/3 | 0/0 | 1 / 1 | 1/1 | 2/2 | 0/0 | 0/1 | 7 / 10 |
| 11/27 | Baltimore | 2/2 | 2/3 | 1 / 1 | 1/2 | 0 / 1 | 0/0 | 0/0 | 1 / 1 | 0/0 | 1 / 4 | 8 / 14 |
| 12/04 | at Detroit | 3/3 | 1/1 | 0 / 1 | 0/0 | 0/0 | 0 / 1 | 2/2 | 0/0 | 2/2 | 0/2 | 8 / 12 |
| 12/11 | at Tennessee | 0/0 | 3/3 | 0/0 | 0/1 | 1 / 1 | 1/2 | 0/0 | 0/0 | 0/0 | 0/3 | 5 / 10 |
| 12/18 | Dallas | 4/5 | 0/0 | 1/2 | 1/3 | 0/0 | 1 / 1 | 0/2 | 2/2 | 0/0 | 0 / 1 | 9 / 16 |
| 12/22 | at N.Y. Jets | 0/2 | 0/0 | 0/0 | 0/2 | 0 / 1 | 0/0 | 1/1 | 0/0 | 1 / 1 | 0/6 | 2 / 13 |
| 01/01 | at Houston | 3 / 4 | 0/0 | 1/1 | 0/2 | 0 / 1 | 0/2 | 1/1 | 0/3 | 0/0 | 1/3 | 6 / 17 |
| 01/07 | Tennessee | 1 / 1 | 1 / 2 | 1/3 | 0/1 | 1 / 1 | 0 / 1 | 0/2 | 1 / 1 | 0/0 | 1/5 | 6 / 17 |
| | TOTALS | 18 / 27 66 7% | 13 / 21 61 9% | 7 / 14 50 0% | 7 / 22 31.8% | 9 / 15 60 0% | 6 / 17 35 3% | 10 / 23 43 5% | 10 / 17 58 8% | 5 / 6 83 3% | 10 / 58 17 2% | 95 / 220 43.2% |
| | TOTALS | 18 / 27 66.7% | 13 / 21 61.9% | 7 / 14 50.0% | 7 / 22 31.8% | 9 / 15 60.0% | 6 / 17 35.3% | 10 / 23 43.5% | 10 / 17 58.8% | 5 / 6 83.3% | 10 / 58 17.2% | |

FOURTH DOWN EFFICIENCY

| | | | | JAGL | JARS | | | | | OPPO | NENT | | |
|-----------------------------|------------------|-----------------|-----------------|----------------|---------------|----------------|------------------|----------------|----------------|----------------|-----------------|----------------|------------------|
| Date | Opponent | 4th & 1 | 4th & 2 | 4th & 3 | 4th & 4 | 4th & 5+ | Total | 4th & 1 | 4th & 2 | 4th & 3 | 4th & 4 | 4th & 5+ | Total |
| 09/11 | at Washington | 0/0 | 0/0 | 0 / 1 | 0/0 | 0/0 | 0 / 1 | 0/0 | 0/0 | 0/0 | 0/0 | 0/0 | 0/0 |
| 09/18 | Indianapolis | 1/1 | 0/0 | 1/1 | 0/0 | 0/1 | 2/3 | 0/0 | 0/0 | 0/0 | 0/0 | 0/2 | 0/2 |
| 09/25 | at L.A. Chargers | 2/2 | 0/0 | 0/0 | 0/0 | 0 / 1 | 2/3 | 0/0 | 0/0 | 0/0 | 0/0 | 0/2 | 0/2 |
| 10/02 | at Philadelphia | 0/0 | 0/0 | 0 / 1 | 0/0 | 0/0 | 0 / 1 | 2/2 | 0/0 | 1/3 | 0/0 | 0/0 | 3 / 5 |
| 10/09 | Houston | 0 / 1 | 0/0 | 0/0 | 0/1 | 0/1 | 0/3 | 0/0 | 0/0 | 0/0 | 0/0 | 0/0 | 0/0 |
| 10/16 | at Indianapolis | 1 / 2 | 0/0 | 0/0 | 0/0 | 0/0 | 1 / 2 | 0/0 | 0/0 | 0/0 | 0/0 | 0/0 | 0/0 |
| 10/23 | N.Y. Giants | 1/2 | 0/0 | 0 / 1 | 0/0 | 1 / 1 | 2/4 | 0/0 | 0 / 1 | 0/0 | 0/0 | 0/0 | 0 / 1 |
| 10/30 | Denver | 0/0 | 0/0 | 0/0 | 0/0 | 0/0 | 0/0 | 2/2 | 0/0 | 0/0 | 0/0 | 0/1 | 2/3 |
| 11/06 | Las Vegas | 0/0 | 0/0 | 0/0 | 0/0 | 0/0 | 0/0 | 0/0 | 0 / 1 | 0/0 | 1 / 1 | 0/1 | 1/3 |
| 11/13 | at Kansas City | 0/0 | 1/1 | 1/1 | 0/0 | 0/0 | 2/2 | 0/0 | 1 / 1 | 0/0 | 0/0 | 0/0 | 1 / 1 |
| 11/27 | Baltimore | 0 / 1 | 0/0 | 0/0 | 0/0 | 2/2 | 2/3 | 0/1 | 0/0 | 0/0 | 0/0 | 0/0 | 0 / 1 |
| 12/04 | at Detroit | 3/3 | 0/0 | 0/0 | 0/0 | 0 / 1 | 3 / 4 | 0/0 | 0/0 | 0/0 | 0/0 | 0/0 | 0/0 |
| 12/11 | at Tennessee | 0/0 | 0/0 | 0 / 1 | 0/0 | 0/0 | 0 / 1 | 0/0 | 0/0 | 0/0 | 0/0 | 0 / 1 | 0 / 1 |
| 12/18 | Dallas | 0/0 | 0/0 | 0/0 | 0/0 | 0/0 | 0/0 | 0/0 | 0/0 | 0/0 | 0/0 | 0/0 | 0/0 |
| 12/22 | at N.Y. Jets | 0/0 | 0/0 | 0/0 | 0/0 | 0/0 | 0/0 | 0/0 | 0/2 | 0/0 | 1 / 1 | 0/2 | 1/5 |
| 01/01 | at Houston | 0/0 | 0/0 | 0/0 | 0/0 | 0/0 | 0/0 | 0 / 1 | 0/0 | 0 / 1 | 0/0 | 0/2 | 0 / 4 |
| Saturday, Jan. 7 I 8:15 p.m | . Tennessee | 0/0 | 0/0 | 0/0 | 0/0 | 0/0 | 0/0 | 0/0 | 0/0 | 2/2 | 0/0 | 0 / 1 | 2/3 |
| | TOTALS | 8 / 12 66.7% | 1 / 1 100.0% | 2 / 6 33.3% | 0 / 1 0.0% | 3 / 7 42.9% | 14 / 27 51.9% | 4 / 6 66.7% | 1 / 5 20.0% | 3 / 6 50.0% | 2 / 2 100.0% | 0 / 12 0.0% | 10 / 31 32.3% |



WEEK 1

58,192 ■ FedExField ■ Sep 11, 2022



Jacksonville Jaguars 3 10 22 Washington Commanders 7

| | | | SCORING DRIVES | | |
|------------|-----|-------|---|-----|-----|
| TEAM | QTR | TIME | SCORING PLAY | JAX | WAS |
| Jaguars | 1 | 11:57 | R.Patterson 33 yd. Field Goal (7-60, 3:03) | 3 | 0 |
| Commanders | 1 | 07:36 | C.Samuel 3 yd. pass from C.Wentz (J.Slye kick) (8-74, 4:21) | 3 | 7 |
| Commanders | 2 | 11:47 | J.Dotson 7 yd. pass from C.Wentz (J.Slye kick) (14-71, 7:31) | 3 | 14 |
| Jaguars | 3 | 08:50 | J.Robinson 3 yd. pass from T.Lawrence (pass failed) (6-80, 3:08) | 9 | 14 |
| Jaguars | 3 | 01:16 | R.Patterson 43 yd. Field Goal (11-55, 5:29) | 12 | 14 |
| Jaguars | 4 | 12:04 | R.Patterson 45 yd. Field Goal (6-19, 2:15) | 15 | 14 |
| Jaguars | 4 | 11:45 | J.Robinson 11 yd. run (R.Patterson kick) (1-11, 0:07) | 22 | 14 |
| Commanders | 4 | 09:36 | T.McLaurin 49 vd. pass from C.Wentz (pass failed) (4-78, 2:09) | 22 | 20 |
| Commanders | 4 | 01:46 | J.Dotson 24 yd. pass from C.Wentz (C.Wentz-J.McKissic pass) (13-90, 5:02) | 22 | 28 |

| JAUKSUNVILLE JABUAKS | | | | | | | | | | |
|----------------------|-----|-----|-----|-------|------|----|-----|------|--|--|
| PASSING | ATT | СР | YDS | SK/YD | TD | LG | INT | RTG | | |
| Trevor Lawrence | 42 | 24 | 275 | 2/15 | 1 | 49 | 1 | 75.0 | | |
| TOTAL | 42 | 24 | 275 | 2/15 | 1 | 49 | 1 | 75.0 | | |
| | | | | | AVG | | | | | |
| RUSHING | | ATT | YD | YDS | | | LG | TD | | |
| James Robinson | | 11 | 6 | 6 | 6.0 | | 22 | 1 | | |
| Travis Etienne Jr. | | 4 | 4 | 7 | 11.8 | | 27 | 0 | | |
| Jamal Agnew | | 1 | | 6 | 6.0 | | 6 | 0 | | |
| Trevor Lawrence | | 2 | 4 | | 2.0 | | 6 | 0 | | |
| TOTAL | | 18 | 12 | :3 | 6.8 | | 27 | 1 | | |

| RECEIVING | NO | YDS | AVG | LG | TD |
|--------------------|-----|------|-------|--------|-------|
| Christian Kirk | 6 | 117 | 19.5 | 49 | 0 |
| Zay Jones | 6 | 65 | 10.8 | 18 | 0 |
| Marvin Jones Jr. | 4 | 38 | 9.5 | 12 | 0 |
| Evan Engram | 4 | 28 | 7.0 | 11 | 0 |
| Travis Etienne Jr. | 2 | 18 | 9.0 | 23 | 0 |
| Jamal Agnew | 1 | 6 | 6.0 | 6 | 0 |
| James Robinson | 1 | 3 | 3.0 | 3t | 1 |
| TOTAL | 24 | 275 | 11.5 | 49 | 1 |
| | | | | | |
| TOP DEFENSE | TOT | S0L0 | AST S | CK YD: | S INT |

| Allule Cisco | J | J | Ū | 0.0 | 0.0 | U |
|-----------------|---------|---|---------|-----|-------------|-------|
| FIELD GOALS | FGM/FGA | | PERCENT | | RES | ULTS |
| Riley Patterson | 3-4 | | 75.0 | 33G | , 37RU, 430 | , 45G |
| TOTAL | 3-4 | | 75.0 | | | |

| Foyesade Oluokun | 10 | 6 | 4 | 0.0 | 0.0 | 0 | |
|------------------|---------|---|---------|---------------------|-----|------|--|
| Andre Cisco | 5 | 5 | 0 | 0.0 | 0.0 | 0 | |
| FIELD GOALS | FGM/FGA | | PERCENT | | RES | ULTS | |
| Rilev Patterson | 3-4 | | 75.0 | 33G, 37RU, 43G, 45G | | | |

| WASHINGTON COMMANDERS | | | | | | | | | |
|-----------------------|----------------------|----|-----|-------|----|-----|-----|-------|--|
| PASSING | ATT | СР | YDS | SK/YD | TD | LG | INT | RTG | |
| Carson Wentz | 41 | 27 | 313 | 1/8 | 4 | 49t | 2 | 101.0 | |
| TOTAL | 41 | 27 | 313 | 1/8 | 4 | 49T | 2 | 101.0 | |
| | | | | | | | | | |
| RUSHING | SHING ATT YDS AVG LG | | | | | | | | |
| | | | | | | | | | |

| RUSHING | ATT | YDS | AVG | LG | TD |
|----------------|-----|-----|-------|-----|----|
| Antonio Gibson | 14 | 58 | 4.1 | 13 | 0 |
| Curtis Samuel | 4 | 17 | 4.3 | 11 | 0 |
| Carson Wentz | 6 | 12 | 2.0 | 8 | 0 |
| J.D. McKissic | 3 | 8 | 2.7 | 5 | 0 |
| Jahan Dotson | 1 | -10 | -10.0 | -10 | 0 |
| TOTAL | 28 | 85 | 3.0 | 13 | 0 |
| | | | | | |

| RECEIVING | NO | YDS | AVG | LG | TD |
|----------------|----|-----|------|-----|----|
| Curtis Samuel | 8 | 55 | 6.9 | 13 | 1 |
| Antonio Gibson | 7 | 72 | 10.3 | 26 | 0 |
| Logan Thomas | 3 | 45 | 15.0 | 27 | 0 |
| Jahan Dotson | 3 | 40 | 13.3 | 24t | 2 |
| J.D. McKissic | 3 | 20 | 6.7 | 10 | 0 |
| Terry McLaurin | 2 | 58 | 29.0 | 49t | 1 |
| Armani Rogers | 1 | 23 | 23.0 | 23 | 0 |
| TOTAL | 27 | 313 | 11.6 | 49T | 4 |

| TOP DEFENSE | TOT | SOLO | AST | SCK | YDS | INT |
|---------------------|-----|------|-----|-----|-----|-----|
| William Jackson III | 9 | 8 | 1 | 0.0 | 0.0 | 0 |
| Darrick Forrest | 5 | 4 | 1 | 0.0 | 0.0 | 1 |
| Cole Holcomb | 5 | 2 | 3 | 0.0 | 0.0 | 0 |

| FIELD GOALS | FGM/FGA | PERCENT | RESULTS |
|-------------|----------------|---------|---------|
| | No Field Goals | | |

| Team Statistics | Jaguars | Commanders |
|------------------------------|----------|------------|
| First Downs | 24 | 26 |
| 3rd-Down Eff. (Made/Att/Pct) | 3/12/25% | 7/10/70% |
| 4th-Down Eff. (Made/Att/Pct) | 0/1/0% | 0/0/0% |
| Total Net Yards | 383 | 390 |
| Total Plays | 62 | 70 |
| Yards Per Play | 6.2 | 5.6 |
| Rushes/Net Yards | 18/123 | 28/85 |
| Net Passing | 260 | 305 |
| Pass Attempts/Completions | 42/24 | 41/27 |
| Had Intercepted | 1 | 2 |
| Sacked/Yards Lost | 2/15 | 1/8 |
| Punts/Average | 3/50.0 | 3/49.0 |
| Penalties/Yards | 13/90 | 6/63 |
| Fumbles/Lost | 1/0 | 1/1 |
| Possession Time | 27:03 | 32:57 |

Devin Lloyd



WEEK 2





ATT CP YDS SK/YD TD LG INT RTG

Indianapolis Colts 0 0 0 0 Jacksonville Jaguars 7 10 7 24

| SCORING DRIVES | | | | | | | |
|----------------------|---|-------|---|--------------------|-----|-----|--|
| TEAM | QTR | TIME | SCORING PLAY | | IND | JAX | |
| Jaguars | ers 1 02:21 C.Kirk 10 yd. pass from T.Lawrence (R.Patterson kick) (15-68, 9:11) | | | | 0 | 7 | |
| Jaguars | 2 | 07:52 | 07:52 J.Robinson 37 yd. run (R.Patterson kick) (6-79, 3:40) | | | | |
| Jaguars | 2 | 01:43 | R.Patterson 52 yd. Field Goal (10-41, 4:00) | | 0 | 17 | |
| Jaguars | | | (12-92, 7:42) | 0 | 24 | | |
| JACKSONVILLE JAGUARS | | | ONVILLE JAGUARS | INDIANAPOLIS COLTS | | | |

| Jaguars | 3 | 00:17 | C.Kirk 5 yd. pass from T.Lawrence (R.Patterson kick | | | | | | | |
|--------------------|---|--------|---|--------|-------|------|-------|-----|-------|--|
| | | JACKSO | INVILL | E JAGU | ARS | | | | | |
| PASSING | | ATT | СР | YDS | SK/YD | TD | LG II | NT | RTG | |
| Trevor Lawrence | | 30 | 25 | 235 | 0/0 | 2 | 26 | 0 | 121.5 | |
| TOTAL | | 30 | 25 | 235 | 0/0 | 2 | 26 | 0 | 121.5 | |
| RUSHING | | | ATT | YD: | S | AVG | LO | 3 | TD | |
| James Robinson | | | 23 | 6- | 4 | 2.8 | 37 | t | 1 | |
| Travis Etienne Jr. | | | 9 | 2 | 0 | 2.2 | (| 6 | 0 | |
| Trevor Lawrence | | | 3 | 1 | 1 | 3.7 | 8 | В | 0 | |
| Jamal Agnew | | | 2 | | 1 | 0.5 | - 2 | 2 | 0 | |
| TOTAL | | | 37 | 9 | 6 | 2.6 | 37 | Γ | 1 | |
| RECEIVING | | | NO | YD: | S | AVG | LG | ; | TD | |
| Evan Engram | | | 7 | 4 | 6 | 6.6 | 12 | 2 | 0 | |
| Christian Kirk | | | 6 | 78 | 8 | 13.0 | 26 | • | 2 | |
| Travis Etienne Jr. | | | 3 | 33 | 3 | 11.0 | 14 | | 0 | |
| Marvin Jones Jr. | | | 3 | 3 | 3 | 11.0 | 13 | 3 | 0 | |
| Zay Jones | | | 3 | 2 | 3 | 7.7 | 10 |) | 0 | |
| James Robinson | | | 2 | 14 | 4 | 7.0 | 10 |) | 0 | |
| Dan Arnold | | | 1 | : | 3 | 8.0 | 8 | 3 | 0 | |
| TOTAL | | | 25 | 23 | 5 | 9.4 | 26 | • | 2 | |
| TOP DEFENSE | | T0 | | S0L0 | AST | SC | K YI | DS | INT | |
| Andre Cisco | | | 6 | 4 | 2 | 0. | 0 (| 0.0 | 1 | |
| Devin Lloyd | | | 6 | 3 | 3 | 0. | 0 (| 0.0 | 1 | |
| Shaquill Griffin | | | 4 | 3 | 1 | 0. | 0 (| 0.0 | 0 | |

| 30 | 25 | 235 | 0/0 | 2 | 26 | 0 | 121.5 | Matt Ryan | 30 | 16 | 195 | 5/31 | 0 | 39 | 3 | 34.0 |
|-----|-----|------|-----|-------|-----|-----|-------|-------------------|-----|-------|-------|------|-------|----|-----|------|
| 30 | 25 | 235 | 0/0 | 2 | 26 | 0 | 121.5 | TOTAL | 30 | 16 | 195 | 5/31 | 0 | 39 | 3 | 34.0 |
| | | | | | | | | | | | | | | | | |
| ı | λTT | YDS | | AVG | L | | TD | RUSHING | | ΛTT | YDS | | AVG | L | | T |
| | 23 | 64 | | 2.8 | 37 | | 1 | Jonathan Taylor | | 9 | 54 | | 6.0 | 2 | | (|
| | 9 | 20 | | 2.2 | | 6 | 0 | Ashton Dulin | | 1 | 3 | | 3.0 | | 3 | - |
| | 3 | 11 | | 3.7 | | 8 | 0 | Nyheim Hines | | 1 | 0 | | 0.0 | | 0 | - |
| | 2 | 1 | | 0.5 | | 2 | 0 | Deon Jackson | | 2 | -3 | | -1.5 | | 1 | - 1 |
| | 37 | 96 | | 2.6 | 37 | T | 1 | TOTAL | | 13 | 54 | | 4.2 | 2 | 1 | (|
| | NO | YDS | | AVG | LO | G | TD | RECEIVING | | NO | YDS | | AVG | L | G | П |
| | 7 | 46 | | 6.6 | 12 | 2 | 0 | Ashton Dulin | | 5 | 79 | | 15.8 | 3 | 9 | |
| | 6 | 78 | | 13.0 | 28 | 6 | 2 | Nyheim Hines | | 4 | 37 | | 9.3 | 11 | 9 | |
| | 3 | 33 | | 11.0 | 14 | 4 | 0 | Dezmon Patmon | | 2 | 24 | | 12.0 | 1 | 7 | |
| | 3 | 33 | | 11.0 | 13 | 3 | 0 | Kylen Granson | | 2 | 14 | | 7.0 | | 8 | |
| | 3 | 23 | | 7.7 | 10 | 0 | 0 | Mike Strachan | | 1 | 23 | | 23.0 | 2 | 3 | |
| | 2 | 14 | | 7.0 | 10 | 0 | 0 | Mo Alie-Cox | | 1 | 9 | | 9.0 | | 9 | |
| | 1 | 8 | | 8.0 | | 8 | 0 | Jonathan Taylor | | 1 | 9 | | 9.0 | | 9 | |
| | 25 | 235 | | 9.4 | 26 | 6 | 2 | TOTAL | | 16 | 195 | | 12.2 | 3 | 9 | - 1 |
| T01 | | S0L0 | AST | SC | K Y | DS | INT | TOP DEFENSE | T01 | | S0L0 | AST | SCK | Y | DS. | IN |
| (| 5 | 4 | 2 | 0.0 | 0 | 0.0 | 1 | Bobby Okereke | 11 | | 9 | 2 | 0.0 |) | 0.0 | |
| (| 5 | 3 | 3 | 0.0 | 0 | 0.0 | 1 | Zaire Franklin | 10 |) | 8 | 2 | 0.0 |) | 0.0 | |
| 4 | 4 | 3 | 1 | 0.0 | 0 | 0.0 | 0 | Rodney McLeod Jr. | 6 | 5 | 5 | 1 | 0.0 |) | 0.0 | |
| | FGM | /FGA | PE | RCENT | | RE | SULTS | FIELD GOALS | | FGM, | /FGA | PE | RCENT | | RE | SULT |
| | | 1-1 | | 100.0 |) | | 52G | | No | Field | Goals | | | | | |
| | | 1-1 | | 100.0 |) | | | | | | | | | | | |
| | | | | | | | | | | | | | | | | |

| Team Statistics | Colts | Jaguars |
|------------------------------|----------|----------|
| First Downs | 9 | 21 |
| 3rd-Down Eff. (Made/Att/Pct) | 2/10/20% | 6/15/40% |
| 4th-Down Eff. (Made/Att/Pct) | 0/2/0% | 2/3/67% |
| Total Net Yards | 218 | 331 |
| Total Plays | 48 | 67 |
| Yards Per Play | 4.5 | 4.9 |
| Rushes/Net Yards | 13/54 | 37/96 |
| Net Passing | 164 | 235 |
| Pass Attempts/Completions | 30/16 | 30/25 |
| Had Intercepted | 3 | 0 |
| Sacked/Yards Lost | 5/31 | 0/0 |
| Punts/Average | 5/45.4 | 5/45.6 |
| Penalties/Yards | 5/30 | 3/19 |
| Fumbles/Lost | 2/0 | 0/0 |
| Possession Time | 21:45 | 38:15 |

Riley Patterson TOTAL



WEEK 3

67,964 ■ SoFi Stadium ■ Sep 25, 2022



Jacksonville Jaguars 0 16 15 7 - 38 Los Angeles Chargers 0 7 3 0 - 10

| | | | SCORING DRIVES | | |
|----------|-----|-------|--|-----|-----|
| TEAM | QTR | TIME | SCORING PLAY | JAX | LAC |
| Jaguars | 2 | 14:57 | R.Patterson 22 yd. Field Goal (12-63, 5:14) | 3 | 0 |
| Jaguars | 2 | 13:52 | R.Patterson 23 yd. Field Goal (4-0, 0:49) | 6 | 0 |
| Jaguars | 2 | 10:23 | Z.Jones 14 yd. pass from T.Lawrence (R.Patterson kick) (5-28, 1:58) | 13 | 0 |
| Chargers | 2 | 06:10 | M.Williams 15 yd. pass from J.Herbert (D.Hopkins kick) (9-75, 4:13) | 13 | 7 |
| Jaguars | 2 | 01:02 | R.Patterson 23 yd. Field Goal (11-70, 5:08) | 16 | 7 |
| Chargers | 3 | 11:51 | D.Hopkins 25 yd. Field Goal (10-68, 3:09) | 16 | 10 |
| Jaguars | 3 | 10:38 | J.Robinson 50 yd. run (R.Patterson kick) (5-75, 1:13) | 23 | 10 |
| Jaguars | 3 | 01:15 | C.Kirk 4 yd. pass from T.Lawrence (T.Lawrence-E.Engram pass) (14-60, 8:27) | 31 | 10 |
| Jaguars | 4 | 04:54 | M.Jones 11 yd. pass from T.Lawrence (R.Patterson kick) (14-68, 9:10) | 38 | 10 |

| 3 | | | , , , | | | | | |
|--------------------|--------|-------|---------|-------|-----|----|-----|-------|
| | JACKSO | NVILL | E JAGUA | RS | | | | |
| PASSING | ATT | СР | YDS | SK/YD | TD | LG | INT | RTG |
| Trevor Lawrence | 39 | 28 | 262 | 0/0 | 3 | 35 | 0 | 115.5 |
| TOTAL | 39 | 28 | 262 | 0/0 | 3 | 35 | 0 | 115.5 |
| RUSHING | A | TT | YDS | A' | ۷G | | .G | TD |
| James Robinson | | 17 | 100 | ! | 5.9 | 5 | 0t | 1 |
| Travis Etienne Jr. | | 13 | 45 | ; | 3.5 | | 9 | 0 |
| Trevor Lawrence | | 3 | 7 | | 2.3 | | 6 | 0 |
| Evan Engram | | 1 | 0 | (| 0.0 | | 0 | 0 |
| Zay Jones | | 1 | 0 | (| 0.0 | | 0 | 0 |
| C.J. Beathard | | 1 | -1 | | 1.0 | | -1 | 0 |
| TOTAL | | 36 | 151 | 4 | 2 | 50 | TC | 1 |
| RECEIVING | ŀ | 10 | YDS | A' | ۷G | | G | TD |
| Zay Jones | | 10 | 85 | ; | 3.5 | 1 | 16 | 1 |
| Christian Kirk | | 6 | 72 | 13 | 2.0 | 3 | 35 | 1 |
| Marvin Jones Jr. | | 4 | 33 | 1 | 3.3 | 1 | 1t | 1 |
| Travis Etienne Jr. | | 3 | 30 | 10 | 0.0 | 1 | 16 | 0 |
| James Robinson | | 3 | 16 | ! | 5.3 | | 7 | 0 |
| Jamal Agnew | | 1 | 17 | 11 | 7.0 | 1 | 7 | 0 |
| Evan Engram | | 1 | 9 | | 9.0 | | 9 | 0 |
| TOTAL | | 28 | 262 | 9 | 7.4 | 3 | 35 | 3 |

| TOP DEFENSE | тот | SOLO | AST | SCK | YDS | INT |
|------------------|-----|------|-----|-----|-----|-----|
| Foyesade Oluokun | 8 | 7 | 1 | 0.0 | 0.0 | 0 |
| Devin Lloyd | 7 | 5 | 2 | 0.0 | 0.0 | 1 |
| Tre Herndon | 6 | 5 | 1 | 0.0 | 0.0 | 0 |
| | | | | | | |

| FIELD GOALS | FGM/FGA | PERCENT | RESULTS |
|-----------------|---------|---------|---------------|
| Riley Patterson | 3-3 | 100.0 | 22G, 23G, 23G |
| TOTAL | 3-3 | 100.0 | |

| LOS ANGELES CHARGERS | | | | | | | | |
|----------------------|-----|----|-----|-------|----|----|-----|------|
| PASSING | ATT | CP | YDS | SK/YD | TD | LG | INT | RTG |
| Justin Herbert | 45 | 25 | 297 | 1/11 | 1 | 54 | 1 | 74.0 |
| TOTAL | 45 | 25 | 297 | 1/11 | 1 | 54 | 1 | 74.0 |

| RUSHING | ATT | YDS | AVG | LG | TD |
|----------------|-----|-----|------|----|----|
| Sony Michel | 5 | 22 | 4.4 | 8 | 0 |
| Justin Herbert | 1 | 7 | 7.0 | 7 | 0 |
| Austin Ekeler | 4 | 5 | 1.3 | 3 | 0 |
| Joshua Kelley | 1 | -3 | -3.0 | -3 | 0 |
| DeAndre Carter | 1 | -5 | -5.0 | -5 | 0 |
| TOTAL | 12 | 26 | 2.2 | 8 | 0 |

| RECEIVING | NO | YDS | AVG | LG | TD |
|----------------|----|-----|------|-----|----|
| Austin Ekeler | 8 | 48 | 6.0 | 12 | 0 |
| Joshua Palmer | 6 | 99 | 16.5 | 45 | 0 |
| DeAndre Carter | 3 | 31 | 10.3 | 17 | 0 |
| Jalen Guyton | 2 | 64 | 32.0 | 54 | 0 |
| Gerald Everett | 2 | 25 | 12.5 | 14 | 0 |
| Joshua Kelley | 2 | 6 | 3.0 | 8 | 0 |
| Mike Williams | 1 | 15 | 15.0 | 15t | 1 |
| Sony Michel | 1 | 9 | 9.0 | 9 | 0 |
| TOTAL | 25 | 297 | 11.9 | 54 | 1 |

| TOP DEFENSE | TOT | SOLO | AST | SCK | YDS | INT |
|------------------|-----|------|-----|-----|-----|-----|
| Drue Tranquill | 11 | 9 | 2 | 0.0 | 0.0 | 0 |
| Michael Davis | 10 | 8 | 2 | 0.0 | 0.0 | 0 |
| Derwin James Jr. | 9 | 4 | 5 | 0.0 | 0.0 | 0 |

| FIELD GOALS | FGM/FGA | PERCENT | RESULTS |
|----------------|---------|---------|---------|
| Dustin Hopkins | 1-1 | 100.0 | 25G |
| TOTAL | 1-1 | 100.0 | |

| Team Statistics | Jaguars | Chargers |
|------------------------------|----------|----------|
| First Downs | 25 | 16 |
| 3rd-Down Eff. (Made/Att/Pct) | 8/15/53% | 5/13/38% |
| 4th-Down Eff. (Made/Att/Pct) | 2/3/67% | 0/2/0% |
| Total Net Yards | 413 | 312 |
| Total Plays | 75 | 58 |
| Yards Per Play | 5.5 | 5.4 |
| Rushes/Net Yards | 36/151 | 12/26 |
| Net Passing | 262 | 286 |
| Pass Attempts/Completions | 39/28 | 45/25 |
| Had Intercepted | 0 | 1 |
| Sacked/Yards Lost | 0/0 | 1/11 |
| Punts/Average | 1/56.0 | 4/43.8 |
| Penalties/Yards | 2/10 | 7/54 |
| Fumbles/Lost | 0/0 | 1/1 |
| Possession Time | 38:27 | 21:33 |



WEEK 4

69,879 ■ Lincoln Financial Field ■ Oct 2, 2022



| | SCORING DRIVES | | | | | |
|---------|----------------|-------|--|-----|-----|--|
| TEAM | QTR | TIME | SCORING PLAY | JAX | PHI | |
| Jaguars | 1 | 11:15 | A.Cisco 59 yd. interception return (R.Patterson kick) | 7 | 0 | |
| Jaguars | 1 | 03:50 | J.Agnew 4 yd. pass from T.Lawrence (R.Patterson kick) (8-80, 4:32) | 14 | 0 | |
| Eagles | 2 | 09:13 | J.Hurts 3 yd. run (J.Elliott kick) (7-57, 4:13) | 14 | 7 | |
| Eagles | 2 | 03:55 | M.Sanders 10 yd. run (J.Elliott kick) (9-71, 4:29) | 14 | 14 | |
| Eagles | 2 | 00:26 | K.Gainwell 10 yd. run (kick failed, wr) (8-35, 2:34) | 14 | 20 | |
| Eagles | 4 | 13:42 | J.Elliott 28 yd. Field Goal (11-78, 5:35) | 14 | 23 | |
| Eagles | 4 | 08:49 | M.Sanders 5 yd. run (pass failed) (6-24, 3:17) | 14 | 29 | |
| Jaguars | 4 | 07:19 | J.Agnew 8 yd. pass from T.Lawrence (R.Patterson kick) (6-68, 1:30) | 21 | 29 | |

| Eagles | 4 | 08:49 | M.Sanders 5 yd. run (pass failed) (6-24, 3:17) | | | | | |
|------------------|--------|--------|---|---------|-------|--------|-------|---------|
| Jaguars | 4 | 07:19 | J.Agnew 8 yd. pass from T.Lawrence (R.Patterson k | | | | | |
| | | JACKSC | INVILL | E JAGUA | RS | | | |
| PASSING | | ATT | СР | YDS | SK/YD | | LG IN | |
| Trevor Lawrence | е | 23 | 11 | 174 | 4/26 | 2 | | 1 84.3 |
| TOTAL | | 23 | 11 | 174 | 4/26 | 2 | 45 | 1 84.3 |
| RUSHING | | | ATT | YDS | | AVG | LG | TD |
| Travis Etienne J | r. | | 8 | 32 | | 4.0 | 11 | 0 |
| James Robinson | | | 8 | 29 | | 3.6 | 9 | 0 |
| Trevor Lawrence | е | | 2 | 7 | | 3.5 | 7 | 0 |
| Christian Kirk | | | 1 | 3 | | 3.0 | 3 | 0 |
| TOTAL | | | 19 | 71 | | 3.7 | 11 | 0 |
| RECEIVING | | | NO | YDS | | AVG | LG | TD |
| Jamal Agnew | | | 4 | 50 | | 12.5 | 24 | 2 |
| Christian Kirk | | | 2 | 60 | | 30.0 | 45 | 0 |
| JaMycal Hasty | | | 2 | 22 | | 11.0 | 15 | 0 |
| Dan Arnold | | | 1 | 26 | | 26.0 | 26 | 0 |
| Evan Engram | | | 1 | 16 | | 16.0 | 16 | 0 |
| Chris Manhertz | | | 1 | 0 | | 0.0 | 0 | 0 |
| TOTAL | | | 11 | 174 | | 15.8 | 45 | 2 |
| TOP DEFENSE | | T0 | Т | SOLO | AST | SCK | YDS | INT |
| Foyesade Oluoki | un | 1 | 6 | 12 | 4 | 0.0 | 0.0 | 0 |
| Devin Lloyd | | 1 | 4 | 4 | 10 | 0.0 | 0.0 | 0 |
| Roy Robertson-H | Harris | | 9 | 3 | 6 | 0.0 | 0.0 | 0 |
| FIELD GOALS | | | FGM | /FGA | P | ERCENT | | RESULTS |

No Field Goals

| PHILADELPHIA EAGLES | | | | | | | | |
|---------------------|-----|-----|------|-------|------|----|-----|------|
| PASSING | ATT | СР | YDS | SK/YD | TD | LG | INT | RTG |
| Jalen Hurts | 25 | 16 | 204 | 2/13 | 0 | 31 | 1 | 72.8 |
| TOTAL | 25 | 16 | 204 | 2/13 | 0 | 31 | 1 | 72.8 |
| RUSHING | | ATT | YDS | | AVG | I | G | TD |
| Miles Sanders | | 27 | 134 | | 5.0 | 3 | 5 | 2 |
| Jalen Hurts | | 16 | 38 | 1 | 2.4 | 1 | 3 | 1 |
| Kenneth Gainwell | | 5 | 19 | | 3.8 | 10 |)t | 1 |
| Trey Sermon | | 2 | 19 | | 9.5 | 1 | 4 | 0 |
| TOTAL | | 50 | 210 | | 4.2 | 3 | 5 | 4 |
| RECEIVING | | NO | YDS | | AVG | L | G | TD |
| A.J. Brown | | 5 | 95 | | 19.0 | 3 | 1 | 0 |
| Dallas Goedert | | 5 | 72 | | 14.4 | 2 | 6 | 0 |
| DeVonta Smith | | 3 | 17 | | 5.7 | | 7 | 0 |
| Miles Sanders | | 2 | 22 | | 11.0 | 1 | 6 | 0 |
| Kenneth Gainwell | | 1 | -2 | | -2.0 | - | 2 | 0 |
| TOTAL | | 16 | 204 | | 12.8 | 3 | 1 | 0 |
| TOP DEFENSE | ТО | ſ | SOLO | AST | SCK | | 'DS | INT |

| HadSUIT REDUICK | 4 | 4 | U | 2.0 | 13.0 | U |
|-----------------|--------|----|-----|-------|------|------|
| FIELD GOALS | FGM/FG | βA | PER | CENT | RES | ULTS |
| Jake Elliott | 1 | -1 | | 100.0 | | 28G |
| TOTAL | 1. | -1 | | 100 0 | | |

| Team Statistics | Jaguars | Eagles |
|------------------------------|---------|----------|
| First Downs | 13 | 25 |
| 3rd-Down Eff. (Made/Att/Pct) | 2/7/29% | 4/15/27% |
| 4th-Down Eff. (Made/Att/Pct) | 0/1/0% | 3/5/60% |
| Total Net Yards | 219 | 401 |
| Total Plays | 46 | 77 |
| Yards Per Play | 4.8 | 5.2 |
| Rushes/Net Yards | 19/71 | 50/210 |
| Net Passing | 148 | 191 |
| Pass Attempts/Completions | 23/11 | 25/16 |
| Had Intercepted | 1 | 1 |
| Sacked/Yards Lost | 4/26 | 2/13 |
| Punts/Average | 3/53.3 | 3/44.7 |
| Penalties/Yards | 4/38 | 3/20 |
| Fumbles/Lost | 5/4 | 1/0 |
| Possession Time | 20:09 | 39:51 |

T.J. Edwards

Josh Sweat

0.0



WEEK 5

60,018 ■ TIAA Bank Field ■ Oct 9, 2022



| Houston Texans | 0 | 6 | 0 | 7 | _ | 13 |
|----------------------|---|---|---|---|---|----|
| Jacksonville Jaguars | 3 | 3 | 0 | 0 | _ | 6 |

| | SCORING DRIVES | | | | | | |
|---------|----------------|-------|---|-----|-----|--|--|
| TEAM | QTR | TIME | SCORING PLAY | HOU | JAX | | |
| Jaguars | 1 | 01:22 | R.Patterson 26 yd. Field Goal (11-60, 4:03) | 0 | 3 | | |
| Texans | 2 | 12:24 | K.Fairbairn 50 yd. Field Goal (8-44, 3:58) | 3 | 3 | | |
| Texans | 2 | 03:23 | K.Fairbairn 51 yd. Field Goal (8-30, 4:44) | 6 | 3 | | |
| Jaguars | 2 | 00:06 | R.Patterson 45 yd. Field Goal (9-51, 3:17) | 6 | 6 | | |
| Texans | 4 | 03:11 | D.Pierce 1 yd. run (K.Fairbairn kick) (12-74, 6:48) | 13 | 6 | | |

| JACKOUNVILLE JACUAKO | | | | | | | | |
|----------------------|-----|-----|-----|-------|-----|----|-----|------|
| PASSING | ATT | CP | YDS | SK/YD | TD | LG | INT | RTG |
| Trevor Lawrence | 47 | 25 | 286 | 0/0 | 0 | 37 | 2 | 54.0 |
| TOTAL | 47 | 25 | 286 | 0/0 | 0 | 37 | 2 | 54.0 |
| | | | | | | | | |
| RUSHING | | ATT | YD | S | AVG | | LG | TD |
| Travis Etienne Jr. | | 10 | 7 | 71 | 7.1 | | 30 | 0 |
| | | | | _ | | | | _ |

| RUSHING | ATT | YDS | AVG | LG | TD |
|--------------------|-----|-----|-----|----|----|
| Travis Etienne Jr. | 10 | 71 | 7.1 | 30 | 0 |
| Trevor Lawrence | 4 | 29 | 7.3 | 12 | 0 |
| James Robinson | 10 | 27 | 2.7 | 9 | 0 |
| JaMycal Hasty | 1 | 6 | 6.0 | 6 | 0 |
| Jamal Agnew | 1 | 3 | 3.0 | 3 | 0 |
| TOTAL | 26 | 136 | 5.2 | 30 | 0 |
| | | | | | |

| RECEIVING | NO | YDS | AVG | LG | TD |
|--------------------|----|-----|------|----|----|
| Marvin Jones Jr. | 7 | 104 | 14.9 | 37 | 0 |
| Evan Engram | 6 | 69 | 11.5 | 28 | 0 |
| Travis Etienne Jr. | 3 | 43 | 14.3 | 20 | 0 |
| Zay Jones | 3 | 12 | 4.0 | 7 | 0 |
| Chris Manhertz | 2 | 15 | 7.5 | 12 | 0 |
| James Robinson | 2 | 12 | 6.0 | 10 | 0 |
| Dan Arnold | 1 | 20 | 20.0 | 20 | 0 |
| Christian Kirk | 1 | 11 | 11.0 | 6 | 0 |
| TOTAL | 25 | 286 | 11.4 | 37 | 0 |

| TOP DEFENSE | TOT | S0L0 | AST | SCK | YDS | INT |
|------------------|-----|------|-----|-----|-----|-----|
| Rayshawn Jenkins | 12 | 7 | 5 | 0.0 | 0.0 | 0 |
| Devin Lloyd | 11 | 6 | 5 | 0.0 | 0.0 | 0 |
| Foyesade Oluokun | 8 | 6 | 2 | 1.0 | 8.0 | 0 |

| FIELD GOALS | FGM/FGA | PERCENT | RESULTS |
|-----------------|---------|---------|----------|
| Riley Patterson | 2-2 | 100.0 | 26G, 45G |
| TOTAL | 2-2 | 100.0 | |

| HOUSTON TEXANS | | | | | | | | |
|----------------|-----|----|-----|-------|----|----|-----|------|
| PASSING | ATT | СР | YDS | SK/YD | TD | LG | INT | RTG |
| Davis Mills | 24 | 16 | 140 | 1/8 | 0 | 23 | 0 | 81.9 |
| TOTAL | 24 | 16 | 140 | 1/8 | 0 | 23 | 0 | 81.9 |

| RUSHING | ATT | YDS | AVG | LG | TD |
|---------------|-----|-----|-----|----|----|
| Dameon Pierce | 26 | 99 | 3.8 | 20 | 1 |
| Rex Burkhead | 3 | 15 | 5.0 | 9 | 0 |
| Davis Mills | 2 | 2 | 1.0 | 3 | 0 |
| TOTAL | 31 | 116 | 3.7 | 20 | 1 |

| RECEIVING | NO | YDS | AVG | LG | TD |
|---------------|----|-----|------|----|----|
| Nico Collins | 4 | 65 | 16.3 | 23 | 0 |
| Brandin Cooks | 4 | 20 | 5.0 | 7 | 0 |
| Dameon Pierce | 3 | 14 | 4.7 | 11 | 0 |
| Jordan Akins | 2 | 22 | 11.0 | 11 | 0 |
| Rex Burkhead | 2 | 13 | 6.5 | 9 | 0 |
| Mason Schreck | 1 | 6 | 6.0 | 6 | 0 |
| TOTAL | 16 | 140 | 8.8 | 23 | 0 |

| TOP DEFENSE | TOT | SOLO | AST | SCK | YDS | INT |
|-------------------|-----|------|-----|-----|-----|-----|
| Jalen Pitre | 8 | 6 | 2 | 0.0 | 0.0 | 0 |
| Christian Kirksey | 8 | 5 | 3 | 0.0 | 0.0 | 0 |
| Derek Stingley Ir | 7 | 6 | 1 | 0.0 | 0.0 | 1 |

| FIELD GOALS | FGM/FGA | PERCENT | RESULTS |
|------------------|---------|---------|----------|
| Ka'imi Fairbairn | 2-2 | 100.0 | 50G, 51G |
| TOTAL | 2-2 | 100.0 | |

| Team Statistics | Texans | Jaguars |
|------------------------------|----------|----------|
| First Downs | 15 | 22 |
| 3rd-Down Eff. (Made/Att/Pct) | 5/13/38% | 6/14/43% |
| 4th-Down Eff. (Made/Att/Pct) | 0/0/0% | 0/3/0% |
| Total Net Yards | 248 | 422 |
| Total Plays | 56 | 73 |
| Yards Per Play | 4.4 | 5.8 |
| Rushes/Net Yards | 31/116 | 26/136 |
| Net Passing | 132 | 286 |
| Pass Attempts/Completions | 24/16 | 47/25 |
| Had Intercepted | 0 | 2 |
| Sacked/Yards Lost | 1/8 | 0/0 |
| Punts/Average | 6/48.8 | 3/53.0 |
| Penalties/Yards | 4/25 | 6/48 |
| Fumbles/Lost | 0/0 | 0/0 |
| Possession Time | 31:47 | 28:13 |



WEEK 6

65,749 ■ Lucas Oil Stadium ■ Oct 16, 2022



| Jacksonville Jaguars 7 | 7 | 7 | 6 | _ | 27 |
|------------------------|----|---|----|---|----|
| Indianapolis Colts 0 | 13 | 6 | 15 | _ | 34 |

| | | | SCORING DRIVES | | |
|---------|-----|-------|--|-----|-----|
| TEAM | QTR | TIME | SCORING PLAY | JAX | IND |
| Jaguars | 1 | 03:48 | T.Lawrence 1 yd. run (R.Patterson kick) (6-56, 3:30) | 7 | 0 |
| Colts | 2 | 13:56 | C.McLaughlin 28 yd. Field Goal (13-67, 4:52) | 7 | 3 |
| Jaguars | 2 | 11:27 | J.Hasty 61 yd. run (R.Patterson kick) (4-75, 2:29) | 14 | 3 |
| Colts | 2 | 02:06 | P.Campbell 4 yd. pass from M.Ryan (C.McLaughlin kick) (8-54, 4:28) | 14 | 10 |
| Colts | 2 | 00:21 | C.McLaughlin 42 yd. Field Goal (9-37, 1:10) | 14 | 13 |
| Jaguars | 3 | 10:55 | T.Lawrence 2 yd. run (R.Patterson kick) (7-75, 4:05) | 21 | 13 |
| Colts | 3 | 05:44 | D.Jackson 3 yd. run (pass failed) (10-75, 5:11) | 21 | 19 |
| Colts | 4 | 12:47 | J.Woods 10 yd. pass from M.Ryan (C.McLaughlin kick) (9-66, 3:22) | 21 | 26 |
| Jaguars | 4 | 02:44 | C.Kirk 4 yd. pass from T.Lawrence (pass failed) (18-84,10:03) | 27 | 26 |
| Colts | 4 | 00:17 | A.Pierce 32 yd. pass from M.Ryan (P.Lindsay run) (11-66, 2:27) | 27 | 34 |
| | | | | | |

| Jaguars | 4 | | | | | | e (pass fail | |
|--------------------|---|-------|---------|-------------|----------|----------|--------------|-------------|
| Colts | 4 | 00:17 | A.Piero | ce 32 yd. p | ass fron | n M.Ryar | n (P.Lindsa | y run) (11- |
| | | JACKS | DNVILL | LE JAGUA | RS | | | |
| PASSING | | ATT | СР | YDS | SK/YD | TD | LG INT | RTG |
| Trevor Lawrence | | 22 | 20 | 165 | 4/29 | 1 | 22 0 | 113.1 |
| TOTAL | | 22 | 20 | 165 | 4/29 | 1 | 22 0 | 113.1 |
| RUSHING | | | ATT | YDS | | AVG | LG | TD |
| Travis Etienne Jr. | | | 10 | 86 | | 8.6 | 48 | 0 |
| JaMycal Hasty | | | 3 | 57 | | 19.0 | 61t | 1 |
| James Robinson | | | 12 | 54 | | 4.5 | 14 | 0 |
| Trevor Lawrence | | | 6 | 23 | | 3.8 | 13 | 2 |
| Jamal Agnew | | | 1 | 19 | | 19.0 | 19 | 0 |
| Christian Kirk | | | 1 | 4 | | 4.0 | 4 | 0 |
| TOTAL | | | 33 | 243 | | 7.4 | 61T | 3 |
| RECEIVING | | | NO | YDS | | AVG | LG | TD |
| Zay Jones | | | 5 | 42 | | 8.4 | 18 | 0 |
| Evan Engram | | | 5 | 40 | | 8.0 | 16 | 0 |
| Christian Kirk | | | 4 | 24 | | 6.0 | 12 | 1 |
| Travis Etienne Jr. | | | 2 | 22 | | 11.0 | 22 | 0 |
| Tim Jones | | | 1 | 20 | | 20.0 | 20 | 0 |
| Luke Farrell | | | 1 | 11 | | 11.0 | 11 | 0 |
| Jamal Agnew | | | 1 | 5 | | 5.0 | 5 | 0 |
| James Robinson | | | 1 | 1 | | 1.0 | 1 | 0 |
| TOTAL | | | 20 | 165 | | 8.3 | 22 | 1 |
| TOP DEFENSE | | TC | T | S0L0 | AST | SCK | YDS | INT |
| Foyesade Oluokur | n | 1 | 2 | 6 | 6 | 0.0 | 0.0 | 0 |
| Shaquill Griffin | | | 9 | 7 | 2 | 0.0 | 0.0 | 0 |
| Andre Cisco | | | 9 | 6 | 3 | 0.0 | 0.0 | 0 |

| INDIANAPOLIS COLTS | | | | | | | | |
|--------------------|-----|-----|-----|-------|------|-----|-----|-------|
| PASSING | ATT | СР | YDS | SK/YD | TD | LG | INT | RTG |
| Matt Ryan | 58 | 42 | 389 | 0/0 | 3 | 32t | 0 | 107.6 |
| TOTAL | 58 | 42 | 389 | 0/0 | 3 | 32T | 0 | 107.6 |
| RUSHING | | ATT | Υ | DS | AVG | | LG | TD |
| Deon Jackson | | 12 | | 42 | 3.5 | | 11 | 1 |
| Phillip Lindsay | | 3 | | 7 | 2.3 | | 3 | 0 |
| Matt Ryan | | 1 | | -4 | -4.0 | | -4 | 0 |
| TOTAL | | 16 | | 45 | 2.8 | | 11 | 1 |

| RECEIVING | NO | YDS | AVG | LG | TD |
|---------------------|----|-----|------|-----|----|
| Michael Pittman Jr. | 13 | 134 | 10.3 | 20 | 0 |
| Deon Jackson | 10 | 79 | 7.9 | 22 | 0 |
| Parris Campbell | 7 | 57 | 8.1 | 15 | 1 |
| Kylen Granson | 4 | 38 | 9.5 | 17 | 0 |
| Alec Pierce | 3 | 49 | 16.3 | 32t | 1 |
| Phillip Lindsay | 3 | 5 | 1.7 | 5 | 0 |
| Jelani Woods | 2 | 27 | 13.5 | 17 | 1 |
| TOTAL | 42 | 389 | 9.3 | 32T | 3 |

| TOP DEFENSE | TOT | SOLO | AST | SCK | YDS | INT |
|------------------|-----|------|-----|-----|-----|-----|
| Bobby Okereke | 13 | 8 | 5 | 0.0 | 0.0 | 0 |
| Zaire Franklin | 11 | 7 | 4 | 0.0 | 0.0 | 0 |
| Rodney Thomas II | 7 | 4 | 3 | nη | nη | Π |

| FIELD GOALS | FGM/FGA | PERCENT | RESULTS |
|------------------|---------|---------|----------|
| Chase McLaughlin | 2-2 | 100.0 | 28G, 42G |
| TOTAL | 2-2 | 100.0 | |

| Team Statistics | Jaguars | Colts |
|------------------------------|----------|-----------|
| First Downs | 25 | 29 |
| 3rd-Down Eff. (Made/Att/Pct) | 5/10/50% | 10/15/67% |
| 4th-Down Eff. (Made/Att/Pct) | 1/2/50% | 0/0/0% |
| Total Net Yards | 379 | 434 |
| Total Plays | 59 | 74 |
| Yards Per Play | 6.4 | 5.9 |
| Rushes/Net Yards | 33/243 | 16/45 |
| Net Passing | 136 | 389 |
| Pass Attempts/Completions | 22/20 | 58/42 |
| Had Intercepted | 0 | 0 |
| Sacked/Yards Lost | 4/29 | 0/0 |
| Punts/Average | 3/50.3 | 3/36.7 |
| Penalties/Yards | 4/44 | 7/52 |
| Fumbles/Lost | 2/1 | 2/0 |
| Possession Time | 31:11 | 28:49 |

RESULTS

FIELD GOALS



WEEK 7

65,664 ■ TIAA Bank Field ■ Oct 23, 2022

| New York Giants | 7 | 6 | 0 | 10 — | 23 |
|----------------------|---|---|---|------|----|
| Jacksonville Jaguars | 8 | 3 | 6 | n – | 17 |

| | SCORING DRIVES | | | | | | | |
|---------|----------------|-------|---|-----|-----|--|--|--|
| TEAM | QTR | TIME | SCORING PLAY | NYG | JAX | | | |
| Giants | 1 | 10:21 | D.Slayton 32 yd. pass from D.Jones (G.Gano kick) (9-75, 4:39) | 7 | 0 | | | |
| Jaguars | 1 | 06:55 | T.Etienne 7 yd. run (T.Etienne run) (6-70, 3:23) | 7 | 6 | | | |
| Jaguars | 2 | 13:23 | R.Patterson 27 yd. Field Goal (12-70, 5:44) | 7 | 11 | | | |
| Giants | 2 | 07:27 | G.Gano 33 yd. Field Goal (10-60, 5:56) | 10 | 11 | | | |
| Giants | 2 | 00:28 | G.Gano 33 yd. Field Goal (12-65, 2:58) | 13 | 11 | | | |
| Jaquars | 3 | 11:45 | T.Lawrence 1 yd. run (kick blocked) (7-73, 3:15) | 13 | 17 | | | |
| Giants | 4 | 05:31 | D.Jones 1 yd. run (G.Gano kick) (10-79, 5:54) | 20 | 17 | | | |
| Giants | 4 | 01:04 | G.Gano 34 yd. Field Goal (9-61, 3:25) | 23 | 17 | | | |

| JACKSONVILLE JAGUARS | | | | | | | | | |
|----------------------|-----|----|-----|-------|----|----|-----|------|--|
| PASSING | ATT | СР | YDS | SK/YD | TD | LG | INT | RTG | |
| Trevor Lawrence | 43 | 22 | 310 | 0/0 | 0 | 34 | 0 | 74.8 | |
| Christian Kirk | 1 | 0 | 0 | 0/0 | 0 | 0 | 0 | 39.6 | |
| TOTAL | 44 | 22 | 310 | 0/0 | 0 | 34 | 0 | 73.1 | |

| RUSHING | ATT | YDS | AVG | LG | TD |
|--------------------|-----|-----|------|----|----|
| Travis Etienne Jr. | 14 | 114 | 8.1 | 49 | 1 |
| Zay Jones | 1 | 14 | 14.0 | 14 | 0 |
| JaMycal Hasty | 1 | 6 | 6.0 | 6 | 0 |
| Christian Kirk | 1 | 5 | 5.0 | 5 | 0 |
| Trevor Lawrence | 4 | 3 | 8.0 | 1t | 1 |
| TOTAL | 21 | 142 | 6.8 | 49 | 2 |

| RECEIVING | NO | YDS | AVG | LG | TD |
|--------------------|----|-----|------|----|----|
| Christian Kirk | 7 | 96 | 13.7 | 34 | 0 |
| Evan Engram | 4 | 67 | 16.8 | 28 | 0 |
| Marvin Jones Jr. | 4 | 57 | 14.3 | 28 | 0 |
| Zay Jones | 4 | 54 | 13.5 | 20 | 0 |
| Dan Arnold | 1 | 24 | 24.0 | 24 | 0 |
| Tim Jones | 1 | 7 | 7.0 | 7 | 0 |
| Travis Etienne Jr. | 1 | 5 | 5.0 | 5 | 0 |
| TOTAL | 22 | 310 | 14.1 | 34 | 0 |

| TOP DEFENSE | TOT | S0L0 | AST | SCK | YDS | INT |
|------------------|-----|------|-----|-----|-----|-----|
| Foyesade Oluokun | 12 | 6 | 6 | 0.0 | 0.0 | 0 |
| Andre Cisco | 8 | 7 | 1 | 0.0 | 0.0 | 0 |
| Darious Williams | 8 | 5 | 3 | 0.0 | 0.0 | 0 |

| FIELD GOALS | FGM/FGA | PERCENT | RESULTS |
|-----------------|---------|---------|---------|
| Riley Patterson | 1-1 | 100.0 | 27G |
| TOTAL | 1-1 | 100.0 | |

| NEW YORK GIANTS | | | | | | | | |
|-----------------|-----|----|-----|-------|----|-----|-----|------|
| PASSING | ATT | СР | YDS | SK/YD | TD | LG | INT | RTG |
| Daniel Jones | 30 | 19 | 202 | 1/2 | 1 | 32t | 0 | 94.0 |
| TOTAL | 30 | 19 | 202 | 1/2 | 1 | 32T | 0 | 94.0 |

| RUSHING | ATT | YDS | AVG | LG | TD |
|----------------|-----|-----|-----|----|----|
| Saquon Barkley | 24 | 110 | 4.6 | 20 | 0 |
| Daniel Jones | 11 | 107 | 9.7 | 24 | 1 |
| Matt Breida | 4 | 19 | 4.8 | 6 | 0 |
| TOTAL | 39 | 236 | 6.1 | 24 | 1 |

| RECEIVING | NO | YDS | AVG | LG | TD |
|-------------------|----|-----|------|-----|----|
| Wan'Dale Robinson | 6 | 50 | 8.3 | 17 | 0 |
| Saquon Barkley | 4 | 25 | 6.3 | 9 | 0 |
| Darius Slayton | 3 | 58 | 19.3 | 32t | 1 |
| Chris Myarick | 2 | 21 | 10.5 | 11 | 0 |
| David Sills V | 1 | 19 | 19.0 | 19 | 0 |
| Matt Breida | 1 | 14 | 14.0 | 14 | 0 |
| Daniel Bellinger | 1 | 13 | 13.0 | 13 | 0 |
| Richie James | 1 | 2 | 2.0 | 2 | 0 |
| TOTAL | 19 | 202 | 10.6 | 32T | 1 |

| TOP DEFENSE | TOT | SOLO | AST | SCK | YDS | INT |
|-----------------|-----|------|-----|-----|-----|-----|
| Julian Love | 9 | 5 | 4 | 0.0 | 0.0 | 0 |
| Adoree' Jackson | 7 | 6 | 1 | 0.0 | 0.0 | 0 |
| Fabian Moreau | 7 | 5 | 2 | 0.0 | 0.0 | 0 |

| FIELD GOALS | FGM/FGA | PERCENT | RESULTS |
|-------------|---------|---------|---------------|
| Graham Gano | 3-3 | 100.0 | 33G, 33G, 34G |
| TOTAL | 3-3 | 100.0 | |

| Team Statistics | Giants | Jaguars |
|------------------------------|----------|----------------|
| First Downs | 27 | 27 |
| 3rd-Down Eff. (Made/Att/Pct) | 6/12/50% | 6/13/46% |
| 4th-Down Eff. (Made/Att/Pct) | 0/1/0% | 2/4/50% |
| Total Net Yards | 436 | 452 |
| Total Plays | 70 | 65 |
| Yards Per Play | 6.2 | 7.0 |
| Rushes/Net Yards | 39/236 | 21/142 |
| Net Passing | 200 | 310 |
| Pass Attempts/Completions | 30/19 | 44/22 |
| Had Intercepted | 0 | 0 |
| Sacked/Yards Lost | 1/2 | 0/0 |
| Punts/Average | 2/40.0 | 2/53.0 |
| Penalties/Yards | 8/67 | 13/81 |
| Fumbles/Lost | 0/0 | 1/1 |
| Possession Time | 34:10 | 25:50 |



WEEK 8

86,215 ■ Wembley Stadium ■ Oct 30, 2022



| Denver Broncos | 0 | 7 | 7 | 7 | - | 21 |
|----------------------|---|---|---|---|---|-----------|
| Jacksonville Jaguars | 7 | 3 | 0 | 7 | - | 17 |

| | SCORING DRIVES | | | | | | | |
|---------|--------------------------------------|-------|--|--|-----|-----|--|--|
| TEAM | QTR | TIME | SCORING PLAY | | DEN | JAX | | |
| Jaguars | 1 | 07:40 | E.Engram 22 yd. pass from T.Lawrence (R.Patterson kick) (5-37, 2:56) | | 0 | 7 | | |
| Jaguars | 2 | 08:43 | R.Patterson 37 yd. Field Goal (6-54, 2:09) | | 0 | 10 | | |
| Broncos | 2 | 02:44 | J.Jeudy 6 yd. pass from R.Wilson (B.McManus kick) (11-75, 5:59) | | 7 | 10 | | |
| Broncos | 3 | 05:07 | M.Gordon 1 yd. run (B.McManus kick) (9-98, 4:22) | | 14 | 10 | | |
| Jaguars | 4 | 03:54 | T.Etienne 1 yd. run (R.Patterson kick) (6-47, 3:12) | | 14 | 17 | | |
| Broncos | 4 | 01:43 | L.Murray 2 yd. run (B.McManus kick) (7-80, 2:11) | | 21 | 17 | | |
| | IAPVSONVILLE IAPIIADS RENVED DONNERS | | | | | | | |

| Di Oricos | Ü | 00.07 | | i doii i yd | | | | | | | |
|--------------------|---|--------|--|-------------|----------|---------|------------|-------|-------|--|--|
| Jaguars | 4 | 03:54 | Tization i yarran (tar attorbot tallo) | | | | | | | | |
| Broncos | 4 | 01:43 | L.Mui | rray 2 yd. | run (B.N | 1cManus | s kick) (7 | 7-80, | 2:11) | | |
| | | JACKSO | INVILL | E JAGUA | RS | | | | | | |
| PASSING | | ATT | СР | YDS | SK/YD | TD | LG | INT | RTG | | |
| Trevor Lawrence | | 31 | 18 | 133 | 2/19 | 1 | 25 | 2 | 52.2 | | |
| TOTAL | | 31 | 18 | 133 | 2/19 | 1 | 25 | 2 | 52.2 | | |
| RUSHING | | | ATT | YDS | 5 | AVG | LO | ; | TD | | |
| Travis Etienne Jr. | | | 24 | 156 | 5 | 6.5 | 49 | 7 | 1 | | |
| Trevor Lawrence | | | 3 | 15 | 5 | 5.0 | ç | 7 | 0 | | |
| JaMycal Hasty | | | 4 | 13 | 3 | 3.3 | 12 | 2 | 0 | | |
| Zay Jones | | | 1 | 7 | 7 | 7.0 | 7 | 7 | 0 | | |
| TOTAL | | | 32 | 191 | I | 6.0 | 49 | 7 | 1 | | |
| RECEIVING | | | NO | YDS | | AVG | LO | ; | TD | | |
| Evan Engram | | | 4 | 55 | | 13.8 | 22 | t | 1 | | |
| Christian Kirk | | | 3 | 40 | | 13.3 | 25 | 5 | 0 | | |
| Zay Jones | | | 3 | 28 | | 9.3 | 17 | 7 | 0 | | |
| Travis Etienne Jr. | | | 3 | 6 | | 2.0 | 6 | 5 | 0 | | |
| JaMycal Hasty | | | 3 | -3 | | -1.0 | 3 | 3 | 0 | | |
| Dan Arnold | | | 1 | 8 | | 8.0 | 8 | 3 | 0 | | |
| Chris Manhertz | | | 1 | -1 | | -1.0 | -1 | | 0 | | |
| TOTAL | | | 18 | 133 | | 7.4 | 25 | 5 | 1 | | |
| TOP DEFENSE | | TO | T | S0L0 | AST | SCK | Y | DS | INT | | |
| Foyesade Oluokun | | | 9 | 8 | 1 | 0.0 |) (| 0.0 | 0 | | |
| Rayshawn Jenkins | | | 7 | 5 | 2 | 0.0 |) (| 0.0 | 0 | | |
| Tre Herndon | | | 5 | 5 | 0 | 0.0 |) (| 0.0 | 0 | | |
| | | | | | | | | | | | |

| _u, 0000 | • | | | | | • |
|--------------------|-----|-------|-----|-------|-----|-------|
| Travis Etienne Jr. | 3 | 6 | | 2.0 | 6 | 0 |
| JaMycal Hasty | 3 | -3 | - | 1.0 | 3 | 0 |
| Dan Arnold | 1 | 8 | | 8.0 | 8 | 0 |
| Chris Manhertz | 1 | -1 | - | 1.0 | -1 | 0 |
| TOTAL | 18 | 133 | 7.4 | | 25 | 1 |
| TOP DEFENSE | ТОТ | S0L0 | AST | SCK | YDS | INT |
| Foyesade Oluokun | 9 | 8 | 1 | 0.0 | 0.0 | 0 |
| Rayshawn Jenkins | 7 | 5 | 2 | 0.0 | 0.0 | 0 |
| Tre Herndon | 5 | 5 | 0 | 0.0 | 0.0 | 0 |
| FIELD GOALS | FGN | 1/FGA | PER | CENT | RE | SULTS |
| Riley Patterson | | 1-1 | | 100.0 | | 37G |
| TOTAL | | 1-1 | | 100.0 | | |

| | | | | | | 2 | | 17 |
|---------------------|-----|-------|--------|-------|------|-----|-----|------|
| | DEN | VER B | RONCOS | | | | | |
| PASSING | ATT | СР | YDS | SK/YD | TD | LG | INT | RTG |
| Russell Wilson | 30 | 18 | 252 | 3/22 | 1 | 47 | 1 | 84.3 |
| TOTAL | 30 | 18 | 252 | 3/22 | 1 | 47 | 1 | 84.3 |
| RUSHING | | ATT | YD: | 3 | AVG | LO | ; | TD |
| Latavius Murray | | 14 | 46 | 5 | 3.3 | 9 | 7 | 1 |
| Melvin Gordon III | | 9 | 29 | 9 | 3.2 | 9 | 7 | 1 |
| Russell Wilson | | 4 | 13 | 7 | 4.3 | 10 |) | 0 |
| KJ Hamler | | 1 | (| 9 | 9.0 | ç | 7 | 0 |
| TOTAL | | 28 | 10 | I | 3.6 | 10 |) | 2 |
| RECEIVING | | NO | YDS | | AVG | LG | ; | TD |
| Jerry Jeudy | | 6 | 63 | | 10.5 | 25 | 5 | 1 |
| Greg Dulcich | | 4 | 87 | | 21.8 | 38 | 3 | 0 |
| Melvin Gordon III | | 3 | 23 | | 7.7 | 12 | 2 | 0 |
| KJ Hamler | | 2 | 52 | | 26.0 | 47 | 7 | 0 |
| Latavius Murray | | 1 | 13 | | 13.0 | 13 | 3 | 0 |
| Courtland Sutton | | 1 | 13 | | 13.0 | 13 | 3 | 0 |
| Montrell Washington | | 1 | 1 | | 1.0 | 1 | | 0 |
| TOTAL | | 18 | 252 | | 14.0 | 47 | 7 | 1 |
| TOP DEFENSE | TO | T | S0L0 | AST | SCI | Υ Y | DS | INT |
| Josey Jewell | | 9 | 7 | 2 | 0.0 | 0 (| 0.0 | 0 |
| Kareem Jackson | | 8 | 6 | 2 | 0.0 | 0 (| 0.0 | 0 |
| Dre'Mont Jones | ' | 7 | 5 | 2 | 1.0 | 0 (| 5.0 | 0 |

| Team Statistics | Broncos | Jaguars |
|------------------------------|----------|----------|
| First Downs | 18 | 24 |
| 3rd-Down Eff. (Made/Att/Pct) | 2/11/18% | 4/11/36% |
| 4th-Down Eff. (Made/Att/Pct) | 2/3/67% | 0/0/0% |
| Total Net Yards | 331 | 305 |
| Total Plays | 61 | 65 |
| Yards Per Play | 5.4 | 4.7 |
| Rushes/Net Yards | 28/101 | 32/191 |
| Net Passing | 230 | 114 |
| Pass Attempts/Completions | 30/18 | 31/18 |
| Had Intercepted | 1 | 2 |
| Sacked/Yards Lost | 3/22 | 2/19 |
| Punts/Average | 6/51.0 | 6/47.8 |
| Penalties/Yards | 12/80 | 5/54 |
| Fumbles/Lost | 0/0 | 1/0 |
| Possession Time | 25:56 | 34:04 |



WEEK 9





| Las Vegas Raiders | 7 | 13 | 0 | 0 | _ | 20 |
|----------------------|---|----|---|----|---|----|
| Jacksonville Jaguars | 0 | 10 | 7 | 10 | _ | 27 |

| | SCORING DRIVES | | | | | | | |
|---------|----------------|-------|---|----|-----|--|--|--|
| TEAM | QTR | TIME | SCORING PLAY | LV | JAX | | | |
| Raiders | 1 | 04:45 | D.Adams 25 yd. pass from D.Carr (D.Carlson kick) (10-71, 5:28) | 7 | 0 | | | |
| Raiders | 2 | 14:08 | D.Carlson 38 yd. Field Goal (8-36, 3:56) | 10 | 0 | | | |
| Raiders | 2 | 10:51 | D.Adams 38 yd. pass from D.Carr (D.Carlson kick) (3-69, 1:42) | 17 | 0 | | | |
| Jaguars | 2 | 04:50 | T.Etienne 1 yd. run (R.Patterson kick) (10-75, 6:01) | 17 | 7 | | | |
| Raiders | 2 | 00:45 | D.Carlson 38 yd. Field Goal (10-55, 4:05) | 20 | 7 | | | |
| Jaguars | 2 | 00:00 | R.Patterson 44 yd. Field Goal (8-49, 0:45) | 20 | 10 | | | |
| Jaguars | 3 | 10:15 | C.Kirk 7 yd. pass from T.Lawrence (R.Patterson kick) (9-45, 4:45) | 20 | 17 | | | |
| Jaguars | 4 | 14:56 | T.Etienne 5 yd. run (R.Patterson kick) (12-82, 7:06) | 20 | 24 | | | |
| Jaguars | 4 | 01:03 | R.Patterson 48 yd. Field Goal (4-9, 1:22) | 20 | 27 | | | |

| JACKSONVILLE JAGUARS | | | | | | | | | |
|----------------------|-----|----|-----|-------|----|----|-----|-------|--|
| PASSING | ATT | СР | YDS | SK/YD | TD | LG | INT | RTG | |
| Trevor Lawrence | 31 | 25 | 235 | 0/0 | 1 | 23 | 0 | 109.0 | |
| TOTAL | 31 | 25 | 235 | 0/0 | 1 | 23 | 0 | 109.0 | |
| | | | | | | | | | |

| RUSHING | ATT | YDS | AVG | LG | TD |
|--------------------|-----|-----|-----|----|----|
| Travis Etienne Jr. | 28 | 109 | 3.9 | 18 | 2 |
| Trevor Lawrence | 6 | 53 | 8.8 | 24 | 0 |
| JaMycal Hasty | 3 | 6 | 2.0 | 4 | 0 |
| TOTAL | 37 | 168 | 4.5 | 24 | 2 |

| RECEIVING | NO | YDS | AVG | LG | TD |
|--------------------|----|-----|------|----|----|
| Christian Kirk | 8 | 76 | 9.5 | 23 | 1 |
| Marvin Jones Jr. | 5 | 48 | 9.6 | 15 | 0 |
| Zay Jones | 5 | 40 | 8.0 | 22 | 0 |
| Travis Etienne Jr. | 2 | 17 | 8.5 | 9 | 0 |
| Dan Arnold | 1 | 19 | 19.0 | 19 | 0 |
| Luke Farrell | 1 | 15 | 15.0 | 15 | 0 |
| Evan Engram | 1 | 8 | 8.0 | 8 | 0 |
| Chris Manhertz | 1 | 7 | 7.0 | 7 | 0 |
| JaMycal Hasty | 1 | 5 | 5.0 | 5 | 0 |
| TOTAL | 25 | 235 | 9.4 | 23 | 1 |

| TOP DEFENSE | ТОТ | S0L0 | AST | SCK | YDS | INT |
|------------------|-----|------|-----|-----|-----|-----|
| Foyesade Oluokun | 9 | 7 | 2 | 0.0 | 0.0 | 0 |
| Andre Cisco | 6 | 2 | 4 | 0.0 | 0.0 | 0 |
| Rayshawn Jenkins | 5 | 2 | 3 | 0.0 | 0.0 | 0 |

| FIELD GOALS | FGM/FGA | PERCENT | RESULTS |
|-----------------|---------|---------|----------------|
| Riley Patterson | 2-3 | 66.7 | 44G, 41RU, 48G |
| TOTAL | 2.2 | 44.0 | |

| LAS VEGAS RAIDERS | | | | | | | | | | |
|-------------------|-----|----|-----|-------|----|-----|-----|------|--|--|
| PASSING | ATT | СР | YDS | SK/YD | TD | LG | INT | RTG | | |
| Derek Carr | 36 | 21 | 259 | 2/11 | 2 | 38t | 0 | 99.2 | | |
| TOTAL | 36 | 21 | 259 | 2/11 | 2 | 38T | 0 | 99.2 | | |

| RUSHING | ATT | YDS | AVG | LG | TD |
|----------------|-----|-----|------|----|----|
| Josh Jacobs | 17 | 67 | 3.9 | 15 | 0 |
| Brandon Bolden | 1 | 5 | 5.0 | 5 | 0 |
| Foster Moreau | 0 | 2 | 0 | 2 | 0 |
| Zamir White | 1 | -1 | -1.0 | -1 | 0 |
| TOTAL | 19 | 73 | 3.8 | 15 | 0 |

| RECEIVING | NO | YDS | AVG | LG | TD |
|----------------|----|-----|------|-----|----|
| Davante Adams | 10 | 146 | 14.6 | 38t | 2 |
| Hunter Renfrow | 3 | 26 | 8.7 | 14 | 0 |
| Josh Jacobs | 3 | 20 | 6.7 | 13 | 0 |
| Foster Moreau | 2 | 42 | 21.0 | 30 | 0 |
| Mack Hollins | 2 | 17 | 8.5 | 13 | 0 |
| Ameer Abdullah | 1 | 8 | 8.0 | 8 | 0 |
| TOTAL | 21 | 259 | 12.3 | 38T | 2 |

| TOP DEFENSE | TOT | SOLO | AST | SCK | YDS | INT |
|-----------------|-----|------|-----|-----|-----|-----|
| Blake Martinez | 11 | 8 | 3 | 0.0 | 0.0 | 0 |
| Denzel Perryman | 10 | 6 | 4 | 0.0 | 0.0 | 0 |
| Duron Harmon | 8 | 5 | 3 | 0.0 | 0.0 | 0 |

| FIELD GOALS | FGM/FGA | PERCENT | RESULTS |
|----------------|---------|---------|----------|
| Daniel Carlson | 2-2 | 100.0 | 38G, 38G |
| TOTAL | 2-2 | 100.0 | |

| Team Statistics | Raiders | Jaguars |
|------------------------------|----------|----------|
| First Downs | 16 | 22 |
| 3rd-Down Eff. (Made/Att/Pct) | 3/12/25% | 9/15/60% |
| 4th-Down Eff. (Made/Att/Pct) | 1/3/33% | 0/0/0% |
| Total Net Yards | 321 | 403 |
| Total Plays | 57 | 68 |
| Yards Per Play | 5.6 | 5.9 |
| Rushes/Net Yards | 19/73 | 37/168 |
| Net Passing | 248 | 235 |
| Pass Attempts/Completions | 36/21 | 31/25 |
| Had Intercepted | 0 | 0 |
| Sacked/Yards Lost | 2/11 | 0/0 |
| Punts/Average | 4/49.0 | 3/54.3 |
| Penalties/Yards | 5/45 | 4/30 |
| Fumbles/Lost | 1/1 | 1/1 |
| Possession Time | 27:35 | 32:25 |



WEEK 10

73,493 ■ GEHA Field at Arrowhead Stadium ■ Nov 13, 2022



 Jacksonville Jaguars
 0
 7
 3
 7
 17

 Kansas City Chiefs
 7
 13
 7
 0
 27

| | | | SCORING DRIVES | | |
|---------|-----|-------|--|-----|----|
| TEAM | QTR | TIME | SCORING PLAY | JAX | KC |
| Chiefs | 1 | 03:32 | K.Toney 6 yd. pass from P.Mahomes (H.Butker kick) (5-80, 2:38) | 0 | 7 |
| Chiefs | 2 | 09:55 | M.Valdes-Scantling 18 yd. pass from P.Mahomes (H.Butker kick) (3-59, 1:23) | 0 | 14 |
| Chiefs | 2 | 00:46 | N.Gray 13 yd. pass from P.Mahomes (kick failed, wl) (8-86, 2:35) | 0 | 20 |
| Jaguars | 2 | 00:11 | C.Kirk 3 yd. pass from T.Lawrence (R.Patterson kick) (5-61, 0:35) | 7 | 20 |
| Jaguars | 3 | 05:46 | R.Patterson 35 yd. Field Goal (17-58, 9:14) | 10 | 20 |
| Chiefs | 3 | 00:38 | T.Kelce 7 yd. pass from P.Mahomes (H.Butker kick) (10-75, 5:08) | 10 | 27 |
| Jaguars | 4 | 05:26 | C.Kirk 19 yd. pass from T.Lawrence (R.Patterson kick) (8-54, 2:29) | 17 | 27 |

| JACKSONVILLE JAGUARS | | | | | | | | | |
|----------------------|-----|-----|-----|-------|-----|----|-----|-------|--|
| PASSING | ATT | СР | YDS | SK/YD | TD | LG | INT | RTG | |
| Trevor Lawrence | 40 | 29 | 259 | 5/19 | 2 | 33 | 0 | 106.1 | |
| TOTAL | 40 | 29 | 259 | 5/19 | 2 | 33 | 0 | 106.1 | |
| | | | | | | | | | |
| DUCHING | | ATT | VI | ne | AVC | | 1.0 | TD | |

| RUSHING | ATT | YDS | AVG | LG | TD |
|--------------------|-----|-----|-----|----|----|
| Travis Etienne Jr. | 11 | 45 | 4.1 | 10 | 0 |
| Trevor Lawrence | 4 | 26 | 6.5 | 18 | 0 |
| JaMycal Hasty | 1 | 4 | 4.0 | 4 | 0 |
| TOTAL | 16 | 75 | 4.7 | 18 | 0 |

| RECEIVING | NO | YDS | AVG | LG | TD |
|--------------------|----|-----|------|----|----|
| Christian Kirk | 9 | 105 | 11.7 | 24 | 2 |
| Zay Jones | 8 | 68 | 8.5 | 14 | 0 |
| Travis Etienne Jr. | 3 | 28 | 9.3 | 24 | 0 |
| Evan Engram | 3 | 14 | 4.7 | 7 | 0 |
| Jamal Agnew | 3 | 4 | 1.3 | 6 | 0 |
| Marvin Jones Jr. | 1 | 33 | 33.0 | 33 | 0 |
| Dan Arnold | 1 | 8 | 8.0 | 8 | 0 |
| JaMycal Hasty | 1 | -1 | -1.0 | -1 | 0 |
| TOTAL | 29 | 259 | 8.9 | 33 | 2 |

| TOP DEFENSE | ТОТ | SOLO | AST | SCK | YDS | INT |
|------------------|-----|------|-----|-----|-----|-----|
| Foyesade Oluokun | 7 | 7 | 0 | 0.0 | 0.0 | 0 |
| Josh Allen | 7 | 4 | 3 | 0.0 | 0.0 | 0 |
| Rayshawn Jenkins | 5 | 4 | 1 | 0.0 | 0.0 | 0 |

| FIELD GOALS | FGM/FGA | PERCENT | RESULTS |
|-----------------|---------|---------|-----------------|
| Riley Patterson | 1-3 | 33.3 | 51WL, 41WL, 35G |
| TOTAL | 1-3 | 33.0 | |

| KANSAS CITY CHIEFS | | | | | | | | |
|--------------------|-----|----|-----|-------|----|----|-----|-------|
| PASSING | ATT | СР | YDS | SK/YD | TD | LG | INT | RTG |
| Patrick Mahomes | 35 | 26 | 331 | 0/0 | 4 | 46 | 1 | 129.6 |
| TOTAL | 35 | 26 | 331 | 0/0 | 4 | 46 | 1 | 129.6 |

| RUSHING | ATT | YDS | AVG | LG | TD |
|-----------------|-----|-----|------|----|----|
| Isiah Pacheco | 16 | 82 | 5.1 | 13 | 0 |
| Patrick Mahomes | 7 | 39 | 5.6 | 19 | 0 |
| Kadarius Toney | 2 | 33 | 16.5 | 32 | 0 |
| Jerick McKinnon | 1 | 2 | 2.0 | 2 | 0 |
| Michael Burton | 1 | -1 | -1.0 | -1 | 0 |
| TOTAL | 27 | 155 | 5.7 | 32 | 0 |

| RECEIVING | NO | YDS | AVG | LG | TD |
|--------------------------|----|-----|------|-----|----|
| Travis Kelce | 6 | 81 | 13.5 | 46 | 1 |
| Jerick McKinnon | 6 | 56 | 9.3 | 19 | 0 |
| Kadarius Toney | 4 | 57 | 14.3 | 23 | 1 |
| Marquez Valdes-Scantling | 3 | 60 | 20.0 | 36 | 1 |
| JuJu Smith-Schuster | 2 | 33 | 16.5 | 25 | 0 |
| Noah Gray | 2 | 20 | 10.0 | 13t | 1 |
| Justin Watson | 1 | 12 | 12.0 | 12 | 0 |
| Jody Fortson | 1 | 6 | 6.0 | 6 | 0 |
| Skyy Moore | 1 | 6 | 6.0 | 6 | 0 |
| TOTAL | 26 | 331 | 12.7 | 46 | 4 |

| TOP DEFENSE | TOT | S0L0 | AST | SCK | YDS | INT |
|----------------|-----|------|-----|-----|-----|-----|
| Willie Gay | 8 | 6 | 2 | 1.0 | 0.0 | 0 |
| Nick Bolton | 8 | 5 | 3 | 0.0 | 0.0 | 0 |
| Trent McDuffie | 7 | 4 | 3 | 0.0 | 0.0 | 0 |

| FIELD GOALS | FGM/FGA | PERCENT | RESULTS |
|-------------|----------------|---------|---------|
| | No Field Goals | | |

| Team Statistics | Jaguars | Chiefs |
|------------------------------|----------|----------|
| First Downs | 17 | 26 |
| 3rd-Down Eff. (Made/Att/Pct) | 4/14/29% | 7/10/70% |
| 4th-Down Eff. (Made/Att/Pct) | 2/2/100% | 1/1/100% |
| Total Net Yards | 315 | 486 |
| Total Plays | 61 | 62 |
| Yards Per Play | 5.2 | 7.8 |
| Rushes/Net Yards | 16/75 | 27/155 |
| Net Passing | 240 | 331 |
| Pass Attempts/Completions | 40/29 | 35/26 |
| Had Intercepted | 0 | 1 |
| Sacked/Yards Lost | 5/19 | 0/0 |
| Punts/Average | 6/46.8 | 2/45.5 |
| Penalties/Yards | 5/30 | 0/0 |
| Fumbles/Lost | 0/0 | 3/2 |
| Possession Time | 31:39 | 28:21 |



WEEK 12



59,560 ■ TIAA Bank Field ■ Nov 27, 2022

27

| Baltimore Ravens | 6 | 3 | 3 | 15 | _ | 27 |
|----------------------|---|----|---|----|---|----|
| Jacksonville Jaguars | 0 | 10 | 0 | 18 | _ | 28 |

| | | | SCORING DRIVES | | |
|---------|-----|-------|---|-----|-----|
| TEAM | QTR | TIME | SCORING PLAY | BAL | JAX |
| Ravens | 1 | 09:23 | J.Tucker 27 yd. Field Goal (11-65, 5:37) | 3 | 0 |
| Ravens | 1 | 02:03 | J.Tucker 29 yd. Field Goal (8-38, 3:58) | 6 | 0 |
| Jaguars | 2 | 09:57 | J.Hasty 28 yd. pass from T.Lawrence (R.Patterson kick) (4-50, 1:55) | 6 | 7 |
| Ravens | 2 | 04:51 | J.Tucker 55 yd. Field Goal (12-38, 5:06) | 9 | 7 |
| Jaguars | 2 | 00:09 | R.Patterson 22 yd. Field Goal (12-71, 4:42) | 9 | 10 |
| Ravens | 3 | 07:51 | J.Tucker 24 yd. Field Goal (10-74, 5:29) | 12 | 10 |
| Ravens | 4 | 13:07 | G.Edwards 1 yd. run (J.Tucker kick) (7-25, 2:12) | 19 | 10 |
| Jaguars | 4 | 05:55 | J.Agnew 1 yd. pass from T.Lawrence (R.Patterson kick) (14-75, 7:12) | 19 | 17 |
| Jaguars | 4 | 04:19 | R.Patterson 29 yd. Field Goal (4-5, 1:23) | 19 | 20 |
| Ravens | 4 | 02:02 | J.Oliver 12 yd. pass from L.Jackson (L.Jackson-M.Andrews pass) (6-75, 2:17) | 27 | 20 |
| Jaguars | 4 | 00:14 | M.Jones 10 yd. pass from T.Lawrence (T.Lawrence-Z.Jones pass) (10-75, 1:48) | 27 | 28 |

| JACKSONVILLE JAGUARS | | | | | | | | |
|----------------------|-----|-----|-----|-------|------|----|-----|-------|
| PASSING | ATT | СР | YDS | SK/YD | TD | LG | INT | RTG |
| Trevor Lawrence | 37 | 29 | 321 | 4/27 | 3 | 29 | 0 | 129.8 |
| TOTAL | 37 | 29 | 321 | 4/27 | 3 | 29 | 0 | 129.8 |
| RUSHING | | ATT | Υſ | os | AVG | | LG | TD |
| JaMycal Hasty | | 12 | : | 28 | 2.3 | | 13 | 0 |
| Snoop Conner | | 3 | | 11 | 3.7 | | 5 | 0 |
| Travis Etienne Jr. | | 2 | | 3 | 1.5 | | 3 | 0 |
| Trevor Lawrence | | 2 | | 1 | 0.5 | | 1 | 0 |
| Christian Kirk | | 1 | | -5 | -5.0 | | -5 | 0 |
| TOTAL | | 20 | ; | 38 | 1.9 | | 13 | 0 |
| RECEIVING | | NO | YD | S | AVG | | LG | TD |
| Zay Jones | | 11 | 14 | 5 | 13.2 | | 29 | 0 |
| JaMycal Hasty | | 5 | 6 | 7 | 13.4 | | 28t | 1 |
| Jamal Agnew | | 5 | 3 | 7 | 7.4 | | 17 | 1 |
| Christian Kirk | | 4 | 4 | 6 | 11.5 | | 17 | 0 |

| | | | • | | | • |
|------------------|-----|------|-----|-----|-----|-----|
| TOP DEFENSE | ТОТ | SOLO | AST | SCK | YDS | INT |
| Foyesade Oluokun | 18 | 13 | 5 | 0.0 | 0.0 | 0 |
| Chad Muma | 9 | 4 | 5 | 0.0 | 0.0 | 0 |
| Andre Cisco | 7 | 6 | 1 | 0.0 | 0.0 | 0 |

22

7.3

4.0

10t

| FIELD GOALS | FGM/FGA | PERCENT | RESULTS |
|-----------------|---------|---------|----------|
| Riley Patterson | 2-2 | 100.0 | 22G, 29G |
| TOTAL | 2.2 | 100.0 | |

| | | | | | | ., 20 |
|-------|--|---|---|--|--|---|
| BALTI | MORE | RAVENS | } | | | |
| ATT | CP | YDS | SK/YD | TD | LG I | NT RTG |
| 32 | 16 | 254 | 1/1 | 1 | 62 | 0 87.2 |
| 32 | 16 | 254 | 1/1 | 1 | 62 | 0 87.2 |
| | ATT | YD9 | 3 | AVG | LG | TD |
| | 14 | 89 | 7 | 6.4 | 12 | 0 |
| | 16 | 52 | 2 | 3.3 | 16 | 1 |
| | 2 | 16 | 5 | 8.0 | 9 | 0 |
| | 1 | 3 | 3 | 3.0 | 3 | 0 |
| | 2 | | | 1.0 | 6 | 0 |
| | 35 | 162 | 2 | 4.6 | 16 | 1 |
| | | VDC | | 41/0 | | T D |
| | | | | | | TD |
| | | | | | | 1 |
| | | | | | | 0 |
| | - | | | | | 0 |
| | _ | | | | | 0 |
| | | | | | | 0 |
| | • | | | | | 1 |
| | 10 | 254 | | 15.7 | 02 | |
| T01 | Γ | S0L0 | AST | SCK | YE | S INT |
| 8 | 3 | 6 | 2 | 0.0 |) 0 | .0 0 |
| 8 | 3 | 5 | 3 | 0.0 |) 0 | .0 0 |
| | 7 | 4 | 3 | 0.0 | 0 | .0 0 |
| | 32 32 70 10 10 10 10 10 10 10 10 10 10 10 10 10 | ATT CP 32 16 32 16 32 16 ATT 14 16 2 1 2 35 NO 4 4 3 2 2 1 16 | ATT CP YDS 32 16 254 32 16 254 ATT YDS 14 89 16 55 2 16 1 3 2 2 2 35 166 NO YDS 4 50 3 23 2 74 4 50 3 23 2 74 1 1 17 16 254 | 32 16 254 1/1 32 16 254 1/1 ATT YDS 14 89 16 52 2 16 1 3 2 2 2 35 162 NO YDS 4 76 4 50 3 23 2 74 2 14 1 17 16 254 TOT SOLO AST 8 6 2 8 5 3 | ATT CP YDS SK/YD TD 32 16 254 1/1 1 32 16 254 1/1 1 32 16 254 1/1 1 ATT YDS AVG 14 89 6.4 16 52 3.3 2 16 8.0 1 3 3.0 2 2 16 8.0 1 3 3.0 2 1 6 8.0 1 9 9 9 9 9 9 9 9 9 9 9 9 9 9 9 9 9 9 9 | ATT CP YDS SK/YD TD LG LG 32 16 254 1/1 1 62 32 16 254 1/1 1 62 ATT YDS AVG LG 14 89 6.4 12 16 52 3.3 16 2 16 8.0 9 1 3 3.0 3 2 2 1.0 6 35 162 4.6 16 NO YDS AVG LG 4 76 19.0 40 4 50 12.5 25 3 23 7.7 11 2 74 37.0 62 2 14 7.0 10 1 17 17.0 17 16 254 15.9 62 TOT SOLO AST |

4-5 **4-5** 80.0 **80.0**

| Team Statistics | Ravens | Jaguars |
|------------------------------|----------|----------|
| First Downs | 24 | 18 |
| 3rd-Down Eff. (Made/Att/Pct) | 8/14/57% | 4/13/31% |
| 4th-Down Eff. (Made/Att/Pct) | 0/1/0% | 2/3/67% |
| Total Net Yards | 415 | 332 |
| Total Plays | 68 | 61 |
| Yards Per Play | 6.1 | 5.4 |
| Rushes/Net Yards | 35/162 | 20/38 |
| Net Passing | 253 | 294 |
| Pass Attempts/Completions | 32/16 | 37/29 |
| Had Intercepted | 0 | 0 |
| Sacked/Yards Lost | 1/1 | 4/27 |
| Punts/Average | 1/53.0 | 3/68.7 |
| Penalties/Yards | 3/20 | 4/19 |
| Fumbles/Lost | 3/2 | 2/1 |
| Possession Time | 32:39 | 27:21 |
| | | |

FIELD GOALS
Justin Tucker
TOTAL

Marvin Jones Jr.

Evan Engram

27G, 29G, 55G, 24G, 67SH



WEEK 13

60,743 ■ Ford Field ■ Dec 4, 2022



| Jacksonville Jaguars | 3 | 3 | 8 | 0 | _ | 14 |
|----------------------|---|---|---|----|---|----|
| Detroit Lions | | 9 | 7 | 10 | _ | 40 |

| | | | SCORING DRIVES | | |
|---------|-----|-------|---|-----|-----|
| TEAM | QTR | TIME | SCORING PLAY | JAX | DET |
| Lions | 1 | 10:55 | Ja.Williams 1 yd. run (M.Badgley kick) (7-38, 3:13) | 0 | 7 |
| Jaguars | 1 | 07:42 | R.Patterson 31 yd. Field Goal (10-62, 3:13) | 3 | 7 |
| Lions | 1 | 04:04 | A.St. Brown 10 yd. pass from J.Goff (M.Badgley kick) (7-75, 3:38) | 3 | 14 |
| Lions | 2 | 12:39 | M.Badgley 45 yd. Field Goal (9-59, 3:17) | 3 | 17 |
| Lions | 2 | 06:58 | M.Badgley 47 yd. Field Goal (8-41, 4:34) | 3 | 20 |
| Jaguars | 2 | 04:15 | R.Patterson 42 yd. Field Goal (9-51, 2:43) | 6 | 20 |
| Lions | 2 | 00:31 | M.Badgley 38 yd. Field Goal (11-47, 3:44) | 6 | 23 |
| Lions | 3 | 10:35 | D.Swift 1 yd. run (M.Badgley kick) (10-61, 4:25) | 6 | 30 |
| Jaguars | 3 | 02:54 | E.Engram 3 yd. pass from T.Lawrence (T.Lawrence-J.Agnew pass) (16-75, 7:41) | 14 | 30 |
| Lions | 4 | 12:21 | M.Badqley 44 yd. Field Goal (12-49, 5:33) | 14 | 33 |
| Lions | 4 | 02:43 | A.St. Brown 4 yd. pass from J.Goff (M.Badgley kick) (12-68, 7:33) | 14 | 40 |

| JACKSONVILLE JAGUARS | | | | | | | | |
|----------------------|-----|----|-----|-------|----|----|-----|------|
| PASSING | ATT | CP | YDS | SK/YD | TD | LG | INT | RTG |
| Trevor Lawrence | 31 | 17 | 179 | 2/14 | 1 | 37 | 0 | 82.6 |
| C.J. Beathard | 3 | 2 | 6 | 0/0 | 0 | 3 | 0 | 70.1 |
| TOTAL | 34 | 19 | 185 | 2/14 | 1 | 37 | 0 | 81.1 |

| RUSHING | ATT | YDS | AVG | LG | TD |
|--------------------|-----|-----|-----|----|----|
| Travis Etienne Jr. | 13 | 54 | 4.2 | 13 | 0 |
| Trevor Lawrence | 4 | 32 | 8.0 | 12 | 0 |
| Snoop Conner | 1 | 6 | 6.0 | 6 | 0 |
| Jamal Agnew | 1 | 3 | 3.0 | 3 | 0 |
| TOTAL | 19 | 95 | 5.0 | 13 | 0 |

| RECEIVING | NO | YDS | AVG | LG | TD |
|--------------------|----|-----|------|----|----|
| Christian Kirk | 6 | 104 | 17.3 | 37 | 0 |
| Evan Engram | 5 | 30 | 6.0 | 7 | 1 |
| Travis Etienne Jr. | 3 | 12 | 4.0 | 13 | 0 |
| Zay Jones | 2 | 16 | 8.0 | 10 | 0 |
| Marvin Jones Jr. | 1 | 17 | 17.0 | 17 | 0 |
| Luke Farrell | 1 | 3 | 3.0 | 3 | 0 |
| Tim Jones | 1 | 3 | 3.0 | 3 | 0 |
| TOTAL | 19 | 185 | 9.7 | 37 | 1 |

| TOP DEFENSE | TOT | SOLO | AST | SCK | YDS | INT |
|------------------|-----|------|-----|-----|-----|-----|
| Foyesade Oluokun | 15 | 11 | 4 | 0.0 | 0.0 | 0 |
| Chad Muma | 11 | 7 | 4 | 1.5 | 2.0 | 0 |
| Andrew Wingard | 9 | 7 | 2 | 0.0 | 0.0 | 0 |

| FIELD GOALS | FGM/FGA | PERCENT | RESULTS |
|-----------------|---------|---------|----------|
| Riley Patterson | 2-2 | 100.0 | 31G, 42G |
| TOTAL | 2-2 | 100.0 | |

| DETROIT LIONS | | | | | | | | |
|---------------|-----|----|-----|-------|----|----|-----|-------|
| PASSING | ATT | СР | YDS | SK/YD | TD | LG | INT | RTG |
| Jared Goff | 41 | 31 | 340 | 2/3 | 2 | 41 | 0 | 115.9 |
| TOTAL | 41 | 31 | 340 | 2/3 | 2 | 41 | 0 | 115.9 |

| RUSHING | ATT | YDS | AVG | LG | TD |
|-------------------|-----|-----|------|----|----|
| D'Andre Swift | 14 | 62 | 4.4 | 10 | 1 |
| Jamaal Williams | 11 | 35 | 3.2 | 12 | 1 |
| Jason Cabinda | 1 | 4 | 4.0 | 4 | 0 |
| Justin Jackson | 1 | 4 | 4.0 | 4 | 0 |
| Amon-Ra St. Brown | 1 | 2 | 2.0 | 2 | 0 |
| Nate Sudfeld | 2 | -1 | -0.5 | 0 | 0 |
| Kalif Raymond | 1 | -6 | -6.0 | -6 | 0 |
| TOTAL | 31 | 100 | 3.2 | 12 | 2 |
| | | | | | |
| RECEIVING | NO | YDS | AVG | LG | TD |
| Amon-Ra St. Brown | 11 | 114 | 10.4 | 15 | 2 |
| DJ Chark | 5 | 98 | 19.6 | 41 | 0 |
| D'Andre Swift | 4 | 49 | 12.3 | 24 | 0 |
| Justin Jackson | 3 | 19 | 6.3 | 10 | 0 |
| Josh Reynolds | 3 | 19 | 6.3 | 8 | 0 |
| Brock Wright | 2 | 25 | 12.5 | 14 | 0 |
| Kalif Raymond | 2 | 12 | 6.0 | 7 | 0 |
| Shane Zylstra | 1 | 4 | 4.0 | 4 | 0 |
| TOTAL | 31 | 340 | 11.0 | 41 | 2 |

| TOP DEFENSE | TOT | S0L0 | AST | SCK | YDS | INT |
|----------------|-----|------|-----|-----|-----|-----|
| Kerby Joseph | 8 | 7 | 1 | 0.0 | 0.0 | 0 |
| DeShon Elliott | 6 | 3 | 3 | 0.0 | 0.0 | 0 |
| Alex Anzalone | 5 | 5 | n | 0.0 | 0.0 | n |

| FIELD GOALS | FGM/FGA | PERCENT | RESULTS |
|-----------------|---------|---------|--------------------|
| Michael Badgley | 4-4 | 100.0 | 45G, 47G, 38G, 44G |
| TOTAL | 4-4 | 100.0 | |

| Team Statistics | Jaguars | Lions |
|------------------------------|----------|----------|
| First Downs | 14 | 31 |
| 3rd-Down Eff. (Made/Att/Pct) | 3/12/25% | 8/12/67% |
| 4th-Down Eff. (Made/Att/Pct) | 3/4/75% | 0/0/0% |
| Total Net Yards | 266 | 437 |
| Total Plays | 55 | 74 |
| Yards Per Play | 4.8 | 5.9 |
| Rushes/Net Yards | 19/95 | 31/100 |
| Net Passing | 171 | 337 |
| Pass Attempts/Completions | 34/19 | 41/31 |
| Had Intercepted | 0 | 0 |
| Sacked/Yards Lost | 2/14 | 2/3 |
| Punts/Average | 3/45.7 | 0/0.0 |
| Penalties/Yards | 5/24 | 1/10 |
| Fumbles/Lost | 1/1 | 0/0 |
| Possession Time | 23:10 | 36:50 |



WEEK 14





| Jacksonville Jaguars 7 | 1 | 3 | 13 | 3 | - | 36 |
|------------------------|---|---|----|---|---|----|
| Tennessee Titans 14 | , | 0 | 0 | 8 | _ | 22 |

| | | | | | | · · · · · · · | | | | | | _ | | | | | | | |
|---------------------------------------|------|-------|---|---------|-----------|---------------|---------|----------|-----------|------------|---------------------------------|-----|------|-----|-------|----|----|-----|------|
| SCORING DRIVES | | | | | | | | | | | | | | | | | | | |
| TEAM | QTR | TIME | SCOR | ING PI | LAY | | | | | | | | | | | | | JAX | TEN |
| Titans | 1 | 09:09 | D.Her | ry 3 yo | d. run (F | .Bullock k | ick) (1 | 0-76, 5 | :51) | | | | | | | | | 0 | 7 |
| Jaguars | 1 | 06:01 | E.Eng | ram 12 | 2 yd. pas | s from T.L | awrer | nce (R. | Patters | on kick) | (3-20, 0:45) | | | | | | | 7 | 7 |
| Titans | 1 | 03:03 | C.Oko | nkwo | 10 yd. p | ass from R | .Tanne | ehill (F | R.Bulloo | k kick) (| 6-75, 2:58) | | | | | | | 7 | 14 |
| Jaguars | 2 | 08:52 | R.Pat | terson | 37 yd. F | ield Goal (| 7-35, | 4:04) | | | | | | | | | | 10 | 14 |
| Jaguars | 2 | 03:10 | R.Pat | terson | 43 yd. F | ield Goal (| 10-46 | 4:06) | | | | | | | | | | 13 | 14 |
| Jaguars | 2 | 00:11 | Z.Jones 20 yd. pass from T.Lawrence (R.Patterson kick) (6-78, 1:38) | | | | | | | | 20 | 14 | | | | | | | |
| Jaguars | 3 | 07:53 | T.Law | rence | 1 yd. ru | n (R.Patter | son ki | ick) (1: | 2-72, 7: | 07) | | | | | | | | 26 | 14 |
| Jaguars | 3 | 03:07 | E.Eng | ram 2 | 1 yd. pas | s from T.L | awrer | nce (pa | ss faile | ed) (5-63, | 2:09) | | | | | | | 33 | 14 |
| Jaguars | 4 | 10:52 | R.Pat | terson | 33 yd. F | ield Goal (| 6-16, | 3:12) | | | | | | | | | | 36 | 14 |
| Titans | 4 | 07:15 | N.We | stbrool | k-Ikhine | 2 yd. pass | from | R.Tanı | nehill (I | R.Tanneh | ill-C.Okonkwo pass) (10-64, 3:3 | 37) | | | | | | 36 | 22 |
| JACKSONVILLE JAGUARS TENNESSEE TITANS | | | | | | | | | | | | | | | | | | | |
| PASSING | | | ATT | CP | YDS | SK/YD | TD | LG | INT | RTG | PASSING | AT | СР | YDS | SK/YD | TD | LG | INT | RTG |
| Trevor Lawr | ence | | 42 | 30 | 368 | 0/0 | 3 | 25 | 0 | 121.9 | Ryan Tannehill | 38 | 3 25 | 254 | 4/27 | 2 | 27 | 1 | 91.3 |
| TOTAL | | | 42 | 30 | 368 | 0/0 | 3 | 25 | 0 | 121.9 | TOTAL | 38 | 25 | 254 | 4/27 | 2 | 27 | 1 | 91.3 |
| | | | 72 | -00 | 200 | 0,0 | | 0 | | | | | | _04 | -7/21 | _ | | | |

| TOTAL | 42 | 30 | 368 | 0/0 | 3 | 25 | 0 | 121.9 | TOTAL | 38 | 25 | 254 | 4/27 | 2 | 27 | 1 | 91.3 |
|--------------------|----|-----|-----|-----|-----|----|----|-------|----------------|----|-----|-----|------|------------|----|---|------|
| | | | | | | | | | | | | | | | | | |
| RUSHING | | ATT | YDS | | AVG | | LG | TD | RUSHING | | ATT | YDS | A۱ | V G | LG | ; | TD |
| Travis Etienne Jr. | | 17 | 32 | | 1.9 | | 7 | 0 | Derrick Henry | | 17 | 121 | 7 | 7.1 | 50 |) | 1 |
| JaMycal Hasty | | 4 | 13 | | 3.3 | | 10 | 0 | Ryan Tannehill | | 2 | 16 | 8 | 3.0 | 8 | 3 | 0 |
| Jamal Agnew | | 1 | 8 | | 8.0 | | 8 | 0 | Chig Okonkwo | | 1 | 0 | (| 0.0 | (|) | 0 |
| Trevor Lawrence | | 3 | 7 | | 2.3 | | 7 | 1 | TOTAL | | 20 | 137 | 6 | .9 | 50 |) | 1 |
| TOTAL | | 25 | 60 | | 2.4 | | 10 | 1 | | | | | | | | | |
| | | | | | | | | | | | | | | | | | |

| RECEIVING | NO | YDS | AVG | LG | TD | RECEIVING | NO | YDS | AVG | LG | TD |
|------------------|----|-----|------|-----|----|-----------------------|----|-----|------|----|----|
| Evan Engram | 11 | 162 | 14.7 | 25 | 2 | Chig Okonkwo | 6 | 45 | 7.5 | 15 | 1 |
| Zay Jones | 8 | 77 | 9.6 | 20t | 1 | Austin Hooper | 5 | 68 | 13.6 | 24 | 0 |
| Christian Kirk | 5 | 45 | 9.0 | 23 | 0 | Robert Woods | 5 | 49 | 9.8 | 18 | 0 |
| Jamal Agnew | 3 | 36 | 12.0 | 16 | 0 | Derrick Henry | 3 | 34 | 11.3 | 16 | 0 |
| Marvin Jones Jr. | 1 | 22 | 22.0 | 22 | 0 | Nick Westbrook-Ikhine | 3 | 23 | 7.7 | 13 | 1 |
| Chris Manhertz | 1 | 21 | 21.0 | 21 | 0 | Julius Chestnut | 2 | 8 | 4.0 | 4 | 0 |
| Dan Arnold | 1 | 5 | 5.0 | 5 | 0 | Chris Conley | 1 | 27 | 27.0 | 27 | 0 |
| TOTAL | 30 | 368 | 12.3 | 25 | 3 | TOTAL | 25 | 254 | 10.2 | 27 | 2 |
| | | | | | | | | | | | |

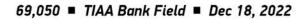
| P DEFENSE | TOT | S0L0 | AST | SCK | YDS | INT | TOP DEFENSE | TOT | S0L0 | AST | SCK | YDS | INT |
|---------------|-----|------|-----|-----|-----|-----|--------------|-----|------|-----|-----|-----|-----|
| esade Oluokun | 14 | 10 | 4 | 0.0 | 0.0 | 0 | Monty Rice | 12 | 7 | 5 | 0.0 | 0.0 | 0 |
| rin Lloyd | 8 | 4 | 4 | 0.0 | 0.0 | 0 | Andrew Adams | 10 | 8 | 2 | 0.0 | 0.0 | 0 |
| Irew Wingard | 7 | 6 | 1 | 0.0 | 0.0 | 1 | Bud Dupree | 6 | 5 | 1 | 0.0 | 0.0 | 0 |

| FIELD GOALS | FGM/FGA | PERCENT | RESULTS | FIELD GOALS | FGM/FGA | PERCENT | RESULTS |
|-----------------|---------|---------|---------------|-------------|----------------|---------|---------|
| Riley Patterson | 3-3 | 100.0 | 37G, 43G, 33G | · | No Field Goals | | |
| TOTAL | 3-3 | 100.0 | | | | | |

| Team Statistics | Jaguars | Titans |
|------------------------------|----------|----------|
| First Downs | 22 | 22 |
| 3rd-Down Eff. (Made/Att/Pct) | 6/13/46% | 5/10/50% |
| 4th-Down Eff. (Made/Att/Pct) | 0/1/0% | 0/1/0% |
| Total Net Yards | 428 | 364 |
| Total Plays | 67 | 62 |
| Yards Per Play | 6.4 | 5.9 |
| Rushes/Net Yards | 25/60 | 20/137 |
| Net Passing | 368 | 227 |
| Pass Attempts/Completions | 42/30 | 38/25 |
| Had Intercepted | 0 | 1 |
| Sacked/Yards Lost | 0/0 | 4/27 |
| Punts/Average | 3/44.3 | 3/50.0 |
| Penalties/Yards | 9/70 | 5/50 |
| Fumbles/Lost | 0/0 | 4/3 |
| Possession Time | 32:52 | 27:08 |



WEEK 15





Dallas Cowboys 7 14 6 34 Jacksonville Jaguars 0 7 **17** 10

| | SCORING DRIVES | | | | | | |
|---------|----------------|-------|---|-----|-----|--|--|
| TEAM | QTR | TIME | SCORING PLAY | DAL | JAX | | |
| Cowboys | 1 | 04:31 | E.Elliott 10 yd. run (B.Maher kick) (6-41, 2:54) | 7 | 0 | | |
| Cowboys | 2 | 13:01 | P.Hendershot 20 yd. pass from D.Prescott (B.Maher kick) (10-86, 4:50) | 14 | 0 | | |
| Jaguars | 2 | 07:45 | Z.Jones 5 yd. pass from T.Lawrence (R.Patterson kick) (9-75, 5:16) | 14 | 7 | | |
| Cowboys | 2 | 01:55 | N.Brown 1 yd. pass from D.Prescott (B.Maher kick) (11-66, 5:50) | 21 | 7 | | |
| Jaguars | 3 | 10:35 | R.Patterson 33 yd. Field Goal (10-61, 4:25) | 21 | 10 | | |
| Cowboys | 3 | 07:36 | B.Maher 24 yd. Field Goal (8-69, 2:59) | 24 | 10 | | |
| Cowboys | 3 | 05:21 | B.Maher 53 yd. Field Goal (4-7, 1:06) | 27 | 10 | | |
| Jaguars | 3 | 03:57 | Z.Jones 59 yd. pass from T.Lawrence (R.Patterson kick) (3-75, 1:24) | 27 | 17 | | |
| Jaguars | 3 | 01:23 | M.Jones 10 yd. pass from T.Lawrence (R.Patterson kick) (4-39, 1:30) | 27 | 24 | | |
| Jaguars | 4 | 10:03 | Z.Jones 3 yd. pass from T.Lawrence (R.Patterson kick) (8-75, 4:14) | 27 | 31 | | |
| Cowboys | 4 | 03:02 | N.Brown 13 yd. pass from D.Prescott (B.Maher kick) (13-75, 7:01) | 34 | 31 | | |
| Jaguars | 4 | 00:00 | R.Patterson 48 yd. Field Goal (7-41, 1:01) | 34 | 34 | | |
| Jaguars | OT | 06:52 | R.Jenkins 52 yd. interception return | 34 | 40 | | |

| Jaguars | 4 | 00:00 | Till dittereet to yar held boat (, Tr) hely | | | | | | | | |
|--------------------|----------------------|-------|---|----------|-----------|---------|--------|-----|----------|--|--|
| Jaguars | OT | 06:52 | R.Je | nkins 52 | yd. inter | ception | return | | | | |
| | JACKSONVILLE JAGUARS | | | | | | | | | | |
| PASSING | | ATT | СР | YDS | SK/YD | TD | LG | INT | RTG | | |
| Trevor Lawrence | | 42 | 27 | 318 | 1/7 | 4 | 59t | 1 | 109.0 | | |
| TOTAL | | 42 | 27 | 318 | 1/7 | 4 | 59T | 1 | 109.0 | | |
| RUSHING | | | ATT | ΥI |)S | AVG | | LG | TD | | |
| Travis Etienne Jr. | | | 19 | 1 | 03 | 5.4 | | 16 | 0 | | |
| Jamal Agnew | | | 3 | | 52 | 17.3 | | 30 | 0 | | |
| Trevor Lawrence | | | 3 | : | 21 | 7.0 | | 11 | 0 | | |
| JaMycal Hasty | | | 1 | | 13 | 13.0 | | 13 | 0 | | |
| Snoop Conner | | | 1 | | 3 | 3.0 | | 3 | 0 | | |
| TOTAL | | | 27 | 19 | 72 | 7.1 | | 30 | 0 | | |
| RECEIVING | | | NO | YD: | 5 | AVG | | LG | TD | | |
| Evan Engram | | | 8 | 6 | | 7.8 | | 13 | 0 | | |
| Zay Jones | | | 6 | 10 | | 18.2 | | 59t | 3 | | |
| Christian Kirk | | | 6 | 9 | 2 | 15.3 | | 30 | 0 | | |
| Travis Etienne Jr. | | | 2 | 2 | 4 | 12.0 | | 13 | 0 | | |
| Marvin Jones Jr. | | | 2 | 1 | 7 | 8.5 | | 10t | 1 | | |
| Jamal Agnew | | | 2 | 1: | 2 | 6.0 | | 7 | 0 | | |
| JaMycal Hasty | | | 1 | | 2 | 2.0 | | 2 | 0 | | |
| TOTAL | | | 27 | 31 | В | 11.8 | į | 59T | 4 | | |
| TOP DEFENSE | | TO | ī | SOLO | AST | S | CK | YDS | INT | | |
| Rayshawn Jenkins | | 1 | 8 | 9 | 9 | (| 0.0 | 0.0 | 2 | | |
| Foyesade Oluokun | | 1 | 4 | 9 | 5 | (| 0.0 | 0.0 | 0 | | |
| Devin Lloyd | | | 9 | 7 | 2 | (| 0.0 | 0.0 | 0 | | |
| FIELD GOALS | | | FGM | /FGA | | PERCEN | П | R | ESULTS | | |
| Riley Patterson | · | · | | 2-2 | | 100 | | | 33G, 48G | | |
| TOTAL | | | | 2-2 | | 100 | | | , | | |
| | | | | | | | | | | | |

| PASSING | ATT | CP | YDS | SK/YD | TD | LG | INT | RTG |
|-------------------|-----|-----|------|-------|-------|----|-----|----------|
| Dak Prescott | 30 | 23 | 256 | 3/13 | 3 | 39 | 2 | 107.1 |
| TOTAL | 30 | 23 | 256 | 3/13 | 3 | 39 | 2 | 107.1 |
| RUSHING | | ATT | Υſ |)S | AVG | | LG | TD |
| Tony Pollard | | 19 | | 75 | 3.9 | | 21 | 0 |
| Ezekiel Elliott | | 16 | | 58 | 3.6 | 1 | 0t | 1 |
| Dak Prescott | | 5 | : | 20 | 4.0 | | 12 | 0 |
| CeeDee Lamb | | 1 | | 1 | 1.0 | | 1 | 0 |
| TOTAL | | 41 | 15 | 54 | 3.8 | | 21 | 1 |
| RECEIVING | | NO | YD | S | AVG | | LG | TD |
| CeeDee Lamb | | 7 | 12 | .6 | 18.0 | | 39 | 0 |
| Noah Brown | | 6 | 4 | 9 | 8.2 | | 14 | 2 |
| Tony Pollard | | 4 | 3 | 1 | 7.8 | | 11 | 0 |
| Dalton Schultz | | 2 | 1 | 5 | 7.5 | | 9 | 0 |
| Ezekiel Elliott | | 2 | 1 | 3 | 6.5 | | 7 | 0 |
| Peyton Hendershot | | 1 | 2 | .0 | 20.0 | 2 | 20t | 1 |
| Michael Gallup | | 1 | | 2 | 2.0 | | 2 | 0 |
| TOTAL | | 23 | 25 | 6 | 11.1 | ; | 39 | 3 |
| TOP DEFENSE | T0 | Т | S0L0 | AST | SC | K | YDS | INT |
| Damone Clark | 1 | 1 | 6 | 5 | 0 | .0 | 0.0 | 0 |
| Anthony Barr | | 8 | 6 | 2 | 0 | .0 | 0.0 | 0 |
| Trevon Diggs | | 7 | 7 | 0 | 0 | .0 | 0.0 | 0 |
| FIELD GOALS | | FGM | /FGA | P | ERCEN | | | ESULTS |
| Brett Maher | | | 2-2 | | 100. | 0 | - 2 | 24G, 53G |

100.0

DALLAS COWBOYS

| Team Statistics | Cowboys | Jaguars |
|------------------------------|----------|----------|
| First Downs | 24 | 26 |
| 3rd-Down Eff. (Made/Att/Pct) | 9/16/56% | 8/12/67% |
| 4th-Down Eff. (Made/Att/Pct) | 0/0/0% | 0/0/0% |
| Total Net Yards | 397 | 503 |
| Total Plays | 74 | 70 |
| Yards Per Play | 5.4 | 7.2 |
| Rushes/Net Yards | 41/154 | 27/192 |
| Net Passing | 243 | 311 |
| Pass Attempts/Completions | 30/23 | 42/27 |
| Had Intercepted | 2 | 1 |
| Sacked/Yards Lost | 3/13 | 1/7 |
| Punts/Average | 4/46.3 | 3/53.3 |
| Penalties/Yards | 2/18 | 4/37 |
| Fumbles/Lost | 0/0 | 2/2 |
| Possession Time | 35:26 | 27:42 |

TOTAL



WEEK 16



70,043 ■ MetLife Stadium ■ Dec 22, 2022

3

| Jacksonville Jaguars | . 3 | 10 | 3 | 3 | _ | 19 |
|----------------------|-----|----|---|---|---|----|
| New York Jets | | 0 | 0 | 0 | _ | 3 |

| | SCORING DRIVES | | | | | | |
|---------|----------------|-------|---|-----|-----|--|--|
| TEAM | QTR | TIME | SCORING PLAY | JAX | ИYJ | | |
| Jets | 1 | 11:37 | G.Zuerlein 37 yd. Field Goal (43, 1:59) | 0 | 3 | | |
| Jaguars | 1 | 07:15 | R.Patterson 32 yd. Field Goal (10-61, 4:22) | 3 | 3 | | |
| Jaguars | 2 | 11:26 | T.Lawrence 1 yd. run (R.Patterson kick) (16-96, 8:15) | 10 | 3 | | |
| Jaguars | 2 | 02:55 | R.Patterson 45 yd. Field Goal (8-61, 4:44) | 13 | 3 | | |
| Jaguars | 3 | 07:06 | R.Patterson 41 yd. Field Goal (12-49, 6:24) | 16 | 3 | | |
| Jaguars | 4 | 03:46 | R.Patterson 37 yd. Field Goal (4-5, 0:24) | 19 | 3 | | |

| JACKSONVILLE JAGUARS | | | | | | | | |
|----------------------|-----|----|-----|-------|----|----|-----|------|
| PASSING | ATT | СР | YDS | SK/YD | TD | LG | INT | RTG |
| Trevor Lawrence | 31 | 20 | 229 | 1/11 | 0 | 36 | 0 | 86.6 |
| TOTAL | 31 | 20 | 229 | 1/11 | 0 | 36 | 0 | 86.6 |

| RUSHING | ATT | YDS | AVG | LG | TD |
|--------------------|-----|-----|------|----|----|
| Travis Etienne Jr. | 22 | 83 | 3.8 | 19 | 0 |
| Trevor Lawrence | 7 | 51 | 7.3 | 15 | 1 |
| JaMycal Hasty | 3 | 10 | 3.3 | 6 | 0 |
| Snoop Conner | 2 | 5 | 2.5 | 3 | 0 |
| Christian Kirk | 1 | 4 | 4.0 | 4 | 0 |
| C.J. Beathard | 3 | -3 | -1.0 | -1 | 0 |
| Zay Jones | 1 | -3 | -3.0 | -3 | 0 |
| TOTAL | 39 | 147 | 3.8 | 19 | 1 |

| RECEIVING | N0 | YDS | AVG | LG | TD |
|--------------------|----|-----|------|----|----|
| Evan Engram | 7 | 113 | 16.1 | 36 | 0 |
| Travis Etienne Jr. | 3 | 29 | 9.7 | 22 | 0 |
| Christian Kirk | 3 | 22 | 7.3 | 12 | 0 |
| Marvin Jones Jr. | 3 | 15 | 5.0 | 7 | 0 |
| Dan Arnold | 1 | 17 | 17.0 | 17 | 0 |
| Zay Jones | 1 | 14 | 14.0 | 14 | 0 |
| JaMycal Hasty | 1 | 11 | 11.0 | 11 | 0 |
| Jamal Agnew | 1 | 8 | 8.0 | 8 | 0 |
| TOTAL | 20 | 229 | 11.5 | 36 | 0 |

| TOP DEFENSE | TOT | SOLO | AST | SCK | YDS | INT |
|------------------|-----|------|-----|-----|-----|-----|
| Devin Lloyd | 9 | 6 | 3 | 0.0 | 0.0 | 1 |
| Rayshawn Jenkins | 8 | 4 | 4 | 0.0 | 0.0 | 0 |
| Tyson Campbell | 7 | 7 | 0 | 0.0 | 0.0 | 0 |

| FIELD GOALS | FGM/FGA PERCENT | RESULTS |
|-----------------|-----------------|--------------------------|
| Riley Patterson | 4-5 80.0 | 32G, 45G, 44WL, 41G, 37G |
| TOTAL | 4-5 80.0 | |

| | NEV | V YOR | K JETS | | | | | |
|-----------------|-----|-------|--------|-------|----|----|-----|------|
| PASSING | ATT | CP | YDS | SK/YD | TD | LG | INT | RTG |
| Zach Wilson | 18 | 9 | 92 | 3/21 | 0 | 27 | 1 | 41.9 |
| Chris Streveler | 15 | 10 | 90 | 0/0 | 0 | 30 | 0 | 82.6 |
| TOTAL | 33 | 19 | 182 | 3/21 | 0 | 30 | 1 | 60.4 |

| RUSHING | ATT | YDS | AVG | LG | TD |
|-----------------|-----|-----|------|----|----|
| Chris Streveler | 9 | 54 | 6.0 | 14 | 0 |
| Ty Johnson | 2 | 7 | 3.5 | 6 | 0 |
| Michael Carter | 2 | 6 | 3.0 | 3 | 0 |
| Zach Wilson | 1 | 1 | 1.0 | 1 | 0 |
| Zonovan Knight | 6 | -2 | -0.3 | 4 | 0 |
| TOTAL | 20 | 66 | 3.3 | 14 | 0 |

| RECEIVING | NO | YDS | AVG | LG | TD |
|----------------|----|-----|------|----|----|
| Michael Carter | 5 | 44 | 8.8 | 12 | 0 |
| Tyler Conklin | 4 | 34 | 8.5 | 27 | 0 |
| Garrett Wilson | 4 | 30 | 7.5 | 13 | 0 |
| Elijah Moore | 2 | 15 | 7.5 | 8 | 0 |
| Corey Davis | 2 | 14 | 7.0 | 8 | 0 |
| C.J. Uzomah | 1 | 30 | 30.0 | 30 | 0 |
| Zonovan Knight | 1 | 15 | 15.0 | 15 | 0 |
| TOTAL | 19 | 182 | 9.6 | 30 | 0 |

| TOP DEFENSE | TOT | S0L0 | AST | SCK | YDS | INT |
|-----------------|-----|------|-----|-----|-----|-----|
| C.J. Mosley | 12 | 9 | 3 | 0.0 | 0.0 | 0 |
| Quincy Williams | 10 | 6 | 4 | 0.0 | 0.0 | 0 |
| D.J. Reed | 9 | 4 | 5 | 0.0 | 0.0 | 0 |

| FIELD GOALS | FGM/FGA | PERCENT | RESULTS |
|---------------|---------|---------|---------|
| Greg Zuerlein | 1-1 | 100.0 | 37G |
| TOTAL | 1-1 | 100.0 | |

| Team Statistics | Jaguars | Jets |
|------------------------------|----------|----------|
| First Downs | 19 | 10 |
| 3rd-Down Eff. (Made/Att/Pct) | 7/16/44% | 2/13/15% |
| 4th-Down Eff. (Made/Att/Pct) | 0/0/0% | 1/5/20% |
| Total Net Yards | 365 | 227 |
| Total Plays | 71 | 56 |
| Yards Per Play | 5.1 | 4.1 |
| Rushes/Net Yards | 39/147 | 20/66 |
| Net Passing | 218 | 161 |
| Pass Attempts/Completions | 31/20 | 33/19 |
| Had Intercepted | 0 | 1 |
| Sacked/Yards Lost | 1/11 | 3/21 |
| Punts/Average | 2/32.0 | 5/40.2 |
| Penalties/Yards | 3/25 | 9/64 |
| Fumbles/Lost | 1/1 | 2/1 |
| Possession Time | 34:52 | 25:08 |



WEEK 17

64,581 ■ NRG Stadium ■ Jan 1, 2023



| Jacksonville Jaguars | 7 | 14 | 7 | 3 | _ | 31 |
|----------------------|---|----|---|---|---|----|
| Houston Texans | | 0 | 3 | 0 | _ | 3 |

| | SCORING DRIVES | | | | | | |
|---------|----------------|-------|--|-----|-----|--|--|
| TEAM | QTR | TIME | SCORING PLAY | JAX | HOU | | |
| Jaguars | 1 | 08:24 | J.Hasty 5 yd. run (R.Patterson kick) (8-45, 3:06) | 7 | 0 | | |
| Jaguars | 2 | 12:21 | T.Etienne 62 yd. run (R.Patterson kick) (1-62, 0:09) | 14 | 0 | | |
| Jaguars | 2 | 11:35 | T.Campbell 12 yd. fumble return (R.Patterson kick) | 21 | 0 | | |
| Jaguars | 3 | 09:28 | S.Conner 3 yd. run (R.Patterson kick) (11-75, 5:32) | 28 | 0 | | |
| Texans | 3 | 05:49 | K.Fairbairn 56 yd. Field Goal (7-37, 3:39) | 28 | 3 | | |
| Jaguars | 4 | 06:06 | R.Patterson 53 yd. Field Goal (4-5, 2:09) | 31 | 3 | | |

| JACKSONVILLE JAGUARS | | | | | | | | |
|----------------------|-----|----|-----|-------|----|----|-----|------|
| PASSING | ATT | СР | YDS | SK/YD | TD | LG | INT | RTG |
| Trevor Lawrence | 21 | 17 | 152 | 1/8 | 0 | 30 | 1 | 77.0 |
| C.J. Beathard | 8 | 5 | 29 | 1/5 | 0 | 11 | 1 | 29.7 |
| TOTAL | 29 | 22 | 181 | 2/13 | 0 | 30 | 2 | 62.6 |

| RUSHING | ATT | YDS | AVG | LG | TD |
|--------------------|-----|-----|------|-----|----|
| Travis Etienne Jr. | 9 | 108 | 12.0 | 62t | 1 |
| JaMycal Hasty | 10 | 33 | 3.3 | 11 | 1 |
| Snoop Conner | 5 | 17 | 3.4 | 8 | 1 |
| Evan Engram | 1 | 13 | 13.0 | 13 | 0 |
| Trevor Lawrence | 2 | 4 | 2.0 | 4 | 0 |
| Jamal Agnew | 2 | -6 | -3.0 | 0 | 0 |
| TOTAL | 29 | 169 | 5.8 | 62T | 3 |

| RECEIVING | NO | YDS | AVG | LG | TD |
|--------------------|----|-----|------|----|----|
| Marvin Jones Jr. | 6 | 61 | 10.2 | 17 | 0 |
| JaMycal Hasty | 6 | 23 | 3.8 | 11 | 0 |
| Travis Etienne Jr. | 3 | 32 | 10.7 | 30 | 0 |
| Zay Jones | 3 | 24 | 8.0 | 11 | 0 |
| Christian Kirk | 2 | 21 | 10.5 | 13 | 0 |
| Evan Engram | 1 | 16 | 16.0 | 16 | 0 |
| Jamal Agnew | 1 | 4 | 4.0 | 4 | 0 |
| TOTAL | 22 | 181 | 8.2 | 30 | 0 |

| TOP DEFENSE | TOT | S0L0 | AST | SCK | YDS | INT |
|------------------|-----|------|-----|-----|-----|-----|
| Foyesade Oluokun | 9 | 5 | 4 | 0.0 | 0.0 | 0 |
| Gregory Junior | 6 | 4 | 2 | 0.0 | 0.0 | 0 |
| Josh Allen | 6 | 3 | 3 | 1.0 | 9.0 | 0 |

| FIELD GOALS | FGM/FGA | PERCENT | RESULTS |
|-----------------|---------|---------|---------|
| Riley Patterson | 1-1 | 100.0 | 53G |
| TOTAL | 1-1 | 100.0 | |

| HOUSTON TEXANS | | | | | | | | |
|----------------|-----|----|-----|-------|----|----|-----|------|
| PASSING | ATT | СР | YDS | SK/YD | TD | LG | INT | RTG |
| Davis Mills | 40 | 22 | 202 | 1/9 | 0 | 29 | 0 | 69.0 |
| Jeff Driskel | 4 | 3 | 9 | 1/9 | 0 | 5 | 0 | 77.1 |
| TOTAL | 44 | 25 | 211 | 2/18 | n | 29 | n | 69.4 |

| RUSHING | ATT | YDS | AVG | LG | TD |
|-----------------|-----|-----|-----|----|----|
| Davis Mills | 4 | 33 | 8.3 | 13 | 0 |
| Dare Ogunbowale | 7 | 21 | 3.0 | 9 | 0 |
| Royce Freeman | 7 | 19 | 2.7 | 5 | 0 |
| Jeff Driskel | 2 | 7 | 3.5 | 7 | 0 |
| Amari Rodgers | 1 | 4 | 4.0 | 4 | 0 |
| TOTAL | 21 | 84 | 4.0 | 13 | 0 |

| NO | YDS | AVG | LG | TD |
|----|--|--|---|---|
| 4 | 39 | 9.8 | 17 | 0 |
| 3 | 21 | 7.0 | 12 | 0 |
| 3 | 20 | 6.7 | 9 | 0 |
| 3 | 14 | 4.7 | 7 | 0 |
| 3 | 10 | 3.3 | 5 | 0 |
| 2 | 38 | 19.0 | 29 | 0 |
| 2 | 12 | 6.0 | 10 | 0 |
| 2 | 4 | 2.0 | 2 | 0 |
| 1 | 26 | 26.0 | 26 | 0 |
| 1 | 20 | 20.0 | 20 | 0 |
| 1 | 7 | 7.0 | 7 | 0 |
| 25 | 211 | 8.4 | 29 | 0 |
| | 4 3 3 3 2 2 2 2 1 1 | 4 39 3 21 3 20 3 14 3 10 2 38 2 12 2 4 1 26 1 20 1 7 | 4 39 9.8 3 21 7.0 3 20 6.7 3 14 4.7 3 10 3.3 2 38 19.0 2 12 6.0 2 4 2.0 1 26 26.0 1 20 20.0 1 7 7.0 | 4 39 9.8 17 3 21 7.0 12 3 20 6.7 9 3 14 4.7 7 3 10 3.3 5 2 38 19.0 29 2 12 6.0 10 2 4 2.0 2 1 26 26.0 26 1 20 20.0 20 1 7 7.0 7 |

| TOP DEFENSE | TOT | S0L0 | AST | SCK | YDS | INT |
|-------------------|-----|------|-----|-----|-----|-----|
| Jalen Pitre | 13 | 11 | 2 | 0.0 | 0.0 | 1 |
| Desmond King II | 8 | 6 | 2 | 0.0 | 0.0 | 1 |
| Christian Kirksey | 6 | 2 | 4 | 0.0 | 0.0 | 0 |

| FIELD GOALS | FGM/FGA | PERCENT | RESULTS |
|------------------|---------|---------|---------|
| Ka'imi Fairbairn | 1-1 | 100.0 | 56G |
| TOTAL | 1-1 | 100.0 | |

| Team Statistics | Jaguars | Texans |
|------------------------------|----------|----------|
| First Downs | 20 | 13 |
| 3rd-Down Eff. (Made/Att/Pct) | 4/12/33% | 6/17/35% |
| 4th-Down Eff. (Made/Att/Pct) | 0/0/0% | 0/4/0% |
| Total Net Yards | 337 | 277 |
| Total Plays | 60 | 67 |
| Yards Per Play | 5.6 | 4.1 |
| Rushes/Net Yards | 29/169 | 21/84 |
| Net Passing | 168 | 193 |
| Pass Attempts/Completions | 29/22 | 44/25 |
| Had Intercepted | 2 | 0 |
| Sacked/Yards Lost | 2/13 | 2/18 |
| Punts/Average | 5/43.4 | 6/45.7 |
| Penalties/Yards | 2/30 | 7/45 |
| Fumbles/Lost | 1/0 | 1/1 |
| Possession Time | 29:30 | 30:30 |



WEEK 18

70,050 ■ TIAA Bank Field ■ Saturday, Jan. 7 I 8:15 p.m.



| Tennessee Titans 3 | 10 | 3 | 0 | _ | 16 |
|------------------------|----|---|----|---|----|
| Jacksonville Jaguars 0 | 7 | 3 | 10 | _ | 20 |

| | | | SCORING DRIVES | | |
|---------|-----|-------|--|-----|-----|
| TEAM | QTR | TIME | SCORING PLAY | TEN | JAX |
| Titans | 1 | 01:23 | R.Bullock 51 yd. Field Goal (17-51, 9:59) | 3 | 0 |
| Titans | 2 | 05:32 | C.Okonkwo 21 yd. pass from J.Dobbs (R.Bullock kick) (7-69, 3:52) | 10 | 0 |
| Jaguars | 2 | 02:36 | C.Kirk 25 yd. pass from T.Lawrence (R.Patterson kick) (6-50, 2:56) | 10 | 7 |
| Titans | 2 | 00:00 | R.Bullock 39 yd. Field Goal (11-50, 2:36) | 13 | 7 |
| Jaguars | 3 | 10:09 | R.Patterson 26 yd. Field Goal (12-64, 4:51) | 13 | 10 |
| Titans | 3 | 06:02 | R.Bullock 41 yd. Field Goal (10-45, 4:07) | 16 | 10 |
| Jaguars | 4 | 14:49 | R.Patterson 36 yd. Field Goal (4-7, 0:52) | 16 | 13 |
| Jaguars | 4 | 02:51 | J.Allen 37 yd. fumble return (R.Patterson kick) | 16 | 20 |

| | JACKSO | NVILL | E JAGU | ARS | | | | |
|-----------------|--------|-------|--------|-------|----|----|-----|------|
| PASSING | ATT | CP | YDS | SK/YD | TD | LG | INT | RTG |
| Trevor Lawrence | 32 | 20 | 212 | 1/9 | 1 | 33 | 0 | 92.2 |
| TOTAL | 32 | 20 | 212 | 1/9 | 1 | 33 | 0 | 92.2 |
| | | | | | | | | |

| RUSHING | ATT | YDS | AVG | LG | TD |
|--------------------|-----|-----|------|----|----|
| Travis Etienne Jr. | 7 | 17 | 2.4 | 7 | 0 |
| JaMycal Hasty | 3 | 5 | 1.7 | 3 | 0 |
| Trevor Lawrence | 4 | -3 | -0.8 | 1 | 0 |
| TOTAL | 14 | 19 | 1.4 | 7 | 0 |

| RECEIVING | NO | YDS | AVG | LG | TD |
|--------------------|----|-----|------|----|----|
| Christian Kirk | 6 | 99 | 16.5 | 33 | 1 |
| Evan Engram | 4 | 27 | 6.8 | 10 | 0 |
| Zay Jones | 4 | 21 | 5.3 | 8 | 0 |
| Marvin Jones Jr. | 2 | 29 | 14.5 | 21 | 0 |
| Travis Etienne Jr. | 2 | 17 | 8.5 | 9 | 0 |
| Luke Farrell | 1 | 11 | 11.0 | 11 | 0 |
| Jamal Agnew | 1 | 8 | 8.0 | 8 | 0 |
| TOTAL | 20 | 212 | 10.6 | 33 | 1 |

| TOP DEFENSE | ТОТ | SOLO | AST | SCK | YDS | INT |
|------------------|-----|------|-----|-----|-----|-----|
| Foyesade Oluokun | 13 | 8 | 5 | 1.0 | 4.0 | 0 |
| Darious Williams | 8 | 6 | 2 | 0.0 | 0.0 | 0 |
| Chad Muma | 7 | 5 | 2 | 0.0 | 0.0 | 0 |

| FIELD GOALS | FGM/FGA | PERCENT | RESULTS |
|-----------------|---------|---------|----------|
| Riley Patterson | 2-2 | 100.0 | 26G, 36G |
| TOTAL | 2-2 | 100.0 | |

| TENNESSEE TITANS | | | | | | | | |
|------------------|-----|----|-----|-------|----|-----|-----|------|
| PASSING | ATT | СР | YDS | SK/YD | TD | LG | INT | RTG |
| Joshua Dobbs | 29 | 20 | 179 | 4/14 | 1 | 21t | 1 | 82.4 |
| TOTAL | 29 | 20 | 179 | 6/16 | 1 | 21T | 1 | 82 / |

| RUSHING | ATT | YDS | AVG | LG | TD |
|----------------|-----|-----|------|----|----|
| Derrick Henry | 30 | 109 | 3.6 | 14 | 0 |
| Joshua Dobbs | 5 | 32 | 6.4 | 11 | 0 |
| Racey McMath | 1 | 4 | 4.0 | 4 | 0 |
| Hassan Haskins | 2 | 3 | 1.5 | 3 | 0 |
| Jonathan Ward | 1 | -1 | -1.0 | -1 | 0 |
| TOTAL | 39 | 147 | 3.8 | 14 | 0 |

| RECEIVING | NO | YDS | AVG | LG | TD |
|----------------|----|-----|------|-----|----|
| Robert Woods | 4 | 40 | 10.0 | 13 | 0 |
| Austin Hooper | 4 | 38 | 9.5 | 14 | 0 |
| Treylon Burks | 4 | 19 | 4.8 | 9 | 0 |
| Chig Okonkwo | 3 | 42 | 14.0 | 21t | 1 |
| Hassan Haskins | 2 | 13 | 6.5 | 9 | 0 |
| Derrick Henry | 1 | 19 | 19.0 | 19 | 0 |
| Geoff Swaim | 1 | 5 | 5.0 | 5 | 0 |
| Jonathan Ward | 1 | 3 | 3.0 | 3 | 0 |
| TOTAL | 20 | 179 | 9.0 | 21T | 1 |

| TOP DEFENSE | TOT | SOLO | AST | SCK | YDS | INT |
|-----------------|-----|------|-----|-----|-----|-----|
| Monty Rice | 8 | 4 | 4 | 0.0 | 0.0 | 0 |
| Amani Hooker | 5 | 5 | 0 | 0.0 | 0.0 | 0 |
| Kristian Fulton | 5 | 4 | 1 | 0.0 | 0.0 | 0 |

| FIELD GOALS | FGM/FGA | PERCENT | RESULTS |
|---------------|---------|---------|---------------|
| Randy Bullock | 3-3 | 100.0 | 51G, 39G, 41G |
| TOTAL | 3-3 | 100.0 | |

| Team Statistics | Titans | Jaguars |
|------------------------------|----------|----------|
| First Downs | 19 | 13 |
| 3rd-Down Eff. (Made/Att/Pct) | 6/17/35% | 5/11/45% |
| 4th-Down Eff. (Made/Att/Pct) | 2/3/67% | 0/0/0% |
| Total Net Yards | 312 | 222 |
| Total Plays | 72 | 47 |
| Yards Per Play | 4.3 | 4.7 |
| Rushes/Net Yards | 39/147 | 14/19 |
| Net Passing | 165 | 203 |
| Pass Attempts/Completions | 29/20 | 32/20 |
| Had Intercepted | 1 | 0 |
| Sacked/Yards Lost | 4/14 | 1/9 |
| Punts/Average | 3/55.3 | 4/51.0 |
| Penalties/Yards | 6/40 | 4/25 |
| Fumbles/Lost | 2/1 | 1/1 |
| Possession Time | 36:12 | 23:48 |