

# 2021 NFL WEEK 5 GAME RELEASE OCT. 10, 2021 | 1 P.M. ET | TIAA BANK FIELD



 $\textbf{AMANDA HOLT} \mid \texttt{DIRECTOR OF COMMUNICATIONS} \mid \textbf{HOLTAF@NFL.JAGUARS.COM}$ 

DAVID WOLF | MANAGER OF PUBLIC RELATIONS | WOLFD@NFL.JAGUARS.COM

DYLAN MORTON I FOOTBALL COMMUNICATIONS COORDINATOR I MORTOND@NFL.JAGUARS.COM







### JACKSONVILLE JAGUARS VS. TENNESSEE TITANS I SUNDAY, OCT. 10 I 1 P.M. ET



### THE OVERVIEW

In Week 5, the Jaguars host the Titans in a divisional matchup on CBS at 1 p.m. The two teams have faced off 52 times in their respective histories.

"I think there is a respectful rivalry there," Head Coach Urban Meyer said. "From day one, I heard about that [rivalry]."

Collegiately, Meyer's teams were 26-3 in rivalry games. Bowling Green was 1-1 against Toledo, Utah posted a 2-0 record against BYU, Florida tallied a 16-2 record against Florida State, Tennessee and Georgia and Ohio State was 7-0 against Michigan.

#### RUMBLING ROBINSON

- RB James Robinson scored two TDs in Week 4 at Cincinnati, marking the third multi-TD game of his career. Since signing with the Jaguars as a rookie free agent in 2020, Robinson leads the team in scrimmage yards (1,742), rushing yards (1,308), touchdowns (13) and points (80).
- Since 2020, Robinson's 1,308 rushing yards are the eighth-most in the NFL, while his 1,742 scrimmage yards are the 10th-most during that span. With 58 scrimmage yards on Sunday, Robinson would become the third player in franchise history to tally at least 1,800 scrimmage yards through their first 19 career games.
- In two games against the Titans in 2020, Robinson gained 203 scrimmage yards (169 rushing yards and 34 receiving yards). Robinson's 169 rushing yards against the Titans are the second-most by any player in the NFL against the Titans since 2020. He has averaged 6.0 yards per carry against Tennessee in that span, the third-highest in the NFL.

#### SCRIMMAGE YARDS, FRANCHISE HISTORY, FIRST 18 CAREER GAMES

RK.	PLAYER	SCRIMMAGE YARDS
1.	RB Leonard Fournette (2017-18)	1,790
2.	RB Fred Taylor (1998-99)	1,766
3.	RB James Robinson (2020-21)	1,742
4.	RB Maurice Jones-Drew (2006-07)	1,478
5.	RB T.J. Yeldon (2015-16)	1,325



JAGUARS 2021 LEADERS		
CATEGORY	PLAYER (STATISTIC)	
Passing Yards	Trevor Lawrence (873)	
Passing Touchdowns	Trevor Lawrence (5)	
Rushing Attempts	James Robinson (49)	
Rushing Yards	James Robinson (238)	
Receptions	Marvin Jones Jr. (20)	
Receiving Yards	Marvin Jones Jr. (218)	
Total Touchdowns	James Robinson (3)	
Total Tackles	Myles Jack (33)	
Sacks	A. Gotsis/J. Allen (2.0)	

### WEEK 5 BY THE NUMBERS

in fran Player his per

WR Jamal Agnew became the second player in franchise history to win AFC Special Teams Player of the Month after earning the honor for his performance in September. Agnew recorded two special teams return TDs last month, while no other player posted one.

5

Since entering the NFL in 2020, WR Laviska Shenault Jr. is one of five players in the NFL with 750-plus receiving yards and 100-plus rushing yards, joining WRs Robert Woods, Tyreek Hill and Curtis Samuel and RB Alvin Kamara. Shenault recorded a career-high 99 receiving yards on six receptions at Cincinnati in Week 4.

50

Jaguars RB James Robinson and Titans RB Derrick Henry are two of four players in the NFL with an active streak of at least 15 consecutive games with 50-plus scrimmage yards. Robinson is one of nine players in NFL history to record at least 50 scrimmage yards in their first 18 career games.

82

QB Trevor Lawrence has recorded 82 rushing yards through four games, the most among all rookie quarterbacks. In Week 4 at Cincinnati, Lawrence rushed eight times for 36 yards, including a 7-yard TD.

2021 SCHEDULE				
Sun., Sept. 12	at Houston Texans	L, 37-21		
Sun., Sept. 19	Denver Broncos	L, 23-13		
Sun., Sept. 26	Arizona Cardinals	L, 31-19		
Thu., Sep. 30	at Cincinnati Bengals	L, 27-24		
Sun., Oct. 10	Tennessee Titans	1 p.m. (CBS)		
Sun., Oct. 17	Miami Dolphins	9:30 a.m. (CBS) (London)		
	BYE WEEK			
Sun., Oct. 31	at Seattle Seahawks	4:05 p.m. (CBS)		
Sun., Nov. 7	Buffalo Bills	1 p.m. (CBS)		
Sun., Nov. 14	at Indianapolis Colts	1 p.m. (CBS)		
Sun., Nov. 21 San Francisco 49ers 1 p.m. (FO)		1 p.m. (FOX)		
Sun., Nov. 28	Atlanta Falcons	1 p.m. (CBS)		
Sun., Dec. 5	at Los Angeles Rams	4:25 p.m. (CBS)		
Sun., Dec. 12	at Tennessee Titans	1 p.m. (CBS)		
Sun., Dec. 19	Houston Texans	1 p.m. (CBS)		
Sun., Dec. 26	at New York Jets	1 p.m. (CBS)		
Sun., Jan. 2	at New England Patriots	1 p.m. (CBS)		
Sun. Jan. 9	Indianapolis Colts	1 p.m. (CBS)		

### **JAGUARS INFORMATION**

### PRONUNCIATION GUIDE

C.J. Beathard K'Lavon Chaisson KAY-luh-von CHASE-on FAIR-ull Luke Farrell Adam Gotsis GOT-sis **DaVon** Hamilton DUH-von Tre Herndon Trav Tyron Johnson TIE-rin MATTA-sick Ross Matiscik Lerentee McCray luh-ren-TAY DAR-ay OH-gun-buh-WALL-ay Dare Ogunbowale Laviska Shenault Jr. luh-VIŚK-uh shuh-nault **Dawuane** Smoot duh-WAHN Jay **Tufele** too-FELL-lay Juh-hodd Jihad Ward Andrew Wingard WING-urd

### **BROADCAST**







Tom McCarthy (play-by-play)

Tiki Barber (analyst)











Frank Frangie (play-by-play)

Jeff Lageman (analyst)

Tony Boselli (analyst)

Rick Ballou (sideline reporter)

### ACCIÓN LA PRIMERA EN NOTICIAS 930<sup>M</sup>|97.3<sup>M</sup>





Javier Carrero Victor Cora (play-by-play) (analyst)

### **JAGUARS MEDIA INFORMATION**

The Jaguars media website is on NFLOMG.com. Please follow the link and click on the Jaguars logo to access the page. For customized access to the NFLOMG site, please utilize the username "jaguarsmedia" with the password "jaguarsmedia." For real-time news, game updates and a variety of other information on the Jacksonville Jaguars, follow the Jaguars PR department on Twitter: @JaguarsPR.

### **TITANS SERIES**

Head Coach: Mike Vrabel (since 2018 · 31-21, .596)

Regular Season Series: 21-31 (.404) Home Record: 12-14 (.462)
Postseason Series: 0-1 (.000) Road Record: 9-17 (.346)


Date	Location	Pocult	Attendance
<u>Date</u>	<u>Location</u>	Result	Attendance
Dec. 13, 2020	Jacksonville	L, 31-10	15,896
Sept. 20, 2020	Tennessee	L, 33-30	0
Nov. 24, 2019	Tennessee	L, 42-20	60,926
Sept. 19, 2019	Jacksonville	W, 20-7	58, 613
Dec. 6, 2018	Tennessee	L, 30-9	60,344
Sept. 23, 2018	Jacksonville	L, 9-6	64,015
Dec. 31, 2017	Tennessee	L, 15-10	65,501
Sept. 17, 2017	Jacksonville	L, 37-16	61,709
Dec. 24, 2016	Jacksonville	W, 38-17	<b>59, 621</b>
Oct. 27, 2016	Tennessee	L, 36-22	61,619
Dec. 6, 2015	Tennessee	L, 42-39	57,355
Nov. 19, 2015	Jacksonville	W, 19-13	60,121
Dec. 18, 2014	Jacksonville	W, 21-13	61,202
Oct. 12, 2014	Tennessee	L, 16-14	69,143
Dec. 22, 2013	Jacksonville <b>T</b> annana	L, 20-16	60,559
Nov. 10, 2013	Tennessee	W, 29-27	69,143
Dec. 30, 2012	Tennessee	L, 38-20	69,143
Nov. 25, 2012	Jacksonville	W, 24-19	63,323
Dec. 24, 2011	Tennessee	L, 23-17	69,143
Dec. 5, 2010	Tennessee	W, 17-6	69,143
Oct. 18, 2010	Jacksonville	L, 30-3	63,625
Nov. 1, 2009	Tennessee	L, 30-13	69,143
Oct. 4, 2009	Jacksonville	W, 37-17	49,014
Nov. 16, 2008	Jacksonville	L, 24-14	65,258
Sept. 7, 2008	Tennessee	L, 17-10	69,143
Nov. 11, 2007	Tennessee	W, 28-13	69,143
Sept. 9, 2007	Jacksonville	L, 13-10	65,437
Dec. 17, 2006	Tennessee	L, 24-17	69,143
Nov. 5, 2006	Jacksonville	W, 37-7	66,524
Jan. 1, 2006 Nov. 20, 2005	Jacksonville Tennessee	W, 40-13 W, 31-28	65,485 40 140
Nov. 21, 2004	Jacksonville	L, 18-15	<b>69,149</b> 69,703
Sept. 26, 2004	Tennessee	W, 15-12	68,932
Nov. 16, 2003	Tennessee	L, 10-3	68,809
Oct. 26, 2003	Jacksonville	L, 30-17	55,918
Dec. 22, 2002	Jacksonville	L, 28-10	51,033
Oct. 13, 2002	Tennessee	L, 23-14	68,804
Nov. 4, 2001	Tennessee	L, 28-24	68,798
Sept. 23, 2001	Jacksonville	W, 13-6	65,994
Nov. 26, 2000	Jacksonville	W, 16-13	65,454
Oct. 16, 2000	Tennessee	L, 27-13	68,498
Jan. 23, 2000	Jacksonville (AFC)	L, 33-14	75,206
Dec. 26, 1999	Tennessee	L, 41-14	66,641
Sept. 26, 1999	Jacksonville	L, 20-19	61,502
Dec. 13, 1998	Jacksonville	L, 16-13	65,657
Sept. 27, 1998	Tennessee	W, 27-22	34,656
Nov. 16, 1997	Jacksonville	W, 17-9	70,070
Nov. 2, 1997	Tennessee	W, 30-24	27,208
Dec. 8, 1996	Houston	W, 23-17	20,196
Sept. 8, 1996	Jacksonville	L, 34-27	66,468
Oct. 1, 1995	Houston	W, 17-16	36,346
Sept. 3, 1995	Jacksonville	L, 10-3	72,363

### **JAGUARS IN THE COMMUNITY**

### JAGUARS DONATE HELMETS TO ENCOURAGE SAFE PLAY FOR LOCAL YOUTH FOOTBALL TEAM

The Jaguars Foundation continued its celebration of one very special youth football star that caught the attention of the Jaguars earlier this year. Keilani Contreras, 11, was recognized by the team earlier this spring when she was featured on the local news after being the first girl to ever score a touchdown in Arlington Youth Football Association history.

On Sept. 28, the Jaguars Foundation and local law firm Pajcic and Pajcic surprised Keilani and her team with brand new helmets to encourage safe play. Jaguars Legend Kevin Hardy spoke to the young athletes about proper tackling form and offered advice about listening to their teachers and prioritizing school. Earlier this year, the Jaguars brought the entire Arlington Seminoles team to watch practice in early August. The kids were treated to front row seats, custom t-shirts and hats, autographed footballs from their favorite players and a pizza party afterward.





### JAGUARS FOUNDATION KICKS OFF LATINX/HISPANIC HERITAGE MONTH WITH MURAL UNVEILING

Earlier this month, the Jacksonville Jaguars kicked off a month-long celebration of Latinx/Hispanic Heritage Month with a series of community events and activations that honor the rich history and cultural significance of the Latino community, one of the fastest growing populations in northeast Florida.

On Tuesday, Sept. 14, a new, original, hand-painted mural by northeast Florida artist, Whitney Perez (pictured below), was unveiled at Alfred I. DuPont Middle School in an art dedication ceremony. This artwork was underwritten by a grant to the Cultural Council of Greater Jacksonville from the Jacksonville Jaguars Foundation, in partnership with Duval County Public Schools (DCPS) and the First Coast Hispanic Chamber of Commerce.

"It's been a pleasure for the Jacksonville Jaguars Foundation to work with the Cultural Council's Art in Public Places Department, DCPS and the First Coast Hispanic Chamber of Commerce to help create this important public art installation," said Adriel Rocha, Director, Jaguars Foundation and Community Impact. "It's a great kickoff to our month-long celebration of our growing Hispanic community that is living and thriving in Duval County."



### **KEY CONNECTIONS**

COLLEGE CONNECTIONS				
JACKSONVILLE JAGUARS		TENNESSEE TITANS		
OLB/DE K'Lavon Chaisson (2017-19)	LSU	WR Racey McMath (2018-20), DB Kristian Fulton (2018-20)		
OL Cam Robinson (2014-16)	<b>Ø</b>	LB Rashaan Evans (2014-17), RB Derrick Henry (2013-15)		
DT Malcom Brown (2012-14)	<b>Y</b>	TE Geoff Swaim (2013-14)		
LB Myles Jack (2013-15)	2.4	LB Jayon Brown (2013-16)		
P Logan Cooke (2014-17)		DT Jeffery Simmons (2016-18)		
K Josh Lambo (2012-14)	ĀŢM	WR Josh Reynolds (2014-16)		
CB Tyson Campbell (2018-20)	G	LB Monty Rice (2017-20)		
TITANS CONNECTIONS TO JAGUARS		ROSTER FACTS		

TITANS CONNECTIONS TO JAGUARS			
Player	Prev. position		
TE Geoff Swaim	TE (2019)		
RB Jeremy McNichols	RB (2019)		
CB Breon Borders <b>Coach</b>	CB (2018) <b>Prev. position</b>		
Special Teams Coach Craig Aukerman	Special Teams Asst. Coach (2011)		

JAGUAKS CUNNECTIONS TO	IENNE22FE
Player	Hometown
CB Chris Claybrooks	Nashville
QB C.J. Beathard	Franklin
CB Tre Herndon  Coach	Chattanooga <b>Hometown</b>
Inside LB Asst. Zak Kuhr	Jacksonville
DB Coach Anthony Midget	Clewiston

IAPHADO PONNECTIONO TO TENNECOE

DD Coach Anthony Maget	Clewiston	
TITANS CONNECTIONS TO FLORIDA		
Player	Hometown	
RB Derrick Henry	Yulee	
DB Chris Jackson	Tallahassee	
CB Jackrabbit Jenkins	Pahokee	
OLB Rashad Weaver	Fort Lauderdale	
RB Mekhi Sargent	Key West	
P Johnny Townsend	Orlando	

### **KEY COACHING CONNECTION**

Jaguars Head Coach Urban Meyer and Titans Head Coach Mike Vrabel worked together at Ohio State when Mever was the head coach and Vrabel was the defensive line coach from 2012-13. In 2012, Meyer led Ohio State to an undefeated 12-0 record.

### NOTE THE QUOTE: HEAD COACH URBAN MEYER

"Urban's a great coach. He's proven he'll figure out what he wants to do with his football team. I learned a lot from Urban and worked for him for two years. He's been a great coach for a long time."

- Titans Head Coach Mike Vrabel

Oldest Jaguars Player: WR Marvin Jones Jr. (3/12/1990), 31 Youngest Jaguars Player: S Andre Cisco (3/23/2000), 21

Heaviest Jaguars Player: OL Andrew Norwell, 340 Lightest Jaguars Player: CB Chris Claybrooks, 180 Tallest Jaguars Player: DE/OLB Jordan Smith, 6'7"

Shortest Jaguars Player: WR Jamal Agnew, CB Nevin Lawson, 5'10" Most Seasons with the Jaguars: OL Brandon Linder, OL Tyler Shatley, 8

Most NFL Seasons: WR Marvin Jones Jr., 10 College with the Most Jaguars: Ohio State, 4

**Drafted by Jaguars**: 23

Home State to the most Jaguars players: Florida, 7



Jaguars LB Myles Jack and Titans LB Jayon Brown were teammates at UCLA from 2013-15. During their time at UCLA, the duo combined for 398 tackles, 25 tackles for loss, seven INTs and 4.0 sacks. In 2013, Jack recorded an INT against Utah and returned it 43 yards for a touchdown.

### HC URBAN MEYER & GM TRENT BAALKE



### URBAN MEYER HEAD COACH

The Jacksonville Jaguars hired three-time national champion, seven-time conference winner and college Coach of the Decade Urban Meyer on Jan. 14, 2021.

Before serving as a studio analyst at FOX and an assistant athletic director at Ohio State, Meyer accumulated a 187-32 record and a .854 winning percentage, the third-highest in college football history, during head coaching stints at Ohio State (2012-18), Florida (2005-10), Utah (2003-04) and Bowling Green (2001-02). Meyer also posted a 12-3 record in postseason play. He is the only modern-day coach to win national championships in two different conferences (SEC in 2006 and 2008 at Florida and Big Ten in 2014 at Ohio State).

Meyer was hired for his first head coaching stint on Dec. 4, 2000 at Bowling Green, launching a coaching career that would earn him Coach of the Decade accolades by Sports Illustrated and The Sporting News. Meyer turned around a BGSU program that endured six consecutive losing seasons prior to his appointment into a Top 25 team. The Falcons posted 8-3 and 9-3 seasons before he accepted the head coaching position at Utah, where he went 22-2 in two seasons at the helm, including an undefeated 12-0 campaign in 2004.

Meyer was named national coach of the year in 2003 by The Sporting News and, in 2004, he was named the Football Writers Association of America's Eddie Robinson Coach of the Year and the Home Depot Coach of the Year. The Touchdown Club of Columbus also presented him with its coach of the year award, the Woody Hayes Trophy. While with the Utes, Meyer mentored QB Alex Smith, who threw for 2,952 yards and 32 TDs and ran for 631 yards and 10 TDs in 2004 before being the first overall pick in the 2005 NFL Draft.

His prolific coaching career next took him to Gainesville, where his six-year stint saw two national titles and a 65-15 record with the Gators. He led Florida to national championships in 2006 and 2008 and tutored QB Tim Tebow, who won the Heisman Trophy in 2007 and was named First-Team All-American in 2008 after leading the most productive offense in SEC history (611 points).

During his time in Columbus, the Buckeyes won the inaugural College Football Playoff national championship in 2014, captured the Big Ten Conference title in 2014, 2017 and 2018 and posted an 83-9 record, including a 54-4 conference record. He posted the two longest winning streaks in school history: 24 and 23 games.

Meyer's teams were 26-3 in rivalry games. Bowling Green was 1-1 against Toledo, Utah posted a 2-0 record against BYU, Florida tallied a 16-2 record against Florida State, Tennessee and Georgia and Ohio State was 7-0 against Michigan. His teams were a combined 114-22 in conference play with seven conference titles, including three Big Ten and two SEC crowns.

Meyer also has a track record of success with future professional talent. He has had 76 players drafted, including 21 first-round selections. In 2016, 12 Buckeyes were drafted, including five first-round picks: DE Joey Bosa, RB Ezekiel Elliott, CB Eli Apple, OL Taylor Decker and LB Darron Lee. Other notable selections during his coaching tenure include OL Maurkice Pouncey, CBs Reggie Nelson, Denzel Ward and Joe Haden, QB Dwayne Haskins, DEs Chase Young and Nick Bosa, WRs Michael Thomas and Percy Harvin, LB Ryan Shazier and S Malik Hooker.

Meyer, 56, was born in Toledo, Ohio and grew up in Ashtabula, Ohio. He and his wife, Shelley, who both graduated from the University of Cincinnati, have three children: Nicki, Gigi and Nate, and two grandchildren, Troy (4) and Gray (2). Nicki (Georgia Tech) and Gigi (Florida Gulf Coast) both played volleyball in college, while Nate has competed in football and baseball at Cincinnati.

### TRENT BAALKE

**GENERAL MANAGER** 



Trent Baalke was hired as the Jaguars general manager on Jan. 21, 2021.

"Trent Baalke has had success at virtually every level of football, notably so as a general manager who shrewdly and quickly built an NFL conference championship organization and team," said Jacksonville Jaguars Owner Shad Khan. "That experience inspired us to recruit Trent to Jacksonville a year ago to serve as our director of player personnel and is one of many reasons why we are naming Trent as the new general manager of the Jacksonville Jaguars. Trent thoroughly knows the NFL and the dynamics of today's game, has an exceptional eye for talent and I know will have excellent chemistry with Head Coach Urban Meyer as they begin their mission to bring a consistent winner to our fans in Jacksonville."

He originally joined the Jaguars in February 2020 as the team's director of player personnel before being named the interim general manager on Nov. 29, 2020. Prior to arriving in Jacksonville, Baalke spent 12 seasons with the San Francisco 49ers, rising from the ranks of western region scout (2005-07) to director of player personnel (2008-09) to vice president of player personnel (2010) to general manager (2011-16). He was named Executive of the Year following the 2011 season by the Pro Football Writers of America and Pro Football Weekly after transforming a 6-10 team into a 13-3 team in his first season as general manager with San Francisco.

During Baalke's tenure in the Bay Area, the 49ers appeared in three consecutive NFC Championship games (2011-13) and Super Bowl XLVII, while tallying a 5-3 postseason record. After Baalke began overseeing all player acquisitions in 2010, six acquired players accounted for nine All-Pro selections while eight of those players earned Pro Bowl honors. Overall, the 49ers produced 24 All-Pro selections and 35 Pro Bowl nods from 2010-16.

He spent four years with the Washington Football Team's scouting staff where he served as the college scouting coordinator in his final season. From 2001-03, he served as Washington's national scout. Baalke started his NFL career as a personnel scout with the New York Jets from 1998-2000.

Prior to his NFL career, Baalke worked as a defensive line and strength and conditioning coach at South Dakota State from 1990-95 before working as the athletic director at Shanley High School in Fargo, N.D., in 1996 and 1997. He began his coaching career as a graduate assistant at North Dakota State in 1989 helping the team finish with a 14-0 record and Division II National Championship.

The Rosendale, Wis. native earned a bachelor's degree in health and physical education at Bemidji State (Minn.) where he played outside linebacker and was an All-Northern Sun Conference and All-Midwest Region honoree. He and his wife, Beth, have two daughters, Katy and Cassie.

# **ASSISTANT COACHES**



Charlie Strong

Title: Assistant Head Coach/Inside Linebackers Coach

NFL Experience: 1 | Jaguars Experience: 1 Last Position: Defensive Analyst (Alabama)

• In his first season as an NFL coach after a 38-year career in college football that included head coaching stints at Louisville (2010-13), Texas (2014-16) and South Florida (2017-19).

"He's a high character guy, great family, someone that I trust explicitly, but also a guy I just feel very strong about being in front of the team, being in a locker room and being at my side. He was the first hire and arguably one of the most, if not the most, important hire." - Head Coach Urban Meyer



Darrell Bevell

Title: Offensive Coordinator

NFL Experience: 21 | Jaguars Experience: 1 Last Position: Interim Head Coach (Lions)

· In his first season in Jacksonville after most recently serving as interim head coach/offensive coordinator in Detroit.

"I called 10 people about Darrell, and Brett Favre, who I've known for quite some time, when he made a comment, 'that's as good a coach as he's ever been around' and 'by the way I had my best year with him at Minnesota' and he said, 'Hire the guy.'" - Head Coach Urban Meyer



Joe Cullen

Title: Defensive Coordinator

NFL Experience: 15 | Jaguars Experience: 1 Last Position: Defensive Line Coach (Ravens)

• Has 32 years of coaching experience, including 14 years in the NFL with five different teams: Baltimore, Tampa Bay, Cleveland, Jacksonville (defensive line coach - 2010-12) and Detroit... Ravens allowed second-fewest rushing yards per game (97.1) and created the thrid-most takeaways (126) in the NFL during his time in Baltimore

"I've known Joe Cullen a long time. I've always studied his defensive line play. He's considered if not the best, one of the best defensive line coaches in the game." - Head Coach Urban Meyer

### **POSITION COACHES**



Nick Sorensen Special Teams Coordinator



Brian Schottenheimer Passing Game Coordinator



Tyler Bowen Tight Ends Coach



Sanjay Lal Wide Receivers Coach



Bernie Parmalee Running Backs Coach



**George Warhop**Offensive Line
Coach



**Chris Ash** Defensive Backs Coach - Safeties



**Joe Danna**Defensive Backs
Coach - Nickels



**Tosh Lupoi** Defensive Line Coach



Tim Walton Secondary Coach -Corners



**Zachary Orr** Outside Linebackers Coach



Carlos Polk Special Teams Assistant

### **PLAYER NOTES**

### FIRST IN CLASS

QB Trevor Lawrence has completed 81-of-142 passing attempts for five TDs through four games. He leads all rookie quarterbacks in passing touchdowns this season.

#### PASSING TOUCHDOWNS, ROOKIE QUARTERBACKS, 2021

RK.	PLAYER (TEAM)	PASSING TDs	PASS YARDS
1.	QB Trevor Lawrence (JAX)	5	873
2.	QB Zach Wilson (NYJ)	4	1,012
3.	QB Mac Jones (N.E.)	4	925
4.	QB Trey Lance (S.F.)	3	162
5.	QB Davis Mills (HOU)	2	357

### **44 77** Note the quote: On QB trevor lawrence

"I love Trevor Lawrence. I love everything about that guy. I know Jacksonville will, or does. Is he having some growing pains? Like I've always said from day one, this goes back 20 years, a quarterback gets a lot of the glory when you win and gets a lot of the fingers pointed at him when he loses. The one common characteristic of every great quarterback is he has a great team around him. Every great quarterback has that and we will do that, we are growing that right now. So, yeah that kid is unbelievable to coach. Everything about the guy is an A plus."

- HC Urban Meyer

### **DUAL THREAT**

In four games, QB Trevor Lawrence has rushed for 82 yards, the most among all rookie guarterbacks in the NFL.

Lawrence rushed eight times for 36 yards, including a 7-yard TD, in Week 4 at Cincinnati.

#### RUSHING YARDS, ROOKIE QUARTERBACKS, 2021

RK.	PLAYER (TEAM)	RUSHES	RUSH YARDS
1.	QB Trevor Lawrence (JAX)	17	82
2.	QB Justin Fields (CHI)	17	55
3.	QB Trey Lance (S.F.)	11	44
4.	QB Mac Jones (N.E.)	7	27
5.	QB Zach Wilson (N.Y.J.)	7	19

### KING JAMES

RB James Robinson surpassed 1,700 career scrimmage yards when he posted 76 yards from scrimmage in Week 4 at Cincinnati. Robinson has recorded the third-most scrimmage yards through a player's first 18 games in franchise history.

With 58 scrimmage yards on Sunday, Robinson would become the first undrafted player in NFL history to total at least 1,800 scrimmage yards in their first 19 career games.

### SCRIMMAGE YARDS, FIRST 18 CAREER GAMES, FRANCHISE HISTORY

RK.	PLAYER (YEAR)	RUSH YARDS	REC YARDS	SCRIMMAGE
1.	RB Leonard Fournette (201718)	1,354	436	1,790
2.	RB Fred Taylor (1998-99)	1,352	414	1,766
3.	RB James Robinson (2020-21)	1,308	434	1,742
4.	RB Maurice Jones-Drew (2006-07)	1,004	474	1,478
5.	RB T.J. Yeldon (2015-16)	940	385	1,325

### JR25

RB James Robinson switched his jersey number from No. 30 to No. 25 prior to this season, opting to return to the number he donned in pop warner, middle and high school.

While wearing No. 25, Robinson rushed for 9,045 yards at Rockford Lutheran High School, the most in Illinois High School Association history, and totaled 4,444 yards and 44 TDs in four seasons at Illinois State.

"I feel faster, but more importantly, I feel like me again," Robinson said. "It was my first number ever when I first started playing football. I never had another number other than 25 until I got 30. I broke the Illinois High School rushing record in that number. There's just a lot of memories with it."



After Robinson switched his jersey number, he vowed to reward fans for their loyalty. He plans to autograph more than 100 jerseys for supporters that purchased the No. 30.

"We just thought we should do something for the fans," Robinson said.
"I knew there were a lot of people that already bought the jerseys.
Signing the jerseys for the fans was the right thing to do."



I want to THANK YOU for all of the love With me changing my number to 25, I'd love to sign ANY of your #30 jerseys as a continued THANK YOU for all your support and buying my jersey. DM @JaguarsPR tonight with a picture of you wearing my jersey and we will be in touch!#DUUUVAL

### MR. CONSISTENCY

RB James Robinson recorded 76 scrimmage yards at Cincinnati, marking his 18th consecutive game with 50-plus scrimmage yards. He is one of three players in the NFL with an active streak of 15 or more consecutive games with at least 50 scrimmage yards, joining Titans RB Derrick Henry and Bengals RB Joe Mixon.

#### 50-PLUS SCRIMMAGE YARDS, CONSECUTIVE GAMES, ACTIVE STREAKS

RK.	PLAYER (TEAM)	STREAK (GAMES)
1.	RB Derrick Henry (TEN)	29
2.	RB Joe Mixon (CIN)	19
3.	RB James Robinson (JAX)	18

### **PLAYER NOTES**

### **MAGNIFICENT MARVIN**

WR Marvin Jones Jr. posted three receptions for 24 yards in Week 4 at Cincinnati, extending his streak of consecutive games with a reception to 101 contests. His 101-game streak is the sixth-longest active streak in the NFL.

### MOST CONSECUTIVE GAMES WITH A RECEPTION, ACTIVE STREAKS. NFL

RK.	PLAYER (TEAMS)	YEAR (S)	GAMES
1.	WR Antonio Brown (PIT/N.E./T.B.)	2010-21	140
2.	WR Julio Jones (ATL/TEN)	2011-21	130
	WR DeAndre Hopkins (HOU/ARI)	2013-21	130
4.	TE Travis Kelce (K.C.)	2014-21	114
5.	WR Jarvis Landry (CLE)	2014-21	113
6.	WR Marvin Jones Jr. (CIN/DET/JAX)	2013-21	101

During Jones' 101-game streak, he has recorded 418 receptions for 5,962 yards and 51 TDs. Jones has caught passes from seven different quarterbacks, including 20 from QB Trevor Lawrence.

### MARVIN JONES JR., OCT. 6, 2013-SEPT. 30, 2021, RECEPTIONS BY QUARTERBACK

QUARTERBACK	TEAM (YEAR)	COMPLETIONS TO JONES
Andy Dalton	Cincinnati (2013-15)	91
A.J. McCarron	Cincinnati (2015)	18
Matthew Stafford	Detroit (2016-20)	263
David Blough	Detroit (2019)	6
Jeff Driskel	Detroit (2020)	14
Chase Daniel	Detroit (2020)	6
Trevor Lawrence	Jacksonville (2021)	20

Since 2013, Jones has caught 52 TDs, which is the tied for the sixth-most in the NFL during that span.

RK.	PLAYER (TEAMS)	RECEIVING TDS
1.	WR Antonio Brown (PIT/N.E./T.B.)	73
2.	WR Mike Evans (T.B.)	63
	WR DeAndre Hopkins (HOU/ARI)	63
	WR Davante Adams (G.B.)	63
5.	TE Jimmy Graham (N.O/SEA/G.B.)	57
6.	WR Marvin Jones Jr. (CIN/DET/JAX)	52
	TE Rob Gronkowski (N.E./T.B.)	52
8.	WR Odell Beckham (NYG/CLE)	51
	WR Tyreek Hill (K.C.)	51
	TE Travis Kelce (K.C.)	51

### OL RELIABLE

OL Jawaan Taylor has played in every offensive snap (2,397) since being drafted in 2019. Taylor is the only Jaguars player on offense or defense to appear in every snap from scrimmage since 2019, and his 2,397 snaps are the most among all offensive linemen in the AFC during that span.

#### MOST OFFENSIVE SNAPS OFFENSIVE LINEMEN, 2019-2021, AFC

RK.	PLAYER (TEAM(S))	GAMES	SNAPS
1.	OL Jawaan Taylor (JAX)	36	2,397
2.	OL Mark Glowinski (IND)	36	2,387
3.	OL Orlando Brown Jr. (BAL/K.C.)	36	2,347
4.	OL Bradley Bozeman (BAL)	36	2,344
5.	OL Joel Bitonio (CLE)	36	2,329

### SPECIAL TEAMS PLAYER OF THE MONTH

WR Jamal Agnew became the second player in franchise history to win AFC Special Teams Player of the Month after earning the honor for his performance in September. Agnew posted two special teams return TDs: a 102-yard kickoff return against Denver in Week 2 and a 109-yard score on a failed field goal in Week 3 against Arizona. His heroics against the Cardinals marked the longest play in franchise history, surpassing his 102-yard return the week prior. Agnew leads the NFL in special teams return TDs and punt return average since entering the NFL in 2017.

#### SPECIAL TEAMS RETURN TDs, 2017-21

RK.	PLAYER	PR TD	KR TD	TOTAL
1.	WR Jamal Agnew	4	2	7*
2.	WR Jakeem Grant	2	2	4
3.	WR Cordarrelle Patterson	0	3	3

\* One missed field goal returned for a TD

#### LONGEST SCORING PLAYS, FRANCHISE HISTORY

RK.	PLAYER	GAME	YARDS
1.	WR Jamal Agnew	9/26/21 vs. ARI	109 (TD)
2.	WR Jamal Agnew	9/19/21 vs. DEN	102 (TD)
3.	WR Marqise Lee	12/18/16 at HOU	100 (TD)
	RB Maurice Jones-Drew	11/4/07 at N.O.	100 (TD)

### HIGHEST PUNT RETURN AVG., MIN. 50 PUNT RETURNS, NFL, 2017-PRESENT

RK.	PLAYER (TEAMS)	AVG.	YDS.	PR
1.	WR <b>Jamal Agnew</b> (DET/JAX)	11.2	870	78
2.	WR Deonte Harrris (N.O.)	10.6	592	53
3.	RB Tarik Cohen (CHI)	10.3	985	58

### **44 77** NOTE THE QUOTES: ON JAMAL AGNEW

"Jamal Agnew is an absolute beast. This dude has been making play after play after play. He is the returner, he is out here taking back field goals to the crib, now he is catching as a wide receiver and he could play running back too if he wanted to. Shoutout to Jamal Agnew who is doing his thing, he is the ultimate x-factor right now."

- Former NFL WR and NFL Network Analyst Nate Burleson

#### HASTA LA VISKA

WR Laviska Shenault Jr. recorded a team-high six receptions for a career-high 99 yards in Week 4 at Cincinnati, the second-year wideout also had 11 yards rushing on one attempt. Shenault's 110 scrimmage yards were a career high, and Shenault joined RB Maurice Jones-Drew (twice), WR Matt Jones, RB Fred Taylor, WR Mike Thomas and WR Dede Westbrook (twice) as the only players in franchise history to post 90-plus receiving yards and 10-plus rushing yards in a single game.

Since entering the NFL in 2020, Shenault is one of five players in the league with at least 750 receiving yards and 100-plus rushing yards.

### PLAYERS WITH AT LEAST 750 RECEVING YARDS AND 100-PLUS RUSHING YARDS, NFL, 2020-21

PLAYER (TEAM(S)	RECEIVING YARDS	RUSHING YARDS
WR Tyreek Hill (K.C.)	1,729	153
WR Robert Woods (LAR)	1,108	173
WR Curtis Samuel (CAR/WAS)	870	200
RB Alvin Kamara (N.O.)	818	1,229
WR Laviska Shenault Jr. (JAX)	794	111



### **PLAYER NOTES**

### HOUSE CALL JAMAL

WR Jamal Agnew returned a missed field goal 109 yards for a TD on the final play of the second quarter in Week 3 against Arizona, tied for the longest TD in NFL history. He became one of three players to post a 109-yard TD in NFL history.

#### LONGEST TDs, NFL HISTORY

PLAYER (TEAM)	YARDS	YEAR
WR Jamal Agnew (JAX)	109	2021
WR Cordarrelle Patterson (MIN)	109	2013
CB Antonio Cromartie (S.D.)	109	2007

### REUNITED

S Rayshawn Jenkins and CB Shaquill Griffin are back together in the secondary after a 18-year hiatus. The two St. Petersburg natives played together for the Lakewood Junior Spartans at the age of 8.

Both signed with the Jaguars in the 2021 offseason.

"It's just unreal. It's unbelievable actually," Jenkins said. "Even our city, it was a big deal for our city just seeing us get to be on the same team again and just having someone that you've known all your life on the same team with you. That makes a difference as well, so that's pretty cool ... The chemistry's already there. There's no building of chemistry [needed]."

The St. Petersburg duo have each started all four games and picked up where they left off as youth teammates.

"It's like we didn't miss a beat," Griffin said. "I think that is the reason we are so close and continue to talk every day. It does not matter what it is, about football or about life, we are trying to watch each other grow. It's a brotherhood, he has been my brother since 5 years old."



### **FLYING HIGH**

S Andrew Wingard posted six tackles in Week 4 at Cincinnati to increase his total tackles to 26 this season, which is third on the team. He is one of just four safeties in the NFL with at least 25 total tackles and one interception on the season.

#### 25+ TOTAL TACKLES AND 1 INT, NFL SAFETIES, 2021

PLAYER (TEAM)	TACKLES	INT
S Quandre Diggs (SEA)	31	1
S Malcolm Jenkins (N.O.)	28	1
S Andrew Wingard (JAX)	26	1
S Antoine Winfield Jr. (T.B.)	25	1

### JOSHIN' AROUND

DE/OLB Josh Allen sacked Texans QB Tyrod Taylor in Week 1 and QB Teddy Bridgewater in Week 2 to increase his career sack total to 15.0. Allen's 15.0 sacks are tied for the second-most among Jaguars players through their first 28 games in franchise history.

### SACKS, FIRST 28 GAMES, FRANCHISE HISTORY

RK.	PLAYER	SACKS
1.	DE Yannick Ngakoue (2016-17)	18.0
2.	DE/OLB Josh Allen (2019-21)	15.0
3.	DE Tony Brackens (1996-97)	14.0
4.	LB Dante Fowler (2016-17)	10.5
5.	DE Ryan Davis (2012-15`)	10.0

Allen's 15.0 sacks since his rookie year are in the top five among the 2019 NFL draft class.

#### SACKS, 2019 DRAFT CLASS

RK.	PLAYER (TEAM)	GAMES	SACKS
1.	DE Brian Burns (CAR)	35	19.5
2.	DE Maxx Crosby (L.V.)	36	19.0
	DE Montez Sweat (WAS)	36	19.0
4.	DE/OLB Josh Allen (JAX)	28	15.0
5.	DE Nick Bosa (S.F.)	21	13.0

### **COOKE'S CORNER**

P Logan Cooke punted four times for 183 yards and had three punts downed inside the 20-yard line in Week 4 at Cincinnati. His 45.7 net punting average leads all NFL punters in 2021 while his eight punts downed inside the 20 are tied for fourth.

#### NET PUNTING AVERAGE (MIN. 5 PUNTS), NFL, 2021

RK.	PLAYER (TEAM)	PUNTS	NET AVG.	INSIDE 20
1.	P Logan Cooke (JAX)	20	45.7	8
2.	P Andy Lee (ARI)	14	45.1	4
3.	P Jack Fox (DET)	14	45.0	7
4.	P Bryan Anger (DAL)	12	44.8	6

### THE DUUUVAL DEFENSE

The Jaguars defense limited the Bengals to 3.5 yards per carry on 22 attempts in Week 4. Through four games this year, Jacksonville has allowed 3.46 yards per carry, the fifth-lowest mark in the NFL.

#### DEFENSIVE RUSHING AVERAGE, NFL, 2021

RK.	TEAM	RUSHES	YARDS	RUSH AVG.
1.	Tampa Bay Buccaneers	70	190	2.71
2.	Cleveland Browns	87	266	3.06
3.	New Orleans Saints	85	264	3.11
4.	Buffalo Bills	84	272	3.24
5.	Jacksonville Jaguars	123	425	3.46

# **TEAM RANKINGS**

	AMERICAN	<b>FOOTBALL CON</b>	FERENCE			
	TOTAL	OFFENSE RUSH	PASS	TOTAL	DEFENSE RUSH	DACC
Baltimore Ravens	TOTAL 2	2	5	101AL	4	<b>PASS</b> 14
Buffalo Bills	4	4	4	*1	2	*1
Cincinnati Bengals	10	10	10	5	6	8 T
Cleveland Browns	7	*1	12	2	*1	2
Denver Broncos	8	6	8	3	3	5
Houston Texans	15	11	15	14	14	12
Indianapolis Colts	9	8	11	6	9	6
Jacksonville Jaguars	11 *1	7	13	15	8	16
Kansas City Chiefs Las Vegas Raiders	3	5 12	2 *1	16 12	16 12	15 8 T
Los Angeles Chargers	6	9	3	7	15	4
Miami Dolphins	16	13	16	13	13	10
New England Patriots	12	15	7	4	10	3
New York Jets	14	14	14	8	11	7
Pittsburgh Steelers	13	16	6	9	7	11
Tennessee Titans	5	3	9	10	5	13
	NATIONAL	FOOTBALL CON	FERENCE			
	TOTAL	OFFENSE	DACC	T0T41	DEFENSE	DACC
Arizona Cardinala	TOTAL *1	RUSH	PASS	TOTAL	RUSH	PASS
Arizona Cardinals	*1 13	2 15	2 13		14 9	5 10
Carolina Panthers	6	8	5	*1	4	*1
Chicago Bears	16	6 4 T	16	5	6	6
Dallas Cowboys	2	*1	9	13	3	15
Detroit Lions	10	11	10	9	12	7
Green Bay Packers	14	14	14	2	5	3
Los Angeles Rams	5	13	3	14	11	11
Minnesota Vikings	8	7	7	12	13	8
New Orleans Saints	15	3	15	4	2	12
New York Giants	7	12	4	10	10	9
Philadelphia Eagles	4	4 T	6	6	15	2
San Francisco 49ers	9 11	6 9	8	3	7	4
Seattle Seahawks Tampa Bay Buccaneers	3	16	11 *1	16 8	16 *1	13 16
Washington Football Team	12	10	12	15	8	14
Tracining to 1 1 octour 1 can 1		AL FOOTBALL LE				
		OFFENSE			DEFENSE	
	TOTAL					
		RUSH	PASS	TOTAL	RUSH	PASS
Arizona Cardinals	*1	6	3	15	26	11
Atlanta Falcons	*1 24	6 25	3 20	15 23	26 18	11 21
Atlanta Falcons	*1 24 4	6 25 3	3 20 13	15 23 18	26 18 7	11 21 24
Atlanta Falcons	*1 24 4 6	6 25 3 5	3 20 13 12	15 23 18 *1	26 18 7 4	11 21 24 *1
Atlanta Falcons Baltimore Ravens Buffalo Bills Carolina Panthers	*1 24 4 6 13	6 25 3 5 16 T	3 20 13 12 8	15 23 18 *1 3	26 18 7 4 10	11 21 24 *1 2
Atlanta Falcons Baltimore Ravens Buffalo Bills Carolina Panthers Chicago Bears	*1 24 4 6 13 32	6 25 3 5 16 T 9 T	3 20 13 12 8 32	15 23 18 *1 3	26 18 7 4 10 14	11 21 24 *1 2 15
Atlanta Falcons Baltimore Ravens Buffalo Bills Carolina Panthers Chicago Bears Cincinnati Bengals	*1 24 4 6 13	6 25 3 5 16 T	3 20 13 12 8	15 23 18 *1 3	26 18 7 4 10	11 21 24 *1 2
Atlanta Falcons Baltimore Ravens Buffalo Bills Carolina Panthers Chicago Bears	*1 24 4 6 13 32 22	6 25 3 5 16 T 9 T 22	3 20 13 12 8 32 23	15 23 18 *1 3 12 7	26 18 7 4 10 14 9	11 21 24 *1 2 15 13 T
Atlanta Falcons Baltimore Ravens Buffalo Bills Carolina Panthers Chicago Bears Cincinnati Bengals Cleveland Browns	*1 24 4 6 13 32 22	6 25 3 5 16 T 9 T 22 *1	3 20 13 12 8 32 23 26	15 23 18 *1 3 12 7 2	26 18 7 4 10 14 9 3	11 21 24 *1 2 15 13 T 3
Atlanta Falcons Baltimore Ravens Buffalo Bills Carolina Panthers Chicago Bears Cincinnati Bengals Cleveland Browns Dallas Cowboys	*1 24 4 6 13 32 22 12 3	6 25 3 5 16 T 9 T 22 *1 2	3 20 13 12 8 32 23 26 14	15 23 18 *1 3 12 7 2	26 18 7 4 10 14 9 3	11 21 24 *1 2 15 13 T 3
Atlanta Falcons Baltimore Ravens Buffalo Bills Carolina Panthers Chicago Bears Cincinnati Bengals Cleveland Browns Dallas Cowboys Denver Broncos Detroit Lions Green Bay Packers	*1 24 4 6 13 32 22 12 3 17 18	6 25 3 5 16 T 9 T 22 *1 2 11 20 24	3 20 13 12 8 32 23 26 14 21 15	15 23 18 *1 3 12 7 2 26 4 21	26 18 7 4 10 14 9 3 6 5 24	11 21 24 *1 2 15 13 T 3 31 6 16
Atlanta Falcons Baltimore Ravens Buffalo Bills Carolina Panthers Chicago Bears Cincinnati Bengals Cleveland Browns Dallas Cowboys Denver Broncos Detroit Lions Green Bay Packers Houston Texans	*1 24 4 6 13 32 22 12 3 17 18 25 30	6 25 3 5 16 T 9 T 22 *1 2 11 20 24 26	3 20 13 12 8 32 23 26 14 21 15 24	15 23 18 *1 3 12 7 2 26 4 21 6 28	26 18 7 4 10 14 9 3 6 5 24 12 28	11 21 24 *1 2 15 13 T 3 31 6 16 8
Atlanta Falcons Baltimore Ravens Buffalo Bills Carolina Panthers Chicago Bears Cincinnati Bengals Cleveland Browns Dallas Cowboys Denver Broncos Detroit Lions Green Bay Packers Houston Texans Indianapolis Colts	*1 24 4 6 13 32 22 12 3 17 18 25 30 21	6 25 3 5 16 T 9 T 22 *1 2 11 20 24 26 15	3 20 13 12 8 32 23 26 14 21 15 24 29	15 23 18 *1 3 12 7 2 26 4 21 6 28 8	26 18 7 4 10 14 9 3 6 5 24 12 28 15	11 21 24 *1 2 15 13 T 3 31 6 16 8 22
Atlanta Falcons Baltimore Ravens Buffalo Bills Carolina Panthers Chicago Bears Cleveland Browns Dallas Cowboys Denver Broncos Detroit Lions Green Bay Packers Houston Texans Indianapolis Colts Jacksonville Jaguars	*1 24 4 6 13 32 22 12 3 17 18 25 30 21	6 25 3 5 16 T 9 T 22 *1 2 11 20 24 26 15 13 T	3 20 13 12 8 32 23 26 14 21 15 24 29 25 27	15 23 18 *1 3 12 7 2 26 4 21 6 28 8	26 18 7 4 10 14 9 3 6 5 24 12 28 15 13	11 21 24 *1 2 15 13 T 3 31 6 16 8 22 9
Atlanta Falcons Baltimore Ravens Buffalo Bills Carolina Panthers Chicago Bears Cincinnati Bengals Cleveland Browns Dallas Cowboys Denver Broncos Detroit Lions Green Bay Packers Houston Texans Indianapolis Colts Jacksonville Jaguars Kansas City Chiefs	*1 24 4 6 13 32 22 12 3 17 18 25 30 21 23	6 25 3 5 16 T 9 T 22 *1 2 11 20 24 26 15 13 T	3 20 13 12 8 32 23 26 14 21 15 24 29 25 27 5	15 23 18 *1 3 12 7 2 26 4 21 6 28 8 30	26 18 7 4 10 14 9 3 6 5 24 12 28 15 13 30	11 21 24 *1 2 15 13 T 3 31 6 16 8 22 9
Atlanta Falcons Baltimore Ravens Buffalo Bills Carolina Panthers Chicago Bears Cincinnati Bengals Cleveland Browns Dallas Cowboys Denver Broncos Detroit Lions Green Bay Packers Houston Texans Indianapolis Colts Jacksonville Jaguars Kansas City Chiefs Las Vegas Raiders	*1 24 4 6 13 32 22 12 3 17 18 25 30 21 23 2 5	6 25 3 5 16 T 9 T 22 *1 2 11 20 24 26 15 13 T 8 27	3 20 13 12 8 32 23 26 14 21 15 24 29 25 27 5	15 23 18 *1 3 12 7 2 26 4 21 6 28 8 30 31	26 18 7 4 10 14 9 3 6 5 24 12 28 15 13 30 23	11 21 24 *1 2 15 13 T 3 31 6 16 8 22 9
Atlanta Falcons Baltimore Ravens Buffalo Bills Carolina Panthers Chicago Bears Cincinnati Bengals Cleveland Browns Dallas Cowboys Denver Broncos Detroit Lions Green Bay Packers Houston Texans Indianapolis Colts Jacksonville Jaguars Kansas City Chiefs Las Vegas Raiders Los Angeles Chargers	*1 24 4 6 13 32 22 12 3 17 18 25 30 21 23 2 5	6 25 3 5 16 T 9 T 22 *1 2 11 20 24 26 15 13 T 8 27 16 T	3 20 13 12 8 32 23 26 14 21 15 24 29 25 <b>27</b> 5 2	15 23 18 *1 3 12 7 2 26 4 21 6 28 8 30 31 19 9	26 18 7 4 10 14 9 3 6 5 24 12 28 15 13 30 23 29	11 21 24 *1 2 15 13 T 3 31 6 16 8 22 9 30 27 13 T
Atlanta Falcons Baltimore Ravens Buffalo Bills Carolina Panthers Chicago Bears Cincinnati Bengals Cleveland Browns Dallas Cowboys Denver Broncos Detroit Lions Green Bay Packers Houston Texans Indianapolis Colts Jacksonville Jaguars Las Vegas Raiders Los Angeles Chargers Los Angeles Rams	*1 24 4 6 13 32 22 12 3 17 18 25 30 21 23 2 5	6 25 3 5 16 T 9 T 22 *1 2 11 20 24 26 15 <b>13 T</b> 8 27 16 T 23	3 20 13 12 8 32 23 26 14 21 15 24 29 25 <b>27</b> 5 2	15 23 18 *1 3 12 7 2 26 4 21 6 28 8 30 31 19 9 27	26 18 7 4 10 14 9 3 6 5 24 12 28 15 13 30 23 29 21	11 21 24 *1 2 15 13 T 3 31 6 16 8 22 9 <b>30</b> 27 13 T 5
Atlanta Falcons Baltimore Ravens Buffalo Bills Carolina Panthers Chicago Bears Cincinnati Bengals Cleveland Browns Dallas Cowboys Denver Broncos Detroit Lions Green Bay Packers Houston Texans Indianapolis Colts Jacksonville Jaguars Kansas City Chiefs Las Vegas Raiders Los Angeles Chargers	*1 24 4 6 13 32 22 12 3 17 18 25 30 21 23 2 5 11	6 25 3 5 16 T 9 T 22 *1 2 11 20 24 26 15 13 T 8 27 16 T	3 20 13 12 8 32 23 26 14 21 15 24 29 25 <b>27</b> 5 2	15 23 18 *1 3 12 7 2 26 4 21 6 28 8 30 31 19 9	26 18 7 4 10 14 9 3 6 5 24 12 28 15 13 30 23 29	11 21 24 *1 2 15 13 T 3 31 6 16 8 22 9 <b>30</b> 27 13 T
Atlanta Falcons Baltimore Ravens Buffalo Bills Carolina Panthers Chicago Bears Cincinnati Bengals Cleveland Browns Dallas Cowboys Denver Broncos Detroit Lions Green Bay Packers Houston Texans Indianapolis Colts Jacksonville Jaguars Kansas City Chiefs Las Vegas Raiders Los Angeles Chargers Los Angeles Rams Miami Dolphins	*1 24 4 6 13 32 22 12 3 17 18 25 30 21 23 2 5 11 10 31	6 25 3 5 16 T 9 T 22 *1 2 11 20 24 26 15 13 T 8 27 16 T 23 28	3 20 13 12 8 32 23 26 14 21 15 24 29 25 <b>27</b> 5 2 6 4	15 23 18 *1 3 12 7 2 26 4 21 6 28 8 30 31 19 9 27	26 18 7 4 10 14 9 3 6 5 24 12 28 15 <b>13</b> 30 23 29 21 27	11 21 24 *1 2 15 13 T 3 31 6 16 8 22 9 <b>30</b> 27 13 T 5
Atlanta Falcons Baltimore Ravens Buffalo Bills Carolina Panthers Chicago Bears Clincinnati Bengals Cleveland Browns Dallas Cowboys Denver Broncos Detroit Lions Green Bay Packers Houston Texans Indianapolis Colts Jacksonville Jaguars Kansas City Chiefs Las Vegas Raiders Los Angeles Chargers Los Angeles Chargers Miami Dolphins Minnesota Vikings New England Patriots New Orleans Saints	*1 24 4 6 13 32 22 12 3 17 18 25 30 21 23 2 5 11 10 31 15 26 28	6 25 3 5 16 T 9 T 22 *1 2 11 20 24 26 15 13 T 8 27 16 T 23 28 13 T 31 7	3 20 13 12 8 32 23 26 14 21 15 24 29 25 <b>27</b> 5 2 6 4 30 10 17	15 23 18 *1 3 12 7 2 26 4 21 6 28 8 30 31 19 9 27 24 25 T 5 11	26 18 7 4 10 14 9 3 6 5 24 12 28 15 13 30 23 29 21 27 25 19 2	11 21 24 *1 2 15 13 T 3 31 6 16 8 22 9 30 27 13 T 5 25 17
Atlanta Falcons Baltimore Ravens Buffalo Bills Carolina Panthers Chicago Bears Clincinnati Bengals Cleveland Browns Dallas Cowboys Denver Broncos Detroit Lions Green Bay Packers Houston Texans Indianapolis Colts Jacksonville Jaguars Kansas City Chiefs Las Vegas Raiders Los Angeles Chargers Los Angeles Rams Miami Dolphins Minnesota Vikings New England Patriots New Orleans Saints New York Giants	*1 24 4 6 13 32 22 12 3 17 18 25 30 21 23 2 5 11 10 31 15 26 28 14	6 25 3 5 16 T 9 T 22 *1 2 11 20 24 26 15 13 T 8 27 16 T 23 28 13 T 31 7 21	3 20 13 12 8 32 23 26 14 21 15 24 29 25 <b>27</b> 5 2 6 4 30 10 17	15 23 18 *1 3 12 7 2 26 4 21 6 28 8 30 31 19 9 27 24 25 T 5 11	26 18 7 4 10 14 9 3 6 5 24 12 28 15 13 30 23 29 21 27 25 19 2 20	11 21 24 *1 2 15 13 T 3 31 6 16 8 22 9 30 27 13 T 5 25 17
Atlanta Falcons Baltimore Ravens Buffalo Bills Carolina Panthers Chicago Bears Clincinnati Bengals Cleveland Browns Dallas Cowboys Denver Broncos Detroit Lions Green Bay Packers Houston Texans Indianapolis Colts Jacksonville Jaguars Kansas City Chiefs Las Vegas Raiders Los Angeles Chargers Los Angeles Rams Miami Dolphins Minnesota Vikings New England Patriots New Orleans Saints New York Giants New York Jets	*1 24 4 6 13 32 22 12 3 17 18 25 30 21 23 2 5 11 10 31 15 26 28 14 29	6 25 3 5 16 T 9 T 22 *1 2 11 20 24 26 15 13 T 8 27 16 T 23 28 13 T 31 7 21 29	3 20 13 12 8 32 23 26 14 21 15 24 29 25 <b>27</b> 5 2 6 4 30 10 17 31 7	15 23 18 *1 3 12 7 2 26 4 21 6 28 8 30 31 19 9 27 24 25 T 5 11 22 13	26 18 7 4 10 14 9 3 6 5 24 12 28 15 13 30 23 29 21 27 25 19 2 20 22	11 21 24 *1 2 15 13 T 3 31 6 16 8 22 9 30 27 13 T 5 25 17 18 4 26 20 12
Atlanta Falcons Baltimore Ravens Buffalo Bills Carolina Panthers Chicago Bears Clincinnati Bengals Cleveland Browns Dallas Cowboys Denver Broncos Detroit Lions Green Bay Packers Houston Texans Indianapolis Colts Jacksonville Jaguars Kansas City Chiefs Las Vegas Raiders Los Angeles Chargers Los Angeles Rams Miami Dolphins Minnesota Vikings New England Patriots New Orleans Saints New York Giants New York Giants New York Jets Philadelphia Eagles	*1 24 4 6 13 32 22 12 3 17 18 25 30 21 23 2 5 11 10 31 15 26 28 14 29 8	6 25 3 5 16 T 9 T 22 *1 2 11 20 24 26 15 13 T 8 27 16 T 23 28 13 T 31 7 21 29 9 T	3 20 13 12 8 32 23 26 14 21 15 24 29 25 <b>27</b> 5 2 6 4 30 10 17 31 7 28 9	15 23 18 *1 3 12 7 2 26 4 21 6 28 8 30 31 19 9 27 24 25 T 5 11 22 13 14	26 18 7 4 10 14 9 3 6 5 24 12 28 15 13 30 23 29 21 27 25 19 2 20 22 31	11 21 24 *1 2 15 13 T 3 31 6 16 8 22 9 30 27 13 T 5 25 17 18 4 26 20 12 7
Atlanta Falcons Baltimore Ravens Buffalo Bills Carolina Panthers Chicago Bears Cleveland Browns Dallas Cowboys Denver Broncos Detroit Lions Green Bay Packers Houston Texans Indianapolis Colts Jacksonville Jaguars Kansas City Chiefs Las Vegas Raiders Los Angeles Rams Miami Dolphins Minnesota Vikings New England Patriots New Orleans Saints New York Giants New York Giants Philadelphia Eagles Pittsburgh Steelers	*1 24 4 6 13 32 22 12 3 17 18 25 30 21 23 2 5 11 10 31 15 26 28 14 29 8 27	6 25 3 5 16 T 9 T 22 *1 2 11 20 24 26 15 13 T 8 27 16 T 23 28 13 T 31 7 21 29 9 T 32	3 20 13 12 8 32 23 26 14 21 15 24 29 25 27 5 2 6 4 30 10 17 31 7 28 9	15 23 18 *1 3 12 7 2 26 4 21 6 28 8 30 31 19 9 27 24 25 T 5 11 22 13 14 16	26 18 7 4 10 14 9 3 6 5 24 12 28 15 13 30 23 29 21 27 25 19 2 20 22 31 11	11 21 24 *1 2 15 13 T 3 31 6 16 8 22 9 30 27 13 T 5 25 17 18 4 26 20 12 7
Atlanta Falcons Baltimore Ravens Buffalo Bills Carolina Panthers Chicago Bears Cleveland Browns Dallas Cowboys Denver Broncos Detroit Lions Green Bay Packers Houston Texans Indianapolis Colts Jacksonville Jaguars Kansas City Chiefs Las Vegas Raiders Los Angeles Chargers Los Angeles Rams Miami Dolphins Minnesota Vikings New England Patriots New Orleans Saints New York Giants New York Jets Pittsburgh Steelers San Francisco 49ers	*1 24 4 6 13 32 22 12 3 17 18 25 30 21 23 2 5 11 10 31 15 26 28 14 29 8 27 16	6 25 3 5 16 T 9 T 22 *1 2 11 20 24 26 15 13 T 8 27 16 T 23 28 13 T 31 7 21 29 9 T 32 12	3 20 13 12 8 32 23 26 14 21 15 24 29 25 <b>27</b> 5 2 6 4 30 10 17 31 7 28 9	15 23 18 *1 3 12 7 2 26 4 21 6 28 8 30 31 19 9 27 24 25 T 5 11 22 13 14 16 10	26 18 7 4 10 14 9 3 6 5 24 12 28 15 13 30 23 29 21 27 25 19 2 20 22 31 11 16	11 21 24 *1 2 15 13 T 3 31 6 16 8 22 9 30 27 13 T 5 25 17 18 4 26 20 12 7 19 10
Atlanta Falcons Baltimore Ravens Buffalo Bills Carolina Panthers Chicago Bears Cleveland Browns Dallas Cowboys Denver Broncos Detroit Lions Green Bay Packers Houston Texans Indianapolis Colts Jacksonville Jaguars Kansas City Chiefs Las Vegas Raiders Los Angeles Chargers Los Angeles Chargers Miami Dolphins Minnesota Vikings New England Patriots New Orleans Saints New York Jets Philadelphia Eagles Pittsburgh Steelers San Francisco 49ers Seattle Seahawks	*1 24 4 6 13 32 22 12 3 17 18 25 30 21 23 2 5 11 10 31 15 26 28 14 29 8 27 16 19	6 25 3 5 16 T 9 T 22 *1 2 11 20 24 26 15 13 T 8 27 16 T 23 28 13 T 31 7 21 29 9 T 32 12 18	3 20 13 12 8 32 23 26 14 21 15 24 29 25 <b>27</b> 5 2 6 4 30 10 17 31 7 28 9	15 23 18 *1 3 12 7 2 26 4 21 6 28 8 30 31 19 9 27 24 25 T 5 11 22 13 14 16 10 T 32	26 18 7 4 10 14 9 3 6 5 24 12 28 15 13 30 23 29 21 27 25 19 2 20 22 31 11 16 32	11 21 24 *1 2 15 13 T 3 31 6 16 8 22 9 30 27 13 T 5 25 17 18 4 26 20 12 7 19 10 28
Atlanta Falcons Baltimore Ravens Buffalo Bills Carolina Panthers Chicago Bears Clincinnati Bengals Cleveland Browns Dallas Cowboys Denver Broncos Detroit Lions Green Bay Packers Houston Texans Indianapolis Colts Jacksonville Jaguars Kansas City Chiefs Las Vegas Raiders Los Angeles Chargers Los Angeles Rams Miami Dolphins Minnesota Vikings New England Patriots New Orleans Saints New York Jets Philadelphia Eagles Pittsburgh Steelers San Francisco 49ers Seattle Seahawks Tampa Bay Buccaneers	*1 24 4 6 13 32 22 12 3 17 18 25 30 21 23 2 5 11 10 31 15 26 28 14 29 8 27 16 19 7	6 25 3 5 16 T 9 T 22 *1 2 11 20 24 26 15 13 T 8 27 16 T 23 28 13 T 31 7 21 29 9 T 32 12 18 30	3 20 13 12 8 32 23 26 14 21 15 24 29 25 <b>27</b> 5 2 6 4 30 10 17 31 7 28 9 16 11	15 23 18 *1 3 12 7 2 26 4 21 6 28 8 30 31 19 9 27 24 25 T 5 11 22 13 14 16 10 T 32 20	26 18 7 4 10 14 9 3 6 5 24 12 28 15 13 30 23 29 21 27 25 19 2 20 22 31 11 16 32 *1	11 21 24 *1 2 15 13 T 3 31 6 16 8 22 9 30 27 13 T 5 25 17 18 4 26 20 12 7 19 10 28 32
Atlanta Falcons Baltimore Ravens Buffalo Bills Carolina Panthers Chicago Bears Cleveland Browns Dallas Cowboys Denver Broncos Detroit Lions Green Bay Packers Houston Texans Indianapolis Colts Jacksonville Jaguars Kansas City Chiefs Las Vegas Raiders Los Angeles Chargers Los Angeles Chargers Miami Dolphins Minnesota Vikings New England Patriots New Orleans Saints New York Jets Philadelphia Eagles Pittsburgh Steelers San Francisco 49ers Seattle Seahawks	*1 24 4 6 13 32 22 12 3 17 18 25 30 21 23 2 5 11 10 31 15 26 28 14 29 8 27 16 19	6 25 3 5 16 T 9 T 22 *1 2 11 20 24 26 15 13 T 8 27 16 T 23 28 13 T 31 7 21 29 9 T 32 12 18	3 20 13 12 8 32 23 26 14 21 15 24 29 25 <b>27</b> 5 2 6 4 30 10 17 31 7 28 9	15 23 18 *1 3 12 7 2 26 4 21 6 28 8 30 31 19 9 27 24 25 T 5 11 22 13 14 16 10 T 32	26 18 7 4 10 14 9 3 6 5 24 12 28 15 13 30 23 29 21 27 25 19 2 20 22 31 11 16 32	11 21 24 *1 2 15 13 T 3 31 6 16 8 22 9 30 27 13 T 5 25 17 18 4 26 20 12 7



# **JAGUARS 2021 STATS**

		(LOOL)	AIN JE	AJUN V	VEER 4 /	HINOC	JOIL II	IURSDA'	I, JLF
				l	IRBAN ME	YER (4 G	AMES)		
WON 0, LOST 4									GAMES
09/12	L	21-37			Houston				8,105
09/19	L	13-23		De	nver			5	8,461
09/26	L	19-31		Ar	izona			5	8,012
09/30	L	21-24		at	Cincinnati			6	3,198
		202	1 TEA	M STATI	STICS				
						J	AX	0	PP.
FIRST DOWNS							73		88
Rushing							29		27
Passing							37		54
Penalty	_						. 7		. 7
Third Down-I						15,			/50
Third Down E							3%		.0%
Fourth Down							4/5		4/4
Fourth Down	<ul> <li>Efficiency</li> </ul>						0%	100	
TOTAL NET YARDS							286		674
Avg. Per Gan	ne						1.5		8.5
Total Plays							239		261
Avg. Per Play	y						5.4		6.4
NET YARDS RUSHING							49		425
Avg. Per Gan						11	2.3		16.3
Total Rushes							91		123
Avg. Per Rus	ih						4.9	_	3.5
NET YARDS PASSING							37		249
Avg. Per Gan	ne						9.3		2.3
Sacked/Yard	is Lost						/36		/34
Gross Yards							373		283
Attempts/Co						142,		133/	
Pct. of Comp						57.	0%	75	.2%
Had Intercep	ted					/-	7		. 1
PUNTS/AVERAGE						20/4		18/4	
Net Punting	Average						5.7		3.8
PUNT RETURN/AVG.							3.3		9.1
KICKOFF RETURN/AVO						4/4		4/2	
INTERCEPTION RETURI PENALTIES/YARDS	N/AVG.					1/2 23/2	3.U	7/1 28/:	1.9
									247 2/0
FUMBLES/BALL LOST FOUCHDOWNS						•	5/2 11		2/U 13
							4		6
Rushing							5		6
							2		1
Passing									
Returns	DTC						/10	12	/12
Returns EXTRA POINTS/ATTEM							/10 1/1		/13
Returns EXTRA POINTS/ATTEM TWO POINT CONVERSI	ON/ATT.					Ć	)/1	i	0/0
Returns EXTRA POINTS/ATTEM FWO POINT CONVERSI FIELD GOALS/ATTEMP	ON/ATT. TS					Ć		8	
Returns EXTRA POINTS/ATTEM FWO POINT CONVERSI FIELD GOALS/ATTEMP AVG. TIME OF POSSES!	ON/ATT. TS	01		02	03	( ( 25	)/1 )/3 :29	8 34	0/0 /10 ::31
Returns EXTRA POINTS/ATTEM FWO POINT CONVERSI FIELD GOALS/ATTEMP AVG. TIME OF POSSESS SCORE BY PERIODS	ON/ATT. TS	Q1 14		<b>Q2</b> 27	Q3 13	Q4	)/1 )/3 :29	8 34 OT	0/0 /10 ::31 PT
Returns EXTRA POINTS/ATTEM FWO POINT CONVERSI FIELD GOALS/ATTEMP	ON/ATT. TS	14		27	13	25 04 20	)/1 )/3 :29	8 34 OT 0	0/0 /10 :31 PT
Returns EXTRA POINTS/ATTEM FWO POINT CONVERSI FIELD GOALS/ATTEMP AVG. TIME OF POSSESS SCORE BY PERIODS FEAM DPPONENTS	ON/ATT. TS SION	14 24		27 20	13 48	25 Q4 20 23	)/1 )/3 :29	8 34 0 0 0	0/0 /10 :31 PT 7
Returns EXTRA POINTS/ATTEM IVO POINT CONVERSI FIELD GOALS/ATTEMP AVG. TIME OF POSSESS SCORE BY PERIODS TEAM JPPONENTS GOORING	ON/ATT. TS SION	14 24	PA	27 20 RT	13 48 <b>K-PAT</b>	25 Q4 20 23 FG	0/1 0/3 :29	8 34 OT 0 0 S	0/0 /10 :31 PT 7 11
Returns EXTRA POINTS/ATTEM ITWO POINT CONVERSI FIELD GOALS/ATTEMP AVG. TIME OF POSSESS SCORE BY PERIODS TEAM OPPONENTS SCORING J. Robinson	ON/ATT. TS SION	14 24 <b>RU</b> 3	<b>PA</b> 0	27 20 <b>RT</b> 0	13 48 <b>K-PAT</b> 0/0	25 Q4 20 23 FG 0/0	0/1 0/3 :29 0 1 0	84 34 0T 0 0 0	0/0 /10 :31 PT 7 11 PT
Returns EXTRA POINTS/ATTEM TWO POINT CONVERSI FIELD GOALS/ATTEMP AVG. TIME OF POSSESS SCORE BY PERIODS FEAM DPPOMENTS GORING J. Robinson J. Agnew	ON/ATT. TS SION	14 24 <b>RU</b> 3 0	<b>PA</b> 0 0	27 20 <b>RT</b> 0 2	13 48 <b>K-PAT</b> 0/0 0/0	25 Q4 20 23 FG 0/0 0/0	0/1 0/3 :29 	8 34 34 0T 0 0 0 S 0 0 0	0/0 /10 :31 7 11 PT 1 1
Returns EXTRA POINTS/ATTEM WO POINT CONVERSI IELD GOALS/ATTEMP WOG. TIME OF POSSES: SCORE BY PERIODS TEAM DPPONENTS CORING I. Robinson J. Agnew J. Chark Jr.	ON/ATT. TS SION  TD  3 2 2	14 24 <b>RU</b> 3 0	<b>PA</b> 0 0 2	27 20 <b>RT</b> 0 2 0	13 48 <b>K-PAT</b> 0/0 0/0 0/0	25 Q4 20 23 FG 0/0 0/0 0/0	0/1 0/3 :29 	8 34 0T 0 0 0 S 0 0	0/0 /10 :31 PT 7 11 PT 1 1
Returns EXTRA POINTS/ATTEM WO POINT CONVERSI IELLD GOALS/ATTEMP WO. TIME OF POSSES! SCORE BY PERIODS TEAM JPPONENTS GORING I. Robinson I. Agnew Jones Jr. Jones Jr.	ON/ATT. TS SION  TD  3 2 2 2 2	14 24 <b>RU</b> 3 0 0	PA 0 0 2 2	27 20 <b>RT</b> 0 2 0	13 48 <b>K-PAT</b> 0/0 0/0 0/0 0/0	25 Q4 20 23 FG 0/0 0/0 0/0 0/0	0/1 0/3 :29 	8 34 0T 0 0 0 5 0 0	0/0 /10 :31 PT 7 11 PT 1 1 1
Returns EXTRA POINTS/ATTEM TWO POINT CONVERSI- IELD GOALS/ATTEMP AVG. TIME OF POSSES: SCORE BY PERIODS TEAM DPPONENTS GORING J. Robinson J. Agnew D. Chark Jr. J. Jones Jr. L. Lawrence	ON/ATT. TS SION  TD 3 2 2 2 1	14 24 <b>RU</b> 3 0 0 0	PA 0 0 2 2 0	27 20 <b>RT</b> 0 2 0 0	13 48 <b>K-PAT</b> 0/0 0/0 0/0 0/0 0/0	25 Q4 20 23 FG 0/0 0/0 0/0 0/0 0/0	0/1 0/3 :29 2PT 0 0 0	8, 344 OT 0 0 0 0 0 0 0 0 0 0 0 0 0 0 0 0 0 0 0	0/0 /10 /31 PT 7 11 PT 1 1
Returns EXTRA POINTS/ATTEM TWO POINT CONVERSI FIELD GOALS/ATTEMP AVG. TIME OF POSSES: SCORE BY PERIODS TEAM DOPPONENTS SCORING I. Robinson I. Agnew J. Chark Jr. M. Jones Jr. M. Jones Jr. L. Manhertz	ON/ATT. TS SION  TD 3 2 2 2 1 1	14 24 <b>RU</b> 3 0 0 0 1	PA 0 0 2 2 0 1	27 20 <b>RT</b> 0 2 0 0 0	13 48 <b>K-PAT</b> 0/0 0/0 0/0 0/0 0/0 0/0	25 Q4 20 23 FG 0/0 0/0 0/0 0/0 0/0 0/0	0/1 0/3 :29 0 0 0 0 0 0	8, 344 OT 0 0 0 0 0 0 0 0 0 0 0 0 0 0 0 0 0 0 0	0/0 /10 :31 PT: 7 11 PT: 1 1
Returns EXTRA POINTS / ATTEM TWO POINT CONVERSI FIELD GOALS/ATTEMP WOG. TIME OF POSSES: SCORE BY PERIODS FEAM DPPONENTS GORING 1. Robinson 1. Agnew 2. Chark Jr. 4. Jones Jr. F. Lawrence 2. Manhertz 1. Lambo	ON/ATT. TS SION  TD 3 2 2 2 1 1 0	14 24 <b>RU</b> 3 0 0 0 1 0	PA 0 0 2 2 0 1	27 20 <b>RT</b> 0 2 0 0 0	13 48 <b>K-PAT</b> 0/0 0/0 0/0 0/0 0/0 0/0 0/0 5/7	25 Q4 20 23 FG 0/0 0/0 0/0 0/0 0/0 0/0 0/0	0/1 0/3 :29 0 0 0 0 0 0	8 34 0 0 0 0 0 0 0 0 0	0/0 /10 :31 PT 7 11 PT: 1 1
Returns EXTRA POINTS/ATTEM WO POINT CONVERSI FIELD GOALS/ATTEMP WG. TIME OF POSSES! SCORE BY PERIODS FEAM DOPPONENTS SCORING I. Robinson I. Agnew J. Chark Jr. A. Jones Jr. A. Jones Jr. L. Manhertz	ON/ATT. TS SION  TD 3 2 2 2 1 1	14 24 <b>RU</b> 3 0 0 0 1	PA 0 0 2 2 0 1	27 20 <b>RT</b> 0 2 0 0 0	13 48 <b>K-PAT</b> 0/0 0/0 0/0 0/0 0/0 0/0	25 Q4 20 23 FG 0/0 0/0 0/0 0/0 0/0 0/0	0/1 0/3 :29 0 0 0 0 0 0	8, 344 OT 0 0 0 0 0 0 0 0 0 0 0 0 0 0 0 0 0 0 0	0/0 /10 /31 PT 7 11 PT 1 1

R 30, 2021					
* RUSHING	NO	YDS	AVG	LONG	TD
J. Robinson	NO. 49	YDS 238	AVG 4.9	21	3
C. Hyde	19	95	5.0	18	0
T. Lawrence	17	82	4.8	11	1
L. Shenault Jr.	3	20	6.7	11	0
J. Agnew	1	11	11.0	11	0
D. Ogunbowale	2	3	1.5	2	0
TEAM	91	449	4.9	21	4
OPPONENTS	123	425	3.5	29	6
* RECEIVING	TAR	NO.	YDS	AVG LC	NG TD
M. Jones Jr.	31	20	218		3 2
L. Shenault Jr.	28	19	194		2 0
D. Chark Jr.	22	7	154		1t 2
J. Robinson	17	13	90		5 0
J. O'Shaughnessy	9	7	72		4 0
J. Hollister	7	3	20		9 0
C. Hyde	4	2	14		9 0
L. Farrell	4	3	12		7 0
C. Manhertz	3	2	29		2t 1
T. Austin	3	1	8		8 0
T. Johnson	3 2	1	6 29		6 0 7 0
D. Arnold	1	2 1	29 27		
J. Agnew	i	0	0		
P. Dorsett II D. Smith	i	0	0		0 0
L. Treadwell	i	0	0		0 0
TEAM	137	81	873		2 5
OPPONENTS	132	100	1,283	12.8	5 6
* INTERCEPTIONS	NO.	YDS	AVG	LONG 23	TD
A. Wingard	1	YDS 23	AVG 23.0	23	0
TEAM	1	23	23.0	23	0
OPPONENTS	7	83	11.9	29t	1
* FUMBLES	FUM	LST	FF	REC	TD
T. Lawrence	2	2	0	0	0
J. Robinson	2	0	0	0	0
L. Farrell	1	0	0	0	0
J. Agnew	1	0	0	0	0
L. Shenault Jr.	0	0	0	1	0
TEAM	6 2	2 0	0	1 0	0
OPPONENTS		U	U		0
* PUNTING	NO.	YDS AVG	NET	TB IN	ĻĢ B
L. Cooke	20	996 49.8	45.7	0 8	64 0
TEAM	20 18	996 49.8 841 46.7	45.7 43.8	0 8 2 7	64 0 59 0
OPPONENTS					
* PUNT RETURNS J. Agnew	RET 4	FC 8	YDS 13	AVG LC 3.3 1	NG TD 0
TEAM	4	8	13		ő
OPPONENTS	9	5	82	9.1 2	7 0
* KICKOFF RETURNS	NO.	YDS	AVG	LONG	TD
J. Agnew	4	165	41.3	102t	1
TEAM	4	165	41.3	102t	1
OPPONENTS	4	90	22.5	24	0
* FIELD GOALS	1-19	20-29	30-39	40-49	50+
J. Lambo	0/0	0/0	0/0	0/1	0/2
M. Wright	0/0	0/0	0/0	0/0	0/0
TEAM	0/0 0/0	0/0 2/2	0/0 3/3	0/1 3/4	0/2
OPPONENTS	0/0	2/2	3/3	3/4	0/1

2-Pt Conv: TM 0-1, OPP 0-0

J. Lambo: (55WL) (52WR, 48WL) (-) (-) M. Wright: (-) (-) (-) **OPP**: (40G, 26G, 25G) (32G, 46G, 40G) (68, 34G) (43WL, 35G)

SACKS: A. Gotsis 2.0, J. Allen 2.0, A. Wingard 1.0, TM 5.0, OPP 5.0 FUM/LOST: T. Lawrence 2/2, J. Robinson 2/0, J. Agnew 1/0, L. Farrell 1/0, TM 6/2, OPP 2/0

* PASSING	ATT	CMP	YDS	CMP%	YDS/ATT	TD	TD%	INT	INT%	LONG	SACK	LOST	RATING
T. Lawrence	142	81	873	57.0	6.1	5	3.5	7	4.9	52	6.0	36	66.4
TEAM	142	81	873	57.0	6.1	5	3.5	7	4.9	52	6	36	66.4
ODDONENTS	122	100	1 222	75.2	9.6	4	/ E	1	nα	55	5	3/.	116.8

# TITANS 2021 STATS

VON 2, LOST 2						MIKE	VRABEL (	4 GAMES)	* RUSHING D. Henry	NO. 113	<b>YDS</b> 510	AV 4.5	G
9/12	L	13-38		Δ	rizona			67,216	R. Tannehill	14	109	7.8	8
7/19	W	33-30 (0	T)	а	t Seattle			68,585	J. McNichols	6	29	4.8	
/26	W	25-16		li li	ndianapolis			67,914	M. Sargent	2	4	2.0	j
/03	L	24-27 (0	T)	а	t N.Y. Jets			70,232	A. Brown	1	3	3.0	o o
		20	21 TEA	M STAT	ISTICS				TEAM	136	655 366	4.8	8
						TEN		OPP.	OPPONENTS	94		3.9	
RST DOWNS						104		74	* RECEIVING	TAR	NO.	YDS	
Rushing						36		23	J. McNichols	21	15	134	
Passing						56		42	C. Rogers	19	12	153	1
Penalty	, .					12	_	9	A. Brown	19	7	92	1
Third Down-						22/59		20/51	J. Jones	18	12	204	
Third Down						37.3%		39.2%	D. Henry	15	14	125	
Fourth Dowr						4/8		2/2	N. Westbrook-Ikhine	15	9	98	
Fourth Dowr	n Efficie	ncy				50.0%		0.0%	J. Reynolds	9	6	59	
TAL NET YARDS						1,578		1,433	A. Firkser	9	6	42	
Avg. Per Gai	me					394.5		358.3	G. Swaim	8	5	37	
Total Plays						305		236	M. Pruitt	5	5	64	1
Avg. Per Pla	У					5.2		6.1	T. Hudson	5	3	31	1
T YARDS RUSHING						655		366	C. Batson	5	2	15	
Avg. Per Gar						163.8		91.5	A. Hooker	1	1	6	
Total Rushe						136		94	R. McMath	1	0	0	
Avg. Per Rus	sh					4.8		3.9	TEAM	150	97	1,060	
T YARDS PASSING						923		,067	OPPONENTS	131	83	1,123	i
Avg. Per Gar						230.8		266.8	* INTERCEPTIONS	NO.	YDS	AV	C
Sacked/Yard						17/137		8/56	K. Fulton	1	13	13.	n
Gross Yards						1,060		1,123	K. Byard	i	12	12.	
Attempts/Co		ons				152/97		84/83	TEAM	2	25	12.	
Pct. of Comp						63.8%		1.9%	OPPONENTS	3	36	12.	
Had Intercep	oted					, 3		. 2					
NTS/AVERAGE						11/43.2	19	48.8	* FUMBLES	FUM	LST	FF	
Net Punting	Averag	e				38.1		39.4	R. Tannehill	3	3	0	
NT RETURN/AVG.	_					9/13.3		/14.0	N. Westbrook-Ikhine	1	1	0	
KOFF RETURN/AV						9/16.1		16.6	A. Brewer	1	0	0	
TERCEPTION RETUR	N/AVG					2/12.5		/12.0	TEAM	5 5	4	0	
NALTIES/YARDS						24/224	28	/290	OPPONENTS	5	0	0	—
MBLES/BALL LOST						5/4		5/0	* PUNTING	NO.	YDS AVG	NET	Т
UCHDOWNS						10		13	B. Kern	6	YDS AVG 287 47.8	NET 43.8	(
Rushing						5		5	J. Townsend	5	188 37.6	31.2	C
Passing						5		8	TEAM	11	475 43.2	38.1	(
Returns						.0		0	OPPONENTS	19	928 48.8	39.4	;
TRA POINTS/ATTEN						7/8	1	2/13	* PUNT RETURNS	DET	FO	VDC	
VO POINT CONVERS		т.				2/2		0/0	C. Rogers	RET 9	FC 6	YDS 120	
LD GOALS/ATTEMP						8/11		7/9	C. Rogers	9	6	120 <b>120</b>	
G. TIME OF POSSES	SION					33:44	:	26:16		4	3	56	
CORE BY PERIODS		Q1		Q2	Q3	Q4	OT	PTS	OPPONENTS				
M		13		25	14	40	3	95	* KICKOFF RETURNS	NO.	YDS 114	AV 16.	
PONENTS		13		52	20	23	3	111	C. Rogers J. McNichols	2	31	16. 15.	
DRING	TD	RU	PA	RT	K-PAT	FG 2P	r s	PTS	TEAM	9	145	16.	
Bullock	0	0	Ó	0	6/6	8/10 0	Ö	30	OPPONENTS	10	166	16.	
Henry	4	4	Ō	Ō	0/0	0/0 1	Ö	26					
Batson	1	Ö	ī	ō	0/0	0/0 0	Ō	6	* FIELD GOALS	1-19	<b>20-29</b> 0/0	<b>30-3</b> 0/0	39
Brown	i	ŏ	i	ŏ	0/0	0/0 0	ŏ	6	M. Badgley	0/0		0/0	0
McNichols	i	ŏ	i	ŏ	0/0	0/0 0	ŏ	6	R. Bullock	0/0	1/1	5/5	5
Rogers	i	Ô	i	ő	0/0	0/0 0	0	6	TEAM	0/0	1/1	5/	5
Tannehill	i	1	ò	ő	0/0	0/0 0	0	6	OPPONENTS	0/0	4/4	2/2	2
Westbrook-Ikhine	i	Ó	ĭ	ő	0/0	0/0 0	ő	6					
	ó	0	ò	Ö	0/0	0/0 0	0	2					
Pruitt								_					
	0 0 10	Ō	Ŏ 5	Ö O	1/2 7/8	0/1 0 8/11 2	0	1 95 111					

<sup>2-</sup>Pt Conv: M. Pruitt 1, D. Henry 1, TM 2-2, OPP 0-0

M. Badgley: (46WL) [-) [-] (-) R. Bullock: [-) [336, 306, 246, 44WR, 36G) (32G) (44G, 46G, 36G, 49WL) **OPP:** (34G, 43WL) (31G) (43G, 28G, 24G, 51WR) (27G, 22G)

SACKS: H. Landry III 2.5, 0. Adeniyi 2.5, D. Autry 1.5, J. Simmons 1.5, TM 8.0, OPP 17.0 FUM/LOST: R. Tannehill 3/3, N. Westbrook-Ikhine 1/1, A. Brewer 1/0, TM 5/4, OPP 5/0

* PASSING	ATT	CMP	YDS	CMP%	YDS/ATT	TD	TD%	INT	INT%	LONG	SACK	LOST	RATING
R. Tannehill	151	96	1,054	63.6	7.0	5	3.3	3	2.0	51	17.0	137	86.9
M. Farlev	1	1	6	100.0	6.0	0	0.0	0	0.0	6	0.0	0	91.7
TEAM	152	97	1,060	63.8	7.0	5	3.3	3	2.0	51	17	137	87.1
OPPONENTS	134	83	1,123	61.9	8.4	8	6.0	2	1.5	68t	8	56	102.3

**TD** 0 0

# **ALPHABETICAL ROSTER**

NO.	NAME	POS	HT	WT	DOB	EXP	COLLEGE	HOMETOWN	HOW ACQ
39	Agnew, Jamal	WR	5-10	190	4/3/1995	5	San Diego	San Diego, Calif.	UFA (DET)-'21
53	Allen, Dakota	LB	6-1	220	11/2/1995	3	Texas Tech	Humble, Texas	PS (LAR)-'19
41	Allen, Josh	DE/OLB	6-5	255	7/13/1997	3	Kentucky	Montclair, N.J.	D1-'19
85	Arnold, Dan	TE	6-6	240	3/15/1995	5	Wisconsin-Platteville	Janesville, Wisc.	T (CAR)-'21
7	Austin, Tavon	WR	5-8	180	3/15/1990	8	West Virginia	Baltimore, Md.	FA-'21
78	Bartch, Ben	OL	6-6	315	7/22/1998	2	St. John's (Minn.)	Dayton, Ore.	D4-'20
3	Beathard, C.J.	QB	6-2	215	11/16/1993	5	lowa	Franklin, Tenn.	UFA (S.F.)-'21
90	Brown, Malcom	DT	6-2	330	2/2/1994	7	Texas	Brenham, Texas	T (N.O.) -'21
93	Bryan, Taven	DL	6-5	295	3/11/1996	4	Florida	Casper, Wyo.	D1-'18
32	Campbell, Tyson	CB	6-1	195	3/17/2000	R	Georgia	Miramar, Fla.	D2-'21
45	Chaisson, K'Lavon	DE/OLB	6-3	245	7/25/1999	2	LSU	Houston, Texas	D1-'20
38	Cisco, Andre	S	6-0	210	3/23/2000	R	Syracuse	Queens, N.Y.	D3-'21
27	Claybrooks, Chris	CB	5-9	180	7/17/1997	2	Memphis	Nashville, Tenn.	D7-'20
9	Cooke, Logan	Р	6-5	230	7/28/1995	4	Mississippi State	Darbun, Miss.	D7b-'18
89	Farrell, Luke	TE	6-5	250	10/14/1997	R	Ohio State	Perry, Ohio	D5-'21
5	Ford, Rudy	S	6-0	210	11/1/1994	5	Auburn	New Hope, Ala.	UFA (PHI)-'21
96	Gotsis, Adam	DL	6-4	290	9/23/1992	6	Georgia Tech	Melbourne, Australia	FA-'21
26	Griffin, Shaquill	CB	6-0	200	7/20/1995	5	Central Florida	St. Petersburg, Fla.	UFA (SEA)-'21
52	Hamilton, DaVon	DT	6-4	335	2/1/1997	2	Ohio State	Pickerington, Ohio	D3-'20
37	Herndon, Tre	CB	5-11	190	3/5/1996	4	Vanderbilt	Chattanooga, Tenn.	FA-'18
86	Hollister, Jacob	TE	6-4	245	11/18/1993	4	Wyoming	Beaverton, Ore.	FA-'21
24	Hyde, Carlos	RB	6-0	230	9/20/1990	8	Ohio State	Cincinnati, Ohio	UFA (SEA)-'21
44	Jack, Myles	LB	6-1	255	9/3/1995	6	UCLA	Scottsdale, Ariz.	D2-'16
2	Jenkins, Rayshawn	S	6-1	200	1/25/1994	5	Miami	St. Petersburg, Fla.	UFA (LAC)-'21
12	Johnson, Tyron	WR	6-1	193	1/8/1996	2	Oklahoma State	New Orleans, La.	W (LAC)-'21
11	Jones Jr., Marvin	WR	6-2	199	3/12/1990	10	California	Long Beach, Calif.	UFA (DET)-'21
4	Lambo, Josh	K	6-0	210	11/19/1990	7	Texas A&M	Lansing, Mich.	FA-'17
16	Lawrence, Trevor	QB	6-6	220	10/6/1999	R	Clemson	Cartersville, Ga.	D1-'21
21	Lawson, Nevin	CB	5-10	190	4/23/1991	8	Utah State	Lauderhill, Fla.	FA- '21
65	Linder, Brandon	OL.	6-6	315	1/25/1992	8	Miami (Fla.)	Southwest Ranches, Fla.	D3-'14
72	Little, Walker	OL.	6-7	325	4/1/1999	R	Stanford	Houston, Texas	D2-'21
84	Manhertz, Chris	TE	6-6	260	4/10/1992	6	Canisius	Bronx, N.Y.	UFA (CAR)-'21
46	Matiscik, Ross	LS	6-0	240	9/13/1996	2	Baylor	McKinney, Texas	FA-'20
55	McCray, Lerentee	DE/OLB	6-3	250	8/26/1990	7	Florida	Ocala, Fla.	UFA (BUF)-'17
68	Norwell, Andrew	OL OL	6-6	340	10/25/1991	8	Ohio State	Cincinnati, Ohio	UFA (CAR)-'18
33	Ogunbowale, Dare	RB	5-10	215	5/4/1994	4	Wisconsin	Milwaukee, Wisc.	FA-'20
50	Quarterman, Shaquille	LB	6-0	240	10/28/1997	2	Miami (Fla.)	Orange Park, Fla.	D4b-'20
76	Richardson Jr., Will	OL.	6-6	320	1/4/1996	4	North Carolina State	Burlington, N.C.	D45-20 D4-'18
76 95	Robertson-Harris, Roy	DL	6-5	290	7/23/1993	6	Texas-El Paso	Oakland, Calif.	UFA (CHI)-'21
73 74	Robinson, Cam	OL.	6-6	335	10/9/1995	5	Alabama	West Monroe, La.	D2-'17
25	·	RB	5-9	220	8/9/1998	2	Illinois State	Rockford, Ill.	FA-'20
49	Robinson, James	LB	6-2	236	1/20/1997	2			
	Russell, Chapelle	OL.				8	Temple	Lakewood Township, N.J.	W (T.B.)-'20
69	Shatley, Tyler		6-3	305	5/5/1991		Clemson	Icard, N.C.	FA-'14
10	Shenault Jr., Laviska	WR DE (OLD	6-1	220	10/5/1998	2	Colorado	DeSoto, Texas	D2-'20
92	Smith, Jordan	DE/OLB	6-7	250	4/10/1998	R 5	Alabama-Birmingham	Lithonia, Ga.	D4-'21
91	Smoot, Dawuane	DL	6-3 6-5	275	3/2/1995		Illinois	Groveport, Ohio	D3-'17
75	Taylor, Jawaan	OL		330	11/25/1997	3	Florida	Cocoa, Fla.	D2-'19
20	Thomas, Daniel	S	5-10	215	7/1/1998	2	Auburn	Montgomery, Ala.	D5a-'20
97	Tufele, Jay	DT	6-3	310	7/25/1999	R	Southern California	Salt Lake City, Utah	D4-'21
6	Ward, Jihad	DL	6-5	290	5/11/1994	6	Illinois	Philadelphia, Pa.	UFA (BAL)-'21
54	Wilson, Damien	LB	6-0	260	5/28/1993	7	Minnesota	Gloster, Miss.	UFA (K.C.)-'21
42	Wingard, Andrew	S	6-0	200	12/5/1996	3	Wyoming	Arvada, Colo.	FA-'19
Practice	Squad (15)								
35	Burns, Lorenzo	CB	5-10	183	10/10/1997	R	Arizona	Murrieta, Calif.	W (ARI)-'21
58	Costin, Doug	DT	6-2	320	10/5/1997	2	Miami (Ohio)	West Chester, Pa.	FA-'20
88	Cotton Jr., Jeff	WR	6-2	204	4/17/1997	1	Idaho	Tucson, Ariz.	FA-'21
31	Cottrell, Nathan	RB	5-11	195	8/2/1996	2	Georgia Tech	Knoxville, Tenn.	FA-'20
81	Hammond, Josh	WR	6-0	195	7/24/1998	1	Florida	Hallandale, Fla.	FA-20
83	Jones, Tim	WR	6-1	200	5/15/1998	R	Southern Mississippi	Biloxi, Miss.	FA-'21
14	Lauletta, Kyle	QB	6-3	222	3/13/17/6	2	Richmond	Exton, Pa.	FA - '21
62	McDermott, KC	OL.	6-5	330	4/18/1996	3	Miami (Fla.)	Wellington, Fla.	FA-'18
29	Rusnak, Brandon	DB	5-11	200	7/11/1995	3	Michigan	Wilmington, Del.	FA-'19
19	Smith, Devin	WR	6-1	199	3/3/1992	6	Ohio State	Akron, Ohio	FA-17 FA-'21
87	Sokol, Matt	TE	6-5	249	11/9/1995	1	Michigan State	Rochester, Mich.	FA-'21
	Traore, Badara		6-5 6-7		3/12/1997	2	LSU State	Boston, Mass.	W (CHI)-'21
73 18	•	OL WD		327					
18	Treadwell, Laquon	WR	6-2 4 E	215	6/14/1995	5	Mississippi	Chicago, Illinois	FA-'21
77 15	Wallace-Simms, Tre'Vour Wright, Matthew	OL K	6-5 6-0	360 179	9/25/1997 3/22/1996	2 1	Missouri Central Florida	St. Louis, Ill. Lancaster, Pa.	FA-'20 FA-'21
					0, ==, 1770	•			.,, =,
Injured R	Reserve (5)						<u> </u>		
60	Cann, A.J.	OL	6-3	320	3/10/1991	7	South Carolina	Bamberg, S.C.	D3-'15
17	Chark Jr., DJ	WR	6-4	210	9/23/1996	4	LSU	Alexandria, La.	D2-'18
1	Etienne Jr., Travis	RB	5-10	215	1/26/1999	R	Clemson	Jennings, La.	D1-'21
14	Godwin, Terry	WR	5-11	180	10/23/1996	2	Georgia	Hogansville, Ga.	FA-'19
80	O'Shaughnessy, James	TE	6-4	245	1/14/1992	6	Illinois State	Naperville, Ill.	W (N.E.)-'17
Non-Foot	tball Injury (NF) (1) Moses, Dylan	LB	6-3	230	5/25/1998	R	Alabama	Alexandria, La.	FA-'21

# **NUMERICAL ROSTER**

NO.	NAME	POS	HT	WT	DOB	AGE		COLLEGE	HOMETOWN	HOW ACQ
2	Jenkins, Rayshawn	S	6-1	200	1/25/94	27	5	Miami	St. Petersburg, Fla.	UFA (LAC)-'21
3	Beathard, C.J.	QB	6-2	215	11/16/93	27	5	lowa	Franklin, Tenn.	UFA (S.F.)-'21
4	Lambo, Josh	K	6-0	210	11/19/90	30	7	Texas A&M	Lansing, Mich.	FA-'17
5 6	Ford, Rudy Ward, Jihad	S DL	6-0 6-5	210 290	11/1/94 5/11/94	26 27	5 6	Auburn Illinois	New Hope, Ala. Philadelphia, Pa.	UFA (PHI)-'21 UFA (BAL)-'21
7	Austin, Tavon	WR	5-8	180	3/11/74	31	8	West Virginia	Baltimore, Md.	FA-'21
, 9	Cooke, Logan	P	6-5	230	7/28/95	26	4	Mississippi State	Darbun, Miss.	D7b-'18
, 10	Shenault Jr., Laviska	wr.	6-1	220	10/5/98	23	2	Colorado	DeSoto, Texas	D2-'20
11	Jones Jr., Marvin	WR	6-2	199	3/12/90	31	10	California	Long Beach, Calif.	UFA (DET)-'21
12	Johnson, Tyron	WR	6-1	193	1/8/96	25	2	Oklahoma State	New Orleans, La.	W (LAC)-'21
16	Lawrence, Trevor	QB	6-6	220	10/6/99	21	R	Clemson	Cartersville, Ga.	D1-'21
20	Thomas, Daniel	S	5-10	215	7/1/98	23	2	Auburn	Montgomery, Ala.	D5a-'20
21	Lawson, Nevin	CB	5-10	190	4/23/91	30	8	Utah State	Lauderhill, Fla.	FA- '21
24	Hyde, Carlos	RB	6-0	230	9/20/90	31	8	Ohio State	Cincinnati, Ohio	UFA (SEA)-'21
25	Robinson, James	RB	5-9	220	8/9/98	23	2	Illinois State	Rockford, Ill.	FA-'20
26	Griffin, Shaquill	СВ	6-0	200	7/20/95	26	5	Central Florida	St. Petersburg, Fla.	UFA (SEA)-'21
27	Claybrooks, Chris	CB	5-9	180	7/17/97	24	2	Memphis	Nashville, Tenn.	D7-'20
32	Campbell, Tyson	CB	6-1	195	3/17/00	21	R	Georgia	Miramar, Fla.	D2-'21
33	Ogunbowale, Dare	RB	5-10	215	5/4/94	27	4	Wisconsin	Milwaukee, Wisc.	FA-'20
37 38	Herndon, Tre	CB S	5-11	190 210	3/5/96 3/23/00	25 21	4 R	Vanderbilt	Chattanooga, Tenn.	FA-'18 D3-'21
39	Cisco, Andre Agnew, Jamal	WR	6-0 5-10	190	4/3/95	26	к 5	Syracuse San Diego	Queens, N.Y. San Diego, Calif.	UFA (DET)-'21
41	Allen, Josh	DE/OLB	6-5	255	7/13/97	24	3	Kentucky	Montclair, N.J.	D1-'19
42	Wingard, Andrew	S	6-0	200	12/5/96	24	3	Wyoming	Arvada, Colo.	FA-'19
44	Jack, Myles	LB	6-1	255	9/3/95	26	6	UCLA	Scottsdale, Ariz.	D2-'16
45	Chaisson, K'Lavon	DE/OLB	6-3	245	7/25/99	22	2	LSU	Houston, Texas	D1-'20
46	Matiscik, Ross	LS	6-0	240	9/13/96	25	2	Baylor	McKinney, Texas	FA-'20
49	Russell, Chapelle	LB	6-2	236	1/20/97	24	2	Temple	Lakewood Township, N.J.	W (T.B.)-'20
50	Quarterman, Shaquille	LB	6-0	240	10/28/97	23	2	Miami (Fla.)	Orange Park, Fla.	D4b-20
52	Hamilton, DaVon	DT	6-4	335	2/1/97	24	2	Ohio State	Pickerington, Ohio	D3-'20
53	Allen, Dakota	LB	6-1	220	11/2/95	25	3	Texas Tech	Humble, Texas	PS (LAR)-'19
54	Wilson, Damien	LB	6-0	260	5/28/93	28	7	Minnesota	Gloster, Miss.	UFA (K.C.)-'21
55	McCray, Lerentee	DE/OLB	6-3	250	8/26/90	31	7	Florida	Ocala, Fla.	UFA (BUF)-'17
65	Linder, Brandon	OL	6-6	315	1/25/92	29	8	Miami (Fla.)	Southwest Ranches, Fla.	D3-'14
68	Norwell, Andrew	OL .	6-6	340	10/25/91	29	8	Ohio State	Cincinnati, Ohio	UFA (CAR)-'18
69	Shatley, Tyler	OL.	6-3	305	5/5/91	30	8	Clemson	Icard, N.C.	FA-'14
72	Little, Walker	0L	6-7	325	4/1/99	22	R	Stanford	Houston, Texas	D2-'21
74	Robinson, Cam	OL	6-6	335	10/9/95	25	5	Alabama	West Monroe, La.	D2-'17
75 76	Taylor, Jawaan	OL OL	6-5 6-6	330 320	11/25/97 1/4/96	23 25	3 4	Florida North Carolina State	Cocoa, Fla. Burlington, N.C.	D2-'19 D4-'18
76 78	Richardson Jr., Will Bartch, Ben	OL OL	6-6	315	7/22/98	23	2	St. John's (Minn.)	Dayton, Ore.	D4-18 D4-'20
84	Manhertz, Chris	TE	6-6	260	4/10/92	29 29	6	Canisius	Bronx, N.Y.	UFA (CAR)-'21
85	Arnold, Dan	TE	6-6	240	3/15/95	26	5	Wisconsin-Platteville	Janesville, Wisc.	T (CAR)-'21
86	Hollister, Jacob	TE	6-4	245	11/18/93	27	4	Wyoming	Beaverton, Ore.	FA-'21
89	Farrell, Luke	TE	6-5	250	10/14/97	23	R	Ohio State	Perry, Ohio	D5-'21
90	Brown, Malcom	DT	6-2	330	2/2/94	27	7	Texas	Brenham, Texas	T (N.O.) -'21
91	Smoot, Dawuane	DL	6-3	275	3/2/95	26	5	Illinois	Groveport, Ohio	D3-'17
92	Smith, Jordan	DE/OLB	6-7	250	4/10/98	23	R	Alabama-Birmingham	Lithonia, Ga.	D4-'21
93	Bryan, Taven	DL	6-5	295	3/11/96	25	4	Florida	Casper, Wyo.	D1-'18
95	Robertson-Harris, Roy	DL	6-5	290	7/23/93	28	6	Texas-El Paso	Oakland, Calif.	UFA (CHI)-'21
96	Gotsis, Adam	DL	6-4	290	9/23/92	29	6	Georgia Tech	Melbourne, Australia	FA-'21
97	Tufele, Jay	DT	6-3	310	7/25/99	22	R	Southern California	Salt Lake City, Utah	D4-'21
Practice	Squad (15)									
14	Lauletta, Kyle	QB	6-3		3/17/95	26	2	Richmond	Exton, Pa.	FA - '21
15	Wright, Matthew	K	6-0	179	3/22/96	25	1	Central Florida	Lancaster, Pa.	FA-'21
18	Treadwell, Laquon	WR	6-2	215	6/14/95	26	5	Mississippi	Chicago, Illinois	FA-'21
19	Smith, Devin	WR	6-1	199	3/3/92	29	6	Ohio State	Akron, Ohio	FA-'21
29	Rusnak, Brandon	DB	5-11	200	7/11/95	26	3	Michigan	Wilmington, Del.	FA-'19
31	Cottrell, Nathan	RB	5-11	195	8/2/96	25	2	Georgia Tech	Knoxville, Tenn.	FA-'20
35 59	Burns, Lorenzo Costin, Doug	CB	5-10	183	10/10/97	23	R 2	Arizona Miami (Ohio)	Murrieta, Calif. West Chester, Pa.	W (ARI)-'21
58 62	McDermott, KC	DT OL	6-2 6-5	320 330	10/5/97 4/18/96	24 25	3	Miami (Unio) Miami (Fla.)	West Chester, Pa. Wellington, Fla.	FA-'20 FA-'18
62 73	Traore, Badara	OL OL	6-5 6-7	327	3/12/97	25 24	2	LSU	Wellington, Fla. Boston, Mass.	W (CHI)-'21
73 77	Wallace-Simms, Tre'Vour	OL OL	6-7 6-5	360	9/25/97	24	2	Missouri	St. Louis, Ill.	FA-'20
81	Hammond, Josh	WR	6-0	195	7/23/77	23	1	Florida	Hallandale, Fla.	FA-20 FA-20
83	Jones, Tim	WR	6-1	200	5/15/98	23	R	Southern Mississippi	Biloxi, Miss.	FA-'21
87	Sokol, Matt	TE	6-5	249	11/9/95	25	1	Michigan State	Rochester, Mich.	FA-'21
88	Cotton Jr., Jeff	WR	6-2	204	4/17/97	24	1	Idaho	Tucson, Ariz.	FA-'21
Injured F	Reserve (5)									
1	Etienne Jr., Travis	RB	5-10	215	1/26/99	22	R	Clemson	Jennings, La.	D1-'21
14	Godwin, Terry	WR	5-11	180	10/23/96	24	2	Georgia	Hogansville, Ga.	FA-'19
17	Chark Jr., DJ	WR	6-4	210	9/23/96	25	4	LSU	Alexandria, La.	D2-'18
60	Cann, A.J.	OL	6-3	320	3/10/91	30	7	South Carolina	Bamberg, S.C.	D3-'15
80	O'Shaughnessy, James	TE	6-4	245	1/14/92	29	6	Illinois State	Naperville, Ill.	W (N.E.)-'17
Non-Foo	tball Injury (NF) (1)									
48	Moses, Dylan	LB	6-3	230	5/25/98	23	R	Alabama	Alexandria, La.	FA-'21

# **DEPTH CHART**

		(Acat O	stobor 5, 2021)		
			ctober 5, 2021) FFENSE		
WR	7 Tavon Austin				
LT	74 Cam Robinson	72 Walker L	ittle		
LG	68 Andrew Norwell				
С	65 Brandon Linder	69 Tyler Sha	atley		
RG	78 Ben Bartch	,	·		
RT	75 Jawaan Taylor	76 Will Rich	ardson Jr.		
TE	84 Chris Manhertz	86 Jacob Ho	ollister <b>-0</b>	r- <u>89</u> Luke Farre	<u>ll</u>
				85 Dan Arnolo	
QB	16 Trevor Lawrence	3 C.J. Beat	hard		
RB	25 James Robinson	24 Carlos Hy	yde	33 Dare Ogun	bowale
WR	10 Laviska Shenault Jr.	39 Jamal Ag	jnew		
WR	11 Marvin Jones Jr.	12 Tyron Jo	hnson		
		DE	FENSE		
DT	90 Malcom Brown	91 Dawuane	Smoot	97 Jay Tufele	
NT	52 DaVon Hamilton				
DE	95 Roy Robertson-Harris	96 Adam Go	tsis	93 Taven Brya	an
OLB	41 Josh Allen	6 Jihad Wa	nrd	•	
MIKE	54 Damien Wilson	50 Shaquille	e Quarterman		
WILL	44 Myles Jack	53 Dakota A	llen	49 Chapelle R	ussell
OLB	45 K'Lavon Chaisson	55 Lerentee	McCray	92 Jordan Sm	<u>iith</u>
СВ	26 Shaquill Griffin	37 Tre Hern	don	27 Chris Clayl	orooks
СВ	32 Tyson Campbell	21 Nevin La	wson		
FS	2 Rayshawn Jenkins	20 Daniel Th	nomas		
SS	42 Andrew Wingard	38 Andre Cis	SCO	5 Rudy Ford	
		SPE	CIALISTS		
K	4 Josh Lambo	9 Logan Coo	ke		
Н	9 Logan Cooke	-			
LS	46 Ross Matiscik				
Р	9 Logan Cooke				
PR	39 Jamal Agnew				
KR	39 Jamal Agnew	27 Chris Clay	brooks		
		PRONUNC	CIATION GUIDE		
Tavon A	ustin	TAY-von	Ross Matiscik		MATTA-sick
	thard		Lerentee McCray		
	Chaisson		Dare Ogunbowale		
	rrellotsis		Laviska Shenault Jr Dawuane Smoot		
	Hamilton		Jay Tufele		
	ndon		Jihad Ward		
Tyron Jo	ohnson	TY-rin	Andrew Wingard		WING-urd

# **POSITIONAL ROSTER**

Bushburg C.J.   08   6.2   213   21   21   22   22   23   21   23   23	NO.	NAME	POS.	нт.	WT.	AGE	EXP.	COLLEGE	HOMETOWN	HOW ACQ.
						QUARTER	BACKS	(2)		
Proceedings										
Price Carrier   Fig. 2	16	Lawrence, Trevor	QB	6-6	220				Cartersville, Ga.	D1-'21
Section   June   Section   June   Section						<b>RUNNING</b>	BACKS	<b>(3)</b>		
Agriculture   Fig.	24	Hyde, Carlos						Ohio State	Cincinnati, Ohio	UFA (SEA)-'21
WIDE RECEIVERS (S)										
Augustry Tarvorn	33	Ogunbowale, Dare	KR	5-10			•		Milwaukee, Wisc.	FA-'20
10   Shenajat Jr., Lavista   WR   6-1   220   23   2   Colorade   Daston, Texas   D2-20   Lavista   WR   6-2   197   31   D   Colifornia   Long Boach, Calif.   WILLG-121   Date of the plant of the p						WIDE REC	EIVERS	<b>5 (5)</b>		
11	7	Austin, Tavon						West Virginia	Baltimore, Md.	
2										
Agnew, Jamal										
TICHT ENDS (4)										
Manhettz, Chris   TE   6-6   240   29   6   Canistus   Brow, N.Y   UFA (CAR)-21   85   Amount (Dish   TE   6-6   240   24   5   77   4   Wysernian-Platteville   Beaverton, Ore.   FA-72   85   Farrell, Luke   TE   6-5   250   22   R   Onio State   Onio State   Onio State   Cincinnati, Ohio   UFA (CAR)-21   CAR		3 7 7 7 7				TICHT	ENDS (/	-		
Second Column   Te	8/	Manhertz Chris	TF	6-6	260				Brony N.Y	LIEV (CVB)*.51
Baber   Fame   Linke   TE   6-4   245   27   4   Wyoming   Baeverton, Ore.   FA-21   FA-21   Fame   TE   6-5   259   23   R   Ohio State   Perry, Ohio   DS-21										
Section   Color   Co			TE	6-4		27	4	Wyoming		
	89	Farrell, Luke	TE	6-5	250	23	R	Ohio State	Perry, Ohio	D5-'21
Norwell, Andrew						OFFENSI	/E LINE	(8)		
Shatley, Tyler	65	Linder, Brandon						Miami (Fla.)	Southwest Ranches, Fla.	D3-'14
Little, Walker										
Robinson, Cam										
Taylor, Jawan										
Bartch, Ben										
LINEBACKERS										
44 Jack, Myles LB 6-1 255 26 6 UCLA Scottsdale, Ariz. D.2-15   Russell, Chapelle LB 6-2 236 24 2 Temple Lakewood Township, N.J. W (T.B.)-20   SQUATERMAN, Shaquille LB 6-0 240 23 2 Mami (Fla.) Orange Park, Fla. Dab-20   SQUATERMAN, SALE CONTROLL BE 6-1 220 25 3 Texas Tech Humble, Texas PS (LAR)-19   WISON, Damilen LB 6-0 260 28 7 Miami (Fla.) Orange Park, Fla. Dab-20   SQUATERMAN, Damilen LB 6-0 260 28 7 Miami (Fla.) Orange Park, Fla. Dab-20   SQUATERMAN, Damilen LB 6-0 260 28 7 Miami (Fla.) Orange Park, Fla. UFA (K.C.)-21   SQUATERMAN, PARK, PARK	78	Bartch, Ben	0L	6-6	315	23	2	St. John's (Minn.)	Dayton, Ore.	D4-'20
49         Russell, Chapelle         LB         6-2         236         24         2         Temple         Lakewood Township, N.J.         W T.B.)-20           53         Ouarterman, Shaquille         LB         6-1         220         25         3         Texas Tech         Humble, Texas         PS (LRR)-19           54         Wilson, Damien         LB         6-1         220         25         3         Texas Tech         Humble, Texas         PS (LRR)-19           DEFENSIVE BACKS (10)           DEFENSIVE BACKS (10)           2         Jenkins, Rayshawn         S         6-1         200         27         5         Milami         St. Petersburg, Fla.         UFA (LAC)-21           20         Thomas, Daniel         S         6-1         200         27         5         Milami         St. Petersburg, Fla.         UFA (PRI)-21           21         Lawon, Nevin         CB         5-10         215         23         2         Auburn         Montgomery, Ala.         DS-20           21         Lawon, Nevin         CB         5-10         190         30         8         Lush State         Luderhill, Fla.         A.B.           22         Carpholit, Tyson         C						LINEBA	CKERS (	[5]		
Description										
Sample							2			
Defensive Backs   Defensive										
DEFENSIVE BACKS (10)										
2 Jenkins, Rayshawn S 6-1 200 27 5 Miami St. Petersburg, Fla. UFA (LAC)-21 5 Ford, Rudy S 6-0 210 26 5 Auburn New Hope, Ala. UFA (PHI)-21 20 Thomas, Daniel S 5-10 215 23 2 Auburn Montgomery, Ala. DFA (PHI)-21 Lawson, Nevin CB 5-10 190 30 8 Utah State Lauderhilt, Fla. FA-21 6 Griffin, Shaquill CB 6-0 200 26 5 Central Florida St. Petersburg, Fla. UFA (SEA)-21 7 Claybrooks, Chris CB 5-9 180 24 2 Memphis Nashville, Tenn. D7-20 20 22 6 Campbell, Tyson CB 5-11 195 21 R Georgia Miramar, Fla. D7-20 23 2 Campbell, Tyson CB 5-11 195 21 R Georgia Miramar, Fla. D7-20 23 2 Campbell, Tyson CB 5-11 190 25 4 Vanderbilt Chattanooga, Tenn. FA-18 20 24 2 Memphis Nashville, Tenn. D7-20 24 2 Mingard, Andrew S 6-0 210 21 R Syracuse Queens, N.Y. D3-21 24 2 Mingard, Andrew S 6-0 210 21 R Syracuse Queens, N.Y. D3-21 24 2 Mingard, Andrew S 6-0 210 21 R Syracuse Queens, N.Y. D3-21 24 2 Mingard, Andrew S 6-0 210 21 R Syracuse Queens, N.Y. D3-21 24 2 Mingard, Andrew S 6-0 210 21 R Syracuse Queens, N.Y. D3-21 24 2 Mingard, Andrew S 6-0 210 21 R Syracuse Queens, N.Y. D3-21 24 2 Mingard, Andrew S 6-0 210 21 R Syracuse Queens, N.Y. D3-21 24 2 Mingard, Andrew S 6-0 210 24 3 Wyoming Arvada, Colo. FA-19 25 24 3 Mentucky Montclair, N.J. D1-119 25 2 Mingard, Andrew S 6-0 210 27 6 Illinois Philadelphia, Pa. UFA (BAL)-21 24 2 Mingard, Andrew S 6-0 255 24 2 LSU Houston, Teas D1-120 25 2 Malliton, DaVon DF/OLB 6-3 255 24 3 Kentucky Montclair, N.J. D1-119 25 2 Mentucky Montclair, N.J. D1-119 2 Mentucky Montclair, N.J.					П	FFFNSIVE	BACKS	S (10)		
5         Ford, Rudy         S         6-0         210         26         5         Auburn         New Hope, Alä         UFA (PHI)*-21           20         Thomas, Daniel         S         5-10         215         23         2         Auburn         Montgomery, Ala         D5a-20           21         Lawson, Nevin         CB         5-10         190         30         8         Utah State         Lauderhill, Fla.         FA-'21           26         Griffin, Shaquill         CB         6-0         200         26         5         Central Florida         St. Petersburg, Fla.         UFA (SEA)-'21           7         Clybrooks, Chris         CB         6-1         195         21         R         Georgia         Miramar, Fla.         D-'20           32         Campbell, Tyson         CB         6-1         195         21         R         Georgia         Miramar, Fla.         D-'20           38         Cisco, Andre         S         6-0         210         21         R         Syracuse         Queens, N.Y.         D-'20           42         Wingard, Andrew         S         6-0         27         6         Illinois         Philadelphia, Pa.         UFA (BAL)-'21	2	lenkine Pavehawn	ς	6-1					St Petershurg Fla	ΠΕΥ (1 VC)*
20										
26         Griffin, Shaquill         CB         6-0         200         26         5         Central Florida         St. Petersburg, Fla.         UFA (SEA)-'21           27         Claybrooks, Chris         CB         5-9         180         24         2         Memphis         Nashville, Tenn.         D7-20           32         Campbell, Tyson         CB         6-1         195         21         R         Georgia         Miramar, Fla.         D2-'21           37         Herndon, Tre         CB         5-11         190         25         4         Vanderbilt         Chattanooga, Tenn.         FA-'18           38         Cisco, Andre         S         6-0         200         24         3         Wyoming         Arvada, Colo.         FA-'18           42         Wingard, Andrew         S         6-0         200         27         6         Illinois         Philadelphia, Pa.         UFA (BAL)-'21           42         Wingard, Andrew         DL         6-5         290         27         6         Illinois         Philadelphia, Pa.         UFA (BAL)-'21           42         Wingard, Andrew         DL         6-5         290         27         6         Illinois         Philadelphia, Pa. </td <td></td> <td>Thomas, Daniel</td> <td></td> <td></td> <td></td> <td></td> <td></td> <td>Auburn</td> <td>Montgomery, Ala.</td> <td></td>		Thomas, Daniel						Auburn	Montgomery, Ala.	
Claybrooks, Chris   CB   5-9   180   24   2   Memphis   Nashville, Tenn.   D7-20										
Campbell, Tyson   CB										
Herndon, Tre   CB   5-11   190   25   4   Vanderbilt   Chattanooga, Tenn.   FA-18										
38         Cisco, Andre         S         6-0         210         21         R         Syracuse Wyoming         Queens, N.Y.         D3-'21           42         Wingard, Andrew         S         6-0         200         24         3         Wyoming         Arvada, Colo.         FA-'19           DEFENSIVE LINE (12)           DEFENSIVE LINE (12)           6         Ward, Jihad         DL         6-5         290         27         6         Illinois         Philadelphia, Pa.         UFA (BAL)-'21           41         Allen, Josh         DE/OLB         6-5         255         24         3         Kentucky         Montclair, N.J.         D1-'19           45         Chaisson, K'Lavon         DE/OLB         6-3         245         22         2         LSU         Houston, Texas         D1-'20           52         Hamilton, DaVon         DT         6-4         335         24         2         Ohio State         Pickerington, Ohio         D3-'20           55         McCray, Lerentee         DE/OLB         6-3         250         31         7         Florida         Ocala, Fla.         UFA (BUF)-'17           90         Brown, Malcom         DT         6-2 <td></td>										
DEFENSIVE LINE (12)	38								Queens, N.Y.	D3-'21
6         Ward, Jihad         DL         6-5         290         27         6         Illinois         Philadelphia, Pa.         UFA (BAL)-21           41         Allen, Josh         DE/OLB         6-5         255         24         3         Kentucky         Montclair, N.J.         DI-19           45         Chaisson, K'Lavon         DE/OLB         6-3         245         22         2         LSU         Houston, Texas         D1-20           52         Hamilton, DaVon         DT         6-4         335         24         2         Ohio State         Pickerington, Ohio         D3-20           55         McCray, Lerentee         DE/OLB         6-3         250         31         7         Florida         Ocala, Fla.         UFA (BUF)-17           90         Brown, Malcom         DT         6-2         330         27         7         Texas         Brenham, Texas         T (N.O.) -21           91         Smoot, Dawuane         DL         6-3         275         26         5         Illinois         Groveport, Ohio         D3-17           92         Smith, Jordan         DE/OLB         6-7         250         23         R         Alabama-Birmingham         Lithonia, Ga. <td< td=""><td>42</td><td>Wingard, Andrew</td><td>S</td><td>6-0</td><td>200</td><td>24</td><td>3</td><td>Wyoming</td><td>Arvada, Colo.</td><td>FA-'19</td></td<>	42	Wingard, Andrew	S	6-0	200	24	3	Wyoming	Arvada, Colo.	FA-'19
41         Allen, Josh         DE/OLB         6-5         255         24         3         Kentucky         Montclair, N.J.         DI-'19           45         Chaisson, K'Lavon         DE/OLB         6-3         245         22         2 LSU         Houston, Texas         DI-'20           52         Hamilton, DaVon         DT         6-4         335         24         2 Ohio State         Pickerington, Ohio         D3-'20           55         McCray, Lerentee         DE/OLB         6-3         250         31         7         Florida         Ocala, Fla.         UFA (BUF)-'17           90         Brown, Malcom         DT         6-2         330         27         7         Texas         Brenham, Texas         T (N.O.) -'21           91         Smoot, Dawuane         DL         6-3         275         26         5         Illinois         Groveport, Ohio         D3-'17           92         Smith, Jordan         DE/OLB         6-7         250         23         R         Alabama-Birmingham         Lithonia, Ga.         D4-'21           93         Bryan, Taven         DL         6-5         295         25         4         Florida         Casper, Wyo.         D1-'18						DEFENSIV	E LINE	(12)		
45         Chaisson, K'Lavon         DE/OLB         6-3         245         22         2         LSU         Houston, Texas         D1-20           52         Hamilton, DaVon         DT         6-4         335         24         2         Ohio State         Pickerington, Ohio         D3-20           55         McCray, Lerentee         DE/OLB         6-3         250         31         7         Florida         Ocala, Fla.         UFA (BUF)-17           90         Brown, Malcom         DT         6-2         330         27         7         Texas         Brenham, Texas         T (N.O.) -21           91         Smoot, Dawuane         DL         6-3         275         26         5         Illinois         Groveport, Ohio         D3-17           92         Smith, Jordan         DE/OLB         6-7         250         23         R         Alabama-Birmingham         Lithonia, Ga.         D4-21           93         Bryan, Taven         DL         6-5         295         25         4         Florida         Casper, Wyo.         D1-18           95         Robertson-Harris, Roy         DL         6-5         290         28         6         Texas-El Paso         Oakland, Calif. <td< td=""><td></td><td></td><td></td><td></td><td></td><td></td><td></td><td></td><td></td><td></td></td<>										
52         Hamilton, DaVon         DT         6-4         335         24         2         Ohio State         Pickerington, Ohio         D3-20           55         McCray, Lerentee         DE/OLB         6-3         250         31         7         Florida         Ocala, Fla.         UFA (BUF)-17           90         Brown, Malcom         DT         6-2         330         27         7         Texas         Brenham, Texas         T (N.O.) -21           91         Smoot, Dawuane         DL         6-3         275         26         5         Illinois         Groveport, Ohio         D3-17           92         Smith, Jordan         DE/OLB         6-7         250         23         R         Alabama-Birmingham         Lithonia, Ga.         D4-21           93         Bryan, Taven         DL         6-5         295         25         4         Florida         Casper, Wyo.         D1-18           95         Robertson-Harris, Roy         DL         6-5         290         28         6         Texas-El Paso         Oakland, Calif.         UFA (CHI)-21           96         Gotsis, Adam         DL         6-4         290         29         6         Georgia Tech         Melbourne, Australia <td></td> <td></td> <td></td> <td></td> <td></td> <td>24</td> <td>3</td> <td></td> <td></td> <td></td>						24	3			
55         McCray, Lerentee         DE/OLB         6-3         250         31         7         Florida         Ocala, Fla.         UFA (BUF)-17           90         Brown, Malcom         DT         6-2         330         27         7         Texas         Brenham, Texas         T (N.O.) - 21           91         Smoot, Dawuane         DL         6-3         275         26         5         Illinois         Groveport, Ohio         D3-17           92         Smith, Jordan         DE/OLB         6-7         250         23         R         Alabama-Birmingham         Lithonia, Ga.         D4-21           93         Bryan, Taven         DL         6-5         295         25         4         Florida         Casper, Wyo.         D1-18           95         Robertson-Harris, Roy         DL         6-5         290         28         6         Texas-El Paso         Oakland, Calif.         UFA (CHI)-21           96         Gotsis, Adam         DL         6-4         290         29         6         Georgia Tech         Melbourne, Australia         FA-21           97         Tufele, Jay         DT         6-3         310         22         R         Southern California         Salt Lake City,							2			
90         Brown, Malcom         DT         6-2         330         27         7         Texas         Brenham, Texas         T (N.O.) - 21           91         Smoot, Dawuane         DL         6-3         275         26         5         Illinois         Groveport, Ohio         D3-17           92         Smith, Jordan         DE/OLB         6-7         250         23         R         Alabama-Birmingham         Lithonia, Ga.         D4-21           93         Bryan, Taven         DL         6-5         295         25         4         Florida         Casper, Wyo.         D1-18           95         Robertson-Harris, Roy         DL         6-5         290         28         6         Texas-El Paso         Oakland, Calif.         UFA (CHI)-21           96         Gotsis, Adam         DL         6-4         290         29         6         Georgia Tech         Melbourne, Australia         FA-21           97         Tufele, Jay         DT         6-3         310         22         R         Southern California         Salt Lake City, Utah         D4-21           SPECIALISTS (3)    4 Lambo, Josh  4 Lambo, Josh  5 Ph. 6-5         230         26         4         Mississippi State							7			
92         Smith, Jordan         DE/OLB         6-7         250         23         R         Alabama-Birmingham Lithonia, Ga.         Lithonia, Ga.         D4-21           93         Bryan, Taven         DL         6-5         295         25         4         Florida         Casper, Wyo.         D1-18           95         Robertson-Harris, Roy         DL         6-5         290         28         6         Texas-El Paso         Oakland, Calif.         UFA (CHI)-21           96         Gotsis, Adam         DL         6-4         290         29         6         Georgia Tech         Melbourne, Australia         FA-21           97         Tufele, Jay         DT         6-3         310         22         R         Southern California         Salt Lake City, Utah         D4-21           SPECIALISTS (3)           4         Lambo, Josh         K         6-0         210         30         7         Texas A&M         Lansing, Mich.         FA-17           9         Cooke, Logan         P         6-5         230         26         4         Mississippi State         Darbun, Miss.         D7b-18										
93         Bryan, Taven         DL         6-5         295         25         4         Florida         Casper, Wyo.         D1-18           95         Robertson-Harris, Roy         DL         6-5         290         28         6         Texas-El Paso         Oakland, Calif.         UFA (CHI)-'21           96         Gotsis, Adam         DL         6-4         290         29         6         Georgia Tech         Melbourne, Australia         FA-'21           97         Tufele, Jay         DT         6-3         310         22         R         Southern California         Salt Lake City, Utah         D4-'21           SPECIALISTS (3)           4         Lambo, Josh         K         6-0         210         30         7         Texas A&M         Lansing, Mich.         FA-'17           9         Cooke, Logan         P         6-5         230         26         4         Mississippi State         Darbun, Miss.         D7b-'18										
95         Robertson-Harris, Roy         DL         6-5         290         28         6         Texas-El Paso         Oakland, Calif.         UFA (CHI)-'21           96         Gotsis, Adam         DL         6-4         290         29         6         Georgia Tech         Melbourne, Australia         FA-'21           97         Tufele, Jay         DT         6-3         310         22         R         Southern California         Salt Lake City, Utah         D4-'21           SPECIALISTS (3)           4         Lambo, Josh         K         6-0         210         30         7         Texas A&M         Lansing, Mich.         FA-'17           9         Cooke, Logan         P         6-5         230         26         4         Mississippi State         Darbun, Miss.         D7b-'18										
96         Gotsis, Adam (7)         DL (6-4)         290 (29 (6)         Georgia Tech Southern California         Melbourne, Australia Salt Lake City, Utah         FA-21 (7)           97         Tufele, Jay         50         50         50         50         50         50         50         50         10         6-21         6-21         6-21         6-21         10         7         Texas A&M         Lansing, Mich.         FA-17         FA-17         7         Cooke, Logan         P         6-5         230         26         4         Mississippi State         Darbun, Miss.         Darbun, Miss.         D7b-18										
97 Tufele, Jay DT 6-3 310 22 R Southern California Salt Lake City, Utah D4-21  SPECIALISTS (3)  4 Lambo, Josh K 6-0 210 30 7 Texas A&M Lansing, Mich. FA-17 9 Cooke, Logan P 6-5 230 26 4 Mississippi State Darbun, Miss. D7b-18										
4         Lambo, Josh         K         6-0         210         30         7         Texas A&M         Lansing, Mich.         FA-'17           9         Cooke, Logan         P         6-5         230         26         4         Mississippi State         Darbun, Miss.         D7b-'18										
4         Lambo, Josh         K         6-0         210         30         7         Texas A&M         Lansing, Mich.         FA-'17           9         Cooke, Logan         P         6-5         230         26         4         Mississippi State         Darbun, Miss.         D7b-'18						SPECIA	LISTS (			
9 Cooke, Logan P 6-5 230 26 4 Mississippi State Darbun, Miss. D7b-18	4	Lambo, Josh		6-0		30			Lansing, Mich.	FA-'17
46 Matiscik, Ross LS 6-0 240 25 2 Baylor McKinney, Texas FA-20		Cooke, Logan							Darbun, Miss.	
	46	Matiscik, Ross	LS	6-0	240	25	2	Baylor	McKinney, Texas	FA-'20



# **HOW BUILT**

YEAR	DRAFTEES (23)	FREE AGENTS (20)	COLLEGE FREE AGENTS (4)	TRADES/WAIVERS (4)	PRACTICE SQUAD (1)
2014	OL Brandon Linder (3)	OL Tyler Shatley (FA-'14)			
2016	LB Myles Jack (2)				
2017	OL Cam Robinson (2) DL Dawuane Smoot (3)	K Josh Lambo (FA-'17) DE/OLB Lerentee McCray (UFA BUF - '17)			
2018	DL Taven Bryan (1) OL Will Richardson Jr. (4) P Logan Cooke (7)	OL Andrew Norwell (UFA CAR -'18)	CB Tre Herndon (FA-'18)		
2019	DE/OLB Josh Allen (1) OL Jawaan Taylor (2)		S Andrew Wingard (FA-'19)		LB Dakota Allen (PS LAR -'19)
2020	DE/OLB K'Lavon Chaisson (1) WR Laviska Shenault Jr. (2) DT DaVon Hamilton (3) OL Ben Bartch (4) LB Shaquille Quarterman (4) S Daniel Thomas (5) CB Chris Claybrooks (7)	RB Dare Ogunbowale (FA-'20)	LS Ross Matiscik (FA-'20) RB James Robinson (FA-'20)	LB Chapelle Russell (W T.B'20)	
2021	QB Trevor Lawrence (1) CB Tyson Campbell (2) OL Walker Little (2) S Andre Cisco (3) DE/OLB Jordan Smith (4) DT Jay Turdel (4) TE Luke Farrell (5)	WR Jamal Agnew (UFA DET -21) WR Tavon Austin (FA-21) QB C.J. Beathard (UFA S.F21) S Rudy Ford (UFA PHI -21) DL Adam Gotsis (FA-21) CB Shaquill Griffin (UFA SEA -21) TE Jacob Hollister (FA-21) RB Carlos Hyde (UFA SEA -21) S Rayshawn Jenkins (UFA LAC -21) WR Marvin Jones Jr. (UFA DET -21) CB Nevin Lawson (FA -21) TE Chris Manhertz (UFA CAR -21) DL Roy Robertson-Harris (UFA CH -21) DL Jihad Ward (UFA BAL -21) LB Damien Wilson (UFA K.C21)		TE Dan Arnold (T CAR -'21) DT Malcom Brown (T N.O'21) WR Tyron Johnson (W LAC -'21)	

# **PLAYER PARTICIPATION**

	0.11011	DEN					SON JAC							11011	O MIN I	O NE	IND				
PLAYERS	@ HOU 9/12	DEN 9/19	ARI 9/26	@ CIN 9/30	TEN 10/10	MIA 10/17	@ SEA 10/31	BUF 11/7	@ IND 11/14	SF 11/21	ATL 11/28	@ LAR 12/5	@ TEN 12/12	HOU 12/19	@ NYJ 12/26	@ NE 1/2	IND 1/9	GP	GS	DNP	IN
Jamal Agnew	9/12 P	9/19 P	9/2 <b>6</b> P	9/3U P	10/10	10/17	10/31	11//	11/14	11/21	11/28	12/5	12/12	12/19	12/26	1/2	1/9	GP 4	0	0	0
	P	P	P	P	-	-	-	-	-	-	-	-	_	-	-	-			_	0	0
Dakota Allen	OLB	OLB	OLB	OLB	-	-	-	-	-	-	-	-	-	-	-	-	-	4	0		
Josh Allen Dan Arnold	OLB ^	OLB ^	OLB ^					-				-			-			4	4	0	0
				P	-	-	-	-	-	-	-	-	-	-	-	-	-	1	0	0	0
Tavon Austin	IR	IR	IR	P								-							0	0	0
Ben Bartch	P	P	P	P	-	-	-	-	-	-	-	-	-	-	-	-	-	4	0	0	0
C.J. Beathard	X	X	X	X	-	-	-	-	-	-	-	-	-	-	-	-	-	0	0	4	0
Malcom Brown	DT	DT	DT	DT	-	-	-	-	-	-	-	-	-	-	-	-	-	4	4	0	0
Taven Bryan	P	P	P	Р	-	-	-	-	-	-	-	-	-	-	-	-	-	4	0	0	0
Lorenzo Burns	PS	PS	PS	PS	-	-	-	-	-	-	-	-	-	-	-	-	-	0	0	0	0
Tyson Campbell	P	CB	CB	СВ	-	-	-	-	-	-	-	-	-	-	-	-	-	4	3	0	0
A.J. Cann	RG	RG	RG	RG	-	-	-	-	-	-	-	-	-	-	-	-	-	4	4	0	0
K'Lavon Chaisson	OLB	P	OLB	P	-	-	-	-	-	-	-	-	-	-	-	-	-	4	2	0	0
DJ Chark Jr.	WR	WR	WR	WR	-	-	-	-	-	-	-	-	-	-	-	-	-	4	4	0	0
Andre Cisco	P	Р	Р	Р	-	-	-	-	-	-	-	-	-	-	-	-	-	4	0	0	0
Chris Claybrooks	Р	Р	Р	Р	-	-	-	-	-	-	-	-	-	-	-	-	-	4	0	0	0
Logan Cooke	Р	Р	Р	Р	-	-	-	-	-	-	-	-	-	-	-	-	-	4	0	0	0
Doug Costin	PS	PS	PS	PS	-	-	-	-	-	-	-	-	-	-	-	-	-	0	0	0	0
Jeff Cotton Jr.	PS	PS	PS	PS	-	-	-	-	-	-	-	-	-	-	-	_	-	0	0	0	0
Nathan Cottrell	NOT	NOT	PS	PS	-	-	-	-	_	-	-	-	_	-	-	-	-	0	0	0	0
Phillip Dorsett II	PS	PS	P	NOT	-	-	-	-	-	-	-	-	-	-	-	-	-	1	0	0	0
Travis Etienne Jr.	IR	IR	IR	IR	-	-	-	-	-	-	-	-	-	-	-	-	-	0	0	0	0
Luke Farrell	P	P P	P	TE	-	-	-	-	-	-	-	-	-	-	-	-				0	0
<u> </u>	P	P	P		-	-	-	-	-	-	-	-	-	-	-	-	-	4	1		
Rudy Ford				P														4	0	0	0
Terry Godwin	IR	IR	IR	IR	-	-	-	-	-	-	-	-	-	-	-	-	-	0	0	0	0
Adam Gotsis		P	DE	DE	-	-	-	-	-	-	-	-	-	-	-	-	-	3	2	0	0
Shaquill Griffin	СВ	СВ	CB	СВ	-	-	-	-	-	-	-	-	-	-	-	-	-	4	4	0	0
DaVon Hamilton	NT	Р	NT	Р	-	-	-	-	-	-	-	-	-	-	-	-	-	4	2	0	0
Josh Hammond	PS	PS	PS	PS	-	-	-	-	-	-	-	-	-	-	-	-	-	0	0	0	0
CJ Henderson	СВ	CB	N	NOT	-	-	-	-	-	-	-	-	-	-	-	-	-	2	2	0	1
Tre Herndon	1	1	1	СВ	-	-	-	-	-	-	-	-	-	-	-	-	-	1	1	0	0
Jacob Hollister	1	1	TE	Р	-	-	-	-	-	-	-	-	-	-	-	-	-	2	1	0	0
Carlos Hyde	Р	Р	Р	1	-	-	-	-	-	-	-	-	-	-	-	-	-	3	0	0	0
Myles Jack	WILL	WILL	WILL	WILL	-	-	_	-	_	_	_	_	_	_	-	_	-	4	4	0	0
Rayshawn Jenkins	FS	FS	FS	FS	-	-	-	-	_	_	-	-	_	-	-	-	-	4	4	0	0
Tyron Johnson	P	P	P	P	-	-	-	-	-	_	-	-	-	-	-	-	-	4	0	0	0
	WR	WR	WR	P	-	-	-	-	_	_	_	-	_	-	-	-	-	4	3	0	0
Marvin Jones Jr.					-	-	-	-	-	-	-	-	-	-	-	-	-		_		-
Tim Jones	NOT	NOT	PS	PS				_										0	0	0	0
Josh Lambo	P	P	P	1	-	-	-	-	-	-	-	-	-	-	-	-	-	3	0	0	0
Kyle Lauletta	PS	PS	PS	PS	-	-	-	-	-	-	-	-	-	-	-	-	-	0	0	0	0
Trevor Lawrence	QB	QB	QB	QB	-	-	-	-	-	-	-	-	-	-	-	-	-	4	4	0	0
Nevin Lawson	^	^	P	1	-	-	-	-	-	-	-	-	-	-	-	-	-	1	0	0	0
Brandon Linder	С	С	С	С	-	-	-	-	-	-	-	-	-	-	-	-	-	4	4	0	0
Walker Little	LT	N	R/C19	R/C19	-	-	-	-	-	-	-	-	-	-	-	-	-	1	1	0	1
Chris Manhertz	TE	TE	TE	TE	-	-	-	-	-	-	-	-	-	-	-	-	-	4	4	0	0
Ross Matiscik	P	Р	Р	Р	-	-	-	-	-	-	-	-	-	-	-	-	-	4	0	0	0
Lerentee McCray	P	1	Р	Р	-	-	-	-	-	-	-	-	-	-	-	-	-	3	0	0	0
KC McDermott	PS	PS	PS	PS	-	-	-	-	-	-	-	-	-	-	-	-	-	0	0	0	0
Dylan Moses	NF	NF	NF	NF	-	-	-	-	-	-	-	-	-	-	-	-	-	0	0	0	0
Andrew Norwell	LG	LG	LG	LG	-	-	-	-	-	-	-	-	-	-	-	-	-	4	4	0	0
James O'Shaughnessy	TE	TE	IR	IR	-	-	-	-	-	-	-	-	-	-	-	-	-	2	2	0	0
Dare Ogunbowale	P	P	P	P	-	-	-	-	_	-	-	-	-	-	-	-	-	4	0	0	0
Devine Ozigbo	PS	PS	PS	PS	_	-	-	-	_	-	_	_	_	_	-	_	-	0	0	0	0
Aaron Patrick	PS	PS	NOT	NOT	-	-	-	-	-	-	-	-	-	-	-	-	-	0	0	0	0
Shaquille Quarterman	P P	P	P	P	-	-	-	-	-	-	-	-	-	-	-	-	-	4	0	0	0
Will Richardson Jr.	P	P	P	P	-	-	-	-	-	-	-		-	-	-	-	-	4	0	0	0
			1	1	-	-	-	-	-	-	-	-	-	-	-	-	-		_	_	-
Roy Robertson-Harris	DE	DE		1				_										2	2	0	0
Cam Robinson	LT	LT	LT	LT	-	-	-	-	-	-	-	-	-	-	-	-	-	4	4	0	0
James Robinson	RB	RB	RB	RB	-	-	-	-	-	-	-	-	-	-	-	-	-	4	4	0	0
Brandon Rusnak	P	PS	PS	PS	-	-	-	-	-	-	-	-	-	-	-	-	-	1	0	0	0
Chapelle Russell	P	P	P	Р	-	-	-	-	-	-	-	-	-	-	-	-	-	4	0	0	0
Tyler Shatley	P	Р	P	Р	-	-	-	-	-	-	-	-	-	-	-	-	-	4	0	0	0
Laviska Shenault Jr.	P	Р	Р	WR	-	-	-	-	-	-	-	-	-	-	-	-		4	1	0	0
Devin Smith	Р	PS	PS	PS	-	-	-	-	-	-	-	-	-	-	-	-	-	1	0	0	0
Jordan Smith	1	1	- 1	I	-	-	-	-	-	-	-	-	-	-	-	-	-	0	0	0	0
Dawuane Smoot	P	DT	P	DT	-	-	-	-	-	-	-	-	-	-	-	-	-	4	2	0	0
Matt Sokol	PS	PS	PS	PS	-	-	-	-	-	-	-	-	-	-	-	-	-	0	0	0	0
Jawaan Taylor	RT	RT	RT	RT	-	-	-	-	-	-	-	-	-	-	-	-	-	4	4	0	0
Daniel Thomas	/	P	P	P	-	-	-	-	-	-	-	-	-	-	-	-	-	3	0	0	0
Badara Traore	PS	PS	PS		-	-	-	-	-	-	-	-	-	-	-	-	-	0	0	_	0
				PS				_												0	_
Laquon Treadwell	PS	P	PS	PS	-	-	-	-	-	-	-	-	-	-	-	-	-	1	0	0	0
Jay Tufele	1	1	1	I	-	-	-	-	-	-	-	-	-	-	-	-	-	0	0	0	0
Tre'Vour Wallace-Simms	PS	PS	PS	PS	-	-	-	-	-	-	-	-	-	-	-	-	-	0	0	0	0
Jihad Ward	P	P	P	Р	-	-	-	-	-	-	-	-	-	-	-	-	-	4	0	0	0
Damien Wilson	MIKE	MIKE	MIKE	MIKE	-	-	-	-	-	-	-	-	-	-	-	-	ı	4	4	0	0
Andrew Wingard	SS	SS	SS	SS	-	-	-	-	-	-	-	-	-	-	-	-	-	4	4	0	0
Matthew Wright	NOT	NOT	NOT	Р	-	-	-	-	-	-	-	-	-	-	-	-	-	1	0	0	0
																					_

CAPS=Starter, P=Player was a substitution, X=Did Not Play (Non-injury), N=On Inactive List, NOT=Not on Roster, PS=Practice Squad, IR=Injured Reserve, I=Inactive, R/C19=Reserve/COVID-19, NF=Non-Football Injury (NF), ^=With Other Team



# GAME-BY-GAME STARTERS / WEEK-BY-WEEK LEADERS

								2021 REGULAF	R SEASON			
								OFFENS	SE SE			
DATE	OPPONENT	WR	WR	LT	LG	С	RG	RT	TE	QB	RB	WR
9/12	at Houston	DJ Chark Jr		Cam Robinson	Andrew Norwell	Brandon Linder	A.J. Cann	Jawaan Taylor	Chris Manhertz/ James O'Shaughnessy	Trevor Lawrence	James Robinson	Marvin Jones Jr.
9/19	Denver	DJ Chark Jr		Cam Robinson	Andrew Norwell	Brandon Linder	A.J. Cann	Jawaan Taylor	Chris Manhertz/ James O'Shaughnessy	Trevor Lawrence	James Robinson	Marvin Jones Jr.
9/26	Arizona	DJ Chark Jr		Cam Robinson	Andrew Norwell	Brandon Linder	A.J. Cann	Jawaan Taylor	Chris Manhertz/ Jacob Hollister	Trevor Lawrence	James Robinson	Marvin Jones Jr.
9/30	at Cincinnati	DJ Chark Jr		Cam Robinson	Andrew Norwell	Brandon Linder	A.J. Cann	Jawaan Taylor	Luke Farrell / Chris Manhertz	Trevor Lawrence	James Robinson	Laviska Shenault Jr.
10/10	Tennessee			-					**			
10/17	Miami			-					**			
10/31	at Seattle			-								
11/7	Buffalo											
11/14	at Indianapolis			-					**			
11/21	San Francisco			-	-							
11/28	Atlanta			-					**			
12/5	at L.A. Rams			-								
12/12	at Tennessee			-								
12/19	Houston			-					**			
12/26	at N.Y. Jets			-					**			
1/2	at New England			-								
1/9	Indianapolis			-								

						2021 REGUL	AR SEASON						
						DEFE	NSE						
DATE	OPPONENT	DT	NT	DE	OLB	MIKE	WILL	OLB	СВ	СВ	FS	SS	NICKEL
9/12	at Houston	Malcom Brown	DaVon Hamilton	Roy Robertson-Harris	Josh Allen	Damien Wilson	Myles Jack	K'Lavon Chaisson	Shaquill Griffin	CJ Henderson	Andrew Wingard	Rayshawn Jenkins	
9/19	Denver	Malcom Brown	-	Roy Robertson-Harris	Josh Allen	Damien Wilson	Myles Jack	Dawuane Smoot	Shaquill Griffin	CJ Henderson	Andrew Wingard	Rayshawn Jenkins	Tyson Campbell
9/26	Arizona	Malcom Brown	DaVon Hamilton	Adam Gotsis	Josh Allen	Damien Wilson	Myles Jack	K'Lavon Chaisson	Shaquill Griffin	Tyson Campbell	Andrew Wingard	Rayshawn Jenkins	-
9/30	at Cincinnati	Malcom Brown	-	Adam Gotsis	Josh Allen	Damien Wilson	Myles Jack	Dawuane Smoot	Shaquill Griffin	Tyson Campbell	Andrew Wingard	Rayshawn Jenkins	Tre Herndon
10/10	Tennessee		-	-				-	-	-			-
10/17	Miami		-	-					-	-			-
10/31	at Seattle		-	-					-	-			-
11/7	Buffalo		-	-				-	-	-			-
11/14	at Indianapolis		-	-					-	-			-
11/21	San Francisco		-	-					-	-			-
11/28	Atlanta		-	-				-	-	-			-
12/5	at L.A. Rams		-	-			-		-	-			-
12/12	at Tennessee		-	-					-	-			-
12/19	Houston		-	-			-		-	-			-
12/26	at N.Y. Jets		-	-					-	-			-
1/2	at New England		-	-					-	-			-
1/9	Indianapolis		-	-	-		-		-	-			-

Rookies underlined.

		SCORING		RUSHING YARD	nc.	RECEPTIONS		RECEIVING YAR	one	TACKLES		SOLO TACKL	FC	SACKS		INTERCEPTIONS	FORCED FUMBLES	RECOVERED FUMBLES	PASSING YARD	nc.	CARRIES	
DATE	OPPONENT	PLAYER								PLAYER		PLAYER	_		10						PLAYER	NO.
	at Texans	D. Chark Jr. M. Jones Jr. C. Manhertz				L. Shenault Jr.				M. Jack		M. Jack R. Jenkins			1.0		- NO	NO.			C. Hyde	9
09/19	Broncos	M. Jones Jr. J. Agnew	6	J. Robinson	47	M. Jones Jr.	6	M. Jones Jr.	55	A. Wingard	8	R. Jenkins	6	A. Wingard J. Allen A. Gotsis	1.0		-		T. Lawrence	118	J. Robinson	11
09/26	Cardinals	J. Robinson D. Chark Jr. J. Agnew	6	J. Robinson	88	M. Jones Jr. J. Robinson	6	M. Jones Jr.	62	M. Jack	10	M. Jack D. Wilson T. Campbell	6			A. Wingard 1	-	-	T. Lawrence	219	J. Robinson	15
09/30	at Bengals	J. Robinson	12	J. Robinson	78	L. Shenault Jr.	6	L. Shenault Jr.		T. Campbell M. Jack	8	T. Herndon	5	A. Gotsis	1.0		-		T. Lawrence	204	J. Robinson	18
10/10	Titans	-		-		-						-		-			-		-	-	-	
10/17	Dolphins	-				-						-					-				-	
10/31	at Seahawks	-				-				-							-				-	
11/07	Bills	-		-		-						-					-		-	- 1	-	
11/14	at Colts	-				-				-							-				-	
11/21	49ers	-				-											-				-	
11/28	Falcons																-				-	
12/05	at Rams	-															-				_	
12/12	at Titans																-				-	
12/19	Texans	-															-				_	
12/26	at Jets																-				-	
01/02	at Patriots																-				_	
01/09	Colts	-				-										-	-		-	·		
	TIMES LED DING TIES)	D. CHARK JR. M. JONES JR. J. AGNEW J. ROBINSON	2	J. ROBINSON		L. SHENAULT JR. M. JONES JR.	2	M. JONES JR.	2	M. JACK		M. JACK R. JENKINS		J. ALLEN A. GOTSIS	2	A. WINGARD 1	-	-	T. LAWRENCE	4	J. ROBINSON	3

# **DEFENSIVE STATS**

POS.	PLAYER	TKL.	AST.	TOTAL	TFL	SACKS/YDS.	PR	FR	FF	INT./YDS.	PD
LB	M. Jack	17	16	33	1	0.0/0.0	0	0	0	0/0	0
LB	D. Wilson	12	15	27	0	0.0/0.0	0	0	0	0/0	0
S	A. Wingard	17	9	26	1	1.0/1.0	1	0	0	1/23	1
S	R. Jenkins	17	4	21	1	0.0/0.0	1	0	0	0/0	2
СВ	T. Campbell	14	7	21	1	0.0/0.0	0	0	0	0/0	2
CB	S. Griffin	15	4	19	0	0.0/0.0	0	0	0	0/0	3
DT	M. Brown	6	8	14	0	0.0/0.0	1	0	0	0/0	0
DT	D. Hamilton	5	8	13	0	0.0/0.0	0	0	0	0/0	0
DE/OLB	J. Allen	5	6	11	2	2.0/18.0	3	0	0	0/0	1
S	R. Ford	8	2	10	0	0.0/0.0	0	0	0	0/0	0
DL	J. Ward	4	6	10	1	0.0/0.0	3	0	0	0/0	0
DL	A. Gotsis	6	3	9	3	2.0/15.0	3	0	0	0/0	0
DE/OLB	K. Chaisson	5	4	9	0	0.0/0.0	1	0	0	0/0	0
CB	C. Claybrooks	3	6	9	0	0.0/0.0	0	0	0	0/0	0
CB	C. Henderson	6	2	8	1	0.0/0.0	0	0	0	0/0	0
DL	R. Robertson-Harris	4	3	7	0	0.0/0.0	1	0	0	0/0	0
DL	T. Bryan	4	2	6	1	0.0/0.0	1	0	0	0/0	0
LB	S. Quarterman	2	4	6	1	0.0/0.0	0	0	0	0/0	0
CB	T. Herndon	5	0	5	0	0.0/0.0	0	0	0	0/0	0
DL	D. Smoot	2	1	3	0	0.0/0.0	3	0	0	0/0	1
S	A. Cisco	2	0	2	0	0.0/0.0	0	0	0	0/0	0
LB	D. Allen	0	1	1	0	0.0/0.0	0	0	0	0/0	0
DE/OLB	L. McCray	0	1	1	0	0.0/0.0	0	0	0	0/0	0
	JAGUARS TOTALS	159	112	271	13	5.0/34.0	18	0	0	1/23	10
	OPP. TOTALS	126	92	218	14	5.0/36.0	14	2	4	7/83	18

	2021 JAGUARS SPECI	AL TEAI	MS	
POS.	PLAYER	TKL.	AST.	COMB.
RB	Ogunbowale, Dare	2	0	2
LB	Allen, Dakota	1	1	2
S	Wingard, Andrew	1	1	2
S	Thomas, Daniel	0	2	2
Р	Cooke, Logan	1	0	1
S	Jenkins, Rayshawn	1	0	1
LS	Matiscik, Ross	1	0	1
LB	Wilson, Damien	1	0	1
СВ	Claybrooks, Chris	0	1	1
DE/OLB	McCray, Lerentee	0	1	1
LB	Quarterman, Shaquille	0	1	1
LB	Russell, Chapelle	0	1	1
	TOTALS	8	8	16

				DEFENSIVE STATS	BY RANK				
SACKS		INTERCEPTION	ONS	TACKLES FOR	LOSS	PASSES DEFE	NSED	PRESSURE	S
PLAYER	NO.	PLAYER	NO.	PLAYER	NO.	PLAYER	NO.	PLAYER	NO.
J. Allen	2.0	A. Wingard	1	A. Gotsis	3	S. Griffin	3	J. Allen	3
A. Gotsis	2.0			J. Allen	2	T. Campbell	2	A. Gotsis	3
A. Wingard	1.0			T. Bryan	1	R. Jenkins	2	D. Smoot	3
				T. Campbell	1	J. Allen	1	J. Ward	3
				C. Henderson	1	D. Smoot	1	M. Brown	1
				M. Jack	1	A. Wingard	1	T. Bryan	1
				R. Jenkins	1			K. Chaisson	1
				S. Quarterman	1			R. Jenkins	1
				J. Ward	1			R. Robertson-Ha	rris 1
				A. Wingard	1			A. Wingard	1

# **BIG PLAYS / BIG YARDAGE**

09/12 at Houston         13         Carlos Hyde           09/19 Denver         10         Trevor Lawrence           12         James Robinson         Trevor Lawrence           09/26 Arizona         18         Carlos Hyde           17         James Robinson         James Robinson           10         James Robinson         James Robinson           10         Trevor Lawrence           09/30 at Cincinnati         11         Laviska Shenault Jr.           11         Jamal Agnew           11         Trevor Lawrence	QTR		RECEPTIONS				RETURNS			
09/19 Denver  10 Trevor Lawrence 12 James Robinson 11 Trevor Lawrence 09/26 Arizona  18 Carlos Hyde 17 James Robinson 10 James Robinson 21 James Robinson 10 Trevor Lawrence 09/30 at Cincinnati 11 Laviska Shenault Jr. 11 Jamal Agnew 11 Trevor Lawrence		DR RESULT	GAIN	PLAYER	QTR	DR RESULT	GAIN	PLAYER	QTR	DR RESULT
12 James Robinson Trevor Lawrence  09/26 Arizona 18 Carlos Hyde James Robinson James Robinson James Robinson James Robinson Trevor Lawrence  09/30 at Cincinnati 11 Laviska Shenault Jr. Jamal Agnew 11 Trevor Lawrence	2	TD	33	Marvin Jones Jr.	1	Miss FG				
12 James Robinson Trevor Lawrence  09/26 Arizona 18 Carlos Hyde 17 James Robinson James Robinson 21 James Robinson James Robinson Trevor Lawrence  09/30 at Cincinnati 11 Laviska Shenault Jr. Jamal Agnew 11 Trevor Lawrence			27	DJ Chark Jr.	2'	TD				
12 James Robinson Trevor Lawrence  09/26 Arizona 18 Carlos Hyde 17 James Robinson James Robinson 21 James Robinson James Robinson Trevor Lawrence  09/30 at Cincinnati 11 Laviska Shenault Jr. Jamal Agnew 11 Trevor Lawrence			22t	Chris Manhertz	2'	TD				
12 James Robinson Trevor Lawrence  09/26 Arizona 18 Carlos Hyde 17 James Robinson James Robinson 21 James Robinson James Robinson Trevor Lawrence  09/30 at Cincinnati 11 Laviska Shenault Jr. Jamal Agnew 11 Trevor Lawrence			41t	DJ Chark Jr.	3	TD				
12 James Robinson Trevor Lawrence  09/26 Arizona 18 Carlos Hyde 17 James Robinson James Robinson 21 James Robinson James Robinson Trevor Lawrence  09/30 at Cincinnati 11 Laviska Shenault Jr. Jamal Agnew 11 Trevor Lawrence			22	James O'Shaughnessy	4	TD				
11 Trevor Lawrence  09/26 Arizona 18 Carlos Hyde 17 James Robinson 10 James Robinson 21 James Robinson 10 Trevor Lawrence  09/30 at Cincinnati 11 Laviska Shenault Jr. 11 Jamal Agnew 11 Trevor Lawrence	2	Miss FG	24	James O'Shaughnessy	1'	TD	102t	Jamal Agnew (KR)	4	TD
09/26 Arizona  18 Carlos Hyde 17 James Robinson 10 James Robinson 21 James Robinson 10 Trevor Lawrence 09/30 at Cincinnati 11 Laviska Shenault Jr. 11 Jamal Agnew 11 Trevor Lawrence	3	INT	25t	Marvin Jones Jr.	1	TD				
17 James Robinson 10 James Robinson 21 James Robinson 10 Trevor Lawrence 09/30 at Cincinnati 11 Laviska Shenault Jr. 11 Jamal Agnew 11 Trevor Lawrence	4	INT								
10 James Robinson 21 James Robinson 10 Trevor Lawrence 09/30 at Cincinnati 11 Laviska Shenault Jr. 11 Jamal Agnew 11 Trevor Lawrence	2	TD	20	Laviska Shenault Jr.	2	INT				
21 James Robinson 10 Trevor Lawrence 09/30 at Cincinnati 11 Laviska Shenault Jr. 11 Jamal Agnew 11 Trevor Lawrence	3'	TD	25	DJ Chark Jr.	4	Fumble				
10 Trevor Lawrence 09/30 at Cincinnati 11 Laviska Shenault Jr. 11 Jamal Agnew 11 Trevor Lawrence	3'	TD								
09/30 at Cincinnati 11 Laviska Shenault Jr. 11 Jamal Agnew 11 Trevor Lawrence	3'	TD								
11 Jamal Agnew 11 Trevor Lawrence	4	Punt								
11 Trevor Lawrence	1	Punt	52	Laviska Shenault Jr.	2	Downs				
110101 201101	1'	TD	27	Jamal Agnew	3'	TD				
12 1 5 1	1'	TD	20	Laviska Shenault Jr.	3	TD				
12 James Robinson	1'	TD								
20 James Robinson	2	TD								
10/10 Tennessee										
10/17 Miami										
10/31 at Seattle										
11/07 Buffalo										
11/14 at Indianapolis										
11/21 San Francisco										
11/28 Atlanta										
12/05 at L.A. Rams										
12/12 at Tennessee										
12/19 Houston										
12/26 at N.Y. Jets										
01/02 at New England										
01/09 Indianapolis										

' - result within the same drive

			2021 REGULAR SEASO	ON BIG YARDAGE GA	MES		
			300-YAR	D PASSERS			
DATE	OPPONENT	PLAYER	ATT.	YDS.	COMP.	LG	TD
9/12	at Texans	Trevor Lawrence	51	332	28	41T	3

	2021 OPPONENTS BIG YARDAGE GAMES												
	100-YARD PASS RECEIVERS												
DATE	OPPONENT	PLAYER	REC.	YDS.	AVG.	LG	TD						
9/12	at Texans	Brandin Cooks	5	132	26.4	52	0						
9/19	vs. Broncos	Courtland Sutton	9	159	17.7	55	0						
9/26	vs. Cardinals	A.J. Green	5	112	22.4	36	0						
9/26	vs. Cardinals	Christian Kirk	7	104	14.9	33	0						
9/30	at Bengals	Tyler Boyd	9	118	13.1	33	0						
			300-YAR	D PASSERS									
DATE	OPPONENT	PLAYER	ATT.	YDS.	COMP.	LG	TD						
9/19	vs. Broncos	Teddy Bridgewater	34	328	26	55	2						
9/26	vs. Cardinals	Kyler Murray	34	316	28	36	0						
9/30	at Bengals	Joe Burrow	32	348	25	44	2						

# TAKEAWAY/GIVEAWAY CHART

		FOR	RCED TURNOV	/ERS		TURN	IOVERS CONV	ERTED		OUTCOME
DATE	OPPONENT	FUM	INTS	TOTAL	TD	FG	PTS.	PTS. PCT.	TD PCT.	NET DIFF.
00/12	Jacksonville	0	0	0	0	0	0	0.0	0.0	-3
09/12	at Houston	0	3	3	0	1	3	33.3	0.0	+3
00/10	Jacksonville	0	0	0	0	0	0	0.0	0.0	-2
09/19	Denver	0	2	2	0	2	6	100.0	0.0	+2
00/0/	Jacksonville	0	1	1	0	0	0	0.0	0.0	-3
09/26	Arizona	2	2	4	1	0	7	25.0	100.0	+3
00/20	Jacksonville	0	0	0	0	0	0	0.0	0.0	0
09/30	at Cincinnati	0	0	0	0	0	0	0.0	0.0	0
10/10	Tennessee									
10/17	Miami									
10/31	at Seattle									
11/07	Buffalo									
11/14	at Indianapolis									
11/21	San Francisco									
11/28	Atlanta									
12/05	at L.A. Rams									
12/12	at Tennessee									
12/19	Houston									
12/26	at N.Y. Jets									
01/02	at New England									
01/09	Indianapolis									
	JAGUARS	0	1	1	0	0	0	0.0	0.0	-8
	OPPONENTS	2	7	9	1	3	16	44.4	25.0	+8

# **RED ZONE EFFICIENCY**

								JAG	JARS									
		Num				Miss			Blk/					Orive End	s		Score	
Date	Opponent	Drives	TD	PAT	2-Pt.	PAT	FG	FGA	MFG	INT	Fum	Dwns	Half	Game	Pts	TD%	Pct.	Pts/Poss
09/12	at Houston	1	1	1	0	0	0	0	0	0	0	0	0	0	7	100.0	100.0	7.0
09/19	Denver	0	0	0	0	0	0	0	0	0	0	0	0	0	0	0.0	0.0	0.0
09/26	Arizona	4	2	1	0	1	0	0	0	1	1	0	0	0	13	50.0	50.0	3.3
09/30	at Cincinnati	4	3	3	0	0	0	0	0	0	0	1	0	0	21	75.0	75.0	5.3
10/10	Tennessee																	
10/17	Miami																	
10/31	at Seattle		-		-	-												
11/07	Buffalo																	
11/14	at Indianapolis		-		-	-												
11/21	San Francisco																	
11/28	Atlanta		-					-										
12/05	at L.A. Rams																	
12/12	at Tennessee		-		-	-												
12/19	Houston																	
12/26	at N.Y. Jets		-			-		-									-	
01/02	at New England					-												
01/09	Indianapolis																	
	TOTALS	9	6	5	0	1	0	0	0	1	1	1	0	0	41	66.7	66.7	4.6
								ODDO	NENT									
		Num				Miss		UPPC	Blk/				_					
Date	Opponent	Drives	TD			1-1133								Irive End	ς		Score	
09/12				PAI	2-Pt.	PAT	FG	FGA		INT	Fum	Dwns		Orive End		TD%	Score Pct.	Pts/Poss
07/12	at Houston			PAT 4	<b>2-Pt.</b>	PAT 0	FG 2	FGA	MFG	INT O	Fum 0	Dwns 0	Half	Game	Pts	TD%	Pct.	Pts/Poss
09/19	at Houston Denver	6	4	4	0	0	<b>FG</b> 2	<b>FGA</b> 2	MFG 0	INT 0 0	0	0	Half 0		Pts 34	66.7	Pct. 100.0	5.7
09/19	Denver	6	4 2	4 2	0	0	2	2	<b>MFG</b> 0 0	0	0	0	Half 0 0	<b>Game</b> 0 1	Pts 34 17	66.7	Pct. 100.0 75.0	5.7
09/26	Denver Arizona	6 4 4	2 3	4 2 3	0 0	0 0	2 1 1	2 1 1	MFG 0 0	0 0	0 0	0 0	Half 0 0 0	0 1 0	Pts 34 17 24	66.7 50.0 75.0	Pct. 100.0 75.0 100.0	5.7 4.3 6.0
09/26 09/30	Denver Arizona at Cincinnati	6	4 2	4 2	0	0	2	2	<b>MFG</b> 0 0	0	0	0	Half 0 0	<b>Game</b> 0 1	Pts 34 17	66.7	Pct. 100.0 75.0	5.7
09/26 09/30 10/10	Denver Arizona at Cincinnati Tennessee	6 4 4 2	4 2 3 1	4 2 3 1	0 0 0	0 0 0 0	2 1 1	2 1 1 1	MFG 0 0 0 0 0 0	0 0 0 0	0 0 0 0	0 0 0 0	Half 0 0 0 0 0	0 1 0 0	Pts 34 17 24 10	66.7 50.0 75.0 50.0	Pct. 100.0 75.0 100.0	5.7 4.3 6.0 5.0
09/26 09/30 10/10 10/17	Denver Arizona at Cincinnati Tennessee Miami	6 4 4 2 	4 2 3 1	4 2 3 1	0 0 0 0 	0 0 0 0	2 1 1 1 	2 1 1 1 	MFG 0 0 0 0 0 0	0 0 0 0	0 0 0 0	0 0 0 0	Half 0 0 0 0	Game 0 1 0 0	Pts 34 17 24 10	66.7 50.0 75.0 50.0	Pct. 100.0 75.0 100.0 100.0	5.7 4.3 6.0 5.0
09/26 09/30 10/10 10/17 10/31	Denver Arizona at Cincinnati Tennessee Miami at Seattle	6 4 4 2	4 2 3 1 	4 2 3 1 	0 0 0 0 	0 0 0 0	2 1 1 1 	2 1 1 1 	MFG 0 0 0 0 0 0	0 0 0 0 0	0 0 0 0 	0 0 0 0 0	Half 0 0 0 0	Game 0 1 0 0	Pts 34 17 24 10	66.7 50.0 75.0 50.0	Pct. 100.0 75.0 100.0 100.0 	5.7 4.3 6.0 5.0
09/26 09/30 10/10 10/17 10/31 11/07	Denver Arizona at Cincinnati Tennessee Miami at Seattle Buffalo	6 4 4 2	4 2 3 1 	4 2 3 1 	0 0 0 0 	0 0 0 0 	2 1 1 1 	2 1 1 1 	MFG 0 0 0 0 0 0	0 0 0 0 0	0 0 0 0 	0 0 0 0 0	Half 0 0 0	Game 0 1 0 0	Pts 34 17 24 10	66.7 50.0 75.0 50.0	Pct. 100.0 75.0 100.0 100.0 	5.7 4.3 6.0 5.0 
09/26 09/30 10/10 10/17 10/31 11/07 11/14	Denver Arizona at Cincinnati Tennessee Miami at Seattle Buffalo at Indianapolis	6 4 4 2	4 2 3 1 	4 2 3 1 	0 0 0 0 	0 0 0 0 	2 1 1 1 	2 1 1 1 	MFG 0 0 0	0 0 0 0 0 	0 0 0 0 	0 0 0 0 0	Half 0 0 0 0	Game 0 1 0 0	Pts 34 17 24 10	66.7 50.0 75.0 50.0 	Pct. 100.0 75.0 100.0 100.0	5.7 4.3 6.0 5.0 
09/26 09/30 10/10 10/17 10/31 11/07 11/14 11/21	Denver Arizona at Cincinnati Tennessee Miami at Seattle Buffalo at Indianapolis San Francisco	6 4 4 2	4 2 3 1 	4 2 3 1 	0 0 0 0 	0 0 0 0	2 1 1 1 	2 1 1 1 1	MFG 0 0 0	0 0 0 0 0 	0 0 0 0 	0 0 0 0	Half 0 0 0 0	Game 0 1 0 0	Pts 34 17 24 10	66.7 50.0 75.0 50.0    	Pct. 100.0 75.0 100.0 100.0	5.7 4.3 6.0 5.0   
09/26 09/30 10/10 10/17 10/31 11/07 11/14 11/21 11/28	Denver Arizona at Cincinnati Tennessee Miami at Seattle Buffalo at Indianapolis San Francisco Atlanta	6 4 4 2	4 2 3 1	4 2 3 1 	0 0 0 0 	0 0 0 0 0	2 1 1 1 1	2 1 1 1 1	MFG 0 0 0 0	0 0 0 0 0 	0 0 0 0 	0 0 0 0 0 	Half 0 0 0 0	Game 0 1 0 0	Pts 34 17 24 10	66.7 50.0 75.0 50.0 	Pct. 100.0 75.0 100.0 100.0	5.7 4.3 6.0 5.0    
09/26 09/30 10/10 10/17 10/31 11/07 11/14 11/21 11/28 12/05	Denver Arizona at Cincinnati Tennessee Miami at Seattle Buffalo at Indianapolis San Francisco Atlanta at L.A. Rams	6 4 4 2 	4 2 3 1 	4 2 3 1	0 0 0 0 	0 0 0 0 0	2 1 1 1 1 1	2 1 1 1 1	MFG 0 0 0 0 0 0 0 0 0 0 0 0 0 0 0 0 0 0 0	0 0 0 0 0	0 0 0 0	0 0 0 0 0 0 0 0 0 0 0 0 0 0 0 0 0 0 0 0	Half 0 0 0 0	Game 0 1 0 0	Pts 34 17 24 10	66.7 50.0 75.0 50.0 	Pct. 100.0 75.0 100.0 100.0	5.7 4.3 6.0 5.0    
09/26 09/30 10/10 10/17 10/31 11/07 11/14 11/21 11/28 12/05 12/12	Denver Arizona at Cincinnati Tennessee Miami at Seattle Buffalo at Indianapolis San Francisco Atlanta at L.A. Rams at Tennessee	6 4 4 2 	4 2 3 1 	4 2 3 1 	0 0 0 0 	0 0 0 0 0 0 0 0 0 0 0 0 0 0 0 0 0 0 0 0	2 1 1 1 1 1	2 1 1 1 1 1	MFG 0 0 0 0 0 0 0 0 0 0 0 0 0 0 0 0 0 0 0	0 0 0 0 0 0 0 0 0 0 0 0 0 0 0 0 0 0 0 0	0 0 0 0 0 0 0 0 0 0 0 0 0 0 0 0 0 0 0 0	0 0 0 0 0 0 0 0 0 0 0 0 0 0 0 0 0 0 0 0	Half 0 0 0 0	Game 0 1 0 0	Pts 34 17 24 10	66.7 50.0 75.0 50.0 	Pct. 100.0 75.0 100.0 100.0	5.7 4.3 6.0 5.0     
09/26 09/30 10/10 10/17 10/31 11/07 11/14 11/21 11/28 12/05 12/12 12/19	Denver Arizona at Cincinnati Tennessee Miami at Seattle Buffalo at Indianapolis San Francisco Atlanta at L.A. Rams at Tennessee Houston	6 4 4 2 	4 2 3 1 	4 2 3 1 	0 0 0 0 	0 0 0 0 0 0 0 0 0 0 0 0 0 0 0 0 0 0 0 0	2 1 1 1 1 1	2 1 1 1 1 1	MFG 0 0 0 0	0 0 0 0 0 0 0 0 0 0 0 0 0 0 0 0 0 0 0 0	0 0 0 0 	0 0 0 0 	Half 0 0 0 0	Game 0 1 0 0	Pts 34 17 24 10	66.7 50.0 75.0 50.0 	Pct. 100.0 75.0 100.0 100.0	5.7 4.3 6.0 5.0    
09/26 09/30 10/10 10/17 10/31 11/07 11/14 11/21 11/28 12/05 12/12	Denver Arizona at Cincinnati Tennessee Miami at Seattle Buffalo at Indianapolis San Francisco Atlanta at L.A. Rams at Tennessee	6 4 4 2 	4 2 3 1 	4 2 3 1	0 0 0 0 	0 0 0 0 0	2 1 1 1 1	2 1 1 1 1 	MFG 0 0 0 0	0 0 0 0 0	0 0 0 0 	0 0 0 0 0	Half 0 0 0 0	Game 0 1 0 0	Pts 34 17 24 10	66.7 50.0 75.0 50.0 	Pct. 100.0 75.0 100.0 100.0	5.7 4.3 6.0 5.0     

# **GOAL TO GO SITUATIONS**

			_				_	JAG	JARS									
		Num				Miss			Blk/					Drive End	s		Score	
Date	Opponent	Drives	TD	PAT	2-Pt.	PAT	FG	FGA	MFG	INT	Fum	Dwns	Half	Game	Pts	TD%	Pct.	Pts/Poss
09/12	at Houston	1	1	1	0	0	0	0	0	0	0	0	0	0	7	100.0	100.0	7.0
09/19	Denver	0	0	0	0	0	0	0	0	0	0	0	0	0	0	0.0	0.0	0.0
09/26	Arizona	1	1	0	0	1	0	0	0	0	0	0	0	0	6	100.0	100.0	6.0
09/30	at Cincinnati	3	2	2	0	0	0	0	0	0	0	1	0	0	14	66.7	66.7	4.7
10/10	Tennessee				-	-	-	-										
10/17	Miami					-												
10/31	at Seattle				-	-	-											
11/07	Buffalo																	
11/14	at Indianapolis				-	-	-	-				-						-
11/21	San Francisco																	
11/28	Atlanta				-	-	-	-										
12/05	at L.A. Rams				-	-	-											
12/12	at Tennessee				-	-	-											
12/19	Houston																	
12/26	at N.Y. Jets				-	-	-	-				-						-
01/02	at New England					-												
01/09	Indianapolis																	
	TOTALS	5	4	3	0	1	0	0	0	0	0	1	0	0	27	80.0	80.0	5.4
								OPPO	NENT									
		Num				Miss		OPPO	NENT Blk/					Drive End	s		Score	
Date	Opponent	Num Drives	TD	PAT	2-Pt.	Miss PAT	FG	OPPC FGA	NENT Blk/ MFG	INT	Fum	Dwns	Half	Drive End	s Pts	TD%	Score Pct.	Pts/Poss
<b>Date</b> 09/12	Opponent at Houston		<b>TD</b> 3	<b>PAT</b> 3	<b>2-Pt.</b>		<b>FG</b>		Blk/	INT 0	Fum 0	Dwns 0				<b>TD%</b> 75.0		Pts/Poss
09/12	Opponent at Houston Denver	Drives				PAT		FGA	Blk/ MFG				Half	Game	Pts		Pct.	-
09/12 09/19	at Houston	Drives 4	3	3	0	<b>PAT</b> 0	1	FGA 1	Blk/ MFG	0	0	0	Half 0	Game 0	Pts 24	75.0	Pct. 100.0	6.0
09/12 09/19 09/26	at Houston Denver Arizona	Drives 4 2	3	3	0	<b>PAT</b> 0 0	1	<b>FGA</b> 1 1	Blk/ MFG 0 0	0	0	0	<b>Half</b> 0 0	<b>Game</b> 0 1	Pts 24 3	75.0 0.0	Pct. 100.0 50.0	6.0
09/12 09/19	at Houston Denver	Drives 4 2 3	3 0	3 0 3	0 0 0	PAT 0 0 0 0	1 1 0	<b>FGA</b> 1 1 0	Blk/ MFG 0 0	0 0	0 0	0 0	Half 0 0 0	0 1 0	Pts 24 3 21	75.0 0.0 100.0	Pct. 100.0 50.0 100.0	6.0 1.5 7.0
09/12 09/19 09/26 09/30	at Houston Denver Arizona at Cincinnati	Drives 4 2 3 1	3 0 3 1	3 0 3 1	0 0 0	0 0 0 0	1 1 0 0	FGA 1 1 0 0	Blk/ MFG 0 0 0	0 0 0 0	0 0 0 0	0 0 0 0	0 0 0 0	0 1 0 0	Pts 24 3 21 7	75.0 0.0 100.0 100.0	Pct. 100.0 50.0 100.0	6.0 1.5 7.0 7.0
09/12 09/19 09/26 09/30 10/10 10/17	at Houston Denver Arizona at Cincinnati Tennessee	Drives	3 0 3 1	3 0 3 1	0 0 0 0 	PAT 0 0 0 0 0 0 0	1 1 0 0	FGA 1 1 0 0	Blk/ MFG 0 0 0 0	0 0 0 0	0 0 0 0	0 0 0 0	Half 0 0 0 0	0 1 0 0 0	Pts 24 3 21 7	75.0 0.0 100.0 100.0	Pct. 100.0 50.0 100.0 100.0	6.0 1.5 7.0 7.0
09/12 09/19 09/26 09/30 10/10	at Houston Denver Arizona at Cincinnati Tennessee Miami	Drives 4 2 3 1	3 0 3 1	3 0 3 1 	0 0 0 0 	PAT 0 0 0 0 0 0 0	1 1 0 0	FGA  1 1 0 0	Blk/ MFG 0 0 0 0	0 0 0 0 0	0 0 0 0	0 0 0 0 	Half 0 0 0 0	0 1 0 0 0	Pts 24 3 21 7	75.0 0.0 100.0 100.0 	Pct. 100.0 50.0 100.0 	6.0 1.5 7.0 7.0
09/12 09/19 09/26 09/30 10/10 10/17 10/31	at Houston Denver Arizona at Cincinnati Tennessee Miami at Seattle Buffalo	Drives 4 2 3 1	3 0 3 1	3 0 3 1 	0 0 0 0 	PAT 0 0 0 0 0 0 0	1 1 0 0 	FGA  1  1  0  0	Blk/ MFG 0 0 0 0 	0 0 0 0 0	0 0 0 0 	0 0 0 0 	Half 0 0 0 0	Game 0 1 0 0	Pts 24 3 21 7	75.0 0.0 100.0 100.0 	Pct. 100.0 50.0 100.0 100.0	6.0 1.5 7.0 7.0
09/12 09/19 09/26 09/30 10/10 10/17 10/31 11/07	at Houston Denver Arizona at Cincinnati Tennessee Miami at Seattle	Drives 4 2 3 1	3 0 3 1	3 0 3 1 	0 0 0 0 	PAT 0 0 0 0	1 1 0 0 	FGA  1 1 0 0	Blk/ MFG 0 0 0 0 	0 0 0 0 0	0 0 0 0 	0 0 0 0 	Half 0 0 0 0	Game 0 1 0 0	Pts 24 3 21 7	75.0 0.0 100.0 100.0  	Pct. 100.0 50.0 100.0 100.0	6.0 1.5 7.0 7.0 
09/12 09/19 09/26 09/30 10/10 10/17 10/31 11/07 11/14	at Houston Denver Arizona at Cincinnati Tennessee Miami at Seattle Buffalo at Indianapolis	Drives 4 2 3 1	3 0 3 1	3 0 3 1 	0 0 0 0	PAT 0 0 0 0	1 1 0 0 	FGA  1 1 0 0	Blk/ MFG 0 0 0 0  	0 0 0 0 0 	0 0 0 0 	0 0 0 0	Half 0 0 0 0	Game 0 1 0 0	Pts 24 3 21 7	75.0 0.0 100.0 100.0 	Pct. 100.0 50.0 100.0 100.0	6.0 1.5 7.0 7.0 
09/12 09/19 09/26 09/30 10/10 10/17 10/31 11/07 11/14 11/21	at Houston Denver Arizona at Cincinnati Tennessee Miami at Seattle Buffalo at Indianapolis San Francisco	Drives 4 2 3 1	3 0 3 1	3 0 3 1 	0 0 0 0	PAT 0 0 0 0	1 1 0 0 	FGA  1 1 0 0	Blk/ MFG 0 0 0    	0 0 0 0 0	0 0 0 0	0 0 0 0	Half 0 0 0 0	Game 0 1 0 0	Pts 24 3 21 7	75.0 0.0 100.0 100.0 	Pct. 100.0 50.0 100.0 100.0	6.0 1.5 7.0 7.0   
09/12 09/19 09/26 09/30 10/10 10/17 10/31 11/07 11/14 11/21 11/28	at Houston Denver Arizona at Cincinnati Tennessee Miami at Seattle Buffalo at Indianapolis San Francisco Atlanta	Drives 4 2 3 1	3 0 3 1	3 0 3 1	0 0 0 0 	PAT 0 0 0 0	1 1 0 0 0	FGA  1 1 0 0	Blk/ MFG 0 0 0    	0 0 0 0 0	0 0 0 0 	0 0 0 0 0	Half 0 0 0 0	Game 0 1 0 0	Pts 24 3 21 7	75.0 0.0 100.0 100.0 	Pct. 100.0 50.0 100.0 100.0	6.0 1.5 7.0 7.0   
09/12 09/19 09/26 09/30 10/10 10/17 10/31 11/07 11/14 11/21 11/28 12/05	at Houston Denver Arizona at Cincinnati Tennessee Miami at Seattle Buffalo at Indianapolis San Francisco Atlanta at L.A. Rams	Drives 4 2 3 1	3 0 3 1	3 0 3 1	0 0 0 0 	PAT 0 0 0 0	1 1 0 0 0	FGA  1 1 0 0	Blk/ MFG 0 0 0 0   	0 0 0 0 0 0 0 0 0 0 0 0 0 0 0 0 0 0 0 0	0 0 0 0 	0 0 0 0 0 0 0 0 0 0 0 0 0 0 0 0 0 0 0 0	Half 0 0 0 0	Game	Pts 24 3 21 7	75.0 0.0 100.0 100.0 	Pct. 100.0 50.0 100.0 100.0	6.0 1.5 7.0 7.0 
09/12 09/19 09/26 09/30 10/10 10/17 10/31 11/07 11/14 11/21 11/28 12/05 12/12	at Houston Denver Arizona at Cincinnati Tennessee Miami at Seattle Buffalo at Indianapolis San Francisco Atlanta at L.A. Rams at Tennessee	Drives 4 2 3 1	3 0 3 1	3 0 3 1	0 0 0 0 	PAT 0 0 0 0	1 1 0 0 0	FGA  1 1 0 0	Blk/ MFG 0 0 0 0     	0 0 0 0 0 0 0 0 0 0 0 0 0 0 0 0 0 0 0 0	0 0 0 0 	0 0 0 0 	Half 0 0 0 0	Game	Pts 24 3 21 7	75.0 0.0 100.0 100.0	Pct. 100.0 50.0 100.0 100.0	6.0 1.5 7.0 7.0 
09/12 09/19 09/26 09/30 10/10 10/17 10/31 11/07 11/14 11/21 11/28 12/05 12/12 12/19	at Houston Denver Arizona at Cincinnati Tennessee Miami at Seattle Buffalo at Indianapolis San Francisco Atlanta at L.A. Rams at Tennessee Houston	Drives 4 2 3 1	3 0 3 1	3 0 3 1		PAT 0 0 0 0	1 1 0 0 0	FGA  1 1 0 0	Blk/ MFG  0  0  0	0 0 0 0 0	0 0 0 0 		Half 0 0 0 0	Game	Pts 24 3 21 7	75.0 0.0 100.0 100.0 	Pct. 100.0 50.0 100.0 100.0	6.0 1.5 7.0 7.0 

# **DRIVE CHARTS**

W	EEK 1	K 1: JAGUARS 21, TEXANS 37																				SI	PT	EMBER	R 12, 2021
1	👺 JAG	UARS											\$	<b>/</b> TEX	ANS										
#	RECD	LOST	POSS	OBTAINED	BEGAN	PLAYS	YDS	PEN	NET	1ST	ENDED	GIVEN UP	#	RECD	LOST	POSS	OBTAINED	BEGAN	PLAYS	YDS	PEN	NET	1ST	ENDED	GIVEN UP
1	14:11	13:41	0:30	Punt	JAX 21	3	13	-5	8	0	JAX 29	Punt	1	15:00	14:11	0:49	Kickoff	HOU 25	3	6	0	6	0	H0U 31	Punt
2	06:39	04:39	2:00	Kickoff	JAX 25	5	48	-10	38	1	HOU 37	Missed FG	2	13:41	06:39	7:02	Punt	HOU 16	14	84	0	84	5	JAX 1	Touchdown
3	02:25	12:20	5:05	Kickoff	JAX 25	11	80	-5	75	5	HOU 22	Touchdown	3	04:39	02:25	2:14	Missed FG	HOU 45	5	55	0	55	3	JAX 7	Touchdown
4	08:07	04:42	3:25	Kickoff	JAX 25	6	35	-10	25	2	JAX 43	Interception	4	12:20	08:07	4:13	Kickoff	HOU 24	9	59	-5	54	2	JAX 22	Field Goal
5	03:21	02:17	1:04	Punt	JAX 7	2	6	-5	1	0	JAX 8	Interception	5	04:42	03:21	1:21	Interception	JAX 48	3	8	-5	3	0	JAX 45	Punt
6	00:59	00:37	0:22	Kickoff	JAX 25	3	0	0	0	0	JAX 25	Punt	6	02:17	00:59	1:18	Interception	JAX 7	5	7	-7	0	1	JAX 7	Field Goal
7	00:08	00:00	0:08	Kickoff	JAX 25	1	-2	0	-2	0	JAX 25	End Half	7	00:37	00:08	0:29	Punt	HOU 31	4	69	0	69	2	JAX 8	Touchdown
8	15:00	13:39	1:21	Kickoff	JAX 25	3	5	0	5	0	JAX 30	Punt	8	13:39	09:47	3:52	Punt	HOU 28	6	22	0	22	1	HOU 41	Punt
9	09:47	08:08	1:39	Punt	JAX 11	3	8	0	8	0	JAX 19	Punt	9	80:80	03:24	4:44	Punt	HOU 32	9	68	0	68	4	JAX 5	Touchdown
10	03:24	01:48	1:36	Kickoff	JAX 25	4	60	15	75	3	HOU 41	Touchdown	10	01:48	00:15	1:33	Kickoff	HOU 22	3	6	0	6	0	HOU 28	Punt
11	00:15	14:49	0:26	Punt	JAX 21	3	7	0	7	0	JAX 28	Punt	11	14:49	11:56	2:53	Punt	HOU 31	7	38	24	62	3	JAX 7	Field Goal
12	11:56	09:39	2:17	Kickoff	JAX 25	8	38	0	38	2	HOU 37	Interception	12	09:39	07:41	1:58	Interception	HOU 24	3	9	0	9	0	H0U 33	Punt
13	07:41	05:23	2:18	Punt	JAX 24	5	7	0	7	1	JAX 31	Punt	13	05:23	02:50	2:33	Punt	HOU 20	6	19	0	19	1	HOU 39	Punt
14	02:50	00:05	2:45	Punt	JAX 15	12	90	-5	85	6	HOU 4	Touchdown	14	00:05	00:00	0:05	Kickoff	HOU 25	1	-1	0	-1	0	HOU 25	End Game

W	EEK 2	: JAG	UAR:	3 13, BR	ONCOS	23																SE	PT	EMBEF	R 19, 2021
1	🗬 JAG	UARS	;										4	► BR(	ONCO	S									
#	RECD	LOST	POSS	OBTAINED	BEGAN	PLAYS	YDS	PEN	NET	1ST	ENDED	GIVEN UP	#	RECD	LOST	POSS	OBTAINED	BEGAN	PLAYS	YDS	PEN	NET	1ST	ENDED	GIVEN UP
1	15:00	09:21	5:39	Kickoff	JAX 17	11	83	0	83	4	DEN 25	Touchdown	1	09:21	00:26	8:55	Kickoff	DEN 25	13	56	5	61	5	JAX 14	Field Goal
2	00:26	14:43	0:43	Kickoff	JAX 25	3	-2	0	-2	0	JAX 23	Punt	2	14:43	11:35	3:08	Punt	DEN 33	5	18	-5	13	1	DEN 46	Punt
3	11:35 08:34 3:01 Punt JAX 28 6 2 36 38 1 DEN 34 Misse													08:34	07:25	1:09	Missed FG	DEN 42	3	1	0	1	0	DEN 43	Punt
4	07:25	JAX 14	3	7	0	7	0	JAX 21	Punt	4	05:56	01:54	4:02	Punt	DEN 20	8	80	0	80	4	JAX 12	Touchdown			
5	01:54	00:19	1:35	Kickoff	JAX 25	12	40	5	45	3	DEN 30	Missed FG	5	00:19	00:00	0:19	Missed FG	DEN 38	4	39	0	39	1	DEN 47	End Half
6	12:35	10:30	2:05	Kickoff	JAX 25	3	0	0	0	0	JAX 25	Punt	6	15:00	12:35	2:25	Kickoff	DEN 25	4	75	0	75	2	JAX 14	Touchdown
7	06:44	04:23	2:21	Punt	JAX 17	4	18	5	23	1	JAX 40	Interception	7	10:30	06:44	3:46	Punt	DEN 19	5	21	-5	16	1	DEN 35	Punt
8	01:04	00:01	1:03	Kickoff	JAX 25	3	6	-5	1	0	JAX 26	Punt	8	04:23	01:04	3:19	Interception	DEN 49	7	24	0	24	2	JAX 27	Field Goal
9	13:27													00:01	13:27	1:34	Punt	DEN 35	3	9	0	9	0	DEN 44	Punt
10	05:42	05:26 0:16 Kickoff JAX 0 0 0 0 0 DEN 0 Touchd												10:31	05:42	4:49	Interception	DEN 6	9	42	30	72	3	JAX 22	Field Goal
													11	05:26	00:00	5:26	Kickoff	JAX 39	9	33	0	33	3	JAX 5	End Game

W	WEEK 3: JAGUARS 19, CARDINALS 31																					SI	ΕPΤ	<b>TEMBE</b>	R 26, 2021
ें ब्	🦫 JAG	UAR	S										1	CAF	RDINA	LS									
#	RECD	LOST	POSS	OBTAINED	BEGAN	PLAYS	YDS	PEN	NET	1ST	ENDED	GIVEN UP	#	RECD	LOST	POSS	OBTAINED	BEGAN	PLAYS	YDS	PEN	NET	1ST	ENDED	GIVEN UP
1	15:00	13:24	1:36	Kickoff	JAX 25	3	7	0	7	0	JAX 32	Punt	1	13:24	11:57	1:27	Punt	ARI 9	3	9	0	9	0	ARI 18	Punt
2	11:57	10:04	1:53	Punt	JAX 23	3	5	0	5	0	JAX 28	Punt	2	10:04	06:42	3:22	Punt	ARI 44	7	56	0	56	4	JAX 1	Touchdown
3	06:42	03:25	3:17	Kickoff	JAX 25	7	30	0	30	2	ARI 45	Punt	3	03:25	01:05	2:20	Punt	ARI 1	3	9	-5	4	0	ARI 5	Punt
4	01:05	12:18	3:47	Punt		7	33	0	33	2	ARI 17	Interception	4	12:18	09:04	3:14	Interception	ARI 14	5	28	-10	18	1	ARI 32	Punt
5	09:04	07:44	1:20	Punt	JAX 21	3	9	0	9	0	JAX 30	Punt	5	07:44	03:22	4:22	Punt	ARI 23	6	28	-10	18	2	ARI 41	Punt
6	03:22	00:21	3:01	Punt	JAX 26	9	79	-5	74	4	ARI 12	Touchdown	6	00:21	00:00	0:21	Kickoff	ARI 25	4	25	0	25	2	ARI 38	Missed FG
7	13:03	12:25	0:38	Interception	JAX 22	3	6	0	6	0	JAX 28	Punt	7	15:00	13:03	1:57	Kickoff	ARI 25	5	17	15	32	2	JAX 43	Interception
8	07:38	03:33	4:05	Kickoff	JAX 25	8	75	0	75	5	ARI 4	Touchdown	8	12:25	07:38	4:47	Punt	ARI 16	12	68	0	68	3	JAX 16	Field Goal
9	01:21	00:24	0:57	Kickoff	JAX 21	2	4	0	4	0	JAX 25	Interception	9	03:33	01:21	2:12	Kickoff	ARI 25	5	75	0	75	4	JAX 4	Touchdown
10	00:24	13:41	1:43	Kickoff	JAX 25	3	14	-10	4	0	JAX 29	Punt	10	13:41	06:49	6:52	Punt	ARI 35	11	65	0	65	4	JAX 1	Touchdown
11	06:49	04:11	2:38	Kickoff	JAX 25	8	36	15	51	4	ARI 24	Fumble	11	04:11	02:11	2:00	Fumble	ARI 24	5	27	-10	17	1	ARI 41	Punt
12	02:11	00:00	2:11	Punt	JAX 20	10	63	-10	53	3	ARI 16	Fumble													

V	VEEK 4	EK 4: JAGUARS 21, BENGALS 24																					SEP	TEMBE	R 30, 2021
*	AL 🛷	GUAR	S										,	🔢 BEI	NGAL!	5									
#	RECD	LOST	POSS	OBTAINED	BEGAN	PLAYS	YDS	PEN	NET	1ST	ENDED	GIVEN UP	#	RECD	LOST	POSS	OBTAINED	BEGAN	PLAYS	YDS	PEN	NET	1ST	ENDED	GIVEN UP
1	15:00													10:49	05:21	5:28	Punt	CIN 9	9	76	-10	66	3	JAX 25	Missed FG
2	05:21	01:28	3:53	Missed FG	JAX 33	8	67	0	67	6	CIN 6	Touchdown	2	01:28	00:29	0:59	Kickoff	CIN 25	3	2	0	2	0	CIN 27	Punt
3	00:29	14:10	1:19	Punt	JAX 27	3	8	-5	3	0	JAX 30	Punt	3	14:10	11:55	2:15	Punt	CIN 27	4	17	0	17	1	CIN 44	Punt
4	11:55	04:45	7:10	Punt	JAX 20	12	80	0	80	6	CIN 7	Touchdown	4	04:45	02:23	2:22	Kickoff	CIN 14	3	8	0	8	0	CIN 22	Punt
5	02:23	00:53	1:30	Punt	JAX 38	5	61	0	61	1	CIN 1	Downs	5	00:53	00:00	0:53	Downs	CIN 1	2	4	0	4	0	CIN 1	End Half
6	13:12	11:39	1:33	Kickoff	JAX 25	3	3	0	3	0	JAX 28	Punt	6	15:00	13:12	1:48	Kickoff	CIN 31	4	69	0	69	2	JAX 22	Touchdown
7	05:10	14:27	5:43	Kickoff	JAX 23	11	73	4	77	5	CIN 4	Touchdown	7	11:39	05:10	6:29	Punt	CIN 14	12	86	0	86	6	JAX 1	Touchdown
8	08:59	14:27   5:43   KICKOTT   JAX 23   11   73   4   77   5   CIN 4   1 ouchd   1 ouchd												14:27	08:59	5:28	Kickoff	CIN 25	10	75	0	75	4	JAX 31	Touchdown
													9	05:33	00:00	5:33	Punt	CIN 10	10	83	-10	73	5	JAX 17	Field Goal

# INDIVIDUAL GAME-BY-GAME STATS: RUSHING

RUSHIN	IG:		JAM	IES ROBIN	SON			<u>C</u>	ARLOS HYD	<u>)E</u>			TREV	OR LAWR	ENCE	
DATE	OPP.	NO.	YDS	AVG	LG	TD	NO.	YDS	AVG	LG	TD	NO.	YDS	AVG	LG	TD
09/12	at Houston	5	25	5.0	7	0	9	44	4.9	13	0	1	-2	-2.0	-2	0
09/19	Denver	11	47	4.3	12	0	2	7	3.5	6	0	2	21	10.5	11	0
09/26	Arizona	15	88	5.9	21	1	8	44	5.5	18	0	6	27	4.5	10	0
09/30	at Cincinnati	18	78	4.3	20	2			INACTIVE			8	36	4.5	11	1
10/10	Tennessee															
10/17	Miami															
10/31	at Seattle															
11/07	Buffalo															
11/14	at Indianapolis															
11/21	San Francisco															
11/28	Atlanta															
12/05	at L.A. Rams															
12/12	at Tennessee															
12/19	Houston															
12/26	at N.Y. Jets															
01/02	at New England															
01/09	Indianapolis															
TOTALS	;	49	238	4.9	21	3	19	95	5.0	18	0	17	82	4.8	11	1

RUSHIN	<u>1G:</u>		LAVISK	A SHENA	JLT JR.			JA	MAL AGNE	W			DARE	OGUNBO	WALE	
DATE	OPP.	NO.	YDS	AVG	LG	TD	NO.	YDS	AVG	LG	TD	NO.	YDS	AVG	LG	TD
09/12	at Houston	1	9	9.0	9	0	0	0	0.0		0	0	0	0.0	-	0
09/19	Denver	1	0	0.0		0	0	0	0.0		0	0	0	0.0		0
09/26	Arizona	0	0	0.0		0	0	0	0.0		0	0	0	0.0	-	0
09/30	at Cincinnati	1	11	11.0	11	0	1	11	11.0	11	0	2	3	1.5	2	0
10/10	Tennessee															
10/17	Miami															
10/31	at Seattle															
11/07	Buffalo															
11/14	at Indianapolis															
11/21	San Francisco															
11/28	Atlanta															
12/05	at L.A. Rams															
12/12	at Tennessee															
12/19	Houston															
12/26	at N.Y. Jets															
01/02	at New England															
01/09	Indianapolis															
TOTALS	;	3	20	6.7	11	0	1	11	11.0	11	0	2	3	1.5	2	0

# INDIVIDUAL GAME-BY-GAME STATS: RECEIVING

RECEIV	ING:		MAR	VIN JONE	S JR.			LAVISK	A SHENAL	JLT JR.			<u>D.</u>	J CHARK J	R.	
DATE	OPP.	NO.	YDS	AVG	LG	TD	NO.	YDS	AVG	LG	TD	NO.	YDS	AVG	LG	TD
09/12	at Houston	5	77	15.4	33	1	7	50	7.1	14	0	3	86	28.7	41t	1
09/19	Denver	6	55	9.2	25t	1	2	-3	-1.5	5	0	1	19	19.0	19	0
09/26	Arizona	6	62	10.3	14	0	4	48	12.0	20	0	3	49	16.3	25	1
09/30	at Cincinnati	3	24	8.0	10	0	6	99	16.5	52	0	0	0	0.0		0
10/10	Tennessee															
10/17	Miami															
10/31	at Seattle															
11/07	Buffalo															
11/14	at Indianapolis															
11/21	San Francisco															
11/28	Atlanta															
12/05	at L.A. Rams															
12/12	at Tennessee															
12/19	Houston															
12/26	at N.Y. Jets															
01/02	at New England															
01/09	Indianapolis															
TOTALS	3	20	218	10.9	33	2	19	194	10.2	52	0	7	154	22.0	41T	2

RECEIV										INESSY			CHF	IS MANHE	RTZ	
DATE	OPP.	NO.	YDS	AVG	LG	TD	NO.	YDS	AVG	LG	TD	NO.	YDS	AVG	LG	TD
09/12	at Houston	3	29	9.7	15	0	6	48	8.0	22	0	1	22	22.0	22t	1
09/19	Denver	3	17	5.7	13	0	1	24	24.0	24	0	0	0	0.0	-	0
09/26	Arizona	6	46	7.7	13	0		INJU	JRED RESE	RVE		0	0	0.0	_	0
09/30	at Cincinnati	1	-2	-2.0	-2	0		INJU	JRED RESE	RVE		1	7	7.0	7	0
10/10	Tennessee															
10/17	Miami															
10/31	at Seattle															
11/07	Buffalo															
11/14	at Indianapolis															
11/21	San Francisco															
11/28	Atlanta															
12/05	at L.A. Rams															
12/12	at Tennessee															
12/19	Houston															
12/26	at N.Y. Jets															
01/02	at New England															
01/09	Indianapolis															
TOTALS	5	13	90	6.9	15	0	7	72	10.3	24	0	2	29	14.5	22T	1

RECEIV	ING:		D	AN ARNOL	D			JA.	MAL AGNE	-W			JAC	OB HOLLIS	TER	
DATE	OPP.	NO.	YDS	AVG	LG	TD	NO.	YDS	AVG	LG	TD	NO.	YDS	AVG	LG	TD
09/12	at Houston			Panthers			0	0	0.0		0			INACTIVE		
09/19	Denver			Panthers			0	0	0.0		0			INACTIVE		
09/26	Arizona			Panthers			0	0	0.0		0	2	15	7.5	9	0
09/30	at Cincinnati	2	29	14.5	17	0	1	27	27.0	27	0	1	5	5.0	5	0
10/10	Tennessee															
10/17	Miami															
10/31	at Seattle															
11/07	Buffalo															
11/14	at Indianapolis															
11/21	San Francisco															
11/28	Atlanta															
12/05	at L.A. Rams															
12/12	at Tennessee															
12/19	Houston															
12/26	at N.Y. Jets															
01/02	at New England															
01/09	Indianapolis															
TOTALS	;	2	29	14.5	19	0	1	27	27.0	27	0	3	20	6.7	9	0

# INDIVIDUAL GAME-BY-GAME STATS: RECEIVING

RECEIV	ING:		C/	ARLOS HYD	)E			LU	KE FARRE	LL			TA	VON AUST	<u> III</u>	
DATE	OPP.	NO.	YDS	AVG	LG	TD	NO.	YDS	AVG	LG	TD	NO.	YDS	AVG	LG	TD
09/12	at Houston	2	14	7.0	9	0	0	0	0.0		0		INJU	JRED RESE	RVE	
09/19	Denver	0 0 0.0 0 1 6 6.0 6									0		INJU	JRED RESE	RVE	
09/26	Arizona	0	0	0.0		0	1	-1	-1.0	-1	0		INJU	JRED RESE	RVE	
09/30	at Cincinnati			INACTIVE			1	7	7.0	7	0	1	8	8.0	8	0
10/10	Tennessee															
10/17	Miami															
10/31	at Seattle															
11/07	Buffalo															
11/14	at Indianapolis															
11/21	San Francisco															
11/28	Atlanta															
12/05	at L.A. Rams															
12/12	at Tennessee															
12/19	Houston															
12/26	at N.Y. Jets															
01/02	at New England								·				·	·		
01/09	Indianapolis															
TOTALS	;	2	14	7.0	9	0	3	12	4.0	7	0	1	8	8.0	8	0

RECEIVII	NG:		TYF	ои Јониз	ON	
DATE	OPP.	NO.	YDS	AVG	LG	TD
09/12	at Houston	1	6	6.0	6	0
09/19	Denver	0	0	0.0		0
09/26	Arizona	0	0	0.0		0
09/30	at Cincinnati	0	0	0.0		0
10/10	Tennessee					
10/17	Miami					
10/31	at Seattle					
11/07	Buffalo					
11/14	at Indianapolis					
11/21	San Francisco					
11/28	Atlanta					
12/05	at L.A. Rams					
12/12	at Tennessee					
12/19	Houston					
12/26	at N.Y. Jets					
01/02	at New England					
01/09	Indianapolis					
<b>TOTALS</b>		1	6	6.0	6	0

# INDIVIDUAL GAME-BY-GAME STATS: DEFENSIVE

						M	IYL	ES J	AC	<u>(</u>								į	ANDF	REV	v win	GAR	D							<u>R</u> /	AYSI	IAWN	JEN	<b>IKI</b>	<u>IS</u>		
DATE	000	•				TFL					-		-	-											-	-	•										
DATE	OPP.	S	Α	TK	ΠĒ	-	-	K SI	_			EE.		PD	S	A	TK			-	K SKY					PD	S	A	TK	1121		SK S	_				PR PD
09/12	at Houston	6	3	9	1	4	+	0 0.	-		0	0	0	0	4	1	5	0	0	-	0.0	0	0	0	0	0	6	0	6	1	0	0.0 0		0	0	0	1 1
09/19	Denver	3	3	6	0	0	0.	0 0.	.0	0	0	0	0	0	5	3	8	1	1	1.	0 1.0	0	0	0	1	0	6	0	6	0	0	0.0 0	.0	0	0	0	0 1
09/26	Arizona	6	4	10	0	0	0.	0 0.	.0	0	0	0	0	0	4	3	7	0	0	0.	0.0	1	0	0	0	1	2	0	2	0	0	0.0 0	.0	0	0	0	0 0
09/30	at Cincinnati	2	6	8	0	0	0.	0 0.	.0	0	0	0	0	0	4	2	6	0	0	0.	0.0	0	0	0	0	0	3	4	7	0	0	0.0 0	.0	0	0	0	0 0
10/10	Tennessee																																				
10/17	Miami																																				
10/31	at Seattle																																				
11/07	Buffalo																																				
11/14	at Indianapolis																																				
11/21	San Francisco																																				
11/28	Atlanta																																				
12/05	at L.A. Rams																																				
12/12	at Tennessee																																				
12/19	Houston																																				
12/26	at N.Y. Jets																																				
01/02	at New England																																				
01/09	Indianapolis																																				
TOTALS	;	17	16	33	1	4	0.	0 0.	0	0	0	0	0	0	17	9	26	1	1	1.	0 1.0	1	0	0	1	1	17	4	21	1	0	0.0	.0	0	0	0	1 2
																																-					

						SH	IAQ	UIL	L GR	IFF	IN							1	YSC	N CAI	1PB	BELL									DAN	MIEN	WIL	.SON				
																															TFL							
DATE	OPP.	S	Α	ΤK	T	L T	FLY	SK	SKY	INT	FR	FF	PR	PD	s	Α	TK	TFL	TFLY	SK S	(Y I	INT	R F	F	PR	PD	s	Α	TK	TFL	Υ	SK	SKY	INT	FR	FF	PR	PD
09/12	at Houston	3	1	4	(	)	0	0.0	0.0	0	0	0	0	1	2	0	2	0	0	0.0 0	.0	0	0 (	)	0	0	1	6	7	0	0	0.0	0.0	0	0	0	0	0
09/19	Denver	3	2	5	(	)	0	0.0	0.0	0	0	0	0	1	2	1	3	0	0	0.0 0	.0	0	0 (	)	0	1	2	3	5	0	0	0.0	0.0	0	0	0	0	0
09/26	Arizona	5	1	6	(	)	0	0.0	0.0	0	0	0	0	0	6	2	8	0	0	0.0 0	.0	0	0 (	)	0	1	6	3	9	0	0	0.0	0.0	0	0	0	0	0
09/30	at Cincinnati	4	0	4	(	)	0	0.0	0.0	0	0	0	0	1	4	4	8	1	2	0.0 0	.0	0	0 (	)	0	0	3	3	6	0	0	0.0	0.0	0	0	0	0	0
10/10	Tennessee																																					
10/17	Miami																																					
10/31	at Seattle																																					
11/07	Buffalo																																					
11/14	at Indianapolis																																					
11/21	San Francisco																																					
11/28	Atlanta																																					
12/05	at L.A. Rams																																					
12/12	at Tennessee																																					
12/19	Houston																																					
12/26	at N.Y. Jets																																					
01/02	at New England																																					
01/09	Indianapolis																																					
TOTALS		15	4	19		)	0	0.0	0.0	0	0	0	0	3	14	7	21	1	2	0.0 0	.0	0	0 (	)	0	2	12	15	27	0	0	0.0	0.0	0	0	0	0	0

						R	UD	Y FOF	RD.									CJI	HENI	DER:	SON									AD	AM	GOTS	SIS				
DATE	OPP.	s	Α	ΤK	TFL	TFLY	SF	SKY	INT	FR	FF	PR	PD	s	Α	ΤK	TFL	TFLY	SK	SKY	INT	FR	FF	PR	PD	s	Α	TK	TFL	TFLY	SK	SKY	INT	FR	FF	PR	PD
09/12	at Houston	2	1	3	0	0	0.0	0.0	0	0	0	0	0	3	1	4	0	0	0.0	0.0	0	0	0	0	0						INA	CTIVE					
09/19	Denver	3	0	3	0	0	0.0	0.0	0	0	0	0	0	3	1	4	1	0	0.0	0.0	0	0	0	0	0	2	0	2	1	9	1.0	9.0	0	0	0	2	0
09/26	Arizona	3	0	3	0	0	0.0	0.0	0	0	0	0	0						INAC	CTIVE						2	2	4	1	3	0.0	0.0	0	0	0	0	0
09/30	at Cincinnati	0	1	1	0	0	0.0	0.0	0	0	0	0	0					N	OT ON	ROST	ER					2	1	3	1	6	1.0	6.0	0	0	0	1	0
10/10	Tennessee																																				
10/17	Miami																																				
10/31	at Seattle																																				
11/07	Buffalo																																				
11/14	at Indianapolis																																				
11/21	San Francisco																																				
11/28	Atlanta																																				
12/05	at L.A. Rams																																				
12/12	at Tennessee																																				
12/19	Houston																																				
12/26	at N.Y. Jets																																				
01/02	at New England																																				
01/09	Indianapolis																																				
TOTALS		8	2	10	0	0	0.	0.0	0	0	0	0	0	6	2	8	1	0	0.0	0.0	0	0	0	0	0	6	3	9	3	18	2.0	15.	0	0	0	3	0

# INDIVIDUAL GAME-BY-GAME STATS: DEFENSIVE

						MAL	СОМ	BRC	N	Į								TRE	HERND	ON									J	OSH	ALLE	N				
DATE	OPP.	s	Α	ΤK	TFL	TFLY	SK S	SKY	INT	FR	FF	PR	PD	s	Α	TK	TFL 1	ΓFLY	SK SKY	INT	FR	FF	PR	PD	s	Α	ΤK	TFL	TFLY	SK	SKY	INT	FR	FF	PR	PD
09/12	at Houston	4	3	7	0	0	0.0	0.0	0	0	0	0	0						INACTIVE						3	2	5	1	2	1.0	2.0	0	0	0	2	0
09/19	Denver	0	1	1	0	0	0.0 (	0.0	0	0	0	1	0						INACTIVE						1	2	3	1	16	1.0	16. 0	0	0	0	1	0
09/26	Arizona	1	1	2	0	0	0.0	0.0	0	0	0	0	0						INACTIVE						0	1	1	0	0	0.0	0.0	0	0	0	0	0
09/30	at Cincinnati	1	3	4	0	0	0.0	0.0	0	0	0	0	0	5	0	5	0	0	0.0 0.0	0	0	0	0	0	1	1	2	0	0	0.0	0.0	0	0	0	0	1
10/10	Tennessee																																			
10/17	Miami																																			
10/31	at Seattle																																			
11/07	Buffalo																																			
11/14	at Indianapolis																																			
11/21	San Francisco																																			
11/28	Atlanta																																			
12/05	at L.A. Rams																																			
12/12	at Tennessee																																			
12/19	Houston																																			
12/26	at N.Y. Jets																																			
01/02	at New England																																			
01/09	Indianapolis																																			
TOTALS	5	6	8	14	0	0	0.0	0.0	0	0	0	1	0	5	0	5	0	0	0.0 0.0	0	0	0	0	0	5	6	11	2	18	2.0	18. 0	0	0	0	3	1

						DAV	ON	HANA	LTO								1/	TI AV	ON OU	ALC	CON								T.4	VEN DD	/A NI				
						DAV	UN	HAMI	LIU	N							<u> </u>	LAV	ON CH	AIS:	<u>SUN</u>								TFL	VEN BRY	AN				
DATE	OPP.	s	Α	тк	TF	L TFL	Y S	K SKY	INT	FR	FF	PR	PD	s	A	TK	TFL	TFLY	SK SK	Y IN	NT F	FF	PR	PD	s	Α	тк	TFL	Y	SK SKY	INT	FR	FF	PR P	b
09/12	at Houston	0	4	4	0	0	0	.0 0.0	0	0	0	0	0	1	1	2	0	0	0.0 0.	0 0	0 0	0	0	0	2	0	2	0	0	0.0 0.0	0	0	0	1 0	Л
09/19	Denver	3	2	5	0	0	0	.0 0.0	0	0	0	0	0	1	2	3	0	0	0.0 0.	0 0	0 0	0	0	0	0	2	2	0	0	0.0 0.0	0	0	0	0 0	П
09/26	Arizona	0	1	1	0	0	0	.0 0.0	0	0	0	0	0	2	1	3	0	0	0.0 0.	0 0	0 0	0	0	0	2	0	2	1	1	0.0 0.0	0	0	0	0 0	
09/30	at Cincinnati	2	1	3	0	0	0	.0 0.0	0	0	0	0	0	1	0	1	0	0	0.0 0.	0 0	0 0	0	1	0	0	0	0	0	0	0.0 0.0	0	0	0	0 0	П
10/10	Tennessee																																		
10/17	Miami																																		
10/31	at Seattle																																		
11/07	Buffalo																																		
11/14	at Indianapolis																																		
11/21	San Francisco																																		
11/28	Atlanta																																		
12/05	at L.A. Rams																																		
12/12	at Tennessee																																		
12/19	Houston																																		
12/26	at N.Y. Jets																																		
01/02	at New England																																		
01/09	Indianapolis																																		
TOTALS	5	5	8	13	0	0	0	.0 0.0	0	0	0	0	0	5	4	9	0	0	0.0 0.	0 0	0 0	0	1	0	4	2	6	1	1	0.0 0.0	0	0	0	1 0	1

					<u>ROY</u>			RTS	DN-H	AR	RIS								<u>JI</u>	HAD	WA	<u>RD</u>								<u>C</u>	IRIS	CL/	YBR	100k	<u>(S</u>			
DATE	OPP.	s	А	тк	TFL	TFI		K SI	CY IN	ТБ	R I	F F	R I	PD	s	Α	тк	TFL	TFLY	SK	SKY	INT	FR	FF	PR	PD	s	Α	TK	TFL	TFLY	SK	SKY	INT	FR	FF	PR	PD
09/12	at Houston	2	3	5	0	0	-	.0 0				0		0	2	2	4	0		0.0		0	0	0	1	0	0	1	1	0	0	0.0		0	0	0	0	0
09/19	Denver	2	0	2	0	0	0	.0 0	.0 0		0	0	)	0	0	2	2	0	0	0.0	0.0	0	0	0	1	0	2	2	4	0	0	0.0	0.0	0	0	0	0	0
09/26	Arizona						- 11	VACTI	VE						1	1	2	1	2	0.0	0.0	0	0	0	1	0	1	3	4	0	0	0.0	0.0	0	0	0	0	0
09/30	at Cincinnati						II	VACTI	VΕ						1	1	2	0	0	0.0	0.0	0	0	0	0	0	0	0	0	0	0	0.0	0.0	0	0	0	0	0
10/10	Tennessee																																					
10/17	Miami																																					
10/31	at Seattle																																					
11/07	Buffalo																																					
11/14	at Indianapolis																																					
11/21	San Francisco																																					
11/28	Atlanta																																					
12/05	at L.A. Rams																																					
12/12	at Tennessee																																					
12/19	Houston																																					
12/26	at N.Y. Jets																																					
01/02	at New England																																					
01/09	Indianapolis																																					
TOTALS		4	3	7	0	0	0	.0 0	.0 0		0	0	1	0	4	6	10	1	2	0.0	0.0	0	0	0	3	0	3	6	9	0	0	0.0	0.0	0	0	0	0	0

# INDIVIDUAL GAME-BY-GAME STATS: DEFENSIVE

						DAW	/UA	NE SI	400	T						5	SHAC	QUIL	LE G	UAF	RTER	MAI	N							A١	IDR	E CIS	CO				
DATE	OPP.	s	Α	ΤK	TFL	TFLY	Sk	SKY	INT	FR	FF	PR	PD	s	Α	TK	TFL	TFLY	SK	SKY	INT	FR	FF	PR	PD	s	Α	TK	TFL	TFLY	SK	SKY	INT	FR	FF	PR	PD
09/12	at Houston	0	0	0	0	0	0.0	0.0	0	0	0	0	0	0	2	2	0	0	0.0	0.0	0	0	0	0	0	1	0	1	0	0	0.0	0.0	0	0	0	0	0
09/19	Denver	0	1	1	0	0	0.0	0.0	0	0	0	2	0	2	2	4	1	1	0.0	0.0	0	0	0	0	0	1	0	1	0	0	0.0	0.0	0	0	0	0	0
09/26	Arizona	2	0	2	0	0	0.0	0.0	0	0	0	0	1	0	0	0	0	0	0.0	0.0	0	0	0	0	0	0	0	0	0	0	0.0	0.0	0	0	0	0	0
09/30	at Cincinnati	0	0	0	0	0	0.0	0.0	0	0	0	1	0	0	0	0	0	0	0.0	0.0	0	0	0	0	0	0	0	0	0	0	0.0	0.0	0	0	0	0	0
10/10	Tennessee																																				
10/17	Miami																																				
10/31	at Seattle																																				
11/07	Buffalo																																				
11/14	at Indianapolis																																				
11/21	San Francisco																																				
11/28	Atlanta																																				
12/05	at L.A. Rams																																				
12/12	at Tennessee																																				
12/19	Houston																																				
12/26	at N.Y. Jets																																				
01/02	at New England																																				
01/09	Indianapolis																																				
TOTALS		2	1	3	0	0	0.0	0.0	0	0	0	3	1	2	4	6	1	1	0.0	0.0	0	0	0	0	0	2	0	2	0	0	0.0	0.0	0	0	0	0	0

					L	ERE	NTEE MC	CRA	Υ								DA	КОТ	A AL	LEN				
						TFL																		
DATE	OPP.	s	Α	TK	TFL	Υ	SK SKY	INT	FR	FF	PR	PD	S	Α	TK	TFL	TFLY	SK	SKY	INT	FR	FF	PR	PD
09/12	at Houston	0	1	1	0	0	0.0 0.0	0	0	0	0	0	0	1	1	0	0	0.0	0.0	0	0	0	0	0
09/19	Denver						INACTIVE						0	0	0	0	0	0.0	0.0	0	0	0	0	0
09/26	Arizona	0	0	0	0	0	0.0 0.0	0	0	0	0	0	0	0	0	0	0	0.0	0.0	0	0	0	0	0
09/30	at Cincinnati	0	0	0	0	0	0.0 0.0	0	0	0	0	0	0	0	0	0	0	0.0	0.0	0	0	0	0	0
10/10	Tennessee																							
10/17	Miami																							
10/31	at Seattle																							
11/07	Buffalo																							
11/14	at Indianapolis																							
11/21	San Francisco																							
11/28	Atlanta																							
12/05	at L.A. Rams																							
12/12	at Tennessee																							
12/19	Houston																							
12/26	at N.Y. Jets																							
01/02	at New England																							
01/09	Indianapolis																							
TOTALS	5	0	1	1	0	0	0.0 0.0	0	0	0	0	0	0	1	1	0	0	0.0	0.0	0	0	0	0	0

# **GAME-BY-GAME TEAM OFFENSE**

			2021 P	EGULAR	SEASO	N IAGI	IAPS	AME-E	V-CAM	IE OEEE	NSE							
	09/12	09/19	09/26	09/30		10/17						12/05	12/12	12/19	12/26	01/02	01/09	
	@			@			@		@			@	@		@	@		
TIROT ROLLING	HOU	DEN	ARI	CIN	TEN	MIA	SEA	BUF	IND	SF	ATL	LAR	TEN	HOU	NYJ	NE	IND	Totals
FIRST DOWNS Total	20	12	20	21														73
Rushing	5	3	9	12														29
Passing	13	6	10	8														37
Penalty	2	3	1	1														7
THIRD DOWNS																		
Attempts	11	11	11	12														45
Converted	3	4	2	6														15
Percentage	27.3%	36.4%	18.2%	50.0%						-								33.3%
FOURTH DOWNS		1	1	2														5
Attempts Converted	1 1	1	1 1	2 1														4
Percentage	100.0%	100.0%	100.0%	50.0%														80.0%
TOT. OFFENSE																		
Net Yards	395	189	361	341														1,286
Plays	68	50	66	55														239
Avg./Play	5.8	3.8	5.5	6.2														5.4
RUSHING																		
Net Yards	76	75 17	159	139														449
Rush. Att.	16 4.8	16 4.7	29 5.5	30 4.6														91 4.9
Avg./Att.	4.0	4.7	5.5	4.0														4.7
PASSING Net Yards	319	114	202	202														837
Attempts	51	33	34	24														142
Completions	28	14	22	17														81
Intercepted	3	2	2	0														7
Gross Yards	332	118	219	204														873
Sacked	1.0	1.0	3.0	1.0														6.0
Yards Lost	13	4	17	2														36
ADVANCES	16	16	29	30														91
Rushes Completions	28	14	22	30 17														81
Totals	44	30	51	47														172
Total Drives	14	10	12	8														44
PENALTIES				-														
Number	10	7	4	2														23
Yards	82	70	40	10														202
FUMBLES																		
Number	1	0	4	1														6
Lost	0	0	2	0														2
PUNTING Variety	297	227	289	183														996
Yards Punts	6	4	6	4														20
Net Avg.	46.7	49.5	43.7	43.5														45.7
Gross Avg.	49.5	56.8	48.2	45.8														49.8
SCORING																		
Points	21	13	19	21														74
Q1	0	7	0	7														14
Q2	7	0	13	7														27
Q3 Q4	7 7	0 6	6 0	0 7														13 20
OT	0	0	0	0														0
TD Rushing	0	Ö	1	3														4
TD Passing	3	1	1	0														5
TD KO Returns	0	1	0	0														1
TD Punt Returns	0	0	0	0														0
TD Sp. Teams	0	0	1	0														1
TD Def. Returns	0 1	0 2	0 0	0 0														0
FG Attempts FG Made	0	0	0	0														0
Safety	0	0	0	0														0
2-Pt Attempts	0	1	Ö	Ō														1
2-Pt Made	0	0	0	0														0
Time of Possession	24:56	21:08	27:06	28:45														101:55

# **GAME-BY-GAME TEAM DEFENSE**

			2021	REGULA	D CEAC	ON IAC	CIIADO	CAME	BV-CA	ME DEE	ENCE							
	09/12	09/19	09/26	09/30							11/28	12/05	12/12	12/19	12/26	01/02	01/09	
	@	, -,	,20	@	,	,	@	,	@	,=!	, 25	@	@	, .,	@	@	- 1,07	
	HOU	DEN	ARI	CIN	TEN	MIA	SEA	BUF	IND	SF	ATL	LAR	TEN	HOU	NYJ	NE	IND	Totals
FIRST DOWNS																		
Total	22	22	23	21														88
Rushing	6	9	8	4														27
Passing	13	11	14	16														54
Penalty	3	2	1	1	-									-				7
THIRD DOWNS				_														
Attempts	21	11	9	9														50
Converted	12	2	1	5														20
Percentage	57.1%	18.2%	11.1%	55.6%														40.0%
FOURTH DOWNS																		
Attempts	0	2	2	0														4
Converted	0	2	2	0														4
Percentage	0	100.0%	100.0%	0														100.0%
TOT. OFFENSE																		
Net Yards	449	398	407	420														1,674
Plays	75	67	64	55														261
Avg./Play	6.0	5.9	6.4	7.6														6.4
RUSHING																		
Net Yards	160	96	91	78														425
Rush. Att.	41	30	30	22														123
Avg./Att.	3.9	3.2	3.0	3.5														3.5
PASSING																		
Net Yards	289	302	316	342														1,249
Attempts	33	34	34	32														133
Completions	21	26	28	25														100
Intercepted	0	0	1	0														1
Gross Yards	291	328	316	348														1,283
Sacked	1.0	3.0	0.0	1.0														5.0
Yards Lost	2	26	0	6														34
ADVANCES																		
Rushes	41	30	30	22														123
Completions	21	26	28	25														100
Totals	62	56	58	47														223
Total Drives	14	11	11	9														45
		- ''-																
PENALTIES	5	10	7	6														28
Number	50	101	, 58	38														247
Yards	30	101	36	30	-				-	-		-		-	-			241
FUMBLES		•		•														•
Number	1	0	1	0														2
Lost	0	0	0	0														0
PUNTING																		
Yards	266	180	253	142														841
Punts	6	4	5	3														18
Net Avg.	44.2	44.5	44.6	40.7														43.8
Gross Avg.	44.3	45.0	50.6	47.3														46.7
SCORING																		
Points	37	23	31	24														115
Q1	14	3	7	0														24
Q2	13	7	0	0														20
Q3	7	10	17	14														48
Q4	3	3	7	10														23
OT	0	0	0	0														0
TD Rushing	2	0	3	1														6
TD Passing	2	2	0	2														6
TD KO Returns	0	0	0	0														0
TD Punt Returns	0	0	0	0														0
TD Sp. Teams	0	0	0	0														0
TD Def. Returns	0	0	1	0														1
FG Attempts	3	3	2	2														10
FG Made	3	3	1	1														8
Safety	0	0	0	0														0
2-Pt Attempts	0	0	0	0														0
2-Pt Made	0	0	0	0														0
Time of Possession	35:04	38:52	32:54	31:15														138:05

## THIRD DOWN EFFICIENCY

					_ IA	GUARS						
Date	Opponent	3rd & 1	3rd & 2	3rd & 3	3rd & 4	3rd & 5	3rd & 6	3rd & 7	3rd & 8	3rd & 9	3rd & 10+	Total
09/12	at Houston	1/1	0/0	0/1	0/0	0/2	1/1	0/1	0/0	0/0	1/5	3 / 11
09/19	Denver	0/0	1/1	1/2	1/1	0/1	0/1	0/0	0/0	0/1	1/4	4 / 11
09/26	Arizona	0/1	1/1	0/1	1/3	0 / 1	0/1	0/1	0/1	0/0	0 / 1	2 / 11
09/30	at Cincinnati	1/1	3/5	2/2	0/1	0/0	0/0	0/1	0/2	0/0	0/0	6 / 12
10/10	Tennessee											
10/17	Miami											
10/31	at Seattle											
11/07	Buffalo											
11/14	at Indianapolis											
11/21	San Francisco											
11/28	Atlanta											
12/05	at L.A. Rams											
12/12	at Tennessee											
12/19	Houston											
12/26	at N.Y. Jets											
01/02	at New England											
01/09	Indianapolis											
	TOTALS	2/3	5 / 7	3/6	2/5	0/4	1/3	0/3	0/3	0 / 1	2 / 10	15 / 45
		66.7%	71.4%	50.0%	40.0%	0.0%	33.3%	0.0%	0.0%	0.0%	20.0%	33.3%
Dete	0	3rd & 1	3rd & 2	3rd & 3	3rd & 4	PONENT 3rd & 5	3rd & 6	3rd & 7	3rd & 8	3rd & 9	3rd & 10+	Total
Date	Opponent	3/5	2/3	1/2	4/6	1/1	0/1	0/1	0/0	1/1	0 / 1	12 / 21
09/12 09/19	at Houston  Denver	0/2	0/0	0/0	0/1	0/0	1/2	0/1	1/2	0/1	0/1	2/11
		0/2	0/0	0/0	0/1	0/0	0/0	0/0	0/1	1/1	0/3	1/9
09/26 09/30	Arizona at Cincinnati	1/1	0/1	1/1	1/1	0/0	1/1	0/0	0/1	0/0	1/3	5/9
10/10	Tennessee										1/3	5/9
10/10	Miami											
10/17	at Seattle											
11/07	Buffalo											
11/07	at Indianapolis											

2/3

66.7%

2/5

40.0%

5/9

55.6%

100.0%

2/4

50.0%

0 / 1

0.0%

1/4

25.0%

2/3

66.7%

11/21

11/28

12/05

12/12

12/19

12/26

01/02

01/09

San Francisco

at L.A. Rams

at Tennessee

Atlanta

Houston

at N.Y. Jets

Indianapolis

TOTALS

at New England

4 / 10

40.0%

20 / 50

40.0%

1 / 10

10.0%

# FOURTH DOWN EFFICIENCY

		JAGUARS						OPPONENT					
Date	Opponent	4th & 1	4th & 2	4th & 3	4th & 4	4th & 5+	Total	4th & 1	4th & 2	4th & 3	4th & 4	4th & 5+	Total
09/12	at Houston	0 / 0	0/0	0/0	0/0	1/1	1 / 1	0/0	0/0	0/0	0/0	0/0	0/0
09/19	Denver	0/0	0/0	0/0	0/0	1/1	1 / 1	2/2	0/0	0/0	0/0	0/0	2/2
09/26	Arizona	0/0	0/0	0/0	1/1	0/0	1/1	1 / 1	1/1	0/0	0/0	0/0	2/2
09/30	at Cincinnati	0 / 1	1 / 1	0/0	0/0	0/0	1/2	0/0	0/0	0/0	0/0	0/0	0/0
10/10	Tennessee												-
10/17	Miami												-
10/31	at Seattle												
11/07	Buffalo												
11/14	at Indianapolis												-
11/21	San Francisco	-											
11/28	Atlanta												
12/05	at L.A. Rams												
12/12	at Tennessee												
12/19	Houston	-											
12/26	at N.Y. Jets												
01/02	at New England												
01/09	Indianapolis												
	TOTALS	0 / 1	1 / 1	0/0	1 / 1	2 / 2	4/5	3/3	1 / 1	0/0	0/0	0/0	4/4
		0.0%	100.0%	0.0%	100.0%	100.0%	80.0%	100.0%	100.0%	0.0%	0.0%	0.0%	100.0%



# WEEK 1

68,105 ■ NRG Stadium ■ Sep 12, 2021



Jacksonville Jaguars	. 0	7	7	7	_	21
Houston Texans	14	13	7	3	_	37

SCORING DRIVES					
TEAM	QTR	TIME	SCORING PLAY	JAX	HOU
Texans	1	06:39	M.Ingram 1 yd. run (J.Slye kick) (14-84, 7:02)	0	7
Texans	1	02:25	D.Johnson 7 yd. pass from Ty.Taylor (J.Slye kick) (5-55, 2:14)	0	14
Jaguars	2	12:20	C.Manhertz 22 yd. pass from T.Lawrence (J.Lambo kick) (11-75, 5:05)	7	14
Texans	2	08:07	J.Slye 40 yd. Field Goal (9-54, 4:13)	7	17
Texans	2	00:59	J.Slye 26 yd. Field Goal (5-0, 1:18)	7	20
Texans	2	00:08	D.Amendola 8 yd. pass from Ty.Taylor (J.Slye kick) (4-69, 0:29)	7	27
Texans	3	03:24	P.Lindsay 5 yd. run (J.Slye kick) (9-68, 4:44)	7	34
Jaguars	3	01:48	D.Chark 41 yd. pass from T.Lawrence (J.Lambo kick) (4-75, 1:36)	14	34
Texans	4	11:56	J.Slye 25 yd. Field Goal (7-62, 2:53)	14	37
Jaguars	4	00:05	M.Jones 4 yd. pass from T.Lawrence (J.Lambo kick) (12-85, 2:45)	21	37

JACKSONVILLE JAGUARS								
PASSING	ATT	СР	YDS	SK/YD	TD	LG	INT	RTG
Trevor Lawrence	51	28	332	1/13	3	41t	3	70.1
TOTAL	51	28	332	1/13	3	41T	3	70.1
RUSHING		ATT	ΥI	os	AVG		LG	TD
Carlos Hyde		9		44	4.9		13	0

RUSHING	ATT	YDS	AVG	LG	TD
Carlos Hyde	9	44	4.9	13	0
James Robinson	5	25	5.0	7	0
Laviska Shenault Jr.	1	9	9.0	9	0
Trevor Lawrence	1	-2	-2.0	-2	0
TOTAL	16	76	4.8	13	0

RECEIVING	NO	YDS	AVG	LG	TD
Laviska Shenault Jr.	7	50	7.1	14	0
James O'Shaughnessy	6	48	8.0	22	0
Marvin Jones Jr.	5	77	15.4	33	1
DJ Chark Jr.	3	86	28.7	41t	1
James Robinson	3	29	9.7	15	0
Carlos Hyde	2	14	7.0	9	0
Chris Manhertz	1	22	22.0	22t	1
Tyron Johnson	1	6	6.0	6	0
TOTAL	28	332	11.9	41T	3

TOP DEFENSE	TOT	S0L0	AST	SCK	YDS	INT
Myles Jack	9	6	3	0.0	0.0	0
Damien Wilson	7	1	6	0.0	0.0	0
Malcom Brown	7	4	3	0.0	0.0	0

FIELD GOALS	FGM/FGA	PERCENT	RESULTS
Josh Lambo	0-1	0.0	55WL
TOTAL	0-1	0.0	

HOUSTON TEXANS								
PASSING	ATT	СР	YDS	SK/YD	TD	LG	INT	RTG
Tyrod Taylor	33	21	291	1/2	2	52	0	112.1
TOTAL	33	21	291	1/2	2	52	n	112 1

RUSHING	ATT	YDS	AVG	LG	TD
Mark Ingram II	26	85	3.3	11	1
Tyrod Taylor	4	40	10.0	29	0
Phillip Lindsay	8	25	3.1	8	1
David Johnson	3	10	3.3	5	0
TOTAL	41	160	3.9	29	2

RECEIVING	NO	YDS	AVG	LG	TD
Brandin Cooks	5	132	26.4	52	0
Danny Amendola	5	34	6.8	8t	1
Pharaoh Brown	4	67	16.8	29	0
David Johnson	3	18	6.0	9	1
Chris Conley	2	27	13.5	17	0
Nico Collins	1	7	7.0	7	0
Rex Burkhead	1	6	6.0	6	0
TOTAL	21	291	13.9	52	2

TOP DEFENSE	ТОТ	S0L0	AST	SCK	YDS	INT
Desmond King II	8	5	3	0.0	0.0	0
Zach Cunningham	7	3	4	0.0	0.0	0
Christian Kirksov	4	5	1	0.0	0.0	1

FIELD GOALS	FGM/FGA	PERCENT	RESULTS
Joey Slye	3-3	100.0	40G, 26G, 25G
TOTAL	3-3	100.0	

TEAM STATISTICS	<b>JAGUARS</b>	TEXANS
First Downs	20	22
3rd-Down Eff. (Made/Att/Pct)	3/11/27%	12/21/57%
4th-Down Eff. (Made/Att/Pct)	1/1/100%	0/0/0%
Total Net Yards	395	449
Total Plays	68	75
Yards Per Play	5.8	6.0
Rushes/Net Yards	16/76	41/160
Net Passing	319	289
Pass Attempts/Completions	51/28	33/21
Had Intercepted	3	0
Sacked/Yards Lost	1/13	1/2
Punts/Average	6/49.5	6/44.3
Penalties/Yards	10/82	5/50
Fumbles/Lost	1/0	1/0
Possession Time	24:56	35:04



# WEEK 2

58,461 ■ TIAA Bank Field ■ Sep 19, 2021



			SCORING DRIVES		
TEAM	QTR	TIME	SCORING PLAY	DEN	JAX
Jaguars	1	09:21	M.Jones 25 yd. pass from T.Lawrence (J.Lambo kick) (11-83, 5:39)	0	7
Broncos	1	00:26	B.McManus 32 yd. Field Goal (13-61, 8:55)	3	7
Broncos	2	01:54	T.Patrick 12 yd. pass from T.Bridgewater (B.McManus kick) (8-80, 4:02)	10	7
Broncos	3	12:35	N.Fant 14 yd. pass from T.Bridgewater (B.McManus kick) (4-75, 2:25)	17	7
Broncos	3	01:04	B.McManus 46 yd. Field Goal (7-24, 3:19)	20	7
Broncos	4	05:42	B.McManus 40 yd. Field Goal (9-72, 4:49)	23	7
Jaguars	4	05:26	J.Agnew 102 yd. kickoff return (pass failed) (0-0, 0:16)	23	13

JACKSONVILLE JAGUARS								
PASSING	ATT	СР	YDS	SK/YD	TD	LG	INT	RTG
Trevor Lawrence	33	14	118	1/4	1	25t	2	37.2
TOTAL	33	14	118	1/4	1	25T	2	37.2
RUSHING		ATT	ΥI	)S	AVG		LG	TD
James Robinson		11		47	4.3		12	0
Trevor Lawrence		2		21	10.5		11	0
Carlos Hyde		2		7	3.5		6	0

our too riyac	_	,	0.0		
Laviska Shenault Jr.	1	0	0.0	0	0
TOTAL	16	75	4.7	12	0
RECEIVING	NO	YDS	AVG	LG	TD
Marvin Jones Jr.	6	55	9.2	25t	1
James Robinson	3	17	5.7	13	0
Laviska Shenault Jr.	2	-3	-1.5	5	0
James O'Shaughnessy	1	24	24.0	24	0
DJ Chark Jr.	1	19	19.0	19	0
Luke Farrell	1	6	6.0	6	0
TOTAL	14	118	8.4	25T	1

TOP DEFENSE	TOT	SOLO	AST	SCK	YDS	INT
Andrew Wingard	8	5	3	1.0	1.0	0
Myles Jack	6	3	3	0.0	0.0	0
Rayshawn Jenkins	6	6	0	0.0	0.0	0

FIELD GOALS	FGM/FGA	PERCENT	RESULTS
Josh Lambo	0-2	0.0	52WR, 48WL
TOTAL	0-2	0.0	

DENVER BRONCOS								
PASSING	ATT	СР	YDS	SK/YD	TD	LG	INT	RTG
Teddy Bridgewater	34	26	328	3/26	2	55	0	125.6
TOTAL	34	26	328	3/26	2	55	0	125.6

RUSHING	ATT	YDS	AVG	LG	TD
Javonte Williams	13	64	4.9	16	0
Melvin Gordon III	13	31	2.4	8	0
Teddy Bridgewater	4	1	0.3	2	0
TOTAL	30	96	3.2	16	0

RECEIVING	NO	YDS	AVG	LG	TD
Courtland Sutton	9	159	17.7	55	0
Noah Fant	4	33	8.3	14t	1
Albert Okwuegbunam	4	24	6.0	14	0
Tim Patrick	3	37	12.3	14	1
Melvin Gordon III	2	38	19.0	30	0
Kendall Hinton	1	15	15.0	15	0
Javonte Williams	1	10	10.0	10	0
Eric Saubert	1	7	7.0	7	0
KJ Hamler	1	5	5.0	5	0
TOTAL	26	328	12.6	55	2

TOP DEFENSE	TOT	SOLO	AST	SCK	YDS	INT
Justin Strnad	6	3	3	0.0	0.0	0
Kareem Jackson	6	4	2	0.0	0.0	1
Alexander Johnson	5	1	4	0.0	0.0	0

FIELD GOALS	FGM/FGA	PERCENT	RESULTS
Brandon McManus	3-3	100.0	32G, 46G, 40G
TOTAL	3-3	100.0	

TEAM STATISTICS	BRONCOS	<b>JAGUARS</b>
First Downs	22	12
3rd-Down Eff. (Made/Att/Pct)	2/11/18%	4/11/36%
4th-Down Eff. (Made/Att/Pct)	2/2/100%	1/1/100%
Total Net Yards	398	189
Total Plays	67	50
Yards Per Play	5.9	3.8
Rushes/Net Yards	30/96	16/75
Net Passing	302	114
Pass Attempts/Completions	34/26	33/14
Had Intercepted	0	2
Sacked/Yards Lost	3/26	1/4
Punts/Average	4/45.0	4/56.8
Penalties/Yards	10/101	7/70
Fumbles/Lost	0/0	0/0
Possession Time	38:52	21:08



# WEEK 3

58,012 ■ TIAA Bank Field ■ Sep 26, 2021



Arizona Cardinals 7	0	17	7	_	31
Jacksonville Jaguars 0	13	6	0	_	19

			SCORING DRIVES		
TEAM	QTR	TIME	SCORING PLAY	ARI	JAX
Cardinals	1	06:42	K.Murray 1 yd. run (M.Prater kick) (7-56, 3:22)	7	0
Jaguars	2	00:21	D.Chark 12 yd. pass from T.Lawrence (J.Lambo kick) (9-74, 3:01)	7	7
Jaguars	2	00:00	J.Agnew 109 yd. field goal return (kick failed, wl)	7	13
Cardinals	3	07:38	M.Prater 34 yd. Field Goal (12-68, 4:47)	10	13
Jaguars	3	03:33	J.Robinson 4 yd. run (kick failed, wr) (8-75, 4:05)	10	19
Cardinals	3	01:21	J.Conner 4 yd. run (M.Prater kick) (5-75, 2:12)	17	19
Cardinals	3	00:24	B.Murphy 29 yd. interception return (M.Prater kick)	24	19
Cardinals	4	06:49	J.Conner 1 yd. run (M.Prater kick) (11-65, 6:52)	31	19

	JACKSO	NVILL	E JAGU	ARS				
PASSING	ATT	СР	YDS	SK/YD	TD	LG	INT	RTG
Trevor Lawrence	34	22	219	3/17	1	25	2	68.1
TOTAL	34	22	219	3/17	1	25	2	68.1

RUSHING	ATT	YDS	AVG	LG	TD
James Robinson	15	88	5.9	21	1
Carlos Hyde	8	44	5.5	18	0
Trevor Lawrence	6	27	4.5	10	0
TOTAL	29	159	5.5	21	1

RECEIVING	NO	YDS	AVG	LG	TD
Marvin Jones Jr.	6	62	10.3	14	0
James Robinson	6	46	7.7	13	0
Laviska Shenault Jr.	4	48	12.0	20	0
DJ Chark Jr.	3	49	16.3	25	1
Jacob Hollister	2	15	7.5	9	0
Luke Farrell	1	-1	-1.0	-1	0
TOTAL	22	219	10.0	25	1

TOP DEFENSE	TOT	S0L0	AST	SCK	YDS	INT
Myles Jack	10	6	4	0.0	0.0	0
Damien Wilson	9	6	3	0.0	0.0	0
Tyson Campbell	8	6	2	0.0	0.0	0

FIELD GOALS	FGM/FGA	PERCENT	RESULTS
	No Field Goals		

ARIZONA CARDINALS								
PASSING	ATT	СР	YDS	SK/YD	TD	LG	INT	RTG
Kyler Murray	34	28	316	0/0	0	36	1	93.1
TOTAL	34	28	316	0/0	0	36	1	93.1

RUSHING	ATT	YDS	AVG	LG	TD
James Conner	11	43	3.9	11	2
Chase Edmonds	11	26	2.4	7	0
Kyler Murray	7	19	2.7	9	1
Rondale Moore	1	3	3.0	3	0
TOTAL	30	91	3.0	11	3

RECEIVING	NO	YDS	AVG	LG	TD
Christian Kirk	7	104	14.9	33	0
Chase Edmonds	7	49	7.0	12	0
A.J. Green	5	112	22.4	36	0
DeAndre Hopkins	3	21	7.0	8	0
Maxx Williams	3	19	6.3	7	0
Rondale Moore	2	1	0.5	3	0
James Conner	1	10	10.0	10	0
TOTAL	28	316	11.3	36	0

TOP DEFENSE	TOT	S0L0	AST	SCK	YDS	INT
Jordan Hicks	12	7	5	1.0	11.0	0
Jalen Thompson	7	4	3	0.0	0.0	0
Budda Baker	6	4	2	0.0	0.0	0

FIELD GOALS	FGM/FGA	PERCENT	RESULTS
Matt Prater	1-2	50.0	(68) 34G
TOTAL	1-2	50.0	

TEAM STATISTICS	CARDINALS	JAGUARS
First Downs	23	20
3rd-Down Eff. (Made/Att/Pct)	1/9/11%	2/11/18%
4th-Down Eff. (Made/Att/Pct)	2/2/100%	1/1/100%
Total Net Yards	407	361
Total Plays	64	66
Yards Per Play	6.4	5.5
Rushes/Net Yards	30/91	29/159
Net Passing	316	202
Pass Attempts/Completions	34/28	34/22
Had Intercepted	1	2
Sacked/Yards Lost	0/0	3/17
Punts/Average	5/50.6	6/48.2
Penalties/Yards	7/58	4/40
Fumbles/Lost	1/0	4/2
Possession Time	32:54	27:06



# WEEK 4

63,198 ■ Paul Brown Stadium ■ Sep 30, 2021



Jacksonville Jaguars	7	7	0	7	_	21
Cincinnati Bengals	0	0	14	10	_	24

			SCORING DRIVES		
TEAM	QTR	TIME	SCORING PLAY	JAX	CIN
Jaguars	1	01:28	J.Robinson 6 yd. run (M.Wright kick) (8-67, 3:53)	7	0
Jaguars	2	04:45	T.Lawrence 7 yd. run (M.Wright kick) (12-80, 7:10)	14	0
Bengals	3	13:12	C.Uzomah 22 yd. pass from J.Burrow (E.McPherson kick) (4-69, 1:48)	14	7
Bengals	3	05:10	J.Mixon 1 yd. run (E.McPherson kick) (12-86, 6:29)	14	14
Jaguars	4	14:27	J.Robinson 4 yd. run (M.Wright kick) (11-77, 5:43)	21	14
Bengals	4	08:59	C.Uzomah 31 yd. pass from J.Burrow (E.McPherson kick) (10-75, 5:28)	21	21
Bengals	4	00:00	E.McPherson 35 yd. Field Goal (10-73, 5:33)	21	24

JACKSONVILLE JAGUARS								
PASSING	ATT	СР	YDS	SK/YD	TD	LG	INT	RTG
Trevor Lawrence	24	17	204	1/2	0	52	0	96.5
TOTAL	24	17	204	1/2	0	52	0	96.5
RUSHING		ATT	YD	S	AVG		LG	TD
James Robinson		18	7	78	4.3		20	2
Trevor Lawrence		8	3	36	4.5		11	1
Jamal Agnew		1	1	1	11.0		11	0
Lavieles Changuit In		1	1	11	110		11	0

James Robinson	18	78	4.3	20	2
Trevor Lawrence	8	36	4.5	11	1
Jamal Agnew	1	11	11.0	11	0
Laviska Shenault Jr.	1	11	11.0	11	0
Dare Ogunbowale	2	3	1.5	2	0
TOTAL	30	139	4.6	20	3
RECEIVING	NO	YDS	AVG	LG	TD
Laviska Shenault Jr.	6	99	16.5	52	0
Manufactures to	2	27	0.0	10	0

RECEIVING	NO	YDS	AVG	LG	TD
Laviska Shenault Jr.	6	99	16.5	52	0
Marvin Jones Jr.	3	24	8.0	10	0
Dan Arnold	2	29	14.5	17	0
Jamal Agnew	1	27	27.0	27	0
Tavon Austin	1	8	8.0	8	0
Chris Manhertz	1	7	7.0	7	0
Luke Farrell	1	7	7.0	7	0
Jacob Hollister	1	5	5.0	5	0
James Robinson	1	-2	-2.0	-2	0
TOTAL	17	204	12.0	52	0

TOP DEFENSE	TOT	SOLO	AST	SCK	YDS	INT
Myles Jack	8	2	6	0.0	0.0	0
Tyson Campbell	8	4	4	0.0	0.0	0
Rayshawn Jenkins	7	3	4	0.0	0.0	0

FIELD GOALS	FGM/FGA	PERCENT	RESULTS
•	No Field Cools		

	CINCINNATI BENGALS								
PASSING	ATT	СР	YDS	SK/YD	TD	LG	INT	RTG	
Joe Burrow	32	25	348	1/6	2	44	0	132.8	
TOTAL	32	25	348	1/6	2	44	0	132.8	

RUSHING	ATT	YDS	AVG	LG	TD
Joe Mixon	16	67	4.2	11	1
Samaje Perine	3	7	2.3	4	0
Joe Burrow	3	4	1.3	4	0
TOTAL	22	78	3.5	11	1

RECEIVING	NO	YDS	AVG	LG	TD
Tyler Boyd	9	118	13.1	33	0
Ja'Marr Chase	6	77	12.8	44	0
C.J. Uzomah	5	95	19.0	31t	2
Trenton Irwin	1	25	25.0	25	0
Auden Tate	1	18	18.0	18	0
Samaje Perine	1	15	15.0	15	0
Joe Mixon	1	0	0.0	0	0
Mike Thomas	1	0	0.0	0	0
TOTAL	25	348	13.9	44	2

TOP DEFENSE	TOT	S0L0	AST	SCK	YDS	INT
Logan Wilson	10	4	6	1.0	2.0	0
Germaine Pratt	8	5	3	0.0	0.0	0
D.J. Reader	6	1	5	0.0	0.0	0

FIELD GOALS	FGM/FGA	PERCENT	RESULTS
Evan McPherson	1-2	50.0	43WL, 35G
TOTAL	1-2	50.0	

TEAM STATISTICS	JAGUARS	BENGALS
First Downs	21	21
3rd-Down Eff. (Made/Att/Pct)	6/12/50%	5/9/56%
4th-Down Eff. (Made/Att/Pct)	1/2/50%	0/0/0%
Total Net Yards	341	420
Total Plays	55	55
Yards Per Play	6.2	7.6
Rushes/Net Yards	30/139	22/78
Net Passing	202	342
Pass Attempts/Completions	24/17	32/25
Had Intercepted	0	0
Sacked/Yards Lost	1/2	1/6
Punts/Average	4/45.8	3/47.3
Penalties/Yards	2/10	6/38
Fumbles/Lost	1/0	0/0
Possession Time	28:45	31:15



# JAMAL AGNEW | 39

**POSITION: WIDE RECEIVER** 

**COLLEGE: SAN DIEGO** 

ACQ: UFA (DET)-'21 **EXP:** 5th YEAR

HT: 5-10 | WT: 190 | DOB: 4-3-1995

**HOMETOWN: SAN DIEGO, CALIF.** 



@jamalagnew





@two 6ix

**KEY TRANSACTIONS** Orginally selected by Detroit in the fifth round (165th overall) of the 2017 Draft

Signed by Jacksonville as an unrestricted free agent on 3/17/21

Leads the NFL with seven return TDs (four punt returns, two kickoff returns and one field goal return) since he entered the league in 2017

### 2021 (Jaguars)

• 9/30 at CIN: Recorded one reception for 27 yards and had one rushing attempt for 11 yards... His 27-yard reception was the longest of his career... Also had one kick return for 27 yards

9/26 vs. ARI: Returned a missed field goal 109 yards for a TD on the final play of the second quarter and tied the record for the longest return in NFL history.... Became the ninth player in NFL history with multiple 100-plus yard special teams returns in the same season and the 15th player in NFL history with two return touchdowns through the first three weeks of an NFL season... Agnew became the first

player in NFL history with 100-plus yard TDs in consecutive games **9/19 vs. DEN:** Posted a career-long 102-yard kickoff return for a TD, marking his sixth career return touchdown (four punt and two kickoff)... His 102-yard return was the longest kick return in franchise history and the first kickoff return for a TD for the team since Dec. 18, 2016 against Houston

9/12 at HOU: Returned two punts for 1 yard and saw action on offense in his Jaguars debut

# 2020 (Lions)

Topped 1,000 all-purpose yards in 2020 for the first time in his career

Recorded 13 receptions for 89 yards Fielded 28 kickoffs for 783 yards (28.0 avg)

### 2019 (Lions)

Returned 17 kickoffs for 454 yards (26.7 avg) including a 100-yard kickoff returned for a touchdown Had 19 punt returns for 175 yards and one returned for a touchdown Was the only player in the NFL to have a kickoff return touchdown and punt return touchdown in 2019

# 2018 (Lions)

Played in six games, and averaged 27 yards on eight kickoff returns
Had 12 punt returns for 57 yards

# 2017 (Lions)

Voted First Team All-Pro as a punt returner in his rookie season NFC Special Teams Player of the Week in Week 2 Led the NFL in punt return yards (447), punt return average (15.4) and punt return touchdowns (two) His 88-yard punt return for a touchdown was the league's longest of the season and the longest punt return touchdown by a rookie since WR Tavon Austin raced back a 98-yard return for the Rams in 2013

## COLLEGE

Played 44 games and recorded 148 total tackles (118 solo), 59 pass defenses, 12.5 tackles for loss, one sack and one fumble recovery

In 2016, posted 31 tackles, 13 pass defenses and two interceptions

In 2015, recorded 30 tackles, four interceptions and 11 pass breakups en route to being named the Torero's Defensive MVP Finished his 2014 campaign leading the nation in pass defenses for FCS players (2.1 per game) In his freshman season he started 10 of the 11 games on which he appeared and was All-Pioneer Football League Honorable Mention

Named San Diego's Most Outstanding First Year Player.

# PERSONAL

Attended Point Loma High School (San Diego, Calif)

He is the youngest of five children (two brothers and two sisters)
He is one of two players to be drafted from the University of San Diego (QB Josh Johnson)

### JAMAL AGNEW'S NFL REGULAR SEASON RUSHING/RECEIVING STATISTICS RECEIVING RUSHING DATE TEAM GP GS NO פחץ AVG LG TD NO YDS AVG LG TD 2017 Lions 13 0 2 18 9.0 12 0 2 4.5 0 2018 Lions n O O 0.0 O 0 17 17.0 17 0 6 2019 13 n -2 -2.0 -2 0 9 9.0 9 O Lions 1 1 20 0 2020 Lions 14 2 13 89 6.8 6 33 5.5 11 0 n 2021 Jaguars 4 27 27.0 27 N 11 11.0 0 **NFL TOTALS** 50 132 0 27 0



			JAMAI	. AGNEW'S N	FL REGULAR S	SEASON RE	TURN STAT	STICS				
			KICKOF	F RETURNS					PUNT RETU	IRNS		
DATE	TEAM	RET.	YDS.	AVG.	LG	TD	NO.	FC	YDS.	AVG.	LG	TD
2017	Lions	11	196	17.8	25	0	29	16	447	15.4	88t	2
2018	Lions	8	216	27.0	45	0	12	3	57	4.8	16	0
2019	Lions	17	454	26.7	100t	1	19	13	175	9.2	64t	1
2020	Lions	28	783	28.0	71	0	14	14	178	12.7	74t	1
2021	Jaguars	4	165	41.3	102t	1	4	8	13	3.3	10	0
NFL TO	TALS	68	1,814	26.7	102T	2	78	54	870	11.2	88T	4

# SINGLE-GAME HIGHS: RUSHING/RECEIVING

Rush Attempts	1 at Tennessee Titans, Dec 20, 2020 1 vs. Green Bay Packers, Dec 13, 2020	Kickoff Return TDs	1 vs. Denver Broncos, Sep 19, 2021 1 at Philadelphia Eagles, Sep 22, 2019
Rushing Yards	8 more at 1. 17 at Dallas Cowboys, Sep 30, 2018 11 vs. Green Bay Packers, Dec 13, 2020	Fair Catches  Punt Return Yards	6 at Chicago Bears, Nov 10, 2019 4 at Cincinnati Bengals, Dec 24, 2017 106 at New Orleans Saints, Oct 15, 2017
Longest Runs	1 more at 11. 17 at Dallas Cowboys, Sep 30, 2018 11 at Cincinnati Bengals, Sep 30, 20212 more at 11.	Longest Punt Return	101 at New York Giants, Sep 18, 2017 88t at New York Giants, Sep 18, 2017 74t vs. Tampa Bay Buccaneers, Dec 26, 2020 1 more at 74.
Receptions	3 at Carolina Panthers, Nov 22, 2020 2 at Chicago Bears, Dec 06, 2020	Punt Returns	5 at Arizona Cardinals, Sep 08, 2019 5 vs. Minnesota Vikings, Dec 23, 2018
Receiving Yards	2 more at 2. 24 at Chicago Bears, Dec 06, 2020 20 at Arizona Cardinals, Sep 27, 2020	Punt Return TDs	1 vs. Tampa Bay Buccaneers, Dec 26, 2020 1 at Denver Broncos, Dec 22, 2019 2 more at 1.
Longest Receptions	27 at Cincinnati Bengals, Sep 30, 2021 20 at Arizona Cardinals, Sep 27, 2020	Special Teams Tackles	2 vs. Tampa Bay Buccaneers, Dec 26, 2020 2 at Green Bay Packers, Oct 14, 2019
All-Purpose Yards	155 at San Francisco 49ers, Sep 16, 2018 135 at Tennessee Titans, Dec 20, 2020	Most TDs	1 more at 2. 1 vs. Arizona Cardinals, Sep 26, 2021
Kickoff Returns	5 at San Francisco 49ers, Sep 16, 2018 4 at Tennessee Titans, Dec 20, 2020		1 vs. Denver Broncos, Sep 19, 2021 5 more at 1.
Kickoff Return Yards Longest Kickoff Return	, , ,	Punt Return Average Kickoff Return Average	33.7 at New York Giants, Sep 18, 2017 26.5 at New Orleans Saints, Oct 15, 2017 29.0 at Tennessee Titans, Dec 20, 2020 28.8 at San Francisco 49ers, Sep 16, 2018
	100t at Philadelphia Eagles, Sep 22, 2019		

# 2021 GAME-BY-GAME REGULAR-SEASON STATISTICS (JAGUARS)

TD

0

NO.

0

LG

0

RECEIVING

AVG.

0.0

YDS.

0

RUSHING

AVG.

0.0

LG

0

YDS.

0

TD W/L

**SCORE** 

21-37

07/12	at ickaiis		U	U	0.0	U	O <sub>I</sub>	U	U	0.0	U	0 -	2137
09/19	Broncos	Р	0	0	0.0	0	0	0	0	0.0	0	0 L	13-23
09/26	Cardinals	Р	0	0	0.0	0	0	0	0	0.0	0	0 L	19-31
09/30	at Bengals	Р	1	27	27.0	27	0	1	11	11.0	11	0 L	21-24
2021 TO	OTALS	4-0	1	27	27.0	27	0	1	11	11.0	11	0 0-4	
				2020 GAM	IE-BY-GAME	REGULAI	R-SEASON S	STATISTICS	S (LIONS)				
				REC	EIVING				RUS	SHING			
DATE	OPPONENT	P/S	NO.	YDS.	AVG.	LG	TD	NO.	YDS.	AVG.	LG	TD W/L	SCORE
09/13	Bears	Р	0	0	0.0	0	0	0	0	0.0	0	0 L	23-27
09/20	at Packers	Р	1	0	0.0	0	0	0	0	0.0	0	0 L	21-42
09/27	at Cardinals	Р	2	20	10.0	20	0	1	2	2.0	2	0 W	26-23
10/04	Saints	Р	1	1	1.0	1	0	1	2	2.0	2	0 L	29-35
10/18	at Jaguars	Р	2	17	8.5	11	0	0	0	0.0	0	0 W	34-16
10/25	at Falcons	Р	0	0	0.0	0	0	0	0	0.0	0	0 W	23-22
11/01	Colts	Р	0	0	0.0	0	0	1	11	11.0	11	0 L	21-41
11/08	at Vikings						INACTIV	Έ				L	20-34
11/15	Washington						INACTIV	Έ				W	30-27
11/22	at Panthers	Р	3	10	3.3	5	0	0	0	0.0	0	0 L	0-20
11/26	Texans	S	0	0	0.0	0	0	0	0	0.0	0	0 L	25-41
12/06	at Bears	Р	2	24	12.0	19	0	1	0	0.0	0	0 W	34-30
12/13	Packers	Р	1	4	4.0	4	0	1	11	11.0	11	0 L	24-31
12/20	at Titans	Р	1	13	13.0	13	0	1	7	7.0	7	0 L	25-46
12/26	Buccaneers	Р	0	0	0.0	0	0	0	0	0.0	0	0 L	7-47
01/03	Vikings	S	0	0	0.0	0	0	0	0	0.0	0	0 L	35-37
2020 TO	OTALS	14-2	13	89	6.8	20	0	6	33	5.5	11	0 5-11	_



DATE

09/12

**OPPONENT** 

at Texans

P/S


NO.

0



# DAKOTA ALLEN 53









@dakota allen40

**KEY TRANSACTIONS** 

Originally drafted by the L.A. Rams in the seventh round (251st overall) of the 2019 Draft

**POSITION: LINEBACKER** 

**COLLEGE: TEXAS TECH** 

ACQ: PS (LAR)-'19 **EXP:** 3rd YEAR

HT: 6-1 WT: 220 DOB: 11-2-1995

**HOMETOWN: HUMBLE, TEXAS** 

Signed by Jacksonville from the L.A. Rams practice squad on 12/10/19

PRO

2021 (Jaguars)

9/30 at CIN: Played a team-high 20 snaps on special teams... Had one assisted tackle on special teams 9/26 vs. ARI: Played in 25 special teams snaps 9/19 vs. DEN: Played a team-high 22 special teams snaps

9/12 at HOU: Recorded one tackle on defense and one special teams tackle... Played a team-high 31 special teams snaps

2020 (Jaguars)

Saw action in 13 games, starting two and played primarily on special teams
Tallied 14 tackles (nine solo), four special teams tackles and three tackles for loss on the season
10/11 at HOU: Made his first career start at linebacker and tied for the team lead with seven tackles, including one tackle for loss

10/25 at LAC: Started at linebacker and collected two tackles, including one for loss

### 2019 (Raiders & Jaguars)

• Signed by Jacksonville from the L.A. Rams practice squad on Dec. 10 prior to Week 15 and played the final three games of the season primarily on special teams

Played in 36 collegiate games at Texas Tech and 12 at East Mississippi Community College, amassing 379 combined tackles (200 solo) from his time at Texas Tech and EMCC combined Added 16 passes defensed, five INTs, 4.5 sacks, recovered four fumbles and forced an additional two fumbles

Elected as a team captain prior to the 2017 season as a junior at Texas Tech, proceeding to start all 13 games at WILL linebacker Led the team with 102 tackles to go along with four passes defensed, 2.0 sacks, two INTs, a forced fumble and a fumble recovery

# PERSONAL

Attended Summer Creek (Humble, Texas) High School where he logged 112 tackles and three interceptions as a senior Father, Keith Allen, played collegiate football as a running back at the University of Texas Was featured on the Netflix documentary series "Last Chance U" while at EMCC in 2016

				IJ	(KO	ΓΑ Αί	LLEN'	s nfl	REG	ULAR	SEASO	N DE	FENSIN	/E SI	ATIS	TICS											
							TA	CKLE	S			11	NTERC	EPTI	ONS			0. Fl	JMB				ST			MIS	С
DATE	TEAM	GP	GS	ΤK	S	A 1	TFL	YDS	SK	YDS	QBH	NO	YDS	LG	TD	PD	FF	FR	TD	YDS	TK	S	Α	FF	FR	S	Α
2019 Rams 0 0 0 0 0 0 0 0 0 0 0 0 0 0 0 0 0 0 0															0	0											
								Went	from	L.A. F	lams to	Oak	land.														
2019	Raiders	2	0	0	0	0	0	0	0.0	0.0	0	0	0	0	0	0	0	0	0	0	0	0	0	0	0	0	0
							W	lent fi	rom (	Daklan	d to Ja	ickso	nville.														
2019	Jaguars	3	0	0	0	0	0	0	0.0	0.0	0	0	0	0	0	0	0	0	0	0	1	1	0	0	0	0	0
2019	TOTAL	5	0	0	0	0	0	0	0.0	0.0	0	0	0	0	0	0	0	0	0	0	1	1	0	0	0	0	0
2020	Jaguars	13	2	14	9	5	3	8	0.0	0.0	1	0	0	0	0	0	0	0	0	0	4	3	1	0	0	0	0
2021	Jaguars	4	0	1	0	1	0	0	0.0	0.0	0	0	0	0	0	0	0	0	0	0	2	1	1	0	0	0	0
NFL TO	TALS	22	2	15	9	6	3	8	0.0	0.0	1	0	0	0	0	0	0	0	0	0	7	5	2	0	0	0	0

# SINGLE-GAME HIGHS: DEFENSIVE

**Total Tackles** 7 at Houston Texans, Oct 11, 2020

5 at Cincinnati Bengals, Oct 04, 2020

1 at Los Angeles Chargers, Oct 25, 2020

1 at Houston Texans, Oct 11, 2020

...1 more at 1.

**Special Teams Tackles** 1 at Houston Texans, Sep 12, 2021 1 at Indianapolis Colts, Jan 03, 2021

...4 more at 1.



Tackles For Loss

						T	ACKL	ES			ΙN	ITERC	EPT	ONS			0. F	UMB	}		5	Ì			MIS	C		
DATE	OPPONENT	P/S	TK	S	Α	SK	YDS	TFL	YDS	QBH	NO	YDS	LG	TD	PD	FF	FR	TD	YDS	TK	S.	A	FF	FR	S	Α	W/L	SCORE
09/12	at Texans	Р	1	0	1	0.0	0.0	0	0	0	0	0	0	0	0	0	0	0	0	1	1	0	0	0	0	0	L	21-37
09/19	Broncos	Р	0	0	0	0.0	0.0	0	0	0	0	0	0	0	0	0	0	0	0	0	0	0	0	0	0	0	L	13-23
09/26	Cardinals	Р	0	0	0	0.0	0.0	0	0	0	0	0	0	0	0	0	0	0	0	0	0	0	0	0	0	0	L	19-31
09/30	at Bengals	Р	0	0	0	0.0	0.0	0	0	0	0	0	0	0	0	0	0	0	0	1	0	1	0	0	0	0	L	21-24
2021 TO	021 TOTALS 4-0						0.0	0	0	0	0	0	0	0	0	0	0	0	0	2	1	1	0	0	0	0	0-4	
						20	2N G/	\MF-F	SA-CVI	MF RF	CIII V	R-SFA	NUS	AT2	TISIT	rics.	CIA	CIIVI	25)									

2020 GAME-BY-1	GAME REGULAR-SEASON	STATISTICS (JAGUARS)
----------------	---------------------	----------------------

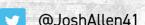
|             |   |  |  |       |       | ACKLI  | ES   |   |  | IN  
   
   | TERC  | EPT  | ONS  |   |   
   
  | O. Fl  
  | JMB  |   |   |   | ST  
  |  |   | MIS  | C  |   |   |
|-------------|---|--|--|-------|-------|--|--|---|--
--
---
---|--|--|---
--
--
--
---|--|---|---|---|--|--
---|--|--|---|---|
| OPPONENT    | P/S   | TK   | S  | Α     | SK    | YDS  | TFL  | YDS   | QBH  | NO  
   
   | YDS   | LG   | TD I   | PD  | FF  
   
  | FR   
  | TD   | YDS   | TK  | S   | Α   
  | FF   | FR  | S  | Α  | W/L   | SCORE   |
| Colts       | Р   | 0  | 0  | 0     | 0.0   | 0.0  | 0  | 0   | 0  | 0   
   
   | 0   | 0  | 0  | 0   | 0   
   
  | 0  
  | 0  | 0   | 0   | 0   | 0   
  | 0  | 0   | 0  | 0  | W   | 27-20   |
| at Titans   | Р   | 0  | 0  | 0     | 0.0   | 0.0  | 0  | 0   | 0  | 0   
   
   | 0   | 0  | 0  | 0   | 0   
   
  | 0  
  | 0  | 0   | 0   | 0   | 0   
  | 0  | 0   | 0  | 0  | L   | 30-33   |
| Dolphins    | Р   | 0  | 0  | 0     | 0.0   | 0.0  | 0  | 0   | 0  | 0   
   
   | 0   | 0  | 0  | 0   | 0   
   
  | 0  
  | 0  | 0   | 1   | 1   | 0   
  | 0  | 0   | 0  | 0  | L   | 13-31   |
| at Bengals  | Р   | 5  | 2  | 3     | 0.0   | 0.0  | 1  | 1   | 0  | 0   
   
   | 0   | 0  | 0  | 0   | 0   
   
  | 0  
  | 0  | 0   | 1   | 0   | 1   
  | 0  | 0   | 0  | 0  | L   | 25-33   |
| at Texans   | S   | 7  | 5  | 2     | 0.0   | 0.0  | 1  | 2   | 1  | 0   
   
   | 0   | 0  | 0  | 0   | 0   
   
  | 0  
  | 0  | 0   | 0   | 0   | 0   
  | 0  | 0   | 0  | 0  | L   | 14-30   |
| Lions       | Р   | 0  | 0  | 0     | 0.0   | 0.0  | 0  | 0   | 0  | 0   
   
   | 0   | 0  | 0  | 0   | 0   
   
  | 0  
  | 0  | 0   | 0   | 0   | 0   
  | 0  | 0   | 0  | 0  | L   | 16-34   |
| at Chargers | S   | 2  | 2  | 0     | 0.0   | 0.0  | 1  | 5   | 0  | 0   
   
   | 0   | 0  | 0  | 0   | 0   
   
  | 0  
  | 0  | 0   | 0   | 0   | 0   
  | 0  | 0   | 0  | 0  | L   | 29-39   |
| Texans      |   |  |  |       |       |  |  |   |  |   
   
   | - 1   | NAC  | TIVE   |   |   
   
  |  
  |  |   |   |   | | | | | | |
  |  |   |  |  | L   | 25-27   |
| at Packers  |   |  |  |       |       |  |  |   |  |   
   
   | - 1   | NAC  | TIVE   |   |   
   
  |  
  |  |   |   |   |   
  |  |   |  |  | L   | 20-24   |
| Steelers    | Р   | 0  | 0  | 0     | 0.0   | 0.0  | 0  | 0   | 0  | 0   
   
   | 0   | 0  | 0  | 0   | 0   
   
  | 0  
  | 0  | 0   | 0   | 0   | 0   
  | 0  | 0   | 0  | 0  | L   | 3-27  |
| Browns      | Р   | 0  | 0  | 0     | 0.0   | 0.0  | 0  | 0   | 0  | 0   
   
   | 0   | 0  | 0  | 0   | 0   
   
  | 0  
  | 0  | 0   | 0   | 0   | 0   
  | 0  | 0   | 0  | 0  | L   | 25-27   |
| at Vikings  |   |  |  |       |       |  |  |   |  |   
   
   | - 1   | NAC  | TIVE   |   |   
   
  |  
  |  |   |   |   |   
  |  |   |  |  | L   | 24-27+  |
| Titans      | Р   | 0  | 0  | 0     | 0.0   | 0.0  | 0  | 0   | 0  | 0   
   
   | 0   | 0  | 0  | 0   | 0   
   
  | 0  
  | 0  | 0   | 1   | 1   | 0   
  | 0  | 0   | 0  | 0  | L   | 10-31   |
| at Ravens   | Р   | 0  | 0  | 0     | 0.0   | 0.0  | 0  | 0   | 0  | 0   
   
   | 0   | 0  | 0  | 0   | 0   
   
  | 0  
  | 0  | 0   | 0   | 0   | 0   
  | 0  | 0   | 0  | 0  | L   | 14-40   |
| Bears       | Р   | 0  | 0  | 0     | 0.0   | 0.0  | 0  | 0   | 0  | 0   
   
   | 0   | 0  | 0  | 0   | 0   
   
  | 0  
  | 0  | 0   | 0   | 0   | 0   
  | 0  | 0   | 0  | 0  | L   | 17-41   |
| at Colts    | Р   | 0  | 0  | 0     | 0.0   | 0.0  | 0  | 0   | 0  | 0   
   
   | 0   | 0  | 0  | 0   | 0   
   
  | 0  
  | 0  | 0   | 1   | 1   | 0   
  | 0  | 0   | 0  | 0  | L   | 14-28   |
| TALS        | 13-2  | 14   | 9  | 5     | 0.0   | 0.0  | 3  | 8   | 1  | 0   
   
   | 0   | 0  | 0  | 0   | 0   
   
  | 0  
  | 0  | 0   | 4   | 3   | 1   
  | 0  | 0   | 0  | 0  | 1-15  |   |
|             | Colts at Titans Dolphins at Bengals at Texans Lions at Chargers Texans at Packers Steelers Browns at Vikings Titans at Ravens Bears | Colts P at Titans P Dolphins P at Bengals P at Texans S Lions P at Chargers S Texans at Packers Steelers P Browns P at Vikings Titans P at Ravens P Bears P at Colts P TALS 13-2 | Colts         P         0           at Titans         P         0           Dolphins         P         0           at Bengals         P         5           at Texans         S         7           Lions         P         0           at Chargers         S         2           Texans         at Packers         Steelers           Steelers         P         0           Browns         P         0           at Vikings         Titans         P         0           at Ravens         P         0           Bears         P         0           at Colts         P         0           TALS         13-2         14 | Colts | Colts | OPPONENT         P/S         TK         S         A         SK           Colts         P         0 | OPPONENT         P/S         TK         S         A         SK         YDS           Colts         P         0 | Colts P 0 0 0 0 0.0 0.0 0 0 at Titans P 0 0 0 0 0 0.0 0.0 0 0 0 0 0 0 0 0 0 0 | OPPONENT         P/S         TK         S         A         SK         YDS         TFL         YDS           Colts         P         0         0         0         0.0         0.0         0.0         0 | OPPONENT         P/S         TK         S         A         SK         YDS         TFL         YDS         QBH           Colts         P         0 <td>OPPONENT         P/S         TK         S         A         SK         YDS         TFL         YDS         QBH         NO           Colts         P         0         0         0.0         0.0         0</td> <td>OPPONENT         P/S         TK         S         A         SK         YDS         TFL         YDS         QBH         NO         YDS           Colts         P         0&lt;</td> <td>OPPONENT         P/S         TK         S         A         SK         YDS         TFL         YDS         QBH         NO         YDS         LG           Colts         P         0</td> <td>OPPONENT         P/S         TK         S         A         SK         YDS         TFL         YDS         QBH         NO         YDS         LG         TD           Colts         P         0</td> <td>OPPONENT         P/S         TK         S         A         SK         YDS         TFL         YDS         QBH         NO         YDS         LG         TD         PD           Colts         P         0    
    0         <td< td=""><td>OPPONENT         P/S         TK         S         A         SK         YDS         TFL         YDS         QBH         NO         YDS         LG         TD         PD         FF           Colts         P         0         <t< td=""><td>OPPONENT         P/S         TK         S         A         SK         YDS         TFL         YDS         QBH         NO         YDS         LG         TD         PD         FF         FR           Colts         P         0         &lt;</td><td>OPPONENT         P/S         TK         S         A         SK         YDS         TFL         YDS         QBH         NO         YDS         LG         TD         PD         FF         FR         TD           Colts         P         0</td><td>OPPONENT         P/S         TK         S         A         SK         YDS         TFL         YDS         QBH         NO         YDS         LG         TD         PD         FF         FR         TD         YDS           Colts         P         0</td><td>OPPONENT         P/S         TK         S         A         SK         YDS         TFL         YDS         QBH         NO         YDS         LG         TD         PD         FF         FR         TD         YDS         TK            Colts         P         0</td><td>OPPONENT         P/S         TK         S         A         SK         YDS         TFL         YDS         QBH         NO         YDS         LG         TD         PD         FF         FR         TD         YDS         TK         S           Colts         P         0</td><td>OPPONENT         P/S         TK         S         A         SK         YDS         TFL         YDS         QBH         NO         YDS         LG         TD         PD         FF         FR         TD         YDS         TK         S         A           Colts         P         0</td><td>OPPONENT         P/S         TK         S         A         SK         YDS         TFL         YDS         QBH         NO         YDS         LG         TD         PD         FF         FR         TD         YDS         TK         S         A         FF           Colts         P         0</td><td>OPPONENT         P/S         TK         S         A         SK         YDS         TFL         YDS         QBH         NO         YDS         LG         TD         YDS         TK         S         A         FF         FR           Colts         P         0  
      0         0</td><td>OPPONENT         P/S         TK         S         A         SK         YDS         TFL         YDS         QBH         NO         YDS         LG         TD         YDS         TK         S         A         FF         FR         S           Colts         P         0</td><td>OPPONENT         P/S         TK         S         A         SK         YDS         TFL         YDS         QBH         NO         YDS         LG         TD         PD         FF         R         TD         YDS         TK         S         A         FF         FR         S         A           Colts         P         0</td><td>OPPONENT         P/S         TK         S         A         SK         YDS         TFL         YDS         QBH         NO         YDS         LG         TD         YDS         TK         S         A         FF         R         S         A         W/L           Colts         P         0</td></t<></td></td<></td> | OPPONENT         P/S         TK         S         A         SK         YDS         TFL         YDS         QBH         NO           Colts         P         0         0         0.0         0.0         0 | OPPONENT         P/S         TK         S         A         SK         YDS         TFL         YDS         QBH         NO         YDS           Colts         P         0< | OPPONENT         P/S         TK         S         A         SK         YDS         TFL         YDS         QBH         NO         YDS         LG           Colts         P         0 | OPPONENT         P/S         TK         S         A         SK         YDS         TFL         YDS         QBH         NO         YDS         LG         TD           Colts         P         0 | OPPONENT         P/S         TK         S         A         SK         YDS         TFL         YDS         QBH         NO         YDS         LG         TD         PD           Colts         P         0 <td< td=""><td>OPPONENT         P/S         TK         S         A         SK         YDS         TFL         YDS         QBH         NO         YDS         LG         TD         PD         FF           Colts         P         0        
0         0         0         0         0         0         0         <t< td=""><td>OPPONENT         P/S         TK         S         A         SK         YDS         TFL         YDS         QBH         NO         YDS         LG         TD         PD         FF         FR           Colts         P         0         &lt;</td><td>OPPONENT         P/S         TK         S         A         SK         YDS         TFL         YDS         QBH         NO         YDS         LG         TD         PD         FF         FR         TD           Colts         P         0</td><td>OPPONENT         P/S         TK         S         A         SK         YDS         TFL         YDS         QBH         NO         YDS         LG         TD         PD         FF         FR         TD         YDS           Colts         P         0</td><td>OPPONENT         P/S         TK         S         A         SK         YDS         TFL         YDS         QBH         NO         YDS         LG         TD         PD         FF         FR         TD         YDS         TK            Colts         P         0</td><td>OPPONENT         P/S         TK         S         A         SK         YDS         TFL         YDS         QBH         NO         YDS         LG         TD         PD         FF         FR         TD         YDS         TK         S           Colts         P         0</td><td>OPPONENT         P/S         TK         S         A         SK         YDS         TFL         YDS         QBH         NO         YDS         LG         TD         PD         FF         FR         TD         YDS         TK         S         A           Colts         P         0</td><td>OPPONENT         P/S         TK         S         A         SK         YDS         TFL         YDS         QBH         NO         YDS         LG         TD         PD         FF         FR         TD         YDS         TK         S         A         FF           Colts         P         0</td><td>OPPONENT         P/S         TK         S         A         SK         YDS         TFL         YDS         QBH         NO         YDS         LG         TD         YDS         TK         S         A         FF         FR           Colts         P         0</td><td>OPPONENT         P/S         TK         S         A         SK         YDS         TFL         YDS         QBH         NO         YDS         LG         TD         YDS         TK         S         A         FF         FR         S           Colts         P         0</td><td>OPPONENT         P/S         TK         S         A         SK         YDS         TFL         YDS         QBH         NO         YDS         LG         TD         PD         FF         R         TD         YDS        
TK         S         A         FF         FR         S         A           Colts         P         0</td><td>OPPONENT         P/S         TK         S         A         SK         YDS         TFL         YDS         QBH         NO         YDS         LG         TD         YDS         TK         S         A         FF         R         S         A         W/L           Colts         P         0</td></t<></td></td<> | OPPONENT         P/S         TK         S         A         SK         YDS         TFL         YDS         QBH         NO         YDS         LG         TD         PD         FF           Colts         P         0 <t< td=""><td>OPPONENT         P/S         TK         S         A         SK         YDS         TFL         YDS         QBH         NO         YDS         LG         TD         PD         FF         FR           Colts         P         0         &lt;</td><td>OPPONENT         P/S         TK         S         A         SK         YDS         TFL         YDS         QBH         NO         YDS         LG         TD         PD         FF         FR         TD           Colts         P         0</td><td>OPPONENT         P/S         TK         S         A         SK         YDS         TFL         YDS         QBH         NO         YDS         LG         TD         PD         FF         FR         TD         YDS           Colts         P         0</td><td>OPPONENT         P/S         TK         S         A         SK         YDS         TFL         YDS         QBH         NO         YDS         LG         TD         PD         FF         FR         TD         YDS         TK            Colts         P         0</td><td>OPPONENT         P/S         TK         S         A         SK         YDS         TFL         YDS         QBH         NO         YDS         LG         TD         PD         FF         FR         TD         YDS         TK         S           Colts         P         0</td><td>OPPONENT         P/S         TK         S         A         SK         YDS         TFL         YDS         QBH         NO         YDS         LG         TD         PD         FF         FR         TD         YDS         TK         S         A           Colts         P         0</td><td>OPPONENT         P/S         TK         S         A         SK         YDS         TFL         YDS         QBH         NO         YDS         LG         TD         PD         FF         FR         TD         YDS         TK         S         A         FF           Colts         P         0    
    0         0</td><td>OPPONENT         P/S         TK         S         A         SK         YDS         TFL         YDS         QBH         NO         YDS         LG         TD         YDS         TK         S         A         FF         FR           Colts         P         0</td><td>OPPONENT         P/S         TK         S         A         SK         YDS         TFL         YDS         QBH         NO         YDS         LG         TD         YDS         TK         S         A         FF         FR         S           Colts         P         0</td><td>OPPONENT         P/S         TK         S         A         SK         YDS         TFL         YDS         QBH         NO         YDS         LG         TD         PD         FF         R         TD         YDS         TK         S         A         FF         FR         S         A           Colts         P         0</td><td>OPPONENT         P/S         TK         S         A         SK         YDS         TFL         YDS         QBH         NO         YDS         LG         TD         YDS         TK         S         A         FF         R         S         A         W/L           Colts         P         0</td></t<> | OPPONENT         P/S         TK         S         A         SK         YDS         TFL         YDS         QBH         NO         YDS         LG         TD         PD         FF         FR           Colts         P         0         < | OPPONENT         P/S         TK         S         A         SK         YDS         TFL         YDS         QBH         NO         YDS         LG         TD         PD         FF         FR         TD           Colts         P         0 | OPPONENT         P/S         TK         S         A         SK         YDS         TFL         YDS         QBH         NO         YDS         LG         TD         PD         FF         FR         TD         YDS           Colts         P         0 | OPPONENT         P/S         TK         S         A         SK         YDS         TFL         YDS         QBH         NO         YDS         LG         TD         PD         FF         FR         TD         YDS         TK            Colts         P         0 | OPPONENT         P/S         TK         S         A         SK         YDS         TFL         YDS         QBH         NO         YDS         LG         TD         PD         FF         FR         TD         YDS         TK         S           Colts         P         0  
      0         0 | OPPONENT         P/S         TK         S         A         SK         YDS         TFL         YDS         QBH         NO         YDS         LG         TD         PD         FF         FR         TD         YDS         TK         S         A           Colts         P         0 | OPPONENT         P/S         TK         S         A         SK         YDS         TFL         YDS         QBH         NO         YDS         LG         TD         PD         FF         FR         TD         YDS         TK         S         A         FF           Colts         P         0 | OPPONENT         P/S         TK         S         A         SK         YDS         TFL         YDS         QBH         NO         YDS         LG         TD         YDS         TK         S         A         FF         FR           Colts         P         0 | OPPONENT         P/S         TK         S         A         SK         YDS         TFL         YDS         QBH         NO         YDS         LG         TD         YDS         TK         S         A         FF         FR         S           Colts         P         0 | OPPONENT         P/S         TK         S         A         SK         YDS         TFL         YDS         QBH         NO         YDS         LG         TD         PD         FF         R         TD         YDS         TK         S         A         FF         FR         S         A           Colts         P         0 | OPPONENT         P/S         TK         S         A         SK         YDS         TFL         YDS         QBH         NO         YDS         LG         TD         YDS         TK         S         A         FF         R         S         A         W/L           Colts         P         0 |

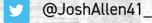
<sup>+ -</sup> Overtime



# JOSH ALLEN 41

**POSITION: DEFENSIVE END/OUTSIDE LINEBACKER** 







joshallen 41



**COLLEGE: KENTUCKY** 

HOMETOWN: MONTCLAIR, N.J.

HT: 6-5 WT: 255 DOB: 7-13-1997

ACQ: D1-'19 **EXP:** 3rd YEAR

# **KEY TRANSACTIONS**

Originally drafted by Jacksonville in the first round (7th overall) in the 2019 draft

# PRO

# 2021 (Jaguars)

Voted a team captain for the 2021 season **9/30 at CIN:** Started at outside linebacker and totaled two tackles (one solo) and one pass defensed

9/26 vs. ARI: Started at outside linebacker and recorded one total tackle

9/19 vs. DEN: Started at outside linebacker and recorded three total tackles (one solo), 1.0 sack and one QB hit... He is one of two players

in franchise history to total 15.0 sacks through their first 26 career games and now has 9.0 sacks in 12 games at TIAA Bank Field 9/12 at HOU: Started at outside linebacker and recorded five total tackles, including 1.0 sack, and two QB hits... With his sack, Allen joined DE Yannick Ngakoue and DE Tony Brackens as the only players in franchise history to tally at least 14.0 sacks in their first 25 career games

# 2020 (Jaguars)

Saw action in eight games, making seven starts
Tallied 13 tackles (seven solo), 2.5 sacks, two tackles for loss and one pass defensed
Named team captain as voted on by his teammates
Placed on injured reserve on Nov. 24 with a knee injury
9/24 vs. MIA: Started at defensive end and tallied two solo tackles, including his first sack of the season

11/8 vs. HOU: Started at defensive end and made four tackles, including a half-sack

# 2019 (Jaguars)

Appeared in all 16 games, making four starts, during his rookie campaign

Became the seventh player in franchise history to compile double-digit sacks in a season

Amassed 44 tackles (31 solo), 11 tackles for loss, 10.5 sacks and two forced fumbles

Finished the year second on the team with 11 tackles for loss... His 10.5 sacks recorded in 2019 led all NFL rookies and were the most by a rookie in franchise history

One of five NFL players over the last 10 seasons to post at least 10.0 sacks and multiple forced fumbles in their rookie seasons Became the first rookie in Jaguars history to make the Pro Bowl 10/13 vs. N.O.: Notched two tackles and 1.0 sack, becoming the third player in franchise history to post at least 4.0 sacks through six career games, joining DE Yannick Ngakoue and former DT John Henderson
10/27 vs. NYJ: Saw action at DE, amassing 2.0 sacks, one tackle for loss and a forced fumble... Became the first Jaguars rookie since DE

Yannick Ngakoue in 2016 to post at least 1.0 sack in four straight games

12/15 at OAK: Saw action at DE and tallied three tackles (two solo), including 1.0 sack, his 10th of the season

# COLLEGE

Did not miss a game during his four-year career with the Wildcats, playing in all 51 games with 35 starts
Career totals include 220 tackles, 31.5 sacks, 11 forced fumbles, eight passes defensed and two fumble recoveries
Named SEC Defensive Player of the Year, earned consensus First Team All American honors and was honored with the Bronco Nagurski

Award, presented to the nation's top defensive player, as a senior in 2018
Allen's 17.0 sacks in 2018 were the most by an SEC player in a single season since the NCAA started official sack records in 2000, finishing the season ranked second nationally in sacks (17.0), fourth in forced fumbles (five) and sixth in tackles for loss (21.5)

# PERSONAL

He and his wife, Kaitlyn, have two sons, Wesley and Julian

Son of Kim Allen and Robert Allen

Josh's sister, Myisha Hines-Allen, played collegiate basketball at Louisville and is currently a forward for the Washington Mystics, the 2019 WNBA champions

Uncle, Gregory Hines, played college basketball at Hampton and went on to a 12-year pro career

Majored in communications

				(	JOSH	ALI	EN'S	NFL R	EGULA	R SEA	SON D	EFEN	SIVE S	STAT	ISTIC	S											
							ΤA	CKLE	S			ΙΝ	ITERC	EPT	IONS	;		0. F	UME	3			ST			MIS	SC
DATE	TEAM	GP	GS	TK	S	Α	TFL	YDS	SK	YDS	QBH	NO	YDS	LG	TD	PD	FF	FR	TD	YDS	TK	S	Α	FF	FR	S	Α
2019	Jaguars	16	4	44	31	13	11	77	10.5	74.0	23	0	0	0	0	0	2	0	0	0	0	0	0	0	0	0	0
2020	Jaguars	8	7	13	7	6	2	9	2.5	7.0	11	0	0	0	0	1	0	0	0	0	0	0	0	0	0	0	0
2021	Jaguars	4	4	11	5	6	2	18	2.0	18.0	3	0	0	0	0	1	0	0	0	0	0	0	0	0	0	0	0
NFL TO	TALS	28	15	68	43	25	15	104	15.0	99.0	37	0	0	0	0	2	2	0	0	0	0	0	0	0	0	0	0



# SINGLE-GAME HIGHS: DEFENSIVE

6 vs. Tampa Bay Buccaneers, Dec 01, 2019 5 at Houston Texans, Sep 12, 2021 **Total Tackles** 

...1 more at 5.

2.0 vs. New York Jets, Oct 27, 2019 Sacks

2.0 vs. Tennessee Titans, Sep 19, 2019

Passes Defensed 1 at Cincinnati Bengals, Sep 30, 2021

1 at Los Angeles Chargers, Oct 25, 2020

Forced Fumbles

**Tackles For Loss** 

1 vs. New York Jets, Oct 27, 2019 1 vs. Tennessee Titans, Sep 19, 2019 2 vs. Miami Dolphins, Sep 24, 2020

2 at Cincinnati Bengals, Oct 20, 2019


...1 more at 2.

# 2021 GAME-BY-GAME REGULAR-SEASON STATISTICS (JAGUARS)

						T	ACKL	ES			ΙN	ITERC	EPT	ONS			0. F	UMB				ST			MIS	SC		
DATE	OPPONENT	P/S	TK	S	Α	SK	YDS	TFL	YDS	QBH	ИО	YDS	LG	TD	PD	FF	FR	TD	YDS	TK	S	Α	FF	FR	S	Α	W/L	SCORE
09/12	at Texans	S	5	3	2	1.0	2.0	1	2	2	0	0	0	0	0	0	0	0	0	0	0	0	0	0	0	0	L	21-37
09/19	Broncos	S	3	1	2	1.0	16.0	1	16	1	0	0	0	0	0	0	0	0	0	0	0	0	0	0	0	0	L	13-23
09/26	Cardinals	S	1	0	1	0.0	0.0	0	0	0	0	0	0	0	0	0	0	0	0	0	0	0	0	0	0	0	L	19-31
09/30	at Bengals	S	2	1	1	0.0	0.0	0	0	0	0	0	0	0	1	0	0	0	0	0	0	0	0	0	0	0	L	21-24
2021 TO	TALS	4-4	11	5	6	2.0	18.0	2	18	3	0	0	0	0	1	0	0	0	0	0	0	0	0	0	0	0	0-4	

							ACKL	ES			IN	TERC	EPT	IONS			0. F	UMB	}			ST			MIS	C		
DATE	OPPONENT	P/S	TK	S	Α	SK	YDS	TFL	YDS	QBH	NO	YDS	LG	TD I	PD	FF	FR	TD	YDS	TK	S	Α	FF	FR	S	Α	W/L	SCORE
09/13	Colts	S	2	0	2	0.0	0.0	0	0	1	0	0	0	0	0	0	0	0	0	0	0	0	0	0	0	0	W	27-20
09/20	at Titans	S	1	0	1	0.0	0.0	0	0	2	0	0	0	0	0	0	0	0	0	0	0	0	0	0	0	0	L	30-33
09/24	Dolphins	S	2	2	0	1.0	4.0	2	9	3	0	0	0	0	0	0	0	0	0	0	0	0	0	0	0	0	L	13-31
10/04	at Bengals	S	2	2	0	1.0	0.0	0	0	1	0	0	0	0	0	0	0	0	0	0	0	0	0	0	0	0	L	25-33
10/11	at Texans											I	NAC	TIVE													L	14-30
10/18	Lions											I	NAC	TIVE													L	16-34
10/25	at Chargers	Р	0	0	0	0.0	0.0	0	0	1	0	0	0	0	1	0	0	0	0	0	0	0	0	0	0	0	L	29-39
11/08	Texans	S	4	1	3	0.5	3.0	0	0	2	0	0	0	0	0	0	0	0	0	0	0	0	0	0	0	0	L	25-27
11/15	at Packers	S	2	2	0	0.0	0.0	0	0	1	0	0	0	0	0	0	0	0	0	0	0	0	0	0	0	0	L	20-24
11/22	Steelers	S	0	0	0	0.0	0.0	0	0	0	0	0	0	0	0	0	0	0	0	0	0	0	0	0	0	0	L	3-27
11/29	Browns											INJUI	RED	RESE	RVI	E											L	25-27
12/06	at Vikings											INJUI	RED	RESE	RVI	E											L	24-27+
12/13	Titans											INJUI	RED	RESE	RVI	Ε											L	10-31
12/20	at Ravens											INJUI	RED	RESE	RVI	Ε											L	14-40
12/27	Bears											INJUI	RED	RESE	RVI	E											L	17-41
01/03	at Colts											INJUI	RED	RESE	RVI	Ε											L	14-28
2020 TO	TALS	8-7	13	7	6	2.5	7.0	2	9	11	0	0	0	0	1	0	0	0	0	0	0	0	0	0	0	0	1-15	

<sup>+ -</sup> Overtime



# DAN ARNOLD 85



**POSITION: TIGHT END** 

HT: 6-6 WT: 240 DOB: 3-15-1995 **COLLEGE: WISCONSIN-PLATTEVILLE** HOMETOWN: JANESVILLE, WISC.

ACQ: T (CAR)-'21 **EXP:** 5th YEAR

# **KEY TRANSACTIONS**

- Signed as an undrafted free agent by New Orleans on 6/5/17
- Signed to the Saints practice squad on 9/1/19
  Claimed off waivers by Arizona on 12/5/19
  Signed as a free agent with Carolina on 3/22/21
  Traded to Jacksonville on 9/27/21

# PRO

# 2021 (Panthers & Jaguars)

- 9/30 at CIN: Recorded two catches for 29 yards including a 17-yard reception in his Jaquars debut
- In three games with Carolina, registered seven receptions for 84 yards

## 2020 (Cardinals)

- Played in 16 games with five starts, recording career highs in receptions (31), yards (438) and touchdowns (438)
   12/6 vs. LAR: Recorded two receptions for 61 yards and two touchdowns, including a career-long 59-yard TD
- 12/13 at NYG: Caught a touchdown in back-to-back games as he finished with two receptions for 27 yards and one touchdown

### 2019 (Saints & Cardinals)

Spent first half of 2019 season on New Orleans practice squad... Promoted and played in two games for the Saints before being waived... Signed by Arizona and saw action in three games, making six catches for 102 yards and two touchdowns

# 2018 (Saints)

• Played in 10 games for New Orleans in 2018... Had 12 receptions for 150 yards and one touchdown

Spent 2017 season on injured reserve with the Saints

- Played at Division III University of Wisconsin-Platteville for four seasons (2013-16)
- Had 2,097 receiving yards in final two seasons
   Won the conference championship in indoor 60-meter hurdles

Went to Shanley High School in Fargo, N.D.

			DAN	ARNOLD'S	NFL REGULA	R SEASON RI	JSHING/REC	CEIVING S	TATISTICS				
					REC	EIVING				RU:	SHING		
DATE	TEAM	GP	GS	NO.	YDS.	AVG.	LG	TD	NO.	YDS.	AVG.	LG	TD
2018	Saints	10	1	12	150	12.5	25t	1	0	0	0.0	0	0
2019	Saints	2	0	2	25	12.5	19	0	0	0	0.0	0	0
					Went from	n New Orlear	ns to Arizon	a.					
2019	Cardinals	3	1	6	102	17.0	37	2	0	0	0.0	0	0
2019	TOTAL	5	1	8	127	15.9	37	2	0	0	0.0	0	0
2020	Cardinals	16	5	31	438	14.1	59t	4	0	0	0.0	0	0
2021	Panthers	3	2	7	84	12.0	19	0	0	0	0.0	0	0
					Went from	Carolina to	Jacksonvill	e.					
2021	Jaguars	1	0	2	29	14.5	17	0	0	0	0.0	0	0
2021	TOTAL	4	2	9	113	12.6	19	0	0	0	0.0	0	0
NFL TO	TALS	35	9	60	828	13.8	59T	7	0	0	0.0	0	0

	DAN ARNOLD'S NFL POSTSEASON RUSHING/RECEIVING STATISTICS												
	RECEIVING RUSHING												
DATE	TEAM	GP	GS	NO.	YDS.	AVG.	LG	TD	NO.	YDS.	AVG.	LG	TD
2018	Saints	1	0	0	0	0.0	0	0	0	0	0.0	0	0
NFL TOTALS 1 0 0 0 0.0 0 0 0 0.0 0									0				



	DAN ARNOLD'S NFL REGULAR SEASON RETURN STATISTICS											
			KICKOFF	RETURNS					<b>PUNT RETU</b>	RNS		
DATE	TEAM	RET.	YDS.	AVG.	LG	TD	NO.	FC	YDS.	AVG.	LG	TD
2018	Saints	0	0	0.0	0	0	0	0	0	0.0	0	0
2019	Saints	0	0	0.0	0	0	0	0	0	0.0	0	0
				Went fr	om New Or	leans to A	rizona.					
2019	Cardinals	0	0	0.0	0	0	0	0	0	0.0	0	0
2019	TOTAL	0	0	0.0	0	0	0	0	0	0.0	0	0
2020	Cardinals	0	0	0.0	0	0	0	0	0	0.0	0	0
2021	Panthers	0	0	0.0	0	0	0	0	0	0.0	0	0
				Went fr	om Carolin	a to Jackso	nville.					
2021	Jaguars	0	0	0.0	0	0	0	0	0	0.0	0	0
2021	TOTAL	0	0	0.0	0	0	0	0	0	0.0	0	0
NFL TO	TALS	0	0	0.0	0	0	0	0	0	0.0	0	0

	DAN ARNOLD'S NFL POSTSEASON RETURN STATISTICS											
	KICKOFF RETURNS PUNT RETURNS											
DATE	TEAM	RET.	YDS.	AVG.	LG	TD	NO.	FC	YDS.	AVG.	LG	TD
2018	Saints	0	0	0.0	0	0	0	0	0	0.0	0	0
NFL TO	TALS	0	0	0	0	0	0	0.0	0	0		

# SINGLE-GAME HIGHS: RECEIVING

**Receptions** 4 vs. Buffalo Bills, Nov 15, 2020

4 at Carolina Panthers, Oct 04, 2020

...2 more at 4.

**Receiving Yards** 76 at Los Angeles Rams, Dec 29, 2019 61 vs. Los Angeles Rams, Dec 06, 2020

Longest Receptions 59t vs. Los Angeles Rams, Dec 06, 2020 41 vs. Seattle Seahawks, Oct 25, 2020

**Receiving TDs** 2 vs. Los Angeles Rams, Dec 06, 2020 1 at New York Giants, Dec 13, 2020

...4 more at 1.

All-Purpose Yards 76 at Los Angeles Rams, Dec 29, 2019

61 vs. Los Angeles Rams, Dec 06, 2020
2 vs. Los Angeles Rams, Dec 06, 2020
1 at New York Giants, Dec 13, 2020

...4 more at 1.

**Receiving Average** 19.0 at Los Angeles Rams, Dec 29, 2019

18.3 vs. New Orleans Saints, Sep 19, 2021

# 2021 GAME-BY-GAME REGULAR-SEASON STATISTICS (PANTHERS/JAGUARS)

				REC	EIVING				RU:	SHING				
DATE	OPPONENT	P/S	NO.	YDS.	AVG.	LG	TD	NO.	YDS.	AVG.	LG	TD	W/L	SCORE
09/12	Jets	S	2	6	3.0	5	0	0	0	0.0	0	0	W	19-14
09/19	Saints	S	3	55	18.3	19	0	0	0	0.0	0	0	W	26-7
09/23	at Texans	Р	2	23	11.5	12	0	0	0	0.0	0	0	W	24-9
						Went fron	n <b>Panther</b>	s to Jaguar	·s.					
09/30	at Bengals	Р	2	29	14.5	17	0	0	0	0.0	0	0	L	21-24
2021 TO	TALS	4-2	9	113	12.6	19	0	0	0	0.0	0	0	3-1	

# 2020 GAME-BY-GAME REGULAR-SEASON STATISTICS (CARDINALS)

				REC	EIVING				RUS	SHING			
DATE	OPPONENT	P/S	NO.	YDS.	AVG.	LG	TD	NO.	YDS.	AVG.	LG	TD W/L	SCORE
09/13	at 49ers	S	2	21	10.5	13	0	0	0	0.0	0	0 W	24-20
09/20	Washington	S	2	26	13.0	20	0	0	0	0.0	0	0 W	30-15
09/27	Lions	S	1	11	11.0	11	0	0	0	0.0	0	0 L	23-26
10/04	at Panthers	Р	4	39	9.8	25	0	0	0	0.0	0	0 L	21-31
10/11	at Jets	Р	0	0	0.0	0	0	0	0	0.0	0	0 W	30-10
10/19	at Cowboys	S	0	0	0.0	0	0	0	0	0.0	0	0 W	38-10
10/25	Seahawks	Р	2	57	28.5	41	0	0	0	0.0	0	0 W	37-34+
11/08	Dolphins	Р	1	16	16.0	16	0	0	0	0.0	0	0 L	31-34
11/15	Bills	Р	4	34	8.5	11	0	0	0	0.0	0	0 W	32-30
11/19	at Seahawks	Р	1	4	4.0	4t	1	0	0	0.0	0	0 L	21-28
11/29	at Patriots	Р	1	17	17.0	17	0	0	0	0.0	0	0 L	17-20
12/06	Rams	Р	2	61	30.5	59t	2	0	0	0.0	0	0 L	28-38
12/13	at Giants	Р	2	27	13.5	20	1	0	0	0.0	0	0 W	26-7
12/20	Eagles	Р	3	54	18.0	23	0	0	0	0.0	0	0 W	33-26
12/26	49ers	S	3	25	8.3	11	0	0	0	0.0	0	0 L	12-20
01/03	at Rams	Р	3	46	15.3	25	0	0	0	0.0	0	0 L	7-18
2020 TO	OTALS	16-5	31	438	14.1	59T	4	0	0	0.0	0	0 8-8	

<sup>+ -</sup> Overtime





# TAVON AUSTIN



**POSITION: WIDE RECEIVER** 

HT: 5-8 | WT: 180 | DOB: 3-15-1990

**COLLEGE: WEST VIRGINIA** HOMETOWN: BALTIMORE, MD.

ACQ: FA-'21 **EXP: 8th YEAR** 

# **KEY TRANSACTIONS**

Originally drafted by the L.A. Rams in the first round (eighth overall) of the 2013 draft

Traded to Dallas for a sixth round draft choice on 4/28/18

Signed by Green Bay on 12/1/20 Signed by Jacksonville on 8/6/21

Placed on Injured Reserve on 9/2/21

Elevated to active roster from IR on 9/30/21

# PRO

# 2021 (Jaguars)

• 9/30 at CIN: Recorded one reception for 8 yards in his Jaguars debut

### 2020 (Packers)

9/30 at CIN: Recorded one reception for eight yards in his Jaguars debut

Appeared in four games and posted five receptions for 20 yards (4.0 avg)... Returned three punts for 14 yards... Also appeared in both postseason games, returning two punts for 17 yards (8.5 avg)

### 2019 (Cowboys)

 Appeared in 14 games and recorded 13 receptions for 177 yards and one touchdown... Added six rushes for 47 yards and one touchdown and 17 punt returns for 84 yards

# 2018 (Cowboys)

- Played in seven games after suffering a groin injury in the first half of the season, but returned for the finale and both playoff games 9/16 vs. NYG: Scored a touchdown on a 64-yard catch and-run 10/7 at HOU: Recorded his 200th career reception 1/15/19 vs. SEA: Had five punt returns for 73 yards

# 2017 (Rams)

- Played in all 16 games for the second time in his career, starting nine, and rushed a career-high 59 times for 270 yards with one touchdown while catching 13 passes for 47 yards
- Returned 12 punts 53 yards and one kickoff 13

### 2016 (Rams)

- Started all 15 games he played and tallied career-highs in receptions (58-second on the team) and receiving yards (509) with three
- touchdowns while adding one rushing touchdown on 28 carries for 159 yards 10/23 vs NYG: Led team with 10 receptions, including a 10-yard touchdown catch

- Played in all 16 games, starting 15, and caught 52 passes (team-high) for 473 yards with a career-best five touchdowns
   Added four touchdowns and 434 yards on 52 carries while logging 34 punt returns for 268 yards with one score a 75-yarder
- 9/13 vs. SEA: Had his punt return for a touchdown to make him the first player in NFL history with a 75-plus yard punt return touchdown in each of his first three seasons... Also had an 11-yard rushing score to become the fifth player in 20 years with a rushing touchdown and a punt return score in the same game

## 2014 (Rams)

- With eight starts in 15 games, caught 31 passes for 242 yards, rushed 36 times for 224 yards and two touchdowns, returned 35 punts 391 yards with one score and two kickoffs 19 yards
- 12/3 at WAS: Earned NFC Special Teams Player of the Week finishing the game with 203 combined yards, including a 78-yard punt return for a touchdown

# 2013 (Rams)

- Started three of 13 games played and had 40 catches for 418 yards and four touchdowns; nine runs for 151
- yards with one score; 33 punt returns for 280 yards with a 98-yard touchdown; and 18 kick returns for 398 yards.

  Became the first player in NFL history with a 95-yard punt return for a touchdown, an 80-yard receiving touchdown and a 65-yard rushing score in the same season. 9/8 vs. ARZ: Made his NFL debut in the opener
- 11/24 vs. CHI: Had a 65-yard rushing score the first rushing touchdown of his career

# COLLEGE

- Named the Big 12 Conference co-Special Teams Player of the Year as a senior at West Virginia in 2012... Also received the Paul Hornung
- Award, given to the most versatile player in the nation, and was a semi-finalist for the Biletnikoff Award, given to the nation's top receiver Led the nation with an average of 223.85 all-purpose yards per game and set school and Big 12 season records with a total of 2,910 all-purpose yards... Became the first Mountaineer to score touchdowns in four different ways in a single season (catch, rush, kick and punt



# return)

# **PERSONAL**

- Started at running back and played slot receiver at Dunbar High School in Baltimore, Md., and was a two-time consensus Maryland Player of the Year and all-state choice
   Left school as the state record holder with 790 points scored, 123 touchdowns, 9,258 all-purpose yards and 7,962 rushing yards
   Majored in multidisciplinary studies at West Virginia as a member of the Garrett Ford Academic Honor Roll

# **REGULAR SEASON COMPARISON: RECEIVING - TENNESSEE TITANS**

DATE OPP	W/L (	GP/GS	REC	YDS.	AVG.	TD	LG	TGTS	YAC
11/3/13 SL vs. TEN	L	Р	0	0	0	0	0	2	0
12/27/20 GB vs. TEN	W	Р	2	5	2.5	0	6	2	14
TOTALS	1/1	2/0	2	5	2.5	0	6	4	14

	TAVON AUSTIN'S NFL REGULAR SEASON RUSHING/RECEIVING STATISTICS												
					REC	EIVING				RU:	SHING		
DATE	TEAM	GP	GS	NO.	YDS.	AVG.	LG	TD	NO.	YDS.	AVG.	LG	TD
2013	Rams	13	3	40	418	10.5	81t	4	9	151	16.8	65t	1
2014	Rams	15	8	31	242	7.8	28	0	36	224	6.2	19	2
2015	Rams	16	15	52	473	9.1	66t	5	52	434	8.3	60	4
2016	Rams	15	15	58	509	8.8	43t	3	28	159	5.7	30t	1
2017	Rams	16	9	13	47	3.6	13	0	59	270	4.6	27t	1
2018	Cowboys	7	0	8	140	17.5	64t	2	6	55	9.2	18	0
2019	Cowboys	14	0	13	177	13.6	59t	1	6	47	7.8	20t	1
2020	49ers	0	0	0	0	0.0	0	0	0	0	0.0	0	0
					Went from S	an Francisc	o to Green	Bay.					
2020	Packers	4	0	5	20	4.0	7	0	0	0	0.0	0	0
2020	TOTAL	4	0	5	20	4.0	7	0	0	0	0.0	0	0
2021	Jaguars	1	0	1	8	8.0	8	0	0	0	0.0	0	0
NFL TO	TALS	101	50	221	2,034	9.2	81T	15	196	1,340	6.8	65T	10

	TAVON AUSTIN'S NFL POSTSEASON RUSHING/RECEIVING STATISTICS												
	RECEIVING RUSHING												
DATE	TEAM	GP	GS	NO.	YDS.	AVG.	LG	TD	NO.	YDS.	AVG.	LG	TD
2017	Rams	1	1	0	0	0.0	0	0	0	0	0.0	0	0
2018	Cowboys	2	1	2	5	2.5	7	0	1	-3	-3.0	-3	0
2020	Packers	2	0	0	0	0.0	0	0	0	0	0.0	0	0
NFL TO	NFL TOTALS 5 2 2 5 2.5 7 0 1 -3 -3.0 0 0												

	TAVON AUSTIN'S NFL REGULAR SEASON RETURN STATISTICS											
			KICKOFF	RETURNS					<b>PUNT RETU</b>	RNS		
DATE	TEAM	RET.	YDS.	AVG.	LG	TD	NO.	FC	YDS.	AVG.	LG	TD
2013	Rams	18	398	22.1	32	0	33	11	280	8.5	98t	1
2014	Rams	2	19	9.5	11	0	35	23	391	11.2	78t	1
2015	Rams	3	16	5.3	7	0	34	15	268	7.9	75t	1
2016	Rams	1	5	5.0	5	0	44	16	364	8.3	47	0
2017	Rams	1	13	13.0	13	0	12	1	53	4.4	12	0
2018	Cowboys	0	0	0.0	0	0	10	7	58	5.8	22	0
2019	Cowboys	0	0	0.0	0	0	17	9	84	4.9	15	0
2020	49ers	0	0	0.0	0	0	0	0	0	0.0	0	0
				Went fro	m San Fra	ncisco to G	reen Bay.					
2020	Packers	0	0	0.0	0	0	3	3	14	4.7	7	0
2020	TOTAL	0	0	0.0	0	0	3	3	14	4.7	7	0
2021	Jaguars	0	0	0.0	0	0	0	0	0	0.0	0	0
NFL TO	TALS	25	451	18.0	32	0	188	85	1,512	8.0	98T	3

			TAV	ON AUSTIN'S	NFL POSTS	EASON RET	URN STATIS	TICS					
	KICKOFF RETURNS PUNT RETURNS												
DATE	TEAM	RET.	YDS.	AVG.	LG	TD	NO.	FC	YDS.	AVG.	LG	TD	
2017	Rams	0	0	0.0	0	0	0	0	0	0.0	0	0	
2018	Cowboys	0	0	0.0	0	0	5	0	73	14.6	51	0	
2020	Packers	0	0	0.0	0	0	2	3	17	8.5	9	0	
NFL TOTALS 0 0 0.0 0 0 7 3 90 12.9 51											0		

# SINGLE-GAME HIGHS: RUSHING/RECEIVING

		or moonime, made in the	
Rush Attempts	10 at Seattle Seahawks, Dec 17, 2017 8 at Minnesota Vikings, Nov 08, 2015	Longest Kickoff Return	32 at Arizona Cardinals, Dec 08, 2013 32 vs. Seattle Seahawks, Oct 28, 2013
Rushing Yards	66 at Minnesota Vikings, Nov 08, 2015		1 more at 32.
-	65 vs. Chicago Bears, Nov 24, 2013	Fair Catches	4 vs. Arizona Cardinals, Dec 11, 2014
Longest Runs	65t vs. Chicago Bears, Nov 24, 2013		4 at Arizona Cardinals, Nov 09, 2014
_	60 at Cincinnati Bengals, Nov 29, 2015	Punt Return Yards	145 at Indianapolis Colts, Nov 10, 2013
Rushing TDs	1 vs. Philadelphia Eagles, Oct 20, 2019		143 at Washington, Dec 07, 2014
•	1 vs. Seattle Seahawks, Oct 08, 2017	Longest Punt Return	98t at Indianapolis Colts, Nov 10, 2013
	8 more at 1.	•	78t at Washington, Dec 07, 2014
Receptions	10 vs. New York Giants, Oct 23, 2016	Punt Returns	7 vs. Atlanta Falcons, Dec 11, 2016
•	7 vs. Atlanta Falcons, Dec 11, 2016		6 vs. San Francisco 49ers, Sep 26, 2013
	1 more at 7.	Punt Return TDs	1 vs. Seattle Seahawks, Sep 13, 2015
Receiving Yards	138 at Indianapolis Colts, Nov 10, 2013		1 at Washington, Dec 07, 2014
•	98 vs. San Francisco 49ers, Nov 01, 2015		1 more at 1.
Longest Receptions	81t at Indianapolis Colts, Nov 10, 2013	Special Teams Tackles	1 at San Francisco 49ers, Sep 21, 2017
	66t vs. San Francisco 49ers, Nov 01, 2015		1 vs. Atlanta Falcons, Dec 11, 2016
Receiving TDs	2 at Arizona Cardinals, Oct 04, 2015		1 vs. New York Giants, Oct 23, 2016
_	2 at Indianapolis Colts, Nov 10, 2013		4 more at 1.
	1 more at 2.	Most TDs	3 at Indianapolis Colts, Nov 10, 2013
All-Purpose Yards	314 at Indianapolis Colts, Nov 10, 2013		2 vs. Tampa Bay Buccaneers, Dec 17, 2015
•	203 at Washington, Dec 07, 2014		4 more at 2.
Kickoff Returns	4 at Arizona Cardinals, Dec 08, 2013	Receiving Average	24.5 vs. San Francisco 49ers, Nov 01, 2015
	4 at San Francisco 49ers, Dec 01, 2013		16.4 at Tampa Bay Buccaneers, Sep 25, 2016
Kickoff Return Yards	95 at Arizona Cardinals, Dec 08, 2013	Punt Return Average	36.3 at Indianapolis Colts, Nov 10, 2013
	79 vs. Seattle Seahawks, Oct 28, 2013	_	35.8 at Washington, Dec 07, 2014
	SINGLE-GAME HIGHS - POS	rseason: Rushing/Receivi	NG
Rush Attempts	1 vs. Seattle Seahawks, Jan 05, 2019	Fair Catches	2 vs. Tampa Bay Buccaneers, Jan 24, 2021
Receptions	1 at Los Angeles Rams, Jan 12, 2019		1 vs. Los Angeles Rams. Jan 16, 2021

	SINGLE-GAME HIGHS - PO	JSTSEASON: RUSHING/RECEIV	/ING
Rush Attempts	1 vs. Seattle Seahawks, Jan 05, 2019	Fair Catches	2 vs. Tampa Bay Buccaneers, Jan 24, 2021
Receptions	1 at Los Angeles Rams, Jan 12, 2019		1 vs. Los Angeles Rams, Jan 16, 2021
-	1 vs. Seattle Seahawks, Jan 05, 2019	Punt Return Yards	73 vs. Seattle Seahawks, Jan 05, 2019
Receiving Yards	7 vs. Seattle Seahawks, Jan 05, 2019		17 vs. Los Angeles Rams, Jan 16, 2021
Longest Receptions	7 vs. Seattle Seahawks, Jan 05, 2019	Longest Punt Return	51 vs. Seattle Seahawks, Jan 05, 2019
All-Purpose Yards	77 vs. Seattle Seahawks, Jan 05, 2019	•	9 vs. Los Angeles Rams, Jan 16, 2021
	17 vs. Los Angeles Rams, Jan 16, 2021		2 more at 9.
		Punt Returns	5 vs. Seattle Seahawks, Jan 05, 2019 2 vs. Los Angeles Rams, Jan 16, 2021

## 100-YARD RECEIVING GAMES (1): REGULAR SEASON NO. 2 YDS. 138 **AVG.** 69.0

			2	2021 GAME	-BY-GAME R	EGULAR-S	EASON S	TATISTICS	(JAGUARS)					
RECEIVING RUSHING														
DATE	ATE OPPONENT P/S NO. YDS. AVG. LG TD NO. YDS. AVG. LG TD W											W/L	SCORE	
00/40								-0ED) /E					- 1	04.05

				RECI	IVING				RUS	HING				
DATE	OPPONENT	P/S	NO.	YDS.	AVG.	LG	TD	NO.	YDS.	AVG.	LG	TD	W/L	SCORE
09/12	at Texans					INJ	URED RES	SERVE					L	21-37
09/19	Broncos					INJ	URED RES	SERVE					L	13-23
09/26	Cardinals					INJ	URED RES	SERVE					L	19-31
09/30	at Bengals	Р	1	8	8.0	8	0	0	0	0.0	0	0	L	21-24
2021 TO	OTALS	1-0	1	8	8.0	8	0	0	0	0.0	0	0	0-4	

**DATE** 11/10/13

TEAM at Colts **TD** 2

LG 81t

# 2020 GAME-BY-GAME REGULAR-SEASON STATISTICS (49ERS/PACKERS)

				REC	EIVING				RU:	SHING				
DATE	OPPONENT	P/S	NO.	YDS.	AVG.	LG	TD	NO.	YDS.	AVG.	LG	TD	W/L	SCORE
09/13	Cardinals					IN.	JURED RE	SERVE					L	20-24
09/20	at Jets					IN.	JURED RE	SERVE					W	31-13
09/27	at Giants					IN.	JURED RE	SERVE					W	36-9
10/04	Eagles					IN.	JURED RE	SERVE					L	20-25
10/11	Dolphins					IN.	JURED RE	SERVE					L	17-43
10/18	Rams					IN.	JURED RE	SERVE					W	24-16
10/25	at Patriots						JURED RE						W	33-6
								to Packers						
11/01	Vikings					N	IOT ON RO	STER					L	22-28
11/05	at 49ers						IOT ON RO						W	34-17
11/15	Jaguars					N	IOT ON RO	STER					W	24-20
11/22	at Colts					N	IOT ON RO	STER					L	31-34+
11/29	Bears					N	IOT ON RO	STER					W	41-25
12/06	Eagles						INACTI	٧E					W	30-16
12/13	at Lions	Р	2	8	4.0	5	0	0	0	0.0	0	0	W	31-24
12/19	Panthers	Р	0	0	0.0	0	0	0	0	0.0	0	0	W	24-16
12/27	Titans	Р	2	5	2.5	6	0	0	0	0.0	0	0	W	40-14
01/03	at Bears	Р	1	7	7.0	7	0	0	0	0.0	0	0	W	35-16
2020 TO	OTALS	4-0	5	20	4.0	7	0	0	0	0.0	0	0	12-5	

<sup>+ -</sup> Overtime

# 2020 GAME-BY-GAME POSTSEASON STATISTICS (PACKERS)

					RUSHING									
DATE	OPPONENT	P/S	NO.	YDS.	AVG.	LG	TD	NO.	YDS.	AVG.	LG	TD	W/L	SCORE
01/16	Rams	Р	0	0	0.0	0	0	0	0	0.0	0	0	W	32-18
01/24	Buccaneers	Р	0	0	0.0	0	0	0	0	0.0	0	0	L	26-31
2020 TO	OTALS	2-0	0	0	0.0	0	0	0	0	0.0	0	0	1-1	



# BEN BARTCH 78



**POSITION: OFFENSIVE LINEMAN** HT: 6-6 WT: 315 DOB: 7-22-1998 COLLEGE: ST. JOHN'S (MINN.) HOMETOWN: DAYTON, ORE.

ACQ: D4-'20 **EXP:** 2nd YEAR

# **KEY TRANSACTIONS**

Originally drafted by Jacksonville in the fourth round (116th overall) of the 2020 draft

# PRO

# 2021 (Jaguars)

9/30 at CIN: Played 35 snaps at right guard after replacing A.J. Cann who exited the game in the second quarter
9/26 vs. ARI: Saw action at left guard after replacing Andrew Norwell who briefly exited the game in the second quarter with an ankle injury... Helped the offense rush for 159 yards on 29 attempts
9/19 vs. DEN: Played 20 snaps at right guard after replacing A.J. Cann... Also saw action on special teams

9/12 at HOU: Saw action on special teams

# 2020 (Jaguars)

- Saw action in 13 games as a rookie on the offensive line, making one start... Part of an offensive line that helped rookie RB James Robinson tally the most scrimmage yards (1,414), and the second-most rushing yards (1,070), by an undrafted rookie in NFL history 10/18 vs. DET: Saw action at right guard after OL A.J. Cann exited the game with a shoulder injury and on special teams
- 12/13 vs. TEN: Made his first career start at left guard

# COLLEGE

Began his collegiate career as a tight end prior to moving to left tackle

Started 14 games at left tackle as a senior and earned First-Team All-Minnesota Intercollegiate Athletic Conference honors and was named a Division III All-American

Became the first player from St. John's (Minn.) drafted since 1974 and the first player to be drafted from the Minnesota Intercollegiate Athletic Conference since 2003

Also competed on St. John's track and field team in shot put and the discus

Named to the 2019 Allstate American Football Coaches Association (AFCA) Good Works Team, an award established to recognize a select group of college football players who have made a commitment to service and enriching the lives of others

# **PERSONAL**

In an effort to gain weight after moving to the offensive line, consumed a protein shake daily of seven scrambled eggs, a tub of cottage

cheese, quick grits, peanut butter, bananas and gatorade while in college
Studied in South Africa during the spring of 2019, where he served as a computer lab tutor for children ages kindergarten-seventh grade at Seyisi Primary School (New Brighton, South Africa)

Volunteered with Catholic Charities' Meals on Wheels in fall of 2018 in nearby St. Joseph, Minn. and served as an after-school tutor for a sixth-grade student at All Saints Academy

Volunteered at Newman, the Roman Catholic parish at the University of Wisconsin-Eau Claire's Ecumenical Religious Center, in 2017 and 2018 when visiting his grandmother during breaks in the academic year Majored in pyschology and has an interest in sports psychology and mental skills training

	BEN BARTCH'S NFL REGULAR SEASON STATISTICS										
DATE	TEAM	GP	GS								
2020	Jaguars	13	1								
2021	Jaguars	4	0								
NFL TO	TALS	17	1								

E	OPPONENT	P/S	W/L	
/12	at Texans	Р	L	Ī
9/19	Broncos	Р	L	
9/26	Cardinals	Р	L	
09/30	at Bengals	Р	L	
2021 TO	TALS	4-0	0-4	İ



DATE	OPPONENT	P/S		W/L	SCORE
09/13	Colts	Р		W	27-20
09/20	at Titans	Р		L	30-33
09/24	Dolphins	Р		L	13-31
10/04	at Bengals	Р		L	25-33
10/11	at Texans	Р		L	14-30
10/18	Lions	Р		L	16-34
10/25	at Chargers	Р		L	29-39
11/08	Texans	Р		L	25-27
11/15	at Packers	Р		L	20-24
11/22	Steelers	Р		L	3-27
11/29	Browns	Р		L	25-27
12/06	at Vikings	Р		L	24-27+
12/13	Titans	S		L	10-31
12/20	at Ravens		RESERVE/COVID-19	L	14-40
12/27	Bears		RESERVE/COVID-19	L	17-41
01/03	at Colts		RESERVE/COVID-19	L	14-28
2020 TO	OTALS	13-1		1-15	

<sup>+ -</sup> Overtime



# C.J. BEATHARD



@ceejaybeat hard

**POSITION: QUARTERBACK** 

HT: 6-2 WT: 215 DOB: 11-16-1993

**COLLEGE: IOWA** 

HOMETOWN: FRANKLIN, TENN.

ACQ: UFA (S.F.)-'21 **EXP:** 5th YEAR

# **KEY TRANSACTIONS**

Originally drafted by San Francisco in the third round (107th overall) in the 2017 Draft

Signed by Jacksonville as an unrestricted free agent on 3/24/21

# PRO

# 2021 (Jaguars)

9/30 at CIN: Did not play 9/26 vs. ARI: Did not play 9/19 vs. DEN: Did not play 9/12 at HOU: Did not play

# 2020 (49ers)

Appeared in six games (two starts) and completed 66 of 104 attempts for 787 yards and six TDs.

# 2019 (49ers)

Did not play

## 2018 (49ers)

- Played in six games (five starts) and completed 102 of 169 attempts for 1,252 yards and eight TDs
   9/30 at LAC: Completed 23 of 37 attempts for 298 yards and tied his career high with two TDs

### 2017 (49ers)

- Played in seven games (five starts) and completed 123 of 224 attempts for 1,430 yards and four TDs. Set the single-season franchise record for attempts (224), completions (123) and passing yards (1,430) by a rookie quarterback
   Added 26 carries for 136 yards and three TDs rushing
- His three rushing TDs set the single-season franchise record for rushing TDs by a rookie quaterback

# COLLEGE

- In four seasons with Iowa, played in 41 games (28 starts) and completed 454 of 782 attempts for 5,562 yards, 40 TDs and 19 INTs
  Finished his collegiate career ranked sixth in school history in career TD passes (40), seventh in completions (454) and attempts (782) and eighth in passing yards (5,562)
  In 2016, was named a captain and earned Academic All-Big Ten and honorable mention All-Big Ten honors
  As a junior, was named the team's Most Valuable Player (offense) and was named a captain
  Also earned Second-Team All-Big Ten honors, the "Extra Heartbeat" Award (offense) and Players' Choice Award (offense)

- Attended Battle Ground Academy (Franklin, Tenn.) and led the state of Tennessee in passing yards, completions and TDs as a junior and
- Earned first-team all-state honors and was runner-up for "Mr. Football Award" in Tennessee as a senior Named first-team all-region and region MVP as a junior and senior Four-year letterman in both football and baseball Born Casey Jarrett Beathard Majored in leisure studies (recreation and sport business) at Iowa

	C.J. BEATHARD'S NFL REGULAR SEASON PASSING STATISTICS													
DATE	TEAM	GP	GS	ATT.	CMP.	PCT.	YDS	AVG.	TD	INT.	LG	SK	LST	RATE
2017	49ers	7	5	224	123	54.9	1,430	6.4	4	6	83t	19	141	69.2
2018	49ers	6	5	169	102	60.4	1,252	7.4	8	7	82t	18	156	81.8
2019	49ers	0	0	0	0	0.0	0	0.0	0	0	0	0	0	0.0
2020	49ers	6	2	104	66	63.5	787	7.6	6	0	49t	9	71	105.7
2021	Jaguars	0	0	0	0	0.0	0	0.0	0	0	0	0	0	0.0
TOTAL:	S	19	12	497	291	58.6	3,469	7.0	18	13	83T	46	368	81.1

				C.J. B	EATHARD'S	NFL POSTS	EASON PA	SSING STA	TISTICS					
DATE	TEAM	GP	GS	ATT.	CMP.	PCT.	YDS	AVG.	TD	INT.	LG	SK	LST	RATE
2019	49ers	0	0	0	0	0.0	0	0.0	0	0	0	0	0	0.0
TOTALS	5	0	0	0	0	0.0	0	0.0	0	0	0	0	0	0.0



C.J. BEATHARD'S NFL REGULAR SEASON RUSHING STATISTICS											
DATE	TEAM	NO.	YDS.	AVG.	LG	TD					
2017	49ers	26	136	5.2	16	3					
2018	49ers	19	69	3.6	13	1					
2019	49ers	0	0	0.0	0	0					
2020	49ers	6	28	4.7	17	0					
2021	Jaguars	0	0	0.0	0	0					
TOTALS		51	233	4.6	17	4					

C.J. BEATHARD'S NFL POSTSEASON RUSHING STATISTICS												
DATE	TEAM	NO.	YDS.	AVG.	LG	TD						
2019	49ers	0	0	0.0	0	0						
TOTALS		0	0	0.0	0	0						

			C.,	J. BEAT	HARD'S	NFL REG	ULAR SE	ASON P	ASSIN	IG/RUS	HING S	TATIS	TICS						
								PASS	ING							RU:	SHING		
DATE	TEAM	GP	GS	ATT.	CMP.	PCT.	YDS	AVG.	TD	INT.	LG	SK	LST	RATE	NO.	YDS.	AVG.	LG	TD
2017	49ers	7	5	224	123	54.9	1,430	6.4	4	6	83t	19	141	69.2	26	136	5.2	16	3
2018	49ers	6	5	169	102	60.4	1,252	7.4	8	7	82t	18	156	81.8	19	69	3.6	13	1
2019	49ers	0	0	0	0	0.0	0	0.0	0	0	0	0	0	0.0	0	0	0.0	0	0
2020	49ers	6	2	104	66	63.5	787	7.6	6	0	49t	9	71	105.7	6	28	4.7	17	0
2021	Jaguars	0	0	0	0	0.0	0	0.0	0	0	0	0	0	0.0	0	0	0.0	0	0
TOTALS	5	19	12	497	291	58.6	3,469	7.0	18	13	83T	46	368	81.1	51	233	4.6	17	4

				C.J. BEA	ATHARD'	S NFL PI	DSTSEA	SON PAS	SSING	/RUSHI	NG S1	ATIST	ICS						
								PASS	ING							RU:	SHING		
DATE	TEAM	GP	GS	ATT.	CMP.	PCT.	YDS	AVG.	TD	INT.	LG	SK	LST	RATE	NO.	YDS.	AVG.	LG	TD
2019	49ers	0	0	0	0	0.0	0	0.0	0	0	0	0	0	0.0	0	0	0.0	0	0
TOTAL	5	0	0	0	0	0.0	0	0.0	0	0	0	0	0	0.0	0	0	0.0	0	0

# SINGLE-GAME HIGHS: QUARTERBACK

Pass Attempts	54 vs. Arizona Cardinals, Oct 07, 2018	Passer Rating	125.4 at Arizona Cardinals, Dec 26, 2020
	51 vs. Arizona Cardinals, Nov 05, 2017		123.4 vs. New York Giants, Nov 12, 2017
Pass Completions	34 vs. Arizona Cardinals, Oct 07, 2018	Rush Attempts	7 at Los Angeles Chargers, Sep 30, 2018
	25 vs. Seattle Seahawks, Jan 03, 2021		6 vs. Seattle Seahawks, Nov 26, 2017
Yards Passing	349 vs. Arizona Cardinals, Oct 07, 2018		1 more at 6.
	298 at Los Angeles Chargers, Sep 30, 2018	Rushing Yards	40 at Philadelphia Eagles, Oct 29, 2017
TD Passes	3 at Arizona Cardinals, Dec 26, 2020	_	30 vs. Dallas Cowboys, Oct 22, 2017
	2 at Green Bay Packers, Oct 15, 2018	Longest Runs	17 at Arizona Cardinals, Dec 26, 2020
	3 more at 2.		16 vs. Dallas Cowboys, Oct 22, 2017
Long Passes	83t vs. New York Giants, Nov 12, 2017	Rushing TDs	1 vs. Arizona Cardinals, Oct 07, 2018
	82t at Los Angeles Chargers, Sep 30, 2018		1 vs. New York Giants, Nov 12, 2017
<b>Completion Percentage</b>	76.0 vs. New York Giants, Nov 12, 2017		2 more at 1.
-	73.7 vs. Philadelphia Fagles, Oct 04, 2020		

# 300-YARD PASSING GAMES (1): REGULAR SEASON

DATE	TEAM	NO.	YDS.	AVG.	LG	TD
10/07/18	CARDINALS	34	349	10.3	45	2

							P	ASSING							RUSHI	١G			
DATE	OPPONENT	P/S	ATT	CMP	YDS	PCT	Y/A	Y/C	TD	INT	LG	SK/YD	RATE	ATT	YDS	LG	TD	W/L	SCORE
09/12	at Texans							DID NO	OT PLA	AY (NO	N-INJ	URY)						L	21-37
09/19	Broncos							DID NO	OT PLA	ON) YA	N-INJ	URY)						L	13-23
09/26	Cardinals							DID NO	OT PLA	ON) YA	N-INJ	URY)						L	19-31
09/30	at Bengals							DID NO	OT PLA	ON) YA	N-INJ	URY)						L	21-24
2021 TO	TALS	0-0	0	0	0	0.0	0.0	0.0	0	0	0	0/0	0.0	0	0	0	0	0-4	



							P	ON INACTIVE LIST ON INACTIVE LIST UID NOT PLAY (NON-INJURY)  7.3 9.9 0 0 20 1/9 93.8 5.2 10.4 1 0 19t 2/20 84.0 0 0 0 0 L 20-25 ON INACTIVE LIST UID NOT PLAY (NON-INJURY)  0.0 0.0 0 0 0/0 39.6 0 0 0 0 L 13-27 DID NOT PLAY (NON-INJURY) L 23-20 DID NOT PLAY (NON-INJURY) L 24-34 DID NOT PLAY (NON-INJURY) L 15-23 3.3 14.0 3 0 27 3/11 125.4 3 18 17 0 W 20-12 7.4 10.9 1 0 45 3/31 98.1 3 10 7 0 L 23-26												
DATE	OPPONENT	P/S	ATT	СМР	YDS	PCT	Y/A	Y/C	TD	INT	LG	SK/YD	RATE	ATT	YDS	LG	TD	W/L	SCORE	
09/13	Cardinals							(	ON INA	ACTIVE	LIST							L	20-24	
09/20	at Jets							(	ON INA	ACTIVE	ELIST							W	31-13	
09/27	at Giants							DID NO	OT PLA	AY (NC	ILNI-NO	URY)						W	36-9	
10/04	Eagles	Р	19	14	138	73.7	7.3	9.9	0	0	20	1/9	93.8	0	0	0	0	L	20-25	
10/11	Dolphins	Р	18	9	94	50.0	5.2	10.4	1	0	19t	2/20	84.0	0	0	0	0	L	17-43	
10/18	Rams							(	ON INA	ACTIVE	LIST							W	24-16	
10/25	at Patriots							(	ON INA	ACTIVE	ELIST							W	33-6	
11/01	at Seahawks							(	ON INA	ACTIVE	LIST							L	27-37	
11/05	Packers							DID NO	OT PLA	AY (NC	ILNI-NO	URY)						L	17-34	
11/15	at Saints	Р	1	0	0	0.0	0.0	0.0	0	0	0	0/0	39.6	0	0	0	0	L	13-27	
11/29	at Rams							DID NO	OT PLA	AY (NC	ILNI-NO	URY)						W	23-20	
12/07	Bills							DID NO	OT PLA	AY (NC	ILNI-NO	URY)						L	24-34	
12/13	Washington							DID NO	OT PLA	AY (NC	ILNI-NO	URY)						L	15-23	
12/20	at Cowboys	Р	7	5	100	71.4	14.3	20.0	1	0	49t	0/0	153.3	0	0	0	0	L	33-41	
12/26	at Cardinals	S	22	13	182	59.1	8.3	14.0	3	0	27	3/11	125.4	3	18	17	0	W	20-12	
01/03	Seahawks	S	37	25	273	67.6	7.4	10.9	1	0	45	3/31	98.1	3	10	7	0	L	23-26	
2020 TO	OTALS	6-2	104	66	787	63.5	7.6	11.9	6	0	49T	9/71	105.7	6	28	17	0	6-10		



# MALCOM BROWN 90



**POSITION: DEFENSIVE TACKLE** HT: 6-2 WT: 330 DOB: 2-2-1994

**COLLEGE: TEXAS** 

**HOMETOWN: BRENHAM, TEXAS** 

ACQ: T (N.O.) -'21 **EXP:** 7th YEAR

# **KEY TRANSACTIONS**

Originally selected by the Patriots in the first round (32nd overall) of the 2015 NFL draft

Agreed to terms with the New Orleans Saints on a three-year contract on 3/14/19 Acquired by Jacksonville in a trade with the Saints on 3/17/21

# PRO

## 2021 (Jaguars)

• 9/30 at CIN: Started at defensive tackle and totaled four tackles (one solo)

9/26 vs. ARI: Started at defensive tackle and recorded two total tackles (one solo) 9/19 vs. DEN: Started at defensive tackle and posted one total tackle and one QB hit

9/12 at HOU: Started at defensive tackle and tied a career-high with seven total tackles in his Jaquars debut

# 2020 (Saints)

Started and played in 13 games, finished the year with 27 total tackles, 1.0 sack and two QB hits

11/15 vs. S.F.: Started and recorded his first sack of the season along with one solo tackle
10/25 vs. CAR: Started and made one solo tackle in a run-stopping effort where New Orleans allowed only 37 yards rushing on 14 carries (2.6 avg.)

# 2019 (Saints)

- Started all 16 games, recorded 34 tackles (18 solo), 2.0 sacks, one pass defensed and one fumble recovery 11/24 vs. CAR: Recorded season-high five tackles (two solo) in the fourth quarter of come-from-behind win
- 12/29 at CAR: Had two tackles (one solo) and one fumble recovery

### 2018 (Patriots)

Appeared in 15 games with 14 starts posting 39 tackles (19 solo) and one fumble recovery

12/23 vs. BUF: Made two tackles while also adding a key fumble recovery late in the third quarter that ended a scoring opportunity

## 2017 (Patriots)

Started 12-of-13 regular-season games he played in and compiled 49 tackles and 2.5 sacks

Started all three postseason contests and posted 12 tackles

12/3 at BUF: Started at defensive tackle and finished second on the team with a season-high tying seven tackles, while adding a half sack

in the victory
2/4/18 vs. PHI: Started at defensive tackle and finished with six tackles in Super Bowl LII

# 2016 (Patriots)

Played in all 16 regular-season games with 13 starts and tallied 50 tackles, 3.0 sacks, one forced fumble and one safety

Started all three postseason contests and posted 11 tackles and 1.0 sack
11/13 vs. SEA: Recorded five total tackles and one forced fumble
1/14/17 vs. HOU: Sacked Brock Osweiller for a 9-yard loss in Divisional Round win

# 2015 (Patriots)

- Played in all 16 regular season games with 12 starts and led Patriots rookies with 48 tackles, 3.0 sacks and two fumble recoveries
- 9/10 vs. PIT: Made NFL debut in the win starting at defensive tackle and posting his first career sack
- 11/15 at NYG: Started at defensive tackle and posted a season-high seven tackles in the win

At Texas, started 26-of-39 games over his three-year career and finished with 165 tackles, 8.5 sacks, 29 tackles for loss, two forced fumbles, two fumble recoveries and six passes defensed
 A consensus First-Team Big-12 and All America selection as junior in 2014, became first defensive tackle to lead Longhorns in sacks (5.5)

and tackles for loss (13) since 1984

# PERSONAL

Was a high school All-American at Brenham High School and was rated as the second-best defensive tackle in the nation by ESPNU Three-year starter who tallied 125 tackles, 66 tackles for loss, 91 quarterback hits, 24.0 sacks, nine forced fumbles and four fumble recoveries, helping Brenham post a 34-5 record over his final three seasons

Also lettered in basketball and track and field



				MAL	.COM	BROW	n's i	NFL RE	GULAI	R SEA	SON DI	EFEN	SIVE	Mi	ISTI	CS											
							TAC	KLES				ΙN	ITERC	EPT	ONS	3		0. F	UME	}			ST			MIS	SC
DATE	TEAM	GP	GS	TK	S	Α	TFL	YDS	SK	YDS	QBH	NO	YDS	LG	TD	PD	Ħ	FR	TD	YDS	TK	S	Α	FF	FR	S	Α
2015	Patriots	16	12	48	31	17	6	25	3.0	17.0	5	0	0	0	0	0	0	2	0	0	0	0	0	0	0	0	0
2016	Patriots	16	13	50	24	26	4	28	3.0	28.0	5	0	0	0	0	0	1	0	0	0	0	0	0	0	0	0	0
2017	Patriots	13	12	49	29	20	4	24	2.5	18.5	5	0	0	0	0	0	0	0	0	0	0	0	0	0	0	0	0
2018	Patriots	15	14	39	19	20	0	0	0.0	0.0	1	0	0	0	0	0	0	1	0	0	0	0	0	0	0	0	0
2019	Saints	16	16	34	18	16	6	24	2.0	11.0	5	0	0	0	0	1	0	1	0	0	0	0	0	0	0	0	0
2020	Saints	13	13	27	9	18	3	11	1.0	10.0	2	0	0	0	0	0	0	0	0	0	0	0	0	0	0	0	0
2021	Jaguars	4	4	14	6	8	0	0	0.0	0.0	1	0	0	0	0	0	0	0	0	0	0	0	0	0	0	0	0
NFL TO	TALS	93	84	261	136	125	23	112	11.5	84.5	24	0	0	0	0	1	1	4	0	0	0	0	0	0	0	0	0

					MALC	OM	BROW	n's n	FL PC	ISTSE/	ASON I	DEFEN	ISIVE	STAT	isti	CS											
							TA	CKLES	;			11	NTERC	EPT	IONS	;		0. F	UMB	}			ST			MI	SC.
DATE	TEAM	GP	GS	TK	S	Α	TFL	YDS	SK	YDS	QBH	NO	YDS	LG	TD	PD	FF	FR	TD	YDS	TK	S	Α	FF	FR	S	Α
2015	Patriots	2	2	6	2	4	0	0	0.0	0.0	0	0	0	0	0	0	0	0	0	0	0	0	0	0	0	0	0
2016	Patriots	3	3	11	5	6	2	10	1.0	9.0	1	0	0	0	0	0	0	0	0	0	0	0	0	0	0	0	0
2017	Patriots	3	3	12	6	6	0	0	0.0	0.0	0	0	0	0	0	0	0	0	0	0	0	0	0	0	0	0	0
2018	Patriots	3	2	4	1	3	0	0	0.0	0.0	0	0	0	0	0	0	0	0	0	0	0	0	0	0	0	0	0
2019	Saints	1	1	2	0	2	0	0	0.5	3.0	1	0	0	0	0	0	0	0	0	0	0	0	0	0	0	0	0
2020	Saints	2	2	3	2	1	0	0	0.0	0.0	0	0	0	0	0	0	0	0	0	0	0	0	0	0	0	0	0
NFL TO	TALS	14	13	38	16	22	2	10	1.5	12.0	2	0	0	0	0	0	0	0	0	0	0	0	0	0	0	0	0

# SINGLE-GAME HIGHS: DEFENSIVE

**Total Tackles Fumble Recoveries** 1 at Carolina Panthers, Dec 29, 2019 7 at Houston Texans, Sep 12, 2021

7 at Pittsburgh Steelers, Dec 17, 2017 1 vs. Buffalo Bills, Dec 23, 2018

...3 more at 7. ...2 more at 1.

2.0 at Cleveland Browns, Oct 09, 2016 2 vs. Carolina Panthers, Nov 24, 2019 Sacks **Tackles For Loss** 

1.0 at Tampa Bay Buccaneers, Nov 08, 2020 2 vs. Dallas Cowboys, Sep 29, 2019

1 vs. Baltimore Ravens, Dec 12, 2016

...8 more at 1.0. ...3 more at 2. **Safeties** 

Passes Defensed 1 at Tennessee Titans, Dec 22, 2019 Forced Fumbles 1 vs. Seattle Seahawks, Nov 13, 2016

# SINGLE-GAME HIGHS - POSTSEASON: DEFENSIVE

Total Tackles **Tackles For Loss** 6 vs. Philadelphia Eagles, Feb 04, 2018 1 vs. Pittsburgh Steelers, Jan 22, 2017

6 vs. Houston Texans, Jan 14, 2017 1 vs. Houston Texans, Jan 14, 2017 Sacks 1.0 vs. Houston Texans, Jan 14, 2017

0.5 vs. Minnesota Vikings, Jan 05, 2020

# 2021 GAME-BY-GAME REGULAR-SEASON STATISTICS (JAGUARS)

						T	ACKL	ES			11	ITERC	EPT	IONS			0. F	UMB	3			ST			MIS	SC		
DATE	OPPONENT	P/S	TK	S	Α	SK	YDS	TFL	YDS	QBH	NO	YDS	LG	TD	PD	FF	FR	TD	YDS	TK	S	Α	FF	FR	S	Α	W/L	SCORE
09/12	at Texans	S	7	4	3	0.0	0.0	0	0	0	0	0	0	0	0	0	0	0	0	0	0	0	0	0	0	0	L	21-37
09/19	Broncos	S	1	0	1	0.0	0.0	0	0	1	0	0	0	0	0	0	0	0	0	0	0	0	0	0	0	0	L	13-23
09/26	Cardinals	S	2	1	1	0.0	0.0	0	0	0	0	0	0	0	0	0	0	0	0	0	0	0	0	0	0	0	L	19-31
09/30	at Bengals	S	4	1	3	0.0	0.0	0	0	0	0	0	0	0	0	0	0	0	0	0	0	0	0	0	0	0	L	21-24
2021 TO	PIATO	4-4	14	6	8	nη	በበ	n	n	1	n	n	n	n	n	n	n	n	n	n	n	n	n	n	n	n	N-4	

						T/	ACKLE	S			IN	TERC	EPT	IONS			0. F	JMB			S	T			MIS	C		
DATE	OPPONENT	P/S	TK	S	Α	SK	YDS	TFL	YDS	QBH	NO	YDS	LG	TD	PD	FF	FR	TD	YDS	TK	S	A F	FI	FR	S	Α	W/L	SCORE
09/13	Buccaneers	S	0	0	0	0.0	0.0	0	0	0	0	0	0	0	0	0	0	0	0	0	0	0	0	0	0	0	W	34-23
09/21	at Raiders	S	3	2	1	0.0	0.0	0	0	0	0	0	0	0	0	0	0	0	0	0	0	0	0	0	0	0	L	24-34
09/27	Packers	S	2	0	2	0.0	0.0	0	0	0	0	0	0	0	0	0	0	0	0	0	0	0	0	0	0	0	L	30-37
10/04	at Lions	S	1	0	1	0.0	0.0	0	0	0	0	0	0	0	0	0	0	0	0	0	0	0	0	0	0	0	W	35-29
10/12	Chargers	S	4	1	3	0.0	0.0	0	0	0	0	0	0	0	0	0	0	0	0	0	0	0	0	0	0	0	W	30-27+
10/25	Panthers	S	1	1	0	0.0	0.0	0	0	0	0	0	0	0	0	0	0	0	0	0	0	0	0	0	0	0	W	27-24
11/01	at Bears	S	4	0	4	0.0	0.0	0	0	0	0	0	0	0	0	0	0	0	0	0	0	0	0	0	0	0	W	26-23+
11/08	at Buccaneers	S	1	1	0	1.0	10.0	1	10	1	0	0	0	0	0	0	0	0	0	0	0	0	0	0	0	0	W	38-3
11/15	49ers	S	3	1	2	0.0	0.0	1	0	0	0	0	0	0	0	0	0	0	0	0	0	0	0	0	0	0	W	27-13
11/22	Falcons	S	1	0	1	0.0	0.0	0	0	1	0	0	0	0	0	0	0	0	0	0	0	0	0	0	0	0	W	24-9
11/29	at Broncos	S	3	2	1	0.0	0.0	0	0	0	0	0	0	0	0	0	0	0	0	0	0	0	0	0	0	0	W	31-3
12/06	at Falcons	S	1	0	1	0.0	0.0	0	0	0	0	0	0	0	0	0	0	0	0	0	0	0	0	0	0	0	W	21-16
12/13	at Eagles											NI NC	ACT	IVE L	IST												L	21-24
12/20	Chiefs										(	NI NC	ACT	IVE L	.IST												L	29-32
12/25	Vikings											IN	IACT	ΠΛΕ													W	52-33
01/03	at Panthers	S	3	1	2	0.0	0.0	1	1	0	0	0	0	0	0	0	0	0	0	0	0	0	0	0	0	0	W	33-7
2020 TO	TALS	13-13	27	9	18	1.0	10.0	3	11	2	0	0	0	0	0	0	0	0	0	0	0	0	0	0	0	0	12-4	





# 2020 GAME-BY-GAME POSTSEASON STATISTICS (SAINTS)

						T	ACKL	ES			II.	ITERC	EPT	IONS	;		0. F	UMB	3			ST			MIS	C		
DATE	OPPONENT	P/S	TK	S	Α	SK	YDS	TFL	YDS	QBH	NO	YDS	LG	TD	PD	FF	FR	TD	YDS	TK	S	Α	FF	FR	S	Α	W/L	SCORE
01/10	Bears	S	3	2	1	0.0	0.0	0	0	0	0	0	0	0	0	0	0	0	0	0	0	0	0	0	0	0	W	21-9
01/17	Buccaneers	S	0	0	0	0.0	0.0	0	0	0	0	0	0	0	0	0	0	0	0	0	0	0	0	0	0	0	L	20-30
2020 TO	TALS	2-2	3	2	1	0.0	0.0	0	0	0	0	0	0	0	0	0	0	0	0	0	0	0	0	0	0	0	1-1	

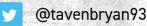


# TAVEN BRYAN | 93

**POSITION: DEFENSIVE LINEMAN** 

HOMETOWN: CASPER, WYO.

HT: 6-5 WT: 295 DOB: 3-11-1996







@tavenb

# **KEY TRANSACTIONS**

Originally drafted by Jacksonville in the first round (29th overall) of the 2018 draft

**COLLEGE: FLORIDA** 

ACQ: D1-'18 **EXP:** 4th YEAR

# PRO

# 2021 (Jaguars)

- 9/30 at CIN: Played 16 snaps on defense
- 9/26 vs. ARI: Recorded two solo tackles including one tackle for loss 9/19 vs. DEN: Recorded two total tackles
- 9/12 at HOU: Recorded two total tackles and one QB hit at defensive tackle

## 2020 (Jaguars)

- Saw action in all 16 games on the season, starting nine, and totaled 18 tackles (10 solo), three tackles for loss and a half sack 10/11 at HOU: Started at defensive tackle and posted three tackles, including one tackle for loss 10/25 at LAC: Started at defensive tackle and collected two tackles, including a half-sack

# 2019 (Jaguars)

- Saw action in all 16 games on the season, starting eight and tallied 33 tackles (18 solo), five tackles for loss, 2.0 sacks, one forced fumble and one pass defensed
- 9/19 vs. TEN: Saw action at defensive tackle, amassing three tackles (two solo) and 1.0 sack, the second of his career
- 10/20 at CIN: Saw action at defensive tackle, posting three tackles (two solo)... His pressure on QB Andy Dalton led to DE Yannick
- Ngakoue's pick six 12/29 vs. IND: Started at defensive tackle tallying four tackles (three solo), 1.0 sack, one pass defensed and one forced fumble

### 2018 (Jaguars)

- Saw action in all 16 games during his rookie campaign, making one start... Amassed 20 tackles (13 solo), three tackles for loss and 1.0 sack
  12/6 at TEN: Made his first career start at defensive tackle and recorded three tackles
- 12/30 at HOU: Recorded 1.0 sack, the first of his career

### COLLEGE

- Appeared in 36 games with 14 starts
   Named Associated Press All-SEC Second Team after his junior year
- Career totals include 67 tackle (31 solo), 10.5 tackles for loss, 5.5 sacks, two forced fumbles and three fumble recoveries

# **PERSONAL**

- Father, Brandy, spent four years as a Navy SEAL
  Has one sister, Chelcey
  Walk-up song in Arlington, Texas after being selected was "Hail To The King" by Avenged Sevenfold
  Youth football team in Wyoming was nicknamed the 'Jaguars'
  Nickname: Wyoming Wildman
  Attended Network (Wyo.) High School and belood load the team to a 41.4 record in his final th

- Attended Notrona County (Wyo.) High School and helped lead the team to a 41-6 record in his final three seasons, including back-to-back state titles in 2012 and 2013
- Unanimously selected as the 2013 Conference Defensive Player of the Year

				T/	WEN	BRY	YAN'S	NFL R	EGUI	AR SE	ASON	DEFE	NSIVE	STA	TIST	TICS											
							ΤA	CKLES	;			ΙN	ITERC	EPT	ONS	5		0. F	UME	}			ST			MI	SC
DATE	TEAM	GP	GS	TK	S	Α	TFL	YDS	SK	YDS	QBH	NO	YDS	LG	TD	PD	FF	FR	TD	YDS	ΤK	S	Α	FF	FR	S	Α
2018	Jaguars	16	1	20	13	7	3	9	1.0	4.0	2	0	0	0	0	0	0	0	0	0	0	0	0	0	0	0	0
2019	Jaguars	16	8	33	18	15	5	22	2.0	16.0	9	0	0	0	0	1	1	0	0	0	0	0	0	0	0	0	0
2020	Jaguars	16	8	18	10	8	3	4	0.5	1.0	5	0	0	0	0	0	0	0	0	0	0	0	0	0	0	0	0
2021	Jaguars	4	0	6	4	2	1	1	0.0	0.0	1	0	0	0	0	0	0	0	0	0	0	0	0	0	0	0	0
NFL TO	TALS	52	17	77	45	32	12	36	3.5	21.0	17	0	0	0	0	1	1	0	0	0	0	0	0	0	0	0	0



# SINGLE-GAME HIGHS: DEFENSIVE

**Total Tackles** 

4 vs. Indianapolis Colts, Dec 29, 2019 4 at Atlanta Falcons, Dec 22, 2019

...1 more at 4.

1.0 vs. Indianapolis Colts, Dec 29, 2019 1.0 vs. Tennessee Titans, Sep 19, 2019 Sacks

...1 more at 1.0.

**Passes Defensed** 1 vs. Indianapolis Colts, Dec 29, 2019 Forced Fumbles **Tackles For Loss**  1 vs. Indianapolis Colts, Dec 29, 2019 2 at Indianapolis Colts, Nov 17, 2019 1 at Los Angeles Chargers, Oct 25, 2020

...8 more at 1.

# 2021 GAME-BY-GAME REGULAR-SEASON STATISTICS (JAGUARS)

						T	ACKL	ES			II.	ITERC	EPTI	ONS	;		0. F	UMB	3			ST			MIS	C		
DATE	OPPONENT	P/S	TK	S	Α	SK	YDS	TFL	YDS	QBH	NO	YDS	LG	TD	PD	FF	FR	TD	YDS	TK	S	Α	FF	FR	S	Α	W/L	SCORE
09/12	at Texans	Р	2	2	0	0.0	0.0	0	0	1	0	0	0	0	0	0	0	0	0	0	0	0	0	0	0	0	L	21-37
09/19	Broncos	Р	2	0	2	0.0	0.0	0	0	0	0	0	0	0	0	0	0	0	0	0	0	0	0	0	0	0	L	13-23
09/26	Cardinals	Р	2	2	0	0.0	0.0	1	1	0	0	0	0	0	0	0	0	0	0	0	0	0	0	0	0	0	L	19-31
09/30	at Bengals	Р	0	0	0	0.0	0.0	0	0	0	0	0	0	0	0	0	0	0	0	0	0	0	0	0	0	0	L	21-24
2021 TO	)TΔI S	4-0	6	4	2	0.0	0.0	1	1	1	n	n	n	n	Λ	n	n	n	n	n	n	n	n	n	n	n	0-4	

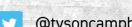
# 2020 GAME-BY-GAME REGULAR-SEASON STATISTICS (JAGUARS)

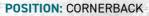
						ΤA	CKLE	S			IN	TERC	EPT	ONS			0. F	UMB	3			ST			MIS	C		
DATE	OPPONENT	P/S	TK	S	Α	SK	YDS	TFL	YDS	QBH	NO	YDS	LG	TD	PD	FF	FR	TD	YDS	TK	S	Α	FF	FR	S	Α	W/L	SCORE
09/13	Colts	S	0	0	0	0.0	0.0	0	0	1	0	0	0	0	0	0	0	0	0	0	0	0	0	0	0	0	W	27-20
09/20	at Titans	S	1	1	0	0.0	0.0	0	0	1	0	0	0	0	0	0	0	0	0	0	0	0	0	0	0	0	L	30-33
09/24	Dolphins	S	0	0	0	0.0	0.0	0	0	1	0	0	0	0	0	0	0	0	0	0	0	0	0	0	0	0	L	13-31
10/04	at Bengals	S	2	1	1	0.0	0.0	0	0	1	0	0	0	0	0	0	0	0	0	0	0	0	0	0	0	0	L	25-33
10/11	at Texans	S	3	2	1	0.0	0.0	1	1	0	0	0	0	0	0	0	0	0	0	0	0	0	0	0	0	0	L	14-30
10/18	Lions	S	1	1	0	0.0	0.0	1	0	0	0	0	0	0	0	0	0	0	0	0	0	0	0	0	0	0	L	16-34
10/25	at Chargers	S	2	1	1	0.5	1.0	1	3	1	0	0	0	0	0	0	0	0	0	0	0	0	0	0	0	0	L	29-39
11/08	Texans	Р	2	1	1	0.0	0.0	0	0	0	0	0	0	0	0	0	0	0	0	0	0	0	0	0	0	0	L	25-27
11/15	at Packers	S	1	0	1	0.0	0.0	0	0	0	0	0	0	0	0	0	0	0	0	0	0	0	0	0	0	0	L	20-24
11/22	Steelers	Р	1	1	0	0.0	0.0	0	0	0	0	0	0	0	0	0	0	0	0	0	0	0	0	0	0	0	L	3-27
11/29	Browns	Р	2	1	1	0.0	0.0	0	0	0	0	0	0	0	0	0	0	0	0	0	0	0	0	0	0	0	L	25-27
12/06	at Vikings	Р	0	0	0	0.0	0.0	0	0	0	0	0	0	0	0	0	0	0	0	0	0	0	0	0	0	0	L	24-27+
12/13	Titans	Р	1	0	1	0.0	0.0	0	0	0	0	0	0	0	0	0	0	0	0	0	0	0	0	0	0	0	L	10-31
12/20	at Ravens	Р	1	0	1	0.0	0.0	0	0	0	0	0	0	0	0	0	0	0	0	0	0	0	0	0	0	0	L	14-40
12/27	Bears	Р	1	1	0	0.0	0.0	0	0	0	0	0	0	0	0	0	0	0	0	0	0	0	0	0	0	0	L	17-41
01/03	at Colts	Р	0	0	0	0.0	0.0	0	0	0	0	0	0	0	0	0	0	0	0	0	0	0	0	0	0	0	L	14-28
2020 TO	TALS	16-8	18	10	8	0.5	1.0	3	4	5	0	0	0	0	0	0	0	0	0	0	0	0	0	0	0	0	1-15	

+ - Overtime



# TYSON CAMPBELL 32



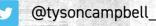


HT: 6-1 WT: 195 DOB: 3-17-2000

**COLLEGE: GEORGIA** 

**HOMETOWN: MIRAMAR. FLA.** 

ACQ: D2-'21 EXP: R





@tysoncampbell

# **KEY TRANSACTIONS:**

Originally drafted by Jacksonville in the second round (33rd overall) in the 2021 draft

# 2021 (Jaguars)

- 9/30 at CIN: Started at cornerback and tied for a team-high with eight total tackles (four solo) and also added one tackle for loss 9/26 vs. ARI: Started at cornerback and finished third on the team with eight total tackles (six solo) and added one pass defensed.... His six solo tackles tied for the team lead 9/19 vs. DEN: Started at nickel and also saw action at outside corner in home debut... Recorded three total tackles (two solo) and one
- pass defensed 9/12 at HOU: Saw action at nickel corner in his NFL debut... Recorded two tackles (two solo)

## COLLEGE

### 2020

- Started at cornerback in all 10 games
- Finished his final year at Georgia with 29 total tackles, 2.5 tackles for loss and a team-high five passes defensed
- 11/28 at South Carolina: Recorded an interception and returned it 40 yards in 45-16 victory

### 2019

- Played in nine of 14 games, including three starts Recorded 15 total tackles and four passes defensed
- 11/30 at Georgia Tech: Recovered a fumbled punt in the endzone for a touchdown in 52-7 win

### 2018

- Started at cornerback in 11 of 14 games
- Had 45 total tackles with one pass defensed
  9/22 at Missouri: Forced, recovered and returned a first-quarter fumble for a 64-yard touchdown

- 2A state champion in the 100 meters and 200 meters Led American Heritage High School to a 50-5 record, including undefeated seasons as state champions in his junior and senior campaigns Favorite artist is Rod Wave

				TYS	SONI	CAM	IPBEL	L'S NF	L RE	GULAR	SEAS	ON D	EFENS	VE S	STAT	STIC	S										
							T/	CKLE	S				NTERC	EPT	IONS	;		0. F	UME	3			ST			MIS	SC
DATE	TEAM	GP	GS	ΤK	S	Α	TFL	YDS	SK	YDS	QBH	О	YDS	Ŋ	TD	PD	Ħ	FR	D	YDS	TK	S	Α	FF	FR	S	Α
2021	Jaguars	4	3	21	14	7	1	2	0.0	0.0	0	0	0	0	0	2	0	0	0	0	0	0	0	0	0	0	0
NFL TO	TALS	4	3	21	14	7	1	2	0.0	0.0	0	0	0	0	0	2	0	0	0	0	0	0	0	0	0	0	0

# SINGLE-GAME HIGHS: DEFENSIVE

**Total Tackles** 8 at Cincinnati Bengals, Sep 30, 2021 **Passes Defensed** 1 vs. Arizona Cardinals, Sep 26, 2021 8 vs. Arizona Cardinals, Sep 26, 2021 1 vs. Denver Broncos, Sep 19, 2021

						TA	CKLE	S			IN	TERC	EPT	ONS			0. F	JMB	}			ĬΤ			MIS	C		
DATE	OPPONENT	P/S	TK	S	Α	SK	YDS	TFL	YDS	QBH	NO	YDS	LG	TD	PD	FF	FR	TD	YDS	TK	S	Α	FF	FR	S	Α	W/L	SCORE
09/12	at Texans	Р	2	2	0	0.0	0.0	0	0	0	0	0	0	0	0	0	0	0	0	0	0	0	0	0	0	0	L	21-37
09/19	Broncos	S	3	2	1	0.0	0.0	0	0	0	0	0	0	0	1	0	0	0	0	0	0	0	0	0	0	0	L	13-23
09/26	Cardinals	S	8	6	2	0.0	0.0	0	0	0	0	0	0	0	1	0	0	0	0	0	0	0	0	0	0	0	L	19-31
09/30	at Bengals	S	8	4	4	0.0	0.0	1	2	0	0	0	0	0	0	0	0	0	0	0	0	0	0	0	0	0	L	21-24
2021 TC	TALS	4-3	21	14	7	0.0	0.0	1	2	0	0	0	0	0	2	0	0	0	0	0	0	0	0	0	0	0	0-4	





# K'LAVON CHAISSON | 45



**POSITION: DEFENSIVE END/OUTSIDE LINEBACKER** 

HT: 6-3 WT: 245 DOB: 7-25-1999

COLLEGE: LSU

**HOMETOWN: HOUSTON, TEXAS** 

ACQ: D1-'20 **EXP:** 2nd YEAR



@S4CKGURU



@s4ckguru

# **KEY TRANSACTIONS**

Originally drafted by Jacksonville in the first round (20th overall) in the 2020 draft... Pronounced KAY-luh-vahn Chase-on

# 2021 (Jaguars)

9/30 at CIN: Saw action on defense and had one tackle and one QB hit

9/26 vs. ARI: Started at outside linebacker and finished the game with three total tackles (two solo) 9/19 vs. DEN: Saw action at outside linebacker and recorded three total tackles (one solo)

9/12 at HOU: Started at outside linebacker and recorded two total tackles

## 2020 (Jaguars)

Saw action in all 16 games as a rookie, starting three... Amassed 19 tackles (12 solo), three tackles for loss, 1.0 sack and one pass

9/13 vs. IND: Saw extensive action (46 snaps) at defensive end in his NFL debut and posted two tackles (one solo)

9/20 at TEN: Saw action at defensive end and posted two tackles, including his first career sack

10/11 at HOU: Made his first career start at defensive end and tallied one tackle and one pass defensed

## COLLEGE

Played in 26 games with 17 starts in his three years with the Tigers
 Capped career with 92 tackles, 19.0 tackles for loss and 9.5 sacks
 Three-time member of the SEC Academic Honor Roll

Inspired by his late father, Kelvin, who was a linebacker at Baylor from 1999-2001

"I'm not going to sit here and lie to you and say I've always dreamed of playing at the next level or I've always dreamed about playing in the NFL because that's not true. The inspiration to play the sport was something that ran deeper. With my size and the tradition in my family involving the sport, it was sort of an obligation or you were looked at differently. Created an Instagram account for his dog, Prince Nino: @lifeofnino Also passionate about financial literacy, the environment and social justice

				K'LA	VON	CHA	ISSO	N'S NF	L REC	GULAR	SEAS	DN D	EFENS	IVE	Alè	ISTIC	S										
							TA	CKLES	;				NTERC	EPT	IONS	3		0. F	UME	}			ST			MIS	SC
DATE	TEAM	GP	GS	ΤK	S	Α	TFL	YDS	SK	YDS	QBH	NO	YDS	LG	TD	PD	FF	FR	TD	YDS	TK	S	Α	FF	FR	S	Α
2020	Jaguars	16	3	19	12	7	3	13	1.0	8.0	9	0	0	0	0	1	0	0	0	0	0	0	0	0	0	0	0
2021	Jaguars	4	2	9	5	4	0	0	0.0	0.0	1	0	0	0	0	0	0	0	0	0	0	0	0	0	0	0	0
NFL TO	TALS	20	5	28	17	11	3	13	1.0	8.0	10	0	0	0	0	1	0	0	0	0	0	0	0	0	0	0	0

# SINGLE-GAME HIGHS: DEFENSIVE

**Total Tackles Passes Defensed** 3 vs. Arizona Cardinals, Sep 26, 2021 1 at Houston Texans, Oct 11, 2020

3 vs. Denver Broncos, Sep 19, 2021 Tackles For Loss 1 at Baltimore Ravens, Dec 20, 2020

...1 more at 3. 1 vs. Pittsburgh Steelers, Nov 22, 2020

...1 more at 1. Sacks 1.0 at Tennessee Titans, Sep 20, 2020

						T	ACKL	ES			II.	ITERC	EPT	ONS	3		0. F	UME	3			ST			MI:	SC		
DATE	OPPONENT	P/S	TK	S	Α	SK	YDS	TFL	YDS	QBH	NO	YDS	LG	TD	PD	FF	FR	TD	YDS	TK	S	Α	FF	FR	S	A	W/L	SCORE
09/12	at Texans	S	2	1	1	0.0	0.0	0	0	0	0	0	0	0	0	0	0	0	0	0	0	0	0	0	0	0	L	21-37
09/19	Broncos	Р	3	1	2	0.0	0.0	0	0	0	0	0	0	0	0	0	0	0	0	0	0	0	0	0	0	0	L	13-23
09/26	Cardinals	S	3	2	1	0.0	0.0	0	0	0	0	0	0	0	0	0	0	0	0	0	0	0	0	0	0	0	L	19-31
09/30	at Bengals	Р	1	1	0	0.0	0.0	0	0	1	0	0	0	0	0	0	0	0	0	0	0	0	0	0	0	0	L	21-24
2021 TO	TALS	4-2	9	5	4	0.0	0.0	0	0	1	0	0	0	0	0	0	0	0	0	0	0	0	0	0	0	0	0-4	



						TA	CKLE	S			IN	TERC	EPT	ONS			0. Fl	UMB				ST			MIS	С		
DATE	OPPONENT	P/S	TK	S	A	SK	YDS	TFL	YDS	QBH	NO	YDS	LG	TD	PD	FF	FR	TD	YDS	TK	S	Α	FF	FR	S	Α	W/L	SCORE
09/13	Colts	Р	2	1	1	0.0	0.0	0	0	0	0	0	0	0	0	0	0	0	0	0	0	0	0	0	0	0	W	27-20
09/20	at Titans	Р	2	1	1	1.0	8.0	1	8	1	0	0	0	0	0	0	0	0	0	0	0	0	0	0	0	0	L	30-33
09/24	Dolphins	Р	2	2	0	0.0	0.0	0	0	1	0	0	0	0	0	0	0	0	0	0	0	0	0	0	0	0	L	13-31
10/04	at Bengals	Р	1	0	1	0.0	0.0	0	0	0	0	0	0	0	0	0	0	0	0	0	0	0	0	0	0	0	L	25-33
10/11	at Texans	S	1	0	1	0.0	0.0	0	0	0	0	0	0	0	1	0	0	0	0	0	0	0	0	0	0	0	L	14-30
10/18	Lions	S	0	0	0	0.0	0.0	0	0	0	0	0	0	0	0	0	0	0	0	0	0	0	0	0	0	0	L	16-34
10/25	at Chargers	Р	1	1	0	0.0	0.0	0	0	0	0	0	0	0	0	0	0	0	0	0	0	0	0	0	0	0	L	29-39
11/08	Texans	Р	0	0	0	0.0	0.0	0	0	0	0	0	0	0	0	0	0	0	0	0	0	0	0	0	0	0	L	25-27
11/15	at Packers	Р	0	0	0	0.0	0.0	0	0	0	0	0	0	0	0	0	0	0	0	0	0	0	0	0	0	0	L	20-24
11/22	Steelers	Р	2	2	0	0.0	0.0	1	2	0	0	0	0	0	0	0	0	0	0	0	0	0	0	0	0	0	L	3-27
11/29	Browns	Р	0	0	0	0.0	0.0	0	0	0	0	0	0	0	0	0	0	0	0	0	0	0	0	0	0	0	L	25-27
12/06	at Vikings	Р	2	1	1	0.0	0.0	0	0	2	0	0	0	0	0	0	0	0	0	0	0	0	0	0	0	0	L	24-27+
12/13	Titans	Р	0	0	0	0.0	0.0	0	0	3	0	0	0	0	0	0	0	0	0	0	0	0	0	0	0	0	L	10-31
12/20	at Ravens	Р	1	1	0	0.0	0.0	1	3	0	0	0	0	0	0	0	0	0	0	0	0	0	0	0	0	0	L	14-40
12/27	Bears	Р	2	1	1	0.0	0.0	0	0	1	0	0	0	0	0	0	0	0	0	0	0	0	0	0	0	0	L	17-41
01/03	at Colts	S	3	2	1	0.0	0.0	0	0	1	0	0	0	0	0	0	0	0	0	0	0	0	0	0	0	0	L	14-28
2020 TO	TALS	16-3	19	12	7	1.0	8.0	3	13	9	0	0	0	0	1	0	0	0	0	0	0	0	0	0	0	0	1-15	

<sup>+ -</sup> Overtime



# ANDRE CISCO | 38



@ochocisco

**POSITION: SAFETY** 

HT: 6-0 WT: 210 DOB: 3-23-2000

**COLLEGE: SYRACUSE** 

HOMETOWN: QUEENS, N.Y.

ACQ: D3-'21 EXP: R

# **KEY TRANSACTIONS:**

Originally drafted by Jacksonville in the third round (65th overall) in the 2021 draft

# PRO

# 2021 (Jaguars)

- 9/30 at CIN: Played in 15 special teams snaps
- 9/26 vs. ARI: Saw action on special teams
  9/19 vs. DEN: Saw action on defense and special teams in home debut... Recorded one solo tackle
- 9/12 at HOU: Saw action on defense and special teams in his NFL debut... Recorded one solo tackle

- Played in 24 games at Syracuse
   Finished his career with 136 total tackles (94 solo), 13 interceptions and 29 passes defensed
- Three-year starter for the Orange and two-time All-ACC selection
- His 12 INTs from 2018-19 were the most by any player in college football during that span

### 2020

- Named to the Jim Thorpe Award, Bronco Nagurski Trophy, Bednarik Award and Lott IMPACT Trophy Watch Lists prior to the season
- Played in two games before suffering a season-ending injury

### 2019

- Voted All-ACC Second Team and ACC Honor Roll selection
- Led the ACC and tied for seventh nationally with five interceptions
- 9/7 at Maryland: Recorded nine tackles (tied career-high) and one interception

# 2018

- Only true freshman to be voted a Walter Camp All-American out of the 50 players selected for the two teams Finished the year with 60 total tackles (46 solo), one tackle for loss, seven interceptions, 18 passes defensed and one forced fumble in 13 games played
- 11/24 at Boston College: Intercepted a pass for the third consecutive game, tallied three pass-breakups and added six tackles to earn ACC Defensive Back of the Week honors

# PERSONAL

- Economics major
- Has two sisters
- As a senior at IMG Academy, had 15 tackles, one interception, four passes defensed and recovered three fumbles as IMG finished ranked No. 2 in the USA Today Super 25 poll

				A	NDk	<b>E</b> [	CISCO	'S NFL	REGI	ULAR S	SEASO	N DE	ENSIV	E S	ATIS	TICS											
							T/	ACKLE	S				NTERC	EPT	IONS	;		0. F	UME	3			ST			MI:	sc
DATE	TEAM	GP	GS	TK	S	Α	TFL	YDS	SK	YDS	QBH	NO	YDS	LG	TD	PD	FF	FR	TD	YDS	TK	S	Α	FF	FR	S	Α
2021	Jaguars	4	0	2	2	0	0	0	0.0	0.0	0	0	0	0	0	0	0	0	0	0	0	0	0	0	0	0	0
NFL TO	TALS	4	0	2	2	0	0	0	0.0	0.0	0	0	0	0	0	0	0	0	0	0	0	0	0	0	0	0	0

# SINGLE-GAME HIGHS: DEFENSIVE

**Total Tackles** 1 vs. Denver Broncos, Sep 19, 2021 1 at Houston Texans, Sep 12, 2021

						T	ACKL	ES			١N	ITERC	EPT	ONS			0. F	UME	3			ST			MIS	SC		
DATE	OPPONENT	P/S	TK	S	Α	SK	YDS	TFL	YDS	QBH	NO	YDS	LG	TD	PD	FF	FR	TD	YDS	TK	S	Α	FF	FR	S	Α	W/L	SCORE
09/12	at Texans	Р	1	1	0	0.0	0.0	0	0	0	0	0	0	0	0	0	0	0	0	0	0	0	0	0	0	0	L	21-37
09/19	Broncos	Р	1	1	0	0.0	0.0	0	0	0	0	0	0	0	0	0	0	0	0	0	0	0	0	0	0	0	L	13-23
09/26	Cardinals	Р	0	0	0	0.0	0.0	0	0	0	0	0	0	0	0	0	0	0	0	0	0	0	0	0	0	0	L	19-31
09/30	at Bengals	Р	0	0	0	0.0	0.0	0	0	0	0	0	0	0	0	0	0	0	0	0	0	0	0	0	0	0	L	21-24
2021 TO	TALS	4-0	2	2	0	0.0	0.0	0	0	0	0	0	0	0	0	0	0	0	0	0	0	0	0	0	0	0	0-4	





# CHRIS CLAYBROOKS 27



**POSITION: CORNERBACK** 

HT: 5-9 WT: 180 DOB: 7-17-1997

**COLLEGE: MEMPHIS** 

**HOMETOWN: NASHVILLE, TENN.** 

ACQ: D7-'20 **EXP:** 2nd YEAR



@ChrisClaybrooks



@huncho clay7

# **KEY TRANSACTIONS**

Originally drafted by Jacksonville in the seventh round (223rd overall) in the 2020 draft

# 2021 (Jaguars)

9/30 at CIN: Saw action on 16 special teams snaps
9/26 vs. ARI: Saw action on defense and special teams... Recorded four total tackles (one solo)
9/19 vs DEN: Saw action on defense and special teams... Recorded four total tackles (two solo)

9/12 at HOU: Recorded one assisted stop on defense and one assisted tackle on special teams

# 2020 (Jaguars)

Saw action in 13 games as a rookie, starting in four... Tallied 38 tackles (32 solo), and three passes defensed... Also handled kickoff return
duties, bringing back 12 returns for 289 yards (24.1 avg.)... Placed on injured reserve with a core muscle injury on Nov. 26... Activated
from injured reserve on Dec. 19

10/11 at HOU: Earned his first career start at cornerback and totaled five tackles and two passes defensed

11/15 at G.B.: Saw action at cornerback, making one tackle for loss, and on special teams, where he downed two punts inside the Packers' 5-yard line
11/22 vs. PIT: Started at cornerback and posted a career-high nine tackles

### COLLEGE

Transferred to Memphis after two seasons of junior college at Fort Scott Community College (2016) and Coahoma Community College (2017)

Moved to defensive back after playing high school and junior college careers on offense
With the Tigers, played in 21 games and posted 54 tackles and had nine multi-tackle games... Added five passes defensed, two INTs, one forced fumble and 1.0 sack

Also contributed on special teams, recording 11 kick returns for 338 yards and one TD Member of the Tiger 3.0 Club in the fall of 2018

Member of the varsity squad all four years at McGavock (Nashville, Tenn.) High School

Started career as a wide receiver and moved to running back

Named to the 2014 All-City Team as selected by the Metro Nashville Football Coaches Association

Also played basketball

Son of Christena and Barry Claybrooks

Has one son, Chris Claybrooks Jr.

				CHR	IS C	LAYE	ROOI	KS' NF	L REG	GULAR	SEASO	DN DI	EFENS	VE S	TATE	ISTIC	S										
							TA	CKLES	3			П	NTERC	EPT	IONS	;		0. F	UME	3			ST			MIS	SC
DATE	TEAM	GP	GS	TK	S	Α	TFL	YDS	SK	YDS	QBH	NO	YDS	LG	TD	PD	FF	FR	TD	YDS	TK	S	Α	FF	FR	S	Α
2020	Jaguars	13	4	38	32	6	1	3	0.0	0.0	0	0	0	0	0	3	0	0	0	0	1	1	0	0	0	0	0
2021	Jaguars	4	0	9	3	6	0	0	0.0	0.0	0	0	0	0	0	0	0	0	0	0	1	0	1	0	0	0	0
NFL TO	TALS	17	4	47	35	12	1	3	0.0	0.0	0	0	0	0	0	3	0	0	0	0	2	1	1	0	0	0	0

# SINGLE-GAME HIGHS: DEFENSIVE

**Total Tackles** 9 vs. Pittsburgh Steelers, Nov 22, 2020

8 at Cincinnati Bengals, Oct 04, 2020

2 at Houston Texans, Oct 11, 2020

1 at Cincinnati Bengals, Oct 04, 2020

Tackles For Loss **Special Teams Tackles** 

1 at Green Bay Packers, Nov 15, 2020 1 at Houston Texans, Sep 12, 2021 1 vs. Pittsburgh Steelers, Nov 22, 2020

# 2021 GAME-RY-GAME REGULAR-SEASON STATISTICS (JAGUARS)

						T	ACKL	ES			II.	ITERC	EPT	IONS			0. F	UMB				ŝΤ			MIS	SC		
DATE	OPPONENT	P/S	TK	S	Α	SK	YDS	TFL	YDS	QBH	NO	YDS	LG	TD	PD	FF	FR	TD	YDS	TK	S	Α	FF	FR	S	A	W/L	SCORE
09/12	at Texans	Р	1	0	1	0.0	0.0	0	0	0	0	0	0	0	0	0	0	0	0	1	0	1	0	0	0	0	L	21-37
09/19	Broncos	Р	4	2	2	0.0	0.0	0	0	0	0	0	0	0	0	0	0	0	0	0	0	0	0	0	0	0	L	13-23
09/26	Cardinals	Р	4	1	3	0.0	0.0	0	0	0	0	0	0	0	0	0	0	0	0	0	0	0	0	0	0	0	L	19-31
09/30	at Bengals	Р	0	0	0	0.0	0.0	0	0	0	0	0	0	0	0	0	0	0	0	0	0	0	0	0	0	0	L	21-24
2021 TO	TALS	4-0	9	3	6	0.0	0.0	0	0	0	0	0	0	0	0	0	0	0	0	1	0	1	0	0	0	0	0-4	



**Passes Defensed** 

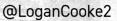
						TA	CKLE	S			IN	TERC	EPT	IONS			0. Fl	JMB	}			ST			MIS	C		
DATE	OPPONENT	P/S	TK	S	Α	SK	YDS	TFL	YDS	QBH	NO	YDS	LG	TD	PD	FF	FR	TD	YDS	TK	S	Α	FF	FR	S	Α	W/L	SCORE
09/13	Colts	Р	3	3	0	0.0	0.0	0	0	0	0	0	0	0	0	0	0	0	0	0	0	0	0	0	0	0	W	27-20
09/20	at Titans	Р	0	0	0	0.0	0.0	0	0	0	0	0	0	0	0	0	0	0	0	0	0	0	0	0	0	0	L	30-33
09/24	Dolphins	Р	0	0	0	0.0	0.0	0	0	0	0	0	0	0	0	0	0	0	0	0	0	0	0	0	0	0	L	13-31
10/04	at Bengals	Р	8	6	2	0.0	0.0	0	0	0	0	0	0	0	1	0	0	0	0	0	0	0	0	0	0	0	L	25-33
10/11	at Texans	S	5	5	0	0.0	0.0	0	0	0	0	0	0	0	2	0	0	0	0	0	0	0	0	0	0	0	L	14-30
10/18	Lions	Р	0	0	0	0.0	0.0	0	0	0	0	0	0	0	0	0	0	0	0	0	0	0	0	0	0	0	L	16-34
10/25	at Chargers	Р	0	0	0	0.0	0.0	0	0	0	0	0	0	0	0	0	0	0	0	0	0	0	0	0	0	0	L	29-39
11/08	Texans	Р	1	1	0	0.0	0.0	0	0	0	0	0	0	0	0	0	0	0	0	0	0	0	0	0	0	0	L	25-27
11/15	at Packers	Р	1	1	0	0.0	0.0	1	3	0	0	0	0	0	0	0	0	0	0	0	0	0	0	0	0	0	L	20-24
11/22	Steelers	S	9	7	2	0.0	0.0	0	0	0	0	0	0	0	0	0	0	0	0	1	1	0	0	0	0	0	L	3-27
11/29	Browns										I	NJUR	ED F	RESE	RVE	Ξ											L	25-27
12/06	at Vikings										I	NJUR	ED F	RESE	RVE	Ξ											L	24-27+
12/13	Titans										I	NJUR	ED F	RESE	RVE	Ξ											L	10-31
12/20	at Ravens	S	2	1	1	0.0	0.0	0	0	0	0	0	0	0	0	0	0	0	0	0	0	0	0	0	0	0	L	14-40
12/27	Bears											NOT	ON F	ROST	ER												L	17-41
01/03	at Colts	S	7	6	1	0.0	0.0	0	0	0	0	0	0	0	0	0	0	0	0	0	0	0	0	0	0	0	L	14-28
2020 TO	TALS	12-4	36	30	6	0.0	0.0	1	3	0	0	0	0	0	3	0	0	0	0	1	1	0	0	0	0	0	1-15	

<sup>+ -</sup> Overtime



# LOGAN COOKE







@logancooke9

**POSITION: PUNTER** 

HT: 6-5 WT: 230 DOB: 7-28-1995 **COLLEGE: MISSISSIPPI STATE** 

HOMETOWN: DARBUN, MISS.

ACQ: D7B-'18 **EXP:** 4th YEAR

# **KEY TRANSACTIONS**

Originally drafted by Jacksonville in the seventh round (147th overall) of the 2018 draft

# 2021 (Jaguars)

- 9/30 at CIN: Handled kickoff and punting duties... Punted four times for 183 yards and had three punts downed inside the 20-yard line 9/26 vs. ARI: Punted six times for 289 yards, three of which were downed inside the opponents' 20-yard line... As of Week 3, Cooke's 46.3 net average leads all punters in the NFL and his 50.8 average is third in the NFL 9/19 vs. DEN: Punted four times for 227 yards... Cooke's 56.8 average led all punters in the NFL in Week 2 9/12 at HOU: Punted six times for 297 yards... Cooke's net punting average of 46.7 was the best among all punters in the NFL in Week 1

### 2020 (Jaguars)

- Handled the team's punting duties in 14 games, punting 56 times for a gross punting average of 47.7, the second-highest season average
  in franchise history... His 43.4 net punting average was the third-highest in the AFC and is also the second-highest season average in

- 9/24 vs. MIA: Punted three times for 157 yards, including a 63-yard punt 10/11 at HOU: Punted three times for 143 yards (44.7 net avg.) which were all downed inside the 20 11/22 vs. PIT: Punted six times for 324 yards (54.0 gross avg. and 47.5 net avg.) and placed one punt inside the 20... Had a season-long 67-yard punt

# 2019 (Jaguars)

- Finished the season with career-highs in gross punting average (46.8) and net punting average (44.5)... His 44.5 net punting average led all NFL punters (min. 10 punts) and set a new franchise record... Completed two passes for 16 yards
  12/15 at OAK: Punted five times for 248 yards (49.6 gross avg.), including two punts inside the 20 and a season-long punt of 66 yards
  12/22 at ATL: Punted five times for 254 yards (50.8 gross avg.), including one downed inside the 20... Completed one pass for 7 yards to
- S Cody Davis on a fake punt that resulted in a first down in the second guarter

# 2018 (Jaguars)

Downed 37 punts inside the 20, a franchise record and the third-most in the NFL... Punted 86 times, placing 43.0 percent of his punts inside the 20, the highest mark by a rookie in frachise history

- Appeared in 45 career games serving as the primary punter his last three years and the primary kickoff specialist as a senior and
- Averaged 41.7 yards per punt during his career, which ranked seventh in school history
- Thirty five of his 150 punts traveled more than 50 yards, and 60 were pinned inside the 20

- Married the former Mary Menger Jones in February 2020 Attended Columbia (Miss.) Academy
- All-state punter tallied 24 punts for an average of 44.2 yards in his senior season, while also seeing action at wide receiver and defensive
- Avid hunter and fisherman, who also owns an outdoorsman company that specializes in turkey calls
- Involved with the Catch-A-Dream Foundation, which takes children with life-threatening illnesses on hunting and fishing adventures of a lifetime

	LOGAN COOKE'S NFL REGULAR SEASON PUNTING STATISTICS													
DATE	TEAM	GP	NO.	YDS.	AVG.	OPP. RET.	YDS.	NET YDS.	AVG.	ТВ	IN20	LG	вк	
2018	Jaguars	16	86	3,872	45.0	36	184	3,548	41.3	7	37	72	0	
2019	Jaguars	16	75	3,507	46.8	24	127	3,340	44.5	2	25	66	0	
2020	Jaguars	14	56	2,669	47.7	21	148	2,421	43.2	5	19	67	0	
2021	Jaguars	4	20	996	49.8	9	82	914	45.7	0	8	64	0	
NFL TO	NFL TOTALS		237	11,044	46.6	90	541	10,223	43.1	14	89	72	0	



# SINGLE-GAME HIGHS: PUNTER

Punts 9 at Houston Texans, Dec 30, 2018 Inside the 20 4 at Green Bay Packers, Nov 15, 2020

9 vs. Pittsburgh Steelers, Nov 18, 2018 4 at Houston Texans, Sep 15, 2019

...1 more at 1.

Gross Punting Yards 449 at Houston Texans, Dec 30, 2018 ...2 more at 4.

56.8 vs. Denver Broncos, Sep 19, 2021

Net Punting Yards 393 at Houston Texans, Dec 30, 2018 Pass Completions 1 at Atlanta Falcons, Dec 22, 2019 1 vs. Los Angeles Chargers, Dec 08, 2019

Net Punting Avg 50.2 vs. Washington Football Team, Dec 16, 2018 ....1 more at 1.

49.5 vs. Denver Broncos, Sep 19, 2021

Yards Passing

9 vs. Los Angeles Chargers, Dec 08, 2019

72 vs. Washington Football Team, Dec 16, 2018

67 vs. Pittsburgh Steelers, Nov 22, 2020

Yards Passing

9 vs. Los Angeles Chargers, Dec 08, 2019

7 at Atlanta Falcons, Dec 22, 2019

Special Teams Tackles

1 at Tennessee Titans, Sep 20, 2020

# 2021 GAME-BY-GAME REGULAR-SEASON STATISTICS (JAGUARS)

						OPP.		NET							
DATE	OPPONENT		NO.	YDS.	AVG.	RET.	YDS.	YDS.	AVG	TB	IN20	LG	BK	W/L	SCORE
09/12	at Texans	Р	6	297	49.5	3	17	280	46.7	0	1	58	0	L	21-37
09/19	Broncos	Р	4	227	56.8	2	29	198	49.5	0	1	64	0	L	13-23
09/26	Cardinals	Р	6	289	48.2	2	27	262	43.7	0	3	56	0	L	19-31
09/30	at Bengals	Р	4	183	45.8	2	9	174	43.5	0	3	57	0	L	21-24
2021 TO	TALS	4	20	996	49.8	9	82	914	45.7	0	8	64	0	0-4	

# 2021 GAME-BY-GAME REGULAR-SEASON STATISTICS (JAGUARS)

						OPP.		NET							
DATE	OPPONENT		NO.	YDS.	AVG.	RET.	YDS.	YDS.	AVG	TB	IN20	LG	BK	W/L	SCORE
09/12	at Texans	Р	6	297	49.5	3	17	280	46.7	0	1	58	0	L	21-37
09/19	Broncos	Р	4	227	56.8	2	29	198	49.5	0	1	64	0	L	13-23
09/26	Cardinals	Р	6	289	48.2	2	27	262	43.7	0	3	56	0	L	19-31
09/30	at Bengals	Р	4	183	45.8	2	9	174	43.5	0	3	57	0	L	21-24
2021 TO	TALS	4	20	996	49.8	9	82	914	45.7	0	8	64	0	0-4	

# 2020 GAME-BY-GAME REGULAR-SEASON STATISTICS (JAGUARS)

DATE	OPPONENT		NO.	YDS.	AVG.	OPP. RET.	YDS.	NET YDS.	AVG	ТВ	IN20	LG	ВК	W/L	SCORE
09/13	Colts	Р	3	136	45.3	0	0	136	45.3	0	1	53	0	W	27-20
09/20	at Titans	Р	2	80	40.0	1	0	80	40.0	0	1	45	0	L	30-33
09/24	Dolphins	Р	3	157	52.3	2	28	109	36.3	1	0	63	0	L	13-31
10/04	at Bengals	Р	2	88	44.0	0	0	88	44.0	0	0	46	0	L	25-33
10/11	at Texans	Р	3	143	47.7	1	9	134	44.7	0	3	52	0	L	14-30
10/18	Lions	Р	2	76	38.0	0	0	76	38.0	0	0	47	0	L	16-34
10/25	at Chargers	Р	5	227	45.4	3	7	220	44.0	0	2	58	0	L	29-39
11/08	Texans	Р	5	234	46.8	0	0	234	46.8	0	3	56	0	L	25-27
11/15	at Packers	Р	6	275	45.8	1	7	248	41.3	1	4	59	0	L	20-24
11/22	Steelers	Р	6	324	54.0	3	19	285	47.5	1	1	67	0	L	3-27
11/29	Browns	Р	3	137	45.7	1	4	133	44.3	0	3	51	0	L	25-27
12/06	at Vikings	Р	5	258	51.6	3	21	217	43.4	1	0	60	0	L	24-27+
12/13	Titans	Р	4	199	49.8	2	13	166	41.5	1	0	62	0	L	10-31
12/20	at Ravens						INAC	TIVE						L	14-40
12/27	Bears						RESERVE/	COVID-19						L	17-41
01/03	at Colts	Р	7	335	47.9	4	40	295	42.1	0	1	61	0	L	14-28
2020 TO	TALS	14	56	2,669	47.7	21	148	2,421	43.2	5	19	67	0	1-15	

+ - Overtime

						OPP.		NET							
DATE	OPPONENT		NO.	YDS.	AVG.	RET.	YDS.	YDS.	AVG	ТВ	IN20	LG	BK	W/L	SCORE
09/13	Colts	Р	3	136	45.3	0	0	136	45.3	0	1	53	0	W	27-20
09/20	at Titans	Р	2	80	40.0	1	0	80	40.0	0	1	45	0	L	30-33
09/24	Dolphins	Р	3	157	52.3	2	28	109	36.3	1	0	63	0	L	13-31
10/04	at Bengals	Р	2	88	44.0	0	0	88	44.0	0	0	46	0	L	25-33
10/11	at Texans	Р	3	143	47.7	1	9	134	44.7	0	3	52	0	L	14-30
10/18	Lions	Р	2	76	38.0	0	0	76	38.0	0	0	47	0	L	16-34
10/25	at Chargers	Р	5	227	45.4	3	7	220	44.0	0	2	58	0	L	29-39
11/08	Texans	Р	5	234	46.8	0	0	234	46.8	0	3	56	0	L	25-27
11/15	at Packers	Р	6	275	45.8	1	7	248	41.3	1	4	59	0	L	20-24
11/22	Steelers	Р	6	324	54.0	3	19	285	47.5	1	1	67	0	L	3-27
11/29	Browns	Р	3	137	45.7	1	4	133	44.3	0	3	51	0	L	25-27
12/06	at Vikings	Р	5	258	51.6	3	21	217	43.4	1	0	60	0	L	24-27+
12/13	Titans	Р	4	199	49.8	2	13	166	41.5	1	0	62	0	L	10-31
12/20	at Ravens						INAC	TIVE						L	14-40
12/27	Bears						RESERVE/	COVID-19						L	17-41
01/03	at Colts	Р	7	335	47.9	4	40	295	42.1	0	1	61	0	L	14-28
2020 TO	OTALS	14	56	2,669	47.7	21	148	2,421	43.2	5	19	67	0	1-15	

<sup>+ -</sup> Overtime



# LUKE FARRELL 89



@LukeFarrell89





@lukefarrell89

**POSITION: TIGHT END** 

HT: 6-5 WT: 250 DOB: 10-14-1997

**COLLEGE: OHIO STATE** 

**HOMETOWN: PERRY, OHIO** 

ACQ: D5-'21 EXP: R

# **KEY TRANSACTIONS**

Originally selected in the fifth round (145th overall) in the 2021 Draft

# 2021 (Jaguars)

- 9/30 at CIN: Started at tight end for the first time in his career... Recorded a 7-yard reception
- 9/26 vs. ARI: Saw action on offense and recorded one reception
  9/19 vs DEN: Saw action on offense and special teams in home debut... Recorded a 6-yard catch, his first career reception
- 9/12 at HOU: Appeared on offense and special teams in NFL debut

# COLLEGE

- Played in 44 games for the Buckeyes and started 32 times
- Collegiate totals include 34 career receptions for 380 yards, four touchdowns and an 11.2 yards per reception average

### 2020

- Finished 2020 with five receptions for 37 yards and one score His one touchdown came in the College Football Playoff semifinal versus Clemson Member of the 2020 Mackey Award Preseason Watch List

### 2019

- Totaled 119 receiving yards on seven receptions Scored two touchdowns in 2019 versus Michigan State and Rutgers

# 2018

- Recorded a career-high 20 receptions for 205 yards and one touchdown Led the team's tight ends with 20 receptions for 205 yards as a third-year sophomore in 2018 He caught a pass in eight of the last nine games for the Big Ten champion Buckeyes, including career-bests of four receptions against both Purdue and Maryland

# 2017

- Hauled in two catches for 19 yards
- OSU Scholar-Athlete and Academic All-Big Ten Conference

- Farrell was an Associated Press All-State selection as a senior in 2015 after catching 33 passes for 446 yards at Perry High School
- Played for Head Coach Urban Meyer for two years at Ohio State and is the ninth tight end to be drafted in Jaguars history
- Graduated with his degree in human development and family studies is the son of Kelly and Matt Farrell
- Has an older brother, Nolan, who attended Ohio State, and a sister, Celeste

	LUKE FARRELL'S NFL REGULAR SEASON RUSHING/RECEIVING STATISTICS													
	RECEIVING RUSHING													
DATE	TEAM	GP	GS	NO.	YDS.	AVG.	LG	TD	NO.	YDS.	AVG.	LG	TD	
2021	Jaguars	4	1	3	12	4.0	7	0	0	0	0.0	0	0	
NFL TO	TALS	4	1	3	12	4.0	7	0	0	0	0.0	0	0	

	LUKE FARRELL'S NFL REGULAR SEASON RETURN STATISTICS													
	KICKOFF RETURNS PUNT RETURNS													
DATE	TEAM	RET.	YDS.	AVG.	LG	TD	NO.	FC	YDS.	AVG.	LG	TD		
2021	Jaguars	0	0	0.0	0	0	0	0	0	0.0	0	0		
NFL TO	TALS	0	0	0.0	0	0	0	0	0	0.0	0	0		

# **SINGLE-GAME HIGHS: RECEIVING**

Receptions 1 vs. Denver Broncos, Sep 19, 2021 Receiving Yards 6 vs. Denver Broncos, Sep 19, 2021 Longest Receptions

7 at Cincinnati Bengals, Sep 30, 2021 6 vs. Denver Broncos, Sep 19, 2021 6 vs. Denver Broncos, Sep 19, 2021

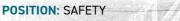
All-Purpose Yards



				REC	EIVING				RUS	SHING				
DATE	OPPONENT	P/S	NO.	YDS.	AVG.	LG	TD	NO.	YDS.	AVG.	LG	TD	W/L	SCORE
09/12	at Texans	Р	0	0	0.0	0	0	0	0	0.0	0	0	L	21-37
09/19	Broncos	P	1	6	6.0	6	0	0	0	0.0	0	0	L	13-23
09/26	Cardinals	Р	1	-1	-1.0	-1	0	0	0	0.0	0	0	L	19-31
09/30	at Bengals	S	1	7	7.0	7	0	0	0	0.0	0	0	L	21-24
2021 TO	TALS	4-1	3	12	4.0	7	0	0	0	0.0	0	0	0-4	



# RUDY FORD



HT: 6-0 WT: 210 DOB: 11-1-1994

**COLLEGE: AUBURN** 

HOMETOWN: NEW HOPE, ALA.

ACQ: UFA (PHI)-'21 **EXP:** 5th YEAR



@i2fordthree



Originally drafted by Arizona in the sixth round (208th overall) of the 2017 Draft Traded to Philadelphia on 8/22/19

Signed by Jacksonville as a free agent on 3/17/21

#### PRO

#### 2021 (Jaguars)

- 9/30 at CIN: Saw action on defense and special teams... Totaled one tackle on defense
- 9/26 vs. ARI: Saw action on defense and special teams... Recorded three solo tackles
  9/19 vs. DEN: Saw action on defense and special teams... Recorded three total tackles and downed one punt inside the 20
- 9/12 at HOU: Saw action on defense and special teams... Recorded three total tackles

#### 2020 (Eagles)

- Saw action in eight games with one start in final regular season contest against Washington
   Recorded four total tackles (three solo) and 13 special teams tackles

### 2019 (Eagles)

- Appeared in 10 games in first season in Philadelphia mostly on special teams Finished the season with three total tackles (one solo) and five special teams tackles
- 11/17 vs. NE: Saw action at safety and recorded three total tackles (one solo)

#### 2018 (Cardinals)

- Totaled four tackles on defense and eight stops on special teams in 13 games **10/18 vs. DEN:** Made his first-career start registering three tackles and one special teams tackle

#### 2017 (Cardinals)

- Played on special teams in the first 10 games and totaled five special teams tackles before suffering a season-ending knee injury
   9/10 at DET: Notched a special teams tackle in his NFL debut

#### COLLEGE

- In four seasons at Auburn, Ford appeared in 52 games (34 starts) and totaled 275 tackles, 1.5 sacks, 11.5 tackles for loss, five INTs, three forced fumbles and a fumble recovery
   Led the Tigers in tackles in both 2014 (93) and 2015 (118)

- Attended New Hope (Big Cove, Ala.) High School where he gained 1,669 yards and scored 27 TDs as a senior Class 3A first-team all-state selection, was also chosen to play in the Alabama-Mississippi All-Star game Named the top running back prospect in Alabama on Rivals.com Real first name is Johnathan, was given the nickname "Rudy" as a child by his uncle Phillip

					RUDY	/ FC	ORD'S	NFL R	EGUI	AR SE	ASON	DEF	NSIVE	STA	TIST	ics											
							TA	CKLES	S			11	NTERC	EPT	ONS			0. F	UME	3			ìΤ			MIS	SC
DATE	TEAM	GP	GS	ΤK	S	Α	TFL	YDS	SK	YDS	QBH	NO	YDS	LG	TD	PD	FF	FR	TD	YDS	ΤK	S	Α	FF	FR	S	Α
2017	Cardinals	10	0	0	0	0	0	0	0.0	0.0	0	0	0	0	0	0	0	0	0	0	5	5	0	0	0	0	0
2018	Cardinals	13	1	4	2	2	0	0	0.0	0.0	0	0	0	0	0	0	0	0	0	0	8	7	1	0	0	0	0
2019	Eagles	10	0	2	1	1	0	0	0.0	0.0	0	0	0	0	0	0	0	0	0	0	4	2	2	0	0	0	0
2020	Eagles	8	1	4	3	1	1	1	0.0	0.0	0	0	0	0	0	0	0	0	0	0	11	10	1	0	0	0	0
2021	Jaguars	4	0	10	8	2	0	0	0.0	0.0	0	0	0	0	0	0	0	0	0	0	0	0	0	0	0	0	0
NFL TO	TALS	45	2	20	14	6	1	1	0.0	0.0	0	0	0	0	0	0	0	0	0	0	28	24	4	0	0	0	0

					R	UDY	/ FUR	II'S N	L PO	SISEA	SUN U	EHEN	SIVE S	STAT	SIIU	S											
							T	ACKLE	S				NTERO	EPT	IONS	5		0. F	UME	}			ST			MIS	SC.
DATE	TEAM	GP	GS	TK	S	Α	TFL	YDS	SK	YDS	QBH	NO	YDS	LG	TD	PD	FF	FR	TD	YDS	TK	S	Α	FF	FR	S	Α
2019	Eagles	0	0	0	0	0	0	0	0.0	0.0	0	0	0	0	0	0	0	0	0	0	0	0	0	0	0	0	0
NFL TO	TALS	0	0	0	0	0	0	0	0.0	0.0	0	0	0	0	0	0	0	0	0	0	0	0	0	0	0	0	0



# SINGLE-GAME HIGHS: DEFENSIVE

**Total Tackles** 

3 vs. Arizona Cardinals, Sep 26, 2021 3 vs. Denver Broncos, Sep 19, 2021

...3 more at 3.

Tackles For Loss 1 at Dallas Cowboys, Dec 27, 2020 Special Teams Tackles


3 at Washington, Sep 13, 2020 2 at New York Giants, Nov 15, 2020

...4 more at 2.

# 2021 GAME-BY-GAME REGULAR-SEASON STATISTICS (JAGUARS)

					TACKLES S A SK YDS TFL YDS						II	ITERC	EPT	IONS			0. F	UME	3			SΤ			ΜI	SC		
DATE	OPPONENT	P/S	TK	S	Α	SK	YDS	TFL	YDS	QBH	NO	YDS	LG	TD	PD	FF	FR	TD	YDS	TK	S	A	FF	FR	S	Α	W/L	SCORE
09/12	at Texans	Р	3	2	1	0.0	0.0	0	0	0	0	0	0	0	0	0	0	0	0	0	0	0	0	0	0	0	L	21-37
09/19	Broncos	Р	3	3	0	0.0	0.0	0	0	0	0	0	0	0	0	0	0	0	0	0	0	0	0	0	0	0	L	13-23
09/26	Cardinals	Р	3	3	0	0.0	0.0	0	0	0	0	0	0	0	0	0	0	0	0	0	0	0	0	0	0	0	L	19-31
09/30	at Bengals	Р	1	0	1	0.0	0.0	0	0	0	0	0	0	0	0	0	0	0	0	0	0	0	0	0	0	0	L	21-24
2021 TO	TALS	4-0	10	8	2	0.0	0.0	0	0	0	0	0	0	0	0	0	0	0	0	0	0	0	0	0	0	0	0-4	

						Τ	ACKL	ES			IN	TERC	EPTI	ONS			0. Fl	JMB	}			ST			MIS	C		
DATE	OPPONENT	P/S	TK	S	Α	SK	YDS	TFL	YDS	QBH	NO	YDS	LG	TD	PD	FF	FR	TD	YDS	ΤK	S	Α	FF	FR	S	Α	W/L	SCORE
09/13	at Washington	Р	0	0	0	0.0	0.0	0	0	0	0	0	0	0	0	0	0	0	0	3	3	0	0	0	0	0	L	17-27
09/20	Rams	Р	0	0	0	0.0	0.0	0	0	0	0	0	0	0	0	0	0	0	0	1	1	0	0	0	0	0	L	19-37
09/27	Bengals												INAC	TIVI	Ξ												T	23-23
10/04	at 49ers	Р	0	0	0	0.0	0.0	0	0	0	0	0	0	0	0	0	0	0	0	1	1	0	0	0	0	0	W	25-20
10/11	at Steelers											DII	ON C	T PL	ΑY												L	29-38
10/18	Ravens											DII	ON C	T PL	.AY												L	28-30
10/22	Giants											DII	ON C	T PL	AY.												W	22-21
11/01	Cowboys	Р	0	0	0	0.0	0.0	0	0	0	0	0	0	0	0	0	0	0	0	2	1	1	0	0	0	0	W	23-9
11/15	at Giants	Р	0	0	0	0.0	0.0	0	0	0	0	0	0	0	0	0	0	0	0	2	2	0	0	0	0	0	L	17-27
11/22	at Browns												INAC	TIVI	Ξ ΄												L	17-22
11/30	Seahawks												INAC	TIVI	Ξ												L	17-23
12/06	at Packers												INAC	TIVI	Ξ												L	16-30
12/13	Saints												INAC	TIVI	Ξ												W	24-21
12/20	at Cardinals	Р	0	0	0	0.0	0.0	0	0	0	0	0	0	0	0	0	0	0	0	0	0	0	0	0	0	0	L	26-33
12/27	at Cowboys	Р	1	1	0	0.0	0.0	1	1	0	0	0	0	0	0	0	0	0	0	1	1	0	0	0	0	0	L	17-37
01/03	Washington	S	3	2	1	0.0	0.0	0	0	0	0	0	0	0	0	0	0	0	0	1	1	0	0	0	0	0	L	14-20
2020 TC	TALS	8-1	4	3	1	0.0	0.0	1	1	0	0	0	0	0	0	0	0	0	0	11	10	1	0	0	0	0	4-11-1	



# ADAM GOTSIS | 96

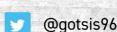
**POSITION: DEFENSIVE LINEMAN** 

**COLLEGE:** GEORGIA TECH

**HOMETOWN: MELBOURNE, AUSTRALIA** 

HT: 6-4 WT: 290 DOB: 9-23-1992

ACQ: FA-'21 **EXP:** 6th YEAR





@adamgotsis

#### **KEY TRANSACTIONS**

- Originally drafted by Denver in the second round (63rd overall) of the 2016 NFL Draft
- Signed by Jacksonville on 8/2/20

#### PRO

#### 2021 (Jaguars)

- 9/30 at CIN: Started along the defensive line and had three total tackles (two solo) and 1.0 sack
- 9/26 vs. ARI: Started at defensive end and recorded four total tackles (two solo) including one tackle for loss 9/19 vs. DEN: Saw action along the defensive line and recorded two total tackles (two solo) including 1.0 sack, and two QB hits
- 9/12 at HOU: Inactive

#### 2020 (Jaguars)

- Saw action in all 16 games, starting 13... Totaled 37 tackles (18 solo), four tackles for loss, three passes defensed and one forced fumble 10/18 vs. DET: Started at defensive end and posted two tackles, including one tackle for loss and one pass defensed 12/13 vs. TEN: Made his 40th career start at defensive end, assisting on three tackles and notching one tackle for loss

#### 2019 (Broncos)

Appeared in nine games with three starts before missing the last three contests due to a knee injury

#### 2018 (Broncos)

- Played in all 16 games and registered 38 tackles (25 solo), six passes defensed and 3.0 sacks
  12/15 vs. CLE: Tied a career high with six tackles, including a strip sack and a fourth-down tackle for loss in the fourth quarter

Totaled 41 tackles (28 solo), four passes defensed and 2.0 sacks

### 2016 (Broncos)

Tallied 14 tackles (five solo), one pass defensed and one fumble recovery in his rookie season

#### COLLEGE

- Appeared in 48 games (37 starts), totaling 110 tackles (69 solo), 12.5 sacks, two INTs, two fumble recoveries and four blocked kicks
   Named to the All-ACC Second Team by both the media and coaches as a junior

### **PERSONAL**

- Attended Kew High School in Abbotsford, Victoria, Australia Competed in Australian Rules Football for eight years before playing American Rules Football in the Gridiron Victoria (club league with 13 teams across the state of Victoria) for the Monash Warriors in Melbourne
- Became the highest-drafted Australian-born player in NFL history

				A	DAM	GOT	SIS' I	NFL RE	GUL/	AR SEA	SON D	EFEN	SIVE	STAT	ISTI	CS											
							TA	CKLES				ΙN	TERC	EPT	IONS	3		0. F	UME	3			ST			MIS	C
DATE	TEAM	GP	GS	TK	S	Α	TFL	YDS	SK	YDS	QBH	МО	YDS	LG	TD	PD	FF	FR	TD	YDS	TK	S	Α	FF	FR	S	Α
2016	Broncos	16	0	14	5	9	0	0	0.0	0.0	3	0	0	0	0	1	0	1	0	0	0	0	0	0	0	0	0
2017	Broncos	16	13	41	28	13	4	10	2.0	4.0	5	0	0	0	0	4	0	1	0	0	0	0	0	0	0	0	0
2018	Broncos	16	12	38	25	13	4	16	3.0	17.0	7	0	0	0	0	6	2	1	0	0	0	0	0	0	0	0	0
2019	Broncos	9	3	16	11	5	1	2	0.0	0.0	0	0	0	0	0	2	0	0	0	0	0	0	0	0	0	0	0
2020	Jaguars	16	14	37	18	19	4	12	0.0	0.0	3	0	0	0	0	3	1	0	0	0	0	0	0	0	0	0	0
2021	Jaguars	3	2	9	6	3	3	18	2.0	15.0	3	0	0	0	0	0	0	0	0	0	0	0	0	0	0	0	0
NFL TO		76	44	155	93	62	16	58	7.0	36.0	21	0	0	0	0	16	3	3	0	0	0	0	0	0	0	0	0



# SINGLE-GAME HIGHS: DEFENSIVE

**Total Tackles** 6 vs. Cleveland Browns, Dec 15, 2018 Forced Fumbles 1 at Baltimore Ravens, Dec 20, 2020

6 at Indianapolis Colts, Dec 14, 2017 1 vs. Cleveland Browns, Dec 15, 2018 Sacks 1.0 at Cincinnati Bengals, Sep 30, 2021 ...1 more at 1.

1.0 vs. Denver Broncos, Sep 19, 2021 **Fumble Recoveries** 1 at New York Jets, Oct 07, 2018

...5 more at 1.0.

1 vs. New York Jets, Dec 10, 2017 **Passes Defensed** 2 vs. Seattle Seahawks, Sep 09, 2018 ...1 more at 1.

1 at Cincinnati Bengals, Sep 30, 2021 1 vs. Arizona Cardinals, Sep 26, 2021 2 vs. Cincinnati Bengals, Nov 19, 2017 Tackles For Loss

...14 more at 1.

# 2021 GAME-BY-GAME REGULAR-SEASON STATISTICS (JAGUARS)

						I	ACKL	ES			11	ITERC	EPT	IONS	,		0. F	UME	3			ST			MIS	SC		
DATE	OPPONENT	P/S	TK	S	Α	SK	YDS	TFL	YDS	QBH	NO	YDS	LG	TD	PD	FF	FR	TD	YDS	TK	S	Α	FF	FR	S	Α	W/L	SCORE
09/12	at Texans												NAC	TIVE													L	21-37
09/19	Broncos	Р	2	2	0	1.0	9.0	1	9	2	0	0	0	0	0	0	0	0	0	0	0	0	0	0	0	0	L	13-23
09/26	Cardinals	S	4	2	2	0.0	0.0	1	3	0	0	0	0	0	0	0	0	0	0	0	0	0	0	0	0	0	L	19-31
09/30	at Bengals	S	3	2	1	1.0	6.0	1	6	1	0	0	0	0	0	0	0	0	0	0	0	0	0	0	0	0	L	21-24
2021 TO	TALS	3-2	9	6	3	2.0	15.0	3	18	3	0	0	0	0	0	0	0	0	0	0	0	0	0	0	0	0	0-4	

						TA	CKLES	;			IN <sup>-</sup>	TERC	ΕPΤ	ONS			0. F	UMB			S	T			MIS	С		
DATE	OPPONENT	P/S	TK	S	Α	SK	YDS '	TFL	YDS	QBH	NO	YDS	LG	TD	PD	FF	FR	TD	YDS	TK	S	A F	FF	R	S	Α	W/L	SCORE
09/13	Colts	S	3	1	2	0.0	0.0	0	0	0	0	0	0	0	0	0	0	0	0	0	0	0	0	0	0	0	W	27-20
09/20	at Titans	S	4	3	1	0.0	0.0	1	7	0	0	0	0	0	0	0	0	0	0	0	0	0	0	0	0	0	L	30-33
09/24	Dolphins	S	2	1	1	0.0	0.0	1	1	0	0	0	0	0	0	0	0	0	0	0	0	0	0	0	0	0	L	13-31
10/04	at Bengals	S	0	0	0	0.0	0.0	0	0	0	0	0	0	0	0	0	0	0	0	0	0	0	0	0	0	0	L	25-33
10/11	at Texans	Р	2	1	1	0.0	0.0	0	0	0	0	0	0	0	0	0	0	0	0	0	0	0	0	0	0	0	L	14-30
10/18	Lions	S	2	2	0	0.0	0.0	1	2	0	0	0	0	0	1	0	0	0	0	0	0	0	0	0	0	0	L	16-34
10/25	at Chargers	S	1	0	1	0.0	0.0	0	0	0	0	0	0	0	0	0	0	0	0	0	0	0	0	0	0	0	L	29-39
11/08	Texans	S	1	1	0	0.0	0.0	1	2	0	0	0	0	0	0	0	0	0	0	0	0	0	0	0	0	0	L	25-27
11/15	at Packers	S	5	0	5	0.0	0.0	0	0	0	0	0	0	0	0	0	0	0	0	0	0	0	0	0	0	0	L	20-24
11/22	Steelers	S	1	0	1	0.0	0.0	0	0	1	0	0	0	0	0	0	0	0	0	0	0	0	0	0	0	0	L	3-27
11/29	Browns	S	5	3	2	0.0	0.0	0	0	0	0	0	0	0	0	0	0	0	0	0	0	0	0	0	0	0	L	25-27
12/06	at Vikings	S	1	0	1	0.0	0.0	0	0	1	0	0	0	0	0	0	0	0	0	0	0	0	0	0	0	0	L	24-27+
12/13	Titans	S	3	0	3	0.0	0.0	0	0	1	0	0	0	0	0	0	0	0	0	0	0	0	0	0	0	0	L	10-31
12/20	at Ravens	S	4	3	1	0.0	0.0	0	0	0	0	0	0	0	1	1	0	0	0	0	0	0	0	0	0	0	L	14-40
12/27	Bears	S	1	1	0	0.0	0.0	0	0	0	0	0	0	0	0	0	0	0	0	0	0	0	0	0	0	0	L	17-41
01/03	at Colts	Р	2	2	0	0.0	0.0	0	0	0	0	0	0	0	1	0	0	0	0	0	0	0	0	0	0	0	L	14-28
2020 TC	TALS	16-14	37	18	19	0.0	0.0	4	12	3	0	0	0	0	3	1	0	0	0	0	0	0	0	0	0	0	1-15	

<sup>+ -</sup> Overtime



# SHAQUILL GRIFFIN 26



@ShaquillG



@shaquillg



HT: 6-0 WT: 200 DOB: 7-20-1995 **COLLEGE: CENTRAL FLORIDA** 

HOMETOWN: ST. PETERSBURG, FLA. ACQ: UFA (SEA)-'21

**EXP:** 5th YEAR

# **KEY TRANSACTIONS**

- Originally drafted by Seattle in the third round (90th overall) of the 2017 draft
- Signed by Jacksonville as an unrestricted free agent on 3/16/21

#### PRO

#### 2021 (Jaguars)

- Voted a team captain for the 2021 season
  9/30 at CIN: Started at cornerback and totaled four solo tackles and one pass defensed
  9/26 vs. ARI: Started at cornerback and recorded six total tackles (five solo)
  9/19 vs. DEN: Started at left cornerback in home Jaguars debut. Recorded five total tackles (three solo) and one pass defensed
- 9/12 at HOU: Started at left cornerback in Jaguars debut... Had four total tackles (three solo) and one pass defensed

#### 2020 (Seahawks)

- Played and started in 12 games... Recorded 63 total tackles and a career-high three interceptions 09/27 vs. DAL: Hauled in first interception of the season 10/04 at MIA: Had an interception in back-to-back games for the first time in his career

- 12/20 at WAS: Recorded third INT of the season, a single-season career high

#### 2019 (Seahawks)

- Was named to his first Pro Bowl as an injury replacement Started 14 games and had a career-high 65 total tackles and 13 passes defensed

#### 2018 (Seahawks)

- Started in all 16 games
- Finished the season with 62 total tackles, 8 passes defensed and 2 interceptions

# 2017 (Seahawks)

- Started 11 of 15 games played in his rookie season
   12/31 vs. ARI: Recorded his first career interception

- In four seasons, Griffin played in 46 career games and totaled 125 tackles, 36 passes defended and seven interceptions
- He also ran two picks back for touchdowns and blocked one kick as a Knight

#### PERSONA

- Coached by Cory Moore at Lakewood High School, which advanced to the 2012 5A regional semifinals
  Received three stars from Rivals and ESPN... Ranked as the No. 57 cornerback in the nation by Rivals and No. 104 by ESPN
  Earned a spot on the 2012 class 5A all-state first team... Recorded three interceptions with 44 tackles, 12 break-ups, three forced fumbles and scored five touchdowns for the Spartans in 2012
- With twin brother, Shaquem, started their own track club in St. Petersburg
- Played little league football with Jaguars teammate Rayshawn Jenkins
- Was born a minute before Shaquem, with whom he played with at Central Florida

				SHAC	QUILL	GRIF	FIN'S	NFL	REGU	LAR S	EASON	DEF	ENSIV	E SI	ATIS	TICS											
							TAC	KLES				II.	NTERC	EPT	IONS	5		0. F	UME	3			ST			MIS	SC
DATE	TEAM	GP	GS	TK	S	Α	TFL	YDS	SK	YDS	QBH	NO	YDS	LG	TD	PD	FF	FR	TD	YDS	TK	S	Α	FF	FR	S	Α
2017	Seahawks	15	11	58	50	8	2	7	1.0	5.0	1	1	0	0	0	15	0	0	0	0	1	0	1	0	0	0	0
2018	Seahawks	16	16	62	55	7	3	6	0.0	0.0	0	2	8	8	0	8	0	0	0	0	0	0	0	0	0	0	0
2019	Seahawks	14	14	65	45	20	2	2	0.0	0.0	0	0	0	0	0	13	0	0	0	0	0	0	0	0	0	0	0
2020	Seahawks	12	12	63	53	10	2	2	0.0	0.0	0	3	20	16	0	12	0	0	0	0	0	0	0	0	0	0	0
2021	Jaguars	4	4	19	15	4	0	0	0.0	0.0	0	0	0	0	0	3	0	0	0	0	0	0	0	0	0	0	0
NFL TO	TALS	61	57	267	218	49	9	17	1.0	5.0	1	6	28	16	0	51	0	0	0	0	1	0	1	0	0	0	0

				S	HAQ	UILL	. GRIF	FIN'S	NFL F	OSTS	EASON	DEF	ENSIV	E ST	ATIS	TICS											
							TA	CKLE	S				NTERO	EPT	IONS			0. F	UME	3			ST			MIS	SC
DATE	TEAM	GP	GS	TK	S	Α	TFL	YDS	SK	YDS	QBH	NO	YDS	LG	TD	PD	FF	FR	TD	YDS	TK	S	Α	FF	FR	S	Α
2018	Seahawks	1	1	4	4	0	0	0	0.0	0.0	0	0	0	0	0	2	0	0	0	0	0	0	0	0	0	0	0
2019	Seahawks	2	2	7	5	2	0	0	0.0	0.0	0	0	0	0	0	1	0	0	0	0	0	0	0	0	0	0	0
2020	Seahawks	1	1	1	1	0	0	0	0.0	0.0	0	0	0	0	0	0	0	0	0	0	0	0	0	0	0	0	0
NFL TO	TALS	4	4	12	10	2	0	0	0.0	0.0	0	0	0	0	0	3	0	0	0	0	0	0	0	0	0	0	0



#### SINGLE-GAME HIGHS: DEFENSIVE

Interceptions

**Special Teams Tackles** 

11 vs. Dallas Cowboys, Sep 27, 2020 **Total Tackles** 

10 at Green Bay Packers, Sep 10, 2017

1.0 at Dallas Cowboys, Dec 24, 2017 ...3 more at 1. **Interception Return Yards** 16 at Miami Dolphins, Oct 04, 2020

Passes Defensed 3 at Miami Dolphins, Oct 04, 2020 3 at Cleveland Browns, Oct 13, 2019

...2 more at 3.

Tackles For Loss 1 vs. Los Angeles Rams, Dec 27, 2020

1 vs. New York Giants, Dec 06, 2020

...7 more at 1.

# SINGLE-GAME HIGHS - POSTSEASON: DEFENSIVE

**Total Tackles** 4 at Philadelphia Eagles, Jan 05, 2020

**Passes Defensed** 4 at Dallas Cowboys, Jan 05, 2019

2 at Dallas Cowboys, Jan 05, 2019 1 at Green Bay Packers, Jan 12, 2020

2 at Chicago Bears, Sep 17, 2018

8 at Chicago Bears, Sep 17, 2018

1 at Tennessee Titans, Sep 24, 2017

1 at Washington, Dec 20, 2020

#### 2021 GAME-BY-GAME REGULAR-SEASON STATISTICS (JAGUARS)

					TACKLES S A SK YDS TFL YDS QB						ΙN	TERC	EPT	ONS	;		0. F	UME	3			ST			MI:	SC		
DATE	OPPONENT	P/S	TK	S	Α	SK	YDS	TFL	YDS	QBH	NO	YDS	LG	TD	PD	FF	FR	TD	YDS	TK	S	Α	FF	FR	S	Α	W/L	SCORE
09/12	at Texans	S	4	3	1	0.0	0.0	0	0	0	0	0	0	0	1	0	0	0	0	0	0	0	0	0	0	0	L	21-37
09/19	Broncos	S	5	3	2	0.0	0.0	0	0	0	0	0	0	0	1	0	0	0	0	0	0	0	0	0	0	0	L	13-23
09/26	Cardinals	S	6	5	1	0.0	0.0	0	0	0	0	0	0	0	0	0	0	0	0	0	0	0	0	0	0	0	L	19-31
09/30	at Bengals	S	4	4	0	0.0	0.0	0	0	0	0	0	0	0	1	0	0	0	0	0	0	0	0	0	0	0	L	21-24
2021 TO	TALS	4-4	19	15	4	0.0	0.0	0	0	0	0	0	0	0	3	0	0	0	0	0	0	0	0	0	0	0	0-4	

#### 2020 GAME-BY-GAME REGULAR-SEASON STATISTICS (SEAHAWKS)

						TΑ	CKLES	5			IN.	TERC	EPT	IONS			0. Fl	JMB	3		S	T		N	1ISC	;		
DATE	OPPONENT	P/S	TK	S	Α	SK	YDS	TFL	YDS	QBH	NO	YDS	LG	TD	PD	FF	FR	TD	YDS	TK	S A	\ FF	FR	2	S.	A	W/L	SCORE
09/13	at Falcons	S	7	4	3	0.0	0.0	0	0	0	0	0	0	0	1	0	0	0	0	0	0 (	) (	) (	)	0	0	W	38-25
09/20	Patriots	S	3	3	0	0.0	0.0	0	0	0	0	0	0	0	0	0	0	0	0	0	0 (	) (	) (	)	0	0	W	35-30
09/27	Cowboys	S	11	11	0	0.0	0.0	0	0	0	1	4	4	0	1	0	0	0	0	0	0 (	) (	) (	)	0	0	W	38-31
10/04	at Dolphins	S	1	0	1	0.0	0.0	0	0	0	1	16	16	0	3	0	0	0	0	0	0 (	) (	) (	)	0	0	W	31-23
10/11	Vikings	S	8	7	1	0.0	0.0	0	0	0	0	0	0	0	2	0	0	0	0	0	0 (	) (	) (	)	0	0	W	27-26
10/25	at Cardinals	S	4	3	1	0.0	0.0	0	0	0	0	0	0	0	0	0	0	0	0	0	0 (	) (	) (	)	0	0	L	34-37+
11/01	49ers											IN	ACT	IVE													W	37-27
11/08	at Bills											IN	ACT	IVE													L	34-44
11/15	at Rams											IN	ACT	IVE													L	16-23
11/19	Cardinals											IN	ACT	IVE													W	28-21
11/30	at Eagles	S	4	3	1	0.0	0.0	0	0	0	0	0	0	0	1	0	0	0	0	0	0 (	) (	) (	)	0	0	W	23-17
12/06	Giants	S	5	4	1	0.0	0.0	1	2	0	0	0	0	0	0	0	0	0	0	0	0 (	) (	) (	)	0	0	L	12-17
12/13	Jets	S	3	3	0	0.0	0.0	0	0	0	0	0	0	0	1	0	0	0	0	0	0 (	) (	) (	)	0	0	W	40-3
12/20	at Washington	S	4	4	0	0.0	0.0	0	0	0	1	0	0	0	2	0	0	0	0	0	0 (	) (	) (	)	0	0	W	20-15
12/27	Rams	S	7	5	2	0.0	0.0	1	0	0	0	0	0	0	1	0	0	0	0	0	0 (	) (	) (	)	0	0	W	20-9
01/03	at 49ers	S	6	6	0	0.0	0.0	0	0	0	0	0	0	0	0	0	0	0	0	0	0 (	) (	) (	)	0	0	W	26-23
2020 TC	TALS	12-12	63	53	10	0.0	0.0	2	2	0	3	20	16	0	12	0	0	0	0	0	0 (	) (	) (	)	0	0	12-4	

<sup>+ -</sup> Overtime

Sacks

# 2020 GAME-BY-GAME POSTSEASON STATISTICS (SEAHAWKS)

						Ţ	ACKL	ES			١N	ITERC	EPT	IONS			0. F	UMB	}		5	šΤ			MIS	C		
DATE	OPPONENT	P/S	TK	S	Α	SK	YDS	TFL	YDS	QBH	NO	YDS	LG	TD	D	FF	FR	TD	YDS	TK	S	A	FF	FR	S	Α	W/L	SCORE
01/09	Rams	S	1	1	0	0.0	0.0	0	0	0	0	0	0	0	0	0	0	0	0	0	0	0	0	0	0	0	L	20-30
2020 T	OTALS	1-1	1	1	n	0.0	0.0	0	0	0	0	0	n	n	0	n	n	n	0	n	n	n	n	n	n	O	0-1	





# DAVON HAMILTON | 52




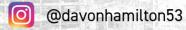
**POSITION: DEFENSIVE TACKLE** HT: 6-4 WT: 335 DOB: 2-1-1997

**COLLEGE: OHIO STATE** 

**HOMETOWN: PICKERINGTON, OHIO** 

ACQ: D3-'20 **EXP:** 2nd YEAR





# **KEY TRANSACTIONS**

Originally drafted by Jacksonville in the third round (73rd overall) of the 2020 draft

# PRO

#### 2021 (Jaguars)

- 9/30 at CIN: Saw action on the defensive line and totaled three tackles (two solo)
  9/26 vs. ARI: Started at defensive tackle and recorded one total tackle
  9/19 vs. DEN: Saw action along the defensive line and recorded five total tackles (three solo)

- 9/12 at HOU: Started at defensive tackle and saw action on special teams... Recorded four total tackles

#### 2020 (Jaguars)

- Saw action in 11 games during his rookie campaign, starting five, and totaled 30 tackles (14 solo), 1.0 sack, one fumble recovery, one pass defense and one tackle for loss... Placed on injured reserve on Dec. 5 with a knee injury
   10/4 at CIN: Saw action at defensive tackle and collected a career-high five tackles
- 10/25 at LAC: Started at defensive end and posted a career-high eight tackles, including one tackle for loss, and two quarterback hits

#### COLLEGE

- Played in 54 games with 17 starts during four seasons in Columbus, accumulating 21 tackles for loss and 7.0 sacks Competed at the 2020 Senior Bowl
- Posted 33 reps on the bench press at the 2020 Combine, the most of any defensive lineman

#### PERSONAL

- Named First-Team Associated Press All-State in 2014 after a 67-tackle, 13-tackle-for-loss season while helping Pickerington to an 11-1 record and into the second round of the state playoffs
- Named the Ohio Capital Conference's Ohio Division Player of the Year and Division I Central District Player of the Year as a senior
- Son of Sabrina and Damian Hamilton
- Younger brother, Ty, will be a sophomore at Ohio State this year

				DAV	ON I	HAM	ILTON	'S NFL	REG	ULAR S	SEASO	N DE	ENSI	VE S	IATI	STICS	3										
							ΤA	CKLES	3			ΙN	ITERC	EPT	ONS	3		0. F	UME	}			ST			MI	SC
DATE	TEAM	GP	GS	TK	S	Α	TFL	YDS	SK	YDS	QBH	NO	YDS	LG	TD	PD	FF	FR	TD	YDS	ΤK	S	Α	FF	FR	S	Α
2020	Jaguars	11	6	30	14	16	2	11	1.0	10.0	5	0	0	0	0	1	0	1	0	0	0	0	0	0	0	0	0
2021	Jaguars	4	2	13	5	8	0	0	0.0	0.0	0	0	0	0	0	0	0	0	0	0	0	0	0	0	0	0	0
NFL TO	TALS	15	8	43	19	24	2	11	1.0	10.0	5	0	0	0	0	1	0	1	0	0	0	0	0	0	0	0	0

#### SINGLE-GAME HIGHS: DEFENSIVE

**Total Tackles** 8 at Los Angeles Chargers, Oct 25, 2020 **Fumble Recoveries** 1 vs. Houston Texans, Nov 08, 2020 5 vs. Denver Broncos, Sep 19, 2021 Tackles For Loss 1 at Green Bay Packers, Nov 15, 2020

Sacks 1.0 at Green Bay Packers, Nov 15, 2020

**Passes Defensed** 1 at Green Bay Packers, Nov 15, 2020

...1 more at 5.

1 at Los Angeles Chargers, Oct 25, 2020

						I	ACKL	ES			II.	ITERC	EPT	ONS			0. F	UMB				ŝΤ			MIS	SC		
DATE	OPPONENT	P/S	TK	S	Α	SK	YDS	TFL	YDS	QBH	NO	YDS	LG	TD	PD	FF	FR	TD	YDS	TK	S	Α	FF	FR	S	Α	W/L	SCORE
09/12	at Texans	S	4	0	4	0.0	0.0	0	0	0	0	0	0	0	0	0	0	0	0	0	0	0	0	0	0	0	L	21-37
09/19	Broncos	Р	5	3	2	0.0	0.0	0	0	0	0	0	0	0	0	0	0	0	0	0	0	0	0	0	0	0	L	13-23
09/26	Cardinals	S	1	0	1	0.0	0.0	0	0	0	0	0	0	0	0	0	0	0	0	0	0	0	0	0	0	0	L	19-31
09/30	at Bengals	Р	3	2	1	0.0	0.0	0	0	0	0	0	0	0	0	0	0	0	0	0	0	0	0	0	0	0	L	21-24
2021 TO	TALS	4-2	13	5	8	0.0	0.0	0	0	0	0	0	0	0	0	0	0	0	0	0	0	0	0	0	0	0	0-4	



						TΑ	CKLES	3			ΙN	ITERC	РΤ	IONS			0. F	UME	3			Τ			MIS	C		
DATE	OPPONENT	P/S	TK	S	Α	SK	YDS	TFL	YDS	QBH	NO	YDS	LG	TD	PD	FF	FR	TD	YDS	TK	S	Α	FF	FR	S	Α	W/L	SCORE
09/13	Colts	Р	2	2	0	0.0	0.0	0	0	0	0	0	0	0	0	0	0	0	0	0	0	0	0	0	0	0	W	27-20
09/20	at Titans	Р	3	0	3	0.0	0.0	0	0	0	0	0	0	0	0	0	0	0	0	0	0	0	0	0	0	0	L	30-33
09/24	Dolphins	Р	2	1	1	0.0	0.0	0	0	0	0	0	0	0	0	0	0	0	0	0	0	0	0	0	0	0	L	13-31
10/04	at Bengals	Р	5	1	4	0.0	0.0	0	0	2	0	0	0	0	0	0	0	0	0	0	0	0	0	0	0	0	L	25-33
10/11	at Texans	Р	1	0	1	0.0	0.0	0	0	0	0	0	0	0	0	0	0	0	0	0	0	0	0	0	0	0	L	14-30
10/18	Lions	S	2	1	1	0.0	0.0	0	0	0	0	0	0	0	0	0	0	0	0	0	0	0	0	0	0	0	L	16-34
10/25	at Chargers	S	8	4	4	0.0	0.0	1	1	2	0	0	0	0	0	0	0	0	0	0	0	0	0	0	0	0	L	29-39
11/08	Texans	S	1	0	1	0.0	0.0	0	0	0	0	0	0	0	0	0	1	0	0	0	0	0	0	0	0	0	L	25-27
11/15	at Packers	S	4	4	0	1.0	10.0	1	10	1	0	0	0	0	1	0	0	0	0	0	0	0	0	0	0	0	L	20-24
11/22	Steelers	S	1	0	1	0.0	0.0	0	0	0	0	0	0	0	0	0	0	0	0	0	0	0	0	0	0	0	L	3-27
11/29	Browns	S	1	1	0	0.0	0.0	0	0	0	0	0	0	0	0	0	0	0	0	0	0	0	0	0	0	0	L	25-27
12/06	at Vikings										П	NJURE	D R	ESER	VE												L	24-27+
12/13	Titans										Ш	NJURE	D R	ESER	VΕ												L	10-31
12/20	at Ravens										Ш	NJURE	D R	ESER	VΕ												L	14-40
12/27	Bears										Ш	NJURE	D R	ESER	VΕ												L	17-41
01/03	at Colts										Ш	NJURE	D R	ESER	VΕ												L	14-28
2020 TO	TALS	11-6	30	14	16	1.0	10.0	2	11	5	0	0	0	0	1	0	1	0	0	0	0	0	0	0	0	0	1-15	

<sup>+ -</sup> Overtime



# TRE HERNDON | 37





@ 423hern



@423hern



**POSITION: CORNERBACK** 

HT: 5-11 WT: 190 DOB: 3-5-1996

**COLLEGE: VANDERBILT** 

HOMETOWN: CHATTANOOGA, TENN.

ACQ: FA-'18 **EXP:** 4th YEAR

#### **KEY TRANSACTIONS**

Originally signed by Jacksonville as an undrafted rookie on 4/30/18

# PRO

#### 2021 (Jaguars)

- 9/30 at CIN: Started at nickel in his first game of the 2021 season... Recorded five solo tackles
- 9/26 vs. ARI: Inactive (knee) 9/19 vs. DEN: Inactive (knee)
- 9/12 at HOU: Inactive (knee)

#### 2020 (Jaguars)

- Saw action in all 16 games on the year, starting in 12... Amassed a career-high 76 tackles (64 solo), five passes defensed and 1.0 sack 11/22 vs. PIT: Started at cornerback and notched a season-high seven tackles and one pass defensed 12/13 vs. TEN: Started at cornerback, tying a career-best nine tackles (seven solo) and notched one pass defensed

#### 2019 (Jaguars)

- Appeared in all 16 games, making 14 starts and led the team in both passes defensed (13) and INTs (three)... Also amassed 54 tackles (41
- 9/15 at HOU: Recorded his first career start at cornerback, registering four tackles (three solo) and one pass defensed
- 12/22 at ATL: Started and posted three solo tackles, two passes defensed and one INT

#### 2018 (Jaguars)

- Tallied seven tackles (six solo) in 11 appearances
- 9/9 at NYG: Saw action on special teams and recorded one special teams tackle in his NFL debut

### COLLEGE

- Played both outside cornerback and nickel back for the Commodores
- Appeared in 48 career games with 36 starts and totaled 126 tackles (93 solo), 25 passes defensed, 2.5 tackles for a loss, 2.0 sacks and two INTs
- Started 29 consecutive games starting his sophomore to senior season

#### PERSONAI

- Three-year starter at East Hamilton (Chattanooga, Tenn.) High School where he helped the Hurricanes to a 10-3 record and 5A state playoffs in his senior year Named to Chattanooga Times-Free Press' "Best of Preps Team" and sportswriters' first-team all-state squad First football player from East Hamilton High School to sign a SEC scholarship Engaged to his fiancé, Treyleana, on July 17, 2021 Son of Sabrina and Willie Herndon Jr.

- Has two dogs, a hound mix named Rambo and an American bull dog named Ali Herndon, along with his fiancé, Treyleana, donated 10,000 meals to Feeding Northeast Florida to those in need during COVID-19

				TR	E HER	NDO	n's n	FL RE	GULA	R SEA	SON D	EFEN	ISIVE	STAI	S)	CS											
							TAC	KLES				11	NTERC	EPT	IONS	3		0. F	UMB	3			ST			MIS	SC
DATE	TEAM	GP	GS	TK	S	Α	TFL	YDS	SK	YDS	QBH	NO	YDS	LG	TD	PD	FF	FR	TD	YDS	ΤK	S	Α	FF	FR	S	Α
2018	Jaguars	11	0	7	6	1	0	0	0.0	0.0	0	0	0	0	0	0	0	0	0	0	6	4	2	0	0	0	0
2019	Jaguars	16	14	54	41	13	1	5	0.0	0.0	0	3	0	0	0	13	0	0	0	0	1	1	0	0	0	0	0
2020	Jaguars	16	12	76	64	12	4	16	1.0	8.0	2	0	0	0	0	5	0	0	0	0	0	0	0	0	0	0	0
2021	Jaguars	1	1	5	5	0	0	0	0.0	0.0	0	0	0	0	0	0	0	0	0	0	0	0	0	0	0	0	0
NFL TO	TALS	44	27	142	116	26	5	21	1.0	8.0	2	3	0	0	0	18	0	0	0	0	7	5	2	0	0	0	0

### SINGLE-GAME HIGHS: DEFENSIVE

**Total Tackles** 9 vs. Tennessee Titans, Dec 13, 2020

9 at Minnesota Vikings, Dec 06, 2020

...1 more at 9.

1.0 vs. Houston Texans, Nov 08, 2020

2 at Atlanta Falcons, Dec 22, 2019

2 at Indianapolis Colts, Nov 17, 2019 ...2 more at 2.

Tackles For Loss

Interceptions

**Special Teams Tackles** 

2 vs. Houston Texans, Nov 08, 2020

1 at Minnesota Vikings, Dec 06, 2020

...2 more at 1.

2 vs. New York Jets, Oct 27, 2019

1 at Atlanta Falcons, Dec 22, 2019

2 vs. Tennessee Titans, Sep 23, 2018 1 vs. New York Jets, Oct 27, 2019

...4 more at 1.



Sacks

**Passes Defensed** 

# 2021 GAME-BY-GAME REGULAR-SEASON STATISTICS (JAGUARS)

							KLES					ERCE					. FU					šΤ			MIS	С		
DATE	OPPONENT	P/S	TK	<b>S</b> .	A S	SK Y	DS T	FL \	YDS	QBH I	NO Y	DS L	G 1	TD F	D	FF I	FR 1	D '	YDS	TK	S.	A	FF	FR	S	Α	W/L	SCORE
09/12	at Texans											IN	4CT	IVE													L	21-37
09/19	Broncos											IN	4CT	IVE													L	13-23
09/26	Cardinals											IN	4CT	IVE													L	19-31
09/30	at Bengals	S	5	5	0 0	0.0	0.0	0	0	0	0	0	0	0	0	0	0	0	0	0	0	0	0	0	0	0	L	21-24
2021 TC	TALS	1-1	5	5	0 0	.0	0.0	0	0	0	0	0	0	0	0	0	0	0	0	0	0	0	0	0	0	0	0-4	
					2	2020	GAM	IE-BY	/-GAM	E REG	ULAR	SEAS	DN S	STAT	ISTI	ics (	JAG	JAR	S)									
						TΑ	CKLE	S			IN	TERC	PΤ	ONS			0. Fl	JMB				ST			MIS	С		
DATE	OPPONENT	P/S	TK	S	Α	SK	YDS	TFL	YDS	QBH	NO	YDS	LG	TD	PD	FF	FR	TD	YDS	ΤK	S	Α	FF	FR	S	Α	W/L	SCORE
09/13	Colts	S	4	4	0	0.0	0.0	0	0	0	0	0	0	0	1	0	0	0	0	0	0	0	0	0	0	0	W	27-20
09/20	at Titans	S	2	2	0	0.0	0.0	0	0	0	0	0	0	0	0	0	0	0	0	0	0	0	0	0	0	0	L	30-33
09/24	Dolphins	S	5	5	0	0.0	0.0	0	0	0	0	0	0	0	0	0	0	0	0	0	0	0	0	0	0	0	L	13-31
10/04	at Bengals	S	2	2	0	0.0	0.0	0	0	0	0	0	0	0	0	0	0	0	0	0	0	0	0	0	0	0	L	25-33
10/11	at Texans	S	6	6	0	0.0	0.0	0	0	0	0	0	0	0	0	0	0	0	0	0	0	0	0	0	0	0	L	14-30
10/18	Lions	Р	0	0	0	0.0	0.0	0	0	0	0	0	0	0	1	0	0	0	0	0	0	0	0	0	0	0	L	16-34
10/25	at Chargers	Р	5	3	2	0.0	0.0	0	0	0	0	0	0	0	0	0	0	0	0	0	0	0	0	0	0	0	L	29-39
11/08	Texans	Р	4	4	0	1.0	8.0	2	10	1	0	0	0	0	0	0	0	0	0	0	0	0	0	0	0	0	L	25-27
11/15	at Packers	Р	6	4	2	0.0	0.0	1	3	0	0	0	0	0	0	0	0	0	0	0	0	0	0	0	0	0	L	20-24
11/22	Steelers	S	7	7	0	0.0	0.0	0	0	0	0	0	0	0	1	0	0	0	0	0	0	0	0	0	0	0	L	3-27
11/29	Browns	S	4	2	2	0.0	0.0	0	0	0	0	0	0	0	0	0	0	0	0	0	0	0	0	0	0	0	L	25-27
12/06	at Vikings	S	9	8	1	0.0	0.0	1	3	0	0	0	0	0	1	0	0	0	0	0	0	0	0	0	0	0	L	24-27+
12/13	Titans	S	9	7	2	0.0	0.0	0	0	0	0	0	0	0	1	0	0	0	0	0	0	0	0	0	0	0	L	10-31
12/20	at Ravens	S	3	2	1	0.0	0.0	0	0	0	0	0	0	0	0	0	0	0	0	0	0	0	0	0	0	0	L	14-40
12/27	Bears	S	2	1	1	0.0	0.0	0	0	1	0	0	0	0	0	0	0	0	0	0	0	0	0	0	0	0	L	17-41
01/03	at Colts	S	8	7	1	0.0	0.0	0	0	0	0	0	0	0	0	0	0	0	0	0	0	0	0	0	0	0	L	14-28
2020 TO	TALS	16-12	76	64	12	1.0	8.0	4	16	2	0	0	0	0	5	0	0	0	0	0	0	0	0	0	0	0	1-15	

+ - Overtime



# JACOB HOLLISTER | 86



**POSITION: TIGHT END** 

HT: 6-4 WT: 245 DOB: 11-18-1993

**COLLEGE: WYOMING** 

HOMETOWN: BEAVERTON, ORE.

ACQ: FA-'21 **EXP:** 4th YEAR

# **KEY TRANSACTIONS**

- Originally signed by New England as an undrafted free agent on 5/5/17
  Traded to Seattle on 4/29/19
  Signed to Seattle's practice squad on 9/1/19
  Signed by Seattle on 10/12/19
  Signed by Buffalo as an unrestricted free agent on 3/22/21

- Claimed by Jacksonville on 9/3/21

#### PRO

# 2021 (Jaguars)

- 9/30 at CIN: Saw action at tight end and recorded one reception for 5 yards 9/26 vs. ARI: Started at tight end and recorded two catches for 15 yards in Jaguars debut 9/19 vs. DEN: Inactive
- 9/12 at HOU: Inactive

#### 2020 (Seahawks)

- Played in 16 games (five starts) and hauled in 25 receptions for 209 yards and three touchdowns
   11/08 at Buf: Recorded five receptions for 60 yards

#### 2019 (Seahawks)

- Appeared in 11 games (three starts) and recorded 41 receptions for 349 yards and three touchdowns
- 12/22 Ari: Recorded a career-high 64 yards on five receptions

#### 2018 (Patriots)

Saw action in eight games (one start) and hauled in four receptions for 52 yards

Played in 15 games (one start) and recorded four receptions for 42 yards

- Played in 30 games at Wyoming and caught 75 passes for 1,114 yards and 12 TDs
- As a senior, caught 32 passes for 515 yards and seven TDs
   Earned first-team all conference honors at Arizona Western Junior College

- Helped lead Mountain View (Bend, Ore.) High School to the 5A state championship as the team's quarterback during senior season, giving the city of Bend its first state title since 1940.
   Born in Bend, Ore.

# REGULAR SEASON COMPARISON: RECEIVING - TENNESSEE TITANS

DATE OPP	W/L GP/GS	REC	YDS.	AVG.	TD	LG	TGTS	YAC
11/11/18 NE @ TEN	L P	1	17	17.0	0	17	2	4
TOTALS	0/1 1/0	1	17	17.0	0	17	2	4

#### POSTSEASON COMPARISON: RECEIVING - TENNESSEE TITANS

DATE OPP	W/L	GP/GS	REC	YDS.	AVG.	TD	LG	TGTS	YAC
1/13/18 NE vs. TEN	W	Р	1	0	0.0	0	0	1	7
TOTALS	1/0	1/0	1	0	0.0	0	0	1	7

			JACOB	HOLLISTER'	'S NFL REGU	LAR SEASON	RUSHING/	RECEIVING	G STATISTIC	23			
					REC	EIVING				RU:	SHING		
DATE	TEAM	GP	GS	NO.	YDS.	AVG.	LG	TD	NO.	YDS.	AVG.	LG	TD
2017	Patriots	15	1	4	42	10.5	19	0	1	5	5.0	5	0
2018	Patriots	8	1	4	52	13.0	23	0	0	0	0.0	0	0
2019	Seahawks	11	3	41	349	8.5	22	3	0	0	0.0	0	0
2020	Seahawks	16	5	25	209	8.4	20	3	0	0	0.0	0	0
2021	Jaguars	2	1	3	20	6.7	9	0	0	0	0.0	0	0
NFL TO	TALS	52	11	77	672	8.7	23	6	1	5	5.0	5	0



			JACO	IB HOLLISTE	R'S NFL POS	STSEASON R	USHING/RE	CEIVING S	STATISTICS				
					REC	EIVING				RU:	SHING		
DATE	TEAM	GP	GS	NO.	YDS.	AVG.	LG	TD	NO.	YDS.	AVG.	LG	TD
2017	Patriots	1	0	1	0	0.0	0	0	0	0	0.0	0	0
2018	Patriots	0	0	0	0	0.0	0	0	0	0	0.0	0	0
2019	Seahawks	2	2	7	63	9.0	19	0	0	0	0.0	0	0
2020	Seahawks	1	1	0	0	0.0	0	0	0	0	0.0	0	0
NFL TO	TALS	4	3	8	63	7.9	19	0	0	0	0.0	0	0

			JACOB H	HOLLISTER'S I	NFL REGUL <i>i</i>	AR SEASON	RETURN STA	ATISTICS				
			KICKOFF	RETURNS					PUNT RETU	RNS		
DATE	TEAM	RET.	YDS.	AVG.	LG	TD	NO.	FC	YDS.	AVG.	LG	TD
2017	Patriots	0	0	0.0	0	0	0	0	0	0.0	0	0
2018	Patriots	0	0	0.0	0	0	0	0	0	0.0	0	0
2019	Seahawks	0	0	0.0	0	0	0	0	0	0.0	0	0
2020	Seahawks	0	0	0.0	0	0	0	0	0	0.0	0	0
2021	Jaguars	0	0	0.0	0	0	0	0	0	0.0	0	0
NFL TO	TALS	0	0	0.0	0	0	0	0	0	0.0	0	0

			JACOI	B HOLLISTER'S	S NFL POST	SEASON R	ETURN STAT	ISTICS				
			KICKOFF	RETURNS					PUNT RETU	RNS		
DATE	TEAM	RET.	YDS.	AVG.	LG	TD	NO.	FC	YDS.	AVG.	LG	TD
2017	Patriots	0	0	0.0	0	0	0	0	0	0.0	0	0
2018	Patriots	0	0	0.0	0	0	0	0	0	0.0	0	0
2019	Seahawks	0	0	0.0	0	0	0	0	0	0.0	0	0
2020	Seahawks	0	0	0.0	0	0	0	0	0	0.0	0	0
NFL TO	TALS	0	0	0.0	0	0	0	0	0	0.0	0	0

# SINGLE-GAME HIGHS: RUSHING/RECEIVING

Rush Attempts Rushing Yards Longest Runs	1 vs. Buffalo Bills, Dec 24, 2017 5 vs. Buffalo Bills, Dec 24, 2017 5 vs. Buffalo Bills, Dec 24, 2017	Receiving TDs	2 vs. Tampa Bay Buccaneers, Nov 03, 2019 1 vs. Los Angeles Rams, Dec 27, 2020 3 more at 1.
Receptions	8 at San Francisco 49ers, Nov 11, 2019 6 vs. Minnesota Vikings, Dec 02, 2019	All-Purpose Yards	64 vs. Arizona Cardinals, Dec 22, 2019 62 at San Francisco 49ers, Nov 11, 2019
Receiving Yards	64 vs. Arizona Cardinals, Dec 22, 2019 62 at San Francisco 49ers, Nov 11, 2019	Special Teams Tackles	1 vs. Los Angeles Rams, Dec 27, 2020 1 at Philadelphia Eagles, Nov 30, 2020
Longest Receptions	23 at Jacksonville Jaguars, Sep 16, 2018		9 more at 1.
	22 vs. Tampa Bay Buccaneers, Nov 03, 2019	Miscellaneous Tackles	1 vs. Arizona Cardinals, Dec 22, 2019
		Most TDs	2 vs. Tampa Bay Buccaneers, Nov 03, 2019 1 vs. Los Angeles Rams, Dec 27, 2020 3 more at 1.
		Receiving Average	12.8 vs. Arizona Cardinals, Dec 22, 2019 12.0 at Buffalo Bills, Nov 08, 2020
	CINCLE CAME INCHE	DOCTOFACON, DECENDING	

# SINGLE-GAME HIGHS - POSTSEASON: RECEIVING

Receptions	5 at Green Bay Packers, Jan 12, 2020	Longest Receptions	19 at Green Bay Packers, Jan 12, 2020
Receiving Yards	2 at Philadelphia Eagles, Jan 05, 2020 47 at Green Bay Packers, Jan 12, 2020 16 at Philadelphia Eagles, Jan 05, 2020	All-Purpose Yards	11 at Green Bay Packers, Jan 12, 2020 47 at Green Bay Packers, Jan 12, 2020 16 at Philadelphia Eagles, Jan 05, 2020

				RECI	EIVING				RU:	SHING				
DATE	OPPONENT	P/S	NO.	YDS.	AVG.	LG	TD	NO.	YDS.	AVG.	LG	TD	W/L	SCORE
09/12	at Texans						INACTIV	Æ					L	21-37
09/19	Broncos						INACTIV	Æ					L	13-23
09/26	Cardinals	S	2	15	7.5	9	0	0	0	0.0	0	0	L	19-31
09/30	at Bengals	Р	1	5	5.0	5	0	0	0	0.0	0	0	L	21-24
2021 TO	TALS	2-1	3	20	6.7	9	0	0	0	0.0	0	0	0-4	



# 2020 GAME-BY-GAME REGULAR-SEASON STATISTICS (SEAHAWKS)

				REC	EIVING				RUS	SHING				
DATE	OPPONENT	P/S	NO.	YDS.	AVG.	LG	TD	NO.	YDS.	AVG.	LG	TD	W/L	SCORE
09/13	at Falcons	Р	1	9	9.0	9	0	0	0	0.0	0	0	W	38-25
09/20	Patriots	Р	0	0	0.0	0	0	0	0	0.0	0	0	W	35-30
09/27	Cowboys	Р	1	1	1.0	1t	1	0	0	0.0	0	0	W	38-31
10/04	at Dolphins	Р	0	0	0.0	0	0	0	0	0.0	0	0	W	31-23
10/11	Vikings	Р	0	0	0.0	0	0	0	0	0.0	0	0	W	27-26
10/25	at Cardinals	Р	3	22	7.3	17	0	0	0	0.0	0	0	L	34-37+
11/01	49ers	Р	1	6	6.0	6	0	0	0	0.0	0	0	W	37-27
11/08	at Bills	S	5	60	12.0	19	0	0	0	0.0	0	0	L	34-44
11/15	at Rams	Р	1	6	6.0	6	0	0	0	0.0	0	0	L	16-23
11/19	Cardinals	Р	2	14	7.0	9	0	0	0	0.0	0	0	W	28-21
11/30	at Eagles	S	2	11	5.5	8	0	0	0	0.0	0	0	W	23-17
12/06	Giants	Р	3	20	6.7	10	0	0	0	0.0	0	0	L	12-17
12/13	Jets	Р	1	20	20.0	20	0	0	0	0.0	0	0	W	40-3
12/20	at Washington	S	2	17	8.5	10t	1	0	0	0.0	0	0	W	20-15
12/27	Rams	S	2	17	8.5	13t	1	0	0	0.0	0	0	W	20-9
01/03	at 49ers	S	1	6	6.0	6	0	0	0	0.0	0	0	W	26-23
2020 TO	DTALS	16-5	25	209	8.4	20	3	0	0	0.0	0	0	12-4	

<sup>+ -</sup> Overtime

# 2020 GAME-BY-GAME POSTSEASON STATISTICS (SEAHAWKS)

				REC	EIVING				RU:	SHING				
DATE	OPPONENT	P/S	NO.	YDS.	AVG.	LG	TD	NO.	YDS.	AVG.	LG	TD	W/L	SCORE
01/09	Rams	S	0	0	0.0	0	0	0	0	0.0	0	0	L	20-30
2020 TO	OTALS	1-1	0	0	0.0	0	0	0	0	0.0	0	0	0-1	



# CARLOS HYDE 24



@elguapo

**POSITION: RUNNING BACK** 

HT: 6-0 WT: 230 DOB: 9-20-1990

**COLLEGE: OHIO STATE** 

**HOMETOWN: CINCINNATI, OHIO** 

ACQ: UFA (SEA)-'21 **EXP:** 8th YEAR

#### **TRANSACTIONS**

Originally drafted by San Francisco in the second round (57th overall) of the 2014 draft

Signed with Cleveland as unresricted free agent in 2018 Traded to Jacksonville on 10/20/18

Signed by Kansas City as a free agent on 3/11/19
 Traded to Houston on 8/31/19

Signed by Seattle as a free agent on 5/28/20 Signed by Jacksonville as a free agent on 3/15/21

#### PRO

#### 2021 (Jaguars)

• 9/30 at CIN: Inactive (shoulder)

9/26 vs. ARI: Saw action at running back and rushed for 44 yards on eight carries (5.5 avg)

9/19 vs. DEN: Saw action at running back... Rushed two times for 7 yards

9/12 at HOU: Rushed nine times for a team-high 44 yards (4.9 avg) in Week 1

#### 2020 (Seahawks)

Played in 10 games with one start and finished the year with 356 yards on 81 carries... Also hauled in 16 receptions for 93 yards 10/25 at ARI: Posted a season high with 68 yards rushing on 15 carries with a 24-yard TD run 12/20 at WAS: Rushed twice for 55 yards, including a Seahawks season-long, 50-yard TD run

#### 2019 (Texans)

Started 14 of 16 games

Recorded a career-high 1,070 rushing yards with six touchdowns on 245 carries

Became the fifth player in Texans history to record 1,000 rushing yards in a season and the first since Lamar Miller in 2016.

# 2018 (Browns & Jaguars)

Played in 14 games with seven starts including two as a Jaguar

Had 571 yards rushing on 172 attempts to go along with 10 receptions for 33 yards

#### 2017 (49ers)

 Started all 16 games and rushed for 938 yards and a career-high eight TDs on 240 carries, while setting career highs in catches (59) and receiving yards (350)

#### 2016 (49ers)

 Started all 13 games in which he appeared and set career highs in attempts (217), yards (988), and TDs (6)... He has also set career highs with 27 receptions for 163 yds. and 3 TDs

### 2015 (49ers)

Played and started in seven games before being placed on injured reserve
 Finished the year with 470 yards on 115 attempts and 11 receptions for 53 yards

#### 2014 (49ers)

Played in 14 games as a rookie

Concluded his first year with 333 yards rushing on 83 carries and four TDs

Also had 12 catches for 68 yards

 Spent four seasons (2010-13) at Ohio State and played in 41 games for the Buckeyes
 Finished his collegiate career with 3,198 yards and 37 touchdowns on 523 carries, while adding 34 receptions for 271 yards and four scores

Ended his senior season with nine consecutive performances of 100-plus yards

Named the Big Ten Conference's Ameche-Dayne Running Back of the Year Earned Second Team All-America honors from CBS Sports and was selected First-Team All-Big Ten in his final season

#### PERSONAL

- Attended Princeton (Ohio) High School, and moved to Naples, Fla. following his freshman year and finished high school at Naples High
- Rushed for 1,653 yards and 16 touchdowns as a senior at Naples, earning the Naples Daily News Broxson Award as its Player of the Year Also awarded the Ft. Myers News-Press Southwest Florida Player of the Year

Lettered in track and basketball



			CARI	OS HYDE'S N	IFL REGULAR	SEASON RU	SHING/RE	CEIVING S	TATISTICS				
					RUS	HING				REC	EIVING		
DATE	TEAM	GP	GS	NO.	YDS.	AVG.	LG	TD	NO.	YDS.	AVG.	LG	TD
2014	49ers	14	0	83	333	4.0	28	4	12	68	5.7	16	0
2015	49ers	7	7	115	470	4.1	22	3	11	53	4.8	11	0
2016	49ers	13	13	217	988	4.6	47	6	27	163	6.0	19t	3
2017	49ers	16	16	240	938	3.9	61	8	59	350	5.9	18	0
2018	Browns	6	5	114	382	3.4	22	5	6	29	4.8	9	0
					Went from C	leveland to J	Jacksonvil	le.					
2018	Jaguars	8	2	58	189	3.3	19	0	4	4	1.0	6	0
2018	TOTAL	14	7	172	571	3.3	22	5	10	33	3.3	9	0
2019	Texans	16	14	245	1,070	4.4	58	6	10	42	4.2	14	0
2020	Seahawks	10	1	81	356	4.4	50t	4	16	93	5.8	18	0
2021	Jaguars	3	0	19	95	5.0	18	0	2	14	7.0	9	0
NFL TO	TALS	93	58	1,172	4,821	4.1	61	36	147	816	5.6	19T	3

			CA	RLOS HYDE	'S NFL POST	SEASON RUS	HING/REC	EIVING ST	ATISTICS				
					RU:	SHING				REC	EIVING		
DATE	TEAM	GP	GS	NO.	YDS.	AVG.	LG	TD	NO.	YDS.	AVG.	LG	TD
2019	Texans	2	1	29	92	3.2	8	0	4	23	5.8	10	1
2020	Seahawks	1	0	4	5	1.3	3	0	0	0	0.0	0	0
NFL TO	TALS	3	1	33	97	2.9	8	0	4	23	5.8	10	1

			CARLO	IS HYDE'S NF	L REGULAR	SEASON R	ETURN STAT	ISTICS				
			KICKOFF	RETURNS					<b>PUNT RETU</b>	RNS		
DATE	TEAM	RET.	YDS.	AVG.	LG	TD	NO.	FC	YDS.	AVG.	LG	TD
2014	49ers	11	268	24.4	30	0	0	0	0	0.0	0	0
2015	49ers	0	0	0.0	0	0	0	0	0	0.0	0	0
2016	49ers	0	0	0.0	0	0	0	0	0	0.0	0	0
2017	49ers	0	0	0.0	0	0	0	0	0	0.0	0	0
2018	Browns	0	0	0.0	0	0	0	0	0	0.0	0	0
				Went fro	m Clevelar	nd to Jacks	onville.					
2018	Jaguars	0	0	0.0	0	0	0	0	0	0.0	0	0
2018	TOTAL	0	0	0.0	0	0	0	0	0	0.0	0	0
2019	Texans	0	0	0.0	0	0	0	0	0	0.0	0	0
2020	Seahawks	0	0	0.0	0	0	0	0	0	0.0	0	0
2021	Jaguars	0	0	0.0	0	0	0	0	0	0.0	0	0
NFL TO	TALS	11	268	24.4	30	0	0	0	0	0.0	0	0

			CAR	RLOS HYDE'S	NFL POSTSI	EASON RET	URN STATIS	TICS				
			KICKOFF	RETURNS					PUNT RETU	RNS		
DATE	TEAM	RET.	YDS.	AVG.	LG	TD	NO.	FC	YDS.	AVG.	LG	TD
2019	Texans	0	0	0.0	0	0	0	0	0	0.0	0	0
2020	Seahawks	0	0	0.0	0	0	0	0	0	0.0	0	0
NFL TO	TALS	0	0	0.0	0	0	0	0	0	0.0	0	0

# SINGLE-GAME HIGHS: RUSHING/RECEIVING

Rush Attempts	26 at Tennessee Titans, Dec 15, 2019	All-Purpose Yards	200 vs. New York Jets, Dec 11, 2016
	26 at Kansas City Chiefs, Oct 13, 2019		182 vs. Minnesota Vikings, Sep 14, 2015
	1 more at 26.	Kickoff Returns	4 vs. Washington, Nov 23, 2014
Rushing Yards	193 vs. New York Jets, Dec 11, 2016		3 vs. Seattle Seahawks, Nov 27, 2014
	168 vs. Minnesota Vikings, Sep 14, 2015		1 more at 3.
Longest Runs	61 at Seattle Seahawks, Sep 17, 2017	Kickoff Return Yards	98 vs. Washington, Nov 23, 2014
	58 at Jacksonville Jaguars, Nov 03, 2019		82 at New Orleans Saints, Nov 09, 2014
Rushing TDs	2 vs. New York Jets, Sep 20, 2018	Longest Kickoff Return	30 at New Orleans Saints, Nov 09, 2014
•	2 at Los Angeles Rams, Dec 31, 2017	_	29 vs. Washington, Nov 23, 2014
	5 more at 2.		1 more at 29.
Receptions	9 vs. Arizona Cardinals, Nov 05, 2017	Miscellaneous Tackles	1 vs. Indianapolis Colts, Nov 21, 2019
•	7 vs. Seattle Seahawks, Nov 26, 2017		1 at Kansas City Chiefs, Oct 13, 2019
Receiving Yards	84 vs. Arizona Cardinals, Nov 05, 2017		5 more at 1.
•	47 at Washington Football Team, Oct 15, 2017	Most TDs	2 vs. New York Jets, Sep 20, 2018
Longest Receptions	19t at Los Angeles Rams, Dec 24, 2016		2 at Los Angeles Rams, Dec 31, 2017
•	18 vs. Los Angeles Rams, Dec 27, 2020		5 more at 2.
	1 more at 18.	Rushing Average	11.4 vs. New York Jets, Dec 11, 2016
Receiving TDs	1 at Los Angeles Rams, Dec 24, 2016	3	8.4 at Jacksonville Jaguars, Nov 03, 2019
<b>.</b>	1 vs. New York Jets, Dec 11, 2016	Receiving Average	12.7 vs. Seattle Seahawks, Nov 27, 2014
	1 more at 1.		9.4 at Washington Football Team, Oct 15, 2017
			atag.a conbact realing out ro, 2017



# SINGLE-GAME HIGHS - POSTSEASON: RUSHING/RECEIVING

Rush Attempts 16 vs. Buffalo Bills, Jan 04, 2020

13 at Kansas City Chiefs, Jan 12, 2020

Rushing Yards 48 vs. Buffalo Bills, Jan 04, 2020 44 at Kansas City Chiefs, Jan 12, 2020

Longest Runs 8 vs. Buffalo Bills, Jan 04, 2020

7 at Kansas City Chiefs, Jan 12, 2020

...2 more at 7.

Receptions 3 at Kansas City Chiefs, Jan 12, 2020

1 vs. Buffalo Bills, Jan 04, 2020

Receiving Yards 18 at Kansas City Chiefs, Jan 12, 2020

5 vs. Buffalo Bills, Jan 04, 2020

Longest Receptions

All-Purpose Yards

**Receiving TDs** 

**Most TDs** 

10 at Kansas City Chiefs, Jan 12, 2020

6 at Kansas City Chiefs, Jan 12, 2020 1 vs. Buffalo Bills, Jan 04, 2020

1 vs. Buffalo Bills, Jan 04, 2020 62 at Kansas City Chiefs, Jan 12, 2020

53 vs. Buffalo Bills, Jan 04, 2020 1 vs. Buffalo Bills, Jan 04, 2020

100-YARD RUSHING GAMES (7): REGULAR SEASON

DATE	TEAM	ATT.	YDS.	AVG.	LG	TD
09/14/15	VIKINGS	26	168	6.5	18	2
09/25/16	at Seahawks	21	103	4.9	34	2
12/11/16	JETS	17	193	11.4	47	0
09/17/17	at Seahawks	15	124	8.3	61	0
10/13/19	at Chiefs	26	116	4.5	26	1
11/03/19	at Jaguars	19	160	8.4	58	0
12/15/19	at Titans	26	104	4.0	11	1

# 2021 GAME-BY-GAME REGULAR-SEASON STATISTICS (JAGUARS)

				RU:	SHING				RECI	EIVING				
DATE	OPPONENT	P/S	NO.	YDS.	AVG.	LG	TD	NO.	YDS.	AVG.	LG	TD	W/L	SCORE
09/12	at Texans	Р	9	44	4.9	13	0	2	14	7.0	9	0	L	21-37
09/19	Broncos	Р	2	7	3.5	6	0	0	0	0.0	0	0	L	13-23
09/26	Cardinals	Р	8	44	5.5	18	0	0	0	0.0	0	0	L	19-31
09/30	at Bengals						INACTIV	Æ					L	21-24
2021 TO	DTALS	3-0	19	95	5.0	18	0	2	14	7.0	9	0	0-4	

# 2020 GAME-BY-GAME REGULAR-SEASON STATISTICS (SEAHAWKS)

				RU	SHING				REC	EIVING				
DATE	OPPONENT	P/S	NO.	YDS.	AVG.	LG	TD	NO.	YDS.	AVG.	LG	TD	W/L	SCORE
09/13	at Falcons	Р	7	23	3.3	9	1	0	0	0.0	0	0	W	38-25
09/20	Patriots	Р	5	22	4.4	9	0	2	15	7.5	9	0	W	35-30
09/27	Cowboys	Р	4	12	3.0	4	0	1	11	11.0	11	0	W	38-31
10/04	at Dolphins					ON	INACTIVE	LIST					W	31-23
10/11	Vikings						INACTIV	Έ					W	27-26
10/25	at Cardinals	Р	15	68	4.5	24t	1	3	8	2.7	8	0	L	34-37+
11/01	49ers					ON	INACTIVE	LIST					W	37-27
11/08	at Bills					ON	INACTIVE	LIST					L	34-44
11/15	at Rams					ON	INACTIVE	ELIST					L	16-23
11/19	Cardinals	S	14	79	5.6	17	1	2	16	8.0	9	0	W	28-21
11/30	at Eagles	Р	15	22	1.5	8	0	2	7	3.5	7	0	W	23-17
12/06	Giants	Р	2	1	0.5	1	0	3	10	3.3	11	0	L	12-17
12/13	Jets	Р	15	66	4.4	18	0	0	0	0.0	0	0	W	40-3
12/20	at Washington	Р	2	55	27.5	50t	1	2	8	4.0	5	0	W	20-15
12/27	Rams	Р	2	8	4.0	6	0	1	18	18.0	18	0	W	20-9
01/03	at 49ers					ON	INACTIVE	LIST					W	26-23
2020 TO	OTALS	10-1	81	356	4.4	50T	4	16	93	5.8	18	0	12-4	

<sup>+ -</sup> Overtime

# 2020 GAME-BY-GAME POSTSEASON STATISTICS (SEAHAWKS)

					,									
				RUS	SHING				REC	EIVING				
DATE	OPPONENT	P/S	NO.	YDS.	AVG.	LG	TD	NO.	YDS.	AVG.	LG	TD	W/L	SCORE
01/09	Rams	Р	4	5	1.3	3	0	0	0	0.0	0	0	L	20-30
2020 T	OTALS	1-0	4	5	1.3	3	0	0	0	0.0	0	0	0-1	





# MYLES JACK 44



HT: 6-1 WT: 255 DOB: 9-3-1995

**COLLEGE: UCLA** 

HOMETOWN: SCOTTSDALE, ARIZ.

ACQ: D2-'16 **EXP:** 6th YEAR





# **KEY TRANSACTIONS**

Originally drafted by Jacksonville in the second round (36th overall) of the 2016 draft utilizing a pick obtained from Baltimore for Jaguars' second (38th overall) and fifth (146th overall)-round choices

#### PRO

#### 2021 (Jaguars)

Voted a team captain for the 2021 season 9/30 at CIN: Started at linebacker and tied a team-high with eight total tackles (two solo) 9/26 vs. ARI: Started at linebacker and recorded a team-high 10 total tackles (six solo)... It was the 14th time in his career that Jack recorded double-digit tackles

9/19 vs. DEN: Started at linebacker and finished the game tied for second on the team with six total tackles (three solo)... It was his 11th consecutive game with at least five total tackles

• 9/12 at HOU: Started at linebacker and led the team with nine total tackles (six solo) and one tackle for loss

#### 2020 (Jaguars)

 Started in all 14 games in which he appeared... Posted a career-best 118 tackles (72 solo), six tackles for loss, five passes defensed, 1.0 sack and one INT... Was one of five linebackers in the NFL with at least 115 tackles, two fumble recoveries and one INT on the season... Named team captain as voted on by his teammates

9/13 vs. IND: Started at linebacker and finished second on the team with 11 tackles... Tallied a second-quarter sack on QB Jacoby Brissett that stalled an Indianapolis drive at the Jacksonville 2-yard line

10/4 at CIN: Started at linebacker and tallied four tackles and an INT in which he wrestled the ball from TE Drew Sample in the end zone

11/8 vs. HOU: Started at linebacker and led the team with 11 tackles, including one tackle for loss and also added one forced fumble and one pass defensed

#### 2019 (Jaguars)

Started in 11 games before being placed on the reserve/injured list on Dec. 5 with a knee injury... Finished the season with 66 tackles (42 solo), four passes defensed, three tackles for loss, one INT and a 0.5 sack
 10/6 at CAR: Started and tallied a team-leading nine tackles (three solo), two passes defensed and one tackle for loss

10/20 at CIN: Started at middle linebacker, amassing five tackles, two passes defensed and his second career INT

#### 2018 (Jaguars)

Started all 16 games for the second consecutive season and recorded his first career 100-plus tackle season... Played every snap on defense in 2018 (1,020 snaps) and was one of three players in the NFL to play 100 percent of his team's defensive snaps (DEN S Justin Simmons & PHI S Malcolm Jenkins)

9/9 at NYG: Led the team with 10 tackles (seven solo) and added an INT, which he returned 32 yards for a TD

• 12/6 at TEN: Started at middle linebacker and led the team with a season-high 13 tackles (eight solo), including 1.0 sack

#### 2017 (Jaguars)

Reguarly started at strongside linebacker and played all three linebacker positions throughout the course of the year 9/10 at HOU: Started at strongside linebacker and led the team with 14 tackles (eight solo), including one tackle for loss 1/21 at N.E.: Started in the AFC Championship game and recorded seven tackles (six solo) and one forced fumble, which he also recovered

#### 2016 (Jaguars)

Played in all 16 games making 10 starts during his rookie year... Totaled 22 tackles (16 solo) **9/11 vs. G.B.**: Played in 12 snaps on special teams in NFL and team debut

10/2 vs. IND: Earned his first career start and made four tackles (three solo) and one pass defensed

Saw action on both sides of the ball in 29 career games and totaled 178 tackles (116 solo), 23 passes defensed, 15 tackles for a loss and two fumble recoveries defensively, while rushing 68 times for 387 yards and 11 TDs
Started all 13 games at linebacker in 2014 and was second on the team with 88 tackles, eight for loss and seven passes defended, while

rushing 28 times for 113 yards and three TDs Named Second-Team All-Pac 12 in 2014

Named both Offensive and Defensive Freshman of the Year in the Pac-12 by the coaches after posting 75 tackles, 11 passes defensed and two INTs, while rushing for 267 yards and seven TDs on 38 attempts

Finalist for the Paul Hornung Award as the nation's most versatile player in 2013

### **PERSONA**

A four-star recruit from Bellevue (Wash.) High School, according to both Scout.com and Rivals.com

Ranked as the nation's No. 4 outside linebacker and No. 1 in the west
Also played running back in high school for an offense that averaged more than 46 points per game his senior season

Selected to play in the U.S. Army All-American game, where he posted five tackles

Earned letters in track (three) and basketball (one)

In 2019, paid the electric bills for elderly residents in 31 homes around the Jacksonville community through a one-time donation to the Jacksonville Electric Authority



2021 JACKSONVILLE JAGUARS WEEKLY RELEASE

				M	YLES	JACK	'S NF	L REG	ULAR	SEAS	ON DE	FENS	SIVE S	TATIS	TICS	3											
							TAC	KLES					NTER	CEPTI	ONS			0. F	UME	3			ST			MIS	SC
DATE	TEAM	GP	GS	TK	S	Α	TFL	YDS	SK	YDS	QBH	NO	YDS	LG	TD	PD	Ħ	FR	TD	YDS	TK	S	Α	FF	FR	S	Α
2016	Jaguars	16	10	22	16	6	1	1	0.5	0.0	2	0	0	0	0	2	0	0	0	0	2	2	0	0	0	0	0
2017	Jaguars	16	16	90	66	24	5	11	2.0	11.5	5	0	0	0	0	3	0	1	1	81	0	0	0	0	0	0	0
2018	Jaguars	16	16	107	75	32	1	11	2.5	15.0	4	1	32	32t	1	1	1	1	0	0	0	0	0	0	0	0	0
2019	Jaguars	11	11	66	42	24	3	13	0.5	4.0	2	1	14	14	0	4	0	0	0	0	0	0	0	0	0	0	0
2020	Jaguars	14	14	118	72	46	6	11	1.0	6.0	2	1	0	0	0	5	1	2	0	16	0	0	0	0	0	0	0
2021	Jaguars	4	4	33	17	16	1	4	0.0	0.0	0	0	0	0	0	0	0	0	0	0	0	0	0	0	0	0	0
NFL TO	TALS	77	71	436	288	148	17	51	6.5	36.5	15	3	46	32T	1	15	2	4	1	97	2	2	0	0	0	0	0

					MY	LES	JACI	('S NF	L PO	STSEA	SON D	HHN	SIVE S	TAT	STIC	S											
							TA	CKLE	S				NTERC	EPT	IONS	3		0. F	UME	3			ST			MI	SC
DATE	TEAM	GP	GS	TK	S	Α	TFL	YDS	SK	YDS	QBH	NO	YDS	LG	TD	PD	FF	FR	D	YDS	TK	S	Α	FF	FR	S	Α
2017	Jaguars	3	3	19	16	3	2	8	1.0	7.0	2	1	0	0	0	3	1	1	0	0	0	0	0	0	0	0	0
NFL TO	TALS	3	3	19	16	3	2	8	1.0	7.0	2	1	0	0	0	3	1	1	0	0	0	0	0	0	0	0	0

# SINGLE-GAME HIGHS: DEFENSIVE

	SINULL UAI	IL IIIUIIU. DLI LINUIVL	
Total Tackles	14 at Houston Texans, Sep 10, 2017 13 at Tennessee Titans, Dec 06, 2018	Tackles For Loss	1 at Houston Texans, Sep 12, 2021 1 vs. Tennessee Titans, Dec 13, 2020
Sacks	1.0 vs. Indianapolis Colts, Sep 13, 2020		15 more at 1.
	1.0 at Tennessee Titans, Dec 06, 20183 more at 1.0.	Interceptions	1 at Cincinnati Bengals, Oct 04, 2020 1 at Cincinnati Bengals, Oct 20, 2019
Passes Defensed	2 at Cincinnati Bengals, Oct 20, 2019		1 more at 1.
	2 at Carolina Panthers, Oct 06, 2019	Interception Return Yar	ds 32 at New York Giants, Sep 09, 2018
Forced Fumbles	1 vs. Houston Texans, Nov 08, 2020		14 at Cincinnati Bengals, Oct 20, 2019
	1 at Buffalo Bills, Nov 25, 2018	Special Teams Tackles	1 vs. Houston Texans, Nov 13, 2016
Fumble Recoveries	1 at Minnesota Vikings, Dec 06, 2020 1 at Green Bay Packers, Nov 15, 2020 2 more at 1.		1 at Chicago Bears, Oct 16, 2016
	SINGLE-GAME HIGH	S - POSTSEASON: DEFENSIVE	
Total Tackles	7 at New England Patriots, Jan 21, 2018 6 at Pittsburgh Steelers, Jan 14, 2018 1 more at 6.	Tackles For Loss 1	at New England Patriots, Jan 21, 2018 at Pittsburgh Steelers, Jan 14, 2018 vs. Buffalo Bills, Jan 07, 2018
Sacks	1.0 vs. Buffalo Bills, Jan 07, 2018		at Pittsburgh Steelers, Jan 14, 2018

# 2021 GAME-BY-GAME REGULAR-SEASON STATISTICS (JAGUARS)

						TΑ	NTERC	EPT	ONS			0. F	UME	}			Τ			MIS	С							
DATE	OPPONENT	P/S	TK	S	Α	SK	YDS	TFL	YDS	QBH	NO	YDS	LG	TD	PD	FF	FR	TD	YDS	TK	S	A	FF	FR	S	Α	W/L	SCORE
09/12	at Texans	S	9	6	3	0.0	0.0	1	4	0	0	0	0	0	0	0	0	0	0	0	0	0	0	0	0	0	L	21-37
09/19	Broncos	S	6	3	3	0.0	0.0	0	0	0	0	0	0	0	0	0	0	0	0	0	0	0	0	0	0	0	L	13-23
09/26	Cardinals	S	10	6	4	0.0	0.0	0	0	0	0	0	0	0	0	0	0	0	0	0	0	0	0	0	0	0	L	19-31
09/30	at Bengals	S	8	2	6	0.0	0.0	0	0	0	0	0	0	0	0	0	0	0	0	0	0	0	0	0	0	0	L	21-24
2021 TO	OTALS	4-4	33	17	16	0.0	0.0	1	4	0	0	0	0	0	0	0	0	0	0	0	0	0	0	0	0	0	0-4	



**Passes Defensed** 

**Forced Fumbles** 

2 vs. Buffalo Bills, Jan 07, 2018 1 at Pittsburgh Steelers, Jan 14, 2018 1 at New England Patriots, Jan 21, 2018

# 2020 GAME-BY-GAME REGULAR-SEASON STATISTICS (JAGUARS)

						TAC	CKLES				IN	TERC	PΤ	ONS			0. Fl	JMB	}		5	Τ			MIS	С		
DATE	OPPONENT	P/S	TK	S	Α	SK	YDS	TFL	YDS	QBH	NO	YDS	LG	TD	PD	FF	FR	TD	YDS	TK	S.	A F	FF	R	S	Α	W/L	SCORE
09/13	Colts	S	11	8	3	1.0	6.0	1	6	2	0	0	0	0	0	0	0	0	0	0	0	0	0	0	0	0	W	27-20
09/20	at Titans	S	11	5	6	0.0	0.0	0	0	0	0	0	0	0	1	0	0	0	0	0	0	0	0	0	0	0	L	30-33
09/24	Dolphins	S	11	7	4	0.0	0.0	0	0	0	0	0	0	0	0	0	0	0	0	0	0	0	0	0	0	0	L	13-31
10/04	at Bengals	S	4	3	1	0.0	0.0	0	0	0	1	0	0	0	1	0	0	0	0	0	0	0	0	0	0	0	L	25-33
10/11	at Texans											INA	CTI	VE													L	14-30
10/18	Lions	S	4	3	1	0.0	0.0	1	1	0	0	0	0	0	0	0	0	0	0	0	0	0	0	0	0	0	L	16-34
10/25	at Chargers											INA	CTI	VE													L	29-39
11/08	Texans	S	11	6	5	0.0	0.0	1	2	0	0	0	0	0	1	1	0	0	0	0	0	0	0	0	0	0	L	25-27
11/15	at Packers	S	8	3	5	0.0	0.0	0	0	0	0	0	0	0	0	0	1	0	16	0	0	0	0	0	0	0	L	20-24
11/22	Steelers	S	5	3	2	0.0	0.0	1	0	0	0	0	0	0	0	0	0	0	0	0	0	0	0	0	0	0	L	3-27
11/29	Browns	S	9	3	6	0.0	0.0	1	1	0	0	0	0	0	0	0	0	0	0	0	0	0	0	0	0	0	L	25-27
12/06	at Vikings	S	11	6	5	0.0	0.0	0	0	0	0	0	0	0	0	0	1	0	0	0	0	0	0	0	0	0	L	24-27+
12/13	Titans	S	10	7	3	0.0	0.0	1	1	0	0	0	0	0	0	0	0	0	0	0	0	0	0	0	0	0	L	10-31
12/20	at Ravens	S	10	7	3	0.0	0.0	0	0	0	0	0	0	0	1	0	0	0	0	0	0	0	0	0	0	0	L	14-40
12/27	Bears	S	8	6	2	0.0	0.0	0	0	0	0	0	0	0	0	0	0	0	0	0	0	0	0	0	0	0	L	17-41
01/03	at Colts	S	5	5	0	0.0	0.0	0	0	0	0	0	0	0	1	0	0	0	0	0	0	0	0	0	0	0	L	14-28
2020 TO	TALS	14-14	118	72	46	1.0	6.0	6	11	2	1	0	0	0	5	1	2	0	16	0	0	0	0	0	0	0	1-15	

<sup>+ -</sup> Overtime

# 2019 GAME-BY-GAME REGULAR-SEASON STATISTICS (JAGUARS)

							~~~														_	_		_		_		
						TA	CKLE	5			IN	TERC	EPI	ONS			0. F	UME	3			šΤ			MIS	С		
DATE	OPPONENT	P/S	TK	S	A	SK	YDS	TFL	YDS	QBH	NO	YDS	LG	TD	PD	FF	FR	TD	YDS	TK	S	Α	FF	FR	S	Α	W/L	SCORE
09/08	Chiefs	S	2	2	0	0.0	0.0	0	0	0	0	0	0	0	0	0	0	0	0	0	0	0	0	0	0	0	L	26-40
09/15	at Texans	S	7	4	3	0.5	4.0	0	0	1	0	0	0	0	0	0	0	0	0	0	0	0	0	0	0	0	L	12-13
09/19	Titans	S	2	2	0	0.0	0.0	1	1	0	0	0	0	0	0	0	0	0	0	0	0	0	0	0	0	0	W	20-7
09/29	at Broncos	S	6	3	3	0.0	0.0	0	0	0	0	0	0	0	0	0	0	0	0	0	0	0	0	0	0	0	W	26-24
10/06	at Panthers	S	9	3	6	0.0	0.0	1	12	0	0	0	0	0	2	0	0	0	0	0	0	0	0	0	0	0	L	27-34
10/13	Saints	S	8	3	5	0.0	0.0	0	0	0	0	0	0	0	0	0	0	0	0	0	0	0	0	0	0	0	L	6-13
10/20	at Bengals	S	5	3	2	0.0	0.0	0	0	0	1	14	14	0	2	0	0	0	0	0	0	0	0	0	0	0	W	27-17
10/27	Jets	S	4	3	1	0.0	0.0	0	0	0	0	0	0	0	0	0	0	0	0	0	0	0	0	0	0	0	W	29-15
11/03	Texans	S	7	6	1	0.0	0.0	0	0	0	0	0	0	0	0	0	0	0	0	0	0	0	0	0	0	0	L	3-26
11/17	at Colts	S	9	7	2	0.0	0.0	0	0	1	0	0	0	0	0	0	0	0	0	0	0	0	0	0	0	0	L	13-33
11/24	at Titans	S	7	6	1	0.0	0.0	1	0	0	0	0	0	0	0	0	0	0	0	0	0	0	0	0	0	0	L	20-42
12/01	Buccaneers											IN	ACT	IVE													L	11-28
12/08	Chargers											DID	NOT	PLA'	Υ												L	10-45
12/15	at Raiders											DID	NOT	PLA'	Υ												W	20-16
12/22	at Falcons										11	<b>I</b> JURI	ED R	ESE	RVE												L	12-24
12/29	Colts										11	IJURI	ED R	ESEF	RVE												W	38-20
2010 TO	TALC	11_11	//	12	21	0.5	<b>4 0</b>	2	12	2		1/	1.6	0	-	0	0	0	0	^	0	^	^	•	0	•	4-10	

						TA	CKLES				П	NTERC	EPTI	ONS			0. F	UME	}		S	Т		MIS	SC		
DATE	OPPONENT	P/S	TK	S	Α	SK	YDS '	TFL	YDS	QBH	NO	YDS	LG	TD	PD	FF	FR	TD	YDS	TK	S A	FF	FR	S	Α	W/L	SCORE
09/09	at Giants	S	10	7	3	0.0	0.0	0	0	0	1	32	32	1	1	0	0	0	0	0	0 0	0	0	0	0	W	20-15
09/16	Patriots	S	8	7	1	0.0	0.0	0	0	0	0	0	0	0	0	0	0	0	0	0	0 0	0	0	0	0	W	31-20
09/23	Titans	S	3	2	1	0.0	0.0	0	0	0	0	0	0	0	0	0	0	0	0	0	0 0	0	0	0	0	L	6-9
09/30	Jets	S	5	4	1	0.0	0.0	0	0	0	0	0	0	0	0	0	0	0	0	0	0 0	0	0	0	0	W	31-12
10/07	at Chiefs	S	10	5	5	0.0	0.0	0	0	0	0	0	0	0	0	0	0	0	0	0	0 0	0	0	0	0	L	14-30
10/14	at Cowboys	S	5	3	2	0.0	0.0	0	0	0	0	0	0	0	0	0	0	0	0	0	0 0	0	0	0	0	L	7-40
10/21	Texans	S	6	5	1	0.0	0.0	0	0	0	0	0	0	0	0	0	0	0	0	0	0 0	0	0	0	0	L	7-20
10/28	Eagles	S	5	2	3	1.0	11.0	1	11	1	0	0	0	0	0	0	0	0	0	0	0 0	0	0	0	0	L	18-24
11/11	at Colts	S	3	3	0	0.0	0.0	0	0	0	0	0	0	0	0	0	0	0	0	0	0 0	0	0	0	0	L	26-29
11/18	Steelers	S	1	1	0	0.0	0.0	0	0	0	0	0	0	0	0	0	0	0	0	0	0 0	0	0	0	0	L	16-20
11/25	at Bills	S	4	3	1	0.0	0.0	0	0	1	0	0	0	0	0	1	0	0	0	0	0 0	0	0	0	0	L	21-24
12/02	Colts	S	10	7	3	0.0	0.0	0	0	0	0	0	0	0	0	0	1	0	0	0	0 0	0	0	0	0	W	6-0
12/06	at Titans	S	13	8	5	1.0	0.0	0	0	1	0	0	0	0	0	0	0	0	0	0	0 0	0	0	0	0	L	9-30
12/16	Washington	S	6	5	1	0.0	0.0	0	0	0	0	0	0	0	0	0	0	0	0	0	0 0	0	0	0	0	L	13-16
12/23	at Dolphins	S	8	7	1	0.0	0.0	0	0	0	0	0	0	0	0	0	0	0	0	0	0 0	0	0	0	0	W	17-7
12/30	at Texans	S	10	6	4	0.5	4.0	0	0	1	0	0	0	0	0	0	0	0	0	0	0 0	0	0	0	0	L	3-20
2018 TO	TALS	16-16	107	75	32	2.5	15.0	1	11	4	1	32	32T	1	1	1	1	0	0	0	0 0	0	0	0	0	5-11	

# 2017 GAME-BY-GAME REGULAR-SEASON STATISTICS (JAGUARS)

						TΑ	CKLES	5			IN	TERCE	РΤ	ONS			). Fl	JMB	}			ST			MIS	С		
DATE	OPPONENT	P/S	TK	S	Α	SK	YDS	TFL	YDS	QBH	NO	YDS	LG	TD	PD	FF	FR	TD	YDS	TK	S	Α	FF	FR	S	Α	W/L	SCORE
09/10	at Texans	S	14	8	6	0.0	0.0	1	1	0	0	0	0	0	0	0	0	0	0	0	0	0	0	0	0	0	W	29-7
09/17	Titans	S	6	5	1	1.0	4.0	1	4	1	0	0	0	0	0	0	0	0	0	0	0	0	0	0	0	0	L	16-37
09/24	Ravens	S	4	4	0	0.0	0.0	0	0	0	0	0	0	0	0	0	0	0	0	0	0	0	0	0	0	0	W	44-7
10/01	at Jets	S	9	8	1	0.0	0.0	1	4	1	0	0	0	0	0	0	1	1	81	0	0	0	0	0	0	0	L	20-23+
10/08	at Steelers	S	9	5	4	0.0	0.0	0	0	0	0	0	0	0	0	0	0	0	0	0	0	0	0	0	0	0	W	30-9
10/15	Rams	S	6	5	1	0.0	0.0	1	1	0	0	0	0	0	0	0	0	0	0	0	0	0	0	0	0	0	L	17-27
10/22	at Colts	S	8	4	4	1.0	7.5	0	0	2	0	0	0	0	1	0	0	0	0	0	0	0	0	0	0	0	W	27-0
11/05	Bengals	S	1	1	0	0.0	0.0	0	0	0	0	0	0	0	0	0	0	0	0	0	0	0	0	0	0	0	W	23-7
11/12	Chargers	S	9	8	1	0.0	0.0	1	1	0	0	0	0	0	0	0	0	0	0	0	0	0	0	0	0	0	W	20-17+
11/19	at Browns	S	2	1	1	0.0	0.0	0	0	0	0	0	0	0	1	0	0	0	0	0	0	0	0	0	0	0	W	19-7
11/26	at Cardinals	S	3	3	0	0.0	0.0	0	0	0	0	0	0	0	0	0	0	0	0	0	0	0	0	0	0	0	L	24-27
12/03	Colts	S	5	3	2	0.0	0.0	0	0	0	0	0	0	0	0	0	0	0	0	0	0	0	0	0	0	0	W	30-10
12/10	Seahawks	S	6	5	1	0.0	0.0	0	0	0	0	0	0	0	0	0	0	0	0	0	0	0	0	0	0	0	W	30-24
12/17	Texans	S	2	1	1	0.0	0.0	0	0	0	0	0	0	0	1	0	0	0	0	0	0	0	0	0	0	0	W	45-7
12/24	at 49ers	S	3	3	0	0.0	0.0	0	0	0	0	0	0	0	0	0	0	0	0	0	0	0	0	0	0	0	L	33-44
12/31	at Titans	S	3	2	1	0.0	0.0	0	0	1	0	0	0	0	0	0	0	0	0	0	0	0	0	0	0	0	L	10-15
2017 TC	TALS	16-16	90	66	24	2.0	11.5	5	11	5	0	0	0	0	3	0	1	1	81	0	0	0	0	0	0	0	10-6	

<sup>+ -</sup> Overtime

						ΤA	CKLE	S			IN	TERC	EPTI	ONS			0. F	UMB				ST			MIS	С		
DATE	OPPONENT	P/S	TK	S	Α	SK	YDS	TFL	YDS	QBH	NO	YDS	LG	TD	PD	FF	FR	TD	YDS	TK	S	A	FF	FR	S	Α	W/L	SCORE
09/11	Packers	Р	0	0	0	0.0	0.0	0	0	0	0	0	0	0	0	0	0	0	0	0	0	0	0	0	0	0	L	23-27
09/18	at Chargers	Р	2	2	0	0.0	0.0	0	0	0	0	0	0	0	0	0	0	0	0	0	0	0	0	0	0	0	L	14-38
09/25	Ravens	Р	0	0	0	0.0	0.0	0	0	0	0	0	0	0	0	0	0	0	0	0	0	0	0	0	0	0	L	17-19
10/02	Colts	S	4	3	1	0.0	0.0	0	0	0	0	0	0	0	1	0	0	0	0	0	0	0	0	0	0	0	W	30-27
10/16	at Bears	S	1	1	0	0.0	0.0	0	0	0	0	0	0	0	0	0	0	0	0	1	1	0	0	0	0	0	W	17-16
10/23	Raiders	S	1	1	0	0.0	0.0	0	0	0	0	0	0	0	0	0	0	0	0	0	0	0	0	0	0	0	L	16-33
10/27	at Titans	S	0	0	0	0.0	0.0	0	0	0	0	0	0	0	0	0	0	0	0	0	0	0	0	0	0	0	L	22-36
11/06	at Chiefs	S	1	1	0	0.0	0.0	0	0	0	0	0	0	0	0	0	0	0	0	0	0	0	0	0	0	0	L	14-19
11/13	Texans	S	2	2	0	0.0	0.0	0	0	1	0	0	0	0	0	0	0	0	0	1	1	0	0	0	0	0	L	21-24
11/20	at Lions	Р	3	2	1	0.0	0.0	1	1	0	0	0	0	0	0	0	0	0	0	0	0	0	0	0	0	0	L	19-26
11/27	at Bills	S	5	2	3	0.5	0.0	0	0	1	0	0	0	0	0	0	0	0	0	0	0	0	0	0	0	0	L	21-28
12/04	Broncos	S	1	1	0	0.0	0.0	0	0	0	0	0	0	0	0	0	0	0	0	0	0	0	0	0	0	0	L	10-20
12/11	Vikings	Р	1	0	1	0.0	0.0	0	0	0	0	0	0	0	0	0	0	0	0	0	0	0	0	0	0	0	L	16-25
12/18	at Texans	Р	1	1	0	0.0	0.0	0	0	0	0	0	0	0	0	0	0	0	0	0	0	0	0	0	0	0	L	20-21
12/24	Titans	S	0	0	0	0.0	0.0	0	0	0	0	0	0	0	0	0	0	0	0	0	0	0	0	0	0	0	W	38-17
01/01	at Colts	S	0	0	0	0.0	0.0	0	0	0	0	0	0	0	1	0	0	0	0	0	0	0	0	0	0	0	L	20-24
2016 TO	TALS	16-10	22	16	6	0.5	0.0	1	1	2	0	0	0	0	2	0	0	0	0	2	2	0	0	0	0	0	3-13	



# RAYSHAWN JENKINS



**POSITION: SAFETY** 

HT: 6-1 WT: 200 DOB: 1-25-1994

**COLLEGE: MIAMI** 

HOMETOWN: ST. PETERSBURG, FLA.

ACQ: UFA (LAC)-'21 **EXP:** 5th YEAR



@jenkz 26

#### **KEY TRANSACTIONS**

- Originally drafted by the Los Angeles Chargers in the fourth round (117th overall) of the 2017 draft
- Signed by Jacksonville as an unrestricted free agent on 3/15/21

#### PRO

#### 2021 (Jaguars)

- Voted a team captain for the 2021 season
  9/30 at CIN: Started at safety and had seven total tackles (three solo)... Also had one special teams tackle
  9/26 vs. ARI: Started at safety and recorded two total tackles
  9/19 vs. DEN: Started at safety and recorded six solo tackles and one pass defensed in home debut

- 9/12 at HOU: Started at safety and had six solo tackles, one tackle for loss, one pass defensed and one QB hit in his Jaguars debut

#### 2020 (Chargers)

 Played and started in 15 games... Had a career-high 84 tackles (58 solo), four tackles for loss and two interceptions... Also had 1.0 sack and tied a career high with four passes defensed

#### 2019 (Chargers)

- Started all 16 games at safety, registering 52 tackles (34 solo) and two tackles for loss
- Recorded three INTs and four passes defensed on the year... Had three tackles on special teams

#### 2018 (Chargers)

- Appeared in 15 contests with one start at safety Posted 13 tackles (eight solo)... Recorded a half-sack, the first of his career, and 1.5 tackles for loss... Registered 10 tackles on special
- Started both postseason games at safety, recording 12 tackles (eight solo)... Added a special teams tackle

#### 2017 (Chargers)

- Played in 15 games, missing one with a concussion
  Totaled five tackles (four solo), a pass defensed and 11 tackles on special teams, pinning the opponent inside their own 20 four times

#### COLLEGE

- Played four seasons (2012-13, '15-16) at Miami with a medical redshirt in 2014, appearing in 49 career games with 33 starts
- Finished with 201 tackles, including eight tackles for loss and 1.5 sacks
- Posted nine INTs, 28 passes defensed and a fumble recovery
- Earned honorable mention All-Atlantic Coast Conference as a senior when he ranked third on the team with 76 tackles (56 solo) while leading the team with two INTs.

### PERSONAL

- Has 17 siblings
  Played youth football with teammate Shaquill Griffin

- Farned a degree in criminology with a minor in sports administration from Miami
  Played quarterback, wide receiver, running back and defensive back at Admiral Farnagut Academy in St. Petersburg, Fla.
  Also ran track as was named the school's Athlete of the Year after winning the 1A state title in the 110-meter hurdles and finishing second in the 300-meter hurdles
- Lettered four years in football and three in track & field

				RAYS	HAWN	I JEI	NKINS	' NFL	REGI	ULAR S	SEASO	N DE	FENSI	VE S	TATI	STIC	S										
							TAC	KLES				11	ITERC	EPT	IONS			0. F	UME	3			ST			MIS	SC
DATE	TEAM	GP	GS	TK	S	Α	TFL	YDS	SK	YDS	QBH	NO	YDS	LG	TD	PD	FF	FR	TD	YDS	TK	S	Α	FF	FR	S	Α
2017	Chargers	15	0	5	4	1	0	0	0.0	0.0	1	0	0	0	0	1	0	0	0	0	8	6	2	0	0	0	0
2018	Chargers	15	1	13	8	5	1	1	0.5	3.5	2	0	0	0	0	0	0	0	0	0	10	5	5	0	0	0	0
2019	Chargers	16	16	53	34	19	2	9	0.0	0.0	0	3	10	8	0	4	0	0	0	0	1	0	1	0	0	0	0
2020	Chargers	15	15	81	56	25	4	9	1.0	6.0	1	2	23	23	0	4	0	0	0	0	3	2	1	0	0	0	0
2021	Jaguars	4	4	21	17	4	1	0	0.0	0.0	1	0	0	0	0	2	0	0	0	0	1	1	0	0	0	0	0
NFL TO	TALS	65	36	173	119	54	8	19	1.5	9.5	5	5	33	23	0	11	0	0	0	0	23	14	9	0	0	0	0

				RI	NSF	AV	VN JE	NKINS	' NFL	POST	SEASO	N DE	FENSI	VE S	TATI	STICK	3										
	TACKLES INTERCEPTIONS O. FUMB ST MISC																										
DATE	TEAM	GP	GS	ΤK	S	Α	TFL	YDS	SK	YDS	QBH	NO	YDS	LG	TD	PD	FF	FR	TD	YDS	TK	S	Α	FF	FR	S	Α
2018	Chargers	2	2	12	8	4	0	0	0.0	0.0	0	0	0	0	0	0	0	0	0	0	1	0	1	0	0	0	0
NFL TO	TALS	2	2	12	8	4	0	0	0.0	0.0	0	0	0	0	0	0	0	0	0	0	1	0	1	0	0	0	0



#### SINGLE-GAME HIGHS: DEFENSIVE

Total Tackles 10 at Buffalo Bills, Nov 29, 2020

9 at New Orleans Saints, Oct 12, 2020

...1 more at 9.

1 at Denver Broncos, Nov 01, 2020

1 vs. Atlanta Falcons, Dec 13, 2020

...3 more at 1.

Interception Return Yards 23 at Denver Broncos, Nov 01, 2020

Sacks 1.0 vs. Carolina Panthers, Sep 27, 2020

0.5 at Cleveland Browns, Oct 14, 2018 2 at Denver Broncos, Nov 01, 2020

Special Teams Tackles

Interceptions

8 vs. Pittsburgh Steelers, Oct 13, 2019 3 vs. Denver Broncos, Nov 18, 2018 3 at Cleveland Browns, Oct 14, 2018

1 vs. Denver Broncos, Sep 19, 2021

...8 more at 1.

**Passes Defensed** 

**Tackles For Loss** 

2 vs. Carolina Panthers, Sep 27, 2020

2 at Miami Dolphins, Sep 29, 2019

SINGLE-GAME HIGHS - POSTSEASON: DEFENSIVE

**Total Tackles** 9 at New England Patriots, Jan 13, 2019 Special 3 at Baltimore Ravens, Jan 06, 2019

Special Teams Tackles

1 at Baltimore Ravens, Jan 06, 2019


#### 2021 GAME-BY-GAME REGULAR-SEASON STATISTICS (JAGUARS)

						T/	ACKLE	S			II.	ITERC	EPT	IONS			0. F	UME	3			ST			MIS	SC		
DATE	OPPONENT	P/S	TK	S	Α	SK	YDS	TFL	YDS	QBH	NO	YDS	LG	TD	PD	FF	FR	TD	YDS	TK	S	Α	FF	FR	S	Α	W/L	SCORE
09/12	at Texans	S	6	6	0	0.0	0.0	1	0	1	0	0	0	0	1	0	0	0	0	0	0	0	0	0	0	0	L	21-37
09/19	Broncos	S	6	6	0	0.0	0.0	0	0	0	0	0	0	0	1	0	0	0	0	0	0	0	0	0	0	0	L	13-23
09/26	Cardinals	S	2	2	0	0.0	0.0	0	0	0	0	0	0	0	0	0	0	0	0	0	0	0	0	0	0	0	L	19-31
09/30	at Bengals	S	7	3	4	0.0	0.0	0	0	0	0	0	0	0	0	0	0	0	0	1	1	0	0	0	0	0	L	21-24
2021 TO	TALS	4-4	21	17	4	0.0	0.0	1	0	1	0	0	0	0	2	0	0	0	0	1	1	0	0	0	0	0	0-4	

# 2020 GAME-BY-GAME REGULAR-SEASON STATISTICS (CHARGERS)

						TA	CKLES	5			IN	TERC	4211	ONS			0. F	UMB	3		5	i I			MIS	C		
DATE	OPPONENT	P/S	TK	S	Α	SK	YDS	TFL	YDS	QBH	NO	YDS	LG	TD	PD	FF	FR	TD	YDS	TK	S.	A I	FF I	FR	S	Α	W/L	SCORE
09/13	at Bengals	S	1	1	0	0.0	0.0	0	0	0	0	0	0	0	0	0	0	0	0	1	1	0	0	0	0	0	W	16-13
09/20	Chiefs	S	3	1	2	0.0	0.0	0	0	0	0	0	0	0	0	0	0	0	0	0	0	0	0	0	0	0	L	20-23+
09/27	Panthers	S	9	3	6	1.0	6.0	2	7	1	0	0	0	0	0	0	0	0	0	0	0	0	0	0	0	0	L	16-21
10/04	at Buccaneers	S	3	1	2	0.0	0.0	1	1	0	0	0	0	0	0	0	0	0	0	0	0	0	0	0	0	0	L	31-38
10/12	at Saints	S	9	7	2	0.0	0.0	0	0	0	0	0	0	0	0	0	0	0	0	0	0	0	0	0	0	0	L	27-30+
10/25	Jaguars	S	8	7	1	0.0	0.0	0	0	0	0	0	0	0	0	0	0	0	0	0	0	0	0	0	0	0	W	39-29
11/01	at Broncos	S	7	6	1	0.0	0.0	0	0	0	1	23	23	0	2	0	0	0	0	0	0	0	0	0	0	0	L	30-31
11/08	Raiders	S	6	4	2	0.0	0.0	0	0	0	0	0	0	0	0	0	0	0	0	0	0	0	0	0	0	0	L	26-31
11/15	at Dolphins	S	5	4	1	0.0	0.0	0	0	0	0	0	0	0	0	0	0	0	0	0	0	0	0	0	0	0	L	21-29
11/22	Jets	S	7	4	3	0.0	0.0	0	0	0	0	0	0	0	1	0	0	0	0	0	0	0	0	0	0	0	W	34-28
11/29	at Bills	S	10	7	3	0.0	0.0	1	1	0	0	0	0	0	0	0	0	0	0	0	0	0	0	0	0	0	L	17-27
12/06	Patriots	S	5	5	0	0.0	0.0	0	0	0	0	0	0	0	0	0	0	0	0	0	0	0	0	0	0	0	L	0-45
12/13	Falcons	S	4	4	0	0.0	0.0	0	0	0	1	0	0	0	1	0	0	0	0	2	1	1	0	0	0	0	W	20-17
12/17	at Raiders	S	4	2	2	0.0	0.0	0	0	0	0	0	0	0	0	0	0	0	0	0	0	0	0	0	0	0	W	30-27+
12/27	Broncos	S	0	0	0	0.0	0.0	0	0	0	0	0	0	0	0	0	0	0	0	0	0	0	0	0	0	0	W	19-16
01/03	at Chiefs										(	ON INA	ACTI	VE L	IST												W	38-21
2020 TC	TALS	15-15	81	56	25	1.0	6.0	4	9	1	2	23	23	0	4	0	0	0	0	3	2	1	0	0	0	0	7-9	

+ - Overtime



# TYRON JOHNSON 12



**POSITION: WIDE RECEIVER** HT: 6-1 WT: 193 DOB: 1-8-1996 **COLLEGE: OKLAHOMA STATE** 

**HOMETOWN: NEW ORLEANS, LA.** 

ACQ: W (LAC)-'21 **EXP:** 2nd YEAR

#### **KEY TRANSACTIONS**

- Originally signed by Houston as an undrafted free agent on 5/10/19
- Signed by Buffalo to the practice squad on 9/2/19
  Signed by Houston from the Buffalo's practice squad on 9/24/19
  Signed by Carolina from the Houston's practice squad on 10/2/19
  Signed by L.A. Chargers on 12/30/19... Waived on 8/30/21
  Claimed off waivers by Jacksonville on 9/1/21

#### PRO

#### 2021 (Jaguars)

- 9/30 at CIN: Saw action on offense
- 9/26 vs. ARI: Saw action on offense 9/19 vs. DEN: Saw action on offense
- 9/12 at HOU: Saw action on offense and recorded one reception for 6 yards

#### 2020 (Chargers)

- Appeared in 12 games... Recorded 20 receptions for 298 yards and three touchdowns
  Led the NFL with four receptions of 50-plus yards
  Of players with at least 20 catches in 2020, Johnson's 19.9 yards per reception was the NFL's second-highest mark
  12/13 vs. ATL: Hauled in a career-best six catches for 55 yards, including a 25-yard pass to set up the game-winning field goal

#### COLLEGE

- An Academic All-Big 12 honoree for the second straight year... Enjoyed the best season of his career in 2018 with 53 receptions for 845 yards and seven touchdowns... Started every game
   In 2017, earned first-team Academic All-Big 12

# PERSONAL

- Has one son named Elias
- Parents are Carlene Billy and Tyrone Johnson
- Class 4A All-State selection as a senior at Warren Easton High in New Orleans

			TYRON	I JOHNSON'	S NFL REGUL	AR SEASON	RUSHING/	RECEIVING	STATISTIC	3			
					REC	EIVING				RU:	SHING		
DATE	TEAM	GP	GS	NO.	YDS.	AVG.	LG	TD	NO.	YDS.	AVG.	LG	TD
2019	Bills	0	0	0	0	0.0	0	0	0	0	0.0	0	0
2020	Chargers	12	0	20	398	19.9	55	3	3	17	5.7	7	0
2021	Jaguars	4	0	1	6	6.0	6	0	0	0	0.0	0	0
NFL TO	TALS	16	0	21	404	19.2	55	3	3	17	5.7	7	0

			TYRON	JOHNSON'S N	NFL REGULA	R SEASON	RETURN STA	TISTICS				
			KICKOFF		<b>PUNT RETU</b>	RNS						
DATE	TEAM	RET.	YDS.	AVG.	LG	TD	NO.	FC	YDS.	AVG.	LG	TD
2019	Bills	0	0	0.0	0	0	0	0	0	0.0	0	0
2020	Chargers	6	111	18.5	26	0	0	0	0	0.0	0	0
2021	Jaguars	0	0	0.0	0	0	0	0	0	0.0	0	0
NFL TO	TALS	6	111	18.5	26	0	0	0	0	0.0	0	0



### SINGLE-GAME HIGHS: RUSHING/RECEIVING

**Rush Attempts** 2 vs. Jacksonville Jaquars, Oct 25, 2020 All-Purpose Yards 77 at New Orleans Saints, Oct 12, 2020 1 at New Orleans Saints, Oct 12, 2020 63 at Buffalo Bills, Nov 29, 2020 **Rushing Yards** 10 vs. Jacksonville Jaguars, Oct 25, 2020 **Kickoff Returns** 4 at New Orleans Saints, Oct 12, 2020 7 at New Orleans Saints, Oct 12, 2020 2 vs. New England Patriots, Dec 06, 2020 **Kickoff Return Yards** Longest Runs 7 at New Orleans Saints, Oct 12, 2020 70 at New Orleans Saints, Oct 12, 2020 6 vs. Jacksonville Jaguars, Oct 25, 2020 41 vs. New England Patriots, Dec 06, 2020 Receptions 6 vs. Atlanta Falcons, Dec 13, 2020 Longest Kickoff Return 26 vs. New England Patriots, Dec 06, 2020 3 vs. Denver Broncos, Dec 27, 2020 23 at New Orleans Saints, Oct 12, 2020 ...1 more at 3. Miscellaneous Tackles 1 vs. Denver Broncos, Sep 19, 2021 63 at Buffalo Bills, Nov 29, 2020 **Receiving Yards** 1 vs. New York Jets. Nov 22, 2020 61 at Las Vegas Raiders, Dec 17, 2020 Most TDs 1 at Las Vegas Raiders, Dec 17, 2020 55 at Buffalo Bills, Nov 29, 2020 1 vs. Atlanta Falcons, Dec 13, 2020 **Longest Receptions** 54 vs. New York Jets, Nov 22, 2020 ...1 more at 1.

Receiving TDs 1 at Las Vegas Raiders, Dec 17, 2020 Receiving Average 20.3 at Las Vegas Raiders, Dec 17, 2020 9.2 vs. Atlanta Falcons, Dec 13, 2020 9.2 vs. Atlanta Falcons, Dec 13, 2020

...1 more at 1.

#### SINGLE-GAME HIGHS: PUNTER

Rush Attempts 2 vs. Jacksonville Jaguars, Oct 25, 2020 Longest Runs 7 at New Orleans Saints, Oct 12, 2020 6 vs. Jacksonville Jaguars, Oct 25, 2020

**Rushing Yards** 10 vs. Jacksonville Jaguars, Oct 25, 2020 7 at New Orleans Saints, Oct 12, 2020

#### SINGLE-GAME HIGHS: QUARTERBACK

Rush Attempts 2 vs. Jacksonville Jaguars, Oct 25, 2020 Longest Runs 7 at New Orleans Saints, Oct 12, 2020 6 vs. Jacksonville Jaguars, Oct 25, 2020

**Rushing Yards** 10 vs. Jacksonville Jaguars, Oct 25, 2020

7 at New Orleans Saints, Oct 12, 2020

# 2021 GAME-BY-GAME REGULAR-SEASON STATISTICS (JAGUARS)

				REC	EIVING				RU:	SHING			
DATE	OPPONENT	P/S	NO.	YDS.	AVG.	LG	TD	NO.	YDS.	AVG.	LG	TD W/	L SCORE
09/12	at Texans	Р	1	6	6.0	6	0	0	0	0.0	0	0 L	21-37
09/19	Broncos	Р	0	0	0.0	0	0	0	0	0.0	0	0 L	13-23
09/26	Cardinals	Р	0	0	0.0	0	0	0	0	0.0	0	0 L	19-31
09/30	at Bengals	Р	0	0	0.0	0	0	0	0	0.0	0	0 L	21-24
2021 TO	TALS	4-0	1	6	6.0	6	0	0	0	0.0	0	0 0-4	4

#### 2020 GAME-BY-GAME REGULAR-SEASON STATISTICS (CHARGERS)

				REC	EIVING			RUS	HING					
DATE	OPPONENT	P/S	NO.	YDS.	AVG.	LG	TD	NO.	YDS.	AVG.	LG	TD	W/L	SCORE
09/13	at Bengals						ID NOT PL	.AY					W	16-13
09/27	Panthers					PR	ACTICE SO	QUAD					L	16-21
10/04	at Buccaneers					PR	ACTICE SO	QUAD					L	31-38
10/12	at Saints					PR	ACTICE SO	UAD					L	27-30+
10/25	Jaguars					PR	ACTICE SO	QUAD					W	39-29
11/01	at Broncos					PR	ACTICE SO	QUAD					L	30-31
11/08	Raiders					PR	ACTICE SO	QUAD					L	26-31
11/15	at Dolphins					PR	ACTICE SO	QUAD					L	21-29
11/22	Jets					PR	ACTICE SO	QUAD					W	34-28
11/29	at Bills	Р	2	63	31.5	55	0	0	0	0.0	0	0	L	17-27
12/06	Patriots	Р	1	1	1.0	1	0	0	0	0.0	0	0	L	0-45
12/13	Falcons					PR	ACTICE SO	QUAD					W	20-17
12/17	at Raiders	Р	3	61	20.3	26t	1	0	0	0.0	0	0	W	30-27+
12/27	Broncos	Р	3	26	8.7	14	0	0	0	0.0	0	0	W	19-16
01/03	at Chiefs	Р	2	35	17.5	27	0	0	0	0.0	0	0	W	38-21
2020 TO	TALS	5-0	11	186	16.9	55	1	0	0	0.0	0	0	7-8	

+ - Overtime



# MARVIN JONES JR. 11



@MarvinJonesJr



@marvinjonesir

**POSITION: WIDE RECEIVER** 

HT: 6-2 WT: 199 DOB: 3-12-1990

**COLLEGE: CALIFORNIA** 

HOMETOWN: LONG BEACH, CALIF.

ACQ: UFA (DET)-'21 EXP: 10th YEAR

### **KEY TRANSACTIONS**

Originally drafted by Cincinnati in the fifth round (166th overall) of the 2012 draft

Signed by Detroit as an unrestricted free agent on 3/16/16

Signed with Jacksonville as an unrestricted free agent on 3/17/21

PRO

#### 2021 (Jaguars)

Voted a team captain for the 2021 season

**9/30 at CIN:** Saw action on offense and recorded three receptions for 24 yards

9/36 vs. ARI: Started at wide receiver and caught six passes for 62 yards... Jones joined Travis Kelce, Antonio Brown, Julio Jones, Jarvis Landry and DeAndre Hopkins as the only players in the NFL with an active streak of 100-or-more consecutive games with a reception 9/19 vs. DEN: Caught six passes for 55 yards, including a 25-yard TD on the team's opening drive 9/12 at HOU: Started at wide receiver and had five receptions for 77 yards and one TD in his Jaguars debut

#### 2020 (Lions)

Recorded three 100-yard performances, tying his single-season career high... Appeared in 16 games (all starts) and finished with 76 receptions for 978 yards (12.9 avg.) and nine touchdowns
11/15 at WAS: Recorded eight receptions for 96 yards (12.0 avg.) and one touchdown
12/6 at CHI: Produced the 10th 100-yard game of his carer with eight receptions for 116 yards (14.5 avg.) and a touchdown
1/3/21 vs. MIN: Registered eight receptions for 180 yards (22.5 avg.) and two touchdowns

#### 2019 (Lions)

Finished the season with 62 receptions for 779 yards and nine touchdowns, tying for fourth in the NFL for receiving touchdowns, despite

being placed on IR in Week 15

9/22 at PHI: Totaled six receptions for 101 yards (16.8 avg.), including the game-winning receiving touchdown

10/20 vs. MIN: Set a career-high with 10 receptions for 93 yards (9.3 avg.) and tied a career high and franchise high with four receiving touchdowns, including three in the first half... It marked his second career game with four receiving touchdowns, joining Jerry Rice and Sterling Sharpe as the only players in NFL history with multiple four receiving touchdown games since 1950

#### 2018 (Lions)

Totaled 62 catches, 779 yards and nine touchdowns

10/28 vs. SEA: Recorded seven receptions for 117 yards (16.7 avg.) and two touchdowns

# 2017 (Lions)

Finished the year with 61 receptions, a career-high 1,101 yards and nine touchdowns
10/15 at NO: Hauled in six receptions for 96 yards and one touchdown
10/29 vs. PIT: Recorded 128 yards on six receptions and surpassed 3,000 career yards

#### 2016 (Lions)

In his first season with Detroit, totaled 930 receiving yards on 55 receptions **9/18 vs. TEN:** Recorded his second-career 100-yard receiving game by catching eight balls for 118 yards

• 9/25 GB: His 205 receiving yards set a new career single-game high, including a career long 73-yard TD reception

#### 2015 (Bengals)

Rebounded from his season-ending injury in 2014 to start 13 of 16 games in his final season in Cincinnati Finished the season with career highs in receptions (65) and receiving yards (816) and also tallied four touchdowns

### 2014 (Bengals)

Missed the first three games of the regular season with a foot injury

Injured his ankle upon returning to practice in late September and was placed on Reserve/Injured for the remainder of the season

#### 2013 (Bengals)

Played in all 16 games (three starts) for the first time in his career, hauling in 51 receptions for 712 yards and a career-high 10

10/27 vs. NYJ: Set a franchise record by racking up four touchdowns to go along with eight receptions for 122 yards

#### 2012 (Bengals)

• As a rookie, appeared in 11 games with five starts and totaled 18 receptions for 201 yards and one touchdown

Moved into a starting role during the season's final stretch, catching 10 passes for 110 yards over the final two games
 12/30 vs. BAL: Scored his first-career touchdown on an 11-yard pass from QB Andy Dalton

# COLLEGE

Played four seasons (2008-11) at California, seeing action in 43 games and had all 38 of his starts in his last three seasons

His 156 career receptions tied for seventh in school history, his 2,270 yards ranked sixth and his 13 receiving touchdowns tied for eighth



# PERSONAL

- This offseason, commemorated Juneteenth by performing Lift Ev'ry Voice and Sing at the historic Ritz Theatre in Jacksonville
  He began singing in his church choir at the age of three, and as he grew older, he was offered an opportunity to receive his own music
- Auditioned on American Idol in 2017
  He and his wife, Jasymn, have five children together Marvin III, Mareon, Murrell, Mya and Marlo
  Majored in African American Studies at California

			MARVIN	JONES JR.	'S NFL REGU	LAR SEASON	RUSHING/	RECEIVING	STATISTIC	S			
					REC	EIVING				RU:	SHING		
DATE	TEAM	GP	GS	NO.	YDS.	AVG.	LG	TD	NO.	YDS.	AVG.	LG	TD
2012	Bengals	11	5	18	201	11.2	23	1	3	47	15.7	37	0
2013	Bengals	16	3	51	712	14.0	45	10	8	65	8.1	34	0
2014	Bengals	0	0	0	0	0.0	0	0	0	0	0.0	0	0
2015	Bengals	16	13	65	816	12.6	47	4	5	33	6.6	30	0
2016	Lions	15	15	55	930	16.9	73t	4	1	3	3.0	3	0
2017	Lions	16	16	61	1,101	18.0	58	9	0	0	0.0	0	0
2018	Lions	9	9	35	508	14.5	39t	5	0	0	0.0	0	0
2019	Lions	13	11	62	779	12.6	47	9	2	0	0.0	4	0
2020	Lions	16	16	76	978	12.9	43t	9	0	0	0.0	0	0
2021	Jaguars	4	3	20	218	10.9	33	2	0	0	0.0	0	0
NFL TO	TALS	116	91	443	6,243	14.1	73T	53	19	148	7.8	37	0

			MARV	IN JONES J	IR.'S NFL PO	STSEASON R	USHING/R	ECEIVING	STATISTICS						
	RECEIVING RUSHING														
DATE	TEAM	GP	GS	NO.	YDS.	AVG.	LG	TD	NO.	YDS.	AVG.	LG	TD		
2012	Bengals	1	1	3	34	11.3	15	0	0	0	0.0	0	0		
2013	Bengals	1	0	8	130	16.3	49	0	0	0	0.0	0	0		
2015	Bengals	1	1	4	32	8.0	13	0	0	0	0.0	0	0		
2016	Lions	1	1	4	81	20.3	30	0	0	0	0.0	0	0		
NFL TO	TALS	4	3	19	277	14.6	49	0	0	0	0.0	0	0		

			MARVIN	JONES JR.'S	NFL REGUL	AR SEASON	RETURN ST	ATISTICS				
			KICKOFF	RETURNS		Ŷ.			PUNT RETU	RNS		
DATE	TEAM	RET.	YDS.	AVG.	LG	TD	NO.	FC	YDS.	AVG.	LG	TD
2012	Bengals	0	0	0.0	0	0	0	0	0	0.0	0	0
2013	Bengals	0	0	0.0	0	0	0	0	0	0.0	0	0
2014	Bengals	0	0	0.0	0	0	0	0	0	0.0	0	0
2015	Bengals	0	0	0.0	0	0	0	0	0	0.0	0	0
2016	Lions	0	0	0.0	0	0	0	0	0	0.0	0	0
2017	Lions	0	0	0.0	0	0	0	0	0	0.0	0	0
2018	Lions	0	0	0.0	0	0	0	0	0	0.0	0	0
2019	Lions	0	0	0.0	0	0	0	0	0	0.0	0	0
2020	Lions	0	0	0.0	0	0	0	0	0	0.0	0	0
2021	Jaguars	0	0	0.0	0	0	0	0	0	0.0	0	0
NFL TO	TALS	0	0	0.0	0	0	0	0	0	0.0	0	0

			MARVI	N JONES JR.'	'S NFL POS	TSEASON R	RETURN STAT	ISTICS							
	KICKOFF RETURNS PUNT RETURNS														
DATE	TEAM	RET.	YDS.	AVG.	LG	TD	NO.	FC	YDS.	AVG.	LG	TD			
2012	Bengals	0	0	0.0	0	0	0	0	0	0.0	0	0			
2013	Bengals	0	0	0.0	0	0	0	0	0	0.0	0	0			
2015	Bengals	0	0	0.0	0	0	0	0	0	0.0	0	0			
2016	Lions	0	0	0.0	0	0	0	0	0	0.0	0	0			
NFL TO	TALS	0	0	0.0	0	0	0	0	0	0.0	0	0			

#### SINGLE-GAME HIGHS: RUSHING/RECEIVING

Rush Attempts 2 vs. Minnesota Vikings, Dec 22, 2013

1 vs. Dallas Cowboys, Nov 17, 2019

...16 more at 1.

**Rushing Yards** 37 vs. Dallas Cowboys, Dec 09, 2012

34 at Buffalo Bills, Oct 13, 2013

Longest Runs 37 vs. Dallas Cowboys, Dec 09, 2012 34 at Buffalo Bills, Oct 13, 2013

Receptions 10 at Tennessee Titans, Dec 20, 2020 10 vs. Minnesota Vikings, Oct 20, 2019

Receiving Yards 205 at Green Bay Packers, Sep 25, 2016 180 vs. Minnesota Vikings, Jan 03, 2021

Longest Receptions 73t at Green Bay Packers, Sep 25, 2016 58 vs. Chicago Bears, Dec 16, 2017

Receiving TDs 4 vs. Minnesota Vikings, Oct 20, 2019

4 vs. New York Jets, Oct 27, 2013 205 at Green Bay Packers, Sep 25, 2016

Special Teams Tackles 180 vs. Minnesota Vikings, Jan 03, 2021 2 vs. New England Patriots, Oct 06, 2013

1 at Buffalo Bills, Oct 13, 2013

...1 more at 1.

Miscellaneous Tackles 1 vs. Minnesota Vikings, Jan 03, 2021

1 at Washington, Nov 24, 2019

...9 more at 1.

Most TDs 4 vs. Minnesota Vikings, Oct 20, 2019 4 vs. New York Jets, Oct 27, 2013

16.3

**Receiving Average** 34.2 at Green Bay Packers, Sep 25, 2016 28.3 vs. Chicago Bears, Dec 16, 2017

SINGLE-GAME HIGHS - POSTSEASON: RECEIVING

**Receptions** 8 vs. Los Angeles Chargers, Jan 05, 2014

4 at Seattle Seahawks, Jan 07, 2017

...1 more at 4.

**Receiving Yards** 

01/05/14

CHARGERS

130 vs. Los Angeles Chargers, Jan 05, 2014 81 at Seattle Seahawks, Jan 07, 2017

8

Longest Receptions 49 vs. Los Angeles Chargers, Jan 05, 2014

30 at Seattle Seahawks, Jan 07, 2017

All-Purpose Yards

**All-Purpose Yards** 

130 vs. Los Angeles Chargers, Jan 05, 2014 81 at Seattle Seahawks. Jan 07, 2017

49

Miscellaneous Tackles 1 vs. Los Angeles Chargers, Jan 05, 2014

#### 100-YARD RECEIVING GAMES (12): REGULAR SEASON

DATE	TEAM	NO.	YDS.	AVG.	LG	TD
10/27/13	JETS	8	122	15.3	45	4
09/18/16	TITANS	8	118	14.8	47	0
09/25/16	at Packers	6	205	34.2	73t	2
10/29/17	STEELERS	6	128	21.3	43	0
11/06/17	at Packers	7	107	15.3	25t	2
11/23/17	VIKINGS	6	109	18.2	43t	2
10/28/18	SEAHAWKS	7	117	16.7	39t	2
09/22/19	at Eagles	6	101	16.8	27	1
11/03/19	at Raiders	8	126	15.8	47	1
12/06/20	at Bears	8	116	14.5	25t	1
12/20/20	at Titans	10	112	11.2	39	1
01/03/21	VIKINGS	8	180	22.5	43t	2
		100-YARD I	RECEIVING GAMES (1): POS	STSEASON		
DATE	TFAM	NO.	YDS.	AVG.	I G	TD

## 2021 GAME-BY-GAME REGULAR-SEASON STATISTICS (JAGUARS)


130

RECEIVING RUSHING														
DATE	OPPONENT	P/S	NO.	YDS.	AVG.	LG	TD	NO.	YDS.	AVG.	LG	TD	W/L	SCORE
09/12	at Texans	S	5	77	15.4	33	1	0	0	0.0	0	0	L	21-37
09/19	Broncos	S	6	55	9.2	25t	1	0	0	0.0	0	0	L	13-23
09/26	Cardinals	S	6	62	10.3	14	0	0	0	0.0	0	0	L	19-31
09/30	at Bengals	Р	3	24	8.0	10	0	0	0	0.0	0	0	L	21-24
2021 TO	TALS	4-3	20	218	10.9	33	2	0	0	0.0	0	0	0-4	

### 2020 GAME-BY-GAME REGULAR-SEASON STATISTICS (LIONS)

				REC	EIVING				RUS	HING				
DATE	OPPONENT	P/S	NO.	YDS.	AVG.	LG	TD	NO.	YDS.	AVG.	LG	TD	W/L	SCORE
09/13	Bears	S	4	55	13.8	21	0	0	0	0.0	0	0	L	23-27
09/20	at Packers	S	4	23	5.8	8	1	0	0	0.0	0	0	L	21-42
09/27	at Cardinals	S	3	51	17.0	20	0	0	0	0.0	0	0	W	26-23
10/04	Saints	S	1	9	9.0	9	0	0	0	0.0	0	0	L	29-35
10/18	at Jaguars	S	2	8	4.0	6	0	0	0	0.0	0	0	W	34-16
10/25	at Falcons	S	5	80	16.0	23	0	0	0	0.0	0	0	W	23-22
11/01	Colts	S	3	39	13.0	25t	2	0	0	0.0	0	0	L	21-41
11/08	at Vikings	S	3	43	14.3	16	1	0	0	0.0	0	0	L	20-34
11/15	Washington	S	8	96	12.0	27t	1	0	0	0.0	0	0	W	30-27
11/22	at Panthers	S	4	51	12.8	21	0	0	0	0.0	0	0	L	0-20
11/26	Texans	S	6	48	8.0	16	0	0	0	0.0	0	0	L	25-41
12/06	at Bears	S	8	116	14.5	25t	1	0	0	0.0	0	0	W	34-30
12/13	Packers	S	4	48	12.0	23	0	0	0	0.0	0	0	L	24-31
12/20	at Titans	S	10	112	11.2	39	1	0	0	0.0	0	0	L	25-46
12/26	Buccaneers	S	3	19	6.3	11	0	0	0	0.0	0	0	L	7-47
01/03	Vikings	S	8	180	22.5	43t	2	0	0	0.0	0	0	L	35-37
2020 TO	OTALS	16-16	76	978	12.9	43T	9	0	0	0.0	0	0	5-11	





# JOSH LAMBO 4

**POSITION: KICKER** 

HT: 6-0 WT: 210 DOB: 11-19-1990

**COLLEGE: TEXAS A&M** 

HOMETOWN: LANSING, MICH.

**ACQ:** FA-'17 **EXP:** 7th YEAR



@JoshLambo



@ joshlambo4



Originally signed by San Diego as an undrafted rookie on 5/12/15

Signed with Jacksonville on 10/17/17

#### PRO

#### 2021 (Jaguars)

9/30 at CIN: Inactive

9/26 vs. ARI: Converted one extra point attempt 9/19 vs. DEN: Converted one extra point attempt

9/12 at HOU: Converted all three extra point attempts

#### 2020 (Jaguars)

Appeared in four games, connecting on all five field goal attempts, including a career-long and franchise record 59-yard field goal make in Week 9 vs. HOU... Placed on injured reserve (hip) on Sept. 23... Designated for return on Oct. 21... Activated to 53-man roster on Oct. 22... Placed on injured reserve on Nov. 9 with a hip injury... Named team captain as voted on by his teammates 11/8 vs. HOU: Connected on both field goal attempts from 59 and 30 yards out before exiting the game early with a hip injury... His 59-yard field goal make was the longest of his career and tied former K Josh Scobee's franchise record set on 10/3/10 against Indianapolis

# 2019 (Jaguars)

Earned AP Second-Team All-Pro honors after making 19 of 20 PATs and 33 of 34 FGs attempted, including 4 of 4 from 50-plus yards... His 97.1 FG percentage was the highest in a single season in franchise history and led the NFL among kickers with at least five FG attempts... Set the franchise record for the most FGs in a single season with 33

9/29 at DEN: Connected on all four of his FG attempts (25, 40, 34, 33), tying his career high, including a 33-yard game-winning FG as time

• 12/29 vs. IND: Was 3 of 3 on FG attemps, including two from 50-plus yards, connecting on 20-, 53- and 56-yard FGs

### 2018 (Jaguars)

Played in 13 games on the season, connecting on 19 of 21 FGs 10/28 vs. PHI: Converted on FGs of 24, 33, 51 and a career-long 57 yards, marking the first time in his career converting two 50-plus yard FGs in the same game... Extended streak to 23 consecutive FGs made, topping previous record of 20 set by Ks Josh Scobee and Mike

#### 2017 (Jaguars)

Signed with the team prior to its Week 6 game at Indianapolis... Finished the season 19 of 20 on FGs (95 percent), including 12 of 12 at

TIAA Bank Field
11/12 vs. LAC: Converted a 34-yard FG with 3 seconds remaining in the fourth quarter to send the game to OT, before converting a gamewinning 30-yard FG in the extra session

#### 2016 (Chargers)

Led the NFL with 67 touchbacks on kickoffs and made 26 of his final 32 field goal attempts... After two seasons with the team, ranked sixth in franchise annals with 52 career made FGs

#### 2015 (Chargers)

Led NFL rookies with 106 points, making 26 of 32 FGs (81.3 percent) and 28 of 32 PATs (87.5 percent)

Converted 84 percent of FG tries (21 of 25) to become the most accurate kicker in school history

Earned Second-Team All-SEC honors by the Associated Press in 2014

As a senior, connected on 97 percent on all of his kicks, going 12 of 14 on FGs and 53 of 53 on PATs

Originally attended Middleton (Wis.) High School, before attending Edison Academic Center in Brandeton, Fla. to focus on soccer

Teamed up with Daily's Place for a weekly online concert series, Session 904, which was dedicated to supporting and showcasing up-andcoming musicians during COVID-19

Partnered with the rescue organization, Fur Sisters, and paid half of the adoption fees and covered six months of dog food to encourage people to adopt dogs during COVID-19 pandemic despite uncertain financial situations

Has built a lasting relationship with the North Florida School of Special Education in Jacksonville by visiting classrooms, taking teachers

on shopping sprees and holding drives for school supplies that directly benefit the school

At age 14, Lambo was one of the United States' top young goalkeeping prospects and was invited to train with the U.S. National Team At age 15, joined Everton FC of Europe's Premiere League as a trialist where he trained alongside former U.S. star Tim Howard In 2008, was the No. 8 overall pick in Major League Soccer's draft by FC Dallas



JOSH LAMBO'S NFL REGULAR SEASON KICKING STATISTICS											
DATE	TEAM	GP	FGM	FGA	PCT.	LG	ХP	XPA	PCT.	BLK	PTS
2015	Chargers	16	26	32	81.3	54	28	32	87.5	0	106
2016	Chargers	16	26	32	81.3	47	42	46	91.3	1	120
2017	Jaguars	10	19	20	95.0	56	22	24	91.7	0	79
2018	Jaguars	13	19	21	90.5	57	19	20	95.0	0	76
2019	Jaguars	16	33	34	97.1	56	19	20	95.0	0	118
2020	Jaguars	4	5	5	100.0	59	8	10	80.0	0	23
2021	Jaguars	3	0	3	0.0	0	5	7	71.4	0	5
NFL TO	TALS	78	128	147	87.1	59	143	159	89.9	1	527

	JOSH LAMBO'S NFL POSTSEASON KICKING STATISTICS										
DATE	TEAM	GP	FGM	FGA	PCT.	LG	ХP	XPA	PCT.	BLK	PTS
2017	Jaguars	3	4	4	100.0	54	9	9	100.0	0	21
NFL TO	TALS	3	4	4	100.0	54	9	9	100.0	0	21

	JOSH LAMBO'S NFL REGULAR SEASON FIELD-GOAL ACCURACY STATISTICS											
DATE	TEAM	1-19	PCT.	20-29	PCT.	30-39	PCT.	40-49	PCT.	50+	PCT.	
2015	Chargers	0-0	0.0	4-4	100.0	7-7	100.0	11-16	68.8	4-5	80.0	
2016	Chargers	0-0	0.0	7-7	100.0	13-14	92.9	6-8	75.0	0-3	0.0	
2017	Jaguars	0-0	0.0	2-2	100.0	11-11	100.0	4-5	80.0	2-2	100.0	
2018	Jaguars	0-0	0.0	4-4	100.0	8-8	100.0	3-4	75.0	4-5	80.0	
2019	Jaguars	0-0	0.0	12-12	100.0	9-9	100.0	8-9	88.9	4-4	100.0	
2020	Jaguars	0-0	0.0	0-0	0.0	2-2	100.0	1-1	100.0	2-2	100.0	
2021	Jaguars	0-0	0.0	0-0	0.0	0-0	0.0	0-1	0.0	0-2	0.0	
NFL TO	TALS	0-0	0.0	29-29	100.0	50-51	98.0	33-44	75.0	16-23	69.6	

	JOSH LAMBO'S NFL POSTSEASON FIELD-GOAL ACCURACY STATISTICS										
DATE	TEAM	1-19	PCT.	20-29	PCT.	30-39	PCT.	40-49	PCT.	50+	PCT.
2017	Jaguars	0-0	0.0	0-0	0.0	0-0	0.0	3-3	100.0	1-1	100.0
NFL TO	TALS	0-0	0.0	0-0	0.0	0-0	0.0	3-3	100.0	1-1	100.0

# SINGLE-GAME HIGHS: KICKER

Field Goals Made	4 at Cincinnati Bengals, Oct 20, 2019	Special Teams Tackles	2 vs. Cleveland Browns, Oct 04, 2015
	4 at Denver Broncos, Sep 29, 2019		1 vs. Tennessee Titans, Sep 19, 2019
	3 more at 4.		1 more at 1.
Field Goal Attempts	4 at Cincinnati Bengals, Oct 20, 2019	Longest Field Goals Attempt	60 vs. Pittsburgh Steelers, Oct 12, 2015
	4 at Denver Broncos, Sep 29, 2019		55 at Houston Texans, Sep 12, 2021
	3 more at 4.	Kickoff Average	67.7 vs. Detroit Lions, Sep 13, 2015
Longest Field Goals Made	59 vs. Houston Texans, Nov 08, 2020		67.2 vs. Miami Dolphins, Nov 13, 2016
•	57 vs. Philadelphia Eagles, Oct 28, 2018		2 more at 67.2.
PATs Made	6 vs. Houston Texans, Dec 17, 2017	Extra Point Attempt Percentage	e 100.0 vs. Houston Texans, Dec 17, 2017
	5 vs. Jacksonville Jaguars, Sep 18, 2016		100.0 vs. Jacksonville Jaguars, Sep 18, 2016
PAT Attempts	6 vs. Houston Texans, Dec 17, 2017	Field Goal Percentage	100.0 at Cincinnati Bengals, Oct 20, 2019
	5 vs. Tennessee Titans, Nov 06, 2016		100.0 at Denver Broncos, Sep 29, 2019
	1 more at 5.		3 more at 100.0.
Points	15 at Atlanta Falcons, Oct 23, 2016		

	14 at Denver Broncos, Sep 29, 2019		
	SINGLE-GAME HIGHS	- POSTSEASON: KII	CKER
Field Goals Made	2 at New England Patriots, Jan 21, 2018 1 at Pittsburgh Steelers, Jan 14, 2018	PATs Made	6 at Pittsburgh Steelers, Jan 14, 2018 2 at New England Patriots, Jan 21, 2018
Field Goal Attempts	1 more at 1. 2 at New England Patriots, Jan 21, 2018	PAT Attempts	6 at Pittsburgh Steelers, Jan 14, 2018 2 at New England Patriots, Jan 21, 2018
	1 at Pittsburgh Steelers, Jan 14, 2018 1 more at 1.	Points	9 at Pittsburgh Steelers, Jan 14, 2018 8 at New England Patriots, Jan 21, 2018
Longest Field Goals Made	54 at New England Patriots, Jan 21, 2018 45 at Pittsburgh Steelers, Jan 14, 2018		

				FIELD GOA	LS			EXT	RA POINTS			
DATE	OPPONENT		FGM	FGA	PCT	LG	XP	XPA	PCT	BLK	PTS W/L	SCORE
09/12	at Texans	Р	0	1	0.0	0	3	3	100.0	0	3 L	21-37
09/19	Broncos	Р	0	2	0.0	0	1	1	100.0	0	1 L	13-23
09/26	Cardinals	Р	0	0	0.0	0	1	3	33.3	0	1 L	19-31
09/30	at Bengals					1	NACTIVE				L	21-24
2021 TC	TALS	3	0	3	0.0	0	5	7	71.4	0	5 0-4	



				FIELD GOA	LS			EXT	RA POINTS				
DATE	OPPONENT		FGM	FGA	PCT	LG	XP	XPA	PCT	BLK	PTS	W/L	SCORE
09/13	Colts	Р	2	2	100.0	50	3	3	100.0	0	9	W	27-20
09/20	at Titans	Р	1	1	100.0	35	3	4	75.0	0	6	L	30-33
09/24	Dolphins					INJURE	D RESERVE					L	13-31
10/04	at Bengals					INJURE	D RESERVE					L	25-33
10/11	at Texans					INJURE	D RESERVE					L	14-30
10/18	Lions					INJURE	D RESERVE					L	16-34
10/25	at Chargers	Р	0	0	0.0	0	1	1	100.0	0	1	L	29-39
11/08	Texans	Р	2	2	100.0	59	1	2	50.0	0	7	L	25-27
11/15	at Packers					INJURE	D RESERVE					L	20-24
11/22	Steelers					INJURE	D RESERVE					L	3-27
11/29	Browns					INJURE	D RESERVE					L	25-27
12/06	at Vikings					INJURE	D RESERVE					L	24-27+
12/13	Titans					INJURE	D RESERVE					L	10-31
12/20	at Ravens					INJURE	D RESERVE					L	14-40
12/27	Bears					INJURE	D RESERVE					L	17-41
01/03	at Colts					INJURE	D RESERVE					L	14-28
2020 TO	TALS	4	5	5	100.0	59	8	10	0.08	0	23	1-15	

<sup>+ -</sup> Overtime



# TREVOR LAWRENCE | 16







@Trevorlawrencee



@tlawrence16

**POSITION: QUARTERBACK** 

HT: 6-6 WT: 220 DOB: 10-6-1999

**COLLEGE: CLEMSON** 

HOMETOWN: CARTERSVILLE, GA.

ACQ: D1-'21 EXP: R

#### **KEY TRANSACTIONS**

Originally drafted by Jacksonville in the first round (1st overall) in the 2021 draft

#### 2021(Jaguars)

Voted a team captain for the 2021 season

- 9/30 at CIN: Started at quarterback and completed 17 passes on 24 attempts for 204 yards and a 96.5 rating... Lawrence finished the night with eight carries for 36 yards and one touchdown... His 96.5 passer rating was the highest of his career and the fourth-highest passer rating on Thursday Night Football in franchise history
  9/26 vs. ARI: Started at quarterback and completed 22 passes on 34 attempts... Went 6-of-6 for 57 yards on a drive at the end of the first half that culminated in a 12-yard TD throw to WR DJ Chark Jr... One of two rookie quarterbacks in franchise history to throw for at least five TDs throw the first three weeks of a season

9/19 vs. DEN: Completed 14 passes on 33 attempts for 118 yards, 1 TD and 2 INTs... Lawrence became the first player in franchise history to throw at least four TDs in their first two career starts

9/12 at HOU: Finished his Jaguars and NFL debut 28-of-51 for 332 yards, 3 TDs and 3 INTs... Lawrence's 332 yards passing was the fourth-most by a rookie quarterback in their first start in NFL history... Lawrence is the only rookie in franchise history to throw for 300-plus yards and at least three TDs in a single game and is one of nine players in NFL history to throw for 300-plus yards and three TDs in their first career start

# COLLEGE

Started 36 of 40 games in 3 years at Clemson (2018-20)

His career 34-2 record as a starter is the third-best winning percentage by a starting quarterback with at least 30 career starts since

Division I split in 1978

Completed 758-of-1138 career passes (66.6 percent) for 10,098 yards with 90 touchdowns

Became the first quarterback in Atlantic Coast Conference history to win three ACC Championship games and was only the sixth

quarterback in ACC history to record at least 10,000 career passing yards
One of only 19 players in Clemson history to be a three-time All-ACC Academic Team honoree
Holds Clemson career records in career winning percentage (.944), pass efficiency rating (164.3), yards per passing attempt (8.87) and tied for the most wins against Top 25 opponents (nine)

### 2020

Voted ACC Player of the Year, ACC Offensive Player of the Year and First-Team All-ACC honoree Became second Heisman award finalist in Clemson history

Completed 231-of-334 passes with 24 touchdowns and five interceptions for a pass efficiency rating of 169.2... Also rushed 68 times for 203 yards with eight rushing touchdowns
9/12 at Wake Forest: Completed 22-of-28 passes for 351 yards and a touchdown and also added two rushing touchdowns at Wake Forest,

the first game of 350-plus passing yards and multiple rushing touchdowns by a Clemson player since Tajh Boyd against NC State in 2012 12/5 at Virginia Tech: On a 17-yard touchdown run in the first quarter, Lawrence joined Tajh Boyd (133), Lamar Jackson (119), Deshaun Watson (116) and Philip Rivers (112) as the only players in ACC history to be responsible for 100 career touchdowns (scored and/or

12/19 vs Notre Dame: Completed 22-of-36 passes for 322 yards and two touchdowns to help defeat the Fighting Irish, 34-10, en route to his third consectuive ACC Championship

#### 2019

First-team All-ACC selection and second straight All-ACC Academic selection
Completed 268-of-407 passes for 3,665 yards with a career-high 36 touchdowns and eight interceptions in 842 snaps over 15 games (all starts)... Also posted 103 carries for 563 yards and a career-high nine rushing touchdowns
His 45 combined rushing and passing touchdowns tied Lamar Jackson for fifth-most in a season in ACC history
9/14 at Syracuse: Completed 22-of-39 passes for a career-high 395 yards with three passing touchdowns and a rushing touchdown to

- earn ACC Co-Quarterback of the Week
- 11/30 at South Carolina: Completed 26-of-36 passes for 295 yards with three touchdowns and no interceptions while also rushing eight times for 66 yards to share team offensive player of the game honors ...Set a single-game school record with 18 consecutive completions 12/28 vs 0hio State: Earned Fiesta Bowl Offensive MVP honors after completing 18-of-33 passes for 259 yards and two touchdowns and

leading Clemson with 16 carries for a career-high 107 yards and a touchdown

# 2018

- ACC Rookie of the Year, ACC Offensive Rookie of the Year, Second-Team All-ACC, AP ACC Newcomer of the Year and All-ACC Academic selection
- Completed 259-of-397 passes for 3,280 yards with 30 touchdowns and four interceptions, while also contributing 60 carries for 177 yards and a touchdown on the ground
- Set school freshman records in passing yards, passing touchdowns and wins as a starting quarterback, finished the season having thrown 169 consecutive pass attempts without an interception, breaking Cullen Harper's single-season school record of 143 in 2007 9/1 vs. Furman: Made his collegiate debut and completed 9-of-14 passes for 137 yards and three touchdowns 11/24 vs South Carolina: Earned school-record fifth ACC Rookie of the Week honor, completing 27-of-36 passes for a then-career-high 393

yards with one touchdown 1/7 vs. Alabama: Earned Offensive MVP honors in the National Championship Game after completing 20-of-32 passes for 347 yards, three touchdowns and no interceptions, becoming the first freshman starting quarterback to lead his team to a national title since Oklahoma's Jamelle Holieway in 1985

Lawrence is the first No. 1 overall selection in Jaguars history



- Married his longtime girlfriend, Marissa, on April 10, 2021 shortly before the 2021 NFL Draft
  One of 19 players in Clemson history to be a three-time All-ACC Academic Team honoree
  Brother Chase, 26, is an award-winning painter
  Started growing out his hair on a dare with three teammates during his freshman year of high school

64.7 vs. Arizona Cardinals, Sep 26, 2021

			1	REVOR LAV	VRENCE'S N	IFL REGULA	R SEASON	PASSING S	STATISTIC	S				
DATE	TEAM	GP	GS	ATT.	CMP.	PCT.	YDS	AVG.	TD	INT.	LG	SK	LST	RATE
2021	Jaguars	4	4	142	81	57.0	873	6.1	5	7	52	6	36	66.4
TOTALS	5	4	4	142	81	57.0	873	6.1	5	7	52	6	36	66.4

		TREVOR LAW	RENCE'S N	NFL REGULAR SEASON RUSHING	STATISTICS	
DATE	TEAM	NO.	YDS.	AVG.	LG	TD
2021	Jaguars	17	82	4.8	11	1
TOTALS		17	82	4.8	11	1

			TREV	OR LAW	RENCE'S	S NFL RE	GULAR	SEASON	PASS	SING/RI	USHIN	G STA	TISTIC	S					
								PASS	ING							RU:	SHING		
DATE	TEAM	GP	GS	ATT.	CMP.	PCT.	YDS	AVG.	TD	INT.	LG	SK	LST	RATE	NO.	YDS.	AVG.	LG	TD
2021	Jaguars	4	4	142	81	57.0	873	6.1	5	7	52	6	36	66.4	17	82	4.8	11	1
TOTALS	S	4	4	142	81	57.0	873	6.1	5	7	52	6	36	66.4	17	82	4.8	11	1

### SINGLE-GAME HIGHS: QUARTERBACK

Pass Attempts	51 at Houston Texans, Sep 12, 2021	Passer Rating	96.5 at Cincinnati Bengals, Sep 30, 2021
	34 vs. Arizona Cardinals, Sep 26, 2021		70.1 at Houston Texans, Sep 12, 2021
Pass Completions	28 at Houston Texans, Sep 12, 2021	Rush Attempts	8 at Cincinnati Bengals, Sep 30, 2021
	22 vs. Arizona Cardinals, Sep 26, 2021		6 vs. Arizona Cardinals, Sep 26, 2021
Yards Passing	332 at Houston Texans, Sep 12, 2021	Rushing Yards	36 at Cincinnati Bengals, Sep 30, 2021
	219 vs. Arizona Cardinals, Sep 26, 2021		27 vs. Arizona Cardinals, Sep 26, 2021
TD Passes	3 at Houston Texans, Sep 12, 2021	Longest Runs	11 at Cincinnati Bengals, Sep 30, 2021
	1 vs. Arizona Cardinals, Sep 26, 2021	_	11 vs. Denver Broncos, Sep 19, 2021
	1 more at 1.	Rushing TDs	1 at Cincinnati Bengals, Sep 30, 2021
Long Passes	52 at Cincinnati Bengals, Sep 30, 2021	Rushing Average	4.5 at Cincinnati Bengals, Sep 30, 2021
_	50 at Cincinnati Bengals, Sep 30, 2021		
Completion Percentage			

# **300-YARD PASSING GAMES (1): REGULAR SEASON**

DATE	TEAM	NO.	YDS.	AVG.	LG	TD
09/12/21	at Texans	28	332	11.9	41t	3

							P	ASSING							RUSHII	NG			
DATE	OPPONENT	P/S	ATT	CMP	YDS	PCT	Y/A	Y/C	TD	INT	LG	SK/YD	RATE	ATT	YDS	LG	TD	W/L	SCORE
09/12	at Texans	S	51	28	332	54.9	6.5	11.9	3	3	41t	1/13	70.1	1	-2	-2	0	L	21-37
09/19	Broncos	S	33	14	118	42.4	3.6	8.4	1	2	25t	1/4	37.2	2	21	11	0	L	13-23
09/26	Cardinals	S	34	22	219	64.7	6.4	10.0	1	2	25	3/17	68.1	6	27	10	0	L	19-31
09/30	at Bengals	S	24	17	204	70.8	8.5	12.0	0	0	52	1/2	96.5	8	36	11	1	L	21-24
2021 TO	D21 TOTALS		142	81	873	57.0	6.1	10.8	5	7	52	6/36	66.4	17	82	11	1	0-4	



# NEVIN LAWSON | 21



**POSITION: CORNERBACK** 

HT: 5-10 WT: 190 DOB: 4-23-1991

**COLLEGE: UTAH STATE** 

**HOMETOWN: LAUDERHILL, FLA.** 

ACQ: FA- '21 **EXP: 8th YEAR** 

#### **KEY TRANSACTIONS**

Originally selected by Detroit in the fourth round (133rd overall) of the 2014 Draft

Signed by Las Vegas as an unrestricted free agent on 3/20/19
Re-signed by Las Vegas as an unrestricted free agent on 3/23/21
Signed by Jacksonville as a free agent on 9/22/21

#### PRO

### 2021 (Jaguars)

9/30 at CIN: Inactive

9/26 vs. ARI: Played eight snaps on special teams in Jaguars debut

#### 2020 (Raiders)

Appeared in 14 games with nine starts, totaling a career-high 60 tackles (47 solo)... Added 1.0 sack, four passes defensed, one forced fumble and one fumble recovery

10/4 vs. BUF: Started at cornerback and recorded five tackles (four solo)

1/3/21 at DEN: Started at cornerback and posted a career-high nine total tackles (eight solo)

#### 2019 (Raiders)

Appeared in 11 games with five starts, recording 23 tackles (18 solo) and five passes defensed
 11/17 vs. CIN: Made his first start at cornerback and recorded two tackles

• 12/22 at LAC: Registered three tackles and a single-game career-high four passes defensed

#### 2018 (Lions)

Started in 14-of-15 contests for the club, totaling 53 stops (43 solo), his first career sack and five passes defensed 11/18 vs. CAR: Tallied five tackles and one pass defensed

• 12/23 vs. MIN: Recorded five total tackles (three solo) and registered his first career sack

#### 2017 (Lions)

Totaled 43 tackles (37 solo) on the year, adding four passes defensed, one forced fumble and one fumble recovery returned for a TD
 11/12 vs. CLE: Tallied three tackles, one forced fumble and one fumble recovery returned 44 yards for a TD

# 2016 (Lions)

• Started in all 16 contests for the first time of his career... Finished with 56 tackles (45 solo) and nine passes defensed... Also tallied one tackle on special teams

9/18 vs. TEN: Posted three tackles and his first pass defensed of the season

• 12/4 at NO: Recorded a season high with seven tackles (six solo)

#### 2015 (Lions)

 Appeared in 15 contests and made nine starts... Combined for 41 tackles (37 solo) and seven passes defensed... Also notched five special teams tackles

11/22 at KC: Made his first career start and set a then-career high with seven tackles (six solo), adding his first career pass defensed

11/26 vs. PHI: Led the team with six tackles (four solo)

#### 2014 (Lions)

Played in two games in his rookie season, totaling one tackle... Was placed on the Reserve/Injured List ahead of Week 3 with a foot injury
 9/8 vs. NYG: Recorded one tackle as a rotational player on defense in his NFL debut

#### COLLEGE

Played four seasons (2010-13) at Utah State, appearing in 49 games and compiling 205 stops (143 solo), including 9.5 for loss, 2.0 sacks, six INTs including one returned for a TD, 34 passes defensed, two forced fumbles and one fumble recovery

Concluded his career at Utah State by playing in all 14 games with 13 starts, earning his first-career first-team All-Mountain West selection after posting 57 tackles (33), four INTs and 13 passes defensed

As a junior in 2012, earned second-team All-WAC honors after starting in all 13 games for the Aggies and finishing the season with 63 tackles (47), 2.0 sacks and 10 passes defensed

Started 12-of-13 games in his sophomore campaign as the anchor of the secondary... Ranked fourth overall on the team with 73 tackles, adding 11 passes defensed and one INT

Appeared in nine games with two starts as a true freshman, finishing the year with 12 tackles (seven), one INT, a half-sack and one pass defensed

# **PERSONAL**

A two-year two-way starter at both cornerback and running back, as well as returning kickoffs and punts for Piper (Fla.) High School... Named second-team All-Broward County... Posted 68 tackles with three interceptions in eight games at cornerback for the Bengals

Also a letterwinning sprinter in track & field One of three sons of Clive and Jennifer Lawson



				NEV	IN LA	WSC	IN'S I	NFL RI	EGUL	AR SE	ASON	DEFE	NSIVE	STA	TIST	ics											
							TAC	KLES				ΙN	ITERC	EPTI	ONS			0. F	UME			S				MIS	С
DATE	TEAM	GP	GS	TK	S	Α	TFL	YDS	SK	YDS	QBH	NO	YDS	LG	TD	PD	FF	FR	TD	YDS	TK	S	Α	FF I	FR	S	Α
2014	Lions	2	0	1	1	0	0	0	0.0	0.0	0	0	0	0	0	0	0	0	0	0	0	0	0	0	0	0	0
2015	Lions	15	9	41	37	4	0	0	0.0	0.0	0	0	0	0	0	7	0	0	0	0	6	5	1	0	0	0	0
2016	Lions	16	16	56	45	11	0	0	0.0	0.0	0	0	0	0	0	9	0	0	0	0	1	1	0	0	0	0	0
2017	Lions	15	15	43	37	6	0	0	0.0	0.0	1	0	0	0	0	4	1	1	1	44	4	3	1	0	0	0	0
2018	Lions	15	14	53	43	10	3	10	1.0	6.0	1	0	0	0	0	5	0	0	0	0	0	0	0	0	0	0	0
2019	Raiders	11	5	23	19	4	2	3	0.0	0.0	1	0	0	0	0	5	0	0	0	0	1	1	0	0	0	0	0
2020	Raiders	14	9	60	47	13	1	1	1.0	0.0	1	0	0	0	0	4	2	1	0	0	1	0	1	0	0	0	0
2021	Raiders	0	0	0	0	0	0	0	0.0	0.0	0	0	0	0	0	0	0	0	0	0	0	0	0	0	0	0	0
							Went	from	Las	<b>Vegas</b>	to Jac	kson	ville.														
2021	Jaguars	1	0	0	0	0	0	0	0.0	0.0	0	0	0	0	0	0	0	0	0	0	0	0	0	0	0	0	0
2021	TOTAL	1	0	0	0	0	0	0	0.0	0.0	0	0	0	0	0	0	0	0	0	0	0	0	0	0	0	0	0
NFL TO	TALS	89	68	277	229	48	6	14	2.0	6.0	4	0	0	0	0	34	3	2	1	44	13	10	3	0	0	0	0

					NEV	/IN	LAWS	ON'S I	NFL P	OSTS	EASON	DEFE	NSIVE	STA	TIST	ICS											
							T/	ACKLE	S				NTERC	EPT	IONS	3		0. F	UME	}	1		ST			MI:	SC
DATE	TEAM	GP	GS	TK	S	Α	TFL	YDS	SK	YDS	QBH	NO	YDS	LG	TD	PD	FF	FR	TD	YDS	TK	S	Α	FF	FR	S	Α
2016	Lions	1	1	7	5	2	0	0	0.0	0.0	0	0	0	0	0	0	0	0	0	0	0	0	0	0	0	0	0
NFL TO	TALS	1	1	7	5	2	0	0	0.0	0.0	0	0	0	0	0	0	0	0	0	0	0	0	0	0	0	0	0

#### SINGLE-GAME HIGHS: DEFENSIVE

**Total Tackles** 9 at Denver Broncos, Jan 03, 2021 **Fumble Recoveries** 1 vs. Denver Broncos, Nov 15, 2020 8 vs. Jacksonville Jaguars, Dec 15, 2019 1 vs. Cleveland Browns, Nov 12, 2017 Sacks 1.0 at Kansas City Chiefs, Oct 11, 2020 Tackles For Loss 2 vs. Minnesota Vikings, Dec 23, 2018 1.0 vs. Minnesota Vikings, Dec 23, 2018 1 at Kansas City Chiefs, Oct 11, 2020 **Passes Defensed** 4 at Los Angeles Chargers, Dec 22, 2019 ...3 more at 1.

2 at Minnesota Vikings, Oct 01, 2017 **Special Teams Tackles** 

...3 more at 2.

Forced Fumbles 1 vs. Denver Broncos, Nov 15, 2020 1 at Los Angeles Chargers, Nov 08, 2020

...1 more at 1.

# SINGLE-GAME HIGHS - POSTSEASON: DEFENSIVE

3 at Seattle Seahawks, Oct 05, 2015

2 at Minnesota Vikings, Oct 01, 2017

**Total Tackles** 7 at Seattle Seahawks, Jan 07, 2017

#### 2021 GAME-BY-GAME REGULAR-SEASON STATISTICS (RAIDERS/JAGUARS)

						T	ACKL	.ES				NTER	CEP.	10IT	NS			). F	UMB				ST			МІ	SC		
DATE	OPPONENT	P/S	TK	S	Α	SK	YDS	TFL	YDS	QBH	NC	YDS	. LG	; TI	D P	D	FF	FR	TD	<b>YDS</b>	TK	S	Α	FF	FR	S	Α	W/L	SCORE
09/13	Ravens										R	ESER\	/E/L	EAG	JUE	SU	SP.											W	33-27+
09/19	at Steelers									,		ESER\ it from						S.										W	26-17
09/26	Cardinals	Р		) (	0	0.0	0.0	0	0	0	(	) (	) (	) (	0	0	0	0	0	0		0	0	0	0	0	0	L	19-31
09/30	at Bengals												INA	CTI	٧E													L	21-24
2021 TO	OTALS	1-0	C	0 (	0	0.0	0.0	0	0	0	C	) (	) (	) (	0	0	0	0	0	0	0	0	0	0	0	0	0	2-2	

<sup>+ -</sup> Overtime

						TA	CKLE	S			INT	ERC	ΕΡΤΙ	ONS			0. F	JME	3		9	šΤ			MIS	C		
DATE	OPPONENT	P/S	TK	S	Α	SK	YDS	TFL	YDS	QBH	NO '	YDS	LG	TD	PD	FF	FR	TD	YDS	TK	S	Α	FF	FR	S	Α	W/L	SCORE
09/13	at Panthers									-	RESE	RVE/	LEA	GUE	SU	SP.											W	34-30
09/21	Saints	Р	1	1	0	0.0	0.0	0	0	0	0	0	0	0	0	0	0	0	0	0	0	0	0	0	0	0	W	34-24
09/27	at Patriots	Р	4	3	1	0.0	0.0	0	0	0	0	0	0	0	0	0	0	0	0	0	0	0	0	0	0	0	L	20-36
10/04	Bills	S	5	4	1	0.0	0.0	0	0	0	0	0	0	0	0	0	0	0	0	0	0	0	0	0	0	0	L	23-30
10/11	at Chiefs	S	6	5	1	1.0	0.0	1	1	1	0	0	0	0	0	0	0	0	0	0	0	0	0	0	0	0	W	40-32
10/25	Buccaneers	S	6	5	1	0.0	0.0	0	0	0	0	0	0	0	1	0	0	0	0	0	0	0	0	0	0	0	L	20-45
11/01	at Browns	S	5	4	1	0.0	0.0	0	0	0	0	0	0	0	1	0	0	0	0	0	0	0	0	0	0	0	W	16-6
11/08	at Chargers	S	3	2	1	0.0	0.0	0	0	0	0	0	0	0	0	1	0	0	0	0	0	0	0	0	0	0	W	31-26
11/15	Broncos	S	1	1	0	0.0	0.0	0	0	0	0	0	0	0	1	1	1	0	0	0	0	0	0	0	0	0	W	37-12
11/22	Chiefs	S	6	5	1	0.0	0.0	0	0	0	0	0	0	0	0	0	0	0	0	1	0	1	0	0	0	0	L	31-35
11/29	at Falcons	Р	3	3	0	0.0	0.0	0	0	0	0	0	0	0	0	0	0	0	0	0	0	0	0	0	0	0	L	6-43
12/06	at Jets	Р	3	3	0	0.0	0.0	0	0	0	0	0	0	0	0	0	0	0	0	0	0	0	0	0	0	0	W	31-28
12/13	Colts	S	5	2	3	0.0	0.0	0	0	0	0	0	0	0	0	0	0	0	0	0	0	0	0	0	0	0	L	27-44
12/17	Chargers											IN.	ACT	IVE													L	27-30+
12/26	Dolphins	Р	3	1	2	0.0	0.0	0	0	0	0	0	0	0	1	0	0	0	0	0	0	0	0	0	0	0	L	25-26
01/03	at Broncos	S	9	8	1	0.0	0.0	0	0	0	0	0	0	0	0	0	0	0	0	0	0	0	0	0	0	0	W	32-31
2020 TC	TALS	14-9	60	47	13	1.0	0.0	1	1	1	0	0	0	0	4	2	1	0	0	1	0	1	0	0	0	0	8-8	

<sup>+ -</sup> Overtime





# BRANDON LINDER



**POSITION: OFFENSIVE LINEMAN** HT: 6-6 WT: 315 DOB: 1-25-1992

COLLEGE: MIAMI (FLA.)

HOMETOWN: SOUTHWEST RANCHES, FLA.

ACQ: D3-'14 **EXP:** 8th YEAR



@BrandonLinder65



@brandonlinder65

# **KEY TRANSACTIONS**

- Originally drafted by Jacksonville in the third round (93rd overall) of the 2014 draft
- Re-signed on 7/26/17

#### PRO

#### 2021 (Jaguars)

- Voted a team captain for the 2021 season 9/30 at CIN: Started at center and played all 56 snaps on offense 9/26 vs. ARI: Started at center and played all 68 snaps on offense... Helped the offense rush for 159 yards on 29 attempts 9/19 vs. DEN: Started at center and played all 56 offensive snaps
- 9/12 at HOU: Started at center and played all 74 offensive snaps

#### 2020 (Jaguars)

Started in nine games on the season before missing the rest of the season with an ankle injury and being placed on injured reserve on Dec. 16... Part of an offensive line that helped rookie RB James Robinson tally the most scrimmage yards (1,414), and the second-most rushing yards (1,070), by an undrafted rookie in NFL history... Named team captain for the fourth time as voted on by his teammates

#### 2019 (Jaguars)

 Started all 16 games in which he appeared at center... Part of an offensive line that helped RB Leonard Fournette gain 1,674 yards from scrimmage... Fournette became the only Jaquars player since 2011 to post at least 1,500 scrimmage yards in a single season

#### 2018 (Jaguars)

Selected as an offensive captain by his teammates for the 2018 season

#### 2017 (Jaguars)

 Selected as an offensive captain by his teammates for the 2017 season... Part of an offensive line that helped the team lead the league in rushing for the first time in franchise history and allowed a franchise-low 24 sacks

### 2016 (Jaguars)

Part of an offensive line that allowed its fewest sacks since 2007 (34)

#### 2015 (Jaguars)

Placed on season-ending injured reserve because of surgery to repair a labral tear in his left shoulder after injury suffered in Week 3

#### 2014 (Jaguars)

- Started 15 games at right guard as a rookie... Part of an offensive line that helped club finish sixth in the NFL in average per rush (4.5) 9/7 at PHI: Started at right guard in his NFL debut, one of three Jaguars rookies to start on opening day (WR Marqise Lee, WR Allen
- Hurns)

#### COLLEGE

- Four-year starter and started 42 games (37 at right guard, two at left tackle, three at center) Finished career with 35 TD-resulting blocks and 275 key blocks/knockdowns
- As a senior, named team's Most Valuable Player after léading téam with 90 percent grade for blocking consistency, 11 TD-resulting blocks and 84 knockdowns
- Majored in health education

# PERSONAL

- Attended St. Thomas Aguinas High School in Ft. Lauderdale, Fla.
- Named U.S. Army All-American and was rated the third-best center in the country by Rivals.com
- Helped team compile a 28-1 record during his final two seasons and captured the Class 5A state title as a junior Has built a lasting relationship with the Ronald McDonald House Charities of Jacksonville, including sponsoring the annual family holiday party
- An avid outdoorsman who enjoys hunting and fishing with his wife, Lauren
- Became 24th offensive lineman drafted by the Jaquars in franchise history
- First player from the University of Miami ever drafted by the Jaguars



	BRANDON LINDER'S NFL REGULAR SEASON STATISTICS												
DATE	TEAM	GP	GS										
2014	Jaguars	15	15										
2015	Jaguars	3	3										
2016	Jaguars	14	14										
2017	Jaguars	13	13										
2018	Jaguars	9	9										
2019	Jaguars	16	16										
2020	Jaguars	9	9										
2021	Jaguars	4	4										
NFL TO	TALS	83	83										

				BRANDON LINDER'S NFL POSTSEASON STATISTICS
DATE	TEAM	GP	GS	
2017	Jaguars	3	3	
NFL TO	TALS	3	3	

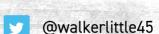
DATE	OPPONENT	P/S	W/L	I
9/12	at Texans	S	L	Ī
09/19	Broncos	S	L	
09/26	Cardinals	S	L	l
09/30	at Bengals	S	L	
2021 TO	TALS	4-4	0-4	İ

DATE	OPPONENT	P/S		W/L	SCORE
09/13	Colts	S		W	27-20
09/20	at Titans	S		L	30-33
09/24	Dolphins		INACTIVE	L	13-31
10/04	at Bengals		INACTIVE	L	25-33
10/11	at Texans	S		L	14-30
10/18	Lions	S		L	16-34
10/25	at Chargers	S		L	29-39
11/08	Texans	S		L	25-27
11/15	at Packers		INACTIVE	L	20-24
11/22	Steelers	S		L	3-27
11/29	Browns	S		L	25-27
12/06	at Vikings	S		L	24-27+
12/13	Titans		INACTIVE	L	10-31
12/20	at Ravens		INJURED RESERVE	L	14-40
12/27	Bears		INJURED RESERVE	L	17-41
01/03	at Colts		INJURED RESERVE	L	14-28
2020 TO	TALS	9-9		1-15	

<sup>+ -</sup> Overtime



# WALKER LITTLE 72

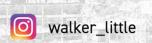


HT: 6-7 WT: 325 DOB: 4-1-1999 **COLLEGE: STANFORD** 

**HOMETOWN: HOUSTON, TEXAS** 

**POSITION: OFFENSIVE LINEMAN** 

ACQ: D2-'21 EXP: R



## **KEY TRANSACTIONS**

Originally drafted by Jacksonville in the second round (45th overall) in the 2021 draft

#### 2021 (Jaguars)

- Little missed two games (ARI & CIN) after being placed on the Reserve/COVID-19 list on 9/20
  9/19 vs. DEN: Inactive
  9/12 at HOU: Inactive

# COLLEGE

- Started 13 games in 2018 and earned All-Pac 12 First Team honors as a sophomore in 2018 prior to missing the 2019 season (knee injury)
  Opted out of the 2020 season due to COVID-19
  Voted Pac-12 Freshman Co-Offensive Player of the year as well as All-Pac-12 honorable mention in 2017
  Helped Bryce Love set single-game school record with 301 rushing yards (vs. Arizona State) in third career start
  Stanford's first true freshman to start at left tackle since 2000 (Kirk Chambers)

- Is one-quarter Jamaican from his maternal grandmother and has visited Jamaica throughout his high school and college years
   Led his high school (Episcopal) to a state title in 2014
- Grandfather, Gene Little, played football at Rice and professionally for the New York Giants
- Uncle, Jack Little, played football at Texas A&M and professionally for the Baltimore Colts

	WALKER LITTLE'S NFL REGULAR SEASON STATISTICS												
DATE	TEAM	GP	GS										
2021	Jaguars	1	1										
NFL TO	TALS	1	1										

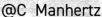
DATE	OPPONENT	P/S		W/L	SCORE
09/12	at Texans		INACTIVE	L	21-37
09/19	Broncos		INACTIVE	L	13-23
09/26	Cardinals		RESERVE/COVID-19	L	19-31
09/30	at Bengals		RESERVE/COVID-19	L	21-24
2021 TO	2021 TOTALS			0-4	





# CHRIS MANHERTZ 84







@c manhertz

**POSITION: TIGHT END** 

HT: 6-6 WT: 260 DOB: 4-10-1992

**COLLEGE: CANISIUS** 

**HOMETOWN: BRONX, N.Y.** ACQ: UFA (CAR)-'21

EXP: 6th YEAR

## **KEY TRANSACTIONS**

- Signed as a free agent by Buffalo on 12/30/14
  Signed as a free agent by New Orleans on 8/24/15
  Signed to practice squad by New Orleans on 9/7/15
  Claimed off waivers by Carolina on 10/17/16
- Signed two-year contract with Carolina on 1/29/19
- Signed as a free agent by Jacksonville on 3/17/21

## PRO

#### 2021 (Jaguars)

- 9/30 at CIN: Started at tight end and had one reception for 7 yards
- 9/26 vs. ARI: Started at tight end and helped the offense rush for 159 yards on 29 attempts 9/19 vs. DEN: Started at tight end and saw action on special teams
- 9/12 at HOU: Started at tight end and recorded one reception for 22 yards and a touchdown... Manhertz caught QB Trevor Lawrence's first career passing touchdown with 5:05 remaining in the second guarter

#### 2020 (Panthers)

- Played in all 16 games making 12 starts
- Finished the season with six receptions for 52 yards

Played in 15 games with six starts in 2019, primarily as a blocking tight end... Made one catch for 11 yards... Helped running back Christian McCaffrey rush for 1,387 yards, ranking third in the NFL

#### 2018 (Panthers)

Recorded first NFL touchdown on a career-long 50-yard reception from RB Christian McCaffrey

#### 2017 (Panthers)

 Saw action in all 16 games in 2017 with four starts before landing on injured reserve prior to the playoffs... Made two receptions for 17 vards

## 2016 (Saints & Panthers)

Played in four games for Carolina and an additional three games with two starts for New Orleans in 2016

#### COLLEGE

- Played basketball at Canisius
- Appeared in 116 games with 94 starts... Averaged 6.5 points and 6.8 rebounds per game... Finished career ranked fourth in school history with 789 rebounds
- Led the Golden Griffins in rebounding three consecutive seasons as sophomore (2011-12), junior (2012-13) and senior (2013-14)

- Attended Cardinal Spellman HS in the Bronx, N.Y.
- Majored in health and wellness at Canisius

RECEIVING   RUSHING		CHRIS MANHERTZ'S NFL REGULAR SEASON RUSHING/RECEIVING STATISTICS														
2016         Saints         3         2         0         0         0.0         0         0         0         0.0         0           Went from New Orleans to Carolina.           2016         Panthers         4         0         1         10         10.0         10         0         0         0         0.0         0           2016         TOTAL         7         2         1         10         10.0         10         0         0         0         0.0         0           2017         Panthers         16         4         2         17         8.5         11         0         0         0         0.0         0           2018         Panthers         16         4         2         52         26.0         50t         1         0         0         0         0.0         0           2019         Panthers         15         6         1         11         11.0         11         0         0         0         0.0         0																
2016   Panthers   4   0   1   10   10.0   10   0   0   0   0   0.0   0   0   0   0	TD	LG	AVG.	YDS.	NO.	TD	LG	AVG.	YDS.	NO.	GS	GP	TEAM	DATE		
2016         Panthers         4         0         1         10         10.0         10         0         0         0         0.0         0           2016         TOTAL         7         2         1         10         10.0         10         0         0         0         0.0         0           2017         Panthers         16         4         2         17         8.5         11         0         0         0         0.0         0           2018         Panthers         16         4         2         52         26.0         50t         1         0         0         0         0.0         0           2019         Panthers         15         6         1         11         11.0         11         0         0         0         0.0         0	0	0	0.0	0	0	0	0	0.0	0	0	2	3	Saints	2016		
2016     TOTAL     7     2     1     10     10.0     10     0     0     0     0.0     0       2017     Panthers     16     4     2     17     8.5     11     0     0     0     0.0     0       2018     Panthers     16     4     2     52     26.0     50t     1     0     0     0.0     0       2019     Panthers     15     6     1     11     11.0     11     0     0     0     0.0     0																
2017 Panthers 16 4 2 17 8.5 11 0 0 0 0 0.0 0 2018 Panthers 16 4 2 52 26.0 50t 1 0 0 0 0.0 0 2019 Panthers 15 6 1 11 11.0 11 0 0 0 0 0.0 0	0	0	0.0	0	0	0	10	10.0	10	1	0	4	Panthers	2016		
2018     Panthers     16     4     2     52     26.0     50t     1     0     0     0.0     0       2019     Panthers     15     6     1     11     11.0     11     0     0     0     0     0.0     0	0	0	0.0	0	0	0	10	10.0	10	1	2	7	TOTAL	2016		
2019 Panthers 15 6 1 11 11.0 11 0 0 0 0.0 0	0	0	0.0	0	0	0	11	8.5	17	2	4	16	Panthers	2017		
	0	0	0.0	0	0	1	50t	26.0	52	2	4	16	Panthers	2018		
	0	0	0.0	0	0	0	11	11.0	11	1	6	15	Panthers	2019		
2020 Panthers 16 12 6 52 8.7 17 0 0 0 0.0 0	0	0	0.0	0	0	0	17	8.7	52	6	12	16	Panthers	2020		
2021 Jaguars 4 4 2 29 14.5 22t 1 0 0 0.0 0	0	0	0.0	0	0	1	22t	14.5	29	2	4	4	Jaguars	2021		
NFL TOTALS 74 32 14 171 12.2 50T 2 0 0 0.0 0	0	0	0.0	0	0	2	50T	12.2	171	14	32	74	TALS	NFL TO		



			CHR	RIS MANHER	TZ'S NFL POS	STSEASON RI	USHING/RE	CEIVING	STATISTICS					
	RECEIVING RUSHING													
DATE	TEAM	GP	GS	NO.	YDS.	AVG.	LG	TD	NO.	YDS.	AVG.	LG	TD	
2017	Panthers	0	0	0	0	0.0	0	0	0	0	0.0	0	0	
NFL TO	NFL TOTALS 0			0	0	0.0	0	0	0	0	0.0	0	0	

	CHRIS MANHERTZ'S NFL REGULAR SEASON RETURN STATISTICS														
	KICKOFF RETURNS PUNT RETURNS														
DATE	TEAM	RET.	YDS.	AVG.	LG	TD	NO.	FC	YDS.	AVG.	LG	TD			
2016	Saints	0	0	0.0	0	0	0	0	0	0.0	0	0			
	Went from <b>New Orleans</b> to <b>Carolina</b> .														
2016	Panthers	0	0	0.0	0	0	0	0	0	0.0	0	0			
2016	TOTAL	0	0	0.0	0	0	0	0	0	0.0	0	0			
2017	Panthers	0	0	0.0	0	0	0	0	0	0.0	0	0			
2018	Panthers	0	0	0.0	0	0	0	0	0	0.0	0	0			
2019	Panthers	0	0	0.0	0	0	0	0	0	0.0	0	0			
2020	Panthers	0	0	0.0	0	0	0	0	0	0.0	0	0			
2021	Jaguars	0	0	0.0	0	0	0	0	0	0.0	0	0			
NFL TO	TALS	0	0	0.0	0	0	0	0	0	0.0	0	0			

			CHRIS	MANHERTZ'	S NFL POST	SEASON R	ETURN STATI	STICS						
	KICKOFF RETURNS PUNT RETURNS													
DATE	TEAM	RET.	YDS.	AVG.	LG	TD	NO.	FC	YDS.	AVG.	LG	TD		
2017	Panthers	0	0	0.0	0	0	0	0	0	0.0	0	0		
NFL TO	TALS	0	0	0.0	0	0	0	0	0	0.0	0	0		

# SINGLE-GAME HIGHS: RECEIVING

**Receptions** 1 at Houston Texans, Sep 12, 2021

1 at Minnesota Vikings, Nov 29, 2020

...11 more at 1.

**Receiving Yards** 50 vs. New Orleans Saints, Dec 17, 2018

22 at Houston Texans, Sep 12, 2021

Longest Receptions 50t vs. New Orleans Saints, Dec 17, 2018 22t at Houston Texans, Sep 12, 2021

Receiving TDs

All-Purpose Yards

Most TDs

1 at Houston Texans, Sep 12, 2021

1 vs. New Orleans Saints, Dec 17, 2018 50 vs. New Orleans Saints, Dec 17, 2018 22 at Houston Texans, Sep 12, 2021

1 at Houston Texans, Sep 12, 2021 1 vs. New Orleans Saints, Dec 17, 2018

## 2021 GAME-BY-GAME REGULAR-SEASON STATISTICS (JAGUARS)

				REC	EIVING			RUSHING						
DATE	OPPONENT	P/S	NO.	YDS.	AVG.	LG	TD	NO.	YDS.	AVG.	LG	TD	W/L	SCORE
09/12	at Texans	S	1	22	22.0	22t	1	0	0	0.0	0	0	L	21-37
09/19	Broncos	S	0	0	0.0	0	0	0	0	0.0	0	0	L	13-23
09/26	Cardinals	S	0	0	0.0	0	0	0	0	0.0	0	0	L	19-31
09/30	at Bengals	S	1	7	7.0	7	0	0	0	0.0	0	0	L	21-24
2021 TO	TALS	4-4	2	29	14.5	22T	1	0	0	0.0	0	0	0-4	

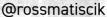
				REC	EIVING	RUSHING							
DATE	OPPONENT	P/S	NO.	YDS.	AVG.	LG	TD	NO.	YDS.	AVG.	LG	TD W/L	SCORE
09/13	Raiders	S	1	4	4.0	4	0	0	0	0.0	0	0 L	30-34
09/20	at Buccaneers	S	1	8	8.0	8	0	0	0	0.0	0	0 L	17-31
09/27	at Chargers	Р	0	0	0.0	0	0	0	0	0.0	0	0 W	21-16
10/04	Cardinals	S	1	17	17.0	17	0	0	0	0.0	0	0 W	31-21
10/11	at Falcons	Р	0	0	0.0	0	0	0	0	0.0	0	0 W	23-16
10/18	Bears	S	1	6	6.0	6	0	0	0	0.0	0	0 L	16-23
10/25	at Saints	S	0	0	0.0	0	0	0	0	0.0	0	0 L	24-27
10/29	Falcons	Р	1	6	6.0	6	0	0	0	0.0	0	0 L	17-25
11/08	at Chiefs	S	0	0	0.0	0	0	0	0	0.0	0	0 L	31-33
11/15	Buccaneers	Р	0	0	0.0	0	0	0	0	0.0	0	0 L	23-46
11/22	Lions	S	0	0	0.0	0	0	0	0	0.0	0	0 W	20-0
11/29	at Vikings	S	1	11	11.0	11	0	0	0	0.0	0	0 L	27-28
12/13	Broncos	S	0	0	0.0	0	0	0	0	0.0	0	0 L	27-32
12/19	at Packers	S	0	0	0.0	0	0	0	0	0.0	0	0 L	16-24
12/27	at Washington	S	0	0	0.0	0	0	0	0	0.0	0	0 W	20-13
01/03	Saints	S	0	0	0.0	0	0	0	0	0.0	0	0 L	7-33
2020 TO	DTALS	16-12	6	52	8.7	17	0	0	0	0.0	0	0 5-11	





# ROSS MATISCIK 46









@ross\_matiscik

**POSITION: LONG SNAPPER** 

HT: 6-0 WT: 240 DOB: 9-13-1996

**COLLEGE: BAYLOR** 

**HOMETOWN: MCKINNEY, TEXAS** 

ACQ: FA-'20 **EXP:** 2nd YEAR

## **KEY TRANSACTIONS**

Originally signed by Jacksonville as a rookie free agent on 4/28/20

#### 2021 (Jaguars)

- 9/30 at CIN: Handled long snapping duties
  9/26 vs. ARI: Handled long snapping duties
  9/19 vs. DEN: Served as team's long snapper and recorded one special teams tackle on a punt return
- 9/12 at HOU: Served as team's long snapper

#### 2020 (Jaguars)

- Handled the team's long snapping duties in all 16 games on the season
- 9/13 vs. IND: Served as the team's long snapper in NFL debut

- Appeared in 52 games throughout his college career, seeing time as a longsnapper for punts and place kicks, while also appearing at linebacker

- Played in 14 games in 2019, snapping on all punts and kicks and made 13 tackles, including 1.0 sack Served as the team's longsnapper for all 13 games and made 11 tackles on defense in 2018 Played in 12 games as a sophomore in 2017 and totaled four tackles, one fumble recovery and one forced fumble
- Played in 12 games as a freshman and served as the primary long snapper

- Attended McKinney Boyd (McKinney, Texas) High School and was a 2014 all-state selection at linebacker
   Father, Marty, played football at Bowling Green
- Brother, Paine, played football at Rice

			ROSS MATISCIK'S NFL REGULAR SEASON STATISTICS
DATE	TEAM	GP	
2020	Jaguars	16	
2021	Jaguars	4	
NFL TO	TALS	20	

DATE	OPPONENT		W/L	SCORE
09/12	at Texans	Р	L	21-37
09/19	Broncos	Р	L	13-23
09/26	Cardinals	Р	L	19-31
09/30	at Bengals	Р	L	21-24
2021 TO	TALS	4	0-4	



DATE	OPPONENT		W/L	I
09/13	Colts	Р	W	
09/20	at Titans	Р	L	
09/24	Dolphins	Р	L	
10/04	at Bengals	Р	L	
10/11	at Texans	Р	L	
10/18	Lions	Р	L	ı
10/25	at Chargers	Р	L	
11/08	Texans	Р	L	
1/15	at Packers	Р	L	I
1/22	Steelers	Р	L	
1/29	Browns	Р	L	ı
2/06	at Vikings	Р	L	I
12/13	Titans	Р	L	
12/20	at Ravens	Р	L	
2/27	Bears	Р	L	I
01/03	at Colts	Р	L	ı
2020 TC	TALS	16	1-15	ĺ

<sup>+ -</sup> Overtime



# LERENTEE MCCRAY 55



**POSITION: DEFENSIVE END/OUTSIDE LINEBACKER** 

HT: 6-3 WT: 250 DOB: 8-26-1990

**COLLEGE: FLORIDA** 

**HOMETOWN: OCALA, FLA.** 

ACQ: UFA (BUF)-'17

**EXP:** 7th YEAR



@Liiive 55



@liiive 55

## **KEY TRANSACTIONS**

- Originally signed with Denver as an undrafted rookie on 4/27/13
- Signed with Green Bay as an unrestricted free agent on 4/18/16
   Traded by Green Bay to Buffalo for a 2018 draft pick on 8/30/16
   Signed by Jacksonville as an unrestricted free agent on 3/10/17

#### PRO

## 2021 (Jaguars)

- 9/30 at CIN: Saw action on special teams and defense... Had one special teams tackle
- 9/ 26 vs. ARi: Saw action on defense and had a team-high 26 special teams snaps 9/19 vs. DEN: Inactive (hamstring)
- 9/12 at HOU: Saw action on defense and special teams... Assisted on one tackle on defense

#### 2020 (Jaguars)

· Opted out of the 2020 season

#### 2019 (Jaguars)

- Saw action in nine games and compiled four tackles (three solo) prior to being placed on injured reserve on Oct. 29 with a hamstring injury 10/13 vs. N.O.: Saw action on defense and special teams, notching one defensive tackle and one tackle on special teams
- 11/3 vs. HOU: Saw action on defense and made one solo tackle

# 2018 (Jaguars)

- Selected as a special teams captain by his teammates for the 2018 season... Recorded seven special teams tackles, which was second
- 9/9 at NYG: Recorded two tackles (one solo), including 1.0 sack
- 12/16 vs. WAS: Saw action on special teams and partially blocked a punt
- 12/23 at MIA: Recorded two special teams tackles

## 2017 (Jaguars)

- Second on the team with nine special teams tackles... Added three tackles on defense, including 1.5 sacks 9/10 at HOU: Saw action at linebacker and recorded three tackles (one solo), 1.5 sacks and one tackle for a loss
- 11/5 vs. CIN: Recorded a solo special teams tackle and one pass defensed
- 11/19 at CLE: Recorded two special teams tackles (one solo) and saw action at linebacker

• Totaled 10 tackles (four solo), one forced fumble and five special teams tackles

#### 2015 (Broncos)

Tallied 13 tackles (seven solo) and saw action in all three postseason games, including Super Bowl 50

#### 2014 (Broncos)

Posted six tackles (four solo), one forced fumble and one pass defensed during his rookie season

#### 2013 (Broncos)

Spent the season on injured reserve with an ankle injury

- Appeared in 40 games with 25 starts and totaled 65 tackles (40 solo), including 12.5 tackles for loss and 4.5 sacks
   Helped the Gators win the 2008 BCS National Championship

## PERSONAL

- Attended Dunnellon (Fla.) High School, where he played wide receiver and linebacker and totaled 118 tackles and 9.0 sacks during his senior season
- Took students back-to-school shopping in July 2019 in Jacksonville



				LER	ENTE	E M	CCRAY	Y'S NF	L RE	GULAR	SEAS	ON D	EFENS	IVE	STAT	ISTI	CS										
							TA	CKLES	5			П	NTERC	EPT	ION:	5		0. F	UME	3			ŝT			MIS	C
DATE	TEAM	GP	GS	ΤK	S	Α	TFL	YDS	SK	YDS	QBH	О	YDS	LG	T	PD	FF	FR	TD	YDS	TK	S	Α	FF	FR	S	Α
2014	Broncos	13	0	6	4	2	0	0	1.0	11.0	2	0	0	0	0	1	1	0	0	0	0	0	0	0	0	0	0
2015	Broncos	11	0	13	7	6	1	2	0.5	2.5	1	0	0	0	0	0	0	0	0	0	2	2	0	0	0	0	0
2016	Bills	13	0	10	4	6	0	0	0.0	0.0	0	0	0	0	0	0	1	0	0	0	7	5	2	0	0	0	0
2017	Jaguars	13	0	3	1	2	1	6	1.5	7.0	3	0	0	0	0	1	0	0	0	0	9	6	3	0	0	0	0
2018	Jaguars	13	0	2	1	1	1	7	1.0	7.0	2	0	0	0	0	0	0	0	0	0	7	5	2	0	0	0	0
2019	Jaguars	9	0	4	3	1	0	0	0.0	0.0	0	0	0	0	0	0	0	0	0	0	1	0	1	0	0	0	0
2021	Jaguars	3	0	1	0	1	0	0	0.0	0.0	0	0	0	0	0	0	0	0	0	0	1	0	1	0	0	0	0
NFL TO	TALS	75	0	39	20	19	3	15	4.0	27.5	8	0	0	0	0	2	2	0	0	0	27	18	9	0	0	0	0
NFL IO	TALS	75	U	39	20	19	3	15	4.0	27.5	8	U	U	U	U	2	2	U	U	U	27	18	9	U	U	U	U

				ĹĒ	REN	TEE	MCC	RAY'S	S NFL	POST	SEASO	N DE	FENSI	VE SI	ATIS	STICS	3										
							T/	ACKLE	S				NTERO	EPT	ONS			0. F	UME	3			ST			MI:	SC
DATE	TEAM	GP	GS	TK	S	Α	TFL	YDS	SK	YDS	QBH	NO	YDS	LG	TD	PD	FF	FR	TD	YDS	TK	S	Α	FF	FR	S	Α
2014	Broncos	1	0	2	1	1	0	0	0.0	0.0	0	0	0	0	0	0	0	0	0	0	0	0	0	0	0	0	0
2015	Broncos	3	0	0	0	0	0	0	0.0	0.0	0	0	0	0	0	0	0	0	0	0	0	0	0	0	0	0	0
2017	Jaguars	3	0	0	0	0	0	0	0.0	0.0	0	0	0	0	0	0	0	0	0	0	3	0	3	0	0	0	0
NFL TO	TALS	7	0	2	1	1	0	0	0.0	0.0	0	0	0	0	0	0	0	0	0	0	3	0	3	0	0	0	0

## SINGLE-GAME HIGHS: DEFENSIVE

**Total Tackles** 4 vs. New England Patriots, Oct 30, 2016

4 at Indianapolis Colts, Nov 08, 2015

Sacks 1.5 at Houston Texans, Sep 10, 2017

1.0 at New York Giants, Sep 09, 2018

...1 more at 1.0.

Passes Defensed 1 vs. Cincinnati Bengals, Nov 05, 2017

1 vs. Buffalo Bills, Dec 07, 2014

**Forced Fumbles** 

**Tackles For Loss** 

**Special Teams Tackles** 

1 vs. Oakland Raiders, Dec 28, 2014 1 at New York Giants, Sep 09, 2018 1 at Houston Texans, Sep 10, 2017

1 at Los Angeles Rams, Oct 09, 2016

...1 more at 1.

2 at Houston Texans, Dec 30, 2018 2 at Miami Dolphins, Dec 23, 2018

...1 more at 2.

# SINGLE-GAME HIGHS - POSTSEASON: DEFENSIVE

**Total Tackles** 2 vs. Indianapolis Colts, Jan 11, 2015 **Special Teams Tackles** 2 vs. Buffalo Bills, Jan 07, 2018

1 at New England Patriots, Jan 21, 2018

## 2021 GAME-BY-GAME REGULAR-SEASON STATISTICS (JAGUARS)

						I	ACKL	ES			١١	ITERC	EPT	ONS	;		0. F	UMB	}			ST			MI:	SC		
DATE	OPPONENT	P/S	TK	S	Α	SK	YDS	TFL	YDS	QBH	NO	YDS	LG	TD	PD	FF	FR	TD	YDS	TK	S	A	FF	FR	S	Α	W/L	SCORE
09/12	at Texans	Р	1	0	1	0.0	0.0	0	0	0	0	0	0	0	0	0	0	0	0	0	0	0	0	0	0	0	L	21-37
09/19	Broncos												NAC	TIVE													L	13-23
09/26	Cardinals	Р	0	0	0	0.0	0.0	0	0	0	0	0	0	0	0	0	0	0	0	0	0	0	0	0	0	0	L	19-31
09/30	at Bengals	Р	0	0	0	0.0	0.0	0	0	0	0	0	0	0	0	0	0	0	0	1	0	1	0	0	0	0	L	21-24
2021 TO	TALS	3-0	1	0	1	0.0	0.0	0	0	0	0	0	0	0	0	0	0	0	0	1	0	1	0	0	0	0	0-4	

						ACKL	ES			IN	TERC	ŧΡΤΙ	ONS		0. FU	JMB			S			MIS	C		
DATE	OPPONENT	P/S	TK	S A	SK	YDS	TFL	YDS	QBH	NO	YDS	LG	TD PD	FF	FR '	TD	YDS	TK	S A	FF	FR	S	Α	W/L	SCORE
09/13	Colts		l								NOT	ON I	ROSTER											W	27-20
09/20	at Titans		l								NOT	ON I	ROSTER											L	30-33
09/24	Dolphins		l								NOT	ON I	ROSTER											L	13-31
10/04	at Bengals		l								NOT	ON I	ROSTER											L	25-33
10/11	at Texans		l								NOT	ON I	ROSTER											L	14-30
10/18	Lions		l								NOT	ON I	ROSTER											L	16-34
10/25	at Chargers		l								NOT	ON I	ROSTER											L	29-39
11/08	Texans		l								NOT	ON I	ROSTER											L	25-27
11/15	at Packers		I								NOT	ON I	ROSTER											L	20-24
11/22	Steelers		l								NOT	ON I	ROSTER											L	3-27
11/29	Browns		I								NOT	ON I	ROSTER											L	25-27
12/06	at Vikings		l								NOT	ON I	ROSTER											L	24-27+
12/13	Titans		l								NOT	ON I	ROSTER											L	10-31
12/20	at Ravens		I								NOT	ON I	ROSTER											L	14-40
12/27	Bears		l								NOT	ON I	ROSTER											L	17-41
01/03	at Colts		l								NOT	ON I	ROSTER											L	14-28
2020 TO	TALS		0	0 0	0.0	0.0	0	0	0	0	0	0	0 0	0	0	0	0	0	0 0	0	0	0	0	1-15	

<sup>+ -</sup> Overtime





# ANDREW NORWELL



**POSITION: OFFENSIVE LINEMAN** HT: 6-6 WT: 340 DOB: 10-25-1991

**COLLEGE: OHIO STATE** 

**HOMETOWN: CINCINNATI, OHIO** 

ACQ: UFA (CAR)-'18 **EXP:** 8th YEAR



@a norwell68

## **KEY TRANSACTIONS**

Originally signed by Carolina as an undrafted rookie on 5/16/14

Signed as an unrestricted free agent by Jacksonville on 3/15/17

#### PRO

#### 2021 (Jaguars)

9/30 at CIN: Started at left guard and played all 56 offensive snaps 9/26 vs. ARI: Started at left guard and helped the offense rush for 159 yards on 29 attempts... Briefly left the game in the second quarter with an ankle injury but returned to finish the contest

9/19 vs. DEN: Started at left guard and played all 56 offensive snaps

• 9/12 at HOU: Started at left guard and appeared in all 74 offensive snaps

#### 2020 (Jaguars)

 Started all 13 games in which he appeared at left guard... Part of an offensive line that helped rookie RB James Robinson tally the most scrimmage yards (1,414), and the second-most rushing yards (1,070), by an undrafted rookie in NFL history... Placed on injured reserve on Nov. 28... Activated from injured reserve on Dec. 19

#### 2019 (Jaguars)

Started all 16 games at left guard... Part of an offensive line that helped RB Leonard Fournette gain 1,674 yards from scrimmage... Fournette became the only Jaguars player since 2011 to post at least 1,500 scrimmage yards in a single season

#### 2018 (Jaguars)

Appeared in 11 contests, starting each contest at left guard **9/9 at NYG:** Started at left guard and helped the team rush for 137 yards in his Jaguars debut

#### 2017 (Panthers)

• Led an offensive line that paved the way for the NFL's fourth-ranked ground attack to rush for 2,102 yards (131.3 rushing yards per game)... Part of a unit that allowed 35 sacks on the season

#### 2016 (Panthers)

Started at left guard for the first time in his career and was the team's only offensive lineman to start all 16 games at the position in which he opened the season... Carolina boasted the 10th-ranked rushing attack and averaged 113.4 yards per game... Contributed to a Panthers offense that averaged a 31:44 time of possession, the third-highest mark in team history

#### 2015 (Panthers)

Started 13 regular season games and all three postseason contests, including Super Bowl 50 vs. Denver... Helped the team set a franchise-record and NFL-leading 500 points scored

## 2014 (Panthers)

Opened holes for the Panthers to rank seventh in the NFL in rushing, including a league-leading 975 yards over the last five games

- Played in 50 games with 39 starts at Ohio State
   Three-time All-Big Ten Conference selection

## **PERSONAL**

Attended Anderson (Cincinnati, Ohio) High School

Started the Andrew Norwell Foundation which focuses on feeding children in Ohio, North Carolina and Florida

Hosted 250 children from the Boys and Girls Club of Northeast Florida to a Thanksgiving feast during the 'Turkey Time With the O-Line'

Recently adopted a sheepadoodle puppy named Yogi the Bear with his wife, Brooke... The couple married during the 2021 offseason



				ANDREW NORWELL'S NFL REGULAR SEASON STATISTICS
DATE	TEAM	GP	GS	
2014	Panthers	10	9	
2015	Panthers	13	13	
2016	Panthers	16	16	
2017	Panthers	16	16	
2018	Jaguars	11	11	
2019	Jaguars	16	16	
2020	Jaguars	12	12	
2021	Jaguars	4	4	
NFL TO		98	97	

				ANDREW NORWELL'S NFL POSTSEASON STATISTICS
DATE	TEAM	GP	GS	
2014	Panthers	2	2	
2015	Panthers	3	3	
2017	Panthers	1	1	
NFL TO	TALS	6	6	

OPPONENT	r P/S	W/L	
at Texans	S	L	
'19 Broncos	S	L	
/26 Cardinals	S	L	
/30 at Bengals	S	L	
21 TOTALS	/-/-	0-7	

DATE	OPPONENT	P/S		W/L	SCORE
09/13	Colts	S		W	27-20
09/20	at Titans	S		L	30-33
09/24	Dolphins	S		L	13-31
10/04	at Bengals	S		L	25-33
10/11	at Texans	S		L	14-30
10/18	Lions	S		L	16-34
10/25	at Chargers	S		L	29-39
11/08	Texans	S		L	25-27
11/15	at Packers	S		L	20-24
11/22	Steelers	S		L	3-27
11/29	Browns		INJURED RESERVE	L	25-27
12/06	at Vikings		INJURED RESERVE	L	24-27+
12/13	Titans		INJURED RESERVE	L	10-31
12/20	at Ravens	S		L	14-40
12/27	Bears	S		L	17-41
01/03	at Colts		DID NOT PLAY	L	14-28
2020 TO		12-12		1-15	

<sup>+ -</sup> Overtime



# DARE OGUNBOWALE 33



**POSITION: RUNNING BACK** 

HT: 5-10 WT: 215 DOB: 5-4-1994

**COLLEGE: WISCONSIN** 

HOMETOWN: MILWAUKEE, WISC.

ACQ: FA-'20 **EXP:** 4th YEAR



@dareogunbowale

## **KEY TRANSACTIONS**

- Originally signed by Houston as an undrafted free agent on 4/30/17 Signed by Tampa Bay to the practice squad on 11/30/17 Signed by Washington to the practice squad on 12/13/17 Signed by Tampa Bay on 4/2/18 Signed by Tampa Bay to the practice squad on 10/29/18 Signed by Jacksonville on 9/9/20

## PRO

#### 2021 (Jaguars)

- 9/30 at CIN: Saw action at running back and special teams... Carried the ball twice for 3 yards
- 9/26 vs. ARI: Saw action on offense and special teams 9/19 vs. DEN: Saw action on special teams
- 9/12 at HOU: Saw action on special teams and recorded two special teams tackles

#### 2020 (Jaguars)

- Saw action in 14 games and started the last two of the season... Totaled 145 rushing yards on 32 carries (4.53 rush avg.) while adding 10 receptions for 54 yards (5.4 rec. avg.)... Also tied the team-lead with nine special teams tackles
   12/27 vs. CHI: Made his first career start at running back, rushing 14 times for 71 yards (5.1 rush avg.), including a career-long rush of 25
- yards... Also recorded three receptions for 7 yards

  1/3 at IND: Recorded his second-consecutive start at running back, rushing 14 times for 50 yards (3.6 rush avg.) while hauling in four receptions for 22 yards (5.5 rec. avg.)

#### 2019 (Buccaneers)

 Played in all 16 games for the first time in his career and posted his first career rushing attempts and receptions... Also served as the team's special teams captain

#### 2018 (Buccaneers)

Spent time on the practice squad in Tampa Bay before making his season debut on Nov. 18 at New York Giants

#### 2017 (Washington Football Team)

 Played in two games in Washington and spent time in training camp with Houston and on the practice squads in Tampa Bay and Washington

- Played four seasons in Madison, Wisc. after redshirting in 2012 Rushed for 1,518 yards and 13 TDs in 49 career games... Also caught 60 passes for 507 yards and two TDs Began career as a walk-on defensive back before transitioning to running back in 2014

- Attended Marquette High School (Milwaukee, Wisc.)
  Son of Yolanda and Gregory
  Sister, Arike, played college basketball at Notre Dame, where she was named the Most Oustanding Player of the Irish's 2018 national title run after hitting game-winning baskets in both the Final Four semifinal and national championship games

			DARE O	GUNBOWAL	E'S NFL REGU	LAR SEASON	RUSHING	/RECEIVIN	G STATISTI	CS					
					RUS	HING				REC	EIVING				
DATE	TEAM	GP	GS	NO.	YDS.	AVG.	LG	TD	NO.	YDS.	AVG.	LG	TD		
2017	Texans	0	0	0	0	0.0	0	0	0	0	0.0	0	0		
	Went from <b>Houston</b> to <b>Washington</b> .														
2017	Washington	2	0	0	0	0.0	0	0	0	0	0.0	0	0		
2017	TOTAL	2	0	0	0	0.0	0	0	0	0	0.0	0	0		
2018	Buccaneers	2	0	0	0	0.0	0	0	0	0	0.0	0	0		
2019	Buccaneers	16	0	11	17	1.5	12	2	35	286	8.2	21	0		
2020	Jaguars	14	2	32	145	4.5	25	0	10	54	5.4	12	0		
2021	Jaguars	4	0	2	3	1.5	2	0	0	0	0.0	0	0		
NFL TO	TALS	38	2	45	165	3.7	25	2	45	340	7.6	21	0		



			DARE OG	UNBOWALE'S	NFL REGUL	AR SEASON	N RETURN ST	ATISTICS							
			KICKOFF	RETURNS					<b>PUNT RETU</b>	RNS					
DATE	TEAM	RET.	YDS.	AVG.	LG	TD	NO.	FC	YDS.	AVG.	LG	TD			
2017	Texans	0	0	0.0	0	0	0	0	0	0.0	0	0			
	2017 Texans 0 0 0.0 0 0 0 0 0 0 0 0.0 0 0 0 0 0.0 0 0 0 0 0 0 0 0 0 0 0 0 0 0 0 0 0 0 0														
2017	Washington	0	0	0.0	0	0	0	0	0	0.0	0	0			
2017	TOTAL	0	0	0.0	0	0	0	0	0	0.0	0	0			
2018	Buccaneers	7	137	19.6	25	0	0	0	0	0.0	0	0			
2019	Buccaneers	12	223	18.6	26	0	0	0	0	0.0	0	0			
2020	Jaguars	0	6	0.0	6	0	0	0	0	0.0	0	0			
2021	Jaguars	0	0	0.0	0	0	0	0	0	0.0	0	0			
NFL TO	TALS	19	366	19.3	26	0	0	0	0	0.0	0	0			

# SINGLE-GAME HIGHS: RUSHING/RECEIVING

Rush Attempts	14 at Indianapolis Colts, Jan 03, 2021	Kickoff Return Yards	137 at New York Giants, Nov 18, 2018
	14 vs. Chicago Bears, Dec 27, 2020		74 vs. Houston Texans, Dec 21, 2019
Rushing Yards	71 vs. Chicago Bears, Dec 27, 2020	Longest Kickoff Return	26 vs. Indianapolis Colts, Dec 08, 2019
	50 at Indianapolis Colts, Jan 03, 2021		25 at New York Giants, Nov 18, 2018
Longest Runs	25 vs. Chicago Bears, Dec 27, 2020		1 more at 25.
	17 at Baltimore Ravens, Dec 20, 2020	Special Teams Tackles	2 at Houston Texans, Sep 12, 2021
Rushing TDs	1 at Seattle Seahawks, Nov 03, 2019		2 at Green Bay Packers, Nov 15, 2020
_	1 vs. Carolina Panthers, Oct 13, 2019		2 more at 2.
Receptions	5 vs. Indianapolis Colts, Dec 08, 2019	Miscellaneous Tackles	1 vs. Pittsburgh Steelers, Nov 22, 2020
•	4 at Indianapolis Colts, Jan 03, 2021		1 at Atlanta Falcons, Nov 24, 2019
	1 more at 4.	Most TDs	1 at Seattle Seahawks, Nov 03, 2019
Receiving Yards	48 vs. Indianapolis Colts, Dec 08, 2019		1 vs. Carolina Panthers, Oct 13, 2019
•	34 vs. Houston Texans, Dec 21, 2019	Rushing Average	5.1 vs. Chicago Bears, Dec 27, 2020
Longest Receptions	21 vs. Carolina Panthers, Oct 13, 2019		3.6 at Indianapolis Colts, Jan 03, 2021
•	19 vs. Houston Texans, Dec 21, 2019	Receiving Average	11.3 vs. Houston Texans, Dec 21, 2019
All-Purpose Yards	137 at New York Giants, Nov 18, 2018		9.6 vs. Indianapolis Colts, Dec 08, 2019
•	108 vs. Houston Texans, Dec 21, 2019	Kickoff Return Average	20.3 vs. Atlanta Falcons, Dec 29, 2019
Kickoff Returns	7 at New York Giants, Nov 18, 2018	3	19.6 at New York Giants, Nov 18, 2018
	5 vs. Houston Texans, Dec 21, 2019		

# 2021 GAME-BY-GAME REGULAR-SEASON STATISTICS (JAGUARS)

				RUS	SHING				REC	EIVING				
DATE	OPPONENT	P/S	NO.	YDS.	AVG.	LG	TD	NO.	YDS.	AVG.	LG	TD	W/L	SCORE
09/12	at Texans	Р	0	0	0.0	0	0	0	0	0.0	0	0	L	21-37
09/19	Broncos	Р	0	0	0.0	0	0	0	0	0.0	0	0	L	13-23
09/26	Cardinals	Р	0	0	0.0	0	0	0	0	0.0	0	0	L	19-31
09/30	at Bengals	Р	2	3	1.5	2	0	0	0	0.0	0	0	L	21-24
2021 TO	TALS	4-0	2	3	1.5	2	0	0	0	0.0	0	0	0-4	

				RU:	SHING				REC	EIVING				
DATE	OPPONENT	P/S	NO.	YDS.	AVG.	LG	TD	NO.	YDS.	AVG.	LG	TD	W/L	SCORE
09/13	Colts						INACTIV	/E					W	27-20
09/20	at Titans	Р	0	0	0.0	0	0	0	0	0.0	0	0	L	30-33
09/24	Dolphins	Р	0	0	0.0	0	0	0	0	0.0	0	0	L	13-31
10/04	at Bengals	Р	0	0	0.0	0	0	0	0	0.0	0	0	L	25-33
10/11	at Texans	Р	0	0	0.0	0	0	0	0	0.0	0	0	L	14-30
10/18	Lions	Р	0	0	0.0	0	0	0	0	0.0	0	0	L	16-34
10/25	at Chargers	Р	0	0	0.0	0	0	0	0	0.0	0	0	L	29-39
11/08	Texans	Р	0	0	0.0	0	0	0	0	0.0	0	0	L	25-27
11/15	at Packers	Р	0	0	0.0	0	0	1	5	5.0	5	0	L	20-24
11/22	Steelers	Р	0	0	0.0	0	0	0	0	0.0	0	0	L	3-27
11/29	Browns						INACTIV	/E					L	25-27
12/06	at Vikings	Р	2	7	3.5	4	0	0	0	0.0	0	0	L	24-27+
12/13	Titans	Р	0	0	0.0	0	0	1	12	12.0	12	0	L	10-31
12/20	at Ravens	Р	2	17	8.5	17	0	1	8	8.0	8	0	L	14-40
12/27	Bears	S	14	71	5.1	25	0	3	7	2.3	6	0	L	17-41
01/03	at Colts	S	14	50	3.6	11	0	4	22	5.5	11	0	L	14-28
2020 TO	OTALS	14-2	32	145	4.5	25	0	10	54	5.4	12	0	1-15	

<sup>+ -</sup> Overtime





# SHAQUILLE QUARTERMAN



**POSITION: LINEBACKER** 

HT: 6-0 WT: 240 DOB: 10-28-1997

COLLEGE: MIAMI (FLA.)

**HOMETOWN: ORANGE PARK, FLA.** 

ACQ: D4B-'20 **EXP:** 2nd YEAR



@OgBoobie Shag

## **KEY TRANSACTIONS**

Originally drafted by Jacksonville in the fourth round (140th overall) of the 2020 draft

#### 2021 (Jaguars)

- 9/30 at CIN: Saw action on special teams
  9/26 vs. ARI: Saw action on special teams
  9/19 vs. DEN: Saw action on defense and recorded four total tackles (two solo tackles)
- 9/12 at HOU: Saw action on defense and special teams... Recorded two assisted tackles and one assisted special teams tackle

#### 2020 (Jaguars)

- Saw action in 12 games during his rookie campaign, playing primarily on special teams and posting five special teams tackles... Placed on injured reserve on Nov. 7 with a knee injury... Activated from injured reserve on Dec. 5
   9/13 vs. IND: Saw 13 snaps on special teams in NFL debut
- 10/4 at CIN: Saw action on special teams and tallied one special teams tackle

#### COLLEGE

- Only player in Miami (Fla.) history to start 52 games without missing a single start
- Finished his career with 356 tackles, which ranks ninth place in Miami (Fla.) history... Totaled 46.5 tackles for loss, 13.0 sacks, 13 passes defensed, five fumble recoveries, five fumble recoveries and one INT Named to the All-ACC team all four seasons, including earning First-Team honors as a junior and a senior

- Attended Oakleaf (Orange Park, Fla.) High School, which is fewer than 25 miles from TIAA Bank Field Considers former Miami Hurricanes (and Panthers/Giants) LB Jon Beason his mentor
- Played Pop Warner football for the Orange Park Pee Wee Cyclones
- Was gathered with family in Jacksonville when he was drafted by the Jaguars

			SH	AQU	LLE	QU	ARTE	RMAN'	S NF	L REGI	ILAR S	EASC	IN DEF	ENS	VE S	TATI	STIC	S									
						T/	ACKLE	S				NTERO	EPT	ONS			0. F	UME	3			ST			MI	SC	
DATE	TEAM	GP	GS	TK	S	Α	TFL	YDS	SK	YDS	QBH	NO	YDS	LG	TD	PD	FF	FR	TD	YDS	TK	S	Α	FF	FR	S	Α
2020	Jaguars	12	0	0	0	0	0	0	0.0	0.0	0	0	0	0	0	0	0	0	0	0	6	4	2	0	0	0	0
2021	Jaguars	4	0	6	2	4	1	1	0.0	0.0	0	0	0	0	0	0	0	0	0	0	1	0	1	0	0	0	0
NFL TO	TALS	16	0	6	2	4	1	1	0.0	0.0	0	0	0	0	0	0	0	0	0	0	7	4	3	0	0	0	0

#### SINGLE-GAME HIGHS: DEFENSIVE


**Total Tackles** Special Teams Tackles 4 vs. Denver Broncos, Sep 19, 2021 2 at Minnesota Vikings, Dec 06, 2020 Tackles For Loss 1 vs. Denver Broncos, Sep 19, 2021 2 at Tennessee Titans, Sep 20, 2020

							ACKL	ES			11	NTERC	EPT	IONS			0. F	JMB	}			ST			MIS	С		
DATE	OPPONENT	P/S	TK	S	Α	SK	YDS	TFL	YDS	QBH	NO	YDS	LG	TD	PD	FF	FR	TD	YDS	TK	S	Α	FF	FR	S	Α	W/L	SCORE
09/12	at Texans	Р	2	0	2	0.0	0.0	0	0	0	0	0	0	0	0	0	0	0	0	1	0	1	0	0	0	0	L	21-37
09/19	Broncos	Р	4	2	2	0.0	0.0	1	1	0	0	0	0	0	0	0	0	0	0	0	0	0	0	0	0	0	L	13-23
09/26	Cardinals	Р	0	0	0	0.0	0.0	0	0	0	0	0	0	0	0	0	0	0	0	0	0	0	0	0	0	0	L	19-31
09/30	at Bengals	Р	0	0	0	0.0	0.0	0	0	0	0	0	0	0	0	0	0	0	0	0	0	0	0	0	0	0	L	21-24
2021 TO	TALS	4-0	6	2	4	0.0	0.0	1	1	0	0	0	0	0	0	0	0	0	0	1	0	1	0	0	0	0	0-4	



							ACKL	ES			IN	TERC	EPT	ONS			0. F	UMB				ST			MIS	C		
DATE	OPPONENT	P/S	TK	S	Α	SK	YDS	TFL	YDS	QBH	ИО	YDS	LG	TD	PD	FF	FR	TD	YDS	ΤK	S	Α	FF	FR	S	Α	W/L	SCORE
09/13	Colts	Р	0	0	0	0.0	0.0	0	0	0	0	0	0	0	0	0	0	0	0	0	0	0	0	0	0	0	W	27-20
09/20	at Titans	Р	0	0	0	0.0	0.0	0	0	0	0	0	0	0	0	0	0	0	0	2	2	0	0	0	0	0	L	30-33
09/24	Dolphins	Р	0	0	0	0.0	0.0	0	0	0	0	0	0	0	0	0	0	0	0	0	0	0	0	0	0	0	L	13-31
10/04	at Bengals	Р	0	0	0	0.0	0.0	0	0	0	0	0	0	0	0	0	0	0	0	1	1	0	0	0	0	0	L	25-33
10/11	at Texans	Р	0	0	0	0.0	0.0	0	0	0	0	0	0	0	0	0	0	0	0	0	0	0	0	0	0	0	L	14-30
10/18	Lions	Р	0	0	0	0.0	0.0	0	0	0	0	0	0	0	0	0	0	0	0	0	0	0	0	0	0	0	L	16-34
10/25	at Chargers	Р	0	0	0	0.0	0.0	0	0	0	0	0	0	0	0	0	0	0	0	0	0	0	0	0	0	0	L	29-39
11/08	Texans											INJUI	RED	RESE	RV	E											L	25-27
11/15	at Packers											INJUI	RED	RESE	RV	E											L	20-24
11/22	Steelers											INJUI	RED	RESE	RV	E											L	3-27
11/29	Browns											INJUI	RED	RESE	RV	E											L	25-27
12/06	at Vikings	Р	0	0	0	0.0	0.0	0	0	0	0	0	0	0	0	0	0	0	0	2	1	1	0	0	0	0	L	24-27+
12/13	Titans	Р	0	0	0	0.0	0.0	0	0	0	0	0	0	0	0	0	0	0	0	0	0	0	0	0	0	0	L	10-31
12/20	at Ravens	Р	0	0	0	0.0	0.0	0	0	0	0	0	0	0	0	0	0	0	0	0	0	0	0	0	0	0	L	14-40
12/27	Bears	Р	0	0	0	0.0	0.0	0	0	0	0	0	0	0	0	0	0	0	0	0	0	0	0	0	0	0	L	17-41
01/03	at Colts	Р	0	0	0	0.0	0.0	0	0	0	0	0	0	0	0	0	0	0	0	1	0	1	0	0	0	0	L	14-28
2020 TO	TALS	12-0	0	0	0	0.0	0.0	0	0	0	0	0	0	0	0	0	0	0	0	6	4	2	0	0	0	0	1-15	

<sup>+ -</sup> Overtime

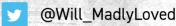


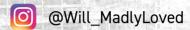
# WILL RICHARDSON JR. 76



**POSITION: OFFENSIVE LINEMAN** HT: 6-6 WT: 320 DOB: 1-4-1996 **COLLEGE: NORTH CAROLINA STATE HOMETOWN: BURLINGTON, N.C.** 

ACQ: D4-'18 **EXP:** 4th YEAR





## **KEY TRANSACTIONS**

Originally drafted by Jacksonville in the fourth round (129th overall) of the 2018 draft

#### 2021 (Jaguars)

- 9/30 at CIN: Saw action on three special teams snaps
  9/26 vs. ARI: Replaced Cam Robinson at left tackle after Robinson left the game with a shoulder injury in the third quarter... Helped the offense rush for 159 yards on 29 attempts... Also saw action on special teams 9/19 vs. DEN: Played three snaps on special teams
- 9/12 at HOU: Saw action on special teams

#### 2020 (Jaguars)

• Saw action in all 16 games, appearing on offense and special teams... Part of an offensive line that helped rookie RB James Robinson tally the most scrimmage yards (1,414) and the second-most rushing yards (1,070) by an undrafted rookie in NFL history

#### 2019 (Jaguars)

- Saw action in 15 games, starting two at left tackle for injured OL Cam Robinson during Weeks 1-2 9/8 vs. K.C.: Made his NFL debut with a start at left tackle 10/6 at CAR: Saw 45 snaps at right guard helping RB Leonard Fournette eclipse the 100-yard mark in back-to-back games for the first time since Fournette's rookie season in 2017

#### 2018 (Jaguars)

Inactive for the first five games of the season, before being active in Week 6 but not playing... Placed on injured reserve on Oct. 20

#### COLLEGE

- Appeared in 34 games with 32 starts at offensive tackle for the Wolfpack
  Started all 11 games and was named Second-Team All-ACC by the league and the Atlantic Coast Sports Media Association in 2017 and was part of an offensive line that ranked second in the Power 5 in sacks allowed
- Did not allow a sack during his senior season in 2017

## PERSONAL

- Attended Cummings (Burlington, N.C.) High School, where he was a two-time Burlington Times-News All-Region Selection
- Special talents includes beat boxing Started a podcast in the Summer of 2020 called "The Sideline Story" and has interviewed several teammates

				WILL RICHARDSON JR.'S NFL REGULAR SEASON STATISTICS
DATE	TEAM	GP	GS	
2018	Jaguars	0	0	
2019	Jaguars	15	2	
2020	Jaguars	16	1	
2021	Jaguars	4	0	
NFL TO	TALS	35	3	

DATE	OPPONENT	P/S	W/L	SCORE
09/12	at Texans	Р	L	21-37
09/19	Broncos	Р	L	13-23
09/26	Cardinals	Р	L	19-31
09/30	at Bengals	Р	L	21-24
2021 TC	TALS	4-0	0-4	



DATE	OPPONENT	P/S	W/L	
09/13	Colts	Р	W	
09/20	at Titans	Р	L	
09/24	Dolphins	Р	L	
10/04	at Bengals	Р	L	
10/11	at Texans	Р	L	
10/18	Lions	Р	L	
10/25	at Chargers	Р	L	
11/08	Texans	Р	L	
11/15	at Packers	Р	L	
11/22	Steelers	Р	L	
11/29	Browns	Р	L	
12/06	at Vikings	Р	L	
12/13	Titans	Р	L	
12/20	at Ravens	Р	L	
12/27	Bears	S	L	
01/03	at Colts	Р	L	
2020 TC	TALS	16-1	1-15	ı

<sup>+ -</sup> Overtime



# ROY ROBERTSON-HARRIS 95



**POSITION: DEFENSIVE LINEMAN** HT: 6-5 WT: 290 DOB: 7-23-1993

**COLLEGE: TEXAS-EL PASO** HOMETOWN: OAKLAND, CALIF.

ACQ: UFA (CHI)-'21 EXP: 6th YEAR



@BigXander95



@bigxander95

## **KEY TRANSACTIONS**

- Originally signed by Chicago as an undrafted free agent on 5/9/16
- Signed by Jacksonville as an unrestricted free agent on 3/17/21

#### PRO

#### 2021 (Jaguars)

- 9/30 at CIN: Inactive (ankle)
- 9/26 vs. ARI: Inactive (ankle)
  9/19 vs. DEN: Started at defensive end and tallied two solo tackles
- 9/12 at HOU: Started at defensive end and recorded five total tackles (two solo) and one QB hit in Jaquars debut

## 2020 (Bears)

- Started the first four games along the defensive front **9/13 vs. DET:** Recorded two QBHs in the win over the Lions
- Was placed on Injured Reserve prior to Week 10

#### 2019 (Bears)

- Appeared in 15 games with seven starts, recording 30 tackles, 2.5 sacks, three pass defenses and three tackles for loss
  9/5 vs. GB: Posted three tackles, 1.0 sack, two tackles for loss and three quarterback hits
  9/29 vs. MIN: Had three tackles, 1.5 sacks for minus-13 yards and two quarterback hits

#### 2018 (Bears)

- Appeared in 16 games, recording 20 tackles, 3.0 sacks, two passes defensed 9/9 at GB: Had 1.0 sack in the opener
- 1/6/19 vs. PHI: Appeared as a reserve in Wild Card playoff game

## 2017 (Bears)

 Appeared in 13 games as a reserve, recording 12 tackles, 2.0 sacks, two tackles for loss, one pass defensed, one fumble recovery and one special teams tackle

• Tallied 138 career tackles, 25 tackles for loss, 10.5 sacks and nine pass breakups in four seasons at UTEP (2012-15)

- Attended South Grand Prairie High School Cousin, Carl Nicks, played for the New Orleans Saints and Tampa Bay Buccaneers and was a two-time Pro Bowler
- Multidisciplinary studies major at UTEP

			RO	JY R	OBE	RTSO	N-HAI	RRIS' I	NFL R	REGULA	R SEA	SON	DEFEN	ISIV	SI	ATIS1	ICS										
							TA	CKLES	5			II	NTERC	EPT	IONS	3		0. F	UME	3			ST			MIS	SC
DATE	TEAM	GP	GS	TK	S	Α	TFL	YDS	SK	YDS	QBH	NO	YDS	LG	TD	PD	FF	FR	TD	YDS	ΤK	S	Α	FF	FR	S	Α
2017	Bears	13	0	12	7	5	2	7	2.0	7.0	4	0	0	0	0	1	0	0	0	0	1	1	0	0	1	0	0
2018	Bears	16	0	22	10	12	3	22	3.0	25.0	11	0	0	0	0	2	0	0	0	0	0	0	0	0	0	0	0
2019	Bears	15	7	30	22	8	3	21	2.5	23.5	10	0	0	0	0	3	0	0	0	0	0	0	0	0	0	0	0
2020	Bears	8	6	10	7	3	1	5	0.0	0.0	5	0	0	0	0	0	0	0	0	0	0	0	0	0	0	0	0
2021	Jaguars	2	2	7	4	3	0	0	0.0	0.0	1	0	0	0	0	0	0	0	0	0	0	0	0	0	0	0	0
NFL TO	TALS	54	15	81	50	31	9	55	7.5	55.5	31	0	0	0	0	6	0	0	0	0	1	1	0	0	1	0	0

				ROY	RO	l]	RTSON	-HARF	ris' n	FL PO	STSEA	SON	DEFEN	SIVE	STA	TISTI	CS										
							T/	ACKLE	S				NTERC	EPT	IONS			0. F	UMB	3			ST			MI:	SC
DATE	TEAM	GP	GS	TK	S	Α	TFL	YDS	SK	YDS	QBH	NO	YDS	LG	TD	PD	FF	FR	TD	YDS	TK	S	Α	FF	FR	S	Α
2018	Bears	1	0	0	0	0	0	0	0.0	0.0	0	0	0	0	0	0	0	0	0	0	0	0	0	0	0	0	0
2020	Bears	0	0	0	0	0	0	0	0.0	0.0	0	0	0	0	0	0	0	0	0	0	0	0	0	0	0	0	0
NFL TO	TALS	1	0	0	0	0	0	0	0.0	0.0	0	0	0	0	0	0	0	0	0	0	0	0	0	0	0	0	0



## SINGLE-GAME HIGHS: DEFENSIVE

**Total Tackles** 5 at Houston Texans, Sep 12, 2021

5 at Los Angeles Rams, Nov 17, 2019

Sacks 1.5 vs. Minnesota Vikings, Sep 29, 2019

1.0 vs. Green Bay Packers, Sep 05, 2019

...4 more at 1.0. 1 at Detroit Lions, Nov 28, 2019 **Passes Defensed** 

1 at Philadelphia Eagles, Nov 03, 2019

...4 more at 1.

Tackles For Loss 2 vs. Green Bay Packers, Sep 05, 2019

1 at Los Angeles Rams, Oct 26, 2020

...6 more at 1.

Special Teams Tackles 1 at Baltimore Ravens, Oct 15, 2017

Special Teams Fumble Recoveries 1 vs. Atlanta Falcons, Sep 10, 2017

# 2021 GAME-BY-GAME REGULAR-SEASON STATISTICS (JAGUARS)

						T	ACKL	ES			II.	ITERC	EPT	IONS			0. F	UMB	}			ST			MI:	SC		
DATE	OPPONENT	P/S	TK	S	Α	SK	YDS	TFL	YDS	QBH	NO	YDS	LG	TD	PD	FF	FR	TD	YDS	TK	S	Α	FF	FR	S	Α	W/L	SCORE
09/12	at Texans	S	5	2	3	0.0	0.0	0	0	1	0	0	0	0	0	0	0	0	0	0	0	0	0	0	0	0	L	21-37
09/19	Broncos	S	2	2	0	0.0	0.0	0	0	0	0	0	0	0	0	0	0	0	0	0	0	0	0	0	0	0	L	13-23
09/26	Cardinals											I	INAC	TIVE													L	19-31
09/30	at Bengals											I	INAC	TIVE													L	21-24
2021 TO	TALS	2-2	7	4	3	0.0	0.0	0	0	1	0	0	0	0	0	0	0	0	0	0	0	0	0	0	0	0	0-4	

## 2020 GAME-BY-GAME REGULAR-SEASON STATISTICS (BEARS)

						T	ACKL	ES			ΙN	TERC	EPT	ONS			0. F	UMB	}			ST			MIS	SC		
DATE	OPPONENT	P/S	TK	S	Α	SK	YDS	TFL	YDS	QBH	NO	YDS	LG	TD	PD	FF	FR	TD	YDS	TK	S	Α	FF	FR	S	Α	W/L	SCORE
09/13	at Lions	S	1	1	0	0.0	0.0	0	0	2	0	0	0	0	0	0	0	0	0	0	0	0	0	0	0	0	W	27-23
09/20	Giants	S	1	1	0	0.0	0.0	0	0	0	0	0	0	0	0	0	0	0	0	0	0	0	0	0	0	0	W	17-13
09/27	at Falcons	S	2	1	1	0.0	0.0	0	0	1	0	0	0	0	0	0	0	0	0	0	0	0	0	0	0	0	W	30-26
10/04	Colts	S	1	1	0	0.0	0.0	0	0	0	0	0	0	0	0	0	0	0	0	0	0	0	0	0	0	0	L	11-19
10/08	Buccaneers	Р	2	1	1	0.0	0.0	0	0	1	0	0	0	0	0	0	0	0	0	0	0	0	0	0	0	0	W	20-19
10/18	at Panthers	Р	1	1	0	0.0	0.0	0	0	0	0	0	0	0	0	0	0	0	0	0	0	0	0	0	0	0	W	23-16
10/26	at Rams	S	1	1	0	0.0	0.0	1	5	1	0	0	0	0	0	0	0	0	0	0	0	0	0	0	0	0	L	10-24
11/01	Saints	S	1	0	1	0.0	0.0	0	0	0	0	0	0	0	0	0	0	0	0	0	0	0	0	0	0	0	L	23-26+
11/08	at Titans											ON IN	NACT	IVE L	LIST	Γ											L	17-24
11/16	Vikings											INJUI	RED	RESE	RV	E											L	13-19
11/29	at Packers											INJUI	RED	RESE	RV	E											L	25-41
12/06	Lions											INJUI	RED	RESE	RV	E											L	30-34
12/13	Texans											INJUI	RED	RESE	RV	E											W	36-7
12/20	at Vikings											INJUI	RED	RESE	RV	E											W	33-27
12/27	at Jaguars											INJUI	RED	RESE	RV	E											W	41-17
01/03	Packers											INJUI	RED	RESE	RV	E											L	16-35
2020 TO	TALS	8-6	10	7	3	0.0	0.0	1	5	5	0	0	0	0	0	0	0	0	0	0	0	0	0	0	0	0	8-8	

<sup>+ -</sup> Overtime

# 2020 GAME-BY-GAME POSTSEASON STATISTICS (BEARS)

						I	ACKL	ES				NTER(	EPT	ONS			0. F	UMB	}			ìΤ			MIS	C		
DATE	OPPONENT	P/S	TK	S	Α	SK	YDS	TFL	YDS	QBH	NO	YDS	LG	TD	PD	FF	FR	TD	YDS	TK	S	Α	FF	FR	S	Α	W/L	SCORE
01/10	at Saints											INJU	RED	RESE	RV	E											L	9-21
2020 TC	TALS		0	0	0	0.0	0.0	0	0	0	0	0	0	0	0	0	0	0	0	0	0	0	0	0	0	0	0-1	



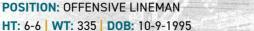


# CAM ROBINSON

@crobinson 68



@ crob68



**COLLEGE: ALABAMA** 

**HOMETOWN: WEST MONROE. LA.** 

ACQ: D2-'17 **EXP:** 5th YEAR

# **KEY TRANSACTIONS**

- Originally drafted by Jacksonville in the second round (34th overall) of the 2017 draft on choice obtained from Seattle for Jaguars' second-round (35th) and sixth-round (187th overall) picks
- Jacksonville placed the franchise tag on Robinson on 3/9/21

## PRO

#### 2021 (Jaguars)

- 9/30 at CIN: Started at left tackle and played all 56 offensive snaps
  9/26 vs. ARI: Started at left tackle and helped the offense rush for 159 yards on 29 attempts... Briefly left the game with a shoulder injury but returned to finish the contest
- 9/19 vs. DEN: Started at left tackle and played in all 56 offensive snaps
- 9/12 at HOU: Started at left tackle and appeared in all 74 offensive snaps

#### 2020 (Jaguars)

- Started all 16 games in which he appeared at left tackle... Part of an offensive line that helped rookie RB James Robinson tally the most scrimmage yards (1,414) and the second-most rushing yards (1,070) by an undrafted rookie in NFL history
   9/20 at TEN: Started at left tackle and helped the team rush for 165 yards

# 2019 (Jaguars)

- Saw action and started in 14 games at left tackle after missing the first two weeks of the season with a knee injury... Part of an offensive line that helped RB Leonard Fournette gain 1,674 yards from scrimmage... Fournette became the only Jaguars player since 2011 to post at least 1,500 scrimmage yards in a single season... Winner of the 2019 Ed Block Courage Award 9/29 at DEN: Started and aided in RB Leonard Fournette's career-high 225 yards rushing and an average of 7.1 yards per carry... The team finished with 269 total net rushing yards, the second-most in franchise history 10/6 at CAR: Started at left tackle, helping RB Leonard Fournette eclipse the 100-yard mark in back-to-back games for the first time since
- Fournette's rookie season in 2017

#### 2018 (Jaguars)

Started in the first two games of the season before having his 2018 campaign end early due to a knee injury

#### 2017 (Jaguars)

- Part of an offensive line that helped the team lead the league in rushing for the first time in franchise history and allowed a franchise-low
- 9/10 at HOU: Made his NFL debut and started at left tackle and helped pave the way for the team to rush for 155 yards... Did not allow a
- sack
  1/14 at PIT: Started and helped the team rush for 164 yards and did not allow a sack

# COLLEGE

- Started all 43 games at left tackle during his three seasons in Tuscaloosa
- Paved the way for 28 100-yard rushing performances
  Unanimous All-American and Outland Trophy winner, given annually to the nation's top interior lineman on offense or defense, in 2015
- Named First-Team All-SEC by both the conference coaches and the Associated Press
- Earned Freshman All-American honors by Sporting News and the Football Writers Association of America

- Played at West Monroe (Louisiana) High School for Head Coach Jerry Arledge
   First-Team All-USA selection by the USA Today
- Rated as the No. 2 player in the nation by Scout.com
- ESPN rated him the No. 1 offensive tackle, No. 2 player in the state and No. 2 prospect in the ESPN 300

				CAM ROBINSON'S NFL REGULAR SEASON STATISTICS
DATE	TEAM	GP	GS	
2017	Jaguars	15	15	
2018	Jaguars	2	2	
2019	Jaguars	14	14	
2020	Jaguars	16	16	
2021	Jaguars	4	4	
NFL TO	TALS	51	51	



				CAM ROBINSON'S NFL POSTSEASON STATISTICS
DATE	TEAM	GP	GS	
2017	Jaguars	3	3	
NFL TO	TALS	3	3	

DATE	OPPONENT	P/S	W/L	SCORE
09/12	at Texans	S	L	21-37
09/19	Broncos	S	L	13-23
09/26	Cardinals	S	L	19-31
09/30	at Bengals	S	L	21-24
2021 T	OTALS	4-4	0-4	
	•			


2020 G/	NMF-RV-GAMF	RFGIII AR-SFASON	2211211412	CIAGHARSY

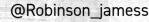
DATE	OPPONENT	P/S	W/L	SCORE
09/13	Colts	S	W	27-20
09/20	at Titans	S	L	30-33
09/24	Dolphins	S	L	13-31
10/04	at Bengals	S	L	25-33
10/11	at Texans	S	L	14-30
10/18	Lions	S	L	16-34
10/25	at Chargers	S	L	29-39
11/08	Texans	S	L	25-27
11/15	at Packers	S	L	20-24
11/22	Steelers	S	L	3-27
11/29	Browns	S	L	25-27
12/06	at Vikings	S	L	24-27+
12/13	Titans	S	L	10-31
12/20	at Ravens	S	L	14-40
12/27	Bears	S	L	17-41
01/03	at Colts	S	L	14-28
2020 TO	TALS	16-16	1-15	

<sup>+ -</sup> Overtime



# JAMES ROBINSON | 25







@iames robinson25



**POSITION: RUNNING BACK** HT: 5-9 WT: 220 DOB: 8-9-1998 **COLLEGE: ILLINOIS STATE** 

HOMETOWN: ROCKFORD, ILL. ACQ: FA-'20

**EXP:** 2nd YEAR

## **KEY TRANSACTIONS**

Originally signed by Jacksonville as a rookie free agent on 4/28/20

#### 2021 (Jaguars)

• 9/30 at CIN: Started at running back and recorded 78 yards and 2 TDs on 18 rushing attempts, marking the third multi-TD game of his career... Robinson is the fourth player in Jaguars history to record at least three multi-TD games through his first 18 games, joining RBs Fred Taylor, Maurice Jones-Drew and Leonard Fournette... Has totaled four rushing TDs on Thursday Night Football, the most of any player in franchise history

9/26 vs. ARI: Started at running back and finished with a season-high 134 scrimmage yards (88 rushing and 46 receiving yards), marking his 17th consecutive game with at least 50 scrimmage yards... Joined RBs Fred Taylor and Leonard Fournette as the only players in franchise history with at least 1,500 scrimmage yards (1,562) through 17 career games 9/19 vs. DEN: Started at running back and finished the game with 47 rushing yards on 11 attempts... Also collected three receptions for 15 years of 15 years on 15 years on 15 years on 15 years on 15 years on 15 years on 15 years on 15 years on 15 years on 15 years on 15 years on 15 years on 15 years on 15 years on 15 years on 15 years on 15 years on 15 years on 15 years on 15 years on 15 years on 15 years on 15 years on 15 years on 15 years on 15 years on 15 years on 15 years on 15 years on 15 years on 15 years on 15 years on 15 years on 15 years on 15 years on 15 years on 15 years on 15 years on 15 years on 15 years on 15 years on 15 years on 15 years on 15 years on 15 years on 15 years on 15 years on 15 years on 15 years on 15 years on 15 years on 15 years on 15 years on 15 years on 15 years on 15 years on 15 years on 15 years on 15 years on 15 years on 15 years on 15 years on 15 years on 15 years on 15 years on 15 years on 15 years on 15 years on 15 years on 15 years on 15 years on 15 years on 15 years on 15 years on 15 years on 15 years on 15 years on 15 years on 15 years on 15 years on 15 years on 15 years on 15 years on 15 years on 15 years on 15 years on 15 years on 15 years on 15 years on 15 years on 15 years on 15 years on 15 years on 15 years on 15 years on 15 years on 15 years on 15 years on 15 years on 15 years on 15 years on 15 years on 15 years on 15 years on 15 years on 15 years on 15 years on 15 years on 15 years on 15 years on 15 years on 15 years on 15 years on 15 years on 15 years on 15 years on 15 years on 15 years on 15 years on 15 years on 15 years on 15 years on 15 years on 15 years on 15 years on 15 years on 15 years on 15 years on 15 years on

17 yards... Recorded 64 scrimmage yards... Robinson joined the following running backs as the only players in NFL history to tally at least 50 scrimmage yards in their first 16 career games: Saquon Barkley, Le'Veon Bell, Ezekiel Elliot, Matt Forte, Eddie George, Edgerrin James, Marshawn Lynch, Alfred Morris and LaDanian Tomlinson.... His streak of 16 games with at least 50 scrimmage yards is the fourth-longest active streak in the NFL

**9/12** at **HOU:** Started at running back and finished the game with 25 rushing yards on five attempts... Also collected three receptions for 29 yards... Robinson has 1,468 career scrimmage yards and joined RB Fred Taylor as the only players in franchise history with at least 1,450 scrimmage yards through 15 career games

He is one of 10 running backs in NFL to record at least 50 scrimmage every game in their first 15 games

#### 2020 (Jaguars)

His 1,414 scrimmage yards are the most scrimmage yards by an undrafted rookie in NFL history while his 1,070 rushing yards rank

Became the fourth undrafted rookie, and the fastest to do so, to total 1,000 rushing yards in NFL history

9/13 vs. IND: Became the first undrafted rookie running back to start on Kickoff Weekend since 1990... Rushed 16 times for 62 yards and

added one reception for 28 yards... His 90 scimmage yards were the sixth-most ever by an undrafted rookie on Kickoff Weekend 9/20 at TEN: Rushed 16 times for 102 yards (6.4 avg.) and his first NFL TD... Added three receptions for 18 yards... Became the second undrafted rookie since 1988 to post at least 100 scrimmage yards and a rushing TD in his first or second career game (Colts RB James Mungro, 11/10/02)

10/25 at LAC: Posted 137 scrimmage yards (119 rushing, 18 receiving), one rushing TD and one receiving TD, including a 4-yard TD run and a 9-vard TD catch

11/29 vs. CLE: Started at running back and produced his fourth 100-yard rushing game of the season, amassing 128 yards on 22 attempts (5.82 rush avg.) and one TD... Added five receptions for 31 yards

## COLLEGE

Played in 46 games and finished career ranked No. 2 in the ISU record books in rushing yards (4,444), rushing TDs (44), all-purpose yards (5,218) and total TDs scored (46)

Accumulated 136 total yards (80 rushing, 56 receiving) at the East-West Shrine Bowl, including a 63-yard rushing TD Named a consensus First-Team FCS All-American after leading the MVFC in rushing yards (1,899), yards per game (126.6) and TDs (16) in

Named Phil Steele First-Team All-American selection in 2018 after leading the MVC with 1,290 rushing yards and scoring 13 TDs Played in 11 games with the Redbirds in 2017 and ranked second in the MVFC and No. 11 in the FCS in rushing TDs (12) and third in the MVFC in yards (933)

Appeared in nine games as a freshman, making two starts and rushed for 322 yards

Four-year starter at Lutheran (Rockford, Ill.) High School, where he was also a standout in basketball

			JAMES	ROBINSON'	S NFL REGUL	AR SEASON I	RUSHING/	RECEIVING	STATISTIC	S			
					RUS	HING				REC	EIVING		
DATE	TEAM	GP	GS	NO.	YDS.	AVG.	LG	TD	NO.	YDS.	AVG.	LG	TD
2020	Jaguars	14	14	240	1,070	4.5	47	7	49	344	7.0	28	3
2021	Jaguars	4	4	49	238	4.9	21	3	13	90	6.9	15	0
NFL TO	TALS	18	18	289	1,308	4.5	47	10	62	434	7.0	28	3

			JAMES I	ROBINSON'S I	NFL REGULA	AR SEASON	RETURN STA	ATISTICS				
			KICKOFF	RETURNS		1			<b>PUNT RETU</b>	RNS		
DATE	TEAM	RET.	YDS.	AVG.	LG	TD	NO.	FC	YDS.	AVG.	LG	TD
2020	Jaguars	0	0	0.0	0	0	0	0	0	0.0	0	0
2021	Jaguars	0	0	0.0	0	0	0	0	0	0.0	0	0
NFL TO	TALS	0	0	0.0	0	0	0	0	0	0.0	0	0



#### SINGLE-GAME HIGHS: RUSHING/RECEIVING

Receiving TDs **Rush Attempts** 25 vs. Houston Texans, Nov 08, 2020 1 at Baltimore Ravens, Dec 20, 2020 23 at Green Bay Packers, Nov 15, 2020 1 at Los Angeles Chargers, Oct 25, 2020 128 vs. Cleveland Browns, Nov 29, 2020 **Rushing Yards** ...1 more at 1. 119 at Los Angeles Chargers, Oct 25, 2020 All-Purpose Yards 159 vs. Cleveland Browns. Nov 29, 2020 Longest Runs 47 vs. Tennessee Titans, Dec 13, 2020 137 at Los Angeles Chargers, Oct 25, 2020 39 at Tennessee Titans, Sep 20, 2020 Miscellaneous Tackles 2 at Houston Texans, Sep 12, 2021 **Rushing TDs** 2 at Cincinnati Bengals, Sep 30, 2021 1 vs. Pittsburgh Steelers, Nov 22, 2020 **Most TDs** 2 at Cincinnati Bengals, Sep 30, 2021 2 vs. Miami Dolphins, Sep 24, 2020 6 vs. Arizona Cardinals, Sep 26, 2021 2 at Los Angeles Chargers, Oct 25, 2020 Receptions ...1 more at 2. 6 at Minnesota Vikings, Dec 06, 2020 ...1 more at 6. **Rushing Average** 6.4 at Tennessee Titans, Sep 20, 2020 **Receiving Yards** 83 vs. Miami Dolphins, Sep 24, 2020 5.9 vs. Arizona Cardinals, Sep 26, 2021 46 vs. Arizona Cardinals, Sep 26, 2021 Receiving Average 13.8 vs. Miami Dolphins, Sep 24, 2020 **Longest Receptions** 28 vs. Indianapolis Colts, Sep 13, 2020 9.7 at Houston Texans, Sep 12, 2021

## 100-YARD RUSHING GAMES (4): REGULAR SEASON

DATE	TEAM	ATT.	YDS.	AVG.	LG	TD
09/20/20	at Titans	16	102	6.4	39	1
10/25/20	at Chargers	22	119	5.4	22	1
11/15/20	at Packers	23	109	4.7	20	0
11/29/20	BROWNS	22	128	5.8	27	1

#### 2021 GAME-BY-GAME REGULAR-SEASON STATISTICS (JAGUARS)


				RU:	SHING				REC	EIVING				
DATE	OPPONENT	P/S	NO.	YDS.	AVG.	LG	TD	NO.	YDS.	AVG.	LG	TD	W/L	SCORE
09/12	at Texans	S	5	25	5.0	7	0	3	29	9.7	15	0	L	21-37
09/19	Broncos	S	11	47	4.3	12	0	3	17	5.7	13	0	L	13-23
09/26	Cardinals	S	15	88	5.9	21	1	6	46	7.7	13	0	L	19-31
09/30	at Bengals	S	18	78	4.3	20	2	1	-2	-2.0	-2	0	L	21-24
2021 TO	TALS	4-4	49	238	4.9	21	3	13	90	6.9	15	0	0-4	

#### 2020 GAME-BY-GAME REGULAR-SEASON STATISTICS (JAGUARS)

				RUS	HING				REC	EIVING				
DATE	OPPONENT	P/S	NO.	YDS.	AVG.	LG	TD	NO.	YDS.	AVG.	LG	TD	W/L	SCORE
09/13	Colts	S	16	62	3.9	12	0	1	28	28.0	28	0	W	27-20
09/20	at Titans	S	16	102	6.4	39	1	3	18	6.0	6	0	L	30-33
09/24	Dolphins	S	11	46	4.2	11t	2	6	83	13.8	24	0	L	13-31
10/04	at Bengals	S	17	75	4.4	14	0	4	32	8.0	14	0	L	25-33
10/11	at Texans	S	13	48	3.7	14	0	5	22	4.4	7	0	L	14-30
10/18	Lions	S	12	29	2.4	8	0	4	24	6.0	14t	1	L	16-34
10/25	at Chargers	S	22	119	5.4	22	1	4	18	4.5	9t	1	L	29-39
11/08	Texans	S	25	99	4.0	12	1	0	0	0.0	0	0	L	25-27
11/15	at Packers	S	23	109	4.7	20	0	2	3	1.5	2	0	L	20-24
11/22	Steelers	S	17	73	4.3	18	0	2	21	10.5	15	0	L	3-27
11/29	Browns	S	22	128	5.8	27	1	5	31	6.2	14	0	L	25-27
12/06	at Vikings	S	18	78	4.3	15	1	6	30	5.0	8	0	L	24-27+
12/13	Titans	S	12	67	5.6	47	0	4	16	4.0	9	0	L	10-31
12/20	at Ravens	S	16	35	2.2	11	0	3	18	6.0	17t	1	L	14-40
12/27	Bears					ON	INACTIVE	E LIST					L	17-41
01/03	at Colts					ON	INACTIVE	E LIST					L	14-28
2020 TC	TALS	14-14	240	1,070	4.5	47	7	49	344	7.0	28	3	1-15	

<sup>+ -</sup> Overtime

24 vs. Miami Dolphins, Sep 24, 2020



# CHAPELLE RUSSELL 49



**POSITION: LINEBACKER** 

HT: 6-2 WT: 236 DOB: 1-20-1997

**COLLEGE: TEMPLE** 

HOMETOWN: LAKEWOOD TOWNSHIP, N.J.

ACQ: W (T.B.)-'20 **EXP:** 2nd YEAR

## **KEY TRANSACTIONS**

Originally selected by Tampa Bay in the seventh round (241st overall) of the 2020 Draft
 Claimed off waivers by Jacksonville on 1/11/21

## PRO

#### 2021 (Jaguars)

- 9/30 at CIN: Saw action on special teams
- 9/26 vs. ARI: Saw action on special teams
  9/19 vs. DEN: Saw action on 17 special teams snaps
- 9/12 at HOU: Appeared on special teams and assisted on one tackle

#### 2020 (Buccaneers)

· Spent majority of the season as a member of the practice squad

- Played in 45 games, recording 238 total tackles, 19.5 tackles for loss, 10 passes defensed, six fumble recoveries, three forced fumbles and 3.0 sacks
  Started all 13 games as a senior and finished with 73 total tackles, nine tackles for loss and three passes defensed
  As a junior in 2018 he led the NCAA in fumble recoveries with five, also had 70 total tackles and 1.5 sacks

- Attended Lakewood High School
- Named to All-Class B South Team as a senior
- Has one brother named Anthony
- Born Chapelle Cook... Took his father's last name after high school

				CHA	PEL	Œ	RUSSI	LL'S I	NFL R	EGULA	R SEA	SON	DEFEN	SIVE	STA	TIST	CS										
							T/	ACKLE	S				NTERO	EPT	ONS	;		0. F	UMB	}			ST			МІ	SC
DATE	TEAM	GP	GS	TK	S	Α	TFL	YDS	SK	YDS	QBH	ОИ	YDS	LG	TD	PD	FF	FR	TD	YDS	TK	S	Α	FF	FR	S	Α
2020	Buccaneers	11	0	0	0	0	0	0	0.0	0.0	0	0	0	0	0	0	0	0	0	0	0	0	0	0	0	0	0
2021	Jaguars	4	0	0	0	0	0	0	0.0	0.0	0	0	0	0	0	0	0	0	0	0	1	0	1	0	0	0	0
NFL TO	TALS	15	0	0	0	0	0	0	0.0	0.0	0	0	0	0	0	0	0	0	0	0	1	0	1	0	0	0	0

				Cł	łАР	<b>4</b> []	E RUS	SSELL'	s nfl	POST	SEASO	N DE	FENSI	VE S	IAII	XIIIX	3										
				NTERC	EPT	IONS			0. F	UME	3			ST			MIS	SC									
DATE	TEAM	GP	GS	TK	S	Α	TFL	YDS	SK	YDS	QBH	NO	YDS	LG	TD	PD	FF	FR	TD	YDS	TK	S	Α	FF	FR	S	Α
2020	Buccaneers	0	0	0	0	0	0	0	0.0	0.0	0	0	0	0	0	0	0	0	0	0	0	0	0	0	0	0	0
NFL TO	TALS	0	0	0	0	0	0	0	0.0	0.0	0	0	0	0	0	0	0	0	0	0	0	0	0	0	0	0	0

## SINGLE-GAME HIGHS: DEFENSIVE

Special Teams Tackles 1 at Houston Texans, Sep 12, 2021

							ACKL	ES			١N	ITERC	EPT	ONS			0. F	UMB	3			ST			MI:	SC		
DATE	OPPONENT	P/S	TK	S	Α	SK	YDS	TFL	YDS	QBH	NO	YDS	LG	TD	БD	FF	FR	TD	YDS	TK	S	Α	FF	FR	S	A	W/L	SCORE
09/12	at Texans	Р	0	0	0	0.0	0.0	0	0	0	0	0	0	0	0	0	0	0	0	1	0	1	0	0	0	0	L	21-37
09/19	Broncos	Р	0	0	0	0.0	0.0	0	0	0	0	0	0	0	0	0	0	0	0	0	0	0	0	0	0	0	L	13-23
09/26	Cardinals	Р	0	0	0	0.0	0.0	0	0	0	0	0	0	0	0	0	0	0	0	0	0	0	0	0	0	0	L	19-31
09/30	at Bengals	Р	0	0	0	0.0	0.0	0	0	0	0	0	0	0	0	0	0	0	0	0	0	0	0	0	0	0	L	21-24
2021 TO	TALS	4-0	0	0	0	0.0	0.0	0	0	0	0	0	0	0	0	0	0	0	0	1	0	1	0	0	0	0	0-4	



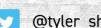
						T.	ACKL	ES				NTERC	EPTI	ONS		(	). FL	JMB				ST			MIS	С		
DATE	OPPONENT	P/S	TK	S	Α	SK	YDS	TFL	YDS	QBH	NO	YDS	LG	TD I	PD	FF	FR	TD Y	/DS	ΤK	S	Α	FF	FR	S	Α	W/L	SCORE
09/13	at Saints											DID	NO <sup>T</sup>	T PLA	Y												L	23-34
09/20	Panthers											PRAC	CTICI	E SQL	JAD												W	31-17
09/27	at Broncos											PRAC	CTICI	E SQL	JAD												W	28-10
10/04	Chargers											PRAC	CTIC	E SQL	JAD												W	38-31
10/08	at Bears											PRAC	CTIC	E SQL	JAD												L	19-20
10/18	Packers											PRAC	CTICI	E SQL	JAD												W	38-10
10/25	at Raiders											PRAC	CTIC	E SQL	JAD												W	45-20
11/02	at Giants											PRAC	CTIC	E SQL	JAD												W	25-23
11/08	Saints											PRAC	CTIC	E SQL	JAD												L	3-38
11/15	at Panthers											PRAC	CTIC	E SQL	JAD												W	46-23
11/23	Rams											PRAC	CTICI	E SQL	JAD												L	24-27
11/29	Chiefs	Р	C	0	0	0.0	0.0	0	0	0	0	0	0	0	0	0	0	0	0	0	0	0	0	0	0	0	L	24-27
12/13	Vikings											PRAC	CTIC	E SQL	JAD												W	26-14
12/20	at Falcons	Р	_ C	0	0	0.0	0.0	0	0	0	0	0	0	0	0	0	0	0	0	0	0	0	0	0	0	0	W	31-27
12/26	at Lions	Р	0	0	0	0.0	0.0	0	0	0	0	0	0	0	0	0	0	0	0	0	0	0	0	0	0	0	W	47-7
01/03	Falcons	Р	C	0	0	0.0	0.0	0	0	0	0	0	0	0	0	0	0	0	0	0	0	0	0	0	0	0	W	44-27
2020 TC	TALS	4-0	0	0	0	0.0	0.0	0	0	0	0	0	0	0	0	0	0	0	0	0	0	0	0	0	0	0	11-5	

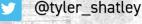
# 2020 GAME-BY-GAME POSTSEASON STATISTICS (BUCCANEERS)

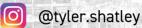
						ACKL	ES			11	ITERC	EPTI	ONS			). Fl	JMB			S	T		MI:	SC		
DATE	OPPONENT	P/S	TK	S A	SK	YDS	TFL	YDS	QBH	NO	YDS	LG	TD	PD	FF	FR	TD	YDS	TK	S	A FF	FR	S	Α	W/L	SCORE
01/09	at Washington										DII	ON C	Γ PL/	١Y											W	31-23
01/17	at Saints										DII	רסא כ	ΓPLA	١Y											W	30-20
01/24	at Packers										DII	רסא כ	Γ PL/	١Y											W	31-26
02/07	Chiefs										DII	רסא כ	ΓPLA	١Y											W	31-9
2020 TO	DTALS		0	0 (	0.0	0.0	0	0	0	0	0	0	0	0	0	0	0	0	0	0	) (	0	0	0	4-0	



# TYLER SHATLEY









**EXP: 8th YEAR** 

## **KEY TRANSACTIONS**

- Originally signed by Jacksonville as an undrafted rookie on 5/12/14
   Re-signed with Jacksonville on 3/29/19

#### PRO

#### 2021 (Jaguars)

- 9/30 at CIN: Saw action on special teams
- 9/26 vs. ARI: Saw action on special teams 9/19 vs. DEN: Played in three special teams snaps
- 9/12 at HOU: Appeared on special teams

#### 2020 (Jaguars)

- Appeared in all 16 games, making 10 starts along the offensive line... Part of an offensive line that helped rookie RB James Robinson tally the most scrimmage yards (1,414) and the second-most rushing yards (1,070), by an undrafted rookie in NFL history
   9/20 at TEN: Saw action at center, replacing OL Brandon Linder after he left the game with a knee injury in the third quarter, and on
- special teams... Helped the team rush for 165 yards

#### 2019 (Jaguars)

Appeared in all 16 games, primarily assisting on special teams

#### 2018 (Jaguars)

Stepped in as the starting center after OL Brandon Linder was placed on injured reserve prior to Week 11

#### 2017 (Jaguars)

- Part of an offensive line that helped the team lead the league in rushing for the first time in franchise history and allowed a franchise-low 24 sacks
- 11/5 vs. CIN: Started at center and helped the team rush for 149 yards... Part of a unit that did not allow a sack for the third time this season

## 2016 (Jaguars)

Made two starts at center and two at left guard while seeing action in all 16 games

• Saw action in 13 games, primarily on special teams

#### 2014 (Jaguars)

Earned spot on opening day roster after joining club as a rookie free agent... Was inactive for 15 games

## COLLEGE

- Began his career as a fullback for the Tigers, before moving to the defensive line in 2010 and the offensive line in the spring of 2012
- Played in 51 games with 27 starts
- Started 25 games on offense over his final two seasons and registered 60 knockdowns on 1,776 snaps
- As a senior in 2013, was a team captain and earned Third-Team All-ACC honors
- As a junior in 2013, named a Strength & Conditioning All-American by the NSCA
- Graduated with a degree in civil engineering

## **PERSONAL**

- Attended East Burke (Icard, N.C.) High School where he was the No. 3 rated fullback in the nation by Tom Lemming
- Did not play on the offensive line in high school
- As a fullback, had 2,000 rushing yards and 31 TDs in his junior and senior seasons Also served as the team's punter and averaged 40.7 yards per punt Full name is Christian Tyler Shatley

- He and his wife, Natalie, have a son, Boone, and a daughter, Sutton
- Is an avid fisherman



				TYLER SHATLEY'S NFL REGULAR SEASON STATISTICS
DATE	TEAM	GP	GS	
2014	Jaguars	1	0	
2015	Jaguars	13	0	
2016	Jaguars	16	4	
2017	Jaguars	16	4	
2018	Jaguars	16	7	
2019	Jaguars	16	0	
2020	Jaguars	16	10	
2021	Jaguars	4	0	
NFL TO	TALS	98	25	

				TYLER SHATLEY'S NFL POSTSEASON STATISTICS
DATE	TEAM	GP	GS	
2017	Jaguars	3	0	
NFL TO	TALS	3	0	

DATE 0	PPONENT	P/S	W/L	
09/12 at	t Texans	Р	L	
09/19 B	roncos	Р	L	
09/26 C	ardinals	Р	L	
09/30 at	t Bengals	Р	L	
2021 TOTA	LS	4-0	0-4	Ī

DATE	OPPONENT	P/S	W/L	SCORE
09/13	Colts	Р	W	27-20
09/20	at Titans	Р	L	30-33
09/24	Dolphins	S	L	13-31
10/04	at Bengals	S	L	25-33
10/11	at Texans	Р	L	14-30
10/18	Lions	Р	L	16-34
10/25	at Chargers	S	L	29-39
11/08	Texans	Р	L	25-27
11/15	at Packers	S	L	20-24
11/22	Steelers	Р	L	3-27
11/29	Browns	S	L	25-27
12/06	at Vikings	S	L	24-27+
12/13	Titans	S	L	10-31
12/20	at Ravens	S	L	14-40
12/27	Bears	S	L	17-41
01/03	at Colts	S	L	14-28
2020 TC	TALS	16-10	1-15	

<sup>+ -</sup> Overtime



# LAVISKA SHENAULT JR. 10









@hunchoviska



POSITION: WIDE RECEIVER

HT: 6-1 WT: 220 DOB: 10-5-1998

**COLLEGE: COLORADO** 

**HOMETOWN: DESOTO, TEXAS** 

ACQ: D2-'20 **EXP:** 2nd YEAR

#### **KEY TRANSACTIONS**

Originally drafted by Jacksonville in the second round (42nd overall) of the 2020 draft

#### 2021 (Jaguars)

- 9/30 at CIN: Started at wide receiver and had team-highs in both receptions (six) and receiving yards (99)... Hauled in a 52-yard pass at the end of the second quarter which was the longest reception of his career and the longest completion of Trevor Lawrence's career... Added an 11-yard rush, marking the first 100-yard scrimmage game of his career
   9/26 vs. ARI: Saw action on offense and recorded four catches for 48 yards
   9/19 vs. DEN: Saw action at wide receiver and hauled in two receptions

- 9/12 at HOU: Saw action at wide receiver and recorded a team-high seven receptions for 50 yards... Also added one rush for 9 yards... With seven receptions in the game, became the fastest player (15 games) to reach 60 receptions in franchise history... After his 9yard carry in the second quarter, he became the fourth wide receiver in franchise history to reach 100 rushing yards for his career and the fastest (15 games) wide receiver to 100 rushing yards in team history

#### 2020 (Jaguars)

- Appeared in 14 games during his rookie campaign, making 12 starts... Notched a team-high 58 receptions for 600 yards (10.3 rec. avg.) and five receiving TDs... Also ran 18 times for 91 yards (5.1 rush avg.), the most by a rookie wide receiver in franchise history... His 58 receptions and five receiving TDs are the second-most by a Jaguars rookie in franchise history while his 600 receiving yards rank as the
- 9/13 vs. IND: Started at wide receiver in his NFL debut and posted three receptions for 37 yards and one TD... Only rookie wide receiver
- to catch a TD pass in Week 1

  12/6 at MIN: Started at wide receiver, recording three receptions for 38 yards (12.7 rec. avg.) and one TD... Also rushed twice for 30 yards, becoming the first wide receiver in franchise history to record 30+ rushing yards, 30+ receiving yards and one TD in the first half of
- a game

  1/3 at IND: Started at wide receiver, bringing in six receptions for 68 yards (11.3 rec. avg.) and two TDs, becoming the third rookie in franchise history to post at least two receiving TDs in the same game, joining Allen Hurns (2014) and Zach Miller (2009)

#### COLLEGE

- Declared for the draft following his junior season after appearing in 32 games and catching 149 career passes for 1,943 yards and 10 TDs... Added 42 rushes for 280 yards and seven TDs
- Finished his career ranked eighth in school history in all-time receptions (149) and 11th in all-time receiving yards (1,943)
  Scored a rushing and receiving TD in the same game five times during his career becoming the only player in school history to score two rushing TDs and two receiving TDs in the same game
  Totaled eight 100-yard receiving games, the fifth-most in school history
  Earned the Zach Jordan Award twice (2018 and 2019), presented annually to the school's most valuable player

#### **PERSONA**

- Played at DeSoto (Texas) High School and caught 46 passes for 825 yards and nine TDs as a senior Has grown his hair as a tribute to his father, Laviska Sr., who died when he was 10 years old Said his goal as an NFL player is to be a mix of Larry Fitzgerald, Julio Jones and Jarvis Landry Favorite musical artist is Lil Baby Represented by Klutch Sports, the same agency as LeBron James Favorite movie is the Kingsman and is very interested in film Other hobbies include video games, Sodoku and pick-up basketball games

			LAVISKA S	SHENAULT J	IR.'S NFL RE	GULAR SEAS	ON RUSHIN	IG/RECEIV	ING STATIS	TICS			
					REC	EIVING				RU:	SHING		
DATE	TEAM	GP	GS	NO.	YDS.	AVG.	LG	TD	NO.	YDS.	AVG.	LG	TD
2020	Jaguars	14	12	58	600	10.3	36	5	18	91	5.1	17	0
2021	Jaguars	4	1	19	194	10.2	52	0	3	20	6.7	11	0
NFL TO	TALS	18	13	77	794	10.3	52	5	21	111	5.3	17	0

			LAVISKA S	HENAULT JR.'	'S NFL REGI	ULAR SEAS	ON RETURN	STATISTICS	8			
			KICKOFF	RETURNS					<b>PUNT RETU</b>	RNS		
DATE	TEAM	RET.	YDS.	AVG.	LG	TD	NO.	FC	YDS.	AVG.	LG	TD
2020	Jaguars	0	0	0.0	0	0	0	0	0	0.0	0	0
2021	Jaguars	0	0	0.0	0	0	0	0	0	0.0	0	0
NFL TO	TALS	0	0	0.0	0	0	0	0	0	0.0	0	0



## SINGLE-GAME HIGHS: RUSHING/RECEIVING

5 at Tennessee Titans, Sep 20, 2020 2 at Indianapolis Colts, Jan 03, 2021 **Rush Attempts** Receiving TDs 2 at Baltimore Ravens, Dec 20, 2020 1 vs. Chicago Bears, Dec 27, 2020 ...2 more at 1.

...2 more at 2.

86 at Cincinnati Bengals, Oct 04, 2020

**Rushing Yards** 37 at Tennessee Titans, Sep 20, 2020 All-Purpose Yards 91 at Cincinnati Bengals, Oct 04, 2020

30 at Minnesota Vikings, Dec 06, 2020 79 at Houston Texans, Oct 11, 2020 17 at Minnesota Vikings, Dec 06, 2020 Miscellaneous Tackles 1 vs. Denver Broncos, Sep 19, 2021

14 at Tennessee Titans, Sep 20, 2020 1 at Indianapolis Colts, Jan 03, 2021 7 at Houston Texans, Sep 12, 2021

...1 more at 1.

7 at Houston Texans, Oct 11, 2020 **Most TDs** 2 at Indianapolis Colts, Jan 03, 2021 **Receiving Yards** 99 at Cincinnati Bengals, Sep 30, 2021

1 vs. Chicago Bears, Dec 27, 2020

...2 more at 1.

**Longest Receptions** 52 at Cincinnati Bengals, Sep 30, 2021 17.2 at Cincinnati Bengals, Oct 04, 2020 **Receiving Average** 36 at Los Angeles Chargers, Oct 25, 2020 16.5 at Cincinnati Bengals, Sep 30, 2021

## 2021 GAME-BY-GAME REGULAR-SEASON STATISTICS (JAGUARS)

				REC	EIVING				RU:	SHING			
DATE	OPPONENT	P/S	NO.	YDS.	AVG.	LG	TD	NO.	YDS.	AVG.	LG	TD W/L	SCORE
09/12	at Texans	Р	7	50	7.1	14	0	1	9	9.0	9	0 L	21-37
09/19	Broncos	Р	2	-3	-1.5	5	0	1	0	0.0	0	0 L	13-23
09/26	Cardinals	Р	4	48	12.0	20	0	0	0	0.0	0	0 L	19-31
09/30	at Bengals	S	6	99	16.5	52	0	1	11	11.0	11	0 L	21-24
2021 TO	OTALS	4-1	19	194	10.2	52	0	3	20	6.7	11	0 0-4	

#### 2020 GAME-BY-GAME REGULAR-SEASON STATISTICS (JAGUARS)

				REC	EIVING				RU	SHING				
DATE	OPPONENT	P/S	NO.	YDS.	AVG.	LG	TD	NO.	YDS.	AVG.	LG	TD	W/L	SCORE
09/13	Colts	S	3	37	12.3	18	1	2	10	5.0	5	0	W	27-20
09/20	at Titans	Р	3	35	11.7	14	0	5	37	7.4	14	0	L	30-33
09/24	Dolphins	S	5	33	6.6	16	0	1	1	1.0	1	0	L	13-31
10/04	at Bengals	S	5	86	17.2	28	0	1	5	5.0	5	0	L	25-33
10/11	at Texans	S	7	79	11.3	25	0	0	0	0.0	0	0	L	14-30
10/18	Lions	S	3	10	3.3	4	0	1	1	1.0	1	0	L	16-34
10/25	at Chargers	S	3	44	14.7	36	0	1	0	0.0	0	0	L	29-39
11/08	Texans	S	1	-1	-1.0	-1	0	0	0	0.0	0	0	L	25-27
11/15	at Packers						INACTIV	/E					L	20-24
11/22	Steelers						INACTI\	/E					L	3-27
11/29	Browns	S	3	31	10.3	13	0	1	6	6.0	6	0	L	25-27
12/06	at Vikings	S	3	38	12.7	28t	1	2	30	15.0	17	0	L	24-27+
12/13	Titans	S	6	49	8.2	22	0	1	2	2.0	2	0	L	10-31
12/20	at Ravens	Р	5	43	8.6	21	0	2	1	0.5	1	0	L	14-40
12/27	Bears	S	5	48	9.6	34t	1	0	0	0.0	0	0	L	17-41
01/03	at Colts	S	6	68	11.3	21	2	1	-2	-2.0	-2	0	L	14-28
2020 TO	TALS	14-12	58	600	10.3	36	5	18	91	5.1	17	0	1-15	

<sup>+ -</sup> Overtime

**Longest Runs** 

Receptions






# JORDAN SMITH | 92

**POSITION: DEFENSIVE END/OUTSIDE LINEBACKER** 

HT: 6-7 WT: 250 DOB: 4-10-1998 **COLLEGE: ALABAMA-BIRMINGHAM** 

**HOMETOWN: LITHONIA, GA.** 

ACQ: D4-'21 EXP: R







## **KEY TRANSACTIONS**

Originally drafted by Jacksonville in the fourth round (121st) of the 2021 draft

#### 2021 (Jaguars)

9/30 at CIN: Inactive 9/26 vs. ARI: Inactive 9/19 vs. DEN: Inactive • 9/12 at HOU: Inactive

#### COLLEGE

 As a redshirt junior, he was First Team All-Conference USA... Selected to Reese's Senior Bowl... Finished with 43 total tackles, 9.5 tackles for loss, 4.5 sacks, one interception and eight quarterback hurries... His 9.5 tackles for loss and 4.5 sacks were team highs
 In his redshirt sophomore season, finished with 53 total tackles, 17.5 tackles for loss and 10.0 sacks... Also added four forced fumbles and eight quarterback hurries... His 10 sacks were the fifth most in program history... Had a sack in nine games and a tackles for loss in 12... Second Team All-Conference USA

## **PERSONAL**

Smith's cousin, Eric Stokes, was drafted by Green Bay in the first round (29th overall) of the 2021 NFL draft
Growing up he thought he was going to be a professional basketball player

Likes listening to motivational speakers every day

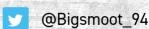
				][	RD	AN	SMITH	ł's nf	L REC	ULAR	SEASO	ON DE	FENSI	VE S	TATI	STIC	3										
						NTERO	EPT	IONS	3		0. F	JME	}			ST			MIS	SC							
DATE	TEAM	GP	GS	TK	S	Α	TFL	YDS	SK	YDS	QBH	NO	YDS	LG	TD	PD	FF	FR	TD	YDS	TK	S	Α	FF	FR	S	Α
2021	Jaguars	0	0	0	0	0	0	0	0.0	0.0	0	0	0	0	0	0	0	0	0	0	0	0	0	0	0	0	0
NFL TO	TALS	0	0	0	0	0	0	0	0.0	0.0	0	0	0	0	0	0	0	0	0	0	0	0	0	0	0	0	0

					I	ACKL	ES			١N	ITERC	EPT	ONS			). FL	JMB			S	T		ΜI	SC		
DATE	OPPONENT	P/S	TK	S A	SK	YDS	TFL	YDS	QBH	NO	YDS	LG	TD	PD	FF	FR	TD	YDS	ΤK	S	A F	F FR	S	A	W/L	SCORE
09/12	at Texans											INAC	TIVE												L	21-37
09/19	Broncos											INAC	TIVE												L	13-23
09/26	Cardinals											INAC	TIVE												L	19-31
09/30	at Bengals											INAC	TIVE												L	21-24
2021 TO	TALS		0	0 0	0.0	0.0	0	0	0	0	0	0	0	0	0	0	0	0	0	0	0 1	0 0	0	0	0-4	





# DAWUANE SMOOT







@bigsmoot 94

**KEY TRANSACTIONS** 

Originally drafted by Jacksonville in the third round (68th overall) of the 2017 draft

**COLLEGE: ILLINOIS** 

ACQ: D3-'17 **EXP:** 5th YEAR

Re-signed by Jacksonville in February 2021

PRO

2021 (Jaguars)

9/30 at CIN: Started along the defensive line and totaled one quarterback hit

9/26 vs. ARI: Saw action on the defensive line and recorded two total tackles and one pass defensed 9/19 vs. DEN: Started at defensive end and recorded one tackle and two QBH

**POSITION: DEFENSIVE LINEMAN** 

HT: 6-3 WT: 275 DOB: 3-2-1995

HOMETOWN: GROVEPORT, OHIO

9/12 at HOU: Saw action on defense

2020 (Jaguars)

Saw action in all 16 games, starting seven... Notched a career-best 25 tackles (21 solo) and led the team with 5.5 sacks... Also posted five tackles for loss and two forced fumbles

10/11 at HOU: Earned his first career start at defensive end and collected two tackles, including 1.0 sack... One of his three pressures helped force CB Sidney Jones IV's second-quarter INT

12/20 at BAL: Started at defensive end and tallied three solo tackles, 1.0 sack and one forced fumble

2019 (Jaguars)

Appeared in all 16 games, amassing 17 tackles (12 solo), 6.0 sacks and one fumble recovery 9/19 vs. TEN: Posted three tackles (two solo) including his first two career sacks 12/22 at ATL: Saw action at defensive end and notched 1.0 sack

• 12/29 vs. IND: Posted two tackles, 1.0 sack and one fumble recovery

2018 (Jaguars)

11/11 at IND: Made his season debut and recorded one tackle

• 12/2 vs. IND: Saw action on the defensive line, posting two tackles (one solo)

#### 2017 (Jaguars)

9/10 at HOU: Made his NFL debut and recorded one solo tackle

11/26 at ARI: Recorded two solo tackles and two solo special teams tackles

COLLEGE

Finished his career with 24 straight starts

Tied for sixth in Illinois history with 38.5 tackles for a loss and eighth with 16.5 career sacks

Named team captain as a senior, starting all 12 games at defensive tackle and totaled 56 tackles, 15 for a loss, 10 QB pressures, 5.0 sacks, two forced fumbles and one pass defensed

Recorded 8.0 sacks in his junior year

**PERSONAL** 

Goes by "D.J."

Attended Groveport Madison (Ohio) High School

In his final two seasons, totaled 204 tackles, 24.0 sacks, five forced fumbles, four passes defensed and one fumble recovery

Earned defensive MVP at Madison his junior and senior years
Has his own personal YouTube channel, 'Smoot TV', that chronicles his NFL journey on and off the field

				DAV	VUA	VE S	MOOT	'S NFI	L REGU	LAR S	EASON	DEF	ENSIV	E ST	ATIS	STICS											
							T/	ACKLE	S			ΙΝ	ITERC	EPT	ONS	5		0. F	UMB	3			ST			MIS	SC
DATE	TEAM	GP	GS	TK	S	Α	TFL	YDS	SK	YDS	QBH	NO	YDS	LG	TD	PD	FF	FR	TD	YDS	TK	S	Α	FF	FR	S	Α
2017	Jaguars	16	0	15	11	4	2	1	0.0	0.0	5	0	0	0	0	0	0	0	0	0	5	3	2	0	0	0	0
2018	Jaguars	8	0	4	3	1	1	1	0.0	0.0	3	0	0	0	0	0	0	0	0	0	0	0	0	0	0	0	0
2019	Jaguars	16	0	17	12	5	6	32	6.0	32.0	7	0	0	0	0	0	0	1	0	0	0	0	0	0	0	0	0
2020	Jaguars	16	7	25	21	4	5	23	5.5	23.0	17	0	0	0	0	0	2	0	0	0	0	0	0	0	0	0	0
2021	Jaguars	4	2	3	2	1	0	0	0.0	0.0	3	0	0	0	0	1	0	0	0	0	0	0	0	0	0	0	0
NFL TO	TALS	60	9	64	49	15	14	57	11.5	55.0	35	0	0	0	0	1	2	1	0	0	5	3	2	0	0	0	0

				D	AW	UAN	NE SM	loot's	NFL	POSTS	EASO	N DE	ENSIV	E ST	ATIS	TICS											
							T	ACKLE	S				NTERC	EPT	IONS			0. F	UME	3			ST			ΜI	SC
DATE	TEAM	GP	GS	TK	S	Α	TFL	YDS	SK	YDS	QBH	NO	YDS	LG	TD	PD	FF	FR	TD	YDS	TK	S	A	FF	FR	S	Α
2017	Jaguars	3	0	0	0	0	0	0	0.0	0.0	2	0	0	0	0	0	0	0	0	0	1	1	0	0	0	0	0
NFL TO	TALS	3	0	0	0	0	0	0	0.0	0.0	2	0	0	0	0	0	0	0	0	0	1	1	0	0	0	0	0



## SINGLE-GAME HIGHS: DEFENSIVE

Total Tackles 4 at Minnesota Vikings, Dec 06, 2020

3 at Baltimore Ravens, Dec 20, 2020

...2 more at 3.

Sacks 2.0 at Minnesota Vikings, Dec 06, 2020 2.0 vs. Tennessee Titans, Sep 19, 2019

Forced Fumbles 1 at Baltimore Ravens, Dec 20, 2020

1 vs. Tennessee Titans, Dec 13, 2020

Fumble Recoveries Tackles For Loss

Special Teams Tackles

1 vs. Indianapolis Colts, Dec 29, 2019 2 at Minnesota Vikings, Dec 06, 2020 2 vs. Tennessee Titans, Sep 19, 2019 2 at Arizona Cardinals, Nov 26, 2017 1 vs. Indianapolis Colts, Dec 03, 2017

...2 more at 1.

## SINGLE-GAME HIGHS - POSTSEASON: DEFENSIVE

Special Teams Tackles 1 at New England Patriots, Jan 21, 2018

## 2021 GAME-BY-GAME REGULAR-SEASON STATISTICS (JAGUARS)

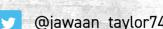
						T	ACKL	ES			II.	ITERC	EPT	ONS			0. F	UMB	}			ŝT			ΜI	SC		
DATE	OPPONENT	P/S	TK	S	Α	SK	YDS	TFL	YDS	QBH	NO	YDS	LG	TD	PD	FF	FR	TD	YDS	TK	S	Α	FF	FR	S	Α	W/L	SCORE
09/12	at Texans	Р	0	0	0	0.0	0.0	0	0	0	0	0	0	0	0	0	0	0	0	0	0	0	0	0	0	0	L	21-37
09/19	Broncos	S	1	0	1	0.0	0.0	0	0	2	0	0	0	0	0	0	0	0	0	0	0	0	0	0	0	0	L	13-23
09/26	Cardinals	Р	2	2	0	0.0	0.0	0	0	0	0	0	0	0	1	0	0	0	0	0	0	0	0	0	0	0	L	19-31
09/30	at Bengals	S	0	0	0	0.0	0.0	0	0	1	0	0	0	0	0	0	0	0	0	0	0	0	0	0	0	0	L	21-24
2021 TO	TALS	4-2	3	2	1	0.0	0.0	0	0	3	0	0	0	0	1	0	0	0	0	0	0	0	0	0	0	0	0-4	

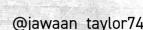
					IN.	TERC	ΕPΤ	ONS			0. Fl	JMB	}		S	T			MIS	С								
DATE	OPPONENT	P/S	TK	S	Α	SK	YDS	TFL	YDS	QBH	NO	YDS	LG	TD	PD	FF	FR	TD	YDS	TK	S	\ FI	F	₹	S	Α	W/L	SCORE
09/13	Colts	Р	0	0	0	0.0	0.0	0	0	1	0	0	0	0	0	0	0	0	0	0	0 (	) (	)	0	0	0	W	27-20
09/20	at Titans	Р	1	1	0	0.0	0.0	0	0	0	0	0	0	0	0	0	0	0	0	0	0 (	) (	)	0	0	0	L	30-33
09/24	Dolphins	Р	0	0	0	0.0	0.0	0	0	0	0	0	0	0	0	0	0	0	0	0	0 (	) (	)	0	0	0	L	13-31
10/04	at Bengals	Р	3	3	0	0.0	0.0	1	1	0	0	0	0	0	0	0	0	0	0	0	0 (	) (	)	0	0	0	L	25-33
10/11	at Texans	S	2	2	0	1.0	2.0	1	2	4	0	0	0	0	0	0	0	0	0	0	0 (	) (	)	0	0	0	L	14-30
10/18	Lions	Р	2	1	1	0.0	0.0	0	0	1	0	0	0	0	0	0	0	0	0	0	0 (	) (	)	0	0	0	L	16-34
10/25	at Chargers	Р	2	1	1	0.5	1.0	0	0	2	0	0	0	0	0	0	0	0	0	0	0 (	) (	)	0	0	0	L	29-39
11/08	Texans	Р	1	0	1	0.0	0.0	0	0	1	0	0	0	0	0	0	0	0	0	0	0 (	) (	)	0	0	0	L	25-27
11/15	at Packers	Р	0	0	0	0.0	0.0	0	0	0	0	0	0	0	0	0	0	0	0	0	0 (	) (	)	0	0	0	L	20-24
11/22	Steelers	Р	1	1	0	0.0	0.0	0	0	1	0	0	0	0	0	0	0	0	0	0	0 (	) (	)	0	0	0	L	3-27
11/29	Browns	S	1	1	0	1.0	6.0	1	6	1	0	0	0	0	0	0	0	0	0	0	0 (	) (	)	0	0	0	L	25-27
12/06	at Vikings	S	4	3	1	2.0	14.0	2	14	3	0	0	0	0	0	0	0	0	0	0	0 (	) (	)	0	0	0	L	24-27+
12/13	Titans	S	2	2	0	0.0	0.0	0	0	0	0	0	0	0	0	1	0	0	0	0	0 (	) (	)	0	0	0	L	10-31
12/20	at Ravens	S	3	3	0	1.0	0.0	0	0	2	0	0	0	0	0	1	0	0	0	0	0 (	) (	)	0	0	0	L	14-40
12/27	Bears	S	1	1	0	0.0	0.0	0	0	1	0	0	0	0	0	0	0	0	0	0	0 (	) (	)	0	0	0	L	17-41
01/03	at Colts	S	2	2	0	0.0	0.0	0	0	0	0	0	0	0	0	0	0	0	0	0	0 (	) (	)	0	0	0	L	14-28
2020 TO	TALS	16-7	25	21	4	5.5	23.0	5	23	17	0	0	0	0	0	2	0	0	0	0	0 (	) (	)	0	0	0	1-15	


<sup>+ -</sup> Overtime

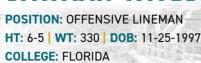


# JAWAAN TAYLOR 75









HOMETOWN: COCOA, FLA.

ACQ: D2-'19 **EXP: 3rd YEAR** 

## **KEY TRANSACTIONS**

Originally drafted by Jacksonville in the second round (35th overall) of the 2019 draft

#### 2021 (Jaguars)

9/30 at CIN: Started at right tackle and played all 56 offensive snaps
9/26 vs. ARI: Started at right tackle and played all 68 offensive snaps... Helped the offense rush for 159 yards on 29 attempts
9/19 vs. DEN: Started at right tackle and played in all 56 offensive snaps

• 9/12 at HOU: Started at right tackle and appéared in all 74 offensive snaps

• Started all 16 games in which he appeared at right tackle... Part of an offensive line that helped rookie RB James Robinson tally the most scrimmage yards (1,414) and the second-most rushing yards (1,070) by an undrafted rookie in NFL history

#### 2019 (Jaguars)

 Started in all 16 games, becoming the first Jaguars rookie on offense to start in all 16 games since OL Maurice Williams in 2001... Part of an offensive line that helped RB Leonard Fournette gain 1,674 yards from scrimmage... Fournette became the only Jaguars player since 2011 to post at least 1,500 scrimmage yards in a single season

- Did not miss a game in his three-year career for the Gators, playing in all 37 games with 35 starts (33 at right tackle, two at left tackle) Was part of a Gator offensive line in 2018 that allowed 18 sacks, the 20th-fewest in the NCAA and third-fewest in the SEC, garnering Second-Team All-SEC accolades from Athlon Sports
- Declared for the NFL Draft following his junior season

#### **PERSONAL**

- Attended Cocoa (Fla.) High School Member of the 2015 Florida Class 4A First Team All-State
- As a senior, helped his team to a 10-3 record and reach the Class 4A State Semifinals
- Son of Robert and Wendy Taylor
- Learned to play the drums in church
- Avid fisherman and caught a 400 lb. goliath grouper while fishing in 2020

				JAWAAN TAYLOR'S NFL REGULAR SEASON STATISTICS
DATE	TEAM	GP	GS	
2019	Jaguars	16	16	
2020	Jaguars	16	16	
2021	Jaguars	4	4	
NFL TO	TALS	36	36	

DATE	OPPONENT	P/S	W/L	SCORE
09/12	at Texans	S	L	21-37
09/19	Broncos	S	L	13-23
09/26	Cardinals	S	L	19-31
09/30	at Bengals	S	L	21-24
2021 TO	OTALS	4-4	0-4	



DATE	OPPONENT	P/S	W/L	SCORE
09/13	Colts	S	W	27-20
09/20	at Titans	S	L	30-33
09/24	Dolphins	S	L	13-31
10/04	at Bengals	S	L	25-33
10/11	at Texans	S	L	14-30
10/18	Lions	S	L	16-34
10/25	at Chargers	S	L	29-39
11/08	Texans	S	L	25-27
11/15	at Packers	S	L	20-24
11/22	Steelers	S	L	3-27
11/29	Browns	S	L	25-27
12/06	at Vikings	S	L	24-27+
12/13	Titans	S	L	10-31
12/20	at Ravens	S	L	14-40
12/27	Bears	S	L	17-41
01/03	at Colts	S	L	14-28
2020 TO	TALS	16-16	1-15	

<sup>+ -</sup> Overtime



# DANIEL THOMAS | 20



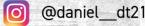
**POSITION: SAFETY** 

HT: 5-10 WT: 215 DOB: 7-1-1998

**COLLEGE: AUBURN** 

HOMETOWN: MONTGOMERY, ALA.

ACQ: D5A-'20 **EXP:** 2nd YEAR



## **KEY TRANSACTIONS**

Originally drafted by Jacksonville in the fifth round (157th overall) of the 2020 draft

#### 2021 (Jaguars)

- 9/30 at CIN: Saw action on 15 special teams snaps 9/26 vs. ARI: Played 20 snaps on special teams 9/19 vs. DEN: Saw action in 15 special teams snaps

- 9/12 at HOU: Inactive

#### 2020 (Jaguars)

- Appeared in nine games, making one start, before being placed on the reserve/injured list on Nov. 24 with an arm injury... Season totals include 15 tackles (13 solo), three special teams tackles, two passes defensed and one INT... Also blocked a punt and returned it for a TD in Week 7 vs. LAC, becoming the first Jaguars player to score on a blocked punt since CB Mike Harris in 2012
   9/13 vs. IND: Saw action on special teams in his NFL debut and made one special teams tackle
   10/25 at LAC: Saw action at safety, posting one tackle, and on special teams, blocking a punt and returning it 16 yards for a third-quarter

- 11/22 vs. PIT: Made his second consecutive start, recording his first career interception off a pass from QB Ben Roethlisberger before exiting the game early with an arm injury

- Played 51 games at Auburn during his four-year career, amassing 199 tackles (124 solo), 13 passes defensed, 9.0 tackles for loss, five INTs, three forced fumbles and two fumble recoveries
- Two-year starter at safety who was also a team captain during his senior campaign in 2019

- Attended Robert E. Lee (Alabama) High School, where he recorded 87 tackles, seven INTs, five tackles for loss, three punt return TDs and two INT returns for a TD
- Also played basketball, track and tennis

- Son of Regina and Stanley Thomas
  Has three brothers: Davy, Mario and Joshua
  Received the 2019 Hard-Fighting Soldier Award for his leadership in Fellowship of Christian Athletes amid adversity

				D/	MIE	T	IOMAS	S' NFL	REGI	ULAR S	EASON	N DE	ENSIV	E ST	ATIS	TICS											
							TΑ	CKLE	S				NTERC	EPT	ONS			0. F	UMB	}			ST			MI:	SC
DATE	TEAM	GP	GS	TK	S	Α	TFL	YDS	SK	YDS	QBH	NO	YDS	LG	TD	PD	FF	FR	TD	YDS	TK	S	A	FF	FR	S	Α
2020	Jaguars	10	2	15	13	2	0	0	0.0	0.0	0	1	53	53	0	2	0	0	0	0	3	3	0	0	0	0	0
2021	Jaguars	3	0	0	0	0	0	0	0.0	0.0	0	0	0	0	0	0	0	0	0	0	2	0	2	0	0	0	0
NFL TO	TALS	13	2	15	13	2	0	0	0.0	0.0	0	1	53	53	0	2	0	0	0	0	5	3	2	0	0	0	0

#### SINGLE-GAME HIGHS: DEFENSIVE

**Total Tackles** 7 at Green Bay Packers, Nov 15, 2020 Interception Return Yards 53 vs. Pittsburgh Steelers, Nov 22, 2020 7 at Houston Texans, Oct 11, 2020 **Special Teams Tackles** 2 at Cincinnati Bengals, Sep 30, 2021 **Passes Defensed** 2 vs. Pittsburgh Steelers, Nov 22, 2020 1 vs. Houston Texans, Nov 08, 2020 Interceptions 1 vs. Pittsburgh Steelers, Nov 22, 2020 ...2 more at 1.

						T	ACKL	ES			II.	ITERC	EPT	ONS			). F	UMB	}			ST			MI:	SC		
DATE	OPPONENT	P/S	TK	S	Α	SK	YDS	TFL	YDS	QBH	NO	YDS	LG	TD	PD	FF	FR	TD	YDS	TK	S	Α	FF	FR	S	Α	W/L	SCORE
09/12	at Texans												INAC	TIVE													L	21-37
09/19	Broncos	Р	0	0	0	0.0	0.0	0	0	0	0	0	0	0	0	0	0	0	0	0	0	0	0	0	0	0	L	13-23
09/26	Cardinals	Р	0	0	0	0.0	0.0	0	0	0	0	0	0	0	0	0	0	0	0	0	0	0	0	0	0	0	L	19-31
09/30	at Bengals	Р	0	0	0	0.0	0.0	0	0	0	0	0	0	0	0	0	0	0	0	2	0	2	0	0	0	0	L	21-24
2021 TO	TALS	3-0	0	0	0	0.0	0.0	0	0	0	0	0	0	0	0	0	0	0	0	2	0	2	0	0	0	0	0-4	

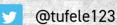


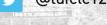
						TA	CKLE	S			IN	TERC	EPT	IONS			0. Fl	JMB	}			ST			MIS	C		
DATE	OPPONENT	P/S	TK	S	Α	SK	YDS	TFL	YDS	QBH	NO	YDS	LG	TD	PD	FF	FR	TD	YDS	TK	S	Α	FF	FR	S	Α	W/L	SCORE
09/13	Colts	Р	0	0	0	0.0	0.0	0	0	0	0	0	0	0	0	0	0	0	0	1	1	0	0	0	0	0	W	27-20
09/20	at Titans	Р	0	0	0	0.0	0.0	0	0	0	0	0	0	0	0	0	0	0	0	1	1	0	0	0	0	0	L	30-33
09/24	Dolphins	Р	0	0	0	0.0	0.0	0	0	0	0	0	0	0	0	0	0	0	0	0	0	0	0	0	0	0	L	13-31
10/04	at Bengals	Р	0	0	0	0.0	0.0	0	0	0	0	0	0	0	0	0	0	0	0	0	0	0	0	0	0	0	L	25-33
10/11	at Texans	Р	7	7	0	0.0	0.0	0	0	0	0	0	0	0	0	0	0	0	0	0	0	0	0	0	0	0	L	14-30
10/18	Lions	Р	0	0	0	0.0	0.0	0	0	0	0	0	0	0	0	0	0	0	0	0	0	0	0	0	0	0	L	16-34
10/25	at Chargers	Р	1	1	0	0.0	0.0	0	0	0	0	0	0	0	0	0	0	0	0	0	0	0	0	0	0	0	L	29-39
11/08	Texans	Р	0	0	0	0.0	0.0	0	0	0	0	0	0	0	0	0	0	0	0	1	1	0	0	0	0	0	L	25-27
11/15	at Packers	S	7	5	2	0.0	0.0	0	0	0	0	0	0	0	0	0	0	0	0	0	0	0	0	0	0	0	L	20-24
11/22	Steelers	S	0	0	0	0.0	0.0	0	0	0	1	53	53	0	2	0	0	0	0	0	0	0	0	0	0	0	L	3-27
11/29	Browns											DID	NO	Γ PLA	Υ												L	25-27
12/06	at Vikings											DID	NO	Γ PLA	·Υ												L	24-27+
12/13	Titans											DID	NO	Γ PLA	·Υ												L	10-31
12/20	at Ravens											DID	NO	Γ PLA	·Υ												L	14-40
12/27	Bears										I	NJUR	ED I	RESE	RVE												L	17-41
01/03	at Colts										I	NJUR	ED I	RESE	RVE	Ξ											L	14-28
2020 TO	TALS	10-2	15	13	2	0.0	0.0	0	0	0	1	53	53	0	2	0	0	0	0	3	3	0	0	0	0	0	1-15	


<sup>+ -</sup> Overtime



# JAY TUFELE | 97









## **KEY TRANSACTIONS**

• Originally drafted by Jacksonville in the fourth round (106th overall) in the 2021 draft

EXP: R

#### 2021 (Jaguars)

9/30 at CIN: Inactive 9/26 vs. ARI: Inactive 9/19 vs. DEN: Inactive • 9/12 at HOU: Inactive

#### COLLEGE

 Appeared in 25 games with 18 career starts and posted 65 tackles, including 11 tackles for a loss
 In 2019, he earned All-Pac-12 First Team honors and won USC Defensive Lineman of the Year for the second consecutive season when he recorded 42 tackles, including 6.5 tackles for loss

In 2018, he appeared in 12 games and made 23 tackles and was named to Phil Steele's All-Pac-12 Second Team Redshirted in 2017

#### PERSONAL

 Made 2016 Prep Star All-American Dream Team, Tacoma News Tribune Western 100 and Orange County Register Fab 15 First Team as a senior defensive tackle at Bingham High in South Jordan, Utah As a junior in 2015, he was Salt Lake Tribune MVP while making 57 tackles and 10.5 sacks

Also played rugby in high school

Majored in sociology at USC

				(	JAY	TUF	ELEY	S NFL	REGU	LAR S	EASON	DEF	ENSIV	E STA	TIST	ICS											
							T/	ACKLE	S				NTERO	EPTI	ONS			0. F	UME	3			ST			MI	SC.
DATE	TEAM	GP	GS	TK	S	Α	TFL	YDS	SK	YDS	QBH	NO	YDS	LG	TD	PD	FF	FR	TD	YDS	TK	S	Α	FF	FR	S	Α
2021	Jaguars	0	0	0	0	0	0	0	0.0	0.0	0	0	0	0	0	0	0	0	0	0	0	0	0	0	0	0	0
NFL TO	TALS	0	0	0	0	0	0	0	0.0	0.0	0	0	0	0	0	0	0	0	0	0	0	0	0	0	0	0	0

					Ī	ACKL	ES			١١	ITERC	EPTI	ONS			0. F	UMB			5	T		М	ISC		
DATE	OPPONENT	P/S	TK	S A	SK	YDS	TFL	YDS	QBH	NO	YDS	LG	TD	PD	FF	FR	TD	YDS	ΤK	S	A F	F FR	S	A	W/L	SCORE
09/12	at Texans											INAC	TIVE												L	21-37
09/19	Broncos											INAC	TIVE												L	13-23
09/26	Cardinals											INAC	TIVE												L	19-31
09/30	at Bengals											INAC	TIVE												L	21-24
2021 TO	TALS		0	0 0	0.0	0.0	0	0	0	0	0	0	0	0	0	0	0	0	0	0	0	0 0	0	0	0-4	





# JIHAD WARD

**POSITION: DEFENSIVE LINEMAN** HT: 6-5 WT: 290 DOB: 5-11-1994

**COLLEGE: ILLINOIS** 

HOMETOWN: PHILADELPHIA, PA.

ACQ: UFA (BAL)-'21 EXP: 6th YEAR



@JIHADWARD17



@haddy



Originally selected by Las Vegas in the second round (44th overall) of the 2016 Draft Acquired by the Cowboys in a trade with Oakland on 4/28/18 in exchange for WR Ryan Switzer

Signed to Indianapolis' practice squad on 9/3/18... Activated to the Colts' 53-man roster on 9/13/18 Signed by the Ravens on 10/7/19... Re-signed as an unrestricted free agent with the Ravens on 3/21/20 Signed by Jacksonville as an unrestricted free agent on 3/17/21

PRO

2021 (Jaguars)

• 9/30 at CIN: Saw action on defense and totaled two tackles (one solo)

9/36 vs. ARI: Saw action on defense and recorded two total tackles (one solo), one tackle for loss and one QB hit 9/19 vs. DEN: Saw action on defense and recorded two total tackles and one QB hit 9/12 at HOU: Saw action on defense and special teams... Played the most snaps of any player that did not start on defense (43 plays)... Recorded four total tackles (two solo) and one QB hit

2020 (Ravens)

 Appeared in 10 games, totaling 16 tackles, a career-high-tying 3.0 sacks (2018) and eight quarterback hits... Helped Baltimore's defense
rank No. 2 in both points allowed (18.9) and third-down efficiency (34.0%)... Also matched his career high with four tackles for loss and two passes defensed

12/27 vs. NYG: Tallied Baltimore's first sack of the game and two QBHs in the 27-13 win... With his third sack of the season, Ward

matched his single-season career high set in 2018

1/10 at TEN: Posted three tackles, including one tackle for loss in the 20-13 Wild Card Playoff win

## 2019 (Ravens & Colts)

Spent Weeks 1-4 with the Indianapolis Colts, appearing in three games and recorded one pass defensed After signing to the Ravens' 53-man roster in Week 6, recorded seven tackles, one sack and two fumble recoveries in 11 games, helping Baltimore's defense rank No. 3 in points (17.6) and No. 4 in yards (300.6) allowed per game... Played in 11 games with the Ravens 12/8 at BUF: Recovered a fumble forced by OLB Matthew Judon that later led to a field goal, helping the Ravens clinch their second-

consecutive playoff berth in the 24-17 victory

#### 2018 (Colts)

• Finished with four tackles (all solo) and a career-high three sacks and three tackles for loss in six games before being placed on injured

reserve with an ankle injury
Was promoted to the Colts' 53-man roster on 9/13 after a short stint on the practice squad

9/16 at WAS: Recorded 1.0 sack, one tackle for loss and tied a career high with three quarterback hits in his first game action of the 2018 campaign

#### 2017 (Raiders)

- Finished with two tackles (one solo), 1.0 sack, one tackle for loss, and one quarterback hit in his second NFL season
- 12/24 at PHI: Took down QB Nick Foles for a 9-yard loss, marking his first-career sack

#### 2016 (Raiders)

- Totaled a career-high 30 tackles (14 solo), one fumble recovery and 10 QBHs in his rookie campaign... Played both defensive end and defensive tackle and was one of three Raiders rookies to play in all 16 games

  9/11 at NO: Debuted as Oakland's only rookie starter in Week 1 and tallied three tackles... Added one fumble recovery following a LB Bruce Irvin sack-fumble of QB Drew Brees on the opening series of the game
- 12/8 at KC: Set a new career high with seven tackles (five solo)

- Played two years at Illinois after transferring from Globe Institute of Technology (New York, N.Y.)... Totaled 104 tackles, 4.5 sacks, three forced fumbles, five fumble recoveries and three passes defensed in 25 games

  Started all 12 games on the defensive line as a senior, playing both defensive end and defensive tackle... Totaled 53 tackles, 1.5 sacks, one forced fumble, one fumble recovery, and two passes defensed... Earned All-Big Ten honorable mention

  As a junior, started all 13 games at DE...Totaled 51 tackles, 3.0 sacks, two forced fumbles, four fumble recoveries and one PD on the season... His four fumble recoveries ranked second in FBS and led the Big Ten... Named an All-Big Ten honorable mention honoree...

  Voted Illinois' Defensive Newcomer of the Year

  Played two seasons at Globe Institute of Technology, totaling 81 tackles and 10.0 sacks
- Played two seasons at Globe Institute of Technology, totaling 81 tackles and 10.0 sacks
   Appeared in seven games in 2013 at Globe Tech, racking up 26 tackles, 2.0 sacks and three tackles for loss

- Interested in becoming a defensive line coach and investing in real estate after his playing career... Wants to purchase apartment buildings to rent to students on university campuses
  Earned All-City honors in Philadelphia in each of his final two prep seasons (2010-11)... Also played wide receiver in high school
- Majored in sport management at Illinois
- Attended Edward W. Bok Technical (Philadelphia, Pa) HS
- Began his high school career as a wide receiver and safety before eventually settling in at defensive end... Was named first-team All-City



Played in Philadelphia Eagles Public vs. Non-Public City All-Star game at Lincoln Financial Field in spring 2012

				ل	IHAD	WA	RD'S	NFL R	EGUL	AR SE	ASON	DEFE	NSIVE	STA	TIST	CS											
							TA	CKLES	3			11	NTERC	EPT	IONS	;		0. F	UMB	3			ST			MIS	C
DATE	TEAM	GP	GS	TK	S	Α	TFL	YDS	SK	YDS	QBH	ИО	YDS	LG	TD	PD	FF	FR	TD	YDS	TK	S	Α	FF	FR	S	Α
2016	Raiders	16	13	30	16	14	0	0	0.0	0.0	10	0	0	0	0	0	0	1	0	0	0	0	0	0	0	0	0
2017	Raiders	5	1	2	1	1	1	9	1.0	9.0	1	0	0	0	0	0	0	0	0	0	0	0	0	0	0	0	0
2018	Colts	6	0	4	4	0	3	12	3.0	12.0	6	0	0	0	0	0	0	0	0	0	0	0	0	0	0	0	0
2019	Colts	3	0	0	0	0	0	0	0.0	0.0	1	0	0	0	0	1	0	0	0	0	0	0	0	0	0	0	0
							We	nt from	n <b>Ind</b>	lianapo	olis to	Balti	more.									Ċ					
2019	Ravens	11	0	7	3	4	1	8	1.0	8.0	4	0	0	0	0	0	0	2	0	2	0	0	0	0	0	0	0
2019	TOTAL	14	0	7	3	4	1	8	1.0	8.0	5	0	0	0	0	1	0	2	0	2	0	0	0	0	0	0	0
2020	Ravens	10	0	16	7	9	4	27	3.0	23.0	8	0	0	0	0	2	0	0	0	0	0	0	0	0	0	0	0
2021	Jaguars	4	0	10	4	6	1	2	0.0	0.0	3	0	0	0	0	0	0	0	0	0	0	0	0	0	0	0	0
NFL TO	TALS	55	14	69	35	34	10	58	8.0	52.0	33	0	0	0	0	3	0	3	0	2	0	0	0	0	0	0	0

					။	ΔI	WAR	D'S NI	1 PO	ISTSE/	ASON E	JEFEN	SIVE	STAT	ISTI	S											
							TA	CKLE	S				NTERC	EPT	IONS			0. F	UME	}			ST			MIS	SC
DATE	TEAM	GP	GS	TK	S	Α	TFL	YDS	SK	YDS	QBH	NO	YDS	LG	TD	PD	FF	FR	TD	YDS	TK	S	Α	FF	FR	S	Α
2016	Raiders	0	0	0	0	0	0	0	0.0	0.0	0	0	0	0	0	0	0	0	0	0	0	0	0	0	0	0	0
2018	Colts	0	0	0	0	0	0	0	0.0	0.0	0	0	0	0	0	0	0	0	0	0	0	0	0	0	0	0	0
2019	Ravens	1	0	2	2	0	0	0	0.0	0.0	2	0	0	0	0	0	0	0	0	0	0	0	0	0	0	0	0
2020	Ravens	2	0	3	3	0	1	10	0.0	0.0	0	0	0	0	0	0	0	0	0	0	0	0	0	0	0	0	0
NFL TO	TALS	3	0	5	5	0	1	10	0.0	0.0	2	0	0	0	0	0	0	0	0	0	0	0	0	0	0	0	0

#### SINGLE-GAME HIGHS: DEFENSIVE

**Total Tackles** 7 at Kansas City Chiefs, Dec 08, 2016 **Fumble Recoveries** 1 vs. New York Jets, Dec 12, 2019 6 vs. Cleveland Browns, Sep 13, 2020 1 at Buffalo Bills, Dec 08, 2019

Sacks 1.0 vs. New York Giants, Dec 27, 2020 ...1 more at 1.

1.0 vs. Dallas Cowboys, Dec 08, 2020 Tackles For Loss 1 vs. New York Giants, Dec 27, 2020 ...6 more at 1.0. 1 vs. Dallas Cowboys, Dec 08, 2020

1 at Cincinnati Bengals, Jan 03, 2021 ...7 more at 1.

**Passes Defensed** 1 at Cleveland Browns, Dec 14, 2020 Longest Opponent's Fumble Return 2 at Buffalo Bills, Dec 08, 2019

...1 more at 1.

## SINGLE-GAME HIGHS - POSTSEASON: DEFENSIVE

**Total Tackles** 3 at Tennessee Titans, Jan 10, 2021 **Tackles For Loss** 1 at Tennessee Titans, Jan 10, 2021

2 vs. Tennessee Titans, Jan 11, 2020

#### 2021 GAME-BY-GAME REGULAR-SEASON STATISTICS (JAGUARS)

						Ī	ACKL	ES			II.	ITERC	EPT	ONS	;		0. F	JMB				ST			MIS	C		
DATE	OPPONENT	P/S	TK	S	Α	SK	YDS	TFL	YDS	QBH	ИО	YDS	LG	TD	PD	FF	FR	TD	YDS	TK	S	Α	FF	FR	S	Α	W/L	SCORE
09/12	at Texans	Р	4	2	2	0.0	0.0	0	0	1	0	0	0	0	0	0	0	0	0	0	0	0	0	0	0	0	L	21-37
09/19	Broncos	Р	2	0	2	0.0	0.0	0	0	1	0	0	0	0	0	0	0	0	0	0	0	0	0	0	0	0	L	13-23
09/26	Cardinals	Р	2	1	1	0.0	0.0	1	2	1	0	0	0	0	0	0	0	0	0	0	0	0	0	0	0	0	L	19-31
09/30	at Bengals	Р	2	1	1	0.0	0.0	0	0	0	0	0	0	0	0	0	0	0	0	0	0	0	0	0	0	0	L	21-24
2021 TC	TALS	4-0	10	4	6	0.0	0.0	1	2	3	0	0	0	0	0	0	0	0	0	0	0	0	0	0	0	0	0-4	

#### 2020 GAME-BY-GAME REGULAR-SEASON STATISTICS (RAVENS)

						T	ACKL	ES			ΙN	TERC	EPT	ONS			0. F	UMB				ST			MIS	С		
DATE	OPPONENT	P/S	TK	S	Α	SK	YDS	TFL	YDS	QBH	МО	YDS	LG	TD	PD	FF	FR	TD	YDS	TK	S	Α	FF	FR	S	Α	W/L	SCORE
09/13	Browns	Р	6	1	5	0.0	0.0	0	0	0	0	0	0	0	0	0	0	0	0	0	0	0	0	0	0	0	W	38-6
09/20	at Texans	Р	2	0	2	0.0	0.0	0	0	0	0	0	0	0	0	0	0	0	0	0	0	0	0	0	0	0	W	33-16
09/28	Chiefs	Р	2	2	0	0.0	0.0	1	4	0	0	0	0	0	0	0	0	0	0	0	0	0	0	0	0	0	L	20-34
10/04	at Washington	Р	0	0	0	0.0	0.0	0	0	0	0	0	0	0	0	0	0	0	0	0	0	0	0	0	0	0	W	31-17
10/11	Bengals	Р	0	0	0	0.0	0.0	0	0	1	0	0	0	0	0	0	0	0	0	0	0	0	0	0	0	0	W	27-3
10/18	at Eagles	Р	2	1	1	1.0	7.0	1	7	1	0	0	0	0	0	0	0	0	0	0	0	0	0	0	0	0	W	30-28
11/01	Steelers											ON IN	NACT	IVE L	LIST	-											L	24-28
11/08	at Colts											ON IN	NACT	IVE L	LIST	-											W	24-10
11/15	at Patriots											ON IN	NACT	IVE L	LIST	-											L	17-23
11/22	Titans											ON IN	NACT	IVE L	LIST	-											L	24-30+
12/02	at Steelers											RESER	RVE/	COVI	ID-1	9											L	14-19
12/08	Cowboys	Р	1	1	0	1.0	8.0	1	8	4	0	0	0	0	0	0	0	0	0	0	0	0	0	0	0	0	W	34-17
12/14	at Browns	Р	1	0	1	0.0	0.0	0	0	0	0	0	0	0	1	0	0	0	0	0	0	0	0	0	0	0	W	47-42
12/20	Jaguars											ON IN	NACT	IVE L	LIST	-											W	40-14
12/27	Giants	Р	1	1	0	1.0	8.0	1	8	2	0	0	0	0	0	0	0	0	0	0	0	0	0	0	0	0	W	27-13
01/03	at Bengals	Р	1	1	0	0.0	0.0	0	0	0	0	0	0	0	1	0	0	0	0	0	0	0	0	0	0	0	W	38-3
2020 TO	TALS	10-0	16	7	9	3.0	23.0	4	27	8	0	0	0	0	2	0	0	0	0	0	0	0	0	0	0	0	11-5	


+ - Overtime



# 2020 GAME-BY-GAME POSTSEASON STATISTICS (RAVENS)

						T	ACKL	ES			IN	ITERC	EPT	IONS	;		0. F	UMB	3			ST			MIS	С		
DATE	OPPONENT	P/S	TK	S	Α	SK	YDS	TFL	YDS	QBH	NO	YDS	LG	TD	PD	FF	FR	TD	YDS	TK	S	Α	FF	FR	S	Α	W/L	SCORE
01/10	at Titans	Р	3	3	0	0.0	0.0	1	10	0	0	0	0	0	0	0	0	0	0	0	0	0	0	0	0	0	W	20-13
01/16	at Bills	Р	0	0	0	0.0	0.0	0	0	0	0	0	0	0	0	0	0	0	0	0	0	0	0	0	0	0	L	3-17
2020 TC	TALS	2-0	3	3	0	0.0	0.0	1	10	0	0	0	0	0	0	0	0	0	0	0	0	0	0	0	0	0	1-1	

147



# DAMIEN WILSON | 54










@d will6



**COLLEGE: MINNESOTA HOMETOWN: GLOSTER, MISS.** ACQ: UFA (K.C.)-'21

HT: 6-0 WT: 260 DOB: 5-28-1993

**POSITION: LINEBACKER** 

**KEY TRANSACTIONS** 

Originally selected by Dallas in the fourth round (127th overall) in the 2015 Draft

**EXP:** 7th YEAR

Signed by Kansas City on 3/14/19
Signed by Jacksonville as an unrestricted free agent on 4/2/21

PRO

#### 2021 (Jaguars)

• 9/30 at CIN: Started at linebacker and recorded six tackles (three solo)

9/26 vs. ARI: Started at linebacker and recorded nine total tackles (six solo)

9/19 vs. DEN: Started at linebacker and tallied five total tackles (two solo)

9/12 at HOU: Started at linebacker and recorded seven total tackles (one solo) in Jaguars debut

## 2020 (Chiefs)

 Made 13 starts at linebacker... Finished the season with 70 total tackles (43 solo), three tackles for loss, one passes defensed and one forced fumble... Added three special teams tackles

#### 2019 (Chiefs)

- Started all 16 games and all three post season contests... Amassed a career-high 85 total tackles (53 solo), three tackles for loss, 1.5 sacks, four quarterback hits Won Super Bowl LIV... Finished the game with four total tackles
- 10/6 at IND: Had a career high 12 total tackles

#### 2018 (Cowboys)

• Played in all 16 games making seven starts... Totaled 36 tackles (23 solo), three tackles for loss, one sack and one forced fumble... Added six special teams tackles

#### 2017 (Cowboys)

Saw action in all 16 games with nine starts... Had 39 total tackles (26 solo) one sack, four quarterback hits and one pass defensed... Also had six special teams tackles

#### 2016 (Cowboys)

 Appeared in 16 games with six starts... Finished with 30 tackles (23 solo), four tackles for loss, two quarterback hits and one pass defensed... Added four special teams tackles

#### 2015 (Cowboys)

- In his rookie season, saw action in all 16 contests... Totaled seven tackles (four solo), one tackle for loss and eight special teams tackles
- 9/13 vs. NYG: Made NFL debut on special teams

#### COLLEGE

- Appeared in 26 games (24 starts) at Minnesota in two seasons (2013-14)
   As a senior he led the team with 119 tackles, the most tackles by a Gopher since Kim Royston made 123 in 2011, a team-high 10.5 tackles for loss and tied for the team-lead with 4.0 sacks... Also recorded one interception, four pass breakups, one forced fumble and two fumble recoveries
- Named to the media's All-Big Ten First Team, the coaches' All-Big Ten Second-Team and received the team's Carl Eller Award (outstanding defensive player) and Linebacker of the Year honors as a senior In his first season at Minnesota, he was second on the team with 78 tackles and recorded 5.5 tackles for loss and 1.0 sack
- Transferred to Jones County Junior College as a sophomore and led the Mississippi Association of Community & Junior Colleges (MACJC), and was fourth in the nation, with a team-high 122 tackles (76 solo) at linebacker while starting all nine games. Also posted six tackles for
- loss, 2.0 sacks and two pass breakups
  As a true freshman at Alcorn State, tallied a team-best 69 tackles, 16 tackles for loss and 6.5 sacks while starting nine-of-10 games at defensive end

#### PERSONAL

- Attended Amite County High School in Liberty, Miss.
- Majored in business and marketing education at Minnesota



TACKLES         INTERCEPTIONS         O. FUMB         ST           DATE         TEAM         GP         GS         TK         S         A         TFL         YDS         SK         YDS         QBH         NO         YDS         LG         TD         PD         FF         FR         TD         YDS         TK         S         A         FF           2015         Cowboys         16         0         7         4         3         1         1         0.0         0.0         0         0         0         0         0         0         0         0         0         0         0         0         0         0         0         0         0         0         0         0         0         0         0         0         0         0         0         0         0         0         0         0         0         0         0         0         0         0         0         0         0         0         0         0         0         0         0         0         0         0         0         0         0         0         0         0         0         0         0 <th>MISC R S A</th>	MISC R S A
2015     Cowboys     16     0     7     4     3     1     1     0.0     0.0     0     0     0     0     0     0     0     0     0     0     0     0     0     0     0     0     0     0     0     0     0     0     0     0     0     0     0     0     0     0     0     0     0     0     0     0     0     0     0     0     0     0     0     0     0     0     0     0     0     0     0     0     0     0     0     0     0     0     0     0     0     0     0     0     0     0     0     0     0     0     0     0     0     0     0     0     0     0     0     0     0     0     0     0     0     0     0     0     0     0     0     0     0     0     0     0     0     0     0     0     0     0     0     0     0     0     0     0     0     0     0     0     0     0     0     0     0     0     0     0     0     0     0     0 <th>R S A</th>	R S A
2016       Cowboys       16       6       30       23       7       4       10       0.5       4.0       2       0       0       0       0       0       0       0       0       0       0       0       0       0       0       0       0       0       0       0       0       0       0       0       0       0       0       0       0       0       0       0       0       0       0       0       0       0       0       0       0       0       0       0       0       0       0       0       0       0       0       0       0       0       0       0       0       0       0       0       0       0       0       0       0       0       0       0       0       0       0       0       0       0       0       0       0       0       0       0       0       0       0       0       0       0       0       0       0       0       0       0       0       0       0       0       0       0       0       0       0       0       0       0       0       0       0	
2017 Cowboys 16 9 39 26 13 0 0 1.0 1.0 4 0 0 0 0 1 0 0 0 6 6 0 1 2018 Cowboys 16 7 36 23 13 3 8 1.0 8.0 5 0 0 0 0 0 1 0 0 0 6 3 3 0	0 0 0
2018 Cowboys 16 7 36 23 13 3 8 1.0 8.0 5 0 0 0 0 0 1 0 0 0 6 3 3 0	0 0 0
	0 0 0
2010 Chiefe 14 14 01 52 20 2 12 15 05 4 0 0 0 0 1 1 1 0 0 0 0 0 0 0	0 0 0
2019 Chiefs 16 16 81 52 29 3 12 1.5 9.5 4 0 0 0 0 1 1 1 0 0 0 0 0 0 0	0 0 0
2020 Chiefs 13 13 70 43 27 3 4 0.0 0.0 0 0 0 0 0 1 1 0 0 0 0 3 3 0 0	0 0 0
2021 Jaguars 4 4 27 12 15 0 0 0.0 0.0 0 0 0 0 0 0 0 0 0 0 0 0 1 1 0 0	0 0 0
NFL TOTALS 97 55 290 183 107 14 35 4.0 22.5 15 0 0 0 0 4 3 0 0 0 28 23 5 1	0 0 0

				DAM	EN V	VILSO	N'S NI	L PO	STSE/	ASON D	EFEN	SIVE	STAT	IST	CS											
						TA	CKLES	;			١١	ITERC	EPT	ON:	3		0. F	UMB				ST			MIS	SC
DATE	TEAM	GP G	S TK	S	Α	TFL	YDS	SK	YDS	QBH	ИО	YDS	LG	TD	PD	FF	FR	TD	YDS	TK	S	Α	FF	FR	S	Α
2016	Cowboys	1	0 1	1	0	0	0	0.0	0.0	0	0	0	0	0	0	0	0	0	0	0	0	0	0	0	0	0
2018	Cowboys	2	0 2	0	2	0	0	0.0	0.0	0	0	0	0	0	0	0	0	0	0	0	0	0	0	0	0	0
2019	Chiefs	3	3 19	13	6	1	2	0.0	0.0	0	0	0	0	0	0	0	0	0	0	0	0	0	0	0	0	0
2020	Chiefs	3	3 14	9	5	1	3	0.0	0.0	0	0	0	0	0	1	0	0	0	0	0	0	0	0	0	0	0
NFL TO	TALS	9	36	23	13	2	5	0.0	0.0	0	0	0	0	0	1	0	0	0	0	0	0	0	0	0	0	0
																										_

## SINGLE-GAME HIGHS: DEFENSIVE

Total Tackles
12 vs. Indianapolis Colts, Oct 06, 2019
11 at Los Angeles Chargers, Sep 20, 2020
Sacks
1.0 vs. Green Bay Packers, Oct 27, 2019
1.0 vs. New York Giants, Sep 16, 2018

...1 more at 1.0.

Passes Defensed 1 at Baltimore Ravens, Sep 28, 2020 1 at Oakland Raiders, Sep 15, 2019

...2 more at 1.

Forced Fumbles 1 at Baltimore Ravens, Sep 28, 2020

1 at Jacksonville Jaquars, Sep 08, 2019

...1 more at 1.

Passes Defensed

Tackles For Loss 3 at Philadelphia Eagles, Jan 01, 2017

1 vs. Los Angeles Chargers, Jan 03, 2021

...10 more at 1.

Safeties 1 at Philadelphia Eagles, Nov 11, 2018
Special Teams Tackles 2 at Oakland Raiders, Dec 17, 2017
2 at San Francisco 49ers, Oct 22, 2017

...2 more at 2.

Special Teams Forced Fumbles 1 at Oakland Raiders, Dec 17, 2017

## SINGLE-GAME HIGHS - POSTSEASON: DEFENSIVE

**Total Tackles** 10 at Tampa Bay Buccaneers, Feb 07, 2021 8 vs. Houston Texans, Jan 12, 2020

1 vs. Cleveland Browns, Jan 17, 2021

Tackles For Loss 1 at Tampa Bay Buccaneers, Feb 07, 2021

1 vs. Tennessee Titans, Jan 19, 2020

## 2021 GAME-BY-GAME REGULAR-SEASON STATISTICS (JAGUARS)

						TΑ	CKLE	S			11	ITERC	EPT	IONS	5		0. F	UMB	}		S	Τ			MIS	С		
DATE	OPPONENT	P/S	TK	S	Α	SK	YDS	TFL	YDS	QBH	NO	YDS	LG	TD	PD	FF	FR	TD	<b>YDS</b>	TK	S	A F	FF I	R	S	Α	W/L	SCORE
09/12	at Texans	S	7	1	6	0.0	0.0	0	0	0	0	0	0	0	0	0	0	0	0	0	0	0	0	0	0	0	L	21-37
09/19	Broncos	S	5	2	3	0.0	0.0	0	0	0	0	0	0	0	0	0	0	0	0	1	1	0	0	0	0	0	L	13-23
09/26	Cardinals	S	9	6	3	0.0	0.0	0	0	0	0	0	0	0	0	0	0	0	0	0	0	0	0	0	0	0	L	19-31
09/30	at Bengals	S	6	3	3	0.0	0.0	0	0	0	0	0	0	0	0	0	0	0	0	0	0	0	0	0	0	0	L	21-24
2021 TO	TALS	4-4	27	12	15	0.0	0.0	0	0	0	0	0	0	0	0	0	0	0	0	1	1	0	0	0	0	0	0-4	

## 2020 GAME-BY-GAME REGULAR-SEASON STATISTICS (CHIEFS)


						ΤA	CKLES	5		INTERCEPTIONS							O. FUMB								MIS	C		
DATE	OPPONENT	P/S	TK	S	Α	SK	YDS	TFL	YDS	QBH	NO	YDS	LG	TD	PD	FF	FR	TD	YDS	TK	S	Α	FF	FR	S	Α	W/L	SCORE
09/10	Texans	S	2	1	1	0.0	0.0	0	0	0	0	0	0	0	0	0	0	0	0	0	0	0	0	0	0	0	W	34-20
09/20	at Chargers	S	11	7	4	0.0	0.0	1	1	0	0	0	0	0	0	0	0	0	0	0	0	0	0	0	0	0	W	23-20+
09/28	at Ravens	S	4	2	2	0.0	0.0	0	0	0	0	0	0	0	1	1	0	0	0	0	0	0	0	0	0	0	W	34-20
10/05	Patriots	S	3	2	1	0.0	0.0	0	0	0	0	0	0	0	0	0	0	0	0	1	1	0	0	0	0	0	W	26-10
10/11	Raiders	S	9	3	6	0.0	0.0	1	1	0	0	0	0	0	0	0	0	0	0	0	0	0	0	0	0	0	L	32-40
10/19	at Bills	S	6	5	1	0.0	0.0	0	0	0	0	0	0	0	0	0	0	0	0	1	1	0	0	0	0	0	W	26-17
10/25	at Broncos	S	8	6	2	0.0	0.0	0	0	0	0	0	0	0	0	0	0	0	0	0	0	0	0	0	0	0	W	43-16
11/01	Jets	S	7	6	1	0.0	0.0	0	0	0	0	0	0	0	0	0	0	0	0	0	0	0	0	0	0	0	W	35-9
11/08	Panthers	S	2	2	0	0.0	0.0	0	0	0	0	0	0	0	0	0	0	0	0	0	0	0	0	0	0	0	W	33-31
11/22	at Raiders	S	6	3	3	0.0	0.0	0	0	0	0	0	0	0	0	0	0	0	0	0	0	0	0	0	0	0	W	35-31
11/29	at Buccaneers	S	2	0	2	0.0	0.0	0	0	0	0	0	0	0	0	0	0	0	0	1	1	0	0	0	0	0	W	27-24
12/06	Broncos	S	5	2	3	0.0	0.0	0	0	0	0	0	0	0	0	0	0	0	0	0	0	0	0	0	0	0	W	22-16
12/13	at Dolphins											IN.	ACT	IVE													W	33-27
12/20	at Saints											IN	ACT	IVE													W	32-29
12/27	Falcons											IN	ACT	IVE													W	17-14
01/03	Chargers											IN	ACT	IVE													L	21-38
2020 TO	TALS	12-12	65	39	26	0.0	0.0	2	2	0	0	0	0	0	1	1	0	0	0	3	3	0	0	0	0	0	14-2	





# 2020 GAME-BY-GAME POSTSEASON STATISTICS (CHIEFS)

						TACKLES						INTERCEPTIONS						O. FUMB				ST			MIS	C		
DATE	OPPONENT	P/S	TK	S	Α	SK	YDS	TFL	YDS	QBH	NO	YDS	LG	TD	PD	FF	FR	TD	YDS	TK	S	Α	FF	FR	S	Α	W/L	SCORE
01/17	Browns	S	4	3	1	0.0	0.0	0	0	0	0	0	0	0	1	0	0	0	0	0	0	0	0	0	0	0	W	22-17
01/24	Bills	S	0	0	0	0.0	0.0	0	0	0	0	0	0	0	0	0	0	0	0	0	0	0	0	0	0	0	W	38-24
02/07	at Buccaneers	S	10	6	4	0.0	0.0	1	3	0	0	0	0	0	0	0	0	0	0	0	0	0	0	0	0	0	L	9-31
2020 TO	2020 TOTALS		14	9	5	0.0	0.0	1	3	0	0	0	0	0	1	0	0	0	0	0	0	0	0	0	0	0	2-1	



# ANDREW WINGARD 42



**POSITION: SAFETY** 

HT: 6-0 WT: 200 DOB: 12-5-1996

**COLLEGE: WYOMING** 

HOMETOWN: ARVADA, COLO.

ACQ: FA-'19 **EXP: 3rd YEAR** 



@deweywingard

## **KEY TRANSACTIONS**

Originally signed by Jacksonville as an undrafted rookie on 5/10/19

#### PRO

#### 2021 (Jaguars)

- Through Week 4, Wingard is one of four safeties in the NFL with at least 25 tackles and one interception

  9/30 at CIN: Started at safety and recorded six tackles (four solo)... Added one special teams tackle

  9/26 vs. ARi: Started at safety and recorded seven total tackles (four solo), one interception and one pass defensed... Recorded the third

  INT of his career when he intercepted QB Kyler Murray and returned it 22 yards in the third quarter

  9/19 vs. DEN: Started at safety and tallied a team-high eight tackles, including his second career sack

  9/12 at HOU: Started at safety and recorded five total tackles (four solo) and one special teams tackle

#### 2020 (Jaguars)

- Saw action in 13 games, starting four... Tallied 42 tackles (30), five passes defensed, two INTs and one fumble recovery... Also made eight
- stops on special teams
  9/13 vs. IND: Saw action at free safety, recording his first career INT in the fourth quarter, and on special teams, leading the team with two special teams stops
- 9/20 at TEN: Started at free safety and posted a career-high nine tackles (seven solo)
- 11/29 vs. CLE: Started at safety and tallied three tackles (one solo), one pass defensed and his first-career fumble recovery, which he returned for 17 yards

#### 2019 (Jaguars)

- Apppeared in all 16 games, making two starts, while compiling 19 tackles (14 solo), 1.0 sack and one forced fumble... Led the team with 11
- special teams tackles

  9/8 vs. K.C.: Made his NFL debut, seeing action at safety and on special teams and totaled one solo tackle and two special teams tackles 12/1 vs. T.B.: Made his first career start at strong safety, recording six tackles (five solo), including a strip-sack, marking the first sack of

# his career

- COLLEGE
  - Finished second in Wyoming school history with 454 tackles while adding 18 passes defensed, 10 INTs and five forced fumbles Recorded 87 tackles (46 solo), three passes defensed and two INTs as a senior in 2018, earning First-Team All-Mountain West honors Named First-Team All-Mountain West as a junior in 2017 after totaling 114 tackles and a career-high five INTs Recorded 131 total tackles in 2016, which ranked fourth in the FBS and first in the Mountain West

  - Played in all 12 games (11 starts) as a freshman in 2015 and registered 122 total tackles His 6.9 solo tackles per game ranked No. 1 in the Mountain West and No. 4 in the NCAA

#### PERSONAL

- Attended Ralston Valley (Arvada, Colo.) High School and rushed for 1,653 yards on 190 carries in his senior season
- Earned first-team all-state honors after totaling 2,702 all-purpose yards Father, Dan, was a punter at the University of Nebraska
- Avid skier and golfer

	ANDREW WINGARD'S NFL REGULAR SEASON DEFENSIVE STATISTICS															ISTI	CS										
															ONS	;		0. F	UME	3			ST			MIS	SC
DATE	TEAM	GP	GS	ΤK	S	Α	TFL	YDS	SK	YDS	QBH	NO	YDS	LG	TD	PD	FF	FR	TD	YDS	TK	S	Α	FF	FR	S	Α
2019	Jaguars	16	2	19	14	5	0	0	1.0	3.0	2	0	0	0	0	0	1	0	0	0	11	8	3	0	0	0	0
2020	Jaguars	13	4	42	30	12	3	8	0.0	0.0	0	2	31	19	0	5	0	1	0	17	8	5	3	0	0	0	0
2021	Jaguars	4	4	26	17	9	1	1	1.0	1.0	1	1	23	23	0	1	0	0	0	0	2	1	1	0	0	0	0
NFL TO	NFL TOTALS 33			87	61	26	4	9	2.0	4.0	3	3	54	23	0	6	1	1	0	17	21	14	7	0	0	0	0



## SINGLE-GAME HIGHS: DEFENSIVE

**Total Tackles** 9 at Cincinnati Bengals, Oct 04, 2020 **Tackles For Loss** 3 at Indianapolis Colts, Jan 03, 2021

9 at Tennessee Titans, Sep 20, 2020 1.0 vs. Denver Broncos, Sep 19, 2021

1.0 vs. Tampa Bay Buccaneers, Dec 01, 2019

**Passes Defensed** 1 vs. Arizona Cardinals, Sep 26, 2021

1 at Indianapolis Colts, Jan 03, 2021

...4 more at 1.

Forced Fumbles 1 vs. Tampa Bay Buccaneers, Dec 01, 2019

Fumble Recoveries 1 vs. Cleveland Browns, Nov 29, 2020

**Special Teams Tackles** 

1 vs. Denver Broncos, Sep 19, 2021 1 vs. Arizona Cardinals, Sep 26, 2021 Interceptions

1 at Indianapolis Colts, Jan 03, 2021

...1 more at 1.

23 vs. Arizona Cardinals, Sep 26, 2021 Interception Return Yards

19 at Indianapolis Colts, Jan 03, 2021 3 at Atlanta Falcons, Dec 22, 2019 2 vs. Chicago Bears, Dec 27, 2020

...2 more at 2.

## 2021 GAME-BY-GAME REGULAR-SEASON STATISTICS (JAGUARS)

				TACKLES							INTERCEPTIONS						O. FUMB					ST				SC		
DATE	OPPONENT	P/S	TK	S	Α	SK	YDS	TFL	YDS	QBH	NO	YDS	LG	TD	PD	FF	FR	TD	YDS	TK	S	Α	FF	FR	S	Α	W/L	SCORE
09/12	at Texans	S	5	4	1	0.0	0.0	0	0	0	0	0	0	0	0	0	0	0	0	1	0	1	0	0	0	0	L	21-37
09/19	Broncos	S	8	5	3	1.0	1.0	1	1	1	0	0	0	0	0	0	0	0	0	0	0	0	0	0	0	0	L	13-23
09/26	Cardinals	S	7	4	3	0.0	0.0	0	0	0	1	23	23	0	1	0	0	0	0	0	0	0	0	0	0	0	L	19-31
09/30	at Bengals	S	6	4	2	0.0	0.0	0	0	0	0	0	0	0	0	0	0	0	0	1	1	0	0	0	0	0	L	21-24
2021 TO	TALS	4-4	26	17	9	1.0	1.0	1	1	1	1	23	23	0	1	0	0	0	0	2	1	1	0	0	0	0	0-4	

## 2020 GAME-BY-GAME REGULAR-SEASON STATISTICS (JAGUARS)

		TACKLES P/S TK S A SK YDS TFL YDS Q									IN	TERC	EPTI	ONS	O. FUMB						ST							
DATE	OPPONENT	P/S	TK	S	Α	SK	YDS	TFL	YDS	QBH	NO	YDS	LG	TD	PD	FF	FR	TD	YDS	TK	S	Α	FF	FR	S	Α	W/L	SCORE
09/13	Colts	Р	0	0	0	0.0	0.0	0	0	0	1	12	12	0	1	0	0	0	0	2	2	0	0	0	0	0	W	27-20
09/20	at Titans	S	9	7	2	0.0	0.0	0	0	0	0	0	0	0	0	0	0	0	0	0	0	0	0	0	0	0	L	30-33
09/24	Dolphins	S	3	3	0	0.0	0.0	0	0	0	0	0	0	0	0	0	0	0	0	0	0	0	0	0	0	0	L	13-31
10/04	at Bengals	S	9	5	4	0.0	0.0	0	0	0	0	0	0	0	1	0	0	0	0	1	0	1	0	0	0	0	L	25-33
10/11	at Texans	Р	0	0	0	0.0	0.0	0	0	0	0	0	0	0	0	0	0	0	0	1	0	1	0	0	0	0	L	14-30
10/18	Lions										11	NJURI	ED R	ESEF	RVE												L	16-34
10/25	at Chargers										11	NJURI	ED R	ESEF	RVE												L	29-39
11/08	Texans										11	NJURI	ED R	ESEF	RVE												L	25-27
11/15	at Packers	Р	0	0	0	0.0	0.0	0	0	0	0	0	0	0	0	0	0	0	0	0	0	0	0	0	0	0	L	20-24
11/22	Steelers	Р	3	2	1	0.0	0.0	0	0	0	0	0	0	0	1	0	0	0	0	1	1	0	0	0	0	0	L	3-27
11/29	Browns	S	3	1	2	0.0	0.0	0	0	0	0	0	0	0	1	0	1	0	17	0	0	0	0	0	0	0	L	25-27
12/06	at Vikings	Р	0	0	0	0.0	0.0	0	0	0	0	0	0	0	0	0	0	0	0	0	0	0	0	0	0	0	L	24-27+
12/13	Titans	Р	3	2	1	0.0	0.0	0	0	0	0	0	0	0	0	0	0	0	0	0	0	0	0	0	0	0	L	10-31
12/20	at Ravens	Р	3	3	0	0.0	0.0	0	0	0	0	0	0	0	0	0	0	0	0	0	0	0	0	0	0	0	L	14-40
12/27	Bears	Р	4	3	1	0.0	0.0	0	0	0	0	0	0	0	0	0	0	0	0	2	1	1	0	0	0	0	L	17-41
01/03	at Colts	Р	5	4	1	0.0	0.0	3	8	0	1	19	19	0	1	0	0	0	0	1	1	0	0	0	0	0	L	14-28
2020 TC	TALS	13-4	42	30	12	0.0	0.0	3	8	0	2	31	19	0	5	0	1	0	17	8	5	3	0	0	0	0	1-15	

+ - Overtime

Sacks