

2021 NFL WEEK 2 GAME RELEASE SEPT. 19, 2021 | 1 P.M. ET | TIAA BANK FIELD











AMANDA HOLT | DIRECTOR OF COMMUNICATIONS | HOLTAF@NFL.JAGUARS.COM

DAVID WOLF | MANAGER OF PUBLIC RELATIONS | WOLFD@NFL.JAGUARS.COM

DYLAN MORTON | FOOTBALL COMMUNICATIONS COORDINATOR | MORTOND@NFL.JAGUARS.COM







JACKSONVILLE JAGUARS (0-1) VS. DENVER BRONCOS (1-0) I SUNDAY, SEPT. 19 I 1 P.M. ET



JAGUARS HOST BRONCOS IN HOME OPENER

The Jacksonville Jaguars will make their home debut this Sunday against the Denver Broncos at 1 p.m. at TIAA Bank Field. Sunday marks the first time the Jaguars have welcomed a full-capacity crowd for a regular season contest since the team defeated Indianapolis, 38-20, at TIAA Bank Field on Dec. 29, 2019.

Jacksonville is 6-5 all-time against Denver, including a 3-2 mark at home. The Jaguars have played against the Broncos twice in their home opener (2007 and 2010) and won both contests.

In their last game against Denver, Jacksonville won, 26-24, at Empower Field at Mile High as K Josh Lambo connected on a 33-yard game-winning FG as time expired.

WEEK 1 STANDOUTS

- In his first career start Week 1 at Houston, QB Trevor Lawrence completed 28-of-51 passes for 332 yards and three TDs. His 332 passing yards are the fourth-most in a single game by a Jaguars rookie in franchise history and were the most by a Jaguars rookie in their first career game. His 28 completions were the fourth-most in a single game by a rookie in team annals.
- Lawrence is the only rookie in franchise history to throw for 300-plus yards and at least three TDs in a single game and is one of nine players in NFL history to throw for 300-plus yards and three TDs in their first career start.
- WR DJ Chark Jr. caught three passes for a team-high 86 yards last week at Houston, including a 41-yard TD at Houston. Chark, who has scored a TD in three consecutive season-opening contests, now has 14 receiving TDs in his career. He has tallied 19 catches of 25-plus yards in his career, and his 13.8 yards per catch average is the sixth-highest in franchise history (min. 100 catches).
- RB James Robinson recorded 54 scrimmage yards (25 rushing and 29 receiving yards) on Sunday at Houston, marking his 15th consecutive game with at least 50 scrimmage yards. Robinson joined RB Fred Taylor as the only players in franchise history with at least 1,450 scrimmage yards through 15 career games.
- WR Laviska Shenault Jr. became the fastest player (15 games) to reach 60 receptions in franchise history in Week 1 at Houston, posting a team-high seven catches for 50 yards at Houston. Shenault, who also registered a 9-yard rush, is one of four wide receivers (Tyreek Hill, Robert Woods, Curtis Samuel) in the NFL with at least 600 receiving yards and 100 rushing yards since 2020.

COACH MEYER SAYS...

"Let's tighten up and go. I believe in that team, I believe in our staff, and come back to work. The good thing is you're going to earn your captain stripes and leadership stripes as a coach and leaders on the team. I believe in that. I believe in those guys."

JAGUARS MEDIA INFORMATION

The Jaguars media website is on NFLOMG.com. Please follow the link and click on the Jaguars logo to access the page. For customized access to the NFLOMG site, please utilize the username "jaguarsmedia" with the password "jaguarsmedia." For real-time news, game updates and a variety of other information on the Jacksonville Jaguars, follow the Jaguars PR department on Twitter: @JaguarsPR.

JAGUARS NAME TEAM CAPTAINS

The Jaguars named seven captains on Wednesday, Sept. 8: QB Trevor Lawrence, DE/OLB Josh Allen, CB Shaquill Griffin, LB Myles Jack, S Rayshawn Jenkins, C Brandon Linder and WR Marvin Jones Jr. All captains were decided by a player vote and were surprised in a team meeting with videos from their friends and family members congratulating them.

QB Trevor Lawrence became the first rookie quarterback in franchise history to be named a team captain, while DE/OLB Josh Allen was named a captain for the second consecutive season.

"It really meant a lot and we are getting the families involved more," Allen said about the surprise. "Not a lot of guys knew about that situation so just to see [the videos], it was real touching. We don't know how these guys lives are but seeing that and now we know the purpose of what these guys play for and it was just cool to see – especially to see my family."

"It's a really cool feeling, especially as a younger guy just having that support from my teammates," Lawrence said. "From being named a starter to now a captain, nothing changes, same expectation. Now it's time to go out there and win some games, but I'm really excited. It's definitely an honor."

LB Myles Jack was named a captain for the third consecutive season and received the most votes of any player on the team.

"I just feel like it's one of the highest honors especially in the NFL," Jack said. "To be in your building and have people feel like you deserve to be a captain, I truly appreciate it, especially with the new faces. There are so many new guys, it is a brand new team. To have that kind of respect and people think that highly of you means a lot."

2021 SCHEDULE (0-1)				
Sun., Sept. 12 at Houston Texans		L, 37-21		
Sun., Sept. 19 Denver Broncos		1 p.m. (CBS)		
Sun., Sept. 26	Arizona Cardinals	1 p.m. (FOX)		
Thu., Sep. 30	at Cincinnati Bengals	8:20 p.m. (NFLN)		
Sun., Oct. 10	Tennessee Titans	1 p.m. (CBS)		
Sun., Oct. 17 Miami Dolphins		9:30 a.m. (CBS) (London)		
BYE WEEK				
Sun., Oct. 31	at Seattle Seahawks	4:05 p.m. (CBS)		
Sun., Nov. 7 Buffalo Bills		1 p.m. (CBS)		
Sun., Nov. 14	at Indianapolis Colts	1 p.m. (CBS)		
Sun., Nov. 21	San Francisco 49ers	1 p.m. (FOX)		
Sun., Nov. 28	Atlanta Falcons	1 p.m. (CBS)		
Sun., Dec. 5	at Los Angeles Rams	4:25 p.m. (CBS)		
Sun., Dec. 12	at Tennessee Titans	1 p.m. (CBS)		
Sun., Dec. 19 Houston Texans		1 p.m. (CBS)		
Sun., Dec. 26	at New York Jets	1 p.m. (CBS)		
Sun., Jan. 2	at New England Patriots	1 p.m. (CBS)		
Sun. Jan. 9	Indianapolis Colts	1 p.m. (CBS)		

JAGUARS INFORMATION

PRONOUNCIATION GUIDE

BETH-urd C.J. Beathard A.J. Cann Can K'Lavon Chaisson KAY-luh-von CHASE-on DJ Chark Jr. CH-ark Luke Farrell FAIR-ull Adam Gotsis GOT-sis **DaVon** Hamilton DUH-von Tre Herndon Tray Tyron Johnson TIE-rin Ross Matiscik MATTA-sick Lerentee McCray luh-ren-TAY James O'Shaughnessy oh-SEAN-uh-see DAR-ay OH-gun-buh-WALL-ay Dare Ogunbowale Laviska Shenault Jr. luh-VISK-uh shuh-nault **Dawuane** Smoot duh-WAHN Jay Tufele too-FELL-lay Jihad Ward Juh-hodd Andrew Wingard WING-urd

NUMBERS TO KNOW

27

With 27 receiving yards on Sunday, WR DJ Chark Jr. would eclipse 2,000 career receiving yards in his career. Chark would become the 16th Jaguars player to tally 2,000-plus receiving yards and join WRs Allen Hurns, Allen Robinson and Cecil Shorts as the only players to do so in their first 41 career games.

10

RB James Robinson is one of 10 players in NFL history to total at least 50 scrimmage yards in their first 15 career games, joining the following running backs: Saquon Barkley, Le'Veon Bell, Ezekiel Elliot, Matt Forte, Eddie George, Edgerrin James, Marshawn Lynch, Alfred Morris and LaDanian Tomlinson.

46.7

P Logan Cooke punted six times in Week 1 at Houston, registering a 46.7 net punting average, the highest mark in the NFL last week (min. two punts). Since being drafted in 2018, Cooke's 46.4 net punting average ranks third among active players.

REGULAR SEASON WEEK 2

Thursday, Sept. 16
New York Giants at Washington......8:20 p.m.

Sunday, Sept. 19			
Denver at Jacksonville	1 p.m.		
Cincinnati at Chicago	1 p.m.		
Houston at Cleveland	1 p.m.		
Los Angeles Rams at Indianapolis			
Buffalo at Miami			
New England at New York Jets			
San Francisco at Philadelphia			
Las Vegas at Pittsburgh			
New Orleans at Carolina	1 p.m.		
Minnesota at Arizona			
Atlanta at Tampa Bay			
Dallas at Los Angeles Chargers			
Tennessee at Seattle			
Kansas City at Baltimore	6.20 p.111.		

All times Eastern

BRONCOS SERIES

Head Coach: Vic Fangio (since 2019 · 13-20, .393)

Regular Season Series: 6-5 (.545) Postseason Series: 1-1 (.500)

 Date
 Location

 Sept. 29, 2019
 Denver

 Dec. 4, 2016
 Jackson

 Oct. 13, 2013
 Denver

 Sept. 12, 2010
 Jackson

 Oct. 12, 2008
 Denver

 Sept. 23, 2007
 Denver

 Oct. 2, 2005
 Jackson

 Sept. 19, 2004
 Jackson

 Dec. 13, 1999
 Jackson

 Oct. 25, 1998
 Denver

 Dec. 27, 1997
 Denver

 Jan. 4, 1997
 Denver

 Dec. 3, 1995
 Denver

Location	Result	W, 26-24
Jacksonville	L, 20-10	
Denver	L, 35-19	
Jacksonville	W, 24-17	
Denver	W, 23-14	
Jacksonville	L, 20-7	
Jacksonville	W, 7-6	
Jacksonville	W, 7-6	
Jacksonville	U, 37-24	
Denver	L, 42-17	
Denver (Div.)	Denver (Div.)	
Denver	Denver	L, 31-23

Home Record: 3-2 (.600)

Road Record: 3-3 (.500)

76,219
63,075
76,862
63,636
75,674
76,463
66,045
69,127
71,357
75,217
74,481
75,678
72,231



K Josh Lambo connected on a 33-yard game-winning FG in Jacksonville's most recent matchup at Denver.

BROADCAST







Spero Dedes (play-by-play)

Jay Feely (analyst)





Frank Frangie

(play-by-play)



Jeff Lageman (analyst)



Tony Boselli (analyst)



Rick Ballou (sideline reporter)





Javier Carrero (play-by-play)

Victor Cora (analyst)



JAGUARS IN THE COMMUNITY

JACKSONVILLE CITY COUNCIL APPROVES CONSTRUCTION OF SPORTS PERFORMANCE CENTER

On August 24, the Jacksonville City Council voted to approve legislation authorizing the construction of a new \$120 million Sports Performance Center on the site of the Jaguars current practice fields. The 125,000 square-foot facility will serve as the new home of Jaguars Football Operations, including locker rooms, training and medical facilities, office space and a draft room. The facility will provide enhanced public access, including shaded fan stands, restrooms, concession areas, retail store and public art displays.

The construction costs will be split 50/50 between the City of Jacksonville and the Jaguars with the team assuming all responsibility for any cost overruns. Additionally, the Jaguars will assume all ongoing maintenance, capital improvement and operating expense responsibilities under a long-term lease agreement. The Sports Performance Center paves the way for a transformation of the stadium, ensuring the team and all business operations will continue to be based in Jacksonville and the Jaguars will play home games at TIAA Bank Field over several years of potential renovation.

The Jaguars have been working diligently on the Sports Performance Center for many months to ensure that if approved the team can be prepared to move quickly. Construction is expected to commence as soon as the 2021 NFL season concludes in early 2022 with a goal to open in advance of the Jaguars' 2023 season.



JAGUARS PROVIDE SUPPORT FOR DUVAL SCHOOLS ATHLETIC TRAINERS THROUGH PROJECT 17

The fall athletic season is off and running at high schools across north Florida and athletes are back in action with what they need to perform and recover at peak levels thanks to a unique partnership called Project 17.

The Jacksonville Jaguars Foundation and the Jacksonville Sports Medicine Program worked in conjunction with Academy Sports + Outdoors and CSX to provide support, including new coolers, chairs tents and cleaning supplies. for the 17 full-time athletic trainers who work for Duval Schools.

The groups made the announcement at a press conference at TIAA Bank Field to recognize both the need for the \$7,500 donation and the ways in which the much-needed supplies would be put to use in service of the student-athletes.

"These areas are an essential component of the profession and delivery of care," explained Jerry Stevens, the Duval County Public Schools (DCPS) District Athletic Training Supervisor. "The donated items today and previous donations by the Jaguars are helping our athletic trainers keep those facilities clean and ready to provide the best care possible for student-athletes in DCPS programs."





KEY CONNECTIONS

College Connections			
JACKSONVILLE JAGUARS		DENVER BRONCOS	
DT Malcom Brown (2012-14)	~	FB/TE Andrew Beck (2014-18)	
TE James O'Shaughnessy (2011-14)		DL Shelby Harris (2010-12)	
WR DJ Chark Jr. (2015-17), DE/OLB K'Lavon Chaisson (2017-19)	LSU	OL Lloyd Cushenberry III (2016-19), CB Kary Vincent Jr. (2017-20)	
OL Will Richardson Jr. (2014-16)		DE Bradley Chubb (2014-17)	
OL Tyler Shatley (2010-13)		DL DeShawn Williams (2011-14)	
DT DaVon Hamilton (2015-19), TE Luke Farrell (2017-20)	OS R	LB Baron Browning (2017-20), LB Jonathon Cooper (2016-20) DE Dre'Mont Jones (2015-18)	
QB C.J. Beathard (2013-16)	@	TE Noah Fant (2016-18), LB Josey Jewell (2014-17)	
DB Brandon Rusnak (2015-18)	M	OL Graham Glasglow (2011-15)	
LAGUADO CONNECTIONO TO DDONGOO		DOCTED FACTO	

JAGUARS CONNECTIONS TO BRONCOS

Player	Prev. position	
DL Adam Gotsis	DL (2016-19)	
DE/OLB Lerentee McCray	DE/OLB (2013-15)	
BRONCOS CONNECTIONS TO JAGUARS		
Player	Prev. position	
TE Eric Saubert	TE (2020)	

JAGUARS CONNECTIONS TO COLORADO

Player	Hometown
S Andrew Wingard	Arvada
BRONCOS CONNECTIONS TO I	LORIDA
Player	Hometown
QB Teddy Bridgewater	Miami
WR Jerry Jeudy	Deerfield Beach
FB/TE Andrew Beck	Tampa
LB Justin Strnad	Palm Harbor
RB Mike Boone Coach	Macclenny Hometown
Offensive Quality Control Justin Rascati	Gainesville

COACH MEYER'S CONNECTIONS

Broncos Wide Receivers Coach Zach Azzanni worked as a graduate assistant under Head Coach Urban Meyer at Bowling Green from 2001-2002.

SKO BUFFS

WR Laviska Shenault Jr. played at the University of Colorado from 2017-19. In 31 career games at CU, he recorded 145 receptions for 1,900 yards and 11 touchdowns. His 1,900 receiving yards are the most receiving yards in school history.

ROSTER FACTS

Oldest Jaguars Player: WR Marvin Jones Jr. (3/12/1990), 31 Youngest Jaguars Player: S Andre Cisco (3/23/2000), 21

Heaviest Jaguars Player: OL Andrew Norwell, 340 Lightest Jaguars Player: CB Chris Claybrooks, 180

Tallest Jaguars Player: OL Walker Little, DE/OLB Jordan Smith, 6'7"

Shortest Jaguars Player: WR Jamal Agnew, 5'10"

Most seasons with the Jaguars: OL Brandon Linder, OL Tyler Shatley, 8

Most NFL Seasons: WR Marvin Jones Jr., 10

College with the most Jaguars: Florida, Ohio State, 4

Drafted by Jaguars: 27

Super Bowl Ring: Malcom Brown (2), Damien Wilson (1), Lerentee McCray (1)



Jaguars DE/OLB K'Lavon Chaisson and Broncos C Lloyd Cushenberry III played together at LSU from 2017-19. During that time they both were awarded the coveted "18" jersey/patch which represents success on and off the field and selfless attitude.

HC URBAN MEYER & GM TRENT BAALKE



URBAN MEYER HEAD COACH

The Jacksonville Jaguars hired three-time national champion, seven-time conference winner and college Coach of the Decade Urban Meyer on Jan. 14, 2021.

Before serving as a studio analyst at FOX and an assistant athletic director at Ohio State, Meyer accumulated a 187-32 record and a .854 winning percentage, the third-highest in college football history, during head coaching stints at Ohio State (2012-18), Florida (2005-10), Utah (2003-04) and Bowling Green (2001-02). Meyer also posted a 12-3 record in postseason play. He is the only modern-day coach to win national championships in two different conferences (SEC in 2006 and 2008 at Florida and Big Ten in 2014 at Ohio State).

Meyer was hired for his first head coaching stint on Dec. 4, 2000 at Bowling Green, launching a coaching career that would earn him Coach of the Decade accolades by Sports Illustrated and The Sporting News. Meyer turned around a BGSU program that endured six consecutive losing seasons prior to his appointment into a Top 25 team. The Falcons posted 8-3 and 9-3 seasons before he accepted the head coaching position at Utah, where he went 22-2 in two seasons at the helm, including an undefeated 12-0 campaign in 2004.

Meyer was named national coach of the year in 2003 by The Sporting News and, in 2004, he was named the Football Writers Association of America's Eddie Robinson Coach of the Year and the Home Depot Coach of the Year. The Touchdown Club of Columbus also presented him with its coach of the year award, the Woody Hayes Trophy. While with the Utes, Meyer mentored QB Alex Smith, who threw for 2,952 yards and 32 TDs and ran for 631 yards and 10 TDs in 2004 before being the first overall pick in the 2005 NFL Draft.

His prolific coaching career next took him to Gainesville, where his six-year stint saw two national titles and a 65-15 record with the Gators. He led Florida to national championships in 2006 and 2008 and tutored QB Tim Tebow, who won the Heisman Trophy in 2007 and was named First-Team All-American in 2008 after leading the most productive offense in SEC history (611 points).

During his time in Columbus, the Buckeyes won the inaugural College Football Playoff national championship in 2014, captured the Big Ten Conference title in 2014, 2017 and 2018 and posted an 83-9 record, including a 54-4 conference record. He posted the two longest winning streaks in school history: 24 and 23 games.

Meyer's teams were 26-3 in rivalry games. Bowling Green was 1-1 against Toledo, Utah posted a 2-0 record against BYU, Florida tallied a 16-2 record against Florida State, Tennessee and Georgia and Ohio State was 7-0 against Michigan. His teams were a combined 114-22 in conference play with seven conference titles, including three Big Ten and two SEC crowns.

Meyer also has a track record of success with future professional talent. He has had 76 players drafted, including 21 first-round selections. In 2016, 12 Buckeyes were drafted, including five first-round picks: DE Joey Bosa, RB Ezekiel Elliott, CB Eli Apple, OL Taylor Decker and LB Darron Lee. Other notable selections during his coaching tenure include OL Maurkice Pouncey, CBs Reggie Nelson, Denzel Ward and Joe Haden, QB Dwayne Haskins, DEs Chase Young and Nick Bosa, WRs Michael Thomas and Percy Harvin, LB Ryan Shazier and S Malik Hooker.

Meyer, 56, was born in Toledo, Ohio and grew up in Ashtabula, Ohio. He and his wife, Shelley, who both graduated from the University of Cincinnati, have three children: Nicki, Gigi and Nate, and two grandchildren, Troy (4) and Gray (2). Nicki (Georgia Tech) and Gigi (Florida Gulf Coast) both played volleyball in college, while Nate has competed in football and baseball at Cincinnati.

TRENT BAALKE

GENERAL MANAGER



Trent Baalke was hired as the Jaguars general manager on Jan. 21, 2021.

"Trent Baalke has had success at virtually every level of football, notably so as a general manager who shrewdly and quickly built an NFL conference championship organization and team," said Jacksonville Jaguars Owner Shad Khan. "That experience inspired us to recruit Trent to Jacksonville a year ago to serve as our director of player personnel and is one of many reasons why we are naming Trent as the new general manager of the Jacksonville Jaguars. Trent thoroughly knows the NFL and the dynamics of today's game, has an exceptional eye for talent and I know will have excellent chemistry with Head Coach Urban Meyer as they begin their mission to bring a consistent winner to our fans in Jacksonville."

He originally joined the Jaguars in February 2020 as the team's director of player personnel before being named the interim general manager on Nov. 29, 2020. Prior to arriving in Jacksonville, Baalke spent 12 seasons with the San Francisco 49ers, rising from the ranks of western region scout (2005-07) to director of player personnel (2008-09) to vice president of player personnel (2010) to general manager (2011-16). He was named Executive of the Year following the 2011 season by the Pro Football Writers of America and Pro Football Weekly after transforming a 6-10 team into a 13-3 team in his first season as general manager with San Francisco.

During Baalke's tenure in the Bay Area, the 49ers appeared in three consecutive NFC Championship games (2011-13) and Super Bowl XLVII, while tallying a 5-3 postseason record. After Baalke began overseeing all player acquisitions in 2010, six acquired players accounted for nine All-Pro selections while eight of those players earned Pro Bowl honors. Overall, the 49ers produced 24 All-Pro selections and 35 Pro Bowl nods from 2010-16.

He spent four years with the Washington Football Team's scouting staff where he served as the college scouting coordinator in his final season. From 2001-03, he served as Washington's national scout. Baalke started his NFL career as a personnel scout with the New York Jets from 1998-2000.

Prior to his NFL career, Baalke worked as a defensive line and strength and conditioning coach at South Dakota State from 1990-95 before working as the athletic director at Shanley High School in Fargo, N.D., in 1996 and 1997. He began his coaching career as a graduate assistant at North Dakota State in 1989 helping the team finish with a 14-0 record and Division II National Championship.

The Rosendale, Wis. native earned a bachelor's degree in health and physical education at Bemidji State (Minn.) where he played outside linebacker and was an All-Northern Sun Conference and All-Midwest Region honoree. He and his wife, Beth, have two daughters, Katy and Cassie.

ASSISTANT COACHES



Charlie Strong

Title: Assistant Head Coach/Inside Linebackers Coach

NFL Experience: 1 | Jaguars Experience: 1 Last Position: Defensive Analyst (Alabama)

• In his first season as an NFL coach after a 38-year career in college football that included head coaching stints at Louisville (2010-13), Texas (2014-16) and South Florida (2017-19).

"He's a high character guy, great family, someone that I trust explicitly, but also a guy I just feel very strong about being in front of the team, being in a locker room and being at my side. He was the first hire and arguably one of the most, if not the most, important hire." - Head Coach Urban Meyer



Darrell Bevell

Title: Offensive Coordinator

NFL Experience: 21 | Jaguars Experience: 1 Last Position: Interim Head Coach (Lions)

· In his first season in Jacksonville after most recently serving as interim head coach/offensive coordinator in Detroit.

"I called 10 people about Darrell, and Brett Favre, who I've known for quite some time, when he made a comment, 'that's as good a coach as he's ever been around' and 'by the way I had my best year with him at Minnesota' and he said, 'Hire the guy.'" - Head Coach Urban Meyer



Joe Cullen

Title: Defensive Coordinator

NFL Experience: 15 | Jaguars Experience: 1 Last Position: Defensive Line Coach (Ravens)

• Has 32 years of coaching experience, including 14 years in the NFL with five different teams: Baltimore, Tampa Bay, Cleveland, Jacksonville (defensive line coach - 2010-12) and Detroit... Ravens allowed second-fewest rushing yards per game (97.1) and created the thrid-most takeaways (126) in the NFL during his time in Baltimore

"I've known Joe Cullen a long time. I've always studied his defensive line play. He's considered if not the best, one of the best defensive line coaches in the game." - Head Coach Urban Meyer

POSITION COACHES



Nick Sorensen Special Teams Coordinator



Brian Schottenheimer Passing Game Coordinator



Tyler Bowen Tight Ends Coach



Sanjay Lal Wide Receivers Coach



Bernie Parmalee Running Backs Coach



George WarhopOffensive Line
Coach



Chris Ash Defensive Backs Coach - Safeties



Joe DannaDefensive Backs
Coach - Nickels



Tosh Lupoi Defensive Line Coach



Tim Walton Secondary Coach -Corners



Zachary Orr Outside Linebackers Coach



Carlos Polk Special Teams Assistant

TREVOR'S TIME

In his first career start at Houston in Week 1, QB Trevor Lawrence completed 28-of-51 passes for 332 yards and three TDs. His 332 passing yards are the fourth-most in a single game by a Jaguars rookie in franchise history and are the most by a Jaguars rookie in their first career game. His 28 completions are the fourth-most in a single game by a rookie in team history.

Lawrence is the only rookie in franchise history to throw for 300-plus yards and at least three TDs in a single game and is one of nine players in NFL history to throw for 300-plus yards and three TDs in their first career start.

SINGLE GAME PASSING YARDS, ROOKIE QBs, FRANCHISE HISTORY

RK.	PLAYER	GAME	PASS YARDS
1.	QB Gardner Minshew II	10/6/19 at CAR	374
2.	QB Blake Bortles	10/12/14 at TEN	336
	QB Byron Leftwich	10/5/03 vs. S.D.	336
4.	QB Trevor Lawrence	9/12/21 at HOU	332

COMPLETIONS, ROOKIE QBs FIRST CAREER GAME, NFL HISTORY

RK.	PLAYER	GAME	COMPLETIONS
1.	QB Sam Bradford (STL)	9/12/10 vs. ARI	32
2.	QB Mac Jones (NE)	9/12/21 vs. MIA	29
	QB Kyler Murray (ARI)	9/8/19 vs. DET	29
4.	QB Trevor Lawrence (JAX)	9/12/21 at HOU	28
	QB Keith Null (STL)	9/12/13 at TEN	28

He is one of two QBs to throw for at least 300 yards and three TDs in their first career start in Week 1.

300+ YARDS AND 3+ PASSING TDS, FIRST CAREER START IN WEEK 1, NFL HISTORY

PLAYER	GAME	YARDS	TDS
QB Trevor Lawrence	9-12-21 at HOU	332	3
QB Kurt Warner	9-12-99 vs. STL	309	3

NOTE THE QUOTE

"I know I'm going to respond well . I'm made of the right stuff ... So we're going to get better. But that's all you can do is watch the tape, learn from it, get better, and move on. We've just got to stick together. That's the main thing."



JR25

RB James Robinson switched his jersey number from No. 30 to No. 25 prior to this season, opting to return to the number he donned in pop warner, middle and high school.

While wearing No. 25, Robinson rushed for 9,045 yards at Rockford Lutheran High School, the most in Illinois High School Association history, and totaled 4,444 yards and 44 TDs in four seasons at Illinois State.

"I feel faster, but more importantly, I feel like me again," Robinson said. "It was my first number ever when I first started playing football. I never had another number other than 25 until I got 30. I broke the Illinois High School rushing record in that number. There's just a lot of memories with it."



After Robinson switched his jersey number, he vowed to reward fans for their loyalty. He plans to autograph more than 100 jerseys for supporters that purchased the No. 30.

"We just thought we should do something for the fans," Robinson said.
"I knew there were a lot of people that already bought the jerseys. Signing the jerseys for the fans was the right thing to do."



I want to THANK YOU for all of the love With me changing my number to 25, I'd love to sign ANY of your #30 jerseys as a continued THANK YOU for all your support and buying my jersey. DM @JaguarsPR tonight with a picture of you wearing my jersey and we will be in touch!#DUUUVAL

MR. CONSISTENCY

RB James Robinson recorded 50 scrimmage yards (25 rushing and 29 receiving) for the 15th straight game in Week 1 at Houston. He is one of four players in the NFL with a streak of 15 or more consecutive games with at least 50 scrimmage yards.

50-PLUS SCRIMMAGE YARDS, CONSECUTIVE GAMES, ACTIVE STREAKS

RK.	PLAYER	STREAK
1.	RB Derrick Henry (TEN)	26 Games
2.	RB Christian McCaffrey (CAR)	20 Games
3.	RB Joe Mixon (CIN)	16 Games
4.	RB James Robinson (JAX)	15 Games
5.	RB Dalvin Cook (MIN)	14 Games

KING JAMES

RB James Robinson, an undrafted rookie out of Illinois State, totaled 1,414 scrimmage yards (1,070 rushing, 344 receiving) in 2020, the most by any undrafted rookie in NFL history.

SCRIMMAGE YARDS, SEASON UNDRAFTED ROOKIES, NFL HISTORY

RK	. PLAYER (TEAM, YEAR)	RUSH YARDS	REC YARDS	SCRIMMAGE
1.	RB James Robinson (JAX, 2020)	1,070	344	1,414
2.	RB Dominic Rhodes (IND, 2001)	1,104	224	1,328
3.	RB Phillip Lindsay (DEN, 2018)	1,037	241	1,278

Robinson is 32 yards away from becoming the fastest undrafted player (16 games) in the NFLto reach 1,500 scrimmage yards.

ROBINSON IN THE RECORD BOOK

RB James Robinson concluded last season with 1,070 rushing yards and seven rushing TDs on 240 carries. He finished the season in the top five in rushing attempts, rushing yards, rushing TDs and scrimmage yards by a rookie in franchise history.

RUSHING ATTEMPTS, ROOKIE FRANCHISE HISTORY

RK	. PLAYER	YEAR	RUSHING ATTEMPTS
1.	RB Leonard Fournette	2017	268
2.	RB Fred Taylor	1998	264
3.	RB James Robinson	2020	240
4.	RB T.J. Yeldon	2015	182
5.	RB Maurice Jones-Drew	2006	166

RUSHING YARDS, ROOKIE FRANCHISE HISTORY

RK.	PLAYER	YEAR	RUSHING YARDS
1.	RB Fred Taylor	1998	1,223
2.	RB James Robinson	2020	1,070
3.	RB Leonard Fournette	2017	1,040
4.	RB Maurice Jones-Drew	2006	941
5.	RB T.J. Yeldon	2015	740

RUSHING TDs, ROOKIE FRANCHISE HISTORY

RK. PLAYER	YEAR	RUSHING TDS
RB Fred Taylor	1998	14
2. RB Maurice Jones-Drew	2006	13
3. RB Leonard Fournette	2017	9
4. RB James Robinson	2020	7
RB Greg Jones	2004	3

SCRIMMAGE YARDS, ROOKIE FRANCHISE HISTORY

RK.	PLAYER	YEAR	SCRIMMAGE YARDS
1.	RB Fred Taylor	1998	1,644
2.	RB James Robinson	2020	1,414
3.	RB Maurice Jones-Drew	2006	1,377
4.	RB Leonard Fournette	2017	1,342
5.	RB T.J. Yeldon	2015	1,019



TOP OF THE CHARTS

RB James Robinson recorded the fifth-most rushing yards (1,070) in the NFL in 2020. Robinson also totaled 1,414 scrimmage yards, the second-most among all rookies and the ninth-most among all players in the league last season.

Robinson was ranked No. 100 on the NFL's recent top 100 list.

RUSHING YARDS, NFL, 2020

RK.	PLAYER (TEAM)	RUSHING ATTEMPTS	YARDS	RUSH TDS
1.	RB Derrick Henry (TEN)	378	2,027	17
2.	RB Dalvin Cook (MIN)	312	1,557	16
3.	RB Jonathan Taylor (IND)	232	1,169	11
4.	RB Aaron Jones (G.B.)	201	1,104	9
5.	RB James Robinson (JAX)	240	1,070	7
	RB David Montgomery (CHI)	247	1,070	8

SCRIMMAGE YARDS, ROOKIES, 2020

RK.	PLAYER (TEAM)	RUSH YARDS	REC YARDS	SCRIMMAGE
1.	RB Jonathan Taylor (IND)	1,169	299	1,468
2.	RB James Robinson (JAX)	1,070	344	1,414
3.	WR Justin Jefferson (MIN)	2	1,400	1,402

44 77 NOTE THE QUOTE: ON RB JAMES ROBINSON

"First of all, the guy is undrafted and to come in here and watch what he did last year I think was a huge accomplishment for him. He is very physical and I love what he can do with the ball in his hands. He is going to get his fair share of doing that."

- Offensive Coordinator Darrell Bevell

"He has a very strong lower body. His contact balance is also very good. It was definitely a shock. Him coming out and playing as well as he did."

- Colts LB Darius Leonard



ROBINSON THE WORK HORSE

RB James Robinson appeared in 61.5 percent of Jacksonville's offensive snaps in 2020 (632 of 983), the fifth-highest percentage of any running back in the NFL. He was responsible for 240 of the Jaguars' 337 rushing attempts last season, marking the second-highest percentage (71.2) by an individual player of any team's rushing attempts in 2020.

PERCENTAGE OF TEAM'S RUSHES, NFL, 2020

RK.	PLAYER (TEAM)	RUSH ATT.	TEAM RUSH ATT.	PCT. OF RUSH ATT.
1.	RB Derrick Henry (TEN)	378	521	72.6
2.	RB James Robinson (JAX)	240	337	71.2
3.	RB Dalvin Cook (MIN)	312	468	66.7
4.	RB David Montgomery (CHI)	247	393	62.8
5.	RB Josh Jacobs (L.V.)	273	457	59.7

44 77 NOTE THE QUOTES: ON RB JAMES ROBINSON

"He's our running back. He's running the ball between the tackles, and you have to respect it. As long as he's doing that, we're going to be on the outside blocking, and he makes blocking fun because you're blocking for 2, 3 seconds, then you see him running by you. It makes you want to go out there and get you a pancake or something."

- WR DJ Chark Jr.

"This guy is a workhorse running back. He has the potential to be a great one. He has the potential to be a star. When I look at him, and all the things he can do ... just his juice, his energy, the way he plays the game. James Robinson, that's the quy that I want to see play."

- Former NFL Linebacker and current CBS Sports Analyst London Fletcher

"I feel a lot faster and I'm able to move a little bit more. I feel like I've gotten stronger and I've tried to slim down a little bit. It's good, it feels good."

- RB James Robinson

DIAMOND IN THE ROUGH

RB James Robinson found the end zone 10 times in 2020. His 10 total TDs (seven rushing, three receiving) were tied for the fourth-most among all rookies in the NFL last season.

TOUCHDOWNS, ROOKIES, NFL, 2020

RK.	PLAYER	SCRIMMAGE TDS	RUSH TDS	REC TDS
1.	RB Jonathan Taylor (IND)	12	11	1
2.	RB Chase Claypool (PIT)	11	2	9
	RB Antonio Gibson (WAS)	11	11	0
4.	RB James Robinson (JAX)	10	7	3
	RB D'Andre Swift (DET)	10	8	2

44 77 NOTE THE QUOTE: ON RB JAMES ROBINSON

"James Robinson is one of my favorite guys. I can't name a harder worker right now on our team, and that started in January all the way through June now. So, I love that guy."

- Head Coach Urban Meyer

HEAD OF HIS CLASS

RB James Robinson led all rookie running backs in the NFL last season in receptions (49) and receiving TDs (three). He ranked second among rookie running backs with 344 receiving yards.

RECEPTIONS, ROOKIE RBs, NFL, 2020

RK.	PLAYER	TEAM	RECEPTIONS
1.	RB James Robinson	JAX	49
2.	RB D'Andre Swift	DET	46
3.	RB Clyde Edwards-Helaire	K.C.	36
	RB Jonathan Taylor	IND	36
	RB Antonio Gibson	WAS	36

RECEIVING YARDS, ROOKIE RBs, NFL, 2020

RK.	PLAYER	TEAM	RECEIVING YARDS
1.	RB D'Andre Swift	DET	357
2.	RB James Robinson	JAX	344
3.	RB Jonathan Taylor	IND	299
4.	RB Clyde Edwards-Helaire	K.C.	297
5.	RB Antonio Gibson	WAS	247

RECEIVING TOUCHDOWNS, ROOKIE RBs, NFL, 2020

RK.	PLAYER	TEAM	RECEIVING TOUCHDOWNS
1.	RB James Robinson	JAX	3
2.	RB D'Andre Swift	DET	2
	RB Gabe Nabers	LAC	2
4.	Nine players tied		1

Robinson's 49 receptions were the most by an undrafted rookie running back in NFL history, while his 344 receiving yards ranked second.

RECEPTIONS, UNDRAFTED ROOKIE RBs, NFL HISTORY

RK.	PLAYER (TEAM)	YEAR	RECEPTIONS
1.	RB James Robinson (JAX)	2020	49
2.	RB Clark Gaines (NYJ)	1976	41
3.	RB Keiland Williams (WAS)	2010	39
4.	RB Branden Oliver (S.D.)	2014	36
5.	RB Phillip Lindsay (DEN)	2018	35
	RB Selvin Young (DEN)	2007	35

RECEIVING YARDS, UNDRAFTED ROOKIE RBs, NFL HISTORY

RK.	PLAYER (TEAM)	YEAR	RECEIVING YARDS
1.	RB Clark Gaines (NYJ)	1976	400
2.	RB James Robinson (JAX)	2020	344
3.	RB Keiland Williams (WAS)	2010	309
4.	RB Leon Bright (NYG)	1981	291
5.	RB Austin Ekeler (LAC)	2017	279

Robinson eclipsed former RB Maurice Jones-Drew's record for the most receptions by a rookie running back in franchise history set in 2006.

RECEPTIONS, ROOKIE RBs FRANCHISE HISTORY

RK.	PLAYER	YEAR	RECEPTIONS	
1.	RB James Robinson	2020	49	
2.	RB Maurice Jones-Drew	2006	46	
3.	RB Fred Taylor	1998	44	
4.	RB T.J. Yeldon	2015	36	
	RB Leonard Fournette	2017	36	



GO DJ, THAT'S MY DJ

WR DJ Chark Jr. caught three passes for a team-high 86 yards in Week 1 at Houston, including a 41-yard TD. Chark, who has scored a TD in three consecutive season opening contests, now has 14 receiving TDs in his career.

Since his rookie season in 2018, Chark has 143 receptions for 1,974 yards and 14 touchdowns. He leads the Jaguars in all three categories from 2018-20.

See below for where Chark ranks in receptions, receiving yards and touchdown receptions through a player's first three seasons in franchise history.

RECEPTIONS, FIRST THREE SEASONS FRANCHISE HISTORY

RK.	PLAYER	YEARS	RECEPTIONS
1.	WR Allen Robinson	2014-16	201
2.	WR Dede Westbrook	2017-19	159
3.	WR Mike Thomas	2009-11	158
4.	WR Allen Hurns	2014-16	150
5.	RB Maurice Jones-Drew	2006-08	148
6.	WR DJ Chark Jr.	2018-20	140

RECEIVING YARDS, FIRST THREE SEASONS FRANCHISE HISTORY

RK.	PLAYER	YEARS	RECEIVING YARDS
1.	WR Allen Robinson	2014-16	2,831
2.	WR Allen Hurns	2014-16	2,185
3.	WR DJ Chark Jr.	2018-20	1,888
4.	WR Cecil Shorts	2011-13	1,786
5.	WR Dede Westbrook	2017-19	1,716
6.	WR Mike Thomas	2009-11	1,688

TOUCHDOWNS, FIRST THREE SEASONS FRANCHISE HISTORY

RK.	PLAYER	YEARS	RECEIVING TDs
1.	WR Allen Robinson	2014-16	22
2.	WR Allen Hurns	2014-16	19
3.	WR Mike Sims-Walker	2008-10	14
4.	WR DJ Chark Jr.	2018-20	13
	WR Matt Jones	2005-07	13
6.	WR Cecil Shorts	2011-13	12



SWISS ARMY SHENAULT

WR Laviska Shenault Jr. appeared in 14 games last season, hauling in 58 passes for 600 yards (10.3 rec. avg.) and five TDs, all of which rank in the top five among rookie wide receivers in franchise history.

RECEPTIONS, ROOKIE WRs, FRANCHISE HISTORY

RK.	PLAYER	YEAR	RECEPTIONS	
1.	WR Justin Blackmon	2012	64	
2.	WR Laviska Shenault Jr.	2020	58	
3.	WR Allen Hurns	2014	51	
	WR Ace Sanders	2013	51	
5.	WR Mike Thomas	2009	48	
	WR Allen Robinson	2014	48	

RECEIVING TDs, ROOKIE WRs, FRANCHISE HISTORY

RK.	PLAYER	YEAR	RECEIVING TDs	
1.	WR Allen Hurns	2014	6	_
2.	WR Laviska Shenault Jr.	2020	5	
	WR Matt Jones	2005	5	
	WR Justin Blackmon	2012	5	
4.	WR Keelan Cole Sr.	2017	3	
6.	Four players tied	-	2	

Shenault rushed 18 times for 91 yards (5.06 rush avg.) in 2020, the most rushing yards by a rookie wide receiver in franchise history and the third-most rushing yards in a season by a receiver in team history.

RUSHING YARDS, WRs, SINGLE SEASON, FRANCHISE HISTORY

RK.	PLAYER	YEAR	RUSHING YARDS
1.	WR Mike Thomas	2010	114
2.	WR Dede Westbrook	2018	98
3.	WR Laviska Shenault Jr.	2020	91
4.	WR Mike Thomas	2009	86
5.	WR Denard Robinson	2013	66

HASTA LA VISKA

WR Laviska Shenault Jr. recorded a team-high seven receptions for 50 yards and added one rush for 9 yards in Week 1 at Houston.

Since entering the NFL in 2020, Shenault is one of five players with at least 600 receiving yards and 100-plus rushing yards.

PLAYERS WITH AT LEAST 600 RECEVING YARDS AND 100-PLUS RUSHING YARDS, NFL, 2020-21

PLAYER	RECEIVING YARDS	RUSHING YARDS
WR Tyreek Hill	1,473	127
WR Robert Woods	963	162
WR Curtis Samuel	851	200
RB Alvin Kamara	764	1,015
WR Laviska Shenault Jr.	650	100

44 77 NOTE THE QUOTE: ON WR LAVISKA SHENAULT JR.

"He's awesome. Just run after the catch, super strong, physical runner with the ball, and you can see what he does in space. Like we had a few tonight that he did a really good job. He always will make the first guy miss or shed the tackle. That's something he's really good at. He's just a really dynamic player."

- QB Trevor Lawrence



MAGNIFICENT MARVIN

WR Marvin Jones Jr. hauled in five receptions for 77 yards and one touchdown in Week 1 at Houston. Since 2017, he has 33 touchdown receptions, the seventh-most among in the NFL.

TOUCHDOWN RECEPTIONS, NFL, 2017-PRESENT

RK.	PLAYER	RECEIVING TDS
1.	WR Davante Adams	46
2.	WR Tyreek Hill	42
3.	WR DeAndre Hopkins	39
4.	TE Travis Kelce	36
5.	WR Adam Thielen	35
6.	WR Mike Evans	34
7.	WR Marvin Jones Jr.	33
8.	WR Tyler Lockett	32
9.	WR Stefon Diggs	31
10.	WR Antonio Brown	30

Jones recorded a reception in his 98th straight game last week at Houston. His 98-game streak is the sixth-highest active streak in the NFL.

MOST CONSECUTIVE GAMES WITH A RECEPTION NFL

RK.	PLAYER	YEAR (S)	GAMES
1.	WR Antonio Brown	2010-21	138
2.	WR Julio Jones	2011-21	128
3.	WR DeAndre Hopkins	2013-21	127
4.	TE Travis Kelce	2014-21	111
5.	WR Jarvis Landry	2014-21	111
6.	WR Marvin Jones Jr.	2013-21	98

44 77 NOTE THE QUOTE: ON WR MARVIN JONES JR.

"Marvin [Jones Jr.]'s just a great guy. You turn on the film, you see what he can do year in and year out, very consistent. [He's a] great guy, great family man, great role model, person that I really enjoy having in the room. But it's always a good feeling to know that you have a top dog in there that defenses have to respect and that makes me pick up my game because I always want to be the best on the field. If he's out there making plays, I have to go make plays too. [It's] like friendly competition, but it's only going to get us to where we want to be at and get this team to where we want to be at. As long as he's upping his game, I'm upping my game, the next guy has to up his game, and that's how the room becomes better." - WR DJ Chark Jr.



RETURN ON INVESTMENT

Since his rookie season in 2017, WR Jamal Agnew leads the NFL in punt return touchdowns.

PUNT RETURN TDs NFL, 2017-PRESENT

RK.	PLAYER	TD'S
1.	WR Jamal Agnew	4
2.	WR Jakeem Grant	2
	WR Tyreek Hill	2
	RB Nyheim Hines	2
	DB Desmond King II	2

Agnew also leads the league in punt return average and is ranked in the top five in punt return yards among players with at least 50 punt returns since 2017. He is the only player to average at least 11.0 yards per return and one of four players in the NFL with at least 800 punt return yards since 2017.

HIGHEST PUNT RETURN AVG., MIN. 50 PUNT RETURNS, NFL, 2017-PRESENT

RK.	PLAYER	AVG.	YDS.	PR
1.	WR Jamal Agnew	11.3	858	76
2.	WR Jakeem Grant	10.4	772	74
3.	WR Deonte Harrris	10.3	558	54
	RB Tarik Cohen	10.3	985	96
5.	WR Trevor Davis	9.6	478	50

MOST PUNT RETURN YARDS NFL, 2017-PRESENT

RK.	PLAYER	YDS.	PR
1.	WR Andre Roberts	1,051	110
2.	RB Tarik Cohen	985	96
3.	WR Alex Erickson	910	110
4.	WR Jamal Agnew	858	76
5.	WR Jakeem Grant	772	74

COOKE'S CORNER

P Logan Cooke punted six times for 297 yards, including a 58-yard punt in Week 1 at Houston. His 49.5 average was the second-highest among all punters in the NFL last week.

Cooke's net punting average (43.2) ranked sixth in the NFL last season and was third among all punters in the AFC. His 47.7 gross punting average was the second-highest mark in franchise history.

GROSS PUNTING AVERAGE, SEASON, JAGUARS HISTORY

RK.	PLAYER	YEAR	GROSS PUNTING AVERAGE
1.	P Bryan Anger	2012	47.8
2.	P Logan Cooke	2020	47.7
3.	P Bryan Anger	2014	47.5
4.	P Logan Cooke	2019	46.8
5.	P Brad Nortman	2016	46.6

NET PUNTING AVERAGE (MIN. 2 PUNTS), 2021 SEASON

RK.	PLAYER	PUNTS	NET PUNTING AVERAGE
1.	P Logan Cooke (JAX)	6	46.7
2.	P Bradley Pinion (T.B.)	4	47.7
3.	P Tress Way (WAS)	3	45.0



REUNITED

S Rayshawn Jenkins and CB Shaquill Griffin are back together in the secondary after a 18-year hiatus. The two St. Petersburg natives played together for the Lakewood Junior Spartans at the age of 8.

Griffin and Jenkins both elected to stay in the Sunshine State for college with Griffin attending Central Florida and Jenkins playing for Miami (Fla.). The 2017 NFL Draft drew both of them to the West Coast when Griffin was selected by the Seattle Seahawks in the third round and Jenkins by the Los Angeles Chargers in the fourth.

In their first four seasons in the NFL, Jenkins (61 games played, 32 starts) and Griffin (57 games played, 53 starts) combined to play more than 100 games. For the next chapter of their careers, they decided to head back to the state of Florida where it all began as they both signed with the Jaguars in the 2021 offseason.

"It's just unreal. It's unbelievable actually," Jenkins said. "Even our city, it was a big deal for our city just seeing us get to be on the same team again and just having someone that you've known all your life on the same team with you. That makes a difference as well, so that's pretty cool ... The chemistry's already there. There's no building of chemistry [needed]."

The St. Petersburg duo each started the Jaguars preseason opener against Cleveland and picked up where they left off as youth teammates.

"It's like we didn't miss a beat," Griffin said. "I think that is the reason we are so close and continue to talk every day. It does not matter what it is, about football or about life, we are trying to watch each other grow. It's a brotherhood, he has been my brother since 5 years old."



100 MYLES AND RUNNIN

Defensive captain LB Myles Jack set a career high with 118 tackles (75 solo) in 2020, while adding six tackles for loss, five passes defensed, two fumble recoveries, one INT and one forced fumble.

Jack was one of six players in the NFL with at least 115 tackles, two fumble recoveries and one INT last season.

In Jacksonville's Week 1 contest at Houston, Jack produced a team-high nine tackles.

PLAYERS WITH 115+ TACKLES, 2+ FUMBLE RECOVERIES, 1+ INT NFL, 2020

PLAYER (TEAM)	TACKLES	FR	INT
LB Myles Jack (JAX)	118	2	1
LB Eric Wilson (MIN)	114	2	3
LB Jaylon Smith (DAL)	144	2	1

JOSHIN' AROUND

DE/OLB Josh Allen sacked Texans QB Tyrod Taylor in Week 1 at Houston for the 14th sack of his career. Allen sacked QB Teddy Bridgewater for the fourth sack of his career at TIAA Bank Field against the Saints in 2019.

Allen has recorded 14.0 sacks in his career, tied for the second-most among Jaquars players through their first 25 games.

SACKS, FIRST 25 GAMES, FRANCHISE HISTORY

RK.	PLAYER (TEAM)	YEARS	SACKS
1.	DE Yannick Ngakoue	2016-17	14.5
2.	DE/OLB Josh Allen	2019-21	14.0
	DE Tony Brackens	1996-97	13.0



GOOD TO BE HOME

Since signing with the Jaguars in 2017, K Josh Lambo has connected on all 46 field goals in home games (41 at TIAA Bank Field and five at Wembley Stadium). Lambo is the only active kicker in the NFL to connect on 100 percent of his field goal attempts in home games since 2017 (min. 5 attempts)

FIELD GOAL PERCENTAGE AT HOME, NFL, 2017-21, MIN. 5 ATTEMPTS

RK.	PLAYER	FGM/FGA	FG %
1.	K Josh Lambo	46/46	100%
2.	K Graham Gano	39/40	97.5%
3.	K Chris Boswell	55/58	94.8%
4.	K Daniel Carlson	37/40	92.5%

JAGUARS 2021 STATS

JACKSONVILLE JAGU	JARS / R	EGUL/	AR SE/	ASON \	NEEK 1 /	THROL	JGH SU	INDAY, S	EPTEMI
					URBAN M	EYER (1	GAME)	BOB SUT	TON (1
WON 0, LOST 1									GAME)
09/12	L	2	1-37		at Houston	n		68	3,105
		202	1 TFAN	1 STATI	STICS				
							JAX	OP	P.
FIRST DOWNS							20		22
Rushing							5		6
Passing							13		13 3
Penalty Third Down-Ma	ada /Att					3	2 /11	12/	
Third Down Eff							.3%	57.1	
Fourth Down-N							1/1		/o
Fourth Down E						100	.Ó%	0.0)%
TOTAL NET YARDS	-						395		49
Avg. Per Game	:					39	75.0	449	
Total Plays							68		75
Avg. Per Play NET YARDS RUSHING							5.8 76		5.0 50
Avg. Per Game						7	76.0	160	
Total Rushes						•	16		41
Avg. Per Rush							4.8	3	3.9
NET YARDS PASSING							319		39
Avg. Per Game							19.0	289	
Sacked/Yards	Lost						/13		/2
Gross Yards Attempts/Com	plotions						332 /28	33/:	91 21
Pct. of Comple							.9%	63.6	
Had Intercepte						04	3	00.0	0
PUNTS/AVERAGE						6/4	9.5	6/44	.3
Net Punting Av	/erage						46.7	44	
PUNT RETURN/AVG.							0.5	3/5	
KICKOFF RETURN/AVG. INTERCEPTION RETURN	/ANG						0/0 '0.0	2/23 3/13	
PENALTIES/YARDS	AVG.						/82	5/13	
FUMBLES/BALL LOST							1/0		/O
TOUCHDOWNS							3		4
Rushing							0		2
Passing							3		2
Returns							0		0
EXTRA POINTS/ATTEMP TWO POINT CONVERSION	IS N/ATT						3/3 0/0		/4 /0
FIELD GOALS/ATTEMPTS	N/AII.						0/0 0/1		/0 /3
AVG. TIME OF POSSESSI							:56	35:0	
* SCORE BY PERIODS		Q1		Q2	Q3	Q4		OT	PTS
TEAM		0		7	7	7		0	21
OPPONENTS		14		13	7	3	3	0	37
SCORING	TD	RU _	PA	RT_	K-PAT	FG	2PT_	S	PTS
D. Chark Jr.	TD	RU 0	PA 1	RT 0	0/0	0/0	2PT 0	S 0	6
M. Jones Jr.	1	0	1	0	0/0	0/0	0	0	6
C. Manhertz	1 0	0	1 0	0	0/0	0/0	0	0 0	6
J. Lambo	3	U O	3	U O	3/3 3/3	0/1 0/1	U 0	U O	3 21
OPPONENTS	4	2	2	Ö	4/4	3/3	0	Ö	37
2-Pt Conv: TM 0-0, OPP 0	-0								

12, 2021							
* RUSHING	NO.	YDS	AVG		LONG		TD
C. Hyde	9	44	4.9		13		0
J. Robinson L. Shenault Jr.	5	25 9	5.0 9.0		7 9		0
T. Lawrence	1	-2	-2.0		-2		0
TEAM	16	76	4.8		13		ŏ
OPPONENTS	41	160	3.9		29		2
* RECEIVING	TAR	NO.	YDS	AVG	LONG	3	TD
D. Chark Jr.	12	3	86	28.7	41t		1
M. Jones Jr.	9	5	77	15.4	33		1
L. Shenault Jr.	9	7	50	7.1	14		0
J. O'Shaughnessy	8 6	6 3	48 29	8.0 9.7	22 15		0
J. Robinson	2	2	14	7.0	9		0
C. Hyde C. Manhertz	1	1	22	22.0	22t		1
T. Johnson	i	i	6	6.0	6		Ó
D. Smith	1	Ö	Ö	0.0	Ō		Õ
TEAM	49	28	332	11.9	41t		3
OPPONENTS	32	21	291	13.9	52		2
* INTERCEPTIONS	NO.	YDS	AVG 13.3		LONG		TD
OPPONENTS	3	40	13.3		21		0
* FUMBLES	FUM	LST	FF		REC		TD
J. Robinson	1	0	0		0		0
TEAM OPPONENTS	i	0	0		0		0
* PUNTING							
L. Cooke	NO. 6	YDS AVG 297 49.5	NET 46.7	TB 0	IN 1	LG 58	B 0
TEAM	6	297 49.5	46.7	Ö	ĺ	58	ŏ
OPPONENTS	6	266 44.3	44.2	0	3	52	ŏ
* PUNT RETURNS	RET	FC	YDS	AVG	LONG	}	TD
J. Agnew	2	3	11	0.5	1		0
TEAM OPPONENTS	2	3 1	1 17	0.5 5.7	1 9		0
				5./			0
* KICKOFF RETURNS	NO.	YDS	AVG		LONG		TD
OPPONENTS	2	47	23.5		24		0
* FIELD GOALS	1-19	20-29	30-39		40-49		50+
J. Lambo	0/0	0/0	0/0		0/0		0/1
TEAM OPPONENTS	0/0 0/0	0/0 2/2	0/0 0/0		0/0 1/1		0/1
UPPUNENTS	U/U	2/2	0/0		1/1		0/0

SACKS: J. Allen 1.0, TM 1.0, OPP 1.0 FUM/LOST: J. Robinson 1/0, TM 1/0, OPP 1/0

* PASSING	ATT	CMP	YDS	CMP%	YDS/ATT	TD	TD%	INT	INT%	LONG	SACK	LOST	RATING
T. Lawrence	51	28	332	54.9	6.5	3	5.9	3	5.9	41t	1.0	13	70.1
TEAM	51	28	332	54.9	6.5	3	5.9	3	5.9	41t	1	13	70.1
OPPONENTS	33	21	291	63.6	8.8	2	6.1	0	0.0	52	1	2	112.1

BRONCOS 2021 STATS

DENVER BRONCOS / REGU	LAR SEA	SON V	WEEK 1	/ THROU	JGH SUNDAY	, SEPTEM	BER 12
WON 1, LOST 0							
09/12 W	27-13		at N	.Y. Giants		74	¥,119
	202	21 TEA	M STATI	STICS			<u>.</u>
					DEN	OP	
FIRST DOWNS					24		19
Rushing					4		3
Passing					17		13
Penalty					, 3		3
Third Down-Made/Att					7/15	6/	
Third Down Efficiency					46.7%	50.0	
Fourth Down-Made/A					3/3		/3
Fourth Down Efficience	У				100.0%	33.3	
TOTAL NET YARDS					420		14
Avg. Per Game					420.0	314	
Total Plays					66		59
Avg. Per Play					6.4		.3
NET YARDS RUSHING					165		50
Avg. Per Game					165.0		.0
Total Rushes					28 5.9		20 1.0
Avg. Per Rush NET YARDS PASSING					2.9 255		5 4
Ava. Per Game					255.0		
Sacked/Yards Lost					255.0 2/9	254 2/	
Gross Yards					2/9 264		13 57
					36/28	37/	
Attempts/Completion Pct. of Completion	5				36/28 77.8%	57/. 59.5	
Had Intercepted					77.6%	37.5	0
PUNTS/AVERAGE					2/39.0	3/54	
Net Punting Average					38.0	3734	
PUNT RETURN/AVG.					2/12.0	1/2	
CICKOFF RETURN/AVG.					0/0	2/33	
NTERCEPTION RETURN/AVG.					0/0.0	0/0	
ENALTIES/YARDS					5/51	4/4	
UMBLES/BALL LOST					1/1		/1
OUCHDOWNS					3	•	2
Rushing					1		1
Passing					2		i
Returns					0		Ö
XTRA POINTS/ATTEMPTS					3/3	1	/ĭ
WO POINT CONVERSION/ATT.					0/0		/o
IELD GOALS/ATTEMPTS					2/2		/o
AVG. TIME OF POSSESSION					35:08	24:	
SCORE BY PERIODS	Q1		Q2	Q3	Q4	OT	PTS
EAM	0		10	7	10	0	27
PPONENTS	0		7	0	6	0	13
				-			
CORING TD	RU	PA	RT	K-PAT	FG 2PT	S	PTS
3. McManus 0	0	0	0	3/3	2/2 0	0	9
M. Gordon III 1	1	0	0	0/0	0/0 0	0	6
A. Okwuegbunam 1 F. Patrick 1	0	1 1	0	0/0	0/0 0 n/n 0	0	6
1. I dd ick	i	2	0	0/0	0/0 -	0 0	6
				3/3			27 13
PPONENTS 2		-	U	1/1	0/0 0	U	13
PONENTS 2 Pt Conv: TM 0-0, OPP 0-0	1	1	ŏ	1/1	0/0 0	Ŏ	

1							
* RUSHING	NO.	YDS	AVG		LONG		TD
M. Gordon III	11	101	9.2		70t		1
J. Williams	14	45	3.2		12		0
T. Bridgewater	3	19	6.3		8		0
TEAM	28 20	165 60	5.9 3.0		70t 8		1
OPPONENTS		60					1
* RECEIVING	TAR	NO.	YDS	AVG	LON	G	TD
N. Fant	8	6	62	10.3	25		0
J. Jeudy	7	6	72 41	12.0	20 22		0
K. Hamler	4	3 4	41 39	13.7 9.8	16		0
T. Patrick M. Gordon III	4 3	3	39 17	5.7	13		1 0
A. Okwuegbunam	3	3	16	5.3	6		1
C. Sutton	3	1	14	14.0	14		0
E. Saubert	2	i	7	7.0	7		0
J. Williams	ī	i	-4	-4.0	-4		0
TEAM	35	28	264	9.4	25		
OPPONENTS	36	22	267	12.1	42		2 1
* INTERCEPTIONS	NO.	YDS	AVG		LONG		TD
* INTERCEPTIONS * FUMBLES	NO. FUM	YDS LST	AVG FF		LONG REC		TD TD
* FUMBLES A. Okwuegbunam	FUM 1		FF 0		REC 0		TD 0
* FUMBLES A. Okwuegbunam TEAM	FUM 1 1	LST 1 1	FF 0 0		REC 0		TD 0 0
* FUMBLES A. Okwuegbunam	FUM 1	LST 1	FF 0		REC 0		TD 0
* FUMBLES A. Okwuegbunam TEAM OPPONENTS * PUNTING	FUM 1 1 1 NO.	LST 1 1 1 1 YDS AVG	FF 0 0 0 0	ТВ	REC 0 0 0	LG	TD 0 0 0 0
* FUMBLES A. Okwuegbunam TEAM OPPONENTS * PUNTING S. Martin	FUM 1 1 1 1 NO.	LST 1 1 1 1 1 1 7DS AVG 78 39.0	FF 0 0 0 0 NET 38.0	0	REC 0 0 0 0	41	TD 0 0 0 0
* FUMBLES A. Okwuegbunam TEAM OPPONENTS * PUNTING S. Martin TEAM	FUM 1 1 1 NO. 2	LST 1 1 1 1 1 YDS AVG 78 39.0 78 39.0	FF 0 0 0 NET 38.0 38.0	0	REC 0 0 0 IN 0	41 41	TD 0 0 0 B 0
* FUMBLES A. Okwuegbunam TEAM OPPONENTS * PUNTING S. Martin	FUM 1 1 1 1 NO.	LST 1 1 1 1 1 1 7DS AVG 78 39.0	FF 0 0 0 0 NET 38.0	0	REC 0 0 0 0	41	TD 0 0 0 0
• FUMBLES A. Okwuegbunam TEAM OPPONENTS • PUNTING S. Martin TEAM OPPONENTS • PUNT RETURNS	FUM 1 1 1 1 NO. 2 2 3 RET	LST 1 1 1 1 1 1 YDS AVG 78 39.0 78 39.0 162 54.0	NET 38.0 39.3	0 0 1	REC 0 0 0 IN 0 0	41 41 61	TD 0 0 0 8 0 0
• FUMBLES A. Okwuegbunam TEAM OPPONENTS • PUNTING S. Martin TEAM OPPONENTS • PUNT RETURNS D. Spencer	FUM 1 1 1 1 NO. 2 2 3 RET 2	LST 1 1 1 1 YDS AVG 78 39.0 78 39.0 162 54.0	FF 0 0 0 NET 38.0 38.0 39.3 YDS 24	0 0 1 AVG 12.0	REC 0 0 0 IN 0 0 0 0	41 41 61	TD 0 0 0 0 0 0 0 0 0 0
• FUMBLES A. Okwuegbunam TEAM OPPONENTS • PUNTING S. Martin TEAM OPPONENTS • PUNT RETURNS D. Spencer TEAM	FUM 1 1 1 1 NO. 2 2 3 RET	LST 1 1 1 1 1 YDS AVG 78 39.0 78 39.0 162 54.0 FC 0 0	FF 0 0 0 0 NET 38.0 38.0 39.3 YDS 24 24	0 0 1 1 AVG 12.0 12.0	REC 0 0 0 IN 0 0 0 0 LON 13 13	41 41 61	TD 0 0 0 0 8 0 0 0 TD 0
• FUMBLES A. Okwuegbunam TEAM OPPONENTS • PUNTING S. Martin TEAM OPPONENTS • PUNT RETURNS D. Spencer TEAM OPPONENTS	FUM 1 1 1 NO. 2 2 3 RET 2 1	LST 1 1 1 1 1 YDS AVG 78 39.0 162 54.0 FC 0 0	NET 38.0 39.3 YDS 24 24 2	0 0 1 AVG 12.0	REC 0 0 0 1N 0 0 0 0 LON 13 13	41 41 61	TD 0 0 0 0 8 0 0 0 TD 0
FUNBLES A. Okwuegbunam TEAM OPPONENTS PUNTING S. Martin TEAM OPPONENTS PUNT RETURNS D. Spencer TEAM OPPONENTS KICKOFF RETURNS **KICKOFF RETURNS	FUM 1 1 1 1 NO. 2 2 3 RET 2 1	LST 1 1 1 1 1 1 1 1 1 1 1 1 1 1 1 1 1 1 1	FF 0 0 0 NET 38.0 38.0 39.3 YDS 24 24 24	0 0 1 1 AVG 12.0 12.0	REC 0 0 0 1N 0 0 0 LON 13 13 2 LONG	41 41 61	TD 0 0 0 0 8 0 0 0 0 TD 0
• FUMBLES A. Okwuegbunam TEAM OPPONENTS • PUNTING S. Martin TEAM OPPONENTS • PUNT RETURNS D. Spencer TEAM OPPONENTS • KICKOFF RETURNS OPPONENTS	FUM 1 1 1 1 NO. 2 2 3 RET 2 1 NO. 2	LST 1 1 1 1 1 1 1 1 1 1 1 1 1 1 1 1 1 1 1	FF 0 0 0 0 NET 38.0 38.0 39.3 YDS 24 24 2 2	0 0 1 AVG 12.0 12.0 2.0	REC 0 0 0 0 1N 0 0 0 0 0 Lon 13 13 2 Long 38	41 41 61	TD 0 0 0 0 8 0 0 0 0 0 0 0 0 0
* FUMBLES A. Okwuegbunam TEAM OPPONENTS * PUNTING S. Martin TEAM OPPONENTS * PUNT RETURNS D. Spencer TEAM OPPONENTS * KICKOFF RETURNS OPPONENTS * FIELD GOALS	FUM 1 1 1 NO. 2 2 3 RET 2 2 1 NO. 2	LST 1 1 1 1 1 1 YDS AVG 78 39.0 162 54.0 FC 0 0 0 YDS 66 20-29	FF 0 0 0 0 NET 38.0 39.3 YDS 24 24 2 2 33.0 30.3 30.3	0 0 1 AVG 12.0 12.0 2.0	REC 0 0 0 IN 0 0 0 LON 13 13 2 LONG 38	41 41 61	TD 0 0 0 0 0 0 TD 0 0 0 0
• FUMBLES A. Okwuegbunam TEAM OPPONENTS • PUNTING S. Martin TEAM OPPONENTS • PUNT RETURNS D. Spencer TEAM OPPONENTS • KICKOFF RETURNS OPPONENTS	FUM 1 1 1 1 NO. 2 2 3 RET 2 1 NO. 2	LST 1 1 1 1 1 1 1 1 1 1 1 1 1 1 1 1 1 1 1	FF 0 0 0 0 NET 38.0 38.0 39.3 YDS 24 24 2 2	0 0 1 AVG 12.0 12.0 2.0	REC 0 0 0 0 1N 0 0 0 0 	41 41 61	TD 0 0 0 0 8 0 0 0 0 0 0 0 0 0

2-Pt Conv: TM 0-0, **0PP** 0-0

B. McManus: (23G, 36G) **OPP:** ()

SACKS: V. Miller 2.0, TM 2.0, OPP 2.0 FUM/LOST: A. Okwuegbunam 1/1, TM 1/1, OPP 1/1

* PASSING	ATT	CMP	YDS	CMP%	YDS/ATT	TD	TD%	INT	INT%	LONG	SACK	LOST	RATING
T. Bridgewater	36	28	264	77.8	7.3	2	5.6	0	0.0	25	2.0	9	115.7
TEAM	36	28	264	77.8	7.3	2	5.6	0	0.0	25	2	9	115.7
OPPONENTS	37	22	267	59.5	7.2	1	2.7	0	0.0	42	2	13	90.7

ALPHABETICAL ROSTER

NO.	NAME	POS	HT	WT	DOB	EXP	COLLEGE	HOMETOWN	HOW ACQ
39	Agnew, Jamal	WR	5-10	190	4/3/1995	5	San Diego	San Diego, Calif.	UFA (DET)-'21
53	Allen, Dakota	LB	6-1	220	11/2/1995	3	Texas Tech	Humble, Texas	PS (LAR)-'19
41	Allen, Josh	DE/OLB	6-5	255	7/13/1997	3	Kentucky	Montclair, N.J.	D1-'19
78	Bartch, Ben	OL OB	6-6	315	7/22/1998	2 5	St. John's (Minn.)	Dayton, Ore.	D4-'20
3 90	Beathard, C.J. Brown, Malcom	QB DT	6-2 6-2	215 330	11/16/1993 2/2/1994	5 7	Iowa Texas	Franklin, Tenn. Brenham, Texas	UFA (S.F.)-'21 T (N.O.) -'21
93	Bryan, Taven	DL	6-2 6-5	295	3/11/1996	4	Florida	Casper, Wyo.	D1-'18
32	Campbell, Tyson	CB	6-1	195	3/17/2000	R	Georgia	Miramar, Fla.	D2-'21
60	Cann, A.J.	0L	6-3	320	3/10/1991	7	South Carolina	Bamberg, S.C.	D3-'15
45	Chaisson, K'Lavon	DE/OLB	6-3	245	7/25/1999	2	LSU	Houston, Texas	D1-'20
17	Chark Jr., DJ	WR	6-4	210	9/23/1996	4	LSU	Alexandria. La.	D2-'18
38	Cisco, Andre	S	6-0	210	3/23/2000	R	Svracuse	Queens, N.Y.	D3-'21
27	Claybrooks, Chris	СВ	5-9	180	7/17/1997	2	Memphis	Nashville, Tenn.	D7-'20
9	Cooke, Logan	Р	6-5	230	7/28/1995	4	Mississippi State	Darbun, Miss.	D7b-'18
89	Farrell, Luke	TE	6-5	250	10/14/1997	R	Ohio State	Perry, Ohio	D5-'21
5	Ford, Rudy	S	6-0	210	11/1/1994	5	Auburn	New Hope, Ala.	UFA (PHI)-'21
96	Gotsis, Adam	DL	6-4	290	9/23/1992	6	Georgia Tech	Melbourne, Australia	FA-'21
26	Griffin, Shaquill	CB	6-0	200	7/20/1995	5	Central Florida	St. Petersburg, Fla.	UFA (SEA)-'21
52	Hamilton, DaVon	DT	6-4	335	2/1/1997	2	Ohio State	Pickerington, Ohio	D3-'20
23	Henderson, CJ	CB	6-1	205	9/30/1998	2	Florida	Miami, Fla.	D1a-'20
37	Herndon, Tre	CB	5-11	190	3/5/1996	4	Vanderbilt	Chattanooga, Tenn.	FA-'18
86	Hollister, Jacob	TE	6-4	245	11/18/1993	4	Wyoming	Beaverton, Ore.	FA-'21
24	Hyde, Carlos	RB	6-0	230	9/20/1990	8	Ohio State	Cincinnati, Ohio	UFA (SEA)-'21
44	Jack, Myles	LB	6-1	255	9/3/1995	6	UCLA Minari	Scottsdale, Ariz.	D2-'16
2	Jenkins, Rayshawn	S	6-1	200	1/25/1994	5	Miami Oklahoma State	St. Petersburg, Fla.	UFA (LAC)-'21
12 11	Johnson, Tyron	WR WR	6-1 6-2	193 199	1/8/1996 3/12/1990	2 10	Oklahoma State California	New Orleans, La.	W (LAC)-'21
11 4	Jones Jr., Marvin Lambo, Josh	WR K	6-2 6-0	210	3/12/1990 11/19/1990	10 7	Texas A&M	Long Beach, Calif. Lansing, Mich.	UFA (DET)-'21 FA-'17
4 16	Lambo, Josh Lawrence, Trevor	QB	6-6	220	10/6/1999	, R	Clemson	Cartersville. Ga.	D1-'21
65	Linder, Brandon	OL.	6-6	315	1/25/1992	8	Miami (Fla.)	Southwest Ranches, Fla.	D3-'14
72	Little, Walker	OL	6-7	325	4/1/1999	R	Stanford	Houston, Texas	D2-'21
84	Manhertz, Chris	TE	6-6	260	4/10/1992	6	Canisius	Bronx, N.Y.	UFA (CAR)-'21
46	Matiscik, Ross	LS	6-0	240	9/13/1996	2	Baylor	McKinney, Texas	FA-'20
55	McCray, Lerentee	DE/OLB	6-3	250	8/26/1990	7	Florida	Ocala, Fla.	UFA (BUF)-'17
68	Norwell, Andrew	ÓL	6-6	340	10/25/1991	8	Ohio State	Cincinnati, Ohio	UFA (CAR)-'18
80	O'Shaughnessy, James	TE	6-4	245	1/14/1992	6	Illinois State	Naperville, Ill.	W (N.E.)-'17
33	Ogunbowale, Dare	RB	5-10	215	5/4/1994	4	Wisconsin	Milwaukee, Wisc.	FA-'20
50	Quarterman, Shaquille	LB	6-0	240	10/28/1997	2	Miami (Fla.)	Orange Park, Fla.	D4b-'20
76	Richardson Jr., Will	OL	6-6	320	1/4/1996	4	North Carolina State	Burlington, N.C.	D4-'18
95	Robertson-Harris, Roy	DL	6-5	290	7/23/1993	6	Texas-El Paso	Oakland, Calif.	UFA (CHI)-'21
74	Robinson, Cam	OL	6-6	335	10/9/1995	5	Alabama	West Monroe, La.	D2-'17
25	Robinson, James	RB	5-9	220	8/9/1998	2	Illinois State	Rockford, Ill.	FA-'20
49	Russell, Chapelle	LB	6-2	236	1/20/1997	2	Temple	Lakewood Township, N.J.	W (T.B.)-'20
69	Shatley, Tyler	0L	6-3	305	5/5/1991	8	Clemson	Icard, N.C.	FA-'14
10	Shenault Jr., Laviska	WR	6-1	220	10/5/1998	2	Colorado	DeSoto, Texas	D2-'20
92	Smith, Jordan	DE/OLB	6-7	250	4/10/1998	R 5	Alabama-Birmingham	Lithonia, Ga.	D4-'21
91 75	Smoot, Dawuane Taylor, Jawaan	DL OL	6-3 6-5	275 330	3/2/1995 11/25/1997	3	Illinois Florida	Groveport, Ohio Cocoa, Fla.	D3-'17 D2-'19
20	Thomas. Daniel	S	5-10	215	7/1/1998	2	Auburn	Montgomery, Ala.	D5a-'20
97	Tufele, Jay	DT	6-3	310	7/25/1999	R	Southern California	Salt Lake City, Utah	D4-'21
6	Ward, Jihad	DL	6-5	290	5/11/1994	6	Illinois	Philadelphia, Pa.	UFA (BAL)-'21
54	Wilson, Damien	LB	6-0	260	5/28/1993	7	Minnesota	Gloster, Miss.	UFA (K.C.)-'21
42	Wingard, Andrew	S	6-0	200	12/5/1996	3	Wyoming	Arvada, Colo.	FA-'19
				200	12/3/1770		• • • • • • • • • • • • • • • • • • •	Ai vada, ooto.	17.17
	Squad (16)	СВ	F. 10	102	10/10/1007	D	Arizona	Murriota Calif	W (ARI)-'21
35 58	Burns, Lorenzo		5-10	183 320	10/10/1997	R	Arizona Miami (Ohio)	Murrieta, Calif.	
58 oo	Costin, Doug	DT W/P	6-2 6-2	320 204	10/5/1997 4/17/1997	2	Miami (Ohio) Idaho	West Chester, Pa.	FA-'20 FA-'21
88 13	Cotton Jr., Jeff Dorsett II, Phillip	WR WR	6-2 5-10	204 185	1/5/1993	1 7	idano Miami (Fla.)	Tucson, Ariz. Fort Lauderdale, Fla.	UFA (SEA)-'21
81	Hammond, Josh	WR	5-10 6-0	195	7/24/1998	1	Florida	Hallandale, Fla.	FA-20
21	Johnson, Duke	RB	5-9	210	9/23/1993	6	Miami (Fla.)	Miami, Fla.	FA-20 FA-'21
14	Lauletta, Kyle	QB	6-3	222	3/17/1995	2	Richmond	Exton, Pa.	FA - '21
62	McDermott, KC	0L	6-5	330	4/18/1996	3	Miami (Fla.)	Wellington, Fla.	FA-'18
22	Ozigbo, Devine	RB	6-2	230	2/10/1996	3	Nebraska	Sachse, Texas	W (N.O.)-'19
94	Patrick, Aaron	DE/OLB	6-4	260	12/20/1992	1	Eastern Kentucky	Dayton, Ohio	FA-'21
29	Rusnak, Brandon	DB	5-11	200	7/11/1995	3	Michigan	Wilmington, Del.	FA-'19
19	Smith, Devin	WR	6-1	199	3/3/1992	6	Ohio State	Akron, Ohio	FA-'21
87	Sokol, Matt	TE	6-5	249	11/9/1995	1	Michigan State	Rochester, Mich.	FA-'21
73	Traore, Badara	OL	6-7	327	3/12/1997	2	LSU	Boston, Mass.	W (CHI)-'21
18	Treadwell, Laquon	WR	6-2	215	6/14/1995	5	Mississippi	Chicago, Illinois	FA-'21
77	Wallace-Simms, Tre'Vour	OL	6-5	360	9/25/1997	2	Missouri	St. Louis, Ill.	FA-'20
	Reserve (3)	,			0/15/				
7	Austin, Tavon	WR	5-8	180	3/15/1990	8	West Virginia	Baltimore, Md.	FA-'21
1	Etienne Jr., Travis	RB	5-10	215	1/26/1999	R	Clemson	Jennings, La.	D1-'21
14	Godwin, Terry	WR	5-11	180	10/23/1996	2	Georgia	Hogansville, Ga.	FA-'19
Non-Foo 48	tball Injury (NF) (1) Moses, Dylan	LB	6-3	230	5/25/1998	R	Alabama	Alexandria, La.	FA-'21



16

NUMERICAL ROSTER

NO.	NAME	POS	HT	WT	DOB	AGE		COLLEGE	HOMETOWN	HOW ACQ
2	Jenkins, Rayshawn	S	6-1	200	1/25/94	27	5	Miami	St. Petersburg, Fla.	UFA (LAC)-'21
3	Beathard, C.J.	QB	6-2	215	11/16/93	27	5	Iowa	Franklin, Tenn.	UFA (S.F.)-'21
4	Lambo, Josh	K	6-0	210	11/19/90	30	7	Texas A&M	Lansing, Mich.	FA-'17
5	Ford, Rudy	S	6-0	210	11/1/94	26	5	Auburn	New Hope, Ala.	UFA (PHI)-'21
6	Ward, Jihad	DL	6-5	290	5/11/94	27	6	Illinois	Philadelphia, Pa.	UFA (BAL)-'21
9	Cooke, Logan	Р	6-5	230	7/28/95	26	4	Mississippi State	Darbun, Miss.	D7b-'18
10	Shenault Jr., Laviska	WR	6-1	220	10/5/98	22	2	Colorado	DeSoto, Texas	D2-'20
11	Jones Jr., Marvin	WR	6-2	199	3/12/90	31	10	California	Long Beach, Calif.	UFA (DET)-'21
12	Johnson, Tyron	WR	6-1	193	1/8/96	25	2	Oklahoma State	New Orleans, La.	W (LAC)-'21
16	Lawrence, Trevor	QB	6-6	220	10/6/99	21	R	Clemson	Cartersville, Ga.	D1-'21
17	Chark Jr., DJ	WR	6-4	210	9/23/96	24	4	LSU	Alexandria, La.	D2-'18
20	Thomas, Daniel	S	5-10	215	7/1/98	23	2	Auburn	Montgomery, Ala.	D5a-'20
23	Henderson, CJ	СВ	6-1	205	9/30/98	22	2	Florida	Miami, Fla.	D1a-'20
24	Hyde, Carlos	RB	6-0	230	9/20/90	30	8	Ohio State	Cincinnati, Ohio	UFA (SEA)-'21
25	Robinson, James	RB	5-9	220	8/9/98	23	2	Illinois State	Rockford, Ill.	FA-'20
26	Griffin, Shaquill	CB	6-0	200	7/20/95	26	5	Central Florida	St. Petersburg, Fla.	UFA (SEA)-'21
27	Claybrooks, Chris	CB	5-9	180	7/17/97	24	2	Memphis	Nashville, Tenn.	D7-'20
32	Campbell, Tyson	CB	6-1	195	3/17/00	21	R	Georgia	Miramar, Fla.	D2-'21
33	Ogunbowale, Dare	RB	5-10	215	5/4/94	27	4	Wisconsin	Milwaukee, Wisc.	FA-'20
37	Herndon, Tre	CB	5-10	190	3/5/96	25	4	Vanderbilt		FA-'18
	•	S							Chattanooga, Tenn.	
38	Cisco, Andre		6-0	210	3/23/00	21	R	Syracuse	Queens, N.Y.	D3-'21
39	Agnew, Jamal	WR	5-10	190	4/3/95	26	5	San Diego	San Diego, Calif.	UFA (DET)-'21
41	Allen, Josh	DE/OLB	6-5	255	7/13/97	24	3	Kentucky	Montclair, N.J.	D1-'19
42	Wingard, Andrew	S	6-0	200	12/5/96	24	3	Wyoming	Arvada, Colo.	FA-'19
44	Jack, Myles	LB	6-1	255	9/3/95	26	6	UCLA	Scottsdale, Ariz.	D2-'16
45	Chaisson, K'Lavon	DE/OLB	6-3	245	7/25/99	22	2	LSU	Houston, Texas	D1-'20
46	Matiscik, Ross	LS	6-0	240	9/13/96	25	2	Baylor	McKinney, Texas	FA-'20
49	Russell, Chapelle	LB	6-2	236	1/20/97	24	2	Temple	Lakewood Township, N.J.	W (T.B.)-'20
50	Quarterman, Shaquille	LB	6-0	240	10/28/97	23	2	Miami (Fla.)	Orange Park, Fla.	D4b-'20
52	Hamilton, DaVon	DT	6-4	335	2/1/97	24	2	Ohio State	Pickerington, Ohio	D3-'20
53	Allen. Dakota	LB	6-1	220	11/2/95	25	3	Texas Tech	Humble, Texas	PS (LAR)-'19
54	Wilson, Damien	LB	6-0	260	5/28/93	28	7	Minnesota	Gloster, Miss.	UFA (K.C.)-'21
55	McCray, Lerentee	DE/OLB	6-3	250	8/26/90	31	7	Florida	Ocala, Fla.	UFA (BUF)-'17
60	Cann, A.J.	OL OL	6-3	320	3/10/91	30	7	South Carolina	Bamberg, S.C.	D3-'15
65	Linder, Brandon	0L	6-6	315	1/25/92	29	8	Miami (Fla.)	Southwest Ranches, Fla.	D3-'14
68	Norwell, Andrew	0L	6-6	340	10/25/91	29	8	Ohio State	Cincinnati, Ohio	UFA (CAR)-'18
69	· ·	OL	6-3	305	5/5/91	30	8	Clemson	Icard. N.C.	FA-'14
	Shatley, Tyler									
72	Little, Walker	0L	6-7	325	4/1/99	22	R	Stanford	Houston, Texas	D2-'21
74	Robinson, Cam	0L	6-6	335	10/9/95	25	5	Alabama	West Monroe, La.	D2-'17
75	Taylor, Jawaan	OL	6-5	330	11/25/97	23	3	Florida	Cocoa, Fla.	D2-'19
76	Richardson Jr., Will	OL	6-6	320	1/4/96	25	4	North Carolina State	Burlington, N.C.	D4-'18
78	Bartch, Ben	OL	6-6	315	7/22/98	23	2	St. John's (Minn.)	Dayton, Ore.	D4-'20
80	O'Shaughnessy, James	TE	6-4	245	1/14/92	29	6	Illinois State	Naperville, Ill.	W (N.E.)-'17
84	Manhertz, Chris	TE	6-6	260	4/10/92	29	6	Canisius	Bronx, N.Y.	UFA (CAR)-'21
86	Hollister, Jacob	TE	6-4	245	11/18/93	27	4	Wyoming	Beaverton, Ore.	FA-'21
89	Farrell, Luke	TE	6-5	250	10/14/97	23	R	Ohio State	Perry, Ohio	D5-'21
90	Brown, Malcom	DT	6-2	330	2/2/94	27	7	Texas	Brenham, Texas	T (N.O.) -'21
91	Smoot, Dawuane	DL	6-3	275	3/2/95	26	5	Illinois	Groveport, Ohio	D3-'17
92	Smith, Jordan	DE/OLB	6-7	250	4/10/98	23	R	Alabama-Birmingham	Lithonia. Ga.	D4-'21
93	Bryan, Taven	DL	6-5	295	3/11/96	25	4	Florida	Casper, Wyo.	D1-'18
95	Robertson-Harris, Roy	DL	6-5	290	7/23/93	28	6	Texas-El Paso	Oakland, Calif.	UFA (CHI)-'21
96	Gotsis, Adam	DL	6-4	290	9/23/92	28	6	Georgia Tech	Melbourne, Australia	FA-'21
97	Tufele, Jay	DT	6-3	310	7/25/99	22	R	Southern California	Salt Lake City, Utah	D4-'21
7/	Tulete, Jay	וט	0-3	310	1/23/77	22	К	Southern Cathornia	Salt Lake City, Otali	D4-21
Dractics	Squad (16)									
		WD	E.10	105	1 /E /02	20	7	Miami (Fla.)	Fort Lauderdale, Fla.	UFA (SEA)-'21
13	Dorsett II, Phillip	WR	5-10	185	1/5/93	28	7			
14	Lauletta, Kyle	QB	6-3	222	3/17/95	26	2	Richmond	Exton, Pa.	FA - '21
18	Treadwell, Laquon	WR	6-2	215	6/14/95	26	5	Mississippi	Chicago, Illinois	FA-'21
19	Smith, Devin	WR	6-1	199	3/3/92	29	6	Ohio State	Akron, Ohio	FA-'21
21	Johnson, Duke	RB	5-9	210	9/23/93	27	6	Miami (Fla.)	Miami, Fla.	FA-'21
22	Ozigbo, Devine	RB	6-2	230	2/10/96	25	3	Nebraska	Sachse, Texas	W (N.O.)-'19
29	Rusnak, Brandon	DB	5-11	200	7/11/95	26	3	Michigan	Wilmington, Del.	FA-'19
35	Burns, Lorenzo	CB	5-10	183	10/10/97	23	R	Arizona	Murrieta, Calif.	W (ARI)-'21
58	Costin, Doug	DT	6-2	320	10/5/97	23	2	Miami (Ohio)	West Chester, Pa.	FA-'20
62	McDermott, KC	OL	6-5	330	4/18/96	25	3	Miami (Fla.)	Wellington, Fla.	FA-'18
73	Traore, Badara	OL	6-7	327	3/12/97	24	2	LSU	Boston, Mass.	W (CHI)-'21
77	Wallace-Simms, Tre'Vour	0L	6-5	360	9/25/97	23	2	Missouri	St. Louis, Ill.	FA-'20
81	Hammond, Josh	WR	6-0	195	7/24/98	23	1	Florida	Hallandale, Fla.	FA-20
87	Sokol, Matt	TE	6-5	249	11/9/95	25	1	Michigan State	Rochester, Mich.	FA-'21
88 94	Cotton Jr., Jeff Patrick, Aaron	WR DE/OLB	6-2 6-4	204 260	4/17/97 12/20/92	24 28	1 1	ldaho Eastern Kentucky	Tucson, Ariz. Dayton, Ohio	FA-'21 FA-'21
74	r attick, Adi Uli	DE/OLB	0-4	200	12/20/72	۷0	1	Lastern Nentucky	Dayton, Onio	FA-ZI
Injured I	Reserve (3)									
1	Etienne Jr., Travis	RB	5-10	215	1/26/99	22	R	Clemson	Jennings, La.	D1-'21
7	Austin, Tavon	WR	5-8	180	3/15/90	31	8	West Virginia	Baltimore, Md.	FA-'21
14						24				
14	Godwin, Terry	WR	5-11	180	10/23/96	24	2	Georgia	Hogansville, Ga.	FA-'19
Non-Foo	tball Injury (NF) (1)									
48	Moses, Dylan	LB	6-3	230	5/25/98	23	R	Alabama	Alexandria, La.	FA-'21
40	Moscs, Dytail	LD	0-0	200	3/23/10	23	11	Alabama	Alexandria, La.	10.41



DEPTH CHART

		(1 (2	t 12 2001)		
			tember 12, 2021) FFENSE		
WD	45 5 6	Ur	FENSE		
WR	17 DJ Chark Jr.	70 \\	••••		
LT	74 Cam Robinson	72 Walker L			
LG	68 Andrew Norwell	78 Ben Barto			
C	65 Brandon Linder	69 Tyler Sha	•		
RG	60 A.J. Cann	78 Ben Barto			
RT	75 Jawaan Taylor	76 Will Rich		0/ 1 111111	
TE	84 Chris Manhertz	80 James 0	Shaughnessy	86 Jacob Hollister	-or-
				89 Luke Farrell	
QB	16 Trevor Lawrence	3 C.J. Beat			
RB	25 James Robinson	24 Carlos Hy	'	33 Dare Ogunbowale	
WR	10 Laviska Shenault Jr.	39 Jamal Ag			
WR	11 Marvin Jones Jr.	12 Tyron Jol	hnson		
		DE	FENSE		
DT	90 Malcom Brown	91 Dawuane	Smoot	97_Jay Tufele	
NT	52 DaVon Hamilton			_	
DE	95 Roy Robertson-Harris	96 Adam Go	tsis	93 Taven Bryan	
OLB	41 Josh Allen	6 Jihad Wa	ırd	·	
MIKE	54 Damien Wilson	50 Shaquille	· Quarterman		
WILL	44 Myles Jack	53 Dakota A	llen	49 Chapelle Russell	
OLB	45 K'Lavon Chaisson	55 Lerentee	McCray	92 Jordan Smith	
СВ	26 Shaquill Griffin	37 Tre Hern	don	27 Chris Claybrooks	
СВ	23 CJ Henderson	32 Tyson Ca	mpbell		
FS	2 Rayshawn Jenkins	20 Daniel Th	nomas		
SS	42 Andrew Wingard	38 Andre Cis	<u>sco</u>	5 Rudy Ford	
		SPF	CIALISTS		
K	4 Josh Lambo	9 Logan Coo			
Н	9 Logan Cooke	7 Logan coo	inc		
LS	46 Ross Matiscik				
P	9 Logan Cooke				
PR	39 Jamal Agnew				
KR	39 Jamal Agnew	27 Chris Clay	brooks		
C L D	ah a na		CIATION GUIDE		MATTA - ' '
	nthard nn				
	Chaisson			oh-	
	k Jr	CH-ark	Dare Ogunbowale	DAR-ay OH-gun-l	buh-WALL-ay
	rrell	FAIR-ull	Laviska Shenault Jr	luh-VISK-ເ	ıh shuh-naul
	otsis				
	Hamilton		,		
	ndon				



Tyron Johnson TY-rin

Andrew Wingard WING-urd

POSITIONAL ROSTER

NO.	NAME	POS.	HT.	WT.	AGE	EXP. COLLEGE	HOMETOWN	HOW ACQ.
					QUARTERI	BACKS (2)		
3	Beathard, C.J.	QB	6-2	215	27	5 Iowa	Franklin, Tenn.	UFA (S.F.)-'21
16	Lawrence, Trevor	QB	6-6	220	21	R Clemson	Cartersville, Ga.	D1-'21
		202	6-0	230	RUNNING			(27.)
24 25	Hyde, Carlos Robinson, James	RB RB	6-U 5-9	230 220	30 23	8 Ohio State 2 Illinois State	Cincinnati, Ohio Rockford, Ill.	UFA (SEA)-'21 FA-'20
33	Ogunbowale, Dare	RB	5-10	215	27	4 Wisconsin	Milwaukee, Wisc.	FA-'20
					WIDE REC	EIVERS (5)		
10	Shenault Jr., Laviska	WR	6-1	220	22	2 Colorado	DeSoto, Texas	D2-'20
11	Jones Jr., Marvin	WR WR	6-2 6-1	199 193	31 25	10 California 2 Oklahoma State	Long Beach, Calif.	UFA (DET)-'21
12 17	Johnson, Tyron Chark Jr., DJ	WR	6-4	210	24	2 Oklahoma State 4 LSU	New Orleans, La. Alexandria, La.	W (LAC)-'21 D2-'18
39	Agnew, Jamal	WR	5-10	190	26	5 San Diego	San Diego, Calif.	UFA (DET)-'21
					TIGHT E	NDS (4)		
80	O'Shaughnessy, James	TE	6-4	245	29	6 Illinois State	Naperville, Ill.	W (N.E.)-'17
84 86	Manhertz, Chris Hollister, Jacob	TE TE	6-6 6-4	260 245	29 27	6 Canisius 4 Wyoming	Bronx, N.Y. Beaverton, Ore.	UFA (CAR)-'21 FA-'21
89	Farrell, Luke	TE	6-5	250	23	R Ohio State	Perry, Ohio	D5-'21
					OFFENSIV		3.	
60	Cann, A.J.	0L	6-3	320	30	7 South Carolina	Bamberg, S.C.	D3-'15
65	Linder, Brandon	0L	6-6	315	29	8 Miami (Fla.)	Southwest Ranches, Fla.	D3-'14
68 69	Norwell, Andrew Shatley, Tyler	OL OL	6-6 6-3	340 305	29 30	8 Ohio State 8 Clemson	Cincinnati, Ohio Icard, N.C.	UFA (CAR)-'18 FA-'14
72	Little, Walker	OL OL	6-7	325	22	R Stanford	Houston, Texas	D2-'21
74	Robinson, Cam	OL .	6-6	335	25	5 Alabama	West Monroe, La.	D2-'17
75 76	Taylor, Jawaan Richardson Jr., Will	OL OL	6-5 6-6	330 320	23 25	3 Florida 4 North Carolina State	Cocoa, Fla. Burlington, N.C.	D2-'19 D4-'18
78	Bartch, Ben	OL OL	6-6	315	23	2 St. John's (Minn.)	Dayton, Ore.	D4-18
					LINEBAC	KERS (5)		
44	Jack, Myles	LB	6-1	255	26	6 UCLA	Scottsdale, Ariz.	D2-'16
49	Russell, Chapelle	LB LB	6-2 6-0	236 240	24 23	2 Temple 2 Miami (Fla.)	Lakewood Township, N.J.	W (T.B.)-'20
50 53	Quarterman, Shaquille Allen, Dakota	LB LB	6-0 6-1	220	23 25	2 Miami (Fla.) 3 Texas Tech	Orange Park, Fla. Humble, Texas	D4b-'20 PS (LAR)-'19
54	Wilson, Damien	LB	6-0	260	28	7 Minnesota	Gloster, Miss.	UFA (K.C.)-'21
				D	EFENSIVE	BACKS (10)		
2	Jenkins, Rayshawn	S	6-1	200	27	5 Miami	St. Petersburg, Fla.	UFA (LAC)-'21
5	Ford, Rudy	S S	6-0 5-10	210 215	26 23	5 Auburn 2 Auburn	New Hope, Ala.	UFA (PHI)-'21
20 23	Thomas, Daniel Henderson, CJ	CB	6-1	205	22	2 Auburn 2 Florida	Montgomery, Ala. Miami, Fla.	D5a-'20 D1a-'20
26	Griffin, Shaquill	СВ	6-0	200	26	5 Central Florida	St. Petersburg, Fla.	UFA (SEA)-'21
27	Claybrooks, Chris	CB CB	5-9 6-1	180 195	24 21	2 Memphis R Georgia	Nashville, Tenn.	D7-'20 D2-'21
32 37	Campbell, Tyson Herndon, Tre	CB	5-11	190	25	R Georgia 4 Vanderbilt	Miramar, Fla. Chattanooga, Tenn.	D2-21 FA-'18
38	Cisco, Andre	S	6-0	210	21	R Syracuse	Queens, N.Y.	D3-'21
42	Wingard, Andrew	S	6-0	200	24	3 Wyoming	Arvada, Colo.	FA-'19
					DEFENSIVE			
6 41	Ward, Jihad Allen, Josh	DL DE/OLB	6-5 6-5	290 255	27 24	6 Illinois 3 Kentucky	Philadelphia, Pa. Montclair, N.J.	UFA (BAL)-'21 D1-'19
45	Chaisson, K'Lavon	DE/OLB	6-3	245	22	2 LSU	Houston, Texas	D1-'20
52	Hamilton, DaVon	DT	6-4	335	24	2 Ohio State	Pickerington, Ohio	D3-'20
55 90	McCray, Lerentee Brown, Malcom	DE/OLB DT	6-3 6-2	250 330	31 27	7 Florida 7 Texas	Ocala, Fla. Brenham, Texas	UFA (BUF)-'17 T (N.O.) -'21
91	Smoot, Dawuane	DL	6-3	275	26	5 Illinois	Groveport, Ohio	D3-'17
92	Smith, Jordan	DE/OLB	6-7	250	23	R Alabama-Birmingham	Lithonia, Ga.	D4-'21
93 95	Bryan, Taven Robertson-Harris, Roy	DL DL	6-5 6-5	295 290	25 28	4 Florida 6 Texas-El Paso	Casper, Wyo. Oakland. Calif.	D1-'18 UFA (CHI)-'21
95 96	Gotsis, Adam	DL	6-3 6-4	290	28	6 Georgia Tech	Melbourne, Australia	UFA (CHI)-21 FA-'21
97	Tufele, Jay	DT	6-3	310	22	R Southern California	Salt Lake City, Utah	D4-'21
					SPECIAL	ISTS (3)		
4	Lambo, Josh	K	6-0	210	30	7 Texas A&M	Lansing, Mich.	FA-'17
9	Cooke, Logan	P LS	6-5 6-0	230 240	26 25	4 Mississippi State 2 Baylor	Darbun, Miss.	D7b-'18
46	Matiscik, Ross	LO	0-0	240	23	2 Baylor	McKinney, Texas	FA-'20



HOW BUILT

YEAR	DRAFTEES (26)	FREE AGENTS (18)	COLLEGE FREE AGENTS (4)	TRADES/WAIVERS (4)	PRACTICE SQUAD (1)
2014	OL Brandon Linder (3)	OL Tyler Shatley (FA-'14)			
2015	OL A.J. Cann (3)				
2016	LB Myles Jack (2)				
2017	OL Cam Robinson (2) DL Dawuane Smoot (3)	K Josh Lambo (FA-'17) DE/OLB Lerentee McCray (UFA BUF - '17)		TE James O'Shaughnessy (W N.E'17)	
2018	DL Taven Bryan (1) WR DJ Chark Jr. (2) OL Will Richardson Jr. (4) P Logan Cooke (7)	OL Andrew Norwell (UFA CAR -18)	CB Tre Herndon (FA-'18)		
2019	DE/OLB Josh Allen (1) OL Jawaan Taylor (2)		S Andrew Wingard (FA-'19)		LB Dakota Allen (PS LAR -'19)
2020	DE/OLB K'Lavon Chaisson (1) CB CJ Henderson (1) WR Laviska Shenault Jr. (2) DT DaVon Hamilton (3) OL Ben Bartch (4) LB Shaquille Quarterman (4) S Daniel Thomas (5) CB Chris Claybrooks (7)	RB Dare Ogunbowale (FA-'20)	LS Ross Matiscik (FA-'20) RB James Robinson (FA-'20)	LB Chapelle Russell (W T.B'20)	
2021	QB Trevor Lawrence (1) CB Tyson Campbell (2) OL Walker Little (2) S Andre Cisco (3) DE/OLB Jordan Smith (4) DT Jay Turdel (4) TE Luke Farrell (5)	WR Jamal Agnew (UFA DET -21) QB C.J. Beathard (UFA S.F21) S Rudy Ford (UFA PHI -21) DL Adam Gotsis (FA-'21) CB Shaquitl Griffin (UFA SEA -'21) TE Jacob Hollister (FA-'21) RB Carlos Hyde (UFA SEA -'21) S Rayshawn Jenkins (UFA LAC -'21) WR Marvin Jones Jr. (UFA DET -'21) TE Chris Manhertz (UFA CAR -'21) DL Roy Robertson-Harris (UFA CHI -'21) DL Jihad Ward (UFA BAL -'21) LB Damien Wilson (UFA K.C'21)		DT Malcom Brown (T N.O21) WR Tyron Johnson (W LAC -21)	

PLAYER PARTICIPATION

							SON JAC														
DI AVEDO	@ HOU	DEN O/40	ARI	@ CIN	TEN	MIA	@ SEA	BUF	@ IND	SF	ATL	@ LAR		H0U	@ NYJ	-	IND	ΔD	000	DND	10.1
PLAYERS	9/12	9/19	9/26	9/30	10/10	10/17	10/31	11/7	11/14	11/21	11/28	12/5	12/12	12/19 -	12/26	1/2	1/9	GP 1	GS	DNP 0	IN
Jamal Agnew Dakota Allen	P	-	-	-	-	-	-	-	-	-	-	-	-	-	-	-	-	1	0	0	0
Josh Allen	OLB	-		-	-	-	_	-	-	-	_	-	-	_	-	-	-	1	1	0	0
Tavon Austin	IR	-	<u> </u>	_	_	_	-	-	-	_	_	-	_	_	-	-	_	0	0	0	0
Ben Bartch	P	-	-	-	-	-	-	-	-	-	-	-	-	-	-	-	-	1	0	0	0
C.J. Beathard	X	-	-	-	-	-	-	-	-	-	-	-	-	-	-	-	-	0	0	1	0
Malcom Brown	DT	-	-	-	-	-	-	-	-	-	-	-	-	-	-	-	-	1	1	0	0
Taven Bryan	P	-	-	-	-	-	-	-	-	-	-	-	-	-	-	-	-	1	0	0	0
Tyson Campbell	Р	-	-	-	-	-	-	-	-	-	-	-	-	-	-	-	-	1	0	0	0
Jalen Camp	PS	-	-	-	-	-	-	-	-	-	-	-	-	-	-	-	-	0	0	0	0
A.J. Cann	RG	-	-	-	-	-	-	-	-	-	-	-	-	-	-	-	-	1	1	0	0
K'Lavon Chaisson	OLB	-	-	-	-	-	-	-	-	-	-	-	-	-	-	-	-	1	1	0	0
DJ Chark Jr.	WR	-	-	-	-	-	-	-	-	-	-	-	-	-	-	-	-	1	1	0	0
Andre Cisco	P	-	-	-	-	-	-	-	-	-	-	-	-	-	-	-	-	1	0	0	0
Chris Claybrooks	P	-	-	-	-	-	-	-	-	-	-	-	-	-	-	-	-	1	0	0	0
Logan Cooke	P	-	-	-	-	-	-	-	-	-	-	-	-	-	-	-	-	1	0	0	0
Doug Costin	PS	-	-	-	-	-	-	-	-	-	-	-	-	-	-	-	-	0	0	0	0
Jeff Cotton Jr.	PS	-	-	-	-	-	-	-	-	-	-	-	-	-	-	-	-	0	0	0	0
Phillip Dorsett II	PS	-	-	-	-	-	-	-	-	-	-	-	-	-	-	-	-	0	0	0	0
Travis Etienne Jr.	IR D	-	-	-	-	-	-	-	-	-	-	-	-	-	-	-	-	0	0	0	0
Luke Farrell	P	-	-	-	-	-	-	-	-	-	-	-	-	-	-	-	-	1	0	0	0
Rudy Ford	P IR	-	-	-	-	-	-	-	-	-	-	-	-	-	-	-	-	1	0	0	0
Terry Godwin Adam Gotsis	IR N	-	-	-	-	-	-	-	-	-	-	-	-	-	-	-	-	0	0	0	1
Shaquill Griffin	CB	-	-	-	-	-	-	-	-	-	-	-	-	-	-	-	-	1	1	0	0
DaVon Hamilton	NT	-	-	-	-	-	-	-	-		-	-	-	-	-	-	-	1	1	0	0
Josh Hammond	PS	-		_		-	_	-	-	_	_	-	-	_	-	-	-	0	0	0	0
CJ Henderson	CB	-		-	-	-	-	-	-	_	_	-	-	-	-	-	-	1	1	0	0
Tre Herndon	N	-	-	-	-	-	-	-	-	-	-	-	-	_	-	-	-	0	0	0	1
Jacob Hollister	N	-	-	-	-	-	-	-	-	-	_	-	-	-	-	-	-	0	0	0	1
Carlos Hyde	P	-	-	-	-	-	-	-	-	-	-	-	-	-	-	-	-	1	0	0	0
Myles Jack	WILL	-	-	-	-	-	-	-	-	-	-	-	-	-	-	-	-	1	1	0	0
Rayshawn Jenkins	FS	-	-	-	-	-	-	-	-	-	-	-	-	-	-	-	-	1	1	0	0
Duke Johnson	PS	-	-	-	-	-	-	-	-	-	-	-	-	-	-	-	-	0	0	0	0
Tyron Johnson	Р	-	-	-	-	-	-	-	-	-	-	-	-	-	-	-	-	1	0	0	0
Marvin Jones Jr.	WR	-	-	-	-	-	-	-	-	-	-	-	-	-	-	-	-	1	1	0	0
Josh Lambo	P	-	-	-	-	-	-	-	-	-	-	-	-	-	-	-	-	1	0	0	0
Trevor Lawrence	QB	-	-	-	-	-	-	-	-	-	-	-	-	-	-	-	-	1	1	0	0
Brandon Linder	С	-	-	-	-	-	-	-	-	-	-	-	-	-	-	-	-	1	1	0	0
Walker Little	N	-	-	-	-	-	-	-	-	-	-	-	-	-	-	-	-	0	0	0	1
Chris Manhertz	TE	-	-	-	-	-	-	-	-	-	-	-	-	-	-	-	-	1	1	0	0
Ross Matiscik	P	-	-	-	-	-	-	-	-	-	-	-	-	-	-	-	-	1	0	0	0
Lerentee McCray	P	-	-	-	-	-	-	-	-	-	-	-	-	-	-	-	-	1	0	0	0
KC McDermott	PS	-	-	-	-	-	-	-	-	-	-	-	-	-	-	-	-	0	0	0	0
Dylan Moses	R/NFIN	-	-	-	-	-	-	-	-	-	-	-	-	-	-	-	-	0	0	0	0
Andrew Norwell	LG	-	-	-	-	-	-	-	-	-	-	-	-	-	-	-	-	1	1	0	0
James O'Shaughnessy Dare Ogunbowale	TE P	-	-	-	-	-	-	-	-	-	-	-	-	-	-	-	-	1	0	0	0
Devine Ozigbo	PS	Ė	+÷	L	-	-	<u> </u>	<u> </u>	-	_	_	- -	_	-		Ĺ	Ė	0	0	0	0
Aaron Patrick	PS	-	-	-	-	-	-	-	-		-	-	-	-		-	-	0	0	0	0
Shaquille Quarterman	P	-		-	-	-	-	-	-	-	-	-	-	-		-	-	1	0	0	0
Will Richardson Jr.	P	-	-	-	-	-	-	-	-	-	-	-	-	-	-	-	-	1	0	0	0
Roy Robertson-Harris	DE	-	-	-	-	-	-	-	-	-	-	-	-	-	-	-	-	1	1	0	0
Cam Robinson	LT	-	-	-	-	-	-	-	-	-	-	-	-	-	-	-	-	1	1	0	0
James Robinson	RB	-	-	-	-	-	-	-	-	-	-	-	-	-	-	-	-	1	1	0	0
Brandon Rusnak	Р	-	-	-	-	-	-	-	-	-	-	-	-	-	-	-	-	1	0	0	0
Chapelle Russell	Р	-	-	-	-	-	-	-	-	-	-	-	-	-	-	-	-	1	0	0	0
Tyler Shatley	Р	-	-	-	-	-	-	-	-	-	-	-	-	-	-	-	-	1	0	0	0
Laviska Shenault Jr.	Р	-	-	-	-	-	-	-	-	-	-	-	-	-	-	-	-	1	0	0	0
Devin Smith	Р	-	-	-	-	-	-	-	-	-	-	-	-	-	-	-	-	1	0	0	0
Jordan Smith	N	-	-	-	-	-	-	-	-	-	-	-	-	-	-	-	-	0	0	0	1
Dawuane Smoot	Р	-	-	-	-	-	-	-	-	-	-	-	-	-	-	-	-	1	0	0	0
	PS	-	-	-	-	-	-	-	-	-	-	-	-	-	-	-	-	0	0	0	0
Matt Sokol	RT	-	-	-	-	-	-	-	-	-	-	-	-	-	-	-	-	1	1	0	0
Jawaan Taylor	-	_							1			1	-		1	1					1
Jawaan Taylor Daniel Thomas	N	-	-	-	-	-	-	-	-	-	-	-		-	-	-	-	0	0	0	نك
Jawaan Taylor Daniel Thomas Jay Tufele	N N	-	-	-	-	-	-	-	-	-	-	-	-	-	-	-	-	0	0	0	1
Jawaan Taylor Daniel Thomas Jay Tufele Tre'Vour Wallace-Simms	N N PS	-	-	-	-	-	-	-	-	1	-	-	-	-	-	-	-	0	0	0	1
Jawaan Taylor Daniel Thomas Jay Tufele	N N	-	-	-	-	-	-	-	-	-	-	-	-	-	-	-	-	0	0	0	1

LEGEND:CAPS=Starter, P=Player was a substitution, X=Did Not Play (Non-injury), N=On Inactive List, NOT=Not on Roster, PS=Practice Squad, IR=Injured Reserve, R/NFIN=Reserve/NFIN, ^=With Other Team



ROSTER/GAME-BY-GAME STARTERS

						202		R SEASON				
							OFFEN	SE				
DATE	OPPONENT	WR	WR	LT	LG	C	RG	RT	TE	QB	RB	WR
9/12	at Houston	DJ Chark Jr.		Cam Robinson	Andrew Norwell	Brandon Linder	A.J. Cann	Jawaan Taylor	Chris Manhertz/ James O'Shaughnessy	Trevor Lawrence	James Robinson	Marvin Jones Jr.
9/19	Denver											
9/26	Arizona										-	
9/30	at Cincinnati											
10/10	Tennessee											
10/17	Miami											
10/31	at Seattle			-	-	-		-				
11/7	Buffalo			-	-	-		-				
11/14	at Indianapolis			-	-	-		-				
11/21	San Francisco											
11/28	Atlanta											
12/5	at L.A. Rams			-	-	-		-				
12/12	at Tennessee			-	-	-		-				
12/19	Houston			-	-	-		-				
12/26	at N.Y. Jets			-	-	-		-				
1/2	at New England											
1/9	Indianapolis											

					202	1 REGULAR SEA	SON								
	DEFENSE														
DATE	OPPONENT	DT	NT	DE	OLB	MIKE	WILL	0LB	СВ	СВ	FS	SS			
9/12	at Houston	Malcom Brown	DaVon Hamilton	Roy Robertson-Harris	Josh Allen	Damien Wilson	Myles Jack	K'Lavon Chaisson	Shaquill Griffin	CJ Henderson	Andrew Wingard	Rayshawn Jenkins			
9/19	Denver														
9/26	Arizona														
9/30	at Cincinnati														
10/10	Tennessee			-											
10/17	Miami			-											
10/31	at Seattle														
11/7	Buffalo														
11/14	at Indianapolis														
11/21	San Francisco														
11/28	Atlanta														
12/5	at L.A. Rams			-											
12/12	at Tennessee														
12/19	Houston														
12/26	at N.Y. Jets														
1/2	at New England														
1/9	Indianapolis														

Rookies underlined.

WEEK-BY-WEEK LEADERS

		SCORING		RUSHING YARDS	RECEPTIONS	RECEIVING YARDS	TACKLES	SOLO TACKLES	SACKS	INTERCEPTIONS	FORCED FUMBLES	RECOVERED FUMBLES	PASSING YARDS	CARRIES
DATE	OPPONENT	PLAYER 1	NO.	PLAYER NO.	PLAYER NO.	PLAYER NO.	PLAYER NO.	PLAYER NO.	PLAYER NO.			PLAYER NO.	PLAYER NO.	PLAYER NO.
09/12		D. Chark Jr. M. Jones Jr. C. Manhertz	6	C. Hyde 44	L. Shenault Jr. 7	D. Chark Jr. 86		M. Jack 6 R. Jenkins	J. Allen 1.0				T. Lawrence 332	C. Hyde 9
09/19	Broncos	-		-	-			-			-	-	-	-
09/26	Cardinals	-			-			-			-	-	-	-
09/30	at Bengals	-		-	-			-			-	-	-	-
10/10	Titans	-									-	-	-	
10/17	Dolphins	-		-	-			-			-	-	-	-
10/31	at Seahawks	-									-	-	-	
11/07	Bills	-		-	-			-			-	-	-	-
11/14	at Colts	-									-	-	-	
11/21	49ers	-		-	-			-			-	-	-	-
11/28	Falcons	-									-	-	-	
12/05	at Rams	-		-	-			-			-	-	-	-
12/12	at Titans	-									-	-	-	
12/19	Texans	-		-	-			-			-	-	-	-
12/26	at Jets	-			-			-			-		-	-
01/02	at Patriots	-			-			-			-		-	-
01/09	Colts	-		-	-		-	-		-	-	-	-	
	DING TIES)	D. CHARK JR. M. JONES JR. C. MANHERTZ	1		L. SHENAULT 1 JR.	D. CHARK JR. 1		M. JACK 1 R. JENKINS	J. ALLEN 1	-	_		T. LAWRENCE 1	C. HYDE 1

DEFENSIVE STATS

POS.	PLAYER	TKL.	AST.	TOTAL	TFL	SACKS/YDS.	PR	FR	FF	INT./YDS.	PD
LB	M. Jack	6	3	9	1	0.0/0.0	0	0	0	0/0	0
DT	M. Brown	4	3	7	0	0.0/0.0	0	0	0	0/0	0
LB	D. Wilson	1	6	7	0	0.0/0.0	0	0	0	0/0	0
S	R. Jenkins	6	0	6	1	0.0/0.0	1	0	0	0/0	1
S	A. Wingard	4	1	5	0	0.0/0.0	0	0	0	0/0	0
DE/OLB	J. Allen	3	2	5	1	1.0/2.0	2	0	0	0/0	0
DL	R. Robertson-Harris	2	3	5	0	0.0/0.0	1	0	0	0/0	0
СВ	S. Griffin	3	1	4	0	0.0/0.0	0	0	0	0/0	1
CB	C. Henderson	3	1	4	0	0.0/0.0	0	0	0	0/0	0
DL	J. Ward	2	2	4	0	0.0/0.0	1	0	0	0/0	0
DT	D. Hamilton	0	4	4	0	0.0/0.0	0	0	0	0/0	0
S	R. Ford	2	1	3	0	0.0/0.0	0	0	0	0/0	0
DL	T. Bryan	2	0	2	0	0.0/0.0	1	0	0	0/0	0
СВ	T. Campbell	2	0	2	0	0.0/0.0	0	0	0	0/0	0
DE/OLB	K. Chaisson	1	1	2	0	0.0/0.0	0	0	0	0/0	0
LB	S. Quarterman	0	2	2	0	0.0/0.0	0	0	0	0/0	0
S	A. Cisco	1	0	1	0	0.0/0.0	0	0	0	0/0	0
LB	D. Allen	0	1	1	0	0.0/0.0	0	0	0	0/0	0
CB	C. Claybrooks	0	1	1	0	0.0/0.0	0	0	0	0/0	0
DE/OLB	L. McCray	0	1	1	0	0.0/0.0	0	0	0	0/0	0
	JAGUARS TOTALS	42	33	75	3	1.0/2.0	6	0	0	0/0	2
	OPP. TOTALS	34	20	54	3	1.0/13.0	4	0	1	3/40	6

Ast.=Assist, TFL=Tackle for a Loss, PR=Pressures, Int.=Interception, FR=Fumble Recovery, FF=Forced Fumble, PD=Pass Defense

	2021 JAGUARS SPE	CIAL TE	AMS	
POS.	PLAYER	TKL.	AST.	COMB.
RB	Ogunbowale, Dare	2	0	2
LB	Allen, Dakota	1	0	1
CB	Claybrooks, Chris	0	1	1
LB	Quarterman, Shaquille	0	1	1
LB	Russell, Chapelle	0	1	1
S	Wingard, Andrew	0	1	1
	TOTALS	3	4	7

			l.	DEFENSIVE ST	ATS BY RANK				
SA	ACKS	INTERCEP	TIONS	TACKLES	FOR LOSS	PASSES DE	FENSED	PRESSU	RES
PLAYER	NO.	PLAYER	NO.	PLAYER	NO.	PLAYER	NO.	PLAYER	NO.
J. Allen	1.0			J. Allen	1	S. Griffin	1	J. Allen	2
				M. Jack	1	R. Jenkins	1	T. Bryan	1
				R. Jenkins	1			R. Jenkins	1
								R. Robertson-	Harris 1
								J. Ward	1

BIG PLAYS / BIG YARDAGE

		RUSH	IES			RECEPTIONS	S			RETU	RNS	
DATE OPPONENT	GAIN	PLAYER	QTR	DR RESULT	GAIN	PLAYER	QTR	DR RESULT	GAIN	PLAYER	QTR	DR RESULT
09/12 at Houston	13	Carlos Hyde	2	TD	33	Marvin Jones Jr.	1	Miss FG				
					27	DJ Chark Jr.	2'	TD				
					22t	Chris Manhertz	2'	TD				
					41t	DJ Chark Jr.	3	TD				
					22	James O'Shaughnessy	4	TD				
09/19 Denver						-						
09/26 Arizona												
09/30 at Cincinnati												
10/10 Tennessee												
10/17 Miami						-						
10/31 at Seattle												
11/07 Buffalo						-						
11/14 at Indianapolis												
11/21 San Francisco												
11/28 Atlanta												
12/05 at L.A. Rams						-						
12/12 at Tennessee												
12/19 Houston		-				-						
12/26 at N.Y. Jets												
01/02 at New England						-						
01/09 Indianapolis									-			

i Coutt	Within the June un	VC					
			2021 REGULAR SEASO	ON BIG YARDAGE GA	MES		
			300-YAR	D PASSERS			
DATE	OPPONENT	PLAYER	ATT.	YDS.	COMP.	LG	TD
9/12	at Texans	Trevor Lawrence	51	332	28	41T	3

			2021 OPPONENTS I	BIG YARDAGE GAME	S		
			100-YARD PA	ASS RECEIVERS			
DATE	OPPONENT	PLAYER	REC.	YDS.	AVG.	LG	TD
9/12	at Texans	Brandin Cooks	5	132	26.4	52	0

TAKEAWAY/GIVEAWAY CHART

		FOR	RCED TURNO	/ERS		TURI	NOVERS CON	/ERTED		OUTCOME
DATE	OPPONENT	FUM	INTS	TOTAL	TD	FG	PTS.	PTS. PCT.	TD PCT.	NET DIFF.
09/12	Jacksonville	0	0	0	0	0	0	0.0	0.0	-3
09/12	at Houston	0	3	3	0	1	3	33.3	0.0	+3
09/19	Denver									
09/26	Arizona									
09/30	at Cincinnati									
10/10	Tennessee									
10/17	Miami									
10/31	at Seattle									
11/07	Buffalo									
11/14	at Indianapolis									
11/21	San Francisco									
11/28	Atlanta									
12/05	at L.A. Rams									
12/12	at Tennessee									
12/19	Houston									
12/26	at N.Y. Jets									
01/02	at New England									
01/09	Indianapolis									
	JAGUARS	0	0	0	0	0	0	0.0	0.0	-3
	OPPONENTS	0	3	3	0	1	3	33.3	0.0	+3

RED ZONE EFFICIENCY

								JAG	JARS									
		Num				Miss			Blk/					Drive End	s		Score	
Date	Opponent	Drives	TD	PAT	2-Pt.	PAT	FG	FGA	MFG	INT	Fum	Dwns	Half	Game	Pts	TD%	Pct.	Pts/Poss
09/12	at Houston	1	1	1	0	0	0	0	0	0	0	0	0	0	7	100.0	100.0	7.0
09/19	Denver																	
09/26	Arizona		-		-			-										
09/30	at Cincinnati				-	-												
10/10	Tennessee		-		-			-										
10/17	Miami				-													
10/31	at Seattle		-		-	-	-											
11/07	Buffalo																	
11/14	at Indianapolis		-		-	-		-									-	
11/21	San Francisco				-	-												
11/28	Atlanta																	
12/05	at L.A. Rams				-													
12/12	at Tennessee		-		-												-	
12/19	Houston																	
12/26	at N.Y. Jets																	
01/02	at New England																	
01/09	Indianapolis																	
	TOTALS	1	1	1	0	0	0	0	0	0	0	0	0	0	7	100.0	100.0	7.0
								OPPO	NENT									
		Num				Miss		OFFC	Blk/					Drive End	s		Score	
Date	Opponent	Drives	TD	PAT	2-Pt.	PAT	FG	FGA	MFG	INT	Fum	Dwns	Half	Game	Pts	TD%	Pct.	Pts/Poss
09/12	at Houston	6	4	4	0	0	2	2	0	0	0	0	0	0	34	66.7	100.0	5.7
09/19	Denver																	
09/26	Arizona																	
09/30	at Cincinnati				-													
10/10	Tennessee																	
10/17	Miami																	
10/31	at Seattle																	
11/07	Buffalo																	
., .,					1			1								1		

11/14 at Indianapolis

11/28 Atlanta 12/05

San Francisco

at L.A. Rams

at Tennessee

Houston

01/09 Indianapolis

at N.Y. Jets

at New England

11/21

12/12

12/19

12/26

--

--

--

100.0

0

34

0

GOAL TO GO SITUATIONS

								JAG	UARS									
		Num				Miss			Blk/					Orive End	s		Score	
Date	Opponent	Drives	TD	PAT	2-Pt.	PAT	FG	FGA	MFG	INT	Fum	Dwns	Half	Game	Pts	TD%	Pct.	Pts/Poss
09/12	at Houston	1	1	1	0	0	0	0	0	0	0	0	0	0	7	100.0	100.0	7.0
09/19	Denver																	
09/26	Arizona																	
09/30	at Cincinnati																	
10/10	Tennessee				-													
10/17	Miami					-												
10/31	at Seattle		-		-	-		-			-							
11/07	Buffalo																	
11/14	at Indianapolis		-		-	-		-			-							
11/21	San Francisco																	
11/28	Atlanta																	
12/05	at L.A. Rams																	
12/12	at Tennessee																	
12/19	Houston																	
12/26	at N.Y. Jets																	
01/02	at New England																	
01/09	Indianapolis																	
	TOTALS	1	1	1	0	0	0	0	0	0	0	0	0	0	7	100.0	100.0	7.0
								OPPO	DNENT									
		Num				Miss		0	Blk/					Drive End	s		Score	
Date	Opponent	Drives	TD	PAT	2-Pt.	PAT	FG	FGA	MFG	INT	Fum	Dwns	Half	Game	Pts	TD%	Pct.	Pts/Poss
09/12	at Houston	4	3	3	0	0	1	1	0	0	0	0	0	0	24	75.0	100.0	6.0
09/19	Denver																	
09/26	Arizona																	
09/30	at Cincinnati																	
10/10	Tennessee				-													
10/17	Miami																	
10/31	at Seattle																	
11/07	Buffalo																	
11/14	at Indianapolis		-		-													
11/21	San Francisco																	
11/28	Atlanta		-					-										
12/05	at L.A. Rams																	
12/12	at Tennessee																	
12/19	Houston																	
12/17				1		I	l					1			I		1	

01/02

at New England

01/09 Indianapolis
TOTALS

75.0

100.0

DRIVE CHARTS

٧	VEEK 1	: JAG	UAR!	S 21, TE	XANS	37																SI	ΕPΤ	EMBEF	R 12, 2021
	🐯 JAG	UARS											8	/ TEX	ANS										
#	RECD	LOST	POSS	OBTAINED	BEGAN	PLAYS	YDS	PEN	NET	1ST	ENDED	GIVEN UP	/EN UP # RECD unt 1 15:0 issed FG 2 13:4				OBTAINED	BEGAN	PLAYS	YDS	PEN	NET	1ST	ENDED	GIVEN UP
1	14:11	13:41	0:30	Punt	JAX 21	3	13	-5	8	0	JAX 29	Punt	1	15:00	14:11	0:49	Kickoff	HOU 25	3	6	0	6	0	H0U 31	Punt
2	06:39	04:39	2:00	Kickoff	JAX 25	5	48	-10	38	1	HOU 37	Missed FG	2	13:41	06:39	7:02	Punt	HOU 16	14	84	0	84	5	JAX 1	Touchdown
3	02:25	12:20	5:05	Kickoff	JAX 25	11	80	-5	75	5	HOU 22	Touchdown	3	04:39	02:25	2:14	Missed FG	HOU 45	5	55	0	55	3	JAX 7	Touchdown
4	08:07	04:42	3:25	Kickoff	JAX 25	6	35	-10	25	2	JAX 43	Interception	4	12:20	08:07	4:13	Kickoff	HOU 24	9	59	-5	54	2	JAX 22	Field Goal
5	03:21	02:17	1:04	Punt	JAX 7	2	6	-5	1	0	JAX 8	Interception	5	04:42	03:21	1:21	Interception	JAX 48	3	8	-5	3	0	JAX 45	Punt
6	00:59	00:37	0:22	Kickoff	JAX 25	3	0	0	0	0	JAX 25	Punt	6	02:17	00:59	1:18	Interception	JAX 7	5	7	-7	0	1	JAX 7	Field Goal
7	00:08	00:00	0:08	Kickoff	JAX 25	1	-2	0	-2	0	JAX 25	End Half	7	00:37	00:08	0:29	Punt	HOU 31	4	69	0	69	2	JAX 8	Touchdown
8	15:00	13:39	1:21	Kickoff	JAX 25	3	5	0	5	0	JAX 30	Punt	8	13:39	09:47	3:52	Punt	HOU 28	6	22	0	22	1	H0U 41	Punt
9	09:47	08:08	1:39	Punt	JAX 11	3	8	0	8	0	JAX 19	Punt	9	08:08	03:24	4:44	Punt	HOU 32	9	68	0	68	4	JAX 5	Touchdown
10	03:24	01:48	1:36	Kickoff	JAX 25	4	60	15	75	3	HOU 41	Touchdown	10	01:48	00:15	1:33	Kickoff	HOU 22	3	6	0	6	0	HOU 28	Punt
1	00:15	14:49	0:26	Punt	JAX 21	3	7	0	7	0	JAX 28	Punt	11	14:49	11:56	2:53	Punt	H0U 31	7	38	24	62	3	JAX 7	Field Goal
12	2 11:56	09:39	2:17	Kickoff	JAX 25	8	38	0	38	2	HOU 37	Interception	12	09:39	07:41	1:58	Interception	HOU 24	3	9	0	9	0	HOU 33	Punt
13	07:41	05:23	2:18	Punt	JAX 24	5	7	0	7	1	JAX 31	Punt	13	05:23	02:50	2:33	Punt	HOU 20	6	19	0	19	1	HOU 39	Punt
14	4 02:50	00:05	2:45	Punt	JAX 15	12	90	-5	85	6	H0U 4	Touchdown	14	00:05	00:00	0:05	Kickoff	HOU 25	1	-1	0	-1	0	HOU 25	End Game

INDIVIDUAL GAME-BY-GAME STATS: RUSHING

RUSHIN	IG:		C/	ARLOS HYD)E			JAM	IES ROBIN	SON			LAVIS	(A SHENAI	JLT JR.	
DATE	OPP.	NO.	YDS	AVG	LG	TD	NO.	YDS	AVG	LG	TD	NO.	YDS	AVG	LG	TD
09/12	at Houston	9	44	4.9	13	0	5	25	5.0	7	0	1	9	9.0	9	0
09/19	Denver															
09/26	Arizona															
09/30	at Cincinnati															
10/10	Tennessee															
10/17	Miami															
10/31	at Seattle															
11/07	Buffalo															
11/14	at Indianapolis															
11/21	San Francisco															
11/28	Atlanta															
12/05	at L.A. Rams															
12/12	at Tennessee															
12/19	Houston															
12/26	at N.Y. Jets															
01/02	at New England															
01/09	Indianapolis															
TOTALS		9	44	4.9	13	0	5	25	5.0	7	0	1	9	9.0	9	0

DUGUNA						
RUSHIN	<u>6:</u>		TREV	OR LAWR	<u>ENCE</u>	
DATE	OPP.	NO.	YDS	AVG	LG	TD
09/12	at Houston	1	-2	-2.0	-2	0
09/19	Denver					
09/26	Arizona					
09/30	at Cincinnati					
10/10	Tennessee					
10/17	Miami					
10/31	at Seattle					
11/07	Buffalo					
11/14	at Indianapolis					
11/21	San Francisco					
11/28	Atlanta					
12/05	at L.A. Rams					
12/12	at Tennessee					
12/19	Houston					
12/26	at N.Y. Jets					
01/02	at New England					
01/09	Indianapolis					
TOTALS		1	-2	-2.0	-2	0

INDIVIDUAL GAME-BY-GAME STATS: RECEIVING

RECEIV	ING:		<u>D.</u>	J CHARK J	<u>R.</u>			MAR	VIN JONES	JR.			LAVISK	A SHENAL	ILT JR.	
DATE	OPP.	NO.	YDS	AVG	LG	TD	NO.	YDS	AVG	LG	TD	NO.	YDS	AVG	LG	TD
09/12	at Houston	3	86	28.7	41t	1	5	77	15.4	33	1	7	50	7.1	14	0
09/19	Denver															
09/26	Arizona															
09/30	at Cincinnati															
10/10	Tennessee															
10/17	Miami															
10/31	at Seattle															
11/07	Buffalo															
11/14	at Indianapolis															
11/21	San Francisco															
11/28	Atlanta															
12/05	at L.A. Rams															
12/12	at Tennessee															
12/19	Houston															
12/26	at N.Y. Jets															
01/02	at New England															
01/09	Indianapolis			·					·					•		
TOTALS	;	3	86	28.7	41T	1	5	77	15.4	33	1	7	50	7.1	14	0

RECEIV	ING:		JAMES	O'SHAUGH	INESSY			JAM	IES ROBIN	SON			CHF	RIS MANHE	RTZ	
DATE	OPP.	NO.	YDS	AVG	LG	TD	NO.	YDS	AVG	LG	TD	NO.	YDS	AVG	LG	TD
09/12	at Houston	6	48	8.0	22	0	3	29	9.7	15	0	1	22	22.0	22t	1
09/19	Denver															
09/26	Arizona															
09/30	at Cincinnati															
10/10	Tennessee															
10/17	Miami															
10/31	at Seattle															
11/07	Buffalo															
11/14	at Indianapolis															
11/21	San Francisco															
11/28	Atlanta															
12/05	at L.A. Rams															
12/12	at Tennessee															
12/19	Houston															
12/26	at N.Y. Jets															
01/02	at New England															
01/09	Indianapolis															
TOTALS		6	48	8.0	22	0	3	29	9.7	15	0	1	22	22.0	22T	1

RECEIV	ING:		C	ARLOS HYI	DE			TYF	гон Јони	SON	
DATE	OPP.	NO.	YDS	AVG	LG	TD	NO.	YDS	AVG	LG	TD
09/12	at Houston	2	14	7.0	9	0	1	6	6.0	6	0
09/19	Denver							-			
09/26	Arizona										
09/30	at Cincinnati										
10/10	Tennessee										
10/17	Miami										
10/31	at Seattle										
11/07	Buffalo										
11/14	at Indianapolis										
11/21	San Francisco										
11/28	Atlanta										
12/05	at L.A. Rams										
12/12	at Tennessee										
12/19	Houston										
12/26	at N.Y. Jets										
01/02	at New England										
01/09	Indianapolis										
TOTALS	3	2	14	7.0	9	0	1	6	6.0	6	0

INDIVIDUAL GAME-BY-GAME STATS: DEFENSIVE

							M'	YLE	S J	ACK									R/	YSH	IAWN	JEI	NKII	NS								AND	RE	W V	VINC	ARI	D			
							TFL																																	
DATE	OPP.	S	ŀ	l Ti	< т	FL	Υ	SK	SK	Y II	NT I	FR	FF	PR	PD	S	A	TK	TFL	TFLY	SK S	SKY	INT	FR	FF	PR	PD	S	Α	TK	TF	L TFL	LY	SK S	SKY	INT	FR	FF	PR P	D
09/12	at Houston	6	3	3 9		1	4	0.0	0.	0 ()	0	0	0	0	6	0	6	1	0	0.0	0.0	0	0	0	1	1	4	1	5	0	0	1 0	0.0	0.0	0	0	0	0 (0
09/19	Denver																																							
09/26	Arizona																																							
09/30	at Cincinnati																																							
10/10	Tennessee																																							
10/17	Miami																																							
10/31	at Seattle																																							
11/07	Buffalo																																							
11/14	at Indianapolis																																							
11/21	San Francisco																																							
11/28	Atlanta																																							
12/05	at L.A. Rams																																							
12/12	at Tennessee																																							
12/19	Houston																																							
12/26	at N.Y. Jets																																							П
01/02	at New England																																							
01/09	Indianapolis																																							٦
TOTALS		6	3	3 9		1	4	0.0	0.	0 (0	0	0	0	0	6	0	6	1	0	0.0	0.0	0	0	0	1	1	4	1	5	0	0		0.0	0.0	0	0	0	0 (0

						MAL	.co	M BR	owi	١								JO	SH /	ALLE	N									CJ	HEN	DER	SON				
																		TFL																			
DATE	OPP.	S	A	ΤK	TFL	TFLY	S	SKY	INT	FR	FF	PR	PD	s			TFL	Y	SK	SKY	INT	FR	FF	PR	PD	S	Α	TK	TFL	TFL	/ SK	SKY	INT	FR	FF	PR	PD
09/12	at Houston	4	3	7	0	0	0.0	0.0	0	0	0	0	0	3	2	5	1	2	1.0	2.0	0	0	0	2	0	3	1	4	0	0	0.0	0.0	0	0	0	0	0
09/19	Denver																																				
09/26	Arizona																																				
09/30	at Cincinnati																																				
10/10	Tennessee																																				
10/17	Miami																																				
10/31	at Seattle																																				
11/07	Buffalo																																				
11/14	at Indianapolis																																				
11/21	San Francisco																																				
11/28	Atlanta																																				
12/05	at L.A. Rams																																				
12/12	at Tennessee																																				
12/19	Houston																																				
12/26	at N.Y. Jets																																				
01/02	at New England																																				
01/09	Indianapolis																																				
TOTALS	:	7.	2	7	n	0	0	1 0 0	0	n	n	0	n	2	2	Б.	1	2	1.0	2.0	n	n	n	2	n	2	1	/.	n	n	0.0	0.0	0	0	n	0	Λ.

																																_			_				
						SHA	AQL	JIL	L GF	₹IFF	<u>IN</u>									_	<u>/EN</u>	BRY	<u>AN</u>									_	<u>UDY</u>	FOR	<u>ID</u>				
																				TFL												TFL							
DATE	OPP.	S	A	ΤK		_	_				FR		_						TFL	Υ		_		FR		PR		S	Α	TK	TFL	Υ		SKY		FR		PR	PD
09/12	at Houston	3	1	4	0	0		0.0	0.0	0	0	0	() 1		2	0	2	0	0	0.0	0.0	0	0	0	1	0	2	1	3	0	0	0.0	0.0	0	0	0	0	0
09/19	Denver																																						
09/26	Arizona																																						
09/30	at Cincinnati																																						
10/10	Tennessee																																						
10/17	Miami	Г																																					
10/31	at Seattle																																						
11/07	Buffalo																																						
11/14	at Indianapolis	П													Т																								
11/21	San Francisco																																						
11/28	Atlanta																																						
12/05	at L.A. Rams	Г																																					
12/12	at Tennessee																																						
12/19	Houston																																						
12/26	at N.Y. Jets																																						
01/02	at New England																																						
01/09	Indianapolis																																						
TOTALS		3	1	4	0	0		0.0	0.0	0	0	0	() 1		2	0	2	0	0	0.0	0.0	0	0	0	1	0	2	1	3	0	0	0.0	0.0	0	0	0	0	0

INDIVIDUAL GAME-BY-GAME STATS: DEFENSIVE

					R	OY	ROI	BER	TSO	N-	HAF	RIS	;						,	TYS	ON C	AME	BEL	L							K	'LA\	VON	СНА	ISSO	N			
DATE	OPP.	s	Α	Т	-								FF	PR	PD	s	Α	TK			/ SK				FF	PR	PD	s	Α	TK			Y SK			_	FF	PR	PD
09/12	at Houston	2	3	į	5	0	0	0.	0.	0	0	0	0	1	0	2	0	2	0	0	0.0	0.0	0	0	0	0	0	1	1	2	0	0	0.0	0.0	0	0	0	0	0
09/19	Denver																		•																				
09/26	Arizona																																						
09/30	at Cincinnati																																						
10/10	Tennessee																																						
10/17	Miami																																						
10/31	at Seattle																																						
11/07	Buffalo																																						
11/14	at Indianapolis																																						
11/21	San Francisco																																						
11/28	Atlanta																																						
12/05	at L.A. Rams																																						
12/12	at Tennessee																																						
12/19	Houston																																						
12/26	at N.Y. Jets																																						
01/02	at New England																																						
01/09	Indianapolis																																						
TOTALS	3	2	3	Ę		0	0	0.	0.	0	0	0	0	1	0	2	0	2	0	0	0.0	0.0	0	0	0	0	0	1	1	2	0	0	0.0	0.0	0	0	0	0	0

	Υ	CRA	МС	TEE	EREN	L								CO	E CIS	IDR	Al								N	LSOI	WII	IIEN	DAM							
																	TFL																			
FF PR PD	FR	INT	SKY	SK	TFLY	TFL	TK	A	s	PD	PR	FF	FR	INT	SKY	SK	Υ	TF	TK	S A	D	R P	F PI	R F	F	INT	SKY	SK	TFLY	TFL	TK '		5 A	9	OPP.	DATE
0 0 0	0	0	0.0	0.0	0	0	1	1	0	0	0	0	0	0	0.0	0.0	0	0	1	1 ()) (0 0	0 (C	0	0.0	0.0	0	0	7	,	1 6	1	at Houston	09/12
																																			Denver	09/19
																																			Arizona	09/26
																																			at Cincinnati	09/30
																																			Tennessee	10/10
																																			Miami	10/17
																																			at Seattle	10/31
																					Т														Buffalo	11/07
																																			at Indianapolis	11/14
																																			San Francisco	11/21
																																			Atlanta	11/28
																																			at L.A. Rams	12/05
																																			at Tennessee	12/12
																																			Houston	12/19
																																			at N.Y. Jets	12/26
																																			at New England	01/02
																																			Indianapolis	01/09
	0	0	0.0	0.0	0	0	1	1		0	1	0	0	0	0.0	0.0	0		1								0.0	0.0			7				at Tennessee Houston at N.Y. Jets at New England Indianapolis	12/12 12/19 12/26 01/02

						DA	KO'	TA /	ALL	ΕN								S	HA	QUIL	LE (QUA	RTE	RM/	M							DA	VON	НА	MILT	ОИ			
						TFL																										Ti							
DATE	OPP.	s	Α	ΤK	TFL	Υ	S	< si	ΚY	INT	FR	FF	PR	PI		S	Α	ΤK	TFL	TFLY	SK	SKY	INT	FR	FF	PR	PD	S	Α	TK	TF	L١	r s	K S	KY IN	IT I	FR	FF	PR PD
09/12	at Houston	0	1	1	0	0	0.	0 0	.0	0	0	0	0	0		0	2	2	0	0	0.0	0.0	0	0	0	0	0	0	4	4	0	(0 0	.0 0	.0 ()	0	0	0 0
09/19	Denver																																						
09/26	Arizona																																						
09/30	at Cincinnati																																						
10/10	Tennessee																																						
10/17	Miami														Т																								
10/31	at Seattle																																						
11/07	Buffalo																																						
11/14	at Indianapolis														Т																								
11/21	San Francisco																																						
11/28	Atlanta																																						
12/05	at L.A. Rams																																						
12/12	at Tennessee																																						
12/19	Houston																																						
12/26	at N.Y. Jets																																						
01/02	at New England																																						
01/09	Indianapolis																																						

INDIVIDUAL GAME-BY-GAME STATS: DEFENSIVE

					<u>Cl</u>	IRIS	CL	YBF	1008	<u>(S</u>			
DATE	OPP.	s	Α	ΤK	TFL	TFLY	SK	SKY	INT	FR	FF	PR	PD
09/12	at Houston	0	1	1	0	0	0.0	0.0	0	0	0	0	0
09/19	Denver												
09/26	Arizona												
09/30	at Cincinnati												
10/10	Tennessee												
10/17	Miami												
10/31	at Seattle												
11/07	Buffalo												
11/14	at Indianapolis												
11/21	San Francisco												
11/28	Atlanta												
12/05	at L.A. Rams												
12/12	at Tennessee												
12/19	Houston												
12/26	at N.Y. Jets												
01/02	at New England												
01/09	Indianapolis												
TOTALS		0	1	1	0	0	0.0	0.0	0	0	0	0	0

GAME-BY-GAME TEAM OFFENSE

			202	1 REGU	II AR SE	ASON	IAGUAI	RS GAM	F-RY-G	AME O	FENSE							
	09/12	09/19		09/30			10/31				11/28	12/05	12/12	12/19		01/02	01/09	
	@			@			@		@			@	@		@	@	11.15	
FIRST DOMAIS	HOU	DEN	ARI	CIN	TEN	MIA	SEA	BUF	IND	SF	ATL	LAR	TEN	HOU	NYJ	NE	IND	Totals
FIRST DOWNS Total	20																	20
Rushing	5																	5
Passing	13																	13
Penalty	2																	2
THIRD DOWNS	11																	11
Attempts																		11
Converted	3																	3
Percentage	27.3%																	27.3%
FOURTH DOWNS																		
Attempts	1																	1
Converted	1																	1
Percentage	100.0%																	100.0%
TOT. OFFENSE																		
Net Yards	395																	395
Plays	68																	68
Avg./Play	5.8																	5.8
RUSHING																		
Net Yards	76																	76
Rush. Att.	16																	16
Avg./Att.	4.8																	4.8
PASSING Net Vende	319																	319
Net Yards																		517 51
Attempts	51																	28
Completions	28																	3
Intercepted	3																	
Gross Yards	332																	332
Sacked	1.0																	1.0
Yards Lost	13																	13
ADVANCES																		
Rushes	16																	16
Completions	28																	28
Totals	44																	44
Total Drives	14																	14
PENALTIES																		
Number	10																	10
Yards	82																	82
FUMBLES																		
Number	1																	1
Lost	0																	Ö
PUNTING	000																	207
Yards	297																	297
Punts	6																	6
Net Avg.	46.7																	46.7
Gross Avg.	49.5																	49.5
SCORING																		
Points	21																	21
Q1	0																	0
Q2	7																	7
Q3	7																	7
Q4	7																	7
OT	0																	0
TD Rushing	0																	0
TD Passing	3																	3
TD KO Returns	0																	0
TD Punt Returns	0																	0
TD Sp. Teams	0																	0
TD Def. Returns	0																	Ō
FG Attempts	1																	1
FG Made	0																	Ö
Safety	0																	Ö
2-Pt Attempts	0																	Ö
2-Pt Made	0																	Ö
Time of Possession	24:56																	24:56
1 IIIIC 01 1 033C351011	24.00																	

GAME-BY-GAME TEAM DEFENSE

			202	21 DECL	II AD CI	FASON	IACUA	RS GAM	F-RY-C	AME DE	EENSE							
	09/12	09/19	09/26	09/30		10/17		11/07			11/28	12/05	12/12	12/19	12/26	01/02	01/09	
	@		,	@		,	@	,	@		,20	@	@	, . ,	@	@		
	HOU	DEN	ARI	CIN	TEN	MIA	SEA	BUF	IND	SF	ATL	LAR	TEN	HOU	NYJ	NE	IND	Totals
FIRST DOWNS	22																	
Total	22																	22
Rushing	6																	6
Passing	13 3																	13 3
Penalty	<u> </u>																	3
THIRD DOWNS	21																	21
Attempts	21 12																	21 12
Converted	57.1%																	57.1%
Percentage	37.170																	37.176
FOURTH DOWNS	0																	0
Attempts Converted	0 0																	0
	0																	0
Percentage	<u> </u>																	U
TOT. OFFENSE	449																	449
Net Yards	75																	75
Plays Avg./Play	6.0																	6.0
	0.0																	0.0
RUSHING Not Yords	160																	160
Net Yards Rush. Att.	41																	41
	3.9																	3.9
Avg./Att.	3.7																	3.7
PASSING Net Yards	289																	289
Attempts	33																	33
	21																	21
Completions Intercepted	0																	0
Gross Yards	291																	291
Sacked	1.0																	1.0
Yards Lost	2																	2
ADVANCES																		_
Rushes	41																	41
Completions	21																	21
Totals	62																	62
Total Drives	14																	14
PENALTIES																		
Number	5																	5
Yards	50																	50
FUMBLES	- 30																	30
Number	1																	1
Lost	0																	Ö
	- 0																	
PUNTING Vando	266																	266
Yards	266 6																	200 6
Punts Net Avg.	6 44.2																	44.2
Gross Avg.	44.2																	44.3
	77.0																	70
SCORING Points	37																	37
Q1	14																	14
Q2	13																	13
Q3	7																	7
Q4	3																	3
OT	0																	Ö
TD Rushing	2																	2
TD Passing	2																	2
																		Ō
	0																	0
TD KO Returns	0 0																	
TD KO Returns TD Punt Returns																		0
TD KO Returns TD Punt Returns TD Sp. Teams	0																	0
TD KO Returns TD Punt Returns TD Sp. Teams TD Def. Returns	0 0																	
TD KO Returns TD Punt Returns TD Sp. Teams	0 0 0																	0
TD KO Returns TD Punt Returns TD Sp. Teams TD Def. Returns FG Attempts FG Made	0 0 0 3																	0
TD KO Returns TD Punt Returns TD Sp. Teams TD Def. Returns FG Attempts FG Made Safety	0 0 0 3 3																	0 3 3
TD KO Returns TD Punt Returns TD Sp. Teams TD Def. Returns FG Attempts FG Made	0 0 0 3 3																	0 3 3 0

THIRD DOWN EFFICIENCY

					JAC	GUARS						
Date	Opponent	3rd & 1	3rd & 2	3rd & 3	3rd & 4	3rd & 5	3rd & 6	3rd & 7	3rd & 8	3rd & 9	3rd & 10+	Total
09/12	at Houston	1/1	0/0	0 / 1	0/0	0/2	1 / 1	0 / 1	0/0	0/0	1/5	3 / 11
09/19	Denver		-									
09/26	Arizona											
09/30	at Cincinnati		-									
10/10	Tennessee		-									
10/17	Miami		-						-			
10/31	at Seattle		1						1			
11/07	Buffalo		1	_					1	-		
11/14	at Indianapolis											
11/21	San Francisco		-						1			
11/28	Atlanta		1	-			-		1			
12/05	at L.A. Rams		-	-					1			
12/12	at Tennessee											
12/19	Houston		-						-			
12/26	at N.Y. Jets		1	-			-		1			
01/02	at New England		-						-			
01/09	Indianapolis		ı						1			
	TOTALS	1/1	0/0	0 / 1	0/0	0/2	1/1	0 / 1	0/0	0/0	1/5	3 / 11
		100.0%	0.0%	0.0%	0.0%	0.0%	100.0%	0.0%	0.0%	0.0%	20.0%	27.3%

					OPF	ONENT						
Date	Opponent	3rd & 1	3rd & 2	3rd & 3	3rd & 4	3rd & 5	3rd & 6	3rd & 7	3rd & 8	3rd & 9	3rd & 10+	Total
09/12	at Houston	3/5	2/3	1/2	4/6	1 / 1	0 / 1	0/1	0/0	1/1	0 / 1	12 / 21
09/19	Denver											
09/26	Arizona											
09/30	at Cincinnati											
10/10	Tennessee											
10/17	Miami											
10/31	at Seattle											
11/07	Buffalo											
11/14	at Indianapolis											
11/21	San Francisco											
11/28	Atlanta											
12/05	at L.A. Rams											-
12/12	at Tennessee											-
12/19	Houston											-
12/26	at N.Y. Jets											
01/02	at New England											-
01/09	Indianapolis											
	TOTALS	3 / 5 60.0%	2 / 3 66.7%	1 / 2 50.0%	4 / 6 66.7%	1 / 1 100.0%	0 / 1 0.0%	0 / 1 0.0%	0 / 0 0.0%	1 / 1 100.0%	0 / 1 0.0%	12 / 21 57.1%

FOURTH DOWN EFFICIENCY

				JAG	UARS					OPPO	DNENT		
Date	Opponent	4th & 1	4th & 2	4th & 3	4th & 4	4th & 5+	Total	4th & 1	4th & 2	4th & 3	4th & 4	4th & 5+	Total
09/12	at Houston	0/0	0/0	0/0	0/0	1/1	1 / 1	0/0	0/0	0/0	0/0	0/0	0/0
09/19	Denver												
09/26	Arizona												
09/30	at Cincinnati												
10/10	Tennessee												
10/17	Miami												
10/31	at Seattle												
11/07	Buffalo												
11/14	at Indianapolis												
11/21	San Francisco												
11/28	Atlanta												
12/05	at L.A. Rams		-	-		-	-						-
12/12	at Tennessee												
12/19	Houston						-	-					
12/26	at N.Y. Jets												
01/02	at New England		-	-		-	-						
01/09	Indianapolis												
	TOTALS	0 / 0 0.0%	0 / 0 0.0%	0 / 0 0.0%	0 / 0 0.0%	1 / 1 100.0%	1 / 1 100.0%	0 / 0 0.0%					



JAMAL AGNEW 39



@jamalagnew





@two 6ix

POSITION: WIDE RECEIVER

HT: 5-10 WT: 190 DOB: 4-3-1995

COLLEGE: SAN DIEGO

HOMETOWN: SAN DIEGO, CALIF.

ACQ: UFA (DET)-'21 **EXP:** 5th YEAR

KEY TRANSACTIONS

- Orginally selected by Detroit in the fifth round (165th overall) of the 2017 Draft
- Signed by Jacksonville as an unrestricted free agent on 3/17/21

PRO

2021 (Jaguars)

• 9/12 at HOU: Returned two punts for 1 yard and saw action on offense in his Jaguars debut

2020 (Lions)

- Topped 1,000 all-purpose yards in 2020 for the first time in his career
- Recorded 13 receptions for 89 yards Fielded 28 kickoffs for 783 yards (28.0 avg)

2019 (Lions)

- Returned 17 kickoffs for 454 yards (26.7 avg) including a 100-yard kickoff returned for a touchdown Had 19 punt returns for 175 yards and one returned for a touchdown Was the only player in the NFL to have a kickoff return touchdown and punt return touchdown in 2019

2018 (Lions)

- Played in six games, and averaged 27 yards on eight kickoff returns
- Had 12 punt returns for 57 yards

2017 (Lions)

- Voted First Team All-Pro as a punt returner in his rookie season

- NFC Special Teams Player of the Week in Week 2 Led the NFL in punt return yards (447), punt return average (15.4) and punt return touchdowns (two) His 88-yard punt return for a touchdown was the league's longest of the season and the longest punt return touchdown by a rookie since WR Tayon Austin raced back a 98-yard return for the Rams in 2013

COLLEGE

- Played 44 games and recorded 148 total tackles (118 solo), 59 pass defenses, 12.5 tackles for loss, one sack and one fumble recovery
- In 2016, posted 31 tackles, 13 pass defenses and two interceptions

- In 2015, recorded 30 tackles, four interceptions and 11 pass breakups en route to being named the Torero's Defensive MVP Finished his 2014 campaign leading the nation in pass defenses for FCS players (2.1 per game)
 In his freshman season he started 10 of the 11 games on which he appeared and was All-Pioneer Football League Honorable Mention Named San Diego's Most Outstanding First Year Player.

PERSONAL

- Attended Point Loma High School (Şan Diego, Calif)
- He is the youngest of five children (two brothers and two sisters)
- He is one of two players to be drafted from the University of San Diego (QB Josh Johnson)

			JAMA	L AGNEW'S	NFL REGULA	R SEASON R	USHING/R	ECEIVING	STATISTICS				
					REC	EIVING				RU:	SHING		
DATE	TEAM	GP	GS	NO.	YDS.	AVG.	LG	TD	NO.	YDS.	AVG.	LG	TD
2017	Lions	13	0	2	18	9.0	12	0	2	9	4.5	5	0
2018	Lions	6	0	0	0	0.0	0	0	1	17	17.0	17	0
2019	Lions	13	0	1	-2	-2.0	-2	0	1	9	9.0	9	0
2020	Lions	14	2	13	89	6.8	20	0	6	33	5.5	11	0
2021	Jaguars	1	0	0	0	0.0	0	0	0	0	0.0	0	0
NFL TO	TALS	47	2	16	105	6.6	20	0	10	68	6.8	17	0

			JAMAI	L AGNEW'S N	FL REGULAR	SEASON RE	TURN STAT	ISTICS				
			KICKOF	F RETURNS					PUNT RETU	IRNS		
DATE	TEAM	RET.	YDS.	AVG.	LG	TD	NO.	FC	YDS.	AVG.	LG	TD
2017	Lions	11	196	17.8	25	0	29	16	447	15.4	88t	2
2018	Lions	8	216	27.0	45	0	12	3	57	4.8	16	0
2019	Lions	17	454	26.7	100t	1	19	13	175	9.2	64t	1
2020	Lions	28	783	28.0	71	0	14	14	178	12.7	74t	1
2021	Jaguars	0	0	0.0	0	0	2	3	1	0.5	1	0
NFL TO	TALS	64	1,649	25.8	100T	1	76	49	858	11.3	88T	4



SINGLE-GAME HIGHS: RUSHING/RECEIVING

Rush Attempts 1 at Tennessee Titans, Dec 20, 2020 Kickoff Return TDs 1 at Philadelphia Eagles, Sep 22, 2019 6 at Chicago Bears, Nov 10, 2019 1 vs. Green Bay Packers, Dec 13, 2020 **Fair Catches** ...8 more at 1. 4 at Cincinnati Bengals, Dec 24, 2017 17 at Dallas Cowboys, Sep 30, 2018 106 at New Orleans Saints, Oct 15, 2017 **Punt Return Yards** Rushing Yards 11 vs. Green Bay Packers, Dec 13, 2020 101 at New York Giants, Sep 18, 2017 ...1 more at 11. 88t at New York Giants, Sep 18, 2017 **Longest Punt Return** 17 at Dallas Cowboys, Sep 30, 2018 74t vs. Tampa Bay Buccaneers, Dec 26, 2020 Longest Runs 11 vs. Green Bay Packers, Dec 13, 2020 ...1 more at 74. **Punt Returns** 5 at Arizona Cardinals, Sep 08, 2019 ...1 more at 11. 3 at Carolina Panthers, Nov 22, 2020 5 vs. Minnesota Vikings, Dec 23, 2018 Receptions 2 at Chicago Bears, Dec 06, 2020 **Punt Return TDs** 1 vs. Tampa Bay Buccaneers, Dec 26, 2020 ...2 more at 2. 1 at Denver Broncos, Dec 22, 2019 Receiving Yards 24 at Chicago Bears, Dec 06, 2020 ...2 more at 1. 20 at Arizona Cardinals, Sep 27, 2020 Special Teams Tackles 2 vs. Tampa Bay Buccaneers, Dec 26, 2020 20 at Arizona Cardinals, Sep 27, 2020 2 at Green Bay Packers, Oct 14, 2019 Longest Receptions 19 at Chicago Bears, Dec 06, 2020 ...1 more at 2. **All-Purpose Yards** 155 at San Francisco 49ers, Sep 16, 2018 **Most TDs** 1 vs. Tampa Bay Buccaneers, Dec 26, 2020 135 at Tennessee Titans, Dec 20, 2020 1 at Denver Broncos, Dec 22, 2019 **Kickoff Returns** 5 at San Francisco 49ers, Sep 16, 2018 ...3 more at 1. 4 at Tennessee Titans, Dec 20, 2020 **Punt Return Average** 33.7 at New York Giants, Sep 18, 2017 ...2 more at 4. 26.5 at New Orleans Saints, Oct 15, 2017 **Kickoff Return Yards** 144 at San Francisco 49ers, Sep 16, 2018 116 at Tennessee Titans, Dec 20, 2020 100t at Philadelphia Eagles, Sep 22, 2019 Longest Kickoff Return

2021 GAME-BY-GAME REGULAR-SEASON STATISTICS (JAGUARS)

TD

0

NO.

0

LG

0

RUSHING

0

AVG.

0.0

LG

0

TD

0

SCORE

71 vs. Green Bay Packers, Dec 13, 2020

YDS.

0

NO.

0

RECEIVING

AVG.

0.0

2021	JIALS	1-0	U	U	0.0	U	U	U	U	0.0	U	U	U- I	
				2020 GAM	1E-BY-GAME	REGULAR	R-SEASON	STATISTICS	S (LIONS)					
				REC	EIVING				RU:	SHING				
DATE	OPPONENT	P/S	NO.	YDS.	AVG.	LG	TD	NO.	YDS.	AVG.	LG	TD	W/L	SCORE
09/13	Bears	Р	0	0	0.0	0	0	0	0	0.0	0	0	L	23-27
09/20	at Packers	Р	1	0	0.0	0	0	0	0	0.0	0	0	L	21-42
09/27	at Cardinals	Р	2	20	10.0	20	0	1	2	2.0	2	0	W	26-23
10/04	Saints	Р	1	1	1.0	1	0	1	2	2.0	2	0	L	29-35
10/18	at Jaguars	Р	2	17	8.5	11	0	0	0	0.0	0	0	W	34-16
10/25	at Falcons	Р	0	0	0.0	0	0	0	0	0.0	0	0	W	23-22
11/01	Colts	Р	0	0	0.0	0	0	1	11	11.0	11	0	L	21-41
11/08	at Vikings						INACTIV	/E					L	20-34
11/15	Washington						INACTIV	/E					W	30-27
11/22	at Panthers	Р	3	10	3.3	5	0	0	0	0.0	0	0	L	0-20
11/26	Texans	S	0	0	0.0	0	0	0	0	0.0	0	0	L	25-41
12/06	at Bears	Р	2	24	12.0	19	0	1	0	0.0	0	0	W	34-30
12/13	Packers	Р	1	4	4.0	4	0	1	11	11.0	11	0	L	24-31
12/20	at Titans	Р	1	13	13.0	13	0	1	7	7.0	7	0	L	25-46
12/26	Buccaneers	Р	0	0	0.0	0	0	0	0	0.0	0	0	L	7-47
01/03	Vikings	S	0	0	0.0	0	0	0	0	0.0	0	0	L	35-37
2020 T	OTALS	14-2	13	89	6.8	20	0	6	33	5.5	11	0	5-11	
										<u> </u>				

OPPONENT

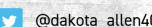
at Texans

2021 TOTALS

P/S



DAKOTA ALLEN



@dakota allen40

@dakota allen40



POSITION: LINEBACKER

HT: 6-1 WT: 220 DOB: 11-2-1995

COLLEGE: TEXAS TECH

HOMETOWN: HUMBLE, TEXAS

ACQ: PS (LAR)-'19 **EXP:** 3rd YEAR

KEY TRANSACTIONS

Originally drafted by the L.A. Rams in the seventh round (251st overall) of the 2019 Draft

Signed by Jacksonville from the L.A. Rams practice squad on 12/10/19

PRO

2021 (Jaguars)

• 9/12 at HOU: Recorded one tackle on defense and one special teams tackle... Played a team-high 31 special teams snaps

2020 (Jaguars)

Saw action in 13 games, starting two and played primarily on special teams Tallied 14 tackles (nine solo), four special teams tackles and three tackles for loss on the season

10/11 at HOU: Made his first career start at linebacker and tied for the team lead with seven tackles, including one tackle for loss

10/25 at LAC: Started at linebacker and collected two tackles, including one for loss

2019 (Raiders & Jaguars)

• Signed by Jacksonville from the L.A. Rams practice squad on Dec. 10 prior to Week 15 and played the final three games of the season primarily on special teams

COLLEGE

- Played in 36 collegiate games at Texas Tech and 12 at East Mississippi Community College, amassing 379 combined tackles (200 solo) from his time at Texas Tech and EMCC combined
- Added 16 passes defensed, five INTs, 4.5 sacks, recovered four fumbles and forced an additional two fumbles
- Elected as a team captain prior to the 2017 season as a junior at Texas Tech, proceeding to start all 13 games at WILL linebacker
 Led the team with 102 tackles to go along with four passes defensed, 2.0 sacks, two INTs, a forced fumble and a fumble recovery

PERSONAI

- Attended Summer Creek (Humble, Texas) High School where he logged 112 tackles and three interceptions as a senior Father, Keith Allen, played collegiate football as a running back at the University of Texas Was featured on the Netflix documentary series "Last Chance U" while at EMCC in 2016

				DA	KOI	AΑ	LLEN'	S NFL	REGU	ILAR SI	EASON	DEFE	NSIVE	STA	TISTI	CS										
							T/	ACKLE	S				NTERC	EPTI	ONS		0.	FUN	1B			ST			MIS	С
DATE	TEAM	GP	GS	TK	S	A	TFL	YDS	SK	YDS	QBH	NO	YDS	LG	TD	PD	FF	FR	YDS	ΤK	S	Α	FF	FR	S	Α
2019	Rams	0	0	0	0	0	0	0	0.0	0.0	0	0	0	0	0	0	0	0	0	0	0	0	0	0	0	0
							,	Went f	rom I	L.A. Ra	ms to	0akla	ind.													
2019	Raiders	2	0	0	0	0	0	0	0.0	0.0	0	0	0	0	0	0	0	0	0	0	0	0	0	0	0	0
				·			٧	lent fr	om 0	akland	to Jac	kson	ville.	·	·	·		·								
2019	Jaguars	3	0	0	0	0	0	0	0.0	0.0	0	0	0	0	0	0	0	0	0	1	1	0	0	0	0	0
2019	TOTAL	5	0	0	0	0	0	0	0.0	0.0	0	0	0	0	0	0	0	0	0	1	1	0	0	0	0	0
2020	Jaguars	13	2	14	9	5	3	8	0.0	0.0	1	0	0	0	0	0	0	0	0	4	3	1	0	0	0	0
2021	Jaguars	1	0	1	0	1	0	0	0.0	0.0	0	0	0	0	0	0	0	0	0	1	1	0	0	0	0	0
NFL TOT	ALS	19	2	15	9	6	3	8	0.0	0.0	1	0	0	0	0	0	0	0	0	6	5	1	0	0	0	0

SINGLE-GAME HIGHS: DEFENSIVE

Total Tackles 7 at Houston Texans, Oct 11, 2020 **Special Teams Tackles** 1 at Houston Texans, Sep 12, 2021

5 at Cincinnati Bengals, Oct 04, 2020 1 at Indianapolis Colts, Jan 03, 2021 Tackles For Loss 1 at Los Angeles Chargers, Oct 25, 2020 ...4 more at 1.

1 at Houston Texans, Oct 11, 2020

...1 more at 1.

						T	ACKLE	S			I۱	ITERC	EPT	ONS		0.	FUN	4B		9	ÌΤ			MIS	C		
DATE	OPPONENT	P/S	TK	S	Α	SK	YDS	TFL	YDS	QBH	NO	YDS	LG	TD	PD	FF	FR	YDS	TK	S	Α	FF	FR	S	Α	W/L	SCORE
09/12	at Texans	Р	1	0	1	0.0	0.0	0	0	0	0	0	0	0	0	0	0	0	1	1	0	0	0	0	0	L	21-37
2021 TO	TALS	1-0	1	0	1	0.0	0.0	0	0	0	0	0	0	0	0	0	0	0	1	1	0	0	0	0	0	0-1	



						T.	ACKLI	ES			11	NTERC	₽ΤI	ONS		0.	FUN	1B			ST			MIS	C		
DATE	OPPONENT	P/S	TK	S	Α	SK	YDS	TFL	YDS	QBH	NO	YDS	LG	TD	PD	FF	FR	YDS	TK	S	Α	FF	FR	S	Α	W/L	SCORE
09/13	Colts	Р	0	0	0	0.0	0.0	0	0	0	0	0	0	0	0	0	0	0	0	0	0	0	0	0	0	W	27-20
09/20	at Titans	Р	0	0	0	0.0	0.0	0	0	0	0	0	0	0	0	0	0	0	0	0	0	0	0	0	0	L	30-33
09/24	Dolphins	Р	0	0	0	0.0	0.0	0	0	0	0	0	0	0	0	0	0	0	1	1	0	0	0	0	0	L	13-31
10/04	at Bengals	Р	5	2	3	0.0	0.0	1	1	0	0	0	0	0	0	0	0	0	1	0	1	0	0	0	0	L	25-33
10/11	at Texans	S	7	5	2	0.0	0.0	1	2	1	0	0	0	0	0	0	0	0	0	0	0	0	0	0	0	L	14-30
10/18	Lions	Р	0	0	0	0.0	0.0	0	0	0	0	0	0	0	0	0	0	0	0	0	0	0	0	0	0	L	16-34
10/25	at Chargers	S	2	2	0	0.0	0.0	1	5	0	0	0	0	0	0	0	0	0	0	0	0	0	0	0	0	L	29-39
11/08	Texans											INA	CTI	VΕ												L	25-27
11/15	at Packers											INA	CTI	VΕ												L	20-24
11/22	Steelers	Р	0	0	0	0.0	0.0	0	0	0	0	0	0	0	0	0	0	0	0	0	0	0	0	0	0	L	3-27
11/29	Browns	Р	0	0	0	0.0	0.0	0	0	0	0	0	0	0	0	0	0	0	0	0	0	0	0	0	0	L	25-27
12/06	at Vikings											INA	CTI	VΕ												L	24-27+
12/13	Titans	Р	0	0	0	0.0	0.0	0	0	0	0	0	0	0	0	0	0	0	1	1	0	0	0	0	0	L	10-31
12/20	at Ravens	Р	0	0	0	0.0	0.0	0	0	0	0	0	0	0	0	0	0	0	0	0	0	0	0	0	0	L	14-40
12/27	Bears	Р	0	0	0	0.0	0.0	0	0	0	0	0	0	0	0	0	0	0	0	0	0	0	0	0	0	L	17-41
01/03	at Colts	Р	0	0	0	0.0	0.0	0	0	0	0	0	0	0	0	0	0	0	1	1	0	0	0	0	0	L	14-28
2020 TO	DTALS	13-2	14	9	5	0.0	0.0	3	8	1	0	0	0	0	0	0	0	0	4	3	1	0	0	0	0	1-15	

^{+ -} Overtime



JOSH ALLEN 41

POSITION: DEFENSIVE END/OUTSIDE LINEBACKER

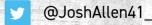


HT: 6-5 WT: 255 DOB: 7-13-1997

COLLEGE: KENTUCKY

HOMETOWN: MONTCLAIR, N.J.

ACQ: D1-'19 **EXP:** 3rd YEAR





joshallen 41



KEY TRANSACTIONS

Originally drafted by Jacksonville in the first round (7th overall) in the 2019 draft

2021 (Jaguars)

Voted a captain for the 2021 season **9/12 at HOU:** Started at outside linebacker and recorded five total tackles, including 1.0 sack, and two QB hits... With his sack, Allen joined DE Yannick Ngakoue and DE Tony Brackens as the only players in franchise history to tally at least 14.0 sacks in their first 25 career games

2020 (Jaguars)

- Saw action in eight games, making seven starts
 Tallied 13 tackles (seven solo), 2.5 sacks, two tackles for loss and one pass defensed
 Named team captain as voted on by his teammates
 Placed on injured reserve on Nov. 24 with a knee injury
 9/24 vs. MIA: Started at defensive end and tallied two solo tackles, including his first sack of the season
- 11/8 vs. HOU: Started at defensive end and made four tackles, including a half-sack

2019 (Jaguars)

Appeared in all 16 games, making four starts, during his rookie campaign

- Became the seventh player in franchise history to compile double-digit sacks in a season

 Amassed 44 tackles (31 solo), 11 tackles for loss, 10.5 sacks and two forced fumbles

 Finished the year second on the team with 11 tackles for loss... His 10.5 sacks recorded in 2019 led all NFL rookies and were the most by a rookie in franchise history

- One of five NFL players over the last 10 seasons to post at least 10.0 sacks and multiple forced fumbles in their rookie seasons
 Became the first rookie in Jaguars history to make the Pro Bowl
 10/13 vs. N.O.: Notched two tackles and 1.0 sack, becoming the third player in franchise history to post at least 4.0 sacks through six career games, joining DE Yannick Ngakoue and former DT John Henderson
 10/27 vs. NYJ: Saw action at DE, amassing 2.0 sacks, one tackle for loss and a forced fumble... Became the first Jaguars rookie since DE Yannick Ngakoue in 2016 to post at least 1.0 sack in four straight games
 12/15 at OAK: Saw action at DE and tallied three tackles (two solo), including 1.0 sack, his 10th of the season

Did not miss a game during his four-year career with the Wildcats, playing in all 51 games with 35 starts

Career totals include 220 tackles, 31.5 sacks, 11 forced fumbles, eight passes defensed and two fumble recoveries

Named SEC Defensive Player of the Year, earned consensus First Team All American honors and was honored with the Bronco Nagurski

Award, presented to the nation's top defensive player, as a senior in 2018

Allen's 17.0 sacks in 2018 were the most by an SEC player in a single season since the NCAA started official sack records in 2000, finishing
the season ranked second nationally in sacks (17.0), fourth in forced fumbles (five) and sixth in tackles for loss (21.5)

- He and his wife, Kaitlyn, have two sons, Wesley and Julian Son of Kim Allen and Robert Allen
- Josh's sister, Myisha Hines-Allen, played collegiate basketball at Louisville and is currently a forward for the Washington Mystics, the 2019 WNBA champions
- Uncle, Gregory Hines, played college basketball at Hampton and went on to a 12-year pro career
- Majored in communications

			(JOSH	ALL	EN'S I	NFL RE	GULAR	SEAS	ON DEF	ENS	VE ST	ATIS	TICS											
						T/	ACKLES	S				NTERC	EPT	ONS		0.	FUN	ИΒ			ST			MIS	SC
DATE	TEAM	GP GS	TK	S	Α	TFL	YDS	SK	YDS	QBH	NO	YDS	LG	TD	PD	FF	FR	YDS	TK	S	Α	FF	FR	S	Α
2019	Jaguars	16 4	44	31	13	11	77	10.5	74.0	23	0	0	0	0	0	2	0	0	0	0	0	0	0	0	0
2020	Jaguars	8 7	13	7	6	2	9	2.5	7.0	11	0	0	0	0	1	0	0	0	0	0	0	0	0	0	0
2021	Jaguars	1 1	5	3	2	1	2	1.0	2.0	2	0	0	0	0	0	0	0	0	0	0	0	0	0	0	0
NFL TO	TALS	25 12	62	41	21	14	88	14.0	83.0	36	0	0	0	0	1	2	0	0	0	0	0	0	0	0	0



SINGLE-GAME HIGHS: DEFENSIVE

6 vs. Tampa Bay Buccaneers, Dec 01, 2019 5 at Houston Texans, Sep 12, 2021 **Total Tackles**

...1 more at 5.

2.0 vs. New York Jets, Oct 27, 2019 Sacks

2.0 vs. Tennessee Titans, Sep 19, 2019

Passes Defensed 1 at Los Angeles Chargers, Oct 25, 2020

Forced Fumbles

Tackles For Loss

1 vs. New York Jets, Oct 27, 2019 1 vs. Tennessee Titans, Sep 19, 2019

2 vs. Miami Dolphins, Sep 24, 2020 2 at Cincinnati Bengals, Oct 20, 2019

...1 more at 2.

2021 GAME-BY-GAME REGULAR-SEASON STATISTICS (JAGUARS)

						T	ACKLE	S			II.	ITERC	EPT	IONS	;	0	. FUN	4B			ST			MIS	C		
DATE	OPPONENT	P/S	TK	S	Α	SK	YDS	TFL	YDS	QBH	NO	YDS	LG	TD	PD	FF	FR	YDS	TK	S	Α	FF	FR	S	A	W/L	SCORE
09/12	at Texans	S	5	3	2	1.0	2.0	1	2	2	0	0	0	0	0	0	0	0	0	0	0	0	0	0	0	L	21-37
2021 TC	TALS	1-1	5	3	2	1.0	2.0	1	2	2	0	0	0	0	0	0	0	0	0	0	0	0	0	0	0	0-1	

						T	ACKL	S			11	NTERC	EPTI	ONS		0.	FUN	1B			ST			MIS	C		
DATE	OPPONENT	P/S	TK	S	Α	SK	YDS	TFL	YDS	QBH	NO	YDS	LG	TD	PD	FF	FR	YDS	TK	S	Α	FF	FR	S	Α	W/L	SCORE
09/13	Colts	S	2	0	2	0.0	0.0	0	0	1	0	0	0	0	0	0	0	0	0	0	0	0	0	0	0	W	27-20
09/20	at Titans	S	1	0	1	0.0	0.0	0	0	2	0	0	0	0	0	0	0	0	0	0	0	0	0	0	0	L	30-33
09/24	Dolphins	S	2	2	0	1.0	4.0	2	9	3	0	0	0	0	0	0	0	0	0	0	0	0	0	0	0	L	13-31
10/04	at Bengals	S	2	2	0	1.0	0.0	0	0	1	0	0	0	0	0	0	0	0	0	0	0	0	0	0	0	L	25-33
10/11	at Texans											INA	(CTI	VE												L	14-30
10/18	Lions											INA	CTI	VE												L	16-34
10/25	at Chargers	Р	0	0	0	0.0	0.0	0	0	1	0	0	0	0	1	0	0	0	0	0	0	0	0	0	0	L	29-39
11/08	Texans	S	4	1	3	0.5	3.0	0	0	2	0	0	0	0	0	0	0	0	0	0	0	0	0	0	0	L	25-27
11/15	at Packers	S	2	2	0	0.0	0.0	0	0	1	0	0	0	0	0	0	0	0	0	0	0	0	0	0	0	L	20-24
11/22	Steelers	S	0	0	0	0.0	0.0	0	0	0	0	0	0	0	0	0	0	0	0	0	0	0	0	0	0	L	3-27
11/29	Browns										11	NJURE	D RE	SER	VE											L	25-27
12/06	at Vikings										11	NJURE	D RE	SER	VE											L	24-27+
12/13	Titans										11	NJURE	D RE	SER	VE											L	10-31
12/20	at Ravens										11	NJURE	D RE	SER	VE											L	14-40
12/27	Bears										11	NJURE	D RE	SER	VE											L	17-41
01/03	at Colts										11	NJURE	D RE	SER	VE											L	14-28
2020 TC	TALS	8-7	13	7	6	2.5	7.0	2	9	11	0	0	0	0	1	0	0	0	0	0	0	0	0	0	0	1-15	

^{+ -} Overtime



BEN BARTCH | 78



POSITION: OFFENSIVE LINEMAN HT: 6-6 WT: 315 DOB: 7-22-1998 COLLEGE: ST. JOHN'S (MINN.) HOMETOWN: DAYTON, ORE.

ACQ: D4-'20 **EXP:** 2nd YEAR

KEY TRANSACTIONS

Originally drafted by Jacksonville in the fourth round (116th overall) of the 2020 draft

2021 (Jaguars)

• 9/12 at HOU: Saw action on special teams

2020 (Jaguars)

- Saw action in 13 games as a rookie on the offensive line, making one start... Part of an offensive line that helped rookie RB James Robinson tally the most scrimmage yards (1,414), and the second-most rushing yards (1,070), by an undrafted rookie in NFL history 10/18 vs. DET: Saw action at right guard after OL A.J. Cann exited the game with a shoulder injury and on special teams
- 12/13 vs. TEN: Made his first career start at left guard

COLLEGE

- Began his collegiate career as a tight end prior to moving to left tackle Started 14 games at left tackle as a senior and earned First-Team All-Minnesota Intercollegiate Athletic Conference honors and was named a Division III All-American
- Became the first player from St. John's (Minn.) drafted since 1974 and the first player to be drafted from the Minnesota Intercollegiate Athletic Conference since 2003
 Also competed on St. John's track and field team in shot put and the discus
- Named to the 2019 Allstate American Football Coaches Association (AFCA) Good Works Team, an award established to recognize a select group of college football players who have made a commitment to service and enriching the lives of others

- In an effort to gain weight after moving to the offensive line, consumed a protein shake daily of seven scrambled eggs, a tub of cottage cheese, quick grits, peanut butter, bananas and gatorade while in college
 Studied in South Africa during the spring of 2019, where he served as a computer lab tutor for children ages kindergarten-seventh grade at Seyisi Primary School (New Brighton, South Africa)
 Volunteered with Catholic Charities' Meals on Wheels in fall of 2018 in nearby St. Joseph, Minn. and served as an after-school tutor for a sixth-grade student at All Saints Academy
- Volunteered at Newman, the Roman Catholic parish at the University of Wisconsin-Eau Claire's Ecumenical Religious Center, in 2017 and 2018 when visiting his grandmother during breaks in the academic year
- Majored in pyschology and has an interest in sports psychology and mental skills training

				BEN BARTCH'S NFL REGULAR SEASON STATISTICS
DATE	TEAM	GP	GS	
2020	Jaguars	13	1	
2021	Jaguars	1	0	
NFL TO	TALS	14	1	

DATE	OPPONENT	P/S	W/L	SC
09/12	at Texans	Р	L	2
2021 TO	ΓALS	1-0	0-1	



DATE	OPPONENT	P/S		W/L	SCORE
09/13	Colts	Р		W	27-20
09/20	at Titans	Р		L	30-33
09/24	Dolphins	Р		L	13-31
10/04	at Bengals	Р		L	25-33
10/11	at Texans	Р		L	14-30
10/18	Lions	Р		L	16-34
10/25	at Chargers	Р		L	29-39
11/08	Texans	Р		L	25-27
11/15	at Packers	Р		L	20-24
11/22	Steelers	Р		L	3-27
11/29	Browns	Р		L	25-27
12/06	at Vikings	Р		L	24-27+
12/13	Titans	S		L	10-31
12/20	at Ravens		RESERVE/COVID-19	L	14-40
12/27	Bears		RESERVE/COVID-19	L	17-41
01/03	at Colts		RESERVE/COVID-19	L	14-28
2020 TO	TALS	13-1		1-15	

^{+ -} Overtime



C.J. BEATHARD



COLLEGE: IOWA

HOMETOWN: FRANKLIN, TENN.

ACQ: UFA (S.F.)-'21 **EXP:** 5th YEAR





Originally drafted by San Francisco in the third round (107th overall) in the 2017 Draft

Signed by Jacksonville as an unrestricted free agent on 3/24/21

PRO

2021 (Jaguars)

• 9/12 at HOU: Did not play

2020 (49ers)

Appeared in six games (two starts) and completed 66 of 104 attempts for 787 yards and six TDs.

2019 (49ers)

Did not play

2018 (49ers)

- Played in six games (five starts) and completed 102 of 169 attempts for 1,252 yards and eight TDs
 9/30 at LAC: Completed 23 of 37 attempts for 298 yards and tied his career high with two TDs

2017 (49ers)

- Played in seven games (five starts) and completed 123 of 224 attempts for 1,430 yards and four TDs. Set the single-season franchise record for attempts (224), completions (123) and passing yards (1,430) by a rookie quarterback
- Added 26 carries for 136 yards and three TDs rushing
- His three rushing TDs set the single-season franchise record for rushing TDs by a rookie quaterback

COLLEGE

- In four seasons with Iowa, played in 41 games (28 starts) and completed 454 of 782 attempts for 5,562 yards, 40 TDs and 19 INTs Finished his collegiate career ranked sixth in school history in career TD passes (40), seventh in completions (454) and attempts (782) and eighth in passing yards (5,562)

- In 2016, was named a captain and earned Academic All-Big Ten and honorable mention All-Big Ten honors
 As a junior, was named the team's Most Valuable Player (offense) and was named a captain
 Also earned Second-Team All-Big Ten honors, the "Extra Heartbeat" Award (offense) and Players' Choice Award (offense)

PERSONAL

- Attended Battle Ground Academy (Franklin, Tenn.) and led the state of Tennessee in passing yards, completions and TDs as a junior and
- Earned first-team all-state honors and was runner-up for "Mr. Football Award" in Tennessee as a senior Named first-team all-region and region MVP as a junior and senior Four-year letterman in both football and baseball

- Born Casey Jarrett Beathard
- Majored in leisure studies (recreation and sport business) at lowa

				C.J. BEA1	THARD'S NF	L REGULAR	SEASON PA	ASSING STA	ATISTICS					
DATE	TEAM	GP	GS	ATT.	CMP.	PCT.	YDS	AVG.	TD	INT.	LG	SK	LST	RATE
2017	49ers	7	5	224	123	54.9	1,430	6.4	4	6	83t	19	141	69.2
2018	49ers	6	5	169	102	60.4	1,252	7.4	8	7	82t	18	156	81.8
2019	49ers	0	0	0	0	0.0	0	0.0	0	0	0	0	0	0.0
2020	49ers	6	2	104	66	63.5	787	7.6	6	0	49t	9	71	105.7
2021	Jaguars	0	0	0	0	0.0	0	0.0	0	0	0	0	0	0.0
TOTAL:	S	19	12	497	291	58.6	3,469	7.0	18	13	83T	46	368	81.1

				C.J. BI	EATHARD'S	NFL POSTS	EASON PAS	SSING STAT	ISTICS					
DATE	TEAM	GP	GS	ATT.	CMP.	PCT.	YDS	AVG.	TD	INT.	LG	SK	LST	RATE
2019	49ers	0	0	0	0	0.0	0	0.0	0	0	0	0	0	0.0
TOTALS	5	0	0	0	0	0.0	0	0.0	0	0	0	0	0	0.0



		C.J. BEATH	ARD'S N	FL REGULAR SEASON RUSHING S	TATISTICS	
DATE	TEAM	NO.	YDS.	AVG.	LG	TD
2017	49ers	26	136	5.2	16	3
2018	49ers	19	69	3.6	13	1
2019	49ers	0	0	0.0	0	0
2020	49ers	6	28	4.7	17	0
2021	Jaguars	0	0	0.0	0	0
TOTALS		51	233	4.6	17	4

		C.J. BE	ATHARD'S	NFL POSTSEASON RUSHING STA	TISTICS	
DATE	TEAM	NO.	YDS.	AVG.	LG	TD
2019	49ers	0	0	0.0	0	0
TOTALS		0	0	0.0	0	0

	C.J. BEATHARD'S NFL REGULAR SEASON PASSING/RUSHING STATISTICS																		
								PASS	ING							RU:	SHING		
DATE	TEAM	GP	GS	ATT.	CMP.	PCT.	YDS	AVG.	TD	INT.	LG	SK	LST	RATE	NO.	YDS.	AVG.	LG	TD
2017	49ers	7	5	224	123	54.9	1,430	6.4	4	6	83t	19	141	69.2	26	136	5.2	16	3
2018	49ers	6	5	169	102	60.4	1,252	7.4	8	7	82t	18	156	81.8	19	69	3.6	13	1
2019	49ers	0	0	0	0	0.0	0	0.0	0	0	0	0	0	0.0	0	0	0.0	0	0
2020	49ers	6	2	104	66	63.5	787	7.6	6	0	49t	9	71	105.7	6	28	4.7	17	0
2021	Jaguars	0	0	0	0	0.0	0	0.0	0	0	0	0	0	0.0	0	0	0.0	0	0
TOTALS	5	19	12	497	291	58.6	3,469	7.0	18	13	83T	46	368	81.1	51	233	4.6	17	4

	C.J. BEATHARD'S NFL POSTSEASON PASSING/RUSHING STATISTICS																			
	PASSING														RUSHING					
DATE	TEAM	GP	GS	ATT.	CMP.	PCT.	YDS	AVG.	TD	INT.	LG	SK	LST	RATE	NO.	YDS.	AVG.	LG	TD	
2019	49ers	0	0	0	0	0.0	0	0.0	0	0	0	0	0	0.0	0	0	0.0	0	0	
TOTALS	5	0	0	0	0	0.0	0	0.0	0	0	0	0	0	0.0	0	0	0.0	0	0	

SINGLE-GAME HIGHS: QUARTERBACK

Pass Attempts	54 vs. Arizona Cardinals, Oct 07, 2018	Passer Rating	125.4 at Arizona Cardinals, Dec 26, 2020
•	51 vs. Arizona Cardinals, Nov 05, 2017	•	123.4 vs. New York Giants, Nov 12, 2017
Pass Completions	34 vs. Arizona Cardinals, Oct 07, 2018	Rush Attempts	7 at Los Angeles Chargers, Sep 30, 2018
	25 vs. Seattle Seahawks, Jan 03, 2021		6 vs. Seattle Seahawks, Nov 26, 2017
Yards Passing	349 vs. Arizona Cardinals, Oct 07, 2018		1 more at 6.
	298 at Los Angeles Chargers, Sep 30, 2018	Rushing Yards	40 at Philadelphia Eagles, Oct 29, 2017
TD Passes	3 at Arizona Cardinals, Dec 26, 2020		30 vs. Dallas Cowboys, Oct 22, 2017
	2 at Green Bay Packers, Oct 15, 2018	Longest Runs	17 at Arizona Cardinals, Dec 26, 2020
	3 more at 2.		16 vs. Dallas Cowboys, Oct 22, 2017
Long Passes	83t vs. New York Giants, Nov 12, 2017	Rushing TDs	1 vs. Arizona Cardinals, Oct 07, 2018
	82t at Los Angeles Chargers, Sep 30, 2018		1 vs. New York Giants, Nov 12, 2017
Completion Percentage	76.0 vs. New York Giants, Nov 12, 2017		2 more at 1.
	73.7 vs. Philadelphia Fagles, Oct 04, 2020		

300-YARD PASSING GAMES (1): REGULAR SEASON

DATE	TEAM	NO.	YDS.	AVG.	LG	TD
10/07/18	CARDINALS	3/4	3//9	10.3	45	2

	PASSING RUSHING																		
DATE	OPPONENT	P/S	ATT	CMP	YDS	PCT	Y/A	Y/C	TD	INT	LG	SK/YD	RATE	ATT	YDS	LG	TD	W/L	SCORE
09/12	at Texans							DID N	OT PL	AY (NO	N-INJ	URY)						L	21-37
2021 TO	OTALS	0-0	0	0	0	0.0	0.0	0.0	0	0	0	0/0	0.0	0	0	0	0	0-1	



							Р	ASSING							RUSHIN	1G			
DATE	OPPONENT	P/S	ATT	CMP	YDS	PCT	Y/A	Y/C	TD	INT	LG	SK/YD	RATE	ATT	YDS	LG	TD	W/L	SCORE
09/13	Cardinals							(ON INA	ACTIVE	LIST							L	20-24
09/20	at Jets							(NI NC	ACTIVE	LIST							W	31-13
09/27	at Giants							DID NO	OT PL	AY (NC	N-INJ	URY)						W	36-9
10/04	Eagles	Р	19	14	138	73.7	7.3	9.9	0	0	20	1/9	93.8	0	0	0	0	L	20-25
10/11	Dolphins	Р	18	9	94	50.0	5.2	10.4	1	0	19t	2/20	84.0	0	0	0	0	L	17-43
10/18	Rams							(NI NC	ACTIVE	LIST							W	24-16
10/25	at Patriots							(NI NC	ACTIVE	LIST							W	33-6
11/01	at Seahawks							(NI NC	ACTIVE	LIST							L	27-37
11/05	Packers							DID NO	OT PL	AY (NC	N-INJ	URY)						L	17-34
11/15	at Saints	Р	1	0	0	0.0	0.0	0.0	0	0	0	0/0	39.6	0	0	0	0	L	13-27
11/29	at Rams							DID NO	OT PL	AY (NC	N-INJ	URY)						W	23-20
12/07	Bills							DID NO	OT PL	AY (NC	N-INJ	URY)						L	24-34
12/13	Washington							DID NO	OT PL	AY (NC	N-INJ	URY)						L	15-23
12/20	at Cowboys	Р	7	5	100	71.4	14.3	20.0	1	0	49t	0/0	153.3	0	0	0	0	L	33-41
12/26	at Cardinals	S	22	13	182	59.1	8.3	14.0	3	0	27	3/11	125.4	3	18	17	0	W	20-12
01/03	Seahawks	S	37	25	273	67.6	7.4	10.9	1	0	45	3/31	98.1	3	10	7	0	L	23-26
2020 TO	TALS	6-2	104	66	787	63.5	7.6	11.9	6	0	49T	9/71	105.7	6	28	17	0	6-10	



MALCOM BROWN 90



POSITION: DEFENSIVE TACKLE HT: 6-2 WT: 330 DOB: 2-2-1994

COLLEGE: TEXAS

HOMETOWN: BRENHAM, TEXAS

ACQ: T (N.O.) -'21 **EXP:** 7th YEAR

KEY TRANSACTIONS

Originally selected by the Patriots in the first round (32nd overall) of the 2015 NFL draft

Agreed to terms with the New Orleans Saints on a three-year contract on 3/14/19 Acquired by Jacksonville in a trade with the Saints on 3/17/21

PRO

2021 (Jaguars)

• 9/12 at HOU: Started at defensive tackle and tied a career-high with seven total tackles in his Jaguars debut

2020 (Saints)

- Started and played in 13 games, finished the year with 27 total tackles, 1.0 sack and two QB hits
- 11/15 vs. S.F.: Started and recorded his first sack of the season along with one solo tackle
 10/25 vs. CAR: Started and made one solo tackle in a run-stopping effort where New Orleans allowed only 37 yards rushing on 14 carries (2.6 avg.)

2019 (Saints)

- Started all 16 games, recorded 34 tackles (18 solo), 2.0 sacks, one pass defensed and one fumble recovery
 11/24 vs. CAR: Recorded season-high five tackles (two solo) in the fourth quarter of come-from-behind win
- 12/29 at CAR: Had two tackles (one solo) and one fumble recovery

2018 (Patriots)

- Appeared in 15 games with 14 starts posting 39 tackles (19 solo) and one fumble recovery

 12/23 vs. BUF: Made two tackles while also adding a key fumble recovery late in the third quarter that ended a scoring opportunity

2017 (Patriots)

- Started 12-of-13 regular-season games he played in and compiled 49 tackles and 2.5 sacks
- Started all three postseason contests and posted 12 tackles
- 12/3 at BUF: Started at defensive tackle and finished second on the team with a season-high tying seven tackles, while adding a half sack
- 2/4/18 vs. PHI: Started at defensive tackle and finished with six tackles in Super Bowl LII

2016 (Patriots)

- Played in all 16 regular-season games with 13 starts and tallied 50 tackles, 3.0 sacks, one forced fumble and one safety
- Started all three postseason contests and posted 11 tackles and 1.0 sack 11/13 vs. SEA: Recorded five total tackles and one forced fumble
- 1/14/17 vs. HOU: Sacked Brock Osweiller for a 9-yard loss in Divisional Round win

2015 (Patriots)

- Played in all 16 regular season games with 12 starts and led Patriots rookies with 48 tackles, 3.0 sacks and two fumble recoveries
- 9/10 vs. PIT: Made NFL debut in the win starting at defensive tackle and posting his first career sack
- 11/15 at NYG: Started at defensive tackle and posted a season-high seven tackles in the win

- At Texas, started 26-of-39 games over his three-year career and finished with 165 tackles, 8.5 sacks, 29 tackles for loss, two forced fumbles, two fumble recoveries and six passes defensed
- A consensus First-Team Big-12 and All America selection as junior in 2014, became first defensive tackle to lead Longhorns in sacks (5.5) and tackles for loss (13) since 1984

PERSONAI

- Was a high school All-American at Brenham High School and was rated as the second-best defensive tackle in the nation by ESPNU Three-year starter who tallied 125 tackles, 66 tackles for loss, 91 quarterback hits, 24.0 sacks, nine forced fumbles and four fumble recoveries, helping Brenham post a 34-5 record over his final three seasons
- Also lettered in basketball and track and field



					COM	BROW	N'S N	FL REG	GULAR	SEASI	ON DE	ENS	VE ST	ATIS	TICS											
							TAC	KLES				П	NTERC	EPT	ONS		0.	. FUN	4B			ST			MI:	SC
DATE	TEAM	GP	GS	TK	S	Α	TFL	YDS	SK	YDS	QBH	Ю	YDS	LG	TD	PD	FF	FR	YDS	TK	S	Α	FF	FR	S	Α
2015	Patriots	16	12	48	31	17	6	25	3.0	17.0	5	0	0	0	0	0	0	2	0	0	0	0	0	0	0	0
2016	Patriots	16	13	50	24	26	4	28	3.0	28.0	5	0	0	0	0	0	1	0	0	0	0	0	0	0	0	0
2017	Patriots	13	12	49	29	20	4	24	2.5	18.5	5	0	0	0	0	0	0	0	0	0	0	0	0	0	0	0
2018	Patriots	15	14	39	19	20	0	0	0.0	0.0	1	0	0	0	0	0	0	1	0	0	0	0	0	0	0	0
2019	Saints	16	16	34	18	16	6	24	2.0	11.0	5	0	0	0	0	1	0	1	0	0	0	0	0	0	0	0
2020	Saints	13	13	27	9	18	3	11	1.0	10.0	2	0	0	0	0	0	0	0	0	0	0	0	0	0	0	0
2021	Jaguars	1	1	7	4	3	0	0	0.0	0.0	0	0	0	0	0	0	0	0	0	0	0	0	0	0	0	0
NFL TO	TALS	90	81	254	134	120	23	112	11.5	84.5	23	0	0	0	0	1	1	4	0	0	0	0	0	0	0	0

				N	MALC	OM E	ROWI	N'S NF	L POS	STSEAS	SON DE	FENS	IVE S1	ATIS	TICS											
							TA	CKLES	;				NTERC	EPTI	ONS		0.	. FUN	ИB			ST			MIS	SC
DATE	TEAM	GP	GS	TK	S	Α	TFL	YDS	SK	YDS	QBH	NO	YDS	LG	TD	PD	FF	FR	YDS	TK	S	Α	FF	FR	S	Α
2015	Patriots	2	2	6	2	4	0	0	0.0	0.0	0	0	0	0	0	0	0	0	0	0	0	0	0	0	0	0
2016	Patriots	3	3	11	5	6	2	10	1.0	9.0	1	0	0	0	0	0	0	0	0	0	0	0	0	0	0	0
2017	Patriots	3	3	12	6	6	0	0	0.0	0.0	0	0	0	0	0	0	0	0	0	0	0	0	0	0	0	0
2018	Patriots	3	2	4	1	3	0	0	0.0	0.0	0	0	0	0	0	0	0	0	0	0	0	0	0	0	0	0
2019	Saints	1	1	2	0	2	0	0	0.5	3.0	1	0	0	0	0	0	0	0	0	0	0	0	0	0	0	0
2020	Saints	2	2	3	2	1	0	0	0.0	0.0	0	0	0	0	0	0	0	0	0	0	0	0	0	0	0	0
NFL TO	TALS	14	13	38	16	22	2	10	1.5	12.0	2	0	0	0	0	0	0	0	0	0	0	0	0	0	0	0

SINGLE-GAME HIGHS: DEFENSIVE

Total Tackles Fumble Recoveries 1 at Carolina Panthers, Dec 29, 2019 7 at Houston Texans, Sep 12, 2021 1 vs. Buffalo Bills, Dec 23, 2018

7 at Pittsburgh Steelers, Dec 17, 2017 ...3 more at 7.

2 vs. Carolina Panthers, Nov 24, 2019 Sacks 2.0 at Cleveland Browns, Oct 09, 2016 **Tackles For Loss**

1.0 at Tampa Bay Buccaneers, Nov 08, 2020 2 vs. Dallas Cowboys, Sep 29, 2019

Safeties

...2 more at 1.

1 vs. Baltimore Ravens, Dec 12, 2016

...8 more at 1.0. ...3 more at 2.

Passes Defensed 1 at Tennessee Titans, Dec 22, 2019 Forced Fumbles 1 vs. Seattle Seahawks, Nov 13, 2016

0.5 vs. Minnesota Vikings, Jan 05, 2020

SINGLE-GAME HIGHS - POSTSEASON: DEFENSIVE

Total Tackles Tackles For Loss 6 vs. Philadelphia Eagles, Feb 04, 2018 1 vs. Pittsburgh Steelers, Jan 22, 2017

6 vs. Houston Texans, Jan 14, 2017 1 vs. Houston Texans, Jan 14, 2017 Sacks 1.0 vs. Houston Texans, Jan 14, 2017

2021 GAME-BY-GAME REGULAR-SEASON STATISTICS (JAGUARS)

						T/	ACKLE	S			١N	ITERC	EPT	ONS		0.	FUN	1B			ST			MIS	С		
DATE	OPPONENT	P/S	TK	S	Α	SK	YDS	TFL	YDS	QBH	NO	YDS	LG	TD	PD	FF	FR	YDS	TK	S	Α	FF	FR	S	Α	W/L	SCORE
09/12	at Texans	S	7	4	3	0.0	0.0	0	0	0	0	0	0	0	0	0	0	0	0	0	0	0	0	0	0	L	21-37
2021 TC	TALS	1-1	7	4	3	0.0	0.0	0	0	0	0	0	0	0	0	0	0	0	0	0	0	0	0	0	0	0-1	

2020 GAME-BY-GAME REGULAR-SEASON STATISTICS (SAINTS)


						T/	ACKLE	S			11	NTERC	ЕРТ	ONS		0.	FUN	1B			SΤ			MIS	С		
DATE	OPPONENT	P/S	TK	S	Α	SK	YDS	TFL	YDS	QBH	NO	YDS	LG	TD	PD	FF	FR	YDS	TK	S	Α	FF	FR	S	Α	W/L	SCORE
09/13	Buccaneers	S	0	0	0	0.0	0.0	0	0	0	0	0	0	0	0	0	0	0	0	0	0	0	0	0	0	W	34-23
09/21	at Raiders	S	3	2	1	0.0	0.0	0	0	0	0	0	0	0	0	0	0	0	0	0	0	0	0	0	0	L	24-34
09/27	Packers	S	2	0	2	0.0	0.0	0	0	0	0	0	0	0	0	0	0	0	0	0	0	0	0	0	0	L	30-37
10/04	at Lions	S	1	0	1	0.0	0.0	0	0	0	0	0	0	0	0	0	0	0	0	0	0	0	0	0	0	W	35-29
10/12	Chargers	S	4	1	3	0.0	0.0	0	0	0	0	0	0	0	0	0	0	0	0	0	0	0	0	0	0	W	30-27+
10/25	Panthers	S	1	1	0	0.0	0.0	0	0	0	0	0	0	0	0	0	0	0	0	0	0	0	0	0	0	W	27-24
11/01	at Bears	S	4	0	4	0.0	0.0	0	0	0	0	0	0	0	0	0	0	0	0	0	0	0	0	0	0	W	26-23+
11/08	at Buccaneers	S	1	1	0	1.0	10.0	1	10	1	0	0	0	0	0	0	0	0	0	0	0	0	0	0	0	W	38-3
11/15	49ers	S	3	1	2	0.0	0.0	1	0	0	0	0	0	0	0	0	0	0	0	0	0	0	0	0	0	W	27-13
11/22	Falcons	S	1	0	1	0.0	0.0	0	0	1	0	0	0	0	0	0	0	0	0	0	0	0	0	0	0	W	24-9
11/29	at Broncos	S	3	2	1	0.0	0.0	0	0	0	0	0	0	0	0	0	0	0	0	0	0	0	0	0	0	W	31-3
12/06	at Falcons	S	1	0	1	0.0	0.0	0	0	0	0	0	0	0	0	0	0	0	0	0	0	0	0	0	0	W	21-16
12/13	at Eagles										0	N INAC	CTIV	E LIS	T											L	21-24
12/20	Chiefs										0	N INAC	CTIV	E LIS	Т											L	29-32
12/25	Vikings											INA	CTIV	/E												W	52-33
01/03	at Panthers	S	3	1	2	0.0	0.0	1	1	0	0	0	0	0	0	0	0	0	0	0	0	0	0	0	0	W	33-7
2020 TO	OTALS	13-13	27	9	18	1.0	10.0	3	11	2	0	0	0	0	0	0	0	0	0	0	0	0	0	0	0	12-4	

+ - Overtime



2020 GAME-BY-GAME POSTSEASON STATISTICS (SAINTS)

						I	ACKL	S			11	NTERC	EPTI	ONS	;	0.	FUN	1B			ST			MIS	C		
DATE	OPPONENT	P/S	TK	S	Α	SK	YDS	TFL	YDS	QBH	NO	YDS	LG	TD	PD	FF	FR	YDS	TK	S	Α	FF	FR	S	Α	W/L	SCORE
01/10	Bears	S	3	2	1	0.0	0.0	0	0	0	0	0	0	0	0	0	0	0	0	0	0	0	0	0	0	W	21-9
01/17	Buccaneers	S	0	0	0	0.0	0.0	0	0	0	0	0	0	0	0	0	0	0	0	0	0	0	0	0	0	L	20-30
2020 TC	TALS	2-2	3	2	1	0.0	0.0	0	0	0	0	0	0	0	0	0	0	0	0	0	0	0	0	0	0	1-1	

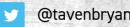


TAVEN BRYAN | 93

POSITION: DEFENSIVE LINEMAN

HOMETOWN: CASPER, WYO.

HT: 6-5 WT: 295 DOB: 3-11-1996






@tavenbryan93



@tavenb



EXP: 4th YEAR

KEY TRANSACTIONS

Originally drafted by Jacksonville in the first round (29th overall) of the 2018 draft

COLLEGE: FLORIDA

PRO

2021 (Jaguars)

• 9/12 at HOU: Recorded two total tackles and one QB hit at defensive tackle

ACQ: D1-'18

2020 (Jaguars)

- Saw action in all 16 games on the season, starting nine, and totaled 18 tackles (10 solo), three tackles for loss and a half sack
- 10/11 at HOU: Started at defensive tackle and posted three tackles, including one tackle for loss
- 10/25 at LAC: Started at defensive tackle and collected two tackles, including a half-sack

2019 (Jaguars)

- Saw action in all 16 games on the season, starting eight and tallied 33 tackles (18 solo), five tackles for loss, 2.0 sacks, one forced fumble and one pass defensed
- 9/19 vs. TEN: Saw action at defensive tackle, amassing three tackles (two solo) and 1.0 sack, the second of his career
- 10/20 at CIN: Saw action at defensive tackle, posting three tackles (two solo)... His pressure on QB Andy Dalton led to DE Yannick Ngakoue's pick six 12/29 vs. IND: Started at defensive tackle tallying four tackles (three solo), 1.0 sack, one pass defensed and one forced fumble

2018 (Jaguars)

- Saw action in all 16 games during his rookie campaign, making one start... Amassed 20 tackles (13 solo), three tackles for loss and 1.0
- 12/6 at TEN: Made his first career start at defensive tackle and recorded three tackles
- 12/30 at HOU: Recorded 1.0 sack, the first of his career

- Appeared in 36 games with 14 starts
- Named Associated Press All-SEC Second Team after his junior year
- Career totals include 67 tackle (31 solo), 10.5 tackles for loss, 5.5 sacks, two forced fumbles and three fumble recoveries

PERSONAL

- Father, Brandy, spent four years as a Navy SEAL Has one sister, Chelcey
- Walk-up song in Arlington, Texas after being selected was "Hail To The King" by Avenged Sevenfold Youth football team in Wyoming was nicknamed the 'Jaguars'
- Nickname: Wyoming Wildman
- Attended Notrona County (Wyo.) High School and helped lead the team to a 41-6 record in his final three seasons, including back-to-back state titles in 2012 and 2013
- Unanimously selected as the 2013 Conference Defensive Player of the Year

				T/	VEN	BRY	AN'S	NFL RI	EGUL!	AR SEA	SON D	EFEN	SIVE S	STATI	STIC	S										
							TA	CKLES	;				NTERO	EPT	ONS		0	. FUN	1B			ST			MIS	SC
DATE	TEAM	GP	GS	TK	S	Α	TFL	YDS	SK	YDS	QBH	NO	YDS	LG	TD	PD	FF	FR	YDS	TK	S	Α	FF	FR	S	Α
2018	Jaguars	16	1	20	13	7	3	9	1.0	4.0	2	0	0	0	0	0	0	0	0	0	0	0	0	0	0	0
2019	Jaguars	16	8	33	18	15	5	22	2.0	16.0	9	0	0	0	0	1	1	0	0	0	0	0	0	0	0	0
2020	Jaguars	16	8	18	10	8	3	4	0.5	1.0	5	0	0	0	0	0	0	0	0	0	0	0	0	0	0	0
2021	Jaguars	1	0	2	2	0	0	0	0.0	0.0	1	0	0	0	0	0	0	0	0	0	0	0	0	0	0	0
NFL TO	TALS	49	17	73	43	30	11	35	3.5	21.0	17	0	0	0	0	1	1	0	0	0	0	0	0	0	0	0

SINGLE-GAME HIGHS: DEFENSIVE

Total Tackles 4 vs. Indianapolis Colts, Dec 29, 2019 4 at Atlanta Falcons, Dec 22, 2019

...1 more at 4.

Sacks 1.0 vs. Indianapolis Colts, Dec 29, 2019 1.0 vs. Tennessee Titans, Sep 19, 2019

...1 more at 1.0.

Passes Defensed 1 vs. Indianapolis Colts, Dec 29, 2019 Forced Fumbles Tackles For Loss 1 vs. Indianapolis Colts, Dec 29, 2019 2 at Indianapolis Colts, Nov 17, 2019 1 at Los Angeles Chargers, Oct 25, 2020

...8 more at 1.



						T.	ACKL	ES			١N	ITERC	EPT	IONS	;	0	. FUN	4B			ST			MIS	SC		
DATE	OPPONENT	P/S	TK	S	Α	SK	YDS	TFL	YDS	QBH	NO	YDS	LG	TD	PD	FF	FR	YDS	TK	S	Α	FF	FR	S	Α	W/L	SCORE
09/12	at Texans	Р	2	2	0	0.0	0.0	0	0	1	0	0	0	0	0	0	0	0	0	0	0	0	0	0	0	L	21-37
2021 TO	TALS	1-0	2	2	0	0.0	0.0	0	0	1	0	0	0	0	0	0	0	0	0	0	0	0	0	0	0	0-1	

						TA	CKLE	S			11	NTERC	EPT	ONS		0.	FUN	1B			ST			MIS	С		
DATE	OPPONENT	P/S	TK	S	Α	SK	YDS	TFL	YDS	QBH	NO	YDS	LG	TD	PD	FF	FR	YDS	TK	S	Α	FF	FR	S	Α	W/L	SCORE
09/13	Colts	S	0	0	0	0.0	0.0	0	0	1	0	0	0	0	0	0	0	0	0	0	0	0	0	0	0	W	27-20
09/20	at Titans	S	1	1	0	0.0	0.0	0	0	1	0	0	0	0	0	0	0	0	0	0	0	0	0	0	0	L	30-33
09/24	Dolphins	S	0	0	0	0.0	0.0	0	0	1	0	0	0	0	0	0	0	0	0	0	0	0	0	0	0	L	13-31
10/04	at Bengals	S	2	1	1	0.0	0.0	0	0	1	0	0	0	0	0	0	0	0	0	0	0	0	0	0	0	L	25-33
10/11	at Texans	S	3	2	1	0.0	0.0	1	1	0	0	0	0	0	0	0	0	0	0	0	0	0	0	0	0	L	14-30
10/18	Lions	S	1	1	0	0.0	0.0	1	0	0	0	0	0	0	0	0	0	0	0	0	0	0	0	0	0	L	16-34
10/25	at Chargers	S	2	1	1	0.5	1.0	1	3	1	0	0	0	0	0	0	0	0	0	0	0	0	0	0	0	L	29-39
11/08	Texans	Р	2	1	1	0.0	0.0	0	0	0	0	0	0	0	0	0	0	0	0	0	0	0	0	0	0	L	25-27
11/15	at Packers	S	1	0	1	0.0	0.0	0	0	0	0	0	0	0	0	0	0	0	0	0	0	0	0	0	0	L	20-24
11/22	Steelers	Р	1	1	0	0.0	0.0	0	0	0	0	0	0	0	0	0	0	0	0	0	0	0	0	0	0	L	3-27
11/29	Browns	Р	2	1	1	0.0	0.0	0	0	0	0	0	0	0	0	0	0	0	0	0	0	0	0	0	0	L	25-27
12/06	at Vikings	Р	0	0	0	0.0	0.0	0	0	0	0	0	0	0	0	0	0	0	0	0	0	0	0	0	0	L	24-27+
12/13	Titans	Р	1	0	1	0.0	0.0	0	0	0	0	0	0	0	0	0	0	0	0	0	0	0	0	0	0	L	10-31
12/20	at Ravens	Р	1	0	1	0.0	0.0	0	0	0	0	0	0	0	0	0	0	0	0	0	0	0	0	0	0	L	14-40
12/27	Bears	Р	1	1	0	0.0	0.0	0	0	0	0	0	0	0	0	0	0	0	0	0	0	0	0	0	0	L	17-41
01/03	at Colts	Р	0	0	0	0.0	0.0	0	0	0	0	0	0	0	0	0	0	0	0	0	0	0	0	0	0	L	14-28
2020 TO	OTALS	16-8	18	10	8	0.5	1.0	3	4	5	0	0	0	0	0	0	0	0	0	0	0	0	0	0	0	1-15	

^{+ -} Overtime



TYSON CAMPBELL 32



POSITION: CORNERBACK

HT: 6-1 WT: 195 DOB: 3-17-2000

COLLEGE: GEORGIA

HOMETOWN: MIRAMAR, FLA.

ACQ: D2-'21 EXP: R

@tysoncampbell



@tysoncampbell

KEY TRANSACTIONS:

Originally drafted by Jacksonville in the second round (33rd overall) in the 2021 draft

PRO

2021 (Jaguars)

• 9/12 at HOU: Saw action at nickel corner in his NFL debut... Recorded two tackles (two solo)

2020

Started at cornerback in all 10 games
 Finished his final year at Georgia with 29 total tackles, 2.5 tackles for loss and a team-high five passes defensed
 11/28 at South Carolina: Recorded an interception and returned it 40 yards in 45-16 victory

2019

Played in nine of 14 games, including three starts
Recorded 15 total tackles and four passes defensed
11/30 at Georgia Tech: Recovered a fumbled punt in the endzone for a touchdown in 52-7 win

2018

Started at cornerback in 11 of 14 games

Had 45 total tackles with one pass defensed

• 9/22 at Missouri: Forced, recovered and returned a first-quarter fumble for a 64-yard touchdown

2A state champion in the 100 meters and 200 meters
Led American Heritage High School to a 50-5 record, including undefeated seasons as state champions in his junior and senior campaigns
Favorite artist is Rod Wave

				TYS	ON	CAN	APBEL	L'S NF	l REE	ULAR	SEASO		ENSIV	E ST	ATIS	TICS										
							T/	ACKLE	S				NTERO	EPT	ONS	,	0	. FUN	1B			ST			MIS	SC
DATE	TEAM	GP	GS	TK	S	Α	TFL	YDS	SK	YDS	QBH	NO	YDS	LG	TD	PD	FF	FR	YDS	TK	S	Α	FF	FR	S	Α
2021	Jaguars	1	0	2	2	0	0	0	0.0	0.0	0	0	0	0	0	0	0	0	0	0	0	0	0	0	0	0
NFL TO	TALS	1	0	2	2	0	0	0	0.0	0.0	0	0	0	0	0	0	0	0	0	0	0	0	0	0	0	0

SINGLE-GAME HIGHS: DEFENSIVE

Total Tackles 2 at Houston Texans, Sep 12, 2021

						T	ACKLE	S			11	ITERC	EPT	ONS		0.	. FUN	1B			ST			MIS	C		
DATE OPPO	NENT P/S	1	ГК	S	Α	SK	YDS	TFL	YDS	QBH	NO	YDS	LG	TD	PD	FF	FR	YDS	TK	S	Α	FF	FR	S	Α	W/L	SCORE
09/12 at Tex	ans P		2	2	0	0.0	0.0	0	0	0	0	0	0	0	0	0	0	0	0	0	0	0	0	0	0	L	21-37
2021 TOTALS	1-0		2	2	0	0.0	0.0	0	0	0	0	0	0	0	0	0	0	0	0	0	0	0	0	0	0	0-1	





A.J. CANN | 60

POSITION: OFFENSIVE LINEMAN HT: 6-3 WT: 320 DOB: 3-10-1991

COLLEGE: SOUTH CAROLINA HOMETOWN: BAMBERG, S.C.

ACQ: D3-'15 **EXP:** 7th YEAR



@AJCann60



@aicann60



- Originally drafted by Jacksonville in the third round (67th overall) of the 2015 draft
- Re-signed by Jacksonville on 3/3/19

PRO

2021 (Jaguars)

• 9/12 at HOU: Started at right guard and played all 74 offensive snaps

2020 (Jaguars)

- Started all 15 games in which he appeared at right guard... Part of an offensive line that helped rookie RB James Robinson tally the most scrimmage yards (1,414) and the second-most rushing yards (1,070) by an undrafted rookie in NFL history
- 9/20 at TEN: Started at right guard and helped the team rush for 165 yards

2019 (Jaguars)

- Started all 16 games in which he appeared at right guard... Part of an offensive line that helped RB Leonard Fournette gain 1,674 yards from scrimmage, becoming the only Jaguars player since 2011 to post at least 1,500 scrimmage yards in a single season
 9/29 at DEN: Started at right guard, helping RB Leonard Fournette total a career-high 225 yards rushing... Also helped the team gain an
- average of 7.1 yards per carry for 269 total net rushing yards, the second-most in a single game in franchise history 10/6 at CAR: Started at right guard helping RB Leonard Fournette eclipse the 100-yard mark in back-to-back games for the first time since his rookie season in 2017

2018 (Jaguars)

• Started all 15 games in which he appeared at right guard

2017 (Jaguars)

• Started 15 games in the regular season and all three postseason contests at right guard... Part of an offensive line that helped the team lead the league in rushing (141.1 yards per game) for the first time in franchise history and allowed a franchise-low 24 sacks

2016 (Jaguars)

• Did not miss a snap and was part of a unit that surrendered 34 sacks, its fewest since 2007

2015 (Jaguars)

Rookie offensive lineman started 13 games at right guard

COLLEGE

- Four-year starter, starting 51 games, the second-most in school history Three-time member of the SEC Fall Academic Honor Roll
- In 2014, named First-Team All-America by Sporting News, ESPN.com and CBSSportsline.com
- In 2013, was voted a permanent team captain as a junior

- Played on both sides of the ball for Head Coach Kevin Crosby at Bamberg-Ehrhardt (S.C.) High School
- Given name is Aaron
- Has a tattoo on the inside of his right forearm to honor his mother, Catherine, who passed in 2007 from throat cancer
- He and his wife, Kendal, have one daughter, Kennie Amelia, and one son, Artist Jamar (AJ) Represented the Humane Society during the NFL's My Cause My Cleats campaign in 2019
- His cat. Carol, is a rescue cat

				A.J. CANN'S NFL REGULAR SEASON STATISTICS
DATE	TEAM	GP	GS	
2015	Jaguars	14	13	
2016	Jaguars	16	16	
2017	Jaguars	15	15	
2018	Jaguars	15	15	
2019	Jaguars	16	16	
2020	Jaguars	15	15	
2021	Jaguars	1	1	
NFL TO	TALS	92	91	



				A.J. CANN'S NFL POSTSEASON STATISTICS
DATE	TEAM	GP	GS	
2017	Jaguars	3	3	
NFL TO	TALS	3	3	

			2021 GAME-BY-GAME REGULAR-SEASON STATISTICS (JAGUARS)		
DATE	OPPONENT	P/S		W/L	SCORE
09/12	at Texans	S		L	21-37
2021 T	OTALS	1-1		0-1	
			2020 GAME-BY-GAME REGULAR-SEASON STATISTICS (JAGUARS)		
DATE	OPPONENT	P/S		W/L	SCORE
09/13	Colts	S		W	27-20
09/20	at Titans	S		L	30-33
09/24	Dolphins	S		L	13-31
10/04	at Bengals	S		L	25-33
10/11	at Texans	S		L	14-30
10/18	Lions	S		L	16-34
10/25	at Chargers		INACTIVE	L	29-39
11/08	Texans	S		L	25-27
11/15	at Packers	S		L	20-24
11/22	Steelers	S		L	3-27
11/29	Browns	S		L	25-27
12/06	at Vikings	S		L	24-27+
12/13	Titans	S		L	10-31
12/20	at Ravens	S		L	14-40
12/27	Bears	S		L	17-41
01/03	at Colts	S		L	14-28
2020 T	OTALS	15-15		1-15	

^{+ -} Overtime



K'LAVON CHAISSON | 45



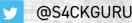
POSITION: DEFENSIVE END/OUTSIDE LINEBACKER

HT: 6-3 WT: 245 DOB: 7-25-1999

COLLEGE: LSU

HOMETOWN: HOUSTON, TEXAS

ACQ: D1-'20 **EXP:** 2nd YEAR





@s4ckguru

KEY TRANSACTIONS

Originally drafted by Jacksonville in the first round (20th overall) in the 2020 draft... Pronounced KAY-luh-vahn Chase-on

2021 (Jaguars)

• 9/12 at HOU: Started at outside linebacker and recorded two total tackles

2020 (Jaguars)

- Saw action in all 16 games as a rookie, starting three... Amassed 19 tackles (12 solo), three tackles for loss, 1.0 sack and one pass defensed
- 9/13 vs. IND: Saw extensive action (46 snaps) at defensive end in his NFL debut and posted two tackles (one solo)
- 9/20 at TEN: Saw action at defensive end and posted two tackles, including his first career sack
- 10/11 at HOU: Made his first career start at defensive end and tallied one tackle and one pass defensed

- Played in 26 games with 17 starts in his three years with the Tigers Capped career with 92 tackles, 19.0 tackles for loss and 9.5 sacks Three-time member of the SEC Academic Honor Roll

- Inspired by his late father, Kelvin, who was a linebacker at Baylor from 1999-2001
 "I'm not going to sit here and lie to you and say I've always dreamed of playing at the next level or I've always dreamed about playing in the NFL because that's not true. The inspiration to play the sport was something that ran deeper. With my size and the tradition in my family involving the sport, it was sort of an obligation or you were looked at differently. Created an Instagram account for his dog, Prince Nino: @lifeofnino Also passionate about financial literacy, the environment and social justice

				K'LA	VON	CH/	AISSO	N'S NF	L REC	ULAR	SEASO	N DE	FENSIN	IE ST	ATIS	TICS										
							ΤA	CKLES	3			I	NTERC	EPT	ONS		0	. FUI	ИВ			ST			MIS	SC
DATE	TEAM	GP	GS	TK	S	Α	TFL	YDS	SK	YDS	QBH	NO	YDS	LG	TD	PD	FF	FR	YDS	TK	S	A	FF	FR	S	Α
2020	Jaguars	16	3	19	12	7	3	13	1.0	8.0	9	0	0	0	0	1	0	0	0	0	0	0	0	0	0	0
2021	Jaguars	1	1	2	1	1	0	0	0.0	0.0	0	0	0	0	0	0	0	0	0	0	0	0	0	0	0	0
NFL TO	TALS	17	4	21	13	8	3	13	1.0	8.0	9	0	0	0	0	1	0	0	0	0	0	0	0	0	0	0

SINGLE-GAME HIGHS: DEFENSIVE

Total Tackles 3 at Indianapolis Colts, Jan 03, 2021 **Passes Defensed** 1 at Houston Texans, Oct 11, 2020 2 at Houston Texans, Sep 12, 2021 Tackles For Loss 1 at Baltimore Ravens, Dec 20, 2020

...6 more at 2. 1 vs. Pittsburgh Steelers, Nov 22, 2020

Sacks 1.0 at Tennessee Titans, Sep 20, 2020 ...1 more at 1.


2021 GAME-RY-GAME REGILLAR-SEASON STATISTICS (LAGILARS)

							- : OA:		OANI		DEMIN	OLNO	J., U				,,,,,,,,,,,,,,,,,,,,,,,,,,,,,,,,,,,,,,,	11107									
	TACKLES DATE OPPONENT P/S TK S A SK YDS TFL							S			IN	ITERC	EPT	IONS	;	0.	. FUN	1B			ST			MIS	C		
DATE	OPPONENT	P/S	TK	S	Α	SK	YDS	TFL	YDS	QBH	NO	YDS	LG	TD	PD	FF	FR	YDS	TK	S	Α	FF	FR	S	Α	W/L	SCORE
09/12	at Texans	S	2	1	1	0.0	0.0	0	0	0	0	0	0	0	0	0	0	0	0	0	0	0	0	0	0	L	21-37
2021 TO	DTALS	1-1	2	1	1	0.0	0.0	0	0	0	0	0	0	0	0	0	0	0	0	0	0	0	0	0	0	0-1	



				TACKLES TK S A SK YDS TFL YDS QI					II.	ITERCI	EPTI	ONS		0.	FUN	4B			ST			MIS	С				
DATE	OPPONENT	P/S	TK	S	Α	SK	YDS	TFL	YDS	QBH	NO	YDS	LG	TD	PD	FF	FR	YDS	TK	S	Α	FF	FR	S	Α	W/L	SCORE
09/13	Colts	Р	2	1	1	0.0	0.0	0	0	0	0	0	0	0	0	0	0	0	0	0	0	0	0	0	0	W	27-20
09/20	at Titans	Р	2	1	1	1.0	8.0	1	8	1	0	0	0	0	0	0	0	0	0	0	0	0	0	0	0	L	30-33
09/24	Dolphins	Р	2	2	0	0.0	0.0	0	0	1	0	0	0	0	0	0	0	0	0	0	0	0	0	0	0	L	13-31
10/04	at Bengals	Р	1	0	1	0.0	0.0	0	0	0	0	0	0	0	0	0	0	0	0	0	0	0	0	0	0	L	25-33
10/11	at Texans	S	1	0	1	0.0	0.0	0	0	0	0	0	0	0	1	0	0	0	0	0	0	0	0	0	0	L	14-30
10/18	Lions	S	0	0	0	0.0	0.0	0	0	0	0	0	0	0	0	0	0	0	0	0	0	0	0	0	0	L	16-34
10/25	at Chargers	Р	1	1	0	0.0	0.0	0	0	0	0	0	0	0	0	0	0	0	0	0	0	0	0	0	0	L	29-39
11/08	Texans	Р	0	0	0	0.0	0.0	0	0	0	0	0	0	0	0	0	0	0	0	0	0	0	0	0	0	L	25-27
11/15	at Packers	Р	0	0	0	0.0	0.0	0	0	0	0	0	0	0	0	0	0	0	0	0	0	0	0	0	0	L	20-24
11/22	Steelers	Р	2	2	0	0.0	0.0	1	2	0	0	0	0	0	0	0	0	0	0	0	0	0	0	0	0	L	3-27
11/29	Browns	Р	0	0	0	0.0	0.0	0	0	0	0	0	0	0	0	0	0	0	0	0	0	0	0	0	0	L	25-27
12/06	at Vikings	Р	2	1	1	0.0	0.0	0	0	2	0	0	0	0	0	0	0	0	0	0	0	0	0	0	0	L	24-27+
12/13	Titans	Р	0	0	0	0.0	0.0	0	0	3	0	0	0	0	0	0	0	0	0	0	0	0	0	0	0	L	10-31
12/20	at Ravens	Р	1	1	0	0.0	0.0	1	3	0	0	0	0	0	0	0	0	0	0	0	0	0	0	0	0	L	14-40
12/27	Bears	Р	2	1	1	0.0	0.0	0	0	1	0	0	0	0	0	0	0	0	0	0	0	0	0	0	0	L	17-41
01/03	at Colts	S	3	2	1	0.0	0.0	0	0	1	0	0	0	0	0	0	0	0	0	0	0	0	0	0	0	L	14-28
2020 TO	TALS	16-3	19	12	7	1.0	8.0	3	13	9	0	0	0	0	1	0	0	0	0	0	0	0	0	0	0	1-15	

^{+ -} Overtime



DJ CHARK JR. 17



POSITION: WIDE RECEIVER

HT: 6-4 WT: 210 DOB: 9-23-1996

COLLEGE: LSU

HOMETOWN: ALEXANDRIA, LA.

ACQ: D2-'18 **EXP:** 4th YEAR



@DJChark82



@dichark82



Originally drafted by Jacksonville in the second round (61st overall) of the 2018 draft

2021 (Jaguars)

• 9/12 at HOU: Started at wide receiver and led the team with 86 yards receiving on three catches and one touchdown... Chark's TD marked the thrid consecutive year he has scored in Week 1

2020 (Jaguars)

- Started in 13 games on the season, making 12 starts and amassing 53 receptions for 706 yards (13.3 rec. avg.) and five receiving TDs Became the first Jaguars player since WR Allen Robinson (2015-16) to record back-to-back seasons with at least five receiving TDs

- 10/4 at CIN: Started at wide receiver and collected eight receptions for 95 yards and two TDs

 11/8 vs. HOU: Caught seven passes for 146 yards and one TD, marking the third-most receiving yards of his career and his fourth career game with at least 100 yards... His 73-yard TD pass on Jacksonville's third play from scimmage was the longest reception of his career and the longest reception by a Jaguars players since WR Donte Moncrief (80 yards) on Nov. 11, 2018

2019 (Jaguars)

- Earned Pro Bowl honors after tallying 73 receptions for a team-leading 1,008 yards (12.4 rec. avg.) and eight TDs Became the first Jaguar to eclipse 1,000 yards receiving in a season since WRs Allen Robinson and Allen Hurns in 2015 Tied for fourth in the NFL with 10 receptions of at least 30 yards this season Tied for ninth in the NFL and third in the AFC with eight TD receptions

- 9/8 vs. K.C.: Made his first career start, hauling in four receptions for a then-career-best 146 yards (36.5 avg.), including a long of 69 and a 35-yard TD... His 36.5 receiving average was the highest in franchise single game history 9/19 vs. TEN: Started and caught four passes for 76 yards (19.0 avg.) and one TD... Became the youngest player in franchise history (22 years old) to post more than 250 receiving yards through Week 3 of the season... Became the second player in franchise history and the first since WR Jimmy Smith in 2008 to catch a TD pass in each of the first three games of the season 10/6 at CAR: Started and earned career-bests in receptions (eight), yards (164) and TDs (two)... Joined former WR Jimmy Smith (Sept. 10, 2000) as the only players to register at least 160 receiving yards and two-plus receiving TDs in a single game

2018 (Jaguars)

- Emerged as a contributor on special teams totaling five special teams tackles and averaging 35.4 yards per kickoff return
- Caught 14 passes for 174 yards (12.4 avg.)

 10/7 at K.C.: Caught passes of 30 and 38 yards, becoming the eighth rookie in franchise history to record multiple 30-yard catches in a single game

COLLEGE

- Appeared in 36 games with 15 starts
- Career totals include 66 receptions for 1,351 yards (20.5 rec. avg.) and six TDs with a long reception of 80 yards (TD)
- 2018 Co-MVP of Senior Bowl
- Named a permanent team captain in his senior season as he led the SEC in punt returns for TDs (two) and was second in the league in punt return average (10.8) while also leading the Tigers in receptions (40), receiving yards (874) and tied for the team lead in receiving TDs (three)
- Scored a TD three different ways in 2017, becoming only the seventh player in school history to accomplish the feat

PERSONAL

- Son of Shirley and Darrell Chark Sr.
 Attended Alexandria (La.) High School where he hauled in 48 receptions for 554 yards and three TDs as a senior on the way to earning Louisiana Class 5A All-State Honorable Mention
- Louisiana Class 5A All-State Honorable Mention
 Rushed for 495 yards and five touchdowns and caught 20 passes for 554 yards and six TDs as a junior and was named Honorable Mention
 All-State for Class 5A as a junior
 Never missed a day of school in 13 years in the Alexandria School System, finished high school with a 3.9 GPA and claimed all three major
 senior individual honors: Prom King, Mr. ASH and Most Outstanding Athlete
 Learned to swim leading up to the 2018 season at the Winston Family YMCA in Jacksonville
 He and his wife, Chantelle, married in October 2020 in Amelia Island, Fla.
 Has two dogs: English bulldog, Bam Bam, and an Australian shepherd, Dundie Tot, in honor of The Office
 Daughter, Mackenzie, was born May 18, 2021



			DJ C	HARK JR.'S	NFL REGULA	R SEASON RI	USHING/RE	CEIVING S	TATISTICS				
					REC	EIVING				RU:	SHING		
DATE	TEAM	GP	GS	NO.	YDS.	AVG.	LG	TD	NO.	YDS.	AVG.	LG	TD
2018	Jaguars	11	0	14	174	12.4	38	0	0	0	0.0	0	0
2019	Jaguars	15	14	73	1,008	13.8	69	8	2	20	10.0	20	0
2020	Jaguars	13	12	53	706	13.3	73t	5	0	0	0.0	0	0
2021	Jaguars	1	1	3	86	28.7	41t	1	0	0	0.0	0	0
NFL TO	TALS	40	27	143	1,974	13.8	73T	14	2	20	10.0	20	0

			DJ CH	ARK JR.'S NF	L REGULAR	SEASON R	ETURN STAT	ISTICS				
			KICKOFF	RETURNS					PUNT RETU	RNS		
DATE	TEAM	RET.	YDS.	AVG.	TD	NO.	FC	YDS.	AVG.	LG	TD	
2018	Jaguars	7	186	26.6	47	0	0	0	-8	0.0	0	0
2019	Jaguars	0	0	0.0	0	0	0	0	0	0.0	0	0
2020	Jaguars	0	0	0.0	0	0	0	0	0	0.0	0	0
2021	Jaguars	0	0	0.0	0	0	0	0	0	0.0	0	0
NFL TO	TALS	7	186	26.6	47	0	0	0	-8	0.0	0	0

SINGLE-GAME HIGHS: RUSHING/RECEIVING

Rush Attempts	1 vs. New York Jets, Oct 27, 2019 1 at Cincinnati Bengals, Oct 20, 2019	Kickoff Returns	3 at Indianapolis Colts, Nov 11, 2018 1 at Houston Texans, Dec 30, 2018
Rushing Yards	20 at Cincinnati Bengals, Oct 20, 2019		3 more at 1.
Longest Runs	20 at Cincinnati Bengals, Oct 20, 2019	Kickoff Return Yards	108 at Indianapolis Colts, Nov 11, 2018
Receptions	9 vs. Los Angeles Chargers, Dec 08, 2019		40 at Houston Texans, Dec 30, 2018
	8 at Cincinnati Bengals, Oct 04, 2020	Longest Kickoff Return	47 at Indianapolis Colts, Nov 11, 2018
	2 more at 8.		40 at Houston Texans, Dec 30, 2018
Receiving Yards	164 at Carolina Panthers, Oct 06, 2019	Special Teams Tackles	1 at Houston Texans, Dec 30, 2018
	146 vs. Houston Texans, Nov 08, 2020		1 vs. Pittsburgh Steelers, Nov 18, 2018
	1 more at 146.		3 more at 1.
Longest Receptions	73t vs. Houston Texans, Nov 08, 2020	Miscellaneous Tackles	1 at Minnesota Vikings, Dec 06, 2020
	69 vs. Kansas City Chiefs, Sep 08, 2019		1 vs. New Orleans Saints, Oct 13, 2019
Receiving TDs	2 at Cincinnati Bengals, Oct 04, 2020	Most TDs	2 at Cincinnati Bengals, Oct 04, 2020
g	2 at Indianapolis Colts, Nov 17, 2019		2 at Indianapolis Colts, Nov 17, 2019
	1 more at 2.		1 more at 2.
All-Purpose Yards	164 at Carolina Panthers, Oct 06, 2019	Receiving Average	36.5 vs. Kansas City Chiefs, Sep 08, 2019
•	146 vs. Houston Texans, Nov 08, 2020	3	28.7 at Houston Texans, Sep 12, 2021
	1 more at 146.		,,,,,

100-YARD RECEIVING GAMES (4): REGULAR SEASON

DATE	TEAM	NO.	YDS.	AVG.	LG	TD
09/08/19	CHIEFS	4	146	36.5	69	1
10/06/19	at Panthers	8	164	20.5	37t	2
11/17/19	at Colts	8	104	13.0	34t	2
11/08/20	TEXANS	7	146	20.9	73t	1

				REC	EIVING			RU:	SHING				
DATE	OPPONENT	P/S	NO.	YDS.	AVG.	LG	TD	NO.	YDS.	AVG.	LG	TD W/L	SCORE
09/12	at Texans	S	3	86	28.7	41t	1	0	0	0.0	0	0 L	21-37
2021 TO	TALS	1-1	3	86	28.7	41T	1	0	0	0.0	0	0 0-1	



				REC	EIVING				RUS	SHING				
DATE	OPPONENT	P/S	NO.	YDS.	AVG.	LG	TD	NO.	YDS.	AVG.	LG	TD	W/L	SCORE
09/13	Colts	S	3	25	8.3	12	1	0	0	0.0	0	0	W	27-20
09/20	at Titans	S	4	84	21.0	45	0	0	0	0.0	0	0	L	30-33
09/24	Dolphins						INACTIV	E					L	13-31
10/04	at Bengals	S	8	95	11.9	22	2	0	0	0.0	0	0	L	25-33
10/11	at Texans	S	3	16	5.3	11	0	0	0	0.0	0	0	L	14-30
10/18	Lions	S	7	45	6.4	14	0	0	0	0.0	0	0	L	16-34
10/25	at Chargers	S	1	26	26.0	26	0	0	0	0.0	0	0	L	29-39
11/08	Texans	S	7	146	20.9	73t	1	0	0	0.0	0	0	L	25-27
11/15	at Packers	S	4	56	14.0	21	0	0	0	0.0	0	0	L	20-24
11/22	Steelers	S	4	41	10.3	19	0	0	0	0.0	0	0	L	3-27
11/29	Browns						INACTIV	E					L	25-27
12/06	at Vikings	S	2	41	20.5	22	0	0	0	0.0	0	0	L	24-27+
12/13	Titans	S	2	16	8.0	11	0	0	0	0.0	0	0	L	10-31
12/20	at Ravens	Р	4	53	13.3	22	0	0	0	0.0	0	0	L	14-40
12/27	Bears	S	4	62	15.5	20t	1	0	0	0.0	0	0	L	17-41
01/03	at Colts						INACTIV	E					L	14-28
2020 TO		13-12	53	706	13.3	73T	5	0	0	0.0	0	0	1-15	

^{+ -} Overtime



ANDRE CISCO 38



@ochocisco

POSITION: SAFETY

HT: 6-0 WT: 210 DOB: 3-23-2000

COLLEGE: SYRACUSE

HOMETOWN: QUEENS, N.Y.

ACQ: D3-'21 EXP: R

KEY TRANSACTIONS:

Originally drafted by Jacksonville in the third round (65th overall) in the 2021 draft

PRO

2021 (Jaguars)

• 9/12 at HOU: Saw action on defense and special teams in his NFL debut... Recorded one solo tackle

Played in 24 games at Syracuse

- Finished his career with 136 total tackles (94 solo), 13 interceptions and 29 passes defensed Three-year starter for the Orange and two-time All-ACC selection
- His 12 INTs from 2018-19 were the most by any player in college football during that span

2020

- Named to the Jim Thorpe Award, Bronco Nagurski Trophy, Bednarik Award and Lott IMPACT Trophy Watch Lists prior to the season
- Played in two games before suffering a season-ending injury

2019

- Voted All-ACC Second Team and ACC Honor Roll selection
- Led the ACC and tied for seventh nationally with five interceptions
- 9/7 at Maryland: Recorded nine tackles (tied career-high) and one interception

2018

- Only true freshman to be voted a Walter Camp All-American out of the 50 players selected for the two teams Finished the year with 60 total tackles (46 solo), one tackle for loss, seven interceptions, 18 passes defensed and one forced fumble in 13
- games played

 11/24 at Boston College: Intercepted a pass for the third consecutive game, tallied three pass-breakups and added six tackles to earn ACC Defensive Back of the Week honors

PERSONAL

- Economics major
- Has two sister's As a senior at IMG Academy, had 15 tackles, one interception, four passes defensed and recovered three fumbles as IMG finished ranked No. 2 in the USA Today Super 25 poll

				A	NDk	E C	ISCO'	S NFL	REGU	LAR SI	ASON	DEFE	NSIVE	STA		CS										
							T	ACKLE	S				NTERO	EPT	ONS		0	. FUN	1B			ST			MI:	SC
DATE	TEAM	GP	GS	ΤK	S	Α	TFL	YDS	SK	YDS	QBH	NO	YDS	LG	TD	PD	FF	FR	YDS	TK	S	Α	FF	FR	S	Α
2021	Jaguars	1	0	1	1	0	0	0	0.0	0.0	0	0	0	0	0	0	0	0	0	0	0	0	0	0	0	0
NFL TO	TALS	1	0	1	1	0	0	0	0.0	0.0	0	0	0	0	0	0	0	0	0	0	0	0	0	0	0	0

SINGLE-GAME HIGHS: DEFENSIVE

Total Tackles 1 at Houston Texans, Sep 12, 2021

						T	ACKLE	S			II.	ITERC	EPT	ONS		0.	FUN	1B			ìΤ			MIS			
DATE	OPPONENT	P/S	TK	S	Α	SK	YDS	TFL	YDS	QBH	NO	YDS	LG	TD	PD	FF	FR	YDS	TK	S	Α	FF	FR	S	Α	W/L	SCORE
09/12	at Texans	Р	1	1	0	0.0	0.0	0	0	0	0	0	0	0	0	0	0	0	0	0	0	0	0	0	0	L	21-37
2021 TO	OTALS	1-0	1	1	0	0.0	0.0	0	0	0	0	0	0	0	0	0	0	0	0	0	0	0	0	0	0	0-1	





CHRIS CLAYBROOKS 27



POSITION: CORNERBACK

HT: 5-9 WT: 180 DOB: 7-17-1997

COLLEGE: MEMPHIS

HOMETOWN: NASHVILLE, TENN.

ACQ: D7-'20 **EXP:** 2nd YEAR



@ChrisClaybrooks



@huncho clay7

KEY TRANSACTIONS

Originally drafted by Jacksonville in the seventh round (223rd overall) in the 2020 draft

2021 (Jaguars)

• 9/12 at HOU: Recorded one assisted stop on defense and one assisted tackle on special teams

2020 (Jaguars)

- Saw action in 13 games as a rookie, starting in four... Tallied 38 tackles (32 solo), and three passes defensed... Also handled kickoff return duties, bringing back 12 returns for 289 yards (24.1 avg.)... Placed on injured reserve with a core muscle injury on Nov. 26... Activated from injured reserve on Dec. 19
- 10/11 at HOU: Earned his first career start at cornerback and totaled five tackles and two passes defensed
- 11/15 at G.B.: Saw action at cornerback, making one tackle for loss, and on special teams, where he downed two punts inside the Packers' 5-yard line

 11/22 vs. PIT: Started at cornerback and posted a career-high nine tackles

COLLEGE

- Transferred to Memphis after two seasons of junior college at Fort Scott Community College (2016) and Coahoma Community College (2017)
- Moved to defensive back after playing high school and junior college careers on offense With the Tigers, played in 21 games and posted 54 tackles and had nine multi-tackle games... Added five passes defensed, two INTs, one forced fumble and 1.0 sack
- Also contributed on special teams, recording 11 kick returns for 338 yards and one TD Member of the Tiger 3.0 Club in the fall of 2018

- Member of the varsity squad all four years at McGavock (Nashville, Tenn.) High School Started career as a wide receiver and moved to running back Named to the 2014 All-City Team as selected by the Metro Nashville Football Coaches Association
- Also played basketball
- Son of Christena and Barry Claybrooks
- Has one son, Chris Claybróoks Jr.

				CHR	IS CL	AY	BROOM	(S' NFI	L REG	ULAR	SEASO	N DE	FENSIV	E ST	ATIS	TICS										
							TA	CKLES	3				NTERC	EPT	IONS		0	. FUN	1B			ST			MIS	SC
DATE	TEAM	GP	GS	TK	S	Α	TFL	YDS	SK	YDS	QBH	NO	YDS	LG	TD	PD	FF	FR	YDS	TK	S	A	FF	FR	S	Α
2020	Jaguars	13	4	38	32	6	1	3	0.0	0.0	0	0	0	0	0	3	0	0	0	1	1	0	0	0	0	0
2021	Jaguars	1	0	1	0	1	0	0	0.0	0.0	0	0	0	0	0	0	0	0	0	1	0	1	0	0	0	0
NFL TO	TALS	14	4	39	32	7	1	3	0.0	0.0	0	0	0	0	0	3	0	0	0	2	1	1	0	0	0	0

SINGLE-GAME HIGHS: DEFENSIVE

Total Tackles 9 vs. Pittsburgh Steelers, Nov 22, 2020

8 at Cincinnati Bengals, Oct 04, 2020

2 at Houston Texans, Oct 11, 2020

1 at Cincinnati Bengals, Oct 04, 2020

Tackles For Loss Special Teams Tackles

1 at Green Bay Packers, Nov 15, 2020 1 at Houston Texans, Sep 12, 2021 1 vs. Pittsburgh Steelers, Nov 22, 2020

2021 GAME-BY-GAME REGULAR-SEASON STATISTICS (JAGUARS)

						T	ACKLE	S			IN	ITERC	EPT	IONS		0.	. FUN	4B			ìΤ			MIS	С		
DATE	OPPONENT	P/S	TK	S	Α	SK	YDS	TFL	YDS	QBH	NO	YDS	LG	TD	PD	FF	FR	YDS	TK	S	Α	FF	FR	S	Α	W/L	SCORE
09/12	at Texans	Р	1	0	1	0.0	0.0	0	0	0	0	0	0	0	0	0	0	0	1	0	1	0	0	0	0	L	21-37
2021 TO	TALS	1-0	1	0	1	0.0	0.0	0	0	0	0	0	0	0	0	0	0	0	1	0	1	0	0	0	0	0-1	



Passes Defensed

						TA	CKLE	S			II.	NTERC	EPT	IONS		0.	FUN	1B			ST			MIS	С		
DATE	OPPONENT	P/S	TK	S	Α	SK	YDS	TFL	YDS	QBH	NO	YDS	LG	TD	PD	FF	FR	YDS	TK	S	Α	FF	FR	S	Α	W/L	SCORE
09/13	Colts	Р	3	3	0	0.0	0.0	0	0	0	0	0	0	0	0	0	0	0	0	0	0	0	0	0	0	W	27-20
09/20	at Titans	Р	0	0	0	0.0	0.0	0	0	0	0	0	0	0	0	0	0	0	0	0	0	0	0	0	0	L	30-33
09/24	Dolphins	Р	0	0	0	0.0	0.0	0	0	0	0	0	0	0	0	0	0	0	0	0	0	0	0	0	0	L	13-31
10/04	at Bengals	Р	8	6	2	0.0	0.0	0	0	0	0	0	0	0	1	0	0	0	0	0	0	0	0	0	0	L	25-33
10/11	at Texans	S	5	5	0	0.0	0.0	0	0	0	0	0	0	0	2	0	0	0	0	0	0	0	0	0	0	L	14-30
10/18	Lions	Р	0	0	0	0.0	0.0	0	0	0	0	0	0	0	0	0	0	0	0	0	0	0	0	0	0	L	16-34
10/25	at Chargers	Р	0	0	0	0.0	0.0	0	0	0	0	0	0	0	0	0	0	0	0	0	0	0	0	0	0	L	29-39
11/08	Texans	Р	1	1	0	0.0	0.0	0	0	0	0	0	0	0	0	0	0	0	0	0	0	0	0	0	0	L	25-27
11/15	at Packers	Р	1	1	0	0.0	0.0	1	3	0	0	0	0	0	0	0	0	0	0	0	0	0	0	0	0	L	20-24
11/22	Steelers	S	9	7	2	0.0	0.0	0	0	0	0	0	0	0	0	0	0	0	1	1	0	0	0	0	0	L	3-27
11/29	Browns										IN	JURE	D RE	SER	۷E											L	25-27
12/06	at Vikings										IN	JURE	D RE	SER\	٧E											L	24-27+
12/13	Titans										IN	JURE	D RE	SER\	٧E											L	10-31
12/20	at Ravens	S	2	1	1	0.0	0.0	0	0	0	0	0	0	0	0	0	0	0	0	0	0	0	0	0	0	L	14-40
12/27	Bears									,		10 TO	N RO	STE	₹			· ·								L	17-41
01/03	at Colts	S	7	6	1	0.0	0.0	0	0	0	0	0	0	0	0	0	0	0	0	0	0	0	0	0	0	L	14-28
2020 TO	TALS	12-4	36	30	6	0.0	0.0	1	3	0	0	0	0	0	3	0	0	0	1	1	0	0	0	0	0	1-15	

^{+ -} Overtime



LOGAN COOKE | 9



@LoganCooke2



@logancooke9



COLLEGE: MISSISSIPPI STATE

HOMETOWN: DARBUN, MISS.

ACQ: D7B-'18 **EXP:** 4th YEAR

KEY TRANSACTIONS

Originally drafted by Jacksonville in the seventh round (147th overall) of the 2018 draft

PRO

2021 (Jaguars)

• 9/12 at HOU: Punted six times for 297 vards... Cooke's net punting average of 46.7 was the best among all punters in the NFL in Week 1

2020 (Jaguars)

- Handled the team's punting duties in 14 games, punting 56 times for a gross punting average of 47.7, the second-highest season average
 in franchise history... His 43.4 net punting average was the third-highest in the AFC and is also the second-highest season average in

- franchise history
 9/24 vs. MIA: Punted three times for 157 yards, including a 63-yard punt
 10/11 at HOU: Punted three times for 143 yards (44.7 net avg.) which were all downed inside the 20
 11/22 vs. PIT: Punted six times for 324 yards (54.0 gross avg. and 47.5 net avg.) and placed one punt inside the 20... Had a season-long

2019 (Jaguars)

- Finished the season with career-highs in gross punting average (46.8) and net punting average (44.5)... His 44.5 net punting average led all NFL punters (min. 10 punts) and set a new franchise record... Completed two passes for 16 yards
 12/15 at OAK: Punted five times for 248 yards (49.6 gross avg.), including two punts inside the 20 and a season-long punt of 66 yards
 12/22 at ATL: Punted five times for 254 yards (50.8 gross avg.), including one downed inside the 20... Completed one pass for 7 yards to
- S Cody Davis on a fake punt that resulted in a first down in the second quarter

2018 (Jaguars)

 Downed 37 punts inside the 20, a franchise record and the third-most in the NFL... Punted 86 times, placing 43.0 percent of his punts inside the 20, the highest mark by a rookie in frachise history

COLLEGE

- Appeared in 45 career games serving as the primary punter his last three years and the primary kickoff specialist as a senior and
- Averaged 41.7 yards per punt during his career, which ranked seventh in school history Thirty five of his 150 punts traveled more than 50 yards, and 60 were pinned inside the 20

PERSONAL

- Married the former Mary Menger Jones in February 2020 Attended Columbia (Miss.) Academy
- All-state punter tallied 24 punts for an average of 44.2 yards in his senior season, while also seeing action at wide receiver and defensive
- Avid hunter and fisherman, who also owns an outdoorsman company that specializes in turkey calls Involved with the Catch-A-Dream Foundation, which takes children with life-threatening illnesses on hunting and fishing adventures of a lifetime

				LOGAN CO	OKE'S NFL R	EGULAR SE	ASON PUNTI	NG STATISTIC	S				
DATE	TEAM	GP	NO.	YDS.	AVG.	OPP. RET.	YDS.	NET YDS.	AVG.	ТВ	IN20	LG	вк
2018	Jaguars	16	86	3,872	45.0	37	184	3,548	41.3	7	37	72	0
2019	Jaguars	16	75	3,507	46.8	24	127	3,340	44.5	2	25	66	0
2020	Jaguars	14	56	2,669	47.7	21	148	2,421	43.2	5	19	67	0
2021	Jaguars	1	6	297	49.5	3	17	280	46.7	0	1	58	0
NFL TO	TALS	47	223	10,345	46.4	85	476	9,589	43.0	14	82	72	0



SINGLE-GAME HIGHS: PUNTER

9 at Houston Texans, Dec 30, 2018 4 at Green Bay Packers, Nov 15, 2020 **Punts** Inside the 20 9 vs. Pittsburgh Steelers, Nov 18, 2018 4 at Houston Texans, Sep 15, 2019

...2 more at 4. Gross Punting Yards 449 at Houston Texans, Dec 30, 2018

415 vs. Pittsburgh Steelers, Nov 18, 2018 **Pass Attempts** 1 at Atlanta Falcons, Dec 22, 2019 **Gross Punting Avg**

54.0 vs. Pittsburgh Steelers, Nov 22, 2020 1 vs. Los Angeles Chargers, Dec 08, 2019 52.4 vs. Washington, Dec 16, 2018 ...1 more at 1.

Net Punting Yards 393 at Houston Texans, Dec 30, 2018 **Pass Completions** 1 at Atlanta Falcons, Dec 22, 2019

342 vs. Pittsburgh Steelers, Nov 18, 2018 1 vs. Los Angeles Chargers, Dec 08, 2019 **Net Punting Avg**

50.2 vs. Washington, Dec 16, 2018 ...1 more at 1. 49.2 at Oakland Raiders, Dec 15, 2019 Yards Passing

9 vs. Los Angeles Chargers, Dec 08, 2019 **Longest Punts** 72 vs. Washington, Dec 16, 2018 7 at Atlanta Falcons, Dec 22, 2019

67 vs. Pittsburgh Steelers, Nov 22, 2020 Special Teams Tackles 1 at Tennessee Titans, Sep 20, 2020

2021 GAME-BY-GAME REGULAR-SEASON STATISTICS (JAGUARS)

						OPP.		NET							
DATE	OPPONENT		NO.	YDS.	AVG.	RET.	YDS.	YDS.	AVG	ТВ	IN20	LG	BK	W/L	SCORE
09/12	at Texans	Р	6	297	49.5	3	17	280	46.7	0	1	58	0	L	21-37
2021 T	DTALS	1	6	297	49.5	3	17	280	46.7	0	1	58	0	0-1	
				2020 GA	ME-BY-GAI	ME REGUL <i>a</i>	R-SEASON	STATISTIC	CS (JAGUA	RS)					
						OPP.		NET							
DATE	OPPONENT		NO.	YDS.	AVG.	RET.	YDS.	YDS.	AVG	ТВ	IN20	LG	BK	W/L	SCORE
09/13	Colts	Р	3	136	45.3	0	0	136	45.3	0	1	53	0	W	27-20
09/20	at Titans	Р	2	80	40.0	1	0	80	40.0	0	1	45	0	L	30-33
09/24	Dolphins	Р	3	157	52.3	2	28	109	36.3	1	0	63	0	L	13-31
10/04	at Bengals	Р	2	88	44.0	0	0	88	44.0	0	0	46	0	L	25-33
10/11	at Texans	Р	3	143	47.7	1	9	134	44.7	0	3	52	0	L	14-30
10/18	Lions	Р	2	76	38.0	0	0	76	38.0	0	0	47	0	L	16-34
10/25	at Chargers	Р	5	227	45.4	3	7	220	44.0	0	2	58	0	L	29-39
11/08	Texans	Р	5	234	46.8	0	0	234	46.8	0	3	56	0	L	25-27
11/15	at Packers	Р	6	275	45.8	1	7	248	41.3	1	4	59	0	L	20-24
11/22	Steelers	Р	6	324	54.0	3	19	285	47.5	1	1	67	0	L	3-27
11/29	Browns	Р	3	137	45.7	1	4	133	44.3	0	3	51	0	L	25-27
12/06	at Vikings	Р	5	258	51.6	3	21	217	43.4	1	0	60	0	L	24-27+
12/13	Titans	Р	4	199	49.8	2	13	166	41.5	1	0	62	0	L	10-31
12/20	at Ravens						INAC							Ī	14-40
12/27	Bears						RESERVE/							Ĺ	17-41
01/03	at Colts	Р	7	335	47.9	4	40	295	42.1	0	1	61	0	L	14-28

148 2,421 43.2

2,669

47.7

21

²⁰²⁰ TOTALS - Overtime



LUKE FARRELL 89

POSITION: TIGHT END

HT: 6-5 WT: 250 DOB: 10-14-1997

COLLEGE: OHIO STATE HOMETOWN: PERRY, OHIO

ACQ: D5-'21

EXP: R



@LukeFarrell89



@lukefarrell89



Originally selected in the fifth round (145th overall) in the 2021 Draft

2021 (Jaguars)

• 9/12 at HOU: Appeared on offense and special teams in NFL debut

Played in 44 games for the Buckeyes and started 32 times Collegiate totals include 34 career receptions for 380 yards, four touchdowns and an 11.2 yards per reception average

2020

Finished 2020 with five receptions for 37 yards and one score His one touchdown came in the College Football Playoff semifinal versus Clemson

Member of the 2020 Mackey Award Preseason Watch List

2019

Totaled 119 receiving yards on seven receptions Scored two touchdowns in 2019 – versus Michigan State and Rutgers

2018

Recorded a career-high 20 receptions for 205 yards and one touchdown
Led the team's tight ends with 20 receptions for 205 yards as a third-year sophomore in 2018

He caught a pass in eight of the last nine games for the Big Ten champion Buckeyes, including career-bests of four receptions against both Purdue and Maryland

2017

Hauled in two catches for 19 yards

OSU Scholar-Athlete and Academic All-Big Ten Conference

Farrell was an Associated Press All-State selection as a senior in 2015 after catching 33 passes for 446 yards at Perry High School

Played for Head Coach Urban Meyer for two years at Ohio State and is the ninth tight end to be drafted in Jaguars history

Graduated with his degree in human development and family studies

Is the son of Kelly and Matt Farrell

Has an older brother, Nolan, who attended Ohio State, and a sister, Celeste

			LUKE	FARRELL'S	NFL REGULA	R SEASON R	USHING/R	ECEIVING	STATISTICS				
					REC	EIVING				RU:	SHING		
DATE	TEAM	GP	GS	NO.	YDS.	AVG.	LG	TD	NO.	YDS.	AVG.	LG	TD
2021	Jaguars	1	0	0	0	0.0	0	0	0	0	0.0	0	0
NFL TO	TALS	1	0	0	0	0.0	0	0	0	0	0.0	0	0

			LUKE I	FARRELL'S NF	L REGULAR	SEASON R	ETURN STAT	ISTICS				
			KICKOFF	RETURNS					PUNT RETU	RNS		
DATE	TEAM	RET.	YDS.	AVG.	LG	TD	NO.	FC	YDS.	AVG.	LG	TD
2021	Jaguars	0	0	0.0	0	0	0	0	0	0.0	0	0
NFL TO	TALS	0	0	0.0	0	0	0	0	0	0.0	0	0

				REC	EIVING				RU:	SHING			
DATE	OPPONENT	P/S	NO.	YDS.	AVG.	LG	TD	NO.	YDS.	AVG.	LG	TD W/L	SCORE
09/12	at Texans	Р	0	0	0.0	0	0	0	0	0.0	0	0 L	21-37
2021 TO	TALS	1-0	0	0	0.0	0	0	0	0	0.0	0	0 0-1	





RUDY FORD

POSITION: SAFETY

HT: 6-0 | WT: 210 | DOB: 11-1-1994

COLLEGE: AUBURN

HOMETOWN: NEW HOPE, ALA.

ACQ: UFA (PHI)-'21 **EXP:** 5th YEAR



@i2fordthree



Originally drafted by Arizona in the sixth round (208th overall) of the 2017 Draft Traded to Philadelphia on 8/22/19

Signed by Jacksonville as a free agent on 3/17/21

PRO

2021 (Jaguars)

• 9/12 at HOU: Saw action on defense and special teams... Recorded three total tackles

2020 (Eagles)

- Saw action in eight games with one start in final regular season contest against Washington
- Recorded four total tackles (three solo) and 13 special teams tackles

2019 (Eagles)

- Appeared in 10 games in first season in Philadelphia mostly on special teams Finished the season with three total tackles (one solo) and five special teams tackles
- 11/17 vs. NE: Saw action at safety and recorded three total tackles (one solo)

2018 (Cardinals)

- Totaled four tackles on defense and eight stops on special teams in 13 games
 10/18 vs. DEN: Made his first-career start registering three tackles and one special teams tackle

2017 (Cardinals)

- Played on special teams in the first 10 games and totaled five special teams tackles before suffering a season-ending knee injury
- 9/10 at DET: Notched a special teams tackle in his NFL debut

COLLEGE

- In four seasons at Auburn, Ford appeared in 52 games (34 starts) and totaled 275 tackles, 1.5 sacks, 11.5 tackles for loss, five INTs, three forced fumbles and a fumble recovery

 Led the Tigers in tackles in both 2014 (93) and 2015 (118)

PERSONAL

- Attended New Hope (Big Cove, Ala.) High School where he gained 1,669 yards and scored 27 TDs as a senior Class 3A first-team all-state selection, was also chosen to play in the Alabama-Mississippi All-Star game

- Named the top running back prospect in Alabama on Rivals.com Real first name is Johnathan, was given the nickname "Rudy" as a child by his uncle Phillip

				R	(UD)	Y Fl	ORD'S	NFL R	EGUL	AR SE	ASON I	DEFEN	ISIVE	STAT	ISTIC	S										
							T/	ACKLE	S				NTERC	EPT	ONS		0	. FUN	1B			ST			MIS	SC
DATE	TEAM	GP	GS	TK	S	Α	TFL	YDS	SK	YDS	QBH	NO	YDS	LG	TD	PD	FF	FR	YDS	TK	S	Α	FF	FR	S	Α
2017	Cardinals	10	0	0	0	0	0	0	0.0	0.0	0	0	0	0	0	0	0	0	0	5	5	0	0	0	0	0
2018	Cardinals	13	1	4	2	2	0	0	0.0	0.0	0	0	0	0	0	0	0	0	0	8	7	1	0	0	0	0
2019	Eagles	10	0	2	1	1	0	0	0.0	0.0	0	0	0	0	0	0	0	0	0	4	2	2	0	0	0	0
2020	Eagles	8	1	4	3	1	1	1	0.0	0.0	0	0	0	0	0	0	0	0	0	11	10	1	0	0	0	0
2021	Jaguars	1	0	3	2	1	0	0	0.0	0.0	0	0	0	0	0	0	0	0	0	0	0	0	0	0	0	0
NFL TO	TALS	42	2	13	8	5	1	1	0.0	0.0	0	0	0	0	0	0	0	0	0	28	24	4	0	0	0	0

					R	JDY	FORL	I'S NFL	POS	TSEAS	ON DEF	ENSI	VE ST/	IIISI	ICS											
							T/	ACKLE	S				NTERC	EPT	ONS		0	. FUI	ИΒ			ST			MI:	SC
DATE	TEAM	GP	GS	TK	S	A	TFL	YDS	SK	YDS	QBH	NO	YDS	LG	TD	PD	FF	FR	YDS	TK	S	Α	FF	FR	S	Α
2019	Eagles	0	0	0	0	0	0	0	0.0	0.0	0	0	0	0	0	0	0	0	0	0	0	0	0	0	0	0
NFL TO	TALS	0	0	0	0	0	0	0	0.0	0.0	0	0	0	0	0	0	0	0	0	0	0	0	0	0	0	0

SINGLE-GAME HIGHS: DEFENSIVE

Total Tackles 3 at Houston Texans, Sep 12, 2021

3 vs. Washington, Jan 03, 2021

...1 more at 3.

1 at Dallas Cowboys, Dec 27, 2020

Special Teams Tackles


3 at Washington, Sep 13, 2020 2 at New York Giants, Nov 15, 2020

...4 more at 2.



Tackles For Loss

									OAN	LIVLU																	
						T	ACKL	ES			Ш	NTERC	EPT	IONS		0.	FUI	ΜВ			ST			MIS	C		
DATE	OPPONENT	P/S	TK	S	Α	SK	YDS	TFL	YDS	QBH	NO	YDS	LG	TD	PD	FF	FR	YDS	TK	S	Α	FF	FR	S	Α	W/L	SCORE
09/12	at Texans	Р	3	2	1	0.0	0.0	0	0	0	0	0	0	0	0	0	0	0	0	0	0	0	0	0	0	L	21-37
2021 TO	OTALS	1-0	3	2	1	0.0	0.0	0	0	0	0	0	0	0	0	0	0	0	0	0	0	0	0	0	0	0-1	
						20	20 G	MF-F	BY-GAI	NE DEI	SIII A	D-SEV	CUN	CTA1	ITPI	rs /	EVCI	(23)									
							ACKL		JI UAI	IL KLU											SТ			VII			
DATE	ODDONENT	D/C	TI	_					VDC	ABII		ITERC					FUM		TI			-		MIS		14. /T	COORE
DATE	OPPONENT	P/S	TK		Α	SK	YDS			QBH	N0				PD	FF			TK				FR	S	_	W/L/T	SCORE
09/13	at Washington	Р	0	-		0.0	0.0	0	0	0	0	0	0	0	0	0	0	0	3	3	0	0	0	0	0	L	17-27
09/20	Rams	Р	0	0	0	0.0	0.0	0	0	0	0	0	0	0	0	0	0	0	1	1	0	0	0	0	0	L	19-37
09/27	Bengals											IN	ACTI	VE												T	23-23
10/04	at 49ers	Р	0	0	0	0.0	0.0	0	0	0	0	0	0	0	0	0	0	0	1	1	0	0	0	0	0	W	25-20
10/11	at Steelers											DID	NOT	PLAY	1											L	29-38
10/18	Ravens											DID	NOT	PLAY	1											L	28-30
10/22	Giants											DID	NOT	PLAY	1											w	22-21
11/01	Cowboys	Р	0	0	0	0.0	0.0	0	0	0	0	0	0	0	0	0	0	0	2	1	1	0	0	0	0	w	23-9
11/15	at Giants	Р	0	0	0	0.0	0.0	0	0	0	0	0	0	0	0	0	0	0	2	2	0	0	0	0	0	L	17-27
11/22	at Browns									'		IN	ACTI	VE				'								L	17-22
11/30	Seahawks											IN	ACTI	VE												L	17-23
12/06	at Packers												ACTI													Ē	16-30
12/13	Saints												ACTI													w	24-21
12/20	at Cardinals	Р	0	Ω	0	0.0	0.0	0	0	0	0	0	0	0	0	0	0	0	0	0	0	0	0	0	0	i	26-33
12/27	at Cowboys	Р	1	1	0	0.0	0.0	1	1	0	0	0	0	0	0	0	0	0	1	1	0	0	0	0	0	ī	17-37
01/03	Washington	S	3	2	1	0.0	0.0	'n	0	0	0	0	0	0	0	0	0	0	1	1	n	0	n	0	n	ī	14-20
2020 TO		8-1	_	3	ή	0.0	0.0	1	1	0	0	0	0	0	0	0	0	0	11	10	1	0	0	0	0	4-11-1	14-20



ADAM GOTSIS | 96

POSITION: DEFENSIVE LINEMAN HT: 6-4 WT: 290 DOB: 9-23-1992

COLLEGE: GEORGIA TECH

HOMETOWN: MELBOURNE, AUSTRALIA

ACQ: FA-'21 **EXP:** 6th YEAR



@gotsis96



@adamgotsis



Originally drafted by Denver in the second round (63rd overall) of the 2016 NFL Draft

Signed by Jacksonville on 8/2/20

PRO

2021 (Jaguars)

• 9/12 at Houston: Inactive

2020 (Jaguars)

- Saw action in all 16 games, starting 13... Totaled 37 tackles (18 solo), four tackles for loss, three passes defensed and one forced fumble 10/18 vs. DET: Started at defensive end and posted two tackles, including one tackle for loss and one pass defensed
- 12/13 vs. TEN: Made his 40th career start at defensive end, assisting on three tackles and notching one tackle for loss

2019 (Broncos)

· Appeared in nine games with three starts before missing the last three contests due to a knee injury

- Played in all 16 games and registered 38 tackles (25 solo), six passes defensed and 3.0 sacks
 12/15 vs. CLE: Tied a career high with six tackles, including a strip sack and a fourth-down tackle for loss in the fourth quarter

2017 (Broncos)

Totaled 41 tackles (28 solo), four passes defensed and 2.0 sacks

2016 (Broncos)

Tallied 14 tackles (five solo), one pass defensed and one fumble recovery in his rookie season

- Appeared in 48 games (37 starts), totaling 110 tackles (69 solo), 12.5 sacks, two INTs, two fumble recoveries and four blocked kicks
 Named to the All-ACC Second Team by both the media and coaches as a junior

- Attended Kew High School in Abbotsford, Victoria, Australia
 Competed in Australian Rules Football for eight years before playing American Rules Football in the Gridiron Victoria (club league with 13 teams across the state of Victoria) for the Monash Warriors in Melbourne
- Became the highest-drafted Australian-born player in NFL history

				AD	AM I	GOTS	SIS' N	FL REC	ULAF	R SEAS	ON DE	FENS	IVE S1	ATIS	TICS											
				TAC	KLES		INTERCEPTIONS						FUN	ST				MISC								
DATE	TEAM	GP	GS	TK	S	Α	TFL	YDS	SK	YDS	QBH	NO	YDS	LG	TD	PD	FF	FR	YDS	TK	S	Α	FF	FR	S	Α
2016	Broncos	16	0	14	5	9	0	0	0.0	0.0	3	0	0	0	0	1	0	1	0	0	0	0	0	0	0	0
2017	Broncos	16	13	41	28	13	4	10	2.0	4.0	5	0	0	0	0	4	0	1	0	0	0	0	0	0	0	0
2018	Broncos	16	12	38	25	13	4	16	3.0	17.0	7	0	0	0	0	6	2	1	0	0	0	0	0	0	0	0
2019	Broncos	9	3	16	11	5	1	2	0.0	0.0	0	0	0	0	0	2	0	0	0	0	0	0	0	0	0	0
2020	Jaguars	16	14	37	18	19	4	12	0.0	0.0	3	0	0	0	0	3	1	0	0	0	0	0	0	0	0	0
2021	Jaguars	0	0	0	0	0	0	0	0.0	0.0	0	0	0	0	0	0	0	0	0	0	0	0	0	0	0	0
NFL TO	TALS	73	42	146	87	59	13	40	5.0	21.0	18	0	0	0	0	16	3	3	0	0	0	0	0	0	0	0

SINGLE-GAME HIGHS: DEFENSIVE

Forced Fumbles **Total Tackles** 6 vs. Cleveland Browns, Dec 15, 2018 1 at Baltimore Ravens, Dec 20, 2020 6 at Indianapolis Colts, Dec 14, 2017 1 vs. Cleveland Browns, Dec 15, 2018

Sacks 1.0 at Oakland Raiders, Dec 24, 2018 ...1 more at 1.

1.0 vs. Cleveland Browns, Dec 15, 2018 1 at New York Jets, Oct 07, 2018 **Fumble Recoveries**

...3 more at 1.0. 1 vs. New York Jets, Dec 10, 2017

2 vs. Seattle Seahawks, Sep 09, 2018 ...1 more at 1.

Tackles For Loss 2 vs. Cincinnati Bengals, Nov 19, 2017 1 vs. Houston Texans, Nov 08, 2020 1 vs. Detroit Lions, Oct 18, 2020

...11 more at 1.



Passes Defensed

						TAC	KLES				IN'	TERCE	PTIC	NS		0.	FUM	В		S	ì			MIS	С		
DATE	OPPONENT	P/S	TK	S	A :	SK Y	DS T	FL `	YDS (λΒΗ	NO	YDS	LG '	TD	PD	FF	FR	YDS	TK	S .	A	FF	FR	S	Α	W/L	SCORE
09/12	at Texans										01	N INAC	TIVE	E LIS	T											L	21-37
2021 T	OTALS		0	0	0 0	0.0	0.0	0	0	0	0	0	0	0	0	0	0	0	0	0	0	0	0	0	0	0-1	
					2	2020	GAMI	E-BY-	GAME	REGU	LAR-S	SEASO	N ST	ATIS	TICS	\J <i>I</i>	\GU <i>I</i>	(RS)									
							CKLE					NTERC					EU				ŝΤ			MIS	С		
DATE	OPPONENT	P/S	TK	S	Α	SK	YDS	TFL	YDS	QBH						FF	FR	YDS	TK	S	Α	FF	FR	S	Α	W/L	SCORE
09/13	Colts	S	3	1	2	0.0	0.0	0	0	0	0	0	0	0	0	0	0	0	0	0	0	0	0	0	0	W	27-20
09/20	at Titans	S	4	3	1	0.0	0.0	1	7	0	0	0	0	0	0	0	0	0	0	0	0	0	0	0	0	L	30-33
09/24	Dolphins	S	2	1	1	0.0	0.0	1	1	0	0	0	0	0	0	0	0	0	0	0	0	0	0	0	0	L	13-31
10/04	at Bengals	S	0	0	0	0.0	0.0	0	0	0	0	0	0	0	0	0	0	0	0	0	0	0	0	0	0	L	25-33
10/11	at Texans	Р	2	1	1	0.0	0.0	0	0	0	0	0	0	0	0	0	0	0	0	0	0	0	0	0	0	L	14-30
10/18	Lions	S	2	2	0	0.0	0.0	1	2	0	0	0	0	0	1	0	0	0	0	0	0	0	0	0	0	L	16-34
10/25	at Chargers	S	1	0	1	0.0	0.0	0	0	0	0	0	0	0	0	0	0	0	0	0	0	0	0	0	0	L	29-39
11/08	Texans	S	1	1	0	0.0	0.0	1	2	0	0	0	0	0	0	0	0	0	0	0	0	0	0	0	0	L	25-27
11/15	at Packers	S	5	0	5	0.0	0.0	0	0	0	0	0	0	0	0	0	0	0	0	0	0	0	0	0	0	L	20-24
11/22	Steelers	S	1	0	1	0.0	0.0	0	0	1	0	0	0	0	0	0	0	0	0	0	0	0	0	0	0	L	3-27
11/29	Browns	S	5	3	2	0.0	0.0	0	0	0	0	0	0	0	0	0	0	0	0	0	0	0	0	0	0	L	25-27
12/06	at Vikings	S	1	0	1	0.0	0.0	0	0	1	0	0	0	0	0	0	0	0	0	0	0	0	0	0	0	L	24-27+
12/13	Titans	S	3	0	3	0.0	0.0	0	0	1	0	0	0	0	0	0	0	0	0	0	0	0	0	0	0	L	10-31
12/20	at Ravens	S	4	3	1	0.0	0.0	0	0	0	0	0	0	0	1	1	0	0	0	0	0	0	0	0	0	L	14-40
12/27	Bears	S	1	1	0	0.0	0.0	0	0	0	0	0	0	0	0	0	0	0	0	0	0	0	0	0	0	L	17-41
01/03	at Colts	Р	2	2	0	0.0	0.0	0	0	0	0	0	0	0	1	0	0	0	0	0	0	0	0	0	0	L	14-28
2020 T	OTALS	16-14	37	18	19	0.0	0.0	4	12	3	0	0	0	0	3	1	0	0	0	0	0	0	0	0	0	1-15	

^{+ -} Overtime



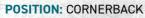
SHAQUILL GRIFFIN | 26



@ShaquillG



@shaquillg



HT: 6-0 WT: 200 DOB: 7-20-1995 **COLLEGE: CENTRAL FLORIDA**

HOMETOWN: ST. PETERSBURG, FLA.

ACQ: UFA (SEA)-'21 **EXP:** 5th YEAR

KEY TRANSACTIONS

- Originally drafted by Seattle in the third round (90th overall) of the 2017 draft
- Signed by Jacksonville as an unrestricted free agent on 3/16/21

PRO

2021 (Jaguars)

- Voted a captain for the 2021 season
 9/12 at HOU: Started at left cornerback in Jaguars debut... Had four total tackles (three solo) and one pass defensed

2020 (Seahawks)

- Played and started in 12 games... Recorded 63 total tackles and a career-high three interceptions
- 09/27 vs. DAL: Hauled in first interception of the season
- 10/04 at MIA: Had an interception in back-to-back games for the first time in his career
- 12/20 at WAS: Recorded third INT of the season, a single-season career high

2019 (Seahawks)

- · Was named to his first Pro Bowl as an injury replacement
- Started 14 games and had a career-high 65 total tackles and 13 passes defensed

2018 (Seahawks)

- Started in all 16 games
- Finished the season with 62 total tackles, 8 passes defensed and 2 interceptions

2017 (Seahawks)

- Started 11 of 15 games played in his rookie season
- 12/31 vs. ARI: Recorded his first career interception

COLLEGE

- In four seasons, Griffin played in 46 career games and totaled 125 tackles, 36 passes defended and seven interceptions
- He also ran two picks back for touchdowns and blocked one kick as a Knight

- Coached by Cory Moore at Lakewood High School, which advanced to the 2012 5A regional semifinals
 Received three stars from Rivals and ESPN... Ranked as the No. 57 cornerback in the nation by Rivals and No. 104 by ESPN
 Earned a spot on the 2012 class 5A all-state first team... Recorded three interceptions with 44 tackles, 12 break-ups, three forced fumbles and scored five touchdowns for the Spartans in 2012
 With twin brother, Shaquem, started their own track club in St. Petersburg
 Played little league football with Jaguars teammate Rayshawn Jenkins
 Was born a minute before Shaquem, with whom he played with at Central Florida

				SHAG	WILL (GRIF	FIN'S	NFL R	EGUL	AR SE	ASON I	DEFEN	SIVE	STAT	ISTI	CS										
							TAC	KLES				11	NTERC	EPT	IONS		0.	. FUN	ИΒ			ST			MIS	C
DATE	TEAM	GP	GS	TK	S	Α	TFL	YDS	SK	YDS	QBH	ИО	YDS	LG	TD	PD	FF	FR	YDS	TK	S	Α	FF	FR	S	Α
2017	Seahawks	15	11	58	50	8	2	7	1.0	5.0	1	1	0	0	0	15	0	0	0	1	0	1	0	0	0	0
2018	Seahawks	16	16	62	55	7	3	6	0.0	0.0	0	2	8	8	0	8	0	0	0	0	0	0	0	0	0	0
2019	Seahawks	14	14	65	45	20	2	2	0.0	0.0	0	0	0	0	0	13	0	0	0	0	0	0	0	0	0	0
2020	Seahawks	12	12	63	53	10	2	2	0.0	0.0	0	3	20	16	0	12	0	0	0	0	0	0	0	0	0	0
2021	Jaguars	1	1	4	3	1	0	0	0.0	0.0	0	0	0	0	0	1	0	0	0	0	0	0	0	0	0	0
NFL TO	TALS	58	54	252	206	46	9	17	1.0	5.0	1	6	28	16	0	49	0	0	0	1	0	1	0	0	0	0

				S	HAQL	ILL	GRIFF	IN'S N	FL PL	ISTSE	ASON I	DEFEN	ISIVE S	MĖ		S										
							TA	CKLES	S				NTERC	EPT	IONS		0.	. FUN	4B			ST			MIS	SC
DATE	TEAM	GP	GS	TK	S	Α	TFL	YDS	SK	YDS	QBH	NO	YDS	LG	TD	PD	FF	FR	YDS	TK	S	Α	FF	FR	S	Α
2018	Seahawks	1	1	4	4	0	0	0	0.0	0.0	0	0	0	0	0	2	0	0	0	0	0	0	0	0	0	0
2019	Seahawks	2	2	7	5	2	0	0	0.0	0.0	0	0	0	0	0	1	0	0	0	0	0	0	0	0	0	0
2020	Seahawks	1	1	1	1	0	0	0	0.0	0.0	0	0	0	0	0	0	0	0	0	0	0	0	0	0	0	0
NFL TO	TALS	4	4	12	10	2	0	0	0.0	0.0	0	0	0	0	0	3	0	0	0	0	0	0	0	0	0	0



SINGLE-GAME HIGHS: DEFENSIVE

Total Tackles 11 vs. Dallas Cowboys, Sep 27, 2020 Interceptions 2 at Chicago Bears, Sep 17, 2018

10 at Green Bay Packers, Sep 10, 2017 1 at Washington, Dec 20, 2020 1.0 at Dallas Cowboys, Dec 24, 2017

...3 more at 1.

Passes Defensed 3 at Miami Dolphins, Oct 04, 2020 **Interception Return Yards** 16 at Miami Dolphins, Oct 04, 2020 3 at Cleveland Browns, Oct 13, 2019

8 at Chicago Bears, Sep 17, 2018

...2 more at 3. **Special Teams Tackles** 1 at Tennessee Titans, Sep 24, 2017 Tackles For Loss 1 vs. Los Angeles Rams, Dec 27, 2020

...7 more at 1.

1 vs. New York Giants, Dec 06, 2020

SINGLE-GAME HIGHS - POSTSEASON: DEFENSIVE

Total Tackles 4 at Philadelphia Eagles, Jan 05, 2020 **Passes Defensed** 2 at Dallas Cowboys, Jan 05, 2019

4 at Dallas Cowboys, Jan 05, 2019 1 at Green Bay Packers, Jan 12, 2020

2021 GAME-BY-GAME REGULAR-SEASON STATISTICS (JAGUARS)

						T/	ACKLE	S			١N	ITERC	EPT	IONS		0.	FUN	1B			ST			MIS	C		
DATE	OPPONENT	P/S	TK	S	Α	SK	YDS	TFL	YDS	QBH	NO	YDS	LG	TD	PD	FF	FR	YDS	TK	S	Α	FF	FR	S	Α	W/L	SCORE
09/12	at Texans	S	4	3	1	0.0	0.0	0	0	0	0	0	0	0	1	0	0	0	0	0	0	0	0	0	0	L	21-37
2021 TC	TALS	1-1	4	3	1	0.0	0.0	0	0	0	0	0	0	0	1	0	0	0	0	0	0	0	0	0	0	0-1	

2020 GAME-BY-GAME REGULAR-SEASON STATISTICS (SEAHAWKS)

						TΑ	CKLES	5			IN	ITERC	EPTI	ONS		0.	FUN	1B			ST			MIS	SC.		
DATE	OPPONENT	P/S	TK	S	Α	SK	YDS	TFL	YDS	QBH	NO	YDS	LG	TD	PD	FF	FR	YDS	TK	S	Α	FF	FR	S	Α	W/L	SCORE
09/13	at Falcons	S	7	4	3	0.0	0.0	0	0	0	0	0	0	0	1	0	0	0	0	0	0	0	0	0	0	W	38-25
09/20	Patriots	S	3	3	0	0.0	0.0	0	0	0	0	0	0	0	0	0	0	0	0	0	0	0	0	0	0	W	35-30
09/27	Cowboys	S	11	11	0	0.0	0.0	0	0	0	1	4	4	0	1	0	0	0	0	0	0	0	0	0	0	W	38-31
10/04	at Dolphins	S	1	0	1	0.0	0.0	0	0	0	1	16	16	0	3	0	0	0	0	0	0	0	0	0	0	W	31-23
10/11	Vikings	S	8	7	1	0.0	0.0	0	0	0	0	0	0	0	2	0	0	0	0	0	0	0	0	0	0	W	27-26
10/25	at Cardinals	S	4	3	1	0.0	0.0	0	0	0	0	0	0	0	0	0	0	0	0	0	0	0	0	0	0	L	34-37+
11/01	49ers											INA	CTIV	E												W	37-27
11/08	at Bills											INA	CTIV	E												L	34-44
11/15	at Rams											INA	CTIV	E												L	16-23
11/19	Cardinals											INA	CTIV	E												W	28-21
11/30	at Eagles	S	4	3	1	0.0	0.0	0	0	0	0	0	0	0	1	0	0	0	0	0	0	0	0	0	0	W	23-17
12/06	Giants	S	5	4	1	0.0	0.0	1	2	0	0	0	0	0	0	0	0	0	0	0	0	0	0	0	0	L	12-17
12/13	Jets	S	3	3	0	0.0	0.0	0	0	0	0	0	0	0	1	0	0	0	0	0	0	0	0	0	0	W	40-3
12/20	at Washington	S	4	4	0	0.0	0.0	0	0	0	1	0	0	0	2	0	0	0	0	0	0	0	0	0	0	W	20-15
12/27	Rams	S	7	5	2	0.0	0.0	1	0	0	0	0	0	0	1	0	0	0	0	0	0	0	0	0	0	W	20-9
01/03	at 49ers	S	6	6	0	0.0	0.0	0	0	0	0	0	0	0	0	0	0	0	0	0	0	0	0	0	0	W	26-23
2020 TO	OTALS	12-12	63	53	10	0.0	0.0	2	2	0	3	20	16	0	12	0	0	0	0	0	0	0	0	0	0	12-4	

^{+ -} Overtime

Sacks

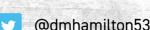
2020 GAME-BY-GAME POSTSEASON STATISTICS (SEAHAWKS)


						T	ACKLE	S			ΙN	ITERC	EPT	IONS		0.	FUN	4B			ST			MIS	C		
DATE	OPPONENT	P/S	TK	S	Α	SK	YDS	TFL	YDS	QBH	NO	YDS	LG	TD	PD	FF	FR	YDS	TK	S	Α	FF	FR	S	Α	W/L	SCORE
01/09	Rams	S	1	1	0	0.0	0.0	0	0	0	0	0	0	0	0	0	0	0	0	0	0	0	0	0	0	L	20-30
2020 TO	TALS	1-1	1	1	0	0.0	0.0	0	0	0	0	0	0	0	0	0	0	0	0	0	0	0	0	0	0	0-1	

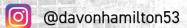




DAVON HAMILTON 52









POSITION: DEFENSIVE TACKLE HT: 6-4 WT: 335 DOB: 2-1-1997 **COLLEGE: OHIO STATE**

ACQ: D3-'20 **EXP:** 2nd YEAR

KEY TRANSACTIONS

Originally drafted by Jacksonville in the third round (73rd overall) of the 2020 draft

PRO

2021 (Jaguars)

• 9/12 at HOU: Started at defensive tackle and saw action on special teams... Recorded four total tackles

2020 (Jaguars)

- Saw action in 11 games during his rookie campaign, starting five, and totaled 30 tackles (14 solo), 1.0 sack, one fumble recovery, one pass defense and one tackle for loss... Placed on injured reserve on Dec. 5 with a knee injury 10/4 at CIN: Saw action at defensive tackle and collected a career-high five tackles
- 10/25 at LAC: Started at defensive end and posted a career-high eight tackles, including one tackle for loss, and two quarterback hits

COLLEGE

- Played in 54 games with 17 starts during four seasons in Columbus, accumulating 21 tackles for loss and 7.0 sacks
 Competed at the 2020 Senior Bowl
- Posted 33 reps on the bench press at the 2020 Combine, the most of any defensive lineman

- Named First-Team Associated Press All-State in 2014 after a 67-tackle, 13-tackle-for-loss season while helping Pickerington to an 11-1 record and into the second round of the state playoffs
 Named the Ohio Capital Conference's Ohio Division Player of the Year and Division I Central District Player of the Year as a senior
- Son of Sabrina and Damian Hamilton
- Younger brother, Ty, will be a sophomore at Ohio State this year

				DAV	ONI	IMAL	LTON'	S NFL	REGU	LAR SI	EASON	DEFE	NSIVE	STA	TIST	CS										
							TA	CKLES	5				NTERC	EPT	IONS		0	. FUN	4B			ST			MI	SC
DATE	TEAM	GP	GS	TK	S	Α	TFL	YDS	SK	YDS	QBH	NO	YDS	LG	TD	PD	FF	FR	YDS	TK	S	Α	FF	FR	S	Α
2020	Jaguars	11	6	30	14	16	2	11	1.0	10.0	5	0	0	0	0	1	0	1	0	0	0	0	0	0	0	0
2021	Jaguars	1	1	4	0	4	0	0	0.0	0.0	0	0	0	0	0	0	0	0	0	0	0	0	0	0	0	0
NFL TO	TALS	12	7	34	14	20	2	11	1.0	10.0	5	0	0	0	0	1	0	1	0	0	0	0	0	0	0	0

SINGLE-GAME HIGHS: DEFENSIVE

Total Tackles	8 at Los Angeles Chargers, Oct 25, 2020	Fumble Recoveries	1 vs. Houston Texans, Nov 08, 2020
	5 at Cincinnati Bengals, Oct 04, 2020	Tackles For Loss	1 at Green Bay Packers, Nov 15, 2020
Sacks Passes Defensed	1.0 at Green Bay Packers, Nov 15, 2020 1 at Green Bay Packers, Nov 15, 2020		1 at Los Angeles Chargers, Oct 25, 2020

						T	ACKLE	S			١N	ITERC	EPTI	ONS		0.	FUN	1B			ST			MIS	С		
DATE	OPPONENT	P/S	TK	S	Α	SK	YDS	TFL	YDS	QBH	МО	YDS	LG	TD	PD	FF	FR	YDS	TK	S	Α	FF	FR	S	Α	W/L	SCORE
09/12	at Texans	S	4	0	4	0.0	0.0	0	0	0	0	0	0	0	0	0	0	0	0	0	0	0	0	0	0	L	21-37
2021 TO	TALS	1-1	4	0	4	0.0	0.0	0	0	0	0	0	0	0	0	0	0	0	0	0	0	0	0	0	0	0-1	

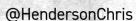


						TΑ	CKLES	6			I١	ITERC	ΕPΤΙ	ONS		0.	. FUN	1B			ST			MIS	С		
DATE	OPPONENT	P/S	TK	S	Α	SK	YDS	TFL	YDS	QBH	NO	YDS	LG	TD	PD	FF	FR	YDS	TK	S	Α	FF	FR	S	Α	W/L	SCORE
09/13	Colts	Р	2	2	0	0.0	0.0	0	0	0	0	0	0	0	0	0	0	0	0	0	0	0	0	0	0	W	27-20
09/20	at Titans	Р	3	0	3	0.0	0.0	0	0	0	0	0	0	0	0	0	0	0	0	0	0	0	0	0	0	L	30-33
09/24	Dolphins	Р	2	1	1	0.0	0.0	0	0	0	0	0	0	0	0	0	0	0	0	0	0	0	0	0	0	L	13-31
10/04	at Bengals	Р	5	1	4	0.0	0.0	0	0	2	0	0	0	0	0	0	0	0	0	0	0	0	0	0	0	L	25-33
10/11	at Texans	Р	1	0	1	0.0	0.0	0	0	0	0	0	0	0	0	0	0	0	0	0	0	0	0	0	0	L	14-30
10/18	Lions	S	2	1	1	0.0	0.0	0	0	0	0	0	0	0	0	0	0	0	0	0	0	0	0	0	0	L	16-34
10/25	at Chargers	S	8	4	4	0.0	0.0	1	1	2	0	0	0	0	0	0	0	0	0	0	0	0	0	0	0	L	29-39
11/08	Texans	S	1	0	1	0.0	0.0	0	0	0	0	0	0	0	0	0	1	0	0	0	0	0	0	0	0	L	25-27
11/15	at Packers	S	4	4	0	1.0	10.0	1	10	1	0	0	0	0	1	0	0	0	0	0	0	0	0	0	0	L	20-24
11/22	Steelers	S	1	0	1	0.0	0.0	0	0	0	0	0	0	0	0	0	0	0	0	0	0	0	0	0	0	L	3-27
11/29	Browns	S	1	1	0	0.0	0.0	0	0	0	0	0	0	0	0	0	0	0	0	0	0	0	0	0	0	L	25-27
12/06	at Vikings										IN.	JURED	RES	ERVI	E											L	24-27+
12/13	Titans										IN.	JURED	RES	ERVI	Ε											L	10-31
12/20	at Ravens										IN.	JURED	RES	ERVI	Ε											L	14-40
12/27	Bears										IN.	JURED	RES	ERVI	Ε											L	17-41
01/03	at Colts										IN.	JURED	RES	ERVI	Ε											L	14-28
2020 TO	TALS	11-6	30	14	16	1.0	10.0	2	11	5	0	0	0	0	1	0	1	0	0	0	0	0	0	0	0	1-15	

^{+ -} Overtime



CJ HENDERSON 23





@HendersonChris

1 vs. Indianapolis Colts, Sep 13, 2020



@c.henir



POSITION: CORNERBACK

HT: 6-1 WT: 205 DOB: 9-30-1998

COLLEGE: FLORIDA

HOMETOWN: MIAMI, FLA.

ACQ: D1A-'20 **EXP:** 2nd YEAR

KEY TRANACTIONS

Originally drafted by Jacksonville in the first round (ninth overall) of the 2020 draft

2021 (Jaguars)

• 9/12 at HOU: Started at right cornerback and had four total tackles

2020 (Jaguars)

Started in all eight games played during his rookie season, amassing 36 tackles (27 solo), six passes defensed, one INT and one forced fumble... Placed on reserve/injured on Nov. 20 with a groin injury

Was the fourth player in Jaguars history since 2000 with at least one forced fumble and one INT in his first eight career games, joining S Reggie Nelson (2007), LB Telvin Smith Sr. (2014) and Yannick Ngakoue (2016)

9/13 vs. IND: Started at cornerback in NFL debut and recorded five solo tackles, three passes defensed and one INT... Became the third

- player in NFL history to post at least five tackles, three passes defensed and one INT in their NFL debut, joining CBs Marcus Peters and Denzel Ward... Became the fifth Jaguars rookie in franchise history to register an INT on Kickoff Weekend and the first to do so since Derek Cox in 2009
- 11/15 at G.B.: Started at cornerback and made three tackles, one pass defensed and his first career forced fumble

Appeared in 30 games in three seasons with the Gators and posted 92 tackles, 20 passes defensed, six INTs and 4.0 sacks

- Played running back and cornerback at Christopher Columbus (Miami, Fla.) High School
- Moved from running back to cornerback full-time as a senior in high school Played collegiately with Jaguars OL Jawaan Taylor and DL Taven Bryan Signed with Roc Nation Sports

Younger brother, Xzavier Henderson, is a sophomore wide receiver at Florida

				CJ	HEN	DER	SON'S	NFL R	EGUL	AR SE	ASON I	DEFE	NSIVE	STAT	ISTIC	S										
							TA	CKLES	3				NTERC	EPT	ONS		0	. FUN	ΜВ			ST			MI:	SC
DATE	TEAM	GP	GS	TK	S	Α	TFL	YDS	SK	YDS	QBH	NO	YDS	LG	TD	PD	FF	FR	YDS	TK	S	Α	FF	FR	S	Α
2020	Jaguars	8	8	36	27	9	0	0	0.0	0.0	0	1	22	22	0	6	1	0	0	0	0	0	0	0	0	0
2021	Jaguars	1	1	4	3	1	0	0	0.0	0.0	0	0	0	0	0	0	0	0	0	0	0	0	0	0	0	0
NFL TO	TALS	9	9	40	30	10	0	0	0.0	0.0	0	1	22	22	0	6	1	0	0	0	0	0	0	0	0	0

SINGLE-GAME HIGHS: DEFENSIVE

Interceptions

Total Tackles 8 at Los Angeles Chargers, Oct 25, 2020

6 vs. Detroit Lions, Oct 18, 2020

...1 more at 6.

Passes Defensed 3 vs. Indianapolis Colts, Sep 13, 2020

1 at Green Bay Packers, Nov 15, 2020

...2 more at 1.

Forced Fumbles 1 at Green Bay Packers, Nov 15, 2020

Interception Return Yards 22 vs. Indianapolis Colts, Sep 13, 2020

						T	ACKL	S			١N	ITERC	EPT	ONS	;	0.	.FUN	1B			ST			MIS	C		
DATE	OPPONENT	P/S	TK	S	Α	SK	YDS	TFL	YDS	QBH	NO	YDS	LG	TD	PD	FF	FR	YDS	TK	S	Α	FF	FR	S	Α	W/L	SCORE
09/12	at Texans	S	4	3	1	0.0	0.0	0	0	0	0	0	0	0	0	0	0	0	0	0	0	0	0	0	0	L	21-37
2021 TO	TALS	1-1	4	3	1	0.0	0.0	0	0	0	0	0	0	0	0	0	0	0	0	0	0	0	0	0	0	0-1	



						TA	CKLE	S			IN	ITERC	EPT	ONS		0.	FUN	1B			ST			MIS	С		
DATE	OPPONENT	P/S	TK	S	Α	SK	YDS	TFL	YDS	QBH	NO	YDS	LG	TD	PD	FF	FR	YDS	TK	S	Α	FF	FR	S	Α	W/L	SCORE
09/13	Colts	S	5	5	0	0.0	0.0	0	0	0	1	22	22	0	3	0	0	0	0	0	0	0	0	0	0	W	27-20
09/20	at Titans	S	6	4	2	0.0	0.0	0	0	0	0	0	0	0	1	0	0	0	0	0	0	0	0	0	0	L	30-33
09/24	Dolphins	S	2	2	0	0.0	0.0	0	0	0	0	0	0	0	0	0	0	0	0	0	0	0	0	0	0	L	13-31
10/04	at Bengals	S	2	1	1	0.0	0.0	0	0	0	0	0	0	0	0	0	0	0	0	0	0	0	0	0	0	L	25-33
10/11	at Texans											INA	CTI	/E												L	14-30
10/18	Lions	S	6	4	2	0.0	0.0	0	0	0	0	0	0	0	0	0	0	0	0	0	0	0	0	0	0	L	16-34
10/25	at Chargers	S	8	5	3	0.0	0.0	0	0	0	0	0	0	0	0	0	0	0	0	0	0	0	0	0	0	L	29-39
11/08	Texans	S	4	3	1	0.0	0.0	0	0	0	0	0	0	0	1	0	0	0	0	0	0	0	0	0	0	L	25-27
11/15	at Packers	S	3	3	0	0.0	0.0	0	0	0	0	0	0	0	1	1	0	0	0	0	0	0	0	0	0	L	20-24
11/22	Steelers										IN.	JURE) RE	SER\	٧E											L	3-27
11/29	Browns										IN.	JURE) RE	SER\	٧E											L	25-27
12/06	at Vikings										IN.	JURE) RE	SER\	٧E											L	24-27+
12/13	Titans										IN.	JURE) RE	SER\	٧E											L	10-31
12/20	at Ravens										IN.	JURE) RE	SER\	٧E											L	14-40
12/27	Bears										IN.	JURE) RE	SER\	٧E											L	17-41
01/03	at Colts										IN.	JURE) RE	SER\	٧E											L	14-28
2020 TO	OTALS	8-8	36	27	9	0.0	0.0	0	0	0	1	22	22	0	6	1	0	0	0	0	0	0	0	0	0	1-15	

^{+ -} Overtime



TRE HERNDON | 37









@423hern

POSITION: CORNERBACK

HT: 5-11 WT: 190 DOB: 3-5-1996

COLLEGE: VANDERBILT

HOMETOWN: CHATTANOOGA, TENN.

ACQ: FA-'18 **EXP:** 4th YEAR

KEY TRANSACTIONS

Originally signed by Jacksonville as an undrafted rookie on 4/30/18

PRO

2021 (Jaguars)

• 9/12 at HOU: Inactive (knee)

2020 (Jaguars)

- Saw action in all 16 games on the year, starting in 12... Amassed a career-high 76 tackles (64 solo), five passes defensed and 1.0 sack 11/22 vs. PIT: Started at cornerback and notched a season-high seven tackles and one pass defensed
- 12/13 vs. TEN: Started at cornerback, tying a career-best nine tackles (seven solo) and notched one pass defensed

2019 (Jaguars)

- Appeared in all 16 games, making 14 starts and led the team in both passes defensed (13) and INTs (three)... Also amassed 54 tackles (41 9/15 at HOU: Recorded his first career start at cornerback, registering four tackles (three solo) and one pass defensed
- 12/22 at ATL: Started and posted three solo tackles, two passes defensed and one INT

2018 (Jaguars)

- Tallied seven tackles (six solo) in 11 appearances
- 9/9 at NYG: Saw action on special teams and recorded one special teams tackle in his NFL debut

COLLEGE

- Played both outside cornerback and nickel back for the Commodores
- Appeared in 48 career games with 36 starts and totaled 126 tackles (93 solo), 25 passes defensed, 2.5 tackles for a loss, 2.0 sacks and two ΙΝΤs
- Started 29 consecutive games starting his sophomore to senior season

PERSONAL

- Three-year starter at East Hamilton (Chattanooga, Tenn.) High School where he helped the Hurricanes to a 10-3 record and 5A state playoffs in his senior year
- Named to Chattanooga Times-Free Press' "Best of Preps Team" and sportswriters' first-team all-state squad First football player from East Hamilton High School to sign a SEC scholarship Engaged to his fiancé, Treyleana, on July 17, 2021

 Son of Sabrina and Willie Herndon Jr.

- Has two dogs, a hound mix named Rambo and an American bull dog named Ali Herndon, along with his fiancé, Treyleana, donated 10,000 meals to Feeding Northeast Florida to those in need during COVID-19

				TR	E HERI	NDO	V'S NI	FL REG	ULAR	SEAS	ON DE	FENS	VE ST	ATIS	TICS											
							TAC	KLES				I	NTERC	EPT	ONS		0.	. FUI	ΜВ			ST			MI:	SC
DATE	TEAM	GP	GS	TK	S	Α	TFL	YDS	SK	YDS	QBH	NO	YDS	LG	TD	PD	FF	FR	YDS	TK	S	A	FF	FR	S	Α
2018	Jaguars	11	0	7	6	1	0	0	0.0	0.0	0	0	0	0	0	0	0	0	0	6	4	2	0	0	0	0
2019	Jaguars	16	14	54	41	13	1	5	0.0	0.0	0	3	0	0	0	13	0	0	0	1	1	0	0	0	0	0
2020	Jaguars	16	12	76	64	12	4	16	1.0	8.0	2	0	0	0	0	5	0	0	0	0	0	0	0	0	0	0
2021	Jaguars	0	0	0	0	0	0	0	0.0	0.0	0	0	0	0	0	0	0	0	0	0	0	0	0	0	0	0
NFL TO	TALS	43	26	137	111	26	5	21	1.0	8.0	2	3	0	0	0	18	0	0	0	7	5	2	0	0	0	0

SINGLE-GAME HIGHS: DEFENSIVE

Total Tackles 9 vs. Tennessee Titans, Dec 13, 2020 Tackles For Loss 2 vs. Houston Texans, Nov 08, 2020 9 at Minnesota Vikings, Dec 06, 2020 1 at Minnesota Vikings, Dec 06, 2020 ...1 more at 9. ...2 more at 1. Sacks 1.0 vs. Houston Texans, Nov 08, 2020 Interceptions 2 vs. New York Jets, Oct 27, 2019 2 at Atlanta Falcons, Dec 22, 2019 1 at Atlanta Falcons, Dec 22, 2019 **Passes Defensed** 2 at Indianapolis Colts, Nov 17, 2019 **Special Teams Tackles** 2 vs. Tennessee Titans, Sep 23, 2018 ...2 more at 2. 1 vs. New York Jets, Oct 27, 2019 ...4 more at 1.



						TAC	KLE:	S			IN.	TERCE	PTIC	NS		0.	FUM	В		S	T			MIS	С		
DATE	OPPONENT	P/S	TK	S	A :	SK Y	DS '	TFL '	YDS (авн	NO	YDS I	LG '	TD I	PD	FF	FR	YDS	TK	S.	Α	FF	FR	S	Α	W/L	SCORE
09/12	at Texans										01	N INAC	TIVE	E LIS	Т											L	21-37
2021 T	OTALS		0	0	0 0	0.0	0.0	0	0	0	0	0	0	0	0	0	0	0	0	0	0	0	0	0	0	0-1	
					2	2020	GAM	1E-BY-	GAME	REGU	LAR-S	SEASOI	N ST	ATIS	TICS	AL) S	IGUA	RS)									
							KLE					NTERC					FUN				ST			MIS	С		
DATE	OPPONENT	P/S	TK	S	Α	SK	YDS	TFL	YDS	QBH	NO	YDS	LG	TD	PD	FF	FR	YDS	TK	S	Α	FF	FR	S	Α	W/L	SCORE
09/13	Colts	S	4	4	0	0.0	0.0	0	0	0	0	0	0	0	1	0	0	0	0	0	0	0	0	0	0	W	27-20
09/20	at Titans	S	2	2	0	0.0	0.0	0	0	0	0	0	0	0	0	0	0	0	0	0	0	0	0	0	0	L	30-33
09/24	Dolphins	S	5	5	0	0.0	0.0	0	0	0	0	0	0	0	0	0	0	0	0	0	0	0	0	0	0	L	13-31
10/04	at Bengals	S	2	2	0	0.0	0.0	0	0	0	0	0	0	0	0	0	0	0	0	0	0	0	0	0	0	L	25-33
10/11	at Texans	S	6	6	0	0.0	0.0	0	0	0	0	0	0	0	0	0	0	0	0	0	0	0	0	0	0	L	14-30
10/18	Lions	Р	0	0	0	0.0	0.0	0	0	0	0	0	0	0	1	0	0	0	0	0	0	0	0	0	0	L	16-34
10/25	at Chargers	Р	5	3	2	0.0	0.0	0	0	0	0	0	0	0	0	0	0	0	0	0	0	0	0	0	0	L	29-39
11/08	Texans	Р	4	4	0	1.0	8.0	2	10	1	0	0	0	0	0	0	0	0	0	0	0	0	0	0	0	L	25-27
11/15	at Packers	Р	6	4	2	0.0	0.0	1	3	0	0	0	0	0	0	0	0	0	0	0	0	0	0	0	0	L	20-24
11/22	Steelers	S	7	7	0	0.0	0.0	0	0	0	0	0	0	0	1	0	0	0	0	0	0	0	0	0	0	L	3-27
11/29	Browns	S	4	2	2	0.0	0.0	0	0	0	0	0	0	0	0	0	0	0	0	0	0	0	0	0	0	L	25-27
12/06	at Vikings	S	9	8	1	0.0	0.0	1	3	0	0	0	0	0	1	0	0	0	0	0	0	0	0	0	0	L	24-27+
12/13	Titans	S	9	7	2	0.0	0.0	0	0	0	0	0	0	0	1	0	0	0	0	0	0	0	0	0	0	L	10-31
12/20	at Ravens	S	3	2	1	0.0	0.0	0	0	0	0	0	0	0	0	0	0	0	0	0	0	0	0	0	0	L	14-40
12/27	Bears	S	2	1	1	0.0	0.0	0	0	1	0	0	0	0	0	0	0	0	0	0	0	0	0	0	0	L	17-41
01/03	at Colts	S	8	7	1	0.0	0.0	0	0	0	0	0	0	0	0	0	0	0	0	0	0	0	0	0	0	L	14-28
2020 T	OTALS	16-12	76	64	12	1.0	8.0	4	16	2	0	0	0	0	5	0	0	0	0	0	0	0	0	0	0	1-15	

^{+ -} Overtime



JACOB HOLLISTER | 86



POSITION: TIGHT END

HT: 6-4 WT: 245 DOB: 11-18-1993

COLLEGE: WYOMING

HOMETOWN: BEAVERTON, ORE.

ACQ: FA-'21 **EXP:** 4th YEAR

KEY TRANSACTIONS

Originally signed by New England as an undrafted free agent on 5/5/17
Traded to Seattle on 4/29/19
Signed to Seattle's practice squad on 9/1/19
Signed by Seattle on 10/12/19
Signed by Buffalo as an U.F.A. on 3/22/21

Claimed by Jacksonville on 9/3/21

PRO

2021 (Jaguars)

• 9/12 at HOU: Inactive

2020 (Seahawks)

- Played in 16 games (five starts) and hauled in 25 receptions for 209 yards and three touchdowns
- 11/08 at Buf: Recorded five receptions for 60 yards

2019 (Seahawks)

- Appeared in 11 games (three starts) and recorded 41 receptions for 349 yards and three touchdowns
- 12/22 Ari: Recorded a career-high 64 yards on five receptions

2018 (Patriots)

• Saw action in eight games (one start) and hauled in four receptions for 52 yards

• Played in 15 games (one start) and recorded four receptions for 42 yards

COLLEGE

- Played in 30 games at Wyoming and caught 75 passes for 1,114 yards and 12 TDs
 As a senior, caught 32 passes for 515 yards and seven TDs
- Earned first-team all conference honors at Arizona Western Junior College

- Helped lead Mountain View (Bend, Ore.) High School to the 5A state championship as the team's quarterback during senior season, giving the city of Bend its first state title since 1940.

 Born in Bend, Ore.

			JACOB	HOLLISTER'	'S NFL REGUI	AR SEASON	RUSHING/	RECEIVING	S STATISTIC	S				
	RECEIVING RUSHING ATE TEAM GP GS NO. YDS. AVG. LG TD NO. YDS. AVG. LG TD													
DATE	TEAM	GP	GS	NO.	TD	NO.	YDS.	AVG.	LG	TD				
2017	Patriots	15	1	4	42	10.5	19	0	1	5	5.0	5	0	
2018	Patriots	8	1	4	52	13.0	23	0	0	0	0.0	0	0	
2019	Seahawks	11	3	41	349	8.5	22	3	0	0	0.0	0	0	
2020	Seahawks	16	5	25	209	8.4	20	3	0	0	0.0	0	0	
2021	Jaguars	0	0	0	0	0.0	0	0	0	0	0.0	0	0	
NFL TO	TALS	50	10	74	652	8.8	23	6	1	5	5.0	5	0	

			JACO	IB HOLLISTI	ER'S NFL POS	STSEASON R	USHING/RE	ECEIVING S	STATISTICS					
	RECEIVING RUSHING													
DATE	TEAM	GP	GS	NO.	YDS.	AVG.	LG	TD	NO.	YDS.	AVG.	LG	TD	
2017	Patriots	1	0	1	0	0.0	0	0	0	0	0.0	0	0	
2018	Patriots	0	0	0	0	0.0	0	0	0	0	0.0	0	0	
2019	Seahawks	2	2	7	63	9.0	19	0	0	0	0.0	0	0	
2020	Seahawks	1	1	0	0	0.0	0	0	0	0	0.0	0	0	
NFL TO	TALS	4	3	8	63	7.9	19	0	0	0	0.0	0	0	



			JACOB I	HOLLISTER'S I	NFL REGUL <i>i</i>	AR SEASON	RETURN ST	ATISTICS				
			KICKOFF	RETURNS					PUNT RETU	RNS		
DATE	TEAM	RET.	YDS.	AVG.	LG	TD	NO.	FC	YDS.	AVG.	LG	TD
2017	Patriots	0	0	0.0	0	0	0	0	0	0.0	0	0
2018	Patriots	0	0	0.0	0	0	0	0	0	0.0	0	0
2019	Seahawks	0	0	0.0	0	0	0	0	0	0.0	0	0
2020	Seahawks	0	0	0.0	0	0	0	0	0	0.0	0	0
2021	Jaguars	0	0	0.0	0	0	0	0	0	0.0	0	0
NFL TO	TALS	0	0	0.0	0	0	0	0	0	0.0	0	0

			JACOI	3 HOLLISTER'	S NFL POST	SEASON RI	ETURN STAT	ISTICS				
				PUNT RETU	RNS							
DATE	TEAM	RET.	YDS.	AVG.	LG	TD	NO.	FC	YDS.	AVG.	LG	TD
2017	Patriots	0	0	0.0	0	0	0	0	0	0.0	0	0
2018	Patriots	0	0	0.0	0	0	0	0	0	0.0	0	0
2019	Seahawks	0	0	0.0	0	0	0	0	0	0.0	0	0
2020	Seahawks	0	0	0.0	0	0	0	0	0	0.0	0	0
NFL TO	TALS	0	0	0.0	0	0	0	0	0	0.0	0	0

SINGLE-GAME HIGHS: RUSHING/RECEIVING

Rush Attempts Rushing Yards Longest Runs	1 vs. Buffalo Bills, Dec 24, 2017 5 vs. Buffalo Bills, Dec 24, 2017 5 vs. Buffalo Bills, Dec 24, 2017	Receiving TDs	2 vs. Tampa Bay Buccaneers, Nov 03, 2019 1 vs. Los Angeles Rams, Dec 27, 2020 3 more at 1.
Receptions	8 at San Francisco 49ers, Nov 11, 2019 6 vs. Minnesota Vikings, Dec 02, 2019	All-Purpose Yards	64 vs. Arizona Cardinals, Dec 22, 2019 62 at San Francisco 49ers, Nov 11, 2019
Receiving Yards	64 vs. Arizona Cardinals, Dec 22, 2019 62 at San Francisco 49ers, Nov 11, 2019	Special Teams Tackles	1 vs. Los Angeles Rams, Dec 27, 2020 1 at Philadelphia Eagles, Nov 30, 2020
Longest Receptions	23 at Jacksonville Jaguars, Sep 16, 2018		9 more at 1.
	22 vs. Tampa Bay Buccaneers, Nov 03, 2019	Miscellaneous Tackles	1 vs. Arizona Cardinals, Dec 22, 2019
		Most TDs	2 vs. Tampa Bay Buccaneers, Nov 03, 2019 1 vs. Los Angeles Rams, Dec 27, 2020 3 more at 1.
		Receiving Average	12.8 vs. Arizona Cardinals, Dec 22, 2019 12.0 at Buffalo Bills, Nov 08, 2020

SINGLE-GAME HIGHS - POSTSEASON: RECEIVING

Receptions	5 at Green Bay Packers, Jan 12, 2020	Longest Receptions	19 at Green Bay Packers, Jan 12, 2020
Receiving Yards	2 at Philadelphia Eagles, Jan 05, 2020 47 at Green Bay Packers, Jan 12, 2020 16 at Philadelphia Eagles, Jan 05, 2020	All-Purpose Yards	11 at Green Bay Packers, Jan 12, 2020 47 at Green Bay Packers, Jan 12, 2020 16 at Philadelphia Eagles, Jan 05, 2020
	To at Filitauetpilla Lagtes, Jan 05, 2020		To at Filitadetpilla Lagtes, Jail 03, 2020

2021 GAME-BY-GAME REGULAR-SEASON STATISTICS (JAGUARS)

			REC	EIVING				RU	SHING				
DATE OPPONENT	P/S	NO.	YDS.	AVG.	LG	TD	NO.	YDS.	AVG.	LG	TD	W/L	SCORE
09/12 at Texans					10	N INACTIV	VE LIST					L	21-37
2021 TOTALS	0-0	0	0	0.0	0	0	0	0	0.0	0	0	0-1	

				REC	EIVING				RUS	SHING				
DATE	OPPONENT	P/S	NO.	YDS.	AVG.	LG	TD	NO.	YDS.	AVG.	LG	TD	W/L	SCORE
09/13	at Falcons	Р	1	9	9.0	9	0	0	0	0.0	0	0	W	38-25
09/20	Patriots	Р	0	0	0.0	0	0	0	0	0.0	0	0	W	35-30
09/27	Cowboys	Р	1	1	1.0	1t	1	0	0	0.0	0	0	W	38-31
10/04	at Dolphins	Р	0	0	0.0	0	0	0	0	0.0	0	0	W	31-23
10/11	Vikings	Р	0	0	0.0	0	0	0	0	0.0	0	0	W	27-26
10/25	at Cardinals	Р	3	22	7.3	17	0	0	0	0.0	0	0	L	34-37+
11/01	49ers	Р	1	6	6.0	6	0	0	0	0.0	0	0	W	37-27
11/08	at Bills	S	5	60	12.0	19	0	0	0	0.0	0	0	L	34-44
11/15	at Rams	Р	1	6	6.0	6	0	0	0	0.0	0	0	L	16-23
11/19	Cardinals	Р	2	14	7.0	9	0	0	0	0.0	0	0	W	28-21
11/30	at Eagles	S	2	11	5.5	8	0	0	0	0.0	0	0	W	23-17
12/06	Giants	Р	3	20	6.7	10	0	0	0	0.0	0	0	L	12-17
12/13	Jets	Р	1	20	20.0	20	0	0	0	0.0	0	0	W	40-3
12/20	at Washington	S	2	17	8.5	10t	1	0	0	0.0	0	0	W	20-15
12/27	Rams	S	2	17	8.5	13t	1	0	0	0.0	0	0	W	20-9
01/03	at 49ers	S	1	6	6.0	6	0	0	0	0.0	0	0	W	26-23
2020 TO	OTALS	16-5	25	209	8.4	20	3	0	0	0.0	0	0	12-4	





2020 GAME-BY-GAME POSTSEASON STATISTICS (SEAHAWKS)

				REC	EIVING				RUS	SHING			
DATE	OPPONENT	P/S	NO.	YDS.	AVG.	LG	TD	NO.	YDS.	AVG.	LG	TD W/L	SCORE
01/09	Rams	S	0	0	0.0	0	0	0	0	0.0	0	0 L	20-30
2020 TO	DTALS	1-1	0	0	0.0	0	0	0	0	0.0	0	0 0-1	



CARLOS HYDE 24

POSITION: RUNNING BACK

HT: 6-0 WT: 230 DOB: 9-20-1990

COLLEGE: OHIO STATE

HOMETOWN: CINCINNATI, OHIO

ACQ: UFA (SEA)-'21 **EXP:** 8th YEAR



@elguapo



Originally drafted by San Francisco in the second round (57th overall) of the 2014 draft

Signed with Cleveland as unresricted free agent in 2018 Traded to Jacksonville on 10/20/18

Signed by Kansas City as a free agent on 3/11/19
 Traded to Houston on 8/31/19

Signed by Seattle as a free agent on 5/28/20 Signed by Jacksonville as a free agent on 3/15/21

PRO

2021 (Jaguars)

• 9/12 at HOU: Rushed nine times for a team-high 44 yards (4.9 avg) in Week 1

2020 (Seahawks)

- Played in 10 games with one start and finished the year with 356 yards on 81 carries... Also hauled in 16 receptions for 93 yards
 10/25 at ARI: Posted a season high with 68 yards rushing on 15 carries with a 24-yard TD run
 12/20 at WAS: Rushed twice for 55 yards, including a Seahawks season-long, 50-yard TD run

2019 (Texans)

Started 14 of 16 games

Recorded a career-high 1,070 rushing yards with six touchdowns on 245 carries

Became the fifth player in Texans history to record 1,000 rushing yards in a season and the first since Lamar Miller in 2016.

2018 (Browns & Jaguars)

Played in 14 games with seven starts including two as a Jaguar

Had 571 yards rushing on 172 attempts to go along with 10 receptions for 33 yards

2017 (49ers)

 Started all 16 games and rushed for 938 yards and a career-high eight TDs on 240 carries, while setting career highs in catches (59) and receiving yards (350)

2016 (49ers)

 Started all 13 games in which he appeared and set career highs in attempts (217), yards (988), and TDs (6)... He has also set career highs with 27 receptions for 163 yds. and 3 TDs

2015 (49ers)

Played and started in seven games before being placed on injured reserve

Finished the year with 470 yards on 115 attempts and 11 receptions for 53 yards

2014 (49ers)

Played in 14 games as a rookie

Concluded his first year with 333 yards rushing on 83 carries and four TDs

Also had 12 catches for 68 yards

Spent four seasons (2010-13) at Ohio State and played in 41 games for the Buckeyes

Finished his collegiate career with 3,198 yards and 37 touchdowns on 523 carries, while adding 34 receptions for 271 yards and four

Ended his senior season with nine consecutive performances of 100-plus yards

Named the Big Ten Conference's Ameche-Dayne Running Back of the Year

Earned Second Team All-America honors from CBS Sports and was selected First-Team All-Big Ten in his final season

PERSONAL

- Attended Princeton (Ohio) High School, and moved to Naples, Fla. following his freshman year and finished high school at Naples High
- Rushed for 1,653 yards and 16 touchdowns as a senior at Naples, earning the Naples Daily News Broxson Award as its Player of the Year

Also awarded the Ft. Myers News-Press Southwest Florida Player of the Year

Lettered in track and basketball



			CARL	OS HYDE'S N	IFL REGULAR	SEASON RU	SHING/RE	CEIVING S	TATISTICS				
					RUS	HING				REC	EIVING		
DATE	TEAM	GP	GS	NO.	YDS.	AVG.	LG	TD	NO.	YDS.	AVG.	LG	TD
2014	49ers	14	0	83	333	4.0	28	4	12	68	5.7	16	0
2015	49ers	7	7	115	470	4.1	22	3	11	53	4.8	11	0
2016	49ers	13	13	217	988	4.6	47	6	27	163	6.0	19t	3
2017	49ers	16	16	240	938	3.9	61	8	59	350	5.9	18	0
2018	Browns	6	5	114	382	3.4	22	5	6	29	4.8	9	0
					Went from C	leveland to J	lacksonvil	le.					
2018	Jaguars	8	2	58	189	3.3	19	0	4	4	1.0	6	0
2018	TOTAL	14	7	172	571	3.3	22	5	10	33	3.3	9	0
2019	Texans	16	14	245	1,070	4.4	58	6	10	42	4.2	14	0
2020	Seahawks	10	1	81	356	4.4	50t	4	16	93	5.8	18	0
2021	Jaguars	1	0	9	44	4.9	13	0	2	14	7.0	9	0
NFL TO	TALS	91	58	1,162	4,770	4.1	61	36	147	816	5.6	19T	3

			CA	RLOS HYDE	'S NFL POST	SEASON RUS	HING/REC	EIVING ST	ATISTICS						
	RUSHING RECEIVING DATE TEAM GP GS NO. YDS. AVG. LG TD NO. YDS. AVG. LG														
DATE	TEAM	YDS.	AVG.	LG	TD										
2019	Texans	2	1	29	92	3.2	8	0	4	23	5.8	10	1		
2020	Seahawks	1	0	4	5	1.3	3	0	0	0	0.0	0	0		
NFL TO	TALS	3	1	33	97	2.9	8	0	4	23	5.8	10	1		

			CARLO	IS HYDE'S NF	L REGULAR	SEASON R	ETURN STAT	ISTICS				
			KICKOFF	RETURNS					PUNT RETU	RNS		
DATE	TEAM	RET.	YDS.	AVG.	LG	TD	NO.	FC	YDS.	AVG.	LG	TD
2014	49ers	11	268	24.4	30	0	0	0	0	0.0	0	0
2015	49ers	0	0	0.0	0	0	0	0	0	0.0	0	0
2016	49ers	0	0	0.0	0	0	0	0	0	0.0	0	0
2017	49ers	0	0	0.0	0	0	0	0	0	0.0	0	0
2018	Browns	0	0	0.0	0	0	0	0	0	0.0	0	0
				Went fro	om Clevela i	nd to Jacks	onville.					
2018	Jaguars	0	0	0.0	0	0	0	0	0	0.0	0	0
2018	TOTAL	0	0	0.0	0	0	0	0	0	0.0	0	0
2019	Texans	0	0	0.0	0	0	0	0	0	0.0	0	0
2020	Seahawks	0	0	0.0	0	0	0	0	0	0.0	0	0
2021	Jaguars	0	0	0.0	0	0	0	0	0	0.0	0	0
NFL TO	TALS	11	268	24.4	30	0	0	0	0	0.0	0	0

			CAR	LOS HYDE'S	NFL POSTSI	EASON RET	URN STATIST	TICS				
				PUNT RETU	RNS							
DATE	TEAM	RET.	YDS.	AVG.	TD	NO.	FC	YDS.	AVG.	LG	TD	
2019	Texans	0	0	0.0	0	0	0	0	0	0.0	0	0
2020	Seahawks	0	0	0.0	0	0	0	0	0	0.0	0	0
NFL TO	TALS	0	0	0.0	0	0	0	0	0	0.0	0	0

SINGLE-GAME HIGHS: RUSHING/RECEIVING

Rush Attempts	26 at Tennessee Titans, Dec 15, 2019 26 at Kansas City Chiefs, Oct 13, 2019	All-Purpose Yards	200 vs. New York Jets, Dec 11, 2016 182 vs. Minnesota Vikings, Sep 14, 2015
	1 more at 26.	Kickoff Returns	4 vs. Washington, Nov 23, 2014
Rushing Yards	193 vs. New York Jets, Dec 11, 2016		3 vs. Seattle Seahawks, Nov 27, 2014
	168 vs. Minnesota Vikings, Sep 14, 2015		1 more at 3.
Longest Runs	61 at Seattle Seahawks, Sep 17, 2017	Kickoff Return Yards	98 vs. Washington, Nov 23, 2014
	58 at Jacksonville Jaguars, Nov 03, 2019		82 at New Orleans Saints, Nov 09, 2014
Rushing TDs	2 vs. New York Jets, Sep 20, 2018	Longest Kickoff Return	30 at New Orleans Saints, Nov 09, 2014
_	2 at Los Angeles Rams, Dec 31, 2017	_	29 vs. Washington, Nov 23, 2014
	5 more at 2.		1 more at 29.
Receptions	9 vs. Arizona Cardinals, Nov 05, 2017	Miscellaneous Tackles	1 vs. Indianapolis Colts, Nov 21, 2019
	7 vs. Seattle Seahawks, Nov 26, 2017		1 at Kansas City Chiefs, Oct 13, 2019
Receiving Yards	84 vs. Arizona Cardinals, Nov 05, 2017		5 more at 1.
•	47 at Washington, Oct 15, 2017	Most TDs	2 vs. New York Jets, Sep 20, 2018
Longest Receptions	19t at Los Angeles Rams, Dec 24, 2016		2 at Los Angeles Rams, Dec 31, 2017
	18 vs. Los Angeles Rams, Dec 27, 2020		5 more at 2.
	1 more at 18.	Rushing Average	11.4 vs. New York Jets, Dec 11, 2016
Receiving TDs	1 at Los Angeles Rams, Dec 24, 2016		8.4 at Jacksonville Jaguars, Nov 03, 2019
•	1 vs. New York Jets, Dec 11, 2016	Receiving Average	12.7 vs. Seattle Seahawks, Nov 27, 2014
	1 more at 1.	-	9.4 at Washington, Oct 15, 2017



SINGLE-GAME HIGHS - POSTSEASON: RUSHING/RECEIVING

Rush Attempts 16 vs. Buffalo Bills, Jan 04, 2020

13 at Kansas City Chiefs, Jan 12, 2020

Rushing Yards 48 vs. Buffalo Bills, Jan 04, 2020 44 at Kansas City Chiefs, Jan 12, 2020

Longest Runs 8 vs. Buffalo Bills, Jan 04, 2020

7 at Kansas City Chiefs, Jan 12, 2020

...2 more at 7.

Receptions 3 at Kansas City Chiefs, Jan 12, 2020

1 vs. Buffalo Bills, Jan 04, 2020

Receiving Yards 18 at Kansas City Chiefs, Jan 12, 2020

5 vs. Buffalo Bills, Jan 04, 2020

Longest Receptions

All-Purpose Yards

Receiving TDs

10 at Kansas City Chiefs, Jan 12, 2020

6 at Kansas City Chiefs, Jan 12, 2020

1 vs. Buffalo Bills, Jan 04, 2020 62 at Kansas City Chiefs, Jan 12, 2020

53 vs. Buffalo Bills, Jan 04, 2020

Most TDs 1 vs. Buffalo Bills, Jan 04, 2020

100-YARD RUSHING GAMES (7): REGULAR SEASON

DATE	TEAM	ATT.	YDS.	AVG.	LG	TD
09/14/15	VIKINGS	26	168	6.5	18	2
09/25/16	at Seahawks	21	103	4.9	34	2
12/11/16	JETS	17	193	11.4	47	0
09/17/17	at Seahawks	15	124	8.3	61	0
10/13/19	at Chiefs	26	116	4.5	26	1
11/03/19	at Jaguars	19	160	8.4	58	0
12/15/19	at Titans	26	104	4.0	11	1

2021 GAME-BY-GAME REGULAR-SEASON STATISTICS (JAGUARS)

				RU:	SHING				REC	EIVING			
DATE	OPPONENT	P/S	NO.	YDS.	AVG.	LG	TD	NO.	YDS.	AVG.	LG	TD W/L	SCORE
09/12	at Texans	Р	9	44	4.9	13	0	2	14	7.0	9	0 L	21-37
2021 TC	TALS	1-0	9	44	4.9	13	0	2	14	7.0	9	0 0-1	

2020 GAME-BY-GAME REGULAR-SEASON STATISTICS (SEAHAWKS)

				RU	SHING				REC	EIVING				
DATE	OPPONENT	P/S	NO.	YDS.	AVG.	LG	TD	NO.	YDS.	AVG.	LG	TD	W/L	SCORE
09/13	at Falcons	Р	7	23	3.3	9	1	0	0	0.0	0	0	W	38-25
09/20	Patriots	Р	5	22	4.4	9	0	2	15	7.5	9	0	W	35-30
09/27	Cowboys	Р	4	12	3.0	4	0	1	11	11.0	11	0	W	38-31
10/04	at Dolphins					ON	INACTIV	/E LIST					W	31-23
10/11	Vikings						INACTI'	VE					W	27-26
10/25	at Cardinals	Р	15	68	4.5	24t	1	3	8	2.7	8	0	L	34-37+
11/01	49ers					ON	INACTIV	/E LIST					W	37-27
11/08	at Bills					ON	INACTIV	/E LIST					L	34-44
11/15	at Rams					ON	INACTIV	/E LIST					L	16-23
11/19	Cardinals	S	14	79	5.6	17	1	2	16	8.0	9	0	W	28-21
11/30	at Eagles	Р	15	22	1.5	8	0	2	7	3.5	7	0	W	23-17
12/06	Giants	Р	2	1	0.5	1	0	3	10	3.3	11	0	L	12-17
12/13	Jets	Р	15	66	4.4	18	0	0	0	0.0	0	0	W	40-3
12/20	at Washington	Р	2	55	27.5	50t	1	2	8	4.0	5	0	W	20-15
12/27	Rams	Р	2	8	4.0	6	0	1	18	18.0	18	0	W	20-9
01/03	at 49ers					ON	INACTIV	/E LIST					W	26-23
2020 TO	DTALS	10-1	81	356	4.4	50T	4	16	93	5.8	18	0	12-4	

^{+ -} Overtime

2020 GAME-BY-GAME POSTSEASON STATISTICS (SEAHAWKS)

					,									
				RUS	SHING				REC	EIVING				
DATE	OPPONENT	P/S	NO.	YDS.	AVG.	LG	TD	NO.	YDS.	AVG.	LG	TD	W/L	SCORE
01/09	Rams	Р	4	5	1.3	3	0	0	0	0.0	0	0	L	20-30
2020 T	OTALS	1-0	4	5	1.3	3	0	0	0	0.0	0	0	0-1	





MYLES JACK 44



@MylesJack

POSITION: LINEBACKER

HT: 6-1 WT: 255 DOB: 9-3-1995

COLLEGE: UCLA

HOMETOWN: SCOTTSDALE, ARIZ.

ACQ: D2-'16 **EXP:** 6th YEAR

KEY TRANSACTIONS

Originally drafted by Jacksonville in the second round (36th overall) of the 2016 draft utilizing a pick obtained from Baltimore for Jaguars' second (38th overall)- and fifth (146th overall)-round choices

PRO

2021 (Jaguars)

Voted a captain for the 2021 season **9/12 at HOU:** Started at linebacker and led the team with nine total tackles (six solo) and one tackle for loss... Dating back to last season, it was his 10th consecutive game with at least five tackles

2020 (Jaguars)

- Started in all 14 games in which he appeared... Posted a career-best 118 tackles (72 solo), six tackles for loss, five passes defensed, 1.0 sack and one INT... Was one of five linebackers in the NFL with at least 115 tackles, two fumble recoveries and one INT on the season... Named team captain as voted on by his teammates
- 9/13 vs. IND: Started at linebacker and finished second on the team with 11 tackles... Tallied a second-quarter sack on QB Jacoby Brissett
- that stalled an Indianapolis drive at the Jacksonville 2-yard line

 10/4 at CIN: Started at linebacker and tallied four tackles and an INT in which he wrestled the ball from TE Drew Sample in the end zone
- 11/8 vs. HOU: Started at linebacker and led the team with 11 tackles, including one tackle for loss and also added one forced fumble and one pass defensed

2019 (Jaguars)

- Started in 11 games before being placed on the reserve/injured list on Dec. 5 with a knee injury... Finished the season with 66 tackles (42) solo), four passes defensed, three tackles for loss, one INT and a 0.5 sack

 10/6 at CAR: Started and tallied a team-leading nine tackles (three solo), two passes defensed and one tackle for loss
- 10/20 at CIN: Started at middle linebacker, amassing five tackles, two passes defensed and his second career INT

2018 (Jaguars)

- Started all 16 games for the second consecutive season and recorded his first career 100-plus tackle season... Played every snap on defense in 2018 (1,020 snaps) and was one of three players in the NFL to play 100 percent of his team's defensive snaps (DEN S Justin Simmons & PHI S Malcolm Jenkins)
- 9/9 at NYG: Led the team with 10 tackles (seven solo) and added an INT, which he returned 32 yards for a TD
- 12/6 at TEN: Started at middle linebacker and led the team with a season-high 13 tackles (eight solo), including 1.0 sack

2017 (Jaguars)

- Reguarly started at strongside linebacker and played all three linebacker positions throughout the course of the year 9/10 at HOU: Started at strongside linebacker and led the team with 14 tackles (eight solo), including one tackle for loss 1/21 at N.E.: Started in the AFC Championship game and recorded seven tackles (six solo) and one forced fumble, which he also recovered

2016 (Jaguars)

- Played in all 16 games making 10 starts during his rookie year... Totaled 22 tackles (16 solo)
 9/11 vs. G.B.: Played in 12 snaps on special teams in NFL and team debut
- 10/2 vs. IND: Earned his first career start and made four tackles (three solo) and one pass defensed

COLLEGE

- Saw action on both sides of the ball in 29 career games and totaled 178 tackles (116 solo), 23 passes defensed, 15 tackles for a loss and two fumble recoveries defensively, while rushing 68 times for 387 yards and 11 TDs
- Started all 13 games at linebacker in 2014 and was second on the team with 88 tackles, eight for loss and seven passes defended, while rushing 28 times for 113 yards and three TDs Named Second-Team All-Pac 12 in 2014
- Named both Offensive and Defensive Freshman of the Year in the Pac-12 by the coaches after posting 75 tackles, 11 passes defensed and two INTs, while rushing for 267 yards and seven TDs on 38 attempts
- Finalist for the Paul Hornung Award as the nation's most versatile player in 2013

PERSONAL

- A four-star recruit from Bellevue (Wash.) High School, according to both Scout.com and Rivals.com
- Ranked as the nation's No. 4 outside linebacker and No. 1 in the west
- Also played running back in high school for an offense that averaged more than 46 points per game his senior season
- Selected to play in the U.S. Army All-American game, where he posted five tackles
- Earned letters in track (three) and basketball (one)
- In 2019, paid the electric bills for elderly residents in 31 homes around the Jacksonville community through a one-time donation to the Jacksonville Electric Authority



				M'	YLES .	JACK'	s nfl	REGL	LAR	SEASO	IN DEF	ENSI	VE ST <i>i</i>	MISIT	CS											
							TAC	KLES					NTER	EPTI	ONS		0	. FUN	1B			ST			MIS	SC
DATE	TEAM	GP	GS	TK	S	Α	TFL	YDS	SK	YDS	QBH	NO	YDS	LG	TD	PD	FF	FR	YDS	ΤK	S	Α	FF	FR	S	Α
2016	Jaguars	16	10	22	16	6	1	1	0.5	0.0	2	0	0	0	0	2	0	0	0	2	2	0	0	0	0	0
2017	Jaguars	16	16	90	66	24	5	11	2.0	11.5	5	0	0	0	0	3	0	1	81	0	0	0	0	0	0	0
2018	Jaguars	16	16	107	75	32	1	11	2.5	15.0	4	1	32	32t	1	1	1	1	0	0	0	0	0	0	0	0
2019	Jaguars	11	11	66	42	24	3	13	0.5	4.0	2	1	14	14	0	4	0	0	0	0	0	0	0	0	0	0
2020	Jaguars	14	14	118	72	46	6	11	1.0	6.0	2	1	0	0	0	5	1	2	16	0	0	0	0	0	0	0
2021	Jaguars	1	1	9	6	3	1	4	0.0	0.0	0	0	0	0	0	0	0	0	0	0	0	0	0	0	0	0
NFL TO	TALS	74	68	412	277	135	17	51	6.5	36.5	15	3	46	32T	1	15	2	4	97	2	2	0	0	0	0	0

					MY	LES	JACK	'S NFL	POS	TSEAS	ON DE	ENSI	VE ST	ATIST	ICS											
							TA	CKLES	S				NTERO	EPT	ONS		0	. FUI	ΜВ			ST			MI:	SC
DATE	TEAM	GP	GS	ΤK	S	A	TFL	YDS	SK	YDS	QBH	NO	YDS	LG	TD	PD	FF	FR	YDS	TK	S	Α	FF	FR	S	Α
2017	Jaguars	3	3	19	16	3	2	8	1.0	7.0	2	1	0	0	0	3	1	1	0	0	0	0	0	0	0	0
NFL TO	TALS	3	3	19	16	3	2	8	1.0	7.0	2	1	0	0	0	3	1	1	0	0	0	0	0	0	0	0

SINGLE-GAME HIGHS: DEFENSIVE

Total Tackles 14 at Houston Texans, Sep 10, 2017 Tackles For Loss 1 at Houston Texans, Sep 12, 2021 13 at Tennessee Titans, Dec 06, 2018 1 vs. Tennessee Titans, Dec 13, 2020 ...15 more at 1. Sacks 1.0 vs. Indianapolis Colts, Sep 13, 2020 1.0 at Tennessee Titans, Dec 06, 2018 Interceptions 1 at Cincinnati Bengals, Oct 04, 2020 ...3 more at 1.0. 1 at Cincinnati Bengals, Oct 20, 2019 2 at Cincinnati Bengals, Oct 20, 2019 **Passes Defensed** ...1 more at 1. Interception Return Yards 2 at Carolina Panthers, Oct 06, 2019 32 at New York Giants, Sep 09, 2018 Forced Fumbles 1 vs. Houston Texans, Nov 08, 2020 14 at Cincinnati Bengals, Oct 20, 2019 1 at Buffalo Bills, Nov 25, 2018 Special Teams Tackles 1 vs. Houston Texans, Nov 13, 2016 **Fumble Recoveries** 1 at Minnesota Vikings, Dec 06, 2020 1 at Chicago Bears, Oct 16, 2016 1 at Green Bay Packers, Nov 15, 2020 ...2 more at 1.

SINGLE-GAME HIGHS - POSTSEASON: DEFENSIVE

Total Tackles 7 at New England Patriots, Jan 21, 2018 6 at Pittsburgh Steelers, Jan 14, 2018 ...1 more at 6.

Sacks Passes Defensed Passes Defensed 7 at New England Patriots, Jan 21, 2018 Tackles For Loss 1 at Pittsburgh Steelers, Jan 14, 2018 1 at Pittsburgh Steelers, Jan 14, 2018 1 at Pittsburgh Steelers, Jan 14, 2018 1 at Pittsburgh Steelers, Jan 14, 2018

1 at Pittsburgh Steelers, Jan 14, 2018 Forced Fumbles 1 at New England Patriots, Jan 21, 2018

2021 GAME-BY-GAME REGULAR-SEASON STATISTICS (JAGUARS)

						T.	ACKLE	S			11	NTERC	EPT	IONS		0.	. FUN	1B			ST			MIS	C		
DATE OF	PPONENT	P/S	TK	S	Α	SK	YDS	TFL	YDS	QBH	NO	YDS	LG	TD	PD	FF	FR	YDS	TK	S	Α	FF	FR	S	Α	W/L	SCORE
09/12 at	Texans	S	9	6	3	0.0	0.0	1	4	0	0	0	0	0	0	0	0	0	0	0	0	0	0	0	0	L	21-37
2021 TOTAL	_S	1-1	9	6	3	0.0	0.0	1	4	0	0	0	0	0	0	0	0	0	0	0	0	0	0	0	0	0-1	

2020 GAME-BY-GAME REGULAR-SEASON STATISTICS (JAGUARS)

			ΙΝ	ITERC	₽Π	ONS		0.	FUN	ИΒ			ST			MIS	С										
DATE	OPPONENT	P/S	TK	S	Α	SK	YDS	TFL	YDS	QBH	NO	YDS	LG	TD	PD	FF	FR	YDS	TK	S	Α	FF	FR	S	Α	W/L	SCORE
09/13	Colts	S	11	8	3	1.0	6.0	1	6	2	0	0	0	0	0	0	0	0	0	0	0	0	0	0	0	W	27-20
09/20	at Titans	S	11	5	6	0.0	0.0	0	0	0	0	0	0	0	1	0	0	0	0	0	0	0	0	0	0	L	30-33
09/24	Dolphins	S	11	7	4	0.0	0.0	0	0	0	0	0	0	0	0	0	0	0	0	0	0	0	0	0	0	L	13-31
10/04	at Bengals	S	4	3	1	0.0	0.0	0	0	0	1	0	0	0	1	0	0	0	0	0	0	0	0	0	0	L	25-33
10/11	at Texans											INAC	TIVE	Ξ												L	14-30
10/18	Lions	S	4	3	1	0.0	0.0	1	1	0	0	0	0	0	0	0	0	0	0	0	0	0	0	0	0	L	16-34
10/25	at Chargers											INAC	TIVE	Ξ												L	29-39
11/08	Texans	S	11	6	5	0.0	0.0	1	2	0	0	0	0	0	1	1	0	0	0	0	0	0	0	0	0	L	25-27
11/15	at Packers	S	8	3	5	0.0	0.0	0	0	0	0	0	0	0	0	0	1	16	0	0	0	0	0	0	0	L	20-24
11/22	Steelers	S	5	3	2	0.0	0.0	1	0	0	0	0	0	0	0	0	0	0	0	0	0	0	0	0	0	L	3-27
11/29	Browns	S	9	3	6	0.0	0.0	1	1	0	0	0	0	0	0	0	0	0	0	0	0	0	0	0	0	L	25-27
12/06	at Vikings	S	11	6	5	0.0	0.0	0	0	0	0	0	0	0	0	0	1	0	0	0	0	0	0	0	0	L	24-27+
12/13	Titans	S	10	7	3	0.0	0.0	1	1	0	0	0	0	0	0	0	0	0	0	0	0	0	0	0	0	L	10-31
12/20	at Ravens	S	10	7	3	0.0	0.0	0	0	0	0	0	0	0	1	0	0	0	0	0	0	0	0	0	0	L	14-40
12/27	Bears	S	8	6	2	0.0	0.0	0	0	0	0	0	0	0	0	0	0	0	0	0	0	0	0	0	0	L	17-41
01/03	at Colts	S	5	5	0	0.0	0.0	0	0	0	0	0	0	0	1	0	0	0	0	0	0	0	0	0	0	L	14-28
2020 TC	TALS	14-14	118	72	46	1.0	6.0	6	11	2	1	0	0	0	5	1	2	16	0	0	0	0	0	0	0	1-15	

+ - Overtime



2019 GAME-BY-GAME REGULAR-SEASON STATISTICS (JAGUARS)

						TA	CKLES	5			II.	ITERC	EPTI	IONS		0.	FUN	1B			ST			MIS	C		
DATE	OPPONENT	P/S	TK	S	Α	SK	YDS	TFL	YDS	QBH	NO	YDS	LG	TD	PD	FF	FR	YDS	TK	S	Α	FF	FR	S	Α	W/L	SCORE
09/08	Chiefs	S	2	2	0	0.0	0.0	0	0	0	0	0	0	0	0	0	0	0	0	0	0	0	0	0	0	L	26-40
09/15	at Texans	S	7	4	3	0.5	4.0	0	0	1	0	0	0	0	0	0	0	0	0	0	0	0	0	0	0	L	12-13
09/19	Titans	S	2	2	0	0.0	0.0	1	1	0	0	0	0	0	0	0	0	0	0	0	0	0	0	0	0	W	20-7
09/29	at Broncos	S	6	3	3	0.0	0.0	0	0	0	0	0	0	0	0	0	0	0	0	0	0	0	0	0	0	W	26-24
10/06	at Panthers	S	9	3	6	0.0	0.0	1	12	0	0	0	0	0	2	0	0	0	0	0	0	0	0	0	0	L	27-34
10/13	Saints	S	8	3	5	0.0	0.0	0	0	0	0	0	0	0	0	0	0	0	0	0	0	0	0	0	0	L	6-13
10/20	at Bengals	S	5	3	2	0.0	0.0	0	0	0	1	14	14	0	2	0	0	0	0	0	0	0	0	0	0	W	27-17
10/27	Jets	S	4	3	1	0.0	0.0	0	0	0	0	0	0	0	0	0	0	0	0	0	0	0	0	0	0	W	29-15
11/03	Texans	S	7	6	1	0.0	0.0	0	0	0	0	0	0	0	0	0	0	0	0	0	0	0	0	0	0	L	3-26
11/17	at Colts	S	9	7	2	0.0	0.0	0	0	1	0	0	0	0	0	0	0	0	0	0	0	0	0	0	0	L	13-33
11/24	at Titans	S	7	6	1	0.0	0.0	1	0	0	0	0	0	0	0	0	0	0	0	0	0	0	0	0	0	L	20-42
12/01	Buccaneers											INA	CTIV	Έ												L	11-28
12/08	Chargers											DID N	OT P	LAY												L	10-45
12/15	at Raiders											DID N	OT P	LAY												W	20-16
12/22	at Falcons										IN.	JURED	RES	SER\	/E											L	12-24
12/29	Colts										IN.	JURED	RES	SER\	/E											W	38-20
2019 TO	OTALS	11-11	66	42	24	0.5	4.0	3	13	2	1	14	14	0	4	0	0	0	0	0	0	0	0	0	0	6-10	

2018 GAME-BY-GAME REGULAR-SEASON STATISTICS (JAGUARS)


						TA	CKLES	5			11	NTERC	EPTI	ONS		0.	FUN	1B			ŜΤ			MIS	C		
DATE	OPPONENT	P/S	TK	S	Α	SK	YDS	TFL	YDS	QBH	NO	YDS	LG	TD	PD	FF	FR	YDS	TK	S	Α	FF	FR	S	Α	W/L	SCORE
09/09	at Giants	S	10	7	3	0.0	0.0	0	0	0	1	32	32	1	1	0	0	0	0	0	0	0	0	0	0	W	20-15
09/16	Patriots	S	8	7	1	0.0	0.0	0	0	0	0	0	0	0	0	0	0	0	0	0	0	0	0	0	0	W	31-20
09/23	Titans	S	3	2	1	0.0	0.0	0	0	0	0	0	0	0	0	0	0	0	0	0	0	0	0	0	0	L	6-9
09/30	Jets	S	5	4	1	0.0	0.0	0	0	0	0	0	0	0	0	0	0	0	0	0	0	0	0	0	0	W	31-12
10/07	at Chiefs	S	10	5	5	0.0	0.0	0	0	0	0	0	0	0	0	0	0	0	0	0	0	0	0	0	0	L	14-30
10/14	at Cowboys	S	5	3	2	0.0	0.0	0	0	0	0	0	0	0	0	0	0	0	0	0	0	0	0	0	0	L	7-40
10/21	Texans	S	6	5	1	0.0	0.0	0	0	0	0	0	0	0	0	0	0	0	0	0	0	0	0	0	0	L	7-20
10/28	Eagles	S	5	2	3	1.0	11.0	1	11	1	0	0	0	0	0	0	0	0	0	0	0	0	0	0	0	L	18-24
11/11	at Colts	S	3	3	0	0.0	0.0	0	0	0	0	0	0	0	0	0	0	0	0	0	0	0	0	0	0	L	26-29
11/18	Steelers	S	1	1	0	0.0	0.0	0	0	0	0	0	0	0	0	0	0	0	0	0	0	0	0	0	0	L	16-20
11/25	at Bills	S	4	3	1	0.0	0.0	0	0	1	0	0	0	0	0	1	0	0	0	0	0	0	0	0	0	L	21-24
12/02	Colts	S	10	7	3	0.0	0.0	0	0	0	0	0	0	0	0	0	1	0	0	0	0	0	0	0	0	W	6-0
12/06	at Titans	S	13	8	5	1.0	0.0	0	0	1	0	0	0	0	0	0	0	0	0	0	0	0	0	0	0	L	9-30
12/16	Washington	S	6	5	1	0.0	0.0	0	0	0	0	0	0	0	0	0	0	0	0	0	0	0	0	0	0	L	13-16
12/23	at Dolphins	S	8	7	1	0.0	0.0	0	0	0	0	0	0	0	0	0	0	0	0	0	0	0	0	0	0	W	17-7
12/30	at Texans	S	10	6	4	0.5	4.0	0	0	1	0	0	0	0	0	0	0	0	0	0	0	0	0	0	0	L	3-20
2018 TC	TALS	16-16	107	75	32	2.5	15.0	1	11	4	1	32	32T	1	1	1	1	0	0	0	0	0	0	0	0	5-11	

2017 GAME-BY-GAME REGULAR-SEASON STATISTICS (JAGUARS)

						TΑ	CKLES	5			ΙN	ITERC	EPTI	ONS		0.	FUN	1B			ST			MIS	C		
DATE	OPPONENT	P/S	TK	S	Α	SK	YDS	TFL	YDS	QBH	NO	YDS	LG	TD	PD	FF	FR	YDS	TK	S	Α	FF	FR	S	Α	W/L	SCORE
09/10	at Texans	S	14	8	6	0.0	0.0	1	1	0	0	0	0	0	0	0	0	0	0	0	0	0	0	0	0	W	29-7
09/17	Titans	S	6	5	1	1.0	4.0	1	4	1	0	0	0	0	0	0	0	0	0	0	0	0	0	0	0	L	16-37
09/24	Ravens	S	4	4	0	0.0	0.0	0	0	0	0	0	0	0	0	0	0	0	0	0	0	0	0	0	0	W	44-7
10/01	at Jets	S	9	8	1	0.0	0.0	1	4	1	0	0	0	0	0	0	1	81	0	0	0	0	0	0	0	L	20-23+
10/08	at Steelers	S	9	5	4	0.0	0.0	0	0	0	0	0	0	0	0	0	0	0	0	0	0	0	0	0	0	W	30-9
10/15	Rams	S	6	5	1	0.0	0.0	1	1	0	0	0	0	0	0	0	0	0	0	0	0	0	0	0	0	L	17-27
10/22	at Colts	S	8	4	4	1.0	7.5	0	0	2	0	0	0	0	1	0	0	0	0	0	0	0	0	0	0	W	27-0
11/05	Bengals	S	1	1	0	0.0	0.0	0	0	0	0	0	0	0	0	0	0	0	0	0	0	0	0	0	0	W	23-7
11/12	Chargers	S	9	8	1	0.0	0.0	1	1	0	0	0	0	0	0	0	0	0	0	0	0	0	0	0	0	W	20-17+
11/19	at Browns	S	2	1	1	0.0	0.0	0	0	0	0	0	0	0	1	0	0	0	0	0	0	0	0	0	0	W	19-7
11/26	at Cardinals	S	3	3	0	0.0	0.0	0	0	0	0	0	0	0	0	0	0	0	0	0	0	0	0	0	0	L	24-27
12/03	Colts	S	5	3	2	0.0	0.0	0	0	0	0	0	0	0	0	0	0	0	0	0	0	0	0	0	0	W	30-10
12/10	Seahawks	S	6	5	1	0.0	0.0	0	0	0	0	0	0	0	0	0	0	0	0	0	0	0	0	0	0	W	30-24
12/17	Texans	S	2	1	1	0.0	0.0	0	0	0	0	0	0	0	1	0	0	0	0	0	0	0	0	0	0	W	45-7
12/24	at 49ers	S	3	3	0	0.0	0.0	0	0	0	0	0	0	0	0	0	0	0	0	0	0	0	0	0	0	L	33-44
12/31	at Titans	S	3	2	1	0.0	0.0	0	0	1	0	0	0	0	0	0	0	0	0	0	0	0	0	0	0	L	10-15
2017 TO	TALS	16-16	90	66	24	2.0	11.5	5	11	5	0	0	0	0	3	0	1	81	0	0	0	0	0	0	0	10-6	

+ - Overtime

						TA	CKLE	S			١N	ITERCI	PTI	ONS		0.	FUN	ИΒ		9	Ì			MIS	С		
DATE	OPPONENT	P/S	TK	S	Α	SK	YDS	TFL	YDS	QBH	NO	YDS	LG	TD	PD	FF	FR	YDS	TK	S	A	FF	FR	S	Α	W/L	SCORE
09/11	Packers	Р	0	0	0	0.0	0.0	0	0	0	0	0	0	0	0	0	0	0	0	0	0	0	0	0	0	L	23-27
09/18	at Chargers	Р	2	2	0	0.0	0.0	0	0	0	0	0	0	0	0	0	0	0	0	0	0	0	0	0	0	L	14-38
09/25	Ravens	Р	0	0	0	0.0	0.0	0	0	0	0	0	0	0	0	0	0	0	0	0	0	0	0	0	0	L	17-19
10/02	Colts	S	4	3	1	0.0	0.0	0	0	0	0	0	0	0	1	0	0	0	0	0	0	0	0	0	0	W	30-27
10/16	at Bears	S	1	1	0	0.0	0.0	0	0	0	0	0	0	0	0	0	0	0	1	1	0	0	0	0	0	W	17-16
10/23	Raiders	S	1	1	0	0.0	0.0	0	0	0	0	0	0	0	0	0	0	0	0	0	0	0	0	0	0	L	16-33
10/27	at Titans	S	0	0	0	0.0	0.0	0	0	0	0	0	0	0	0	0	0	0	0	0	0	0	0	0	0	L	22-36
11/06	at Chiefs	S	1	1	0	0.0	0.0	0	0	0	0	0	0	0	0	0	0	0	0	0	0	0	0	0	0	L	14-19
11/13	Texans	S	2	2	0	0.0	0.0	0	0	1	0	0	0	0	0	0	0	0	1	1	0	0	0	0	0	L	21-24
11/20	at Lions	Р	3	2	1	0.0	0.0	1	1	0	0	0	0	0	0	0	0	0	0	0	0	0	0	0	0	L	19-26
11/27	at Bills	S	5	2	3	0.5	0.0	0	0	1	0	0	0	0	0	0	0	0	0	0	0	0	0	0	0	L	21-28
12/04	Broncos	S	1	1	0	0.0	0.0	0	0	0	0	0	0	0	0	0	0	0	0	0	0	0	0	0	0	L	10-20
12/11	Vikings	Р	1	0	1	0.0	0.0	0	0	0	0	0	0	0	0	0	0	0	0	0	0	0	0	0	0	L	16-25
12/18	at Texans	Р	1	1	0	0.0	0.0	0	0	0	0	0	0	0	0	0	0	0	0	0	0	0	0	0	0	L	20-21
12/24	Titans	S	0	0	0	0.0	0.0	0	0	0	0	0	0	0	0	0	0	0	0	0	0	0	0	0	0	W	38-17
01/01	at Colts	S	0	0	0	0.0	0.0	0	0	0	0	0	0	0	1	0	0	0	0	0	0	0	0	0	0	L	20-24
2016 TO	OTALS	16-10	22	16	6	0.5	0.0	1	1	2	0	0	0	0	2	0	0	0	2	2	0	0	0	0	0	3-13	



RAYSHAWN JENKINS



POSITION: SAFETY

HT: 6-1 WT: 200 DOB: 1-25-1994

COLLEGE: MIAMI

HOMETOWN: ST. PETERSBURG, FLA.

ACQ: UFA (LAC)-'21 **EXP:** 5th YEAR



@jenkz 26

KEY TRANSACTIONS

Originally drafted by the Los Angeles Chargers in the fourth round (117th overall) of the 2017 draft

Signed by Jacksonville as an unrestricted free agent on 3/15/21

PRO

2021 (Jaguars)

Voted a captain for the 2021 season

• 9/12 at HOU: Started at safety and had six solo tackles, one tackle for loss, one pass defensed and one QB hit in his Jaguars debut

2020 (Chargers)

Played and started in 15 games... Had a career-high 84 tackles (58 solo), four tackles for loss and two interceptions... Also had 1.0 sack and tied a career high with four passes defensed

2019 (Chargers)

Started all 16 games at safety, registering 52 tackles (34 solo) and two tackles for loss

Recorded three INTs and four passes defensed on the year... Had three tackles on special teams

2018 (Chargers)

Appeared in 15 contests with one start at safety

Posted 13 tackles (eight solo)... Recorded a half-sack, the first of his career, and 1.5 tackles for loss... Registered 10 tackles on special teams

Started both postseason games at safety, recording 12 tackles (eight solo)... Added a special teams tackle

2017 (Chargers)

Played in 15 games, missing one with a concussion
Totaled five tackles (four solo), a pass defensed and 11 tackles on special teams, pinning the opponent inside their own 20 four times

COLLEGE

Played four seasons (2012-13, '15-16) at Miami with a medical redshirt in 2014, appearing in 49 career games with 33 starts

Finished with 201 tackles, including eight tackles for loss and 1.5 sacks

Posted nine INTs, 28 passes defensed and a fumble recovery

Earned honorable mention All-Atlantic Coast Conference as a senior when he ranked third on the team with 76 tackles (56 solo) while leading the team with two INTs.

PERSONAL

Has 17 siblings

Played youth football with teammate Shaquill Griffin

Earned a degree in criminology with a minor in sports administration from Miami
Played quarterback, wide receiver, running back and defensive back at Admiral Farragut Academy in St. Petersburg, Fla.
Also ran track as was named the school's Athlete of the Year after winning the 1A state title in the 110-meter hurdles and finishing second in the 300-meter hurdles

Lettered four years in football and three in track & field

				RAYS	HAWN	JEN	KINS	NFL I	REGU	LAR SI	ASON	DEF	NSIVE	STA	\TIST	ICS										
							TAC	KLES					NTERC	EPT	ONS		0	. FUN	1B			ŝΤ			MIS	C
DATE	TEAM	GP	GS	TK	S	Α	TFL	YDS	SK	YDS	QBH	NO	YDS	LG	TD	PD	FF	FR	YDS	TK	S	Α	FF	FR	S	Α
2017	Chargers	15	0	5	4	1	0	0	0.0	0.0	1	0	0	0	0	1	0	0	0	8	6	2	0	0	0	0
2018	Chargers	15	1	13	8	5	1	1	0.5	3.5	2	0	0	0	0	0	0	0	0	10	5	5	0	0	0	0
2019	Chargers	16	16	53	34	19	2	9	0.0	0.0	0	3	10	8	0	4	0	0	0	1	0	1	0	0	0	0
2020	Chargers	15	15	81	56	25	4	9	1.0	6.0	1	2	23	23	0	4	0	0	0	3	2	1	0	0	0	0
2021	Jaguars	1	1	6	6	0	1	0	0.0	0.0	1	0	0	0	0	1	0	0	0	0	0	0	0	0	0	0
NFL TO	TALS	62	33	158	108	50	8	19	1.5	9.5	5	5	33	23	0	10	0	0	0	22	13	9	0	0	0	0

				RA	YSI	ΑV	/N JEN	IKINS'	NFL	POSTS	EASON	DEFE	NSIVE	STA	TIST	CS										
							T/	CKLE	S				NTERC	EPT	ONS		0	. FUN	1B			ST			MIS	SC
DATE	TEAM	GP	GS	TK	S	Α	TFL	YDS	SK	YDS	QBH	NO	YDS	LG	TD	PD	FF	FR	YDS	TK	S	Α	FF	FR	S	Α
2018	Chargers	2	2	12	8	4	0	0	0.0	0.0	0	0	0	0	0	0	0	0	0	1	0	1	0	0	0	0
NFL TO	TALS	2	2	12	8	4	0	0	0.0	0.0	0	0	0	0	0	0	0	0	0	1	0	1	0	0	0	0



SINGLE-GAME HIGHS: DEFENSIVE

Total Tackles 10 at Buffalo Bills, Nov 29, 2020

9 at New Orleans Saints, Oct 12, 2020

...1 more at 9.

Interception Return Yards

Special Teams Tackles

Interceptions

1 vs. Atlanta Falcons, Dec 13, 2020 1 at Denver Broncos, Nov 01, 2020

23 at Denver Broncos, Nov 01, 2020

3 vs. Denver Broncos, Nov 18, 2018

3 at Cleveland Browns, Oct 14, 2018

8 vs. Pittsburgh Steelers, Oct 13, 2019

...3 more at 1.

Sacks 1.0 vs. Carolina Panthers, Sep 27, 2020

0.5 at Cleveland Browns, Oct 14, 2018

Passes Defensed 2 at Denver Broncos, Nov 01, 2020

1 at Houston Texans, Sep 12, 2021

...7 more at 1.

Tackles For Loss

2 vs. Carolina Panthers, Sep 27, 2020

2 at Miami Dolphins, Sep 29, 2019

SINGLE-GAME HIGHS - POSTSEASON: DEFENSIVE

Total Tackles 9 at New England Patriots, Jan 13, 2019 Special Teams Tackles


3 at Baltimore Ravens, Jan 06, 2019

1 at Baltimore Ravens, Jan 06, 2019

2021 GAME-BY-GAME REGULAR-SEASON STATISTICS (JAGUARS)

_						-021	UANIII		DANL	IVEOU		LAUU			1100									MIC			
						IAC	KLES				IN	TERCE	PIII	UNS		Ο.	FUM	В			šΤ			MIS	C		
DATE	OPPONENT	P/S	TK	S.	A :	sk y	DS 1	[FL \	/DS (QBH	NO '	YDS	LG	TD I	PD	FF	FR	YDS	TK	S	Α	FF	FR	S	Α	W/L	SCORE
09/12	at Texans	S	6	6	0 (0.0	0.0	1	0	1	0	0	0	0	1	0	0	0	0	0	0	0	0	0	0	L	21-37
2021 TC	TALS	1-1	6	6	0 0	0.0	0.0	1	0	1	0	0	0	0	1	0	0	0	0	0	0	0	0	0	0	0-1	
•					2	N2N	GAME	-BA-t	:AMF	REGIII	AR-S	EASON	12 1	T2ITA	ics	(CI	IARG	FRS)									·
							CKLE		<i>I</i> ANE	KLOOL		VITERO					. FUI				ST			MIS	_		
		D /0			-				MDO	0.011									-							201/2	
DATE	OPPONENT	P/S	TK	S	Α	SK				QBH					PD			YDS	IK	S	Α	FF	FR	S	Α	W/L	SCORE
09/13	at Bengals	S	1	1	0	0.0	0.0	0	0	0	0	0	0	0	0	0	0	0	1	1	0	0	0	0	0	W	16-13
09/20	Chiefs	S	3	1	2	0.0	0.0	0	0	0	0	0	0	0	0	0	0	0	0	0	0	0	0	0	0	L	20-23+
09/27	Panthers	S	9	3	6	1.0	6.0	2	7	1	0	0	0	0	0	0	0	0	0	0	0	0	0	0	0	L	16-21
10/04	at Buccaneers	S	3	1	2	0.0	0.0	1	1	0	0	0	0	0	0	0	0	0	0	0	0	0	0	0	0	L	31-38
10/12	at Saints	S	9	7	2	0.0	0.0	0	0	0	0	0	0	0	0	0	0	0	0	0	0	0	0	0	0	L	27-30+
10/25	Jaguars	S	8	7	1	0.0	0.0	0	0	0	0	0	0	0	0	0	0	0	0	0	0	0	0	0	0	W	39-29
11/01	at Broncos	S	7	6	1	0.0	0.0	0	0	0	1	23	23	0	2	0	0	0	0	0	0	0	0	0	0	L	30-31
11/08	Raiders	S	6	4	2	0.0	0.0	0	0	0	0	0	0	0	0	0	0	0	0	0	0	0	0	0	0	L	26-31
11/15	at Dolphins	S	5	4	1	0.0	0.0	0	0	0	0	0	0	0	0	0	0	0	0	0	0	0	0	0	0	L	21-29
11/22	Jets	S	7	4	3	0.0	0.0	0	0	0	0	0	0	0	1	0	0	0	0	0	0	0	0	0	0	W	34-28
11/29	at Bills	S	10	7	3	0.0	0.0	1	1	0	0	0	0	0	0	0	0	0	0	0	0	0	0	0	0	L	17-27
12/06	Patriots	S	5	5	0	0.0	0.0	0	0	0	0	0	0	0	0	0	0	0	0	0	0	0	0	0	0	L	0-45
12/13	Falcons	S	4	4	0	0.0	0.0	0	0	0	1	0	0	0	1	0	0	0	2	1	1	0	0	0	0	W	20-17
12/17	at Raiders	S	4	2	2	0.0	0.0	0	0	0	0	0	0	0	0	0	0	0	0	0	0	0	0	0	0	W	30-27+
12/27	Broncos	S	0	0	0	0.0	0.0	0	0	0	0	0	0	0	0	0	0	0	0	0	0	0	0	0	0	W	19-16
01/03	at Chiefs										10	N INAC	CTIV	E LIS	Γ								Ċ			W	38-21
2020 TC	TALS	15-15	81	56	25	1.0	6.0	4	9	1	2	23	23	0	4	0	0	0	3	2	1	0	0	0	0	7-9	

+ - Overtime



TYRON JOHNSON 12



POSITION: WIDE RECEIVER HT: 6-1 WT: 193 DOB: 1-8-1996

COLLEGE: OKLAHOMA STATE HOMETOWN: NEW ORLEANS, LA.

ACQ: W (LAC)-'21 **EXP:** 2nd YEAR



- Originally signed by Houston as an undrafted free agent on 5/10/19
- Signed by Buffalo to the practice squad on 9/2/19
 Signed by Houston from the Buffalo's practice squad on 9/24/19
 Signed by Carolina from the Houston's practice squad on 10/2/19
 Signed by L.A. Chargers on 12/30/19... Waived on 8/30/21
 Claimed off waivers by Jacksonville on 9/1/21

PRO

2021 (Jaguars)

• 9/12 at HOU: Saw action on offense and recorded one reception for 6 yards

2020 (Chargers)

- Appeared in 12 games... Recorded 20 receptions for 298 yards and three touchdowns

- Appeal and 11 2 gaines... Nectoral 20 receptions for 270 yards and three coachings...
 Led the NFL with four receptions of 50-plus yards
 Of players with at least 20 catches in 2020, Johnson's 19.9 yards per reception was the NFL's second-highest mark
 12/13 vs. ATL: Hauled in a career-best six catches for 55 yards, including a 25-yard pass to set up the game-winning field goal

- An Academic All-Big 12 honoree for the second straight year... Enjoyed the best season of his career in 2018 with 53 receptions for 845 yards and seven touchdowns... Started every game
 In 2017, earned first-team Academic All-Big 12

- Has one son named Elias
- Parents are Carlene Billy and Tyrone Johnson
 Class 4A All-State selection as a senior at Warren Easton High in New Orleans

REGULAR SEASON COMPARISON: RECEIVING - DENVER BRONCOS

DATE OPP	W/L GP/GS	REC	YDS.	AVG.	TD	LG	TGTS	YAC
12/27/20 LAC vs. DEN	W P	3	26	8.7	0	14	3	6
TOTALS	1/0 1/0	3	26	8.7	0	14	3	6

			TYRON	JOHNSON'	S NFL REGUL	AR SEASON	RUSHING/	RECEIVING	STATISTIC	S					
	RECEIVING RUSHING ATE TEAM GP GS NO. YDS. AVG. LG TD NO. YDS. AVG. LG														
DATE	TEAM	GP	GS	NO.	YDS.	AVG.	LG	TD	NO.	YDS.	AVG.	LG	TD		
2019	Bills	0	0	0	0	0.0	0	0	0	0	0.0	0	0		
2020	Chargers	12	0	20	398	19.9	55	3	3	17	5.7	7	0		
2021	Jaguars	1	0	1	6	6.0	6	0	0	0	0.0	0	0		
NFL TO	TALS	13	0	21	404	19.2	55	3	3	17	5.7	7	0		

			TYRON	JOHNSON'S N	IFL REGULA	R SEASON	RETURN STA	TISTICS				
			KICKOFF	RETURNS		4			PUNT RETU	RNS		
DATE	TEAM	RET.	YDS.	AVG.	LG	TD	NO.	FC	YDS.	AVG.	LG	TD
2019	Bills	0	0	0.0	0	0	0	0	0	0.0	0	0
2020	Chargers	6	111	18.5	26	0	0	0	0	0.0	0	0
2021	Jaguars	0	0	0.0	0	0	0	0	0	0.0	0	0
NFL TO	TALS	6	111	18.5	26	0	0	0	0	0.0	0	0



SINGLE-GAME HIGHS: RUSHING/RECEIVING

Rush Attempts 2 vs. Jacksonville Jaquars, Oct 25, 2020 All-Purpose Yards 77 at New Orleans Saints, Oct 12, 2020 1 at New Orleans Saints, Oct 12, 2020 63 at Buffalo Bills, Nov 29, 2020 **Rushing Yards** 10 vs. Jacksonville Jaguars, Oct 25, 2020 **Kickoff Returns** 4 at New Orleans Saints, Oct 12, 2020 7 at New Orleans Saints, Oct 12, 2020 2 vs. New England Patriots, Dec 06, 2020 **Kickoff Return Yards** Longest Runs 7 at New Orleans Saints, Oct 12, 2020 70 at New Orleans Saints, Oct 12, 2020 6 vs. Jacksonville Jaguars, Oct 25, 2020 41 vs. New England Patriots, Dec 06, 2020 Receptions 6 vs. Atlanta Falcons, Dec 13, 2020 Longest Kickoff Return 26 vs. New England Patriots, Dec 06, 2020 3 vs. Denver Broncos, Dec 27, 2020 23 at New Orleans Saints, Oct 12, 2020 ...1 more at 3. 1 vs. New York Jets, Nov 22, 2020 Miscellaneous Tackles 63 at Buffalo Bills, Nov 29, 2020 Receiving Yards **Most TDs** 1 at Las Vegas Raiders, Dec 17, 2020 61 at Las Vegas Raiders, Dec 17, 2020 1 vs. Atlanta Falcons, Dec 13, 2020 ...1 more at 1. **Longest Receptions** 55 at Buffalo Bills, Nov 29, 2020 54 vs. New York Jets, Nov 22, 2020 **Receiving Average** 20.3 at Las Vegas Raiders, Dec 17, 2020

Receiving TDs 1 at Las Vegas Raiders, Dec 17, 2020 1 vs. Atlanta Falcons, Dec 13, 2020

...1 more at 1.

SINGLE-GAME HIGHS: PUNTER

9.2 vs. Atlanta Falcons, Dec 13, 2020

Rush Attempts 2 vs. Jacksonville Jaguars, Oct 25, 2020 Longest Runs 7 at New Orleans Saints, Oct 12, 2020 6 vs. Jacksonville Jaguars, Oct 25, 2020

Rushing Yards 10 vs. Jacksonville Jaguars, Oct 25, 2020 7 at New Orleans Saints, Oct 12, 2020

SINGLE-GAME HIGHS: QUARTERBACK

Rush Attempts 2 vs. Jacksonville Jaguars, Oct 25, 2020 Longest Runs 7 at New Orleans Saints, Oct 12, 2020 6 vs. Jacksonville Jaguars, Oct 25, 2020

Rushing Yards 10 vs. Jacksonville Jaguars, Oct 25, 2020

7 at New Orleans Saints, Oct 12, 2020

2021 GAME-BY-GAME REGULAR-SEASON STATISTICS (JAGUARS)

				REC	EIVING				RU:	SHING			
DATE	OPPONENT	P/S	NO.	YDS.	AVG.	LG	TD	NO.	YDS.	AVG.	LG	TD W/L	SCORE
09/12	at Texans	Р	1	6	6.0	6	0	0	0	0.0	0	0 L	21-37
2021 TO	OTALS	1-0	1	6	6.0	6	0	0	0	0.0	0	0 0-1	

2020 GAME-BY-GAME REGULAR-SEASON STATISTICS (CHARGERS)

				REC	EIVING				RU:	SHING				
DATE	OPPONENT	P/S	NO.	YDS.	AVG.	LG	TD	NO.	YDS.	AVG.	LG	TD	W/L	SCORE
09/13	at Bengals					[DID NOT P	LAY					W	16-13
09/27	Panthers					PR	RACTICE S	QUAD					L	16-21
10/04	at Buccaneers					PR	RACTICE S	QUAD					L	31-38
10/12	at Saints					PR	RACTICE S	QUAD					L	27-30+
10/25	Jaguars					PR	RACTICE S	QUAD					W	39-29
11/01	at Broncos					PR	RACTICE S	QUAD					L	30-31
11/08	Raiders					PR	RACTICE S	QUAD					L	26-31
11/15	at Dolphins					PR	RACTICE S	QUAD					L	21-29
11/22	Jets					PR	RACTICE S	QUAD					W	34-28
11/29	at Bills	Р	2	63	31.5	55	0	0	0	0.0	0	0	L	17-27
12/06	Patriots	Р	1	1	1.0	1	0	0	0	0.0	0	0	L	0-45
12/13	Falcons					PR	RACTICE S	QUAD					W	20-17
12/17	at Raiders	Р	3	61	20.3	26t	1	0	0	0.0	0	0	W	30-27+
12/27	Broncos	Р	3	26	8.7	14	0	0	0	0.0	0	0	W	19-16
01/03	at Chiefs	Р	2	35	17.5	27	0	0	0	0.0	0	0	W	38-21
2020 TO	OTALS	5-0	11	186	16.9	55	1	0	0	0.0	0	0	7-8	

+ - Overtime



MARVIN JONES JR.





HT: 6-2 WT: 199 DOB: 3-12-1990

COLLEGE: CALIFORNIA

HOMETOWN: LONG BEACH, CALIF.

ACQ: UFA (DET)-'21 EXP: 10th YEAR



@MarvinJonesJr



@marvinjonesir

KEY TRANSACTIONS

Originally drafted by Cincinnati in the fifth round (166th overall) of the 2012 draft

Signed by Detroit as an unrestricted free agent on 3/16/16

Signed with Jacksonville as an unrestricted free agent on 3/17/21

PRO

2021 (Jaguars)

Voted a captain for the 2021 season

• 9/12 at HOU: Started at wide receiver and had five receptions for 77 yards and one TD in his Jaguars debut

2020 (Lions)

Recorded three 100-yard performances, tying his single-season career high... Appeared in 16 games (all starts) and finished with 76 receptions for 978 yards (12.9 avg.) and nine touchdowns
11/15 at WAS: Recorded eight receptions for 96 yards (12.0 avg.) and one touchdown
12/6 at CHI: Produced the 10th 100-yard game of his carer with eight receptions for 116 yards (14.5 avg.) and a touchdown
1/3/21 vs. MIN: Registered eight receptions for 180 yards (22.5 avg.) and two touchdowns

2019 (Lions)

Finished the season with 62 receptions for 779 yards and nine touchdowns, tying for fourth in the NFL for receiving touchdowns, despite being placed on IR in Week 15

9/22 at PHI: Totaled six receptions for 101 yards (16.8 avg.), including the game-winning receiving touchdown
10/20 vs. MIN: Set a career-high with 10 receptions for 93 yards (9.3 avg.) and tied a career high and franchise high with four receiving touchdowns, including three in the first half... It marked his second career game with four receiving touchdowns, joining Jerry Rice and Sterling Sharpe as the only players in NFL history with multiple four receiving touchdown games since 1950

Totaled 62 catches, 779 yards and nine touchdowns
 10/28 vs. SEA: Recorded seven receptions for 117 yards (16.7 avg.) and two touchdowns

2017 (Lions)

Finished the year with 61 receptions, a career-high 1,101 yards and nine touchdowns 10/15 at NO: Hauled in six receptions for 96 yards and one touchdown

• 10/29 vs. PIT: Recorded 128 yards on six receptions and surpassed 3,000 career yards

In his first season with Detroit, totaled 930 receiving yards on 55 receptions

9/18 vs. TEN: Recorded his second-career 100-yard receiving game by catching eight balls for 118 yards
 9/25 GB: His 205 receiving yards set a new career single-game high, including a career long 73-yard TD reception

Rebounded from his season-ending injury in 2014 to start 13 of 16 games in his final season in Cincinnati

• Finished the season with career highs in receptions (65) and receiving yards (816) and also tallied four touchdowns

2014 (Bengals)

Missed the first three games of the regular season with a foot injury

Injured his ankle upon returning to practice in late September and was placed on Reserve/Injured for the remainder of the season

2013 (Bengals)

Played in all 16 games (three starts) for the first time in his career, hauling in 51 receptions for 712 yards and a career-high 10

touchdowns

10/27 vs. NYJ: Set a franchise record by racking up four touchdowns to go along with eight receptions for 122 yards

2012 (Bengals)

As a rookie, appeared in 11 games with five starts and totaled 18 receptions for 201 yards and one touchdown

Moved into a starting role during the season's final stretch, catching 10 passes for 110 yards over the final two games

• 12/30 vs. BAL: Scored his first-career touchdown on an 11-yard pass from QB Andy Dalton

COLLEGE

Played four seasons (2008-11) at California, seeing action in 43 games and had all 38 of his starts in his last three seasons
 His 156 career receptions tied for seventh in school history, his 2,270 yards ranked sixth and his 13 receiving touchdowns tied for eighth

This offseason, commemorated Juneteenth by performing Lift Ev'ry Voice and Sing at the historic Ritz Theatre in Jacksonville

He began singing in his church choir at the age of three, and as he grew older, he was offered an opportunity to receive his own music



Auditioned on American Idol in 2017
He and his wife, Jasymn, have five children together Marvin III, Mareon, Murrell, Mya and Marlo
Majored in African American Studies at California

	MARVIN JONES JR.'S NFL REGULAR SEASON RUSHING/RECEIVING STATISTICS												
					REC	EIVING				RU:	SHING		
DATE	TEAM	GP	GS	NO.	YDS.	AVG.	LG	TD	NO.	YDS.	AVG.	LG	TD
2012	Bengals	11	5	18	201	11.2	23	1	3	47	15.7	37	0
2013	Bengals	16	3	51	712	14.0	45	10	8	65	8.1	34	0
2014	Bengals	0	0	0	0	0.0	0	0	0	0	0.0	0	0
2015	Bengals	16	13	65	816	12.6	47	4	5	33	6.6	30	0
2016	Lions	15	15	55	930	16.9	73t	4	1	3	3.0	3	0
2017	Lions	16	16	61	1,101	18.0	58	9	0	0	0.0	0	0
2018	Lions	9	9	35	508	14.5	39t	5	0	0	0.0	0	0
2019	Lions	13	11	62	779	12.6	47	9	2	0	0.0	4	0
2020	Lions	16	16	76	978	12.9	43t	9	0	0	0.0	0	0
2021	Jaguars	1	1	5	77	15.4	33	1	0	0	0.0	0	0
NFL TO	TALS	113	89	428	6,102	14.3	73T	52	19	148	7.8	37	0

	MARVIN JONES JR.'S NFL POSTSEASON RUSHING/RECEIVING STATISTICS													
					REC	EIVING				RU:	SHING			
DATE														
2012	Bengals	1	1	3	34	11.3	15	0	0	0	0.0	0	0	
2013	Bengals	1	0	8	130	16.3	49	0	0	0	0.0	0	0	
2015	Bengals	1	1	4	32	8.0	13	0	0	0	0.0	0	0	
2016	Lions	1	1	4	81	20.3	30	0	0	0	0.0	0	0	
NFL TO	NFL TOTALS 4 3 19 277 14.6 49 0 0 0 0.0 0 0													

	MARVIN JONES JR.'S NFL REGULAR SEASON RETURN STATISTICS												
			KICKOFF	RETURNS					PUNT RETU	RNS			
DATE	TEAM	RET.	YDS.	AVG.	LG	TD	NO.	FC	YDS.	AVG.	LG	TD	
2012	Bengals	0	0	0.0	0	0	0	0	0	0.0	0	0	
2013	Bengals	0	0	0.0	0	0	0	0	0	0.0	0	0	
2014	Bengals	0	0	0.0	0	0	0	0	0	0.0	0	0	
2015	Bengals	0	0	0.0	0	0	0	0	0	0.0	0	0	
2016	Lions	0	0	0.0	0	0	0	0	0	0.0	0	0	
2017	Lions	0	0	0.0	0	0	0	0	0	0.0	0	0	
2018	Lions	0	0	0.0	0	0	0	0	0	0.0	0	0	
2019	Lions	0	0	0.0	0	0	0	0	0	0.0	0	0	
2020	Lions	0	0	0.0	0	0	0	0	0	0.0	0	0	
2021	Jaguars	0	0	0.0	0	0	0	0	0	0.0	0	0	
NFL TO	TALS	0	0	0.0	0	0	0	0	0	0.0	0	0	

			MARVIN JONES JR.'S NFL POSTSEASON RETURN STATISTICS												
	KICKOFF	RETURNS		PUNT RETURNS											
RET.	YDS.	AVG.	LG	TD	NO.	FC	YDS.	AVG.	LG	TD					
0	0	0.0	0	0	0	0	0	0.0	0	0					
0	0	0.0	0	0	0	0	0	0.0	0	0					
0	0	0.0	0	0	0	0	0	0.0	0	0					
0	0	0.0	0	0	0	0	0	0.0	0	0					
0	0	0.0	0	0	0	0	0	0.0	0	0					
	0 0 0 0	0 0 0 0 0 0 0 0	0 0 0.0 0 0 0.0 0 0 0.0 0 0 0.0	0 0 0.0 0 0 0 0.0 0 0 0 0.0 0 0 0 0.0 0	$ \begin{array}{cccccccccccccccccccccccccccccccccccc$										

SINGLE-GAME HIGHS: RUSHING/RECEIVING

Rush Attempts	2 vs. Minnesota Vikings, Dec 22, 2013	Receiving TDs	4 vs. Minnesota Vikings, Oct 20, 2019
	1 vs. Dallas Cowboys, Nov 17, 2019		4 vs. New York Jets, Oct 27, 2013
	16 more at 1.	All-Purpose Yards	205 at Green Bay Packers, Sep 25, 2016
Rushing Yards	37 vs. Dallas Cowboys, Dec 09, 2012		180 vs. Minnesota Vikings, Jan 03, 2021
	34 at Buffalo Bills, Oct 13, 2013	Special Teams Tackles	2 vs. New England Patriots, Oct 06, 2013
Longest Runs	37 vs. Dallas Cowboys, Dec 09, 2012		1 at Buffalo Bills, Oct 13, 2013
	34 at Buffalo Bills, Oct 13, 2013		1 more at 1.
Receptions	10 at Tennessee Titans, Dec 20, 2020	Miscellaneous Tackles	1 vs. Minnesota Vikings, Jan 03, 2021
	10 vs. Minnesota Vikings, Oct 20, 2019		1 at Washington, Nov 24, 2019
Receiving Yards	205 at Green Bay Packers, Sep 25, 2016		9 more at 1.
	180 vs. Minnesota Vikings, Jan 03, 2021	Most TDs	4 vs. Minnesota Vikings, Oct 20, 2019
Longest Receptions	73t at Green Bay Packers, Sep 25, 2016		4 vs. New York Jets, Oct 27, 2013
	58 vs. Chicago Bears, Dec 16, 2017	Receiving Average	34.2 at Green Bay Packers, Sep 25, 2016
	-		28.3 vs. Chicago Bears, Dec 16, 2017



SINGLE-GAME HIGHS - POSTSEASON: RECEIVING

8 vs. Los Angeles Chargers, Jan 05, 2014 4 at Seattle Seahawks, Jan 07, 2017 Receptions

...1 more at 4.

Receiving Yards

130 vs. Los Angeles Chargers, Jan 05, 2014

81 at Seattle Seahawks, Jan 07, 2017

Longest Receptions 49 vs. Los Angeles Chargers, Jan 05, 2014 30 at Seattle Seahawks, Jan 07, 2017

All-Purpose Yards

130 vs. Los Angeles Chargers, Jan 05, 2014 81 at Seattle Seahawks, Jan 07, 2017

Miscellaneous Tackles 1 vs. Los Angeles Chargers, Jan 05, 2014

100-YARD RECEIVING GAMES (12): REGULAR SEASON


DATE	TEAM	NO.	YDS.	AVG.	LG	TD
10/27/13	JETS	8	122	15.3	45	4
09/18/16	TITANS	8	118	14.8	47	0
09/25/16	at Packers	6	205	34.2	73t	2
10/29/17	STEELERS	6	128	21.3	43	0
11/06/17	at Packers	7	107	15.3	25t	2
11/23/17	VIKINGS	6	109	18.2	43t	2
10/28/18	SEAHAWKS	7	117	16.7	39t	2
09/22/19	at Eagles	6	101	16.8	27	1
11/03/19	at Raiders	8	126	15.8	47	1
12/06/20	at Bears	8	116	14.5	25t	1
12/20/20	at Titans	10	112	11.2	39	1
01/03/21	VIKINGS	8	180	22.5	43t	2
		100-YARI) RECEIVING GAMES (1): POS	STSEASON		
DATE	TEAM	NO.	YDS.	AVG.	LG	TD
01/05/14	CHARGERS	8	130	16.3	49	0

2021 GAME-BY-GAME REGULAR-SEASON STATISTICS (JAGUARS)

				REC	EIVING	RUSHING								
DATE	OPPONENT	P/S	NO.	YDS.	AVG.	LG	TD	NO.	YDS.	AVG.	LG	TD	W/L	SCORE
09/12	at Texans	S	5	77	15.4	33	1	0	0	0.0	0	0	L	21-37
2021 TO	OTALS	1-1	5	77	15.4	33	1	0	0	0.0	0	0	0-1	

2020 GAME-BY-GAME REGULAR-SEASON STATISTICS (LIONS)

	RECEIVING								RUSHING					
DATE	OPPONENT	P/S	NO.	YDS.	AVG.	LG	TD	NO.	YDS.	AVG.	LG	TD	W/L	SCORE
09/13	Bears	S	4	55	13.8	21	0	0	0	0.0	0	0	L	23-27
09/20	at Packers	S	4	23	5.8	8	1	0	0	0.0	0	0	L	21-42
09/27	at Cardinals	S	3	51	17.0	20	0	0	0	0.0	0	0	W	26-23
10/04	Saints	S	1	9	9.0	9	0	0	0	0.0	0	0	L	29-35
10/18	at Jaguars	S	2	8	4.0	6	0	0	0	0.0	0	0	W	34-16
10/25	at Falcons	S	5	80	16.0	23	0	0	0	0.0	0	0	W	23-22
11/01	Colts	S	3	39	13.0	25t	2	0	0	0.0	0	0	L	21-41
11/08	at Vikings	S	3	43	14.3	16	1	0	0	0.0	0	0	L	20-34
11/15	Washington	S	8	96	12.0	27t	1	0	0	0.0	0	0	W	30-27
11/22	at Panthers	S	4	51	12.8	21	0	0	0	0.0	0	0	L	0-20
11/26	Texans	S	6	48	8.0	16	0	0	0	0.0	0	0	L	25-41
12/06	at Bears	S	8	116	14.5	25t	1	0	0	0.0	0	0	W	34-30
12/13	Packers	S	4	48	12.0	23	0	0	0	0.0	0	0	L	24-31
12/20	at Titans	S	10	112	11.2	39	1	0	0	0.0	0	0	L	25-46
12/26	Buccaneers	S	3	19	6.3	11	0	0	0	0.0	0	0	L	7-47
01/03	Vikings	S	8	180	22.5	43t	2	0	0	0.0	0	0	L	35-37
2020 TO	OTALS	16-16	76	978	12.9	43T	9	0	0	0.0	0	0	5-11	



JOSH LAMBO 4

POSITION: KICKER

HT: 6-0 WT: 210 DOB: 11-19-1990

COLLEGE: TEXAS A&M

HOMETOWN: LANSING, MICH.

ACQ: FA-'17 **EXP:** 7th YEAR



@JoshLambo



@ joshlambo4



Originally signed by San Diego as an undrafted rookie on 5/12/15

Signed with Jacksonville on 10/17/17

PRO

2021 (Jaguars)

• 9/12 at HOU: Converted all three extra point attempts

2020 (Jaguars)

Appeared in four games, connecting on all five field goal attempts, including a career-long and franchise record 59-yard field goal make in Week 9 vs. HOU... Placed on injured reserve (hip) on Sept. 23... Designated for return on Oct. 21... Activated to 53-man roster on Oct. 22... Placed on injured reserve on Nov. 9 with a hip injury... Named team captain as voted on by his teammates
 11/8 vs. HOU: Connected on both field goal attempts from 59 and 30 yards out before exiting the game early with a hip injury... His 59-yard field goal make was the longest of his career and tied former K Josh Scobee's franchise record set on 10/3/10 against Indianapolis

2019 (Jaguars)

• Earned AP Second-Team All-Pro honors after making 19 of 20 PATs and 33 of 34 FGs attempted, including 4 of 4 from 50-plus yards... His 97.1 FG percentage was the highest in a single season in franchise history and led the NFL among kickers with at least five FG attempts... Set the franchise record for the most FGs in a single season with 33

9/29 at DEN: Connected on all four of his FG attempts (25, 40, 34, 33), tying his career high, including a 33-yard game-winning FG as time

12/29 vs. IND: Was 3 of 3 on FG attemps, including two from 50-plus yards, connecting on 20-, 53- and 56-yard FGs

2018 (Jaguars)

Played in 13 games on the season, connecting on 19 of 21 FGs 10/28 vs. PHI: Converted on FGs of 24, 33, 51 and a career-long 57 yards, marking the first time in his career converting two 50-plus yard FGs in the same game... Extended streak to 23 consecutive FGs made, topping previous record of 20 set by Ks Josh Scobee and Mike Hollis

2017 (Jaguars)

Signed with the team prior to its Week 6 game at Indianapolis... Finished the season 19 of 20 on FGs (95 percent), including 12 of 12 at TIAA Bank Field

11/12 vs. LAC: Converted a 34-yard FG with 3 seconds remaining in the fourth quarter to send the game to OT, before converting a gamewinning 30-yard FG in the extra session

2016 (Chargers)

 Led the NFL with 67 touchbacks on kickoffs and made 26 of his final 32 field goal attempts... After two seasons with the team, ranked sixth in franchise annals with 52 career made FGs

2015 (Chargers)

Led NFL rookies with 106 points, making 26 of 32 FGs (81.3 percent) and 28 of 32 PATs (87.5 percent)

- Converted 84 percent of FG tries (21 of 25) to become the most accurate kicker in school history
 Earned Second-Team All-SEC honors by the Associated Press in 2014
 As a senior, connected on 97 percent on all of his kicks, going 12 of 14 on FGs and 53 of 53 on PATs

- Originally attended Middleton (Wis.) High School, before attending Edison Academic Center in Brandeton, Fla. to focus on soccer
- Teamed up with Daily's Place for a weekly online concert series, Session 904, which was dedicated to supporting and showcasing up-and-coming musicians during COVID-19
- Partnered with the rescue organization, Fur Sisters, and paid half of the adoption fees and covered six months of dog food to encourage people to adopt dogs during COVID-19 pandemic despite uncertain financial situations
- Has built a lasting relationship with the North Florida School of Special Education in Jacksonville by visiting classrooms, taking teachers on shopping sprees and holding drives for school supplies that directly benefit the school
- At age 14, Lambo was one of the United States' top young goalkeeping prospects and was invited to train with the U.S. National Team At age 15, joined Everton FC of Europe's Premiere League as a trialist where he trained alongside former U.S. star Tim Howard In 2008, was the No. 8 overall pick in Major League Soccer's draft by FC Dallas



JOSH LAMBO'S NFL REGULAR SEASON KICKING STATISTICS												
DATE	TEAM	GP	FGM	FGA	PCT.	LG	XP	XPA	PCT.	BLK	PTS	
2015	Chargers	16	26	32	81.3	54	28	32	87.5	0	106	
2016	Chargers	16	26	32	81.3	47	42	46	91.3	1	120	
2017	Jaguars	10	19	20	95.0	56	22	24	91.7	0	79	
2018	Jaguars	13	19	21	90.5	57	19	20	95.0	0	76	
2019	Jaguars	16	33	34	97.1	56	19	20	95.0	0	118	
2020	Jaguars	4	5	5	100.0	59	8	10	80.0	0	23	
2021	Jaguars	1	0	1	0.0	0	3	3	100.0	0	3	
NFL TO	TALS	76	128	145	88.3	59	141	155	91.0	1	525	

	JOSH LAMBO'S NFL POSTSEASON KICKING STATISTICS													
DATE														
2017	Jaguars	3	4	4	100.0	54	9	9	100.0	0	21			
NFL TOTALS 3 4 4 100.0 54 9 9 100.0 0 21														

	JOSH LAMBO'S NFL REGULAR SEASON FIELD-GOAL ACCURACY STATISTICS												
DATE	TEAM	1-19	PCT.	20-29	PCT.	30-39	PCT.	40-49	PCT.	50+	PCT.		
2015	Chargers	0-0	0.0	4-4	100.0	7-7	100.0	11-16	68.8	4-5	80.0		
2016	Chargers	0-0	0.0	7-7	100.0	13-14	92.9	6-8	75.0	0-3	0.0		
2017	Jaguars	0-0	0.0	2-2	100.0	11-11	100.0	4-5	80.0	2-2	100.0		
2018	Jaguars	0-0	0.0	4-4	100.0	8-8	100.0	3-4	75.0	4-5	80.0		
2019	Jaguars	0-0	0.0	12-12	100.0	9-9	100.0	8-9	88.9	4-4	100.0		
2020	Jaguars	0-0	0.0	0-0	0.0	2-2	100.0	1-1	100.0	2-2	100.0		
2021	Jaguars	0-0	0.0	0-0	0.0	0-0	0.0	0-0	0.0	0-1	0.0		
NFL TO	TALS	0-0	0.0	29-29	100.0	50-51	98.0	33-43	76.7	16-22	72.7		

			JOSH LAM	IBO'S NFL POS	TSEASON FIE	LD-GOAL ACCI	JRACY STATI	STICS			
DATE	TEAM	1-19	PCT.	20-29	PCT.	30-39	PCT.	40-49	PCT.	50+	PCT.
2017	Jaguars	0-0	0.0	0-0	0.0	0-0	0.0	3-3	100.0	1-1	100.0
NFL TO	TALS	0-0	0.0	0-0	0.0	0-0	0.0	3-3	100.0	1-1	100.0

SINGLE-GAME HIGHS: KICKER

Field Goals Made	4 at Cincinnati Bengals, Oct 20, 2019 4 at Denver Broncos, Sep 29, 2019 3 more at 4.	Special Teams Tackles	2 vs. Cleveland Browns, Oct 04, 2015 1 vs. Tennessee Titans, Sep 19, 2019 1 more at 1.
Field Goal Attempts	4 at Cincinnati Bengals, Oct 20, 2019 4 at Denver Broncos, Sep 29, 2019	Longest Field Goals Attempt	60 vs. Pittsburgh Steelers, Oct 12, 2015 55 at Houston Texans, Sep 12, 2021
	3 more at 4.	Kickoff Average	67.7 vs. Detroit Lions, Sep 13, 2015

Longest Field Goals Made 59 vs. Houston Texans, Nov 08, 2020 57 vs. Philadelphia Eagles, Oct 28, 2018 PATs Made 6 vs. Houston Texans, Dec 17, 2017 5 vs. Jacksonville Jaguars, Sep 18, 2016 **PAT Attempts** 6 vs. Houston Texans, Dec 17, 2017 5 vs. Tennessee Titans, Nov 06, 2016

> ...1 more at 5. 15 at Atlanta Falcons, Oct 23, 2016

Points 14 at Denver Broncos, Sep 29, 2019

67.2 vs. Miami Dolphins, Nov 13, 2016 ...2 more at 67.2.

Extra Point Attempt Percentage 100.0 vs. Houston Texans, Dec 17, 2017 100.0 vs. Jacksonville Jaguars, Sep 18, 2016 Field Goal Percentage 100.0 at Cincinnati Bengals, Oct 20, 2019 100.0 at Denver Broncos, Sep 29, 2019

...3 more at 100.0.

SINGLE-GAME HIGHS - POSTSEASON: KICKER

Field Goals Made 2 at New England Patriots, Jan 21, 2018 **PATs Made** 6 at Pittsburgh Steelers, Jan 14, 2018 1 at Pittsburgh Steelers, Jan 14, 2018 2 at New England Patriots, Jan 21, 2018 **PAT Attempts** 6 at Pittsburgh Steelers, Jan 14, 2018 ...1 more at 1. Field Goal Attempts

2 at New England Patriots, Jan 21, 2018 2 at New England Patriots, Jan 21, 2018 1 at Pittsburgh Steelers, Jan 14, 2018 **Points** 9 at Pittsburgh Steelers, Jan 14, 2018

8 at New England Patriots, Jan 21, 2018 ...1 more at 1.

Longest Field Goals Made 54 at New England Patriots, Jan 21, 2018

45 at Pittsburgh Steelers, Jan 14, 2018

2021 GAME-BY-GAME REGULAR-SEASON STATISTICS (JAGUARS)

				FIELD GOA	LS			EXT	RA POINTS				
DATE	OPPONENT		FGM	FGA	PCT	LG	XP	XPA	PCT	BLK	PTS \	W/L	SCORE
09/12	at Texans	Р	0	1	0.0	0	3	3	100.0	0	3	L	21-37
2021 TC	TALS	1	0	1	0.0	0	3	3	100.0	0	3	0-1	

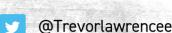



				FIELD GOA	LS			EXT	RA POINTS				
DATE	OPPONENT		FGM	FGA	PCT	LG	XP	XPA	PCT	BLK	PTS	W/L	SCORE
09/13	Colts	Р	2	2	100.0	50	3	3	100.0	0	9	W	27-20
09/20	at Titans	Р	1	1	100.0	35	3	4	75.0	0	6	L	30-33
09/24	Dolphins					INJURE	D RESERVE					L	13-31
10/04	at Bengals					INJURE	D RESERVE					L	25-33
10/11	at Texans					INJURE	D RESERVE					L	14-30
10/18	Lions					INJURE	D RESERVE					L	16-34
10/25	at Chargers	Р	0	0	0.0	0	1	1	100.0	0	1	L	29-39
11/08	Texans	Р	2	2	100.0	59	1	2	50.0	0	7	L	25-27
11/15	at Packers					INJURE	D RESERVE					L	20-24
11/22	Steelers					INJURE	D RESERVE					L	3-27
11/29	Browns					INJURE	D RESERVE					L	25-27
12/06	at Vikings					INJURE	D RESERVE					L	24-27+
12/13	Titans					INJURE	D RESERVE					L	10-31
12/20	at Ravens					INJURE	D RESERVE					L	14-40
12/27	Bears					INJURE	D RESERVE					L	17-41
01/03	at Colts					INJURE	D RESERVE					L	14-28
2020 TO	DTALS	4	5	5	100.0	59	8	10	80.0	0	23	1-15	

^{+ -} Overtime



TREVOR LAWRENCE | 16









@tlawrence16

POSITION: QUARTERBACK HT: 6-6 WT: 220 DOB: 10-6-1999

COLLEGE: CLEMSON

HOMETOWN: CARTERSVILLE, GA.

ACQ: D1-'21 EXP: R

KEY TRANSACTIONS

Originally drafted by Jacksonville in the first round (1st overall) in the 2021 draft

2021(Jaguars)

Voted a captain for the 2021 season 9/12 at HOU: Finished his Jaguars and NFL debut 28-of-51 for 332 yards, 3 TDs and 3 INTs... Lawrence's 332 yards passing was the

Courth-most by a rookie quarterback in their first start in NFL history

Lawrence is the only rookie in franchise history to throw for 300-plus yards and at least three TDs in a single game and is one of nine players in NFL history to throw for 300-plus yards and three TDs in their first career start

COLLEGE

Started 36 of 40 games in 3 years at Clemson (2018-20)

His career 34-2 record as a starter is the third-best winning percentage by a starting quarterback with at least 30 career starts since Division I split in 1978

Completed 758-of-1138 career passes (66.6 percent) for 10,098 yards with 90 touchdowns

Became the first quarterback in Atlantic Coast Conference history to win three ACC Championship games and was only the sixth quarterback in ACC history to record at least 10,000 career passing yards

One of only 19 players in Clemson history to be a three-time All-ACC Academic Team honoree

Holds Clemson career records in career winning percentage (.944), pass efficiency rating (164.3), yards per passing attempt (8.87) and tied for the most wins against Top 25 opponents (nine)

2020

Voted ACC Player of the Year, ACC Offensive Player of the Year and First-Team All-ACC honoree

Became second Heisman award finalist in Clemson history
Completed 231-of-334 passes with 24 touchdowns and five interceptions for a pass efficiency rating of 169.2... Also rushed 68 times for 203 yards with eight rushing touchdowns

9/12 at Wake Forest: Completed 22-of-28 passes for 351 yards and a touchdown and also added two rushing touchdowns at Wake Forest,

12/5 at Water of 350-plus passing yards and multiple rushing touchdowns by a Clemson player since Tajh Boyd against NC State in 2012 12/5 at Virginia Tech: On a 17-yard touchdown run in the first quarter, Lawrence joined Tajh Boyd (133), Lamar Jackson (119), Deshaun Watson (116) and Philip Rivers (112) as the only players in ACC history to be responsible for 100 career touchdowns (scored and/or

12/19 vs Notre Dame: Completed 22-of-36 passes for 322 yards and two touchdowns to help defeat the Fighting Irish, 34-10, en route to his third consectuive ACC Championship

2019

First-team All-ACC selection and second straight All-ACC Academic selection
Completed 268-of-407 passes for 3,665 yards with a career-high 36 touchdowns and eight interceptions in 842 snaps over 15 games (all starts)... Also posted 103 carries for 563 yards and a career-high nine rushing touchdowns
His 45 combined rushing and passing touchdowns tied Lamar Jackson for fifth-most in a season in ACC history
9/14 at Syracuse: Completed 22-of-39 passes for a career-high 395 yards with three passing touchdowns and a rushing touchdown to

- earn ACC Co-Quarterback of the Week
- 11/30 at South Carolina: Completed 26-of-36 passes for 295 yards with three touchdowns and no interceptions while also rushing eight times for 66 yards to share team offensive player of the game honors ...Set a single-game school record with 18 consecutive completions 12/28 vs Ohio State: Earned Fiesta Bowl Offensive MVP honors after completing 18-of-33 passes for 259 yards and two touchdowns and

leading Clemson with 16 carries for a career-high 107 yards and a touchdown

2018

- ACC Rookie of the Year, ACC Offensive Rookie of the Year, Second-Team All-ACC, AP ACC Newcomer of the Year and All-ACC Academic
- Completed 259-of-397 passes for 3,280 yards with 30 touchdowns and four interceptions, while also contributing 60 carries for 177 yards and a touchdown on the ground

Set school freshman records in passing yards, passing touchdowns and wins as a starting quarterback, finished the season having thrown 169 consecutive pass attempts without an interception, breaking Cullen Harper's single-season school record of 143 in 2007 9/1 vs. Furman: Made his collegiate debut and completed 9-of-14 passes for 137 yards and three touchdowns 11/24 vs South Carolina: Earned school-record fifth ACC Rookie of the Week honor, completing 27-of-36 passes for a then-career-high 393

yards with one touchdown

1/7 vs. Alabama: Earned Offensive MVP honors in the National Championship Game after completing 20-of-32 passes for 347 yards, three touchdowns and no interceptions, becoming the first freshman starting quarterback to lead his team to a national title since Oklahoma's Jamelle Holieway in 1985

- Lawrence is the first No. 1 overall selection in Jaguars history
 Married his longtime girlfriend, Marissa, on April 10, 2021 shortly before the 2021 NFL Draft
 One of 19 players in Clemson history to be a three-time All-ACC Academic Team honoree

Brother Chase, 26, is an award-winning painter

Started growing out his hair on a dare with three teammates during his freshman year of high school



			1	REVOR LAV	WRENCE'S N	IFL REGULA	R SEASON	PASSING S	STATISTIC	CS				
DATE	TEAM	GP	GS	ATT.	CMP.	PCT.	YDS	AVG.	TD	INT.	LG	SK	LST	RATE
2021	Jaguars	1	1	51	28	54.9	332	6.5	3	3	41t	1	13	70.1
TOTALS	S	1	1	51	28	54.9	332	6.5	3	3	41T	1	13	70.1

		TREVOR LAW	RENCE'S	NFL REGULAR SEASON RUSHING	STATISTICS	
DATE	TEAM	NO.	YDS.	AVG.	LG	TD
2021	Jaguars	1	-2	-2.0	0	0
TOTALS		1	-2	-2.0	0	0

			TRE	OR LAW	/RENCE'S	S NFL RI	EGULAR	SEASON	I PAS	SING/R	USHIN	STA	TISTICS	S					
								PASS	SING							RU:	SHING		
DATE	TEAM	GP	GS	ATT.	CMP.	PCT.	YDS	AVG.	TD	INT.	LG	SK	LST	RATE	NO.	YDS.	AVG.	LG	TD
2021	Jaguars	1	1	51	28	54.9	332	6.5	3	3	41t	1	13	70.1	1	-2	-2.0	0	0
TOTALS	5	1	1	51	28	54.9	332	6.5	3	3	41T	1	13	70.1	1	-2	-2.0	0	0

SINGLE-GAME HIGHS: QUARTERBACK

Pass Attempts51 at HoustonPass Completions28 at HoustonYards Passing332 at HoustonTD Passes3 at Houston

51 at Houston Texans, Sep 12, 2021 28 at Houston Texans, Sep 12, 2021 332 at Houston Texans, Sep 12, 2021 3 at Houston Texans, Sep 12, 2021 Long Passes 41t at Houston Texans, Sep 12, 2021

Completion Percentage
Passer Rating
Rush Attempts

38 at Houston Texans, Sep 12, 2021
54.9 at Houston Texans, Sep 12, 2021
70.1 at Houston Texans, Sep 12, 2021
1 at Houston Texans, Sep 12, 2021

300-YARD PASSING GAMES (1): REGULAR SEASON

DATE	TEAM	NO.	YDS.	AVG.	LG	TD
09/12/21	at Texans	28	332	11.9	41t	3

							P	ASSING	;						RUSHII	١G			
DATE	OPPONENT	P/S	ATT	CMP	YDS	PCT	Y/A	Y/C	TD	INT	LG	SK/YD	RATE	ATT	YDS	LG	TD	W/L	SCORE
09/12	at Texans	S	51	28	332	54.9	6.5	11.9	3	3	41t	1/13	70.1	1	-2	-2	0	L	21-37
2021 TO	TALS	1-1	51	28	332	54.9	6.5	11.9	3	3	41T	1/13	70.1	1	-2	-2	0	0-1	





BRANDON LINDER



POSITION: OFFENSIVE LINEMAN HT: 6-6 WT: 315 DOB: 1-25-1992

COLLEGE: MIAMI (FLA.)

HOMETOWN: SOUTHWEST RANCHES, FLA.

ACQ: D3-'14 EXP: 8th YEAR



@BrandonLinder65



@brandonlinder65

KEY TRANSACTIONS

- Originally drafted by Jacksonville in the third round (93rd overall) of the 2014 draft
- Re-signed on 7/26/17

PRO

2021 (Jaguars)

- Voted a captain for the 2021 season
- 9/12 at HOU: Started at center and played all 74 offensive snaps

2020 (Jaguars)

Started in nine games on the season before missing the rest of the season with an ankle injury and being placed on injured reserve on Dec. 16... Part of an offensive line that helped rookie RB James Robinson tally the most scrimmage yards (1,414), and the second-most rushing yards (1,070), by an undrafted rookie in NFL history... Named team captain for the fourth time as voted on by his teammates

2019 (Jaguars)

 Started all 16 games in which he appeared at center... Part of an offensive line that helped RB Leonard Fournette gain 1,674 yards from scrimmage... Fournette became the only Jaguars player since 2011 to post at least 1,500 scrimmage yards in a single season

2018 (Jaguars)

Selected as an offensive captain by his teammates for the 2018 season

2017 (Jaguars)

 Selected as an offensive captain by his teammates for the 2017 season... Part of an offensive line that helped the team lead the league in rushing for the first time in franchise history and allowed a franchise-low 24 sacks

2016 (Jaguars)

Part of an offensive line that allowed its fewest sacks since 2007 (34)

2015 (Jaguars)

Placed on season-ending injured reserve because of surgery to repair a labral tear in his left shoulder after injury suffered in Week 3

- Started 15 games at right guard as a rookie... Part of an offensive line that helped club finish sixth in the NFL in average per rush (4.5)
- 9/7 at PHI: Started at right quard in his NFL debut, one of three Jaguars rookies to start on opening day (WR Margise Lee, WR Allen Hurns)

- Four-year starter and started 42 games (37 at right guard, two at left tackle, three at center)
 Finished career with 35 TD-resulting blocks and 275 key blocks/knockdowns
 As a senior, named team's Most Valuable Player after leading team with 90 percent grade for blocking consistency, 11 TD-resulting blocks and 84 knockdowns
- Majored in health education

PERSONAI

- Attended St. Thomas Aquinas High School in Ft. Lauderdale, Fla.
- Named U.S. Army All-American and was rated the third-best center in the country by Rivals.com Helped team compile a 28-1 record during his final two seasons and captured the Class 5A state title as a junior
- Has built a lasting relationship with the Ronald McDonald House Charities of Jacksonville, including sponsoring the annual family holiday
- An avid outdoorsman who enjoys hunting and fishing with his wife, Lauren
- Became 24th offensive lineman drafted by the Jaguars in franchise history
- First player from the University of Miami ever drafted by the Jaguars



BRANDON LINDER'S NFL REGULAR SEASON STATISTICS								
DATE	TEAM	GP	GS					
2014	Jaguars	15	15					
2015	Jaguars	3	3					
2016	Jaguars	14	14					
2017	Jaguars	13	13					
2018	Jaguars	9	9					
2019	Jaguars	16	16					
2020	Jaguars	9	9					
2021	Jaguars	1	1					
NFL TO		80	80					

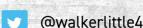
				BRANDON LINDER'S NFL POSTSEASON STATISTICS
DATE	TEAM	GP	GS	
2017	Jaguars	3	3	
NFL TO	TALS	3	3	

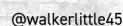
DATE	OPPONENT	P/S		W/L	SCORE
09/12	at Texans	S		L	21-37
2021 TO	OTALS	1-1		0-1	
			2020 GAME-BY-GAME REGULAR-SEASON STATISTICS (JAGUARS)		
DATE	OPPONENT	P/S		W/L	SCORE
09/13	Colts	S		W	27-20
09/20	at Titans	S		L	30-33
09/24	Dolphins		INACTIVE	L	13-31
10/04	at Bengals		INACTIVE	L	25-33
10/11	at Texans	S		L	14-30
10/18	Lions	S		L	16-34
10/25	at Chargers	S		L	29-39
11/08	Texans	S		L	25-27
11/15	at Packers		INACTIVE	L	20-24
11/22	Steelers	S		L	3-27
11/29	Browns	S		L	25-27
12/06	at Vikings	S		L	24-27+
12/13	Titans		INACTIVE	L	10-31
12/20	at Ravens		INJURED RESERVE	L	14-40
12/27	Bears		INJURED RESERVE	L	17-41
01/03	at Colts		INJURED RESERVE	L	14-28
2020 TO	OTALS	9-9		1-15	

^{+ -} Overtime



WALKER LITTLE 72









walker little

POSITION: OFFENSIVE LINEMAN HT: 6-7 WT: 325 DOB: 4-1-1999

COLLEGE: STANFORD

HOMETOWN: HOUSTON, TEXAS

ACQ: D2-'21 EXP: R

KEY TRANSACTIONS

Originally drafted by Jacksonville in the second round (45th overall) in the 2021 draft

Jaguars (2021)

• 9/12 at HOU: Inactive

Started 13 games in 2018 and earned All-Pac 12 First Team honors as a sophomore in 2018 prior to missing the 2019 season (knee injury)
Opted out of the 2020 season due to COVID-19
Voted Pac-12 Freshman Co-Offensive Player of the year as well as All-Pac-12 honorable mention in 2017
Helped Bryce Love set single-game school record with 301 rushing yards (vs. Arizona State) in third career start
Stanford's first true freshman to start at left tackle since 2000 (Kirk Chambers)

- Is one-quarter Jamaican from his maternal grandmother and has visited Jamaica throughout his high school and college years Led his high school (Episcopal) to a state title in 2014
 Grandfather, Gene Little, played football at Rice and professionally for the New York Giants
 Uncle, Jack Little, played football at Texas A&M and professionally for the Baltimore Colts

	WALKER LITTLE'S NFL REGULAR SEASON STATISTICS										
DATE	TEAM	GP	GS								
2021	Jaguars	0	0								
NFL TO	TALS	0	0								

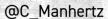
DATE	OPPONENT	P/S		W/L	SCORE
09/12	at Texans		ON INACTIVE LIST	L	21-37
2021 TO	TALS	0-0		0-1	





CHRIS MANHERTZ 84







@c manhertz

HT: 6-6 WT: 260 DOB: 4-10-1992 **COLLEGE: CANISIUS HOMETOWN: BRONX, N.Y.** ACQ: UFA (CAR)-'21

POSITION: TIGHT END

EXP: 6th YEAR

KEY TRANSACTIONS

- Signed as a free agent by Buffalo on 12/30/14
 Signed as a free agent by New Orleans on 8/24/15
 Signed to practice squad by New Orleans on 9/7/15
 Claimed off waivers by Carolina on 10/17/16

- Signed two-year contract with Carolina on 1/29/19 Signed as a free agent by Jacksonville on 3/17/21

PRO

2021 (Jaguars)

• 9/12 at HOU: Started at tight end and recorded one reception for 22 yards and a touchdown... Manhertz caught QB Trevor Lawrence's first career passing touchdown with 5:05 remaining in the second quarter

2020 (Panthers)

- Played in all 16 games making 12 starts
- Finished the season with six receptions for 52 yards

2019 (Panthers)

Played in 15 games with six starts in 2019, primarily as a blocking tight end... Made one catch for 11 yards... Helped running back Christian McCaffrey rush for 1,387 yards, ranking third in the NFL

2018 (Panthers)

• Recorded first NFL touchdown on a career-long 50-yard reception from RB Christian McCaffrey

2017 (Panthers)

Saw action in all 16 games in 2017 with four starts before landing on injured reserve prior to the playoffs... Made two receptions for 17

2016 (Saints & Panthers)

Played in four games for Carolina and an additional three games with two starts for New Orleans in 2016

COLLEGE

- Played basketball at Canisius
- Appeared in 116 games with 94 starts... Averaged 6.5 points and 6.8 rebounds per game... Finished career ranked fourth in school history with 789 rebounds
- Led the Golden Griffins in rebounding three consecutive seasons as sophomore (2011-12), junior (2012-13) and senior (2013-14)

- Attended Cardinal Spellman HS in the Bronx, N.Y.
- Majored in health and wellness at Canisius

			CHRIS	MANHERTZ	'S NFL REGUL	AR SEASON	RUSHING/F	RECEIVING	STATISTICS				
	RECEIVING RUSHING												
DATE	TEAM	GP	GS	NO.	YDS.	AVG.	LG	TD	NO.	YDS.	AVG.	LG	TD
2016	Saints	3	2	0	0	0.0	0	0	0	0	0.0	0	0
					Went from	New Orlean	s to Carolin	ıa.					
2016	Panthers	4	0	1	10	10.0	10	0	0	0	0.0	0	0
2016	TOTAL	7	2	1	10	10.0	10	0	0	0	0.0	0	0
2017	Panthers	16	4	2	17	8.5	11	0	0	0	0.0	0	0
2018	Panthers	16	4	2	52	26.0	50t	1	0	0	0.0	0	0
2019	Panthers	15	6	1	11	11.0	11	0	0	0	0.0	0	0
2020	Panthers	16	12	6	52	8.7	17	0	0	0	0.0	0	0
2021	Jaguars	1	1	1	22	22.0	22t	1	0	0	0.0	0	0
NFL TO	TALS	71	29	13	164	12.6	50T	2	0	0	0.0	0	0

	CHRIS MANHERTZ'S NFL POSTSEASON RUSHING/RECEIVING STATISTICS												
	RECEIVING RUSHING												
DATE	TEAM	GP	GS	NO.	YDS.	AVG.	LG	TD	NO.	YDS.	AVG.	LG	TD
2017	Panthers	0	0	0	0	0.0	0	0	0	0	0.0	0	0
NFL TO	TALS	0	0	0	0	0.0	0	0	0	0	0.0	0	0



			CHRIS M	IANHERTZ'S N	NFL REGULA	R SEASON	RETURN STA	ATISTICS				
			KICKOFF			PUNT RETU	RNS					
DATE	TEAM	RET.	YDS.	AVG.	LG	TD	NO.	FC	YDS.	AVG.	LG	TD
2016	Saints	0	0	0.0	0	0	0	0	0	0.0	0	0
				Went from	om New Or	leans to Ca	rolina.					
2016	Panthers	0	0	0.0	0	0	0	0	0	0.0	0	0
2016	TOTAL	0	0	0.0	0	0	0	0	0	0.0	0	0
2017	Panthers	0	0	0.0	0	0	0	0	0	0.0	0	0
2018	Panthers	0	0	0.0	0	0	0	0	0	0.0	0	0
2019	Panthers	0	0	0.0	0	0	0	0	0	0.0	0	0
2020	Panthers	0	0	0.0	0	0	0	0	0	0.0	0	0
2021	Jaguars	0	0	0.0	0	0	0	0	0	0.0	0	0
NFL TO	TALS	0	0	0.0	0	0	0	0	0	0.0	0	0

	CHRIS MANHERTZ'S NFL POSTSEASON RETURN STATISTICS											
			KICKOFF		PUNT RETURNS							
DATE	TEAM	RET.	YDS.	AVG.	LG	TD	NO.	FC	YDS.	AVG.	LG	TD
2017	Panthers	0	0	0.0	0	0	0	0	0	0.0	0	0
NFL TO	TALS	0	0	0.0	0	0	0	0	0	0.0	0	0

SINGLE-GAME HIGHS: RECEIVING

Receptions 1 at Houston Texans, Sep 12, 2021

1 at Minnesota Vikings, Nov 29, 2020

...11 more at 1.

Receiving Yards 50 vs. New Orleans Saints, Dec 17, 2018

22 at Houston Texans, Sep 12, 2021

Longest Receptions 50t vs. New Orleans Saints, Dec 17, 2018

22t at Houston Texans, Sep 12, 2021

Receiving TDs 1 at Houston Texans, Sep 12, 2021

1 vs. New Orleans Saints, Dec 17, 2018 **All-Purpose Yards**50 vs. New Orleans Saints, Dec 17, 2018

22 at Houston Texans, Sep 12, 2021

Most TDs 1 at Houston Texans, Sep 12, 2021

1 vs. New Orleans Saints, Dec 17, 2018

2021 GAME-BY-GAME REGULAR-SEASON STATISTICS (JAGUARS)

	RECEIVING								RUSHING					
DATE	OPPONENT	P/S	NO.	YDS.	AVG.	LG	TD	NO.	YDS.	AVG.	LG	TD W/L	SCORE	
09/12	at Texans	S	1	22	22.0	22t	1	0	0	0.0	0	0 L	21-37	
2021 TC	TALS	1-1	1	22	22.0	22T	1	0	0	0.0	0	0 0-1		

	RECEIVING RUSHING														
DATE	OPPONENT	P/S	NO.	YDS.	AVG.	LG	TD	NO.	YDS.	AVG.	LG	TD W	L SCORE		
09/13	Raiders	S	1	4	4.0	4	0	0	0	0.0	0	0 L	30-34		
09/20	at Buccaneers	S	1	8	8.0	8	0	0	0	0.0	0	0 L	17-31		
09/27	at Chargers	Р	0	0	0.0	0	0	0	0	0.0	0	0 W	21-16		
10/04	Cardinals	S	1	17	17.0	17	0	0	0	0.0	0	0 W	31-21		
10/11	at Falcons	Р	0	0	0.0	0	0	0	0	0.0	0	0 W	23-16		
10/18	Bears	S	1	6	6.0	6	0	0	0	0.0	0	0 L	16-23		
10/25	at Saints	S	0	0	0.0	0	0	0	0	0.0	0	0 L	24-27		
10/29	Falcons	Р	1	6	6.0	6	0	0	0	0.0	0	0 L	17-25		
11/08	at Chiefs	S	0	0	0.0	0	0	0	0	0.0	0	0 L	31-33		
11/15	Buccaneers	Р	0	0	0.0	0	0	0	0	0.0	0	0 L	23-46		
11/22	Lions	S	0	0	0.0	0	0	0	0	0.0	0	0 W	20-0		
11/29	at Vikings	S	1	11	11.0	11	0	0	0	0.0	0	0 L	27-28		
12/13	Broncos	S	0	0	0.0	0	0	0	0	0.0	0	0 L	27-32		
12/19	at Packers	S	0	0	0.0	0	0	0	0	0.0	0	0 L	16-24		
12/27	at Washington	S	0	0	0.0	0	0	0	0	0.0	0	0 W	20-13		
01/03	Saints	S	0	0	0.0	0	0	0	0	0.0	0	0 L	7-33		
2020 TC	020 TOTALS		6	52	8.7	17	0	0	0	0.0	0	0 5-1	1		



ROSS MATISCIK 46



@rossmatiscik





@ross matiscik

POSITION: LONG SNAPPER

HT: 6-0 WT: 240 DOB: 9-13-1996

COLLEGE: BAYLOR

HOMETOWN: MCKINNEY, TEXAS

ACQ: FA-'20 **EXP:** 2nd YEAR

KEY TRANSACTIONS

Originally signed by Jacksonville as a rookie free agent on 4/28/20

2021 (Jaguars)

• 9/12 at HOU: Served as team's long snapper in Week 1

2020 (Jaguars)

- Handled the team's long snapping duties in all 16 games on the season
 9/13 vs. IND: Served as the team's long snapper in NFL debut

- Appeared in 52 games throughout his college career, seeing time as a longsnapper for punts and place kicks, while also appearing at linebacker

- Played in 14 games in 2019, snapping on all punts and kicks and made 13 tackles, including 1.0 sack Served as the team's longsnapper for all 13 games and made 11 tackles on defense in 2018 Played in 12 games as a sophomore in 2017 and totaled four tackles, one fumble recovery and one forced fumble Played in 12 games as a freshman and served as the primary long snapper

PERSONAL

DATE OPPONENT

- Attended McKinney Boyd (McKinney, Texas) High School and was a 2014 all-state selection at linebacker
 Father, Marty, played football at Bowling Green
 Brother, Paine, played football at Rice

			ROSS MATISCIK'S NFL REGULAR SEASON STATISTICS
DATE	TEAM	GP	
2020	Jaguars	16	
2021	Jaguars	1	
NFL TO	TALS	17	

2021 GAME-BY-GAME REGULAR-SEASON STATISTICS (JAGUARS)

09/12	at Texans	Р		L	21-37
2021 TO	TALS	1		0-1	
			2020 GAME-BY-GAME REGULAR-SEASON STATISTICS (JAGUARS)		
DATE	OPPONENT			W/L	SCORE
09/13	Colts	Р		W	27-20
09/20	at Titans	Р		L	30-33
09/24	Dolphins	Р		L	13-31
10/04	at Bengals	Р		L	25-33
10/11	at Texans	Р		L	14-30
10/18	Lions	Р		L	16-34
10/25	at Chargers	Р		L	29-39
11/08	Texans	Р		L	25-27
11/15	at Packers	Р		L	20-24
11/22	Steelers	Р		L	3-27
11/29	Browns	Р		L	25-27
12/06	at Vikings	Р		L	24-27+
12/13	Titans	Р		L	10-31
12/20	at Ravens	Р		L	14-40
12/27	Bears	Р		L	17-41
01/03	at Colts	Р		L	14-28
2020 TO	TALS	16		1-15	

+ - Overtime



W/L SCORE



LERENTEE MCCRAY 55



POSITION: DEFENSIVE END/OUTSIDE LINEBACKER

HT: 6-3 WT: 250 DOB: 8-26-1990

COLLEGE: FLORIDA

HOMETOWN: OCALA, FLA.

ACQ: UFA (BUF)-'17

EXP: 7th YEAR



@Liiive 55



@liiive 55

KEY TRANSACTIONS

- Originally signed with Denver as an undrafted rookie on 4/27/13
- Signed with Green Bay as an unrestricted free agent on 4/18/16
 Traded by Green Bay to Buffalo for a 2018 draft pick on 8/30/16
 Signed by Jacksonville as an unrestricted free agent on 3/10/17

PRO

2021 (Jaguars)

• 9/12 at HOU: Saw action on defense and special teams... Assisted on one tackle on defense

2020 (Jaguars)

· Opted out of the 2020 season

2019 (Jaguars)

- Saw action in nine games and compiled four tackles (three solo) prior to being being placed on injured reserve on Oct. 29 with a hamstring
- 10/13 vs. N.O.: Saw action on defense and special teams, notching one defensive tackle and one tackle on special teams
- 11/3 vs. HOU: Saw action on defense and made one solo tackle

2018 (Jaguars)

- Selected as a special teams captain by his teammates for the 2018 season... Recorded seven special teams tackles, which was second most on the team 9/9 at NYG: Recorded two tackles (one solo), including 1.0 sack
- 12/16 vs. WAS: Saw action on special teams and partially blocked a punt
 12/23 at MIA: Recorded two special teams tackles

2017 (Jaguars)

- Second on the team with nine special teams tackles... Added three tackles on defense, including 1.5 sacks 9/10 at HOU: Saw action at linebacker and recorded three tackles (one solo), 1.5 sacks and one tackle for a loss 11/5 vs. CIN: Recorded a solo special teams tackle and one pass defensed
- 11/19 at CLE: Recorded two special teams tackles (one solo) and saw action at linebacker

2016 (Bills)

Totaled 10 tackles (four solo), one forced fumble and five special teams tackles

2015 (Broncos)

Tallied 13 tackles (seven solo) and saw action in all three postseason games, including Super Bowl 50

2014 (Broncos)

Posted six tackles (four solo), one forced fumble and one pass defensed during his rookie season

2013 (Broncos)

Spent the season on injured reserve with an ankle injury

- Appeared in 40 games with 25 starts and totaled 65 tackles (40 solo), including 12.5 tackles for loss and 4.5 sacks
 Helped the Gators win the 2008 BCS National Championship

PERSONAL

- Attended Dunnellon (Fla.) High School, where he played wide receiver and linebacker and totaled 118 tackles and 9.0 sacks during his
- Took students back-to-school shopping in July 2019 in Jacksonville



				1 F D	3)116	F MC	CDVA	'Q NEI	DEC	II AD S	EASO	I NEC	ENGIV	E QT	ATIC	TIPQ										
				1111	7/11/7	- MU				JLAN S	JLANU															
							TA	CKLES					NTERC	EPT	ONS			. FUN	1B			ST			MIS	SC
DATE	TEAM	GP	GS	TK	S	Α	TFL	YDS	SK	YDS	QBH	NO	YDS	LG	TD	PD	FF	FR	YDS	TK	S	Α	FF	FR	S	Α
2014	Broncos	13	0	6	4	2	0	0	1.0	11.0	2	0	0	0	0	1	1	0	0	0	0	0	0	0	0	0
2015	Broncos	11	0	13	7	6	1	2	0.5	2.5	1	0	0	0	0	0	0	0	0	2	2	0	0	0	0	0
2016	Bills	13	0	10	4	6	0	0	0.0	0.0	0	0	0	0	0	0	1	0	0	7	5	2	0	0	0	0
2017	Jaguars	13	0	3	1	2	1	6	1.5	7.0	3	0	0	0	0	1	0	0	0	9	6	3	0	0	0	0
2018	Jaguars	13	0	2	1	1	1	7	1.0	7.0	2	0	0	0	0	0	0	0	0	7	5	2	0	0	0	0
2019	Jaguars	9	0	4	3	1	0	0	0.0	0.0	0	0	0	0	0	0	0	0	0	1	0	1	0	0	0	0
2021	Jaguars	1	0	1	0	1	0	0	0.0	0.0	0	0	0	0	0	0	0	0	0	0	0	0	0	0	0	0
NFL TO	TALS	73	0	39	20	19	3	15	4.0	27.5	8	0	0	0	0	2	2	0	0	26	18	8	0	0	0	0

				LE	REN	TEE	MCC	RAY'S	NFL I	POSTSI	EASON	DEFE	NSIVE	STA	TISTI	CS										
							T/	ACKLE	S			II	NTERC	EPT	IONS		0	. FUN	1B			ST			MIS	SC
DATE	TEAM	GP	GS	TK	S	Α	TFL	YDS	SK	YDS	QBH	ИО	YDS	LG	TD	PD	FF	FR	YDS	TK	S	Α	FF	FR	S	Α
2014	Broncos	1	0	2	1	1	0	0	0.0	0.0	0	0	0	0	0	0	0	0	0	0	0	0	0	0	0	0
2015	Broncos	3	0	0	0	0	0	0	0.0	0.0	0	0	0	0	0	0	0	0	0	0	0	0	0	0	0	0
2017	Jaguars	3	0	0	0	0	0	0	0.0	0.0	0	0	0	0	0	0	0	0	0	3	0	3	0	0	0	0
NFL TO	TALS	7	0	2	1	1	0	0	0.0	0.0	0	0	0	0	0	0	0	0	0	3	0	3	0	0	0	0

SINGLE-GAME HIGHS: DEFENSIVE

Total Tackles 4 vs. New England Patriots, Oct 30, 2016 Forced Fumbles 1 at Los Angeles Rams, Oct 09, 2016 4 at Indianapolis Colts, Nov 08, 2015 1 vs. Oakland Raiders, Dec 28, 2014

Sacks 1.5 at Houston Texans, Sep 10, 2017 Tackles For Loss 1 at New York Giants, Sep 09, 2018 1 at Houston Texans, Sep 10, 2017

...1 more at 1.0.

Passes Defensed1 vs. Cincinnati Bengals, Nov 05, 2017Special Teams Tackles2 at Houston Texans, Dec 30, 20181 vs. Buffalo Bills, Dec 07, 20142 at Miami Dolphins, Dec 23, 2018

...1 more at 2.

SINGLE-GAME HIGHS - POSTSEASON: DEFENSIVE

Total Tackles 2 vs. Indianapolis Colts, Jan 11, 2015 **Special Teams Tackles** 2 vs. Buffalo Bills, Jan 07, 2018

1 at New England Patriots, Jan 21, 2018


2021 GAME-BY-GAME REGULAR-SEASON STATISTICS (JAGUARS)

						T	ACKLI	S			11	NTERC	EPT	IONS	;	0	. FUN	1B			ĬΤ			MIS	С		
DATE	OPPONENT	P/S	TK	S	Α	SK	YDS	TFL	YDS	QBH	NO	YDS	LG	TD	PD	FF	FR	YDS	TK	S	Α	FF	FR	S	Α	W/L	SCORE
09/12	at Texans	Р	1	0	1	0.0	0.0	0	0	0	0	0	0	0	0	0	0	0	0	0	0	0	0	0	0	L	21-37
2021 TO	OTALS	1-0	1	0	1	0.0	0.0	0	0	0	0	0	0	0	0	0	0	0	0	0	0	0	0	0	0	0-1	

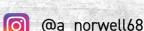
						TACK	LES			INT	ERCEP	TIONS	0.	. FUM	В		S	Γ		MIS	С		
DATE	OPPONENT	P/S	TK	S	Α	SK YDS	TFL	YDS	QBH	NO Y	DS LO	TD PI) FF	FR	YDS	TK	S A	\ FF	FR	S	Α	W/L	SCORE
09/13	Colts									N	OT ON I	ROSTER										W	27-20
09/20	at Titans									N	OT ON I	ROSTER										L	30-33
09/24	Dolphins									N	OT ON I	ROSTER										L	13-31
10/04	at Bengals									N	OT ON I	ROSTER										L	25-33
10/11	at Texans									N	OT ON I	ROSTER										L	14-30
10/18	Lions									N	OT ON I	ROSTER										L	16-34
10/25	at Chargers									N	OT ON I	ROSTER										L	29-39
11/08	Texans									N	OT ON I	ROSTER										L	25-27
11/15	at Packers									N	OT ON I	ROSTER										L	20-24
11/22	Steelers									N	OT ON I	ROSTER										L	3-27
11/29	Browns									N	OT ON I	ROSTER										L	25-27
12/06	at Vikings									N	OT ON I	ROSTER										L	24-27+
12/13	Titans									N	OT ON I	ROSTER										L	10-31
12/20	at Ravens									N	OT ON I	ROSTER										L	14-40
12/27	Bears									N	OT ON I	ROSTER										L	17-41
01/03	at Colts									N	OT ON I	ROSTER										L	14-28
2020 TO	OTALS		0	0	0	0.0 0.0	0	0	0	0	0 (0 0	0 0	0	0	0	0 (0	0	0	0	1-15	

^{+ -} Overtime





ANDREW NORWELL



POSITION: OFFENSIVE LINEMAN HT: 6-6 WT: 340 DOB: 10-25-1991

COLLEGE: OHIO STATE

HOMETOWN: CINCINNATI, OHIO

ACQ: UFA (CAR)-'18 **EXP:** 8th YEAR



@a norwell68

KEY TRANSACTIONS

Originally signed by Carolina as an undrafted rookie on 5/16/14 Signed as an unrestricted free agent by Jacksonville on 3/15/17

PRO

2021 (Jaguars)

• 9/12 at HOU: Started at left guard and appeared in all 74 offensive snaps

2020 (Jaguars)

• Started all 13 games in which he appeared at left guard... Part of an offensive line that helped rookie RB James Robinson tally the most scrimmage yards (1,414), and the second-most rushing yards (1,070), by an undrafted rookie in NFL history... Placed on injured reserve on Nov. 28... Activated from injured reserve on Dec. 19

2019 (Jaguars)

Started all 16 games at left guard... Part of an offensive line that helped RB Leonard Fournette gain 1,674 yards from scrimmage... Fournette became the only Jaguars player since 2011 to post at least 1,500 scrimmage yards in a single season

2018 (Jaguars)

Appeared in 11 contests, starting each contest at left guard **9/9 at NYG:** Started at left guard and helped the team rush for 137 yards in his Jaguars debut

2017 (Panthers)

 Led an offensive line that paved the way for the NFL's fourth-ranked ground attack to rush for 2,102 yards (131.3 rushing yards per game)... Part of a unit that allowed 35 sacks on the season

2016 (Panthers)

• Started at left guard for the first time in his career and was the team's only offensive lineman to start all 16 games at the position in which he opened the season... Carolina boasted the 10th-ranked rushing attack and averaged 113.4 yards per game... Contributed to a Panthers offense that averaged a 31:44 time of possession, the third-highest mark in team history

2015 (Panthers)

Started 13 regular season games and all three postseason contests, including Super Bowl 50 vs. Denver... Helped the team set a franchise-record and NFL-leading 500 points scored

2014 (Panthers)

Opened holes for the Panthers to rank seventh in the NFL in rushing, including a league-leading 975 yards over the last five games

- Played in 50 games with 39 starts at Ohio State
 Three-time All-Big Ten Conference selection

Attended Anderson (Cincinnati, Ohio) High School
Started the Andrew Norwell Foundation which focuses on feeding children in Ohio, North Carolina and Florida

Hosted 250 children from the Boys and Girls Club of Northeast Florida to a Thanksgiving feast during the 'Turkey Time With the O-Line' event in 2019

Recently adopted a sheepadoodle puppy named Yogi the Bear with his wife, Brooke... The couple married during the 2021 offseason


				ANDREW NORWELL'S NFL REGULAR SEASON STATISTICS
DATE	TEAM	GP	GS	
2014	Panthers	10	9	
2015	Panthers	13	13	
2016	Panthers	16	16	
2017	Panthers	16	16	
2018	Jaguars	11	11	
2019	Jaguars	16	16	
2020	Jaguars	12	12	
2021	Jaguars	1	1	
NFL TO	TALS	95	94	



				ANDREW NORWELL'S NFL POSTSEASON STATISTICS
DATE	TEAM	GP	GS	
2014	Panthers	2	2	
2015	Panthers	3	3	
2017	Panthers	1	1	
NFL TO	TALS	6	6	

DATE	OPPONENT	P/S		W/L	SCORE
09/12	at Texans	S		L	21-37
2021 T	OTALS	1-1		0-1	
			2020 GAME-BY-GAME REGULAR-SEASON STATISTICS (JAGUARS)		
DATE	OPPONENT	P/S		W/L	SCORE
09/13	Colts	S		W	27-20
09/20	at Titans	S		L	30-33
09/24	Dolphins	S		L	13-31
10/04	at Bengals	S		L	25-33
10/11	at Texans	S		L	14-30
10/18	Lions	S		L	16-34
10/25	at Chargers	S		L	29-39
11/08	Texans	S		L	25-27
11/15	at Packers	S		L	20-24
11/22	Steelers	S		L	3-27
11/29	Browns		INJURED RESERVE	L	25-27
12/06	at Vikings		INJURED RESERVE	L	24-27+
12/13	Titans		INJURED RESERVE	L	10-31
12/20	at Ravens	S		L	14-40
12/27	Bears	S		L	17-41
01/03	at Colts		DID NOT PLAY	L	14-28
2020 T	OTALS	12-12		1-15	

^{+ -} Overtime



JAMES O'SHAUGHNESSY



POSITION: TIGHT END

HT: 6-4 WT: 245 DOB: 1-14-1992

COLLEGE: ILLINOIS STATE HOMETOWN: NAPERVILLE, ILL.

ACQ: W (N.E.)-'17 EXP: 6th YEAR



@JOShaughnessy80



@joshaughnessy88

KEY TRANSACTIONS

Originally drafted by Kansas City in the fifth round (173rd overall) of the 2015 NFL Draft
Traded to New England with a 2017 sixth-round draft selection (216th overall) in exchange for a 2017 fifth-round draft selection (183rd overall) on 4/29/17

Claimed off waivers by Jacksonville on 9/3/17

Re-signed by Jacksonville on 3/21/19

PRO

2021 (Jaguars)

9/12 at HOU: Started at tight end and tallied a single-game career high six receptions, topping his previous career-high of five posted against Indianapolis in 2018

2020 (Jaguars)

- Saw action in 15 games, making 13 starts, and recording a career-high 28 receptions for 262 yards (9.4 rec. avg.) **9/20 at TEN:** Started at tight end and recorded four receptions for 40 yards
- 12/6 at MIN: Started at tight end, hauling in four receptions for 41 yards (10.3 rec. avg.)

2019 (Jaguars)

- Started in the first five games of the season before suffering a season-ending knee injury in Week 5 at Carolina... Totaled 14 receptions for 153 yards (10.9 rec. avg.) and two TDs 9/19 vs. TEN: Started and caught two passes for 18 yards and one TD
- 9/29 at DEN: Started and hauled in his only reception for an 18-yard TD, his second consecutive game with a receiving TD

2018 (Jaguars)

- Recorded career-highs in receptions (24) and receiving yards (214)
- 11/11 at IND: Started and tied for the team-lead with five receptions for 46 yards, including a 4-yard reception from P Logan Cooke on a fake field goal, which set up RB Leonard Fournette's receiving TD

2017 (Jaguars)

- Appeared in all 16 games and recorded 14 receptions for 149 yards and one TD
- 12/3 vs. IND: Recorded one reception for 29 yards on a fake punt from P Brad Nortman 12/24 at S.F.: Recorded five receptions for 39 yards and his first career TD
- 1/14 at PIT: Recorded one reception for 19 yards in the AFC Divisional round

2016 (Chiefs)

Appeared in all 16 games, making three starts, and recorded two receptions

2015 (Chiefs)

Appeared in seven games, making three starts and recorded six receptions for 87 yards... Was placed on injured reserve on 11/17/15

COLLEGE

- Played in 49 games with 37 starts, totaling 67 receptions for 1,170 yards and 14 TDs
 Earned Second-Team All-Missouri Valley Football Conference honors as a senior after totaling 29 receptions for 544 yards and nine TDs

- Attended Naperville North (Ill.) High School
- Three-year letterman
- Engaged to Ava in the 2020 offseason

			JAMES O'S	SHAUGHNES	SY'S NFL RE	GULAR SEAS	ON RUSHII	NG/RECEIV	ING STATIS	TICS			
					REC	EIVING				RU:	SHING		
DATE	TEAM	GP	GS	NO.	YDS.	AVG.	LG	TD	NO.	YDS.	AVG.	LG	TD
2015	Chiefs	7	3	6	87	14.5	30	0	0	0	0.0	0	0
2016	Chiefs	16	3	2	-1	-0.5	-1	0	0	0	0.0	0	0
2017	Jaguars	16	1	14	149	10.6	29	1	0	0	0.0	0	0
2018	Jaguars	14	9	24	214	8.9	17	0	0	0	0.0	0	0
2019	Jaguars	5	5	14	153	10.9	35	2	0	0	0.0	0	0
2020	Jaguars	15	13	28	262	9.4	26	0	0	0	0.0	0	0
2021	Jaguars	1	1	6	48	8.0	22	0	0	0	0.0	0	0
NFL TO	TALS	74	35	94	912	9.7	35	3	0	0	0.0	0	0



			JAMES	D'SHAUGHN	ESSY'S NFL	POSTSEASOI	N RUSHING	/RECEIVI	IG STATISTI	CS			
					REC	EIVING				RUS	SHING		
DATE	TEAM	GP	GS	NO.	YDS.	AVG.	LG	TD	NO.	YDS.	AVG.	LG	TD
2015	Chiefs	0	0	0	0	0.0	0	0	0	0	0.0	0	0
2016	Chiefs	1	0	0	0	0.0	0	0	0	0	0.0	0	0
2017	Jaguars	3	2	2	23	11.5	19	0	0	0	0.0	0	0
NFL TO	TALS	4	2	2	23	11.5	19	0	0	0	0.0	0	0

			JAMES O'S	HAUGHNESSY	'S NFL REG	ULAR SEAS	ON RETURN	STATISTIC	S			
			KICKOFF	RETURNS					PUNT RETU	RNS		
DATE	TEAM	RET.	YDS.	AVG.	LG	TD	NO.	FC	YDS.	AVG.	LG	TD
2015	Chiefs	0	0	0.0	0	0	0	0	0	0.0	0	0
2016	Chiefs	0	0	0.0	0	0	0	0	0	0.0	0	0
2017	Jaguars	0	0	0.0	0	0	0	0	0	0.0	0	0
2018	Jaguars	0	0	0.0	0	0	0	0	0	0.0	0	0
2019	Jaguars	0	0	0.0	0	0	0	0	0	0.0	0	0
2020	Jaguars	0	0	0.0	0	0	0	0	0	0.0	0	0
2021	Jaguars	0	0	0.0	0	0	0	0	0	0.0	0	0
NFL TO	TALS	0	0	0.0	0	0	0	0	0	0.0	0	0

		JAMES U	'SHAUGHNES	SY'S NFL P	USISEASU	N KETUKN SI	AHSHUS				
		KICKOFF	RETURNS					PUNT RETU	RNS		
TEAM	RET.	YDS.	AVG.	LG	TD	NO.	FC	YDS.	AVG.	LG	TD
Chiefs	0	0	0.0	0	0	0	0	0	0.0	0	0
Chiefs	0	0	0.0	0	0	0	0	0	0.0	0	0
Jaguars	0	0	0.0	0	0	0	0	0	0.0	0	0
ALS	0	0	0.0	0	0	0	0	0	0.0	0	0
	Chiefs Chiefs Jaguars	Chiefs 0 Chiefs 0 Jaguars 0	KICKOFF TEAM RET. YDS. Chiefs 0 0 Chiefs 0 0 Jaguars 0 0	KICKOFF RETURNS TEAM RET. YDS. AVG. Chiefs 0 0 0.0 Chiefs 0 0 0.0 Jaguars 0 0 0.0	KICKOFF RETURNS TEAM RET. YDS. AVG. LG Chiefs 0 0 0.0 0 Chiefs 0 0 0.0 0 Jaguars 0 0 0.0 0	KICKOFF RETURNS TEAM RET. YDS. AVG. LG TD Chiefs 0 0 0.0 0 0 Chiefs 0 0 0.0 0 0 Jaguars 0 0 0.0 0 0	KICKOFF RETURNS TEAM RET. YDS. AVG. LG TD NO. Chiefs 0 0 0.0 0 0 0 Chiefs 0 0 0.0 0 0 0 Jaguars 0 0 0.0 0 0 0	KICKOFF RETURNS TEAM RET. YDS. AVG. LG TD NO. FC Chiefs 0 0 0.0 0 0 0 0 Chiefs 0 0 0.0 0 0 0 0 Jaguars 0 0 0.0 0 0 0 0	KICKOFF RETURNS PUNT RETURNS TEAM RET. YDS. AVG. LG TD NO. FC YDS. Chiefs 0 0 0.0 0	TEAM RET. YDS. AVG. LG TD NO. FC YDS. AVG. Chiefs 0 0 0.0 0 0 0 0 0 0.0 Chiefs 0 0 0.0 0	KICKOFF RETURNS PUNT RETURNS TEAM RET. YDS. AVG. LG TD NO. FC YDS. AVG. LG Chiefs 0 0 0.0 0 0 0 0 0.0 0 Chiefs 0 0 0.0 0 0 0 0 0 0 0 Jaguars 0 0 0.0 0 0 0 0 0 0 0

SINGLE-GAME HIGHS: RECEIVING

Receptions	6 at Houston Texans, Sep 12, 2021 5 at Indianapolis Colts, Nov 11, 2018	Special Teams Tackles	2 vs. Denver Broncos, Dec 25, 2016 1 at Dallas Cowboys, Oct 14, 2018
	1 more at 5.		11 more at 1.
Receiving Yards	57 at Carolina Panthers, Oct 06, 2019	Miscellaneous Tackles	1 vs. Tennessee Titans, Dec 13, 2020
	54 vs. Denver Broncos, Sep 17, 2015		1 at Minnesota Vikings, Dec 06, 2020
Longest Receptions	35 at Carolina Panthers, Oct 06, 2019		4 more at 1.
	30 vs. Denver Broncos, Sep 17, 2015	Most TDs	1 at Denver Broncos, Sep 29, 2019
Receiving TDs	1 at Denver Broncos, Sep 29, 2019		1 vs. Tennessee Titans, Sep 19, 2019
	1 vs. Tennessee Titans, Sep 19, 2019		1 more at 1.
	1 more at 1.	Receiving Average	19.0 at Carolina Panthers, Oct 06, 2019
All-Purpose Yards	57 at Carolina Panthers, Oct 06, 2019		10.7 at Los Angeles Chargers, Oct 25, 2020
	54 vs. Denver Broncos, Sep 17, 2015		
	SINGLE-GAME HIGHS - I	POSTSEASON: RECEIVING	
Receptions	1 at New England Patriots, Jan 21, 2018	All-Purpose Yards	19 at Pittsburgh Steelers, Jan 14, 2018
-	1 at Pittsburgh Steelers, Jan 14, 2018		4 at New England Patriots, Jan 21, 2018
Receiving Yards	19 at Pittsburgh Steelers, Jan 14, 2018	Special Teams Tackles	1 vs. Pittsburgh Steelers, Jan 15, 2017
•	4 at New England Patriots, Jan 21, 2018	•	<u>-</u>
Longest Receptions	19 at Pittsburgh Steelers, Jan 14, 2018		
	4 at New England Patriots, Jan 21, 2018		

				REC	EIVING				RU!	SHING			
DATE	OPPONENT	P/S	NO.	YDS.	AVG.	LG	TD	NO.	YDS.	AVG.	LG	TD W/	SCORE
09/12	at Texans	S	6	48	8.0	22	0	0	0	0.0	0	0 L	21-37
2021 TO	TALS	1-1	6	48	8.0	22	0	0	0	0.0	0	0 0-1	



				REC	EIVING				RUS	SHING				
DATE	OPPONENT	P/S	NO.	YDS.	AVG.	LG	TD	NO.	YDS.	AVG.	LG	TD	W/L	SCORE
09/13	Colts	S	1	0	0.0	0	0	0	0	0.0	0	0	W	27-20
09/20	at Titans	S	4	40	10.0	13	0	0	0	0.0	0	0	L	30-33
09/24	Dolphins	S	3	29	9.7	12	0	0	0	0.0	0	0	L	13-31
10/04	at Bengals	S	1	26	26.0	26	0	0	0	0.0	0	0	L	25-33
10/11	at Texans	S	3	20	6.7	8	0	0	0	0.0	0	0	L	14-30
10/18	Lions	S	0	0	0.0	0	0	0	0	0.0	0	0	L	16-34
10/25	at Chargers	S	3	32	10.7	22	0	0	0	0.0	0	0	L	29-39
11/08	Texans	S	1	9	9.0	9	0	0	0	0.0	0	0	L	25-27
11/15	at Packers	S	0	0	0.0	0	0	0	0	0.0	0	0	L	20-24
11/22	Steelers						INACTIV	Æ					L	3-27
11/29	Browns	Р	2	17	8.5	10	0	0	0	0.0	0	0	L	25-27
12/06	at Vikings	S	4	41	10.3	24	0	0	0	0.0	0	0	L	24-27+
12/13	Titans	S	2	14	7.0	10	0	0	0	0.0	0	0	L	10-31
12/20	at Ravens	S	1	6	6.0	6	0	0	0	0.0	0	0	L	14-40
12/27	Bears	Р	2	18	9.0	14	0	0	0	0.0	0	0	L	17-41
01/03	at Colts	S	1	10	10.0	10	0	0	0	0.0	0	0	L	14-28
2020 TO		15-13	28	262	9.4	26	0	0	0	0.0	0	0	1-15	

^{+ -} Overtime



DARE OGUNBOWALE 33



POSITION: RUNNING BACK

HT: 5-10 WT: 215 DOB: 5-4-1994

COLLEGE: WISCONSIN

HOMETOWN: MILWAUKEE, WISC.

ACQ: FA-'20 **EXP:** 4th YEAR



@dareogunbowale

KEY TRANSACTIONS

- Originally signed by Houston as an undrafted free agent on 4/30/17 Signed by Tampa Bay to the practice squad on 11/30/17 Signed by Washington to the practice squad on 12/13/17 Signed by Tampa Bay on 4/2/18 Signed by Tampa Bay to the practice squad on 10/29/18 Signed by Jacksonville on 9/9/20

PRO

2021 (Jaguars)

• 9/12 at HOU: Saw action on special teams and recorded two special teams tackles

2020 (Jaguars)

- Saw action in 14 games and started the last two of the season... Totaled 145 rushing yards on 32 carries (4.53 rush avg.) while adding 10 receptions for 54 yards (5.4 rec. avg.)... Also tied the team-lead with nine special teams tackles

 12/27 vs. CHI: Made his first career start at running back, rushing 14 times for 71 yards (5.1 rush avg.), including a career-long rush of 25
- yards... Also recorded three receptions for 7 yards

 1/3 at IND: Recorded his second-consecutive start at running back, rushing 14 times for 50 yards (3.6 rush avg.) while hauling in four receptions for 22 yards (5.5 rec. avg.)

2019 (Buccaneers)

 Played in all 16 games for the first time in his career and posted his first career rushing attempts and receptions... Also served as the team's special teams captain

2018 (Buccaneers)

Spent time on the practice squad in Tampa Bay before making his season debut on Nov. 18 at New York Giants

2017 (Washington Football Team)

Played in two games in Washington and spent time in training camp with Houston and on the practice squads in Tampa Bay and Washington

COLLEGE

- Played four seasons in Madison, Wisc. after redshirting in 2012
 Rushed for 1,518 yards and 13 TDs in 49 career games... Also caught 60 passes for 507 yards and two TDs
- Began career as a walk-on defensive back before transitioning to running back in 2014

- Attended Marquette High School (Milwaukee, Wisc.)
- Son of Yolanda and Gregory
- Sister, Arike, played college basketball at Notre Dame, where she was named the Most Oustanding Player of the Irish's 2018 national title run after hitting game-winning baskets in both the Final Four semifinal and national championship games

			DARE O	GUNBOWAL	E'S NFL REGU	ILAR SEASON	RUSHING	/RECEIVIN	G STATISTI	CS			
					RU!	SHING				REC	EIVING		
DATE	TEAM	GP	GS	NO.	YDS.	AVG.	LG	TD	NO.	YDS.	AVG.	LG	TD
2017	Texans	0	0	0	0	0.0	0	0	0	0	0.0	0	0
					Went from	Houston to	Washingto	on.					
2017	Washington	2	0	0	0	0.0	0	0	0	0	0.0	0	0
2017	TOTAL	2	0	0	0	0.0	0	0	0	0	0.0	0	0
2018	Buccaneers	2	0	0	0	0.0	0	0	0	0	0.0	0	0
2019	Buccaneers	16	0	11	17	1.5	12	2	35	286	8.2	21	0
2020	Jaguars	14	2	32	145	4.5	25	0	10	54	5.4	12	0
2021	Jaguars	1	0	0	0	0.0	0	0	0	0	0.0	0	0
NFL TO	TALS	35	2	43	162	3.8	25	2	45	340	7.6	21	0



			DARE OG	UNBOWALE'S	NFL REGUL	AR SEASON	N RETURN ST	ATISTICS				
			KICKOFF	RETURNS					PUNT RETU	RNS		
DATE	TEAM	RET.	YDS.	AVG.	LG	TD	NO.	FC	YDS.	AVG.	LG	TD
2017	Texans	0	0	0.0	0	0	0	0	0	0.0	0	0
				Went fr	om Housto	n to Washi	ngton.					
2017	Washington	0	0	0.0	0	0	0	0	0	0.0	0	0
2017	TOTAL	0	0	0.0	0	0	0	0	0	0.0	0	0
2018	Buccaneers	7	137	19.6	25	0	0	0	0	0.0	0	0
2019	Buccaneers	12	223	18.6	26	0	0	0	0	0.0	0	0
2020	Jaguars	0	6	0.0	6	0	0	0	0	0.0	0	0
2021	Jaguars	0	0	0.0	0	0	0	0	0	0.0	0	0
NFL TO	TALS	19	366	19.3	26	0	0	0	0	0.0	0	0

SINGLE-GAME HIGHS: RUSHING/RECEIVING

Rush Attempts	14 at Indianapolis Colts, Jan 03, 2021	Kickoff Return Yards	137 at New York Giants, Nov 18, 2018
Rushing Yards	14 vs. Chicago Bears, Dec 27, 2020 71 vs. Chicago Bears, Dec 27, 2020 50 at Indianapolis Colts, Jan 03, 2021	Longest Kickoff Return	74 vs. Houston Texans, Dec 21, 2019 26 vs. Indianapolis Colts, Dec 08, 2019 25 at New York Giants, Nov 18, 2018
Longest Runs	25 vs. Chicago Bears, Dec 27, 2020		1 more at 25.
	17 at Baltimore Ravens, Dec 20, 2020	Special Teams Tackles	2 at Houston Texans, Sep 12, 2021
Rushing TDs	1 at Seattle Seahawks, Nov 03, 2019		2 at Green Bay Packers, Nov 15, 2020
	1 vs. Carolina Panthers, Oct 13, 2019		2 more at 2.
Receptions	5 vs. Indianapolis Colts, Dec 08, 2019	Miscellaneous Tackles	1 vs. Pittsburgh Steelers, Nov 22, 2020
	4 at Indianapolis Colts, Jan 03, 2021		1 at Atlanta Falcons, Nov 24, 2019
	1 more at 4.	Most TDs	1 at Seattle Seahawks, Nov 03, 2019
Receiving Yards	48 vs. Indianapolis Colts, Dec 08, 2019		1 vs. Carolina Panthers, Oct 13, 2019
	34 vs. Houston Texans, Dec 21, 2019	Rushing Average	5.1 vs. Chicago Bears, Dec 27, 2020
Longest Receptions	21 vs. Carolina Panthers, Oct 13, 2019		3.6 at Indianapolis Colts, Jan 03, 2021
	19 vs. Houston Texans, Dec 21, 2019	Receiving Average	11.3 vs. Houston Texans, Dec 21, 2019
All-Purpose Yards	137 at New York Giants, Nov 18, 2018		9.6 vs. Indianapolis Colts, Dec 08, 2019
	108 vs. Houston Texans, Dec 21, 2019	Kickoff Return Average	20.3 vs. Atlanta Falcons, Dec 29, 2019
Kickoff Returns	7 at New York Giants, Nov 18, 2018	_	19.6 at New York Giants, Nov 18, 2018
	5 vs. Houston Texans, Dec 21, 2019		

2021 GAME-BY-GAME REGULAR-SEASON STATISTICS (JAGUARS)

				RU:	SHING				REC	EIVING			
DATE	OPPONENT	P/S	NO.	YDS.	AVG.	LG	TD	NO.	YDS.	AVG.	LG	TD W/L	SCORE
09/12	at Texans	Р	0	0	0.0	0	0	0	0	0.0	0	0 L	21-37
2021 TO	OTALS	1-0	0	0	0.0	0	0	0	0	0.0	0	0 0-1	

				RU:	SHING				REC	EIVING				
DATE	OPPONENT	P/S	NO.	YDS.	AVG.	LG	TD	NO.	YDS.	AVG.	LG	TD	W/L	SCORE
09/13	Colts						INACTIV	/E					W	27-20
09/20	at Titans	Р	0	0	0.0	0	0	0	0	0.0	0	0	L	30-33
09/24	Dolphins	Р	0	0	0.0	0	0	0	0	0.0	0	0	L	13-31
10/04	at Bengals	Р	0	0	0.0	0	0	0	0	0.0	0	0	L	25-33
10/11	at Texans	Р	0	0	0.0	0	0	0	0	0.0	0	0	L	14-30
10/18	Lions	Р	0	0	0.0	0	0	0	0	0.0	0	0	L	16-34
10/25	at Chargers	Р	0	0	0.0	0	0	0	0	0.0	0	0	L	29-39
11/08	Texans	Р	0	0	0.0	0	0	0	0	0.0	0	0	L	25-27
11/15	at Packers	Р	0	0	0.0	0	0	1	5	5.0	5	0	L	20-24
11/22	Steelers	Р	0	0	0.0	0	0	0	0	0.0	0	0	L	3-27
11/29	Browns						INACTIV	/E					L	25-27
12/06	at Vikings	Р	2	7	3.5	4	0	0	0	0.0	0	0	L	24-27+
12/13	Titans	Р	0	0	0.0	0	0	1	12	12.0	12	0	L	10-31
12/20	at Ravens	Р	2	17	8.5	17	0	1	8	8.0	8	0	L	14-40
12/27	Bears	S	14	71	5.1	25	0	3	7	2.3	6	0	L	17-41
01/03	at Colts	S	14	50	3.6	11	0	4	22	5.5	11	0	L	14-28
2020 TO	OTALS	14-2	32	145	4.5	25	0	10	54	5.4	12	0	1-15	

^{+ -} Overtime





SHAQUILLE QUARTERMAN



POSITION: LINEBACKER

HT: 6-0 WT: 240 DOB: 10-28-1997

COLLEGE: MIAMI (FLA.)

HOMETOWN: ORANGE PARK, FLA.

ACQ: D4B-'20 **EXP:** 2nd YEAR



@OgBoobie Shag

KEY TRANSACTIONS

Originally drafted by Jacksonville in the fourth round (140th overall) of the 2020 draft

2021 (Jaguars)

• 9/12 at HOU: Saw action on defense and special teams in... Recorded two assisted tackles and one assisted special teams tackle

2020 (Jaguars)

- Saw action in 12 games during his rookie campaign, playing primarily on special teams and posting five special teams tackles... Placed on injured reserve on Nov. 7 with a knee injury... Activated from injured reserve on Dec. 5 9/13 vs. IND: Saw 13 snaps on special teams in NFL debut
- 10/4 at CIN: Saw action on special teams and tallied one special teams tackle

COLLEGE

- Only player in Miami (Fla.) history to start 52 games without missing a single start
 Finished his career with 356 tackles, which ranks ninth place in Miami (Fla.) history... Totaled 46.5 tackles for loss, 13.0 sacks, 13 passes defensed, five fumble recoveries, five fumble recoveries and one INT
- Named to the All-ACC team all four seasons, including earning First-Team honors as a junior and a senior

- Attended Oakleaf (Orange Park, Fla.) High School, which is fewer than 25 miles from TIAA Bank Field Considers former Miami Hurricanes (and Panthers/Giants) LB Jon Beason his mentor Played Pop Warner football for the Orange Park Pee Wee Cyclones

- Was gathered with family in Jacksonville when he was drafted by the Jaguars
- Big fan of battle rap

			SH	AQUI	LLE	QU/	ARTER	MAN'S	NFL	REGUL	AR SE	ASON	DEFE	VSIV	STA	TIST	CS									
							T/	ACKLE	S				NTERO	EPT	ONS		0	. FUN	1B			ST			MIS	SC
DATE	TEAM	GP	GS	TK	S	Α	TFL	YDS	SK	YDS	QBH	NO	YDS	LG	TD	PD	FF	FR	YDS	TK	S	Α	FF	FR	S	Α
2020	Jaguars	12	0	0	0	0	0	0	0.0	0.0	0	0	0	0	0	0	0	0	0	6	4	2	0	0	0	0
2021	Jaguars	1	0	2	0	2	0	0	0.0	0.0	0	0	0	0	0	0	0	0	0	1	0	1	0	0	0	0
NFL TO	TALS	13	0	2	0	2	0	0	0.0	0.0	0	0	0	0	0	0	0	0	0	7	4	3	0	0	0	0

SINGLE-GAME HIGHS: DEFENSIVE


Total Tackles 2 at Houston Texans, Sep 12, 2021 Special Teams Tackles 2 at Minnesota Vikings, Dec 06, 2020 2 at Tennessee Titans, Sep 20, 2020

						T	ACKL	S			11	ITERC	EPT	IONS	;	0	. FUN	1B			ST			MIS	C		
DATE	OPPONENT	P/S	TK	S	Α	SK	YDS	TFL	YDS	QBH	NO	YDS	LG	TD	PD	FF	FR	YDS	TK	S	Α	FF	FR	S	A	W/L	SCORE
09/12	at Texans	Р	2	0	2	0.0	0.0	0	0	0	0	0	0	0	0	0	0	0	1	0	1	0	0	0	0	L	21-37
2021 TO	OTALS	1-0	2	0	2	0.0	0.0	0	0	0	0	0	0	0	0	0	0	0	1	0	1	0	0	0	0	0-1	



						T	ACKLI	ES			١١	ITERCI	PTI	ONS		0.	FUN	1B			ST			MIS	С		
DATE	OPPONENT	P/S	TK	S	Α	SK	YDS	TFL	YDS	QBH	NO	YDS	LG	TD	PD	FF	FR	YDS	TK	S	Α	FF	FR	S	Α	W/L	SCORE
09/13	Colts	Р	0	0	0	0.0	0.0	0	0	0	0	0	0	0	0	0	0	0	0	0	0	0	0	0	0	W	27-20
09/20	at Titans	Р	0	0	0	0.0	0.0	0	0	0	0	0	0	0	0	0	0	0	2	2	0	0	0	0	0	L	30-33
09/24	Dolphins	Р	0	0	0	0.0	0.0	0	0	0	0	0	0	0	0	0	0	0	0	0	0	0	0	0	0	L	13-31
10/04	at Bengals	Р	0	0	0	0.0	0.0	0	0	0	0	0	0	0	0	0	0	0	1	1	0	0	0	0	0	L	25-33
10/11	at Texans	Р	0	0	0	0.0	0.0	0	0	0	0	0	0	0	0	0	0	0	0	0	0	0	0	0	0	L	14-30
10/18	Lions	Р	0	0	0	0.0	0.0	0	0	0	0	0	0	0	0	0	0	0	0	0	0	0	0	0	0	L	16-34
10/25	at Chargers	Р	0	0	0	0.0	0.0	0	0	0	0	0	0	0	0	0	0	0	0	0	0	0	0	0	0	L	29-39
11/08	Texans										11	JURE	D RE	SER	VE											L	25-27
11/15	at Packers										11	JURE	D RE	SER	VE											L	20-24
11/22	Steelers										11	JURE	D RE	SER	VE											L	3-27
11/29	Browns										11	JURE	D RE	SER	VE											L	25-27
12/06	at Vikings	Р	0	0	0	0.0	0.0	0	0	0	0	0	0	0	0	0	0	0	2	1	1	0	0	0	0	L	24-27+
12/13	Titans	Р	0	0	0	0.0	0.0	0	0	0	0	0	0	0	0	0	0	0	0	0	0	0	0	0	0	L	10-31
12/20	at Ravens	Р	0	0	0	0.0	0.0	0	0	0	0	0	0	0	0	0	0	0	0	0	0	0	0	0	0	L	14-40
12/27	Bears	Р	0	0	0	0.0	0.0	0	0	0	0	0	0	0	0	0	0	0	0	0	0	0	0	0	0	L	17-41
01/03	at Colts	Р	0	0	0	0.0	0.0	0	0	0	0	0	0	0	0	0	0	0	1	0	1	0	0	0	0	L	14-28
2020 TO	TALS	12-0	0	0	0	0.0	0.0	0	0	0	0	0	0	0	0	0	0	0	6	4	2	0	0	0	0	1-15	

^{+ -} Overtime



WILL RICHARDSON JR. 76





POSITION: OFFENSIVE LINEMAN HT: 6-6 WT: 320 DOB: 1-4-1996 **COLLEGE: NORTH CAROLINA STATE HOMETOWN: BURLINGTON, N.C.**

ACQ: D4-'18 **EXP:** 4th YEAR

@Will MadlyLoved



@Will MadlyLoved

KEY TRANSACTIONS

Originally drafted by Jacksonville in the fourth round (129th overall) of the 2018 draft

2021 (Jaguars)

• 9/12 at HOU: Saw action on special teams

2020 (Jaguars)

Saw action in all 16 games, appearing on offense and special teams... Part of an offensive line that helped rookie RB James Robinson tally the most scrimmage yards (1,414) and the second-most rushing yards (1,070) by an undrafted rookie in NFL history

2019 (Jaguars)

- Saw action in 15 games, starting two at left tackle for injured OL Cam Robinson during Weeks 1-2 9/8 vs. K.C.: Made his NFL debut with a start at left tackle
- 10/6 at CAR: Saw 45 snaps at right guard helping RB Leonard Fournette eclipse the 100-yard mark in back-to-back games for the first time since Fournette's rookie season in 2017

2018 (Jaguars)

Inactive for the first five games of the season, before being active in Week 6 but not playing... Placed on injured reserve on Oct. 20

- Appeared in 34 games with 32 starts at offensive tackle for the Wolfpack
 Started all 11 games and was named Second-Team All-ACC by the league and the Atlantic Coast Sports Media Association in 2017 and was part of an offensive line that ranked second in the Power 5 in sacks allowed
- Did not allow a sack during his senior season in 2017

- Attended Cummings (Burlington, N.C.) High School, where he was a two-time Burlington Times-News All-Region Selection
 Special talents includes beat boxing
 Started a podcast in the Summer of 2020 called "The Sideline Story" and has interviewed several teammates

				WILL RICHARDSON JR.'S NFL REGULAR SEASON STATISTICS
DATE	TEAM	GP	GS	
2018	Jaguars	0	0	
2019	Jaguars	15	2	
2020	Jaguars	16	1	
2021	Jaguars	1	0	
NFL TO	TALS	32	3	

DATE OPPONENT	P/S	W/L	SC
09/12 at Texans	Р	L	21
2021 TOTALS	1-0	0-1	



DATE	OPPONENT	P/S	W/L	SC
09/13	Colts	Р	W	27
09/20	at Titans	Р	L	30
09/24	Dolphins	Р	L	13
10/04	at Bengals	Р	L	25
10/11	at Texans	Р	L	14
10/18	Lions	Р	L	16
10/25	at Chargers	Р	L	29
11/08	Texans	Р	L	25
11/15	at Packers	Р	L	20
11/22	Steelers	Р	L	3-
11/29	Browns	Р	L	25
12/06	at Vikings	Р	L	24-
12/13	Titans	Р	L	10
12/20	at Ravens	Р	L	14
12/27	Bears	S	L	17
01/03	at Colts	Р	L	14
2020 TO	TALS	16-1	1-15	

^{+ -} Overtime



ROY ROBERTSON-HARRIS



POSITION: DEFENSIVE LINEMAN HT: 6-5 WT: 290 DOB: 7-23-1993

COLLEGE: TEXAS-EL PASO HOMETOWN: OAKLAND, CALIF.

ACQ: UFA (CHI)-'21 EXP: 6th YEAR



@BigXander95



@bigxander95

KEY TRANSACTIONS

- Originally signed by Chicago as an undrafted free agent on 5/9/16
- Signed by Jacksonville as an unrestricted free agent on 3/17/21

PRO

2021 (Jaguars)

• 9/12 at HOU: Started at defensive end and recorded five total tackles (two solo) and one QB hit in Jaguars debut

2020 (Bears)

- Started the first four games along the defensive front **9/13 vs. DET:** Recorded two QBHs in the win over the Lions
- Was placed on Injured Reserve prior to Week 10

2019 (Bears)

- Appeared in 15 games with seven starts, recording 30 tackles, 2.5 sacks, three pass defenses and three tackles for loss **9/5 vs. GB:** Posted three tackles, 1.0 sack, two tackles for loss and three quarterback hits
- 9/29 vs. MIN: Had three tackles, 1.5 sacks for minus-13 yards and two quarterback hits

2018 (Bears)

- Appeared in 16 games, recording 20 tackles, 3.0 sacks, two passes defensed **9/9 at GB**: Had 1.0 sack in the opener
- 1/6/19 vs. PHI: Appeared as a reserve in Wild Card playoff game

2017 (Bears)

• Appeared in 13 games as a reserve, recording 12 tackles, 2.0 sacks, two tackles for loss, one pass defensed, one fumble recovery and one special teams tackle

• Tallied 138 career tackles, 25 tackles for loss, 10.5 sacks and nine pass breakups in four seasons at UTEP (2012-15)

- Attended South Grand Prairie High School
- Cousin, Carl Nicks, played for the New Orleans Saints and Tampa Bay Buccaneers and was a two-time Pro Bowler
- Multidisciplinary studies major at UTEP

			RO	Y RO)BER	TSON	I-HAR	RIS' N	FL RE	GULAR	SEAS	ON D	EFENS	VE S	TAT	STIC	S									
							TA	CKLES	3			I	NTERC	EPT	ONS		0	. FUN	ИΒ			ST			MIS	SC
DATE	TEAM	GP	GS	TK	S	Α	TFL	YDS	SK	YDS	QBH	NO	YDS	LG	TD	PD	FF	FR	YDS	TK	S	Α	FF	FR	S	Α
2017	Bears	13	0	12	7	5	2	7	2.0	7.0	4	0	0	0	0	1	0	0	0	1	1	0	0	1	0	0
2018	Bears	16	0	22	10	12	3	22	3.0	25.0	11	0	0	0	0	2	0	0	0	0	0	0	0	0	0	0
2019	Bears	15	7	30	22	8	3	21	2.5	23.5	10	0	0	0	0	3	0	0	0	0	0	0	0	0	0	0
2020	Bears	8	6	10	7	3	1	5	0.0	0.0	5	0	0	0	0	0	0	0	0	0	0	0	0	0	0	0
2021	Jaguars	1	1	5	2	3	0	0	0.0	0.0	1	0	0	0	0	0	0	0	0	0	0	0	0	0	0	0
NFL TO	TALS	53	14	79	48	31	9	55	7.5	55.5	31	0	0	0	0	6	0	0	0	1	1	0	0	1	0	0

				ROY	RO	BER	TSON-	HARRI	S' NF	L POS	TSEASO)N DE	FENSI	VE S	TATIS	STICS										
							T/	ACKLE	S			I	NTERO	EPT	IONS		0	. FUN	4B			ST			MIS	C
DATE	TEAM	GP	GS	TK	S	A	TFL	YDS	SK	YDS	QBH	NO	YDS	LG	TD	PD	FF	FR	YDS	TK	S	Α	FF	FR	S	Α
2018	Bears	1	0	0	0	0	0	0	0.0	0.0	0	0	0	0	0	0	0	0	0	0	0	0	0	0	0	0
2020	Bears	0	0	0	0	0	0	0	0.0	0.0	0	0	0	0	0	0	0	0	0	0	0	0	0	0	0	0
NFL TO	TALS	1	0	0	0	0	0	0	0.0	0.0	0	0	0	0	0	0	0	0	0	0	0	0	0	0	0	0



SINGLE-GAME HIGHS: DEFENSIVE

Total Tackles 5 at Houston Texans, Sep 12, 2021

5 at Los Angeles Rams, Nov 17, 2019

Sacks 1.5 vs. Minnesota Vikings, Sep 29, 2019

1.0 vs. Green Bay Packers, Sep 05, 2019

...4 more at 1.0. 1 at Detroit Lions, Nov 28, 2019 **Passes Defensed**

1 at Philadelphia Eagles, Nov 03, 2019

...4 more at 1.

Tackles For Loss

2 vs. Green Bay Packers, Sep 05, 2019

1 at Los Angeles Rams, Oct 26, 2020

...6 more at 1.

1 at Baltimore Ravens, Oct 15, 2017 Special Teams Tackles Special Teams Fumble Recoveries 1 vs. Atlanta Falcons, Sep 10, 2017

2021 GAME-BY-GAME REGULAR-SEASON STATISTICS (JAGUARS)

						T	ACKL	ES			II.	ITERC	EPT	ONS		0.	FUN	1B			ST			MI:	SC		
DATE	OPPONENT	P/S	TK	S	Α	SK	YDS	TFL	YDS	QBH	NO	YDS	LG	TD	PD	FF	FR	YDS	TK	S	Α	FF	FR	S	Α	W/L	SCORE
09/12	at Texans	S	5	2	3	0.0	0.0	0	0	1	0	0	0	0	0	0	0	0	0	0	0	0	0	0	0	L	21-37
2021 TO	OTALS	1-1	5	2	3	0.0	0.0	0	0	1	0	0	0	0	0	0	0	0	0	0	0	0	0	0	0	0-1	

2020 GAME-BY-GAME REGULAR-SEASON STATISTICS (BEARS)

						T	ACKL	ES			II.	NTERC	EPTI	ONS		0.	FUN	ИΒ			ìΤ			MIS	С		
DATE	OPPONENT	P/S	TK	S	Α	SK	YDS	TFL	YDS	QBH	NO	YDS	LG	TD	PD	FF	FR	YDS	TK	S	Α	FF	FR	S	Α	W/L	SCORE
09/13	at Lions	S	1	1	0	0.0	0.0	0	0	2	0	0	0	0	0	0	0	0	0	0	0	0	0	0	0	W	27-23
09/20	Giants	S	1	1	0	0.0	0.0	0	0	0	0	0	0	0	0	0	0	0	0	0	0	0	0	0	0	W	17-13
09/27	at Falcons	S	2	1	1	0.0	0.0	0	0	1	0	0	0	0	0	0	0	0	0	0	0	0	0	0	0	W	30-26
10/04	Colts	S	1	1	0	0.0	0.0	0	0	0	0	0	0	0	0	0	0	0	0	0	0	0	0	0	0	L	11-19
10/08	Buccaneers	Р	2	1	1	0.0	0.0	0	0	1	0	0	0	0	0	0	0	0	0	0	0	0	0	0	0	W	20-19
10/18	at Panthers	Р	1	1	0	0.0	0.0	0	0	0	0	0	0	0	0	0	0	0	0	0	0	0	0	0	0	W	23-16
10/26	at Rams	S	1	1	0	0.0	0.0	1	5	1	0	0	0	0	0	0	0	0	0	0	0	0	0	0	0	L	10-24
11/01	Saints	S	1	0	1	0.0	0.0	0	0	0	0	0	0	0	0	0	0	0	0	0	0	0	0	0	0	L	23-26+
11/08	at Titans										(ANI NC	CTIV	E LIS	ST											L	17-24
11/16	Vikings										Ш	NJURE	D RE	SER	VE											L	13-19
11/29	at Packers										ll.	NJURE	D RE	SER	VE											L	25-41
12/06	Lions										- II	NJURE	D RE	SER	VE											L	30-34
12/13	Texans										Ш	NJURE	D RE	SER	VE											W	36-7
12/20	at Vikings										- II	NJURE	D RE	SER	VE											W	33-27
12/27	at Jaguars										Ш	NJURE	D RE	SER	VE											W	41-17
01/03	Packers										П	NJURE	D RE	SER	VE											L	16-35
2020 TO	TALS	8-6	10	7	3	0.0	0.0	1	5	5	0	0	0	0	0	0	0	0	0	0	0	0	0	0	0	8-8	

^{+ -} Overtime

2020 GAME-BY-GAME POSTSEASON STATISTICS (BEARS)

					T	ACKLI	ES			II.	ITERC	EPT	ONS		0.	FUN	4B		5	šΤ			MIS	С		
DATE	OPPONENT	P/S	TK	S A	SK	YDS	TFL	YDS	QBH	NO	YDS	LG	TD	PD	FF	FR	YDS	TK	S	A	FF I	FR	S	Α	W/L	SCORE
01/10	at Saints									11	NJURE	D RI	ESEF	RVE											L	9-21
2020 TO	TALS		0	0 0	0.0	0.0	0	0	0	0	0	0	0	0	0	0	0	0	0	0	0	0	0	0	0-1	



CAM ROBINSON

@crobinson 68

COLLEGE: ALABAMA

HOMETOWN: WEST MONROE. LA.

POSITION: OFFENSIVE LINEMAN

HT: 6-6 WT: 335 DOB: 10-9-1995

ACQ: D2-'17 **EXP:** 5th YEAR



@ crob68

KEY TRANSACTIONS

- Originally drafted by Jacksonville in the second round (34th overall) of the 2017 draft on choice obtained from Seattle for Jaguars' second-round (35th) and sixth-round (187th overall) picks
- Jacksonville placed the franchise tag on Robinson on 3/9/21

PRO

2021 (Jaguars)

• 9/12 at HOU: Started at left tackle and appeared in all 74 offensive snaps

2020 (Jaguars)

- Started all 16 games in which he appeared at left tackle... Part of an offensive line that helped rookie RB James Robinson tally the most scrimmage yards (1,414) and the second-most rushing yards (1,070) by an undrafted rookie in NFL history

 • 9/20 at TEN: Started at left tackle and helped the team rush for 165 yards

2019 (Jaguars)

- Saw action and started in 14 games at left tackle after missing the first two weeks of the season with a knee injury... Part of an offensive line that helped RB Leonard Fournette gain 1,674 yards from scrimmage... Fournette became the only Jaguars player since 2011 to post at least 1,500 scrimmage yards in a single season... Winner of the 2019 Ed Block Courage Award 9/29 at DEN: Started and aided in RB Leonard Fournette's career-high 225 yards rushing and an average of 7.1 yards per carry... The
- team finished with 269 total net rushing yards, the second-most in franchise history
- 10/6 at CAR: Started at left tackle, helping RB Leonard Fournette eclipse the 100-yard mark in back-to-back games for the first time since Fournette's rookie season in 2017

2018 (Jaguars)

Started in the first two games of the season before having his 2018 campaign end early due to a knee injury

2017 (Jaguars)

- Part of an offensive line that helped the team lead the league in rushing for the first time in franchise history and allowed a franchise-low
- 9/10 at HOU: Made his NFL debut and started at left tackle and helped pave the way for the team to rush for 155 yards... Did not allow a
- 1/14 at PIT: Started and helped the team rush for 164 yards and did not allow a sack

COLLEGE

- Started all 43 games at left tackle during his three seasons in Tuscaloosa
- Paved the way for 28 100-yard rushing performances
 Unanimous All-American and Outland Trophy winner, given annually to the nation's top interior lineman on offense or defense, in 2015
 Named First-Team All-SEC by both the conference coaches and the Associated Press

 All Associates because by Sporting News and the Football Writers Association of America
- Earned Freshman All-American honors by Sporting News and the Football Writers Association of America

- Played at West Monroe (Louisiana) High School for Head Coach Jerry Arledge First-Team All-USA selection by the USA Today Rated as the No. 2 player in the nation by Scout.com ESPN rated him the No. 1 offensive tackle, No. 2 player in the state and No. 2 prospect in the ESPN 300

				CAM ROBINSON'S NFL REGULAR SEASON STATISTICS
DATE	TEAM	GP	GS	
2017	Jaguars	15	15	
2018	Jaguars	2	2	
2019	Jaguars	14	14	
2020	Jaguars	16	16	
2021	Jaguars	1	1	
NFL TO	TALS	48	48	

				CAM ROBINSON'S NFL POSTSEASON STATISTICS
DATE	TEAM	GP	GS	
2017	Jaguars	3	3	
NFL TO	TALS	3	3	

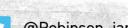


DATE	OPPONENT	P/S		W/L	SCORE
09/12	at Texans	S		L	21-37
2021 T	OTALS	1-1		0-1	
			2020 GAME-BY-GAME REGULAR-SEASON STATISTICS (JAGUARS)		
DATE	OPPONENT	P/S		W/L	SCORE
09/13	Colts	S		W	27-20
09/20	at Titans	S		L	30-33
09/24	Dolphins	S		L	13-31
10/04	at Bengals	S		L	25-33
10/11	at Texans	S		L	14-30
10/18	Lions	S		L	16-34
10/25	at Chargers	S		L	29-39
11/08	Texans	S		L	25-27
11/15	at Packers	S		L	20-24
11/22	Steelers	S		L	3-27
11/29	Browns	S		L	25-27
12/06	at Vikings	S		L	24-27+
12/13	Titans	S		L	10-31
12/20	at Ravens	S		L	14-40
12/27	Bears	S		L	17-41
01/03	at Colts	S		L	14-28
2020 T	OTALS	16-16		1-15	

^{+ -} Overtime



JAMES ROBINSON | 25





POSITION: RUNNING BACK

HT: 5-9 WT: 220 DOB: 8-9-1998

COLLEGE: ILLINOIS STATE HOMETOWN: ROCKFORD, ILL.

ACQ: FA-'20 **EXP:** 2nd YEAR @Robinson jamess

@iames robinson25

KEY TRANSACTIONS

Originally signed by Jacksonville as a rookie free agent on 4/28/20

2021 (Jaguars)

- 9/12 at HOU: Started at running back and finished the game with 25 rushing yards on five attempts... Also collected three receptions for 29 yards... Recorded 54 scrimmage yards, marking his 15th consecutive game with at least 50 scrimmage yards... Robinson has 1,468 career scrimmage yards and joined RB Fred Taylor as the only players in franchise history with at least 1,450 scrimmage yards through
- He is one of 10 running backs in NFL to record at least 50 scrimmage every game in their first 15 games

2020 (Jaguars)

- His 1,414 scrimmage yards are the most scrimmage yards by an undrafted rookie in NFL history while his 1,070 rushing yards rank
- Became the fourth undrafted rookie, and the fastest to do so, to total 1,000 rushing yards in NFL history

 9/13 ys. IND: Became the first undrafted rookie running back to start on Kickoff Weekend since 1990... Rushed 16 times for 62 yards and
- added one reception for 28 yards... His 90 scimmage yards were the sixth-most ever by an undrafted rookie on Kickoff Weekend 9/20 at TEN: Rushed 16 times for 102 yards (6.4 avg.) and his first NFL TD... Added three receptions for 18 yards... Became the second undrafted rookie since 1988 to post at least 100 scrimmage yards and a rushing TD in his first or second career game (Colts RB James Mungro, 11/10/02)
- 10/25 at LAC: Posted 137 scrimmage yards (119 rushing, 18 receiving), one rushing TD and one receiving TD, including a 4-yard TD run
- and a 9-yard TD catch 11/29 vs. CLE: Started at running back and produced his fourth 100-yard rushing game of the season, amassing 128 yards on 22 attempts (5.82 rush avg.) and one TD... Added five receptions for 31 yards

COLLEGE

- Played in 46 games and finished career ranked No. 2 in the ISU record books in rushing yards (4,444), rushing TDs (44), all-purpose yards (5,218) and total TDs scored (46)
- Accumulated 136 total yards (80 rushing, 56 receiving) at the East-West Shrine Bowl, including a 63-yard rushing TD Named a consensus First-Team FCS All-American after leading the MVFC in rushing yards (1,899), yards per game (126.6) and TDs (16) in
- Named Phil Steele First-Team All-American selection in 2018 after leading the MVC with 1,290 rushing yards and scoring 13 TDs Played in 11 games with the Redbirds in 2017 and ranked second in the MVFC and No. 11 in the FCS in rushing TDs (12) and third in the
- Appeared in nine games as a freshman, making two starts and rushed for 322 yards

Four-year starter at Lutheran (Rockford, Ill.) High School, where he was also a standout in basketball

			JAMES	ROBINSON'	'S NFL REGUL	AR SEASON	RUSHING/	RECEIVING	STATISTIC	S			
					RUS	HING				REC	EIVING		
DATE	TEAM	GP	GS	NO.	YDS.	AVG.	LG	TD	NO.	YDS.	AVG.	LG	TD
2020	Jaguars	14	14	240	1,070	4.5	47	7	49	344	7.0	28	3
2021	Jaguars	1	1	5	25	5.0	7	0	3	29	9.7	15	0
NFL TO	TALS	15	15	245	1,095	4.5	47	7	52	373	7.2	28	3

			JAMES I	ROBINSON'S I	NFL REGUL <i>i</i>	AR SEASON	RETURN STA	ATISTICS				
			KICKOFF	RETURNS					PUNT RETU	RNS		
DATE	TEAM	RET.	YDS.	AVG.	LG	TD	NO.	FC	YDS.	AVG.	LG	TD
2020	Jaguars	0	0	0.0	0	0	0	0	0	0.0	0	0
2021	Jaguars	0	0	0.0	0	0	0	0	0	0.0	0	0
NFL TO	TALS	0	0	0.0	0	0	0	0	0	0.0	0	0



SINGLE-GAME HIGHS: RUSHING/RECEIVING

25 vs. Houston Texans, Nov 08, 2020 Receiving TDs Rush Attempts 1 at Baltimore Ravens, Dec 20, 2020 23 at Green Bay Packers, Nov 15, 2020 1 at Los Angeles Chargers, Oct 25, 2020 ...1 more at 1. 128 vs. Cleveland Browns, Nov 29, 2020 **Rushing Yards** 119 at Los Angeles Chargers, Oct 25, 2020 All-Purpose Yards 159 vs. Cleveland Browns, Nov 29, 2020 47 vs. Tennessee Titans, Dec 13, 2020 137 at Los Angeles Chargers, Oct 25, 2020 Longest Runs 39 at Tennessee Titans, Sep 20, 2020 Miscellaneous Tackles 2 at Houston Texans, Sep 12, 2021 **Rushing TDs** 2 vs. Miami Dolphins, Sep 24, 2020 1 vs. Pittsburgh Steelers, Nov 22, 2020 1 at Minnesota Vikings, Dec 06, 2020 **Most TDs** 2 at Los Angeles Chargers, Oct 25, 2020 ...4 more at 1. 2 vs. Miami Dolphins, Sep 24, 2020 Receptions 6 at Minnesota Vikings, Dec 06, 2020 Rushing Average 6.4 at Tennessee Titans, Sep 20, 2020 6 vs. Miami Dolphins, Sep 24, 2020 5.8 vs. Cleveland Browns, Nov 29, 2020 83 vs. Miami Dolphins, Sep 24, 2020 13.8 vs. Miami Dolphins, Sep 24, 2020 **Receiving Yards** Receiving Average 32 at Cincinnati Bengals, Oct 04, 2020 9.7 at Houston Texans, Sep 12, 2021 28 vs. Indianapolis Colts, Sep 13, 2020

100-YARD RUSHING GAMES (4): REGULAR SEASON

DATE	TEAM	ATT.	YDS.	AVG.	LG	TD
09/20/20	at Titans	16	102	6.4	39	1
10/25/20	at Chargers	22	119	5.4	22	1
11/15/20	at Packers	23	109	4.7	20	0
11/29/20	BROWNS	22	128	5.8	27	1

2021 GAME-BY-GAME REGULAR-SEASON STATISTICS (JAGUARS)

			RUS	SHING				REC	EIVING				
DATE OPPONENT	P/S	NO.	YDS.	AVG.	LG	TD	NO.	YDS.	AVG.	LG	TD	W/L	SCORE
09/12 at Texans	S	5	25	5.0	7	0	3	29	9.7	15	0	L	21-37
2021 TOTALS	1-1	5	25	5.0	7	0	3	29	9.7	15	0	0-1	

2020 GAME-BY-GAME REGULAR-SEASON STATISTICS (JAGUARS)

				RUS	SHING				REC	EIVING				
DATE	OPPONENT	P/S	NO.	YDS.	AVG.	LG	TD	NO.	YDS.	AVG.	LG	TD	W/L	SCORE
09/13	Colts	S	16	62	3.9	12	0	1	28	28.0	28	0	W	27-20
09/20	at Titans	S	16	102	6.4	39	1	3	18	6.0	6	0	L	30-33
09/24	Dolphins	S	11	46	4.2	11t	2	6	83	13.8	24	0	L	13-31
10/04	at Bengals	S	17	75	4.4	14	0	4	32	8.0	14	0	L	25-33
10/11	at Texans	S	13	48	3.7	14	0	5	22	4.4	7	0	L	14-30
10/18	Lions	S	12	29	2.4	8	0	4	24	6.0	14t	1	L	16-34
10/25	at Chargers	S	22	119	5.4	22	1	4	18	4.5	9t	1	L	29-39
11/08	Texans	S	25	99	4.0	12	1	0	0	0.0	0	0	L	25-27
11/15	at Packers	S	23	109	4.7	20	0	2	3	1.5	2	0	L	20-24
11/22	Steelers	S	17	73	4.3	18	0	2	21	10.5	15	0	L	3-27
11/29	Browns	S	22	128	5.8	27	1	5	31	6.2	14	0	L	25-27
12/06	at Vikings	S	18	78	4.3	15	1	6	30	5.0	8	0	L	24-27+
12/13	Titans	S	12	67	5.6	47	0	4	16	4.0	9	0	L	10-31
12/20	at Ravens	S	16	35	2.2	11	0	3	18	6.0	17t	1	L	14-40
12/27	Bears					ON	INACTIVI	E LIST					L	17-41
01/03	at Colts					ON	INACTIVI	E LIST					L	14-28
2020 TO	OTALS	14-14	240	1,070	4.5	47	7	49	344	7.0	28	3	1-15	

^{+ -} Overtime

Longest Receptions

24 vs. Miami Dolphins, Sep 24, 2020



CHAPELLE RUSSELL 49



POSITION: LINEBACKER

HT: 6-2 WT: 236 DOB: 1-20-1997

COLLEGE: TEMPLE

HOMETOWN: LAKEWOOD TOWNSHIP, N.J.

ACQ: W (T.B.)-'20 **EXP:** 2nd YEAR

KEY TRANSACTIONS

Originally selected by Tampa Bay in the seventh round (241st overall) of the 2020 Draft
Claimed off waivers by Jacksonville on 1/11/21

PRO

2021 (Jaguars)

• 9/12 at HOU: Appeared on special teams and assisted on one tackle

2020 (Buccaneers)

• Spent majority of the season as a member of the practice squad

- Played in 45 games, recording 238 total tackles, 19.5 tackles for loss, 10 passes defensed, six fumble recoveries, three forced fumbles and 3.0 sacks
- Started all 13 games as a senior and finished with 73 total tackles, nine tackles for loss and three passes defensed
 As a junior in 2018 he led the NCAA in fumble recoveries with five, also had 70 total tackles and 1.5 sacks

- Attended Lakewood High School
 Named to All-Class B South Team as a senior
- Has one brother named Anthony
- Born Chapelle Cook... Took his father's last name after high school

				CHAI	PEL	LE R	USSE	LL'S N	L RE	GULAR	SEASI	IN DE	FENSI	VE S	TATIS	STICS										
							T/	ACKLE:	s				NTERC	EPT	ONS		0	. FUN	1B			ST			MIS	SC
DATE	TEAM	GP	GS	TK	S	Α	TFL	YDS	SK	YDS	QBH	NO	YDS	LG	TD	PD	FF	FR	YDS	TK	S	Α	FF	FR	S	Α
2020	Buccaneers	11	0	0	0	0	0	0	0.0	0.0	0	0	0	0	0	0	0	0	0	0	0	0	0	0	0	0
2021	Jaguars	1	0	0	0	0	0	0	0.0	0.0	0	0	0	0	0	0	0	0	0	1	0	1	0	0	0	0
NFL TO	TALS	12	0	0	0	0	0	0	0.0	0.0	0	0	0	0	0	0	0	0	0	1	0	1	0	0	0	0

				CH	AΡ	(() :	RUS	SELL'S	NFL	POSTS	EASON	01	NSIVE	STA	TIST	CS										
							T/	ACKLE	S				NTERO	EPT	ONS		0	. FUI	ΜВ			ST			MIS	C
DATE	TEAM	GP	GS	TK	S	Α	TFL	YDS	SK	YDS	QBH	NO	YDS	LG	TD	PD	FF	FR	YDS	TK	S	Α	FF	FR	S	Α
2020	Buccaneers	0	0	0	0	0	0	0	0.0	0.0	0	0	0	0	0	0	0	0	0	0	0	0	0	0	0	0
NFL TO	TALS	0	0	0	0	0	0	0	0.0	0.0	0	0	0	0	0	0	0	0	0	0	0	0	0	0	0	0

SINGLE-GAME HIGHS: DEFENSIVE

Special Teams Tackles

1 at Houston Texans, Sep 12, 2021

						T	ACKLE	S			١N	ITERC	EPT	IONS		0.	.FUN	4B			ST			MIS	C		
DATE	OPPONENT	P/S	TK	S	Α	SK	YDS	TFL	YDS	QBH	NO	YDS	LG	TD	PD	FF	FR	YDS	TK	S	Α	FF	FR	S	Α	W/L	SCORE
09/12	at Texans	Р	0	0	0	0.0	0.0	0	0	0	0	0	0	0	0	0	0	0	1	0	1	0	0	0	0	L	21-37
2021 TO	TALS	1-0	0	0	0	0.0	0.0	0	0	0	0	0	0	0	0	0	0	0	1	0	1	0	0	0	0	0-1	



						T	ACKL	S			11	NTERC	EPTI	ONS		0.	FUME	3			ST			MIS	С		
DATE	OPPONENT	P/S	TK	S	Α	SK	YDS	TFL	YDS	QBH	NO	YDS	LG	TD	PD	FF	FR Y	'DS	ΤK	S	Α	FF	FR	S	Α	W/L	SCORE
09/13	at Saints											DID N	IOT F	PLAY												L	23-34
09/20	Panthers										I	PRACT	ICE S	SQUA	D											W	31-17
09/27	at Broncos										I	PRACT	ICE S	SQUA	D											W	28-10
10/04	Chargers										-	PRACT	ICE S	SQUA	D											W	38-31
10/08	at Bears										I	PRACT	ICE S	SQUA	D											L	19-20
10/18	Packers										-	PRACT	ICE S	SQUA	D											W	38-10
10/25	at Raiders										I	PRACT	ICE S	SQUA	D											W	45-20
11/02	at Giants										I	PRACT	ICE S	SQUA	D											W	25-23
11/08	Saints										-	PRACT	ICE S	SQUA	D											L	3-38
11/15	at Panthers										I	PRACT	ICE S	SQUA	D											W	46-23
11/23	Rams										-	PRACT	ICE S	SQUA	D											L	24-27
11/29	Chiefs	Р	0	0	0	0.0	0.0	0	0	0	0	0	0	0	0	0	0	0	0	0	0	0	0	0	0	L	24-27
12/13	Vikings										-	PRACT	ICE S	SQUA	D											W	26-14
12/20	at Falcons	Р	0	0	0	0.0	0.0	0	0	0	0	0	0	0	0	0	0	0	0	0	0	0	0	0	0	W	31-27
12/26	at Lions	Р	0	0	0	0.0	0.0	0	0	0	0	0	0	0	0	0	0	0	0	0	0	0	0	0	0	W	47-7
01/03	Falcons	Р	0	0	0	0.0	0.0	0	0	0	0	0	0	0	0	0	0	0	0	0	0	0	0	0	0	W	44-27
2020 TO	OTALS	4-0	0	0	0	0.0	0.0	0	0	0	0	0	0	0	0	0	0	0	0	0	0	0	0	0	0	11-5	

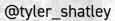
2020 GAME-BY-GAME POSTSEASON STATISTICS (BUCCANEERS)

					T	ACKL	ES				NTERC	EPTI	ONS		0.	FUME	3		9	Τ		M	ISC		
DATE	OPPONENT	P/S	TK	S A	SK	YDS	TFL	YDS	QBH	NO	YDS	LG	TD I	PD	FF	FR ۱	/DS	TK	S	A F	F FI		S A	W/L	SCORE
01/09	at Washington										DID N	NOT F	PLAY											W	31-23
01/17	at Saints										DID N	NOT F	PLAY											W	30-20
01/24	at Packers										DID N	NOT F	PLAY											W	31-26
02/07	Chiefs										DID N	NOT F	PLAY											W	31-9
2020 TC	TALS		0	0 0	0.0	0.0	0	0	0	0	0	0	0	0	0	0	0	0	0	0	0 (ו כ	0 0	4-0	



TYLER SHATLEY







@tyler.shatley

POSITION: OFFENSIVE LINEMAN HT: 6-3 WT: 305 DOB: 5-5-1991 **COLLEGE: CLEMSON HOMETOWN: ICARD, N.C.**

ACQ: FA-'14 **EXP: 8th YEAR**

KEY TRANSACTIONS

- Originally signed by Jacksonville as an undrafted rookie on 5/12/14
 Re-signed with Jacksonville on 3/29/19

PRO

2021 (Jaguars)

• 9/12 at HOU: Appeared on special teams

2020 (Jaguars)

- Appeared in all 16 games, making 10 starts along the offensive line... Part of an offensive line that helped rookie RB James Robinson tally the most scrimmage yards (1,414) and the second-most rushing yards (1,070), by an undrafted rookie in NFL history
 9/20 at TEN: Saw action at center, replacing OL Brandon Linder after he left the game with a knee injury in the third quarter, and on special teams... Helped the team rush for 165 yards

2019 (Jaguars)

Appeared in all 16 games, primarily assisting on special teams

2018 (Jaguars)

• Stepped in as the starting center after OL Brandon Linder was placed on injured reserve prior to Week 11

2017 (Jaguars)

- Part of an offensive line that helped the team lead the league in rushing for the first time in franchise history and allowed a franchise-low
- 11/5 vs. CIN: Started at center and helped the team rush for 149 yards... Part of a unit that did not allow a sack for the third time this season

2016 (Jaguars)

Made two starts at center and two at left guard while seeing action in all 16 games

2015 (Jaguars)

• Saw action in 13 games, primarily on special teams

2014 (Jaguars)

Earned spot on opening day roster after joining club as a rookie free agent... Was inactive for 15 games

- Began his career as a fullback for the Tigers, before moving to the defensive line in 2010 and the offensive line in the spring of 2012
- Played in 51 games with 27 starts
- Started 25 games on offense over his final two seasons and registered 60 knockdowns on 1,776 snaps As a senior in 2013, was a team captain and earned Third-Team All-ACC honors As a junior in 2013, named a Strength & Conditioning All-American by the NSCA

- Graduated with a degree in civil engineering

PERSONAL

- Attended East Burke (Icard, N.C.) High School where he was the No. 3 rated fullback in the nation by Tom Lemming
- Did not play on the offensive line in high school As a fullback, had 2,000 rushing yards and 31 TDs in his junior and senior seasons
- Also served as the team's punter and averaged 40.7 yards per punt Full name is Christian Tyler Shatley
- He and his wife, Natalie, have a son, Boone, and a daughter, Sutton
- Is an avid fisherman



				TYLER SHATLEY'S NFL REGULAR SEASON STATISTICS
DATE	TEAM	GP	GS	
2014	Jaguars	1	0	
2015	Jaguars	13	0	
2016	Jaguars	16	4	
2017	Jaguars	16	4	
2018	Jaguars	16	7	
2019	Jaguars	16	0	
2020	Jaguars	16	10	
2021	Jaguars	1	0	
NFL TO		95	25	

				TYLER SHATLEY'S NFL POSTSEASON STATISTICS
DATE	TEAM	GP	GS	
2017	Jaguars	3	0	
NFL TO	TALS	3	0	

DATE	OPPONENT	P/S		W/L	SCORE
09/12	at Texans	Р		L	21-37
2021 T	OTALS	1-0		0-1	
			2020 GAME-BY-GAME REGULAR-SEASON STATISTICS (JAGUARS)		
DATE	OPPONENT	P/S		W/L	SCORE
09/13	Colts	Р		W	27-20
09/20	at Titans	Р		L	30-33
09/24	Dolphins	S		L	13-31
10/04	at Bengals	S		L	25-33
10/11	at Texans	Р		L	14-30
10/18	Lions	Р		L	16-34
10/25	at Chargers	S		L	29-39
11/08	Texans	Р		L	25-27
11/15	at Packers	S		L	20-24
11/22	Steelers	Р		L	3-27
11/29	Browns	S		L	25-27
12/06	at Vikings	S		L	24-27+
12/13	Titans	S		L	10-31
12/20	at Ravens	S		L	14-40
12/27	Bears	S		L	17-41
01/03	at Colts	S		L	14-28
2020 T	OTALS	16-10		1-15	

^{+ -} Overtime



LAVISKA SHENAULT JR. 10







@Viska2live



@hunchoviska

POSITION: WIDE RECEIVER

HT: 6-1 WT: 220 DOB: 10-5-1998

COLLEGE: COLORADO

HOMETOWN: DESOTO, TEXAS

ACQ: D2-'20 **EXP:** 2nd YEAR

KEY TRANSACTIONS

Originally drafted by Jacksonville in the second round (42nd overall) of the 2020 draft

2021 (Jaguars)

• 9/12 at HOU: Saw action at wide receiver and recorded a team-high seven receptions for 50 yards... Also added one rush for 9 yards... With seven receptions in the game, became the fastest player (15 games) to reach 60 receptions in franchise history... After his 9-yard carry in the second quarter, he became the fourth wide receiver in franchise history to reach 100 rushing yards for his career and the fastest (15 games) wide receiver to 100 rushing yards in team history

2020 (Jaguars)

- Appeared in 14 games during his rookie campaign, making 12 starts... Notched a team-high 58 receptions for 600 yards (10.3 rec. avg.) and five receiving TDs... Also ran 18 times for 91 yards (5.1 rush avg.), the most by a rookie wide receiver in franchise history... His 58 receptions and five receiving TDs are the second-most by a Jaguars rookie in franchise history while his 600 receiving yards rank as the
- 9/13 vs. IND: Started at wide receiver in his NFL debut and posted three receptions for 37 yards and one TD... Only rookie wide receiver
- to catch a TD pass in Week 1

 12/6 at MIN: Started at wide receiver, recording three receptions for 38 yards (12.7 rec. avg.) and one TD... Also rushed twice for 30 yards, becoming the first wide receiver in franchise history to record 30+ rushing yards, 30+ receiving yards and one TD in the first half of
- 1/3 at IND: Started at wide receiver, bringing in six receptions for 68 yards (11.3 rec. avg.) and two TDs, becoming the third rookie in franchise history to post at least two receiving TDs in the same game, joining Allen Hurns (2014) and Zach Miller (2009)

COLLEGE

- Declared for the draft following his junior season after appearing in 32 games and catching 149 career passes for 1,943 yards and 10 TDs... Added 42 rushes for 280 yards and seven TDs Finished his career ranked eighth in school history in all-time receptions (149) and 11th in all-time receiving yards (1,943)
- Scored a rushing and receiving TD in the same game five times during his career becoming the only player in school history to score two rushing TDs and two receiving TDs in the same game
- Totaled eight 100-yard receiving games, the fifth-most in school history Earned the Zach Jordan Award twice (2018 and 2019), presented annually to the school's most valuable player

- Played at DeSoto (Texas) High School and caught 46 passes for 825 yards and nine TDs as a senior Has grown his hair as a tribute to his father, Laviska Sr., who died when he was 10 years old
- Said his goal as an NFL player is to be a mix of Larry Fitzgerald, Julio Jones and Jarvis Landry
- Favorite musical artist is Lil Baby Represented by Klutch Sports, the same agency as LeBron James
- Favorite movie is the Kingsman and is very interested in film
- Other hobbies include video games, Sodoku and pick-up basketball games

			LAVISKA S	SHENAULT J	IR.'S NFL RE	GULAR SEAS	ON RUSHIN	IG/RECEIV	ING STATIS	TICS			
				RU:	SHING								
DATE	TEAM	GP	GS	NO.	YDS.	AVG.	LG	TD	NO.	YDS.	AVG.	LG	TD
2020	Jaguars	14	12	58	600	10.3	36	5	18	91	5.1	17	0
2021	Jaguars	1	0	7	50	7.1	14	0	1	9	9.0	9	0
NFL TO	TALS	15	12	65	650	10.0	36	5	19	100	5.3	17	0

			LAVISKA S	HENAULT JR.'	'S NFL REGI	JLAR SEAS	ON RETURN	STATISTICS				
			KICKOFF	RETURNS			PUNT RETU	RNS				
DATE	TEAM	RET.	YDS.	AVG.	LG	TD	NO.	FC	YDS.	AVG.	LG	TD
2020	Jaguars	0	0	0.0	0	0	0	0	0	0.0	0	0
2021	Jaguars	0	0	0.0	0	0	0	0	0	0.0	0	0
NFL TO	TALS	0	0	0.0	0	0	0	0	0	0.0	0	0



SINGLE-GAME HIGHS: RUSHING/RECEIVING

Rush Attempts 5 at Tennessee Titans, Sep 20, 2020 Receiving TDs 2 at Indianapolis Colts, Jan 03, 2021 2 at Baltimore Ravens, Dec 20, 2020 1 vs. Chicago Bears, Dec 27, 2020

...2 more at 2. ...2 more at 1.

Rushing Yards 37 at Tennessee Titans, Sep 20, 2020 All-Purpose Yards 91 at Cincinnati Bengals, Oct 04, 2020 30 at Minnesota Vikings, Dec 06, 2020 79 at Houston Texans, Oct 11, 2020

17 at Minnesota Vikings, Dec 06, 2020 Miscellaneous Tackles 1 at Indianapolis Colts, Jan 03, 2021 **Longest Runs** 14 at Tennessee Titans, Sep 20, 2020 1 vs. Chicago Bears, Dec 27, 2020

7 at Houston Texans, Sep 12, 2021 2 at Indianapolis Colts, Jan 03, 2021 Receptions **Most TDs** 7 at Houston Texans, Oct 11, 2020 1 vs. Chicago Bears, Dec 27, 2020 **Receiving Yards** 86 at Cincinnati Bengals, Oct 04, 2020 ...2 more at 1.

79 at Houston Texans, Oct 11, 2020 **Receiving Average** 17.2 at Cincinnati Bengals, Oct 04, 2020 **Longest Receptions** 36 at Los Angeles Chargers, Oct 25, 2020 14.7 at Los Angeles Chargers, Oct 25, 2020

34t vs. Chicago Bears, Dec 27, 2020

S

-1

-1.0

2021 GAME-BY-GAME REGULAR-SEASON STATISTICS (JAGUARS)

				REC	EIVING				RU:	SHING			
DATE	OPPONENT	P/S	NO.	YDS.	AVG.	LG	TD	NO.	YDS.	AVG.	LG	TD W/L	SCORE
09/12	at Texans	Р	7	50	7.1	14	0	1	9	9.0	9	0 L	21-37
2021 TO	OTALS	1-0	7	50	7.1	14	0	1	9	9.0	9	0 0-1	
			2	2020 GAME	-BY-GAME R	EGULAR-S	EASON S1	TATISTICS	(JAGUARS)				
				REC	EIVING				RUS	SHING			
DATE	OPPONENT	P/S	NO.	YDS.	AVG.	LG	TD	NO.	YDS.	AVG.	LG	TD W/L	SCORE
09/13	Colts	S	3	37	12.3	18	1	2	10	5.0	5	0 W	27-20
09/20	at Titans	Р	3	35	11.7	14	0	5	37	7.4	14	0 L	30-33
09/24	Dolphins	S	5	33	6.6	16	0	1	1	1.0	1	0 L	13-31
10/04	at Bengals	S	5	86	17.2	28	0	1	5	5.0	5	0 L	25-33
10/11	at Texans	S	7	79	11.3	25	0	0	0	0.0	0	0 L	14-30
10/18	Lions	S	3	10	3.3	4	0	1	1	1.0	1	0 L	16-34
10/25	at Chargers	S	3	44	14.7	36	0	1	0	0.0	0	0 L	29-39

,	a a							_					-	
11/22	Steelers						INACTIV	E					L	3-27
11/29	Browns	S	3	31	10.3	13	0	1	6	6.0	6	0	L	25-27
12/06	at Vikings	S	3	38	12.7	28t	1	2	30	15.0	17	0	L	24-27+
12/13	Titans	S	6	49	8.2	22	0	1	2	2.0	2	0	L	10-31
12/20	at Ravens	Р	5	43	8.6	21	0	2	1	0.5	1	0	L	14-40
12/27	Bears	S	5	48	9.6	34t	1	0	0	0.0	0	0	L	17-41
01/03	at Colts	S	6	68	11.3	21	2	1	-2	-2.0	-2	0	L	14-28
2020 TO	OTALS	14-12	58	600	10.3	36	5	18	91	5.1	17	0	1-15	
. Overti														

-1

0

INACTIVE

0

0.0

0

0 L

L

25-27

20-24

11/08

11/15

Texans

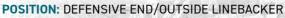
at Packers

^{+ -} Overtime



JORDAN SMITH 92

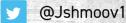




HT: 6-7 WT: 250 DOB: 4-10-1998 **COLLEGE: ALABAMA-BIRMINGHAM**

HOMETOWN: LITHONIA, GA.

ACQ: D4-'21 EXP: R





@jshmoov1

KEY TRANSACTIONS

• Originally drafted by Jacksonville in the fourth round (121st) of the 2021 draft

2021 (Jaguars)

• 9/12 at HOU: Inactive

As a redshirt junior, he was First Team All-Conference USA... Selected to Reese's Senior Bowl... Finished with 43 total tackles, 9.5 tackles for loss, 4.5 sacks, one interception and eight quarterback hurries... His 9.5 tackles for loss and 4.5 sacks were team highs In his redshirt sophomore season, finished with 53 total tackles, 17.5 tackles for loss and 10.0 sacks... Also added four forced fumbles and eight quarterback hurries... His 10 sacks were the fifth most in program history... Had a sack in nine games and a tackles for loss in 12... Second Team All-Conference USA

PERSONAL

Smith's cousin, Eric Stokes, was drafted by Green Bay in the first round (29th overall) of the 2021 NFL draft

Growing up he thought he was going to be a professional basketball player

Likes lištening to motivational špeakers every day

				10	RD/	AN S	MITH	'S NFL	REGL	JLAR S	EASON	DEF	NSIV	STA	TIST	ICS										
							T	ACKLE	S				NTERO	EPT	ONS		0	. FUN	ИΒ			ST			MIS	C
DATE	TEAM	GP	GS	TK	S	A	TFL	YDS	SK	YDS	QBH	NO	YDS	LG	TD	PD	FF	FR	YDS	TK	S	Α	FF	FR	S	Α
2021	Jaguars	0	0	0	0	0	0	0	0.0	0.0	0	0	0	0	0	0	0	0	0	0	0	0	0	0	0	0
NFL TO	TALS	0	0	0	0	0	0	0	0.0	0.0	0	0	0	0	0	0	0	0	0	0	0	0	0	0	0	0

2021 GAME-BY-GAME REGULAR-SEASON STATISTICS (JAGUARS)

						T	ACKLE	S			11	NTERC	EPTI	ONS		0.	FUN	1B			ST			MIS	C		
DATE	OPPONENT	P/S	TK	S	A :	SK	YDS	TFL	YDS	QBH	NO	YDS	LG	TD	PD	FF	FR	YDS	TK	S	Α	FF	FR	S	Α	W/L	SCORE
09/12	at Texans										(ON INA	CTIV	E LIS	ST											L	21-37
2021 TO	OTALS		0	0	0 (0.0	0.0	0	0	0	0	0	0	0	0	0	0	0	0	0	0	0	0	0	0	0-1	



134



DAWUANE SMOOT

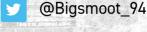


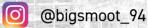
POSITION: DEFENSIVE LINEMAN HT: 6-3 WT: 275 DOB: 3-2-1995

COLLEGE: ILLINOIS

HOMETOWN: GROVEPORT, OHIO

ACQ: D3-'17 **EXP:** 5th YEAR





KEY TRANSACTIONS

- Originally drafted by Jacksonville in the third round (68th overall) of the 2017 draft
- Re-signed by Jacksonville in February 2021

PRO

2021 (Jaguars)

• 9/12 at HOU: Saw action on defense

2020 (Jaguars)

- Saw action in all 16 games, starting seven... Notched a career-best 25 tackles (21 solo) and led the team with 5.5 sacks... Also posted five tackles for loss and two forced fumbles
- 10/11 at HOU: Earned his first career start at defensive end and collected two tackles, including 1.0 sack... One of his three pressures helped force CB Sidney Jones IV's second-quarter INT 12/20 at BAL: Started at defensive end and tallied three solo tackles, 1.0 sack and one forced fumble

2019 (Jaguars)

- Appeared in all 16 games, amassing 17 tackles (12 solo), 6.0 sacks and one fumble recovery 9/19 vs. TEN: Posted three tackles (two solo) including his first two career sacks 12/22 at ATL: Saw action at defensive end and notched 1.0 sack

- 12/29 vs. IND: Posted two tackles, 1.0 sack and one fumble recovery

2018 (Jaguars)

- 11/11 at IND: Made his season debut and recorded one tackle
- 12/2 vs. IND: Saw action on the defensive line, posting two tackles (one solo)

2017 (Jaguars)

- 9/10 at HOU: Made his NFL debut and recorded one solo tackle
- 11/26 at ARI: Recorded two solo tackles and two solo special teams tackles

COLLEGE

- Finished his career with 24 straight starts
- Tied for sixth in Illinois history with 38.5 tackles for a loss and eighth with 16.5 career sacks
- Named team captain as a senior, starting all 12 games at defensive tackle and totaled 56 tackles, 15 for a loss, 10 QB pressures, 5.0 sacks, two forced fumbles and one pass defensed
- Recorded 8.0 sacks in his junior year

PERSONAL

- Goes by "D.J." Attended Groveport Madison (Ohio) High School
- In his final two seasons, totaled 204 tackles, 24.0 sacks, five forced fumbles, four passes defensed and one fumble recovery
- Earned defensive MVP at Madison his junior and senior years
 Has his own personal YouTube channel, 'Smoot TV', that chronicles his NFL journey on and off the field

				DAV	VUAI	VE SN	100t'	'S NFL	REGUL	AR SE	ASON	DEFE	NSIVE	STA	TISTI	CS										
							T/	CKLE	S				NTERC	EPT	IONS		0	. FUI	ИΒ			ST			MIS	SC
DATE	TEAM	GP	GS	TK	S	Α	TFL	YDS	SK	YDS	QBH	NO	YDS	LG	TD	PD	FF	FR	YDS	TK	S	Α	FF	FR	S	Α
2017	Jaguars	16	0	15	11	4	2	1	0.0	0.0	5	0	0	0	0	0	0	0	0	5	3	2	0	0	0	0
2018	Jaguars	8	0	4	3	1	1	1	0.0	0.0	3	0	0	0	0	0	0	0	0	0	0	0	0	0	0	0
2019	Jaguars	16	0	17	12	5	6	32	6.0	32.0	7	0	0	0	0	0	0	1	0	0	0	0	0	0	0	0
2020	Jaguars	16	7	25	21	4	5	23	5.5	23.0	17	0	0	0	0	0	2	0	0	0	0	0	0	0	0	0
2021	Jaguars	1	0	0	0	0	0	0	0.0	0.0	0	0	0	0	0	0	0	0	0	0	0	0	0	0	0	0
NFL TO	TALS	57	7	61	47	14	14	57	11.5	55.0	32	0	0	0	0	0	2	1	0	5	3	2	0	0	0	0

				U	AW	UAN	E SMI	UUT'S	NFL P	ISTSU	ASUN	DEFE	NSIVE	STA		18										
							T/	ACKLE	S				NTERO	EPT	IONS		0	. FUI	ΜВ			ST			MI:	SC
DATE	TEAM	GP	GS	TK	S	A	TFL	YDS	SK	YDS	QBH	NO	YDS	LG	TD	PD	FF	FR	YDS	TK	S	Α	FF	FR	S	Α
2017	Jaguars	3	0	0	0	0	0	0	0.0	0.0	2	0	0	0	0	0	0	0	0	1	1	0	0	0	0	0
NFL TO	TALS	3	0	0	0	0	0	0	0.0	0.0	2	0	0	0	0	0	0	0	0	1	1	0	0	0	0	0



SINGLE-GAME HIGHS: DEFENSIVE

Total Tackles 4 at Minnesota Vikings, Dec 06, 2020

3 at Baltimore Ravens, Dec 20, 2020

...2 more at 3.

Sacks 2.0 at Minnesota Vikings, Dec 06, 2020

2.0 vs. Tennessee Titans, Sep 19, 2019

1 at Baltimore Ravens, Dec 20, 2020 **Forced Fumbles**

1 vs. Tennessee Titans, Dec 13, 2020

Fumble Recoveries Tackles For Loss

Special Teams Tackles

1 vs. Indianapolis Colts, Dec 29, 2019 2 at Minnesota Vikings, Dec 06, 2020 2 vs. Tennessee Titans, Sep 19, 2019 2 at Arizona Cardinals, Nov 26, 2017

1 vs. Indianapolis Colts, Dec 03, 2017

...2 more at 1.

SINGLE-GAME HIGHS - POSTSEASON: DEFENSIVE

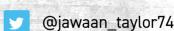
Special Teams Tackles 1 at New England Patriots, Jan 21, 2018

						TA	CKLES	S			IN	TERCE	PTI	ONS		0.	FUN	1B		S	ÌΤ			MIS	C		
DATE	OPPONENT	P/S	TK	S	Α	SK	YDS '	TFL	YDS	QBH	NO	YDS	LG	TD	PD	FF	FR	YDS	TK	S	Α	FF	FR	S	Α	W/L	SCORE
09/12	at Texans	Р	0	0	0	0.0	0.0	0	0	0	0	0	0	0	0	0	0	0	0	0	0	0	0	0	0	L	21-37
2021 TO	OTALS	1-0	0	0	0	0.0	0.0	0	0	0	0	0	0	0	0	0	0	0	0	0	0	0	0	0	0	0-1	
						202	D GAM	E-BY	-GAME	REGU	LAR-	SEASO	N S	TATIS	STICS	S (J/	AGU/	ARS)									
							CKLE					NTERC					. FUI				šΤ			MIS	С		
DATE	OPPONENT	P/S	TK	S	Α	SK	YDS	TFL	YDS	QBH	NO	YDS	LG	TD	PD	FF	FR	YDS	TK	S	Α	FF	FR	S	Α	W/L	SCORE
09/13	Colts	Р	0	0	0	0.0	0.0	0	0	1	0	0	0	0	0	0	0	0	0	0	0	0	0	0	0	W	27-20
09/20	at Titans	Р	1	1	0	0.0	0.0	0	0	0	0	0	0	0	0	0	0	0	0	0	0	0	0	0	0	L	30-33
09/24	Dolphins	Р	0	0	0	0.0	0.0	0	0	0	0	0	0	0	0	0	0	0	0	0	0	0	0	0	0	L	13-31
10/04	at Bengals	Р	3	3	0	0.0	0.0	1	1	0	0	0	0	0	0	0	0	0	0	0	0	0	0	0	0	L	25-33
10/11	at Texans	S	2	2	0	1.0	2.0	1	2	4	0	0	0	0	0	0	0	0	0	0	0	0	0	0	0	L	14-30
10/18	Lions	Р	2	1	1	0.0	0.0	0	0	1	0	0	0	0	0	0	0	0	0	0	0	0	0	0	0	L	16-34
10/25	at Chargers	Р	2	1	1	0.5	1.0	0	0	2	0	0	0	0	0	0	0	0	0	0	0	0	0	0	0	L	29-39
11/08	Texans	Р	1	0	1	0.0	0.0	0	0	1	0	0	0	0	0	0	0	0	0	0	0	0	0	0	0	L	25-27
11/15	at Packers	Р	0	0	0	0.0	0.0	0	0	0	0	0	0	0	0	0	0	0	0	0	0	0	0	0	0	L	20-24
11/22	Steelers	Р	1	1	0	0.0	0.0	0	0	1	0	0	0	0	0	0	0	0	0	0	0	0	0	0	0	L	3-27
11/29	Browns	S	1	1	0	1.0	6.0	1	6	1	0	0	0	0	0	0	0	0	0	0	0	0	0	0	0	L	25-27
12/06	at Vikings	S	4	3	1	2.0	14.0	2	14	3	0	0	0	0	0	0	0	0	0	0	0	0	0	0	0	L	24-27+
12/13	Titans	S	2	2	0	0.0	0.0	0	0	0	0	0	0	0	0	1	0	0	0	0	0	0	0	0	0	L	10-31
12/20	at Ravens	S	3	3	0	1.0	0.0	0	0	2	0	0	0	0	0	1	0	0	0	0	0	0	0	0	0	L	14-40
12/27	Bears	S	1	1	0	0.0	0.0	0	0	1	0	0	0	0	0	0	0	0	0	0	0	0	0	0	0	L	17-41
01/03	at Colts	S	2	2	0	0.0	0.0	0	0	0	0	0	0	0	0	0	0	0	0	0	0	0	0	0	0	L	14-28
2020 TO	OTALS	16-7	25	21	4	5.5	23.0	5	23	17	0	0	0	0	0	2	0	0	0	0	0	0	0	0	0	1-15	

^{+ -} Overtime



JAWAAN TAYLOR 75



HT: 6-5 WT: 330 DOB: 11-25-1997

COLLEGE: FLORIDA

HOMETOWN: COCOA, FLA.

POSITION: OFFENSIVE LINEMAN

ACQ: D2-'19 **EXP:** 3rd YEAR



@iawaan.

KEY TRANSACTIONS

Originally drafted by Jacksonville in the second round (35th overall) of the 2019 draft

2021 (Jaguars)

• 9/12 at HOU: Started at right tackle and appeared in all 74 offensive snaps

2020 (Jaguars)

• Started all 16 games in which he appeared at right tackle... Part of an offensive line that helped rookie RB James Robinson tally the most scrimmage yards (1,414) and the second-most rushing yards (1,070) by an undrafted rookie in NFL history

2019 (Jaguars)

• Started in all 16 games, becoming the first Jaguars rookie on offense to start in all 16 games since OL Maurice Williams in 2001... Part of an offensive line that helped RB Leonard Fournette gain 1,674 yards from scrimmage... Fournette became the only Jaguars player since 2011 to post at least 1,500 scrimmage yards in a single season

COLLEGE

- Did not miss a game in his three-year career for the Gators, playing in all 37 games with 35 starts (33 at right tackle, two at left tackle) Was part of a Gator offensive line in 2018 that allowed 18 sacks, the 20th-fewest in the NCAA and third-fewest in the SEC, garnering Second-Team All-SEC accolades from Athlon Sports
- Declared for the NFL Draft following his junior season

- Attended Cocoa (Fla.) High School Member of the 2015 Florida Class 4A First Team All-State
- As a senior, helped his team to a 10-3 record and reach the Class 4A State Semifinals
- Son of Robert and Wendy Taylor
- Learned to play the drums in church
- Avid fisherman and caught a 400 lb. goliath grouper while fishing in 2020

				JAWAAN TAYLOR'S NFL REGULAR SEASON STATISTICS
DATE	TEAM	GP	GS	
2019	Jaguars	16	16	
2020	Jaguars	16	16	
2021	Jaguars	1	1	
NFL TO	TALS	33	33	

DATE	OPPONENT	P/S	W/L	SCORE
09/12	at Texans	S	L	21-37
2021 TO	TALS	1-1	0-1	



DATE	OPPONENT	P/S	W/L	SCORE
09/13	Colts	S	W	27-20
09/20	at Titans	S	L	30-33
09/24	Dolphins	S	L	13-31
10/04	at Bengals	S	L	25-33
10/11	at Texans	S	L	14-30
10/18	Lions	S	L	16-34
10/25	at Chargers	S	L	29-39
11/08	Texans	S	L	25-27
11/15	at Packers	S	L	20-24
11/22	Steelers	S	L	3-27
11/29	Browns	S	L	25-27
12/06	at Vikings	S	L	24-27+
12/13	Titans	S	L	10-31
12/20	at Ravens	S	L	14-40
12/27	Bears	S	L	17-41
01/03	at Colts	S	L	14-28
2020 TO	OTALS	16-16	1-15	

^{+ -} Overtime



DANIEL THOMAS | 20



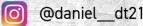
POSITION: SAFETY

HT: 5-10 WT: 215 DOB: 7-1-1998

COLLEGE: AUBURN

HOMETOWN: MONTGOMERY, ALA.

ACQ: D5A-'20 **EXP:** 2nd YEAR



KEY TRANSACTIONS

Originally drafted by Jacksonville in the fifth round (157th overall) of the 2020 draft

2021 (Jaguars)

• 9/12 at HOU: Inactive

2020 (Jaguars)

- Appeared in nine games, making one start, before being placed on the reserve/injured list on Nov. 24 with an arm injury... Season totals include 15 tackles (13 solo), three special teams tackles, two passes defensed and one INT... Also blocked a punt and returned it for a TD in Week 7 vs. LAC, becoming the first Jaguars player to score on a blocked punt since CB Mike Harris in 2012

 9/13 vs. IND: Saw action on special teams in his NFL debut and made one special teams tackle
- 10/25 at LAC: Saw action at safety, posting one tackle, and on special teams, blocking a punt and returning it 16 yards for a third-quarter
- 11/22 vs. PIT: Made his second consecutive start, recording his first career interception off a pass from QB Ben Roethlisberger before exiting the game early with an arm injury

- Played 51 games at Auburn during his four-year career, amassing 199 tackles (124 solo), 13 passes defensed, 9.0 tackles for loss, five INTs, three forced fumbles and two fumble recoveries
- Two-year starter at safety who was also a team captain during his senior campaign in 2019

- Attended Robert E. Lee (Alabama) High School, where he recorded 87 tackles, seven INTs, five tackles for loss, three punt return TDs and two INT returns for a TD
- Also played basketball, track and tennis

- Son of Regina and Stanley Thomas
 Has three brothers: Davy, Mario and Joshua
 Received the 2019 Hard-Fighting Soldier Award for his leadership in Fellowship of Christian Athletes amid adversity

				D/A	NIEL	TH	OMAS	' NFL F	REGUI	AR SE	ASON	1)2/2	NSIVE	STAI		CS										
							TA	CKLES	3			I	NTERC	EPT	IONS		0	. FUN	1B			ST			MIS	SC
DATE	TEAM	GP	GS	ΤK	S	Α	TFL	YDS	SK	YDS	QBH	NO	YDS	LG	TD	PD	FF	FR	YDS	TK	S	Α	FF	FR	S	Α
2020	Jaguars	10	2	15	13	2	0	0	0.0	0.0	0	1	53	53	0	2	0	0	0	3	3	0	0	0	0	0
2021	Jaguars	0	0	0	0	0	0	0	0.0	0.0	0	0	0	0	0	0	0	0	0	0	0	0	0	0	0	0
NFL TO	TALS	10	2	15	13	2	0	0	0.0	0.0	0	1	53	53	0	2	0	0	0	3	3	0	0	0	0	0

SINGLE-GAME HIGHS: DEFENSIVE

Total Tackles Interception Return Yards 53 vs. Pittsburgh Steelers, Nov 22, 2020 7 at Green Bay Packers, Nov 15, 2020

7 at Houston Texans, Oct 11, 2020 Special Teams Tackles 1 vs. Houston Texans, Nov 08, 2020 **Passes Defensed** 2 vs. Pittsburgh Steelers, Nov 22, 2020 1 at Tennessee Titans, Sep 20, 2020 1 vs. Pittsburgh Steelers, Nov 22, 2020 Interceptions ...1 more at 1.

					_																					
						TACKL					ITERC					FUN				ST			MIS	_		
DATE	OPPONENT	P/S	TK	S	A S	(YDS	TFL	YDS	QBH	NO	YDS	LG	TD	PD	FF	FR	YDS	TK	S	Α	FF	FR	S	Α	W/L	SCORE
09/12	at Texans									(N INA	CTI	/E LI	ST											L	21-37
2021 TO	TALS		0	0	0 0.	0.0	0	0	0	0	0	0	0	0	0	0	0	0	0	0	0	0	0	0	0-1	

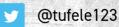


						TA	CKLE	S			II.	NTERC	EPTI	ONS		0.	. FUN	1B			ST			MIS	C		
DATE	OPPONENT	P/S	TK	S	Α	SK	YDS	TFL	YDS	QBH	NO	YDS	LG	TD	PD	FF	FR	YDS	TK	S	Α	FF	FR	S	Α	W/L	SCORE
09/13	Colts	Р	0	0	0	0.0	0.0	0	0	0	0	0	0	0	0	0	0	0	1	1	0	0	0	0	0	W	27-20
09/20	at Titans	Р	0	0	0	0.0	0.0	0	0	0	0	0	0	0	0	0	0	0	1	1	0	0	0	0	0	L	30-33
09/24	Dolphins	Р	0	0	0	0.0	0.0	0	0	0	0	0	0	0	0	0	0	0	0	0	0	0	0	0	0	L	13-31
10/04	at Bengals	Р	0	0	0	0.0	0.0	0	0	0	0	0	0	0	0	0	0	0	0	0	0	0	0	0	0	L	25-33
10/11	at Texans	Р	7	7	0	0.0	0.0	0	0	0	0	0	0	0	0	0	0	0	0	0	0	0	0	0	0	L	14-30
10/18	Lions	Р	0	0	0	0.0	0.0	0	0	0	0	0	0	0	0	0	0	0	0	0	0	0	0	0	0	L	16-34
10/25	at Chargers	Р	1	1	0	0.0	0.0	0	0	0	0	0	0	0	0	0	0	0	0	0	0	0	0	0	0	L	29-39
11/08	Texans	Р	0	0	0	0.0	0.0	0	0	0	0	0	0	0	0	0	0	0	1	1	0	0	0	0	0	L	25-27
11/15	at Packers	S	7	5	2	0.0	0.0	0	0	0	0	0	0	0	0	0	0	0	0	0	0	0	0	0	0	L	20-24
11/22	Steelers	S	0	0	0	0.0	0.0	0	0	0	1	53	53	0	2	0	0	0	0	0	0	0	0	0	0	L	3-27
11/29	Browns											DID N	OT P	PLAY												L	25-27
12/06	at Vikings											DID N	OT P	PLAY												L	24-27+
12/13	Titans											DID N	OT P	PLAY												L	10-31
12/20	at Ravens											DID N	OT P	PLAY												L	14-40
12/27	Bears										IN	JURE	D RE	SER\	/E											L	17-41
01/03	at Colts										IN	JURE	D RE	SER\	/E											L	14-28
2020 TO	OTALS	10-2	15	13	2	0.0	0.0	0	0	0	1	53	53	0	2	0	0	0	3	3	0	0	0	0	0	1-15	


^{+ -} Overtime



JAY TUFELE 97









KEY TRANSACTIONS

• Originally drafted by Jacksonville in the fourth round (106th overall) in the 2021 draft

EXP: R

PRO

2021 (Jaguars)

• 9/12 at HOU: Inactive

COLLEGE

- Appeared in 25 games with 18 career starts and posted 65 tackles, including 11 tackles for a loss
 In 2019, he earned All-Pac-12 First Team honors and won USC Defensive Lineman of the Year for the second consecutive season when he recorded 42 tackles, including 6.5 tackles for loss
- In 2018, he appeared in 12 games and made 23 tackles and was named to Phil Steele's All-Pac-12 Second Team Redshirted in 2017

PERSONAL

- Made 2016 Prep Star All-American Dream Team, Tacoma News Tribune Western 100 and Orange County Register Fab 15 First Team as a senior defensive tackle at Bingham High in South Jordan, Utah
 As a junior in 2015, he was Salt Lake Tribune MVP while making 57 tackles and 10.5 sacks
- Also played rugby in high school Majored in sociology at USC

				d	ΑY	TUF	ELE'S	NFL R	EGUL	AR SE	ASON D	EFEN	SIVES	STAT	ISTIC	S										
							T/	ACKLE	S				NTERO	EPT	IONS		0	. FUI	ΜВ			ST			MI:	SC
DATE	TEAM	GP	GS	TK	S	Α	TFL	YDS	SK	YDS	QBH	ИО	YDS	LG	TD	PD	FF	FR	YDS	TK	S	Α	FF	FR	S	Α
2021	Jaguars	0	0	0	0	0	0	0	0.0	0.0	0	0	0	0	0	0	0	0	0	0	0	0	0	0	0	0
NFL TO	TALS	0	0	0	0	0	0	0	0.0	0.0	0	0	0	0	0	0	0	0	0	0	0	0	0	0	0	0

						TACKL	ES			IN	ITERC	EPTI	ONS		0.	FUN	1B			ST			MIS	С		
DATE	OPPONENT	P/S	TK	S	A SK	YDS	TFL	YDS	QBH	NO	YDS	LG	TD	PD	FF	FR	YDS	ΤK	S	Α	FF	FR	S	Α	W/L	SCORE
09/12	at Texans									C	N INA	CTIV	E LIS	ST											L	21-37
2021 TO	TALS		0	0 (0.0	0.0	0	0	0	0	0	0	0	0	0	0	0	0	0	0	0	0	0	0	0-1	





JIHAD WARD





@JIHADWARD17



@haddy



POSITION: DEFENSIVE LINEMAN HT: 6-5 WT: 290 DOB: 5-11-1994

COLLEGE: ILLINOIS

HOMETOWN: PHILADELPHIA, PA.

ACQ: UFA (BAL)-'21 EXP: 6th YEAR

KEY TRANSACTIONS

Originally selected by Las Vegas in the second round (44th overall) of the 2016 Draft Acquired by the Cowboys in a trade with Oakland on 4/28/18 in exchange for WR Ryan Switzer

Signed to Indianapolis' practice squad on 9/3/18... Activated to the Colts' 53-man roster on 9/13/18 Signed by the Ravens on 10/7/19... Re-signed as an unrestricted free agent with the Ravens on 3/21/20 Signed by Jacksonville as an unrestricted free agent on 3/17/21

PRO

2021 (Jaguars)

• 9/12 at HOU: Saw action on defense and special teams... Played the most snaps of any player that did not start on defense (43 plays)... Recorded four total tackles (two solo) and one QB hit

2020 (Ravens)

- Appeared in 10 games, totaling 16 tackles, a career-high-tying 3.0 sacks (2018) and eight quarterback hits... Helped Baltimore's defense rank No. 2 in both points allowed (18.9) and third-down efficiency (34.0%)... Also matched his career high with four tackles for loss and
- two passes defensed 12/27 vs. NYG: Tallied Baltimore's first sack of the game and two QBHs in the 27-13 win... With his third sack of the season, Ward matched his single-season career high set in 2018
- 1/10 at TEN: Posted three tackles, including one tackle for loss in the 20-13 Wild Card Playoff win

2019 (Ravens & Colts)

Spent Weeks 1-4 with the Indianapolis Colts, appearing in three games and recorded one pass defensed After signing to the Ravens' 53-man roster in Week 6, recorded seven tackles, one sack and two fumble recoveries in 11 games, helping Baltimore's defense rank No. 3 in points (17.6) and No. 4 in yards (300.6) allowed per game... Played in 11 games with the Ravens 12/8 at BUF: Recovered a fumble forced by OLB Matthew Judon that later led to a field goal, helping the Ravens clinch their second-

consecutive playoff berth in the 24-17 victory

2018 (Colts)

• Finished with four tackles (all solo) and a career-high three sacks and three tackles for loss in six games before being placed on injured reserve with an ankle injury
Was promoted to the Colts' 53-man roster on 9/13 after a short stint on the practice squad

9/16 at WAS: Recorded 1.0 sack, one tackle for loss and tied a career high with three quarterback hits in his first game action of the 2018 campaign

2017 (Raiders)

- Finished with two tackles (one solo), 1.0 sack, one tackle for loss, and one quarterback hit in his second NFL season
- 12/24 at PHI: Took down QB Nick Foles for a 9-yard loss, marking his first-career sack

2016 (Raiders)

- Totaled a career-high 30 tackles (14 solo), one fumble recovery and 10 QBHs in his rookie campaign... Played both defensive end and defensive tackle and was one of three Raiders rookies to play in all 16 games
 9/11 at NO: Debuted as Oakland's only rookie starter in Week 1 and tallied three tackles... Added one fumble recovery following a LB
- Bruce Irvin sack-fumble of QB Drew Brees on the opening series of the game
- 12/8 at KC: Set a new career high with seven tackles (five solo)

COLLEGE

- Played two years at Illinois after transferring from Globe Institute of Technology (New York, N.Y.)... Totaled 104 tackles, 4.5 sacks, three forced fumbles, five fumble recoveries and three passes defensed in 25 games
- Started all 12 games on the defensive line as a senior, playing both defensive end and defensive tackle... Totaled 53 tackles, 1.5 sacks, one forced fumble, one fumble recovery, and two passes defensed... Earned All-Big Ten honorable mention

 As a junior, started all 13 games at DE...Totaled 51 tackles, 3.0 sacks, two forced fumbles, four fumble recoveries and one PD on the season.... His four fumble recoveries ranked second in FBS and led the Big Ten... Named an All-Big Ten honorable mention honoree... Voted Illinois' Defensive Newcomer of the Year
- Played two seasons at Globe Institute of Technology, totaling 81 tackles and 10.0 sacks
 Appeared in seven games in 2013 at Globe Tech, racking up 26 tackles, 2.0 sacks and three tackles for loss

PERSONAI

- Interested in becoming a defensive line coach and investing in real estate after his playing career... Wants to purchase apartment buildings to rent to students on university campuses
 Earned All-City honors in Philadelphia in each of his final two prep seasons (2010-11)... Also played wide receiver in high school

- Majored in sport management at Illinois Attended Edward W. Bok Technical (Philadelphia, Pa) HS
- Began his high school career as a wide receiver and safety before eventually settling in at defensive end... Was named first-team All-City in 2011 and second-team All-City in 2010
 Played in Philadelphia Eagles Public vs. Non-Public City All-Star game at Lincoln Financial Field in spring 2012



				ال	HAD	WA	(2'O'S	NFL RE	GULA	R SEA	SON DE	FENS	SIVE S	TATIS	TICK											
							TA	CKLES	5			11	NTERC	EPTI	ONS		0.	FUN	1B			ST			MIS	C
DATE	TEAM	GP	GS	TK	S	Α	TFL	YDS	SK	YDS	QBH	ИО	YDS	LG	TD	PD	FF	FR	YDS	TK	S	Α	FF	FR	S	Α
2016	Raiders	16	13	30	16	14	0	0	0.0	0.0	10	0	0	0	0	0	0	1	0	0	0	0	0	0	0	0
2017	Raiders	5	1	2	1	1	1	9	1.0	9.0	1	0	0	0	0	0	0	0	0	0	0	0	0	0	0	0
2018	Colts	6	0	4	4	0	3	12	3.0	12.0	6	0	0	0	0	0	0	0	0	0	0	0	0	0	0	0
2019	Colts	3	0	0	0	0	0	0	0.0	0.0	1	0	0	0	0	1	0	0	0	0	0	0	0	0	0	0
						·	Wer	nt from	Indi	anapol	is to B	altim	ore.								Ċ	Ċ				
2019	Ravens	11	0	7	3	4	1	8	1.0	8.0	4	0	0	0	0	0	0	2	2	0	0	0	0	0	0	0
2019	TOTAL	14	0	7	3	4	1	8	1.0	8.0	5	0	0	0	0	1	0	2	2	0	0	0	0	0	0	0
2020	Ravens	10	0	16	7	9	4	27	3.0	23.0	8	0	0	0	0	2	0	0	0	0	0	0	0	0	0	0
2021	Ravens	0	0	0	0	0	0	0	0.0	0.0	0	0	0	0	0	0	0	0	0	0	0	0	0	0	0	0
NFL TO	TALS	51	14	59	31	28	9	56	8.0	52.0	30	0	0	0	0	3	0	3	2	0	0	0	0	0	0	0

					ال	HAD	WAR	D'S NF	L POS	STSEAS	SON DE	FENS	IVE ST	AIIS	TICS											
							T	ACKLE	S				NTERC	EPT	IONS		0	. FUN	ИВ			ST			MI	SC
DATE	TEAM	GP	GS	TK	S	A	ΤFL	YDS	SK	YDS	QBH	NO	YDS	LG	TD	PD	FF	FR	YDS	TK	S	Α	FF	FR	S	Α
2016	Raiders	0	0	0	0	0	0	0	0.0	0.0	0	0	0	0	0	0	0	0	0	0	0	0	0	0	0	0
2018	Colts	0	0	0	0	0	0	0	0.0	0.0	0	0	0	0	0	0	0	0	0	0	0	0	0	0	0	0
2019	Ravens	1	0	2	2	0	0	0	0.0	0.0	2	0	0	0	0	0	0	0	0	0	0	0	0	0	0	0
2020	Ravens	2	0	3	3	0	1	10	0.0	0.0	0	0	0	0	0	0	0	0	0	0	0	0	0	0	0	0
NFL TO	TALS	3	0	5	5	0	1	10	0.0	0.0	2	0	0	0	0	0	0	0	0	0	0	0	0	0	0	0

SINGLE-GAME HIGHS: DEFENSIVE

Total Tackles 7 at Kansas City Chiefs, Dec 08, 2016 6 vs. Cleveland Browns, Sep 13, 2020 Sacks 1.0 vs. New York Giants, Dec 27, 2020

1.0 vs. Dallas Cowboys, Dec 08, 2020

...6 more at 1.0.

Passes Defensed 1 at Cincinnati Bengals, Jan 03, 2021

1 at Cleveland Browns, Dec 14, 2020

...1 more at 1.

Fumble Recoveries 1 vs. New York Jets, Dec 12, 2019 1 at Buffalo Bills, Dec 08, 2019

...1 more at 1.

Tackles For Loss 1 vs. New York Giants, Dec 27, 2020 1 vs. Dallas Cowboys, Dec 08, 2020

...7 more at 1.

Longest Opponent's Fumble Return 2 at Buffalo Bills, Dec 08, 2019

SINGLE-GAME HIGHS - POSTSEASON: DEFENSIVE

Total Tackles 3 at Tennessee Titans, Jan 10, 2021 Tackles For Loss 1 at Tennessee Titans, Jan 10, 2021

2 vs. Tennessee Titans, Jan 11, 2020

2021 GAME-BY-GAME REGULAR-SEASON STATISTICS (RAVENS)

					T	ACKL	S			II.	NTERC	EPT	IONS		0.	FUN	4B			ST			MIS	C		
DATE	OPPONENT	P/S	TK	S A	SK	YDS	TFL	YDS	QBH	NO	YDS	LG	TD	PD	FF	FR	YDS	TK	S	Α	FF	FR	S	Α	W/L	SCORE
09/13	at Raiders											2													L	27-33+
2021 TC	TALS		0	0 0	0.0	0.0	0	0	0	0	0	0	0	0	0	0	0	0	0	0	0	0	0	0	0-1	

^{+ -} Overtime

						T	ACKLE	S			١N	ITERC	EPTI	ONS		0.	FUN	1B			ST			MIS	С		
DATE	OPPONENT	P/S	TK	S	Α	SK	YDS	TFL	YDS	QBH	NO	YDS	LG	TD	PD	FF	FR	YDS	TK	S	Α	FF	FR	S	Α	W/L	SCORE
09/13	Browns	Р	6	1	5	0.0	0.0	0	0	0	0	0	0	0	0	0	0	0	0	0	0	0	0	0	0	W	38-6
09/20	at Texans	Р	2	0	2	0.0	0.0	0	0	0	0	0	0	0	0	0	0	0	0	0	0	0	0	0	0	W	33-16
09/28	Chiefs	Р	2	2	0	0.0	0.0	1	4	0	0	0	0	0	0	0	0	0	0	0	0	0	0	0	0	L	20-34
10/04	at Washington	Р	0	0	0	0.0	0.0	0	0	0	0	0	0	0	0	0	0	0	0	0	0	0	0	0	0	W	31-17
10/11	Bengals	Р	0	0	0	0.0	0.0	0	0	1	0	0	0	0	0	0	0	0	0	0	0	0	0	0	0	W	27-3
10/18	at Eagles	Р	2	1	1	1.0	7.0	1	7	1	0	0	0	0	0	0	0	0	0	0	0	0	0	0	0	W	30-28
11/01	Steelers										C	N INA	CTIV	E LIS	ST											L	24-28
11/08	at Colts										C	N INA	CTIV	E LIS	ST											W	24-10
11/15	at Patriots										C	N INA	CTIV	E LIS	ST											L	17-23
11/22	Titans										C	N INA	CTIV	E LIS	ST											L	24-30+
12/02	at Steelers										RE	SERV	E/C	DIVC	-19											L	14-19
12/08	Cowboys	Р	1	1	0	1.0	8.0	1	8	4	0	0	0	0	0	0	0	0	0	0	0	0	0	0	0	W	34-17
12/14	at Browns	Р	1	0	1	0.0	0.0	0	0	0	0	0	0	0	1	0	0	0	0	0	0	0	0	0	0	W	47-42
12/20	Jaguars										C	N INA	CTIV	E LIS	ST											W	40-14
12/27	Giants	Р	1	1	0	1.0	8.0	1	8	2	0	0	0	0	0	0	0	0	0	0	0	0	0	0	0	W	27-13
01/03	at Bengals	Р	1	1	0	0.0	0.0	0	0	0	0	0	0	0	1	0	0	0	0	0	0	0	0	0	0	W	38-3
2020 TC	TALS	10-0	16	7	9	3.0	23.0	4	27	8	0	0	0	0	2	0	0	0	0	0	0	0	0	0	0	11-5	

^{+ -} Overtime



2020 GAME-BY-GAME POSTSEASON STATISTICS (RAVENS)

						T	ACKLE	S			11	NTERC	EPT	IONS	;	0.	. FUN	1B			ST			MIS	C		
DATE	OPPONENT	P/S	TK	S	Α	SK	YDS	TFL	YDS	QBH	NO	YDS	LG	TD	PD	FF	FR	YDS	TK	S	Α	FF	FR	S	Α	W/L	SCORE
01/10	at Titans	Р	3	3	0	0.0	0.0	1	10	0	0	0	0	0	0	0	0	0	0	0	0	0	0	0	0	W	20-13
01/16	at Bills	Р	0	0	0	0.0	0.0	0	0	0	0	0	0	0	0	0	0	0	0	0	0	0	0	0	0	L	3-17
2020 TO	OTALS	2-0	3	3	0	0.0	0.0	1	10	0	0	0	0	0	0	0	0	0	0	0	0	0	0	0	0	1-1	



DAMIEN WILSON | 54



@dwilson 6



@d will6



POSITION: LINEBACKER

HT: 6-0 WT: 260 DOB: 5-28-1993

COLLEGE: MINNESOTA

HOMETOWN: GLOSTER, MISS.

ACQ: UFA (K.C.)-'21 **EXP:** 7th YEAR

KEY TRANSACTIONS

Originally selected by Dallas in the fourth round (127th overall) in the 2015 Draft

Signed by Kansas City on 3/14/19 Signed by Jacksonville as an unrestricted free agent on 4/2/21

PRO

2021 (Jaguars)

• 9/12 at HOU: Started at linebacker and recorded seven total tackles (one solo) in Jaquars debut

2020 (Chiefs)

 Made 13 starts at linebacker... Finished the season with 70 total tackles (43 solo), three tackles for loss, one passes defensed and one forced fumble... Added three special teams tackles

2019 (Chiefs)

- Started all 16 games and all three post season contests... Amassed a career-high 85 total tackles (53 solo), three tackles for loss, 1.5 sacks, four quarterback hits
- Won Super Bowl LIV... Finished the game with four total tackles
- 10/6 at IND: Had a career high 12 total tackles

2018 (Cowboys)

 Played in all 16 games making seven starts... Totaled 36 tackles (23 solo), three tackles for loss, one sack and one forced fumble... Added six special teams tackles

2017 (Cowboys)

Saw action in all 16 games with nine starts... Had 39 total tackles (26 solo) one sack, four quarterback hits and one pass defensed... Also had six special teams tackles

2016 (Cowboys)

 Appeared in 16 games with six starts... Finished with 30 tackles (23 solo), four tackles for loss, two quarterback hits and one pass defensed... Added four special teams tackles

2015 (Cowboys)

- In his rookie season, saw action in all 16 contests... Totaled seven tackles (four solo), one tackle for loss and eight special teams tackles
 9/13 vs. NYG: Made NFL debut on special teams

COLLEGE

Appeared in 26 games (24 starts) at Minnesota in two seasons (2013-14)

- As a senior he led the team with 119 tackles, the most tackles by a Gopher since Kim Royston made 123 in 2011, a team-high 10.5 tackles for loss and tied for the team-lead with 4.0 sacks... Also recorded one interception, four pass breakups, one forced fumble and two fumble
- Named to the media's All-Big Ten First Team, the coaches' All-Big Ten Second-Team and received the team's Carl Eller Award (outstanding defensive player) and Linebacker of the Year honors as a senior In his first season at Minnesota, he was second on the team with 78 tackles and recorded 5.5 tackles for loss and 1.0 sack

Transferred to Jones County Junior College as a sophomore and led the Mississippi Association of Community & Junior Colleges (MACJC), and was fourth in the nation, with a team-high 122 tackles (76 solo) at linebacker while starting all nine games. Also posted six tackles for

loss, 2.0 sacks and two pass breakups
As a true freshman at Alcorn State, tallied a team-best 69 tackles, 16 tackles for loss and 6.5 sacks while starting nine-of-10 games at defensive end

PERSONAI

Attended Amite County High School in Liberty, Miss. Majored in business and marketing education at Minnesota



				DAM	IIEN W	ILSC	I S'NC	NFL RE	GUL/	AR SEA	SON D	EFEN	SIVE S	STAT	STIC	S										
							TAC	KLES				11	NTERC	EPT	ONS		0.	FUI	мв			SΤ			MIS	SC
DATE	TEAM	GP	GS	TK	S	Α	TFL	YDS	SK	YDS	QBH	NO	YDS	LG	TD	PD	FF	FR	YDS	TK	S	Α	FF	FR	S	Α
2015	Cowboys	16	0	7	4	3	1	1	0.0	0.0	0	0	0	0	0	0	0	0	0	8	6	2	0	0	0	0
2016	Cowboys	16	6	30	23	7	4	10	0.5	4.0	2	0	0	0	0	1	0	0	0	4	4	0	0	0	0	0
2017	Cowboys	16	9	39	26	13	0	0	1.0	1.0	4	0	0	0	0	1	0	0	0	6	6	0	1	0	0	0
2018	Cowboys	16	7	36	23	13	3	8	1.0	8.0	5	0	0	0	0	0	1	0	0	6	3	3	0	0	0	0
2019	Chiefs	16	16	81	52	29	3	12	1.5	9.5	4	0	0	0	0	1	1	0	0	0	0	0	0	0	0	0
2020	Chiefs	13	13	70	43	27	3	4	0.0	0.0	0	0	0	0	0	1	1	0	0	3	3	0	0	0	0	0
2021	Jaguars	1	1	7	1	6	0	0	0.0	0.0	0	0	0	0	0	0	0	0	0	0	0	0	0	0	0	0
NFL TO	TALS	94	52	270	172	98	14	35	4.0	22.5	15	0	0	0	0	4	3	0	0	27	22	5	1	0	0	0

				I	IAMI	EN W	ILSON	I'S NFI	L POS	TSEAS	ON DE	FENS	IVE SI	ATIS	TICS											
							TA	CKLES					NTERC	EPTI	ONS		0.	. FUN	1B			ST			MIS	SC
DATE	TEAM	GP	GS	TK	S	Α	TFL	YDS	SK	YDS	QBH	NO	YDS	LG	TD	PD	FF	FR	YDS	TK	S	Α	FF	FR	S	Α
2016	Cowboys	1	0	1	1	0	0	0	0.0	0.0	0	0	0	0	0	0	0	0	0	0	0	0	0	0	0	0
2018	Cowboys	2	0	2	0	2	0	0	0.0	0.0	0	0	0	0	0	0	0	0	0	0	0	0	0	0	0	0
2019	Chiefs	3	3	19	13	6	1	2	0.0	0.0	0	0	0	0	0	0	0	0	0	0	0	0	0	0	0	0
2020	Chiefs	3	3	14	9	5	1	3	0.0	0.0	0	0	0	0	0	1	0	0	0	0	0	0	0	0	0	0
NFL TO	TALS	9	6	36	23	13	2	5	0.0	0.0	0	0	0	0	0	1	0	0	0	0	0	0	0	0	0	0

SINGLE-GAME HIGHS: DEFENSIVE

Tackles For Loss

Special Teams Tackles

Safeties

Total Tackles
12 vs. Indianapolis Colts, Oct 06, 2019
11 at Los Angeles Chargers, Sep 20, 2020
Sacks
1.0 vs. Green Bay Packers, Oct 27, 2019
1.0 vs. New York Giants, Sep 16, 2018

1.0 vs. New York Giants, Sep 16, 2018 ...1 more at 1.0.

Passes Defensed 1 at Baltimore Ravens, Sep 28, 2020

1 at Oakland Raiders, Sep 15, 2019 ...2 more at 1.

Forced Fumbles 1 at Baltimore Ravens, Sep 28, 2020

1 at Jacksonville Jaguars, Sep 08, 2019

...1 more at 1.

SINGLE-GAME HIGHS - POSTSEASON: DEFENSIVE

Total Tackles 10 at Tampa Bay Buccaneers, Feb 07, 2021 8 vs. Houston Texans, Jan 12, 2020

Passes Defensed 1 vs. Cleveland Browns, Jan 17, 2021

Tackles For Loss 1 at Tampa Bay Buccaneers, Feb 07, 2021

Special Teams Forced Fumbles 1 at Oakland Raiders, Dec 17, 2017

1 vs. Tennessee Titans, Jan 19, 2020

...10 more at 1.

...2 more at 2.

3 at Philadelphia Eagles, Jan 01, 2017

1 at Philadelphia Eagles, Nov 11, 2018

2 at San Francisco 49ers, Oct 22, 2017

2 at Oakland Raiders, Dec 17, 2017

1 vs. Los Angeles Chargers, Jan 03, 2021

2021 GAME-BY-GAME REGULAR-SEASON STATISTICS (JAGUARS)

						T	ACKL	S			11	ITERC	EPT	IONS		0.	. FUN	1B			ST			MIS	С		
DATE	OPPONENT	P/S	TK	S	Α	SK	YDS	TFL	YDS	QBH	NO	YDS	LG	TD	PD	FF	FR	YDS	TK	S	Α	FF	FR	S	Α	W/L	SCORE
09/12	at Texans	S	7	1	6	0.0	0.0	0	0	0	0	0	0	0	0	0	0	0	0	0	0	0	0	0	0	L	21-37
2021 TO	TALS	1-1	7	1	6	0.0	0.0	0	0	0	0	0	0	0	0	0	0	0	0	0	0	0	0	0	0	0-1	

2020 GAME-BY-GAME REGULAR-SEASON STATISTICS (CHIEFS)


						TA	CKLES	S			١N	ITERC	EPT	IONS		0	. FUN	ИΒ			ST			MIS	С		
DATE	OPPONENT	P/S	TK	S	Α	SK	YDS	TFL	YDS	QBH	NO	YDS	LG	TD	PD	FF	FR	YDS	TK	S	Α	FF	FR	S	Α	W/L	SCORE
09/10	Texans	S	2	1	1	0.0	0.0	0	0	0	0	0	0	0	0	0	0	0	0	0	0	0	0	0	0	W	34-20
09/20	at Chargers	S	11	7	4	0.0	0.0	1	1	0	0	0	0	0	0	0	0	0	0	0	0	0	0	0	0	W	23-20+
09/28	at Ravens	S	4	2	2	0.0	0.0	0	0	0	0	0	0	0	1	1	0	0	0	0	0	0	0	0	0	W	34-20
10/05	Patriots	S	3	2	1	0.0	0.0	0	0	0	0	0	0	0	0	0	0	0	1	1	0	0	0	0	0	W	26-10
10/11	Raiders	S	9	3	6	0.0	0.0	1	1	0	0	0	0	0	0	0	0	0	0	0	0	0	0	0	0	L	32-40
10/19	at Bills	S	6	5	1	0.0	0.0	0	0	0	0	0	0	0	0	0	0	0	1	1	0	0	0	0	0	W	26-17
10/25	at Broncos	S	8	6	2	0.0	0.0	0	0	0	0	0	0	0	0	0	0	0	0	0	0	0	0	0	0	W	43-16
11/01	Jets	S	7	6	1	0.0	0.0	0	0	0	0	0	0	0	0	0	0	0	0	0	0	0	0	0	0	W	35-9
11/08	Panthers	S	2	2	0	0.0	0.0	0	0	0	0	0	0	0	0	0	0	0	0	0	0	0	0	0	0	W	33-31
11/22	at Raiders	S	6	3	3	0.0	0.0	0	0	0	0	0	0	0	0	0	0	0	0	0	0	0	0	0	0	W	35-31
11/29	at Buccaneers	S	2	0	2	0.0	0.0	0	0	0	0	0	0	0	0	0	0	0	1	1	0	0	0	0	0	W	27-24
12/06	Broncos	S	5	2	3	0.0	0.0	0	0	0	0	0	0	0	0	0	0	0	0	0	0	0	0	0	0	W	22-16
12/13	at Dolphins											INA	CTIV	Έ												W	33-27
12/20	at Saints											INA	CTIV	Έ												W	32-29
12/27	Falcons											INA	CTIV	Έ												W	17-14
01/03	Chargers											INA	CTIV	Έ												L	21-38
2020 TC	OTALS	12-12	65	39	26	0.0	0.0	2	2	0	0	0	0	0	1	1	0	0	3	3	0	0	0	0	0	14-2	

+ - Overtime



2020 GAME-BY-GAME POSTSEASON STATISTICS (CHIEFS)

						T	ACKL	S			11	ITERC	EPT	ONS		0.	FUN	1B			ST			MIS	С		
DATE	OPPONENT	P/S	TK	S	Α	SK	YDS	TFL	YDS	QBH	NO	YDS	LG	TD	PD	FF	FR	YDS	TK	S	Α	FF	FR	S	Α	W/L	SCORE
01/17	Browns	S	4	3	1	0.0	0.0	0	0	0	0	0	0	0	1	0	0	0	0	0	0	0	0	0	0	W	22-17
01/24	Bills	S	0	0	0	0.0	0.0	0	0	0	0	0	0	0	0	0	0	0	0	0	0	0	0	0	0	W	38-24
02/07	at Buccaneers	S	10	6	4	0.0	0.0	1	3	0	0	0	0	0	0	0	0	0	0	0	0	0	0	0	0	L	9-31
2020 TO	TALS	3-3	14	9	5	0.0	0.0	1	3	0	0	0	0	0	1	0	0	0	0	0	0	0	0	0	0	2-1	



ANDREW WINGARD 42



POSITION: SAFETY

HT: 6-0 WT: 200 DOB: 12-5-1996

COLLEGE: WYOMING

HOMETOWN: ARVADA, COLO.

ACQ: FA-'19 **EXP:** 3rd YEAR



@deweywingard

KEY TRANSACTIONS

Originally signed by Jacksonville as an undrafted rookie on 5/10/19

PRO

2021 (Jaguars)

• 9/12 at HOU: Started at safety and recorded five total tackles (four solo) and one special teams tackle

2020 (Jaguars)

- Saw action in 13 games, starting four... Tallied 42 tackles (30), five passes defensed, two INTs and one fumble recovery... Also made eight stops on special teams
- 9/13 vs. IND: Saw action at free safety, recording his first career INT in the fourth quarter, and on special teams, leading the team with two special teams stops
- 9/20 at TEN: Started at free safety and posted a career-high nine tackles (seven solo)
- 11/29 vs. CLE: Started at safety and tallied three tackles (one solo), one pass defensed and his first-career fumble recovery, which he returned for 17 yards

2019 (Jaguars)

- Apppeared in all 16 games, making two starts, while compiling 19 tackles (14 solo), 1.0 sack and one forced fumble... Led the team with 11 special teams tackles
- 9/8 vs. K.C.: Made his NFL debut, seeing action at safety and on special teams and totaled one solo tackle and two special teams tackles 12/1 vs. T.B.: Made his first career start at strong safety, recording six tackles (five solo), including a strip-sack, marking the first sack of his career

COLLEGE

- Finished second in Wyoming school history with 454 tackles while adding 18 passes defensed, 10 INTs and five forced fumbles Recorded 87 tackles (46 solo), three passes defensed and two INTs as a senior in 2018, earning First-Team All-Mountain West honors Named First-Team All-Mountain West as a junior in 2017 after totaling 114 tackles and a career-high five INTs Recorded 131 total tackles in 2016, which ranked fourth in the FBS and first in the Mountain West Played in all 12 games (11 starts) as a freshman in 2015 and registered 122 total tackles His 6.9 solo tackles per game ranked No. 1 in the Mountain West and No. 4 in the NCAA

- Attended Ralston Valley (Arvada, Colo.) High School and rushed for 1,653 yards on 190 carries in his senior season
- Earned first-team all-state honors after totaling 2,702 all-purpose yards
- Father, Dan, was a punter at the University of Nebraska
- Avid skier and golfer

				AND	REW	WIN	GARD'	'S NFL	REG	JLAR S	SEASO	N DEF	ENSIV	E ST	ATIS	TICS										
							TA	CKLES					NTERC	EPT	IONS		0	. FUN	ИΒ			ST			MI:	sc
DATE	TEAM	GP	GS	ΤK	S	Α	TFL	YDS	SK	YDS	QBH	NO	YDS	LG	TD	PD	FF	FR	YDS	TK	S	Α	FF	FR	S	Α
2019	Jaguars	16	2	19	14	5	0	0	1.0	3.0	2	0	0	0	0	0	1	0	0	11	8	3	0	0	0	0
2020	Jaguars	13	4	42	30	12	3	8	0.0	0.0	0	2	31	19	0	5	0	1	17	8	5	3	0	0	0	0
2021	Jaguars	1	1	5	4	1	0	0	0.0	0.0	0	0	0	0	0	0	0	0	0	1	0	1	0	0	0	0
NFL TO	TALS	30	7	66	48	18	3	8	1.0	3.0	2	2	31	19	0	5	1	1	17	20	13	7	0	0	0	0

SINGLE-GAME HIGHS: DEFENSIVE

Total Tackles 9 at Cincinnati Bengals, Oct 04, 2020 9 at Tennessee Titans, Sep 20, 2020

Sacks 1.0 vs. Tampa Bay Buccaneers, Dec 01, 2019 1 at Indianapolis Colts, Jan 03, 2021 Passes Defensed

1 vs. Cleveland Browns, Nov 29, 2020

...3 more at 1.

Forced Fumbles 1 vs. Tampa Bay Buccaneers, Dec 01, 2019 Fumble Recoveries 1 vs. Cleveland Browns, Nov 29, 2020

Tackles For Loss Interceptions

Interception Return Yards

Special Teams Tackles

3 at Indianapolis Colts, Jan 03, 2021 1 at Indianapolis Colts, Jan 03, 2021 1 vs. Indianapolis Colts, Sep 13, 2020 19 at Indianapolis Colts, Jan 03, 2021 12 vs. Indianapolis Colts, Sep 13, 2020 3 at Atlanta Falcons, Dec 22, 2019 2 vs. Chicago Bears, Dec 27, 2020

...2 more at 2.



2021 GAME-BY-GAME REGULAR-SEASON STATISTICS (JAGUARS)

						T	ACKLE	S			١N	ITERC	EPT	ONS	,	0.	FUN	1B		9	T			MIS	С		
DATE	OPPONENT	P/S	TK	S	Α	SK	YDS	TFL	YDS	QBH	NO	YDS	LG	TD	PD	FF	FR	YDS	TK	S	A I	FF I	FR	S	Α	W/L	SCORE
09/12	at Texans	S	5	4	1	0.0	0.0	0	0	0	0	0	0	0	0	0	0	0	1	0	1	0	0	0	0	L	21-37
2021 TO	TALS	1-1	5	4	1	0.0	0.0	0	0	0	0	0	0	0	0	0	0	0	1	0	1	0	0	0	0	0-1	

2020 GAME-BY-GAME REGULAR-SEASON STATISTICS (JAGUARS)

						ΤA	CKLES	S			IN	TERC	EPTI	ONS		0.	FUN	1B			ST			MIS	C		
DATE	OPPONENT	P/S	TK	S	Α	SK	YDS	TFL	YDS	QBH	NO	YDS	LG	TD	PD	FF	FR	YDS	TK	S	A	FF	FR	S	Α	W/L	SCORE
09/13	Colts	Р	0	0	0	0.0	0.0	0	0	0	1	12	12	0	1	0	0	0	2	2	0	0	0	0	0	W	27-20
09/20	at Titans	S	9	7	2	0.0	0.0	0	0	0	0	0	0	0	0	0	0	0	0	0	0	0	0	0	0	L	30-33
09/24	Dolphins	S	3	3	0	0.0	0.0	0	0	0	0	0	0	0	0	0	0	0	0	0	0	0	0	0	0	L	13-31
10/04	at Bengals	S	9	5	4	0.0	0.0	0	0	0	0	0	0	0	1	0	0	0	1	0	1	0	0	0	0	L	25-33
10/11	at Texans	Р	0	0	0	0.0	0.0	0	0	0	0	0	0	0	0	0	0	0	1	0	1	0	0	0	0	L	14-30
10/18	Lions										INJ	JURED	RES	SERVI	Ε											L	16-34
10/25	at Chargers										INJ	JURED	RES	SERVI	Ε											L	29-39
11/08	Texans										INJ	JURED	RES	SERVI	E											L	25-27
11/15	at Packers	Р	0	0	0	0.0	0.0	0	0	0	0	0	0	0	0	0	0	0	0	0	0	0	0	0	0	L	20-24
11/22	Steelers	Р	3	2	1	0.0	0.0	0	0	0	0	0	0	0	1	0	0	0	1	1	0	0	0	0	0	L	3-27
11/29	Browns	S	3	1	2	0.0	0.0	0	0	0	0	0	0	0	1	0	1	17	0	0	0	0	0	0	0	L	25-27
12/06	at Vikings	Р	0	0	0	0.0	0.0	0	0	0	0	0	0	0	0	0	0	0	0	0	0	0	0	0	0	L	24-27+
12/13	Titans	Р	3	2	1	0.0	0.0	0	0	0	0	0	0	0	0	0	0	0	0	0	0	0	0	0	0	L	10-31
12/20	at Ravens	Р	3	3	0	0.0	0.0	0	0	0	0	0	0	0	0	0	0	0	0	0	0	0	0	0	0	L	14-40
12/27	Bears	Р	4	3	1	0.0	0.0	0	0	0	0	0	0	0	0	0	0	0	2	1	1	0	0	0	0	L	17-41
01/03	at Colts	Р	5	4	1	0.0	0.0	3	8	0	1	19	19	0	1	0	0	0	1	1	0	0	0	0	0	L	14-28
2020 TC	TALS	13-4	42	30	12	0.0	0.0	3	8	0	2	31	19	0	5	0	1	17	8	5	3	0	0	0	0	1-15	

^{+ -} Overtime

SER	VICE	
Seas	ons	
1.	Brad Meester (2000-13)	14
2.	Marcedes Lewis (2006-17)	12
3.	Josh Scobee (2004-14)	11
	Fred Taylor (1998-2008)	11
	Jimmy Smith (1995-2005)	11
6.	Rashean Mathis (2003-12)	10
7.	Mark Brunell (1995-2003)	9
	Donovin Darius (1998-2006)	9
	David Garrard (2002-10)	9
	Greg Jones (2004-12)	9
	Rob Meier (2000-08)	9
	Daryl Smith (2004-12)	9
	Paul Spicer (2000-08)	9
	Maurice Williams (2001-09)	9
15.	Tony Brackens (1996-2003)	8
	Kyle Brady (1999-2006)	8
	John Henderson (2002-09)	8
	Maurice Jones-Drew (2006-13)	8
	Vince Manuwai (2003-10)	8
_	Joe Zelenka (2001-08)	8
	es Played	
1.	Brad Meester (2000-13)	209
2.	Jimmy Smith (1995-2005)	171
3.	Marcedes Lewis (2006-17)	170
4.	Josh Scobee (2004-14)	168
5.	Fred Taylor (1998-2008)	140
6.	Rob Meier (2000-08)	138
7.	Rashean Mathis (2003-12)	137
8.	Joe Zelenka (2001-08)	128
9.	Daryl Smith (2004-12)	126
10.	John Henderson (2002-09)	124
	es Started	
1.	Brad Meester (2000-13)	209
2.	Marcedes Lewis (2006-17)	157
3.	Jimmy Smith (1995-2005)	150
4.	Fred Taylor (1998-2008)	136
5.	Rashean Mathis (2003-12)	129
6.	Daryl Smith (2004-12)	124
7.	John Henderson (2002-09)	120
8.	Mark Brunell (1995-2003)	117
9.	Donovin Darius (1998-2006)	115
10.	Kyle Brady (1999-2006)	109
	ecutive Games Played	
1.	Joe Zelenka (2001-08)	128
2.	Josh Scobee (2007-14)	119
3.	Tyson Alualu (2010-15)	96
	Bryan Barker (1995-2000)	96
5.	Brad Meester (2000-05)	92
6.	Brad Meester (2008-13)	89
7.	Jimmy Smith (1995-2000)	88
8.	Marcus Stroud (2001-06)	86
9.	John Henderson (2002-06)	82
•	Mike Hollis (1995-2000)	82
	ecutive Games Started	••
1.	Brad Meester (Sept. 3, 2000-Dec. 4, 2005)	92
2.	Brad Meester (Oct. 26, 2008-Dec. 22, 2013)	89
3.	Rashean Mathis (Sept. 7, 2003-Nov. 25, 2007)	74
4.	Blake Bortles (Sept. 28, 2014-Nov. 25, 2018)	72
5.	Vince Manuwai (Nov. 30, 2003-Dec. 23, 2007)	68
	Marcus Stroud (Sept. 8, 2002-Oct. 1, 2006)	68

7.	Tyson Alualu (Sept. 12, 2011-Dec. 29, 2013)	64
	Maurice Williams (Sept. 7, 2003-Dec. 31, 2006)	64
9.	Chris Naeole (Sept. 8, 2002-Dec. 24, 2005)	63
10.	Uche Nwaneri (Oct. 4, 2009-Dec. 23, 2012)	60
SCOR	INC	
Points	-	
l	Josh Scobee (2004-14)	1,022
2.	Mike Hollis (1995-2001)	764
3.	Maurice Jones-Drew (2006-13)	486
4. =	Fred Taylor (1998-2008)	424
5. z	Jimmy Smith (1995-2005) JOSH LAMBO (2017-21)	418 299
5. 7		
7.	Jason Myers (2015-17) James Stewart (1995-99)	268 228
3. 7.	Marcedes Lewis (2006-17)	200
7. 10.	Keenan McCardell (1996-2001)	190
	ecutive Games Scoring TD	170
	Maurice Jones-Drew (Nov. 12-Dec. 31, 2006)	0
١.	, , ,	8
)	Fred Taylor (Sept. 20-Nov. 22, 1998)	7
3.	Allen Hurns (Sept. 27-Nov. 15, 2015) Fred Taylor (Nov. 12-Dec. 23, 2000)	7
5.	Leonard Fournette (Sept. 10-Oct. 15, 2017)	6
5. 5.	Allen Robinson (Nov. 29-Dec. 27, 2015)	5
,.	Maurice Jones-Drew (Oct. 18-Nov. 22, 2009)	5
	Maurice Jones-Drew (Nov. 4-Dec. 2, 2007)	5
nnee	ecutive Games Scoring FG	J
JUII30 .	Josh Scobee (Nov. 14, 2010-Oct. 24, 2011)	15
ı. 2.	JOSH LAMBO (Oct. 22 - Sept. 30, 2018)	14
3.	Josh Scobee (Oct. 29, 2006-Dec. 16, 2007)	13
۶. 4.	Mike Hollis (Sept. 12-Nov. 21, 1999)	10
*. 5.	Josh Scobee (Nov. 24, 2013-Sept. 21, 2014)	9
5. 5.	Josh Scobee (Nov. 24, 2013-3ept. 21, 2014)	8
<i>.</i>	Josh Scobee (Jan. 3-Oct. 24, 2010)	8
	Josh Scobee (Nov. 13, 2005-Jan. 1, 2006)	8
	Seth Marler (Sept. 7-Nov. 2, 2003)	8
	Mike Hollis (Dec. 24, 1995-Oct. 13, 1996)	8
Conse	cutive Games Scoring	
1.	Mike Hollis (Dec. 24, 1995-Sept. 10, 2000)	67
 2.	Josh Scobee (Jan. 2, 2005-Oct. 4, 2009)	61
3.	Josh Scobee (Oct. 18, 2009-Oct. 28, 2012)	50
4.	Jason Myers (Sept. 13, 2015-Oct. 15, 2017)	38
5.	Josh Scobee (Sept. 15, 2013-Dec. 28, 2014)	31
5.	Mike Hollis (Oct. 16, 2000-Dec. 30, 2001)	25
7.	JOSH LAMBO (Oct. 22, 2015 - Nov. 25, 2018)	21
3.	Seth Marler (Sept. 7, 2003-Dec. 28, 2003)	16
7.	Josh Scobee (Sept. 12-Dec. 19, 2004)	14
	Mike Hollis (Sept. 3-Dec. 10, 1995)	14
11.	Several players tied	8
Field	Goals Made	
l.	Josh Scobee (2004-14)	235
2.	Mike Hollis (1995-2001)	175
3.	JOSH LAMBO (2017-21)	76
4.	Jason Myers (2015-17)	64
5.	Seth Marler (2003)	20
	Goal Percentage (min. 25 FGA)	
l.	JOSH LAMBO (2017-21)	93.8
· · 2.	Jason Myers (2015-17)	81.0
3.	Josh Scobee (2004-14)	80.8
4.	Mike Hollis (1995-2001)	80.6
	· · · · · · · · · · · · · · · · · · ·	



	a Points Made		6.	Gardner Minshew II (2019-20)	5,530
1.	Josh Scobee (2004-14)	317	7.	Blaine Gabbert (2011-13)	4,357
2.	Mike Hollis (1995-2001)	239	8.	Quinn Gray (2005-07)	1,252
3.	Jason Myers (2015-17)	76	Pas	s Attempts	
4.	JOSH LAMBO (2017-21)	71	1.	Mark Brunell (1995-2003)	3,616
5.	Seth Marler (2003)	30	2.	Blake Bortles (2014-18)	2,632
6.	John Carney (2007)	20	3.	David Garrard (2002-10)	2,281
Extr	a-Point Percentage (min. 25 XPA)		4.	Byron Leftwich (2003-06)	1,344
1.	Seth Marler (2003)	100.0	5.	Chad Henne (2012-17)	891
2.	Mike Hollis (1995-2001)	98.8	6.	Gardner Minshew II (2019-20)	797
3.	Josh Scobee (2004-14)	98.4	7.	Blaine Gabbert (2011-13)	777
4.	John Carney (2007)	95.2	8.	Quinn Gray (2005-07)	180
5.	JOSH LAMBO (2017-21)	92.2	Pas	s Completions	
Touc	hdowns		1.	Mark Brunell (1995-2003)	2,184
1.	Maurice Jones-Drew (2006-13)	81	2.	Blake Bortles (2014-18)	1,561
2.	Fred Taylor (1998-2008)	70	3.	David Garrard (2002-10)	1,406
3.	Jimmy Smith (1995-2005)	69	4.	Byron Leftwich (2003-06)	789
4.	James Stewart (1995-99)	38	5.	Chad Henne (2012-17)	513
5.	Marcedes Lewis (2006-17)	33	6.	Gardner Minshew II (2019-20)	501
6.	Keenan McCardell (1996-2001)	30	7.	Blaine Gabbert (2011-13)	414
7.	Allen Robinson (2014-17)	22	8.	Mike Glennon (2020)	111
8.	Allen Hurns (2014-17)	21	Con	secutive Pass Completions	
9.	Stacey Mack (1999-2002)	20	1.	David Garrard (Nov. 14-21, 2010)	17
10.	Leonard Fournette (2017-19)	19	2.	Gardner Minshew II (Sept. 13, 2020)	16
	secutive Field Goals Made		3.	Byron Leftwich (Oct. 17-24, 2004)	15
1.	JOSH LAMBO (DEC. 2, 2018-NOV. 3, 2019)	24	4.	Gardner Minshew II (Oct. 11, 2020)	14
••	JOSH LAMBO (NOV. 19, 2017-NOV. 11, 2018)		5.	Gardner Minshew II (Sept 8, 2019)	13
3.	Josh Scobee (Nov. 27, 2011-Nov. 4, 2012)	20		Mark Brunell (Sept. 7, 2003 at Car.)	13
0.	Mike Hollis (Nov. 1, 1998-Sept. 19, 1999)	20		Mark Brunell (Oct. 6, 1996 at N.O.)	13
5.	Jason Myers (Nov. 15, 2015-Sept. 11, 2016)	16	Con	npletion % (min. 200 attempts)	. •
J.	Mike Hollis (Oct. 12-Nov. 30, 1997)	16	1.	Gardner Minshew II (2019-20)	62.9
7.	Josh Scobee (Sept. 11-Nov. 13, 2011)	15	2.	David Garrard (2002-10)	61.6
/٠	Josh Scobee (Oct. 1-Nov. 26, 2006)	15	3.	Mark Brunell (1995-2003)	60.4
9.	Josh Scobee (Dec. 23, 2012-Nov. 10, 2013)	14	4.	Blake Bortles (2014-18)	59.3
<i>'</i> .	Josh Scobee (Sept. 12-Nov. 14, 2010)	14	5.	Byron Leftwich (2003-06)	58.7
Long	jest Field Goals	14	6.	Chad Henne (2012-17)	57.6
	JOSH LAMBO (Nov. 8, 2020 vs. HOU)	59	7.	Blaine Gabbert (2011-13)	53.3
1.	Josh Scobee (Oct. 3, 2010 vs. IND)	59		gest Pass Completions	33.3
2		58		-	90t
3. 4.	Jason Myers (Sept. 20, 2015 vs. MIA) JOSH LAMBO (OCT. 28, 2018 VS. PHI)	57	1.	Blake Bortles (Dec. 27, 2015 at N.O.) Byron Leftwich (Sept. 28, 2003 at HOU)	90t 84t
4. 5.	JOSH LAMBO (DEC. 29, 2019 VS. IND)		3.		
J.	JOSH LAMBO (NOV. 5, 2017 VS. CIN)	56 56		Chad Henne (Nov. 18, 2012 at HOU)	81t
	Jason Myers (Dec. 24, 2016 vs. TEN)	56	4.	Blake Bortles (Nov. 11, 2018 at IND) Blake Bortles (Dec. 13, 2015 vs. IND)	80 80t
8.	JOSH LAMBO (Nov. 11, 2018 AT IND)	55		Blaine Gabbert (Sept. 23, 2012 at IND)	
0.	Josh Scobee (Dec. 15, 2013 vs. BUF)	55		Quinn Gray (Nov. 4, 2007 at N.O.)	80t 80t
			0	• 1	
0	Josh Scobee (Sept. 18, 2011 at NYJ)	55	8. 9.	Mark Brunell (Sept. 15, 2002 at K.C.)	79t
	secutive Extra Points Made			Mark Brunell (Nov. 1, 1998 at BAL)	78t
1.	Mike Hollis (Oct. 22, 1995-Dec. 9, 2001)	220	10.	Blake Bortles (Dec. 10, 2017 vs. SEA)	75t
2.	Josh Scobee (Nov. 8, 2009-Jan. 1, 2012)	82		David Garrard (Nov. 21, 2010 vs. CLE)	75
3.	Josh Scobee (Sept. 12, 2004-Jan. 1, 2006)	59		Mark Brunell (Nov. 9, 1997 vs. K.C.)	75
4.	Josh Scobee (Dec. 16, 2007-Nov. 1, 2009)	58		chdown Passes	
5.	Josh Scobee (Sept. 10, 2006-Dec. 16, 2007)	55	1.	Mark Brunell (1995-2003)	144
6.	Josh Scobee (Sept. 16, 2012-Dec. 22, 2013)	39	2.	Blake Bortles (2014-18)	103
7.	Seth Marler (Sept. 7-Dec. 28, 2003)	30	3.	David Garrard (2002-10)	89
DVC	SING		4.	Byron Leftwich (2003-06)	51
			5.	Gardner Minshew II (2019-20)	37
	ing Yards		6.	Chad Henne (2012-17)	27
1.	Mark Brunell (1995-2003)	25,698	7.	Blaine Gabbert (2011-13)	22
2.	Blake Bortles (2014-18)	17,646	8.	Quinn Gray (2005-07)	12
3.	David Garrard (2002-10)	16,003		gest Passing Touchdowns	
4.	Byron Leftwich (2003-06)	9,042	1.	Blake Bortles (Dec. 27, 2015 at N.O.)	90
5.	Chad Henne (2012-17)	5,817	2.	Byron Leftwich (Sept. 28, 2003 at HOU)	84



3. Chad Henne (Nov. 18, 2012 at HOU) 81 4. Blake Bortles (Nov. 11, 2018 at IND) 80 Blaine Gabbert (Sept. 23, 2012 at IND) 80 Blaine Gabbert (Sept. 23, 2012 at IND) 80 Quinn Gray (Nov. 4, 2007 at N.O.) 80 8. Mark Brunell (Sept. 15, 2002 at K.C.) 79 9. Mark Brunell (Nov. 1, 1998 at BAL) 78 10. Blake Bortles (Dec. 10, 2017 vs. SEA) 75 Interceptions Thrown 1. Mark Brunell (1995-2003) 86 2. Blake Bortles (2014-18) 75 3. David Garrard (2002-10) 54 4. Byron Leftwich (2003-06) 36 5. Chad Henne (2012-17) 75.4 Blake Bortles (2012-17) 80 6. T.J. Yeldon (2015-18) 1,775 6. Blaine Gabbert (2011-13) 24 1nterception % (min. 125 attempts) 1. Gardner Minshew II (2019-20) 1.4 2. Cody Kessler (2018) 1.5 3. David Garrard (2002-10) 5.4 4. Byarol Leftwich (2003-06) 36 5. Chad Henne (2012-17) 26 6. Blaine Gabbert (2011-13) 1.5 7. Blake Bortles (1998-2002) 1,498 7. Blake Bortles (2014-18) 1,775 8. David Garrard (2002-10) 1,746 8. David Garrard (2002-10) 1,498 9. Stacey Mack (1999-2002) 1,498 10. Natrone Means (1996-97) 1,330 11. Fred Taylor (1998-2008) 2,428 2. Maurice Jones-Drew (2006-13) 1,804 3. David Garrard (2002-10) 2.4	
Blake Bortles (Dec. 13, 2015 vs. IND) 80 Blaine Gabbert (Sept. 23, 2012 at IND) 80 Quinn Gray (Nov. 4, 2007 at N.O.) 80 8. Mark Brunell (Sept. 15, 2002 at K.C.) 79 1. Fred Taylor (1998-2008) 11,271 9. Mark Brunell (Nov. 1, 1998 at BAL) 78 2. Maurice Jones-Drew (2006-13) 8,071 10. Blake Bortles (Dec. 10, 2017 vs. SEA) 75 3. James Stewart (1995-99) 2,951 Interceptions Thrown 4. Leonard Fournette (2017-19) 2,631 1. Mark Brunell (1995-2003) 86 5. Mark Brunell (1995-2003) 2,219 2. Blake Bortles (2014-18) 75 6. T.J. Yeldon (2015-18) 1,872 3. David Garrard (2002-10) 54 7. Blake Bortles (2014-18) 1,775 4. Byron Leftwich (2003-06) 36 8. David Garrard (2002-10) 1,746 5. Chad Henne (2012-17) 26 9. Stacey Mack (1999-2002) 1,498 6. Blaine Gabbert (2011-13) 24 10. Natrone Means (1996-97) 1,330 Interception % (min. 125 attempts) 1. Fred Taylor (1998-2008) 2,428 2. Cody Kessler (2018) 1.5 2. Maurice Jones-Drew (2006-13) 1,804 7. Blake Bortles (2006-13) 1,804 1. Fred Taylor (1998-2008) 2,428 2. Maurice Jones-Drew (2006-13) 1,804 7. Blake Bortles (2014-18) 1. Fred Taylor (1998-2008) 2,428 2. Maurice Jones-Drew (2006-13) 1,804 7. Blake Bortles (2014-18) 1. Fred Taylor (1998-2008) 2,428 2. Maurice Jones-Drew (2006-13) 1,804 7. Blake Bortles (2014-18) 1. Fred Taylor (1998-2008) 2,428 8. David Garrard (2002-10) 1. Fred Taylor (1998-2008) 2,428 9. Stacey Mack (1999-2008) 2,428 9. Stacey Mack (1998-2008) 2,428	
Blaine Gabbert (Sept. 23, 2012 at IND) 80 Quinn Gray (Nov. 4, 2007 at N.O.) 80 Rushing Yards	
Quinn Gray (Nov. 4, 2007 at N.O.) Rushing Yards 8. Mark Brunell (Sept. 15, 2002 at K.C.) 79 1. Fred Taylor (1998-2008) 11,271 9. Mark Brunell (Nov. 1, 1998 at BAL) 78 2. Maurice Jones-Drew (2006-13) 8,071 10. Blake Bortles (Dec. 10, 2017 vs. SEA) 75 3. James Stewart (1995-99) 2,951 Interceptions Thrown 4. Leonard Fournette (2017-19) 2,631 1. Mark Brunell (1995-2003) 86 5. Mark Brunell (1995-2003) 2,219 2. Blake Bortles (2014-18) 75 6. T.J. Yeldon (2015-18) 1,872 3. David Garrard (2002-10) 54 7. Blake Bortles (2014-18) 1,775 4. Byron Leftwich (2003-06) 36 8. David Garrard (2002-10) 1,746 5. Chad Henne (2012-17) 26 9. Stacey Mack (1999-2002) 1,498 6. Blaine Gabbert (2011-13) 24 10. Natrone Means (1996-97) 1,330 Interception % (min. 125 attempts) 1. Gardner Minshew II (2019-20) 1.4 1. Fred Taylor (1998-2008) 2,428 2. Cody Kessler (2018) 1.5 Maurice Jones-Drew (2006-13) 1,804	
8. Mark Brunell (Sept. 15, 2002 at K.C.) 79 9. Mark Brunell (Nov. 1, 1998 at BAL) 78 10. Blake Bortles (Dec. 10, 2017 vs. SEA) 75 11. Mark Brunell (1995-99) 2,951 12. Mark Brunell (1995-2003) 86 13. David Garrard (2002-10) 54 14. Byron Leftwich (2003-06) 36 15. Chad Henne (2012-17) 26 16. Blaine Gabbert (2011-13) 24 17. Gardner Minshew II (2019-20) 1.4 18. David Coyle-Sole 1.746 19. Stacey Mack (1999-2008) 2,428 20. Cody Kessler (2018) 1.5	
9. Mark Brunell (Nov. 1, 1998 at BAL) 78 10. Blake Bortles (Dec. 10, 2017 vs. SEA) 75 Interceptions Thrown 1. Mark Brunell (1995-2003) 86 2. Blake Bortles (2014-18) 75 3. David Garrard (2002-10) 54 4. Byron Leftwich (2003-06) 36 5. Chad Henne (2012-17) 26 6. Blaine Gabbert (2011-13) 24 1. Gardner Minshew II (2019-20) 1.4 2. Cody Kessler (2018) 78 2. Maurice Jones-Drew (2006-13) 8,071 3. James Stewart (1995-99) 2,951 4. Leonard Fournette (2017-19) 2,631 5. Mark Brunell (1995-2003) 2,219 6. T.J. Yeldon (2015-18) 1,872 7. Blake Bortles (2014-18) 1,775 8. David Garrard (2002-10) 1,746 9. Stacey Mack (1999-2002) 1,498 10. Natrone Means (1996-97) 1,330 11. Fred Taylor (1998-2008) 2,428 2. Maurice Jones-Drew (2006-13) 1,804	
10. Blake Bortles (Dec. 10, 2017 vs. SEA) 75 Interceptions Thrown 1. Mark Brunell (1995-2003) 86 2. Blake Bortles (2014-18) 75 3. David Garrard (2002-10) 54 4. Byron Leftwich (2003-06) 36 5. Chad Henne (2012-17) 26 6. Blaine Gabbert (2011-13) 24 7. Blake Gardner Minshew II (2019-20) 1.4 7. Gardner Minshew II (2019-20) 1.4 7. Gardner Minshew II (2019-20) 1.4 7. Blake Bortles (2014-18) 1,775 8. David Garrard (2002-10) 1,746 9. Stacey Mack (1999-2002) 1,498 10. Natrone Means (1996-97) 1,330 Rushing Attempts 1. Fred Taylor (1998-2008) 2,428 2. Maurice Jones-Drew (2006-13) 1,804	
Interceptions Thrown 4. Leonard Fournette (2017-19) 2,631 1. Mark Brunell (1995-2003) 86 5. Mark Brunell (1995-2003) 2,219 2. Blake Bortles (2014-18) 75 6. T.J. Yeldon (2015-18) 1,872 3. David Garrard (2002-10) 54 7. Blake Bortles (2014-18) 1,775 4. Byron Leftwich (2003-06) 36 8. David Garrard (2002-10) 1,746 5. Chad Henne (2012-17) 26 9. Stacey Mack (1999-2002) 1,498 6. Blaine Gabbert (2011-13) 24 10. Natrone Means (1996-97) 1,330 Interception % (min. 125 attempts) 1. Gardner Minshew II (2019-20) 1.4 1. Fred Taylor (1998-2008) 2,428 2. Cody Kessler (2018) 1.5 2. Maurice Jones-Drew (2006-13) 1,804	
1. Mark Brunell (1995-2003) 86 5. Mark Brunell (1995-2003) 2,219 2. Blake Bortles (2014-18) 75 6. T.J. Yeldon (2015-18) 1,872 3. David Garrard (2002-10) 54 7. Blake Bortles (2014-18) 1,775 4. Byron Leftwich (2003-06) 36 8. David Garrard (2002-10) 1,746 5. Chad Henne (2012-17) 26 9. Stacey Mack (1999-2002) 1,498 6. Blaine Gabbert (2011-13) 24 10. Natrone Means (1996-97) 1,330 Interception % (min. 125 attempts) 1. Gardner Minshew II (2019-20) 1.4 1. Fred Taylor (1998-2008) 2,428 2. Cody Kessler (2018) 1.5 2. Maurice Jones-Drew (2006-13) 1,804	
2. Blake Bortles (2014-18) 75 6. T.J. Yeldon (2015-18) 1,872 3. David Garrard (2002-10) 54 7. Blake Bortles (2014-18) 1,775 4. Byron Leftwich (2003-06) 36 8. David Garrard (2002-10) 1,746 5. Chad Henne (2012-17) 26 9. Stacey Mack (1999-2002) 1,498 6. Blaine Gabbert (2011-13) 24 10. Natrone Means (1996-97) 1,330 Interception % (min. 125 attempts) 1. Gardner Minshew II (2019-20) 1.4 1. Fred Taylor (1998-2008) 2,428 2. Cody Kessler (2018) 1.5 2. Maurice Jones-Drew (2006-13) 1,804	
3. David Garrard (2002-10) 54 7. Blake Bortles (2014-18) 1,775 4. Byron Leftwich (2003-06) 36 8. David Garrard (2002-10) 1,746 5. Chad Henne (2012-17) 26 9. Stacey Mack (1999-2002) 1,498 6. Blaine Gabbert (2011-13) 24 10. Natrone Means (1996-97) 1,330 Interception % (min. 125 attempts) 1. Gardner Minshew II (2019-20) 1.4 1. Fred Taylor (1998-2008) 2,428 2. Cody Kessler (2018) 1.5 2. Maurice Jones-Drew (2006-13) 1,804	
4. Byron Leftwich (2003-06) 36 8. David Garrard (2002-10) 1,746 5. Chad Henne (2012-17) 26 9. Stacey Mack (1999-2002) 1,498 6. Blaine Gabbert (2011-13) 24 10. Natrone Means (1996-97) 1,330 Interception % (min. 125 attempts) 1. Gardner Minshew II (2019-20) 1.4 1. Fred Taylor (1998-2008) 2,428 2. Cody Kessler (2018) 1.5 2. Maurice Jones-Drew (2006-13) 1,804	
5. Chad Henne (2012-17) 26 9. Stacey Mack (1999-2002) 1,498 6. Blaine Gabbert (2011-13) 24 10. Natrone Means (1996-97) 1,330 Interception % (min. 125 attempts) 1. Gardner Minshew II (2019-20) 1.4 1. Fred Taylor (1998-2008) 2,428 2. Cody Kessler (2018) 1.5 2. Maurice Jones-Drew (2006-13) 1,804	
6. Blaine Gabbert (2011-13) 24 10. Natrone Means (1996-97) 1,330 Interception % (min. 125 attempts) 1. Gardner Minshew II (2019-20) 1.4 1. Fred Taylor (1998-2008) 2,428 2. Cody Kessler (2018) 1.5 2. Maurice Jones-Drew (2006-13) 1,804	
Interception % (min. 125 attempts) 1. Gardner Minshew II (2019-20) 1.4 1. Fred Taylor (1998-2008) 2,428 2. Cody Kessler (2018) 1.5 2. Maurice Jones-Drew (2006-13) 1,804	
1. Gardner Minshew II (2019-20) 1.4 1. Fred Taylor (1998-2008) 2,428 2. Cody Kessler (2018) 1.5 2. Maurice Jones-Drew (2006-13) 1,804	
2. Cody Kessler (2018) 1.5 2. Maurice Jones-Drew (2006-13) 1,804	
,	
3. David Garrard (2002-10) 2.4 3. James Stewart (1995-99) 765	
Mark Brunell (1995-2003) 2.4 4. Leonard Fournette (2017-19) 666	
5. Byron Leftwich (2003-06) 2.7 5. T.J. Yeldon (2015-18) 465	
6. Mike Glennon (2020) 2.8 6. Mark Brunell (1995-2003) 429	
Quinn Gray (2005-07) 2.8 7. Natrone Means (1996-97) 396	
Blake Bortles (2014-18) 2.8 8. David Garrard (2002-10) 380	
300-Yard Passing Games 9. Stacey Mack (1999-2002) 372	
1. Mark Brunell (1995-2003) 22 10. Blake Bortles (2014-18) 281	
2. Blake Bortles (2014-18) 20 11. Greg Jones (2004-12) 270	
3. David Garrard (2002-10) 6 Rushing Touchdowns	
4. Gardner Minshew II (2019-20) 5 1. Maurice Jones-Drew (2006-13) 68	
Chad Henne (2012-17) 5 2. Fred Taylor (1998-2008) 62	
6. Byron Leftwich (2003-06) 4 3. James Stewart (1995-99) 33	
7. Quinn Gray (2003-07) 2 4. Stacey Mack (1999-2002) 19	
8. TREVOR LAWRENCE (2021) 1 5. Leonard Fournette (2017-19) 17	
400-Yard Passing Games David Garrard (2002-10) 17	
1. Mark Brunell (1995-2003) 2 7. Mark Brunell (1995-2003) 14	
2. Blake Bortles (2014-18) 1 8. Natrone Means (1996-97) 11	
Consecutive Games with a TD Pass 9. Greg Jones (2004-12) 10	
1. Blake Bortles (Sept. 13-Dec. 27, 2015) 15 Consecutive Games with a Rushing TD	
2. Mark Brunell (Oct. 7, 2001-Sept. 15, 2002) 14 1. Maurice Jones-Drew (Nov. 12-Dec. 31, 2006) 8	
3. Byron Leftwich (Nov. 30, 2003-Oct. 24, 2004) 12 2. Maurice Jones-Drew (Oct. 18-Nov. 22, 2009) 5	
4. Blake Bortles (Sept. 11-Nov. 27, 2016) 11 3. Maurice Jones-Drew (Nov. 11-Dec. 2, 2007) 4	
5. Mark Brunell (Oct. 22, 2000-Sept. 1, 2001) 10 Fred Taylor (Dec. 3-23, 2000) 4	
6. David Garrard (Dec. 17, 2006-Oct. 14, 2007) 8 Fred Taylor (Dec. 13, 1999-Jan. 2, 2000) 4	
Byron Leftwich (Sept. 25-Nov. 20, 2005) 8 James Stewart (Nov. 21-Dec. 13, 1999) 4	
Mark Brunell (Oct. 19-Dec. 7, 1997) 8 Fred Taylor (Nov. 1-22, 1998) 4	
Mark Brunell (Sept. 17-Nov. 12, 1995) 8 Natrone Means (Nov. 9-30, 1997) 4	
Consecutive Games with No INTs Rushing Average (min. 100 attempts)	
1. David Garrard (Sept. 9-Nov. 25, 2007) 8 1. Blake Bortles (2014-18) 6.32	
2. David Garrard (Dec. 11, 2005-Nov. 5, 2006) 6 2. Mark Brunell (1995-2003) 5.17	
3. Mark Brunell (Oct. 11-Nov. 14, 1999) 5 3. Fred Taylor (1998-2008) 4.64	
Mark Brunell (Dec. 1, 1996-Sept. 22, 1997) 5 4. David Garrard (2002-10) 4.59	
Consecutive Passes with No INTs 5. Maurice Jones-Drew (2006-13) 4.47	
1. David Garrard (Sept. 9-Nov. 25, 2007) 209 6. JAMES ROBINSON (2020-2021) 4.50	
2. David Garrard (Dec. 4, 2005-Nov. 12, 2006) 175 7. Rashad Jennings (2009-12) 4.21	
3. Mark Brunell (Nov. 24, 1996-Sept. 28, 1997) 172 8. Jordan Todman (2012-14) 4.05	
4. Gardner Minshew II (Sept. 8-Oct. 13, 2019) 163 9. T.J. Yeldon (2015-18) 4.03	
5. David Garrard (Nov. 22-Dec. 17, 2009) 155 Longest Runs from Scrimmage	
Passer Rating (min. 200 attempts) 1. Leonard Fournette (Oct. 8, 2017 at PIT) 90t	
1. Gardner Minshew II (2019-20) 93.1 2. Leonard Fournette (Sept. 29, 2019 at DEN) 81	
2. David Garrard (2002-10) 85.8 3. Maurice Jones-Drew (Nov. 1, 2009 at TEN) 80t	
3. Mark Brunell (1995-2003) 85.4 Fred Taylor (Dec. 9, 2007 vs. CAR) 80t	
4. Blake Bortles (2014-18) 80.6 5. Maurice Jones-Drew (Nov. 1, 2009 at TEN) 79t	



6.	Fred Taylor (Oct. 12, 1998 vs. MIA)	77t	9.	Cecil Shorts III (2011-14)	2,343
7.	Fred Taylor (Oct. 14, 2007 vs. HOU)	76	10.	Reggie Williams (2004-08)	2,322
	Fred Taylor (Dec. 10, 2006 vs. IND)	76	11.	Keelan Cole (2017-20)	2,242
9.	Leonard Fournette (Oct. 15, 2017 vs. LAR)	75t	Recei	ving Touchdowns	
Longe	est Rushing TDs		1.	Jimmy Smith (1995-2005)	67
1.	Leonard Fournette (Oct. 8, 2017 at PIT)	90	2.	Marcedes Lewis (2006-17)	33
2.	Maurice Jones-Drew (Nov. 1, 2009 at TEN)	80	3.	Keenan McCardell (1996-2001)	30
	Fred Taylor (Dec. 9, 2007 vs. CAR)	80	4.	Allen Robinson (2014-17)	22
4.	Fred Taylor (Oct. 12, 1998 vs. MIA)	77	5.	Allen Hurns (2014-17)	21
5.	Leonard Fournette (Oct. 15, 2017 vs. LAR)	75	6.	Reggie Williams (2004-08)	18
200-1	ard Rushing Games		7.	Ernest Wilford (2004-10)	15
1.	Leonard Fournette (2017-19)	1		Matt Jones (2005-08)	15
	Fred Taylor (1998-2008)	1	9.	Mike Sims-Walker (2008-11)	14
100-	ard Rushing Games		10.	DJ CHARK JR. (2018-21)	14
1.	Fred Taylor (1998-2008)	48		Kyle Brady (1999-2006)	13
2.	Maurice Jones-Drew (2006-13)	27		ecutive Games with Receiving TD	_
3.	Leonard Fournette (2017-19)	8	1.	Allen Hurns (Sept. 27-Nov. 15, 2015)	7
4.	James Stewart (1995-99)	6	2.	Allen Robinson (Nov. 29-Dec. 27, 2015)	5
5.	JAMES ROBINSON (2020)	4	3.	Julius Thomas (Nov. 19-Dec. 13, 2015)	4
6.	T.J. Yeldon (2015-18)	3		Marcedes Lewis (Dec. 1-22, 2013)	4
	ecutive 100-Yard Games			Cecil Shorts III (Nov. 8-Dec. 2, 2012)	4
1.	Fred Taylor (Oct. 16-Dec. 17, 2000)	9		Reggie Williams (Dec. 9-30, 2007)	4
2.	Maurice Jones-Drew (Oct. 31-Dec. 12, 2010)	6		Per Reception (min. 100 receptions)	
3.	Fred Taylor (Nov. 25-Dec. 23, 2007)	5	1.	Jimmy Smith (1995-2005)	14.25
4.	Maurice Jones-Drew (Dec. 15, 2011-Jan. 1,	3	2.	Allen Hurns (2014-17)	14.12
	2012)	0	3.	Keelan Cole (2017-20)	14.10
	Fred Taylor (Nov. 14-28, 2004)	3	-	Allen Robinson (2014-17)	14.10
	Fred Taylor (Nov. 23-Dec. 7, 2003)	3	5. 6.	Ernest Wilford (2004-10) DJ CHARK JR. (2018-21)	13.86
	Stacey Mack (Dec. 16-30, 2001)	3	7.	Mike Sims-Walker (2008-11)	13.50 13.49
RECE	IVING			ard Receiving Games	13.47
	otions		1.	Jimmy Smith (1995-2005)	2
1.	Jimmy Smith (1995-2005)	862	2.	Justin Blackmon (2012-13)	1
2.	Keenan McCardell (1996-2001)	499	۷.	Keenan McCardell (1996-2001)	1
3.	Marcedes Lewis (2006-17)	375	100-9	ard Receiving Games	•
4.	Maurice Jones-Drew (2006-13)	335	1.	Jimmy Smith (1995-2005)	46
5.	Fred Taylor (1998-2008)	286	2.	Keenan McCardell (1996-2001)	19
6.	Kyle Brady (1999-2006)	241	3.	Allen Robinson (2014-17)	8
7.	Allen Robinson (2014-17)	202	0.	Allen Hurns (2014-17)	8
8.	Pete Mitchell (1995-2002)	191	5.	Cecil Shorts III (2011-14)	7
9.	Reggie Williams (2004-08)	189	6.	Matt Jones (2005-08)	6
	Allen Hurns (2014-17)	189		Mike Sims-Walker (2008-10)	6
Cons	ecutive Games with Reception		8.	Keelan Cole (2017-20)	4
1.	Jimmy Smith (Oct. 29, 1995-Dec. 17, 2000)	86		DJ CHARK JR. (2018-21)	4
2.	Jimmy Smith (Sept. 9, 2001-Jan. 1, 2006)	76	10.	Justin Blackmon (2012-13)	3
3.	Maurice Jones-Drew (Dec. 10, 2006-Dec. 19,	65	Conse	ecutive 100-Yard Games	
	2010)		1.	Jimmy Smith (Oct. 24-Nov. 14, 2004)	3
4.	Keenan McCardell (Dec. 28, 1998-Jan. 6, 2002)			Jimmy Smith (Dec. 19, 1999-Jan. 2, 2000)	3
5.	Keenan McCardell (Sept. 1, 1996-Dec. 13,	45		Jimmy Smith (Nov. 21-Dec. 2, 1999)	3
,	1998)	10		Jimmy Smith (Sept. 12-26, 1999)	3
6.	Allen Robinson (Sept. 7, 2014-Sept. 10, 2017)	43		Jimmy Smith (Nov. 29-Dec. 13, 1998)	3
7.	Allen Hurns (Sept. 7, 2014-Oct. 27, 2016)	38		Jimmy Smith (Nov. 9-23, 1997)	3
8.	Leonard Fournette (Sept. 10, 2017 - Dec. 22, 2019)	36		Jimmy Smith (Aug. 31-Sept. 22, 1997)	3
Recei	ving Yards		Longe	est Receptions	
1.	Jimmy Smith (1995-2005)	12,287	1.	Allen Robinson (Dec. 27, 2015 at N.O.)	90t
2.	Keenan McCardell (1996-2001)	6,393	2.	Troy Edwards (Sept. 28, 2003 at HOU)	84t
3.	Marcedes Lewis (2006-16)	4,502	3.	Justin Blackmon (Nov. 18, 2012 at HOU)	81t
4.	Maurice Jones-Drew (2006-13)	2,873	4.	Donte Moncrief (Dec. 11, 2018 at IND)	80t
5.	Allen Robinson (2014-17)	2,848		Allen Hurns (Dec. 13, 2015 vs. IND)	80t
6.	Allen Hurns (2014-17)	2,631		Cecil Shorts III (Sept. 23, 2012 at IND)	80t
7.	Kyle Brady (1999-2006)	2,500		Reggie Williams (Nov. 4, 2007 at N.O.)	80t
8.	Fred Taylor (1998-2008)	2,361			



				77 100 100 100 100 100 100 100 100 100 1	
Long	est Receiving TDs		6.	Brad Nortman (2016-17)	7,424
1.	Allen Robinson (Dec. 27, 2015 at N.O.)	90	Inside	The 20	
2.	Troy Edwards (Sept. 28, 2003 at Hou.)	84	1.	Bryan Barker (1995-2000)	151
3.	Justin Blackmon (Nov. 18, 2012 at HOU)	81	2.	Chris Hanson (2001-06)	136
4.	Donte Moncrief (Nov. 11, 2018 at IND)	80	3.	Bryan Anger (2011-15)	113
	Allen Hurns (Dec. 13, 2015 vs. IND)	80	4.	LOGAN COOKE (2018-21)	82
	Cecil Shorts III (Sept. 23, 2012 at IND)	80	5.	Adam Podlesh (2007-10)	75
	Reggie Williams (Nov. 4, 2007 at N.O.)	80		Average (min. 100 punts)	
8.	Patrick Johnson (Sept. 15, 2002 at K.C.)	79	1.	Bryan Anger (2012-15)	46.8
9.	Fred Taylor (Nov. 1, 1998 at BAL)	78	2.	LOGAN COOKE (2018-21)	46.4
10.	Keelan Cole (Dec. 10, 2017 vs. SEA)	75	3.	Brad Nortman (2016-17)	45.3
		, 0	4.	Bryan Barker (1995-2000)	43.5
YARI	DAGE		5.	Chris Hanson (2001-06)	42.9
Scrin	nmage Yards		-	verage (min. 100 punts)	7217
1.	Fred Taylor (1998-2008)	13,632	1.	LOGAN COOKE (2018-21)	43.0
2.	Jimmy Smith (1995-2005)	12,286	2.	Bryan Anger (2012-15)	40.5
3.	Maurice Jones-Drew (2006-13)	10,944	3.	Brad Nortman (2016-17)	39.2
4.	Keenan McCardell (1996-2001)	6,393	4.	Adam Podlesh (2007-10)	37.8
5.	Marcedes Lewis (2006-17)	4,502			37.0
6.	James Stewart (1995-99)	3,804		st Touchbacks (min. 100 punts)	17
7.	Leonard Fournette (2017-19)	3,640	1.	LOGAN COOKE (2018-20)	14
8.	T.J. Yeldon (2015-18)	3,174	2.	Brad Nortman (2016-17)	17
9.	Allen Robinson (2014-17)	2,848	3.	Adam Podlesh (2007-10)	19
10.	Allen Hurns (2014-17)	2,631	4.	Bryan Anger (2012-15)	27
	urpose Yards	2,031	5.	Bryan Barker (1995-2000)	43
	•	12 / / 0	RETU	RNS	
1.	Fred Taylor (1998-2008)	13,640			
2.	Maurice Jones-Drew (2006-13)	13,115		ff Returns	
3.	Jimmy Smith (1995-2005)	12,875	1.	Maurice Jones-Drew (2006-13)	79
4.	Keenan McCardell (1996-2001)	6,499	2.	Deji Karim (2010-11)	77
5.	Marcedes Lewis (2006-17)	4,502	3.	Brian Witherspoon (2008-09)	76
6.	James Stewart (1995-99)	3,804	4.	Reggie Barlow (1996-2000)	70
7.	Reggie Barlow (1996-2000)	3,687	5.	Jordan Todman (2012-14)	68
8.	Leonard Fournette (2017-19)	3,640	6.	Willie Jackson (1995-97)	58
9.	Mike Thomas (2009-12)	3,276	7.	David Allen (2003-04)	52
10.	T.J. Yeldon (2015-18)	3,174	8.	Derrick Wimbush (2005-06)	47
11.	Allen Robinson (2014-17)	2,848	9.	Elvis Joseph (2001-02)	44
PUN1	ring		10.	Corey Grant (2015-18)	41
				ff Return Yards	
Punts		/F/	1.	Maurice Jones-Drew (2006-12)	2,054
1.	Bryan Barker (1995-2000)	456	2.	Deji Karim (2010-11)	1,900
2.	Chris Hanson (2001-06)	424	3.	Brian Witherspoon (2008-09)	1,818
3.	Bryan Anger (2012-15)	360	4.	Jordan Todman (2012-14)	1,762
4.	Adam Podlesh (2007-10)	229	5.	Reggie Barlow (1996-2000)	1,634
5.	LOGAN COOKE (2018-21)	223	6.	Willie Jackson (1995-97)	1,206
6.	Brad Nortman (2016-17)	164	7.	Derrick Wimbush (2005-06)	1,136
	est Punts		8.	David Allen (2003-04)	1,041
1.	Bryan Barker (Oct. 11, 1999 at NYJ)	83	9.	Elvis Joseph (2001-02)	990
2.	Brad Nortman (Oct. 2, 2016 vs. IND)	78	10.	Corey Grant (2015-18)	967
3.	Adam Podlesh (Oct. 28, 2007 at T.B.)	76	Kick F	Return Average (min. 50 returns)	
4.	Chris Hanson (Nov. 20, 2005 at TEN)	74	1.	Maurice Jones-Drew (2006-13)	26.00
5.	Bryan Anger (Oct. 4, 2012 vs. DET)	73	2.	Jordan Todman (2012-14)	25.91
6.	LOGAN COOKE (DEC. 16, 2018 vs. WAS)	72	3.	Deji Karim (2010-11)	24.68
7.	Bryan Anger (Dec. 14, 2014 at BAL)	69	4.	Brian Witherspoon (2008-09)	23.92
	Chris Hanson (Sept. 12, 2004 at BUF)	69	5.	Reggie Barlow (1996-2000)	23.34
9.	Brad Nortman (Dec. 18, 2016 at HOU)	67	6.	Willie Jackson (1995-97)	20.79
	Brad Nortman (Sept. 11, 2016 vs. G.B.)	67	Longe	st Kickoff Returns	
Punt	Yards		1.	Marqise Lee (Dec. 18, 2016 at HOU)	100t
1.	Bryan Barker (1995-2000)	19,849		Maurice Jones-Drew (Nov. 4, 2007 at N.O.)	100t
2.	Chris Hanson (2001-06)	18,190	3.	Alvis Whitted (Dec. 26, 1999 at TEN)	98t
3.	Bryan Anger (2012-15)	16,855	4.	Elvis Joseph (Nov. 18, 2001 at PIT)	95t
4.	LOGAN COOKE (2018-21)	10,345	5.	Maurice Jones-Drew (Dec. 10, 2006 vs. IND)	93t
5.	Adam Podlesh (2007-10)	9,751	6.	Reggie Barlow (Dec. 7, 1997 vs. N.E.)	92t

1.	Maurice Jones-Drew (2006-11)	2
2.	Marqise Lee (2014-2019)	1
	Derrick Wimbush (2005-06)	1
	Jimmy Smith (1995-2005)	1
	Elvis Joseph (2001-02)	1
	Alvis Whitted (1998-2001)	1
	Reggie Barlow (1996-2000)	1
Punt	Returns	
1.	Reggie Barlow (1996-2000)	146
2.	Alvin Pearman (2005-08)	81
3.	Mike Thomas (2009-12)	75
4.	Ace Sanders (2013-14)	57
5.	Dede Westbrook (2017-20)	44
6.	David Allen (2003-04)	42
7.	Rashad Greene Sr. (2015-18)	41
В.	Jaydon Mickens (2017-18)	39
	Damon Gibson (2001-02)	39
10.	Chris Hudson (1995-98)	32
Punt	Return Yards	
1.	Reggie Barlow (1996-2000)	1,581
2.	Alvin Pearman (2005-08)	693
3.	Mike Thomas (2009-12)	620
4.	David Allen (2003-04)	468
5.	Rashad Greene Sr. (2015-18)	448
6.	Dede Westbrook (2017-20)	425
7.	Ace Sanders (2013-14)	367
8.	Chris Hudson (1995-98)	348
9.	Jaydon Mickens (2017-18)	346
10.	Damon Gibson (2001-02)	333
Punt	Return Average (min. 25 returns)	
1.	Bobby Shaw (2002)	12.40
2.	David Allen (2003-04)	11.14
3.	Rashad Greene Sr. (2015-18)	10.93
4.	Chris Hudson (1995-98)	10.88
5.	Reggie Barlow (1996-2000)	10.83
6.	Jermaine Lewis (2003-04)	9.71
	Dede Westbrook (2017-20)	9.70
7.	· · · · · · · · · · · · · · · · · · ·	
	Jaydon Mickens (2017-18)	8.87
8.	Jaydon Mickens (2017-18) Alvin Pearman (2005-08)	8.87 8.56
8. 9.		
8. 9. 10.	Alvin Pearman (2005-08) Damon Gibson (2001-02)	8.56
8. 9. 10. Long	Alvin Pearman (2005-08) Damon Gibson (2001-02) gest Punt Returns	8.56 8.54
8. 9. 10. Long 1.	Alvin Pearman (2005-08) Damon Gibson (2001-02) gest Punt Returns Keelan Cole Sr. (Nov. 15, 2020 AT G.B.)	8.56 8.54 91t
8. 9. 10. Long 1. 2.	Alvin Pearman (2005-08) Damon Gibson (2001-02) gest Punt Returns	8.56 8.54
8. 9. 10. Long 1. 2.	Alvin Pearman (2005-08) Damon Gibson (2001-02) gest Punt Returns Keelan Cole Sr. (Nov. 15, 2020 AT G.B.) Reggie Barlow (Sept. 13, 1998 vs. K.C.) Mike Thomas (Dec. 19, 2010 at IND)	8.56 8.54 91t 85t 78t
8. 9. 10. Long 1. 2.	Alvin Pearman (2005-08) Damon Gibson (2001-02) gest Punt Returns Keelan Cole Sr. (Nov. 15, 2020 AT G.B.) Reggie Barlow (Sept. 13, 1998 vs. K.C.) Mike Thomas (Dec. 19, 2010 at IND) Dede Westbrook (Dec. 16, 2018 VS. WAS)	8.56 8.54 91t 85t
8. 9. 10. Long 1. 2. 3.	Alvin Pearman (2005-08) Damon Gibson (2001-02) gest Punt Returns Keelan Cole Sr. (Nov. 15, 2020 AT G.B.) Reggie Barlow (Sept. 13, 1998 vs. K.C.) Mike Thomas (Dec. 19, 2010 at IND) Dede Westbrook (Dec. 16, 2018 VS. WAS) Reggie Barlow (Nov. 21, 1999 vs. N.O.)	8.56 8.54 91t 85t 78t 74t
8. 9. 10. Long 1. 2. 3. 4.	Alvin Pearman (2005-08) Damon Gibson (2001-02) gest Punt Returns Keelan Cole Sr. (Nov. 15, 2020 AT G.B.) Reggie Barlow (Sept. 13, 1998 vs. K.C.) Mike Thomas (Dec. 19, 2010 at IND) Dede Westbrook (Dec. 16, 2018 VS. WAS) Reggie Barlow (Nov. 21, 1999 vs. N.O.) Rashad Greene Sr. (Dec. 13, 2015 vs. IND)	8.56 8.54 91t 85t 78t 74t
8. 9. 10. Long 1. 2. 3. 4.	Alvin Pearman (2005-08) Damon Gibson (2001-02) gest Punt Returns Keelan Cole Sr. (Nov. 15, 2020 AT G.B.) Reggie Barlow (Sept. 13, 1998 vs. K.C.) Mike Thomas (Dec. 19, 2010 at IND) Dede Westbrook (Dec. 16, 2018 VS. WAS) Reggie Barlow (Nov. 21, 1999 vs. N.O.) Rashad Greene Sr. (Dec. 13, 2015 vs. IND) Jaydon Mickens (Dec. 10, 2017 vs. SEA)	8.56 8.54 91t 85t 78t 74t 74t 73t
8. 9. 10. Long 1. 2. 3. 4. 6.	Alvin Pearman (2005-08) Damon Gibson (2001-02) gest Punt Returns Keelan Cole Sr. (Nov. 15, 2020 AT G.B.) Reggie Barlow (Sept. 13, 1998 vs. K.C.) Mike Thomas (Dec. 19, 2010 at IND) Dede Westbrook (Dec. 16, 2018 VS. WAS) Reggie Barlow (Nov. 21, 1999 vs. N.O.) Rashad Greene Sr. (Dec. 13, 2015 vs. IND) Jaydon Mickens (Dec. 10, 2017 vs. SEA) Bobby Shaw (Oct. 6, 2002 vs. PHI)	8.56 8.54 91t 85t 78t 74t 74t
8. 9. 10. Long 11. 22. 33. 44. 66. Punt	Alvin Pearman (2005-08) Damon Gibson (2001-02) Jest Punt Returns Keelan Cole Sr. (Nov. 15, 2020 AT G.B.) Reggie Barlow (Sept. 13, 1998 vs. K.C.) Mike Thomas (Dec. 19, 2010 at IND) Dede Westbrook (Dec. 16, 2018 VS. WAS) Reggie Barlow (Nov. 21, 1999 vs. N.O.) Rashad Greene Sr. (Dec. 13, 2015 vs. IND) Jaydon Mickens (Dec. 10, 2017 vs. SEA) Bobby Shaw (Oct. 6, 2002 vs. PHI)	8.56 8.54 91t 85t 78t 74t 74t 73t 72
8. 9. 10. Long 1. 2. 3. 4. 6. 7. 8. Punt	Alvin Pearman (2005-08) Damon Gibson (2001-02) Jest Punt Returns Keelan Cole Sr. (Nov. 15, 2020 AT G.B.) Reggie Barlow (Sept. 13, 1998 vs. K.C.) Mike Thomas (Dec. 19, 2010 at IND) Dede Westbrook (Dec. 16, 2018 VS. WAS) Reggie Barlow (Nov. 21, 1999 vs. N.O.) Rashad Greene Sr. (Dec. 13, 2015 vs. IND) Jaydon Mickens (Dec. 10, 2017 vs. SEA) Bobby Shaw (Oct. 6, 2002 vs. PHI) Return Touchdowns Reggie Barlow (1996-2000)	8.56 8.54 91t 85t 78t 74t 74t 73t 72 69t
8. 99. 110. LLong 11. 22. 33. 4. 66. 77. 88. Punt	Alvin Pearman (2005-08) Damon Gibson (2001-02) Jest Punt Returns Keelan Cole Sr. (Nov. 15, 2020 AT G.B.) Reggie Barlow (Sept. 13, 1998 vs. K.C.) Mike Thomas (Dec. 19, 2010 at IND) Dede Westbrook (Dec. 16, 2018 VS. WAS) Reggie Barlow (Nov. 21, 1999 vs. N.O.) Rashad Greene Sr. (Dec. 13, 2015 vs. IND) Jaydon Mickens (Dec. 10, 2017 vs. SEA) Bobby Shaw (Oct. 6, 2002 vs. PHI) Return Touchdowns Reggie Barlow (1996-2000) Keelan Cole Sr. (2017-20)	8.56 8.54 91t 85t 78t 74t 74t 73t 72 69t
8. 9. 10. Long 1. 2. 3. 4. 6. 7. 8. Punt	Alvin Pearman (2005-08) Damon Gibson (2001-02) gest Punt Returns Keelan Cole Sr. (Nov. 15, 2020 AT G.B.) Reggie Barlow (Sept. 13, 1998 vs. K.C.) Mike Thomas (Dec. 19, 2010 at IND) Dede Westbrook (Dec. 16, 2018 VS. WAS) Reggie Barlow (Nov. 21, 1999 vs. N.O.) Rashad Greene Sr. (Dec. 13, 2015 vs. IND) Jaydon Mickens (Dec. 10, 2017 vs. SEA) Bobby Shaw (Oct. 6, 2002 vs. PHI) t Return Touchdowns Reggie Barlow (1996-2000) Keelan Cole Sr. (2017-20) Dede Westbrook (2017-20)	8.56 8.54 91t 85t 78t 74t 74t 73t 72 69t
1. 2. 3. 4. 6. 7.	Alvin Pearman (2005-08) Damon Gibson (2001-02) Jest Punt Returns Keelan Cole Sr. (Nov. 15, 2020 AT G.B.) Reggie Barlow (Sept. 13, 1998 vs. K.C.) Mike Thomas (Dec. 19, 2010 at IND) Dede Westbrook (Dec. 16, 2018 VS. WAS) Reggie Barlow (Nov. 21, 1999 vs. N.O.) Rashad Greene Sr. (Dec. 13, 2015 vs. IND) Jaydon Mickens (Dec. 10, 2017 vs. SEA) Bobby Shaw (Oct. 6, 2002 vs. PHI) Return Touchdowns Reggie Barlow (1996-2000) Keelan Cole Sr. (2017-20) Dede Westbrook (2017-20) Jaydon Mickens (2017-18)	8.56 8.54 91t 85t 78t 74t 74t 73t 72 69t
8. 9. 10. Long 1. 2. 3. 4. 6. 7. 8. Punt	Alvin Pearman (2005-08) Damon Gibson (2001-02) gest Punt Returns Keelan Cole Sr. (Nov. 15, 2020 AT G.B.) Reggie Barlow (Sept. 13, 1998 vs. K.C.) Mike Thomas (Dec. 19, 2010 at IND) Dede Westbrook (Dec. 16, 2018 VS. WAS) Reggie Barlow (Nov. 21, 1999 vs. N.O.) Rashad Greene Sr. (Dec. 13, 2015 vs. IND) Jaydon Mickens (Dec. 10, 2017 vs. SEA) Bobby Shaw (Oct. 6, 2002 vs. PHI) t Return Touchdowns Reggie Barlow (1996-2000) Keelan Cole Sr. (2017-20) Dede Westbrook (2017-20)	8.56 8.54 91t 85t 78t 74t 74t 73t 72 69t

DEFENSE

Interc	eptions	
1.	Rashean Mathis (2003-12)	30
2.	Aaron Beasley (1996-2001)	15
3.	Donovin Darius (1998-2006)	14
4.	Derek Cox (2009-12)	12
5.	Paul Posluszny (2011-17)	11
6.	Jalen Ramsey (2016-19)	9
	Telvin Smith Sr. (2014-18)	9
8.	A.J. Bouye (2017-19)	8
	Mike Peterson (2003-08)	8
	Chris Hudson (1995-98)	8
Longe	st Interceptions Returns	
1.	Aaron Beasley (Sept. 12, 1999 vs. S.F.)	93t
2.	Rashean Mathis (Oct. 5, 2008 vs. PIT)	72t
3.	Tashaun Gipson Sr. (Sept. 10, 2017 at HOU)	67
4.	Rashean Mathis (Sept. 21, 2008 at IND)	61t
5.	Paul Posluszny (Oct. 13, 2013 at DEN)	59t
	Returned for Touchdown	
1.	Rashean Mathis (2003-12)	3
•	Telvin Smith Sr. (2014-18)	3
2	· · · · · · · · · · · · · · · · · · ·	2
3.	Aaron Beasley (1996-2001) cutive Games with INT	4
		2
1.	Brian Williams (Oct. 14-Nov. 11, 2007)	3
2	Rashean Mathis (Jan. 1 - Sept. 18, 2006)	3
3.	Barry Church (Dec. 17 - 24, 2017)	2
	A.J. Bouye (Nov. 12 - 19, 2017)	2
	A.J. Bouye (Sept. 24 - Oct. 1, 2017)	2
	Jalen Ramsey (Dec. 3-10, 2017)	2 2
	Jalen Ramsey (Dec. 18-24, 2016)	
	Geno Hayes (Dec. 5-15, 2013)	2 2
	Derek Cox (Oct. 7-21, 2012)	
	Morgan Trent (Dec. 24, 2011-Jan. 1, 2012)	2 2
	Rashean Mathis (Dec. 31, 2006-Sept. 9, 2007)	
	Gerald Sensabaugh (Dec. 3-10, 2006)	2 2
	Rashean Mathis (Sept. 10-18, 2006)	2
	Rashean Mathis (Oct. 16-30, 2005) Donovin Darius (Nov. 21-28, 2004)	2
	Mike Peterson (Nov. 23-30, 2003)	2
	Marlon McCree (Dec. 1-8, 2002)	2
	Marlon McCree (Nov. 10-17, 2002)	2
	Donovin Darius (Oct. 31-Nov. 7, 1999)	2
	Chris Hudson (Sept. 20-27, 1998)	2
	Chris Hudson (Nov. 2-9, 1997)	2
	James Williams (Nov. 26-Dec. 3, 1995)	2
Sacks	Junica Wittiama (NOV. 20-DEC. 3, 1773)	_
	Tony Prockons (1007-2002)	55.0
1.	Tony Brackens (1996-2003)	55.0
2.	Yannick Ngakoue (2016-19)	37.5
3.	Joel Smeenge (1995-2000)	34.0
4.	Calais Campbell (2017-19)	31.5
5.	John Henderson (2002-09)	29.0
6.	Paul Spicer (2001-08)	28.5
0	Kevin Hardy (1996-2001)	28.5
	cutive Games with Sack	•
1.	Tony Brackens (Nov. 11-Dec. 30, 2001)	8
2.	Seven players, last:	4
	JOSH ALLEN (OCT. 6-27, 2019)	
Tackle		
1.	Daryl Smith (2004-12)	1,089
2.	Paul Posluszny (2011-17)	973
3.	Donovin Darius (1998-2006)	858
4.	Mike Peterson (2003-08)	837



5.	Kevin Hardy (1996-2001)	789	
6.	Telvin Smith (2014-18)	580	
7.	John Henderson (2002-09)	563	
8.	Rashean Mathis (2003-12)	554	
Take	eaways		
1.	Rashean Mathis (2003-12)	35	
2.	Donovin Darius (1998-2006)	20	
3.	Tony Brackens (1996-2003)	18	
	Aaron Beasley (1996-2001)	18	
FUM	IBLES		
Fum	bles		
1.	Mark Brunell (1995-2003)	53	
2.	Blake Bortles (2014-18)	46	
3.	David Garrard (2002-10)	44	
4.	Fred Taylor (1998-2008)	26	
	Byron Leftwich (2003-06)	26	
6.	Maurice Jones-Drew (2006-13)	22	
7.	Blaine Gabbert (2011-13)	21	
Fum	bles Lost		
1.	David Garrard (2002-10)	21	
2.	Blake Bortles (2014-18)	19	
3.	Mark Brunell (1995-2003)	18	
4.	Fred Taylor (1998-2008)	17	
5.	Gardner Minshew II (2019-20)	11	
6.	Maurice Jones-Drew (2006-13)	10	
	Byron Leftwich (2003-06)	10	
Ford	ed Fumbles		
1.	Tony Brackens (1996-2003)	27	
2.	Yannick Ngakoue (2016-19)	14	
3.	Daryl Smith (2004-12)	9	
	Joel Smeenge (1995-2000)	9	
5.	John Henderson (2002-09)	8	
	Akin Ayodele (2002-05)	8	
	Kevin Hardy (1996-2001)	8	
8.	Paul Spicer (2000-08)	7	
	Bobby McCray (2004-07)	7	
	Donovin Darius (1998-2006)	7	
	Aaron Beasley (1996-2001)	7	
Орр	onent Fumble Recoveries		
1.	Tony Brackens (1996-2003)	13	
2.	Telvin Smith Sr. (2014-18)	6	
	(

	Kevin Hardy (1996-2001)	6
	Bryan Schwartz (1995-99)	6
	Travis Davis (1995-98)	6
Long	est Fumble Recovery Returns	
1.	Aaron Beasley (Nov. 8, 1998 vs. CIN)	90t
2.	Donovin Darius (Nov. 1, 1998 at BAL)	83t
3.	MYLES JACK (OCT. 1, 2017 AT N.Y. JETS)	81t
4.	Daryl Smith (Oct. 14, 2007 vs. HOU)	77t
5.	Yannick Ngakoue (DEC. 31, 2017 at TEN)	67t
6.	Ainsley Battles (Dec. 3, 2001 vs. G.B.)	60t
BLOC	CKS	
Block	red Field Goals	
1.	Marcus Stroud (2001-07)	2
	Clyde Simmons (1996-97)	2
3.	Calais Campbell (2017-19)	1
	Tyson Alualu (2010-16)	1
	Chris Clemons (2014-15)	1
	Rashean Mathis (2003-10)	1
	John Henderson (2002-09)	1
	Gerald Sensabaugh (2005-08)	1
	Akin Ayodele (2002-05)	1
	Don Davey (1995-98)	1
Block	ed Field Goal Returns	
1.	Chris Hudson (Sept. 22, 1997 vs. PIT)	1
	Mickey Washington (Dec. 1, 1996 vs. CIN)	1
Block	red Punts	
1.	Donovin Darius (1998-2006)	2
	Dave Thomas (1995-99)	2
Block	red Punt Returns	
1.	DANIEL THOMAS (OCT. 25, 2020 AT LAC)	1
	Mike Harris (Dec. 30, 2012 at TEN)	1
	Zach Potter (Dec. 15, 2011 at ATL)	1
	Alvis Whitted (Nov. 1, 1998 at BAL)	1
	Jimmy Smith (Dec. 3, 1995 at DEN)	1
Block	ted Extra Points	
1.	Cody Davis (Nov. 3, 2019 vs. HOU)	1
	Telvin Smith Sr. (Dec. 31, 2017 at TEN)	1
	Jalen Myrick (Dec. 24, 2017 at S.F.)	1
	Sen'Derrick Marks (Nov. 20, 2016 at DET)	1
	Tony Brackens (Oct. 5, 1997 vs. CIN)	1
	Clyde Simmons (Sept. 22, 1996 at N.E.)	1

Donovin Darius (1998-2006) Fernando Bryant (1999-2003)

SINGLE GAME RECORDS

				,	
SCOR	RING		5.	Mark Brunell (Sept. 10, 2000 at BAL)	386
Point	<u> </u>		6.	Blake Bortles (Dec. 24, 2017 at S.F.)	382
1.	James Stewart (Oct. 12, 1997 vs. PHI)	30	7.	Blake Bortles (Nov. 8, 2015 at NYJ)	381
2.	Maurice Jones-Drew (Dec. 11, 2011 vs. T.B.)	24	8.	Blake Bortles (Sept. 16, 2018 vs. N.E.)	376 376
	Fred Taylor (Nov. 19, 2000 at PIT)	24	10.	Mark Brunell (Sept. 20, 1998 vs. BAL) Gardner Minshew II (Oct. 6, 2019 AT CAR)	374
4.	Several players tied	18	11.	Blake Bortles (Dec. 27, 2015 at N.O.)	368
Touch	ndowns		12.	Byron Leftwich (Oct. 10, 2004 at S.D.)	357
1.	James Stewart (Oct. 12, 1997 vs. PHI)	5		ing TDs	337
2.	Maurice Jones-Drew (Dec. 11, 2011 vs. T.B.)	4	1.	Blake Bortles (Dec. 6, 2015 at TEN)	5
	Fred Taylor (Nov. 19, 2000 at PIT)	4	2.	Blake Bortles (Sept. 16, 2018 vs. N.E.)	4
4.	Several players tied	3	۷.	Blake Bortles (Sept. 16, 2010 vs. N.L.)	4
Field	Goals			Blake Bortles (Dec. 27, 2015 at N.O.)	4
1.	Josh Scobee (Oct. 10, 2010 at BUF)	5		Blake Bortles (Oct. 11, 2015 at T.B.)	4
	Josh Scobee (Nov. 25, 2007 vs. BUF)	5		Chad Henne (Nov. 18, 2012 at HOU)	4
	Mike Hollis (Sept. 10, 2000 at BAL)	5		David Garrard (Oct. 31, 2010 at DAL)	4
	Mike Hollis (Nov. 30, 1997 vs. BAL)	5		Quinn Gray (Dec. 30, 2007 at HOU)	4
	Mike Hollis (Dec. 1, 1996 vs. CIN)	5		Mark Brunell (Nov. 29, 1998 at CIN)	4
6.	Several players tied	4	Inter	ceptions	
Extra	Points		1.	Mark Brunell (Oct. 20, 1996 at STL)	5
1.	Josh Scobee (Dec. 23, 2007 vs. OAK)	7	2.	Jake Luton (Nov. 22, 2020 VS. PIT)	4
2.	JOSH LAMBO (Dec. 17, 2017 vs. HOU)	6		Blake Bortles (Oct, 7, 2018 at K.C.)	4
	Jason Myers (Dec. 13, 2015 vs. IND)	6		Luke McCown (Sept. 18, 2011 at NYJ)	4
	Mike Hollis (Dec. 3, 2000 vs. CLE)	6		David Garrard (Sept. 19, 2010 at S.D.)	4
	Mike Hollis (Nov. 1, 1998 at BAL)	6		David Garrard (Nov. 12, 2006 vs. HOU)	4
PASS	SING.		Aver	age Gain Per Attempt (min. 20 attempts)	
			1.	Blake Bortles (Oct. 22, 2017 at IND)	12.7
	Completions		2.	David Garrard (Oct. 21, 2010 at DAL)	12.4
1.	Mark Brunell (Oct. 20, 1996 at STL)	37	3.	Rob Johnson (Aug. 31, 1997 at BAL)	12.3
2.	Byron Leftwich (Oct. 10, 2004 at S.D.)	36	4.	Byron Leftwich (Oct. 5, 2003 vs. S.D.)	12.0
3.	Blake Bortles (Oct. 7, 2018 at K.C.)	33	5.	Mark Brunell (Nov. 1, 1998 at BAL)	11.9
	Blake Bortles (Oct. 27, 2016 at TEN)	33	6.	Mark Brunell (Nov. 21, 1999 vs. N.O.)	11.7
,	Nick Foles (Nov. 17, 2019 at IND)	33	7.	Blake Bortles (Dec. 17, 2017 vs. HOU)	11.2
6.	Nick Foles (Nov. 24, 2019 at TEN)	32 32	DIIC	HING	
	Blake Bortles (Dec. 24, 2017 at S.F.) Blake Bortles (Nov. 13, 2016 vs. HOU)	32			
	Blake Bortles (Oct. 12, 2014 at TEN)	32		ing Attempts	
10.	Blake Bortles (Sept. 18, 2016 at S.D.)	31	1.	Fred Taylor (Sept. 25, 2005 at NYJ	37
	Attempts	31	2.	Fred Taylor (Dec. 21, 2003 vs. N.O.)	34
1.	Blake Bortles (Oct, 7, 2018 at K.C.)	61	3.	Maurice Jones-Drew (Oct. 18, 2009 vs. STL)	33
2.	Blake Bortles (Oct. 27, 2016 vs. TEN)	54	4.	Fred Taylor (Nov. 23, 2003 at NYJ)	32
	Byron Leftwich (Oct. 10, 2004 at S.D.)	54		Fred Taylor (Dec. 17, 2000 at CIN)	32
4.	Blake Bortles (Oct. 18, 2015 vs. HOU)	53	7	Fred Taylor (Dec. 6, 1998 vs. Det.) Maurice Jones-Drew (Dec. 5, 2010 at TEN)	32
5.	Mark Brunell (Oct. 20, 1996 at STL)	52	7.		31
6.	Blake Bortles (Nov. 12, 2017 vs. LAC)	51	Duch	Fred Taylor (Oct. 29, 2000 at DAL)	31
	Chad Henne (Dec. 29, 2013 at IND)	51		ing Yards	227
	Chad Henne (Dec. 23, 2012 vs. N.E.)	51	1.	Fred Taylor (Nov. 19, 2000 at PIT) Leonard Fournette (Sept. 29, 2019 at DEN)	234
9.	TREVOR LAWRENCE (Sept. 13, 2021 at HOU)	51	2. 3.		225 194
Comp	letion % (min. 20 attempts)		3. 4.	Fred Taylor (Dec. 21, 2003 vs. N.O.) Maurice Jones-Drew (Dec. 5, 2010 at TEN)	186
1.	Gardner Minshew II (Sept. 13, 2020 VS. IND)	95.0	5.	Fred Taylor (Dec. 6, 1998 vs. DET)	183
2.	Gardner Minshew II (Sept. 8, 2019 VS. K.C.)	88.0	6.	Leonard Fournette (Oct. 8, 2017 at PIT)	181
3.	Mark Brunell (Sept. 7, 2003 at CAR)	85.2	0.	Fred Taylor (Dec. 3, 2000 vs. CLE)	181
4.	Mark Brunell (Oct. 29, 2000 at DAL)	83.3	8.	Maurice Jones-Drew (Sept. 23, 2012 at IND)	177
	Rob Johnson (Aug. 31, 1997 at BAL)	83.3	0.	Maurice Jones-Drew (Nov. 1, 2009 at TEN)	177
6.	David Garrard (Dec. 2, 2007 at IND)	82.8	10.	Maurice Jones-Drew (Jan. 1, 2012 vs. IND)	169
7.	David Garrard (Oct. 31, 2010 at DAL)	81.0		,	
8.	David Garrard (Oct. 10, 2010 at BUF)	80.0			
	Mark Brunell (Oct. 6, 1996 at N.O.)	80.0	Duch	ing Touchdowns	
Passi	ng Yards			-	5
1.	Mark Brunell (Sept. 22, 1996 at N.E.)	432	1. 2.	James Stewart (Oct. 12, 1997 vs. PHI) Nine players, last:	4
2.	Blake Bortles (Oct. 7, 2018 at K.C.)	430	۷.	Maurice Jones-Drew (Oct. 18, 2009 vs. STL)	4
3.	Mark Brunell (Oct. 20, 1996 at STL)	421	Ruch	ing Average (min. 10 attempts)	
4.	Blake Bortles (Sept. 30, 2018 vs. NYJ)	388		g e. e.ge (To attempts)	



SINGLE GAME RECORDS

Maurice Jones-Drew (Oct. 14, 2007 vs. HOU] 10.42						
First Taylor (Dict. 31, 1999 at CIN)	1.	Maurice Jones-Drew (Dec. 10, 2006 vs. IND)	11.07	10.	Keenan McCardell (Oct. 20, 1996 at STL)	232
Maurice Jonnes-Drew (Sept. 24, 2006 at INI) 7.92	2.	. , ,		DIIN	ITINC	
Statesy Mark (Dec. 39, 2001 vs. K.C.)	3.	•				
Free Taylor (Nov. 19, 2000 at PIT)	4.	·		Punt	ts	
ECEIVING ECEPTIONS EXECUTION G EXECUTION	5.	-	7.81	1.	Bryan Anger (Sept. 8, 2013 vs. K.C.)	11
Purts Inside 20 (since 2000)	6.	Fred Taylor (Nov. 19, 2000 at PIT)	7.80	2.	Adam Podlesh (Nov. 16, 2008 vs. TEN)	10
ELLPHYNE	7.	Leonard Fournette (Sept. 29, 2019 at DEN)	7.76	3.	Several players tied	9
ELLPHYNE	nco	FIVINO		Punt		
Reenan McCardell (Oct. 20, 1994 at STL) 16 Jimmy Smith (Sept. 10, 2000 at BAL) 15 Justin Blackmon (Oct. 12, 2010 at DEN) 14 Jimmy Smith (Jan. 2, 2000 vs. CIN) 14 Jimmy Smith (Jan. 2, 2000 vs. CIN) 14 Jimmy Smith (Jan. 2, 2000 vs. CIN) 15 Keenan McCardell (Oct. 2, 32, 2000 at NP1) 11 Keenan McCardell (Dec. 12, 2000 vs. PIT) 12 Justin Blackmon (Nov. 18, 2012 at DEN) 291 Justin Blackmon (Nov. 18, 2013 at DEN) 292 Jimmy Smith (Rov. 21, 1979 vs. N. D. 105 JO JCHARK JR. (Joet. 2, 2017 vs. BAL) 3 Jimmy Smith (Dec. 2, 1979 vs. PIT 34 Jimmy Smith (Dec. 1, 1996 vs. CIN) 162 Reelving TDS 10 Marcelas Lewis (Sept. 24, 2017 vs. BAL) 3 Jimmy Smith (Dec. 1, 1996 vs. CIN) 162 Reelving TDS 10 Marcelas Lewis (Sept. 24, 2017 vs. BAL) 3 Jimmy Smith (Dec. 1, 1996 vs. CIN) 28 Pred Taylor (Nov. 19, 2000 at BAL) 291 Justin Blackmon (Nov. 18, 2012 at HOU) 295 Justin Blackmon (Nov. 18, 2012 at HOU) 296 Pred Taylor (Nov. 19, 2000 at BAL) 291 Justin Blackmon (Nov. 18, 2012 at HOU) 291 Justin Blackmon (Nov. 18, 2012 at HOU) 291 Justin Blackmon (Nov. 18, 2012 at HOU) 292 Jimmy Smith (Sept. 22, 2003 at No. 10 Jimmy Smith (Sept	KEU	LIVING				6
Seenan McCardell (Oct. 20, 1996 at STL) 16	Rece	ptions				
Jimmy Smith (Sept. 10, 2000 at BAL) 15 Justin Blackmon (Cot. 13, 2013 at DBN) 14 Jimmy Smith (Lan. 2, 2000 vs. CN) 14 Jimmy Smith (Lan. 2, 2000 vs. CN) 15 Keenan McCardeli (Dec. 23, 2000 vs. PT) 11 Keenan McCardeli (Dec. 23, 2000 vs. PT) 11 Keenan McCardeli (Dec. 19, 1979 vs. N.E.) 11 Spryan Anger (Dec. 11, 2015 at T.B.) 55.3 Spryan Anger (Dec. 12, 2012 vs. N.E.) 55.3	1.	Keenan McCardell (Oct. 20, 1996 at STL)	16			
Justin Blackmon (Dec. 13, 2013 at DBN) 14 Allen Hurns (Oct. 4, 2015 at IND) 11 Keenan McCardell (Det. 12, 2000 vs. PIT) 11 Keenan McCardell (Det. 1, 2000 vs. PIT) 11 Seenan McCardell (Det. 1, 2000 vs. PIT) 11 LooAn COMEK (Dec. 23, 2002 vs. PIT) 54.0 Keenan McCardell (Det. 1, 2000 vs. PIT) 11 LooAn COMEK (Dec. 11, 2015 at CHI) 55.0 Berda Mortman (Dec. 1, 2016 at CHI) 55.0 Berda Mortman (Dec. 1, 2016 at CHI) 55.0 Berda Mortman (Dec. 1, 2017 vs. N.E.) 11 LooAn COMEK (Dec. 2, 2000 vs. IND) 53.8 Berda Mortman (Dec. 2, 2016 vs. IND) 53.8 Berda Mortman (Dec. 2, 2016 vs. IND) 53.8 Berda Mortman (Dec. 2, 2016 vs. IND) 53.8 Berda Mortman (Dec. 2, 2014 vs. IND) 53.8 Berda Mortman (Dec. 1, 19, 1974 vs. DEL) 53.8 Berda Mortman (Dec. 2, 2014 vs. IND) 53.8 Berda Mortman (Dec. 2, 2016 at CHI) 53.8 Berda Mortman (Dec. 1, 19, 1974 vs. IND) 53.8 Berda Mortman (Dec. 1, 19, 1974 vs. IND) 53.8 Berda Mortman (Dec. 1, 19, 1974 vs. IND) 53.8 Berda Mortman (Dec. 1, 19, 1974 vs. IND) 53.8 Berda Mortman (Dec. 1, 19, 1974 vs. IND) 53.8 Berda Mortman (Dec. 1, 19, 1974 vs. IND) 53.8 Berda Mortman (Dec. 1, 19, 1974 vs. IND) 53.8 Berda Mortman (Dec. 1, 19, 1974 vs. IND) 53.8 Berda Mortman (Dec. 1, 19, 1974 vs. IND) 53.8 Berda Mortman (Dec. 1, 19, 1974 vs. IND) 53.8 Berda Mortman (Dec. 1, 19, 1974 vs. IND) 53.8 Berda Mortman (Dec. 1, 19, 1974 vs. IND) 53.8 Berda Mortman (Dec. 1, 19, 1974 vs. IND) 53.8 Berda Mortman (Dec. 1, 19, 1974 vs. IND) 53.8 Berda Mortman (Dec. 1, 19, 1974 vs. IND) 53.8 Berda Mortman	2.				, , , ,	
Jimmy Smith (Jan. 2, 2000 vs. CIN) Alter Humn (Got. 4, 2015 at 1RD) Keenan McCardell (Dec. 23, 2000 at NYO) Keenan McCardell (Dec. 23, 2000 at NYO) Keenan McCardell (Dec. 23, 2000 vs. PIT) Keenan McCardell (Dec. 23, 2000 vs. PIT) Keenan McCardell (Dec. 23, 2000 vs. PIT) Keenan McCardell (Dec. 1, 2010 vs. PIT) Justin Blackmon (Nov. 18, 2012 at HOU) Keelan Cole (Dec. 17, 2017 vs. NOU) Justin Blackmon (Cot. 1, 2013 at DEN) Keelan Cole (Dec. 17, 2017 vs. HOU) Justin Blackmon (Nov. 18, 2013 at DEN) Keelan Cole (Dec. 17, 2017 vs. HOU) Justin Blackmon (Nov. 18, 2012 at HOU) Justin Blackm	 3.	· · · · · · · · · · · · · · · · · · ·		Cros		3
Allen Hurns (Dct. 4, 2015 at IND) Keenan McCardell (Dcs. 2, 2000 at NYG) Keenan McCardell (Dcs. 7, 1977 vs. Ns.) Jimmy Smith (Sept. 10, 2000 at BAL) Jimmy Smith (Sept. 10, 2000 at BAL) Jimmy Smith (Nov. 21, 1979 vs. No.) Jimmy Smith (Sept. 22, 1979 vs. PIT) Allen Robinson (Dec. 4, 2015 at TEN) Jimmy Smith (Sept. 10, 2000 at BAL) Jimmy Smith (Sept. 22, 1979 vs. PIT) Andre Rison (Sept. 22, 2015 vs. No.) Ard Reson (Sept. 22, 2015 vs. No.) Andre Rison (Sept. 22, 2015 vs. No.) Jimmy Smith (Sept. 10, 2000 at BAL) Fred Taylor (Sept. 29, 2002 vs. Ny.) Jimmy Smith (Sept. 10, 2000 at BAL) Jimmy Smith (Sept. 10, 2000 at						F/ 0
Keenan McCardell (Dec. 23, 2000 at NYG) 11 12 13 14 15 15 15 15 15 15 15	5.					
Keenan McCardell (Doc. 7, 1979 vs. N.E.) 11 11 12 12 13 13 14 15 15 15 15 15 16 16 16).					
Seenah McCardell (Dec. 7, 1997 vs. N.E.) 11 15 15 16 16 17 17 18 18 18 18 18 18						
Seceing Yards						
Jimmy Smith (Sept. 10, 2000 at BAL) 291 Justin Blackmon (Nov. 18, 2012 at HOU) 234 Keenan McCardell (Oct. 20, 1996 at STL) 232 Jimmy Smith (Nov. 21, 1999 vs. N.O.) 220 Justin Blackmon (Cot. 13, 2013 at DEN) 190 Keelan Cote (Dec. 17, 2017 vs. HOU) 186 Justin Blackmon (Cot. 13, 2013 at DEN) 190 Keelan Cote (Dec. 17, 2017 vs. HOU) 186 DJ CHARK JR. (Oct. 6, 2019 at CAR) 164 Jimmy Smith (Jan. 2, 2000 vs. (IN) 165 DJ CHARK JR. (Oct. 6, 2019 at CAR) 164 Jimmy Smith (Sept. 12, 1979 vs. RDI) 162 Receiving TDs Marcedes Lewis (Sept. 24, 2017 vs. BAL) 3 Allen Robinson (Dec. 6, 2015 at TEN) 3 Jimmy Smith (Sept. 10, 2000 at BAL) 3 Jimmy Smith (Sept. 10, 2000 at BAL) 291 Fenet Taylor (Dec. 22, 2003 at N.O.) 295 Jimmy Smith (Sept. 10, 2000 at BAL) 291 Jimmy Smith (Sept. 20, 1979 at DEN) 245 Fred Taylor (Dec. 21, 2003 at N.O.) 225 Jimmy Smith (Sept. 10, 2000 at BAL) 291 Maurice Jones-Drew (Nov. 18, 2012 at HOU) 295 Jimmy Smith (Sept. 10, 2000 at BAL) 291 Maurice Jones-Drew (Nov. 12, 1010 vs. CLE) 200 Jimmy Smith (Sept. 10, 2000 at BAL) 291 Maurice Jones-Drew (Nov. 12, 1010 vs. CLE) 201 Maurice Jones-Drew (Nov. 12, 2010 vs. NU) 303 Jimmy Smith (Sept. 10, 2000 at BAL) 291 Maurice Jones-Drew (Nov. 12, 2010 vs. LEL) 291 Maurice Jones-Drew (Nov. 12, 2010 vs. LEL) 291 Maurice Jones-Drew (Nov. 12, 2010 vs. NU) 303 Jimmy Smith (Sept. 10, 2000 at BAL) 291 Maurice Jones-Drew (Nov. 12, 2010 vs. LEL) 291 Maurice Jones-Drew (Nov. 12, 2010 vs. NU) 303 Jimmy Smith (Sept. 10, 2000 at BAL) 291 Maurice Jones-Drew (Nov. 12, 2010 vs. LEL) 321 Maurice Jones-Drew (Nov. 12, 2010 vs. NU) 303 Jimmy Smith (Sept. 10, 2000 at BAL) 291 Maurice Jones-Drew (Nov. 12, 2010 vs. NU) 303 Jimmy Smith (Sept. 10, 2000 at BAL) 291 Maurice Jones-Drew (Nov. 12, 2010 vs. NU) 303 Jimmy Smith (Sept. 10, 2000 at BAL) 291 Maurice Jones-Drew (Nov. 12, 2010 vs. NU) 303 Jimmy Smith (Sept. 10, 2000 at BAL) 391 Ma	_		11	5.		
Mustin Blackmon (Nov. 18, 2012 at HOU) 234		•			-	
Metenan McCardell (Det. 20, 1996 at STL) 232				7.	Bryan Anger (Sept. 9, 2012 at MIN)	53.5
Metanam McCardell (Dot. 20, 1996 at STL) 232	<u>2.</u>				Bryan Anger (Sept. 23, 2012 at IND)	53.5
Justin Blackmon (Oct. 13, 2013 at DEN) 190 Keetan Cole (Dec. 17, 2017 vs. HOU) 186 Jimmy Smith (Dec. 17, 2017 vs. HOU) 186 Jimmy Smith (Sept. 22, 1997 vs. PIT) 164 Jimmy Smith (Sept. 1996 vs. CIN) 162 etectiving TDs Marcedes Lewis (Sept. 24, 2017 vs. BAL) 3 Jimmy Smith (Sept. 10, 2000 at BAL) 3 Several players tied 2 ards Per Reception (min. 4 receptions) Justin Blackmon (Not. 18, 2012 at HOU) 29.50 Andre Rison (Sept. 22, 1996 at N.E.) 28.75 Jimmy Smith (Sept. 10, 2000 at BAL) 291 Fred Taylor (Nov. 19, 2000 at BAL) 291 Leonard Fournette (Sept. 29, 2019 vs. KDJ) Justin Blackmon (Nov. 18, 2012 at HOU) 236 Keenam McCardell (Oct. 20, 1996 at STL) 232 Jimmy Smith (Sept. 10, 2000 at BAL) 291 Keenam McCardell (Oct. 20, 1996 at STL) 232 Jimmy Smith (Sept. 10, 2000 at BAL) 291 Maurice Jones-Drew (Oct. 21, 2000 at N.D.) 225 Jimmy Smith (Sept. 10, 2000 at BAL) 291 Maurice Jones-Drew (Oct. 21, 2000 at N.D.) 225 Jimmy Smith (Sept. 10, 2000 at BAL) 291 Maurice Jones-Drew (Oct. 21, 2000 at N.D.) 225 Jimmy Smith (Sept. 10, 2000 at BAL) 291 Maurice Jones-Drew (Oct. 20, 1996 at STL) 232 Jimmy Smith (Sept. 29, 2019 at DN) 245 Keenam McCardell (Oct. 20, 1996 at STL) 232 Jimmy Smith (Sept. 29, 2019 at DN) 245 Maurice Jones-Drew (Oct. 20, 1996 at STL) 232 Jimmy Smith (Sept. 29, 2019 at DN) 246 Maurice Jones-Drew (Oct. 14, 2007 vs. HOU) 246 Fred Taylor (Sept. 29, 2019 at DN) 245 Maurice Jones-Drew (Oct. 14, 2007 vs. HOU) 246 Maurice Jones-Drew (Oct. 14, 2007 vs. HOU) 246 Maurice Jones-Drew (Oct. 14, 2007 vs. HOU) 246 Fred Taylor (Sept. 29, 2019 at DN) 245 Maurice Jones-Drew (Oct. 14, 2007 vs. HOU) 246 Maurice Jones-Drew (Oct. 14, 2007 vs. HOU) 246 Maurice Jones-Drew (Oct. 14, 2007 vs. HOU) 246 Maurice Jones-Drew (Oct. 14, 2007 vs. HOU) 247 Jimmy Smith (Sept. 10, 2000 at BAL) 291 Maurice Jones-Drew (Oct. 14, 2007 vs. HOU) 246 Maurice Jones-Drew (Oct. 14, 2007 vs. HOU) 247 Jimmy Smith (Sept. 10, 2	3.	Keenan McCardell (Oct. 20, 1996 at STL)	232	Net A		
Light Ligh	٠.	Jimmy Smith (Nov. 21, 1999 vs. N.O.)	220		•	52.2
3. LÓGAN CÓDKE [Dec. 17, 2017 vs. HOU] Jimmy Smith (Sept. 22, 1997 vs. PIT) D. JCHARK JR. (Oct. 6, 2019 at CAR) Jimmy Smith (Sept. 22, 1997 vs. PIT) Marcedes Lewis (Sept. 24, 2017 vs. BAL) Allen Robinson (Dec. 6, 2015 at TEN) Jimmy Smith (Sept. 10, 2000 at BAL) Several payers tied 2 cards Per Reception (min. 4 receptions) D JCHARK JR. (Sept. 8, 2019 vs. K.C.) Justin Blackmon (Nov. 18, 2012 at HOU) ARDAGE ARDAGE ARDAGE ARDAGE ARDAGE Crimmage Yards Jimmy Smith (Sept. 10, 2000 at BAL) Jefferd Taylor (Nov. 19, 2000 at PIT) Justin Blackmon (Nov. 18, 2012 at HOU) Justin Blackmon (Nov. 18, 2012 at HOU) Justin Blackmon (Nov. 19, 2000 at BAL) Jefferd Taylor (Nov. 21, 2009 vs. NUJ) Justin Blackmon (Nov. 19, 2000 at SAL) Justin Blackmon (Nov. 18, 2010 vs. LND) Maurice Jones-Drew (Nov. 1, 2000 at BAL) Justin Blackmon (Nov. 19, 2000 at BAL) Maurice Jones-Drew (Nov. 21, 2019 vs. LD) Maurice Jones-Drew (Nov. 21, 2000 vs. IND) Jimmy Smith (Sept. 29, 2019 at DEN) Jimmy Smith (Sept. 29, 2019 at SAL) Jimmy Smith (Sept. 29, 2019 at SAL) Maurice Jones-Drew (Nov. 21, 2000 vs. IND) Jimmy Smith (Sept. 29, 2019 at DEN) Maurice Jones-Drew (Nov. 21, 2000 vs. IND) Jimmy Smith (Sept. 29, 2000 vs. NIV) Jimmy Smith (Sept. 29, 2019 at DEN) Maurice Jones-Drew (Nov. 21, 2000 at ARI) Jimmy Smith (Sept. 29, 2000 vs. NIV) Jimmy Smith (Sept. 29, 2000 vs. NIV) Maurice Jones-Drew (Nov. 21, 2000 vs. IND) Jimmy Smith (Sept. 29, 2000 vs. NIV) Maurice Jones-Drew (Nov. 21, 2000 vs. IND) Jimmy Smith (Sept. 20, 2000 vs. NIV) Maurice Jones-Drew (Nov. 1, 2000 at ARI) Jimmy Smith (Sept. 20, 2000 vs. NIV) Maurice Jones-Drew (Nov. 4, 2007 at N.O.) Maurice Jones-Drew (Nov. 4, 2007 at N.O.) Maurice Jones-Drew (Nov. 4, 2007 at N.O.) Maurice Jones-Drew (Nov	j.	Justin Blackmon (Oct. 13, 2013 at DEN)	190			
Jimmy Smith (Jan. 2, 2000 vs. CIN)		Keelan Cole (Dec. 17, 2017 vs. HOU)	186			
D. CHARK JR. (Oct. 6, 2019 at CAR)	7.	Jimmy Smith (Jan. 2, 2000 vs. CIN)	165			
Jimmy Smith (Sept. 2, 1997 vs. PIT) 164	3.	DJ CHARK JR. (Oct. 6, 2019 at CAR)	164			
RETURNS Receiving TDs Marcedes Lewis (Sept. 24, 2017 vs. BAL) 3 Allen Robinson (Dec. 6, 2015 at TEN) 3 Jimmy Smith (Sept. 10, 2000 at BAL) 3 Several players tied 2 ards Per Reception (min. 4 receptions) D CHARK JR. (Sept. 8, 2019 vs. K.C.) 36.50 Justin Blackmon (Nov. 18, 2012 at HOU) 29.50 Andre Rison (Sept. 22, 1996 at N.E.) 28.75 ARDAGE ARDAGE			164	J.	LOGAN COOKE (Dec. 13, 2017 at OAK)	47.2
Marcedes Lewis (Sept. 24, 2017 vs. BAL) 3 3 3 3 3 3 3 3 3	0.			RFT	IIRNS	
Marcedes Lewis (Sept. 24, 2017 vs. BAL) 3 Alten Robinson (Dec. 6, 2015 at TEN) 3 Deji Karim (Oct. 18, 2010 vs. TEN) 7 Deji Karim (Oct. 18, 2010 vs. TEN) 16 Deji Karim			102			
Allen Robinson (Dec. 6, 2015 at TEN) 3 Jimmy Smith (Sept. 10, 2000 at BAL) 3 Several players tited 2 ards Per Reception (min. 4 receptions) D J CHARK J.R. (Sept. 8, 2019 vs. K.C.) 36.50 Justin Blackmon (Nov. 18, 2012 at HOU) 33.71 Ernest Wilford (Dec. 24, 2005 at HOU) 29.50 Andre Rison (Sept. 22, 1996 at N.E.) 28.75 ARDAGE ARDAGE Crimmage Yards Jimmy Smith (Sept. 10, 2000 at BAL) 291 Justin Blackmon (Nov. 18, 2012 at HOU) 236 Keenan McCardell (Oct. 29, 2019 at STL) 232 Leonard Fournette (Sept. 29, 2012 vs. NYJ) 237 Jimmy Smith (Nov. 21, 1999 vs. N.O.) 220 Jimmy Smith (Sept. 10, 2000 at BAL) 291 Jimmy Smith (Nov. 21, 1999 vs. N.O.) 220 Jimmy Smith (Nov. 21, 1999 vs. N.O.) 220 Jimmy Smith (Sept. 20, 2002 vs. NYJ) 237 Jimmy Smith (Sept. 10, 2000 at BAL) 291 Leonard Fournette (Sept. 29, 2019 at DEN) 245 Leonard Fournette (Sept. 29, 2019 at STL) 232 Leonard Fournette (Sept. 29, 2019 at STL) 232 Jimmy Smith (Nov. 21, 1999 vs. N.O.) 220 Jimmy Smith (Nov. 21, 1999 vs. N.O.) 220 Jimmy Smith (Nov. 21, 1999 vs. N.O.) 220 Jimmy Smith (Sept. 10, 2000 at BAL) 291 Maurice Jones-Drew (Dec. 10, 2006 vs. IND) 303 Leonard Fournette (Sept. 29, 2019 at DEN) 248 Leonard Fournette (Sept	1.	-	2			
Jimmy Smith (Sept. 10, 2000 at BAL) 3 Jermaine Lewis (Oct. 10, 2004 at S.D.) 7 Target Part Part Part Part Part Part Part Par	١.	·		1.	· · · · · · · · · · · · · · · · · · ·	
Several players tied 2 Curtis Marsh Sr. (Nov. 12, 1995 vs. SEA) 7						
ARDAGE ARDAGE ARDAGE Crimmage Yards Binny Smith (Sept. 10, 2000 at BAL) Fred Taylor (Sept. 29, 2019 at BCL) Justin Blackmon (Nov. 18, 2012 at HOU) Justin Blackmon (Nov. 18, 2012 at HOU) ARDAGE Crimmage Yards Fred Taylor (Nov. 19, 2000 at PIT) Justin Blackmon (Nov. 18, 2010 at PIC) Fred Taylor (Sept. 29, 2019 at DEN) Justin Blackmon (Nov. 19, 2000 at PIT) Justin Blackmon (Nov. 18, 2010 vs. TEN) ARDAGE Crimmage Yards Jimmy Smith (Sept. 10, 2000 at BAL) Fred Taylor (Nov. 19, 2000 at PIT) Justin Blackmon (Nov. 18, 2010 vs. TEN) All-Purpose Yards Maurice Jones-Drew (Nov. 21, 2010 vs. CLE) Maurice Jones-Drew (Dec. 10, 2006 vs. IND) Jimmy Smith (Sept. 20, 2019 at DEN) Jimmy Smith (Sept. 20, 2003 vs. NYJ) Jimmy Smith (Sept. 20, 2000 vs. BAL) Fred Taylor (Sept. 20, 1998 vs. BAL) Jimmy Smith (Sept. 20, 2000 vs. IND) Jimmy Smith (Sept. 20,					Jermaine Lewis (Oct. 10, 2004 at S.D.)	7
1. Reggie Barlow (Oct. 25, 1998 at DEN) 206 2. Justin Blackmon (Nov. 18, 2012 at HOU) 33.71 28.75 ARDAGE ARGDAGE ARDAGE ARAGDAGE ARDAGE ARAGDAGE ARAGDAGAGAGAGAGAGAGAGAGAGAGAGAGAGAGAGAGA	4.		2		Curtis Marsh Sr. (Nov. 12, 1995 vs. SEA)	7
Justin Blackmon (Nov. 18, 2012 at HOU) 33.71		•		Kick	off Return Yards	
Justin Blackmon (Nov. 18, 2012 at HOU) 33.71 ARDAGE ARDAGHARAGNO ARDAGE AR	۱.	- · · · · · · · · · · · · · · · · · · ·	36.50	1.	Reggie Barlow (Oct. 25, 1998 at DEN)	206
ARDAGE ARDAGE ARDAGE crimmage Yards Jimmy Smith (Sept. 10, 2000 at BAL) Fred Taylor (Nov. 19, 2000 at FUL) Fred Taylor (Sept. 29, 2019 at No.) Fred Taylor (Sept. 20, 1998 vs. BAL) Jimmy Smith (Nov. 21, 1999 vs. No.) Fred Taylor (Sept. 20, 1998 vs. BAL) Jimmy Smith (Sept. 10, 2000 at BAL) Fred Taylor (Sept. 29, 2002 vs. NYJ) Justin Blackmon (Nov. 18, 2012 at HOU) Jimmy Smith (Nov. 21, 2013 at No.) Fred Taylor (Sept. 20, 2003 at No.) Fred Taylor (Sept. 20, 1998 vs. BAL) Jimmy Smith (Nov. 21, 1999 vs. No.) Fred Taylor (Sept. 20, 1998 vs. BAL) Jimmy Smith (Sept. 10, 2000 at BAL) Maurice Jones-Drew (Dec. 10, 2006 vs. IND) Maurice Jones-Drew (Dec. 10, 2006 vs. IND) Maurice Jones-Drew (Nov. 14, 2007 at No.) Fred Taylor (Nov. 19, 2000 at PIT) Leonard Fournette (Sept. 29, 2019 at DEN) Maurice Jones-Drew (Sept. 20, 1998 at TEN) Alvis Whitted (Dec. 24, 2003 at ARI) Maurice Jones-Drew (Nov. 4, 2007 at No.) Maurice Jones-Drew (Nov. 4, 2007 at No.) Maurice Jones-Drew (Nov. 4, 2007 at No.) Alvis Whitted (Dec. 26, 18, 2016 at HOU) Maurice Jones-Drew (Nov. 4, 2007 at No.) Maurice Jones-Drew (Nov. 4, 2007 at No.) Maurice Jones-Drew (Nov. 4, 2007 at No.) Alvis Whitted (Dec. 26, 18, 2016 at HOU) Maurice Jones-Drew (Nov. 4, 2007 at No.) Leonard Fournette (Sept. 29, 2019 at DEN) Maurice Jones-Drew (Nov. 4, 2007 at No.) Alvis Whitted (Dec. 26, 1999 at TEN) Alvis Whitted (Dec. 26, 18, 2016 at HOU) Maurice Jones-Drew (Nov. 4, 2007 at No.) Alvis Whitted (Dec. 26, 18, 2016 at HOU) Maurice Jones-Drew (Dec. 10, 2006 vs. IND) Alvis Whitted (Dec. 26, 18, 2016 at HOU) Maurice Jones-Drew (Dec. 10, 2006 vs. IND) Alvis Whitted (Dec. 26, 1999 at TEN) Alvis Whitted (Dec. 2	2.			2.	Jordan Todman (Sept. 28, 2014 at S.D.)	174
ARDAGE ARDAGE ARDAGE Crimmage Yards Jimmy Smith (Sept. 10, 2000 at BAL) Fred Taylor (Nov. 19, 2000 at PIT) Leonard Fournette (Sept. 29, 2019 at DEN) Keenan McCardelt (Oct. 20, 1996 at N.C.) Fred Taylor (Dec. 21, 2003 at N.C.) Fred Taylor (Dec. 21, 2003 at N.C.) Fred Taylor (Dec. 21, 2003 at N.C.) Fred Taylor (Sept. 20, 1999 vs. N.D.) Jimmy Smith (Nov. 21, 1999 vs. N.D.) Fred Taylor (Dec. 21, 2003 at N.C.) Fred Taylor (Sept. 20, 1998 vs. BAL) Fred Taylor (Sept. 20, 1998 vs. BAL) Fred Taylor (Sept. 20, 1998 vs. BAL) Jimmy Smith (Nov. 21, 1999 vs. N.D.) Jimmy Smith (Nov. 21, 1999 vs. N.D.) Jimmy Smith (Sept. 10, 2006 vs. IND) Maurice Jones-Drew (Dec. 10, 2006 vs. IND) Jimmy Smith (Sept. 10, 2000 at BAL) Fred Taylor (Nov. 19, 2000 at BAL) Jimmy Smith (Sept. 10, 2000 at BAL) Fred Taylor (Nov. 19, 2000 at BAL) Jimmy Smith (Sept. 29, 2019 at DEN) Aurice Jones-Drew (Dec. 10, 2006 vs. IND) Maurice Jones-Drew (Dec. 10, 2006 vs. IND) Maurice Jones-Drew (Dec. 10, 2006 vs. IND) Amaurice Jones-Drew (Dec. 10, 2006 vs. IND) Fred Taylor (Nov. 19, 2000 at BAL) Fred Taylor (Nov. 19, 2000 at BAL) Jimmy Smith (Sept. 10, 2000 at BAL) Fred Taylor (Sept. 29, 2019 at DEN) Amaurice Jones-Drew (Dec. 10, 2006 vs. IND) Amaurice Jones-Drew (Dec. 10, 2006 v	3.	Ernest Wilford (Dec. 24, 2005 at HOU)	29.50			
ARDAGE crimmage Yards Jimmy Smith (Sept. 10, 2000 at BAL) Fred Taylor (Nov. 19, 2000 at PIT) Justin Blackmon (Nov. 18, 2012 at HOU) Fred Taylor (Sept. 29, 2002 vs. NYJ) Justin Blackmon (Nov. 18, 2012 at HOU) Fred Taylor (Dec. 21, 2003 at N.C.) Fred Taylor (Sept. 29, 2002 vs. NYJ) Maurice Jones-Drew (Nov. 21, 2010 vs. CLE) Maurice Jones-Drew (Nov. 21, 2010 vs. CLE) Maurice Jones-Drew (Dec. 10, 2006 vs. IND) Jimmy Smith (Sept. 10, 2000 at BAL) Jimmy Smith (Sept. 10, 2000 at BAL) Fred Taylor (Nov. 19, 2000 at BAL) Jimmy Smith (Sept. 10, 2000 at BAL) Fred Taylor (Sept. 29, 2019 at DEN) Maurice Jones-Drew (Dec. 10, 2006 vs. IND) Maurice Jones-Drew (Dec. 10, 2006 vs. IND) Maurice Jones-Drew (Sept. 29, 2019 at DEN) Maurice Jones-Drew (Sept. 29, 2002 vs. NYJ) Jimmy Smith (Bec. 3, 1995 at DEN) Jimmy Smith (Dec. 3, 1995 at DEN)		Andre Rison (Sept. 22, 1996 at N.E.)	28.75			
## AKUABE Crimmage Yards	, . B	D.4.0.F			. , , , , , , , , , , , , , , , , , , ,	
Reggie Barlow (Dec. 7, 1997 vs. N.E.) 157	/AK	UAGE				
Second				. 0.		
9. David Allen (Dec. 14, 2003 at N.E.) 147	Jei II I.	•	291	Q		
Alvis Whitted (Dec. 26, 1999 at TEN) 147 Fred Taylor (Sept. 29, 2002 vs. NYJ) 237 Justin Blackmon (Nov. 18, 2012 at HOU) 236 Keenan McCardell (Oct. 20, 1996 at STL) 232 Fred Taylor (Dec. 21, 2003 at N.O.) 225 Maurice Jones-Drew (Nov. 21, 2010 vs. CLE) 220 Maurice Jones-Drew (Nov. 21, 1999 vs. N.O.) 220 Jimmy Smith (Nov. 21, 1999 vs. BAL) 213 Maurice Jones-Drew (Dec. 10, 2006 vs. IND) 303 Jimmy Smith (Sept. 10, 2000 at BAL) 291 Maurice Jones-Drew (Oct. 14, 2007 vs. HOU) 260 Fred Taylor (Nov. 19, 2000 at PIT) 248 Leonard Fournette (Sept. 29, 2019 at DEN) 245 Maurice Jones-Drew (Sept. 24, 2006 at IND) 244 Fred Taylor (Sept. 29, 2002 vs. NYJ) 237 Justin Blackmon (Nov. 18, 2012 at HOU) 236 Alvis Whitted (Dec. 26, 1999 at TEN) 147 Kickoff Return Average (min. 3 returns) 1. Maurice Jones-Drew (Nov. 4, 2007 at N.O.) 47.3 2. Derrick Wimbush (Nov. 27, 2008 at TEN) 41.3 4. Randy Jordan (Oct. 13, 1996 vs. NYJ) 39.7 5. Tiquan Underwood (Sept. 12, 2010 vs. DEN) 38.3 Kickoff Return Average (min. 3 returns) 1. Maurice Jones-Drew (Nov. 27, 2005 at ARI) 46.0 3. Brian Witherspoon (Sept. 12, 2010 vs. DEN) 39.7 5. Tiquan Underwood (Sept. 12, 2010 vs. DEN) 38.3 Kickoff Return Average (min. 3 returns) 4. Maurice Jones-Drew (Nov. 18, 2016 at TEN) 1 Margise Lee (Dec. 18, 2016 at HOU) 1 Maurice Jones-Drew (Dec. 10, 2006 vs. IND) 1 Derrick Wimbush (Nov. 27, 2005 at ARI) 1 Elvis Joseph (Nov. 18, 2001 at PIT) 1 Alvis Whitted (Dec. 26, 1999 at TEN) 1 Reggie Barlow (Dec. 7, 1997 vs. N.E.) 1 Jimmy Smith (Dec. 3, 1995 at DEN) 1 Punt Returns	2.	, , , , , , , , , , , , , , , , , , , ,				
Kickoff Return Average (min. 3 returns) Justin Blackmon (Nov. 18, 2012 at HOU) 236 Keenan McCardell (Oct. 20, 1996 at STL) 232 Fred Taylor (Dec. 21, 2003 at N.O.) 225 Maurice Jones-Drew (Nov. 21, 2010 vs. CLE) 220 Jimmy Smith (Nov. 21, 1999 vs. N.O.) 220 Fred Taylor (Sept. 20, 1998 vs. BAL) 213 Il-Purpose Yards Maurice Jones-Drew (Dec. 10, 2006 vs. IND) 303 Jimmy Smith (Sept. 10, 2000 at BAL) 291 Maurice Jones-Drew (Oct. 14, 2007 vs. HOU) 260 Fred Taylor (Nov. 19, 2000 at PIT) 248 Leonard Fournette (Sept. 29, 2019 at DEN) 245 Maurice Jones-Drew (Sept. 24, 2006 at IND) 244 Fred Taylor (Sept. 29, 2002 vs. NYJ) 237 Justin Blackmon (Nov. 18, 2012 at HOU) 236 Kickoff Return Average (min. 3 returns) 1. Maurice Jones-Drew (Nov. 4, 2007 at N.O.) 47.3 2. Derrick Wimbush (Nov. 27, 2005 at ARI) 46.0 3. Brian Witherspoon (Sept. 7, 2008 at TEN) 41.3 4. Randy Jordan (Oct. 13, 1996 vs. NYJ) 39.7 5. Tiquan Underwood (Sept. 12, 2010 vs. DEN) 38.3 Kickoff Return TDs 1. Maurice Jones-Drew (Nov. 18, 2016 at HOU) 1 Maurice Jones-Drew (Dec. 10, 2006 vs. IND) 1 Derrick Wimbush (Nov. 27, 2005 at ARI) 1 Elvis Joseph (Nov. 18, 2001 at PIT) 1 Alvis Whitted (Dec. 26, 1999 at TEN) 1 Reggie Barlow (Dec. 7, 1997 vs. N.E.) 1 Jimmy Smith (Dec. 3, 1995 at DEN) 1 Punt Returns	<u>2</u> . 3.	•		٧.	· · · · · · · · · · · · · · · · · · ·	
1. Maurice Jones-Drew (Nov. 4, 2007 at N.O.) 47.3 Keenan McCardell (Oct. 20, 1996 at STL) 232 Fred Taylor (Dec. 21, 2003 at N.O.) 225 Maurice Jones-Drew (Nov. 21, 2010 vs. CLE) 220 Jimmy Smith (Nov. 21, 1999 vs. N.O.) 220 D. Fred Taylor (Sept. 20, 1998 vs. BAL) 213 II-Purpose Yards Maurice Jones-Drew (Dec. 10, 2006 vs. IND) 303 Jimmy Smith (Sept. 10, 2000 at BAL) 291 Maurice Jones-Drew (Oct. 14, 2007 vs. HOU) 260 Fred Taylor (Nov. 19, 2000 at PIT) 248 Leonard Fournette (Sept. 29, 2019 at DEN) 245 Maurice Jones-Drew (Sept. 24, 2006 at IND) 244 Fred Taylor (Sept. 29, 2002 vs. NYJ) 237 Justin Blackmon (Nov. 18, 2012 at HOU) 236 Punt Returns 1. Maurice Jones-Drew (Nov. 4, 2007 at N.O.) 47.3 2. Derrick Wimbush (Nov. 27, 2008 at ARI) 46.0 3. Brian Witherspoon (Sept. 7, 2008 at TEN) 41.3 4. Randy Jordan (Oct. 13, 1996 vs. NYJ) 39.7 5. Tiquan Underwood (Sept. 12, 2010 vs. DEN) 38.3 Kickoff Return TDs 1. Maurice Jones-Drew (Nov. 4, 2007 at N.O.) 1 Maurice Jones-Drew (Nov. 19, 2010 vs. DEN) 38.3 Kickoff Return TDs 1. Maurice Jones-Drew (Nov. 4, 2016 at HOU) 1 Maurice Jones-Drew (Nov. 4, 2007 at N.O.) 1 Maurice Jones-Drew (Nov. 18, 2016 at HOU) 1 Maurice Jones-Drew (Nov. 4, 2007 at N.O.) 1 Maurice Jones-Drew (Nov. 4, 2007 at N.O.) 41.3 4. Randy Jordan (Oct. 13, 1996 vs. NYJ) 39.7 5. Tiquan Underwood (Sept. 12, 2010 vs. DEN) 38.3 Kickoff Return TDs 1. Maurice Jones-Drew (Nov. 4, 2007 at N.O.) 1 Maurice Jones Drew (N		•		12. 1		14/
2. Derrick Wimbush (Nov. 27, 2005 at ARI) 46.0 2. Derrick Wimbush (Nov. 27, 2005 at ARI) 46.0 3. Brian Witherspoon (Sept. 7, 2008 at TEN) 41.3 4. Randy Jordan (Oct. 13, 1996 vs. NYJ) 39.7 5. Tiquan Underwood (Sept. 12, 2010 vs. DEN) 38.3 4. Randy Jordan (Oct. 13, 1996 vs. NYJ) 39.7 5. Tiquan Underwood (Sept. 12, 2010 vs. DEN) 38.3 6. Maurice Jones-Drew (Dec. 10, 2006 vs. IND) 303 6. Jimmy Smith (Sept. 10, 2000 at BAL) 291 6. Maurice Jones-Drew (Oct. 14, 2007 vs. HOU) 260 6. Fred Taylor (Nov. 19, 2000 at PIT) 248 6. Leonard Fournette (Sept. 29, 2019 at DEN) 245 6. Maurice Jones-Drew (Sept. 24, 2006 at IND) 244 6. Randy Jordan (Oct. 13, 1996 vs. NYJ) 39.7 7. Tiquan Underwood (Sept. 12, 2010 vs. DEN) 38.3 7. Kickoff Return TDs 7. Maurice Jones-Drew (Nov. 4, 2007 at N.O.) 1 7. Maurice Jones-Drew (Nov. 4, 2007 at N.O.) 1 7. Maurice Jones-Drew (Dec. 10, 2006 vs. IND) 1 7. Derrick Wimbush (Nov. 27, 2005 at ARI) 1 7. Elvis Joseph (Nov. 18, 2001 at PIT) 1 7. Alvis Whitted (Dec. 26, 1999 at TEN) 1 7. Reggie Barlow (Dec. 7, 1997 vs. N.E.) 1 7. Jimmy Smith (Dec. 3, 1995 at DEN) 1 7. Punt Returns	ł. -	• • • • • • • • • • • • • • • • • • • •				
3. Brian Witherspoon (Sept. 7, 2008 at TEN) 41.3 4. Randy Jordan (Oct. 13, 1996 vs. NYJ) 39.7 Jimmy Smith (Nov. 21, 1999 vs. N.O.) 220 D. Fred Taylor (Sept. 20, 1998 vs. BAL) 213 All-Purpose Yards Maurice Jones-Drew (Dec. 10, 2006 vs. IND) 303 Jimmy Smith (Sept. 10, 2000 at BAL) 291 Maurice Jones-Drew (Oct. 14, 2007 vs. HOU) 260 Fred Taylor (Nov. 19, 2000 at PIT) 248 Leonard Fournette (Sept. 29, 2019 at DEN) 245 Maurice Jones-Drew (Sept. 29, 2002 vs. NYJ) 237 Justin Brian Witherspoon (Sept. 7, 2008 at TEN) 41.3 4. Randy Jordan (Oct. 13, 1996 vs. NYJ) 39.7 5. Tiquan Underwood (Sept. 12, 2010 vs. DEN) 38.3 Kickoff Return TDs 1. Marqise Lee (Dec. 18, 2016 at HOU) 1 Maurice Jones-Drew (Nov. 4, 2007 at N.O.) 1 Derrick Wimbush (Nov. 27, 2005 at ARI) 1 Elvis Joseph (Nov. 18, 2001 at PIT) 1 Alvis Whitted (Dec. 26, 1999 at TEN) 1 Reggie Barlow (Dec. 7, 1997 vs. N.E.) 1 Jimmy Smith (Dec. 3, 1995 at DEN) 1 Punt Returns	5.					
Maurice Jones-Drew (Nov. 21, 2010 vs. CLE) 220 Jimmy Smith (Nov. 21, 1999 vs. N.O.) 220 D. Fred Taylor (Sept. 20, 1998 vs. BAL) 213 Mil-Purpose Yards Maurice Jones-Drew (Dec. 10, 2006 vs. IND) 303 Jimmy Smith (Sept. 10, 2000 at BAL) 291 Maurice Jones-Drew (Oct. 14, 2007 vs. HOU) 260 Fred Taylor (Nov. 19, 2000 at PIT) 248 Leonard Fournette (Sept. 29, 2019 at DEN) 245 Maurice Jones-Drew (Sept. 29, 2002 vs. NYJ) 237 Justin Blackmon (Nov. 18, 2012 at HOU) 236 Murice Jones Drew (Nov. 18, 2012 at HOU) 236 Murice Jones Drew (Nov. 18, 2012 at HOU) 236 Punt Returns	-					
Jimmy Smith (Nov. 21, 1999 vs. N.O.) D. Fred Taylor (Sept. 20, 1998 vs. BAL) Jil-Purpose Yards Maurice Jones-Drew (Dec. 10, 2006 vs. IND) Maurice Jones-Drew (Oct. 14, 2007 vs. HOU) Maurice Jones-Drew (Dec. 10, 2006 vs. IND) Maurice Jones-Drew (Dec. 10, 2006 vs. IND) Maurice Jones-Drew (Dec. 10, 2006 vs. IND) Derrick Wimbush (Nov. 27, 2005 at ARI) Elvis Joseph (Nov. 18, 2001 at PIT) Alvis Whitted (Dec. 26, 1999 at TEN) Maurice Jones-Drew (Sept. 24, 2006 at IND) Alvis Whitted (Dec. 26, 1999 at TEN) Jimmy Smith (Dec. 3, 1995 at DEN) Jimmy Smith (Dec. 3, 1995 at DEN) Punt Returns	' .			3.	Brian Witherspoon (Sept. 7, 2008 at TEN)	41.3
Section Sect	3.			4.	Randy Jordan (Oct. 13, 1996 vs. NYJ)	39.7
Section Sept. 20, 1998 vs. BAL 213 Sill-Purpose Yards Sill-P				5.	Tiquan Underwood (Sept. 12, 2010 vs. DEN)	38.3
1. Marqise Lee (Dec. 18, 2016 at HOU) 1	0.		213		off Return TDs	
Maurice Jones-Drew (Dec. 10, 2006 vs. IND) 303 Jimmy Smith (Sept. 10, 2000 at BAL) 291 Maurice Jones-Drew (Dec. 10, 2006 vs. IND) 1 Maurice Jones-Drew (Dec. 10, 2006 vs. IND) 1 Derrick Wimbush (Nov. 27, 2005 at ARI) 1 Elvis Joseph (Nov. 18, 2001 at PIT) 1 Alvis Whitted (Dec. 26, 1999 at TEN) 1 Reggie Barlow (Dec. 7, 1997 vs. N.E.) 1 Justin Bloras Para (Nov. 18, 2012 at HOU) 236 Punt Returns	ll-P	urpose Yards				1
Maurice Jones-Drew (Oct. 14, 2007 vs. HOU) 260 Fred Taylor (Nov. 19, 2000 at PIT) 248 Leonard Fournette (Sept. 29, 2019 at DEN) 245 Maurice Jones-Drew (Dec. 10, 2006 vs. IND) 1 Elvis Joseph (Nov. 18, 2001 at PIT) 1 Alvis Whitted (Dec. 26, 1999 at TEN) 1 Reggie Barlow (Dec. 7, 1997 vs. N.E.) 1 Justin Blackmon (Nov. 18, 2012 at HOU) 236 Punt Returns Maurice Jones-Drew (Dec. 10, 2006 vs. IND) 1 Derrick Wimbush (Nov. 18, 2001 at PIT) 1 Alvis Whitted (Dec. 26, 1999 at TEN) 1 Jimmy Smith (Dec. 3, 1995 at DEN) 1 Punt Returns		Maurice Jones-Drew (Dec. 10, 2006 vs. IND)	303		•	
Maurice Jones-Drew (Oct. 14, 2007 vs. HOU) 260 Fred Taylor (Nov. 19, 2000 at PIT) 248 Leonard Fournette (Sept. 29, 2019 at DEN) 245 Maurice Jones-Drew (Sept. 24, 2006 at IND) 244 Fred Taylor (Sept. 29, 2002 vs. NYJ) 237 Justin Blackmon (Nov. 18, 2012 at HOU) 236 Murice Jones-Drew (Nov. 18, 2012 at HOU) 236 Punt Returns			291			
Elvis Joseph (Nov. 18, 2001 at PIT) 1 Leonard Fournette (Sept. 29, 2019 at DEN) 245 Maurice Jones-Drew (Sept. 24, 2006 at IND) 244 Fred Taylor (Sept. 29, 2002 vs. NYJ) 237 Justin Black Minited (Dec. 26, 1999 at TEN) 1 Jimmy Smith (Dec. 3, 1995 at DEN) 1 Punt Returns	3.	· · · · · · · · · · · · · · · · · · ·				
Leonard Fournette (Sept. 29, 2019 at DEN) 245 Maurice Jones-Drew (Sept. 24, 2006 at IND) 244 Fred Taylor (Sept. 29, 2002 vs. NYJ) 237 Justin Blackson (Nov. 18, 2012 at HOU) 236 Marrice Jones-Drew (Marrice Jones Drew (Marri	i.					
Maurice Jones-Drew (Sept. 24, 2006 at IND) 244 Fred Taylor (Sept. 29, 2002 vs. NYJ) 237 Justin Blackmon (Nov. 18, 2012 at HOU) 236 Municipal Jones Draw (Nov. 2012 at HOU) 236 Punt Returns	5.				•	
Jimmy Smith (Dec. 3, 1995 at DEN) 1 Justin Blackmon (Nov. 18, 2012 at HOU) 236 Punt Returns	5. 5.	•				
Justin Blackmon (Nov. 18, 2012 at HOU) 236 Punt Returns	o. 7.	•				
Marries James Press (New 22 2000 as MIN) 222	7. 3.			' _		I
1. Jaydon Mickens (Nov. 12, 2017 vs. LAC)	9.					
	· -	MIN)	200	1.	Jaydon Mickens (Nov. 12, 2017 vs. LAC)	7



SINGLE GAME RECORDS

	Alvin Pearman (Dec. 18, 2005 vs. S.F.)	7	Interceptions	
	Alvin Pearman (Nov. 13, 2005 vs. BAL)	7		2
4.	Several players tied	6		2
Pun	t Return Yards		A.J. Bouye (Dec. 10, 2017 vs. SEA)	2
1.	Reggie Barlow (Sept. 13, 1998 vs. K.C.)	134	Tashaun Gipson Sr. (Oct. 8, 2017 at PIT)	2
2.	Keelan Cole (Nov. 15, 2020 at G.B.)	113	Davon House (Nov. 15, 2015 at BAL)	2
3.	Mike Thomas (Dec. 19, 2010 at IND)	99	Derek Cox (Oct. 31, 2010 at DAL)	2
4.	Dede Westbrook (Dec. 16, 2018 vs. WAS)	84	Rashean Mathis (Nov. 5, 2006 vs. TEN)	2
5.	Jaydon Mickens (Nov. 5, 2017 vs. CIN)	82	Rashean Mathis (Sept. 18, 2006 vs. PIT)	2
	Desmond Howard (Sept. 24, 1995 vs. G.B.)	82	Terry Cousin (Nov. 13, 2005 vs. BAL)	2
7.	Reggie Barlow (Sept. 20, 1998 vs. BAL)	81	Rashean Mathis (Oct. 30, 2005 at STL)	2
8.	Reggie Barlow (Nov. 21, 1999 vs. N.O.)	80	Donovin Darius (Jan. 2, 2005 at OAK)	2
9.	Reggie Barlow (Nov. 23, 1997 at CIN)	79	Rashean Mathis (Dec. 19, 2004 at G.B.)	2
10.	Jermaine Lewis (Sept. 19, 2004 vs. DEN)	78	Marlon McCree (Sept. 15, 2002 at K.C.)	2
11.	Rashad Greene Sr. (Nov. 19, 2015 vs. TEN)	76	Rayna Stewart (Sept. 10, 2000 at BAL)	2
	t Return Average (min. 3 returns)		Aaron Beasley (Sept. 12, 1999 vs. S.F.)	2
1.	Reggie Barlow (Sept. 13, 1998 vs. K.C.)	44.7	Deon Figures (Aug. 31, 1997 at BAL)	2
2.	Keelan Cole (Nov. 15 at G.B., 2020)	37.7	INTs Returned for Touchdown	
3.	Dede Westbrook (Dec. 16, 2018 vs. WAS)	28.0	1. Joe Schobert (Dec. 6, 2020 at MIN)	1
4.	Jaydon Mickens (Nov. 5, 2017 vs. CIN)	27.3	Yannick Ngakoue (Oct. 20, 2019 at CIN)	1
5.	Reggie Barlow (Nov. 23, 1997 at CIN)	26.3	Telvin Smith (Dec. 23, 2018 at MIA)	1
6.	Reggie Barlow (Nov. 2, 1997 at TEN)	25.3	MYLES JACK (Sept. 9, 2018 at NYG)	1
7.	Mike Thomas (Dec. 19, 2010 at IND)	24.8	Barry Church (Oct. 8, 2017 at PIT)	1
8.	Jaydon Mickens (Dec. 10, 2017 vs. SEA)	24.0	Telvin Smith (Oct. 8, 2017 at PIT)	1
9.	Reggie Barlow (Nov. 29, 1998 at CIN)	23.0	Jalen Ramsey (Dec. 24, 2016 vs. TEN)	1
	t Return TD		Telvin Smith (Oct. 25, 2015 vs. BUF)	1
1.	Keelan Cole (Nov. 15, 2020 vs. G.B.)	1	Dwayne Gratz (Dec. 28, 2014 at HOU)	1
1.	Dede Westbrook (Dec. 16, 2018 vs. WAS)	1	· ·	1
	Jaydon Mickens (Nov. 5, 2017 vs. CIN)	1	Rashean Mathis (Sept. 21, 2008 at IND)	1
	Rashad Greene Sr. (Dec. 13, 2015 vs. IND)	1	Rashean Mathis (Oct. 5, 2008 vs. PIT)	1
	Mike Thomas (Dec. 19, 2010 at IND)	1	Clint Ingram (Dec. 9, 2007 vs. CAR)	1
	Bobby Shaw (Oct. 6, 2002 vs. PHI)	1	Aaron Glenn (Oct. 28, 2007 at T.B.)	1
	Reggie Barlow (Nov. 21, 1999 vs. N.O.)	1	Scott Starks (Nov. 5, 2006 vs. TEN)	1
	Reggie Barlow (Sept. 13, 1998 vs. K.C.)	1	Mike Peterson (Nov. 13, 2005 vs. BAL)	1
	reggie Bartow (Sept. 10, 1770 vs. 140)	,	Rashean Mathis (Oct. 16, 2005 at PIT)	1
DEF	ENSE		Tony Brackens (Nov. 28, 1999 at BAL)	1
Tack	706		Aaron Beasley (Sept. 26, 1999 vs. TEN)	1
1.	Hardy Nickerson (Nov. 25, 2001 vs. Bal.)	23	Aaron Beasley (Sept. 12, 1999 vs. S.F.)	1
2.	Russell Allen (Sept. 16, 2012 vs. Hou.)	22	Mickey Washington (Oct. 22, 1995 at CLE)	1
۷.	Wali Rainer (Oct. 13, 2002 at Ten.)	22	Opponent Fumble Recoveries	
	T.J. Slaughter (Nov. 25, 2001 vs. Bal.)	22	1. Telvin Smith Sr. (Nov. 23, 2014 at IND)	2
5.	Paul Posluszny (Dec. 19, 2012 at Mia.)	21	Donovin Darius (Sept. 12, 2004 at BUF)	2
J.	Bryan Schwartz (Dec. 17, 1995 at Det.)	21	·	2
7.	Russell Allen (Nov. 18, 2012 at Hou.)	20	Forced Fumbles	
<i>,</i> .	Daryl Smith (Dec. 18, 2010 at Ind.)	20		3
	Kevin Hardy (Nov. 1, 1998 at Bal.)	20	•	2
Caal	•	20	Blocked Field Goals	_
Sacl		4.0		1
1.	Calais Campbell (Sept. 10, 2017 at HOU)	4.0	Calais Campbell (Oct. 6, 2019 at CAR)	•
2.	Calais Campbell (Sept. 19, 2019 vs. TEN)	3.0	Blocked Punts	
	Chris Clemons (Nov. 23, 2014 at IND)	3.0		1
	Paul Spicer (Sept. 25, 2005 at NYJ)	3.0	1. 13 players, last; Dan Skuta (Jan. 1, 2017 at Ind.)	
	John Henderson (Oct. 6, 2002 vs. PHI)	3.0	Dail Skula (Jail. 1, 2017 dl IIIU.)	
	Kelvin Prichett (Oct. 5, 1997 vs. CIN)	3.0		



ROOKIE RECORDS

oints	(Season)	
	Fred Taylor (1998)	102
	Maurice Jones-Drew (2006)	96
	Josh Scobee (2004)	93
	Seth Marler (2003)	90
	JAMES ROBINSON (2020)	62
	Leonard Fournette (2017)	60
	Allen Hurns (2014)	36
	Justin Blackmon (2012)	32
	Matt Jones (2005)	30
0.	Hayden Epstein (2002)	28
ouch	downs (Season)	
	Fred Taylor (1998)	17
	Maurice Jones-Drew (2006)	16
	JAMES ROBINSON (2020)	10
	Leonard Fournette (2017)	9
	Allen Hurns (2014)	6
	Matt Jones (2005)	5
	Justin Blackmon (2012)	5
ASS	ING	
	Completions (Season)	
	Gardner Minshew II (2019)	285
	Blake Bortles (2014)	280
	Byron Leftwich (2003)	239
	Blaine Gabbert (2011)	210
	Jake Luton (2020)	60
	Jonathan Quinn (1998)	34
	David Garrard (2002)	32
	TREVOR LAWRENCE (2021)	28
	Rob Johnson (1995)	3
0.	Matt Jones (2005)	2
ass C	completions (Game)	
	Blake Bortles (Oct. 12, 2014 at TEN)	32
	Blake Bortles (Sept. 28, 2014 at S.D.)	29
	TREVOR LAWRENCE (Sept. 13, 2021 at HOU)	28
	Gardner Minshew II (Dec. 29, 2019 vs. IND)	27
	Gardner Minshew II(Nov. 3, 2019 vs. HOU)	27
	Gardner Minshew II (Oct. 6, 2019 at CAR)	26
	Byron Leftwich (Oct. 12, 2003 vs. MIA)	24
	Gardner Minshew II (Dec. 8, 2019 vs. LAC)	24
	Gardner Minshew II (Sept. 15, 2019 at HOU)	23
ass A	ttempts (Season)	
	Blake Bortles (2014)	475
	Gardner Minshew II (2019)	470
	Byron Leftwich (2003)	418
	Blaine Gabbert (2011)	413
	Jonathan Quinn (1998)	64
	Jake Luton (2020)	60
	TREVOR LAWRENCE (2021)	51
	David Garrard (2002)	46
	Rob Johnson (1995)	7
0.	Matt Jones (2005)	3
1.	LaBrandon Toefield (2003)	2
	ttempts (Game)	
	VOR LAWRENCE (Sept. 13, 2021 at HOU)	5
	dner Minshew II (Nov. 3, 2019 vs. HOU)	47
	ke Bortles (Oct. 12, 2014 at TEN)	46
	dner Minshew II (Oct. 6, 2019 at CAR)	44
	ne Gabbert (Dec. 24, 2011 at TEN)	42
	ne Gabbert (Oct. 2, 2011 vs. N.O.)	42

	D 1 (1 1 (0 1 10 0000 1441)			10
	Byron Leftwich (Oct. 12, 2003 vs. MIA)			42
8.	Blaine Gabbert (Nov. 20, 2011 at Cle.)			41
9.	Byron Leftwich (Dec. 14, 2003 at N.E.)			40
Pa	ssing Yards (Season)			
1.	Gardner Minshew II (2019)		3,271	
2.	Blake Bortles (2014)		2,908	
3.	Byron Leftwich (2003)		2,819	
4.	Blaine Gabbert (2011)		2,214	
5.	Jake Luton (2020)		624	
6.	Jonathan Quinn (1998)		387	
7.	David Garrard (2002)		231	
Pa	ssing Yards (Game)			
1.	Gardner Minshew II (Oct 6, 2019 at CAR)			374
2.	Blake Bortles (Oct. 12, 2014 at TEN)			336
	Byron Leftwich (Oct. 5, 2003 vs. S.D.)			336
3.	TREVOR LAWRENCE (Sept. 13, 2021 at HOU)			332
4.	Gardner Minshew II(Nov. 3, 2019 vs. HOU)			309
- .	Jake Luton (Nov. 8, 2020 vs. HOU)			304
6.	Gardner Minshew II (Dec. 30, 2019 vs. IND)			295
7.	Blake Bortles (Nov. 9, 2014 vs. DAL)			290
8.	Byron Leftwich (Dec. 14, 2003 at N.E.)			288
	, , ,			279
9.	Gardner Minshew II (Oct. 27, 2019 vs. NYJ)			
	Gardner Minshew II (Sept. 8, 2019 vs. K.C.)			275
	ssing TDs (Season)			
1.	Gardner Minshew II (2019)			21
2.	Byron Leftwich (2003)			14
3.	Blaine Gabbert (2011)			12
4.	Blake Bortles (2014)			11
5.	Jake Luton (2020)			2
	Jonathan Quinn (1998)			2
7.	David Garrard (2002)			1
	Ace Sanders (2013)			1
Pa	ssing TDs (Game)			
1.	TREVOR LAWRENCE (Sept. 13, 2021 at HOU)			3
	Gardner Minshew II(Dec. 29, 2019 vs. IND)			3
	Gardner Minshew II (Oct. 27, 2019 vs. NYJ)			3
4.	12 times, last:			2
	Gardner Minshew II (Dec. 19, 2019 at OAK)			
Int	erceptions (Season)			
1.	Blake Bortles (2014)			17
2.	Byron Leftwich (2003)			16
3.	Blaine Gabbert (2011)			11
4.	Gardner Minshew II (2019)			6
5.	Jake Luton (2020)			4
6.	Jonathan Quinn (1998)			3
	David Garrard (2002)			
7.				2
8.	Rob Johnson (1995)			1
	erceptions (Game)			
1.	Jake Luton (Nov. 20, 2020 vs. PIT)	4		
2.	TREVOR LAWRENCE (Sept. 13, 2021 at HOU)	3		
	Blake Bortles (Oct. 19, 2014 vs. CLE)	3		
	Byron Leftwich (Oct. 12, 2003 vs. MIA)	3		
	Byron Leftwich (Sept. 28, 2003 at HOU)	3		
RL	ISHING			
Ru	shing Attempts (Season)			
1.	Leonard Fournette (2017)	268		
2.	Fred Taylor (1998)	264		
3.	JAMES ROBINSON (2020)	240		
4.	T.J. Yeldon (2015)	182		
5.	Maurice Jones-Drew (2006)	166		
6.	James Stewart (1995)	137		
٥.				



ROOKIE RECORDS

7.	Elvis Joseph (2001)	68		Fred Taylor (Oct. 12, 19
8.	Gardner Minshew II (2019)	67		Fred Taylor (Oct. 12, 19
9.	Greg Jones (2004)	62	DEO	FIVINO
10.	Blake Bortles (2014)	56	KEU	EIVING
11.	LaBrandon Toefield (2003)	53	Rece	eptions (Season)
Rush	ning Attempts (Game)		1.	Justin Blackmon (2012
1.	Fred Taylor (Dec. 6, 1998 vs. DET)	32	2.	LAVISKA SHENAULT J
2.	Leonard Fournette (Nov. 19, 2017 at CLE)	28	3.	Allen Hurns (2014)
	Leonard Fournette (Oct. 8, 2017 at PIT)	28		Ace Sanders (2013)
4.	Fred Taylor (Nov. 8, 1998 vs. CIN)	27	5.	JAMES ROBINSON (20
5.	Leonard Fournette (Sept. 10, 2017 at HOU)	26	6.	Allen Robinson (2014)
6.	JAMES ROBINSON (NOV. 8, 2020 VS. HOU)	25		Mike Thomas (2009)
	T.J. Yeldon (Sept. 20, 2015 vs. MIA)	25	8.	Maurice Jones-Drew (2
	Maurice Jones-Drew (Dec. 17, 2006 at TEN)	25	9.	Fred Taylor (1998)
	Fred Taylor (Sept. 27, 1998 at TEN)	25	10.	Keelan Cole (2017)
10.	Leonard Fournette (Dec. 10, 2017 vs. SEA)	24	Rece	eptions (Game)
	Leonard Fournette (Oct. 1, 2017 at NYJ)	24	1.	Pete Mitchell (Nov. 19,
	ning Yards (Season)		2.	Fred Taylor (Sept. 20, 1
1.	Fred Taylor (1998)	1,223	3.	Allen Robinson (Oct. 12
2.	JAMES ROBINSON (2020)	1,070		Ace Sanders (Dec. 1, 20
3.	Leonard Fournette (2017)	1,040		Ace Sanders (Nov. 17, 2
4.	Maurice Jones-Drew (2006)	941		Zach Miller (Jan. 3, 201
5.	T.J. Yeldon (2015)	740	7.	Several players tied
6.	James Stewart (1995)	525	Rece	eiving Yards (Season)
7.	Blake Bortles (2014)	419	1.	Justin Blackmon (2012
8.	Gardner Minshew II (2019)	344	2.	Keelan Cole (2017)
9.	Elvis Joseph (2001)	294	3.	Allen Hurns (2014)
10.	LaBrandon Toefield (2003)	212	4.	LAVISKA SHENAULT J
11.	Rashad Jennings (2009)	202	5.	Allen Robinson (2014)
	ning Yards (Game)		6.	Pete Mitchell (1995)
1.	Fred Taylor (Dec. 6, 1998 vs. DET)	183	7.	Ace Sanders (2013)
2.	Leonard Fournette (Oct. 8, 2017 at PIT)	181	8.	Mike Thomas (2009)
3.	Maurice Jones-Drew (Dec. 10, 2006 vs. IND)	166	9.	Maurice Jones-Drew (2
4.	Maurice Jones-Drew (Dec. 24, 2006 vs. N.E.)	131	10.	Matt Jones (2005)
5.	Leonard Fournette (Oct. 15, 2017 vs. LAR)	130	11.	Marqise Lee (2014)
6.	Fred Taylor (Nov. 15, 1998 vs. T.B.)	128	Rece	eiving TDs (Season)
	Fred Taylor (Sept. 20, 1998 vs. BAL)	128	1.	Allen Hurns (2014)
8.	JAMES ROBINSON (Nov. 29, 2020 vs. CLE)	128	2.	LAVISKA SHENAULT J
9.	JAMES ROBINSON (Oct. 25, 2020 at LAC)	119		Justin Blackmon (2012
10.	Fred Taylor (Nov. 8, 1998 vs. CIN)	118	_ _	Matt Jones (2005)
11.	Fred Taylor (Sept. 27, 1998 at TEN)	116	5.	Keelan Cole (2017)
12.	T.J. Yeldon (Oct. 25, 2015 vs. BUF)	115		Fred Taylor (1998)
	ning TDs (Season)			ls Per Reception (Seaso
1.	Fred Taylor (1998)	14	1.	Keelan Cole (2017)
2.	Maurice Jones-Drew (2006)	13	2.	Justin Blackmon (2012
3.	Leonard Fournette (2017)	9	3.	Allen Hurns (2014)
4.	JAMES ROBINSON (2020)	7	4.	Pete Mitchell (1995)
5.	Greg Jones (2004)	3	5.	Dede Westbrook (2017)
6.	T.J. Yeldon (2015)	2	6.	Matt Jones (2005)
	Storm Johnson (2014)	2	7.	Allen Robinson (2014)
	Byron Leftwich (2003)	2		Marqise Lee (2014)
	LaBrandon Toefield (2003)	2	9.	LAVISKA SHENAULT J
	David Garrard (2002)	2	10.	Reggie Williams (2004)
	James Stewart (1995)	2		ls Per Reception (Game
	hing TDs (Game)	•	1.	Justin Blackmon (Nov.
1.	Fred Taylor (Nov. 15, 1998 vs. T.B.)	3	2.	Allen Hurns (Sept. 7, 2)
2.	JAMES ROBINSON (SEPT. 24, 2020 VS. MIA)	2	3.	Keelan Cole (Dec. 17, 2
	Leonard Fournette (Oct. 8, 2017 at PIT)	2	4.	Collin Johnson (Nov. 2
	Maurice Jones-Drew (Dec. 24, 2006 vs. N.E.)	2	5.	Matt Jones (Nov. 13, 20
	Maurice Jones-Drew (Dec. 10, 2006 vs. IND)	2	6.	T.J. Yeldon (Dec. 6, 201
	Maurice Jones-Drew (Oct. 8, 2006 vs. NYJ)	2	7.	Allen Robinson (Sept. 1
	David Garrard (Oct. 13, 2002 at Ten.)	2		
	Fred Taylor (Dec. 6, 1998 vs. Det.)	2		

	Fred Taylor (Oct. 12, 1998 vs. Mia.)	2
	Fred Taylor (Oct. 12, 1998 vs. MIA)	2
RECE	IVING	
Rece	otions (Season)	
1.	Justin Blackmon (2012)	64
2.	LAVISKA SHENAULT JR. (2020)	58
3.	Allen Hurns (2014)	51
	Ace Sanders (2013)	51
5.	JAMES ROBINSON (2020)	49
6.	Allen Robinson (2014)	48
	Mike Thomas (2009)	48
8.	Maurice Jones-Drew (2006)	46
9.	Fred Taylor (1998)	44
10.	Keelan Cole (2017)	42
Rece	otions (Game)	
1.	Pete Mitchell (Nov. 19, 1995 at T.B.)	10
2.	Fred Taylor (Sept. 20, 1998 vs. BAL)	9
3.	Allen Robinson (Oct. 12, 2014 at TEN)	8
	Ace Sanders (Dec. 1, 2013 at CLE)	8
	Ace Sanders (Nov. 17, 2013 vs. ARI)	8
	Zach Miller (Jan. 3, 2010 at CLE)	8
7.	Several players tied	7
Recei	ving Yards (Season)	
1.	Justin Blackmon (2012)	865
2.	Keelan Cole (2017)	748
3.	Allen Hurns (2014)	677
4.	LAVISKA SHENAULT JR. (2020)	600
5.	Allen Robinson (2014)	548
6.	Pete Mitchell (1995)	527
7.	Ace Sanders (2013)	484
8.	Mike Thomas (2009)	453
9.	Maurice Jones-Drew (2006)	436
10.	Matt Jones (2005)	432
11.	Marqise Lee (2014)	422
Recei	ving TDs (Season)	
1.	Allen Hurns (2014)	6
2.	LAVISKA SHENAULT JR. (2020)	5
	Justin Blackmon (2012)	5
	Matt Jones (2005)	5
5.	Keelan Cole (2017)	3
٥.	Fred Taylor (1998)	3
Yarde	Per Reception (Season) (min. 25 reception	
1.	Keelan Cole (2017)	17.8
2.	Justin Blackmon (2012)	13.5
3.	Allen Hurns (2014)	13.3
3. 4.	Pete Mitchell (1995)	12.9
5.	Dede Westbrook (2017)	12.6
6.	Matt Jones (2005)	12.0
7.	Allen Robinson (2014)	11.4
<i>,</i> .	Marqise Lee (2014)	11.4
9.	LAVISKA SHENAULT JR. (2020)	10.2
10.	Reggie Williams (2004)	9.9
	s Per Reception (Game) (min. 4 receptions)	
	Justin Blackmon (Nov. 18, 2012 at HOU)	
1.		33.7
2.	Allen Hurns (Sept. 7, 2014 at PHI)	27.5
3.	Keelan Cole (Dec. 17, 2017 vs. HOU)	26.6
4.	Collin Johnson (Nov. 29, 2020 vs. CLE)	24.0
5.	Matt Jones (Nov. 13, 2005 vs. BAL)	23.4
6.	T.J. Yeldon (Dec. 6, 2015 at TEN)	19.8
7.	Allen Robinson (Sept. 14, 2014 at Was.)	18.8



ROOKIE RECORDS

100-Yard Receiving Games (Season)

1.	Keelan Cole (2017)	2	
	Allen Hurns (2014)	2	
3.	Justin Blackmon (2012)	1	
	Matt Jones (2005)	1	
	Pete Mitchell (1995)	1	

VADDACE

TAK	(UAUE		
Scri	mmage Yards (Season)		
1.	Fred Taylor (1998)	1,644	
2.	JAMES ROBINSON (2020)	1,414	
3.	Maurice Jones-Drew (2006)	1,377	
4.	Leonard Fournette (2017)	1,342	
5.	T.J. Yeldon (2015)	1,019	
6.	Justin Blackmon (2012)	888	
7.	Keelan Cole (2017)	748	
8.	James Stewart (1995)	715	
9.	Allen Hurns (2014)	677	
All-F	Purpose Yards (Season)		
1.	Maurice Jones-Drew (2006)	2,250	
2.	Fred Taylor (1998)	1,653	
3.	Brian Witherspoon (2008)	1,442	
4.	Deji Karim (2010)	1,418	
5.	JAMES ROBINSON (2020)	1,414	
6.	Leonard Fournette (2017)	1,342	
7.	Mike Thomas (2009)	1,301	
8.	David Allen (2003)	1,223	

DEFENSE

DFLFI	IUL	
Tackle	s (Season)	
1.	Bryan Schwartz (1995)	161
2.	Kevin Hardy (1996)	130
3.	Clint Ingram (2006)	117
4.	Akin Ayodele (2002)	108
	T.J. Slaughter (2000)	108
Tackle	es (Game)	
1.	Bryan Schwartz (Dec. 17, 1995 at Det.)	21
2.	Bryan Schwartz (Dec. 24, 1995 vs. Cle.)	19
3.	Bryan Schwartz (Dec. 10, 1995 vs. Ind.)	17
Sacks	(Season)	
1.	JOSH ALLEN (2019)	10.5
2.	Yannick Ngakoue (2016)	8.0
3.	Tony Brackens (1996)	7.0
4.	John Henderson (2002)	6.5
5.	Kevin Hardy (1996)	5.5
6.	Tyson Alualu (2010)	3.5
	Derrick Harvey (2008)	3.5
	Bobby McCray (2004)	3.5
9.	Chris Smith (2014)	3.0
	Akin Ayodele (2002)	3.0
	Larry Smith (1999)	3.0
Interc	eptions (Season)	
1.	Reggie Nelson (2007)	5
2.	Derek Cox (2009)	4
3.	Several players tied	2
Takea	ways (Season)	
1.	Derek Cox (2009)	5
	Reggie Nelson (2007)	5
	Fernando Bryant (1999)	5

OPPONENT RECORDS

JUL	IRING		5. Christian McCaffrey, Carolina (
Poir			RECEIVING
1.	Derrick Henry, Tennessee (Dec. 6, 2018)	24	Receptions
2. F a	Jeff Reed, Pittsburgh (Dec. 1, 2002)	19	1. Reggie Wayne, Indianapolis (Od
roud I.	Chdowns	<i>L</i>	2. David Boston, San Diego (Oct. 5
2.	Derrick Henry, Tennessee (Dec. 6, 2018)	3	Andre Johnson, Houston (Nov.
<u>.</u> .	Several players tied, last: J. Mixon, CIN, 2020	3	Tim Brown, Oakland (Dec. 21, 1
			5. Andre Johnson, Houston (Dec.
PAS	SSING		Wes Welker, New England (Dec
Pass	s Completions		Receiving Yards
١.	Matt Schaub, Houston (Nov. 18, 2012)	43	1. Andre Johnson, Houston (Nov,
2.	Philip Rivers (Sept. 13, 2020)	36	2. Josh Gordon, Cleveland (Dec. 1
3.	Drew Brees, New Orleans (Nov. 4, 2007)	35	3. Albert Connell, Washington (Od
.	Jon Kitna, Dallas (Oct. 31, 2010)	34	4. Sammy Watkins, Kansas City (
	Joe Flacco, Baltimore (Nov. 15, 2015)	34	5. Terrell Owens, Buffalo (Nov. 22
as	s Attempts		Receiving Touchdowns
١.	Ben Roethlisberger, Pittsburgh (Oct. 8, 2017)	55	1. Several players tied, last:
	Matt Schaub, Houston (Nov. 18, 2012)	55	(S. Watkins, K.C., 2019)
3.	Andrew Luck, Indianapolis (Dec. 2, 2018)	52	Longest Receptions
¥.	Peyton Manning, Indianapolis (Dec. 10, 2006)	50	1. Terrell Owens, Buffalo (Nov. 22
	Shane Matthews, Washington (Nov. 10, 2002)	50	2. Josh Gordon, Cleveland (Dec. 1
	Vinny Testaverde, Baltimiore (Nov. 24, 1996)	50	3. Michael Floyd, Arizona (Nov. 1. 4. Austin Ekeler, L.A. Chargers (D
	Rich Gannon, Kansas City (Nov. 9, 1997)	50	4. Austin Ekeler, L.A. Chargers (D 5. Kevin Curtis, St. Louis (Oct. 30,
Pass	sing Yards		5. Keviii Curtis, St. Louis (Oct. 30,
١.	Matt Schaub, Houston (Nov. 18, 2012)	527	YARDAGE
2.	Drew Brees, New Orleans (Nov. 4, 2007)	445	Scrimmage Yards
3.	Peyton Manning, Indianapolis (Sept, 25. 2000)	440	
4.	Carson Palmer, Arizona (Nov. 17, 2013)	419	Andre Johnson, Houston (Nov. Josh Gordon, Cleveland (Dec. 1)
5.	Drew Brees, New Orleans (Dec. 27, 2015)	412	 Josh Gordon, Cleveland (Dec. 1 Jonathan Taylor, Indianapolis (
Tou	chdown Passes		4. Chris Johnson, Tennessee (No
1.	Matt Schaub, Houston (Nov. 18, 2012)	5	5. Derrick Henry, Tennessee (Dec
	Tony Banks, Baltimore (Sept. 10, 2000)	5	All-Purpose Yards
	Steve McNair, Tennessee (Dec. 26, 1999)	5	Andre Johnson, Houston (Nov.
4.	Several players tied, last:	4	2. Ridel Anthony, Tampa Bay (Nov.
	(P. Rivers, S.D., 2016)		3. Josh Gordon, Cleveland (Dec. 1
	rceptions Thrown		4. Eddy Drummond, Detroit (Nov.
1.	Ben Roethlisberger, Pittsburgh (Oct. 8, 2017)	5	5. Andre Davis, Houston (Dec. 30,
2.	Jon Kitna, Dallas (Oct. 31, 2010)	4	
2115	SHING		KICKING
	hing Attempts		Field Goals
\us .	Terry Allen, Washington (Sept. 28, 1997)	36	1. Jeff Reed, Pittsburgh (Dec. 1, 2
2.	Several players tied; last:	33	2. Adam Vinatieri, New England (
	(A. Foster, HOU, 2011)	33	Matt Stover, Baltimore (Oct, 8,
Due	hing Yards		Longest Field Goals
l.	Jonathan Taylor, Indianapolis (Jan. 3, 2021)	253	1. Jason Elam, Denver (Oct. 25, 1
2.	Derrick Henry, Tennessee (Dec. 6, 2018).	238	2. Phil Dawson, Arizona (Nov. 26,
3.	Chris Johnson, Tennessee (Nov. 1, 2009)	228	3. Greg Zuerlein, L.A. Rams (Oct.
ý. Ú.	Derrick Henry, Tennessee (Dec. 13, 2020)	215	4. Blair Walsh, Minnesota (Sept. 9
 5.	Arian Foster, Houston (Jan. 2, 2011)	180	Extra Points
5.	Steven Jackson, St. Louis (Oct. 30, 2005)	179	 Several players tied, last:
7.	Two times, last:	176	(M. Badgley, LAC, 2019)
-	Christian McCaffrey, Carolina (Oct. 6, 2019)		Most Blocked Kicks (FGs, PATs)
Rus	hing Touchdowns		1. Several players tied, last:
l.	Derrick Henry, Tennessee (Dec. 6, 2018)	4	(D. Autry, IND, 2018)
	gest Rush		DIINTING
_011 <u>;</u> .	Derrick Henry, Tennessee (Dec. 6, 2018)	99t	PUNTING
2.	Chris Johnson, Tennesee (Nov. 1, 2009)	89t	Punts
	Marcus Mariota, Tennessee (Dec. 6, 2015)	87t	1. Chris Gardocki, Cleveland (Dec
3.			
3. 4.	Joey Galloway, Seattle (Nov. 12, 1995)	86t	2. Shane Lechler, Houston (Dec. 1

5.	Christian McCaffrey, Carolina (Oct. 6, 2019)	84t
DEOF	IVINO	
RECE	IVINU	
Recep	tions	
1.	Reggie Wayne, Indianapolis (Oct. 3, 2010)	15
2.	David Boston, San Diego (Oct. 5, 2003)	14
	Andre Johnson, Houston (Nov. 18, 2012)	14
	Tim Brown, Oakland (Dec. 21, 1997)	14
5.	Andre Johnson, Houston (Dec. 5, 2013)	13
	Wes Welker, New England (Dec. 27, 2009)	13
Receiv	ving Yards	
1.	Andre Johnson, Houston (Nov, 18, 2012)	273
2.	Josh Gordon, Cleveland (Dec. 1, 2013)	261
3.	Albert Connell, Washington (Oct. 22, 2000)	211
4.	Sammy Watkins, Kansas City (Sept. 8, 2019)	198
5.	Terrell Owens, Buffalo (Nov. 22, 2009)	197
Receiv	ving Touchdowns	
1.	Several players tied, last:	3
	(S. Watkins, K.C., 2019)	
Longe	st Receptions	
1.	Terrell Owens, Buffalo (Nov. 22, 2009)	98t
2.	Josh Gordon, Cleveland (Dec. 1, 2013)	95t
3.	Michael Floyd, Arizona (Nov. 17, 2013)	91t
4.	Austin Ekeler, L.A. Chargers (Dec. 8, 2019)	84t
5.	Kevin Curtis, St. Louis (Oct. 30, 2005)	83
YARD	VGE	
Scrim	mage Yards	
1.	Andre Johnson, Houston (Nov. 18, 2012)	273
2.	Josh Gordon, Cleveland (Dec. 1, 2013)	261
3.	Jonathan Taylor, Indianapolis (Jan. 3, 2021)	254
4.	Chris Johnson, Tennessee (Nov. 1, 2009)	239
5.	Derrick Henry, Tennessee (Dec. 6, 2018)	238
	rpose Yards	
1.	Andre Johnson, Houston (Nov. 18, 2012)	273
2.	Ridel Anthony, Tampa Bay (Nov. 15, 1998)	269
3.	Josh Gordon, Cleveland (Dec. 1, 2013)	261
4.	Eddy Drummond, Detroit (Nov. 14, 2004)	257
5.	Andre Davis, Houston (Dec. 30, 2007)	255
KICKI	NG	
Field (,
1.	Jeff Reed, Pittsburgh (Dec. 1, 2002)	6
2.	Adam Vinatieri, New England (Sept. 22, 1996)	5
	Matt Stover, Baltimore (Oct, 8, 2000)	5
_	st Field Goals	
1.	Jason Elam, Denver (Oct. 25, 1998)	63
2.	Phil Dawson, Arizona (Nov. 26, 2017)	57
3.	Greg Zuerlein, L.A. Rams (Oct. 15, 2017)	56
4.	Blair Walsh, Minnesota (Sept. 9, 2010)	55
	Points	,
1.	Several players tied, last:	6
	(M. Badgley, LAC, 2019)	
	Blocked Kicks (FGs, PATs)	
1.	Several players tied, last:	1
	(D. Autry, IND, 2018)	
PUNT	ING	
	IIIU	
Punts		10
1.	Chris Gardocki, Cleveland (Dec. 3, 2000)	12
2.	Shane Lechler, Houston (Dec. 17, 2017)	11



11

OPPONENT RECORDS

Gross Average (min. 4 punts)				
1.	Craig Hentrich, Tennessee (Nov. 4, 2001)	57.5		
2.	Ryan Allen, New England (Sept. 16, 2018)	55.5		
3.	Marquette King, Oakland (Oct. 23, 2016)	54.6		
Inside The 20 (min. 5 punts)				
1.	Several players tied, last:	5		

	(T. Morstead, N.O., 2019)	
DEF	ENSE	
Tack	tles	
1.	Anthony Walker, Indianapolis (Dec. 29, 2019)	17
	D'Qwell Jackson, Indianapolis (Oct. 10, 2015)	17
	Steven Tulloch, Tennessee (Dec. 5, 2010)	17
Sack	(S	
1.	Ryan Kerrigan, Washington (Sept. 14, 2014)	4.0
	Connor Barwin, Houston (Nov. 27, 2011)	4.0
3.	John Abraham, Atlanta (Dec. 15, 2011)	3.5
	Whitney Mercilus, Houston (Jan. 3, 2016)	3.5
Inte	rceptions	
1.	Samari Rolle, Tennessee (Dec. 26, 1999)	3
2.	Several players tied; last:	2
	(R. Smith, CHI, 12/27/20)	
Long	gest Interception Returns	
1.	Anthony Henry, Cleveland (Dec. 16, 2001)	97t
2.	Anthony Parker, St. Louis (Oct. 20, 1996)	92t
3.	Kemal Ishmael, Atlanta (Dec. 20, 2015)	84
4.	Adam Jones, Tennessee (Dec. 17, 2006)	83t

RETURNS

IVEIOI	1110		
Punt R	eturns		
1.	Jaco	bby Jones, Houston (Nov. 27, 2011)	7
	Dex: 8, 20	ter McCluster, Kansas City (Sept. 013)	7
	And 2014	re Roberts, Washington (Sept. 14, 4)	7
4.	Sev	eral players tied, last:	6
	(D. 0	Carter, HOU, 2018)	
Punt R	eturn Yard	S	
1.	Eddie Drum	mond, Detroit (Nov. 14, 2004)	199
2.	Darius Reyn	aud, Tennessee (Dec. 30, 2012)	160
3.	Roscoe Parr	rish, Buffalo (Nov. 26, 2006)	104
4.	Steve Smith	, Carolina (Sept. 9, 2003)	102
Longes	st Punt Ret	urns	
1.	Eddie Drum	mond, Detroit (Nov. 14, 2004)	83t
2.	Peter Warri	ck, Cincinnati (Dec. 17, 2000)	82t
	Terrence Wi	lkins, Indianapolis (Sept. 24, 2006)	82t
	Roscoe Parr	rish, Buffalo (Nov. 26, 2006)	82t
Kickof	f Returns		
1.	MarTey Jen	kins, Arizona (Dec. 10, 2000)	8
	Nate Jacque	et, Minnesota (Dec. 23, 2001)	8
	Justin Mille	r, N.Y. Jets (Oct. 8, 2006)	8
Kickof	f Return Ya	rds	
1.	Andre Davis	, Houston (Dec. 30, 2007)	234
2.	Glyn Milbur	n, Chicago (Sept. 6, 1998)	197
3.	Adam Jones	, Tennessee (Nov. 20, 2005)	196
Longes	st Kickoff R	eturns	
1.		, Houston (Dec. 30, 2007)	104t
2.	Pharoh Coo	per, L.A. Rams (Oct. 25, 2017)	103t
3.		, Houston (Dec. 30, 2007)	97t
4.		y, Indianapolis (Dec. 10, 1995)	95t
5.	Chad Simps	on, Indianapolis (Dec. 17, 2009)	93t



Poin	ts		7
1.	Mike Hollis (1997)	134	8
2.	Mike Hollis (1999)	130	9
3.	Josh Scobee (2006)	119	1
4.	JOSH LAMBO (2019)	118	
5.	Mike Hollis (1996)	117	
6.	Jason Myers (2016)	110	2
	Jason Myers (2015)	110	
8.	Mike Hollis (1998)	108	4
Touc	hdowns		5
1.	Fred Taylor (1998)	17	6
2.	Maurice Jones-Drew (2009)	16	7
	Maurice Jones-Drew (2006)	16	8
4.	Allen Robinson (2015)	14	9
	Maurice Jones-Drew (2008)	14	
	Fred Taylor (2000)	14	
7.	James Stewart (1999)	13	
8.	Maurice Jones-Drew (2011)	11	2
9.	Several players tied	10	3
	l Goals		4
1.	JOSH LAMBO (2019)	33	5
2.	Mike Hollis (1999)	31	6
	Mike Hollis (1997)	31	7
4.	Mike Hollis (1996)	30	F
5.	Jason Myers (2016)	27	1
6.	Jason Myers (2015)	26	2
	Josh Scobee (2006)	26	3
8.	Josh Scobee (2012)	25	4
9.	Josh Scobee (2000)	24	5
	Mike Hollis (2000)	24	6
Field	I Goal % (min. 20 attempts)		7
1.	JOSH LAMBO (2019)	97.1	8
2.	JOSH LAMBO (2017)	95.0	9
3.	Mike Hollis (2000)	92.3	1
4.	Josh Scobee (2013)	92.0	
	Josh Scobee (2011)	92.0	1
6.	JOSH LAMBO (2018)	90.5	2
7.	Josh Scobee (2012)	89.3	3
8.	Jason Myers (2015)	86.7	
9.	Mike Hollis (1997)	86.1	5
10.	Mike Hollis (1996)	83.3	
11.	Mike Hollis (1999)	81.6	7
12.	Josh Scobee (2006)	81.3	8
	a Points		
1.	Mike Hollis (1998)	45	
2.	Josh Scobee (2010)	41	
	Josh Scobee (2006)	41	1
	Mike Hollis (1997)	41	1
5.	Josh Scobee (2005)	38	2
6.	Mike Hollis (1999)	37	
7.	Josh Scobee (2008)	33	4
	Mike Hollis (2000)	33	
9.	Jason Myers (2015)	32	6
	.		8
	SING		°
	Completions	2/0	1
1.	Blake Bortles (2016)	368	
2.	Blake Bortles (2015)	355	I
3.	Mark Brunell (1996)	353	1
	David Garrard (2008)	335	2
4. 5.	Blake Bortles (2017)	315	2

6.	David Garrard (2009)	314
7.	Mark Brunell (2000)	311
8.	Chad Henne (2013)	305
9.	Mark Brunell (2001)	289
10.	Gardner Minshew II (2019)	285
	Attempts	200
1.	Blake Bortles (2016)	625
2.	Blake Bortles (2015)	606
3.	Mark Brunell (1996)	557
4.	David Garrard (2008)	535
5.	Blake Bortles (2017)	523
6.	David Garrard (2009)	516
7.	Mark Brunell (2000)	512
8.	Chad Henne (2013)	503
9.	Blake Bortles (2014)	475
10.	Mark Brunell (2001)	473
	etion % (min. 300 attempts)	
1.	David Garrard (2010)	64.5
2.	David Garrard (2007)	64.0
3.	Mark Brunell (1996)	63.4
4.	David Garrard (2008)	62.6
5.	Mark Brunell (2001)	61.1
6.	David Garrard (2009)	60.9
7.	Mark Brunell (2000)	60.7
	ng Yards	00.7
1.	Blake Bortles (2015)	4,428
2.	Mark Brunell (1996) *Led NFL*	4,367
3.	Blake Bortles (2016)	3,905
4.	Blake Bortles (2017)	3,687
5.	Mark Brunell (2000)	3,640
6.	David Garrard (2008)	3,620
7.	David Garrard (2009)	3,597
8.	Mark Brunell (2001)	3,309
9.	Mark Brunell (1997)	3,281
10.	Gardner Minshew II (2019)	3,271
	ge Gain Per Attempt (min. 300 attempts)	-,
1.	Mark Brunell (1996) *Led NFL*	7.8
2.	David Garrard (2007	7.7
3.	Mark Brunell (1997)	7.5
	David Garrard (2010)	7.5
5.	Blake Bortles (2015)	7.3
	Mark Brunell (1998)	7.3
7.	Mark Brunell (2000)	7.1
8.	Gardner Minshew II (2019)	7.0
	Blake Bortles (2017)	7.0
	Byron Leftwich (2005)	7.0
	Mark Brunell (2001)	7.0
Touch	down Passes	
1.	Blake Bortles (2015)	35
2.	Blake Bortles (2016)	23
	David Garrard (2010)	23
4.	Gardner Minshew II (2019)	21
	Blake Bortles (2017)	21
6.	Mark Brunell (2000)	20
	Mark Brunell (1998)	20
8.	Mark Brunell (2001)	19
	Mark Brunell (1996)	19
10.	David Garrard (2007)	18
	Mark Brunell (1997)	18
Interc	eptions	
1.	Mark Brunell (1996)	20
2.	Blake Bortles (2015)	18



3.	Blake Bortles (2014)	17	9.	Fred Taylor (2007)	1,202
4.	Blake Bortles (2016)	16	10.	Leonard Fournette (2019)	1,152
	Byron Leftwich (2003)	16	Rush	ning Touchdowns	
6.	David Garrard (2010)	15	1.	Maurice Jones-Drew (2009)	15
7.	Chad Henne (2013)	14	2.	Fred Taylor (1998)	14
	Mark Brunell (2000)	14	3.	Maurice Jones-Drew (2006)	13
9.	Blake Bortles (2017)	13		James Stewart (1999)	13
	David Garrard (2008)	13	5.	Maurice Jones-Drew (2008)	12
	Mark Brunell (2001)	13		Fred Taylor (2000)	12
Inte	rception % (min. 300 attempts)		7.	Leonard Fournette (2017)	9
1.	David Garrard (2007)	0.9		Maurice Jones-Drew (2007)	9
2.	Gardner Minshew II (2019)	1.3		Stacey Mack (2002)	9
3.	Gardner Minshew II (2020)	1.5		Stacey Mack (2001)	9
4.	Mark Brunell (1997)	1.6		Natrone Means (1997)	9
5.	Byron Leftwich (2005)	1.7	Rush	ning Average (min. 150 attempts)	
	Mark Brunell (2002)	1.7	1.	Maurice Jones-Drew (2006)	5.67
7.	David Garrard (2009)	1.9	2.	Fred Taylor (2007)	5.39
8.	Mark Brunell (1999)	2.0	3.	Fred Taylor (2006)	4.96
	Mark Brunell (1995)	2.0	4.	Fred Taylor (2000)	4.79
10.	Byron Leftwich (2004)	2.3	5.	Fred Taylor (2004)	4.71
400-	Yard Passing Games		6.	Maurice Jones-Drew (2011)	4.68
1.	Mark Brunell (1996)	2	7.	Fred Taylor (1998)	4.63
2.	Blake Bortles (2018)	1	8.	Maurice Jones-Drew (2007)	4.60
300-	Yard Passing Games			Fred Taylor (1999)	4.60
1.	Blake Bortles (2015)	6	200-	Yard Rushing Games	
	Mark Brunell (1996)	6	1.	Leonard Fournette (2019)	1
3.	Blake Bortles (2016)	5		Fred Taylor (2000)	1
4.	Blake Bortles (2018)	4	100-	Yard Rushing Games	
	Blake Bortles (2017)	4	1.	Fred Taylor (2000)	9
Pass	ser Rating (min. 300 attempts)		2.	Maurice Jones-Drew (2010)	7
1.	David Garrard (2007)	102.2		Fred Taylor (2003)	7
2.	Gardner Minshew II (2020)	95.9	4.	Maurice Jones-Drew (2011)	6
3.	Gardner Minshew II (2019)	91.2		Fred Taylor (1998)	6
	Mark Brunell (1997)	91.2	6.	Leonard Fournette (2017)	5
5.	David Garrard (2010)	90.8		Maurice Jones-Drew (2009)	5
6.	Mark Brunell (1998)	89.9		Fred Taylor (2007)	5
7.	Byron Leftwich (2005)	89.3		Fred Taylor (2004)	5
8.	Blake Bortles (2015)	88.2		Fred Taylor (2002)	5
9.	Mark Brunell (2002)	85.7	11.	Fred Taylor (2006)	4
10.	Blake Bortles (2017)	84.7		JAMES ROBINSON (2020)	4
DIIC	шио		DEO	FIVINO	
	HING			EIVING	
Rusi	ning Attempts		Rece	eptions	
1.	Fred Taylor (2003)	345	1.	Jimmy Smith (1999) *Led NFL*	116
2.	Maurice Jones-Drew (2011)	343	2.	Jimmy Smith (2001)	112
3.	Maurice Jones-Drew (2009)	312	3.	Keenan McCardell (2000)	94
4.	Maurice Jones-Drew (2010)	299	4.	Keenan McCardell (2001)	93
5.	Fred Taylor (2000)	292	5.	Jimmy Smith (2000)	91
6.	Fred Taylor (2002)	287	6.	Keenan McCardell (1997)	85
7.	Leonard Fournette (2017)	268		Keenan McCardell (1996)	85
8.	Leonard Fournette (2019)	265	8.	Jimmy Smith (1996)	83
9.	Fred Taylor (1998)	264	9.	Jimmy Smith (1997)	82
10.	Fred Taylor (2004)	260		eiving Yards	
	ning Yards		1.	Jimmy Smith (1999)	1,636
1.	Maurice Jones-Drew (2011) *Led NFL*	1,606	2.	Allen Robinson (2015)	1,400
2.	Fred Taylor (2003)	1,572	3.	Jimmy Smith (2001)	1,373
3.	Fred Taylor (2000)	1,399	4.	Jimmy Smith (1997)	1,324
4.	Maurice Jones-Drew (2009)	1,391	5.	Jimmy Smith (1996)	1,244
5.	Maurice Jones-Drew (2010)	1,324	6.	Jimmy Smith (2000)	1,213
6.	Fred Taylor (2002)	1,314	7.	Keenan McCardell (2000)	1,207
7.	Fred Taylor (2004)	1,224	8.	Jimmy Smith (1998)	1,182
8.	Fred Taylor (1998)	1,223	9.	Jimmy Smith (2004)	1,172

10.	Keenan McCardell (1997)	1,164			
11.	Keenan McCardell (1996)	1,129	PUN	TING	
12.	Keenan McCardell (2001)	1,110	Punt		
13.	Allen Hurns (2015)	1,031	1.	Bryan Anger (2013)	95
14.	Jimmy Smith (2002)	1,027	2.	Bryan Anger (2013)	94
15.	Jimmy Smith (2005)	1,023	3.	Bryan Anger (2012)	91
	iving Touchdowns	.,020	4.	Brad Nortman (2017)	87
1.	Allen Robinson (2015) *Led NFL*	14	5.	LOGAN COOKE (2018)	86
2.	Allen Hurns (2015)	10	6.	Bryan Barker (1998)	85
۷.	Marcedes Lewis (2010)	10	7.	Chris Hanson (2004)	84
	Reggie Williams (2007)	10	8.	Chris Hanson (2005)	82
5.	DJ CHARK JR. (2019)	8	0.	Chris Hanson (2001)	82
•	Jimmy Smith (2001)	8		Bryan Barker (1995)	82
	Jimmy Smith (2000)	8	Gros	ss Average (min. 50 punts)	02
	Jimmy Smith (1998)	8	1.	Bryan Anger (2012) *NFL rookie record*	47.8
Yard	s Per Reception (min. 50 receptions)	•	2.	LOGAN COOKE (2020)	47.7
1.	Cecil Shorts III (2012)	17.80	3.	Bryan Anger (2014)	47.5
2.	Allen Robinson (2015)	17.50	4.	LOGAN COOKE (2019)	46.8
3.	Jimmy Smith (1997)	16.15	5.	Brad Nortman (2016)	46.6
4.	Allen Hurns (2015)	16.11	6.	Bryan Anger (2015)	46.3
5.	Jimmy Smith (2004)	15.84	7.	Bryan Anger (2013)	45.7
6.	Jimmy Smith (1998)	15.15	8.	LOGAN COOKE (2018)	45.0
	Yard Receiving Games	10.10		Average (min. 50 punts)	40.0
1.	Justin Blackmon (2012)	1	1.	LOGAN COOKE (2019) *Led NFL*	44.5
•	Jimmy Smith (2000)	1	2.	LOGAN COOKE (2017) LEG NFL LOGAN COOKE (2020)	43.2
	Jimmy Smith (2000)	1	3.	LOGAN COOKE (2018)	41.3
	Keenan McCardell (1996)	1	4.	Bryan Anger (2012) *NFL rookie record*	40.8
100-	Yard Receiving Games	'	5.	Bryan Anger (2013)	40.5
1.	•	0	6.	Bryan Anger (2014)	39.6
1. 2.	Jimmy Smith (1999) Allen Robinson (2015)	9	7.	Brad Nortman (2016)	39.5
۷.	Jimmy Smith (2001)	6	7.	Bryan Anger (2015)	39.5
	Jimmy Smith (1997)	6	Incid	de The 20	37.3
5.	Allen Hurns (2015)	5	1.	LOGAN COOKE (2018)	37
J.	Keenan McCardell (2000)	5	2.	Chris Hanson (2005)	33
	Jimmy Smith (2000)	5	3.	Bryan Barker (1999)	32
	Jimmy Smith (2000)	5	3. 4.	Bryan Anger (2013)	31
	Simility Similit (2000)	3	4.	Bryan Anger (2012)	31
YAR	DAGE		Tour	chbacks (min. 50 punts)	31
	nmage Yards		1.	LOGAN COOKE (2019)	2
1.	Maurice Jones-Drew (2011)	1,980	1.	Adam Podlesh (2007)	2
2.	Fred Taylor (2003)	1,942	3.	Bryan Anger (2015)	4
3.	Maurice Jones-Drew (2009)		٥.	Bi yan Anger (2015)	4
	Fred Taylor (2002)	1,765 1,722	RFT	URNS	
4. 5.	Leonard Fournette (2019)	1,674	l —	off Returns	
5. 6.	Fred Taylor (1998)	1,644		*** *** ****	F0
7.	Maurice Jones-Drew (2010)	1,641	1.	Brian Witherspoon (2008)	52
8.	Fred Taylor (2000)	1,639	2.	Deji Karim (2010)	50
9.	Jimmy Smith (1999)	1,636	3.	David Allen (2003)	41
10.	Fred Taylor (2004)	1,569	4.	Derrick Wimbush (2005)	39
	urpose Yards	1,367	5.	Jordan Todman (2014)	38
	Maurice Jones-Drew (2006)	2.250	6.	Shyrone Stith (2000)	33
1.	Maurice Jones-Drew (2006)	2,250	7.	Willie Jackson (1997)	32
2. 3.	Maurice Jones-Drew (2007) Maurice Jones-Drew (2011)	2,014 1,964	8.	Maurice Jones Prew (2007)	31 31
	Fred Taylor (2003)		10	Maurice Jones-Drew (2006)	
4. 5.	Maurice Jones-Drew (2009)	1,942	10.	Reggie Barlow (1998)	30
		1,886		off Return Yards	1.050
6.	Maurice Jones-Drew (2008)	1,739	1.	Brian Witherspoon (2008)	1,250
7. 8.	Fred Taylor (2002) Leonard Fournette (2019)	1,722	2.	Deji Karim (2010)	1,248
		1,674	3.	Jordan Todman (2014)	972
9.	Fred Taylor (1998) Maurice Jones-Drew (2010)	1,653	4.	Derrick Wimbush (2005)	955
10.	inaulice Julies-Diew (2010)	1,641	5.	Maurice Jones-Drew (2006)	860
			6.	David Allen (2003)	831
			7.	Maurice Jones-Drew (2007)	811

•	01 (2222)	505
8.	Shyrone Stith (2000)	785
9.	Reggie Barlow (1998)	747
10.	Jordan Todman (2013)	712
Kicko	off Return Average (min. 15 returns)	
1.	Marqise Lee (2016)	30.3
2.	Maurice Jones-Drew (2006)	27.7
3.	Jordan Todman (2013)	27.4
4.	Maurice Jones-Drew (2007)	26.2
5.	Jordan Todman (2014)	25.6
6.	Elvis Joseph (2001)	25.2
7.	Deji Karim (2010)	25.0
8.	Corey Grant (2017)	24.9
	Reggie Barlow (1998)	24.9
Kicko	off Return Touchdowns	
1.	Eight players, last:	1
	Margise Lee (2016)	
Punt	Returns	
1.	Alvin Pearman (2005)	49
2.	Reggie Barlow (1998)	43
3.	Damon Gibson (2001)	38
	Reggie Barlow (1999)	38
5.	Reggie Barlow (1997)	36
6.	Mike Thomas (2010)	34
7.	Ace Sanders (2014)	32
	Chris Hudson (2006)	32
	Chris Hudson (1996)	32
10.	Reggie Barlow (2000)	29
	Return Yards	2,
1.	Reggie Barlow (1998)	555
2.	Reggie Barlow (1999)	414
3.	Reggie Barlow (1777)	412
4.	Alvin Pearman (2005)	410
4 . 5.	Mike Thomas (2010)	358
6.	Chris Hudson (1996)	348
7.	Damon Gibson (2001)	333
	David Allen (2003)	324
8. 9.	Bobby Shaw (2002)	310
10.	Rashad Greene Sr. (2015).	301
		301
	Return Average (min. 15 returns)	4.4 日
1.	Rashad Greene Sr. (2015)	16.7
2.	Dede Westbrook (2018)	14.0
3.	Reggie Barlow (1998)	12.9
4.	Bobby Shaw (2002)	12.4
5.	David Allen (2003)	12.0
6.	Reggie Barlow (1997)	11.4
7.	Brian Witherspoon (2008)	11.3
8.	Reggie Barlow (1999)	10.9
4.5	Chris Hudson (1996)	10.9
10.	Jaydon Mickens (2017)	10.6
	Return Touchdowns	
1.	Keelan Cole (2020)	1
	Dede Westbrook (2018)	1
	Jaydon Mickens (2017)	1
	Rashad Greene Sr. (2015)	1
	Mike Thomas (2010)	1
	Bobby Shaw (2002)	1
	Reggie Barlow (1998, 1999)	1

ntei	rceptions	
1.	Rashean Mathis (2006)	8
2.	A.J. Bouye (2017)	6
	Marlon McCree (2002)	6
	Aaron Beasley (1999)	6
5.	Reggie Nelson (2007)	5
	Rashean Mathis (2005)	5
	Donovin Darius (2004)	5
	Rashean Mathis (2004)	5
	Deon Figures (1997)	5
INTs	Returned for Touchdown	
1.	Rashean Mathis (2008)	2
	Aaron Beasley (1999)	2
3.	Several players tied	1
Sack		
1.	Calais Campbell (2017)	14.5
2.	Yannick Ngakoue (2017)	12.0
	Tony Brackens (1999)	12.0
4.	Tony Brackens (1777) Tony Brackens (2001)	11.0
5.	JOSH ALLEN (2019)	10.5
٠.	Calais Campbell (2018)	10.5
	Kevin Hardy (1999)	10.5
Tack	• • •	10.0
1 acr 1.	Paul Posluszny (2012)	231
ı. 2.	Hardy Nickerson (2001)	230
z. 3.	Russell Allen (2012)	201
4. -	Paul Posluszny (2011)	192
5.	Mike Peterson (2005)	190
6.	Wali Rainer (2002)	188
7.	Kevin Hardy (1998)	186
B. - ·	Mike Peterson (2004)	178
	eaways	
1.	Donovin Darius (2004)	9
2.	Rashean Mathis (2006)	8
3.	A.J. Bouye (2017)	6
	Marlon McCree (2002)	6
	Aaron Beasley (1999)	6
FIIM	BLES	
	bles	
1.	Blake Bortles (2015)	14
1.	Blaine Gabbert (2011)	14
	David Garrard (2009)	14
	Mark Brunell (1996)	14
Fum	bles Lost	14
ruiii 1.	David Garrard (2009)	8
ı. 2.	GARDNER MINSHEW II (2019)	7
2. 3.	Blake Bortles (2016)	6
J.		6
5	Byron Leftwich (2003)	5
5.	Blake Bortles (2015)	
Ea	Blaine Gabbert (2011)	5
	red Fumbles	0
1.	Tony Brackens (1999)	8
2.	Yannick Ngakoue (2017)	6
.	Tony Brackens (1997)	6
	onent Fumble Recoveries	,
1.	Donovin Darius (2004)	4
	Bryan Schwartz (1998)	4



WIN	S / LOSSES				t Points Scored in
Reg	ular Season Record			1.	12/13/15 vs. India
	-240			2.	12/23/07 vs. Oakl
Hom	ne Record			3.	12/3/00 vs. Cleve
107	'-101			4.	12/17/17 vs. Hou
	d Record				11/1/98 at Baltim
70-					st Points Scored - F
	t Consecutive Wins			1.	vs. Philadelphia (\
1.	10/3/99 through 12/19/99		11	2.	at New Orleans (L
2.	11/24/96 through 9/22/97		8		vs. Tennessee (W, at Baltimore (L, 38
3.	12/14/97 through 10/12/98		7		at Tennessee (W,
4.	12/18/05 through 9/18/06		-	M	at Tennessee (w, st Points Scored - S
	11/6/05 through 12/4/05		5		
	9/6/98 through 10/12/98		5	1.	vs. Tampa Bay (W
Mos	t Consecutive Home Wins			,	at Baltimore (W, 4
1.	9/29/96 through 11/30/97		10	3. 4.	vs. Buffalo (W, 34- vs. Houston (W, 4
2.	10/17/99 through 9/17/00			+. 5.	at Detroit (W, 38-1
3.	11/5/17 through 9/16/18		6	J.	vs. Pittsburgh (W,
	12/18/05 through 11/5/06		,	Maa	vs. Pillsburgh (w, st Points Scored - T
	9/13/98 through 12/6/98			MOS 1.	
Mos	t Consecutive Road Wins			1.	vs. Seattle (W, 30- vs. Indianapolis (V
1.	9/19/99 through 12/19/99		7		vs. Indianapolis (V vs. Oakland (W, 38
2.	11/20/05 through 12/25/05		4		vs. Cincinnati (W,
	12/14/97 through 9/27/98		4		vs. Cleveland (W,
Mos	t Consecutive Losses			Mos	st Points Scored - F
1.	9/20/20 through 1/3/21		1 -	1. 1.	at Baltimore (W, 3
2.	12/2/12 through 10/27/13		12	ı. 2.	vs. Indianapolis (V
3.	10/23/16 through 12/18/16		9	۷.	vs. Houston (W, 3'
	12/15/13 through 10/12/14		9		at Houston (W, 38
5.	10/7/18 through 11/25/18		7		vs. Indianapolis (L
	9/30/12 through 11/18/12		7	Mns	st Points Scored - F
	10/29/95 through 12/17/95		7	1.	at Baltimore (W, 4
Mos	t Consecutive Home Losses			2.	vs. Houston (W, 4
1.	9/20/20 through 12/27/20	7		z. 3.	vs. Tampa Bay (W
	12/9/12 through 11/17/13	7		J.	vs. Oakland (W, 49
3.	9/16/12 through 11/8/12	5			vs. N.Y. Jets (W, 4
	9/24/20 through 11/29/20	5		Mns	st Points Scored - S
5.	Seven streaks tied, last:	4		1.	vs. Indianapolis (V
	10/23/16 through 12/11/16			2.	vs. San Francisco
Mos	t Consecutive Road Losses			 3.	vs. Oakland (W, 38
1.	12/29/13 through 11/8/15		12	4.	at Houston (W, 38
2.	10/21/12 through 10/13/13		10		vs. Cleveland (W,
	10/29/95 through 11/17/96		10	Few	est Points Scored i
4.	12/22/19 through 1/3/21		Q	1.	2011
	12/29/02 through 12/28/03		0	2.	2018
Post	season Record			3.	2013
7-7				4.	2014
Hom	e Postseason Record			5.	2012
3-1				Few	est Points Scored i
Awa	y Postseason Record			1.	10/11/09 at Seatt
4-6				•	12/26/04 vs. Hou
					12/17/95 at Detro
SCL	RING			4.	9/8/13 vs. Kansas
Mos	t Points Scored in a Season			5.	16 times, last:
1.	2017		417	-	11/22/20 vs. Pitts
 2.	2007			Few	est Points Allowed
3.	1999			1.	1999
4.	1997			2.	2017
5.	1998			z. 3.	2005
				4.	2006
				=	2006

	t Points Scored in a Game		
1.	12/13/15 vs. Indianapolis		51
2.	12/23/07 vs. Oakland		49
3.	12/3/00 vs. Cleveland		48
4.	12/17/17 vs. Houston		45
	11/1/98 at Baltimore		45
	t Points Scored - First Quarter		
1.	vs. Philadelphia (W, 38-21, 10/12/97)		21
2.	at New Orleans (L, 24-41, 11/4/07)		17
	vs. Tennessee (W, 40-13, 1/1/06)		17
	at Baltimore (L, 36-39, 9/10/00)		17
	at Tennessee (W, 30-24, 11/2/97)		17
	t Points Scored - Second Quarter		00
1.	vs. Tampa Bay (W, 41-14, 12/11/11)		28
2	at Baltimore (W, 45-19, 11/1/98)		28
3. 4.	vs. Buffalo (W, 34-31, 10/25/15)		27 24
4. 5.	vs. Houston (W, 45-7, 12/17/17)		
ა.	at Detroit (W, 38-14, 11/9/08) vs. Pittsburgh (W, 21-3, 9/9/01)		21 21
Mac	t Points Scored - Third Quarter		21
			21
1.	vs. Seattle (W, 30-24, 12/10/17) vs. Indianapolis (W, 51-16, 12/13/15)		21 21
	vs. Oakland (W, 38-81, 12/12/10)		21
	vs. Cincinnati (W, 30-13, 11/11/01)		21
	vs. Cleveland (W, 48-0, 12/3/00)		21
Mos	t Points Scored - Fourth Quarter		21
1.	at Baltimore (W, 30-23, 11/28/99)		23
2.	vs. Indianapolis (W, 51-16, 12/13/15)		21
۷.	vs. Houston (W, 37-17, 10/14/07)		21
	at Houston (W, 38-20, 12/24/05)		21
	vs. Indianapolis (L, 31-41, 12/10/95)		21
Mos	t Points Scored - First Half		
1.	at Baltimore (W, 45-19, 11/1/98)		42
2.	vs. Houston (W, 45-7, 12/17/17)		31
3.	vs. Tampa Bay (W, 41-14, 12/11/11)		28
	vs. Oakland (W, 49-11, 12/23/07)		28
	vs. N.Y. Jets (W, 41-0, 10/8/06)		28
Mos	t Points Scored - Second Half		
1.	vs. Indianapolis (W, 51-16, 12/13/15)	42	
2.	vs. San Francisco (W, 41-3, 9/12/99)	35	
3.	vs. Oakland (W, 38-31, 12/12/10)	31	
4.	at Houston (W, 38-20, 12/24/05)	28	
	vs. Cleveland (W, 48-0, 12/3/00)	28	
Few	est Points Scored in a Season		
1.	2011		243
2.	2018		245
3.	2013		247
4.	2014		249
5.	2012		255
Few	est Points Scored in a Game		
1.	10/11/09 at Seattle		0
	12/26/04 vs. Houston		0
	12/17/95 at Detroit		0
4.	9/8/13 vs. Kansas City		2
5.	16 times, last:		3
_	11/22/20 vs. Pittsburgh		
	est Points Allowed in a Season		
1.	1999		217
2.	2017		268
3.	2005		269
4.	2006		274
5.	2004		280



1. vs. Indianapolis (W, 6-0, 12/2/18) at Indianapolis (W, 27-0, 10/27/17) 0 vs. New York Jets (W, 41-0, 10/8/06) 0 vs. Pittsburgh (W, 27-0, 12/7/03) 0 vs. Cleveland (W, 28-0, 12/3/00) 0 vs. Cleveland (W, 48-0, 12/3/00) 0 vs. Cincinnati (W, 13-0, 9/17/00) 0 vs. Cincinnati (W, 13-0, 9/17/00, 13-0, 9/18/05, Jaguars (39) at Tennessee (42) 0 vs. Cincinnati (Wost Points in a Game, Both Teams 0 vs. Cincinnati (W, 13-0	Few	est Points Allowed in a Game		
vs. New York Jets (W, 41-0, 10/8/06) vs. Pittsburgh (W, 9-0, 9/18/06) vs. Houston (W, 27-0, 12/7/03) vs. Cleveland (W, 48-0, 12/3/00) vs. Cincinnati (W, 13-0, 9/17/00) Most Points Allowed in a Season 1. 2020 2. 2013 3. 449 3. 2015 448 4. 2012 444 5. 2010 6. 2014 6. 2014 Most Points Allowed in a Game 1. 9/27/15 at New England 2. 12/20/98 at Minnesota 3. 11/12/95 vs. Seattle 4. 12/8/19 vs. Los Angeles Chargers 4. 12/3/19 vs. Los Angeles Chargers 1. 11/23/97 at Cincinnati 2. 9/8/19 vs. Kansas City 10/15/17 vs. L.A. Rams 17 11/2/97 vs. L.A. Rams 17 11/2/97 at New Orleans 17 Most Points Allowed in Second Quarter 1. 10/25/98 at Denver 24 3. Seven times, last: 11/29/15 vs. San Diego Most Points Allowed in Third Quarter 1. 11/24/19 at Tennessee 2. 12/27/20 vs. Chicago 3. 10/25/20 at L.A. Chargers 4. Five times, last: 17 10/4/20 at Cincinnati Most Points Allowed in Fourth Quarter 1. 10/7/12 vs. Chicago 3. 10/25/20 at L.A. Chargers 4. Five times, last: 17 10/4/20 at Cincinnati Most Points Allowed in Fourth Quarter 1. 10/7/12 vs. Chicago 2. 12/20/98 at Minnesota 2. 12/20/98 at Minnesota 3. Six times, last: 21 11/24/19 at Tennessee 2. 12/27/20 vs. Chicago 3. Six times, last: 21 21/20/98 at Minnesota 24 3. Six times, last: 27 4. Five times, last: 28 4. Five times, last: 29 4. Five times, last: 20 4. Five times, last: 21 21/20/98 at Minnesota 24 3. Six times, last: 27 4. Five times, last: 28 5. 12/20/98 at Minnesota 29 6. 12/20/98 at Minnesota 6. 24 6. Six times, last: 6. 27 6. Five times, last: 77 77 76 76 76 76 77 76 76 77 76 76 77 76 77 77	1.	vs. Indianapolis (W, 6-0, 12/2/18)		0
vs. Pittsburgh (W, 9-0, 9/18/06) vs. Houston (W, 27-0, 12/7/03) vs. Cleveland (W, 48-0, 12/3/00) vs. Cincinnati (W, 13-0, 9/17/00) Most Points Allowed in a Season 1. 2020 492 2. 2013 449 3. 2015 448 4. 2012 444 5. 2010 419 6. 2014 419 6. 2014 412 Most Points Allowed in a Game 1. 12/20/98 at Minnesota 50 3. 11/12/95 vs. Seattle 47 4. 12/8/19 vs. Los Angeles Chargers 45 09/22/13 at Seattle 45 Most Points Allowed in First Quarter 1. 11/23/97 at Cincinnati 21 2. 9/8/19 vs. Kansas City 17 10/15/17 vs. L.A. Rams 17 12/29/13 at Indianapolis 17 11/2/97 at New Orleans 17 Most Points Allowed in Second Quarter 1. 10/25/98 at Denver 24 10/27/16 at Tennessee 24 3. Seven times, last: 21 11/29/15 vs. San Diego Most Points Allowed in Third Quarter 1. 11/24/19 at Tennessee 24 3. Seven times, last: 21 11/29/15 vs. San Diego Most Points Allowed in Third Quarter 1. 11/24/19 at Tennessee 24 3. Seven times, last: 21 11/29/15 vs. San Diego Most Points Allowed in Fourth Quarter 1. 11/24/19 at Tennessee 24 3. Seven times, last: 21 11/29/15 vs. San Diego Most Points Allowed in Fourth Quarter 1. 10/75/20 at L.A. Chargers 20 4. Five times, last: 21 11/29/15 vs. Chicago 21 3. 10/25/20 at L.A. Chargers 22 4. Five times, last: 21 10/4/20 at Cincinnati Most Points Allowed in Fourth Quarter 1. 10/7/12 vs. Chicago 28 2. 12/20/98 at Minnesota 24 3. Six times, last: 21 11/29/15 Jaguars (39) at Tennessee (42) 3. Six times, last: 21 11/29/195; Jaguars (39) at Tennessee (42) 3. Six times, last: 21 11/26/15; Jaguars (39) at Tennessee (47) 4. Five times, last: 21 11/18/12; Jaguars (39) at Tennessee (47) 5. 21 7. Fewest Points in a Game, Both Teams 1. 12/2/18; Jaguars (39) at San Francisco (44) 77 7Fewest Points in a Game, Both Teams 1. 12/2/18; Jaguars (39) at Indianapolis (10) 9/18/06; Jaguars (30) vs. Seattle (47) 77 Fewest Points in a Game, Both Teams 1. 12/2/18; Jaguars (39) at Indianapolis (10) 9/18/06; Jaguars (30) vs. Denver (6) 11/14/09; Jaguars (30) vs. Denver (6) 11/14/09; Jaguars (30) at Indianapolis (10) 9/17/00; Jaguars (31) at Indianapo		at Indianapolis (W, 27-0, 10/22/17)		0
vs. Houston (W, 27-0, 12/7/03) vs. Cleveland (W, 48-0, 12/3/00) vs. Cincinnati (W, 13-0, 9/17/00) Most Points Allowed in a Season 1. 2020 492 2. 2013 449 3. 2015 448 4. 2012 444 5. 2010 419 6. 2014 412 Most Points Allowed in a Game 1. 9/27/15 at New England 51 2. 12/20/98 at Minnesota 50 3. 11/12/95 vs. Seattle 47 4. 12/8/19 vs. Los Angeles Chargers 45 09/22/13 at Seattle 45 Most Points Allowed in First Quarter 1. 11/23/97 at Cincinnati 21 2. 9/8/19 vs. Kansas City 17 10/15/17 vs. L.A. Rams 17 11/23/08 vs. Minnesota 17 11/24/07 at New Orleans 17 Most Points Allowed in Second Quarter 1. 10/25/98 at Denver 24 10/27/16 at Tennessee 24 3. Seven times, last: 21 11/29/15 vs. San Diego Most Points Allowed in Third Quarter 1. 11/24/19 at Tennessee 28 2. 12/27/20 vs. Chicago 21 3. 10/25/20 at L.A. Chargers 20 4. Five times, last: 17 10/4/20 at Cincinnati Most Points Allowed in Fourth Quarter 1. 10/7/12 vs. Chicago 22 2. 12/20/98 at Minnesota 24 3. Six times, last: 27 10/4/20 at Cincinnati 38 Most Points Allowed in Fourth Quarter 1. 10/712 vs. Chicago 22 2. 12/20/98 at Minnesota 24 3. Six times, last: 27 10/4/20 at Cincinnati 38 Most Points Allowed in Fourth Quarter 1. 10/712 vs. Chicago 28 2. 12/20/98 at Minnesota 24 3. Six times, last: 27 10/4/20 at Cincinnati 38 Most Points Allowed in Fourth Quarter 1. 10/712 vs. Chicago 28 2. 12/20/98 at Minnesota 39 3. Six times, last: 27 4. Five times, last: 39 4. Five times, last: 30 4. Five times, last:		vs. New York Jets (W, 41-0, 10/8/06)		0
vs. Cleveland (W, 48-0, 12/3/00) vs. Cincinnati (W, 13-0, 9/17/00) Most Points Allowed in a Season 1. 2020 492 2. 2013 449 3. 2015 448 4. 2012 444 5. 2010 419 6. 2014 412 Most Points Allowed in a Game 1. 9/27/15 at New England 51 2. 12/20/98 at Minnesota 50 3. 11/12/95 vs. Seattle 47 4. 12/8/19 vs. Los Angeles Chargers 45 09/22/13 at Seattle 45 Most Points Allowed in First Quarter 1. 11/23/97 at Cincinnati 21 2. 9/8/19 vs. Kansas City 17 10/15/17 vs. L.A. Rams 17 12/29/13 at Indianapolis 17 11/2/3/08 vs. Minnesota 17 11/2/3/08 vs. Minnesota 17 11/2/3/08 vs. Minnesota 17 11/2/16 at Tennessee 24 3. Seven times, last: 21 11/29/15 vs. San Diego Most Points Allowed in Third Quarter 1. 11/24/19 at Tennessee 24 3. Seven times, last: 21 11/29/15 vs. San Diego Most Points Allowed in Third Quarter 1. 11/24/19 at Tennessee 28 2. 12/27/20 vs. Chicago 21 3. 10/25/20 at L.A. Chargers 20 4. Five times, last: 17 10/4/20 at Cincinnati 21 2. 12/20/98 at Minnesota 31 3. 10/25/20 at L.A. Chargers 20 4. Five times, last: 21 10/4/20 at Season Francisco Most Points Allowed in Fourth Quarter 1. 10/7/12 vs. Chicago 28 2. 12/20/98 at Minnesota 34 3. Six times, last: 21 11/24/19 at San Francisco Most Points in a Game, Both Teams 1. 12/6/15; Jaguars (39) at Tennessee (42) 2. 11/18/12; Jaguars (37) at Houston (43) 80 3. 12/24/17: Jaguars (33) at San Francisco (44) 77 Fewest Points in a Game, Both Teams 1. 12/2/18; Jaguars (6) vs. Indianapolis (10) 9/18/06; Jaguars (39) vs. Denver (6) 13 11/14/09; Jaguars (3) at Indianapolis (10) 9/19/06; Jaguars (39) vs. Denver (6) 13 11/14/09; Jaguars (38) vs. Denver (6) 13 11/14/09; Jaguars (39) vs. Denver (6) 13 11/14/09; Jaguars (30) vs. Denver (6) 13		vs. Pittsburgh (W, 9-0, 9/18/06)		0
vs. Cincinnati (W, 13-0, 9/17/00) Most Points Allowed in a Season 1. 2020 492 2. 2013 4448 4. 2012 4448 4. 2012 4444 5. 2010 419 6. 2010 419 6. 2014 419 6. 2014 412 Most Points Allowed in a Game 1. 9/27/15 at New England 51 2. 12/20/98 at Minnesota 50 3. 11/12/95 vs. Seattle 47 4. 12/8/19 vs. Los Angeles Chargers 45 09/22/13 at Seattle 45 Most Points Allowed in First Quarter 1. 11/23/97 at Cincinnati 21 2. 9/8/19 vs. Kansas City 17 10/15/17 vs. L.A. Rams 17 12/29/13 at Indianapolis 17 11/23/08 vs. Minnesota 17 11/4/07 at New Orleans 17 Most Points Allowed in Second Quarter 1. 10/25/98 at Denver 24 10/27/16 at Tennessee 24 3. Seven times, last: 21 11/29/15 vs. San Diego Most Points Allowed in Third Quarter 1. 11/24/19 at Tennessee 28 2. 12/27/20 vs. Chicago 21 3. 10/25/20 at L.A. Chargers 20 4. Five times, last: 17 10/4/20 at Cincinnati Most Points Allowed in Fourth Quarter 1. 10/4/20 at Cincinnati Most Points Allowed in Fourth Quarter 1. 10/1/2 vs. Chicago 22 2. 12/20/98 at Minnesota 24 3. Six times, last: 21 10/4/20 at Cincinnati Most Points Allowed in Fourth Quarter 1. 10/1/12 vs. Chicago 28 2. 12/20/98 at Minnesota 24 3. Six times, last: 21 10/4/20 at Cincinnati Most Points Allowed in Fourth Quarter 1. 10/1/12 vs. Chicago 28 2. 12/20/98 at Minnesota 34 3. Six times, last: 21 11/24/17 at San Francisco Most Points in a Game, Both Teams 1. 12/6/15; Jaguars (39) at Tennessee (42) 81 2. 11/18/12; Jaguars (37) at Houston (43) 80 3. 12/24/17: Jaguars (37) at Houston (43) 80 3. 12/24/17: Jaguars (39) at Fennessee (42) 81 2. 11/18/12; Jaguars (39) at Fennessee (40) 77 Fewest Points in a Game, Both Teams 1. 12/2/18; Jaguars (6) vs. Baltimore (3) 9 4. 9/18/06; Jaguars (6) vs. Baltimore (3) 9 4. 9/18/06; Jaguars (6) vs. Baltimore (3) 9 4. 9/18/05; Jaguars (6) vs. Baltimore (3) 13 9/17/00, Jaguars (1) vs. Cincinnati (0) 13 9/17/00, Jaguars (1) vs. Cincinnati (0) 13		vs. Houston (W, 27-0, 12/7/03)		0
Most Points Allowed in a Season 492 2. 2013 449 448 448 448 449 446 5. 2010 419 6. 2014 419 6. 2014 419 6. 2014 419 6. 2014 419 6. 2014 419 6. 2014 419 6. 2014 419 6. 2014 419 6. 2014 419 6. 2014 419 6. 2014 419 6. 2014 419 6. 2014 419 6. 2014 419 6. 2014 410		vs. Cleveland (W, 48-0, 12/3/00)		0
1. 2020 492 2. 2013 4449 3. 2015 4448 4. 2012 4444 5. 2010 419 6. 2014 419 6. 2014 412 Most Points Allowed in a Game 1. 9/27/15 at New England 51 2. 12/20/98 at Minnesota 50 3. 11/12/95 vs. Seattle 47 4. 12/8/19 vs. Los Angeles Chargers 45 09/22/13 at Seattle 45 Most Points Allowed in First Quarter 1. 11/23/97 at Cincinnati 21 2. 9/8/19 vs. Kansas City 17 10/15/17 vs. L.A. Rams 17 12/29/13 at Indianapolis 17 11/23/08 vs. Minnesota 17 11/4/07 at New Orleans 17 Most Points Allowed in Second Quarter 1. 10/25/98 at Denver 24 10/27/16 at Tennessee 24 3. Seven times, last: 21 11/29/15 vs. San Diego Most Points Allowed in Third Quarter 1. 11/24/19 at Tennessee 28 2. 12/27/20 vs. Chicago 21 3. 10/25/20 at L.A. Chargers 20 4. Five times, last: 17 10/4/20 at Cincinnati 17 Most Points Allowed in Fourth Quarter 1. 10/7/12 vs. Chicago 28 2. 12/20/98 at Minnesota 24 3. Six times, last: 21 11/24/17 at San Francisco Most Points Allowed in Fourth Quarter 1. 10/7/12 vs. Chicago 28 2. 12/20/98 at Minnesota 24 3. Six times, last: 27 11/18/19/19/19/19/19/19/19/19/19/19/19/19/19/		vs. Cincinnati (W, 13-0, 9/17/00)		0
2. 2013 449 3. 2015 448 4. 2012 4448 4. 2012 4448 5. 2010 417 6. 2014 419 6. 2014 Most Points Allowed in a Game 1. 9/27/15 at New England 51 2. 12/20/98 at Minnesota 50 3. 11/12/95 vs. Seattle 47 4. 12/8/19 vs. Los Angeles Chargers 45 09/22/13 at Seattle 45 Most Points Allowed in First Quarter 1. 11/23/97 at Cincinnati 21 2. 9/8/19 vs. Kansas City 17 10/15/17 vs. L.A. Rams 17 12/29/13 at Indianapolis 17 11/23/08 vs. Minnesota 17 11/4/07 at New Orleans 17 Most Points Allowed in Second Quarter 1. 10/25/98 at Denver 24 10/27/16 at Tennessee 24 3. Seven times, last: 21 11/29/15 vs. San Diego Most Points Allowed in Third Quarter 1. 11/24/19 at Tennessee 24 3. Seven times, last: 21 11/29/15 vs. San Diego Most Points Allowed in Third Quarter 1. 11/24/19 at Tennessee 28 2. 12/27/20 vs. Chicago 21 3. 10/25/20 at L.A. Chargers 20 4. Five times, last: 17 10/4/20 at Cincinnati Most Points Allowed in Fourth Quarter 1. 10/7/12 vs. Chicago 28 2. 12/20/98 at Minnesota 24 3. Six times, last: 21 11/24/17 at San Francisco Most Points in a Game, Both Teams 1. 12/24/17: Jaguars (39) at Tennessee (42) 2. 11/18/15, Jaguars (39) at Tennessee (42) 2. 9/18/06; Jaguars (39) vs. Denver (6) 11/16/03; Jaguars (6) vs. Baltimore (3) 4. 9/18/06; Jaguars (6) vs. Baltimore (3) 4. 9/18/06; Jaguars (3) at Indianapolis (10) 9/11/16/37, Jaguars (31) at Indianapolis (10) 9/11/16/37, Jaguars (31) at Tennessee (10) 13 9/17/00; Jaguars (31) vs. Cincinnati (0)	Mos	t Points Allowed in a Season		
3. 2015	1.	2020		492
4. 2012 444 5. 2010 419 6. 2014 419 6. 2014 419 6. 2014 419 6. 2014 412 Most Points Allowed in a Game 1. 9/27/15 at New England 51 2. 12/20/98 at Minnesota 50 3. 11/12/95 vs. Seattle 47 4. 12/8/19 vs. Los Angeles Chargers 45 09/22/13 at Seattle 45 Most Points Allowed in First Quarter 1. 11/23/97 at Cincinnati 21 2. 9/8/19 vs. Kansas City 17 10/15/17 vs. L.A. Rams 17 12/29/13 at Indianapolis 17 11/23/08 vs. Minnesota 17 11/4/07 at New Orleans 17 Most Points Allowed in Second Quarter 1. 10/25/98 at Denver 24 10/27/16 at Tennessee 24 3. Seven times, last: 21 11/29/15 vs. San Diego Most Points Allowed in Third Quarter 1. 11/24/19 at Tennessee 28 2. 12/27/20 vs. Chicago 21 3. 10/25/20 at L.A. Chargers 20 4. Five times, last: 17 10/4/03 at Cincinnati Most Points Allowed in Fourth Quarter 1. 10/7/12 vs. Chicago 22 2. 12/20/98 at Minnesota 24 3. Six times, last: 21 11/24/17 at San Francisco Most Points Allowed in Fourth Quarter 1. 10/7/12 vs. Chicago 28 2. 12/20/98 at Minnesota 34 3. Six times, last: 21 12/24/17 at San Francisco Most Points in a Game, Both Teams 1. 12/6/15; Jaguars (37) at Houston (43) 80 3. 12/24/17: Jaguars (33) at San Francisco (44) 77 11/12/95; Jaguars (30) vs. Seattle (47) 77 Fewest Points in a Game, Both Teams 1. 12/2/18; Jaguars (39) vs. Pittsburgh (0) 9 11/14/99; Jaguars (3) at Indianapolis (10) 13 9/19/04; Jaguars (3) at Indianapolis (10) 13 9/19/04; Jaguars (3) at Tennessee (10) 13 9/19/04; Jaguars (3) at Tennessee (10) 13 9/19/00; Jaguars (31) vs. Cincinnati (0) 13	2.	2013		449
5. 2010 419 6. 2014 412 Most Points Allowed in a Game 1. 9/27/15 at New England 51 2. 12/20/98 at Minnesota 50 3. 11/12/95 vs. Seattle 47 4. 12/8/19 vs. Los Angeles Chargers 45 09/22/13 at Seattle 55 Most Points Allowed in First Quarter 1. 11/23/97 at Cincinnati 21 2. 9/8/19 vs. Kansas City 17 10/15/17 vs. L.A. Rams 17 12/29/13 at Indianapolis 17 11/23/08 vs. Minnesota 17 11/4/07 at New Orleans 17 Most Points Allowed in Second Quarter 1. 10/25/98 at Denver 24 10/27/16 at Tennessee 24 3. Seven times, last: 21 11/29/15 vs. San Diego Most Points Allowed in Third Quarter 1. 11/24/19 at Tennessee 28 2. 12/27/20 vs. Chicago 21 3. 10/25/20 at L.A. Chargers 20 4. Five times, last: 17 10/4/20 at Cincinnati Most Points Allowed in Fourth Quarter 1. 10/7/12 vs. Chicago 22 2. 12/20/98 at Minnesota 24 3. Six times, last: 21 11/24/17 at San Francisco Most Points Allowed in Fourth Quarter 2. 12/20/98 at Minnesota 24 3. Six times, last: 21 12/24/17 at San Francisco Most Points in a Game, Both Teams 1. 12/6/15; Jaguars (39) at Tennessee (42) 2. 11/18/12; Jaguars (39) at Tennessee (42) 3. 11/18/12; Jaguars (39) at Tennessee (42) 3. 12/24/17: Jaguars (39) at Tennessee (42) 3. 12/24/17: Jaguars (39) at Tennessee (42) 4. 11/12/95; Jaguars (39) at Tennessee (42) 5. 11/18/12; Jaguars (39) at Tennessee (42) 6. 2. 9/18/06; Jaguars (39) vs. Pettsburgh (0) 6. 2. 9/18/06; Jaguars (3) at Indianapolis (0) 6. 2. 9/18/06; Jaguars (3) vs. Denver (6) 6. 11/16/03; Jaguars (3) at Tennessee (10) 6. 11/16/03; Jaguars (3) at Tennessee (10) 6. 11/16/03; Jaguars (3) at Tennessee (10) 6. 13	3.	2015		448
6. 2014	4.	2012		444
Most Points Allowed in a Game	5.	2010		419
1. 9/27/15 at New England 2. 12/20/98 at Minnesota 3. 11/12/95 vs. Seattle 4. 12/8/19 vs. Los Angeles Chargers 69/22/13 at Seattle 45 Most Points Allowed in First Quarter 1. 11/23/97 at Cincinnati 2. 9/8/19 vs. Kansas City 17 10/15/17 vs. L.A. Rams 17 12/29/13 at Indianapolis 17 11/23/08 vs. Minnesota 17 11/4/07 at New Orleans 17 Most Points Allowed in Second Quarter 1. 10/25/98 at Denver 24 10/27/16 at Tennessee 24 3. Seven times, last: 21 11/29/15 vs. San Diego Most Points Allowed in Third Quarter 1. 11/24/19 at Tennessee 28. 12/27/20 vs. Chicago 21 10/25/20 at L.A. Chargers 24. Five times, last: 10/4/20 at Cincinnati Most Points Allowed in Fourth Quarter 1. 10/7/12 vs. Chicago 21 2. 12/20/98 at Minnesota 24 5: it in the Most Points Allowed in Fourth Quarter 25 12/24/17 at San Francisco Most Points Allowed in Fourth Quarter 26 12/24/17 at San Francisco Most Points Allowed in Fourth Quarter 27 12/24/17 at San Francisco Most Points in a Game, Both Teams 28 12/24/17 at San Francisco Most Points in a Game, Both Teams 3. 12/24/17; Jaguars (39) at Tennessee (42) 3. 11/18/12; Jaguars (39) at Tennessee (42) 4. 11/18/12; Jaguars (39) vs. Seattle (47) 77 Fewest Points in a Game, Both Teams 4. 12/2/18; Jaguars (6) vs. Indianapolis (0) 5. 9/18/06; Jaguars (6) vs. Indianapolis (0) 6. 9/18/06; Jaguars (3) at Indianapolis (0) 6. 9/18/06; Jaguars (3) at Indianapolis (10) 79/19/04; Jaguars (3) vs. Denver (6) 79/19/04; Jaguars (3) at Tennessee (10) 79/19/06; Jaguars (3) at Tennessee (10) 79/19/06; Jaguars (3) vs. Cincinnati (0)	6.	2014		412
2. 12/20/98 at Minnesota 50 3. 11/12/95 vs. Seattle 47 4. 12/8/19 vs. Los Angeles Chargers 45 09/22/13 at Seattle 45 Most Points Allowed in First Quarter 1. 11/23/97 at Cincinnati 21 2. 9/8/19 vs. Kansas City 17 10/15/17 vs. L.A. Rams 17 12/29/13 at Indianapolis 17 11/23/08 vs. Minnesota 17 11/4/07 at New Orleans 17 Most Points Allowed in Second Quarter 1. 10/25/98 at Denver 24 10/27/16 at Tennessee 24 3. Seven times, last: 21 11/29/15 vs. San Diego Most Points Allowed in Third Quarter 1. 11/24/19 at Tennessee 28 2. 12/27/20 vs. Chicago 21 3. 10/25/20 at L.A. Chargers 20 4. Five times, last: 17 10/4/20 at Cincinnati Most Points Allowed in Fourth Quarter 1. 10/7/12 vs. Chicago 28 2. 12/20/98 at Minnesota 24 3. Six times, last: 21 10/4/20 at Cincinnati Most Points Allowed in Fourth Quarter 1. 10/7/12 vs. Chicago 28 2. 12/20/98 at Minnesota 24 3. Six times, last: 21 12/24/17 at San Francisco Most Points in a Game, Both Teams 1. 12/6/15; Jaguars (39) at Tennessee (42) 81 2. 11/18/12; Jaguars (37) at Houston (43) 80 3. 12/24/17: Jaguars (33) at San Francisco (44) 77 11/12/95; Jaguars (30) vs. Seattle (47) 77 Fewest Points in a Game, Both Teams 1. 12/2/18; Jaguars (6) vs. Indianapolis (0) 6 2. 9/18/06; Jaguars (9) vs. Pittsburgh (0) 9 11/14/99; Jaguars (3) at Indianapolis (0) 13 9/19/04; Jaguars (3) at Indianapolis (0) 13 9/19/04; Jaguars (3) vs. Denver (6) 13 11/16/03; Jaguars (3) vs. Denver (6) 13 9/19/04; Jaguars (3) vs. Cincinnati (0) 13	Mos	t Points Allowed in a Game		
3. 11/12/95 vs. Seattle 47 4. 12/8/19 vs. Los Angeles Chargers 45 09/22/13 at Seattle 45 Most Points Allowed in First Quarter 1. 11/23/97 at Cincinnati 21 2. 9/8/19 vs. Kansas City 17 10/15/17 vs. L.A. Rams 17 12/29/13 at Indianapolis 17 11/23/08 vs. Minnesota 17 11/4/07 at New Orleans 17 Most Points Allowed in Second Quarter 1. 10/25/98 at Denver 24 10/27/16 at Tennessee 24 3. Seven times, last: 21 11/29/15 vs. San Diego Most Points Allowed in Third Quarter 1. 11/24/19 at Tennessee 24 3. Seven times, last: 21 11/29/15 vs. San Diego Most Points Allowed in Third Quarter 1. 11/24/19 at Tennessee 28 2. 12/27/20 vs. Chicago 21 3. 10/25/20 at L.A. Chargers 20 4. Five times, last: 17 10/4/20 at Cincinnati Most Points Allowed in Fourth Quarter 1. 10/7/12 vs. Chicago 28 2. 12/20/98 at Minnesota 24 3. Six times, last: 21 12/24/17 at San Francisco Most Points in a Game, Both Teams 1. 12/6/15; Jaguars (39) at Tennessee (42) 81 2. 11/18/12; Jaguars (37) at Houston (43) 80 3. 12/24/17: Jaguars (33) at San Francisco (44) 77 11/12/95; Jaguars (30) vs. Seattle (47) 77 Fewest Points in a Game, Both Teams 1. 12/2/18; Jaguars (6) vs. Indianapolis (0) 6 2. 9/18/06; Jaguars (9) vs. Pittsburgh (0) 9 11/14/99; Jaguars (3) at Indianapolis (10) 13 9/19/04; Jaguars (7) vs. Denver (6) 13 9/19/04; Jaguars (7) vs. Denver (6) 13 9/19/04; Jaguars (7) vs. Denver (6) 13 9/19/00; Jaguars (13) vs. Cincinnati (0) 13	1.	9/27/15 at New England		51
4. 12/8/19 vs. Los Angeles Chargers	2.	12/20/98 at Minnesota		50
Most Points Allowed in First Quarter 1.	3.	11/12/95 vs. Seattle		47
Most Points Allowed in First Quarter 1.	4.	12/8/19 vs. Los Angeles Chargers		45
1.		09/22/13 at Seattle		45
2. 9/8/19 vs. Kansas City 17 10/15/17 vs. L.A. Rams 17 12/29/13 at Indianapolis 17 11/23/08 vs. Minnesota 17 11/4/07 at New Orleans 17 Most Points Allowed in Second Quarter 1. 10/25/98 at Denver 24 10/27/16 at Tennessee 24 3. Seven times, last: 21 11/29/15 vs. San Diego Most Points Allowed in Third Quarter 1. 11/24/19 at Tennessee 28 2. 12/27/20 vs. Chicago 21 3. 10/25/20 at L.A. Chargers 20 4. Five times, last: 17 10/4/20 at Cincinnati Most Points Allowed in Fourth Quarter 1. 10/7/12 vs. Chicago 21 3. 10/25/20 at L.A. Chargers 20 4. Five times, last: 17 10/4/20 at Cincinnati Most Points Allowed in Fourth Quarter 1. 10/7/12 vs. Chicago 28 2. 12/20/98 at Minnesota 24 3. Six times, last: 21 12/24/17 at San Francisco Most Points in a Game, Both Teams 1. 12/6/15; Jaguars (39) at Tennessee (42) 81 2. 11/18/12; Jaguars (37) at Houston (43) 80 3. 12/24/17: Jaguars (33) at San Francisco (44) 77 11/12/95; Jaguars (30) vs. Seattle (47) 77 Fewest Points in a Game, Both Teams 1. 12/2/18; Jaguars (6) vs. Indianapolis (0) 6 2. 9/18/05; Jaguars (6) vs. Baltimore (3) 9 11/14/99; Jaguars (6) vs. Baltimore (3) 9 11/14/90; Jaguars (3) at Indianapolis (10) 13 9/19/04; Jaguars (3) at Indianapolis (10) 13 9/19/04; Jaguars (3) vs. Cincinnati (0) 13	Mos	t Points Allowed in First Quarter		
10/15/17 vs. L.A. Rams	1.	11/23/97 at Cincinnati	21	
12/29/13 at Indianapolis 17 11/23/08 vs. Minnesota 17 11/4/07 at New Orleans 17 Most Points Allowed in Second Quarter 1. 10/25/98 at Denver 24 10/27/16 at Tennessee 24 3. Seven times, last: 21 11/29/15 vs. San Diego Most Points Allowed in Third Quarter 1. 11/24/19 at Tennessee 28 2. 12/27/20 vs. Chicago 21 3. 10/25/20 at L.A. Chargers 20 4. Five times, last: 17 10/4/20 at Cincinnati Most Points Allowed in Fourth Quarter 1. 10/7/12 vs. Chicago 28 2. 12/20/98 at Minnesota 24 3. Six times, last: 21 12/24/17 at San Francisco Most Points in a Game, Both Teams 1. 12/6/15; Jaguars (39) at Tennessee (42) 81 2. 11/18/12; Jaguars (37) at Houston (43) 80 3. 12/24/17: Jaguars (37) at Houston (43) 80 3. 12/24/17: Jaguars (30) vs. Seattle (47) 77 Fewest Points in a Game, Both Teams 1. 12/2/18; Jaguars (6) vs. Indianapolis (0) 6 2. 9/18/06; Jaguars (9) vs. Pittsburgh (0) 9 11/14/99; Jaguars (3) at Indianapolis (10) 13 9/19/04; Jaguars (3) at Tennessee (10) 13 9/19/04; Jaguars (3) vs. Cincinnati (0) 13	2.	9/8/19 vs. Kansas City	17	
11/23/08 vs. Minnesota 17 11/4/07 at New Orleans 17 Most Points Allowed in Second Quarter 1. 10/25/98 at Denver 24 10/27/16 at Tennessee 24 3. Seven times, last: 21 11/29/15 vs. San Diego Most Points Allowed in Third Quarter 1. 11/24/19 at Tennessee 28 2. 12/27/20 vs. Chicago 21 3. 10/25/20 at L.A. Chargers 20 4. Five times, last: 17 10/4/20 at Cincinnati Most Points Allowed in Fourth Quarter 1. 10/7/12 vs. Chicago 28 2. 12/20/98 at Minnesota 24 3. Six times, last: 21 12/24/17 at San Francisco Most Points in a Game, Both Teams 1. 12/6/15; Jaguars (39) at Tennessee (42) 81 2. 11/18/12; Jaguars (37) at Houston (43) 80 3. 12/24/17: Jaguars (33) at San Francisco (44) 77 11/2/95; Jaguars (30) vs. Seattle (47) 77 Fewest Points in a Game, Both Teams 1. 12/2/18; Jaguars (6) vs. Indianapolis (0) 6 2. 9/18/06; Jaguars (9) vs. Pittsburgh (0) 9 11/14/99; Jaguars (3) at Indianapolis (10) 13 9/19/04; Jaguars (3) at Tennessee (10) 13 9/19/04; Jaguars (3) vs. Cincinnati (0) 13		10/15/17 vs. L.A. Rams	17	
11/4/07 at New Orleans 17		12/29/13 at Indianapolis	17	
Most Points Allowed in Second Quarter 1. 10/25/98 at Denver 24		11/23/08 vs. Minnesota	17	
1. 10/25/98 at Denver 24 10/27/16 at Tennessee 24 3. Seven times, last: 21 11/29/15 vs. San Diego Most Points Allowed in Third Quarter 1. 11/24/19 at Tennessee 28 2. 12/27/20 vs. Chicago 21 3. 10/25/20 at L.A. Chargers 20 4. Five times, last: 17 10/4/20 at Cincinnati Most Points Allowed in Fourth Quarter 1. 10/7/12 vs. Chicago 28 2. 12/20/98 at Minnesota 24 3. Six times, last: 21 12/24/17 at San Francisco Most Points in a Game, Both Teams 1. 12/6/15; Jaguars (39) at Tennessee (42) 81 2. 11/18/12; Jaguars (37) at Houston (43) 80 3. 12/24/17: Jaguars (33) at San Francisco (44) 77 11/12/95; Jaguars (30) vs. Seattle (47) 77 Fewest Points in a Game, Both Teams 1. 12/2/18; Jaguars (6) vs. Indianapolis (0) 6 2. 9/18/06; Jaguars (9) vs. Pittsburgh (0) 9 11/14/99; Jaguars (3) at Indianapolis (10) 13 9/19/04; Jaguars (3) at Tennessee (10) 13 11/16/03; Jaguars (13) vs. Cincinnati (0) 13		11/4/07 at New Orleans	17	
10/27/16 at Tennessee 24 3. Seven times, last: 21 11/29/15 vs. San Diego Most Points Allowed in Third Quarter 1. 11/24/19 at Tennessee 28 2. 12/27/20 vs. Chicago 21 3. 10/25/20 at L.A. Chargers 20 4. Five times, last: 17 10/4/20 at Cincinnati 18 Most Points Allowed in Fourth Quarter 28 1. 10/7/12 vs. Chicago 28 2. 12/20/98 at Minnesota 24 3. Six times, last: 21 12/24/17 at San Francisco 21 Most Points in a Game, Both Teams 21 1. 12/6/15; Jaguars (39) at Tennessee (42) 81 2. 11/18/12; Jaguars (37) at Houston (43) 80 3. 12/24/17: Jaguars (33) at San Francisco (44) 77 11/12/95; Jaguars (30) vs. Seattle (47) 77 Fewest Points in a Game, Both Teams 1. 12/2/18; Jaguars (6) vs. Indianapolis (0) 6 2. 9/18/06; Jaguars (6) vs. Baltimore (3) 9 4. 9/18/05; Jaguars (3) at Indianapolis (10) 13 9/19/04; Jaguars (7) vs. Denver (6) 13 11/16/03; Jaguars (3) at Tennessee (10) <td>Mos</td> <td>t Points Allowed in Second Quarter</td> <td></td> <td></td>	Mos	t Points Allowed in Second Quarter		
3. Seven times, last:	1.	10/25/98 at Denver	24	
11/29/15 vs. San Diego Most Points Allowed in Third Quarter 1. 11/24/19 at Tennessee 28 2. 12/27/20 vs. Chicago 21 3. 10/25/20 at L.A. Chargers 20 4. Five times, last: 17 10/4/20 at Cincinnati Most Points Allowed in Fourth Quarter 1. 10/7/12 vs. Chicago 28 2. 12/20/98 at Minnesota 24 3. Six times, last: 21 12/24/17 at San Francisco Most Points in a Game, Both Teams 1. 12/6/15; Jaguars (39) at Tennessee (42) 81 2. 11/18/12; Jaguars (37) at Houston (43) 80 3. 12/24/17: Jaguars (33) at San Francisco (44) 77 11/12/95; Jaguars (30) vs. Seattle (47) 77 Fewest Points in a Game, Both Teams 1. 12/2/18; Jaguars (6) vs. Indianapolis (0) 6 2. 9/18/06; Jaguars (9) vs. Pittsburgh (0) 9 11/14/99; Jaguars (6) vs. Baltimore (3) 9 4. 9/18/05; Jaguars (3) at Indianapolis (10) 13 9/19/04; Jaguars (7) vs. Denver (6) 13 11/16/03; Jaguars (3) at Tennessee (10) 13 9/17/00; Jaguars (13) vs. Cincinnati (0) 13		10/27/16 at Tennessee	24	
Most Points Allowed in Third Quarter 1. 11/24/19 at Tennessee 28 2. 12/27/20 vs. Chicago 21 3. 10/25/20 at L.A. Chargers 20 4. Five times, last: 17 10/4/20 at Cincinnati Most Points Allowed in Fourth Quarter 1. 10/7/12 vs. Chicago 28 2. 12/20/98 at Minnesota 24 3. Six times, last: 21 12/24/17 at San Francisco Most Points in a Game, Both Teams 1. 12/6/15; Jaguars (39) at Tennessee (42) 81 2. 11/18/12; Jaguars (37) at Houston (43) 80 3. 12/24/17: Jaguars (33) at San Francisco (44) 77 11/12/95; Jaguars (30) vs. Seattle (47) 77 Fewest Points in a Game, Both Teams 1. 12/2/18; Jaguars (6) vs. Indianapolis (0) 6 2. 9/18/06; Jaguars (6) vs. Baltimore (3) 9 4. 9/18/05; Jaguars (3) at Indianapolis (10) 13 9/19/04; Jaguars (7) vs. Denver (6) 13 11/16/03; Jaguars (13) vs. Cincinnati (0) 13	3.	Seven times, last:	21	
1. 11/24/19 at Tennessee 28 2. 12/27/20 vs. Chicago 21 3. 10/25/20 at L.A. Chargers 20 4. Five times, last: 17 10/4/20 at Cincinnati Most Points Allowed in Fourth Quarter 1. 10/7/12 vs. Chicago 28 2. 12/20/98 at Minnesota 24 3. Six times, last: 21 12/24/17 at San Francisco Most Points in a Game, Both Teams 1. 12/6/15; Jaguars (39) at Tennessee (42) 81 2. 11/18/12; Jaguars (37) at Houston (43) 80 3. 12/24/17: Jaguars (33) at San Francisco (44) 77 11/12/95; Jaguars (30) vs. Seattle (47) 77 Fewest Points in a Game, Both Teams 1. 12/2/18; Jaguars (6) vs. Indianapolis (0) 6 2. 9/18/06; Jaguars (9) vs. Pittsburgh (0) 9 11/14/99; Jaguars (6) vs. Baltimore (3) 9 4. 9/18/05; Jaguars (3) at Indianapolis (10) 13 9/19/04; Jaguars (7) vs. Denver (6) 13 11/16/03; Jaguars (13) vs. Cincinnati (0) 13 9/17/00; Jaguar		11/29/15 vs. San Diego		
2. 12/27/20 vs. Chicago 21 3. 10/25/20 at L.A. Chargers 20 4. Five times, last: 17 10/4/20 at Cincinnati Most Points Allowed in Fourth Quarter 1. 10/7/12 vs. Chicago 28 2. 12/20/98 at Minnesota 24 3. Six times, last: 21 12/24/17 at San Francisco Most Points in a Game, Both Teams 1. 12/6/15; Jaguars (39) at Tennessee (42) 81 2. 11/18/12; Jaguars (37) at Houston (43) 80 3. 12/24/17: Jaguars (33) at San Francisco (44) 77 11/12/95; Jaguars (30) vs. Seattle (47) 77 Fewest Points in a Game, Both Teams 1. 12/2/18; Jaguars (6) vs. Indianapolis (0) 6 2. 9/18/06; Jaguars (9) vs. Pittsburgh (0) 9 11/14/99; Jaguars (6) vs. Baltimore (3) 9 4. 9/18/05; Jaguars (3) at Indianapolis (10) 13 9/19/04; Jaguars (7) vs. Denver (6) 13 11/16/03; Jaguars (3) at Tennessee (10) 13 9/17/00; Jaguars (13) vs. Cincinnati (0) 13	Mos	t Points Allowed in Third Quarter		
3. 10/25/20 at L.A. Chargers 20 4. Five times, last: 17 10/4/20 at Cincinnati Most Points Allowed in Fourth Quarter 1. 10/7/12 vs. Chicago 28 2. 12/20/98 at Minnesota 24 3. Six times, last: 21 12/24/17 at San Francisco Most Points in a Game, Both Teams 1. 12/6/15; Jaguars (39) at Tennessee (42) 81 2. 11/18/12; Jaguars (37) at Houston (43) 80 3. 12/24/17: Jaguars (33) at San Francisco (44) 77 11/12/95; Jaguars (30) vs. Seattle (47) 77 Fewest Points in a Game, Both Teams 1. 12/2/18; Jaguars (6) vs. Indianapolis (0) 6 2. 9/18/06; Jaguars (6) vs. Pittsburgh (0) 9 11/14/99; Jaguars (3) at Indianapolis (10) 13 9/18/05; Jaguars (3) at Indianapolis (10) 13 9/19/04; Jaguars (7) vs. Denver (6) 13 11/16/03; Jaguars (3) at Tennessee (10) 13 9/17/00; Jaguars (13) vs. Cincinnati (0) 13	1.	11/24/19 at Tennessee		28
4. Five times, last:	2.	12/27/20 vs. Chicago		21
10/4/20 at Cincinnati Most Points Allowed in Fourth Quarter 1. 10/7/12 vs. Chicago 28 2. 12/20/98 at Minnesota 24 3. Six times, last: 21 12/24/17 at San Francisco Most Points in a Game, Both Teams 1. 12/6/15; Jaguars (39) at Tennessee (42) 81 2. 11/18/12; Jaguars (37) at Houston (43) 80 3. 12/24/17: Jaguars (33) at San Francisco (44) 77 11/12/95; Jaguars (30) vs. Seattle (47) 77 Fewest Points in a Game, Both Teams 1. 12/2/18; Jaguars (6) vs. Indianapolis (0) 6 2. 9/18/06; Jaguars (6) vs. Pittsburgh (0) 9 11/14/99; Jaguars (6) vs. Baltimore (3) 9 4. 9/18/05; Jaguars (3) at Indianapolis (10) 13 9/19/04; Jaguars (7) vs. Denver (6) 13 11/16/03; Jaguars (3) at Tennessee (10) 13 9/17/00; Jaguars (13) vs. Cincinnati (0) 13	3.	10/25/20 at L.A. Chargers		20
Most Points Allowed in Fourth Quarter 1. 10/7/12 vs. Chicago 28 2. 12/20/98 at Minnesota 24 3. Six times, last: 21 12/24/17 at San Francisco Most Points in a Game, Both Teams 1. 12/6/15; Jaguars (39) at Tennessee (42) 81 2. 11/18/12; Jaguars (37) at Houston (43) 80 3. 12/24/17: Jaguars (33) at San Francisco (44) 77 11/12/95; Jaguars (30) vs. Seattle (47) 77 Fewest Points in a Game, Both Teams 1. 12/2/18; Jaguars (6) vs. Indianapolis (0) 6 2. 9/18/06; Jaguars (9) vs. Pittsburgh (0) 9 11/14/99; Jaguars (6) vs. Baltimore (3) 9 4. 9/18/05; Jaguars (3) at Indianapolis (10) 13 9/19/04; Jaguars (7) vs. Denver (6) 13 11/16/03; Jaguars (3) at Tennessee (10) 13 9/17/00; Jaguars (13) vs. Cincinnati (0) 13	4.	Five times, last:		17
1. 10/7/12 vs. Chicago 28 2. 12/20/98 at Minnesota 24 3. Six times, last: 21 12/24/17 at San Francisco Most Points in a Game, Both Teams 1. 12/6/15; Jaguars (39) at Tennessee (42) 81 2. 11/18/12; Jaguars (37) at Houston (43) 80 3. 12/24/17: Jaguars (33) at San Francisco (44) 77 11/12/95; Jaguars (30) vs. Seattle (47) 77 Fewest Points in a Game, Both Teams 1. 12/2/18; Jaguars (6) vs. Indianapolis (0) 6 2. 9/18/06; Jaguars (9) vs. Pittsburgh (0) 9 11/14/99; Jaguars (6) vs. Baltimore (3) 9 4. 9/18/05; Jaguars (3) at Indianapolis (10) 13 9/19/04; Jaguars (7) vs. Denver (6) 13 11/16/03; Jaguars (3) at Tennessee (10) 13 9/17/00; Jaguars (13) vs. Cincinnati (0) 13		10/4/20 at Cincinnati		
2. 12/20/98 at Minnesota 24 3. Six times, last: 21 12/24/17 at San Francisco Most Points in a Game, Both Teams 1. 12/6/15; Jaguars (39) at Tennessee (42) 81 2. 11/18/12; Jaguars (37) at Houston (43) 80 3. 12/24/17: Jaguars (33) at San Francisco (44) 77 11/12/95; Jaguars (30) vs. Seattle (47) 77 Fewest Points in a Game, Both Teams 1. 12/2/18; Jaguars (6) vs. Indianapolis (0) 6 2. 9/18/06; Jaguars (9) vs. Pittsburgh (0) 9 11/14/99; Jaguars (6) vs. Baltimore (3) 9 4. 9/18/05; Jaguars (3) at Indianapolis (10) 13 9/19/04; Jaguars (7) vs. Denver (6) 13 11/16/03; Jaguars (3) at Tennessee (10) 13 9/17/00; Jaguars (13) vs. Cincinnati (0) 13	Mos	t Points Allowed in Fourth Quarter		
3. Six times, last: 12/24/17 at San Francisco Most Points in a Game, Both Teams 1. 12/6/15; Jaguars (39) at Tennessee (42) 81 2. 11/18/12; Jaguars (37) at Houston (43) 80 3. 12/24/17: Jaguars (33) at San Francisco (44) 77 11/12/95; Jaguars (30) vs. Seattle (47) 77 Fewest Points in a Game, Both Teams 1. 12/2/18; Jaguars (6) vs. Indianapolis (0) 6 2. 9/18/06; Jaguars (9) vs. Pittsburgh (0) 9 11/14/99; Jaguars (6) vs. Baltimore (3) 9 4. 9/18/05; Jaguars (3) at Indianapolis (10) 13 9/19/04; Jaguars (7) vs. Denver (6) 13 11/16/03; Jaguars (3) at Tennessee (10) 13 9/17/00; Jaguars (13) vs. Cincinnati (0) 13	1.	10/7/12 vs. Chicago		28
12/24/17 at San Francisco Most Points in a Game, Both Teams 1. 12/6/15; Jaguars (39) at Tennessee (42) 81 2. 11/18/12; Jaguars (37) at Houston (43) 80 3. 12/24/17: Jaguars (33) at San Francisco (44) 77 11/12/95; Jaguars (30) vs. Seattle (47) 77 Fewest Points in a Game, Both Teams 1. 12/2/18; Jaguars (6) vs. Indianapolis (0) 6 2. 9/18/06; Jaguars (9) vs. Pittsburgh (0) 9 11/14/99; Jaguars (6) vs. Baltimore (3) 9 4. 9/18/05; Jaguars (3) at Indianapolis (10) 13 9/19/04; Jaguars (7) vs. Denver (6) 13 11/16/03; Jaguars (3) at Tennessee (10) 13 9/17/00; Jaguars (13) vs. Cincinnati (0) 13	2.	12/20/98 at Minnesota		24
Most Points in a Game, Both Teams 1. 12/6/15; Jaguars (39) at Tennessee (42) 81 2. 11/18/12; Jaguars (37) at Houston (43) 80 3. 12/24/17: Jaguars (33) at San Francisco (44) 77 11/12/95; Jaguars (30) vs. Seattle (47) 77 Fewest Points in a Game, Both Teams 1. 12/2/18; Jaguars (6) vs. Indianapolis (0) 6 2. 9/18/06; Jaguars (9) vs. Pittsburgh (0) 9 11/14/99; Jaguars (6) vs. Baltimore (3) 9 4. 9/18/05; Jaguars (3) at Indianapolis (10) 13 9/19/04; Jaguars (7) vs. Denver (6) 13 11/16/03; Jaguars (3) at Tennessee (10) 13 9/17/00; Jaguars (13) vs. Cincinnati (0) 13	3.	Six times, last:		21
1. 12/6/15; Jaguars (39) at Tennessee (42) 81 2. 11/18/12; Jaguars (37) at Houston (43) 80 3. 12/24/17: Jaguars (33) at San Francisco (44) 77 11/12/95; Jaguars (30) vs. Seattle (47) 77 Fewest Points in a Game, Both Teams 1. 12/2/18; Jaguars (6) vs. Indianapolis (0) 6 2. 9/18/06; Jaguars (9) vs. Pittsburgh (0) 9 11/14/99; Jaguars (6) vs. Baltimore (3) 9 4. 9/18/05; Jaguars (3) at Indianapolis (10) 13 9/19/04; Jaguars (7) vs. Denver (6) 13 11/16/03; Jaguars (3) at Tennessee (10) 13 9/17/00; Jaguars (13) vs. Cincinnati (0) 13		12/24/17 at San Francisco		
2. 11/18/12; Jaguars (37) at Houston (43) 80 3. 12/24/17: Jaguars (33) at San Francisco (44) 77 11/12/95; Jaguars (30) vs. Seattle (47) 77 Fewest Points in a Game, Both Teams 1. 12/2/18; Jaguars (6) vs. Indianapolis (0) 6 2. 9/18/06; Jaguars (9) vs. Pittsburgh (0) 9 11/14/99; Jaguars (6) vs. Baltimore (3) 9 4. 9/18/05; Jaguars (3) at Indianapolis (10) 13 9/19/04; Jaguars (7) vs. Denver (6) 13 11/16/03; Jaguars (3) at Tennessee (10) 13 9/17/00; Jaguars (13) vs. Cincinnati (0) 13	Mos	t Points in a Game, Both Teams		
3. 12/24/17: Jaguars (33) at San Francisco (44) 77 11/12/95; Jaguars (30) vs. Seattle (47) 77 Fewest Points in a Game, Both Teams 1. 12/2/18; Jaguars (6) vs. Indianapolis (0) 6 2. 9/18/06; Jaguars (9) vs. Pittsburgh (0) 9 11/14/99; Jaguars (6) vs. Baltimore (3) 9 4. 9/18/05; Jaguars (3) at Indianapolis (10) 13 9/19/04; Jaguars (7) vs. Denver (6) 13 11/16/03; Jaguars (3) at Tennessee (10) 13 9/17/00; Jaguars (13) vs. Cincinnati (0) 13	1.	12/6/15; Jaguars (39) at Tennessee (42)		81
11/12/95; Jaguars (30) vs. Seattle (47) 77 Fewest Points in a Game, Both Teams 1. 12/2/18; Jaguars (6) vs. Indianapolis (0) 6 2. 9/18/06; Jaguars (9) vs. Pittsburgh (0) 9 11/14/99; Jaguars (6) vs. Baltimore (3) 9 4. 9/18/05; Jaguars (3) at Indianapolis (10) 13 9/19/04; Jaguars (7) vs. Denver (6) 13 11/16/03; Jaguars (3) at Tennessee (10) 13 9/17/00; Jaguars (13) vs. Cincinnati (0) 13	2.	11/18/12; Jaguars (37) at Houston (43)		80
Fewest Points in a Game, Both Teams 1. 12/2/18; Jaguars (6) vs. Indianapolis (0) 6 2. 9/18/06; Jaguars (9) vs. Pittsburgh (0) 9 11/14/99; Jaguars (6) vs. Baltimore (3) 9 4. 9/18/05; Jaguars (3) at Indianapolis (10) 13 9/19/04; Jaguars (7) vs. Denver (6) 13 11/16/03; Jaguars (3) at Tennessee (10) 13 9/17/00; Jaguars (13) vs. Cincinnati (0) 13	3.	12/24/17: Jaguars (33) at San Francisco (44)		77
1. 12/2/18; Jaguars (6) vs. Indianapolis (0) 6 2. 9/18/06; Jaguars (9) vs. Pittsburgh (0) 9 11/14/99; Jaguars (6) vs. Baltimore (3) 9 4. 9/18/05; Jaguars (3) at Indianapolis (10) 13 9/19/04; Jaguars (7) vs. Denver (6) 13 11/16/03; Jaguars (3) at Tennessee (10) 13 9/17/00; Jaguars (13) vs. Cincinnati (0) 13		11/12/95; Jaguars (30) vs. Seattle (47)		77
2. 9/18/06; Jaguars (9) vs. Pittsburgh (0) 9 11/14/99; Jaguars (6) vs. Baltimore (3) 9 4. 9/18/05; Jaguars (3) at Indianapolis (10) 13 9/19/04; Jaguars (7) vs. Denver (6) 13 11/16/03; Jaguars (3) at Tennessee (10) 13 9/17/00; Jaguars (13) vs. Cincinnati (0) 13	Few	est Points in a Game, Both Teams		
11/14/99; Jaguars (6) vs. Baltimore (3) 9 4. 9/18/05; Jaguars (3) at Indianapolis (10) 13 9/19/04; Jaguars (7) vs. Denver (6) 13 11/16/03; Jaguars (3) at Tennessee (10) 13 9/17/00; Jaguars (13) vs. Cincinnati (0) 13	1.	12/2/18; Jaguars (6) vs. Indianapolis (0)		6
4. 9/18/05; Jaguars (3) at Indianapolis (10) 13 9/19/04; Jaguars (7) vs. Denver (6) 13 11/16/03; Jaguars (3) at Tennessee (10) 13 9/17/00; Jaguars (13) vs. Cincinnati (0) 13	2.	9/18/06; Jaguars (9) vs. Pittsburgh (0)		9
4. 9/18/05; Jaguars (3) at Indianapolis (10) 13 9/19/04; Jaguars (7) vs. Denver (6) 13 11/16/03; Jaguars (3) at Tennessee (10) 13 9/17/00; Jaguars (13) vs. Cincinnati (0) 13				9
9/19/04; Jaguars (7) vs. Denver (6) 13 11/16/03; Jaguars (3) at Tennessee (10) 13 9/17/00; Jaguars (13) vs. Cincinnati (0) 13	4.	9/18/05; Jaguars (3) at Indianapolis (10)		13
11/16/03; Jaguars (3) at Tennessee (10) 13 9/17/00; Jaguars (13) vs. Cincinnati (0) 13				13
9/17/00; Jaguars (13) vs. Cincinnati (0) 13				13
9/3/95; Jaguars (3) vs. Houston (10)		9/17/00; Jaguars (13) vs. Cincinnati (0)		13
		9/3/95; Jaguars (3) vs. Houston (10)		13

	Points in the First Quarter, Both Teams		۰,
1.	11/4/07; Jaguars (17) at New Orleans (17)		34
2.	10/15/17; Jaguars (14) vs. L.A. Rams (17)		31
3.	11/23/97; Jaguars (7) at Cincinnati (21)		28
4.	9/8/19; Jaguars (7) vs. Kansas City (17)		24
	11/23/08; Jaguars (7) vs. Minnesota (17) 11/2/97; Jaguars (17) at Tennessee (7)		24 24
Most	Points in the Second Quarter; Both Teams		24
1.	10/25/15; Jaguars (27) vs. Buffalo (10)		37
1. 2.	12/11/11; Jaguars (28) vs. Tampa Bay (7)		35
۷.	12/17/11, Jaguars (26) vs. rampa bay (7) 12/17/09; Jaguars (14) vs. Indianapolis (21)		35
4.	11/1/98; Jaguars (28) at Baltimore (6)		34
4. 5.	10/25/98; Jaguars (7) at Denver (24)		31
	Points in the Third Quarter; Both Teams		J1
1.	11/24/19; Jaguars (8) at Tennessee (28)		36
2.	10/25/20; Jaguars (15) at L.A. Chargers (20)		35
3.	12/10/17; Jaguars (21) vs. Seattle (10)		31
4.	12/31/06; Jaguars (14) at Kansas City (14)		28
٦.	12/12/10; Jaguars (21) vs. Oakland (7)		28
Most	Points in the Fourth Quarter; Both Teams		
1.	12/6/15; Jaguars (20) at Tennessee (21)	41	
2.	12/23/00; Jaguars (15) at N.Y. Giants (21)	36	
3.	12/24/17; Jaguars (14) at San Francisco (21)	35	
	12/10/95; Jaguars (21) vs. Indianapolis (14)	35	
5.	12/20/98; Jaguars (7) at Minnesota (24)	31	
Most	Touchdowns Scored in a Season		
1.	2007		50
2.	2017		47
	1998		47
4.	2015		44
5.	1997		43
Most	Touchdowns Scored in a Game		
1.	vs. Indianapolis (W, 51-16, 12/13/15)	7	
	vs. Oakland (W, 49-11, 12/23/07)	7	
3.	Four times, last:	6	
	at Tennessee (L, 42-39, 12/6/15)		
Most	Touchdowns Allowed in a Season		
1.	2020		54
2.	2013		53
3.	2015		51
4.	2010		50
5.	2012		48
	Touchdowns Allowed in a Game		,
1.	11 times, last: vs. L.A Chargers (L, 45-10, 12/8/19)		6
Most	Extra Points Scored in a Season		
1.	2007		46
2.	1998		45
3.	2010		41
.	2006		41
	1997		41
Most	Extra Points Scored in a Game		
1.	12/23/07 vs. Oakland		7
2.	Four times, last:		6
	12/17/17 vs. Houston		
Most	Extra Points Allowed in a Season		
1.	2013		53
2.	2020		51
3.	2015		48
	2010		48
5.	2012		46



Most	Extra Points Allowed in a Game	
1.	Nine times, last:	6
	12/8/19 at Tennessee	
Most	Two-Point Conversions Scored in a Season	
1.	1996	5
2.	1999, 2004, 2019	4
Most	Two-Point Conversions Scored in a Game	
1.	11/28/99 at Baltimore	2
••	10/25/20 at L.A. Chargers	2
Most	Two-Point Conversions Allowed in a Season	-
1.	2007	3
2.	Seven times, last:	2
۷.	2019	
Most	Two-Point Conversions Allowed in a Game	
1.		1
	In 25 games	·
	Field Goals Scored in a Season	00
1.	2019	33
2.	1999	31
	1997	31
4.	2017	30
	1996	30
	Field Goals Scored in a Game	
1.	Five times, last:	5
	10/10/10 at Buffalo	
Most	Field Goals Allowed in a Season	
1.	2016	38
2.	2012	36
3.	2020	31
	2014	31
5.	1998	30
	2015	30
Most	Field Goals Allowed in a Game	
1.	12/1/02 vs. Pittsburgh	6
2.	10/8/00 vs. Baltimore	5
	9/22/96 at New England	5
Most	Defensive TDs in a Season	
1.	2017	7
2.	1999	4
3.	2015	3
	2014	3
	2011	3
	2008	3
	2007	3
Most	Defensive TDs in a Game	
1.	10/8/17 at Pittsburgh	2
	10/25/15 vs. Buffalo	2
	11/30/14 vs. New York Giants	2
	12/11/11 vs. Tampa Bay	2
	9/12/99 vs. San Francisco	2
2.	34 times, last:	1
	12/6/20 vs. Minnesota	
Most	Opponent Defensive TDs in a Season	
1.	2015	7
2.	2014	5
۷.	2012	5
4.	1996	4
7.	2004	4
	2013	4
		7

Mos	st Opponent Defensive TDs in a Game	
1.	12/17/06 at Tennessee	3
2.	10/26/14 vs. Miami	2
	12/30/12 at Tennessee	2
	10/7/12 vs. Chicago	2
	10/12/03 vs. Miami	2
	11/22/98 at Pittsburgh	2
Mos	st Special Teams Return TDs in a Season	
1.	1999	2
2.	14 seasons, last:	1
	2020	
	st Special Teams Return TDs in a Game	
1.	16 times, last:	1
	11/15/20 at Green Bay	
	gest Margin of Victory	/0
1.	12/3/00 vs. Cleveland (48-0)	48
2. 3.	10/8/06 vs. New York Jets (41-0)	41
3.	12/17/17 vs. Houston (45-7) 12/23/07 vs. Oakland (49-11)	38 38
	9/12/99 vs. San Francisco (41-3)	38
Lar	gest Margin of Defeat	30
1.	12/17/95 at Detroit (44-0)	44
2.	10/11/09 at Seattle (41-0)	41
3.	12/20/98 at Minnesota (50-10)	40
4.	10/7/12 at Chicago (41-3)	38
5.	12/8/19 vs. Los Angeles Chargers (45-10)	35
	gest Scoring Drive (Yards)	
1.	10/8/17 at Pittsburgh (3 plays, TD)	98
	10/31/99 at Cincinnati (9 plays, TD)	98
3.	11/11/18 at Indianapolis (5 plays, TD)	97
	9/3/00 at Cleveland (15 plays, TD)	97
5.	Three times, last:	96
	12/5/17 vs. Cincinnati (15 plays, TD)	
Lon	gest Scoring Drive (Plays)	
1.	12/16/07 at Pittsburgh (74 yards, TD)	20
2.	Six times, last:	18
	10/20/13 vs. San Diego (68 yards, FG)	
Lon	gest Scoring Drive (Time)	
1.	9/21/08 at Indianapolis (18 plays, 82 yds., FG)	12:18
2.	9/23/07 at Denver (18 plays, 80 yds., TD)	11:44
3.	12/2/07 at Indianapolis (16 plays, 84 yds., TD)	11:10
4.	10/7/07 at Kansas City (18 plays, 77 yds., FG)	10:55
5.	09/29/19 at Denver (16 plays, 75 yards, TD)	10:24
PNS	SSESSION / FIRST DOWNS	
	hest Time of Possession	
niyi 1.		//.22
2.	12/17/06 at Tennessee 10/18/09 vs. St. Louis	44:22 42:12
3.	11/14/04 vs. Detroit	42.12
-	hest Opponent Time of Possession	41.44
1. 1.	9/16/12 vs. Houston	43:17
2.	12/28/14 at Houston	39:48
3.	11/1/09 at Tennessee	39:43
	vest Time of Possession	07.40
1.	9/16/12 vs. Houston	16:43
2.	12/28/14 at Houston	20:12
3.	11/1/09 at Tennessee	20:17
-	vest Opponent Time of Possession	
1.	12/17/06 at Tennessee	15:38
2.	10/18/09 vs. St. Louis	17:48
3.	11/14/04 vs. Detroit	18:16



Most	First Downs - Season	
1.	2017	332
2.	1999	331
3.	2010	330
4.	2007	328
5.	1995	325
Most	First Downs - Game	
1.	10/20/96 at St. Louis	36
2.	10/18/09 vs. St. Louis	33
3.	12/24/17 at San Francisco	32
4.	Four times, last:	30
	9/20/20 at Tennessee	
	est First Downs - Season	
1.	2011	251
2.	2012	269
3.	2014	271
_	2013	271
5.	2002	275
	est First Downs - Game	
1.	12/30/18 at Houston	6
_	12/26/04 vs. Houston	6
3.	9/14/14 at Washington	8
	9/19/04 vs. Denver	8
	First Downs Allowed - Season	
1.	2020	394
2.	2012	364
3.	2015	362
4.	2013	353
5.	2019	340
	First Downs Allowed - Game	00
1.	11/18/12 at Houston	39
2.	9/27/15 at New England	35
3.	9/14/14 at Washington	32
4.	11/4/07 at New Orleans	32 30
4.	Two times; last: 12/6/20 at Minnesota	30
Fowe	est First Downs Allowed - Season	
1.	1999	248
2.	2000	252
3.	2017	257
3. 4.	2006	259
5.	2011	272
	est First Downs Allowed - Game	212
1.	12/3/00 vs. Cleveland	2
2.	12/17/06 at Tennessee	5
3.	12/7/03 vs. Houston	7
4.	Three times, last:	8
	11/5/17 vs. Cincinnati	
Most	First Downs, Both Teams - Game	
1.	12/24/17, Jacksonville (32) at San Francisco (26)	58
2.	11/18/12, Jacksonville (17) at Houston (39) (0T)	56
3.	10/7/18, Jacksonville (29) at Kansas City (26)	55
4.	9/9/20, Jacksonville (30) at Tennessee (23)	53
	10/4/20, Jacksonville (25) at Cincinnati (28)	53
Fewe	est First Downs, Both Teams - Game	
1.	11/14/99, Jaguars (9) vs. Baltimore (13)	22
2.	11/27/11, Jaguars (14) vs. Houston (9)	23
3.	9/3/95, Jaguars (10) vs. Houston (14)	24

1	2010		1.7
1. 2.			14
۷.	2007		12
,	2006		12
4. -	2003		11
5.	1999		11
	t First Downs Rushing - Game		
1.	12/5/10 at Tennessee		1
_	12/10/06 vs. Indianapolis		1
3.	1/2/11 at Houston		
	11/28/10 at New York Giants		
	12/3/00 vs. Cleveland		
	est First Downs Rushing - Season		
	2015	69	
2.	2013	71	
3.	2016	75	
.	2012	76	
j.	2020	80	
.	2001, 2019	85	
ew	est First Downs Rushing - Game		
	9/29/13 vs. Indianapolis	0	
2.	12 times, last:	1	
	10/13/19 vs. New Orleans		
Mos	t First Downs Passing - Season		
	2015		2
2.	1996		2
3.	2016		21
	2020		2
 5.	1999		1'
	t First Downs Passing - Game		
1. 1.	10/20/96 at St. Louis		
ı. 2.	9/16/18 vs. New England		:
۷.	10/27/16 at Tennessee		•
	est First Downs Passing - Season		
١.	2011		1:
2.	2006		14
3.	1998		1
¥.	2014		1!
	1995		1!
ew	est First Downs Passing - Game		
١.	12/26/04 vs. Houston		
	12/16/18 vs. Washington		
Mos	t First Downs, Penalty - Season		
١.	2016		;
2.	2017		;
3.	2012		;
4.	2005		;
5.	2014		;
	t First Downs, Penalty - Game		
١.	12/5/13 vs. Houston		
•	12/2/12 at Buffalo		
3.	11/25/18 at Buffalo		
,.	11/15/15 at Bultimore		
- -			
	est First Downs, Penalty - Season		
١.	2002		
2.	2009		
	2000		
4. 5.	1997		
	2006		



TOT	AL NET YARDS		1.	rest Net Yards Gained, Both Teams - Sea 2011
	st Net Yards Gained - Season		2.	2005
1.	2017	5,855	3.	2018
2.	1996	5,760	4.	2001
3.	2007	5,719	5.	1999
4.	2000	5,690	Few	est Net Yards Gained, Both Teams - Ga
5.	1999	5,586	1.	10/24/11, Jaguars (205) vs. Baltimore (1
	st Net Yards Gained - Game	,,,,,,,	2.	11/14/99, Jaguars (132) vs. Baltimore (2
1.	10/20/96 at St. Louis	538	3.	9/3/95, Jaguars (146) vs. Houston (240)
2.	9/20/98 vs. Baltimore	519	4.	10/3/99, Jaguars (204) at Pittsburgh (21)
3.	10/22/17 at Indianapolis	518	5.	12/23/18, Jaguars (244) at Miami (183)
4.	10/6/19 at Carolina	507		
5.	9/30/18 vs. N.Y. Jets	503	PAS	SSING
	vest Net Yards Gained - Season		Mos	t Net Yards Passing - Season
1.	2011	4,149	1.	1996
2.	1995	4,495	2.	2015
3.	2014	4,634	3.	2019
4.	2013	4,701	4.	2016
4. 5.	2012	4,788	4 .	1997
	vest Net Yards Gained - Game	4,700		t Net Yards Passing - Game
1.	9/16/12 vs. Houston	117	1.	10/20/96 at St. Louis
1. 2.	12/30/18 at Houston	117	2.	9/22/96 at New England (OT)
z. 3.	12/26/04 vs. Houston	126	3.	10/7/18 at Kansas City
3. 4.	11/14/99 vs. Baltimore	132	4.	12/24/17 at San Francisco
 . 5.	9/3/95 vs. Houston	146	5.	9/30/18 vs. N.Y. Jets
	st Net Yards Allowed - Season	140		rest Net Yards Passing - Season
1.	2020	6,683	1.	2011
1. 2.	2012	6,088	2.	2002
z. 3.	2012	6,070	3.	1995
3. 4.	2019	6,007	3. 4.	2006
 . 5.	2017	6,000	5.	2014
	st Net Yards Allowed - Game	0,000		est Net Yards Passing - Game
14108 1.	11/18/12 at Houston	653	1.	12/16/18 vs. Washington
1. 2.	11/4/07 at New Orleans	538	2.	12/16/16 vs. Washington 12/26/04 vs. Houston
z. 3.	12/27/15 at New Orleans	537	3.	9/3/95 vs. Houston
		533	3. 4.	9/16/12 vs. Houston
4. 5.	9/25/00 at Indianapolis 9/21/14 vs Indianapolis	529	4.	9/26/10 vs. Philadelphia
	vest Net Yards Allowed - Season	327	Moc	•
		(22 (t Net Yards Passing Allowed - Season
1.	1999	4,334	1.	2015
2.	2006	4,538	2.	2020
3.	2017	4,578	3.	2010
4. =	2005	4,655	4. E	2013
5. 	2003	4,657	5.	2014
	rest Net Yards Allowed - Game	50		t Net Yards Passing Allowed - Game
1.	12/3/00 vs. Cleveland	53	1.	11/18/12 at Houston
2.	12/17/06 at Tennessee	98	2.	9/25/00 at Indianapolis
3.	12/7/03 vs. Houston	124	3.	11/4/07 at New Orleans
4.	10/24/11 vs. Baltimore	146	4.	12/27/15 at New Orleans
5.	11/5/17 vs. Cincinnati	148	5.	11/17/13 vs. Arizona
	st Net Yards Gained, Both Teams - Season	11 001		est Net Yards Passing Allowed - Season
1.	2020	11,901	1.	2017
2.	2015	11,581	2.	1999
3.	2019	11,475	3.	2005
4. -	2010	11,409	4.	2006
5.	2009	11,022	5.	2018
	t Net Yards Gained, Both Teams - Game			est Net Yards Passing Allowed - Game
1.	11/18/12, Jaguars (458) at Houston (653)	1,111	1.	12/3/00 vs. Cleveland
2.	11/4/07, Jaguars (432) at New Orleans (538)	970	2.	10/8/06 vs. New York Jets
3.	10/6/19, Jaguars (507) at Carolina (445)	952	3.	9/24/17 vs. Baltimore
4.	12/27/15, Jaguars (412) at New Orleans (537)	949	4.	12/7/03 vs. Houston
5.	10/4/20, Jaguars (439) at Cincinnati (505)	943	5.	12/17/06 at Tennessee



45 52 54

9,157 9,804 9,815 9,910 9,920

4,110 4,108 3,760 3,728 3,704

2,179 2,762 2,790 2,882 3,001

4,291 4,231 4,004 3,962 3,899

2,718 2,890 2,946 3,078 3,113

fards Passing, Both Teams - Season 79 79 79 79 79 79 79 79 79 7	8,399 7,930 2. 7,538 3. 7,414 4. 7,403 5. 876 1. 876 779 749 3. 725 699 5. 876 6,026 6,026 6,136 6,222 5. 8 125 145 156 176 179 5.	2005 1999 2006 2018 ewest Gross Yards Passing Allowed - Game 12/3/00 vs. Cleveland 9/24/17 vs. Baltimore 10/8/06 vs. New York Jets 12/7/03 vs. Houston 9/9/07 vs. Tennessee ost Passing Attempts - Season 2016 2020 2015 2013 2019 ost Passing Attempts - Game 10/7/18 at Kansas City 12/13/20 vs. Tennessee 10/27/16 at Tennessee 10/10/04 at San Diego	3,074 3,223 3,263 3,278 3,354 33 64 71 71 78 626 616 607 592 589
0 9 6 6 3 8 6 8 8 8 8 8 8 8 8 8 8 8 8 8 8 8	7,930 2. 7,538 3. 7,414 4. 7,403 5. F 876 1. 779 2. 749 3. 725 699 5. M 5,520 1. 5,960 6.026 6.136 6.222 5. M 125 1. 145 2. 156 176 179 5. F	2005 1999 2006 2018 ewest Gross Yards Passing Allowed - Game 12/3/00 vs. Cleveland 9/24/17 vs. Baltimore 10/8/06 vs. New York Jets 12/7/03 vs. Houston 9/9/07 vs. Tennessee ost Passing Attempts - Season 2016 2020 2015 2013 2019 ost Passing Attempts - Game 10/7/18 at Kansas City 12/13/20 vs. Tennessee 10/27/16 at Tennessee 10/10/04 at San Diego	3,223 3,263 3,278 3,354 33 64 71 71 78 626 616 607 592 589
9 6 6 3 Yards Passing, Both Teams - Game 18/12, Jaguars (372) at Houston (504) 4/07, Jaguars (344) at New Orleans (435) 27/15, Jaguars (347) at New Orleans (402) /19, Jaguars (347) vs. Kansas City (378) 7/18, Jaguars (401) at Kansas City (298) 24 Yards Passing, Both Teams - Season 1 6 2 5 8 24 Yards Passing, Both Teams - Game /95, Jaguars (45) vs. Houston (80) 26/04, Jaguars (31) vs. Houston (114) 18/18, Jaguars (20) vs. Washington (136) 8/16, Jaguars (80) at Pittsburgh (99) 5 Yards Passing - Season 5	7,538 3. 7,414 4. 7,403 5. F 876 1. 779 2. 749 3. 725 699 5. M 5,520 1. 5,960 2. 6,026 3. 6,026 6,136 4. 6,222 5. M 125 1. 145 2. 156 176 179 5. F	1999 2006 2018 ewest Gross Yards Passing Allowed - Game 12/3/00 vs. Cleveland 9/24/17 vs. Baltimore 10/8/06 vs. New York Jets 12/7/03 vs. Houston 9/9/07 vs. Tennessee ost Passing Attempts - Season 2016 2020 2015 2013 2019 ost Passing Attempts - Game 10/7/18 at Kansas City 12/13/20 vs. Tennessee 10/27/16 at Tennessee 10/10/04 at San Diego	3,263 3,278 3,354 33 64 71 71 78 626 616 607 592 589
Yards Passing, Both Teams - Game 18/12, Jaguars (372) at Houston (504) 4/07, Jaguars (344) at New Orleans (435) 27/15, Jaguars (347) at New Orleans (402) /19, Jaguars (347) vs. Kansas City (378) 7/18, Jaguars (401) at Kansas City (298) at Yards Passing, Both Teams - Season 1 6 2 5 8 at Yards Passing, Both Teams - Game /95, Jaguars (45) vs. Houston (80) 26/04, Jaguars (31) vs. Houston (114) 18/18, Jaguars (20) vs. Washington (136) 8/16, Jaguars (131) vs. Washington (45) 3/99, Jaguars (80) at Pittsburgh (99) s Yards Passing - Season 5	7,414 4. 7,403 5. F 876 1. 779 2. 749 3. 725 699 5. M 5,520 1. 5,960 6.026 6.136 6.222 5. M 125 1.45 2. 156 176 179 5. F	2006 2018 ewest Gross Yards Passing Allowed - Game 12/3/00 vs. Cleveland 9/24/17 vs. Baltimore 10/8/06 vs. New York Jets 12/7/03 vs. Houston 9/9/07 vs. Tennessee ost Passing Attempts - Season 2016 2020 2015 2013 2019 ost Passing Attempts - Game 10/7/18 at Kansas City 12/13/20 vs. Tennessee 10/27/16 at Tennessee 10/10/04 at San Diego	3,278 3,354 333 64 71 71 78 626 616 607 592 589
Yards Passing, Both Teams - Game 18/12, Jaguars (372) at Houston (504) 4/07, Jaguars (344) at New Orleans (435) 27/15, Jaguars (347) vs. Kansas City (378) 7/18, Jaguars (401) at Kansas City (298) 24 Yards Passing, Both Teams - Season 1 6 2 5 8 24 Yards Passing, Both Teams - Game 7/95, Jaguars (45) vs. Houston (80) 26/04, Jaguars (31) vs. Houston (114) 18/18, Jaguars (20) vs. Washington (136) 8/16, Jaguars (131) vs. Washington (45) 3/99, Jaguars (80) at Pittsburgh (99) 5 Yards Passing - Season 5	876 1. 779 2. 749 3. 749 5. 699 5. M 5,520 1. 5,960 2. 6,026 3. 6,136 4. 6,222 5. M 125 1. 145 2. 156 176 179 5. F	ewest Gross Yards Passing Allowed - Game 12/3/00 vs. Cleveland 9/24/17 vs. Baltimore 10/8/06 vs. New York Jets 12/7/03 vs. Houston 9/9/07 vs. Tennessee ost Passing Attempts - Season 2016 2020 2015 2013 2019 ost Passing Attempts - Game 10/7/18 at Kansas City 12/13/20 vs. Tennessee 10/27/16 at Tennessee 10/10/04 at San Diego	33 64 71 71 78 626 616 607 592 589 61 54
18/12, Jaguars (372) at Houston (504) 4/07, Jaguars (344) at New Orleans (435) 27/15, Jaguars (347) at New Orleans (402) /19, Jaguars (347) vs. Kansas City (378) 7/18, Jaguars (401) at Kansas City (298) at Yards Passing, Both Teams - Season 1 6 2 5 8 at Yards Passing, Both Teams - Game /95, Jaguars (45) vs. Houston (80) 226/04, Jaguars (31) vs. Houston (114) 18/18, Jaguars (20) vs. Washington (136) 8/16, Jaguars (80) at Pittsburgh (99) s Yards Passing - Season 5	876 1. 779 2. 749 3. 749 5. 699 5. M 5,520 1. 5,960 2. 6,026 3. 6,136 4. 6,222 5. M 125 1. 145 2. 156 176 179 5. F	12/3/00 vs. Cleveland 9/24/17 vs. Baltimore 10/8/06 vs. New York Jets 12/7/03 vs. Houston 9/9/07 vs. Tennessee ost Passing Attempts - Season 2016 2020 2015 2013 2019 ost Passing Attempts - Game 10/7/18 at Kansas City 12/13/20 vs. Tennessee 10/27/16 at Tennessee 10/10/04 at San Diego	64 71 71 78 626 616 607 592 589 61 54
18/12, Jaguars (372) at Houston (504) 4/07, Jaguars (344) at New Orleans (435) 27/15, Jaguars (347) at New Orleans (402) /19, Jaguars (347) vs. Kansas City (378) 7/18, Jaguars (401) at Kansas City (298) at Yards Passing, Both Teams - Season 1 6 2 5 8 at Yards Passing, Both Teams - Game /95, Jaguars (45) vs. Houston (80) 226/04, Jaguars (31) vs. Houston (114) 18/18, Jaguars (20) vs. Washington (136) 8/16, Jaguars (80) at Pittsburgh (99) s Yards Passing - Season 5	876 1. 779 2. 749 3. 725 699 5. M 5,520 1. 5,960 2. 6,026 6,136 4. 6,222 5. M 125 1. 145 2. 156 176 179 5. F	12/3/00 vs. Cleveland 9/24/17 vs. Baltimore 10/8/06 vs. New York Jets 12/7/03 vs. Houston 9/9/07 vs. Tennessee ost Passing Attempts - Season 2016 2020 2015 2013 2019 ost Passing Attempts - Game 10/7/18 at Kansas City 12/13/20 vs. Tennessee 10/27/16 at Tennessee 10/10/04 at San Diego	64 71 71 78 626 616 607 592 589 61 54
4/07, Jaguars (344) at New Orleans (435) 27/15, Jaguars (347) at New Orleans (402) /19, Jaguars (347) vs. Kansas City (378) 7/18, Jaguars (401) at Kansas City (298) at Yards Passing, Both Teams - Season 1 6 2 5 8 at Yards Passing, Both Teams - Game /95, Jaguars (45) vs. Houston (80) 226/04, Jaguars (31) vs. Houston (114) 18/18, Jaguars (20) vs. Washington (136) 8/16, Jaguars (131) vs. Washington (45) 3/99, Jaguars (80) at Pittsburgh (99) s Yards Passing - Season 5	779 2. 749 3. 725 699 5. M 5,520 1. 5,960 2. 6,026 6,136 4. 6,222 5. M 125 1. 145 2. 156 176 179 5. F	9/24/17 vs. Baltimore 10/8/06 vs. New York Jets 12/7/03 vs. Houston 9/9/07 vs. Tennessee ost Passing Attempts - Season 2016 2020 2015 2013 2019 ost Passing Attempts - Game 10/7/18 at Kansas City 12/13/20 vs. Tennessee 10/27/16 at Tennessee 10/10/04 at San Diego	71 71 78 626 616 607 592 589 61 54
27/15, Jaguars (347) at New Orleans (402) /19, Jaguars (347) vs. Kansas City (378) 7/18, Jaguars (401) at Kansas City (298) at Yards Passing, Both Teams - Season 1 6 2 5 8 at Yards Passing, Both Teams - Game /95, Jaguars (45) vs. Houston (80) 26/04, Jaguars (31) vs. Houston (114) 18/18, Jaguars (20) vs. Washington (136) 8/16, Jaguars (80) at Pittsburgh (99) s Yards Passing - Season 5	725 699 5. M 5,520 1. 5,960 6,026 6,136 6,222 5. M 125 145 2. 156 176 179 5. F	10/8/06 vs. New York Jets 12/7/03 vs. Houston 9/9/07 vs. Tennessee ost Passing Attempts - Season 2016 2020 2015 2013 2019 ost Passing Attempts - Game 10/7/18 at Kansas City 12/13/20 vs. Tennessee 10/27/16 at Tennessee 10/10/04 at San Diego	71 78 626 616 607 592 589 61 54
7/18, Jaguars (401) at Kansas City (298) at Yards Passing, Both Teams - Season 1 6 2 5 8 at Yards Passing, Both Teams - Game /95, Jaguars (45) vs. Houston (80) 26/04, Jaguars (31) vs. Houston (114) 18/18, Jaguars (20) vs. Washington (136) 8/16, Jaguars (131) vs. Washington (45) 3/99, Jaguars (80) at Pittsburgh (99) s Yards Passing - Season 5	5,520 1. 5,960 2. 6,026 3. 6,136 4. 6,222 5. M 125 1. 145 2. 156 176 179 5.	12/7/03 vs. Houston 9/9/07 vs. Tennessee ost Passing Attempts - Season 2016 2020 2015 2013 2019 ost Passing Attempts - Game 10/7/18 at Kansas City 12/13/20 vs. Tennessee 10/27/16 at Tennessee 10/10/04 at San Diego	78 626 616 607 592 589 61 54
7/18, Jaguars (401) at Kansas City (298) at Yards Passing, Both Teams - Season 1 6 2 5 8 at Yards Passing, Both Teams - Game /95, Jaguars (45) vs. Houston (80) 26/04, Jaguars (31) vs. Houston (114) 18/18, Jaguars (20) vs. Washington (136) 8/16, Jaguars (131) vs. Washington (45) 3/99, Jaguars (80) at Pittsburgh (99) s Yards Passing - Season 5	5,520 1. 5,960 2. 6,026 3. 6,136 4. 6,222 5. M 125 1. 145 2. 156 176 179 5.	ost Passing Attempts - Season 2016 2020 2015 2013 2019 ost Passing Attempts - Game 10/7/18 at Kansas City 12/13/20 vs. Tennessee 10/27/16 at Tennessee 10/10/04 at San Diego	626 616 607 592 589 61 54
et Yards Passing, Both Teams - Season 1 6 2 5 8 et Yards Passing, Both Teams - Game /95, Jaguars (45) vs. Houston (80) 26/04, Jaguars (31) vs. Houston (114) 18/18, Jaguars (20) vs. Washington (136) 8/16, Jaguars (131) vs. Washington (45) 3/99, Jaguars (80) at Pittsburgh (99) s Yards Passing - Season 5	5,520 1. 5,960 2. 6,026 3. 6,136 4. 6,222 5. M 125 1. 145 2. 156 176 179 5.	2016 2020 2015 2013 2019 ost Passing Attempts - Game 10/7/18 at Kansas City 12/13/20 vs. Tennessee 10/27/16 at Tennessee 10/10/04 at San Diego	616 607 592 589 61 54
1 6 2 5 8 8 tt Yards Passing, Both Teams - Game /95, Jaguars (45) vs. Houston (80) 26/04, Jaguars (31) vs. Houston (114) 18/18, Jaguars (20) vs. Washington (136) 8/16, Jaguars (131) vs. Washington (45) 3/99, Jaguars (80) at Pittsburgh (99) s Yards Passing - Season 5	5,520 1. 5,960 2. 6,026 3. 6,136 4. 6,222 5. M 125 1. 145 2. 156 176 179 5.	2016 2020 2015 2013 2019 ost Passing Attempts - Game 10/7/18 at Kansas City 12/13/20 vs. Tennessee 10/27/16 at Tennessee 10/10/04 at San Diego	616 607 592 589 61 54
2 5 8 8 tt Yards Passing, Both Teams - Game /95, Jaguars (45) vs. Houston (80) 26/04, Jaguars (31) vs. Houston (114) 18/18, Jaguars (20) vs. Washington (136) 8/16, Jaguars (131) vs. Washington (45) 3/99, Jaguars (80) at Pittsburgh (99) s Yards Passing - Season 5	6,026 3. 6,136 4. 6,222 5. M 125 1. 145 2. 156 176 179 5.	2015 2013 2019 ost Passing Attempts - Game 10/7/18 at Kansas City 12/13/20 vs. Tennessee 10/27/16 at Tennessee 10/10/04 at San Diego	607 592 589 61 54
5 8 8 bt Yards Passing, Both Teams - Game /95, Jaguars (45) vs. Houston (80) 26/04, Jaguars (31) vs. Houston (114) 18/18, Jaguars (20) vs. Washington (136) 8/16, Jaguars (131) vs. Washington (45) 3/99, Jaguars (80) at Pittsburgh (99) s Yards Passing - Season 5	6,136 4. 6,222 5. M 125 1. 145 2. 156 176 179 5.	2013 2019 ost Passing Attempts - Game 10/7/18 at Kansas City 12/13/20 vs. Tennessee 10/27/16 at Tennessee 10/10/04 at San Diego	592 589 61 54 54
8 bt Yards Passing, Both Teams - Game /95, Jaguars (45) vs. Houston (80) 26/04, Jaguars (31) vs. Houston (114) 18/18, Jaguars (20) vs. Washington (136) 8/16, Jaguars (131) vs. Washington (45) 3/99, Jaguars (80) at Pittsburgh (99) s Yards Passing - Season 5	6,136 4. 6,222 5. M 125 1. 145 2. 156 176 179 5.	2019 ost Passing Attempts - Game 10/7/18 at Kansas City 12/13/20 vs. Tennessee 10/27/16 at Tennessee 10/10/04 at San Diego	589 61 54 54
et Yards Passing, Both Teams - Game /95, Jaguars (45) vs. Houston (80) 26/04, Jaguars (31) vs. Houston (114) 18/18, Jaguars (20) vs. Washington (136) 8/16, Jaguars (131) vs. Washington (45) 3/99, Jaguars (80) at Pittsburgh (99) s Yards Passing - Season 5	125 1. 145 2. 156 176 179 5.	ost Passing Attempts - Game 10/7/18 at Kansas City 12/13/20 vs. Tennessee 10/27/16 at Tennessee 10/10/04 at San Diego	61 54 54
/95, Jaguars (45) vs. Houston (80) 26/04, Jaguars (31) vs. Houston (114) 18/18, Jaguars (20) vs. Washington (136) 8/16, Jaguars (131) vs. Washington (45) 3/99, Jaguars (80) at Pittsburgh (99) s Yards Passing - Season 5	125 1. 145 2. 156 176 179 5.	10/7/18 at Kansas City 12/13/20 vs. Tennessee 10/27/16 at Tennessee 10/10/04 at San Diego	54 54
/95, Jaguars (45) vs. Houston (80) 26/04, Jaguars (31) vs. Houston (114) 18/18, Jaguars (20) vs. Washington (136) 8/16, Jaguars (131) vs. Washington (45) 3/99, Jaguars (80) at Pittsburgh (99) s Yards Passing - Season 5	125 1. 145 2. 156 176 179 5.	10/7/18 at Kansas City 12/13/20 vs. Tennessee 10/27/16 at Tennessee 10/10/04 at San Diego	54 54
26/04, Jaguars (31) vs. Houston (114) 18/18, Jaguars (20) vs. Washington (136) 8/16, Jaguars (131) vs. Washington (45) 3/99, Jaguars (80) at Pittsburgh (99) s Yards Passing - Season 5	145 2. 156 176 179 5.	12/13/20 vs. Tennessee 10/27/16 at Tennessee 10/10/04 at San Diego	54 54
18/18, Jaguars (20) vs. Washington (136) 8/16, Jaguars (131) vs. Washington (45) 3/99, Jaguars (80) at Pittsburgh (99) s Yards Passing - Season	156 176 179 5.	10/27/16 at Tennessee 10/10/04 at San Diego	54
8/16, Jaguars (131) vs. Washington (45) 3/99, Jaguars (80) at Pittsburgh (99) s Yards Passing - Season 5	176 179 5.	10/10/04 at San Diego	
3/99, Jaguars (80) at Pittsburgh (99) s Yards Passing - Season 5	179 5.		54
s Yards Passing - Season 5	F		53
5		ewest Passing Attempts - Season	
		· · · · · · · · · · · · · · · · · · ·	446
•	4,367 2.		462
9	4,023 3.		463
0	3,955 4.		469
0	3,947	2007, 2010, 2011	407
s Yards Passing - Game		ewest Passing Attempts - Game	
2/96 at New England (OT)	432 1.		13
7/18 at Kansas City	430 2.		14
20/96 at St. Louis	421	12/10/06 vs. Indianapolis	14
0/18 vs. N.Y. Jets	388	12/8/02 vs. Cleveland	14
0/00 at Baltimore			15
		, , , , , , , , , , , , , , , , , , , ,	
-			602
			577
	-,-		551
	.,		551
			544
			044
-			58
			55
_			55
			52
			51
		•	JI
=			/50
			458
			465
			482 497
			499
=			
			11
4/U/ at New Urleans			15
			15
5/00 at Indianapolis	417 4.		16
	oss Yards Passing - Season 1 2 6 5 4 oss Yards Passing - Game 26/04 vs. Houston 16/18 vs. Washington /95 vs. Houston 8/02 vs. Cleveland 6/12 vs. Houston s Yards Passing Allowed - Season 5 0 0 1 3 4 s Yards Passing Allowed - Game 18/12 at Houston 4/07 at New Orleans 5/00 at Indianapolis 17/13 vs. Arizona	Magnetic Season Magnetic Season Magnetic Season 1	Most Passing Attempts, Opponent - Season 1 2,510 2 3,019 6 3,060 5 3,144 4 3,315 0ss Yards Passing - Game 0ss Yards Passing Attempts, Opponent - Game 26/04 vs. Houston 54 16/18 vs. Washington 57 2/5 vs. Houston 69 8/02 vs. Cleveland 73 6/12 vs. Houston 76 5 yards Passing Allowed - Season 5 5 11/10/02 vs. Washington 5 2. 2008 0 4,322 0 4,322 0 4,174 4 2004 4 2004 5 2018 Fewest Passing Attempts, Opponent - Game 1 1,1/3/10 at Cleveland 2



	2020		387
	2016		369
	2019		364
	2013		361
	2015		355
1os	t Pass Completions - Game		
	10/20/96 at St. Louis		37
	10/10/04 at San Diego		36
	10/7/18 at Kansas City		33
	10/27/17 at Tennessee		33
	11/17/19 at Indianapolis		33
ew	est Pass Completions - Season		
	2011	240	
	2006	266	
	2002	268	
	1998	269	
	1995	275	
ew	est Pass Completions - Game		
	10/13/02 at Tennessee		7
	10/28/07 at Tampa Bay		7
	3 times, last:		8
	10/8/17 at Pittsburgh		
1os	t Pass Completions, Opponent - Season		
	2015	390	
	2020	370	
	2014	355	
	2013	354	
	2001	354	
1os	t Pass Completions, Opponent - Game		
	11/18/12 at Houston		43
	9/13/20 vs. Indianapolis		36
	11/4/07 at New Orleans		35
	11/15/15 at Baltimore		34
	10/31/10 at Dallas		34
ew	est Pass Completions, Opponent - Seasor	1	
	2000		258
	2005		285
	2017		289
	1996		290
	1999		291
ew	est Pass Completions, Opponent - Game		
	1/3/10 at Cleveland		7
	12/3/00 vs. Cleveland		7
	11/17/96 at Pittsburgh		7
1os	t Touchdown Passes - Season		
	2015		35
	2007		28
	2010		26
	2020		25
	Three times:		24
	1998, 2016, 2019		
1os	t Touchdown Passes - Game		
	12/6/15 at Tennessee		5
	Nine times, last:		4
•	9/16/18 vs. New England		
Ane:	t Touchdown Passes, Opponent - Season		
,	2020	34	
	2013, 2015	29	
	1995, 2009, 2010	28	

Mos	t Touchdown Passes, Opponent - Gam	e	
1.	9/22/13 at Seattle	5	
	11/18/12 at Houston	5	
	9/10/00 at Baltimore	5	
	12/26/99 at Tennessee	5	
2.	12 times, last:	4	
	9/9/20 at Tennessee		
Mos	t Interceptions Thrown - Season		
1.	2013, 2019		21
2.	1996		20
3.	2015, 2014		18
Mos	t Interceptions Thrown - Game		
1.	10/20/96 at St. Louis		5
2.	Seven times, last:		4
	11/22/20 vs. Pittsburgh		
Few	est Interceptions Thrown - Season		
1.	2005		6
2.	2007, 2019		8
3.	1997, 2002		9
4.	2009		10
	t Interceptions Thrown, Opponent - Se	eason	
1.	2017		21
2.	2006, 2007		20
3.	1999, 2005		18
4.	2011		17
5.	2004		16
	t Interceptions Thrown, Opponent - Ga	ame	_
1.	10/8/17 at Pittsburgh		5
2.	10/31/10 at Dallas	6	4
	est Interceptions Thrown, Opponent -	Season	,
1.	2014		6
2. 3.	2016 2015		7
3. 4.	2019		10
4. 5.	2013, 2018		11
-	t Times Sacked - Season		11
1.	2014		71
2.	2001		63
3.	1995		57
4.	2000		54
5.	2018		53
-	t Times Sacked - Game		
1.	9/14/14 at Washington		10
2.	1/3/16 at Houston		8
	12/14/14 at Baltimore		8
	12/16/01 at Cleveland		8
	12/9/01 at Cincinnati		8
Mos	t Times Sacked, Opponent - Season		
1.	1999		57
2.	2017		55
3.	1997		48
4.	2005, 2019		47
Mos	t Times Sacked, Opponent - Game		
1.	9/10/17 at Houston	10	
	10/22/17 at Indianapolis	10	
3.	9/19/19 vs. Tennessee	9	
	11/7/99 at Atlanta	9	
	10/22/17 at Indianapolis 9/19/19 vs. Tennessee	10 9	



1. 2017	Fewe	est Times Sacked - Season		Mos	t Rushing Yards Allowed - Game		
3. 2006 4. 2007 3. 1 5. 2008, 2005 5. 2008, 2005 6. 2008, 2005 7. 2008, 2005 7. 2009 7	1.	2017	24				305
4. 2007 31 31 5. 2005 2005	2.	2003	28	2.	10/6/19 at Carolina		285
5.	3.	2006	30	3.	9/9/07 vs. Tennessee		282
Fewest Turnes Sacked, Opponent - Season	4.	2007	31	4.	1/3/21 at Indianapolis		273
1. 2009	5.	2004, 2005	32	5.	Two times, last: 11/17/19 at Indianapolis		264
2. 1995 17	Fewe	est Times Sacked, Opponent - Season		Few	est Rushing Yards Allowed - Season		
3. 2020 4. 2012 5. 2003 6. 2014 6. 2012 6. 2007 1. 12/18/14 vs. Ten 12/27/15 at N.O. 1. 17/18/15 vs. Ten 12/27/15 at N.O. 1. 17/18/16 vs. Ten 12/27/15 at N.O. 1. 2015 (S. Bortles) 1. 2016 (S. Bortles) 1. 2017 (S. Bortles) 1. 2018 (S. Bortles) 1. 2019 (S. Bortles) 1. 2019 (S. Bortles) 2. 2010 (S. Bortles) 3. 2016 (S. Bortles) 3.	1.	2009	14	1.	2003		1,406
A. 2012 20 20 4. 2007 1 1 1 1 1 1 1 1 1	2.	1995	17	2.	1999		1,444
1	3.	2020	18	3.	2006		1,460
Most Consecutive Games with a Passing TD 1	4.	2012	20	4.	2007		1,605
1. 12/18/14 vs. Ten 12/27/15 at N.O. 17 1. 10/7/07 at Kansas City 2. 11/20/63 at Cin 12/10/95 vs. Indianapolis 13 11/20/33 vs. T.B 10/24/04 at Ind. 12 11/20/63 vs. T.B 11/26/07 at Pt 11/16/06 vs. Ten. 13 11/20/63 vs. Bal 12/20/93 at Indn. 13 12/20/63 vs. Bal. 12/20/93 at Indn. 13 12/20/63 vs. Bal. 12/20/93 at Indn. 13 12	5.	2003	24	5.	2001		1,611
2. 9/10/95 at Cin 12/10/95 vs. Indianapoles 13	Most	Consecutive Games with a Passing TD		Few	est Rushing Yards Allowed - Game		
11/19/03 vs. T.B 10/24/04 at Ind. 12 11/19/03 vs. Arizona 11/20/04 vs. Ind 11/3/21 at Ind. 16 11/20/04 vs. Ind 11/3/21 at Ind. 16 11/20/04 vs. Sea 12/20/09 at Minn. 17/20/04 vs. Sea 12/20/09 at Minn. 18/20/04 vs. Sea 12/20/02 4 2000 4 2000 4 2000 4 2000 4 2000 4 2000 4 2000 20	1.	12/18/14 vs. Ten 12/27/15 at N.O.	17	1.	10/7/07 at Kansas City		10
Most Consecutive Games with a Passing TD, Opponent 1, 9/13/20 vs. Ind. 1/3/21 at Ind. 6 5 Two times, last: 11/18/18 vs. Pittsburgh 7/20/78 vs. Bal 12/20/98 at Minn. 13 11/18/18 vs. Pittsburgh 11/18/18 vs.	2.	9/10/95 at Cin 12/10/95 vs. Indianapolis	13	2.	11/20/16 at Detroit		14
1, 9/13/20 vs. Ind., 1/3/21 at Ind.	3.	11/30/03 vs. T.B 10/24/04 at Ind.	12		11/17/13 vs. Arizona		14
1/18/18 \ sp. 1/18/18 \ sp. Pittsburgh \	Most	Consecutive Games with a Passing TD, Opponent		4.	11/20/06 vs. N.Y. Giants		25
Most Rushing Yards, Both Teams - Season	1.	9/13/20 vs. Ind 1/3/21 at Ind.	16	5.	Two times, last:		26
Most 300-Yard Passing Games by an Individual - Season 1. 2015 (B. Bortles) 6 2. 2002 4. 4 2. 1996 (M. Brunetl) 6 3. 2017 4. 4 3. 2016 (B. Bortles) 4 5. 2017 (B. Bortles) 4 5. 2017 (B. Bortles) 4 5. 2017 (B. Bortles) 4 4. 2018 (B. Bortles) 4 5. 2017 (B. Bortles) 4 6 7. 2016 (B. Bortles) 4 7. 2017 (B. Bortles) 4 7. 2018 (B. Bortles) 4 7. 201	2.	12/16/07 at Pit 11/16/08 vs. Ten.	13		11/18/18 vs. Pittsburgh		
2015 (B. Bortles)		9/20/98 vs. Bal 12/20/98 at Minn.	13	Mos	t Rushing Yards, Both Teams - Season		
2015 (B. Bortles)	Most	: 300-Yard Passing Games by an Individual - Season		1.	2010		4,340
2. 1996 (M. Brunell)		· · · · · · · · · · · · · · · · · · ·	6	2.	2002		4,160
4. 2018 (B. Bortles) 4 5. 2016 (B. Bortles) 4 4 6. 2018 (B. Bortles) 4 4 6. 2018 (B. Bortles) 4 4 6. 2018 (B. Bortles) 4 6. 2017 (B. Bortles) 4 6 7 2018 (B. Bortles) 4 6 7 2018 (B. Bortles) 4 6 7 2018 (B. Bortles) 4 8 7 2019 (B. Bortles) 5 8 7 2019 (B. Bortles) 6 7 2019 (2.			3.	2017		4,122
Most Rushing Yards - Season	3.	2016 (B. Bortles)	5	4.	1998		4,102
Most Rushing Yards - Season 2,241 2,2016 2,395 5,2007 2,391 2,2007 2,245 2,2017 3,2008 2,395 5,2009 2,391 2,2008 2,395 5,2009 2,391 2,300 2,	4.	2018 (B. Bortles)	4	5.	2006		4,001
Most Rushing Yards - Season 1. 2006 2.541 2. 2010 2.395 3. 2007 2.391 3. 2017 2.262 3. 1. 12/10/06 vs. Indianapolis 2. 9/29/19 at Denver 2. 264 1. 10/14/07 vs. Houston 2.44 1. 12/3/00 vs. Cleveland 2.44 1. 12/3/00 vs. Cleveland 2.44 1. 12/3/14 vs. Houston 2. 2. 2. 2. 2. 2. 2. 2. 2. 2. 2. 2. 2.	5.	2017 (B. Bortles)	4	Mos	t Rushing Yards, Both Teams - Game		
Most Rushing Yards - Season 2,541 2,006 2,541 2,395 3,2007 2,397 2,262 2,001 2,395 3,2007 2,397 2,262 3,2016 3,2017 2,262 2,001 3,2018 3		IIIIIO		1.	11/1/09, Jaguars (217) at Tennessee (305)	522
2,006 2,541 2,007 2,391 2,007 2,391 2,007 2,391 2,007 2,391 3,005 3,00	KUS	HING		2.	1/2/11, Jaguars (198) at Houston (244)		442
1. 2006 2,241 2. 2010 2,395 3. 2007 2,391 4. 2017 2,262 4. 2018 2,264 4. 2017 2,267 5. 1998 2,102 2. 2000 3 3. 2006 3. 2007 2,391 4. 2017 2,262 5. 1998 2,102 2. 2001 3 3. 2016 3 3. 2017 3 4. 2013 3 3. 2016 3 3. 2018 3 4. 2013 3 3. 2018 3 4. 2013 3 3. 2015 3 4. 2010 3 3. 2015 3 4. 2010 3 3. 2015 3 4. 2020 3 3. 2015 3 4. 2020 3 3. 2015 3 4. 2020 3 3. 2016 3 4. 2020 3 4. 2020 3 4. 2020 3 5. 12/20/13, Jaguars (32) vs. Arizona (14) 3 2. 2012 3 3. 2015 3 4. 2013 3 2. 2012 3 2. 2007 3 3. 2019 3 2. 2012 3 2. 2015 3 2. 2015 3 2. 2015 3 2. 2016 3 2. 2016 3 2. 2016 3 2. 2017 4 2. 2018 3 2. 2019 3 2.	Most	Rushing Yards - Season		3.	10/6/19, Jaguars (149) at Carolina (285)		434
2. 2010 2.395 5. 10/30/05, Jaguars (221) at St. Louis (200) 3. 2007 2.391 5. 10/30/05, Jaguars (221) at St. Louis (200) 3. 2017 2.262 2. 2001 3. 2016 3. 2			2.541	4.	10/1/17, Jaguars (175) at N.Y. Jets (256)		431
2,391				5.	10/30/05, Jaguars (221) at St. Louis (200)		421
4. 2017		2007		Few	est Rushing Yards, Both Teams - Seasor	1	
Section 1998	4.	2017	2,262				3,182
3. 2016 3. 2016 3. 2016 3. 2016 3. 2017 3. 2017 3. 2018 3.	5.	1998		2.	2001		3,211
1. 12/10/06 vs. Indianapolis 375 2. 9/29/19 at Denver 269 4. 10/14/07 vs. Houston 244 12/3/00 vs. Cleveland 244 11/12/016, Jaguars (82) vs. Arizona (14) 2. 11/20/16, Jaguars (83) at Detroit (14) 3. 12/3/01, Jaguars (82) vs. Green Bay (37) 4. 11/20/05, Jaguars (49) at Tennessee (63) 5. 12/2/18, Jaguars (79) vs. Indianapolis (41) Most Rushing Attempts - Season 1. 2017 2. 2007 2. 2017 2. 2007 3. 1999 4. 2006 3. 11/17/19 at Indianapolis 29 Most Rushing Attempts - Game 1. 12/5/10 at Tennessee 53 2. 11/14/04 vs. Detroit 50 1. 2020 2. 2012 2.256 4. 2013 3. 2019 4. 2013 4. 2020 2. 2013 5. 12/20 2. 2012 2.256 4. Four times, last: 47 2. 2012 4. 2013 5. 2020 2. 2015 3. 2012 4. 2014	Most	Rushing Yards - Game	,	3.	2016		3,334
2. 9/29/19 at Denver 269 5. 1996 3 3 12/5/10 at Tennessee 258 5. 1996 4. 10/14/07 vs. Houston 244 1. 11/17/13, Jaguars (32) vs. Arizona (14) 12/3/00 vs. Cleveland 244 1. 11/17/13, Jaguars (32) vs. Arizona (14) 2. 11/20/16, Jaguars (83) at Detroit (14) 3. 12/3/01, Jaguars (62) vs. Green Bay (37) 4. 11/20/05, Jaguars (49) at Tennessee (63) 5. 12/2/18, Jaguars (79) vs. Indianapolis (41) 4. 2010 4			375	4.	2013		3,368
12/5/10 at Tennessee				5.	1996		3,431
10/14/07 vs. Houston 244 12/3/00 vs. Cleveland 244 12/3/00 vs. Cleveland 244 12/3/00 vs. Cleveland 244 245 11/20/16, Jaguars (83) at Detroit (14) 3. 12/3/01, Jaguars (82) vs. Green Bay (37) 4. 11/20/05, Jaguars (62) vs. Green Bay (37) 4. 11/20/05, Jaguars (87) vs. Indianapolis (41) 3. 12/3/01, Jaguars (82) vs. Green Bay (37) 4. 11/20/05, Jaguars (87) vs. Indianapolis (41) 3. 12/3/01, Jaguars (82) vs. Green Bay (37) 4. 11/20/05, Jaguars (87) vs. Indianapolis (41) 3. 12/3/01, Jaguars (82) vs. Green Bay (37) 4. 11/20/05, Jaguars (87) vs. Indianapolis (41) 4. 2017 2. 2017 2. 2007 3. 1999 4. 2016 5. 2010 4. 2006		, , , , , , , , , , , , , , , , , , , ,		Few	est Rushing Yards, Both Teams - Game		
12/3/00 vs. Cleveland	4.		244				46
Seeson 1, 2013 1,260 1,349 1,473 1,473 2,020 1,514 2,017 2		12/3/00 vs. Cleveland		2.			97
1. 2013 1,260 4. 11/20/05, Jaguars (49) at Tennessee (63) 2. 2012 1,369 5. 12/2/18, Jaguars (79) vs. Indianapolis (41) 3. 2015 1,473 Most Rushing Attempts - Season 4. 2020 1,519 1. 2017 5. 2007 3. 1,999 4. 2006 3. 10/1/00 vs. Pittsburgh 26 4. 2006 5. 2010 4. 11/17/19 at Indianapolis 29 Most Rushing Attempts - Game 1. 12/5/10 at Tennessee 53 9/22/96 at New England (0T) 29 1. 12/5/10 at Tennessee 53 2. 2012 2,452 2. 2012 at Indianapolis 48 2. 2013 2,108 4. Four times, last: 47 4. 2013 2,002 2,229 7/11/11 vs. Tennessee Fewest Rushing Attempts - Season 1. 2020 2,229 2,229 4. Four times, last: 47 4. 2013 2,015 3. 2015 3. 2012 <td< td=""><td>Fewe</td><td></td><td></td><td>3.</td><td></td><td></td><td>99</td></td<>	Fewe			3.			99
2. 2012 1,369 3. 2015 3. 2020 3. 1,519 5. 12/2/18, Jaguars (79) vs. Indianapolis (41) Most Rushing Attempts - Season 1. 2017 2. 2007 3. 1999 3. 10/1/00 vs. Pittsburgh 26 4. 11/17/19 at Indianapolis 29 9/22/96 at New England (0T) 29 Most Rushing Yards Allowed - Season 1. 2020 2,452 2. 2012 3. 2019 2,229 4. 2013 2,108 5. 12/2/18, Jaguars (79) vs. Indianapolis (41) Most Rushing Attempts - Season 1. 2017 2. 2007 3. 1999 3. 1999 3. 1999 3. 2010 3. 1999 3. 2010 3. 1999 3. 2010 3. 1999 3. 2010 3. 1999 3. 2010 3. 1999 3. 2010 3. 1999 3. 2010 3. 9/21/08 at Indianapolis 48 4. Four times, last: 47 9/11/11 vs. Tennessee 5. 47 9/11/11 vs. Tennessee 5. 2010 3. 2012 3. 2012 4. 2014 2014 3. 2012 4. 2014 3. 2012 4. 2014 3. 2012 4. 2014 3. 2012 4. 2014 3. 2012 4. 2014 3. 2012 4. 2014 3. 2015 3. 2012 4. 2014 3. 2016 3. 2012 4. 2014 3. 2016 3. 2012 4. 2014 3. 2015 3. 2012 4. 2014 3. 2015 3. 2012 4. 2014 3. 2016 3. 2012 4. 2014 3. 2016 3. 2012 4. 2014 3. 2016 3. 2012 4. 2014 3. 2016 3. 2012 4. 2014 3. 2016 3. 2012 4. 2014 3. 2016 3. 2012 4. 2014 3. 2016 3. 2012 4. 2014 3. 2016 3. 2012 4. 2014 3. 2016 3. 2012 4. 2014 3. 2016 3. 2012 4. 2014 3. 2016 3. 20			1.260	4.	11/20/05, Jaguars (49) at Tennessee (63)		112
1,473 Most Rushing Attempts - Season 1,473 1,473 2,000 1,519 1,000 2,000 1,519 1,000 2,000 1,519 1,000 2,000 1,519 1,000 2,000 1,519 1,000 2,000 1,510 1,000 1,0				5.	12/2/18, Jaguars (79) vs. Indianapolis (41)	120
1, 519 1, 2017 2, 2007 3, 1999 4, 2006 5, 2010 4, 11/17/19 at Indianapolis 9/22/96 at New England (OT) 2, 2012 2, 256 2, 2019 2, 256 4, 2013 2, 2019 2, 2019 4, 2013 2, 2019 2, 2015 3, 2012 4, 2014 2014 2, 2014 2, 2014 2, 2014 2, 2014 2, 2014 2, 2014 2, 2014 2, 2014 2, 2014 2, 2014 2, 2014 2, 2014 2, 2014 2, 2014 2, 2014 2, 2015 2, 2015 3, 2012 4, 2014 2, 2014 2, 2014 2, 2014 2, 2014 2, 2014 2, 2014 2, 2014 2, 2014 2, 2014 2, 2014 2, 2014 2, 2015 3, 2012 4, 2014 2, 2014 2, 2014 2, 2014 2, 2014 2, 2014 2, 2014 2, 2014 2, 2015 3, 2012 4, 2014 2, 2014 2, 2015 3, 2012 4, 2014 2, 2014 2, 2015 3, 2012 4, 2014 2, 2014 2, 2014 2, 2014 2, 2015 3, 2012 4, 2014 2, 2014 2, 2015 3, 2012 4, 2014 2, 2014 2, 2015 3, 2012 4, 2014 2, 2014 2, 2014 2, 2015 3, 2012 4, 2014 2, 2014 2, 2015 4, 2014 2, 2015 4, 2014 2, 2014 2, 2014 2, 2014 2, 2014 2, 2014 2, 2015		2015		Mos	t Rushing Attempts - Season		
1. 10/2/05 vs. Denver 2. 9/14/14 at Washington 2. 10/1/00 vs. Pittsburgh 2. 11/17/19 at Indianapolis 2. 2019 2. 2012 2. 2012 2. 2013 2. 2013 2. 2002 2. 2012 2. 2013 2. 2013 2. 2010 3. 1999 4. 2006 5. 2010 Most Rushing Attempts - Game 1. 12/5/10 at Tennessee 53 2. 11/14/04 vs. Detroit 50 3. 9/21/08 at Indianapolis 48 4. Four times, last: 47 9/11/11 vs. Tennessee Fewest Rushing Attempts - Season 1. 2020 2. 2015 3. 2012 4. 2015 3. 1999 4. 2006 5. 2010 Most Rushing Attempts - Game 1. 12/5/10 at Tennessee 53 48 4. Four times, last: 9/11/11 vs. Tennessee Fewest Rushing Attempts - Season 1. 2020 2. 2015 3. 2012 4. 2014	4.			1.	2017		527
1. 10/2/05 vs. Denver 12 2. 9/14/14 at Washington 25 3. 10/1/00 vs. Pittsburgh 26 4. 11/17/19 at Indianapolis 29 9/22/96 at New England (0T) 29 Most Rushing Yards Allowed - Season 2,452 2. 2012 3. 2019 4. 2013 5. 2020 4. 2013 5. 2002 6. 2029 6. 2013 7. 2020 8. 2013 9/11/11 vs. Tennessee 9/11/11 vs. Tennessee Fewest Rushing Attempts - Season 1. 2020 2. 2015 3. 2012 4. 2015 3. 2012 4. 2020 2. 2015 3. 2012 4. 2014	Fewe	est Rushing Yards - Game		2.	2007		522
2. 9/14/14 at Washington 25 4. 2006 3. 10/1/00 vs. Pittsburgh 26 5. 2010 4. 11/17/19 at Indianapolis 29 Most Rushing Attempts - Game 9/22/96 at New England (0T) 29 1. 12/5/10 at Tennessee 53 Most Rushing Yards Allowed - Season 2,452 2. 11/14/04 vs. Detroit 50 1. 2020 2,452 3. 9/21/08 at Indianapolis 48 2. 2012 2,256 4. Four times, last: 47 9/11/11 vs. Tennessee 7/11/11 vs. Tennessee 7/11/11 vs. Tennessee Fewest Rushing Attempts - Season 1. 2020 2. 2015 3. 2012 2015 3. 2012 4. 2014 2014			12	3.	1999		514
3. 10/1/00 vs. Pittsburgh 26 4. 11/17/19 at Indianapolis 29 9/22/96 at New England (0T) 29 Most Rushing Yards Allowed - Season 1. 12/5/10 at Tennessee 53 1. 2020 2,452 2. 11/14/04 vs. Detroit 50 2. 2012 2,256 3. 9/21/08 at Indianapolis 48 3. 2019 2,229 4. Four times, last: 47 9/11/11 vs. Tennessee Fewest Rushing Attempts - Season 1. 2020 2. 2015 3. 2012 4. 2020 2. 2015 3. 2012 4. 2014		9/14/14 at Washington		4.	2006		513
4. 11/17/19 at Indianapolis 29 Most Rushing Attempts - Game 9/22/96 at New England (OT) 29 Most Rushing Yards Allowed - Season 1. 12/5/10 at Tennessee 53 1. 2020 2,452 2. 11/14/04 vs. Detroit 50 2. 2012 2,256 3. 9/21/08 at Indianapolis 48 3. 2019 2,229 4. Four times, last: 47 9/11/11 vs. Tennessee 9/11/11 vs. Tennessee Fewest Rushing Attempts - Season 1. 2020 2. 2015 3. 2012 2015 3. 2012 4. 2014 2014 2014 2014 2014 2014		· · ·	26	5.	2010		512
9/22/96 at New England (OT) 29 Most Rushing Yards Allowed - Season 1. 12/5/10 at Tennessee 53 1. 2020 2,452 2. 2012 2,256 3. 2019 2,229 4. 2013 2,108 5. 2002 2,071 7. 2020 2,452 4. Four times, last: 47 9/11/11 vs. Tennessee Fewest Rushing Attempts - Season 1. 2020 2. 2015 3. 2012 4. 2014	4.	9		Mos	t Rushing Attempts - Game		
Most Rushing Yards Allowed - Season 2. 11/14/04 vs. Detroit 50 1. 2020 2,452 2. 2012 2,256 3. 2019 2,229 4. 2013 2,108 5. 2002 2,071 Fewest Rushing Attempts - Season 1. 2020 2. 11/14/04 vs. Detroit 50 3. 9/21/08 at Indianapolis 48 4. Four times, last: 47 9/11/11 vs. Tennessee Fewest Rushing Attempts - Season 1. 2020 2. 2015 3. 2012 4. Four times, last: 9/11/11 vs. Tennessee Fewest Rushing Attempts - Season 1. 2020 2. 2015 3. 2012 4. Four times, last: 9/11/11 vs. Tennessee			29	1.	12/5/10 at Tennessee	53	
1. 2020 2,452 2. 2012 2,256 3. 2019 2,229 4. 2013 2,108 5. 2002 2,071 6. 2020 7. 2020 2. 2015 3. 9/21/08 at Indianapolis 48 4. Four times, last: 9/11/11 vs. Tennessee Fewest Rushing Attempts - Season 1. 2020 2. 2015 3. 2012 4. 2014	Most			2.	11/14/04 vs. Detroit	50	
2. 2012 2,256 3. 2019 2,229 4. 2013 2,108 5. 2002 2,071 2,256 4. Four times, last: 47 9/11/11 vs. Tennessee Fewest Rushing Attempts - Season 1. 2020 2. 2015 3. 2012 4. 2014		•	2.452	3.	9/21/08 at Indianapolis	48	
3. 2019 2,229 9/11/11 vs. Tennessee 4. 2013 2,108 5. 2002 2,071 2020 2. 2015 3. 2012 4. 2014				4.	Four times, last:	47	
4. 2013 2,108 5. 2002 2,071 2,071 2,108 Fewest Rushing Attempts - Season 1. 2020 2. 2015 3. 2012 4. 2014							
5. 2002 2,071 1. 2020 2. 2015 3. 2012 4. 2014				Few			
2. 2015 3. 2012 4. 2014					• .		337
3. 2012 4. 2014					2015		354
					2012		358
5. 2001				4.	2014		360
				5.	2001		372



Few	est Rushing Attempts - Game		
1.	11/17/19 at Indianapolis		9
2.	9/14/14 at Washington		10
Mos	t Rushing Attempts, Opponent - Season		
1.	2012	545	
2.	2020	517	
3.	2013	507	
4.	1995	504	
5.	2014	499	
Mos	t Rushing Attempts, Opponent - Game		
1.	1/3/10 at Cleveland		49
	11/1/09 at Tennessee		49
	9/9/07 vs. Tennessee		49
4.	9/16/12 vs. Houston		48
5.	12/2/12 at Buffalo		46
-	est Rushing Attempts, Opponent - Season		.0
1.	1999		373
2.	2007		373
3.	2010		416
٥. 4.	2006		420
4. 5.	2008		428
			420
	rest Rushing Attempts, Opponent - Game		10
1.	10/7/07 at Kansas City		10
2.	11/18/18 vs. Pittsburgh		11
,	11/7/99 at Atlanta		11
4.	10/24/11 vs. Baltimore		12
5.	9/11/11 vs. Tennessee		13
	10/5/03 vs. San Diego		13
_	nest Rushing Average - Season		
1.	2006		4.95
2.	2010		4.68
3.	2002		4.59
4.	2007		4.58
5.	2009, 2014		4.54
High	nest Rushing Average - Game		
1.	11/1/09 at Tennessee (16 att., 217 yds.)		13.56
2.	10/14/07 vs. Houston (26 att., 244 yds.)		9.38
3.	12/10/06 vs. Indianapolis (43 att., 375 yds.)		8.93
4.	12/28/14 at Houston (14 att., 121 yds.)		8.64
5.	10/12/1998 vs. Miami (23 att., 183 yds.)		8.09
Low	est Rushing Average - Season		
1.	2013		3.33
2.	1997		3.79
3.	2012		3.82
4.	1996		3.83
5.	2005		3.90
Low	est Rushing Average - Game		
1.	10/2/05 vs. Denver (11 att., 12 yds)		1.09
2.	9/22/97 vs. Pittsburgh (26 att., 40 yds.)		1.54
3.	11/20/05 at Tennessee (30 att., 49 yds.)		1.63
4.	10/1/00 vs. Pittsburgh (16 att., 26 yds.)		1.63
5 .	9/15/13 at Oakland (19 att., 34 yds.)		1.79
	nest Rushing Average, Opponent - Season		1.77
nigi 1.	2019		5.12
 3. 	2020		4.74 4.68
	2010		
4. 5.	1998		4.44 4.34
J.	2017		4.34

High	nest Rushing Average, Opponent - Game	
1.	10/6/19 at Carolina (27 att., 285 yds.)	10.56
2.	12/6/18 at Tennessee (32 att., 264 yds.)	8.25
3.	10/1/17 at N.Y. Jets (32 att., 256 yds.)	8.00
4.	1/3/21 at Indianapolis (37 att., 273 yds.)	7.40
5.	11/17/19 at Indianapolis (36 att., 264 yds.)	7.33
Low	est Rushing Average, Opponent - Season	
1.	2003	3.18
2.	2001	3.43
3.	2006	3.48
4.	2015	3.68
5.	1997	3.81
Low	est Rushing Average, Opponent - Game	
1.	11/17/13 vs. Arizona (24 att., 14 yds.)	0.58
2.	11/20/16 at Detroit (21 att., 14 yds.)	0.67
3.	10/7/07 at Kansas City (10 att., 10 yds.)	1.00
4.	11/8/15 at N.Y. Jets (28 att., 29 yds.)	1.04
5.	9/14/03 vs. Buffalo (32 att., 43 yds.)	1.34
Mos	t Rushing Touchdowns - Season	
1.	2006	23
2.	1997, 1999	20
3.	1998, 2002, 2009	19
Mos	t Rushing Touchdowns, Opponent - Season	
1.	2019, 2020	23
2.	2013	20
3.	2010, 2012	19
Mos	t Rushing Touchdowns - Game	
1.	12/3/00 vs. Cleveland	5
2.	10/12/97 vs. Philadelphia	5
Mos	t Rushing Touchdowns, Opponent - Game	
1.	Six times, last:	4
	11/24/19 at Tennessee	
Mos	t 100-Yard Rushing Games, Individual - Season	
1.	2000	9
2.	2003, 2010	7
3.	1998, 2011	6
Mos	t Consecutive Games with a Rushing TD	
1.	11/12/06 vs. HOU - 12/31/06 at K.C.	8
	11/21/99 vs. N.O 9/3/00 at CLE	8
3.	11/11/07 at TEN - 12/23/07 vs. OAK	7
	9/8/02 vs. IND - 10/27/02 vs. HOU	7
	t Consecutive Games with a Rushing TD, Opponent	
1.	12/20/15 vs. ATL - 10/27/16 at TEN	10
2.	11/17/02 vs. WAS - 12/29/02 at IND	7
	10/28/01 at BAL - 12/9/01 at CIN	7
REC	EIVING	
Mos	t Receptions	
1.	2020	387
2.	2016	369
3.	2019	364
4.	2015	355
5.	1996	353
Mos	t Receptions - Game	
1.	10/20/96 at St. Louis	37
2.	10/10/04 at San Diego	36
3.	11/17/19 at Indianapolis	33
	10/7/18 at Kansas City	33
	10/27/16 at Tennessee	33



1.	2011		24
2.	2006		26
3.	2002		26
4.	1998		26
 5.	1995		27
	est Receptions - Game		21
1.	10/13/02 at Tennessee		
١.	· · ·		
3.	10/28/07 at Tampa Bay		
3.	10/8/17 at Pittsburgh		
	12/10/06 vs. Indianapolis		
	9/19/04 vs. Denver		
	t Receptions, Opponent - Season		20
1.	2015		39
2.	2020		37
3.	2014		35
4.	2001, 2013		35
	t Receptions, Opponent - Game		
1.	11/18/12 at Houston		4
2.	9/13/20 vs. Indianapolis		3
3.	11/4/07 at New Orleans		3
4.	11/15/15 at Baltimore		3
	10/31/10 at Dallas		3
Few	est Receptions, Opponent - Season		
1.	2000		25
2.	2005		28
3.	2017		28
4.	1996		29
Few	est Receptions, Opponent - Game		
1.	1/3/10 at Cleveland	7	
	12/3/00 vs. Cleveland	7	
	11/17/96 at Pittsburgh	7	
4.	Three times, last:	8	
	11/25/18 at Buffalo		
Mos	t Receiving Yards - Season		
1.	2015	4,428	
2.	1996	4,367	
3.	2019	4,023	
4.	2020	3,955	
5.	2000	3,947	
Mos	t Receiving Yards - Game	,	
1.	9/22/96 at New England (OT)	432	
2.	10/7/18 at Kansas City	430	
3.	10/20/96 at St. Louis	421	
4.	9/30/18 vs. New York Jets	388	
5.	9/10/00 at Baltimore	386	
	est Receiving Yards - Season		
1.	2011	2,510	
2.	2002	3,019	
3.	2006	3,060	
5. 4.	1995	3,144	
4. 5.	2004	3,144	
		3,313	
	est Receiving Yards - Game	Γ.	
1.	12/26/04 vs. Houston	54	
2.	12/16/18 vs. Washington	57	
3.	9/3/95 vs. Houston	69	
4.	12/8/02 vs. Cleveland	73	
5.	9/16/12 vs. Houston	76	

	2015	4,528
2.	2020	4,231
3.	2010	4,193
,. i.	2013	4,187
÷. 5.	2014	4,174
	t Receiving Yards, Opponent - Game	·
l.	11/18/12 at Houston	527
2.	11/4/07 at New Orleans	445
3.	9/25/00 at Indianapolis	440
4.	11/17/13 vs. Arizona	419
5.	12/27/15 at New Orleans	412
	est Receiving Yards, Opponent - Sea	
١.	2017	3,074
2.	2005	3,223
3.	1999	3,263
4.	2006	3,278
5.	2018	3,354
	est Receiving Yards, Opponent - Gar	·
1.	12/3/00 vs. Cleveland	33
 2.	9/24/17 vs. Baltimore	64
3.	10/8/06 vs. N.Y. Jets	71
	12/7/03 vs. Houston	71
5.	9/9/07 at Tennessee	78
	t Receiving Touchdowns - Season	
1.	2015	35
2.	2007	28
3.	2010	26
4.	2020	25
	t Receiving Touchdowns - Game	
1.	12/6/15 at Tennessee	5
2.	Nine times, last:	4
	9/16/18 vs. New England	
Mos	t Receiving Touchdowns, Opponent	- Season
1.	2020	34
2.	2013, 2015	29
3.	1995, 2009, 2010	28
4.	2008	25
Mos	t Receiving Touchdowns, Opponent	- Game
1.	9/22/13 at Seattle	5
	11/18/12 at Houston	5
	12/26/99 at Tennessee	5
	9/10/00 at Baltimore	5
High	nest Receiving Average - Season	
1.	1997, 2015	12.5
2.	1996, 1998	12.4
3.	2007	12.1
High	nest Receiving Average - Game	
1.	11/9/97 vs. Kansas City	22.1
2.	11/18/12 at Houston	21.0
3.	12/28/98 vs. Pittsburgh	19.2
4.	9/22/96 at New England	18.8
5.	10/22/17 at Indianapolis	18.3
	nest Receiving Average, Opponent -	
1.	2000	13.2
2.	2008, 2010	12.7
3.	2019	12.5
	nest Receiving Average, Opponent -	
1.	11/16/97 vs. Tennessee	20.4
	, ,	



. 19	D-Yard Receiving Games by an Ind 1999, 2000	12	1.	t Kickoff Return Yards, Opponent	1,858
	997 997	10	2.	1997	1,730
19	, , , , , , , , , , , , , , , , , , ,	10	3.	2000	1,730
UNTIN	ß				
			\ \begin{aligned} \\ 4. \\ 5. \end{aligned}	2005 2007	1,327
	nts - Season				1,323
	011	99		t Kickoff Return Yards, Opponent	
	013	95	1.	12/30/07 at Houston	234
. 20	014	94	2.	12/10/00 vs. Arizona	213
. 20	012	91	3.	10/10/10 at Buffalo	201
20	017	87	4.	11/20/05 at Tennessee	196
lost Pur	nts - Game		5.	1/1/06 vs. Tennessee	184
9/	/8/13 vs. Kansas City	11	High	est Kickoff Return Average - Seas	son
. 11	1/16/08 vs. Tennessee	10	1.	2013	25.9
	B times, last:	9	2.	2014	24.0
	2/30/18 vs. Pittsburgh	•	3.	2019	24.2
	Punts - Season		4.	2005	23.9
		F/		nest Kickoff Return Average - Gam	
	007	54	_		
	010	57	1.	11/4/07 at New Orleans	40.5
	020	65	2.	10/10/10 at Buffalo	36.3
	797	66	3.	11/17/13 vs. Arizona	36.0
	008	67	4.	9/7/08 at Tennessee	34.5
lost Pui	nting Yards - Season		5.	9/12/10 vs. Denver	34.3
. 20	014	4,464	Mos	t Touchdowns, Kickoff Return - Ga	ime
. 20	012	4,353	1.	Eight times, last:	1
. 20	013	4,338		12/18/16 at Houston	
. 20	011	4,147	Mos	t Touchdowns, Kickoff Return, Op	ponent - Game
	018	3,872	1.	12/30/07 at Houston	2
	Punting Average - Season	0,0.2	2.	Six times, last:	1
		47.3	Z.	10/15/17 vs. L.A. Rams	ı
	012		14		
	020	46.9		t Punt Returns - Season	
	019	46.8	1.	2005	53
	016	46.6	2.	2000	46
	014	46.5	3.	1998, 1999, 2006	45
ighest l	Punting Average - Game		Mos	t Punt Returns - Game	
. 9/	/11/16 vs. Green Bay	62.5	1.	11/12/17 vs. L.A. Chargers	7
	/21/08 at Indianapolis	60.0		12/26/10 vs. Washington	7
	2/29/19 vs. Indianapolis	59.0		12/18/05 vs. San Francisco	7
	2/23/12 vs. New England	56.3		11/13/05 vs. Baltimore	7
				12/3/00 vs. Cleveland	7
ETURN	IS		Mos	t Punt Return Yards - Season	,
	:koff Returns - Season				581
		00	1.	1998	
	010	80	2.	1999	462
	795, 2008	74	3.	2005	415
	996, 2003	67	4.	1997	412
	koff Returns - Game		5.	2004	405
	2/17/95 at Detroit	9	High	nest Punt Return Average - Seasor	1
. 12	2/1/02 vs. Pittsburgh	8	1.	1998	12.9
	I/12/95 vs. Seattle	8	2.	2020	11.8
	koff Return Yards - Season		3.	2015	11.6
	010	1,903	4.	1997, 2020	11.4
	008	1,678	5.	2002, 2003	11.1
	995	1,532		nest Punt Return Average - Game	
	009	1,492	1.	9/13/98 vs. Kansas City	44.7
	996	1,463	2.	11/15/20 at Green Bay	37.7
	koff Return Yards - Game		3.	11/5/17 vs. Cincinnati	29.3
	0/25/98 at Denver	223	4.	12/16/18 vs. Washington	28.0
. 12	2/17/95 at Detroit	209			
. 12	2/26/99 at Tennessee	198			
	/28/14 at San Diego	189			
,	2/3/95 at Denver				

INIE	ERCEPTIONS	
Mos	t Interceptions - Season	
1.	2017	21
2.	2006, 2007	20
3.	1999, 2005	19
Mosi	t Interceptions - Game	
1.	10/8/17 at Pittsburgh	5
1. 2.	10/31/10 at Pallas	4
	t Interceptions, Opponent - Season	4
		21
1.	2010, 2013	21
2.	1996	20
3.	2014, 2015	18
	t Interceptions, Opponent - Game	
1.	10/20/96 at St. Louis	5
2.	11/22/20 vs. Pittsburgh	4
	10/7/18 at Kansas City	4
	9/18/11 at N.Y. Jets	4
	11/21/10 vs. Cleveland	4
	9/19/10 at San Diego	4
	11/12/06 vs. Houston	4
	12/17/95 at Detroit	4
Mos	t Interception Return Yards - Season	
1.	1999	330
2.	2017	294
3.	2006	280
4.	2007	237
Mos	t Interception Return Yards - Game	
1.	11/5/06 vs. Tennessee	110
2.	10/8/17 at Pittsburgh	103
2. 3.	9/12/99 vs. San Francisco	93
	t Interceptions Returned for a TD - Sea	
	·	
1.	1999	3
2.	2005, 2007, 2008, 2017, 2018	2
	t Interceptions Returned for a TD - Ga	
1.	10/8/17 at Pittsburgh	2
2.	19 times, last:	1
	12/6/20 at Minnesota	
Mos	t Interceptions Returned for a TD, Opp	onent - Season
1.	2012	5
2.	2014, 2015	4
3.	1996, 1998, 2013, 2016	3
Mos	t Interceptions Returned for a TD, Opp	onent - Game
1.	10/26/14 vs. Miami	2
	12/30/12 at Tennessee	2
	10/7/12 at Chicago	2
	12/17/06 at Tennessee	2
	11/22/98 at Pittsburgh	2
,	30 times, last:	1
6.	10/7/18 at Kansas City	
6.	THE COURT OF THE PARTY OF THE P	
SAC	eks	
SAC Mos	KS t Sacks - Season	57
SAC Most	t Sacks - Season	57
SAC Mos 1. 2.	t Sacks - Season 1999 2017	55
1. 2. 3.	t Sacks - Season 1999 2017 1997	55 48
SAC Mos 1. 2.	t Sacks - Season 1999 2017	55

Most	Sacks - Game	
1.	10/22/17 at Indianapolis	10.0
	9/10/17 at Houston	10.0
3.	9/19/19 vs. Tenessee	9.0
	11/7/99 at Atlanta	9.0
Most	Sacks, Opponent - Season	
1.	2014	71
2.	2001	63
3.	1995	57
4.	2000	54
5.	2018	53
Most	Sacks, Opponent - Game	
1.	9/14/14 at Washington	10
2.	1/3/16 at Houston	8
	12/14/14 at Baltimore	8
	12/16/01 at Cleveland	8
	12/9/01 at Cincinnati	8
Most	Sack Yards - Season	
1.	1999	373
2.	2017	356
3.	1997	331
4.	2019	310
5.	2001	298
Most	Sack Yards - Game	
1.	10/22/17 at Indianapolis	64
2.	11/7/99 at Atlanta	63
3.	9/19/19 vs. Tennessee	55
4.	9/10/17 at Houston	54
5.	12/21/97 at Oakland	52
Most	Sack Yards, Opponent - Season	
1.	2014	450
2.	2001	430
3.	1995	354
4.	2011	331
5.	2012	327
Most	Sack Yards, Opponent - Game	
1.	10/25/98 at Denver	71
2.	9/14/14 at Washington	70
3.	12/14/14 at Baltimore	63
4.	9/7/08 at Tennessee	59
5.	1/3/16 at Houston	56
DFN/	LTIES	
	Penalties - Season	100
1.	2019	132
2.	2006	129
3.	1996	127
	Penalties - Game	10
1.	9/22/96 at New England (OT)	17
2.	12/1/19 vs. Tampa Bay	16
3.	10/13/96 at N.Y. Jets	15 15
Earre	10/2/05 vs. Denver st Penalties - Season	ıJ
		70
1.	2009	70
2.	2014	73
3.	2007	76
	st Penalties - Game	0
1.	12/1/02 vs. Pittsburgh	0
2.	Six times, last:	1
	1/1/12 vs. Indianapolis	

Most '	Most Yards Penalized - Season					
1.	2016	1,187				
2.	2019	1,165				
3.	2018	1,112				
Most '	Yards Penalized - Game					
1.	9/22/96 at New England	148				
2.	10/2/16 vs. Indianapolis	145				
3.	10/2/19 at Cincinnati	130				
Fewest Yards Penalized - Season						
1.	2009	542				
2.	2014	573				
3.	2007	594				

Fewest Yards Penalized - Game			
1.	12/1/02 vs. Pittsburgh	0	
2.	12/22/96 vs. Atlanta	3	
3.	Three times, last:	5	
	12/27/09 at New England		
Most Penalties, Opponent - Season			
1.	2005	130	
2.	2004	118	
3.	2014	115	
Most Penalties, Opponent - Game			
1.	1/1/06 vs. Tennessee	18	
2.	12/17/17 vs. Houston	14	
	12/5/13 vs. Houston	14	
	11/26/95 vs. Cincinnati	14	