

JOHN DEVER | SENIOR VICE PRESIDENT AND CHIEF COMMUNICATIONS OFFICER | DEVERJ@NFL.JAGUARS.COM ALEX BROOKS | DIRECTOR OF PUBLIC RELATIONS | BROOKSA@NFL.JAGUARS.COM AMANDA HOLT | DIRECTOR OF COMMUNICATIONS | HOLTAF@NFL.JAGUARS.COM DAVID WOLF | MANAGER OF PUBLIC RELATIONS | WOLFD@NFL.JAGUARS.COM DYLAN MORTON | PUBLIC RELATIONS COORDINATOR | MORTOND@NFL.JAGUARS.COM

@JAGUARS | @JAGUARSPR | JAGUARS.COM

# JACKSONVILLE JAGUARS AT ATLANTA FALCONS I SATURDAY, AUG. 27 I 3 P.M. ET



# JAGUARS HEADED TO ATLANTA

The Jaguars travel to Atlanta for their final preseason contest at 3 p.m. on Saturday, Aug. 27. The game will be broadcast nationally on NFL Network and locally on WJAX. Prior to the game on Saturday, the team will head to Atlanta for joint practices with the Falcons on Wednesday and Thursday.

"It does give you a chance to evaluate," Jaguars Head Coach Doug Pederson said of the joint practices. "It's game-like scenarios, but under a controlled environment. Coach Arthur Smith and I have talked and discussed and kind of put a plan together for the days that we're going to work. That's the thing about it. We've got to go up there and get work done. They're going to do the same thing. The starters get quite a bit of time in those two days. It's good, and really, too, there's camaraderie there."

It marks the Jaguars' first joint practices since they traveled to Baltimore for joint practices in 2019. Jacksonville has faced Atlanta 15 times in the preseason, more than any other team, and posted a 9-6 record.

# BACK IN THE PEACH STATE

QB Trevor Lawrence, LB Foye Oluokun and OLB Travon Walker all have ties to the state of Georgia with Lawrence (Cartersville) and Walker (Thomaston) both playing high school football in Georgia and Oluokun playing for the Atlanta Falcons from 2018-21. Other Jaguars making a return to the state of Georgia inlcude TE Evan Engram (Powder Springs), LB Tyrell Adams (Atlanta), DL Arden Key (College Park) and CB Tyson Campbell (University of Georgia).

Oluokun was selected in the sixth round (200th overall) of the 2018 Draft and posted 267 tackles and five INTs in four seasons (2018-21) with Atlanta. A Yale graduate, he recorded a league-leading 192 tackles, six passes defensed and three INTs in 2021.



JAGUARS 2022 PRESEASON LEADERS		
CATEGORY	PLAYER (STATISTIC)	
Passer Rating	Trevor Lawrence (91.5)	
Rushing Attempts	Snoop Conner (18)	
Rushing Yards	Travis Etienne Jr. (52)	
Receptions	Tim Jones (11)	
<b>Receiving Yards</b>	Tim Jones (116)	
Total Tackles	Chapelle Russell (12)	
Sacks	Arden Key (3.0)	

	2022 PRESEASON SCHEDU	ILE
Date	Opponent	Time/(TV)
Thurs, Aug. 4	Las Vegas Raiders	L, 27-11
Fri, Aug. 12	Cleveland Browns	L, 24-13
Sat, Aug. 20	Pittsburgh Steelers	L, 16-15
Sat, Aug. 27	at Atlanta Falcons	3 p.m., WJAX/ NFLN
2	022 REGULAR SEASON SCH	DULE
Date	Opponent	Time/(TV)
Sun. Sept. 11	at Washington Commanders	1 p.m. (FOX)
Sun. Sept. 18	Indianapolis Colts	1 p.m. (CBS)
Sun. Sept. 25	at Los Angeles Chargers	4:05 p.m. (CBS)
Sun. Oct. 2	at Philadelphia Eagles	1:00 p.m. (CBS)
Sun. Oct. 9	Houston Texans 1 p.m. (C	
Sun. Oct. 16	at Indianapolis Colts	1:00 p.m. (CBS)
Sun. Oct. 23	New York Giants	1:00 p.m. (FOX)
Sun. Oct. 30	Denver Broncos (London)	9:30 a.m. (ESPN+)
Sun. Nov. 6	Las Vegas Raiders	1 p.m. (CBS)
Sun. Nov. 13	at Kansas City Chiefs	1 p.m. (CBS)
	BYE	
Sun. Nov. 27	Baltimore Ravens	1 p.m. (CBS)
Sun. Dec. 4	at Detroit Lions	1:00 p.m. (FOX)
Sun. Dec. 11	at Tennessee Titans	1 p.m. (CBS)
Sun. Dec. 18	Dallas Cowboys	1 p.m. (FOX)
Thu. Dec. 22	at New York Jets	8:15 p.m. (Prime Video)
Sun. Jan. 1	at Houston Texans	1 p.m. (CBS)
TBD	Tennessee Titans	TBD

BROADCAST



Brian Sexton (play-by-play), Bucky Brooks (analyst), Brent Martineau (sideline reporter)



Frank Frangie (play-by-play), Jeff Lageman (analyst), Tony Boselli (analyst), Ashlyn Sullivan (sideline reporter)

### MEDIA SITE

The Jaguars media website is NFLOMG.com. For customized access to the NFLOMG site, please utilize the username "jaguarsmedia" with the password "jaguarsmedia."

All transcripts from training camp and the team's 2022 Media Guide are available in the media center.

# **HC DOUG PEDERSON & GM TRENT BAALKE**





The Jacksonville Jaguars hired two-time Super Bowl champion and former NFL QB Doug Pederson as head coach on Feb. 3, 2022.

Pederson, 54, joins the Jaguars after most recently spending five seasons as the head coach (2016-20) of the Philadelphia Eagles, compiling a 46-39-1 record during the regular season and postseason. During his time in Philadelphia, the Eagles made the postseason in three consecutive seasons (2017-19) and won two NFC East titles (2017 and 2019). In 2017, Pederson led the Eagles to their first-ever Super Bowl Championship in Super Bowl LII with a 41-33 victory against the Patriots.

Pederson was key in the development of QB Carson Wentz, who threw for 16,811 yards and 113 TDs from 2016-20. Wentz established several singleseason franchise records during his time in Philadelphia, including in completions (388 in 2019), completion percentage (69,6 pct. in 2018), passing yards (4,039 in 2019) and passing touchdowns (33 in 2017) under Pederson's tutelage. In 2020, Wentz threw for 2,620 yards and 16 TDs while rookie QB Jalen Hurts threw for 1,061 yards and six TDs. The Eagles posted the NFL's third-most sacks (49) with Pro Bowl DE Brandon Graham leading the team with 8.0 sacks.

In 2019, the Eagles claimed their second NFC East division title in Pederson's tenure. Philadelphia made their third straight playoff appearance, posting four consecutive wins against divisional opponents to close the season.

In 2018, the Eagles offense ranked fifth in completions (422), eighth in passing yards (4,524) and eighth in passing yards per game (282.8) while Pederson's defense ranked seventh in rushing defense (1,551), tied for eighth in sacks (44), eighth in first downs allowed (308) and ninth in touchdowns allowed (37).

Pederson directed a historic campaign in 2017, as Philadelphia finished the regular season with a franchise-record-tying 13 wins, earned an NFC East title and the No. 1 seed in the NFC and delivered the first Super Bowl championship in Eagles history. Pederson became the eighth head coach in NFL history to win the Super Bowl in his first two seasons with a team and seventh to win the Super Bowl in his first playoff appearance. In 2017, Wentz earned Associated Press Second-Team AlL-Pro and Pro Bowl honors. From Weeks 1-14 – prior to suffering a season-ending injury – the second-year signal caller led the league in passing TDs (33), had the fourth-highest passer rating (101.9) and threw for the NFL's 10th-most passing yards (3,296).

As a first-year head coach in 2016, the Eagles finished with a 7-9 record while Wentz set Eagles rookie records in passing yards (3,782), completions (379) and passing touchdowns (16). The defense ranked tied for fifth in rushing TDs allowed (10), sixth in first downs allowed (300), tied for ninth in interceptions (16), 10th in passes defensed (77) and 11th in opposing QB passer rating (85.7). Prior to arriving in Philadelphia, Pederson served as the offensive coordinator of the Kansas City Chiefs from 2013-15, helping the team post a 31-17 regular season record over three seasons.

Before joining Kansas City, Pederson coached the quarterbacks in Philadelphia from 2011-12. In his first year in that role, Pederson saw Michael Vick become the second quarterback in NFL history to top the 3,000-yard passing and 500-yard rushing plateaus in consecutive seasons.

A 12-year NFL veteran, Pederson played quarterback for the Green Bay Packers, Miami Dolphins, Philadelphia Eagles and Cleveland Browns after originally being drafted by the Carolina Panthers in the 1995 expansion draft.

The Bellingham, Wash. native attended Northeast Louisiana (now Louisiana Monroe), where he was a three-year starter at quarterback. He finished his career with 6,445 yards and 33 touchdowns on 571-of-1,032 passing.

Pederson and his wife Jeannie, have three sons, Drew, Josh and Joel.





Trent Baalke was hired as the Jaguars general manager on Jan. 21, 2021.

He originally joined the Jaguars in February 2020 as the team's director of player personnel before being named the interim general manager on Nov. 29, 2020.

In his first draft as general manager in Jacksonville, Baalke and the Jaguars selected QB Trevor Lawrence with the first overall selection of the 2021 draft. With the pick, Lawrence became both Baalke and Jacksonville's first-ever number one overall selection. The Clemson product set rookie franchise records in both completions (359) and passing yards (3,641) in his inaugural season with the Jaguars. Lawrence's 359 completions were also second in team history among all passers. Second-round selection CB Tyson Campbell finished his rookie season with 10 passes defensed, good for fifth all-time among rookies in franchise history. Seven of Baalke's nine 2021 draft selections saw playing time during the 2021 season.

Prior to arriving in Jacksonville, Baalke spent 12 seasons with the San Francisco 49ers, rising from the ranks of western region scout (2005-07) to director of player personnel (2008-09) to vice president of player personnel (2010) to general manager (2011-16). He was named Executive of the Year following the 2011 season by the Pro Football Writers of America and Pro Football Weekly after transforming a 6-10 team into a 13-3 team in his first season as general manager with San Francisco.

During Baalke's tenure in the Bay Area, the 49ers appeared in three consecutive NFC Championship games (2011-13) and Super Bowl XLVII, while tallying a 5-3 postseason record. After Baalke began overseeing all player acquisitions in 2010, six acquired players accounted for nine All-Pro selections while eight of those players earned Pro Bowl honors. Overall, the 49ers produced 24 All-Pro selections and 35 Pro Bowl nods from 2010-16.

He spent four years with the Washington Football Team's scouting staff where he served as the college scouting coordinator in his final season. From 2001-03, he served as Washington's national scout. Baalke started his NFL career as a personnel scout with the New York Jets from 1998-2000.

Prior to his NFL career, Baalke worked as a defensive line and strength and conditioning coach at South Dakota State from 1990-95 before working as the athletic director at Shanley High School in Fargo, N.D. in 1996 and 1997. He began his coaching career as a graduate assistant at North Dakota State in 1989 helping the team finish with a 14-0 record and Division II National Championship.

The Rosendale, Wis. native earned a bachelor's degree in health and physical education at Bemidji State (Minn.) where he played outside linebacker and was an All-Northern Sun Conference and All-Midwest Region honoree. He and his wife, Beth, have two daughters, Katy and Cassie.



# **ASSISTANT COACHES**



Press Taylor - Offensive Coordinator NFL Experience: 10 | Jaguars Experience: 1 Last Position: Senior Offensive Assistant (Indianapolis Colts)

Press Taylor is in his first season as the offensive coordinator for the Jacksonville Jaguars in 2022. He spent the 2021 season as a senior offensive assistant with the Colts after spending eight seasons (2013-20) in a variety of roles with the Eagles. Taylor spent the 2013-20 seasons on Philadelphia's coaching staff, including five seasons with Jaguars Head Coach Doug Pederson from 2016-20. Prior to joining Philadelphia, Taylor served as a graduate assistant/quarterbacks coach for two seasons (2011-12) at Tulsa, where he helped the Golden Hurricane win the 2012 Conference USA Championship and Liberty Bowl title after finishing with a 10-3 record.



Mike Caldwell - Defensive Coordinator NFL Experience: 15 | Jaguars Experience: 1 Last Position: Inside Linebackers Coach (Tampa Bay Buccaneers)

Mike Caldwell enters his first season as the defensive coordinator for the Jaguars in 2022. Caldwell spent the last three seasons (2019-21) as the Buccaneers inside linebackers coach. During that span, the Buccaneers led the NFL in rushing defense (82.5 yards per game allowed) and defensive rushing average (3.72 yards per carry), produced the NFL's third-most takeaways (82). An 11-year NFL veteran, Caldwell played with the Cleveland Browns (1993-95), Baltimore Ravens (1996), Arizona Cardinals (1997), Philadelphia Eagles (1998-2001), Chicago Bears (2002) and Carolina Panthers (2003). He attended Middle Tennessee State University, where his collegiate career earned him a spot in the Football Hall of Fame at MTSU.



Heath Farwell - Special Teams Coordinator NFL Experience: 7 | Jaguars Experience: 1 Last Position: Special Teams Coordinator (Buffalo Bills)

Heath Farwell enters his first season with the Jaguars as the team's special teams coordinator. Farwell spent the last three seasons (2019-21) as the Bills special teams coordinator after stops with the Panthers and Seahawks. Farwell brings six years of NFL coaching experience and 10 years as an NFL linebacker, playing for the Minnesota Vikings (2005-10) and Seattle Seahawks (2011-14). He served as the Seahawks special teams captain and won Super Bowl XLVIII during the 2013-14 season. In 2021, Farwell coached K Tyler Bass, who made 28-of-32 field goal attempts, including a 57-yard field goal (tied for seventh-longest in the NFL last season).



**Richard Angulo Tight Ends Coach** 



Phil Rausher Offensive Line Coach



Cody Grimm Safeties Coach



Andrew Breiner Assistant Quarterbacks Coach



Tyler Tettleton Assistant Running Backs Coach



Patrick Reilly Defensive Quality Control Coach



Henry Burris Offensive Quality Control Coach



Todd Washington Assistant Offensive Line Coach



**Rory Segrest** Assistant Defensive Outside Linebackers Line Coach



ASSISTANT COACHES

Jim Bob Cooter Passing Game Coordinator



Nick Williams Offensive Quality Control Coach



**Bill Shuey** Coach



Chris Jackson Wide Receivers Coach



**Brentson Buckner** Defensive Line Coach Defensive Quality Inside Linebackers



**Bob Sutton Deshea Townsend** Senior Defensive Assistant Cornerbacks Coach



Quarterbacks

Coach

Sean Cullina

Passing Game

Coordinator/



**Bernie Parmalee Running Backs** Coach



**Tony Gilbert** Coach



Luke Thompson Assistant Special Teams Coach



3



# FROM PLAYERS TO COACHES


The Jaguars coaching staff consists of 12 former NFL players, including Head Coach Doug Pederson. Seven members of the staff have won Super Bowls and eight coaches have previously coached with Pederson.



DOUG PEDERSON Current Title: Head Coach Playing Position: Quarterback College: Louisiana Monroe Teams: G.B., MIA, PHI, CLE



**MIKE CALDWELL** Current Title: Defensive Coord. Playing Position: Linebacker College: Middle Tennessee State Teams: CLE, BAL, ARI, CHI, CAR



HEATH FARWELL Current Title: Special Teams Coord. Plaiyng Position: Linebacker **College:** San Jose State/San Diego State Teams: MIN. SEA



MIKE MCCOY Curent Title: Quarterbacks Coach Playing Position: Quarterback College: Long Beach State/Utah Teams: DEN, GB, S.F., PHI



CHRIS JACKSON Current Title: Wide Receivers Coach Current Title: Tight Ends Coach Playing Position: Wide Receiver **College:** Orange Coast/Washington State Teams: TEN, GB



**RICHARD ANGULO** Playing Position: Tight End College: Western New Mexico Teams: STL, MIN, JAX



BERNIE PARMALEE Current Title: Running Backs Coach Position: Running Back College: Ball State Teams: MIA, NYJ



TODD WASHINGTON Title: Offensive Line Coach Position: Guard/Center College: Virginia Tech Teams: TB, HOU



**BRENTSON BUCKNER** Title: Defensive Line Coach Position: Defensive Tackle College: Clemson Teams: PIT, CIN, S.F., CAR



Tony Gilbert Title: Linebackers Coach Position: Linebacker College: Georgia Teams: JAX, ATL



CODY GRIMM Title: Safeties Coach Position: Safety College: Virginia Tech Teams: TB



**Deshea Townsend** Title: Passing Game Coordinator/ Cornerbacks Coach Position: Cornerback College: Alabama Teams: PIT, IND



# 2022 DRAFT CLASS

# #44 OLB TRAVON WALKER I RD 1/NO.1



College: Georgia Hometown: Thomaston, Ga. Height: 6-5 Weight: 272

A 2021 CFP National Champion, he appeared in 36 games with 15 starts during his three-year career at Georgia. He recorded 65 total tackles, including 13 tackles for loss, 9.5 sacks, four passes defensed, two fumbles recovered and one forced fumble.

# <u>#33 LB DEVIN LLOYD I RD 1/NO.27</u>



College: Utah Hometown: Chula Vista, Calif. Height: 6-3 Weight: 235

Lloyd has earned 10 career All-America honors, becoming Utah's 10th consensus All-American. He finished the 2021 season ranking third nationally in tackles for loss per game (1.6). He is also a twotime Butkus Award finalist.

# #79 OL LUKE FORTNER I RD 3/NO.65



College: Kentucky Hometown: Sylvania, Ohio Height: 6-4 Weight: 307

Played in 55 career games at Kentucky with 36 consecutive starts. Played right guard and center for the Wildcats and was a component of an OL unit that earned the Joe Moore Award, recognizing the nation's top offensive line.

# <u>#48 lb chad mu</u>ma i rd 3/NO.70



College: Wyoming Hometown: Lone Tree, Colo. Height: 6-3 Weight: 239

In 2021, Muma, a 2021 Second Team All-American, ranked third in the nation in solo tackles (6.5 per game) and fourth in the nation in total tackles (10.9 per game). He was also tied for second in the country with INTs returned for TDs (2).

# #24 RB SNOOP CONNER I RD 5/NO.154



College: Mississippi Hometown: Hattiesburg, Miss. Height: 5-10 Weight: 222

Recorded 304 rushes for 1,580 yards and 12 TDs through his three-year career at Ole Miss. Conner also caught 32 passes for 225 yards. In 2021, he ranked third in the SEC and No. 24 nationally in rushing TDs (13).

# <u>#34 CB Gregory Ju</u>nior I RD 5/NO. 197



College: Ouachita Baptist Hometown: Crossett, Ark. Height: 6-0 Weight: 190

Through four seasons with the Ouachita Baptist Tigers, Junior played in 33 games and recorded 128 tackles, including 5.5 tackles for loss, and he also had one INT. In his final season with the Tigers, he earned all-conference honors.

# #30 CB MONTARIC BROWN I RD 7/NO.222



College: Arkansas Hometown: Ashdown, Ark. Height: 6-0 Weight: 190

A 2021 All-SEC First Team defensive back, Brown led the conference with five interceptions. He started in all 13 games for the Razorbacks and tallied 54 total tackles.

# NOTE THE QUOTE: ON THE 2022 DRAFT CLASS

"These are really good young men that are going to represent the community very well and we're looking forward to having them as members of the team."

- General Manager Trent Baalke



# **2022 KEY FREE AGENT ADDITIONS**

# <u>#17 TE Evan Engram</u>



College: Ole Miss Hometown: Powder Springs, Ga. Height: 6-3 Weight: 240


The Jaguars signed Engram after five seasons with the New York Giants. In 2021, Engram appeared in 15 contests and posted 46 catches for 408 yards and 3 TDs. In his five seasons in the NFL, Engram has 262 catches, 2,828 receiving yards and 16 TDs.



**#13 WR Christian Kirk** 

College: Texas A&M Hometown: Scottsdale, Ariz. Height: 5-11 Weight: 200

In 2021, Kirk appeared in every game and started in 11 for the Arizona Cardinals, leading the team in receptions (77), receiving yards (982) and targets (103). In his fouryear career he has 236 receptions for 2,902 yards and 17 TDs.



# **#54 LB Foyesade Oluokun**

College: Yale Hometown: St. Louis, Mo. Height: 6-2 Weight: 215

In 2021, playing for the Atlanta Falcons, Oluokun started all 17 games totaling an NFL-leading 192 total tackles (102 solo) 2.0 sacks, and one forced fumble. He also set new career highs in passes defensed (six) and interceptions (three).

# **#94 DL Folorunso Fatukasi**

College: Connecticut Hometown: Far Rockaway, N.Y. Height: 6-4 Weight: 318

In 2021, Fatuaksi started 15 games for the Jets and ended the season with 45 total tackles (25 solo), including five tackles for loss, and five QB hits. He also set a new career-high with 15 QB pressures.

# **#7 WR ZAY JONES**



College: East Carolina Hometown: Austin, Texas Height: 6-2 Weight: 200


Last season, Jones appeared in all 17 games with the Raiders and made nine starts, compiling 47 receptions for 546 yards and one TD. He finished third on the team in receptions (47) and fourth in receiving yards (546).



# **#68 OL BRANDON SCHERFF**

College: Iowa Hometown: Denison, Iowa Height: 6-5 Weight: 315

In seven seasons in the NFL, Scherff has been selected to the Pro Bowl five times including the last three seasons. In 2020, he was named AP First Team All-Pro. His 86.4 Pro Football Focus grade was fourth among guards in the NFL in 2021.



# **#21 CB DARIOUS WILLIAMS**

College: Alabama-Birmingham Hometown: Jacksonville, Fla. Height: 5-9 Weight: 187

In 2021, Williams appeared in 14 games and posted 71 total tackles, nine passes defensed and one fumble recovery. The Jacksonville native went to high school at Creekside High School, graduating in 2013.



# #49 DL ARDEN KEY

College: LSU Hometown: College Park, Ga. Height: 6-5 Weight: 240

In 2021, Key appeared in all 17 games and totaled 22 tackles and a caree-high 6.5 sacks while playing for the 49ers. He also set new career highs in tackles for loss (five) and QB hits (17).



# TOP OF HIS CLASS

QB Trevor Lawrence completed 359-of-602 passes for 3,641 yards and 12 TDs in 2021. Lawrence's 359 completions were the most among NFL rookie quarterbacks last season.

### **COMPLETIONS, ROOKIE QUARTERBACKS, 2021**

RK.	PLAYER (TEAM)	COMPLETIONS
1.	QB Trevor Lawrence (JAX)	359
2.	QB Mac Jones (N.E.)	352
3.	QB Davis Mills (HOU)	263
4.	QB Zach Wilson (NYJ)	213
5.	QB Justin Fields (CHI)	159

Lawrence's 3,641 yards last season were the second-most among rookie quarterbacks.

### PASSING YARDS, ROOKIE QUARTERBACKS, 2021

RK.	PLAYER (TEAM)	PASS YARDS
1.	QB Mac Jones (N.E.)	3,801
2.	QB Trevor Lawrence (JAX)	3,641
3.	QB Davis Mills (HOU)	2,664
4.	QB Zach Wilson (NYJ)	2,334
5.	QB Justin Fields (CHI)	1,870

# **66 77** Note the quote: on trevor lawrence

"Once we hit the field, he's locked in and he's making sure we're on point with everything. The great thing about him and what I think is important is the open-minded communication between him and us receivers and the tight ends. If he sees something, immediately after the play he's coming up to us, we're talking it through and making sure we're getting it right. That's the kind of things you want to see from your quarterback and having that communication and getting better."

- Wide Receiver Christian Kirk

Lawrence recorded 73 rush attempts for 334 yards and two touchdowns during his rookie season. His 334 rushing yards were the second-most among NFL rookie quarterbacks last season.

## **RUSHING YARDS, ROOKIE QUARTERBACKS, 2021**

RK.	PLAYER (TEAM)	ATTEMPTS	RUSH YDS
1.	QB Justin Fields (CHI)	72	420
2.	QB Trevor Lawrence (JAX)	73	334
3.	QB Zach Wilson (NYJ)	29	185
4.	QB Trey Lance (S.F.)	38	168
5.	QB Mac Jones (N.E.)	44	129



# TREVOR IN THE RECORD BOOKS

QB Trevor Lawrence completed 359 passes for 3,641 yards last season, both of which stand as franchise rookie records.

#### PASSING YARDS, ROOKIE QUARTERBACKS, FRANCHISE HISTORY

RK.	PLAYER	PASSING YDS
1.	QB Trevor Lawrence (2021)	3,641
2.	QB Gardner Minshew II (2019)	3,271
3.	QB Blake Bortles (2014)	2,908
4.	QB Byron Leftwich (2003)	2,819
5.	QB Blaine Gabbert (2011)	2,214

#### COMPLETIONS, ROOKIE QUARTERBACKS, FRANCHISE HISTORY

PLAYER	COMPLETIONS
QB Trevor Lawrence (2021)	359
QB Gardner Minshew II (2019)	285
QB Blake Bortles (2014)	280
QB Byron Leftwich (2003)	239
QB Blaine Gabbert (2011)	210
	PLAYER QB Trevor Lawrence (2021) QB Gardner Minshew II (2019) QB Blake Bortles (2014) QB Byron Leftwich (2003) QB Blaine Gabbert (2011)

Lawrence's 359 completions last season were the second-most by any Jaguars player in a single season.

#### COMPLETIONS, SINGLE SEASON, FRANCHISE HISTORY

RK.	PLAYER	COMPLETIONS
1.	QB Blake Bortles (2016)	368
2.	QB Trevor Lawrence (2021)	359
3.	QB Blake Bortles (2015)	355
4.	QB Mark Brunell (1996)	353
5.	QB David Garrrard (2008)	335



# **14 99** NOTE THE QUOTE: ON TREVOR LAWRENCE

"That's the goal, to make a significant jump in year two. I think building off of last year, the fact that he played the entire season, we can build off that and really expect a sky's the limit the mentality with him. He's in the same frame of mind as well. He wants to take that next step, not only in his growth but leading this football team."

- Head Coach Doug Pedeson



## **KING JAMES**

RB James Robinson gained a team-high 989 scrimmage yards and eight TDs in 2021.

In his first two seasons in the NFL, he has posted 2,403 scrimmage yards and 1,837 rushing yards, which both stand as the third-most in franchise history through a player's first 28 games.

#### SCRIMMAGE YARDS, FIRST 28 CAREER GAMES, FRANCHISE HISTORY

RK.	PLAYER (YEARS)	RUSH	RECEIVING	SCRIMMAGE
1.	RB Leonard Fournette (2017-19)	2,194	690	2,884
2.	RB Fred Taylor (1998-99)	2,090	563	2,653
3.	RB James Robinson (2020-21)	1,837	566	2,403
4.	RB Maurice Jones-Drew (2006-07)	1,572	696	2,268
5.	WR Allen Robinson (2014-15)	0	2,074	2,074

### J-ROB'S JOURNEY

Robinson rushed for eight TDs and became the fourth undrafted player in the common-draft era to rush for at least 15 TDs in his first two seasons, joining RBs Arian Foster, Kevin Mack and Phillip Lindsay.

### RUSHING TOUCHDOWNS, UNDRAFTED RUNNING BACKS, FIRST TWO SEASONS, COMMON-DRAFT ERA, NFL

YEARS	GAMES	RUSH TDS
2009-10	22	19
1985-86	28	17
2018-19	31	16
2020-21	28	15
	2009-10 1985-86 2018-19	2009-10 22 1985-86 28 2018-19 31

### MAGNIFCENT MARVIN

WR Marvin Jones Jr. caught a team-high 73 passes for 832 yards and four TDs last season. Jones 114 consecutive games with at least one reception is the fifth-longest active streak in the NFL.

#### MOST CONSECUTIVE GAMES WITH A RECEPTION, ACTIVE STREAKS, NFL

RK.	PLAYER (TEAMS)	YEAR (S)	GAMES
1.	WR Antonio Brown (PIT/N.E./T.B.)	2010-22	143
2.	WR DeAndre Hopkins (HOU/ARI)	2013-21	136
3.	TE Travis Kelce (K.C.)	2014-22	126
4.	WR Jarvis Landry (CLE)	2014-22	123
5.	WR Marvin Jones Jr. (CIN/DET/JAX)	2013-22	114

During Jones' 114-game streak, has recorded 478 receptions for 6,611 yards and 54 TDs. Jones has caught passes from seven different quarterbacks, including 73 from QB Trevor Lawrence.

### MARVIN JONES JR., OCT. 6, 2013-JAN. 9, 2022, RECEPTIONS BY QUARTERBACK

QUARTERBACK	TEAM (YEAR)	COMPLETIONS TO JONES
Trevor Lawrence	Jacksonville (2021)	73
Chase Daniel	Detroit (2020)	13
Jeff Driskel	Detroit (2020)	14
David Blough	Detroit (2019)	6
Matthew Stafford	Detroit (2016-20)	263
A.J. McCarron	Cincinnati (2015)	18
Andy Dalton	Cincinnati (2013-15)	91

## MODEL OF CONSISTENCY

WR Marvin Jones Jr. posted a team-leading 832 receiving yards in 2021, marking his eighth consecutive season with 500-plus yards. Jones eight consecutive seasons with 500-plus yards are tied for the sixth-longest active streak in the NFL.

#### CONSECUTIVE SEASONS WITH 500+ RECEIVING YARDS, ACTIVE STREAKS, NFL

RK.	PLAYER (TEAMS)	SEASONS
1.	WR Emmanuel Sanders (PIT/N.O./BUF/DEN/S.F.)	10
	WR A.J. Green (CIN/ARI)	10
3.	WR Robert Woods (TEN/LAR/BUF)	9
	WR DeAndre Hopkins (ARI/HOU)	9
5.	WR Marvin Jones Jr. (CIN/DET/JAX)	8

Four other players



**EAZY E** TE Evan Engram ranks sixth in receptions (262) and fourth in yards after catch (1,398) among all tight ends in the NFL since 2017. Engram signed with Jacksonville as an unrestricted free agent in March.

#### MOST RECEPTIONS, 2017-21 TIGHT ENDS, NFL

RK.	PLAYER (TEAMS)	RECEPTIONS
1.	TE Travis Kelce (K.C.)	480
2.	TE Zach Ertz (PHI/ARI)	388
3.	TE George Kittle (S.F.)	335
4.	TE Austin Hooper (ATL/CLE)	279
5.	TE Mark Andrews (BAL)	263
6.	TE Evan Engram (NYG)	262

#### MOST YARDS AFTER CATCH, 2017-21 TIGHT ENDS, NFL

RK.	PLAYER	YDS AFTER CATCH
1.	TE Travis Kelce (K.C.)	2,567
2.	TE George Kittle (S.F.)	2,527
3.	TE Darren Waller (LV)	1,486
4.	TE Evan Engram (NYG	1,398
5.	TE Zach Ertz (PHI/ARI)	1,321
6.	TE Tyler Higbee (LAR)	1,154



## **CAMPBELL'S COVERAGE**

CB Tyson Campbell recorded 73 tackles, ten passes defensed and two interceptions last season. Campbell was one of five rookie cornerbacks in the NFL to record at least two INTs last season. He also finished tied for third in INTs among rookie cornerbacks.

### **ROOKIE CORNERBACKS WITH 2+ INTS, NFL, 2021**

RK.	PLAYER (TEAM)	INTS
1.	CB Patrick Surtain II (DEN)	4
2.	CB Paulson Adebo (N.O.)	3
3.	CB Tyson Campbell (JAX)	2
	CB Brandin Echols (NYJ)	2
	CB Asante Samuel Jr. (LAC)	2

Campbell's ten passes defensed last season ranked in the top five among NFL rookies and was tied for the fourth-most by any Jaguars player through their first 15 career games.

#### PASSES DEFENSED, ROOKIES, NFL, 2021

RK.	PLAYER (TEAM)	PASSES DEFENSED
1	CB Eric Stokes (G.B.)	14
2.	CB Patrick Surtain II (DEN)	14
3.	CB Asante Samuel Jr. (LAC)	11
4.	CB Tyson Campbell (JAX)	10
5.	S Jevon Holland (MIA)	10

#### PASSES DEFENSED, ROOKIES, FRANCHISE HISTORY

RK.	PLAYER	INTS	PASSES DEFENSED
1.	CB Jalen Ramsey (2016)	2	14
2.	CB Fernando Bryant (1999)	2	13
3.	CB Derek Cox	4	11
4.	S Reggie Nelson (2007)	5	11
5.	CB Tyson Campbell (2021)	2	10

# **66 77** NOTE THE QUOTE: TYSON CAMPBELL

"Tyson is really beginning to come into his own as a corner in this league. He's long and lanky and can run. He's another one of those young players that the more reps and more time on the grass, is just going to make him a better football player. He's young, energetic, he's also becoming a leader on that side of the ball. That's good to see."

- Head Coach Doug Pederson



## **TRIPLE THREAT**

In 2021, WR Jamal Agnew joined RB Maurice Jones-Drew as the only players in franchise history to record a rushing TD, receiving TD and kick return TD in the same season.

#### RUSHING TD, RECEIVING TD AND KICK RETURN TD, SINGLE SEASON, FRANCHISE HISTORY

PLAYER (TEAM)	RUSHING TD	<b>RECEIVING TD</b>	KR TD
WR Jamal Agnew (2021)	1	1	1
RB Maurice Jones-Drew (2006)	13	2	1

Agnew became the fifth player in NFL history to record a rushing TD, receiving TD, field goal return TD and kick return TD in the same season. He was the first to do so since WR Devin Hester in 2006.

# HOUSE CALL JAMAL

Agnew became the second player in franchise history to win AFC Special Teams Player of the Month after earning the honor for his performance in September 2021. Agnew posted two special teams return TDs: a 102-yard kickoff return against Denver in Week 2 and a 109-yard score on a failed field goal in Week 3 against Arizona. His heroics against the Cardinals marked the longest play in franchise history, surpassing his 102-yard return the week prior. Since 2017, Agnew leads the NFL in special teams return TDs.

# SPECIAL TEAMS RETURN TDs, 2017-21

RK.	PLAYER (TEAM)	PR TD	KR TD	TOTAL
1.	WR Jamal Agnew (JAX)	4	2	7*
2.	WR Jakeem Grant (MIA, CHI)	2	3	5
3.	RB Cordarrelle Patterson (OAK/N.E./CHI/ATL)	0	3	3

\* One missed field goal returned for a TD

#### LONGEST SCORING PLAYS, FRANCHISE HISTORY

RK.	PLAYER	GAME	YARDS
1.	WR Jamal Agnew	9/26/21 vs. ARI	109 (TD)
2.	WR Jamal Agnew	9/19/21 vs. DEN	102 (TD)
3.	WR Marqise Lee	12/18/16 at HOU	100 (TD)
	RB Maurice Jones-Drew	11/4/07 at N.O.	100 (TD)

# **14 77** NOTE THE QUOTE: ON JAMAL AGNEW

"Jamal Agnew is an absolute beast. This dude makes play after play. He is the returner, he is out there taking field goals to the crib and now he catches as a wide receiver. He could play running back too if he wanted to. Shoutout to Jamal Agnew, he is the ultimate X-factor."

- NFL analyst/former WR Nate Burleson





# AFC DEFENSIVE PLAYER OF THE WEEK

After the Jaguars defeated the Bills in Week 9 last season, DE/OLB Josh Allen became the 17th player in franchise history to win AFC Defensive Player of the Week honors.

Allen sacked Bills QB Josh Allen, marking the first time a player sacked a QB with the same first and last name in NFL history. Allen finished the game with a career-high eight total tackles, including two tackles for loss and 1.0 sack. Allen also recorded the first INT of his career and a fumble recovery, becoming the second defensive lineman in franchise history to post at least 1.0 sack, one INT and one fumble recovery in the same game (DE Tony Brackens).

#### ONE INT, ONE FUMBLE RECOVERY AND 1.0 SACK, SAME GAME, FRANCHISE HISTORY

PLAYER	GAME
DE/OLB Josh Allen	11/7/21 vs. BUF
DE Tony Brackens	11/28/99 at BAL

Allen was the only player in the NFL last season to record one fumble recovery, one INT and 1.0 sack in the same game.

# JOSHIN' AROUND

DE/OLB Josh Allen has recorded 20.5 sacks in 40 career games, the second-most among all players in franchise history through their first 40 games. He recorded a team-leading 7.5 sacks in 2021, including 2.0 in Jacksonville's Week 18 win against Indianapolis.

#### SACKS, FIRST 40 GAMES, FRANCHISE HISTORY

RK.	PLAYER	SACKS
1.	DE Yannick Ngakoue (2016-17)	25.0
2.	DE/OLB <b>Josh Allen</b> (2019-21)	20.5
3.	DE Tony Brackens (1996-97)	17.0
4.	DE Bobby McCray (2004-06)	15.0
5.	DE Jeremy Mincey (2007-11)	15.0

Allen's 20.5 sacks since his rookie year rank in the top five among the 2019 NFL draft class.

#### SACKS, 2019 DRAFT CLASS

RK.	PLAYER (TEAM)	GAMES	SACKS
1.	DE Brian Burns (CAR)	48	25.5
2.	DE Maxx Crosby (L.V.)	49	25.0
3.	DE Nick Bosa (S.F.)	35	24.5




## FOYELICIOUS

Last season, LB Foye Oluokun led the NFL in total tackles with 192. The fifth-year veteran also set new single-season career-highs in passes defensed (six) and interceptions (three).

### TOTAL TACKLES NFL, 2021

RK.	PLAYER (TEAM)	GAMES	TACKLES
1.	LB Foyesade Oluokun (ATL)	17	192
2.	LB Jordyn Brooks (SEA)	17	183
3.	LB Bobby Wagner (SEA)	16	170
4.	LB C.J. Mosley (NYJ)	16	168
5.	LB Roquan Smith (CHI)	17	163



## COOKE'S CORNER

P Logan Cooke punted 64 times last season for a 43.6 net punting average, the second-highest in the NFL.

# NET PUNTING AVERAGE (MIN. 35 PUNTS), 2021, NFL

RK.	PLAYER (TEAM(S))	PUNTS	NET AVG.
1.	P Bryan Anger (DAL)	65	44.6
2.	P Logan Cooke (JAX)	64	43.6
3.	P Sam Martin (DEN)	67	42.8
4.	P Johnny Hecker (LAR)	51	42.6
5.	P A.J. Cole (L.V.)	64	42.5

Since net punting began being tracked in 1976, Cooke's 43.1 career net punting average is the highest in NFL history (min. 250 punts).

#### NET PUNTING AVERAGE, (MIN. 250 PUNTS) 1976-2021, NFL

RK.	PLAYER (TEAM, YEARS)	PUNTS	NET AVG.
1.	P Logan Cooke (JAX, 2018-21)	281	43.1
2.	P Johnny Hekker (STL/LAR, 2012-21)	727	42.9
3.	P Michael Dickson (SEA, 2018-21)	296	42.3
4.	P Cameron Johnston (HOU, 2018-21)	291	41.8
5.	P Thomas Morstead (N.O./NYJ/ATL, 2009-20)	737	41.6

Cooke's career 43.1 net punting average is the highest mark in franchise history among players with at least 50 punts.



# **PLAYER SNAPSHOTS**

# QUARTERBACKS (4)

**#3 C.J. Beathard** - Completed 6 of 10 passes for 52 yards against the Steelers and rushed for one touchdown... Threw for 34 yards and completed 4 of 7 passes against the Browns... Did not play in the Hall of Fame game against Las Vegas... Beathard is in his second season with the Jaguars and appeared in two games last season

**#16 Trevor Lawrence** - Completed 14 of 21 passes for 133 yards against the Steelers last week... Completed 6 of 12 passes for 95 yards and one touchdown in his preseason debut against the Browns... Did not play in the Hall of Fame game against Las Vegas... Lawrence completed 359 passes on 602 attempts for 3,641 yards and 12 TDs in his rookie season in 2021

**#6** Jake Luton - Luton started preseason game one against the Raiders and completed 10 passes on 17 attempts for 94 yards.... He was signed by the Jaguars on 2/11/22 after spending the 2021 season with the Seahawks and Dolphins

**#4 E.J. Perry** - Completed 6 of 11 passes for 92 yards against the Steelers... Did not play against the Browns... Originally signed by Jacksonville as an undrafted free agent out of Brown... In his senior season, Perry completed 295 passes on 444 attempts for 3,033 yards and 23 touchdowns

# RUNNING BACKS (5)

**#23 Ryquell Armstead** - Rushed for 7 yards on four carries last week against the Steelers... Rushed for 17 yards on five attempts against the Browns... Recorded one rushing attempt for 2 yards and two receptions for 8 yards against the Raiders in the Hall of Fame Game... He was orginally drafted by Jacksonville in the fifth round (140th overall) in the 2019 Draft

**#24 Snoop Conner** - Rushed for 19 yards on seven carries last week against the Steelers... Rushed for 21 yards against the Browns... Started at running back and had four carries for 10 yards, also had one reception for 6 yards against the Raiders... Conner was selected in the fifth round (154th overall) of the 2022 Draft out of Ole Miss

**#1 Travis Etienne Jr.** - Started at running back and rushed for 29 yards on eight carries against the Steelers... Started at running back and rushed nine times for 23 yards and caught one pass for 10 yards against the Browns... Did not play in the Hall of Fame game against the Raiders... Etienne missed the entire 2021 season with a foot injury

**#25 James Robinson** - Did not play against the Steelers, Browns or Raiders... In 2021, Robinson led the Jaguars in rushing yards (767) and TDs (8)

**#36 Mekhi Sargent** - Rushed for 12 yards on six carries against the Steelers... Rushed for 5 yards on two carries against Cleveland... Saw action at running back and on special teams against the Raiders.... Sargent led the team in rushing with 22 yards on five attempts... He also posted five receptions for 37 yards... Claimed off of waivers from the L.A. Rams on 12/27/21

## WIDE RECEIVERS (10)

**#39 Jamal Agnew** - Caught one pass for 6 yards in his preseason debut against the Steelers... Did not play against the Browns or Raiders... Agnew saw action in 10 games in 2021 and caught 24 passes for 229 yards and one touchdown and recorded seven rushes for 111 yards and a touchdown... He also returned 22 kicks for 525 yards and one touchdown

**#80 Kevin Austin Jr.** - Caught one pass for 21 yards last week against the Steelers... Played wide receiver against the Browns... Saw action at wide receiver in his first NFL preseason game against the Raiders in the Hall of Fame game... In his final season at Notre Dame in 2021, Ausitn posted 48 receptions for 888 yards and 7 TDs

**#88 Jeff Cotton Jr.** - Caught one pass for 14 yards against the Steelers... Saw action at wide receiver against the Browns and Raiders... Cotton spent the 2021 season the Jaguars practice squad

**#81 Willie Johnson** - Saw action at wide receiver against the Browns and Steelers... Johnson made his NFL preseason debut against the Raiders at wide receiver and punt returner... He recorded two receptions for 41 yards and returned two punts for 13 yards... At Marshall last season, Johnson had 32 receptions for 625 yards and three TDs

# WIDE RECEIVERS (10)

**#83 Tim Jones** - Had five receptions for a team-leading 70 yards against the Steelers... Had five receptions for 42 yards against the Browns... Saw action at wide receiver and on special teams against the Raiders in the Hall of Fame Game and recorded one reception for 4 yards... Jones spent the 2021 season on Jacksonville's practice squad

**#11 Marvin Jones Jr.** - Started at wide receiver and caught three passes for 40 yards against the Steelers... Started at wide receiver against the Browns... Did not play in the Hall of Fame game... In 2021, Jones led the Jaguars in receptions (73) and receiving yards (832)

**#7 Zay Jones** - Started at wide receiver and had one reception for 12 yards last week against the Steelers... Started at wide receiver and had two receptions for a team-leading 47 yards against the Browns... Did not play versus the Raiders... Jones finished the 2021 season with 47 receptions for 546 yards and one TD for Las Vegas... Signed with Jacksonville as a unrestricted free agent on 3/16/22

**#13 Christian Kirk** - Made his preseason debut with the Jaguars and made five receptions for 54 yards against the Steelers... Did not play against the Browns or Raiders... In 2021, Kirk set new career highs in receptions (77) and receiving yards (982)... Jacksonville signed Kirk as an unrestricted free agent on 3/16/22

**#10 Laviska Shenault Jr.** - Had one reception for 6 yards in his preseason debut against the Steelers... Did not play versus Cleveland or Las Vegas... In 2021, Shenault set a new career-high with 63 receptions in 16 games (10 starts)

**#18 Laquon Treadwell** - Had one reception for 7 yards last week against Pittsburgh... Started against the Browns and made two receptions for 27 yards... Started at wide receiver against the Raiders... Posted one reception for 3 yards... Treadwell had 33 receptions for 434 yards and 1 TD for the Jaguars in 2021

## TIGHT ENDS (5)

**#85 Dan Arnold** - Saw action at tight end against the Steelers and caught two passes for 22 yards... Saw action at tight end against the Browns... Started at tight end in the Hall of Fame Game... In eight games with Jacksonville in 2021, Arnold had 28 receptions for 324 yards

**#89 Luke Farrell** - Saw action at tight end last week against the Steelers... Had two receptions for 18 yards against the Browns... Started at tight end against Las Vegas and had three receptios for a team-leading 43 yards... In his rookie season in 2021, Farrell had seven receptions for 56 yards in 15 games

**#17 Evan Engram** - Started at tight end and had one reception for 2 yards against the Steelers... Had a 9-yard touchdown reception against the Browns... Did not play against the Raiders... Since 2017, Engram ranks sixth in NFL in receptions (262) and fourth in yards after catch (1,328) among tight ends

**#84 Chris Manhertz** - Had one reception for 3 yards against Pittsburgh... Started at tight end and had one reception for 10 yards against the Browns... Did not play at Las Vegas... Manhertz caught Trevor Lawrence's first career TD pass last season in Week 1 in 2021

**#86 Gerrit Prince** - Had one reception for 4 yards against Pittsburgh... Had three recpetions for 30 yards against the Browns... Saw action at tight end in his NFL preseason debut... Prince posted 36 receptions for 699 yards and 10 TDs last year at Alabama Birmingham

## OFFENSIVE LINE (14)

**#78 Ben Bartch** - Started at left guard and played 40 snaps last week against the Steelers... Saw action in against Cleveland and played 26 snaps... Started at left guard against the Raiders... Appeared in 15 games and made 11 starts in 2021

**#64 Coy Cronk** - Saw action last week against the Steelers and played 36 snaps at offensive tackle... Saw action at offensive tackle against the Browns and played 24 snaps ... Saw action along the offensive line... Cronk spent the majority of the 2021 season on the Jaguars' practice squad

**#77 Nick Ford** - Saw action on the offensive line last week against Pittsburgh and played 15 snaps... Saw action against the Browns and played 23 snaps... Saw action on the offensive line in his NFL preseason debut... Ford started 40 games in four seasons at the University of Utah



# **PLAYER SNAPSHOTS**

# OFFENSIVE LINE (14)

**#79 Luke Fortner** - Started at center against the Steelers and played 40 snaps... Started at center against the Browns... Started at center in his NFL preseason debut in the Hall of Fame Game against the Raiders... Drafted in the third round (65th overall) in the 2022 draft

**#72 Walker Little** - Played 22 snaps on the offensive line last week against the Steelers... Saw action on the offensive line against the Browns and played 24 snaps... Started at right tackle against Las Vegas... Appeared in nine games making three starts in 2021

**#67 Wes Martin** - Saw action at guard last week against the Steelers... Saw action at guard last week and played 26 snaps... Started at right guard against the Raiders... Spent the 2021 season with New York and Washington

**#62 KC McDermott** - Played 21 snaps on the offensive line last week against the Steelers... Saw action on the offensive line against the Browns... Saw action along the offensive line in the Hall of Fame game... Appeared in nine games and made one start last season

**#76 Will Richardson Jr.** - Did not play last week due to injury... Saw action on the offensive line against the Browns... Left the game early with an ankle injury... Started at left tackle against the Raiders... Played in 13 games and made two starts for the Jaguars in 2021

**#74 Cam Robinson** - Started at left tackle last week against the Steelers... Started at left tackle against Cleveland and played 25 snaps.... Did not play the previous week against Las Vegas... Robinson started 14 games for Jacksonville last season

**#68 Brandon Scherff** - Started at right guard and played 40 snaps last week against the Steelers... Started at right guard against the Browns... Did not play in the Hall of Fame game.... Scherff signed with the Jaguars on 3/16/22 after seven seasons with the Washington Commanders

**#69 Tyler Shatley** - Saw action on the offensive line and played 36 snaps last week against Pittsburgh... Started at left guard against the Browns... Did not play against the Raiders... Shatley played in all 17 games last season making eight starts... He is the longest tenured player on the team

**#75** Jawaan Taylor - Started at right tackle and played 24 snaps against the Steelers... Started at right tackle against the Browns and played 27 snaps in his preseason debut... Did not play against the Raiders due to injury.... Has not missed a snap in three seasons with the Jaguars

**#73 Badara Traore** - Did not play against the Steelers or Browns due to injury... Saw action at left tackle last week against Las Vegas... Traore spent the 2021 season on the Jaguars practice squad

**#60 Darryl Williams** - Played 21 snaps on the offensive line last week against the Steelers... Played center and tied a team-high with 49 snaps against Cleveland... Saw action on the offensive line against the Raiders... Spent last season on the Chiefs practice squad

## DEFENSIVE LINE (10)

**#93 Israel Antwine** - Assisted on one tackle last week against Pittsburgh... Saw action on the defensive line against the Browns... Posted 1.0 sack and two total tackles against Las Vegas... Played college football at Oklahoma State

**#94 Folorunso Fatukasi** - Started at defensive tackle and assisted on one tackle last week against the Steelers... Started at defensive tackle against the Browns... Did not play against the Raiders... In 2021, started 15 games for the Jets and registered a single-season career high 15 quarterback pressures

**#96 Adam Gotsis** - Saw action on the defensive line and had one tackle against the Steelers... Saw action on the defensive line and had three tackles including one tackle for loss against the Browns... Started on the defensive line and had one tackle against the Raiders... Started three games for the Jaguars in 2021 making 27 total tackles (20 solo), 3.0 sacks, and seven QB hits

**#52 DaVon Hamilton** - Started at defensive tackle and assisted on one tackle against the Steelers... Started at defensive tackle against the Browns... Saw action at defensive tackle against the Raiders... Finished last season with 46 total tackles

# **DEFENSIVE LINE (10)**

**#49 Arden Key** - Made one tackle and one sack last week against the Steelers... Saw action on the defensive line against the Browns... Saw action on the defensive line, making two tackles and 2.0 sacks against the Raiders... Appeared in all 17 games and totaled 22 tackles (11 solo) for the 49ers in 2021

**#98 Auzoyah Alufohai** - Saw action along the defensive line against the Steelers and Browns... Spent the 2021 season on the Bears and Packers' practice squad... Alufohai was signed by Jacksonville on 8/10/22

**#95 Roy Robertson-Harris** - Started on the defensive line and assisted on one tackle last week against Pittsburgh... Started on the defensive line and had one tackle against the Browns... Started on the defensive line against the Raiders... Played in 14 games and recorded a career-high 37 tackles and 3.0 sacks for the Jaguars in 2021

**#91 Dawuane Smoot** - Made one tackle last week against the Steelers... Made one tackle against the Browns... Started on the defensive line against the Raiders... Started in 10 games and recorded 36 total tackles, 6.0 sacks, and 16 QB hits in 2021

**#97** Jay Tufele - Saw action on the defensive line against Pittsburgh... Played at defensive tackle and assisted on four tackles against the Browns... Saw action at defensive against Las Vegas making two tackles... Was a fourth-round draft pick (106th overall) by the Jaguars in 2021

**#99 Raequan Williams** - Saw action at defensive tackle last week against Pittsburgh... Played along the defensive line and recorded one tackle against Cleveland... Saw action against the Raiders and posted two tackles and one pass defensed... Signed by Jacksonville on 2/2/22

## LINEBACKERS (13)

**#59 Tyrell Adams** - Assisted on one tackle last week against the Steelers... Played linebacker and special teams against the Browns and posted two tackles and one forced fumble... Saw action at linebacker against the Raiders... Played in five games with San Francisco before joining the Jaguars in 2021

**#41 Josh Allen** - Started at outside linebacker and assisted on one tackle last week against Pittsburgh... Started at outside linebacker and posted one tackle in nine snaps against the Browns... Did not play against the Raiders... Voted team captain in 2020 and 2021... Totaled 71 tackles (46 solo) in 2021

**#56 Rashod Berry** - Recorded one tackle last week against the Steelers... Played linebacker and posted two tackles against Cleveland... Saw action at outside linebacker against the Raiders, making one tackle... Appeared in five games with Detroit in 2021

**#45 K'Lavon Chaisson** - Posted one tackle last week against the Steelers... Saw action at outside linebacker and recorded one tackle and one pass defensed against the Browns... Saw action at outside linebacker vs. Las Vegas... Was a first-round draft pick (20th overall) for the Jaguars in 2020

**#47 De'Shaan Dixon** - Did not play last week against the Steelers due to injury... Played at linebacker and posted one tackle against Cleveland... Saw action at outside linebacker against the Raiders in his preseason debut... Played college football at Norfolk State

**#40 Jamir Jones** - Assisted on one tackle last week against the Steelers... Posted two tackles including one tackle for loss against the Browns... Saw action at outside linebacker against the Raiders... Played 10 games with Los Angeles, three with Pittsburgh and two with Jacksonville in 2021 where he made six total tackles (three solo)

**#33 Devin Lloyd**- Did not play against the Steelers, Browns, or Raiders due to injury... Started 32 games at Utah... Was a first-round draft pick (27th overall) by the Jaguars in 2022

**#55 Grant Morgan** - Did not play against the Steelers... Posted two tackles against Cleveland...Played linebacker against the Raiders and had one tackle and 1.0 sack... In 2021, was Arkansas's first player to ever receive the Burlsworth Trophy for the nation's best player that started his career as a walk-on



# **PLAYER SNAPSHOTS**

# LINEBACKERS (13)

**#48 Chad Muma** - Started at linebacker and recorded four total tackles (one solo) against Pittsburgh... Started at linebacker and had two tackles, including one tackle for loss against the Browns... Started at linebacker against the Raiders and had four total tackles... Muma was drafted in the third round (70th overall) in the 2022 draft

**#54 Foyesade Oluokun** - Started at linebacker and posted three tackles last week against Pittsburgh... Started at linebacker against Cleveland... Did not play against the Raiders... Started all 17 games for the Falcons in 2021 and led the NFL with 192 tackles

**#50 Shaquille Quarterman** - Recorded one tackle last week against the Steelers... Saw action at linebacker against the Browns... Started in the Hall of Fame Game and had three tackles... Appeared in all 17 games for the Jaguars in 2021 and posted 25 total tackles

**#53 Chapelle Russell** - Recorded two tackles last week against the Steelers....Posted one tackle and one fumble recovery against the Browns... Appeared in the Hall of Fame Game and led the Jaguars in tackles with seven... Played in 16 games and posted 14 tackles in 2021

**#44 Travon Walker** - Started at outside linebacker and posted one tackle against the Steelers... Started at linebacker against Cleveland... Started at outside linebacker against the Raiders and recorded one tackle and 1.0 sack... No. 1 overall draft pick in the 2022 NFL Draft

## DEFENSIVE BACKS (17)

**#30 Montaric Brown** - Assisted on one tackle last week against the Steelers... Led the Jaguars in tackles with five against Cleveland... Saw action against the Raiders at cornerback, making two tackles... Started all 13 games his senior year at Arkansas and led the SEC in interceptions (five)

**#32 Tyson Campbell** - Started at cornerback and posted two tackles last week against Pittsburgh... Started at cornerback against the Browns... Started at cornerback against the Raiders and had one tackle... Started in 14 of 15 games played in his rookie season... Led the team with 10 passes defensed

**#38 Andre Cisco** - Started at safety and recorded one tackle last week against Pittsburgh... Started at safety against Cleveland... Started at safety against Las Vegas and had two tackles... Had 21 total tackles in his rookie season with the Jaguars in 2021

**#27 Chris Claybrooks** - Started at cornerback and recorded one tackle against the Steelers... Posted three tackles at cornerback against Cleveland... Saw action at cornerback against the Raiders... Played in 16 games and had two starts, making 22 total tackles in 2021 for the Jaguars

**#22 Xavier Crawford** - Recorded one tackle last week against the Steelers... Recorded one tackle against the Browns... Saw action at defensive back against Las Vegas and made two tackles... Played in 13 games with one start in 2021 for Chicago

**#5 Rudy Ford** - Saw action at safety and assisted on one tackle last week against Pittsburgh... Posted one tackle in 16 defensive snaps against Cleveland... Appeared in the Hall of Fame Game at safety and made one tackle... Started in four games of 15 played in his first season in Jacksonville with 50 total tackles (37 solo)

**#36 Benjie Franklin**- Made one tackle against the Steelers... Saw action at defensive back against Cleveland playing 12 snaps.. Saw action on defense and special teams against the Raiders in the Hall of Fame Game... Played two seasons at Navarro Junior College before transferring to Tarleton State where he finished his senior season with 36 total tackles (32 solo), three interceptions and nine passes defended

**#26 Shaquill Griffin** - Did not play against the Steelers... Started at cornerback against the Browns and had one fumble recovery... Started in the Hall of Fame Game at cornerback against Las Vegas... Was named to the Pro Bowl in 2019 while playing for Seattle... Was voted a team captain for the Jaguars in 2021... Totaled 49 tackles (36 solo)

# DEFENSIVE BACKS (17)

**#37 Tre Herndon** - Recorded two tackles against the Steelers last week... Saw action on defense against Cleveland... Started at cornerback against the Raiders and made three tackles... Appeared in nine games and made three starts in 2021 for the Jaguars, making 17 total tackles including one tackle for loss

**#2 Rayshawn Jenkins** - Started at safety and made one special teams tackle last week against the Steelers... Started at safety and posted one tackle and one forced fumble against Cleveland... Started at safety against the Raiders and had one tackle... Started in 14 games making 66 tackles (49 solo) and was voted a team captain for the 2021 season

**#34 Gregory Junior** - Led the team in tackles (six total, four solo) last week against Pittsburgh... Saw action at cornerback and recorded two tackles, including one tackle for loss against Cleveland... Played cornerback in his preseason debut against Las Vegas... Became the first ever draft pick in the history of Ouachita Baptist University... Totaled 46 tackles (33 solo) in his senior season

**#35 Ayo Oyelola** - Did not play against Pittsburgh or Cleveland... Saw action at safety against the Raiders in the Hall of Fame Game... Attended the University of Nottingham in the United Kingdom... Was selected to participate in the NFL's International Player Pathway Program for the 2022 season

**#29 Brandon Rusnak** - Saw action at defensive back last week against Pittsburgh... Saw action at safety and posted two tackles against Cleveland... Appeared in the Hall of Fame Game against Las Vegas and had one tackle... Was originally signed by Jacksonville as an undrafted rookie in 2019... Saw action on defense and special teams for the Jaguars in 2021

**#20 Daniel Thomas** - Recorded three tackles including one special teams tackle last week against the Steelers... Posted four total tackles in 29 defensive snaps against the Browns... Appeared at safety against the Raiders and made one tackle... Appeared in 16 games and made 24 tackles for the Jaguars in 2021

**#23 Josh Thompson** - Downed a punt inside the 20 last week against the Steelers... Saw action on defense and special teams and recorded one special teams tackle against the Browns... Played cornerback against the Raiders and had one tackle... In his senior year at Texas, was invited to the 2022 Reese's Senior Bowl after he started nine games and recorded 34 tackles (23 solo) and one interception returned for a touchdown

**#21 Darious Williams** - Has not played in the preseason due to injury... Appeared in 14 games (13 starts) and posted 71 total tackles as a member of the Super Bowl LVI champion Los Angeles Rams

**#42 Andrew Wingard** - Saw action at safety last week against the Steelers... Played safety and recorded four total tackles in 13 defensive snaps against the Browns... Appeared in the Hall of Fame Game at safety and had one tackle... Posted 86 total tackles (56 solo) and one interception in 2021 with Jacksonville

# SPECIALISTS (3)

**#9 Logan Cooke** - Punted three times for 151 yards (50.3 avg) with two inside the 20 against the Steelers... Punted three times for 133 yards (44.3 avg) with one punt inside the 20 against Cleveland... Has the highest career net punting average in NFL history with 43.1 (min. 250 punts)... Placed 28 punts inside the 20 in 2021

**#46 Ross Matiscik** - Served as the long snapper last week against Pittsburgh... Served as the long snapper against the Browns and had one special teams tackle... Handled long snapping duties in all 17 games in 2021

# **44 77** NOTE THE QUOTE: ON THE OFFENSE

"There was definitely more good than bad today. Obviously, the end result is not what you want. You want to win the game. But I think there was a lot of good things we did and a lot to learn from. Third down has been something the last two weeks we've done a really good job."

- Quarterback Trevor Lawrence



# **2021 TEAM RANKINGS**

	AMERICAN	FOOTBALL CON				
		OFFENSE			DEFENSE	2100
Poltimore Daviana	TOTAL	RUSH	PASS	TOTAL	RUSH *1	PASS
Baltimore Ravens Buffalo Bills	4	2 5	6 5	13 *1		16 *1
Cincinnati Bengals	6	11	4	9	3	13
Cleveland Browns	10	3	15	3	5	3
Denver Broncos	11	7	10	4	8	4
Houston Texans	16	16	16	15	15	11
Indianapolis Colts	8	*1	14	8	4	10
Jacksonville Jaguars	15	10	12	10	12	9
Kansas City Chiefs	*1	8	2	14	10	14
Las Vegas Raiders	5	13	3	6	9	7
Los Angeles Chargers	2 13	9 15	*1	11 7	14	6
Miami Dolphins New England Patriots	7	6	7	2	11	2
New York Jets	14	12	11	16	13	15
Pittsburgh Steelers	12	14	8	12	16	5
Tennessee Titans	9	4	13	5	2	12
	NATIONAL	FOOTBALL CON	FERENCE			
		OFFENSE			DEFENSE	
Asiana Osadinala	TOTAL	RUSH	PASS	TOTAL	RUSH	PASS
Arizona Cardinals	4	4	5	7	11	4
Atlanta Falcons	14	16	8	13	15	9
Carolina Panthers	15	12	13	*1	10	2
Chicago Bears	12 *1	7	14 2	3 10	12 8	*1 10
Dallas Cowboys Detroit Lions	11	11	2	10	16	10
Green Bay Packers	6	10	4	5	7	5
Los Angeles Rams	5	14	3	9	3	12
Minnesota Vikings	7	9	6	16	14	14
New Orleans Saints	13	8	16	4	2	7
New York Giants	16	13	15	11	13	8
Philadelphia Eagles	8	*1	12	6	6	6
San Francisco 49ers	3	2	7	2	4	3
	_	-	11		9	16
Seattle Seahawks	9	5	11	14	9	10
Seattle Seahawks Tampa Bay Buccaneers	2	5 15	*1	8	*1	11
	2 10	15 6	*1 10		-	
Tampa Bay Buccaneers	2 10	15 6 AL FOOTBALL L	*1 10	8	*1 5	11
Tampa Bay Buccaneers	2 10 NATION	15 6 AL FOOTBALL L OFFENSE	*1 10 EAGUE	8 12	*1 5 DEFENSE	11 15
Tampa Bay Buccaneers Washington Commanders	10 NATION, TOTAL	15 6 AL FOOTBALL L OFFENSE RUSH	*1 10 EAGUE PASS	8 12 TOTAL	*1 5 DEFENSE RUSH	11 15 PASS
Tampa Bay Buccaneers Washington Commanders Arizona Cardinals	2 10 NATION	15 6 AL FOOTBALL L OFFENSE	*1 10 EAGUE	8 12	*1 5 DEFENSE	11 15 PASS 7
Tampa Bay Buccaneers Washington Commanders	2 10 NATION TOTAL 8	15 6 AL FOOTBALL L OFFENSE RUSH 10	*1 10 EAGUE PASS 10	8 12 <b>TOTAL</b> 11	*1 5 DEFENSE RUSH 20	11 15 PASS
Tampa Bay Buccaneers Washington Commanders Arizona Cardinals Atlanta Falcons	2 10 NATION, TOTAL 8 29	15 6 AL FOOTBALL L OFFENSE RUSH 10 31	*1 10 EAGUE PASS 10 16	8 12 <b>TOTAL</b> 11 26	*1 5 DEFENSE RUSH 20 27	11 15 <b>PASS</b> 7 18
Tampa Bay Buccaneers Washington Commanders Arizona Cardinals Atlanta Falcons Baltimore Ravens	2 10 NATION TOTAL 8 29 6	15 6 AL FOOTBALL L OFFENSE RUSH 10 31 3	*1 10 EAGUE PASS 10 16 13	8 12 <b>TOTAL</b> 11 26 25	*1 5 DEFENSE RUSH 20 27 *1	11 15 <b>PASS</b> 7 18 32
Tampa Bay Buccaneers Washington Commanders Arizona Cardinals Atlanta Falcons Baltimore Ravens Buffalo Bills	2 10 NATION, TOTAL 8 29 6 5	15 6 AL FOOTBALL L OFFENSE RUSH 10 31 3 3 6	*1 10 EAGUE PASS 10 16 13 9	8 12 <b>TOTAL</b> 11 26 25 *1	*1 5 DEFENSE RUSH 20 27 *1 13	11 15 <b>PASS</b> 7 18 32 *1
Tampa Bay Buccaneers Washington Commanders Arizona Cardinals Atlanta Falcons Baltimore Ravens Buffalo Bills Carolina Panthers	2 10 NATION TOTAL 8 29 6 5 30 24 13	15 6 AL FOOTBALL L OFFENSE RUSH 10 31 3 6 20 14 23	*1 10 EAGUE PASS 10 16 13 9 29 29 30 7	8 12 <b>TOTAL</b> 11 26 25 *1 2 6 18	*1 5 DEFENSE RUSH 20 27 *1 13 13 18 23 T 5	11 15 <b>PASS</b> 7 18 32 *1 4 3 26
Tampa Bay Buccaneers	2 10 NATION TOTAL 8 29 6 5 30 24 13 18	15 6 AL FOOTBALL L OFFENSE RUSH 10 31 3 6 20 14 23 4	*1 10 EAGUE PASS 10 16 13 9 29 30 7 27	8 12 <b>TOTAL</b> 11 26 25 *1 2 6 18 5	*1 5 DEFENSE RUSH 20 27 *1 13 18 23 T 5 12	11 15 PASS 7 18 32 *1 4 3 26 5
Tampa Bay Buccaneers	2 10 NATION TOTAL 8 29 6 5 30 24 13 18 *1	15 6 AL FOOTBALL L OFFENSE RUSH 10 31 3 6 20 14 23 4 9	*1 10 EAGUE PASS 10 16 13 9 29 29 30 7 27 27 27 2	8 12 TOTAL 11 26 25 *1 2 6 18 5 T 19	*1 5 DEFENSE RUSH 20 27 *1 13 18 23 5 5 12 16	11 15 <b>PASS</b> 7 18 32 *1 4 3 26 5 20
Tampa Bay Buccaneers	2 10 NATION. TOTAL 8 29 6 5 30 24 13 18 *1 19	15 6 AL FOOTBALL L OFFENSE RUSH 10 31 3 6 20 14 23 4 9 13	*1 10 EAGUE PASS 10 16 13 9 29 30 7 27 27 27 2 19	8 12 TOTAL 11 26 25 *1 25 *1 2 6 18 5 7 19 8	*1 5 DEFENSE RUSH 20 27 *1 13 18 23 T 5 12 16 15	11 15 <b>PASS</b> 7 18 32 *1 4 3 26 5 20 8
Tampa Bay Buccaneers	2 10 NATION. TOTAL 8 29 6 5 30 24 13 18 *1 19 22	15 6 AL FOOTBALL L OFFENSE RUSH 10 31 3 6 20 14 23 4 9 13 19	*1 10 EAGUE PASS 10 16 13 9 29 30 7 29 30 7 7 27 2 2 19 18	8 12 <b>TOTAL</b> 11 26 25 *1 2 6 18 5 T 19 8 29	*1 5 DEFENSE RUSH 20 27 *1 13 18 23 T 5 12 16 15 28	11 15 <b>PASS</b> 7 18 32 *1 4 3 26 5 20 8 20 8 24
Tampa Bay Buccaneers	2 10 NATION. TOTAL 8 29 6 5 30 24 13 18 *1 19 22 10	15 6 AL FOOTBALL L OFFENSE RUSH 10 31 3 6 20 14 23 4 9 13 19 18	*1 10 EAGUE PASS 10 16 13 9 29 30 7 27 27 27 27 2 19 18 8	8 12 TOTAL 11 26 25 *1 2 5 *1 2 6 18 5 T 19 8 29 9	*1 5 DEFENSE RUSH 20 27 *1 13 18 23 T 5 12 16 15 28 11	11 15 <b>PASS</b> 7 18 32 *1 4 3 26 5 20 8 24 10
Tampa Bay Buccaneers	2 10 NATION. TOTAL 8 29 6 5 30 24 13 18 *1 19 22 10 32	15 6 AL FOOTBALL L OFFENSE RUSH 10 31 3 6 20 14 23 4 9 13 19 18 32	*1 10 EAGUE PASS 10 16 13 9 29 30 7 27 27 27 27 27 27 19 18 8 8 28	8 12 TOTAL 11 26 25 *1 2 6 18 5 T 19 8 29 9 9 31	*1 5 DEFENSE RUSH 20 27 *1 13 18 23 T 5 12 16 15 28 11 31	11 15 <b>PASS</b> 7 18 32 *1 4 3 26 5 20 8 24 10 23
Tampa Bay Buccaneers	2 10 NATION TOTAL 8 29 6 5 30 24 13 18 *1 19 22 10 32 16	15 6 AL FOOTBALL L OFFENSE RUSH 10 31 3 6 20 14 23 4 9 13 19 13 19 18 32 2	*1 10 EAGUE PASS 10 16 13 9 29 30 7 27 27 27 27 27 27 19 18 8 8 28 26	8 12 TOTAL 11 26 25 *1 2 6 18 5 T 19 8 29 9 31 16	*1 5 DEFENSE RUSH 20 27 *1 13 18 23 T 5 12 16 15 28 11 31 31 10	11 15 <b>PASS</b> 7 18 32 *1 4 3 26 5 20 8 24 10 23 19
Tampa Bay Buccaneers	2 10 NATION. TOTAL 8 29 6 5 30 24 13 18 *1 19 22 10 32 16 27	15 6 AL FOOTBALL L OFFENSE RUSH 10 31 3 6 20 14 23 4 9 13 19 18 32 2 2 22	*1 10 EAGUE PASS 10 16 13 9 29 30 7 27 27 27 27 27 27 27 19 18 8 8 28 26 22	8 12 TOTAL 11 26 25 *1 2 6 18 5 T 19 8 29 9 31 16 20	*1 5 DEFENSE RUSH 20 27 *1 13 18 23 T 5 12 16 15 28 11 31 10 23 T	11 15 PASS 7 18 32 *1 4 3 26 5 20 8 24 10 23 19 17
Tampa Bay Buccaneers	2 10 NATION TOTAL 8 29 6 5 30 24 13 18 *1 19 22 10 32 16	15 6 AL FOOTBALL L OFFENSE RUSH 10 31 3 6 20 14 23 4 9 13 19 13 19 18 32 2	*1 10 EAGUE PASS 10 16 13 9 29 30 7 27 27 27 27 27 27 19 18 8 8 28 26	8 12 TOTAL 11 26 25 *1 2 6 18 5 T 19 8 29 9 31 16	*1 5 DEFENSE RUSH 20 27 *1 13 18 23 T 5 12 16 15 28 11 31 31 10	11 15 <b>PASS</b> 7 18 32 *1 4 3 26 5 20 8 24 10 23 19
Tampa Bay Buccaneers	2 10 NATION. TOTAL 8 29 6 5 30 24 13 18 *1 19 22 10 32 16 27 3	15 6 AL FOOTBALL L OFFENSE RUSH 10 31 3 6 20 14 23 4 9 13 19 18 32 2 2 2 2 2 2 2 2 2 2 2 2 2 2 2 2 2 2	*1 10 EAGUE PASS 10 16 13 9 29 30 7 27 27 2 7 27 2 19 18 8 8 28 26 22 4	8 12 TOTAL 11 26 25 *1 2 6 18 5 7 19 8 29 9 31 16 20 27	*1 5 DEFENSE RUSH 20 27 *1 13 18 23 T 5 12 16 15 28 11 31 10 23 T 21	11 15 7 18 32 *1 4 3 26 5 20 8 24 10 23 19 17 27
Tampa Bay Buccaneers	2 10 NATION. TOTAL 8 29 6 5 30 24 13 18 *1 19 22 10 32 16 27 3 11	15 6 AL FOOTBALL L OFFENSE RUSH 10 31 3 6 20 14 23 4 9 13 19 18 32 2 2 2 2 2 2 2 2 2 2 16 28	*1 10 EAGUE PASS 10 16 13 9 29 30 7 29 30 7 27 2 7 27 2 2 19 19 18 8 28 26 22 4 6	8 12 TOTAL 11 26 25 *1 2 6 18 5 7 19 8 29 9 31 16 20 27 14	*1 5 DEFENSE RUSH 20 27 *1 13 18 23 T 5 12 16 15 28 11 31 10 28 11 31 10 23 T 21 19	11 15 7 18 32 *1 4 3 26 5 20 8 24 10 23 19 17 27 13
Tampa Bay Buccaneers	2 10 NATION. TOTAL 8 29 6 5 30 24 13 13 18 *1 19 22 10 32 16 27 3 11 4	15 6 AL FOOTBALL L OFFENSE RUSH 10 31 3 6 20 14 23 4 9 13 19 18 32 2 2 22 16 28 21	*1 10 EAGUE PASS 10 16 13 9 29 30 7 29 30 7 7 27 2 7 27 2 7 2 7 19 18 8 8 28 26 22 4 6 22	8 12 TOTAL 11 26 25 *1 2 6 18 5 T 19 8 29 9 31 16 20 27 14 T 23	*1 5 DEFENSE RUSH 20 27 *1 13 18 23 T 5 12 16 15 28 11 31 10 23 T 21 19 30	11 15 7 18 32 *1 4 3 26 5 20 8 24 10 23 8 24 10 23 19 17 27 13 12
Tampa Bay Buccaneers	2 10 NATION. TOTAL 8 29 6 5 30 24 13 18 *1 19 22 10 32 16 27 3 11 4 9 25 12	15 6 AL FOOTBALL L OFFENSE RUSH 10 31 3 6 20 14 23 4 9 13 19 18 32 2 2 2 2 2 2 2 2 2 2 2 2 2 2 2 2 2 2	*1 10 EAGUE PASS 10 16 13 9 29 30 7 27 2 7 27 2 7 2 7 27 2 7 2 7 2 7 2 7	8 12 TOTAL 11 26 25 *1 2 6 18 5 T 19 8 29 9 31 16 20 27 14 T 23 17 15 30	*1 5 DEFENSE RUSH 20 27 *1 13 18 23 T 5 12 16 15 28 11 31 10 23 T 21 19 30 6 14 26	11 15 PASS 7 18 32 *1 4 3 26 5 20 8 24 10 23 19 17 27 13 12 22 16 28
Tampa Bay Buccaneers         Washington Commanders         Washington Commanders         Arizona Cardinals         Atlanta Falcons         Battimore Ravens         Battimore Ravens         Buffalo Bills         Carolina Panthers         Chicago Bears         Cincinnati Bengals         Cincinati Bengals         Cleveland Browns         Dallas Cowboys         Denver Broncos         Detroit Lions         Green Bay Packers         Houston Texans         Indianapolis Colts         Jacksonville Jaguars         Kansas City Chiefs         Los Angeles Chargers         Los Angeles Rams         Miami Dolphins         Miami Dolphins         New England Patriots	2 10 NATION. TOTAL 8 29 6 5 30 24 13 18 *1 19 22 10 32 16 27 3 11 4 9 25 12 15	15 6 AL FOOTBALL L OFFENSE RUSH 10 31 3 6 20 14 23 4 9 13 19 18 32 2 2 2 2 2 2 2 2 2 2 2 2 2 2 2 2 2 2	*1 10 EAGUE PASS 10 16 13 9 29 30 7 27 2 7 27 2 7 2 19 19 18 8 8 28 26 22 4 6 22 4 6 22 5 17 11 11	8 12 TOTAL 11 26 25 *1 2 6 18 5 T 19 8 29 9 31 16 20 27 14 T 23 17 15 30 4	*1 5 DEFENSE RUSH 20 27 *1 13 18 23 T 5 12 16 15 28 11 31 10 23 T 21 19 30 6 14 26 22	11 15 7 18 32 *1 4 3 26 5 20 8 24 10 23 19 17 27 13 12 22 16 28 22
Tampa Bay Buccaneers	2 10 NATION. TOTAL 8 29 6 5 30 24 13 18 *1 19 22 10 32 16 27 3 11 4 9 25 12 15 28	15 6 AL FOOTBALL L OFFENSE RUSH 10 31 3 6 20 14 23 4 9 13 19 13 19 13 19 18 32 2 2 2 2 2 2 2 2 2 2 2 2 2 16 28 21 25 30 17 8 8 15	*1 10 EAGUE PASS 10 16 13 9 29 30 7 27 2 7 27 2 7 27 2 19 18 8 8 26 22 4 6 22 4 6 22 17 11 11 14 32	8 12 TOTAL 11 26 25 *1 2 6 18 5 T 19 8 29 9 31 16 20 27 14 T 23 17 16 20 27 14 T 23 17 15 30 4 7	*1 5 DEFENSE RUSH 20 27 *1 13 18 23 T 5 12 16 15 28 11 31 10 23 T 21 19 30 6 6 14 26 22 22 4	11 15 7 7 18 32 *1 4 3 26 5 20 8 24 10 23 19 17 27 13 12 22 21 6 28 22 14
Tampa Bay Buccaneers         Washington Commanders         Washington Commanders         Arizona Cardinals         Atlanta Falcons         Baltimore Ravens         Buffalo Bills         Carolina Panthers         Chicago Bears         Cincinnati Bengals         Cleveland Browns         Dallas Cowboys         Denver Broncos         Detroit Lions         Green Bay Packers         Houston Texans         Indianapolis Colts         Jacksonville Jaguars         Kansas City Chiefs         Los Angeles Chargers         Los Angeles Rams         Minnesota Vikings         New England Patriots         New York Giants	2 10 NATION. TOTAL 8 29 6 5 30 24 13 13 18 *1 19 22 10 32 16 27 3 11 4 9 25 12 15 28 31	15 6 AL FOOTBALL L OFFENSE RUSH 10 31 3 6 20 14 23 4 9 13 19 18 32 2 2 2 2 2 2 16 28 21 25 30 17 8 5 30 17 8 5 24	*1 10 EAGUE PASS 10 16 13 9 29 30 7 27 2 7 27 2 7 27 2 7 27 2 19 18 8 8 28 26 22 4 6 22 5 17 11 11 14 32 31	8 12 TOTAL 11 26 25 *1 2 6 18 5 T 19 8 29 9 31 16 20 27 14 T 23 17 16 20 27 14 T 23 17 15 30 4 7 21	*1 5 DEFENSE RUSH 20 27 *1 13 18 23 T 5 12 16 15 28 11 31 16 15 28 11 31 10 23 T 21 19 30 6 14 22 22 4 25	11 15 7 18 32 *1 4 3 26 5 20 8 24 10 23 19 17 27 13 12 22 21 6 28 22 16 28 22 14
Tampa Bay Buccaneers         Washington Commanders         Washington Commanders         Arizona Cardinals         Atlanta Falcons         Baltimore Ravens         Buffalo Bills         Carolina Panthers         Chicago Bears         Cincinnati Bengals         Cleveland Browns         Dallas Cowboys         Denver Broncos         Detroit Lions         Green Bay Packers         Houston Texans         Indianapolis Colts         Jacksonville Jaguars         Kansas City Chiefs         Las Vegas Raiders         Los Angeles Chargers         Los Angeles Rams         Minnesota Vikings         New England Patriots         New York Giants         New York Jets	2 10 NATION. TOTAL 8 29 6 5 30 24 13 13 18 *1 19 22 10 32 16 27 3 11 4 9 25 12 15 28 31 26	15 6 AL FOOTBALL L OFFENSE RUSH 10 31 3 6 20 14 23 4 9 13 19 18 32 2 2 22 16 22 22 16 28 21 25 30 17 8 15 24 27	*1 10 EAGUE PASS 10 16 13 9 29 30 7 27 27 2 7 27 2 7 2 7 27 2 7 2 7 2 7	8 12 <b>TOTAL</b> 11 26 25 *1 2 6 18 5 T 19 8 29 9 31 16 20 27 14 T 23 7 14 T 23 17 15 30 4 7 21 32	*1 5 DEFENSE RUSH 20 27 *1 13 18 23 T 5 12 16 15 28 11 31 10 23 T 21 19 30 6 14 22 19 30 6 14 22 22 4 25 29	11 15 7 18 32 *1 4 3 26 5 20 8 24 10 23 8 24 10 23 19 17 27 13 12 22 16 28 22 14 15 30
Tampa Bay Buccaneers         Washington Commanders         Washington Commanders         Arizona Cardinals         Atlanta Falcons         Battimore Ravens         Buffalo Bills         Carolina Panthers         Chicago Bears         Chicago Bears         Chicago Bears         Cleveland Browns         Dallas Cowboys         Denver Broncos         Detroit Lions         Green Bay Packers         Houston Texans         Indianapolis Colts         Las Vegas Raiders         Los Angeles Chargers         Los Angeles Chargers         Los Angeles Rams         Miami Dolphins         Miami Dolphins         New Orleans Saints         New Vork Giants         New York Jets         Philadelphia Eagles	2 10 NATION. TOTAL 8 29 6 5 30 24 13 18 *1 19 22 10 32 16 27 3 11 4 9 25 12 15 28 31 26 14	15 6 AL FOOTBALL L OFFENSE RUSH 10 31 3 6 20 14 23 4 9 13 19 18 32 2 2 22 16 28 21 25 30 17 8 15 24 27 *1	*1 10 EAGUE PASS 10 16 13 9 29 30 7 27 2 7 2 7 2 7 2 7 2 7 2 7 2 7 2 7 2	8 12 TOTAL 11 26 25 *1 2 6 18 5 T 19 8 29 9 31 16 20 27 14 T 23 27 14 T 23 27 14 T 23 30 4 7 21 32 10	*1 5 DEFENSE RUSH 20 27 *1 13 18 23 T 5 12 16 15 28 11 31 15 28 11 31 10 23 T 21 19 30 6 14 26 22 4 25 29 9	11 15 7 8 32 *1 4 3 26 5 20 8 24 10 23 8 24 10 23 19 17 27 13 12 22 16 28 22 14 15 30 11
Tampa Bay Buccaneers	2 10 NATION. TOTAL 8 29 6 5 30 24 13 18 *1 19 22 10 32 16 27 3 11 4 9 25 12 15 28 31 26 14 23	15 6 AL FOOTBALL L OFFENSE RUSH 10 31 3 6 20 14 23 4 9 13 19 18 32 2 2 22 22 22 16 22 16 28 21 25 30 17 8 15 24 27 *1 29	*1 10 EAGUE PASS 10 16 13 9 29 30 7 27 2 7 2 7 2 7 2 7 2 7 2 7 2 7 2 7 2	8 12 TOTAL 11 26 25 *1 2 6 18 5 T 19 8 29 9 31 16 20 27 14 T 23 7 17 15 30 4 7 21 32 10 24	*1 5 DEFENSE RUSH 20 27 *1 13 18 23 T 5 12 16 15 28 11 31 10 23 T 21 19 30 6 14 26 22 4 25 29 9 32	11 15 PASS 7 18 32 *1 4 3 26 5 20 8 24 10 23 19 17 27 13 12 22 22 16 28 22 14 5 30 11 9
Tampa Bay Buccaneers         Washington Commanders         Washington Commanders         Arizona Cardinals         Atlanta Falcons         Baltimore Ravens         Baltimore Ravens         Buffalo Bills         Carolina Panthers         Chicago Bears         Chicago Bears         Cincinnati Bengals         Cleveland Browns         Dallas Cowboys         Denver Broncos         Detroit Lions         Green Bay Packers         Houston Texans         Indianapolis Colts         Jacksonville Jaguars         Kansas City Chiefs         Los Angeles Chargers         Los Angeles Chargers         Los Angeles Rams         Miami Dolphins         Minnesota Vikings         New Orleans Saints         New York Giants         New York Giats         New York Giats         Philadelphia Eagles         Philabelphis Eagles         Philabelphia Eagles	2 10 NATION TOTAL 8 29 6 5 30 24 13 18 *1 19 22 10 32 16 27 3 11 4 9 25 12 15 28 31 12 15 28 31 26 14 23 7	15 6 AL FOOTBALL L OFFENSE RUSH 10 31 3 6 20 14 23 4 9 13 19 18 32 2 2 2 2 2 2 2 2 2 2 2 2 2 2 2 2 2 2	*1 10 EAGUE PASS 10 16 13 9 29 30 7 27 2 7 2 7 2 7 2 7 2 7 2 7 2 7 2 7 2	8 12 TOTAL 11 26 25 *1 2 6 18 5 T 19 8 29 9 31 16 20 27 4 16 20 27 14 T 23 31 16 20 27 14 T 23 31 15 30 4 7 21 32 10 24 3	*1 5 DEFENSE RUSH 20 27 *1 13 18 23 T 5 12 16 15 28 11 31 10 23 T 21 19 30 6 14 26 22 4 25 29 9 32 7	11 15 7 18 32 *1 4 3 26 5 20 8 24 10 23 19 17 27 13 12 22 22 16 28 22 14 15 30 11 19 9 6
Tampa Bay Buccaneers	2 10 NATION. TOTAL 8 29 6 5 30 24 13 18 *1 19 22 10 32 16 27 3 11 4 9 9 25 12 15 28 31 11 4 9 9 25 12 15 28 31 26 14 23 7 20	15 6 AL FOOTBALL L OFFENSE RUSH 10 31 3 6 20 14 23 4 9 13 19 18 32 2 2 2 2 2 2 2 2 2 2 2 2 2 2 2 2 2 2	*1 10 EAGUE PASS 10 16 13 9 29 30 7 27 2 7 27 2 19 18 8 8 26 22 4 6 22 4 6 22 5 17 11 11 14 32 31 20 25 15 12 23	8 12 TOTAL 11 26 25 *1 2 6 18 5 T 19 8 29 9 31 16 20 27 14 T 23 17 16 20 27 14 T 23 31 16 20 27 14 T 23 30 4 7 27 14 T 23 30 4 7 21 32 10 24 3 28	*1 5 DEFENSE RUSH 20 27 *1 13 18 23 T 5 12 16 15 28 11 16 15 28 11 16 15 28 11 10 23 T 21 19 30 6 14 26 22 4 25 29 9 32 7 17	11 15 PASS 7 18 32 *1 4 3 26 5 20 8 24 10 23 19 17 27 13 12 22 16 28 2 14 15 30 11 9 6 31
Tampa Bay Buccaneers         Washington Commanders         Washington Commanders         Arizona Cardinals         Atlanta Falcons         Baltimore Ravens         Buffalo Bills         Carolina Panthers         Chicago Bears         Cincinnati Bengals         Cincinnati Bengals         Cleveland Browns         Dallas Cowboys         Denver Broncos         Detroit Lions         Green Bay Packers         Houston Texans         Indianapolis Colts         Jacksonville Jaguars         Kansas City Chiefs         Los Angeles Chargers         Los Angeles Rams         Miami Dolphins         Minnesota Vikings         New England Patriots         New York Giants         New York Jets         Phildelphia Eagles         Pittsburgh Steelers         San Francisco 49ers         Seattle Seahawks         Tampa Bay Buccaneers	2 10 NATION. TOTAL 8 29 6 5 30 24 13 18 *1 19 22 10 32 16 27 3 11 4 9 25 12 15 28 31 25 12 15 28 31 26 14 23 7 20 2	15 6 AL FOOTBALL L OFFENSE RUSH 10 31 3 6 20 14 23 4 9 13 19 18 32 2 2 2 2 2 2 2 2 2 2 2 2 2 2 2 2 2 2	*1 10 EAGUE PASS 10 16 13 9 29 30 7 27 2 7 27 2 19 18 8 26 22 4 6 22 5 17 11 14 32 31 20 25 15 12 23 *1	8 12 TOTAL 11 26 25 *1 2 6 18 5 T 19 8 29 9 31 16 20 27 14 T 23 17 15 30 4 7 21 32 10 24 3 28 13	*1 5 DEFENSE RUSH 20 27 *1 13 18 23 T 5 12 16 15 28 11 31 16 15 28 11 31 10 23 T 21 19 30 6 6 14 22 21 19 30 6 6 14 25 29 9 9 9 32 7 7 17 3	111 15 7 7 18 32 *1 4 3 26 5 20 8 24 10 23 19 17 27 13 12 22 16 28 22 16 28 22 14 15 30 11 9 6 31 21
Tampa Bay Buccaneers         Washington Commanders         Washington Commanders         Arizona Cardinals         Atlanta Falcons         Baltimore Ravens         Butfalo Bills         Carolina Panthers         Chicago Bears         Cincinnati Bengals         Cincinnati Bengals         Cileveland Browns         Dallas Cowboys         Denver Broncos         Detroit Lions         Green Bay Packers         Houston Texans         Indianapolis Colts         Jacksonville Jaguars         Kansas City Chiefs         Las Vegas Raiders         Los Angeles Chargers         Los Angeles Rams         Miami Dolphins         Miami Dolphins         New England Patriots         New York Giants         New York Jets         Philadelphia Eagles         Philadelphia Eagles         Philadelphia Eagles         San Francisco 49ers	2 10 NATION. TOTAL 8 29 6 5 30 24 13 18 *1 19 22 10 32 16 27 3 11 4 9 9 25 12 15 28 31 11 4 9 9 25 12 15 28 31 26 14 23 7 20	15 6 AL FOOTBALL L OFFENSE RUSH 10 31 3 6 20 14 23 4 9 13 19 18 32 2 2 2 2 2 2 2 2 2 2 2 2 2 2 2 2 2 2	*1 10 EAGUE PASS 10 16 13 9 29 30 7 27 2 7 27 2 19 18 8 8 26 22 4 6 22 4 6 22 5 17 11 11 14 32 31 20 25 15 12 23	8 12 TOTAL 11 26 25 *1 2 6 18 5 T 19 8 29 9 31 16 20 27 14 T 23 17 16 20 27 14 T 23 31 16 20 27 14 T 23 30 4 7 27 14 T 23 30 4 7 21 32 10 24 3 28	*1 5 DEFENSE RUSH 20 27 *1 13 18 23 T 5 12 16 15 28 11 16 15 28 11 16 15 28 11 10 23 T 21 19 30 6 14 26 22 4 25 29 9 32 7 17	111 15 7 7 18 32 *1 4 3 26 5 20 8 24 10 23 19 17 27 13 12 22 16 28 22 14 15 30 11 9 6 31



09/30 I 10/10 I 10/17 V 10/31 I 11/07 V 11/14 I 11/21 I 11/28 I	L 13.22 L 19.32 L 19-33 L 21-24 L 21-24 L 19-33 V 23.22 L 7-31 L 14-22 L 17-32 L 14-22 L 0-20 L 0-20 L 0-20 L 0-20 L 0-25 V 26-11 ade/Att fficiency ade/att fficiency l 10-55 V 26-11	3 1 4 7 0 3 0 1 1 5 0 1		Indianap	nnati see napolis ncisco Rams essee n Jets England polis	3 76/2 35. 18/ 58. 511 30 1.0 1.0 3.0 3.0 3.0 3.2 3.2 59. 71/4:	8% (31 1% <b>91</b> 5.4 25.0 55 55 3.2 2.1 (38 2.1 3.7 4 3.7 4 3.3 3.4 2.2 3.3 3.4 2.2 3.3 3.4 2.2 3.3 3.4 2.2 3.1	55 55 56 66 66 66 66 66 66 67 77 67 6	.0% /21 /7% 002 33.1 068 5.6 127 75.1 493 375 5.1 493 375 9.236 1111 377 5.0 0.7 8.2 9.3 9.7
FUMBLES/BALL LOST TOUCHDOWNS Rushing Passing Returns EXTRA POINTS/ATTEMPT TWO POINT CONVERSIOD FIELD GOALS/ATTEMPTS AVG. TIME OF POSSESSI	N/ATT.					21/ 18/	12 28 13 12 3 22 2/6 27	12 47, 32,	2/2 52 24 6 /50 1/2 /36 :38
* SCORE BY PERIODS		Q1 48		2 82	Q3 44	Q4 79		<b>OT</b>	PTS 253
OPPONENTS		119	12	29	116	93	6	0	457
SCORING M. Wright J. Robinson	<b>TD</b> 0 8	<b>RU</b> 0 8	<b>PA</b> 0 0	<b>RT</b> 0 0	K-PAT 13/15 0/0	FG 21/24 0/0	2PT 0 0	<b>S</b> 0 0	PTS 76 48
J. Agnew M. Jones Jr. D. Chark Jr. T. Lawrence D. Ogunbowale T. Austin J. Hollister	4 2 2 2 1 1	1 0 2 1 0 0	1 4 2 0 1 1 1	2 0 0 0 0 0 0	0/0 0/0 0/0 0/0 0/0 0/0 0/0	0/0 0/0 0/0 0/0 0/0 0/0 0/0	0 0 0 0 0 0	0 0 0 0 0 0	24 24 12 12 12 6 6
C. Hyde C. Manhertz W. Richardson Jr. L. Treadwell J. Lambo D. Arnold	1 1 1 0 0	1 0 0 0 0	0 1 0 1 0 0	0 0 1 0 0 0	0/0 0/0 0/0 0/0 5/7 0/0	0/0 0/0 0/0 0/0 0/3 0/0	0 0 0 0 1	0 0 0 0 0	6 6 6 5 2
J. O'Shaughnessy TEAM	0 28 52	0 13 22	0 12 24	0 3 6	0/0 18/22	0/0 <b>21/27</b>	1 2	0 0	2 <b>253</b>
OPPONENTS					47/50	32/36	2	0	457
2-Pt Conv: D. Arnold 1, J. J. Lambo: (55WL) (52WR, (53CR) (40G, 54G, 53G) (-)								ıt: (-) (-) (-) (22G, 38G,	(-) 35G)

JACKSONVILLE JAGUARS / F	REGULA	R SEASON	WEEK 3 ,	/ THROUGH S	ATURDAY, AU	GUST 2	0, 2022					
		UR	BAN MEYE	R (13 GAMES) /	DARRELL BEVEL	L	* RUSHING J. Robinson	<u>NO.</u> 164	<u>YDS</u> 767	AVG 4.7	LONG 58	TD 8
WON 3, LOST 14					(4 GAMES	5)	T. Lawrence	73	334	4.6	26	2
09/12 L 21-37 09/19 L 13-23		at Hous Denver			68,105 58,461		C. Hyde D. Ogunbowale	72 43	253 137	3.5 3.2	18 12	1
09/26 L 19-31 09/30 L 21-24		Arizona at Cinci			58,012 63,198		J. Agnew R. Armstead	7 15	111 80	15.9 5.3	66t 26	1 0
10/10 L 19-37		Tennes			58,282		L. Shenault Jr.	11	41	3.7	11	0
10/17 W 23-20 10/31 L 7-31	1	Miami at Seat	tle		60,784 67,243		T. Austin A. Wingard	3	21 4	7.0 4.0	8 4	0 0
11/07 W 9-6		Buffalo			63,110		N. Cottrell	1	3	3.0	3	0
11/14 L 17-23 11/21 L 10-30		at India San Fra	inapolis incisco		60,622 60,268		C. Beathard M. Sargent	1 1	2 2	2.0 2.0	2 2	0 0
11/28 L 14-21		Atlanta			60,031		TEAM	392 493	1,755 2,127	4.5 4.3	66t 52t	13
12/05 L 7-37 12/12 L 0-20		at L.A. I at Tenn			70,801 67,808		OPPONENTS * RECEIVING	TAR	NO.		AVG LONG	22 TD
12/19 L 16-30 12/26 L 21-26		Housto at N.Y.			60,252 67.120		M. Jones Jr.	120	73	YDS 832	11.0 33	4
01/02 L 10-50	l I	at New	England		65,878		L. Shenault Jr. L. Treadwell	100 51	63 33	619 434	9.0 58 13.0 41	0 1
01/09 W 26-11		Indiana TEAM STAT			60,516		J. Robinson	46 41	31 28	222 324	7.0 26 11.0 28	0 0
	2021	IEAM STAT	131163	JAX	OPP.		D. Arnold J. Agnew	39	24	229	9.0 29	1
FIRST DOWNS Rushing				<b>304</b> 92	<b>351</b> 124		T. Austin J. O'Shaughnessy	37 34	24 24	213 244	8.0 25 10.0 30	1 0
Passing				178	198		D. Chark Jr.	22	7	154	22.0 41t	2
Penalty Third Down-Made/Att				34 76/212	29 95/221		D. Ogunbowale C. Hyde	21 21	13 12	114 65	8.0 28t 5.0 9	1 0
Third Down Efficiency				35.8%	43.0%		J. Hollister	14	9	55	6.0 11	1
Fourth Down-Made/Att Fourth Down Efficiency				18/31 58.1%	14/21 66.7%		L. Farrell C. Manhertz	11 9	7 6	56 71	8.0 21 11.0 22t	0 1
TOTAL NET YARDS				5,191	6,002		T. Johnson	5	23	16 16	8.0 10 5.0 9	0
Avg. Per Game Total Plays				305.4 1,028	353.1 1,068		R. Armstead J. Mickens	3	2	10	5.0 12	0 0
Avg. Per Play NET YARDS RUSHING				5.0 1,755	5.6 2,127		J. Brown P. Dorsett II	2	0 0	0 0	0.0 0 0.0 0	0
Avg. Per Game				103.2	125.1		M. Sargent	1	0	0	0.0 0	0
Total Rushes Avg. Per Rush				392 4.5	493 4.3		D. Smith	1 583	0 361	0 3.674	0.0 0 10.2 58	0 12
NET YARDS PASSING				3,436	3,875		OPPONENTS	528	377	3,674 4,111	10.2 58 10.9 55	12 24
Avg. Per Game Sacked/Yards Lost				202.1 32/238	227.9 32/236		* INTERCEPTIONS	NO.	YDS	AVG 1.5	LONG	TD
Gross Yards				3,674	4,111		T. Campbell A. Wingard	2 1	3 23	23.0	3 23	0 0
Attempts/Completions Pct. of Completion				604/361 59.8%	543/377 69.4%		N. Lawson J. Allen	1	11 11	11.0 11.0	11 11	0
Had Intercepted				17	7		R. Ford	1	8	8.0	8	0
PUNTS/AVERAGE Net Punting Average				71/47.0 43.3	<b>64/45.0</b> 40.7		D. Wilson	1	1 57	1.0 8.1	1 23	0 0
PUNT RETURN/AVG.				19/8.4 36/22.2	22/8.2 38/29.3		OPPONENTS	17	165	9.7	23 33	1
INTERCEPTION RETURN/AVG.				7/8.1	17/9.7		* FUMBLES	FUM	LST	FF	REC	TD
PENALTIES/YARDS FUMBLES/BALL LOST				104/856 21/12	104/879 12/2		T. Lawrence C. Hyde	2	5 2	0	0	0 0
TOUCHDOWNS				28	52		J. Robinson T. Austin	4	2 1	0 0	0 0	0 0
Rushing Passing				13 12	22 24		D. Arnold	1	1	0	0	0
Returns				3	6		L. Shenault Jr. J. Mickens	1	1	0	1 0	0 0
EXTRA POINTS/ATTEMPTS TWO POINT CONVERSION/ATT.				18/22 2/6	47/50 1/2		L. Farrell	1	Ō	Ō	0	0
FIELD GOALS/ATTEMPTS				21/27 27:22	32/36 32:38		W. Richardson Jr. C. Manhertz	0	0	0 0	1	1 0
AVG. TIME OF POSSESSION * SCORE BY PERIODS	Q1	Q2	Q3	Q4	0T P1	rs.	J. Agnew	1	0	0	0	0
TEAM	48	82	44	79	0 25	53	C. Claybrooks TEAM	0 <b>21</b>	0 12	0 0	6	0 1
OPPONENTS SCORING TD	119 DU	129 DA DT	116 K-PAT	93 EC 201		57	OPPONENTS	12	2	0	4	0
M. Wright 0	RU 0	PA RT 0 0	13/15	FG 2PT 21/24 0	0 7	76	* PUNTING L. Cooke		DS AVG 026 47.3	NET 43.6	TB IN LG 1 28 68	
J. Robinson 8 J. Agnew 4	8 1	0 0 1 2	0/0 0/0	0/0 0 0/0 0		48 24	J. Scott	4	159 39.8	39.8	0 0 47	0
M. Jones Jr. 4	0	4 0	0/0	0/0 0	0 2	24	J. Charlton TEAM		152 50.7 ,337 47.0	41.7 <b>43.3</b>	1 0 57 2 28 68	
D. Chark Jr. 2 T. Lawrence 2	0 2	2 0 0 0	0/0 0/0	0/0 0 0/0 0		12 12	OPPONENTS		,882 45.0	40.7	6 25 59	0
D. Ogunbowale 2	1 0	1 0 1 0	0/0	0/0 0		12	* PUNT RETURNS J. Mickens	RET 6	FC 9	YDS 82	AVG LONG 13.7 48	<b>TD</b> 0
J. Hollister 1	0	1 0	0/0 0/0	0/0 0	Ō	6 6	J. Agnew	11	21	74	6.7 14	0
C. Hyde 1 C. Manhertz 1	1 0	0 0 1 0	0/0 0/0	0/0 0 0/0 0	0 0	6 6	T. Austin TEAM	2 19	0 30	3 1 <b>59</b>	1.5 3 8.4 48	0 0
W. Richardson Jr. 1	0	0 1	0/0	0/0 0	Ō	6	OPPONENTS	22	30	180	8.2 27	0
L. Treadwell 1 J. Lambo 0	0 0	1 0 0 0	0/0 5/7	0/0 0 0/3 0	0 0	6 5	* KICKOFF RETURNS	NO. 22	YDS 525	AVG 23.9	LONG 102t	TD 1
D. Arnold 0	0	0 0	0/0	0/0 1	0	2	J. Agnew J. Mickens	8	173	21.6	29	0
J. O'Shaughnessy 0 TEAM 28	0 13	0 0 12 3	0/0 18/22	0/0 1 21/27 2	0 0 25	2	C. Claybrooks D. Arnold	5 1	88 13	17.6 13.0	25 13	0 0
OPPONENTS 52	22	24 6	47/50	32/36 1	0 45	57	TEAM	36	799	22.2	102t	1
2-Pt Conv: D. Arnold 1, J. O'Shaugh	nessy 1,	D. Ogunbowa	le 0, <b>TM</b> 2-	6, <b>OPP</b> 1-2			OPPONENTS	38	1,115	29.3	102t	3
J. Lambo: (55WL) (52WR, 48WL) (-) (53CR) (40G, 54G, 53G) (-) (39G, 55	i (-) (-) (-) G, 42WL, 1	(-)(-)(-)(-)(-) 21G)(56G, 51	-) (-) (-) (-) WR) (30G)	(-) (-) (-) M. Wrig (22G, 34G) (-) (-)	ht: (-) (-) (-) (-) (22G, 38G, 35G)		* FIELD GOALS J. Lambo	1-19 0/0	20-29 0/0	<u>30-39</u> 0/0	<u>40-49</u> 0/1	50+ 0/2
J. Lambo: (55WL) (52WR, 48WL) (- (53CR) (40G, 54G, 53G) (-) (39G, 55 (21G, 45G, 40G) (27G) (22G, 20G, 39 <b>OPP</b> : (40G, 26G, 25G) (32G, 44G, 40 (24G, 29G, 37G) (20G, 48G, 45G) (40	'G, 31G) G) (68, 34	G) (43WL, 35	G) (34G) (3	3G, 24G, 58WL) (	31G) (24G, 41G)		M. Wright	0/0	7/7 7/7	7/7	3/4	4/6
(24G, 29G, 37G) (20G, 48G, 45G) (40 (41G)	IG, 44Ġ, 3	7G) (47WR, 4	4G, 29G) (5	2G, 51G, 25G) (4	2G, 20G) (43G)		TEAM OPPONENTS	0/0 0/0	10/10	7/7 8/8	3/5 12/14	4/8 2/4
SACKS:   Allen 75 D Smoot 60										10 0 5		

SACKS: J. Allen 7.5, D. Smoot 6.0, A. Gotsis 3.0, D. Wilson 3.0, R. Robertson-Harris 3.0, T. Bryan 2.0, M. Brown 2.0, J. Ward 2.0, D. Hamilton 1.0, A. Wingard 1.0, K, Chaisson 1.0, R. Ford 0.5, TM 32.0, OPP 31.0 FUM/LOST: T. Lawrence 9/5, J. Robinson 4/2, C. Hyde 2/2, D. Arnold 1/1, L. Shenault Jr. 1/1, T. Austin 1/1, J. Agnew 1/0, J. Mickens 1/0, L. Farrell 1/0, TM 21/12, OPP 12/2

* PASSING	ATT	CMP	YDS	CMP%	YDS/ATT	TD	TD%	INT	INT%	LONG	SACK	LOST	RATING
T. Lawrence	602	359	3,641	59.6	6.0	12	2.0	17	2.8	58	32	238	71.9
C. Beathard	2	2	33	100.0	16.5	0	0.0	0	0.0	28	0	0	118.8
TEAM	604	361	3,674	59.8	6.1	12	2.0	17	2.8	58	32	238	72.1
OPPONENTS	543	377	4,111	69.4	7.6	24	4.4	7	1.3	55	32	236	100.8

# **JAGUARS 2021 STATS**



# FALCONS 2021 STATS

ATLANTA FALCON	IS / REGU	LAR SE	ASON	WEEK	3 / THRC	UGH MC	ONDAY	, AUGU	ST 22, 202
WON 7, LOST 10						ART	HUR SI	MITH (17	GAMES)
	L	6-32		Philac	lelphia				8,633
09/12 09/19	L	25-48		at Tan	npa Bay			6	3,694
09/26		17-14			. Giants				5,307
10/03		30-34			ington				8,259
10/10		27-20		N.Y. J					0,589
10/24 10/31		30-28 13-19		at Mia Caroli				0	2,739 8,583
11/07		27-25		00.00	v Orleans			6	9,170
11/14		3-43		at Dal				9	3,436
11/18		0-25			Ingland			6	8,286
11/28		21-14			ksonville				0,031
12/05		17-30		Tamp					9,366
12/12		29-21 13-31		at Car	olina i Francisco			7	2,243
12/19 12/26		20-16		Detroi		1			1,650 8,638
01/02		15-29		at Buf					4,948
01/09	Ē.	20-30			rleans				8,336
		20	21 TEA	M STATI	STICS				DD
FIRST DOWNS						A1 30			383
Rushing							75		143
Passing						19			214
Penalty							35		26
	n-Made/Att					82/2	11	105/	
	n Efficiency					38.9			1.4% /22
	wn-Made/At wn Efficiency					10/2 41.7	<u>4</u> %		/22 1.0%
TOTAL NET YARDS		,				5,16			194
Avg. Per G	ame					303			64.4
Total Plays	S					1,00	06		114
Avg. Per P							.1		5.6
NET YARDS RUSHIN						1,45			242
Avg. Per G	ame					85 39			31.9
Total Rush Avg. Per R	les						73 .7		519 4.3
NET YARDS PASSING						3,71		3	952
Avg. Per G						218			32.5
Sacked/Ya	ards Lost					40/22			152
Gross Yard						3,98	37	4	104
	Completions	i				573/32	77	577/	391
Pct. of Con	npletion					65.8	%	67	.8%
Had Interc	epted						15	F0 //	12
PUNTS/AVERAGE						<b>65/46</b> 40		53/4	42.2
Net Puntin PUNT RETURN/AVG.	ig Average					23/8			42.2 <b>/9.0</b>
KICKOFF RETURN/A						46/21		34/2	3.8
INTERCEPTION RETU						12/16	.8	15/	7.9
PENALTIES/YARDS	-					92/75		118/	
FUMBLES/BALL LOS	т					24/1		2	2/8
TOUCHDOWNS							33		55
Rushing							11		19
Passing						2	20		31
Returns EXTRA POINTS/ATTE	MPTS					30/3	2	30	5 /45
TWO POINT CONVER						1/			/10
FIELD GOALS/ATTEM	1PTS					27/2	29	26	/28
AVG. TIME OF POSSE		01		00	00	28:1	0		1:50
* SCORE BY PERIODS TEAM	<b>.</b>	<b>Q1</b> 54		02 131	Q3 58	Q4 70		<u>от</u> 0	PTS 313
OPPONENTS		84		134	96	145		0	459
SCORING	TD 0	RU 0	PA 0	RT 0	K-PAT 30/30	FG 27/29	2PT 0	<b>S</b> 0	PTS
Y. Koo C. Patterson	0 11	6	U 5	0	30/30	0/0	0	0	111 66
M. Davis	4	3	1	Ö	0/0	0/0	0	Ö	24
R. Gage	4	Ő	4	Ö	0/0	0/0	õ	ŏ	24
H. Hurst	3	0	3	Ó	0/0	0/0	0	Ó	18
0. Zaccheaus	3	0	3	0	0/0	0/0	0	0	18
C. Ridley	2	0	2	0	0/0	0/0	0	0	12
M. Ryan	1	1	0	0	0/0	0/0	1	0	8
M. Davidson	1	0	0	1	0/0	0/0	0	0	6
Q. Ollison K. Pitts	1 1	1 0	0 1	0 0	0/0	0/0	0 0	0 0	6 6
K. Pitts L. Smith	1	0	i	0	0/0 0/0	0/0 0/0	0	0	6
M. Walker	1	Ő	ò	1	0/0	0/0	õ	ŏ	6
T. Sharpe	Ó	0	Ō	0	0/0	0/0	1	0	2
TEAM	33	11	20	2	30/30	27/29	2	0	313

FRUSHING         ND         YDS         AVG         LDNG         TD           C Patterson         153         618         4.0         197         1           M. Davis         138         503         3.6         18         5           Q. Ollison         21         105         5.0         197         1           W. Galtman         28         104         3.7         177         0           K. Smith         9         31         3.4         8         0           P. Franks         3         6         2.0         4         0           O. Zaccheaus         1         2         2.0         2         0         1           DPPONENTS         519         2.242         4.3         27         10         4           DPPONENTS         519         2.422         4.3         27         10           RECEIVING         TAR         NO         YOS         AVG         10.0         40         5           R. Gage         9.4         656         770         11.0         40         1         1         1         0         2.2         1         2.0         3.3         3         3										
C. Patterson 153 6/18 4.0 39 6/18 3 0. Olison 21 105 5.0 197 1 W. Galiman 228 104 3.7 17 0 M. Ryan 40 82 2.1 17 1 W. Galiman 228 104 3.7 17 0 M. Ryan 40 82 2.1 17 1 K. Smith 9 31 3.4 8 0 0. Zaccheaus 3 2 2.0 4 0. Zaccheaus 3 2 2.0 4 0. Zaccheaus 3 2 2.0 4 V. Zaccheaus 3 2 2.0 4 0. Zaccheaus 3 2 2.0 4 V. Zaccheaus 3 2 2.0 4 0. Zaccheaus 3 2 2.0 4 V. Zaccheaus 5 2 2.546 10.0 497 4 V. Patterson 6 6 52 546 10.0 497 4 V. Patterson 6 6 52 546 10.0 497 4 V. Zaccheaus 5 2 3 14 26 19.0 2.2 9 C. Sactheaus 5 2 3 14 26 19.0 2.2 9 C. Sactheaus 5 2 3 14 26 19.0 2.2 9 C. Sactheaus 5 2 3 14 26 19.0 2.2 9 C. Sactheaus 5 2 3 14 26 19.0 2.2 9 C. Sactheaus 5 2 3 14 26 19.0 2.2 9 C. Sactheaus 5 2 3 14 26 19.0 2.2 9 C. Sactheaus 5 2 3 14 26 19.0 2.2 9 C. Sactheaus 5 2 3 14 26 19.0 2.2 1 1 0. Zaccheaus 5 2 4 3 8.0 17 0 0. Zaccheaus 5 4 3 8.0 17 0 C. Blake 9 4 2.25 6.0 8 0 0 10 0.0 10 0 C. Blake 9 4 4 25 6.0 8 0 0.0 10 0.0 10 0 TEAM 52 4 31 4.104 14.0 14.0 0 W. Galiman 3 1 21 21.0 21 0 0.0 10 0.0 10 0 TEAM 52 4 31 4.104 10.6 4.0 2.0 10 0 0 TEAM 52 4 11 5.5 11 0 0.0 0 10 0 0 TEAM 52 4 11 5.5 11 0 0.0 0 0 0 1 0 M. Ryan 11 4 0 0 3 0 0 0 0 0 0 1 M. Bavidson 12 5 3.0 0 0 0 0 1 M. Bavidson 12 5 3.0 33 0 TEAM 52 4 11 5.5 11 0 0.0 0 0 0 1 M. Bavidson 12 5 3.0 3 0 TEAM 52 4 10 2 3 10.0 6 0 0 0 0 1 M. Bavidson 12 5 11 0 0 0 0 0 1 M. Bavidson 12 5 10.0 0 0 0 1 CAM 102 10 0 0 0 1 CAM 52 2.9 0 0 0 0 0 1 CAM 102 10 0 0 0 1		NO	VDC	41/0		1.0110		тп		
M. Davis         138         503         3.6         18         3           Ollison         21         105         5.0         19t         1           W. Gallman         28         104         3.7         17         0           M. Ryan         40         82         2.1         17         1           K. Smith         9         31         3.4         8         0           P. Caccheaus         1         2         2.0         2         0           DPPONENTS         519         2.242         4.3         27         10           PRECEIVING         TAR         NO.         YPS         AVG         10         64           R. Pitts         110         68         1.026         10         64         5           R. Caccheaus         53         31         406         13.0         49         3           D. Zaccheaus         53         31         26         230         9.0         17         0           C. Rideg         9         4         23         8.0         17         0           C. Rideg         9         4         14         14.0         14         0		NU. 153	618	AVG		29				
C. Olicon         21         105         5.0         19t         T           W. Baliman         28         104         3.7         17         0           M. Ryan         40         82         2.1         17         1           K. Smith         9         31         3.4         8         0           C. Accheaus         1         2         2.0         2         0           TEAM         373         1.451         3.7         39         11           OpPONENTS         519         2.2422         4.3         20         2         0           TECM         TAR         NO.         YDS         AVG         LONG         TD         19           C. Ricterson         69         52         548         10.0         64         5           M. Davis         58         44         259         5.0         20         1         1           C. Ridley         57         31         26         6.0         11         1         1         1         1         1         1         1         1         1         1         1         1         1         1         1         1         1 <td></td> <td></td> <td></td> <td></td> <td></td> <td></td> <td></td> <td></td>										
N. Gaiman         28         104         3.7         17         0           K. Fyan         40         82         2.1         17         1           K. Smith         9         31         3.4         8         0           F.FarakS         3         6         2.0         2         0           O.Zaccheaus         1         2         2.0         2         0           TEAM         373         1.451         3.7         39         11           OPPONENTS         519         2.242         4.3         27         10           RECEIVING         TAR         NO.         YOS         AVG         10.0         49           R.Gage         9.4         6.6         770         11.0         47         4           R.Gaye         53         31         406         13.0         49         3           O.Zaccheaus         53         31         26         221         8.0         33         3           L.Smith         11         9         65         7.0         22         1         1           K.Baits         9         4         25         6.0         8         1	M. Davis							3		
M. Fyan         40         82         2.1         17         1           K. Smith         9         31         3.4         8         0           C. Smith         9         31         3.4         8         0           C. Zaccheaus         1         2         2.0         2         0           TEAM         333         1.451         3.7         39         11           PRECEIVING         TAR         NO.         YDS         2.0         2         0           PRECEIVING         TAR         NO.         YDS         3.7         39         11           R. Gage         94         66         770         11.0         49t         40           C. Patterson         69         52         54.8         10.0         64         5           M. Davis         58         44         259         5.0         20         17         0           J. Smith         10         9         56         6.0         11         0         17         0           J. Smith         10         9         56         6.0         8         0         17         0           L.Smith         10 <td></td> <td></td> <td></td> <td></td> <td></td> <td></td> <td></td> <td></td>										
K. Smith         9         31         3.4         8         0         0           F. Franks         3         6         2.0         2         0         0           TEAM         393         1.451         3.7         332         1.1           OPPOKENTS         519         2.242         4.3         2.7         19           RECEIVING         TAR         NO.         YOS         AVC         TONG         TO           K. Pitts         7.4         NO.         YOS         AVC         TONG         TO           K. Pitts         7.4         NO.         YOS         AVC         TONG         TO           R. Optis         58         4.4         257         5.0         20         1         1           O.Zaccheaus         53         31         406         13.0         49         3         <										
F. Franks         3         6         2.0         4         0         0           TEAM         393         1.451         3.7         39         11           OPPONENTS         519         2.242         4.3         2.7         19           RECEIVING         TAR         NO.         YDS         AVC         LONG         TD           K. Pitts         110         68         1.026         15.0         61         1           R. Gage         94         64         770         11.0         494         4           C. Patterson         69         52         546         13.0         61         1           C. Ridey         37         25         220         9.0         27         2         3           C. Ridey         37         25         200         9.0         27         2         3           L. Smith         11         9         55         7.0         32         23         3         0           L. Hass         3         1         21         21.0         21         0         21         0           J. Bake         6         4         42         30         8 <td></td> <td></td> <td></td> <td>2.1</td> <td></td> <td></td> <td></td> <td></td>				2.1						
1         2         2.0         2         0           TEM         393         1451         3.7         39         11           OPPONENTS         519         2.242         4.3         27         19           RECEIVING         TAR         NO.         192.         AVC         LONG         TD           K. Pitts         140         66         102.         AVC         LONG         TD           K. Patris         53         34         406         13.0         49         3           C. Fabris         52         31         240         30         33         3         3           C. Ridley         52         31         241         9.0         22         2         7         5         30         33         3 <td>K. Smith</td> <td></td> <td></td> <td></td> <td></td> <td></td> <td></td> <td></td>	K. Smith									
DEAM         1431         2.7         35         11           OPPONENTS         519         2.242         4.3         27         19           RECEIVING         TAR         NO.         YDS         AVG         LONG         TO           K. Pitts         110         68         1,025         15.0         61         1         1           R. Gage         9.4         66         770         11.0         497         4.4           R. Parties         110         68         1,025         54.8         10.0         64.4         5           M. Davis         53         34         4281         9.0         27         2         2         1.3         0         47         3         C. Ridey         3.3         1.2         1.2         2.5         2.80         9.0         1.7         0         1.1         0         1.2         2.5         2.80         9.0         1.7         0         1.4         1.4         1.0         1.4         1.8         0         1.7         1.8         0         1.2         1.1         0         0         0         1.1         0         0         0         0         0.1         1.1						4				
RECEIVING         TAR         NO.         YDS         AVC         LONG         TD           R. Bage         110         66         1022         15.0         61         14         46           C. Patterson         69         52         5.48         10.0         44         55           M. Davis         58         44         259         5.0         20         1           O. Zaccheaus         53         31         406         13.0         49         3           C. Ridtey         52         31         281         9.0         22         2         2           S. Smith         11         9         65         7.0         22         1         1         0           S. Smith         10         9         56         6.0         11         0	U. Zaccheaus		2					U		
RECEIVING         TAR         NO.         YDS         AVC         LONG         TD           K. Pitts         110         68         1020         15.0         41         1           R. Gage         69         52         548         10.0         49t         4           C. Patterson         69         52         548         10.0         49t         4           N.Davis         53         31         406         13.0         49         3           C.Ridley         57         25         280         7.0         27         2           C.Ridley         37         25         280         7.0         22         1           K.Smith         10         9         56         6.0         11         0           K.Smith         10         9         56         6.0         11         10         0           Q.Ollison         6         4         12         3.0         8         0         7           P.Hesse         6         5         43         8.0         17         0         0.0         10         0           Q.Ollison         54         377         3.987         10.		575	2 2 4 2 1	3.7						
K. Pitts         110         68         1026         15.0         61         1         1           R. Bage         94         66         770         11.0         49t         4           C. Patterson         69         52         548         10.0         64         5           M. Davis         58         444         259         5.0         20         1           O.Zaccheaus         53         31         406         13.0         49         3           C. Ridley         52         31         281         9.0         17         0           H. Hurst         31         26         221         8.0         33         3         L         Smith         10         9         56         6.0         11         0           C. Blake         9         4         25         6.0         8         0			2,242			21				
R. Gage       94       66       770       11.0       49t       4         C. Patterson       69       52       548       10.0       64       55         M. Davis       58       44       259       5.0       20       1         O. Zaccheaus       53       31       406       13.0       49       33         C. Ridley       52       31       281       9.0       17       0         S. Sharpe       37       25       230       9.0       17       0         H. Hurst       31       26       221       8.0       33       3       3         LSmith       10       9       56       6.0       11       0       0       0         C. Blake       9       4       25       6.0       8       0       0         C. Blake       9       4       14       14.0       14       0       0       0         Gellman       3       121       210       21       0       0       0       0         M. Baitman       3       121       210       210       21       0       0       0       0       0       0		TAR	NO.	YDS	AVG	LON	G			
C. Patterson 69 52 548 10.0 64 5 M. Davis 58 44 259 5.0 20 1 O. Zaccheaus 53 31 406 13.0 49 3 C. Ridley 52 31 281 9.0 22 2 T. Sharpe 37 25 230 9.0 17 0 H. Hurst 31 26 221 8.0 33 3 L. Smith 10 9 56 6.0 11 0 C. Blake 9 4 25 6.0 8 0 P. Hesse 6 5 43 8.0 17 0 C. Blake 9 4 25 6.0 8 0 P. Hesse 6 5 43 8.0 17 0 O. Ollison 6 4 12 3.0 8 0 H. Hurst 554 377 3.987 10.6 664 20 OPPONENTS 544 391 4.104 10.5 38 31 H. Hurst 1 1 1 10 10.0 10 0 TEAM 554 391 4.104 10.5 38 31 H. Hurst 3 1 2 202 16.8 661 21 0 D. Hawkins 2 11 55 11 0.5 66 A. Terrell 3 42 11 55 11 0 D. Harmon 2 0 66 60.0 661 1 D. Harmon 2 1 66 66.0 0 H. Walker 1 66 66.0 66.0 0 H. Walker 1 66 66.0 66.0 0 H. Walker 1 7 7 3 350 0 D. Harmon 2 0 0 H. Walker 1 66 66.0 66.0 0 H. Walker 1 7 0 D. Harmon 2 0 0 D. Harmon 2 0 0 D. Harmon 2 0 0 D. Harmon 1 2 3 3.0 1 D. Harmon 1 2 3 3.0 1 D. Harmon 1 2 3 3.0 1 D. Harmon 2 1 66 66.0 66.0 1 M. Walker 1 1 66 66.0 0 M. Walker 1 66 66.0 66.0 1 M. Davis 4 3 0 1 0 D. Harmon 2 0 0.0 0 D. Harmon 2 1 66 66.0 66.0 1 M. Davis 4 3 0 1 D. Harmon 12 3 3.0 0 M. Davis 4 4 3 0 1 D. Davis 4 4 3 0 1 D. Davis 4 4 3 0 1 D. Davis 4 4 3 0 D. Davis 4 4 3 0 D. Davis 4 4 3 0 D. Davis 4 4 3 D 0 D. Calquit 23 1.096 47.7 40.6 1 T. OD 0 D. Colquit 23 1.096 47.7 40.6 1 T. OD 0 D. Colquit 23 1.096 47.7 40.6 1 T. OD 0 D. Colquit 23 1.096 47.7 40.6 1 T. Morstead 22 1.015 46.1 41.0 2 D. Harkins 2 D. Colquit 23 1.096 47.7 40.6 1 T. Morstead 22 1.015 46.1 40.0 2 D. Colquit 23 1.096 47.7 40.6 1 T. Morstead 22 1.015 46.1 40.0 2 D. Colquit 23 1.096 47.7 40.6 1 T. Morstead 22 1.015 46.1 40.0 2 D. Colquit 23 1.096 47.7 40.6 1 T. Morstead 22 1.015 46.1 40.0 2 D. Colquit 23 1.096 47.7 40.6 1 D. Colquit 23 1.096 47.7 7 D. Colquit 23 1.096 47.7 40.6 1 D. Colquit 23 1.096 47.7 40.6 1 D		110			15.0					
Davis         58         44         259         5.0         20         1           O. Zaccheaus         53         31         406         13.0         49         3           C. Ridley         52         31         281         9.0         17         0           Sharpe         37         25         230         9.0         17         0           L. Smith         11         9         65         7.0         22         2           K. Smith         10         9         65         7.0         22         1           K. Smith         10         9         45         6.0         8         0           C. Blake         9         4         25         6.0         8         0           C. Ulison         6         4         12         3.0         17         0           Q. Ollison         6         4         12         3.0         18         0           F. Darby         4         1         14.04         10.0         10         0           TEAM         56.4         377         3.987         10.6         64         20           OPPONENTS         54.4	R. Gage	94						4		
0.7         2accheaus         53         31         406         13.0         49         3           C. Ridley         52         31         281         9.0         17         0           H. Hurst         31         26         221         8.0         33         3           K. Smith         10         9         56         6.0         11         0           K. Smith         10         9         56         6.0         11         0           C. Blake         9         4         25         6.0         8         0           C. Blake         9         4         12         3.0         8         0           C. Blake         9         4         12         1.0         21         0           G. Ollison         6         4         12         3.0         8         0           TEAM         554         377         3.987         10.6         64         20           OPPONENTS         564         391         4.104         10.5         38         31           FLAM         55         10         0         0         0         0           FLAM         12	C. Patterson									
C. Ridley 52 31 281 9.0 22 2 2 T. Sharpe 37 25 230 9.0 17 0 H. Hurst 31 26 221 8.0 33 3 L. Smith 11 9 65 7.0 22 1 T. Smith 11 9 65 7.0 22 1 C. Blake 9 4 25 6.0 8 0 C. Blake 9 4 25 6.0 8 0 T. Darby 4 1 14 14.0 14 0 O. Ollison 6 4 12 3.0 8 0 C. Blake 9 4 1 14 14.0 14 0 W. Gallman 3 1 21 21.0 21 0 W. Gallman 3 1 21 21.0 21 0 W. Gallman 3 1 21 21.0 21 0 TEAM 554 391 4.104 105 38 31 INTERCEPTIONS NO. YDS AVG LONG TD F. Oluckun 3 80 26.7 55 0 J. Hawkins 2 11 5.5 11 0 D. Harmon 12 00 0.0 0 W. Walker 1 66 66.0 66.0 0 W. Balker 1 66 66.0 66.0 0 W. Balker 1 66 66.0 0 W. Balker 1 0 D. Harmon 12 2 00 0 W. Balker 1 1 66 66 0 W. Balker 1 0 D. Balker 1 0 D. Balker 1 0 D. Balker 1 0 D. Balker 1 0 M. Davidson 1 1 1 TEAM 2 0 3 D. Harmon 2 2 D 0 0 W. Balker 1 0 C. Potterson 2 D 0 Q. Olison 1 T 1 TEAM 24 1 D 0 D. Colquitt 23 1.06 47.7 40.6 1 PUNTINC NO. YDS AVG LONG 1 D 0 C. Nizialek 18 817 45.4 39.8 2 M. Williams 2 D. Colquitt 23 1.06 47.7 40.6 1 PUNTINC NO. YDS AVG LONG 7 C. Milliams 2 D. Colquitt 23 1.06 47.7 40.6 1 T. Morstead 22 1.015 46.1 41.0 2 TI 66 1 DPONENTS 22 8 T 0 D. Colquitt 23 1.06 47.7 40.6 1 D. Colquitt 23 1.076 47.7 40.6 1 D 0 D. Colquitt 23 1.076 47.7 40.6 10 D 0 D. Colquitt 23 1.076 47.7 40.6 10 D 0 D. Colquitt 23 1.076 47.7 40.6 10 D 0 D. C										
Sharp         ST         ST <ths< td=""><td></td><td></td><td></td><td></td><td></td><td></td><td></td><td></td></ths<>										
H. Hurst         31         2.6         2.21         8.0         33         3           L.Smith         11         9         5.6         7.0         2.2         1           K.Smith         10         9         5.6         6.0         11         1           C.Blake         9         4         2.5         6.0         8         0           P.Hesse         6         5         4.3         8.0         17         0           Q.Ollison         6         4         1.2         3.0         8         0           P.Derby         4         1         1.4         1.0.0         10.0         0           TEAM         554         377         3.787         10.6         64         20           OPPONENTS         564         391         4.104         10.5         33         31           ITERCEPTIONS         NO.         YDS         AVG         LONG         755         0           J. Hawkins         2         11         5.5         11         0         0           J. Hawkins         2         10         0.0         0         0         0           J. Hawkins <t< td=""><td>C. Ridley</td><td></td><td></td><td></td><td></td><td></td><td></td><td>2</td></t<>	C. Ridley							2		
L Smith 11 9 65 7.0 22 1 K. Smith 10 9 55 6.0 11 0 C. Blake 9 4 25 6.0 8 D. Blake 9 4 1 14 14.0 14 0 OULISON 6 4 4 12 3.0 8 0 F. Darby 4 1 14 14.0 14 0 M. Gallman 3 1 21 21.0 21 0 M. Hall 1 1 1 0 10.0 10 0 TEAM 554 391 4.104 10.5 38 31 INTERCEPTIONS NO. YDS AVC LONG TD A. Harmon 2 0 0.0 0 0 J. Hawkins 2 11 5.5 11 0 D. Harmon 2 0 0.0 0 0 M. Walker 1 66 66.0 66t 1 M. Walker 1 66 66.0 66t 1 M. Bavidson 1 3 3.0 3t 1 TAFM 12 202 16.8 66t 2 OPPONENTS 15 118 7.9 35t 3 FUMBLES FUM LST FF REC TD M. Ryan 11 4 0 3 0 D. Bavis 4 3 0 1 0 M. Bavis 4 3 0 1 M. Ryan 11 1 4 0 3 M. Ryan 11 1 0 D. Jarwis 4 3 0 1 M. Bavis 4 3 0 1 M. Davis 4 3 0 1 M. Bavis 4 3 0 1 M. Bavis 4 3 0 1 M. Bavis 4 3 0 1 M. Davis 4 3 0 1 M. Davis 4 3 0 D. J 1 1 1 D. Jarmon 2 0 O 0 0 0 M. Bavis 4 3 0 M. Davis 4 0 M. Byan 11 4 0 M. Davis 4 0 M. Davis 4 3 0 M. Davis 4 3 0 M. Davis 4 3 0 M. Davis 4 3 0 M. Davis 4 3 M. Davis 4 M. Byan 11 4 M. Davis 4 M. Davis 4 M. Byan 11 M. Davis 4 M. Davis 4 M. Byan 11 M. Davis 4 M. Davis 4 M. Byan 11 M. Davis 4 M. D	T. Sharpe									
K. Smith       10       9       56       6.0       11       0         C. Blake       9       4       25       6.0       8       0         C. Blake       9       4       25       6.0       8       0         Q. Ollison       6       4       12       3.0       8       0         P. Hesse       6       5       4.3       8.0       17       0         Q. Ollison       6       4       12       3.0       8       0         F. Darby       4       1       1       10       0.0       14.0       14       0         W. Gallman       3       1       21       21.0       21       0       0         PLMEDEDTTS       564       391       4.104.0       35       0       0       0         J. Harkins       2       11       5.5       11       0       0       0         J. Harkins       2       0       0.0       0       0       0       0       0         M. Davidson       1       3       3.0       3t       1       1       1       0       0       0         D. Potonents1										
C. Blake         9         4         25         6.0         8         0           Q. Oltison         6         5         4.3         8.0         17         0           Q. Oltison         6         4         12         3.0         8         0           F. Darby         4         1         1.4         1.4.0         1.4         0           M. Galtman         3         1         21.0         21.0         0         0           M. Halt         1         1         10         10.0         10         0           TEAM         554         377         3.987         10.6         6.4         20           OPPONENTS         564         391         4.104         10.5         38         31           INTERCEPTIONS         NO.         YPS         AVG         LONG         To         AVG         10.0         0           J. Hawkins         2         11         5.5         11         0         0         1         0         0           J. Hawkins         2         11         3.0         3t         1         1         0         0         0         0         0         0	L. Smith							1		
$\begin{array}{c c c c c c c c c c c c c c c c c c c $										
P. Hesse 6 5 43 8.0 17 0 0. Ollison 6 4 12 3.0 8 0 F. Darby 4 1 14 14.0 14 0 W. Gallman 3 1 21 21.0 21 0 W. Gallman 3 1 21 21.0 21 0 M. Hall 554 377 3,787 10.6 64 20 0PPONENTS 564 391 4,104 10.5 38 31 INTERCEPTIONS NO. YDS AVC LONG TD F. Oluokun 3 80 26.7 56 0 A. Terrell 3 42 14.0 35 0 J. Hawkins 2 11 5.5 11 0 D. Harmon 2 0 0.0 0 W. Walker 1 66 660.0 66t 1 H. Davidson 1 3 3.0 3t 1 TEAM 12 2002 16.8 66t 2 0PPONENTS 15 118 7.9 35t 3 FUMBLES FUM LST FF REC TD M. Ryan 11 4 0 3 0. Davis 4 3 0 1 0 M. Davis 4 3 0 1 0 C. Gage 2 2 2 0 0 0 0 0 0 1 0 C. Patterson 2 0 0 0 0 0 0 0 0 0 0 0 0 0 0 0 0	C. Blake									
F. Darby       4       1       14       14.0.0       14       14.0.0       14       0       0.10.0       10.0 <th< td=""><td>P. Hesse</td><td></td><td>5</td><td></td><td></td><td></td><td></td><td></td></th<>	P. Hesse		5							
F. Darby       4       1       14       14.0.0       14       14.0.0       14       0       0.10.0       10.0 <th< td=""><td>Q. Ollison</td><td></td><td>4</td><td></td><td></td><td></td><td></td><td>0</td></th<>	Q. Ollison		4					0		
W. Galfman         3         1         21         21.0         21         0		4	1	14	14.0	14				
M. Hall         1         1         10         10.0         10         0           TEAM         554         377         3,987         10.6         643         20           OPPONENTS         564         391         4,104         10.5         33         31           INTERCEPTIONS         NO.         YDS         AVG         LONG         TD           F. Oluokun         3         80         26.7         55         0           A. Terrell         3         42         14.0         35         0           J. Harmon         2         0         0.0         0         0           M. Davidson         1         3         3.0         3t         1           TEAM         12         202         16.8         66t         1         0           M. Davidson         11         4         0         3         0         1           M. Davis         4         3         0         1         0         0         0           M. Bavis         4         3         0         1         0         0         0           Gage         2         0         0         0 <th< td=""><td>W. Gallman</td><td>3</td><td>1</td><td>21</td><td></td><td>21</td><td></td><td></td></th<>	W. Gallman	3	1	21		21				
TEAM         554         377         3,987         10.6         64         20           OPPONENTS         564         391         4,104         10.5         38         31           INTERCEPTIONS         NO.         YDS         AVG         LONG         TD           F. Oluokun         3         80         26.7         56         0           A. Terrelt         3         42         14.0         35         0           J. Hawkins         2         11         5.5         11         0           D. Harmon         2         0         0.0         0         0           M. Walker         1         66         66.0         66t         20           OPPONENTS         15         118         7.9         35t         3           FUMBLES         FUM         LST         FE         REC         TD           M. Rayan         1         4         0         3         0           M. Davis         4         3         0         1         0         0           QPEONENTS         1         1         1         0         0         0           Gage         2	M. Hall	1		10	10.0	10		0		
INTERCEPTIONS         NO.         YDS         AVG         LONG         TD           F. Oluokun         3         80         26.7         56         00           A. Terretl         3         42         14.0         35         00           J. Harmon         2         0         0.0         0         0           M. Walker         1         66         66.0         66t         1           M. Walker         1         66         66.0         66t         2           OPPONENTS         15         118         7.9         35t         3           FUMBLES         FUM         LST         FF         REC         TD           M. Ryan         11         4         0         3         0           M. Ryan         11         4         0         3         0           M. Ryan         11         1         0         0         0         0           Qage         2         2         0         0         0         0         0           Q. Olison         1         1         1         1         0         0         0           Q. Olison         1         0		554	377	3,987	10.6	64		20		
A. Terrell 3 42 14.0 35 0 J. Hawkins 2 11 55 11 0 D. Harmon 2 0 0.0 0 0 M. Walker 1 66 66.0 66t 1 M. Davidson 1 3 3.0 3t 1 TEAM 12 202 16.8 66t 2 OPPONENTS 15 118 7.9 35t 3 FUMBLES FUM LST FF REC TD M. Ryan 11 4 0 3 0 M. Davis 4 3 0 1 0 M. Bavis 4 3 0 1 0 M. Bavis 4 3 0 1 0 O. Davis 4 3 0 0 H. Hurst 3 1 0 0 0 O. Outison 1 1 1 0 O. Outison 1 1 1 0 O. Outison 2 0 0 M. Williams 1 0 1 2 C. Patterson 2 0 0 M. Williams 1 0 1 TEAM 224 11 2 DPPONENTS 23 10.076 47.7 40.6 1 7 66 D. Colquitt 23 1,076 47.7 40.6 1 7 66 D. Colquitt 23 1,075 46.1 41.0 2 11 64 O. Williams 20 12 153 7.7 23 0 TEAM 65 2,998 46.1 40.3 5 24 66 D. Colquitt 3 3 14 18 817 45.4 39.8 2 6 622 O TEAM 23 14 189 8.2 23 0 O PONENTS 24 11 22 10 C. Morstead 22 1,015 46.1 40.3 5 24 66 D. Colquitt 23 1,016 46.9 42.2 3 0 TEAM 65 2,998 46.9 42.2 3 0 TEAM 23 14 189 8.2 23 0 O PONENTS 24 11 22 10 A. Williams 23 14 189 8.2 23 0 O PONENTS 24 10 20 12 153 7.7 23 0 O Zaccheaus 3 2 2 41 20.5 24 00 C. Avitiliams 23 490 21.3 38 0 O PONENTS 24 1 20.5 24 00 C. Avitiliams 23 490 21.3 38 0 O PONENTS 24 1 20.5 24 0 C. Avitiliams 23 490 21.3 38 0 O PONENTS 24 1 20.5 24 0 C. Avitiliams 23 490 21.3 38 0 O PONENTS 34 810 23.8 1011 1 TEAM 46 999 21.7 38 O DPONENTS 34 810 23.8 1011 T MAR 46 999 21.7 38 O DPONENTS 34 810 23.8 1011 T FELD GOALS 1 19 20-29 30-39 40-49 50+ Y. Koo 0 0/0 8/8 9/9 40-49 50+ Y. Koo		564	391	4,104	10.5	38		31		
A. Terrell 3 42 14.0 35 0 J. Hawkins 2 11 55 11 0 D. Harmon 2 0 0.0 0 0 M. Walker 1 66 66.0 66t 1 M. Davidson 1 3 3.0 3t 1 TEAM 12 202 16.8 66t 2 OPPONENTS 15 118 7.9 35t 3 FUMBLES FUM LST FF REC TD M. Ryan 11 4 0 3 0 M. Davis 4 3 0 1 0 M. Bavis 4 3 0 1 0 M. Bavis 4 3 0 1 0 O. Davis 4 3 0 0 H. Hurst 3 1 0 0 0 O. Outison 1 1 1 0 O. Outison 1 1 1 0 O. Outison 2 0 0 M. Williams 1 0 1 2 C. Patterson 2 0 0 M. Williams 1 0 1 TEAM 224 11 2 DPPONENTS 23 10.076 47.7 40.6 1 7 66 D. Colquitt 23 1,076 47.7 40.6 1 7 66 D. Colquitt 23 1,075 46.1 41.0 2 11 64 O. Williams 20 12 153 7.7 23 0 TEAM 65 2,998 46.1 40.3 5 24 66 D. Colquitt 3 3 14 18 817 45.4 39.8 2 6 622 O TEAM 23 14 189 8.2 23 0 O PONENTS 24 11 22 10 C. Morstead 22 1,015 46.1 40.3 5 24 66 D. Colquitt 23 1,016 46.9 42.2 3 0 TEAM 65 2,998 46.9 42.2 3 0 TEAM 23 14 189 8.2 23 0 O PONENTS 24 11 22 10 A. Williams 23 14 189 8.2 23 0 O PONENTS 24 10 20 12 153 7.7 23 0 O Zaccheaus 3 2 2 41 20.5 24 00 C. Avitiliams 23 490 21.3 38 0 O PONENTS 24 1 20.5 24 00 C. Avitiliams 23 490 21.3 38 0 O PONENTS 24 1 20.5 24 0 C. Avitiliams 23 490 21.3 38 0 O PONENTS 24 1 20.5 24 0 C. Avitiliams 23 490 21.3 38 0 O PONENTS 34 810 23.8 1011 1 TEAM 46 999 21.7 38 O DPONENTS 34 810 23.8 1011 T MAR 46 999 21.7 38 O DPONENTS 34 810 23.8 1011 T FELD GOALS 1 19 20-29 30-39 40-49 50+ Y. Koo 0 0/0 8/8 9/9 40-49 50+ Y. Koo	* INTERCEPTIONS	NO	vne	AVG		LONG		тп		
A. Terrell 3 42 14.0 35 0 J. Hawkins 2 11 55 11 0 D. Harmon 2 0 0.0 0 0 M. Walker 1 66 66.0 66t 1 M. Davidson 1 3 3.0 3t 1 TEAM 12 202 16.8 66t 2 OPPONENTS 15 118 7.9 35t 3 FUMBLES FUM LST FF REC TD M. Ryan 11 4 0 3 0 M. Davis 4 3 0 1 0 M. Bavis 4 3 0 1 0 M. Bavis 4 3 0 1 0 O. Davis 4 3 0 0 H. Hurst 3 1 0 0 0 O. Outison 1 1 1 0 O. Outison 1 1 1 0 O. Outison 2 0 0 M. Williams 1 0 1 2 C. Patterson 2 0 0 M. Williams 1 0 1 TEAM 224 11 2 DPPONENTS 23 10.076 47.7 40.6 1 7 66 D. Colquitt 23 1,076 47.7 40.6 1 7 66 D. Colquitt 23 1,075 46.1 41.0 2 11 64 O. Williams 20 12 153 7.7 23 0 TEAM 65 2,998 46.1 40.3 5 24 66 D. Colquitt 3 3 14 18 817 45.4 39.8 2 6 622 O TEAM 23 14 189 8.2 23 0 O PONENTS 24 11 22 10 C. Morstead 22 1,015 46.1 40.3 5 24 66 D. Colquitt 23 1,016 46.9 42.2 3 0 TEAM 65 2,998 46.9 42.2 3 0 TEAM 23 14 189 8.2 23 0 O PONENTS 24 11 22 10 A. Williams 23 14 189 8.2 23 0 O PONENTS 24 10 20 12 153 7.7 23 0 O Zaccheaus 3 2 2 41 20.5 24 00 C. Avitiliams 23 490 21.3 38 0 O PONENTS 24 1 20.5 24 00 C. Avitiliams 23 490 21.3 38 0 O PONENTS 24 1 20.5 24 0 C. Avitiliams 23 490 21.3 38 0 O PONENTS 24 1 20.5 24 0 C. Avitiliams 23 490 21.3 38 0 O PONENTS 34 810 23.8 1011 1 TEAM 46 999 21.7 38 O DPONENTS 34 810 23.8 1011 T MAR 46 999 21.7 38 O DPONENTS 34 810 23.8 1011 T FELD GOALS 1 19 20-29 30-39 40-49 50+ Y. Koo 0 0/0 8/8 9/9 40-49 50+ Y. Koo		3	80	26.7		56				
J. Hawkins         2         11         5.5         11         0           D. Harmon         2         0         0.0         0         0           M. Walker         1         66         66.0         66t         1           M. Davidson         1         3         3.0         3t         1           TEAM         12         202         16.8         66t         2           OPPONENTS         15         118         7.9         35t         3           FUMBLES         FUM         LST         FF         REC         TD           M. Ryan         11         4         0         3         0           M. Ryan         11         1         0         0         0           R. Gage         2         2         0         0         0         0           C. Patterson         2         0         0         1         0         0         0           C. Gossett         0         0         0         1         2         0         0           C. Gossett         0         0         1         2         10         0         0           D. Colquitt		3								
D. Harmon         2         0         0.0         0         0           M. Walker         1         66         66.0         66t         1           M. Davidson         1         3         3.0         3t         1           TEAM         12         202         16.8         66t         2           OPPONENTS         15         118         7.9         35t         3           FUMBLES         FUM         LST         FF         REC         TD           M. Ryan         11         4         0         3         0           M. Davis         4         3         0         1         0         0           R. Gage         2         2         0         0         0         0         0           Q. Ollison         1         1         1         0         0         0         0           Q. Sossett         0         0         0         0         1         0         0           PPONENTS         22         8         1         7         66         1           D. Colquitt         23         1096         47.7         40.6         1         7 <t< td=""><td></td><td>2</td><td></td><td>55</td><td></td><td></td><td></td><td></td></t<>		2		55						
M. Walker       1       66       66.0       66t       1         M. Davidson       1       3       3.0       3t       1         TEAM       12       202       16.8       66t       2         OPPONENTS       15       118       7.9       35t       3         FUMBLES       FUM       LST       FF       RC       TD         M. Ryan       11       4       0       3       0         M. Byan       11       4       0       3       0         R. Gage       2       2       0       0       0         Q. Olision       1       1       1       0       0       0         Q. Ulison       1       1       1       0       0       0       0         C. Gassett       0       0       0       1       2       0       0         C. Gossett       0       0       0       1       0       0       0         C. Gossett       0       0       1       7       0       0       0       1       0         D. Colquitt       23       1,096       47.7       40.6       1       7<										
M. Davidson         1         3         3.0         3t         1           TEAM         12         202         16.8         64bt         2           OPPONENTS         15         118         7.9         35t         3           FUMBLES         FUM         LST         FF         REC         TD           M. Ryan         11         4         0         3         0           M. Davis         4         3         0         1         0           R. Gage         2         2         0         0         0           N. Ultison         1         1         0         0         0           Q. Ollison         1         1         0         0         0           Q. Ollison         1         1         1         0         0         0           Q. Ollison         1         0         1         0         0         0         1         0           Q. Gossett         0         0         0         1         0         0         1         0           PPONTING         NO.         YDS         AVG         NET <tb< td="">         IN         NG         0         0<!--</td--><td></td><td></td><td></td><td></td><td></td><td></td><td></td><td></td></tb<>										
TEAM         12         202         16.8         66t         2           OPPONENTS         15         118         7.9         35t         3           FUMBLES         FUM         LST         FF         REC         TD           M. Ryan         11         4         0         3         0           M. Davis         4         3         0         1         0           R. Gage         2         2         0         0         0           H. Hurst         3         1         0         0         0           Q. Ollison         1         1         1         0         0         0           C. Patterson         2         0         0         1         0         0         0           C. Gossett         0         0         0         1         1         0         0           DPONENTS         22         8         1         7         0         0           DPPONENTS         22         10.15         46.1         41.0         2         11         66         1           D. Colquitt         23         1/016         47.7         40.6         1										
OPPONENTS         15         118         7.9         35t         3           FUMBLES         FUM         LST         FF         REC         TD           M. Ryan         11         4         0         3         0           M. Ryan         11         4         0         3         0           M. Ryan         11         4         0         3         0           M. Bavis         4         3         0         1         0         0           R. Gage         2         2         0         0         0         0         0           Q. Ollision         1         1         1         0         0         0         0           C. Patterson         2         0         0         1         0         0         0           C. Gossett         0         0         0         1         0         0         0           D. Colquitt         23         1,096         47.7         40.6         1         7         66         1           D. Colquitt         23         1,096         47.7         40.6         1         7         66         1           D. Co	M. Davidson	12						2		
FUMBLES         FUM         LST         FF         REC         TD           M. Ryan         11         4         0         3         0           M. Davis         4         3         0         1         0           R. Gage         2         2         0         0         0           H. Hurst         3         1         0         0         0           Q. Ollison         1         1         1         0         0         0           C. Patterson         2         0         0         3         0         0           A. McGary         0         0         0         1         2         0         0           C. Gossett         0         0         0         1         0         0         0           D. Colquitt         23         1,096         47.7         40.6         1         7         66         1           D. Colquitt         23         1,015         46.1         41.0         2         11         64         0           C. Nizialek         18         817         45.4         39.8         2         6         62         0         0	OPPONENTS	15				35t		23		
M. Ryan       11       4       0       3       0         M. Davis       4       3       0       1       0       0         R. Gage       2       2       0       0       0       0         H. Hurst       3       1       0       0       0       0         Q. Ollison       1       1       1       0       0       0         C. Hurst       3       1       0       1       0       0       0         C. Misson       2       0       0       1       0       0       0         C. Misson       1       0       1       2       0       0       0       0         PUNTING       24       11       2       11       0		FUM				DEC				
M. Dávis     4     3     0     1     0       R. Gage     2     2     0     0     0       H. Hurst     3     1     0     0     0       Q. Ollison     1     1     1     0     0       Q. Ollison     1     1     1     0     0       C. Patterson     2     0     0     1     0       A. Williams     1     0     1     2     0       C. Gossett     0     0     0     1     0       C. Gossett     0     0     0     1     0 <b>PUNTING</b> NO.     YDS     AVG     NET     TB     IN     LG       D. Colquitt     23     1,096     47.7     40.6     1     7     66       T. Morstead     22     1,015     46.1     41.0     2     1     64     0       C. Nizialek     18     817     45.4     39.8     2     6     622     0       Y. Koo     2     70     35.0     5     0     465     0       PUNT RETURNS     RET     FC     YDS     AVG     17     0       CEAM     23     14     187		11				3 REC				
R. Gage       2       2       0       0       0         H. Hurst       3       1       0       0       0         Q. Ollison       1       1       1       0       0         C. Patterson       2       0       0       3       0         K. McGary       0       0       0       1       0         A. Williams       1       0       1       2       0         C. Gossett       0       0       0       1       0         D. Colquitt       23       1/096       47.7       40.6       1       7       66         D. Colquitt       23       1/015       46.1       41.0       2       11       64       0         C. Norstead       22       1/015       46.1       41.0       2       11       64       0         C. Nizialek       18       817       45.4       39.8       2       6       62       0         Y. Koo       2       70       35.0       35.0       0       0       45       0         PPONENTS       53       2,485       46.9       42.2       3       40       0       0										
H. Hurst       3       1       0       0       0         Q. Ollison       1       1       1       0       0       0         Q. Ollison       1       1       1       0       0       0         C. Patterson       2       0       0       3       0         K. McGary       0       0       0       1       0         A. Williams       1       0       1       2       0         C. Gossett       0       0       0       1       0         OPPONENTS       22       8       1       7       0         OPPONENTS       22       8       1       7       0         OPPONENTS       22       1015       46.1       1.0       2       11       64         D. Colquitt       23       1,096       47.7       40.6       1       7       66       1         T. Morstead       22       1,015       46.1       41.0       2       16       44       0         V. Koo       2       70       35.0       30.0       0       45       0         OPONENTS       53       2,485       46.9       <		2	2							
Q. Ollison       1       1       1       1       0       0         C. Patterson       2       0       0       3       0         K. McGary       0       0       0       1       0         A. Williams       1       0       1       2       0         C. Gossett       0       0       0       1       0         TEAM       24       11       2       11       0         OPPONENTS       22       8       1       7       0         PUNTING       NO.       YDS       AVG       NET       B       IN       LG       B         D. Colquitt       23       1,096       47.7       40.6       1       7       66       1         T. Morstead       22       1,015       46.1       41.0       2       11       64       0         C. Nizialek       18       817       45.4       39.8       2       6       62       0         Y. Koo       2       70       35.0       35.0       0       0       45       0         OPPONENTS       53       2,485       46.9       42.2       3       60										
C. Patterson         2         0         0         3         0           K. McGary         0         0         0         1         0										
K. McGary         0         0         0         0         1         0           A. Williams         1         0         1         2         0           C. Gossett         0         0         0         1         2         0           C. Gossett         0         0         0         1         0         0           PUNTING         NO.         YDS         AVG         NET         TB         IN         LG         B           D. Colquitt         23         1,096         47.7         40.6         1         7         66         1           T. Morstead         22         1015         46.1         41.0         2         1         64         0           C. Noce         2         70         35.0         0         0         45         0           C. Koo         2         70         35.0         35.0         0         0         46         1           OPPONENTS         53         2,485         46.9         40.3         5         24         66         1           OPPONENTS         53         2,485         46.9         42.2         3         23         0										
A. Witlands       1       0       1       2       0         C. Gossett       0       0       0       1       0       1         TEAM       24       11       2       11       0         OPPONENTS       22       8       1       7       0         PUNTING       NO.       YDS       AVG       NET       TB       IN       LG       B         D. Colquitt       23       1,096       47.7       40.6       1       7       66       1         D. Morstead       22       1,015       46.1       41.0       2       11       64       0         C. Nizialek       18       817       45.4       39.8       2       6       62       0         Y. Koo       2       70       35.0       0       0       45       0         OPPONENTS       53       2,485       46.9       42.2       3       23       60       0         PUNT RETURNS       RET       FC       YDS       AVG       LONG       TD         A. Williams       20       12       153       7.7       23       0       0         O.Zaccheaus										
C. Gossett         0         0         0         1         0           TEAM         24         11         2         11         0           OPPONENTS         22         8         1         7         0           PUNTING         NO.         YDS         AVG         NET         TB         IN         LG         B           D. Colquitt         23         1,096         47.7         40.6         1         7         66         1           T. Morstead         22         1,015         46.1         41.0         2         11         64         0           C. Nizialek         18         817         45.4         39.8         2         6         62         0           Y. Koo         2         70         35.0         35.0         0         0         45         0           TEAM         65         2,998         46.1         40.3         5         24         66         1           OPPONENTS         53         2,485         46.9         42.2         3         23         60         0           PUNT RETURNS         RET         FC         YDS         AVG         LONG         TD<										
TEAM         24         11         2         11         0           OPPONENTS         22         8         1         7         0           PUNTING         NO.         YDS         AVG         NET         TB         IN         LG         B           D. Colquitt         23         1,076         47.7         40.6         1         7         66         1           T. Morstead         22         1,015         46.1         41.0         2         11         64         0           C. Nizialek         18         817         45.4         39.8         2         6         62         0           Y. Koo         2         70         35.0         0         0         45         0           OPPONENTS         53         2,485         46.9         42.2         3         0         0           PUNT RETURNS         RET         FC         YDS         AVG         LONG         TD           A. Williams         20         12         153         7.7         23         0         0           OPPONENTS         25         17         235         9.0         26         0         0										
PUNTING         NO.         YDS         AVG         NET         TB         IN         LG         B           D. Colquitt         23         1,096         47.7         40.6         1         7         66         1           T. Morstead         22         1,015         46.1         41.0         2         1         64         0           C. Nizialek         18         817         45.4         39.8         2         6         62         0           Y. Koo         2         70         35.0         50         0         0.45         0           TEAM         65         2,998         46.1         40.3         5         24         66         1           OPPONENTS         53         2,485         46.9         42.2         3         23         60         0           PUNT RETURNS         RET         FC         YDS         AVG         LONG         TD           A. Williams         20         12         153         7.7         23         0           D.2accheaus         3         2         36         12.0         17         0           TEAM         23         14         189		24								
PUNTING         NO.         YDS         AVG         NET         TB         IN         LG         B           D. Colquitt         23         1,096         47.7         40.6         1         7         66         1           T. Morstead         22         1,015         46.1         41.0         2         1         64         0           C. Nizialek         18         817         45.4         39.8         2         6         62         0           Y. Koo         2         70         35.0         50         0         0.45         0           TEAM         65         2,998         46.1         40.3         5         24         66         1           OPPONENTS         53         2,485         46.9         42.2         3         23         60         0           PUNT RETURNS         RET         FC         YDS         AVG         LONG         TD           A. Williams         20         12         153         7.7         23         0           D.2accheaus         3         2         36         12.0         17         0           TEAM         23         14         189		22	8	1		7		0		
D. Colquitt         23         1,096         47.7         40.6         1         7         66         1           T. Morstead         22         1,015         46.1         41.0         2         11         64         0           C. Nizialek         18         817         45.4         39.8         2         6         62         0           Y. Koo         2         70         35.0         0         0         45         0           OPPONENTS         53         2,998         46.1         40.3         5         24         66         1           OPPONENTS         53         2,485         46.9         42.2         3         23         60         0           * PUNT RETURNS         RET         FC         YDS         AYG         LONG         TD           A. Williams         20         12         153         7.7         23         0         0           OPPONENTS         26         17         235         9.0         26         0         0           C. Zaccheaus         3         2         490         21.3         38         0         0           OPPONENTS         26										
T. Morŝtead         22         1,015         46.1         41.0         2         11         64         0           C. Nizialek         18         817         45.4         39.8         2         6         62         0           Y. Koo         2         70         35.0         35.0         0         0         45         0           TEAM         65         2,998         46.1         40.3         5         24         66         1           OPPONENTS         53         2,485         46.9         42.2         3         23         60         0           * PUNT RETURNS         RET         FC         YDS         AVG         LONG         TD           A. Williams         20         12         153         7.7         23         0           O.Zaccheaus         3         2         36         12.0         17         0           TEAM         23         14         189         8.2         23         0           OPPONENTS         26         17         235         9.0         26         0           V.WILIams         23         490         21.3         38         0							1.0			
C. Nizialek 18 817 45.4 39.8 2 6 62 0 Y. Koo 2 70 35.0 35.0 0 45 0 TEAM 65 2,998 46.1 40.3 5 24 66 1 OPPONENTS 53 2,485 46.9 42.2 3 23 60 0 PUNT RETURNS RET FC YDS AVG LONG TD A. Williams 20 12 153 7.7 23 0 O. Zaccheaus 3 2 36 12.0 17 0 TEAM 23 14 189 8.2 23 0 OPPONENTS 26 17 235 9.0 26 0 PHONENTS 26 17 235 9.0 26 0 C. Patterson 18 434 24.1 32 0 O. Zaccheaus 2 41 20.5 24 0 K. Smith 2 26 11 88 8.0 8 0 TEAM 46 999 21.7 38 0 OPPONENTS 34 810 23.8 1011 1 FELD GOALS 1-19 20-29 30-39 40-49 50+ Y. Koo 0/0 8/8 9/9 6/7 46/5		NO.	YDS AVG	NET		IN		В		
Y. Koo         2         70         35.0         0         0         45         0           TEAM         65         2,998         46.1         40.3         5         24         66         1           OPPONENTS         53         2,485         46.1         40.3         5         24         66         1           OPPONENTS         53         2,485         46.9         42.2         3         23         60         0           PUNT RETURNS         RET         FC         YDS         AVG         LONG         TD           A. Williams         20         12         153         7.7         23         0         0           OPPONENTS         28         14         189         8.2         23         0         0           OPPONENTS         26         17         235         9.0         26         0         0         0           A Williams         23         470         21.3         38         0         0         2         41         20.5         24         0         0         0         0         0         0         0         0         0         0         0         0         0 </td <td>D. Colquitt</td> <td>NO. 23</td> <td>YDS AVG 1,096 47.7</td> <td>40.6</td> <td>1</td> <td></td> <td>66</td> <td>В 1</td>	D. Colquitt	NO. 23	YDS AVG 1,096 47.7	40.6	1		66	В 1		
TEAM         65         2,998         46.1         40.3         5         24         66         1           OPPONENTS         53         2,485         46.9         42.2         3         23         60         0           PUNT RETURNS         RET         FC         YDS         AVG         LONG         TD           A. Williams         20         12         153         7.7         23         0           O.Zaccheaus         3         2         36         12.0         17         0           TEAM         23         14         189         8.2         23         0           OPPONENTS         26         17         235         9.0         26         0           * KICKOFF RETURNS         NO.         YDS         AVG         LONG         TD           A. Williams         23         490         21.3         38         0           C. Patterson         18         434         24.1         32         0           O.Zaccheaus         2         41         20.5         24         0           D.Bates         1         8         8.0         8         0           TEAM	D. Colquitt T. Morstead	22	1.015 46.1	40.6 41.0	1 2	11	66 64	B 1 0		
• PUNT RETURNS         RET         FC         YDS         AVG         LONG         TD           A. Williams         20         12         153         7.7         23         0           O. Zaccheaus         3         2         36         12.0         17         0           TEAM         23         14         189         8.2         23         0           OPPONENTS         26         17         235         9.0         26         0           * KICKOFF RETURNS         NO.         YDS         AVG         LONG         TD           A. Williams         23         490         21.3         38         0           C. Patterson         18         434         24.1         32         0           O. Zaccheaus         2         41         20.5         24         0           O. Zaccheaus         2         26         13.0         16         0           D. Bates         1         8         8.0         8         0           TEAM         46         999         21.7         38         0           OPPONENTS         34         810         23.8         101t         1	D. Colquitt T. Morstead C. Nizialek	22 18	1,015 46.1 817 45.4	40.6 41.0 39.8	1 2 2	11 6	66 64 62	B 1 0 0		
• PUNT RETURNS         RET         FC         YDS         AVG         LONG         TD           A. Williams         20         12         153         7.7         23         0           O. Zaccheaus         3         2         36         12.0         17         0           TEAM         23         14         189         8.2         23         0           OPPONENTS         26         17         235         9.0         26         0           * KICKOFF RETURNS         NO.         YDS         AVG         LONG         TD           A. Williams         23         490         21.3         38         0           C. Patterson         18         434         24.1         32         0           O. Zaccheaus         2         41         20.5         24         0           O. Zaccheaus         2         26         13.0         16         0           D. Bates         1         8         8.0         8         0           TEAM         46         999         21.7         38         0           OPPONENTS         34         810         23.8         101t         1	D. Colquitt T. Morstead C. Nizialek Y. Koo	22 18 2	1,015 46.1 817 45.4 70 35.0	40.6 41.0 39.8 35.0	1 2 2 0	11 6 0	66 64 62 45	<b>B</b> 1 0 0		
A. Williams         20         12         153         77         23         0           0. Zaccheaus         3         2         36         12.0         17         0           TEAM         23         14         189         8.2         23         0           0PPONENTS         26         17         235         9.0         26         0           • KICKOFF RETURNS         0.23         490         21.3         38         0         0           • KICKOFF RETURNS         23         490         21.3         38         0         0           C. Patterson         18         434         24.1         32         0         0           O. Zaccheaus         2         41         20.5         24         0         0           D. Bates         1         8         8.0         8         0         0           DEAM         46         999         21.7         38         0         0           OPPONENTS         34         810         23.8         101t         1           * FIELD GOALS         1-19         20-29         30-39         40-49         50+           Y. Koo         0/0	D. Colquitt T. Morstead C. Nizialek Y. Koo TEAM	22 18 2	1,015 46.1 817 45.4 70 35.0	40.6 41.0 39.8 35.0	1 2 2 0	11 6 0	66 64 62 45 66	<b>B</b> 1 0 0		
0. Zaccheaus         3         2         36         12.0         17         0           TEAM         23         14         189         8.2         23         0         0           OPPONENTS         26         17         235         9.0         26         0         2           • KICKOFF RETURNS         NO.         YDS         AVG         LONG         TD           A. Williams         23         490         21.3         38         0           C. Patterson         18         434         24.1         32         0           O. Zaccheaus         2         41         20.5         24         0           O. Santh         2         26         13.0         16         0           D. Bates         1         8         8.0         8         0           TEAM         46         999         21.7         38         0           OPPONENTS         34         810         23.8         1011         1           * FIELD GOALS         1-19         20-29         30-39         40-49         50+           Y. Koo         0/0         8/8         9/9         6/7         6/7	D. Colquitt T. Morstead C. Nizialek Y. Koo TEAM OPPONENTS	22 18 2 <b>65</b> 53	1,015 46.1 817 45.4 70 35.0 2,998 46.1 2,485 46.9	40.6 41.0 39.8 35.0 <b>40.3</b> <b>42.2</b>	1 2 2 0	11 6 0 <b>24</b> 23	66 64 62 45 66 60	B 1 0 0 1 0		
TEAM         23         14         189         8.2         23         0           OPPONENTS         26         17         235         9.0         26         0           VENCROFF RETURNS         NO.         YDS         AVG         LONG         TD           A. Williams         23         490         21.3         38         0           C. Patterson         18         434         24.1         32         0           O. Zaccheaus         2         41         20.5         24         0           D. Bates         1         8         8.0         8         0           TEAM         46         999         21.7         38         0           OPPONENTS         34         810         23.8         101t         1           * FIELD GOALS         1-19         20-29         30-39         40-49         50+           Y. Koo         0/0         8/8         9/9         6/7         4/5	D. Colquitt T. Morstead C. Nizialek Y. Koo TEAM OPPONENTS • PUNT RETURNS	22 18 2 <b>65</b> 53	1,015 46.1 817 45.4 70 35.0 2,998 46.1 2,485 46.9	40.6 41.0 39.8 35.0 <b>40.3</b> <b>42.2</b>	1 2 0 5 3	11 6 0 <b>24</b> 23	66 64 62 45 66 60	B 1 0 0 1 0 TD		
TEAM         23         14         189         8.2         23         0           OPPONENTS         26         17         235         9.0         26         0           KICKOFF RETURNS         NO.         YDS         AVG         LONG         TD           A. Williams         23         490         21.3         38         0           C. Patterson         18         434         24.1         32         0           O. Zaccheaus         2         41         20.5         24         0           O. Saccheaus         1         8         8.0         8         0           D. Bates         1         8         8.0         8         0           TEAM         45         999         21.7         38         0           OPPONENTS         34         810         23.8         101t         1           * FIELD GOALS         1-19         20-29         30-39         40-49         50+           Y. Koo         0/0         8/8         9/9         6/7         4/5	D. Colquitt T. Morstead C. Nizialek Y. Koo TEAM OPPONENTS • PUNT RETURNS A. Williams	22 18 2 65 53 RET 20	1,015 46.1 817 45.4 70 35.0 2,998 46.1 2,485 46.9 FC 12	40.6 41.0 39.8 35.0 40.3 42.2 YDS 153	1 2 0 5 3 <b>AVG</b> 7.7	11 6 0 24 23 LON 23	66 64 62 45 66 60	B 1 0 0 1 0 <b>1</b> 0 0		
* KICKOFF RETURNS         NO.         YDS         AVG         LONG         TD           A. Williams         23         490         21.3         38         0           C. Patterson         18         434         24.1         32         0           O. Zaccheaus         2         41         20.5         24         0           O. Zaccheaus         2         26         13.0         16         0           D. Bates         1         8         8.0         8         0           TEAM         46         999         21.7         38         0           OPPONENTS         34         810         23.8         101t         1           * FIELD GOALS         1-19         20-29         30-39         40-49         50+           Y. Koo         0/0         8/8         9/9         6/7         4/5	D. Colquitt T. Morstead C. Nizialek Y. Koo TEAM OPPONENTS PUNT RETURNS A. Williams O. Zaccheaus	22 18 2 <b>65</b> 53 <b>RET</b> 20 3	1,015 46.1 817 45.4 70 35.0 2,998 46.1 2,485 46.9 FC 12 2	40.6 41.0 39.8 35.0 40.3 42.2 YDS 153 36	1 2 0 5 3 <b>AVG</b> 7.7 12.0	11 6 0 <b>24</b> 23 <b>LON</b> 23 17	66 64 62 45 66 60	B 1 0 1 1 0 <b>1</b> 0 0 0		
A. Williams         23         490         21.3         38         0           C. Patterson         18         434         24.1         32         0           O. Zaccheaus         2         41         20.5         24         0           O. Zaccheaus         2         41         20.5         24         0           D. Bates         1         8         8.0         8         0           TEAM         46         999         21.7         38         0           OPPONENTS         34         810         23.8         101t         1           * FIELD GOALS         1-19         20-29         30-39         40-49         50+           Y. Koo         0/0         8/8         9/9         6/7         4/5	D. Colquitt T. Morstead C. Nizialek Y. Koo <b>TEAM</b> <b>PUNT RETURNS</b> A. Williams O. Zaccheaus <b>TEAM</b>	22 18 2 <b>65</b> 53 <b>RET</b> 20 3 <b>23</b>	1,015 46.1 817 45.4 70 35.0 2,998 46.1 2,485 46.9 FC 12 2 14	40.6 41.0 39.8 35.0 40.3 42.2 YDS 153 36 189	1 2 0 5 3 <b>AVG</b> 7.7 12.0 <b>8.2</b>	11 6 0 24 23 LON 23 17 23	66 64 62 45 66 60	B 1 0 1 1 0 <b>1</b> 0 0 0		
A. Williams         23         490         21.3         38         0           C. Patterson         18         434         24.1         32         0           O. Zaccheaus         2         41         20.5         24         0           O. Zaccheaus         2         41         20.5         24         0           D. Bates         1         8         8.0         8         0           TEAM         46         999         21.7         38         0           OPPONENTS         34         810         23.8         101t         1           * FIELD GOALS         1-19         20-29         30-39         40-49         50+           Y. Koo         0/0         8/8         9/9         6/7         4/5	D. Colquitt T. Morstead C. Nizialek Y. Koo <b>TEAM</b> <b>PUNT RETURNS</b> A. Williams O. Zaccheaus <b>TEAM</b>	22 18 2 <b>65</b> 53 <b>RET</b> 20 3 <b>23</b>	1,015 46.1 817 45.4 70 35.0 2,998 46.1 2,485 46.9 FC 12 2 14	40.6 41.0 39.8 35.0 40.3 42.2 YDS 153 36 189	1 2 0 5 3 <b>AVG</b> 7.7 12.0 <b>8.2</b>	11 6 0 24 23 LON 23 17 23	66 64 62 45 66 60	B 1 0 1 1 0 <b>1</b> 0 0 0		
C. Patterson         18         434         24.1         32         0           0. Zaccheaus         2         41         20.5         24         0           0. Zaccheaus         2         41         20.5         24         0           D. Bates         1         8         8.0         8         0           D. Bates         1         8         8.0         8         0           OPPONENTS         34         810         23.8         101t         1           * FIELD GOALS         1-19         20-29         30-39         40-49         50+           Y. Koo         0/0         8/8         9/9         6/7         4/5	D. Colquitt T. Morstead C. Nizialek Y. Koo TEAM OPPONENTS • PUNT RETURNS A. Witliams O. Zaccheaus TEAM OPPONENTS	22 18 2 65 53 <b>RET</b> 20 3 23 23 26	1,015 46.1 817 45.4 70 35.0 2,998 46.1 2,485 46.9 FC 12 2 14 17	40.6 41.0 39.8 35.0 <b>40.3</b> <b>42.2</b> <b>YDS</b> 153 36 189 235	1 2 0 5 3 <b>AVG</b> 7.7 12.0 <b>8.2</b>	11 6 0 24 23 23 23 17 23 26	66 64 62 45 66 60	B 1 0 0 1 0 1 0 0 0 0 0 0		
0. Zaccheaus         2         41         20.5         24         0           K. Smith         2         26         13.0         16         0           D. Bates         1         8         8.0         8         0           TEAM         46         999         21.7         38         0           OPPONENTS         34         810         23.8         101t         1           * FIELD GOALS         1-19         20-29         30-39         40-49         50+           Y. Koo         0/0         8/8         9/9         6/7         4/5	D. Colquitt T. Morstead C. Nizialek Y. Koo TEAM OPPONENTS • PUNT RETURNS A. Williams O. Zaccheaus TEAM OPPONENTS • KICKOFF RETURNS	22 18 2 65 53 <b>RET</b> 20 3 23 23 26	1,015 46.1 817 45.4 70 35.0 2,998 46.1 2,485 46.9 FC 12 2 14 17	40.6 41.0 39.8 35.0 40.3 42.2 YDS 153 36 189 235 AVG 21.3	1 2 0 5 3 <b>AVG</b> 7.7 12.0 <b>8.2</b>	11 6 0 24 23 23 23 17 23 26	66 64 62 45 66 60	B 1 0 0 1 0 0 0 0 0 0 0 0 0 0 0 0 0 0		
K. Smith         2         26         13.0         16         0           D. Bates         1         8         8.0         8         0           TEAM         46         999         21.7         38         0           OPPONENTS         34         810         23.8         101t         1           * FIELD GOALS         1.19         20-29         30-39         40-49         50+           Y. Koo         0/0         8/8         9/9         6/7         4/5	D. Colquitt T. Morstead C. Nizialek Y. Koo TEAM OPPONENTS PUNT RETURNS A. Williams O. Zaccheaus TEAM OPPONENTS KICKOFF RETURNS A. Williams	22 18 2 <b>65</b> <b>53</b> <b>RET</b> 20 3 <b>23</b> 26 <b>NO.</b> 23	1,015 46.1 817 45.4 70 35.0 2,998 46.1 2,485 46.9 FC 12 2 14 17 YDS 490	40.6 41.0 39.8 35.0 40.3 42.2 YDS 153 36 189 235 AVG 21.3	1 2 0 5 3 <b>AVG</b> 7.7 12.0 <b>8.2</b>	11 6 0 24 23 17 23 17 23 26 LONG 38	66 64 62 45 66 60	B 0 0 0 0 0 0 0 0 0 0 0 0 0 0 0 0 0 0 0		
D. Bates         1         8         8.0         8         0           TEAM         46         999         21.7         38         0           OPPONENTS         34         810         23.8         101t         1           * FIELD GOALS         1-19         20-29         30-39         40-49         50+           Y. Koo         0/0         8/8         9/9         6/7         4/5	D. Colquitt T. Morstead C. Nizialek Y. Koo TEAM OPPONENTS • PUNT RETURNS A. Williams O. Zaccheaus TEAM OPPONENTS • KICKOFF RETURNS A. Williams C. Patterson	22 18 2 <b>55</b> <b>53</b> <b>RET</b> 20 3 <b>23</b> 26 <b>NO.</b> 23 18	1,015 46.1 817 45.4 70 35.0 2,998 46.1 2,485 46.9 12 2 14 17 17 YDS 490 434	40.6 41.0 39.8 35.0 40.3 42.2 YDS 153 36 189 235 AVG 21.3 24.1	1 2 0 5 3 <b>AVG</b> 7.7 12.0 <b>8.2</b>	11 6 0 24 23 23 23 17 23 26 LONG 38 32	66 64 62 45 66 60	B 1 0 0 1 0 0 0 0 0 0 0 0 0 0 0 0 0 0 0		
TEAM         46         999         21.7         38         0           OPPONENTS         34         810         23.8         101t         1           * FIELD GOALS         1-19         20-29         30-39         40-49         50+           Y, Koo         0/0         8/8         9/9         6/7         4/5	D. Colquitt T. Morstead C. Nizialek Y. Koo TEAM OPPONENTS • PUNT RETURNS A. Williams O. Zaccheaus TEAM OPPONENTS • KICKOFF RETURNS A. Williams C. Patterson O. Zaccheaus	22 18 2 <b>65</b> <b>53</b> <b>RET</b> 20 3 <b>23</b> <b>26</b> <b>NO.</b> 23 18 2 3 8 2	1,015 46.1 817 45.4 70 35.0 2,998 46.1 12,485 46.9 FC 12 2 14 17 17 VDS 490 434 434	40.6 41.0 39.8 35.0 40.3 42.2 YDS 153 36 189 235 235 24.1 21.3 24.1 20.5	1 2 0 5 3 <b>AVG</b> 7.7 12.0 <b>8.2</b>	11 6 0 24 23 23 17 23 17 23 26 <b>LONG</b> 38 32 24	66 64 62 45 66 60	B 1 0 1 0 0 0 0 0 0 0 0 0 0 0 0 0 0 0 0		
* FIELD GOALS 1-19 20-29 30-39 40-49 50+ Y. Koo 0/0 8/8 9/9 6/7 4/5	D. Colquitt T. Morstead C. Nizialek Y. Koo TEAM OPPONENTS • PUNT RETURNS A. Witliams O. Zaccheaus TEAM OPPONENTS • KICKOFF RETURNS A. Witkinss A. Witkinss O. Zaccheaus C. Patterson O. Zaccheaus K. Smith	22 18 2 <b>65</b> 53 <b>RET</b> 20 3 <b>23</b> 26 <b>NO</b> . 23 18 2 2 2 1	1,015 46.1 817 45.4 70 35.0 2,998 46.1 2,485 46.9 FC 12 2 14 17 VDS 490 434 41 26	40.6 41.0 39.8 35.0 40.3 42.2 YDS 153 36 189 235 AVG 21.3 24.1 20.5 13.0	1 2 0 5 3 <b>AVG</b> 7.7 12.0 <b>8.2</b>	11 6 0 24 23 23 23 17 23 23 26 <b>LONG</b> 38 32 24 16	66 64 62 45 66 60	B 1 0 0 0 0 0 0 0 0 0 0 0 0 0 0 0 0 0 0		
* FIELD GOALS 1-19 20-29 30-39 40-49 50+ Y. Koo 0/0 8/8 9/9 6/7 4/5	D. Colquitt T. Morstead C. Nizialek Y. Koo <b>TEAM</b> <b>OPPONENTS</b> • <b>PUNT RETURNS</b> A. Williams O. Zaccheaus <b>TEAM</b> <b>OPPONENTS</b> • <b>KICKOFF RETURNS</b> A. Williams C. Patterson O. Zaccheaus K. Smith D. Bates	22 18 2 <b>65</b> 53 <b>RET</b> 20 3 <b>23</b> 26 <b>NO</b> . 23 18 2 2 2 1	1,015 46.1 817 45.4 70 35.0 2,998 46.1 12,435 46.9 FC 12 2 14 17 705 490 434 41 26 8	40.6 41.0 39.8 35.0 40.3 42.2 YDS 153 36 189 235 241.3 24.1 20.5 13.0 8.0	1 2 0 5 3 <b>AVG</b> 7.7 12.0 <b>8.2</b>	11 6 0 24 23 23 17 23 26 <b>LON</b> 23 26 <b>LONG</b> 38 32 24 16 8	66 64 62 45 66 60	B 1 0 0 1 0 0 0 0 0 0 0 0 0 0 0 0 0 0 0		
PIELO GALS         1-19         20-29         30-39         40-49         50+           Y. Koo         0/0         8/8         9/9         6/7         24/5           TEAM         0/0         8/8         9/9         6/7         24/5           OPPONENTS         0/0         8/8         11/12         3/4         4/4	D. Colquitt T. Morstead C. Nizialek Y. Koo TEAM OPPONENTS PUNT RETURNS A. Williams OPPONENTS VICKOFF RETURNS A. Williams C. Patterson O. Zaccheaus K. Smith D. Bates K. Smith D. Bates	22 18 2 <b>65</b> 53 <b>RET</b> 20 3 <b>23</b> 26 <b>NO</b> . 23 18 2 2 2 1	1,015 46.1 817 45.4 70 35.0 2,998 46.1 12,435 46.9 FC 12 2 14 17 705 490 434 41 26 8	40.6 41.0 39.8 35.0 40.3 42.2 YDS 153 36 189 235 241.3 24.1 20.5 13.0 8.0	1 2 0 5 3 <b>AVG</b> 7.7 12.0 <b>8.2</b>	11 6 0 24 23 23 17 7 23 26 <b>LONG</b> 38 32 24 16 8 33	66 64 62 45 66 60	B 1 0 0 1 0 0 0 0 0 0 0 0 0 0 0 0 0 0 0		
I. NOU         0/0         6/0         7/7         0/1         // /         // /         // /         // /         // /         // /         // /         // /         // /         // /         // /         // /         // /         // /         // /         // /         // /         // /         // /         / /         // /         / /         // /         / /         // /         / /         / /         // /         / / /         / / /         / / /         / / /         / / /         / / /         / / / /         / / / /         / / / /         / / / / /         / / / / /         / / / / / / / <th <="" th=""> <th <="" td=""><td>D. Colquitt T. Morstead C. Nizialek Y. Koo TEAM OPPONENTS • PUNT RETURNS A. Williams O. Zaccheaus TEAM OPPONENTS • KICKOFF RETURNS A. Williams C. Patterson O. Zaccheaus K. Smith D. Bates TEAM OPPONENTS</td><td>22 18 2 <b>65</b> <b>53</b> <b>RET</b> 20 3 <b>23</b> 23 <b>26</b> <b>NO.</b> 23 18 2 2 2 2 2 1 46 34</td><td>1,015 46.1 817 45.4 70 35.0 2,998 46.1 2,485 46.9 FC 12 14 17 YDS 490 434 41 26 8 999 810</td><td>40.6 41.0 39.8 35.0 40.3 42.2 YDS 153 36 189 235 235 24.1 20.5 13.0 8.0 8.0 21.37 21.3 24.1 20.5 13.0 8.0 21.7 23.8</td><td>1 2 0 5 3 <b>AVG</b> 7.7 12.0 <b>8.2</b></td><td>11 6 0 24 23 17 23 26 LONG 38 32 24 16 8 33 101t</td><td>66 64 62 45 66 60</td><td>B 1 0 0 1 0 0 0 0 0 0 0 0 0 0 0 0 0 0 0</td></th></th>	<th <="" td=""><td>D. Colquitt T. Morstead C. Nizialek Y. Koo TEAM OPPONENTS • PUNT RETURNS A. Williams O. Zaccheaus TEAM OPPONENTS • KICKOFF RETURNS A. Williams C. Patterson O. Zaccheaus K. Smith D. Bates TEAM OPPONENTS</td><td>22 18 2 <b>65</b> <b>53</b> <b>RET</b> 20 3 <b>23</b> 23 <b>26</b> <b>NO.</b> 23 18 2 2 2 2 2 1 46 34</td><td>1,015 46.1 817 45.4 70 35.0 2,998 46.1 2,485 46.9 FC 12 14 17 YDS 490 434 41 26 8 999 810</td><td>40.6 41.0 39.8 35.0 40.3 42.2 YDS 153 36 189 235 235 24.1 20.5 13.0 8.0 8.0 21.37 21.3 24.1 20.5 13.0 8.0 21.7 23.8</td><td>1 2 0 5 3 <b>AVG</b> 7.7 12.0 <b>8.2</b></td><td>11 6 0 24 23 17 23 26 LONG 38 32 24 16 8 33 101t</td><td>66 64 62 45 66 60</td><td>B 1 0 0 1 0 0 0 0 0 0 0 0 0 0 0 0 0 0 0</td></th>	<td>D. Colquitt T. Morstead C. Nizialek Y. Koo TEAM OPPONENTS • PUNT RETURNS A. Williams O. Zaccheaus TEAM OPPONENTS • KICKOFF RETURNS A. Williams C. Patterson O. Zaccheaus K. Smith D. Bates TEAM OPPONENTS</td> <td>22 18 2 <b>65</b> <b>53</b> <b>RET</b> 20 3 <b>23</b> 23 <b>26</b> <b>NO.</b> 23 18 2 2 2 2 2 1 46 34</td> <td>1,015 46.1 817 45.4 70 35.0 2,998 46.1 2,485 46.9 FC 12 14 17 YDS 490 434 41 26 8 999 810</td> <td>40.6 41.0 39.8 35.0 40.3 42.2 YDS 153 36 189 235 235 24.1 20.5 13.0 8.0 8.0 21.37 21.3 24.1 20.5 13.0 8.0 21.7 23.8</td> <td>1 2 0 5 3 <b>AVG</b> 7.7 12.0 <b>8.2</b></td> <td>11 6 0 24 23 17 23 26 LONG 38 32 24 16 8 33 101t</td> <td>66 64 62 45 66 60</td> <td>B 1 0 0 1 0 0 0 0 0 0 0 0 0 0 0 0 0 0 0</td>	D. Colquitt T. Morstead C. Nizialek Y. Koo TEAM OPPONENTS • PUNT RETURNS A. Williams O. Zaccheaus TEAM OPPONENTS • KICKOFF RETURNS A. Williams C. Patterson O. Zaccheaus K. Smith D. Bates TEAM OPPONENTS	22 18 2 <b>65</b> <b>53</b> <b>RET</b> 20 3 <b>23</b> 23 <b>26</b> <b>NO.</b> 23 18 2 2 2 2 2 1 46 34	1,015 46.1 817 45.4 70 35.0 2,998 46.1 2,485 46.9 FC 12 14 17 YDS 490 434 41 26 8 999 810	40.6 41.0 39.8 35.0 40.3 42.2 YDS 153 36 189 235 235 24.1 20.5 13.0 8.0 8.0 21.37 21.3 24.1 20.5 13.0 8.0 21.7 23.8	1 2 0 5 3 <b>AVG</b> 7.7 12.0 <b>8.2</b>	11 6 0 24 23 17 23 26 LONG 38 32 24 16 8 33 101t	66 64 62 45 66 60	B 1 0 0 1 0 0 0 0 0 0 0 0 0 0 0 0 0 0 0
OPPONENTS         O/O         8/8         11/12         3/4         4/4	D. Colquitt T. Morstead C. Nizialek Y. Koo TEAM OPPONENTS • PUNT RETURNS A. Witliams OZaccheaus • KICKOFF RETURNS A. Witliams C. Patterson O. Zaccheaus K. Smith D. Bates TEAM OPPONENTS • FIELD GOALS	22 18 2 <b>65</b> <b>53</b> <b>RET</b> 20 3 <b>23</b> 23 <b>26</b> <b>NO.</b> 23 18 2 2 2 2 2 1 46 34	1,015 46.1 817 45.4 70 35.0 2,998 46.1 2,485 46.9 FC 12 14 17 YDS 490 434 41 26 8 999 810	40.6 41.0 39.8 35.0 40.3 42.2 YDS 153 36 189 235 235 24.1 20.5 13.0 8.0 8.0 21.37 21.3 24.1 20.5 13.0 8.0 21.7 23.8	1 2 0 5 3 <b>AVG</b> 7.7 12.0 <b>8.2</b>	11 6 0 24 23 17 23 26 LONG 38 32 24 16 8 33 101t	66 64 62 45 66 60	B 1 0 0 1 0 0 0 0 0 0 0 0 0 0 0 0 0 0 0		
0/0 0/8 11/12 3/4 4/4	D. Colquitt T. Morstead C. Nizialek Y. Koo TEAM OPPONENTS PUNT RETURNS A. Williams OPPONENTS KICKOFF RETURNS A. Williams C. Patterson O. Zaccheaus K. Smith D. Bates TEAM OPPONENTS PIELD GOALS Y. Koo	22 18 2 <b>65</b> <b>53</b> <b>RET</b> 20 3 <b>23</b> 23 26 <b>NO.</b> 23 23 28 22 2 2 1 46 34 2 2 1 -19 0/0	1,015 46.1 817 45.4 70 35.0 2,998 46.1 12,485 46.9 12 14 17 17 <u>YDS</u> 490 434 41 26 8 999 810 20-29 8/8	40.6 41.0 39.8 35.0 40.3 42.2 YDS 153 36 189 235 235 241 20.5 13.0 8.0 21.3 24.1 20.5 13.0 8.0 21.7 23.8 30_39 9.79	1 2 0 5 3 <b>AVG</b> 7.7 12.0 <b>8.2</b>	11 6 0 24 23 17 23 26 LONG 38 32 24 16 8 38 101t 40-49 6/7	66 64 62 45 66 60	B 1 0 0 0 0 0 0 0 0 0 0 0 0 0 0 0 0 0 0		
	D. Colquitt T. Morstead C. Nizialek Y. Koo TEAM OPPONENTS PUNT RETURNS A. Williams OPPONENTS KICKOFF RETURNS A. Williams C. Patterson O. Zaccheaus K. Smith D. Bates TEAM OPPONENTS PIELD GOALS Y. Koo	22 18 2 <b>65</b> <b>53</b> <b>RET</b> 20 3 <b>23</b> <b>26</b> <b>NO.</b> 23 23 26 <b>NO.</b> 23 23 26 <b>NO.</b> 40 40 40 40 40 40 40 40 40 40 40 40 40	1,015 46.1 817 45.4 70 35.0 2,998 46.1 2,485 46.9 FC 12 2 14 17 VDS 490 434 41 26 8 999 810 20-29 8/8 8/8	40.6 41.0 39.8 35.0 40.3 42.2 <b>YDS</b> 153 36 189 235 235 235 235 235 24.1 20.5 13.0 8.0 21.7 23.8 30-39 9/9 9/9	1 2 0 5 3 <b>AVG</b> 7.7 12.0 <b>8.2</b> <b>9.0</b>	111 6 0 24 23 17 23 26 LONG 38 32 24 16 8 38 101t 40-49 6/7	66 64 62 45 66 60	B 1 0 0 0 0 0 0 0 0 0 0 0 0 0 0 0 0 0 0		

TEAM OPPONENTS 33 55 2-Pt Conv: T. Sharpe 1, M. Ryan 1, TM 2-4, OPP 6-10

11 19 20 31

Y, Koo: [216, 276] [366] [406] [256] [316, 526] [336, 366, 366] (466, 45WR, 536) [326, 296] (356) [50WL] [-] [216] [326, 386, 486] [486, 226] [536, 486] [286, 246] [486, 546] OPP: [436] [256, 316] [216] [316, 496] (498] [296, 516, 576, 236] (356, 526) (326, 446, 536, 336) [226, 346] [316] (306] [266, 376, 266] (34WL, 376, 276, 336]

2 5

30/30 39/45

27/29 26/28

SACKS: D. Fowler, Jr. 45, J. Tuioti-Mariner 20, D. Jones 2.0, F. Oluokun 2.0, G. Jarrett 1.0, A. Terrell 1.0, A. Ogundeji 1.0, J. Vaughters 1.0, M. Davidson 1.0, D. Hall 1.0, E. Harris 0.5, TM 17.0, OPP 40.0 FUM/LOST: M. Ryan 11/4, M. Davis 4/3, H. Hurst 3/1, R. Gage 2/2, C. Patterson 2/0, Q. Ollison 1/1, A. Williams 1/0, TM 24/11, OPP 22/8

313 459

* PASSING	ATT	CMP	YDS	CMP%	YDS/ATT	TD	TD%	INT	INT%	LONG	SACK	LOST	RATING
M. Ryan	560	375	3,968	67.0	7.1	20	3.6	12	2.1	64	40	274	90.4
J. Rosen	11	2	19	18.2	1.7	0	0.0	2	18.2	14	0	0	
F. Franks	1	0	0	0.0	0.0	0	0.0	1	100.0	0	0	0	
C. Patterson	1	0	0	0.0	0.0	0	0.0	0	0.0	0	0	0	39.6
TEAM	573	377	3,987	65.8	7.0	20	3.5	15	2.6	64	40	274	86.6
OPPONENTS	577	391	4,104	67.8	7.1	31	5.4	12	2.1	38	18	152	97.4



# **ALPHABETICAL ROSTER**

NO.	NAME	POS	HT	WT	DOB	EXP	COLLEGE	HOMETOWN	HOW ACQ
59	Adams, Tyrell	LB	6-2	230	11/4/1992	7	West Georgia	Atlanta, Ga.	PS (S.F.)-'21
39	Agnew, Jamal	WR	5-10	190	4/3/1995	6	San Diego	San Diego, Calif.	UFA (DET)-'21
41	Allen, Josh	OLB	6-5	255	7/13/1997	4	Kentucky	Montclair, N.J.	D1-'19
98	Alufohai, Auzoyah	DL	6-4	320	10/16/1996	3	West Georgia	Houston, Texas	FA-'22
93	Antwine, Israel	DL	6-3	309	3/27/2000	R	Oklahoma State	Oklahoma City, OK	FA-'22
23	Armstead, Ryquell	RB	5-11	220	10/30/1996	3	Temple	Millville, N.J.	PS (G.B.)-'21
85	Arnold, Dan	TE	6-6 6-2	240 200	3/15/1995	5 R	Wisconsin-Platteville	Janesville, Wisc. Fort Lauderdale. Fla.	T (CAR)-'21
80 78	Austin Jr., Kevin Bartch, Ben	WR OL	6-2 6-6	200 315	3/30/2000 7/22/1998	к 3	Notre Dame St. John's (Minn.)	Dayton, Ore.	FA-'22 D4-'20
3	Beathard, C.J.	QB	6-2	215	11/16/1993	6	lowa	Franklin, Tenn.	UFA (S.F.)-'21
56	Berry, Rashod	OLB	6-4	255	10/14/1996	3	Ohio State	Lorain, Ohio	W (DET)-'22
30	Brown, Montaric	CB	6-0	190	8/24/1999	R	Arkansas	Ashdown, Ark.	D7-'22
32	Campbell, Tyson	CB	6-1	195	3/17/2000	2	Georgia	Miramar, Fla.	D2-'21
45	Chaisson, K'Lavon	OLB	6-3	245	7/25/1999	3	LSU	Houston, Texas	D1-'20
38	Cisco, Andre	S	6-0	210	3/23/2000	2	Syracuse	Queens, N.Y.	D3-'21
27 24	Claybrooks, Chris Conner, Snoop	CB RB	5-9 5-10	180 222	7/17/1997 8/1/2000	3 R	Memphis Mississippi	Nashville, Tenn. Hattiesburg, Miss.	D7-'20 D5-'22
24 9	Cooke, Logan	P	6-5	230	7/28/1995	5	Mississippi State	Darbun, Miss.	D7b-'18
88	Cotton Jr., Jeff	WR	6-2	204	4/17/1997	1	Idaho	Tucson, Ariz.	FA-'21
22	Crawford, Xavier	CB	5-11	185	12/10/1995	4	Central Michigan	Pittsburg, Calif.	UFA (CHI)-'22
64	Cronk, Coy	OL	6-4	318	1/18/1998	1	lowa	Lafayette, Ind.	FA-'21
47	Dixon, De'Shaan	OLB	6-4	247	12/16/1998	R	Norfolk State	Chesapeake, Va.	FA-'22
17	Engram, Evan	TE	6-3	240	9/2/1994	6	Ole Miss	Powder Springs, Ga.	UFA (NYG)-'22
1	Etienne Jr., Travis	RB	5-10	215	1/26/1999	2	Clemson	Jennings, La.	D1-'21
89 97	Farrell, Luke	TE	6-5	250	10/14/1997 3/4/1995	2 5	Ohio State Connecticut	Perry, Ohio	D5-'21
94 77	Fatukasi, Folorunso Ford, Nick	DL OL	6-4 6-5	318 310	3/4/1995 8/10/1999	5 R	Connecticut Utah	Far Rockaway, NY San Pedro, Calif.	UFA (NYJ)-'22 FA-'22
5	Ford, Rudy	S	6-5 6-0	210	1/11/1994	6	Auburn	New Hope, Ala.	UFA (PHI)-'21
5 79	Fortner, Luke	0L	6-4	307	5/15/1998	R	Kentucky	Sylvania, OH	D3-'22
36	Franklin, Benjie	CB	6-0	172	10/22/1996	R	Tarleton State	Houston, Texas	FA-'22
96	Gotsis, Adam	DL	6-4	290	9/23/1992	6	Georgia Tech	Melbourne, Australia	FA-'21
26	Griffin, Shaquill	CB	6-0	200	7/20/1995	6	Central Florida	St. Petersburg, Fla.	UFA (SEA)-'21
52	Hamilton, DaVon	DT	6-4	335	2/1/1997	3	Ohio State	Pickerington, Ohio	D3-'20
37	Herndon, Tre	CB	5-11	190	3/5/1996	5	Vanderbilt	Chattanooga, Tenn.	FA-'18
2 81	Jenkins, Rayshawn Johnson, Willie	S WR	6-1 6-0	200 178	1/25/1994 12/23/1996	6 R	Miami (Fla.) Marshall	St. Petersburg, Fla. Fort Myers, Fla.	UFA (LAC)-'21 FA-'22
40	Jones, Jamir	OLB	6-3	255	6/14/1998	3	Notre Dame	Rochester, N.Y.	W (LAR)-'21
11	Jones Jr., Marvin	WR	6-2	199	3/12/1990	11	California	Long Beach, Calif.	UFA (DET)-'21
83	Jones, Tim	WR	6-1	200	5/15/1998	1	Southern Mississippi	Biloxi, Miss.	FA-'21
7	Jones, Zay	WR	6-2	200	3/30/1995	6	East Carolina	Austin, Texas	UFA (L.V.)-'22
34	Junior, Gregory	CB	6-0	190	6/21/1999	R	Ouachita Baptist	Crossett, Ark.	D6-'22
49	Key, Arden	DL	6-5	240	5/3/1996	5	LSU	College Park, GA	UFA (S.F.)-'22
13	Kirk, Christian	WR	5-11	200	11/16/1996	5	Texas A&M	Scottsdale, AZ	UFA (ARZ)-'22
16 72	Lawrence, Trevor Little, Walker	QB OL	6-6 6-7	220 325	10/6/1999 4/1/1999	2 2	Clemson Stanford	Cartersville, Ga. Houston, Texas	D1-'21 D2-'21
33	Lloyd, Devin	LB	6-7 6-3	325 235	9/30/1998	R	Utah	Chula Vista, Calif.	D1-'22
6	Luton, Jake	QB	6-6	225	11/4/1996	3	Oregon State	Marysville, Wash.	D6-'20
84	Manhertz, Chris	TE	6-6	260	4/10/1992	7	Canisius	Bronx, N.Y.	UFA (CAR)-'21
67	Martin, Wes	OL	6-3	316	5/9/1996	4	Indiana	West Milton, Ohio	W (NYG)-'22
46	Matiscik, Ross	LS	6-0	240	9/13/1996	3	Baylor	McKinney, Texas	FA-'20
12	McCourt, James	K	6-1	216	11/9/1997	R	Illinois	Parkland, Fla.	W (LAC)-'22
62	McDermott, KC	OL	6-5	330	4/18/1996	3	Miami (Fla.)	Wellington, Fla.	FA-'18
55	Morgan, Grant	LB	5-11	224	1/23/1998 8/18/1999	R	Arkansas	Greenwood, Ark.	FA-'22
48 54	Muma, Chad Oluokun, Foyesade	LB LB	6-3 6-2	239 230	8/18/1999 8/2/1995	R 5	Wyoming Yale	Lone Tree, Colo. St. Louis, Mo.	D3-'22 UFA (ATL)-'22
35	Oyelola, Ayo	S	5-11	230	10/19/1998	R	University of Nottingham	Essex, England	FA-'22
4	Perry, E.J.	QB	6-2	210	1/1/1998	R	Brown	Andover, Mass.	FA-'22
86	Prince, Gerrit	TE	6-5	241	8/25/1997	R	Alabama Birmingham	Shawnee, Ks.	FA-'22
50	Quarterman, Shaquille	LB	6-0	240	10/28/1997	3	Miami (Fla.)	Orange Park, Fla.	D4-'20
76	Richardson Jr., Will	OL	6-6	320	1/4/1996	4	North Carolina State	Burlington, N.C.	D4-'18
95	Robertson-Harris, Roy	DL	6-5	290	7/23/1993	7	Texas-El Paso	Oakland, Calif.	UFA (CHI)-'21
74	Robinson, Cam	0L	6-6	335	10/9/1995	6	Alabama Illingia State	West Monroe, La.	D2-'17
25	Robinson, James Ruspak, Brandon	RB DB	5-9 5-11	220	8/9/1998 7/11/1995	3	Illinois State Michigan	Rockford, Ill.	FA-'20
29 53	Rusnak, Brandon Russell, Chapelle	LB	5-11 6-2	200 236	7/11/1995 1/20/1997	4 3	Michigan Temple	Wilmington, Del. Lakewood Township, N.J.	FA-'19 W (T.B.)-'20
36	Sargent, Mekhi	RB	5-2 5-8	208	10/8/1997	2	lowa	Key West, Fla.	W (LAR)-'21
68	Scherff, Brandon	OL	6-5	315	12/26/1991	8	lowa	Denison, Iowa	UFA (WAS)-'22
69	Shatley, Tyler	OL	6-3	305	5/5/1991	9	Clemson	Icard, N.C.	FA-'14
10	Shenault Jr., Laviska	WR	6-1	220	10/5/1998	3	Colorado	DeSoto, Texas	D2-'20
91	Smoot, Dawuane	DL	6-3	275	3/2/1995	6	Illinois	Groveport, Ohio	D3-'17
75	Taylor, Jawaan	0L	6-5	330	11/25/1997	4	Florida	Cocoa, Fla.	D2-'19
20	Thomas, Daniel	S	5-10	215	7/1/1998	3	Auburn	Montgomery, Ala.	D5a-'20
23 73	Thompson, Josh Traore, Badara	CB OL	6-0 6-7	194 327	10/20/1998 3/12/1997	R 2	Texas LSU	Nacogdoches, Texas Boston, Mass.	FA-'22 W (CHI)-'21
73 18	Traore, Badara Treadwell, Laquon	WR	6-7 6-2	327 215	3/12/1997 6/14/1995	2 7	Mississippi	Chicago, Ill.	PS (JAX)-'21
97	Tufele. Jav	DT	6-2	310	7/25/1999	2	USC	Salt Lake City, Utah	D4-'21
44	Walker, Travon	OLB	6-5	272	12/18/2000	Ŕ	Georgia	Thomaston, Ga.	D1-'22
21	Williams, Darious	CB	5-9	187	3/15/1993	5	Alabama-Birmingham	Jacksonville, Fla.	UFA (LAR)-'22
60	Williams, Darryl	OL	6-3	304	6/10/1997	2	Mississippi State	Bessemer, Ala.	FA-'22
99	Williams, Raequan	DT	6-4	305	2/14/1997	2	Michigan State	Chicago, IL	FA-'22
42	Wingard, Andrew	S	6-0	200	12/5/1996	4	Wyoming	Arvada, Colo.	FA-'19
							-		
	eserve (1)	01.0	/ 7	250	//10/1000	2	Alebama Dinmissis	Lithenia Ca	D/ 121
92	Smith, Jordan	OLB	6-7	250	4/10/1998	2	Alabama-Birmingham	Lithonia, Ga.	D4-'21



# NUMERICAL ROSTER

NO.	NAME	POS		WT	DOB	AGE	EXP	COLLEGE	HOMETOWN	HOW ACQ
1	Etienne Jr., Travis	RB	5-10	215	1/26/99	23	2	Clemson	Jennings, La.	D1-'21
2	Jenkins, Rayshawn	S	6-1	200	1/25/94	28	6	Miami (Fla.)	St. Petersburg, Fla.	UFA (LAC)-'21
3	Beathard, C.J.	QB	6-2	215	11/16/93	28	6	lowa	Franklin, Tenn.	UFA (S.F.)-'21
4 5	Perry, E.J.	QB S	6-2 6-0	210 210	1/1/98 1/11/94	24 28	R	Brown	Andover, Mass.	FA-'22 UFA (PHI)-'21
6	Ford, Rudy Luton, Jake	QB	6-0 6-6	225	1/11/94	28 25	6 3	Auburn Oregon State	New Hope, Ala. Marysville, Wash.	D6-'20
7	Jones, Zay	WR	6-2	200	3/30/95	27	6	East Carolina	Austin, Texas	UFA (L.V.)-'22
, 9	Cooke, Logan	P	6-5	230	7/28/95	27	5	Mississippi State	Darbun, Miss.	D7b-'18
10	Shenault Jr., Laviska	WR	6-1	220	10/5/98	23	3	Colorado	DeSoto, Texas	D2-'20
11	Jones Jr., Marvin	WR	6-2	199	3/12/90	32	11	California	Long Beach, Calif.	UFA (DET)-'21
12	McCourt, James	K	6-1	216	11/9/97	24	R	Illinois	Parkland, Fla.	W (LAC)-'22
13	Kirk, Christian	WR	5-11	200	11/16/96	25	5	Texas A&M	Scottsdale, AZ	UFA (ARZ)-'22
16	Lawrence, Trevor	QB	6-6	220 240	10/6/99	22 27	2	Clemson	Cartersville, Ga.	D1-'21
17 18	Engram, Evan Troadwell, Laguen	TE WR	6-3 6-2	240 215	9/2/94	27	6 7	Ole Miss Mississippi	Powder Springs, Ga.	UFA (NYG)-'22 PS (JAX)-'21
20	Treadwell, Laquon Thomas, Daniel	S	o-z 5-10	215	6/14/95 7/1/98	27	3	Auburn	Chicago, Ill. Montgomery, Ala.	D5a-'20
20	Williams, Darious	СВ	5-9	187	3/15/93	29	5	Alabama-Birmingham	Jacksonville, Fla.	UFA (LAR)-'22
22	Crawford, Xavier	CB	5-11	185	12/10/95	26	4	Central Michigan	Pittsburg, Calif.	UFA (CHI)-'22
23	Armstead, Ryquell	RB	5-11	220	10/30/96	25	3	Temple	Millville, N.J.	PS (G.B.)-'21
23	Thompson, Josh	CB	6-0	194	10/20/98	23	R	Texas	Nacogdoches, Texas	FA-'22
24	Conner, Snoop	RB	5-10	222	8/1/00	22	R	Mississippi	Hattiesburg, Miss.	D5-'22
25	Robinson, James	RB	5-9	220	8/9/98	24	3	Illinois State	Rockford, Ill.	FA-'20
26	Griffin, Shaquill	CB	6-0	200	7/20/95	27	6	Central Florida	St. Petersburg, Fla.	UFA (SEA)-'21
27	Claybrooks, Chris	CB	5-9	180	7/17/97	25	3	Memphis	Nashville, Tenn.	D7-'20
29 30	Rusnak, Brandon Brown, Montaria	DB CB	5-11	200 190	7/11/95 8/24/99	27 22	4 R	Michigan	Wilmington, Del.	FA-'19 D7-'22
30 32	Brown, Montaric Campbell, Tyson	CB	6-0 6-1	190	8/24/99 3/17/00	22	к 2	Arkansas Georgia	Ashdown, Ark. Miramar, Fla.	D7-22 D2-'21
32 33	Lloyd, Devin	LB	6-1	235	3/17/00 9/30/98	22	Z R	Utah	Miramar, Fia. Chula Vista, Calif.	D2-21 D1-'22
33	Junior, Gregory	CB	6-0	190	6/21/99	23	R	Ouachita Baptist	Crossett, Ark.	D6-'22
35	Oyelola, Ayo	S	5-11	213	10/19/98	23	R	University of Nottingham	Essex, England	FA-'22
36	Sargent, Mekhi	RB	5-8	208	10/8/97	24	2	lowa	Key West, Fla.	W (LAR)-'21
36	Franklin, Benjie	CB	6-0	172	10/22/96	25	R	Tarleton State	Houston, Texas	FA-'22
37	Herndon, Tre	CB	5-11	190	3/5/96	26	5	Vanderbilt	Chattanooga, Tenn.	FA-'18
38	Cisco, Andre	S	6-0	210	3/23/00	22	2	Syracuse	Queens, N.Y.	D3-'21
39	Agnew, Jamal	WR	5-10	190	4/3/95	27	6	San Diego	San Diego, Calif.	UFA (DET)-'21
40	Jones, Jamir	OLB	6-3	255	6/14/98	24	3	Notre Dame	Rochester, N.Y.	W (LAR)-'21
41	Allen, Josh	OLB	6-5	255	7/13/97	25	4	Kentucky	Montclair, N.J.	D1-'19
42	Wingard, Andrew	S	6-0	200 272	12/5/96	25	4 R	Wyoming	Arvada, Colo.	FA-'19
44 45	Walker, Travon Chaisson, K'Lavon	OLB OLB	6-5 6-3	272	12/18/00 7/25/99	21 23	к 3	Georgia LSU	Thomaston, Ga. Houston, Texas	D1-'22 D1-'20
45 46	Matiscik, Ross	LS	6-3 6-0	245	9/13/96	23 25	3	Baylor	McKinney, Texas	FA-'20
40	Dixon, De'Shaan	OLB	6-4	240	12/16/98	23	R	Norfolk State	Chesapeake, Va.	FA-'22
48	Muma, Chad	LB	6-3	239	8/18/99	23	R	Wyoming	Lone Tree, Colo.	D3-'22
49	Key, Arden	DL	6-5	240	5/3/96	26	5	LSU	College Park, GA	UFA (S.F.)-'22
50	Quarterman, Shaquille	LB	6-0	240	10/28/97	24	3	Miami (Fla.)	Orange Park, Fla.	D4-'20
52	Hamilton, DaVon	DT	6-4	335	2/1/97	25	3	Ohio State	Pickerington, Ohio	D3-'20
53	Russell, Chapelle	LB	6-2	236	1/20/97	25	3	Temple	Lakewood Township, N.J.	W (T.B.)-'20
54	Oluokun, Foyesade	LB	6-2	230	8/2/95	27	5	Yale	St. Louis, Mo.	UFA (ATL)-'22
55	Morgan, Grant	LB	5-11	224	1/23/98	24	R	Arkansas	Greenwood, Ark.	FA-'22
56 59	Berry, Rashod	OLB LB	6-4 6-2	255 230	10/14/96	25 29	3 7	Ohio State	Lorain, Ohio	W (DET)-'22
59 60	Adams, Tyrell Williams, Darryl	OL	6-2 6-3	230 304	11/4/92 6/10/97	29 25	2	West Georgia Mississippi State	Atlanta, Ga. Bessemer, Ala.	PS (S.F.)-'21 FA-'22
62	McDermott, KC	OL	6-5	330	4/18/96	26	3	Miami (Fla.)	Wellington, Fla.	FA-'18
64	Cronk, Coy	OL	6-4	318	1/18/98	24	1	lowa	Lafayette, Ind.	FA-'21
67	Martin, Wes	OL	6-3	316	5/9/96	26	4	Indiana	West Milton, Ohio	W (NYG)-'22
68	Scherff, Brandon	OL	6-5	315	12/26/91	30	8	lowa	Denison, Iowa	UFA (WAS)-'22
69	Shatley, Tyler	OL	6-3	305	5/5/91	31	9	Clemson	Icard, N.C.	FA-'14
72	Little, Walker	OL	6-7	325	4/1/99	23	2	Stanford	Houston, Texas	D2-'21
73	Traore, Badara	OL	6-7	327	3/12/97	25	2	LSU	Boston, Mass.	W (CHI)-'21
74	Robinson, Cam	OL	6-6	335	10/9/95	26	6	Alabama	West Monroe, La.	D2-'17
75 74	Taylor, Jawaan Bichardoon In Will	OL	6-5 6-6	330 320	11/25/97 1/4/96	24	4	Florida North Carolina State	Cocoa, Fla.	D2-'19 D4-'18
76 77	Richardson Jr., Will Ford. Nick	OL OL	6-6 6-5	320 310	1/4/96 8/10/99	26 23	4 R	North Carolina State Utah	Burlington, N.C. San Pedro, Calif.	D4-18 FA-'22
77 78	Bartch. Ben	0L 0L	6-5 6-6	310	8/10/99 7/22/98	23 24	к 3	St. John's (Minn.)	Dayton, Ore.	PA-22 D4-'20
78 79	Fortner, Luke	0L 0L	6-6 6-4	307	5/15/98	24	R	Kentucky	Sylvania, OH	D4-20 D3-'22
80	Austin Jr., Kevin	WR	6-2	200	3/30/00	24	R	Notre Dame	Fort Lauderdale. Fla.	FA-'22
81	Johnson, Willie	WR	6-0	178	12/23/96	25	R	Marshall	Fort Myers, Fla.	FA-'22
83	Jones, Tim	WR	6-1	200	5/15/98	24	1	Southern Mississippi	Biloxi, Miss.	FA-'21
84	Manhertz, Chris	TE	6-6	260	4/10/92	30	7	Canisius	Bronx, N.Y.	UFA (CAR)-'21
85	Arnold, Dan	TE	6-6	240	3/15/95	27	5	Wisconsin-Platteville	Janesville, Wisc.	T (CAR)-'21
86	Prince, Gerrit	TE	6-5	241	8/25/97	24	R	Alabama Birmingham	Shawnee, Ks.	FA-'22
88	Cotton Jr., Jeff	WR	6-2	204	4/17/97	25	1	Idaho	Tucson, Ariz.	FA-'21
89	Farrell, Luke	TE	6-5	250	10/14/97	24	2	Ohio State	Perry, Ohio	D5-'21
91 02	Smoot, Dawuane	DL	6-3	275	3/2/95	27	6	Illinois Oklabama Stata	Groveport, Ohio	D3-'17
93 94	Antwine, Israel Fatukasi, Folorunso	DL DL	6-3 6-4	309 318	3/27/00 3/4/95	22 27	R 5	Oklahoma State Connecticut	Oklahoma City, OK Far Rockaway, NY	FA-'22 UFA (NYJ)-'22
94 95	Robertson-Harris, Roy	DL	6-4 6-5	290	3/4/95 7/23/93	27	5 7	Texas-El Paso	Par Rockaway, NY Oakland, Calif.	UFA (NYJ)-22 UFA (CHI)-'21
95 96	Gotsis, Adam	DL	6-5 6-4	290	9/23/92	29	6	Georgia Tech	Melbourne, Australia	FA-'21
97	Tufele, Jay	DT	6-3	310	7/25/99	23	2	USC	Salt Lake City, Utah	D4-'21
98	Alufohai, Auzoyah	DL	6-4	320	10/16/96	25	3	West Georgia	Houston, Texas	FA-'22
99	Williams, Raequan	DT	6-4	305	2/14/97	25	2	Michigan State	Chicago, IL	FA-'22
	•							-		
Injured R 92	Reserve (1) Smith, Jordan	OLB	6-7	250	4/10/98	24	2	Alabama-Birmingham	Lithonia, Ga.	D4-'21
	childing Solidari	OLD	5,	200	-, 13, 70	24	-		Elefonia, ea.	



# **DEPTH CHART**

			<i></i>		
			(As of August 2		
			OFFEN	SE	
WR	11 Marvin Jones Jr.	18 Laquon Treadwell	88 Jeff Cottor	n Jr.	
LT	74 Cam Robinson	76 Will Richardson Jr.			
LG	69 Tyler Shatley	78 Ben Bartch	64 Coy Cronk		
С	79 Luke Fortner	62 KC McDermott	60 Darryl Wil	liams	
RG	68 Brandon Scherff	67 Wes Martin	77 Nick Ford		
RT	75 Jawaan Taylor	72 Walker Little	73 Badara Tr	aore	
TE	84 Chris Manhertz	89 Luke Farrell			
TE	17 Evan Engram	85 Dan Arnold	<u>86</u> Gerrit Prir	ice	
QB	16 Trevor Lawrence	3 C.J. Beathard	4 E.J. Perry		
RB	25 James Robinson	1 Travis Etienne Jr.	24 Snoop Cor	iner 36 Mekhi Sar	rgent 23 Ryquell Armstead
WR	13 Christian Kirk	10 Laviska Shenault Jr.	39 Jamal Agr	iew	
WR	7 Zay Jones	83 Tim Jones	<u>80 Kevin Aus</u>	tin Jr. <u>81 Willie Joh</u>	nson
			DEFEN	SE	
NT	52 DaVon Hamilton	97 Jay Tufele	98 Auzoyah A	lufohai	
DE	95 Roy Robertson-Harris	,	r- 49 Arden Key		Williams
DE	94 Folorunso Fatukasi	96 Adam Gotsis	93 Israel Anti		
WILL	41 Josh Allen	40 Jamir Jones	47 De'Shaan		
SAM	44 Travon Walker	45 K'Lavon Chaisson	56 Rashod Be		
LB	54 Foyesade Oluokun	48 Chad Muma	53 Chapelle F	•	
LB	33 Devin Lloyd	50 Shaquille Quarterman	59 Tyrell Ada		gan
СВ	21 Darious Williams	37 Tre Herndon	22 Xavier Cra		-
СВ	32 Tyson Campbell	30 Montaric Brown	36 Benjie Fra		
СВ	26 Shaguill Griffin	27 Chris Claybrooks			
FS	38 Andre Cisco	20 Daniel Thomas	5 Rudy Ford	23 Josh Thon	npson
SS	2 Rayshawn Jenkins	42 Andrew Wingard	29 Brandon F		
			SPECIAL	ISTS	
К	12 James McCourt				
H	9 Logan Cooke				
LS	46 Ross Matiscik				
P	9 Logan Cooke				
PR	39 Jamal Agnew	13 Christian Kirk			
KR	39 Jamal Agnew	27 Chris Claybrooks	24 Snoop Con	ner	
		PF	RONUNCIATI	ON GUIDE	
Auzov	ah Alufohai	Ah-ZOY-ah Ah			M00-r
					Foy-eh-sa-day oh-LOU-a-ku
					EYE-oh Oy-YAY-lo
K 1 3\/0		KAY-luh-v	ON CHASE-ON	Brandon Rushak	russ-NA

, azo, a., , a		0	
Ryquell Armstead	ruh-KWELL	Foyesade Oluokun	Foy-eh-sa-day oh-LOU-a-kuhn
C.J. Beathard	BETH-urd	Ayo Oyelola	EYE-oh Oy-YAY-lola
K'Lavon Chaisson	KAY-luh-von CHASE-on	Brandon Rusnak	russ-NAK
De'Shaan Dixon	DEE-shawn	Mekhi Sargent	muh-KAI
Travis Etienne Jr	ETN	Brandon Scherff	SCHER-eff
Luke Farrell	FAIR-ull	Laviska Shenault Jr	luh-VISK-uh shuh-nault
Folorunso Fatukasi	fow-low-RUNE-so faa-too-KAH-see	Dawuane Smoot	duh-WAHN
Adam Gotsis	GOT-sis	Badara Traore	buh-DAR-uh tray-or
DaVon Hamilton	DUH-von	Jay Tufele	too-FAY-lay
Tre Herndon	Trav	Travon Walker	TRAY-von
Ross Matiscik	MATTA-sick	Andrew Wingard	WING-urd



# **POSITIONAL ROSTER**

N0.	NAME	POS	ит у		ACE	EVD	. COLLEGE	HOMETOWN	HOW ACQ.
HUI		03.			AUL	LAP			non Aod.
							QUARTERBACKS (4)		
3	Beathard, C.J.	QB	6-2	215	28	6	lowa	Franklin, Tenn.	UFA (S.F.)-'21
4	Perry, E.J.	QB	6-2			R	Brown	Andover, Mass.	FA-'22
6	Luton, Jake	QB	6-6	225	25	3	Oregon State	Marysville, Wash.	D6-'20
16	Lawrence, Trevor	QB	6-6	220	22	2	Clemson	Cartersville, Ga.	D1-'21
							RUNNING BACKS (5)	·	
1	Etienne Jr., Travis	RB	5-10	215	23	2	Clemson	Jennings, La.	D1-'21
23	Armstead, Ryquell	RB	5-11	220	25	3	Temple	Millville, N.J.	PS (G.B.)-'21
24	Conner, Snoop	RB	5-10	222	22	R	Mississippi	Hattiesburg, Miss.	D5-'22
25	Robinson, James	RB	5-9	220	24	3	Illinois State	Rockford, Ill.	FA-'20
36	Sargent, Mekhi	RB	5-8	208	24	2	lowa	Key West, Fla.	W (LAR)-'21
	-					٧	VIDE RECEIVERS (10)		
7	Jones, Zay	WR	6-2	200	27	6	East Carolina	Austin, Texas	UFA (L.V.)-'22
10	Shenault Jr., Laviska	WR	6-1	220	23	3	Colorado	DeSoto, Texas	D2-'20
11	Jones Jr., Marvin	WR	6-2	199	32	11	California	Long Beach, Calif.	UFA (DET)-'21
13	Kirk, Christian	WR	5-11	200	25	5	Texas A&M	Scottsdale, AZ	UFA (ARZ)-'22
18	Treadwell, Laquon	WR	6-2	215	27	7	Mississippi	Chicago, Ill.	PS (JAX)-'21
39	Agnew, Jamal	WR	5-10	190	27	6	San Diego	San Diego, Calif.	UFA (DET)-'21
80	Austin Jr., Kevin	WR	6-2	200	22	R	Notre Dame	Fort Lauderdale, Fla.	FA-'22
81	Johnson, Willie	WR	6-0	178	25	R	Marshall	Fort Myers, Fla.	FA-'22
83	Jones, Tim	WR	6-1			1	Southern Mississippi	Biloxi, Miss.	FA-'21
88	Cotton Jr., Jeff	WR	6-2	204	25	1	Idaho	Tucson, Ariz.	FA-'21
							TIGHT ENDS (5)		
17	Engram, Evan	TE	6-3			6	Ole Miss	Powder Springs, Ga.	UFA (NYG)-'22
84	Manhertz, Chris	TE	6-6			7	Canisius	Bronx, N.Y.	UFA (CAR)-'21
85	Arnold, Dan	TE	6-6			5	Wisconsin-Platteville	Janesville, Wisc.	T (CAR)-'21
86	Prince, Gerrit	TE	6-5		24	R	Alabama Birmingham	Shawnee, Ks.	FA-'22
89	Farrell, Luke	TE	6-5	250	24	2	Ohio State	Perry, Ohio	D5-'21
							OFFENSIVE LINE (14)		
60	Williams, Darryl	OL	6-3			2	Mississippi State	Bessemer, Ala.	FA-'22
62	McDermott, KC	OL	6-5			3	Miami (Fla.)	Wellington, Fla.	FA-'18
64	Cronk, Coy	OL	6-4			1	lowa	Lafayette, Ind.	FA-'21
67	Martin, Wes	0L	6-3			4	Indiana	West Milton, Ohio	W (NYG)-'22
68	Scherff, Brandon	0L	6-5			8	lowa	Denison, Iowa	UFA (WAS)-'22
69	Shatley, Tyler	0L	6-3			9	Clemson	Icard, N.C.	FA-'14
72	Little, Walker	0L	6-7			2	Stanford	Houston, Texas	D2-'21
73	Traore, Badara	0L	6-7			2	LSU	Boston, Mass.	W (CHI)-'21
74	Robinson, Cam	0L	6-6			6	Alabama	West Monroe, La.	D2-'17
75	Taylor, Jawaan	0L	6-5			4	Florida	Cocoa, Fla.	D2-'19
76	Richardson Jr., Will	0L	6-6			4	North Carolina State	Burlington, N.C.	D4-'18
77	Ford, Nick	0L	6-5			R	Utah St. Jahn's (Minn.)	San Pedro, Calif.	FA-'22
78 70	Bartch, Ben	0L	6-6			3	St. John's (Minn.)	Dayton, Ore.	D4-'20
79	Fortner, Luke	OL	6-4	307	24	R	Kentucky	Sylvania, OH	D3-'22
22	Llaud Davin	I D	6-3	225	22		LINEBACKERS (13)		D1 100
33	Lloyd, Devin					R	Utah Natao Dama	Chula Vista, Calif.	D1-'22
40 41	Jones, Jamir		6-3 6-5			3	Notre Dame	Rochester, N.Y.	W (LAR)-'21
41 44	Allen, Josh Walkon, Trayon		6-5 /			4 R	Kentucky	Montclair, N.J.	D1-'19
44 45	Walker, Travon		6-3			к 3	Georgia LSU	Thomaston, Ga.	D1-'22 D1-'20
45 47	Chaisson, K'Lavon		6-4			R		Houston, Texas	FA-'22
47 48	Dixon, De'Shaan Muma, Chad	LB	6-3			R	Norfolk State Wyoming	Chesapeake, Va.	D3-'22
48 50	Quarterman, Shaquille	LB	6-0 1			3	Miami (Fla.)	Lone Tree, Colo. Orange Park, Fla.	D3-22 D4-'20
50 53	Russell, Chapelle	LB	6-2			3	Temple	Lakewood Township, N.J.	D4-20 W (T.B.)-'20
	Russen, Chapelle				20	5	rempte		VV (1.D.J-20



# **POSITIONAL ROSTER**

54 55 56 59	Oluokun, Foyesade Morgan, Grant Berry, Rashod Adams, Tyrell		6-2 230 5-11 224 6-4 255 6-2 230	24 25	5 R 3 7	Yale Arkansas Ohio State West Georgia	St. Louis, Mo. Greenwood, Ark. Lorain, Ohio Atlanta, Ga.	UFA (ATL)-'22 FA-'22 W (DET)-'22 PS (S.F.)-'21
					DE	FENSIVE BACKS (17)		
2 5 20 21 22 23 26 27 29 30 32 34 35 36	Jenkins, Rayshawn Ford, Rudy Thomas, Daniel Williams, Darious Crawford, Xavier Thompson, Josh Griffin, Shaquill Claybrooks, Chris Rusnak, Brandon Brown, Montaric Campbell, Tyson Junior, Gregory Oyelola, Ayo Franklin, Benjie	S S CB CB CB CB CB CB CB CB CB S CB	6-1 200 6-0 210 5-10 215 5-9 187 5-11 185 6-0 194 6-0 200 5-9 180 5-11 200 6-0 190 6-1 195 6-0 190 5-11 213 6-0 172	28 24 29 26 23 27 25 27 22 22 23 23 23	6 6 3 5 4 R 6 3 4 R 2 R R R R	Miami (Fla.) Auburn Auburn Alabama-Birmingham Central Michigan Texas Central Florida Memphis Michigan Arkansas Georgia Ouachita Baptist University of Nottingham Tarleton State	St. Petersburg, Fla. New Hope, Ala. Montgomery, Ala. Jacksonville, Fla. Pittsburg, Calif. Nacogdoches, Texas St. Petersburg, Fla. Nashville, Tenn. Wilmington, Del. Ashdown, Ark. Miramar, Fla. Crossett, Ark. Essex, England Houston, Texas	UFA (LAC)-'21 UFA (PHI)-'21 D5a-'20 UFA (LAR)-'22 UFA (CHI)-'22 FA-'22 UFA (SEA)-'21 D7-'20 FA-'19 D7-'22 D2-'21 D6-'22 FA-'22 FA-'22 FA-'22
37 38	Herndon, Tre Cisco, Andre	CB S	5-11 190 6-0 210	26 22	5 2	Vanderbilt Syracuse	Chattanooga, Tenn. Queens, N.Y.	FA-'18 D3-'21
42	Wingard, Andrew	S	6-0 200	25	4	Wyoming	Arvada, Colo.	FA-'19
( )			( 5 2/0	27		DEFENSIVE LINE (10)		
49 52 91 93 94 95 96 97 98 99	Key, Arden Hamilton, DaVon Smoot, Dawuane Antwine, Israel Fatukasi, Folorunso Robertson-Harris, Roy Gotsis, Adam Tufele, Jay Alufohai, Auzoyah Williams, Raequan	DL DT DL DL DL DL DL DT DL DT	6-5 240 6-4 335 6-3 275 6-3 309 6-4 318 6-5 290 6-4 290 6-3 310 6-4 320 6-4 305	25 27 22 27 29 29 23 25	5 3 6 R 5 7 6 2 3 2	LSU Ohio State Illinois Oklahoma State Connecticut Texas-El Paso Georgia Tech USC West Georgia Michigan State	College Park, GA Pickerington, Ohio Groveport, Ohio Oklahoma City, OK Far Rockaway, NY Oakland, Calif. Melbourne, Australia Salt Lake City, Utah Houston, Texas Chicago, IL	UFA (S.F.)-'22 D3-'20 D3-'17 FA-'22 UFA (NYJ)-'22 UFA (CHI)-'21 FA-'21 D4-'21 FA-'22 FA-'22
9 12 46	Cooke, Logan McCourt, James Matiscik, Ross	P K LS	6-5 230 6-1 216 6-0 240	24	5 R 3	SPECIALISTS (3) Mississippi State Illinois Baylor	Darbun, Miss. Parkland, Fla. McKinney, Texas	D7b-'18 W (LAC)-'22 FA-'20



# HOW BUILT

YEAR	DRAFTEES (27)	FREE AGENTS (24)	COLLEGE FREE AGENTS (17)	TRADES/WAIVERS (7)	PRACTICE SQUAD (3)	SUP. DRAFT (0)
2014		OL Tyler Shatley (FA-'14)				
2017	OL Cam Robinson (2) DL Dawuane Smoot (3)					
2018	OL Will Richardson Jr. (4) P Logan Cooke (7)		CB Tre Herndon (FA-'18) OL KC McDermott (FA-'18)			
2019	OLB Josh Allen (1) OL Jawaan Taylor (2)		DB Brandon Rusnak (FA-'19) S Andrew Wingard (FA-'19)			
2020	OLB K'Lavon Chaisson (1) WR Laviska Shenault Jr. (2) DT DaVon Hamilton (3) OL Ben Bartch (4) LB Shaquille Quarterman (4) S Daniel Thomas (5) CB Chris Claybrooks (7)		LS Ross Matiscik (FA-'20) RB James Robinson (FA-'20)	LB Chapelle Russell (W T.B'20)		
2021	RB Travis Etienne Jr. (1) QB Trevor Lawrence (1) CB Tyson Campbell (2) OL Walker Little (2) S Andre Cisco (3) DT Jay Tufele (4) TE Luke Farrell (5)	WR Jamal Agnew (UFA DET -'21) QB C.J. Beathard (UFA S.F'21) OL Coy Cronk (FA-'21) S Rudy Ford (UFA PHI -'21) DL Adam Gotsis (FA-'21) CB Shaquill Griffin (UFA SEA - '21) S Rayshawn Jenkins (UFA LAC - '21) WR Marvin Jones Jr. (UFA DET - '21) TE Chris Manhertz (UFA CAR - '21) DL Roy Robertson-Harris (UFA CHI -'21)		TE Dan Arnold (T CAR -'21) OLB Jamir Jones (W LAR -'21) RB Mekhi Sargent (W LAR -'21)	LB Tyrell Adams (PS S.F'21) RB Ryquell Armstead (PS G.B '21) WR Laquon Treadwell (PS JAX - '21)	
2022	OLB Travon Walker (1) LB Devin Lloyd (1b) OL Luke Fortner (3) LB Chad Muma (3) RB Snoop Conner (5) CB Gregory Junior (6) CB Montaric Brown (7)	DL Auzoyah Alufohai (FA-'22) CB Xavier Crawford (UFA CHI - '22) TE Evan Engram (UFA NYG -'22) DL Folorunso Fatukasi (UFA NYJ -'22) WR Zay Jones (UFA L.V'22) DL Arden Key (UFA S.F'22) WR Christian Kirk (UFA ARZ - '22) QB Jake Luton (D6-'20) LB Foyesade Oluokun (UFA ARZ - '22) S Ayo Oyelola (FA-'22) OL Brandon Scherff (UFA WAS - '22) CB Darious Williams (UFA LAR - '22) OL Darryl Williams (FA-'22)	DL Israel Antwine (FA-'22) WR Kevin Austin Jr. (FA-'22) OLB De'Shaan Dixon (FA-'22) OL Nick Ford (FA-'22) CB Benjie Franklin (FA-'22) WR Willie Johnson (FA-'22) LB Grant Morgan (FA-'22) TE Gerrit Prince (FA-'22) CB Josh Thompson (FA-'22)	OLB Rashod Berry (W DET -'22) OL Wes Martin (W NYG -'22) K James McCourt (W LAC -'22)		



# **2021 GAME-BY-GAME STARTERS**

						2021 REGU	LAR SEASON					
						OFF	ENSE					
DATE	OPPONENT	WR	WR	LT	LG	С	RG	RT	TE	QB	RB	WR
9/12	at Houston	DJ Chark Jr.	-	Cam Robinson	Andrew Norwell	Brandon Linder	A.J. Cann	Jawaan Taylor	Chris Manhertz/ James O'Shaughnessy	Trevor Lawrence	James Robinson	Marvin Jones Jr.
9/19	Denver	DJ Chark Jr.		Cam Robinson	Andrew Norwell	Brandon Linder	A.J. Cann	Jawaan Taylor	Chris Manhertz/ James O'Shaughnessy	Trevor Lawrence	James Robinson	Marvin Jones Jr.
9/26	Arizona	DJ Chark Jr.		Cam Robinson	Andrew Norwell	Brandon Linder	A.J. Cann	Jawaan Taylor	Chris Manhertz/ Jacob Hollister	Trevor Lawrence	James Robinson	Marvin Jones Jr.
9/30	at Cincinnati	DJ Chark Jr.		Cam Robinson	Andrew Norwell	Brandon Linder	A.J. Cann	Jawaan Taylor	<u>Luke Farrell</u> / Chris Manhertz	Trevor Lawrence	James Robinson	Laviska Shenault Jr.
10/10	Tennessee	Marvin Jones Jr.	-	Cam Robinson	Andrew Norwell	Brandon Linder	Ben Bartch	Jawaan Taylor	Chris Manhertz/ Jacob Hollister	Trevor Lawrence	James Robinson	Laviska Shenault Jr.
10/17	Miami	Marvin Jones Jr.	Jamal Agnew	Cam Robinson	Andrew Norwell	Tyler Shatley	Ben Bartch	Jawaan Taylor	Chris Manhertz	Trevor Lawrence	James Robinson	Laviska Shenault Jr.
10/31	at Seattle	Marvin Jones Jr.	Jamal Agnew	Cam Robinson	Andrew Norwell	Tyler Shatley	Ben Bartch	Jawaan Taylor	Dan Arnold	Trevor Lawrence	James Robinson	Laviska Shenault Jr.
11/7	Buffalo	Marvin Jones Jr.	Laquon Treadwell	Walker Little	Andrew Norwell	Tyler Shatley	Ben Bartch	Jawaan Taylor	Dan Arnold	Trevor Lawrence	Carlos Hyde	Laviska Shenault Jr.
11/14	at Indianapolis	Marvin Jones Jr.		Cam Robinson	Andrew Norwell	Tyler Shatley	Ben Bartch	Jawaan Taylor	Chris Manhertz/ Luke Farrell	Trevor Lawrence	Carlos Hyde	Laviska Shenault Jr.
11/21	San Francisco	Marvin Jones Jr.	Laquon Treadwell	Cam Robinson	Andrew Norwell	Tyler Shatley	Ben Bartch	Jawaan Taylor	Dan Arnold	Trevor Lawrence	James Robinson	Laviska Shenault Jr.
11/28	Atlanta	Marvin Jones Jr./ Laquon Treadwell	-	Cam Robinson	Andrew Norwell	Brandon Linder	Ben Bartch	Jawaan Taylor	Chris Manhertz/ James O'Shaughnessy/ Dan Arnold	Trevor Lawrence	James Robinson	Laviska Shenault Jr.
12/5	at L.A. Rams	Marvin Jones Jr.	Laquon Treadwell	Cam Robinson	Andrew Norwell	Brandon Linder	Ben Bartch	Jawaan Taylor/ Will Richardson Jr.	Chris Manhertz	Trevor Lawrence	James Robinson	
12/12	at Tennessee	Marvin Jones Jr.	Tavon Austin	Cam Robinson	Andrew Norwell	Tyler Shatley	Ben Bartch	Jawaan Taylor	James O'Shaughnessy	Trevor Lawrence	James Robinson	Laviska Shenault Jr.
12/19	Houston	Marvin Jones Jr.	Laquon Treadwell	Cam Robinson	Andrew Norwell	Brandon Linder	Ben Bartch	Jawaan Taylor	James O'Shaughnessy	Trevor Lawrence	James Robinson	Laviska Shenault Jr.
12/26	at N.Y. Jets	Marvin Jones Jr.	Laquon Treadwell	Cam Robinson	Andrew Norwell	Brandon Linder	Will Richardson Jr.	Jawaan Taylor	James O'Shaughnessy	Trevor Lawrence	James Robinson	Tavon Austin
1/2	at New England	Marvin Jones Jr.	Laquon Treadwell	Walker Little	Andrew Norwell	Tyler Shatley	KC McDermott	Jawaan Taylor	Luke Farrell	Trevor Lawrence	Dare Ogunbowale	Tavon Austin
1/9	Indianapolis	Marvin Jones Jr.	Laquon Treadwell	Walker Little	Andrew Norwell	Tyler Shatley	Ben Bartch	Jawaan Taylor	Luke Farrell/ Chris Manhertz	Trevor Lawrence	Dare Ogunbowale	

						2021 REGUL	AR SEASON						
						DEFE	NSE						
DATE	OPPONENT	DT	NT	DE	OLB	MIKE	WILL	OLB	СВ	СВ	FS	SS	NICKEL
9/12	at Houston	Malcom Brown	DaVon Hamilton	Roy Robertson-Harris	Josh Allen	Damien Wilson	Myles Jack	K'Lavon Chaisson	Shaquill Griffin	CJ Henderson	Andrew Wingard	Rayshawn Jenkins	
9/19	Denver	Malcom Brown		Roy Robertson-Harris	Josh Allen	Damien Wilson	Myles Jack	Dawuane Smoot	Shaquill Griffin	CJ Henderson	Andrew Wingard	Rayshawn Jenkins	Tyson Campbel
9/26	Arizona	Malcom Brown	DaVon Hamilton	Adam Gotsis	Josh Allen	Damien Wilson	Myles Jack	K'Lavon Chaisson	Shaquill Griffin	Tyson Campbell	Andrew Wingard	Rayshawn Jenkins	
9/30	at Cincinnati	Malcom Brown		Adam Gotsis	Josh Allen	Damien Wilson	Myles Jack	Dawuane Smoot	Shaquill Griffin	Tyson Campbell	Andrew Wingard	Rayshawn Jenkins	Tre Herndon
10/10	Tennessee	Malcom Brown	DaVon Hamilton	Adam Gotsis	Josh Allen	Damien Wilson	Myles Jack	K'Lavon Chaisson	Shaquill Griffin	Chris Claybrooks	Andrew Wingard	Rayshawn Jenkins	
10/17	Miami	Malcom Brown		Roy Robertson-Harris	Josh Allen	Damien Wilson	Dakota Allen	Dawuane Smoot	Shaquill Griffin	Nevin Lawson	Andrew Wingard	Rayshawn Jenkins	Tre Herndon
10/31	at Seattle	Malcom Brown	DaVon Hamilton	Roy Robertson-Harris	Josh Allen	Damien Wilson	Myles Jack	K'Lavon Chaisson	Shaquill Griffin	Tyson Campbell	Andrew Wingard	Rayshawn Jenkins	
11/7	Buffalo	Malcom Brown		Roy Robertson-Harris	Josh Allen	Damien Wilson	Myles Jack	Dawuane Smoot	Shaquill Griffin	Tyson Campbell	Andrew Wingard	Rayshawn Jenkins	Rudy Ford
11/14	at Indianapolis	Malcom Brown		Roy Robertson-Harris	Josh Allen	Damien Wilson	Myles Jack	Dawuane Smoot	Shaquill Griffin	Tyson Campbell	Andrew Wingard	Rayshawn Jenkins	Rudy Ford
11/21	San Francisco	Malcom Brown	DaVon Hamilton	Roy Robertson-Harris	Josh Allen	Damien Wilson	Myles Jack	K'Lavon Chaisson	Shaquill Griffin	Tyson Campbell	Andrew Wingard	Rayshawn Jenkins	
11/28	Atlanta	Malcom Brown	DaVon Hamilton	Roy Robertson-Harris	Josh Allen	Damien Wilson	Myles Jack	K'Lavon Chaisson	Nevin Lawson	Tyson Campbell	Andrew Wingard	Rayshawn Jenkins	
12/5	at L.A. Rams	Malcom Brown		Roy Robertson-Harris	Josh Allen	Damien Wilson	Myles Jack	Dawuane Smoot	Nevin Lawson	Tyson Campbell	Andrew Wingard	Rayshawn Jenkins	Rudy Ford
12/12	at Tennessee	Malcom Brown		Roy Robertson-Harris	Josh Allen	Damien Wilson	Myles Jack	Dawuane Smoot	Shaquill Griffin	Tyson Campbell	Andrew Wingard	Rayshawn Jenkins	Rudy Ford
12/19	Houston	Malcom Brown	DaVon Hamilton	Roy Robertson-Harris	K'Lavon Chaisson	Damien Wilson	Myles Jack	Dawuane Smoot	Shaquill Griffin	Tyson Campbell	Andrew Wingard	Rayshawn Jenkins	
12/26	at N.Y. Jets	Malcom Brown	DaVon Hamilton	Roy Robertson-Harris	K'Lavon Chaisson	Damien Wilson	Chapelle Russell	Dawuane Smoot	Shaquill Griffin	Tyson Campbell	Andrew Wingard	Andre Cisco	
1/2	at New England	Malcom Brown		Roy Robertson-Harris	Josh Allen	Damien Wilson	Myles Jack	Jihad Ward	Chris Claybrooks	Tyson Campbell	Daniel Thomas	Andre Cisco	Tre Herndon
1/9	Indianapolis	Malcom Brown		Roy Robertson-Harris	Josh Allen	Damien Wilson	Myles Jack	Dawuane Smoot	Shaquill Griffin	Tyson Campbell	Daniel Thomas	Andre Cisco	Nevin Lawson

Rookies underlined.



# **2021 WEEK-BY-WEEK LEADERS**

		SCORING		RUSHING YAF	RDS	RECEPTION	5	RECEIVING YAR	DS	TACKLES		SOLO TACKL	ES.	SACKS		INTERCEPTION	S	FORCED FUMBLES	RECOVERED FU	IMBLES	PASSING YA	RDS	CARRIES	
DATE	OPPONENT	PLAYER	NO.	PLAYER	N0.	PLAYER	NO.	PLAYER	NO.	PLAYER	NO.	PLAYER	NO.	PLAYER		PLAYER	NO.	PLAYER NO.	PLAYER	NO.	PLAYER	N0.	PLAYER	NO.
09/12	at Texans	D. Chark Jr.	6	C. Hyde	44	L. Shenault Jr.	7	D. Chark Jr.	86	M. Jack	9	M. Jack	6	J. Allen	1.0	-			-		T. Lawrence	332	C. Hyde	9
		M. Jones Jr.										R. Jenkins												
	-	C. Manhertz			(8						-													
09/19	Broncos	M. Jones Jr. J. Agnew	6	J. Robinson	47	M. Jones Jr.	6	M. Jones Jr.	55	A. Wingard	8	R. Jenkins	6	A. Wingard J. Allen	1.0	-		-	-		T. Lawrence	118	J. Robinson	11
		J. Agriew												A. Gotsis										
09/26	Cardinals	J. Robinson	6	J. Robinson	88	M. Jones Jr.	6	M. Jones Jr.	62	M. Jack	10	M. Jack	6			A. Wingard	1				T. Lawrence	219	J. Robinson	15
07,20	ourunides	D. Chark Jr.		5. 100115011		J. Robinson		in somes str		- Suck		D. Wilson				in thingard					1. Editrenee			
		J. Agnew										T. Campbell												
09/30	at Bengals	J. Robinson	12	J. Robinson	78	L. Shenault Jr.	6	L. Shenault Jr.	99	T. Campbell	9	T. Herndon	5	A. Gotsis	1.0						T. Lawrence	204	J. Robinson	18
10/10	Titans	J. Robinson	6	J. Robinson	149	J. Agnew	6	D. Arnold	64	J. Allen	7	J. Allen	5	D. Smoot	1.5						T. Lawrence	273	J. Robinson	18
		T. Lawrence				D. Arnold				D. Hamilton		A. Wingard												
		J. Hollister																						
10/17	Dolphins	M. Wright	11	J. Robinson	73	M. Jones Jr.	7	M. Jones Jr.	100	D. Wilson	12	D. Wilson	9			N. Lawson	1	D. Allen 1			T. Lawrence	319	J. Robinson	17
10/31	at Seahawks	J. Agnew	6	C. Hyde	32	D. Arnold	8	D. Arnold	68	M. Jack	8		5	J. Allen	2.0	-			-		T. Lawrence	238	C. Hyde	9
												J. Allen											Ļ	
11/07	Bills	M. Wright	9	C. Hyde	67	D. Arnold	4	D. Arnold	60	J. Allen	8	J. Allen	8	T. Bryan	2.0		1		J. Allen	1	T. Lawrence	118	C. Hyde	21
					_	L. Shenault Jr.										R. Ford		S. Griffin						
11/14	at Colts	J. Robinson	6	J. Agnew	79	D. Arnold	5	D. Arnold	67	M. Brown	6	M. Brown	4	D. Hamilton	1.0	-		-	-		T. Lawrence	162	J. Robinson	12
		J. Agnew								R. Jenkins		R. Jenkins T. Campbell												
												M. Jack												
11/21	49ers	J. Robinson	6	J. Robinson	29	L. Shenault Jr.	5	M. Jones Jr.	52	M. Jack	12	M. Jack	5	D. Wilson	1.0	_		J. Allen 1	-		T. Lawrence	158	J. Robinson	12
11/21	47015	5. Robinson		5. 100113011	2.7	c. Shenadic St.	Ū	In. Jones Jr.	01	IN. Jack		IN. Jack		R. Robertson-	1.0			5. Miteri			1. Lawrence	100	5. Robinson	
														Harris										
11/28	Falcons	T. Austin	6	J. Robinson	86	L. Shenault Jr.	5	L. Treadwell	53	M. Jack	8	R. Jenkins	5	R. Robertson-	1.0	T. Campbell	1				T. Lawrence	228	J. Robinson	17
		M. Wright										A. Wingard		Harris										
12/05	at Rams	C. Hyde	6	J. Robinson	24	L. Treadwell	4	L. Treadwell	62	A. Wingard	8	N. Lawson	7	R. Ford	0.5						T. Lawrence	145	C. Hyde	9
				C. Hyde										D. Smoot										
12/12	at Titans			J. Robinson	4	M. Jones Jr.	6	M. Jones Jr.	70	D. Wilson	10	D. Wilson	6	D. Wilson	1.0						T. Lawrence	221	J. Robinson	6
												M. Jack		R. Robertson-										
														Harris									i	
														D. Smoot										
12/19	Texans	M. Wright	10	J. Robinson	75	L. Treadwell	1	J. O'Shaughnessy	(0	4 14F=d	0	A. Wingard	E	J. Ward M. Brown	1.0	T. Osmahall	1				T. Lawrence	210	J. Robinson	18
12/19	rexans	M. Wright	10	J. RODINSON	75	L. Treadwell	0	J. U Snaughnessy	00	A. Wingaro	,	A. wingard M. Jack	3	M. Brown	1.0	T. Campbell	÷.	-			1. Lawrence	210	J. Robinson	10
12/26	at Jets	M. Wright	9	D. Ogunbowale	57	M. Jones Jr.	8	M. Jones Jr.	76	C. Russell	7	C. Russell	5	J. Ward	1.0	-		-			T. Lawrence	280	D. Ogunbowale	17
12/20	at Jets	in. wright	-	b. ogunbowate	-	IN. JOINES JI.	-	In. Jones Jr.		T. Campbell		o. Nussen	-	5. Walu							1. Lawrence		b. ogunbowate	
01/02	at Patriots	D. Ogunbowale	6	D. Ogunbowale	36	L. Treadwell	6	L. Treadwell	87	C. Claybrooks	9	C. Claybrooks	6								T. Lawrence	193	D. Ogunbowale	9
01/02	Colts	M. Wright		R. Armstead		M. Jones Jr.		M. Jones Jr.	88	T. Campbell	_	T. Campbell		J. Allen	2.0	D. Wilson	1	D. Wilson 1	D. Hamilton	1	T. Lawrence		D. Ogunbowale	11
																		A. Cisco						
MOST TI	MES LED	M. WRIGHT	6	J. ROBINSON	10	M. JONES JR.	6	M. JONES JR.	7	M. JACK	5	M. JACK	7	J. ALLEN	4	T. CAMPBELL	2	D. ALLEN 1	J. ALLEN	1	T. LAWRENCE	17	J. ROBINSON	10
(INCLUD	DING TIES)																	D. SMOOT	D. HAMILTON					
																		S. GRIFFIN						
																		J. ALLEN						
																		D. WILSON						
																		A. CISCO						



# TYRELL ADAMS 59

**POSITION: LINEBACKER** HT: 6-2 WT: 230 DOB: 11-4-1992 **COLLEGE: WEST GEORGIA** HOMETOWN: ATLANTA, GA. ACQ: PS (S.F.)-'21 EXP: 7th YEAR

@TAfromGA @tyrelldms 0



## **KEY TRANSACTIONS**

- Originally signed by Seattle as an undrafted free agent on 5/12/15
  Signed by Kansas City on 9/14/15
  Signed by the Raiders on 11/26/16

- Signed by the Raider's on 17/20/16
  Claimed off waivers by Buffalo on 10/18/17
  Signed by Indianapolis on 2/23/18
  Signed by Houston on 4/6/20
  Signed by Buffalo on 3/31/21
  Signed to San Francisco's practice squad on 10/5/21
  Signed to San Francisco's active roster on 11/6/21
  Signed by Lakespuille on 12/20/21
- Signed by Jacksonville on 12/29/21

#### PRO

### 2021 (49ers & Jaguars)

- 1/9 vs. IND: Saw action on special teams and recorded two special teams tackles
- 1/2 at N.E.: Saw action on special teams and had one special teams tackle
- Played in five games with San Francisco

### 2020 (Texans)

- Played in 16 games and recorded 122 tackles, including five tackles for loss and 2.0 sacks... He also recorded four passes defensed and two forced fumbles
- 10/18 at TEN: Recorded 1.0 sack and two passes defensed

### 2019 (Texans)

Played in five games and recorded 13 tackles and one forced fumble

### 2018 (Texans)

Played in four games with Houston

### 2017 (Raiders)

Played in six games with the Raiders and recorded 15 tackles

### 2016 (Raiders)

• Played in six games with the Raiders

### COLLEGE

- Attended West Georgia and recorded 128 tackles, including 16 tackles for loss
- Played in 29 career games with 11 career starts
  2013 First Team All-Gulf South Conference
- 2014 USA Football Preseason All-American
   2014 BSN Preseason All-Gulf South Conference
- 2014 Preseason All-GSC

#### PERSONAL

- Son of Brian and Wykeția McPherson
- Majored in accounting/finance
- Prépped for coach Dominic Callaway at Mays High in Atlanta



				TYF	RETT	AD/	MS' I	IFL R	GUL	AR SE	ASON D	DEFEN	SIVE	STA1	iistii	CS											
							TAC	KLES	;			IN	TERC	EPT	ONS			0. FL	JMB				ST			MIS	C
DATE	TEAM	GP	GS	ΤK	S	Α	TFL	YDS	SK	YDS	QBH	NO	YDS	LG	TD	PD	FF	FR	TD	YDS	ΤK	S	Α	FF	FR	S	Α
2015	Chiefs	0	0	0	0	0	0	0	0.0	0.0	0	0	0	0	0	0	0	0	0	0	0	0	0	0	0	0	0
				į	ġ	ġ	We	ent fro	om Ka	ansas	City to	Seat	tle. 🗍	ġ	÷	÷	÷	÷	÷				÷	į			
2015	Seahawks	0	0	0	0	0	0	0	0.0	0.0	0	0	0	0	0	0	0	0	0	0	0	0	0	0	0	0	0
2015	TOTAL	0	0	0	0	0	0	0	0.0	0.0	0	0	0	0	0	0	0	0	0	0	0	0	0	0	0	0	0
2016	Chiefs	0	0	0	0	0	0	0	0.0	0.0	0	0	0	0	0	0	0	0	0	0	0	0	0	0	0	0	0
				÷	÷	÷	We	nt fro	m Ka	nsas (	City to	Oakla	and.	÷	÷	÷		÷	÷		÷		÷				
2016	Raiders	6	0	0	0	0	0	0	0.0	0.0	0	0	0	0	0	0	0	0	0	0	0	0	0	0	0	0	0
2016	TOTAL	6	0	0	0	0	0	0	0.0	0.0	0	0	0	0	0	0	0	0	0	0	0	0	0	0	0	0	0
2017	Raiders	6	0	15	8	7	0	0	0.0	0.0	0	0	0	0	0	0	0	0	0	0	3	3	0	0	0	0	0
				÷	į.	÷	V	Vent f	rom	Oaklar	nd to B	uffalo	<b>).</b>	ġ	÷	÷	÷	÷	÷				÷	ġ			
2017	Bills	0	0	0	0	0	0	0	0.0	0.0	0	0	0	0	0	0	0	0	0	0	0	0	0	0	0	0	0
2017	TOTAL	6	0	15	8	7	0	0	0.0	0.0	0	0	0	0	0	0	0	0	0	0	3	3	0	0	0	0	0
2018	Texans	4	0	0	0	0	0	0	0.0	0.0	0	0	0	0	0	0	0	0	0	0	3	1	2	0	0	0	0
2019	Texans	5	2	13	7	6	0	0	0.0	0.0	0	0	0	0	0	0	1	0	0	0	0	0	0	0	0	0	0
2020	Texans	16	12	122	75	47	5	22	2.0	15.0	3	0	0	0	0	4	2	1	0	0	3	1	2	0	0	0	0
2021	Bills	0	0	0	0	0	0	0	0.0	0.0	0	0	0	0	0	0	0	0	0	0	0	0	0	0	0	0	0
							Wer	nt fror	n <b>Bu</b>	ifalo to	San È	ranci	isco. ˈ												· ·		
2021	49ers	1	0	0	0	0	0	0	0.0	0.0	0	0	0	0	0	0	0	0	0	0	1	1	0	0	0	0	0
2021	TOTAL	1	0	0	0	0	0	0	0.0	0.0	0	0	0	0	0	0	0	0	0	0	1	1	0	0	0	0	0
NFL TO	TALS	38	14	150	90	60	5	22	2.0	15.0	3	0	0	0	0	4	3	1	0	0	10	6	4	0	0	0	0

					TY	REI	L AD/	MS' N	FL Pl	ISTSE	ASON	DEFE	NSIVE	STA1	IISTI	CS											
							T/	ACKLE	S				NTERO	EPT	IONS			0. F	UME	3			ST			MIS	SC
DATE	TEAM	GP	GS	ΤK	S	Α	TFL	YDS	SK	YDS	QBH	NO	YDS	LG	TD	PD	FF	FR	TD	YDS	ΤK	S	Α	FF	FR	S	Α
2016	Raiders	1	0	0	0	0	0	0	0.0	0.0	0	0	0	0	0	0	0	0	0	0	0	0	0	0	0	0	0
2018	Texans	1	0	0	0	0	0	0	0.0	0.0	0	0	0	0	0	0	0	0	0	0	0	0	0	0	0	0	0
2019	Texans	2	0	0	0	0	0	0	0.0	0.0	0	0	0	0	0	0	0	0	0	0	0	0	0	0	0	0	0
NFL TO	TALS	4	0	0	0	0	0	0	0.0	0.0	0	0	0	0	0	0	0	0	0	0	0	0	0	0	0	0	0

# SINGLE-GAME HIGHS: DEFENSIVE

Total Tackles	17 at Detroit Lions, Nov 26, 2020 13 at Jacksonville Jaguars, Nov 08, 2020	Fumble Recoveries Tackles For Loss	1 vs. Jacksonville Jaguars, Oct 11, 2020 1 at Indianapolis Colts, Dec 20, 2020
Solo Tackles	14 at Detroit Lions, Nov 26, 2020 8 vs. Cincinnati Bengals, Dec 27, 2020		1 at Chicago Bears, Dec 13, 2020 3 more at 1.
	1 more at 8.	Special Teams Tackles	2 at Jacksonville Jaguars, Jan 09, 2022
Sacks	1.0 at Chicago Bears, Dec 13, 2020	-	2 vs. Buffalo Bills, Oct 14, 2018
	1.0 at Tennessee Titans, Oct 18, 2020	Special Teams Forced Fumbles	1 at Jacksonville Jaguars, Jan 09, 2022
Passes Defensed	2 at Tennessee Titans, Oct 18, 2020	•	1 at New England Patriots, Jan 02, 2022
	1 vs. Tennessee Titans, Jan 03, 2021 1 more at 1.		
Forced Fumbles	2 at Detroit Lions, Nov 26, 2020		
	1 at Tampa Bay Buccaneers, Dec 21, 2019		

# 2021 GAME-BY-GAME REGULAR-SEASON STATISTICS (49ERS)

						-	0210						100		And													
						Т	ACKL	ES			IN	ITERC	EPT	IONS	5		0. F	UME	3			ST			MIS	SC		
DATE	OPPONENT	P/S	ΤK	S	Α	SK	YDS	TFL	YDS	QBH	NO	YDS	LG	TD	PD	FF	FR	TD	YDS	ΤК	S	Α	FF	FR	S	Α	W/L	SCORE
10/24	Colts	Р	0	0	0	0.0	0.0	0	0	0	0	0	0	0	0	0	0	0	0	0	0	0	0	0	0	0	L	18-30
2021 T	DTALS	1-0	0	0	0	0.0	0.0	0	0	0	0	0	0	0	0	0	0	0	0	0	0	0	0	0	0	0	0-1	





# JAMAL AGNEW 39

**POSITION: WIDE RECEIVER** HT: 5-10 WT: 190 DOB: 4-3-1995 **COLLEGE: SAN DIEGO** HOMETOWN: SAN DIEGO, CALIF. ACQ: UFA (DET)-'21 EXP: 6th YEAR

@jamalagnew @two\_6ix രി

### **KEY TRANSACTIONS**

- Originally selected by Detroit in the fifth round (165th overall) of the 2017 Draft
   Signed by Jacksonville as an unrestricted free agent on 3/17/21

## PRO

- Leads the NFL with seven return TDs (four punt returns, two kickoff returns and one field goal return) since he entered the league in 2017
- He is the fourth player in NFL history to record at least one rushing TD, one receiving TD, one kick return TD and one field goal return TD throughout their career

#### 2021 (Jaguars)

- He is the second player in NFL history (Timmy Brown, 1962) to return a field goal for a TD, return a kickoff for a TD, catch a TD and run for a TD in the same season... Agnew and RB Maurice Jones-Drew are the only players in franchise history with a rushing TD, receiving TD and kickoff return for a TD in the same season
  Saw action in 10 games in 2021 and caught 24 passes for 229 yards and one touchdown and recorded seven rushes for 111 yards and a touchdown... He also returned 22 kicks for 525 yards and one touchdown
  Placed on injured reserve on 11/22 with a hip injury
  11/21 vs. S.F.: Recorded three receptions for 18 yards... Also returned two kickoffs for 51 yards (25.5 avg)
  11/14 at IND: Recorded a 66-yard rushing TD, marking the longest rush by a wide receiver in franchise history with 1 minute remaining in the first quarter... His 66-yard run was also the longest run by an NFL wide receiver since 2016 (Tyreek Hill, Dec. 25, 2016)... Agnew's 66-yard rushing TD was the longest rushing TD by a Jaguars player since RB Leonard Fournette scored on a 75-yard TD against the Rams in Week 6 of the 2017 season Week 6 of the 2017 season 11/7 vs. BUF: Saw action at wide receiver and recorded three receptions for 27 yards... Also had one punt return for 14 yards
- 10/31 at SEA: Started at wide receiver and recorded six receptions for 38 yards and one TD... It was his third consecutive game with at least five receptions... His 9-yard TD reception was the first of his career... Returned two punts for 17 yards (8.5 avg) and had four kickoff returns for 68 yards (17.0 avg)
   10/17 vs. MIA: Recorded five receptions for a career-high 78 yards... Hauled in a 29-yard pass at the start of the third quarter which was
- the longest reception of his career... Added three kick returns for 55 yards 10/10 vs. TEN: Set career highs in receptions (six) and receiving yards (41), while also registering an 8-yard rush... Returned four kickoffs
- ٠ for 85 varde
- 9/30 at CIN: Recorded one reception for 27 yards and had one rushing attempt for 11 yards... Also had one kick return for 27 yards
   9/26 vs. ARI: Returned a missed field goal 109 yards for a TD on the final play of the second quarter and tied the record for the longest return in NFL history... Became the ninth player in NFL history with multiple 100-plus yard special teams returns in the same season and the 15th player in NFL history with two return touchdowns through the first three weeks of an NFL season... Agnew became the first player in NFL history with 100-plus yard TDs in consecutive games
   9/19 vs. DEN: Posted a career-long 102-yard kickoff return for a TD, marking his sixth career return touchdown (four punt and two kick return for a TD, marking his first kickoff return for a TD for the team cince Dec.
- kickoff)... His 102-yard return was the longest kick return in franchise history and the first kickoff return for a TD for the team since Dec. 2016 against Houston
- 9/12 at HOU: Returned two punts for 1 yard and saw action on offense in his Jaguars debut

### 2020 (Lions)

- Topped 1,000 all-purpose yards in 2020 for the first time in his career
- Recorded 13 receptions for 89 yards
  Fielded 28 kickoffs for 783 yards (28.0 avg)

### 2019 (Lions)

- Returned 17 kickoffs for 454 yards (26.7 avg) including a 100-yard kickoff returned for a touchdown
  Had 19 punt returns for 175 yards and one returned for a touchdown
  Was the only player in the NFL to have a kickoff return touchdown and punt return touchdown in 2019

## 2018 (Lions)

- Played in six games, and averaged 27 yards on eight kickoff returns
- Had 12 punt returns for 57 yards

## 2017 (Lions)

- Voted First Team All-Pro as a punt returner in his rookie season
  NFC Special Teams Player of the Week in Week 2
  Led the NFL in punt return yards (447), punt return average (15.4) and punt return touchdowns (two)
  His 88-yard punt return for a touchdown was the league's longest of the season and the longest punt return touchdown by a rookie since WR Tavon Austin raced back a 98-yard return for the Rams in 2013

#### COLLEGE

- Played 44 games and recorded 148 total tackles (118 solo), 59 pass defenses, 12.5 tackles for loss, one sack and one fumble recovery
   In 2016, posted 31 tackles, 13 pass defenses and two interceptions

- In 2015, recorded 30 tackles, four interceptions and 11 pass breakups en route to being named the Torero's Defensive MVP
   Finished his 2014 campaign leading the nation in pass defenses for FCS players (2.1 per game)
   In his freshman season he started 10 of the 11 games on which he appeared and was All-Pioneer Football League Honorable Mention
- Named San Diego's Most Outstanding First Year Player.



#### PERSONAL

- Attended the 2022 DUUUVAL draft party at Daily's Place as a player panelist
  Attended Point Loma High School (San Diego, Calif)
  He is the youngest of five children (two brothers and two sisters)
  He is one of two players to be drafted from the University of San Diego (QB Josh Johnson)
  Shares his birthday (April 3) with his mother, Arlene

			JAMA	L AGNEW'S	NFL REGUL	R SEASON F	RUSHING/F	RECEIVING	STATISTICS	8			
					REC	EIVING				RU	SHING		
DATE	TEAM	GP	GS	NO.	YDS.	AVG.	LG	TD	NO.	YDS.	AVG.	LG	TD
2017	Lions	13	0	2	18	9.0	12	0	2	9	4.5	5	0
2018	Lions	6	0	0	0	0.0	0	0	1	17	17.0	17	0
2019	Lions	13	0	1	-2	-2.0	-2	0	1	9	9.0	9	0
2020	Lions	14	2	13	89	6.8	20	0	6	33	5.5	11	0
2021	Jaguars	10	2	24	229	9.5	29	1	7	111	15.9	66t	1
NFL TO	TALS	56	4	40	334	8.4	29	1	17	179	10.5	66T	1

## JAMAL AGNEW'S NFL REGULAR SEASON RETURN STATISTICS

			KICKOF	F RETURNS					PUNT RETU	IRNS		
DATE	TEAM	RET.	YDS.	AVG.	LG	TD	NO.	FC	YDS.	AVG.	LG	TD
2017	Lions	11	196	17.8	25	0	29	16	447	15.4	88t	2
2018	Lions	8	216	27.0	45	0	12	3	57	4.8	16	0
2019	Lions	17	454	26.7	100t	1	19	13	175	9.2	64t	1
2020	Lions	28	783	28.0	71	0	14	14	178	12.7	74t	1
2021	Jaguars	22	525	23.9	102t	1	11	21	74	6.7	14	0
NFL TO	TALS	86	2,174	25.3	102T	2	85	67	931	11.0	88T	4

### SINGLE-GAME HIGHS: RUSHING/RECEIVING

Rush Attempts	3 at Indianapolis Colts, Nov 14, 2021 1 vs. San Francisco 49ers, Nov 21, 2021 13 more at 1.
Rushing Yards	79 at Indianapolis Colts, Nov 14, 2021 17 at Dallas Cowboys, Sep 30, 2018
Longest Runs	66t at Indianapolis Colts, Nov 14, 2021 17 at Dallas Cowboys, Sep 30, 2018
Rushing TDs	1 at Indianapolis Colts, Nov 14, 2021
Receptions	6 at Seattle Seahawks, Oct 31, 2021
	6 vs. Tennessee Titans, Oct 10, 2021
Receiving Yards	78 vs. Miami Dolphins, Oct 17, 2021
-	41 vs. Tennessee Titans, Oct 10, 2021
Receiving Average	15.6 vs. Miami Dolphins, Oct 17, 2021
	9.0 vs. Buffalo Bills, Nov 07, 2021
Longest Receptions	29 vs. Miami Dolphins, Oct 17, 2021
•	27 at Cincinnati Bengals, Sep 30, 2021
Receiving TDs	1 at Seattle Seahawks, Oct 31, 2021
All-Purpose Yards	210 at Indianapolis Colts, Nov 14, 2021
-	155 at San Francisco 49ers, Sep 16, 2018
Kickoff Returns	5 at Indianapolis Colts, Nov 14, 2021
	5 at San Francisco 49ers, Sep 16, 2018
Kickoff Return Yards	144 at San Francisco 49ers, Sep 16, 2018
	120 vs. Denver Broncos, Sep 19, 2021

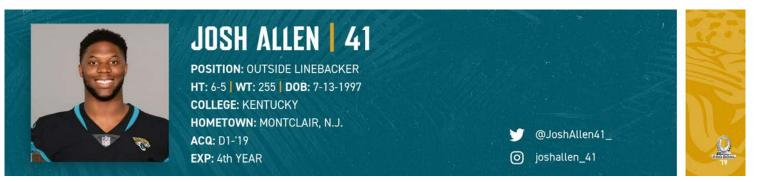
Longest Kickoff Return Kickoff Return TDs	102t vs. Denver Broncos, Sep 19, 2021 100t at Philadelphia Eagles, Sep 22, 2019 1 vs. Denver Broncos, Sep 19, 2021 1 at Philadelphia Eagles, Sep 22, 2019
Fair Catches	6 at Chicago Bears, Nov 10, 2019 4 at Cincinnati Bengals, Dec 24, 2017
Punt Return Yards	106 at New Orleans Saints, Oct 15, 2017 101 at New York Giants, Sep 18, 2017
Longest Punt Return	88t at New York Giants, Sep 18, 2017 74t vs. Tampa Bay Buccaneers, Dec 26, 2020 1 more at 74.
Punt Returns	5 at Arizona Cardinals, Sep 08, 2019 5 vs. Minnesota Vikings, Dec 23, 2018
Punt Return TDs	1 vs. Tampa Bay Buccaneers, Dec 26, 2020 1 at Denver Broncos, Dec 22, 2019 2 more at 1
Punt Return Average	33.7 at New York Giants, Sep 18, 2017 26.5 at New Orleans Saints, Oct 15, 2017
Kickoff Return Average	29.0 at Tennessee Titans, Dec 20, 2020 28.8 at San Francisco 49ers, Sep 16, 2018
Special Teams Tackles	2 vs. Tampa Bay Buccaneers, Dec 26, 2020 2 at Green Bay Packers, Oct 14, 2019 1 more at 2.
Most TDs	1 at Indianapolis Colts, Nov 14, 2021 1 at Seattle Seahawks, Oct 31, 2021 7 more at 1.



## 2021 GAME-BY-GAME REGULAR-SEASON STATISTICS (JAGUARS)

				REC	EIVING				RU	SHING				
DATE	OPPONENT	P/S	NO.	YDS.	AVG.	LG	TD	NO.	YDS.	AVG.	LG	TD	W/L	SCORE
09/12	at Texans	Р	0	0	0.0	0	0	0	0	0.0	0	0	L	21-37
09/19	Broncos	P	0	0	0.0	0	0	0	0	0.0	0	0	L	13-23
09/26	Cardinals	P	0	0	0.0	0	0	0	0	0.0	0	0	L	19-31
09/30	at Bengals	P	1	27	27.0	27	0	1	11	11.0	11	0	L	21-24
10/10	Titans	P	6	41	6.8	8	0	1	8	8.0	8	0	L	19-37
10/17	Dolphins	S	5	78	15.6	29	0	0	0	0.0	0	0	w	23-20
10/31	at Seahawks	S	6	38	6.3	9t	1	0	0	0.0	0	0	L	7-31
11/07	Bills	P	3	27	9.0	23	0	1	11	11.0	11	0	w	9-6
11/14	at Colts	P	0	0	0.0	0	0	3	79	26.3	66t	1	L	17-23
11/21	49ers	P	3	18	6.0	8	0	1	2	2.0	2	0	L	10-30
11/28	Falcons					IN.	JURED RE	SERVE					L	14-21
12/05	at Rams					IN.	JURED RE	SERVE					L	7-37
12/12	at Titans					IN.	JURED RE	SERVE					L	0-20
12/19	Texans					IN.	JURED RE	SERVE					L	16-30
12/26	at Jets					IN.	JURED RE	SERVE					L	21-26
01/02	at Patriots					IN.	JURED RE	SERVE					L	10-50
01/09	Colts					IN.	JURED RE	SERVE					W	26-11
2021 T	DTALS	10-2	24	229	9.5	29	1	7	111	15.9	66T	1	3-14	





### **KEY TRANSACTIONS**

Originally drafted by Jacksonville in the first round (7th overall) in the 2019 draft

PRO

#### 2021 (Jaguars)

- Voted a team captain for the 2021 season
   1/9 vs. IND: Sacked QB Carson Wentz twice in the first half, marking the fourth multi-sack game of his career... Finished the game with
- 1/9 vs. IND: Sacked db Carson wentz twice in the instruct, marking the fourth indussex game of this career ... Finished the game with four total tackles (three solo), including 2.0 sacks
   11/7 vs. BUF: Finished the game with a career-high eight tackles, including two tackles for loss and 1.0 sack... Allen also recorded the first INT of his career, becoming the second defensive lineman in franchise history to post at least 1.0 sack, one INT and one fumble recovery in a single game (DE Tony Brackens)... Allen is the only player in the NFL over the last three seasons (2019-21) to accomplish the feat... Allen sacked Bills QB Josh Allen, marking the first time a player sacked a QB with the same first and last name in NFL history
   9/12 at HOU: Started at outside linebacker and recorded five total tackles, including 1.0 sack, and two QB hits... With his sack, Allen joined DE Tony Brackens and DE Tony Brackens to act the only players in the receiver total tackles, including 1.0 sack, and two QB hits... With his sack, Allen joined DE Tony Brackens and DE Tony Brackens the only players in the receiver total tackles, including 1.0 sack, and two QB hits... With his sack, Allen joined DE Tony Brackens are the only players in the interview bistory to tally at least 14.0 sacks in their first 25 career
- DE Yannick Ngakoue and DE Tony Brackens as the only players in franchise history to tally at least 14.0 sacks in their first 25 career games

#### 2020 (Jaguars)

- Saw action in eight games, making seven starts Tallied 13 tackles (seven solo), 2.5 sacks, two tackles for loss and one pass defensed Named team captain as voted on by his teammates Placed on injured reserve on Nov. 24 with a knee injury 9/24 vs. MIA: Started at defensive end and tallied two solo tackles, including his first sack of the season 11/0 vs. HOL: Started at defensive and and made four tackles, including a half-sack
- 11/8 vs. HOU: Started at defensive end and made four tackles, including a half-sack

#### 2019 (Jaguars)

- Appeared in all 16 games, making four starts, during his rookie campaign
  Became the seventh player in franchise history to compile double-digit sacks in a season
  Amassed 44 tackles (31 solo), 11 tackles for loss, 10.5 sacks and two forced fumbles
  Finished the year second on the team with 11 tackles for loss... His 10.5 sacks recorded in 2019 led all NFL rookies and were the most by a rookie in franchise history

- One of five NFL players over the last 10 seasons to post at least 10.0 sacks and multiple forced fumbles in their rookie seasons
  Became the first rookie in Jaguars history to make the Pro Bowl
  10/13 vs. N.O.: Notched two tackles and 1.0 sack, becoming the third player in franchise history to post at least 4.0 sacks through six
- 10/15 vs. N.O.: Notice two tackies and 1.0 sack, becoming the third player in ranchise history to post at least 4.0 sacks through six career games, joining DE Yannick Ngakoue and former DT John Henderson
   10/27 vs. NYJ: Saw action at DE, amassing 2.0 sacks, one tackle for loss and a forced fumble... Became the first Jaguars rookie since DE Yannick Ngakoue in 2016 to post at least 1.0 sack in four straight games
   12/15 at OAK: Saw action at DE and tallied three tackles (two solo), including 1.0 sack, his 10th of the season

#### COLLEGE

- Did not miss a game during his four-year career with the Wildcats, playing in all 51 games with 35 starts
   Career totals include 220 tackles, 31.5 sacks, 11 forced fumbles, eight passes defensed and two fumble recoveries
   Named SEC Defensive Player of the Year, earned consensus First Team All American honors and was honored with the Bronco Nagurski
- Award, presented to the nation's top defensive player, as a senior in 2018 Allen's 17.0 sacks in 2018 were the most by an SEC player in a single season since the NCAA started official sack records in 2000, finishing the season ranked second nationally in sacks (17.0), fourth in forced fumbles (five) and sixth in tackles for loss (21.5)

#### PERSONAL

- He and his wife, Kaitlyn, have two sons, Wesley, Julian, and one daughter, Vanessa
- Son of Kim Allen and Robert Allen
- Josh's sister, Myisha Hines-Allen, played collegiate basketball at Louisville and is currently a forward for the Washington Mystics, the 2019 WNBA champions
- Uncle, Gregory Hines, played college basketball at Hampton and went on to a 12-year pro career
- Majored in communications In June of 2022, traveled to England to participate in An Evening With Jaguars Stars as a player panelist with Jaguars' fans in London and Manchester

				J	OSH	ALL	EN'S	NFL RI	GULA	R SEAS	DN DE	ENS	VE ST	ATI	STIC	S											
							T/	ACKLE	S			١N	ITERC	EPT	IONS	5		0. F	UME	3			ST			MIS	SC
DATE	TEAM	GP	GS	TK	S	Α	TFL	YDS	SK	YDS	QBH	NO	YDS	LG	TD	PD	FF	FR	TD	YDS	ΤK	S	Α	FF	FR	S	Α
2019	Jaguars	16	4	44	31	13	11	77	10.5	74.0	23	0	0	0	0	0	2	0	0	0	0	0	0	0	0	0	0
2020	Jaguars	8	7	13	7	6	2	9	2.5	7.0	11	0	0	0	0	1	0	0	0	0	0	0	0	0	0	0	0
2021	Jaguars	16	15	71	46	25	12	81	7.5	70.0	14	1	11	11	0	4	1	1	0	0	0	0	0	0	0	0	0
NFL TO	TALS	40	26	128	84	44	25	167	20.5	151.0	48	1	11	11	0	5	3	1	0	0	0	0	0	0	0	0	0



## SINGLE-GAME HIGHS: DEFENSIVE

Total Tackles	10 vs. San Francisco 49ers, Nov 21, 2021	Fumble Recoveries	1
Solo Tackles	8 vs. Buffalo Bills, Nov 07, 2021 8 vs. Buffalo Bills, Nov 07, 2021 5 at Seattle Seahawks, Oct 31, 2021	Tackles For Loss	4 2
	1 more at 5.	Interceptions	1
Sacks	2.0 vs. Indianapolis Colts, Jan 09, 2022 2.0 at Seattle Seahawks, Oct 31, 2021 2 more at 2.0.	Interception Return Yards	1
Passes Defensed	1 vs. Buffalo Bills, Nov 07, 2021 1 vs. Miami Dolphins, Oct 17, 2021 3 more at 1.		
Forced Fumbles	1 vs. San Francisco 49ers, Nov 21, 2021 1 vs. New York Jets, Oct 27, 2019 1 more at 1.		

1 vs. Buffalo Bills, Nov 07, 2021 4 at Seattle Seahawks, Oct 31, 2021 2 vs. Indianapolis Colts, Jan 09, 2022 ...4 more at 2. 1 vs. Buffalo Bills, Nov 07, 2021

11 vs. Buffalo Bills, Nov 07, 2021

### 2021 GAME-BY-GAME REGULAR-SEASON STATISTICS (JAGUARS)

09/12       at Texans       S       5       3       2       1.0       2.0       1       2       2       0							TA	CKLES	S			IN	TERC	EPT	ONS		(	0. Fl	JMB				ST			MIS	С		
09/19       Broncos       S       3       1       2       1.0       16.0       1       16       1       0	DATE	OPPONENT	P/S	ΤK	S	Α	SK	YDS	TFL	YDS	QBH	NO	YDS	LG	TD	PD	FF	FR	TD	YDS	ΤK	S	Α	FF	FR	S	Α	W/L	SCORE
09/26       Cardinals       S       1       0       1       0.0       0.0       0	09/12	at Texans	S	5	3	2	1.0	2.0	1	2	2	0	0	0	0	0	0	0	0	0	0	0	0	0	0	0	0	L	21-37
09/30       at Bengals       S       2       1       1       0.0       0	09/19	Broncos	S	3	1	2	1.0	16.0	1	16	1	0	0	0	0	0	0	0	0	0	0	0	0	0	0	0	0	L	13-23
10/10       Titans       S       7       5       2       0.5       0.0       0       2       0	09/26	Cardinals	S	1	0	1	0.0	0.0	0	0	0	0	0	0	0	0	0	0	0	0	0	0	0	0	0	0	0	L	19-31
10/17       Dolphins       S       7       4       3       0.0       0       0       1       0       0       0       1       0	09/30	at Bengals	S	2	1	1	0.0	0.0	0	0	0	0	0	0	0	1	0	0	0	0	0	0	0	0	0	0	0	L	21-24
10/31       at Seahawks       S       6       5       1       2.0       24.0       4       31       2       0	10/10	Titans	S	7	5	2	0.5	0.0	0	0	2	0	0	0	0	1	0	0	0	0	0	0	0	0	0	0	0	L	19-37
11/07       Bills       S       8       8       0       1.0       10.0       2       13       1       1       11       1       0       0	10/17	Dolphins	S	7	4	3	0.0	0.0	0	0	1	0	0	0	0	1	0	0	0	0	0	0	0	0	0	0	0	W	23-20
11/14       at Colts       S       2       2       0       0.0       0	10/31	at Seahawks	S	6	5	1	2.0	24.0	4	31	2	0	0	0	0	0	0	0	0	0	0	0	0	0	0	0	0	L	7-31
11/21       49ers       S       10       4       6       0.0       0.0       1       0	11/07	Bills	S	8	8	0	1.0	10.0	2	13	1	1	11	11	0	1	0	1	0	0	0	0	0	0	0	0	0	W	9-6
11/28       Falcons       S       3       2       1       0.0       0.0       0	11/14	at Colts	S	2	2	0	0.0	0.0	0	0	3	0	0	0	0	0	0	0	0	0	0	0	0	0	0	0	0	L	17-23
12/05       at Rams       S       2       0       2       0.0       0.0       0	11/21	49ers	S	10	4	6	0.0	0.0	1	0	0	0	0	0	0	0	1	0	0	0	0	0	0	0	0	0	0	L	10-30
12/12       at Titans       S       2       2       0       0.0       0	11/28	Falcons	S	3	2	1	0.0	0.0	0	0	0	0	0	0	0	0	0	0	0	0	0	0	0	0	0	0	0	L	14-21
12/19         Texans         P         2         2         0         0.0         0 <t< td=""><td>12/05</td><td>at Rams</td><td>S</td><td>2</td><td>0</td><td>2</td><td>0.0</td><td>0.0</td><td>0</td><td>0</td><td>0</td><td>0</td><td>0</td><td>0</td><td>0</td><td>0</td><td>0</td><td>0</td><td>0</td><td>0</td><td>0</td><td>0</td><td>0</td><td>0</td><td>0</td><td>0</td><td>0</td><td>L</td><td>7-37</td></t<>	12/05	at Rams	S	2	0	2	0.0	0.0	0	0	0	0	0	0	0	0	0	0	0	0	0	0	0	0	0	0	0	L	7-37
12/26         at Jets         RESERVE/COVID-19         L         21           01/02         at Patriots         S         7         4         3         0.0         1         1         0 <td>12/12</td> <td>at Titans</td> <td>S</td> <td>2</td> <td>2</td> <td>0</td> <td>0.0</td> <td>0.0</td> <td>0</td> <td>L</td> <td>0-20</td>	12/12	at Titans	S	2	2	0	0.0	0.0	0	0	0	0	0	0	0	0	0	0	0	0	0	0	0	0	0	0	0	L	0-20
01/02 at Patriots S 7 4 3 0.0 0.0 1 1 0 0 0 0 0 0 0 0 0 0 0 0 0 0	12/19	Texans	Р	2	2	0	0.0	0.0	0	0	0	0	0	0	0	0	0	0	0	0	0	0	0	0	0	0	0	L	16-30
	12/26	at Jets										RE	ESERV	′E/C	OVIE	)-19	,											L	21-26
	01/02	at Patriots	S	7	4	3	0.0	0.0	1	1	0	0	0	0	0	0	0	0	0	0	0	0	0	0	0	0	0	L	10-50
01/09 Colts S   4 3 1 2.0 18.0 2 18 2 0 0 0 0 0 0 0 0 0 0 0 0 0 0 0 0 0 0	01/09	Colts	S	4	3	1	2.0	18.0	2	18	2	0	0	0	0	0	0	0	0	0	0	0	0	0	0	0	0	W	26-11
2021 TOTALS 16-15 71 46 25 7.5 70.0 12 81 14 1 11 11 0 4 1 1 0 0 0 0 0 0 0 0 3-14	2021 TC	TALS	16-15	71	46	25	7.5	70.0	12	81	14	1	11	11	0	4	1	1	0	0	0	0	0	0	0	0	0	3-14	





# AUZOYAH ALUFOHAI 98

**POSITION: DEFENSIVE LINEMAN** HT: 6-4 WT: 320 DOB: 10-16-1996 **COLLEGE: WEST GEORGIA** HOMETOWN: HOUSTON, TEXAS ACQ: FA-'22 EXP: 3rd YEAR

### KEY TRANSACTIONS

- Originally signed by Houston as an undrafted rookie on 4/27/20
  Signed to Chicago's practice squad on 9/1/21
  Signed to Green Bay's practice squad on 11/3/21
  Signed to Chiacgo's practice squad on 12/16/21
  Signed by Jacksonville as a free agent on 8/10/22

# <u>PRO</u> 2021 (Bears)

· Spent time on the Bears and Packers' practice squad

### 2020 (Texans)

Appeared in three games during his rookie season... Notched one total tackle in his NFL debut in Week 15 at Indianapolis

#### COLLEGE

- Spent three seasons (2015-17) at Kennesaw State University in Kennesaw, Ga., before transferring to the University of West Georgia in
- Carrollton, Ga., where he played in 2019 Saw action in 42 games over his collegiate career and amassed 78 total tackles (43 solo), seven tackles for loss, 2.5 sacks, two passes defensed, three forced fumbles and one fumble recovery

### PERSONAL

- Attended Alpharetta (Ga.) High School, where he didn't pick up football until his senior season, helping his school to a 9-3 record
  Born in Houston but moved to Nigeria when he was two years old and lived there for nine years... Also spent time in Malaysia and Qatar before coming back to the United States and settling in Georgia

				AUZC	YA	AL	UFOH	AI'S I	NFL R	REGULA	R SEA	SON	DEFEN	SIVE	ST/	TIST	ICS										
							TA	CKLE	S			Π	NTERC	EPT	IONS	;		0. F	UME	3			ST			MIS	С
DATE	TEAM	GP	GS	ΤK	S	<b>A</b> 1	TFL	YDS	SK	YDS	QBH	NO	YDS	LG	TD	PD	FF	FR	TD	YDS	ΤK	S	Α	FF	FR	S	Α
2020	Texans	3	0	1	0	1	0	0	0.0	0.0	0	0	0	0	0	0	0	0	0	0	0	0	0	0	0	0	0
2021	Bears	0	0	0	0	0	0	0	0.0	0.0	0	0	0	0	0	0	0	0	0	0	0	0	0	0	0	0	0
					÷			Went	from	h Chica	go to	Greer	n Bay.									į					
2021	Packers	0	0	0	0	0	0	0	0.0	0.0	0	0	0	0	0	0	0	0	0	0	0	0	0	0	0	0	0
2021	TOTAL	0	0	0	0	0	0	0	0.0	0.0	0	0	0	0	0	0	0	0	0	0	0	0	0	0	0	0	0
NFL TO	TALS	3	0	1	0	1	0	0	0.0	0.0	0	0	0	0	0	0	0	0	0	0	0	0	0	0	0	0	0

#### **Total Tackles**

SINGLE-GAME HIGHS: DEFENSIVE

1 at Indianapolis Colts, Dec 20, 2020



					Т	ACKLES	;			INTER	EPTIC	ONS	0.	FUME	3		ST			MISC		
DATE	OPPONENT	P/S	TK	S A	SK	YDS 1	'FL YD	S QB	3H N	O YDS	LG	TD PD	FF FF	tD	YDS	ΤK	SA	FF	FR	S a	A W/L	SCORE
09/12	at Rams									PRA	CTICE	SQUAD									L	14-34
09/19	Bengals									NOT	ON AM	NY TEAN	1								W	20-17
09/26	at Browns									NOT	ON AM	NY TEAN	1								L	6-26
10/03	Lions									NOT	ON AM	NY TEAN	1								W	24-14
10/10	at Raiders									NOT	ON AM	NY TEAN	1								W	20-9
10/17	Packers									NOT	ON AM	NY TEAN	1								L	14-24
10/24	at Buccaneers									NOT	ON AM	NY TEAN	1								L	3-38
10/31	49ers											NY TEAN									L	22-33
									W			's to Pao										
11/07	at Chiefs											SQUAD									L	7-13
11/14	Seahawks									PRA	CTICE	SQUAD									W	17-0
11/21	at Vikings									NOT	ON AN	NY TEAN	1								L	31-34
11/28	Rams									NOT	ON AN	NY TEAN	1								W	36-28
12/12	Bears											NY TEAN									W	45-30
									W			to E										
12/20	Vikings									PRA	CTICE	SQUAD									L	9-17
12/26	at Seahawks									PRA	CTICE	SQUAD									W	25-24
01/02	Giants									PRA	CTICE	SQUAD									W	29-3
01/09	at Vikings									PRA	CTICE	SQUAD									L	17-31
2021 TC	TALS		0	0 0	0.0	0.0	0	0	0	0 0	0	0 0	0 0	0	0	0	0 0	0	0	0	) 8-9	





# **ISRAEL ANTWINE** 93

POSITION: DEFENSIVE LINEMAN HT: 6-3 WT: 309 DOB: 3-27-2000 **COLLEGE: OKLAHOMA STATE** HOMETOWN: OKLAHOMA CITY, OK ACQ: FA-'22 EXP: R

@IsraelAntwine

### KEY TRANSACTIONS

• Originally signed by Jacksonville as a rookie free agent on 5/2/22

#### COLLEGE

- Played in 46 games and started 36 times in career
  Played his freshman season at Colorado before transferring to Oklahoma State
  Recorded at least 20 tackles in each of his final three seasons

#### PERSONAL

- Son of Dwayne Antwine and Carmencita McConnell
- Majored in university studies and marketing communications
  Competed in powerlifting in high school and won the state title in the deadlift his senior year at 660 pounds
- Favorite musical artist is Eminem

					ISRAE	L ANTWIN	E'S COLL	EGE DEFE	NSIVE ST	ATISTICS							
					TACI	KLES					INTERC	EPTIO	NS		FU	IMBLES	5
DATE	TEAM	ТК	S	Α	TFL	YDS	SK	YDS	QBH	NO	YDS	LG	TD	PD	FF	FR	YDS
2019	Okla. State	25	14	11	4	19	2.5	18	4	0	0	0	0	0	0	1	0
2020	Okla. State	20	9	11	5	8	0.5	2	2	0	0	0	0	0	1	0	0
2021	Okla. State	20	6	14	4	16	3.0	11	2	0	0	0	0	0	0	0	0
COLLE	GE TOTALS	65	29	36	13	43	6.0	31	8	0	0	0	0	0	1	1	0



**RYQUELL ARMSTEAD** 23 **POSITION: RUNNING BACK** HT: 5-11 WT: 220 DOB: 10-30-1996 **COLLEGE: TEMPLE** HOMETOWN: MILLVILLE, N.J.

ACQ: PS (G.B.)-'21 EXP: 3rd YEAR

@qtg25

@track\_chaser



### KEY TRANSACTIONS

- Originally drafted by Jacksonville in the fifth round (140th overall) of the 2019 draft
  Claimed off of waivers by New York Giants on 5/18/21
  Signed to New Orleans' practice squad on 10/6/21
  Signed to Green Bay's practice squad on 11/3/21
  Signed to Jacksonville's active roster on 12/22/21

#### PRO

### 2021 (Jaguars)

- 1/9 vs. IND: Saw action at running back and special teams... Recorded nine rushes for 52 yards including a 26-yard run... Also had two
- 1/2 at N.E.: Saw action at running back and on special teams... Carried the ball six times for 28 yards and had one reception for 6 yards
   1/2 at N.E.: Saw action at running back and on special teams... Carried the ball six times for 28 yards and had one reception for 6 yards
   1/2 at NYJ: Inactive
- Spent time with the Giants, Saints and Packers practice squad

#### 2019 (Jaguars)

Played in 16 games and recorded 35 rushes for 108 yards and caught 14 passes for 144 yards and two touchdowns

#### COLLEGE

- Appeared in 47 games for Temple and rushed for 2,812 yards and 34 touchdowns and caught 29 passes for 175 yards
   Ranks No. 4 on Temple's career rushing yards list (2,812)
   Ranks No. 3 on Temple's career rushing touchdowns list (34)

#### PERSONAL

- Parents are Tara Armstead and Rynell Lawrence
- Has a sister Rachell Armstead, a hurdler on the Temple track and field team and brother Rynell Lawrence Jr.
   List of favorites include: SportsCenter (TV show), The Replacements (movie), and tacos (food) ... Adult and organizational development

ma				

RYQUELL ARMSTEAD'S NFL REGULAR SEASON RUSHING/RECEIVING STATISTICS													
	RUSHING RECEIVING												
DATE	TEAM	GP	GS	N0.	YDS.	AVG.	LG	TD	NO.	YDS.	AVG.	LG	TD
2019	Jaguars	16	1	35	108	3.1	16	0	14	144	10.3	31	2
2021	Saints	0	0	0	0	0.0	0	0	0	0	0.0	0	0
Went from <b>New Orleans</b> to <b>Green Bay</b> .													
2021	Packers	0	0	0	0	0.0	0	0	0	0	0.0	0	0
Went from Green Bay to Jacksonville.													
2021	Jaguars	2	0	15	80	5.3	26	0	3	16	5.3	9	0
2021	TOTAL	2	0	15	80	5.3	26	0	3	16	5.3	9	0
NFL TO	NFL TOTALS 18		1	50	188	3.8	26	0	17	160	9.4	31	2

### SINGLE-GAME HIGHS: RUSHING/RECEIVING

9 vs. Indianapolis Colts, Jan 09, 2022 24 vs. Indianapolis Colts, Dec 2 Publica Variation 52 va. Indianapolis Colts, Jan 09, 2022 14 December 20 20 20 20 20 20 20 20 20 20 20 20 20	
Rushing Yards52 vs. Indianapolis Colts, Jan 09, 2022Receiving TDs1 vs. Indianapolis Colts, Dec 29, 1 at Denver Broncos, Sep 29, 201942 at Denver Broncos, Sep 29, 20191 at Denver Broncos, Sep 29, 2019	
Rushing Average5.8 vs. Indianapolis Colts, Jan 09, 2022All-Purpose Yards85 vs. Indianapolis Colts, Dec 2	7, 2019
5.3 at Denver Broncos, Sep 29, 201965 vs. Houston Texans, Nov 03,Longest Runs26 vs. Indianapolis Colts, Jan 09, 2022Special Teams Tackles1 at Atlanta Falcons, Dec 22, 20	
16 at Denver Broncos, Sep 29, 2019Most TDs1 vs. Indianapolis Colts, Dec 29, 2019Receptions5 vs. Indianapolis Colts, Dec 29, 20191 at Denver Broncos, Sep 29, 2019	
5 vs. Houston Texans, Nov 03, 2019 Miscellaneous Tackles 1 vs. Indianapolis Colts, Dec 29,	2019
Receiving Yards       65 vs. Houston Texans, Nov 03, 2019       1 at Carolina Panthers, Oct 06, 2         52 vs. Indianapolis Colts. Dec 29, 2019       1	2019
Receiving Average 13.0 vs. Houston Texans, Nov 03, 2019 10.4 vs. Indianapolis Colts. Dec 29, 2019	



## 2021 GAME-BY-GAME REGULAR-SEASON STATISTICS (SAINTS/PACKERS/JAGUARS)

			RUSHING					RECEIVING						
DATE	OPPONENT	P/S	NO.	YDS.	AVG.	LG	TD	NO.	YDS.	AVG.	LG	TD	W/L	SCORE
09/12	Packers					STER					W	38-3		
09/19	at Panthers			NOT ON ROSTER L										7-26
09/26	at Patriots			NOT ON ROSTER W										28-13
10/03	Giants			NOT ON ROSTER									21-27+	
10/10	at Football Team			PRACTICE SQUAD W									33-22	
10/25	at Seahawks					PF	RACTICE SO	DAUQ					w	13-10
10/31	Buccaneers					N	OT ON ROS	STER					w	36-27
						Went fro	om <b>Saints</b> t	o Packers						
11/07	at Chiefs					PF	RACTICE SO	QUAD					L	7-13
11/14	Seahawks					PF	RACTICE SO	QUAD					W	17-0
11/21	at Vikings					PF	RACTICE SO	QUAD					L	31-34
11/28	Rams			PRACTICE SQUAD W 36								36-28		
12/12	Bears			PRACTICE SQUAD W 45-3								45-30		
12/19	at Ravens		PRACTICE SQUAD W 31-30									31-30		
			Went from <b>Packers</b> to <b>Jaguars</b> .											
12/26	at Jets		ON INACTIVE LIST							21-26				
01/02	at Patriots	P	6	28	4.7	9	0	1	6	6.0	6	0	L	10-50
01/09	Colts	Р	9	52	5.8	26	0	2	10	5.0	9	0	W	26-11
2021 T	DTALS	2-0	15	80	5.3	26	0	3	16	5.3	9	0	10-6	

+ - Overtime





# DAN ARNOLD 85

**POSITION: TIGHT END** HT: 6-6 WT: 240 DOB: 3-15-1995 **COLLEGE: WISCONSIN-PLATTEVILLE** HOMETOWN: JANESVILLE, WISC. ACQ: T (CAR)-'21 EXP: 5th YEAR

@1darnold @danarnold\_85

## **KEY TRANSACTIONS**

- Signed as an undrafted free agent by New Orleans on 6/5/17
- Signed to the Saints practice squad on 9/1/19
   Claimed off waivers by Arizona on 12/5/19
- Signed as a free agent with Carolina on 3/22/21
  Traded to Jacksonville on 9/27/21

#### PRO

#### 2021 (Panthers & Jaguars)

- Finished the 2021 campaign with 35 receptions for 408 yards in 11 games
  10/31 at SEA: Started at tight end for the first time as a Jaguar and led the team with a career-high eight receptions for 68 yards
  9/30 at CIN: Recorded two catches for 29 yards including a 17-yard reception in his Jaguars debut
  In three games with Carolina, registered seven receptions for 84 yards

#### 2020 (Cardinals)

- Played in 16 games with five starts, recording career highs in receptions (31), yards (438) and touchdowns (438)
   12/6 vs. LAR: Recorded two receptions for 61 yards and two touchdowns, including a career-long 59-yard TD
   12/13 at NYG: Caught a touchdown in back-to-back games as he finished with two receptions for 27 yards and one touchdown

#### 2019 (Saints & Cardinals)

Spent first half of 2019 season on New Orleans practice squad... Promoted and played in two games for the Saints before being waived...
 Signed by Arizona and saw action in three games, making six catches for 102 yards and two touchdowns

#### 2018 (Saints)

Played in 10 games for New Orleans in 2018... Had 12 receptions for 150 yards and one touchdown

#### 2017 (Saints)

Spent 2017 season on injured reserve with the Saints

#### COLLEGE

- Played at Division III University of Wisconsin-Platteville for four seasons (2013-16)
- Had 2,097 receiving yards in final two seasons
  Won the conference championship in indoor 60-meter hurdles

#### PERSONAL

- Went to Shanley High School in Fargo, N.D.
- Has a dog named Nola
- Considers himself a car enthusiast
- His favorite holiday is 4th of July

## DAN ARNOLD'S NFL REGULAR SEASON RUSHING/RECEIVING STATISTICS

					REC	EIVING				RUS	SHING		
DATE	TEAM	GP	GS	NO.	YDS.	AVG.	LG	TD	NO.	YDS.	AVG.	LG	TD
2018	Saints	10	1	12	150	12.5	25t	1	0	0	0.0	0	0
2019	Saints	2	0	2	25	12.5	19	0	0	0	0.0	0	0
					Went from	New Orlean	s to Arizona	э.					
2019	Cardinals	3	1	6	102	17.0	37	2	0	0	0.0	0	0
2019	TOTAL	5	1	8	127	15.9	37	2	0	0	0.0	0	0
2020	Cardinals	16	5	31	438	14.1	59t	4	0	0	0.0	0	0
2021	Panthers	3	1	7	84	12.0	19	0	0	0	0.0	0	0
					Went from	Carolina to .	Jacksonvill	e.					
2021	Jaguars	8	4	28	324	11.6	28	0	0	0	0.0	0	0
2021	TOTAL	11	5	35	408	11.7	28	0	0	0	0.0	0	0
NFL TO	TALS	42	12	86	1,123	13.1	59T	7	0	0	0.0	0	0

	DAN ARNOLD'S NFL POSTSEASON RUSHING/RECEIVING STATISTICS														
	RECEIVING RUSHING														
DATE	TEAM	GP	GS	NO.	YDS.	AVG.	LG	TD	NO.	YDS.	AVG.	LG	TD		
2018	2018 Saints 1 0 0 0.0 0 0										0.0	0	0		
NFL TO	NFL TOTALS 1 0 0 0.0 0 0 0 0 0.0 0														



	DAN ARNOLD'S NFL REGULAR SEASON RETURN STATISTICS													
			KICKOFF	RETURNS					PUNT RETU	RNS				
DATE	TEAM	RET.	YDS.	AVG.	LG	TD	NO.	FC	YDS.	AVG.	LG	TD		
2018	Saints	0	0	0.0	0	0	0	0	0	0.0	0	0		
2019	Saints	0	0	0.0	0	0	0	0	0	0.0	0	0		
				Went fr	om New O	rleans to Ar	rizona.							
2019	Cardinals	0	0	0.0	0	0	0	0	0	0.0	0	0		
2019	TOTAL	0	0	0.0	0	0	0	0	0	0.0	0	0		
2020	Cardinals	0	0	0.0	0	0	0	0	0	0.0	0	0		
2021	Panthers	0	0	0.0	0	0	0	0	0	0.0	0	0		
				Went fr	om Carolin	a to Jackso	onville.							
2021	Jaguars	1	13	13.0	13	0	0	0	0	0.0	0	0		
2021	TOTAL	1	13	13.0	13	0	0	0	0	0.0	0	0		
NFL TO	TALS	1	13	13.0	13	0	0	0	0	0.0	0	0		

	DAN ARNOLD'S NFL POSTSEASON RETURN STATISTICS														
	KICKOFF RETURNS PUNT RETURNS														
DATE	TEAM	RET.	YDS.	AVG.	LG	TD	NO.	FC	YDS.	AVG.	LG	TD			
2018	Saints	0	0	0	0	0.0	0	0							
NFL TO	TALS	0	0	0.0	0	0	0	0	0.0	0	0				

## SINGLE-GAME HIGHS: RUSHING/RECEIVING

Receptions	8 at Seattle Seahawks, Oct 31, 2021 6 vs. Tennessee Titans, Oct 10, 2021
Receiving Yards	76 at Los Angeles Rams, Dec 29, 2019 68 at Seattle Seahawks, Oct 31, 2021
Receiving Average	19.0 at Los Angeles Rams, Dec 29, 2019 18.3 vs. New Orleans Saints, Sep 19, 2021
Longest Receptions	59t vs. Los Angeles Rams, Dec 06, 2020 41 vs. Seattle Seahawks, Oct 25, 2020
Receiving TDs	2 vs. Los Angeles Rams, Dec 06, 2020 1 at New York Giants, Dec 13, 2020 4 more at 1.

Kickoff Returns
Kickoff Return Yards
Longest Kickoff Return
Most TDs

All-Purpose Yards

81 at Seattle Seahawks, Oct 31, 2021 76 at Los Angeles Rams, Dec 29, 2019 1 at Seattle Seahawks, Oct 31, 2021 13 at Seattle Seahawks, Oct 31, 2021 13 at Seattle Seahawks, Oct 31, 2021 2 vs. Los Angeles Rams, Dec 06, 2020 1 at New York Giants, Dec 13, 2020 ...4 more at 1.

				REC	EIVING				RUS	SHING				
DATE	OPPONENT	P/S	NO.	YDS.	AVG.	LG	TD	NO.	YDS.	AVG.	LG	TD	W/L	SCORE
09/12	Jets	S	2	6	3.0	5	0	0	0	0.0	0	0	W	19-14
09/19	Saints	P	3	55	18.3	19	0	0	0	0.0	0	0	W	26-7
09/23	at Texans	P	2	23	11.5	12	0	0	0	0.0	0	0	W	24-9
						Went from	n Panther	s to Jaguar	s.					
09/30	at Bengals	P	2	29	14.5	17	0	0	0	0.0	0	0	L	21-24
10/10	Titans	P	6	64	10.7	18	0	0	0	0.0	0	0	L	19-37
10/17	Dolphins	P	2	27	13.5	19	0	0	0	0.0	0	0	W	23-20
10/31	at Seahawks	S	8	68	8.5	11	0	0	0	0.0	0	0	L	7-31
11/07	Bills	S	4	60	15.0	28	O	0	0	0.0	0	0	w	9-6
11/14	at Colts	P	5	67	13.4	24	0	0	0	0.0	0	0	L	17-23
11/21	49ers	S	0	0	0.0	0	0	0	0	0.0	0	0	L	10-30
11/28	Falcons	S	1	9	9.0	9	0	0	0	0.0	0	0	L	14-21
12/05	at Rams					INJ	URED RES	SERVE					L	7-37
12/12	at Titans					INJ	URED RES	SERVE					L	0-20
12/19	Texans					INJ	URED RES	SERVE					L	16-30
12/26	at Jets				INJURE	D RESERV	'E - DESIG	NATED FOR	R RETURN				L	21-26
01/02	at Patriots					RES	ERVE/CO	VID-19					L	10-50
01/09	Colts				INJURE	D RESERV	'E - DESIG	NATED FOR	R RETURN				w	26-11
2021 T	DTALS	11-5	35	408	11.7	28	0	0	0	0.0	0	0	6-11	





## KEY TRANSACTIONS

• Originally signed by Jacksonville as a rookie free agent on 5/2/22

#### COLLEGE

- In 2021, collected a career-high 91 yards on four catches in the season-opener at Florida State, including a 37-yard reception for his first Irish touchdown in the third quarter
- Set a career-high with six receptions in the win over Wisconsin last season... Finished the game with 78 yards and two touchdowns... First multiple touchdown game of his career

- Registered 35 receptions for 761 yards and 11 TDs, and rushed 38 times for 390 yards and two TDs as a senior at North Broward Prep
   Selected to participate in Nike's 2017 "The Opening" in Beaverton, Oregon
   Participated in the 24th annual Miami-Dade County North vs. South All-Star Game and the 63rd North/South All-Star Football Classic
   Attended North Broward Prep in Cocunut Creek, Fla.
   Favorite musical artist is Kodak Black

• Fa	vonte musicat an	list is nou	ak black										
				KEVIN AL	JSTIN'S COLI	EGE RUSHIN	G/RECEIVIN	IG STATIS	TICS				
					REC	EIVING				RU	SHING		
DATE	TEAM	GP	GS	NO.	YDS	AVG	LG	TD	NO.	YDS.	AVG.	LG	TD
2018	Notre Dame	11	0	5	90	18.0	38	0	0	0	0	0	0
2020	Notre Dame	2	0	1	18	18.0	18	0	0	0	0	0	0
2021	Notre Dame	13	13	48	888	18.5	70	7	1	8	8.0	8	0
COLLE	GE TOTALS	26	13	54	996	18.4	70	7	1	8	8.0	8	0





## **BEN BARTCH** 78

**POSITION: OFFENSIVE LINEMAN** HT: 6-6 WT: 315 DOB: 7-22-1998 COLLEGE: ST. JOHN'S (MINN.) HOMETOWN: DAYTON, ORE. ACQ: D4-'20 EXP: 3rd YEAR

#### **KEY TRANSACTIONS**

Originally drafted by Jacksonville in the fourth round (116th overall) of the 2020 draft

PRO

#### 2021 (Jaguars)

- Placed on the Reserve/COVID-19 list on 12/24... Activated from the Reserve/COVID-19 list on 1/6
   1/9 vs. IND: Started at right guard and played 58 offensive snaps... Briefly left the game with an ankle injury in the first quarter and returned to finish the game 12/19 vs. HOU: Started at right guard and played all 70 offensive snaps 12/12 at TEN: Started at right guard and played all 55 offensive snaps 12/5 at LAR: Started at right guard... Left the game in the fourth quarter with a back injury

- 12/5 at LAR: Started at right guard... Left the game in the fourth quarter with a back injury
  11/28 vs. ATL: Started at right guard and played all 73 offensive snaps
  11/21 vs. S.F.: Started at right guard and played all 46 offensive snaps
  11/14 at IND: Started at right guard and played all 66 offensive snaps
  11/7 vs. BUF: Started at right guard and played all 61 offensive snaps
  10/31 at SEA: Started at right guard and played all 76 offensive snaps
  10/17 vs. MIA: Started at right guard and played 24 snaps... Left the game in the second quarter with a concussion
  10/10 vs. TEN: Started at right guard and helped RB James Robinson rush for a career-high 149 yards
  9/30 at CIN: Played 35 snaps at right guard after replacing A.J. Cann who exited the game in the second quarter
  9/26 vs. ARI: Saw action at left guard after replacing Andrew Norwell who briefly exited the game in the second quarter with an ankle injury... Helped the offense rush for 159 yards on 29 attempts injury... Helped the offense rush for 159 yards on 29 attempts
- 9/19 vs. DEN: Played 20 snaps at right guard after replacing A.J. Cann... Also saw action on special teams
- 9/12 at HOU: Saw action on special teams

#### 2020 (Jaguars)

- Saw action in 13 games as a rookie on the offensive line, making one start... Part of an offensive line that helped rookie RB James Robinson tally the most scrimmage yards (1,414), and the second-most rushing yards (1,070), by an undrafted rookie in NFL history
   10/18 vs. DET: Saw action at right guard after OL A.J. Cann exited the game with a shoulder injury and on special teams
- 12/13 vs. TEN: Made his first career start at left guard

#### COLLEGE

- Began his collegiate career as a tight end prior to moving to left tackle
- Started 14 games at left tackle as a senior and earned First-Team All-Minnesota Intercollegiate Athletic Conference honors and was named a Division III All-American
- Became the first player from St. John's (Minn.) drafted since 1974 and the first player to be drafted from the Minnesota Intercollegiate Athletic Conference since 2003
- Also competed on St. John's track and field team in shot put and the discus
- Named to the 2019 Allstate American Football Coaches Association (AFCA) Good Works Team, an award established to recognize a select group of college football players who have made a commitment to service and enriching the lives of others

#### PERSONAL

- In an effort to gain weight after moving to the offensive line, consumed a protein shake daily of seven scrambled eggs, a tub of cottage
- Studied in South Africa during the spring of 2019, where he served as a computer lab tutor for children ages kindergarten-seventh grade at Seyisi Primary School (New Brighton, South Africa) Volunteered with Catholic Charities' Meals on Wheels in fall of 2018 in nearby St. Joseph, Minn. and served as an after-school tutor for a single Academy
- volumeered with Catholic Charities Meals on Wheels in fall of 2018 in nearby St. Joseph, Minn. and served as an after-school tutor for a sixth-grade student at All Saints Academy
  Volunteered at Newman, the Roman Catholic parish at the University of Wisconsin-Eau Claire's Ecumenical Religious Center, in 2017 and 2018 when visiting his grandmother during breaks in the academic year
  Majored in pyschology and has an interest in sports psychology and mental skills training
  Favorite rock band is Led Zepplin

## BEN BARTCH'S NFL REGULAR SEASON STATISTICS

DATE	TEAM	GP	GS
2020	Jaguars	13	1
2021	Jaguars	15	11
NFL TO	TALS	28	12



DATE	OPPONENT	P/S		W/L	SCORE
09/12	at Texans	Р		L	21-37
09/19	Broncos	Р		L	13-23
09/26	Cardinals	Р		L	19-31
09/30	at Bengals	Р		L	21-24
10/10	Titans	S		L	19-37
10/17	Dolphins	S		W	23-20
10/31	at Seahawks	S		L	7-31
11/07	Bills	S		W	9-6
11/14	at Colts	S		L	17-23
11/21	49ers	S		L	10-30
11/28	Falcons	S		L	14-21
12/05	at Rams	S		L	7-37
12/12	at Titans	S		L	0-20
12/19	Texans	S		L	16-30
12/26	at Jets		RESERVE/COVID-19	L	21-26
01/02	at Patriots		RESERVE/COVID-19	L	10-50
01/09	Colts	S		W	26-11
2021 T(	DTALS	15-11		3-14	





## C.J. BEATHARD 3

**POSITION: QUARTERBACK** HT: 6-2 WT: 215 DOB: 11-16-1993 **COLLEGE: IOWA** HOMETOWN: FRANKLIN, TENN. ACQ: UFA (S.F.)-'21 EXP: 6th YEAR

@cjbeathard @ceejaybeat\_hard

#### KEY TRANSACTIONS

- Originally drafted by San Francisco in the third round (107th overall) in the 2017 Draft
- Signed by Jacksonville as an unrestricted free agent on 3/24/21

## PRO

## 2021 (Jaguars)

- Appeared in two games in 2021
   11/7 vs. BUF: Replaced QB Trevor Lawrence in the second quarter after Lawrence briefly left the game with an ankle injury... Finished the game 2-of-2 for 33 yards

## 2020 (49ers)

Appeared in six games (two starts) and completed 66 of 104 attempts for 787 yards and six TDs.

## 2019 (49ers)

• Did not play

## 2018 (49ers)

- Played in six games (five starts) and completed 102 of 169 attempts for 1,252 yards and eight TDs
   9/30 at LAC: Completed 23 of 37 attempts for 298 yards and tied his career high with two TDs

#### 2017 (49ers)

- Played in seven games (five starts) and completed 123 of 224 attempts for 1,430 yards and four TDs. Set the single-season franchise record for attempts (224), completions (123) and passing yards (1,430) by a rookie quarterback
- Added 26 carries for 136 yards and three TDs rushing
- His three rushing TDs set the single-season franchise record for rushing TDs by a rookie quaterback

## COLLEGE

- In four seasons with Iowa, played in 41 games (28 starts) and completed 454 of 782 attempts for 5,562 yards, 40 TDs and 19 INTs
- Finished his collegiate career ranked sixth in school history in career TD passes (40), seventh in completions (454) and attempts (782) and eighth in passing yards (5,562)
- In 2016, was named a captain and earned Academic All-Big Ten and honorable mention All-Big Ten honors
- As a junior, was named the team's Most Valuable Player (offense) and was named a captain
   Also earned Second-Team All-Big Ten honors, the "Extra Heartbeat" Award (offense) and Players' Choice Award (offense)

- Attended Battle Ground Academy (Franklin, Tenn.) and led the state of Tennessee in passing yards, completions and TDs as a junior and senior
- Earned first-team all-state honors and was runner-up for "Mr. Football Award" in Tennessee as a senior
- Named first-team all-region and region MVP as a junior and senior Four-year letterman in both football and baseball ٠
- .
- Born Casey Jarrett Beathard
- Majored in leisure studies (recreation and sport business) at lowa
- Has one daughter named Lyla •

	C.J. BEATHARD'S NFL REGULAR SEASON PASSING STATISTICS													
DATE TEAM GP GS ATT. CMP. PCT. YDS AVG. TD INT. LG SK LST R/														RATE
2017	49ers	7	5	224	123	54.9	1,430	6.4	4	6	83t	19	141	69.2
2018	49ers	6	5	169	102	60.4	1,252	7.4	8	7	82t	18	156	81.8
2019	49ers	0	0	0	0	0.0	0	0.0	0	0	0	0	0	0.0
2020	49ers	6	2	104	66	63.5	787	7.6	6	0	49t	9	71	105.7
2021	Jaguars	2	0	2	2	100.0	33	16.5	0	0	28	0	0	118.8
TOTALS	S	21	12	499	293	58.7	3.502	7.0	18	13	83T	46	368	81.4

	C.J. BEATHARD'S NFL POSTSEASON PASSING STATISTICS														
DATE	TEAM	GP	GS	ATT.	CMP.	PCT.	YDS	AVG.	TD	INT.	LG	SK	LST	RATE	
2019	49ers	0	0	0	0	0.0	0	0.0	0	0	0	0	0	0.0	
TOTALS															



		C.J. BEATH	ARD'S N	FL REGULAR SEASON RUSHING ST	ATISTICS	
DATE	TEAM	NO.	YDS.	AVG.	LG	TD
2017	49ers	26	136	5.2	16	3
2018	49ers	19	69	3.6	13	1
2019	49ers	0	0	0.0	0	0
2020	49ers	6	28	4.7	17	0
2021	Jaguars	1	2	2.0	2	0
TOTALS		52	235	4.5	17	4

		C.J. BEA	THARD'S	NFL POSTSEASON RUSHING ST	ATISTICS	
DATE	TEAM	NO.	YDS.	AVG.	LG	TD
2019	49ers	0	0	0.0	0	0
TOTALS		0	0	0.0	0	0

			C.,	J. BEAT	HARD'S	NFL REG	ULAR SE	ASON P	ASSIN	G/RUSI	HING S	TATIS	TICS						
								PASS	ING							RU	SHING		
DATE	TEAM	GP	GS	ATT.	CMP.	PCT.	YDS	AVG.	TD	INT.	LG	SK	LST	RATE	NO.	YDS.	AVG.	LG	TD
2017	49ers	7	5	224	123	54.9	1,430	6.4	4	6	83t	19	141	69.2	26	136	5.2	16	3
2018	49ers	6	5	169	102	60.4	1,252	7.4	8	7	82t	18	156	81.8	19	69	3.6	13	1
2019	49ers	0	0	0	0	0.0	0	0.0	0	0	0	0	0	0.0	0	0	0.0	0	0
2020	49ers	6	2	104	66	63.5	787	7.6	6	0	49t	9	71	105.7	6	28	4.7	17	0
2021	Jaguars	2	0	2	2	100.0	33	16.5	0	0	28	0	0	118.8	1	2	2.0	2	0
TOTALS	5	21	12	499	293	58.7	3,502	7.0	18	13	83T	46	368	81.4	52	235	4.5	17	4

	C.J. BEATHARD'S NFL POSTSEASON PASSING/RUSHING STATISTICS																		
	PASSING														RU	SHING			
DATE	TEAM	GF	P GS	ATT.	CMP.	PCT.	YDS	AVG.	TD	INT.	LG	SK	LST	RATE	NO.	YDS.	AVG.	LG	TD
2019	49ers	(	) 0	0	0	0.0	0	0.0	0	0	0	0	0	0.0	0	0	0.0	0	0
TOTALS	5	(	) 0	0	0	0.0	0	0.0	0	0	0	0	0	0.0	0	0	0.0	0	0

## SINGLE-GAME HIGHS: QUARTERBACK

Pass Attempts	54 vs. Arizona Cardinals, Oct 07, 2018 51 vs. Arizona Cardinals, Nov 05, 2017	Passer Rating	125.4 at Arizona Cardinals, Dec 26, 2020 123.4 vs. New York Giants, Nov 12, 2017
Pass Completions	34 vs. Arizona Cardinals, Oct 07, 2018 25 vs. Seattle Seahawks, Jan 03, 2021	Rush Attempts	7 at Los Angeles Chargers, Sep 30, 2018 6 vs. Seattle Seahawks, Nov 26, 2017
Yards Passing	349 vs. Arizona Cardinals, Oct 07, 2018 298 at Los Angeles Chargers, Sep 30, 2018	Rushing Yards	1 more at 6. 40 at Philadelphia Eagles, Oct 29, 2017
TD Passes	3 at Arizona Cardinals, Dec 26, 2020 2 at Green Bay Packers, Oct 15, 2018 3 more at 2.	Rushing Average Longest Runs	30 vs. Dallas Cowboys, Oct 22, 2017 2.7 at Los Angeles Chargers, Sep 30, 2018 17 at Arizona Cardinals. Dec 26, 2020
Long Passes	83t vs. New York Giants, Nov 12, 2017 82t at Los Angeles Chargers, Sep 30, 2018	Rushing TDs	16 vs. Dallas Cowboys, Oct 22, 2017 1 vs. Arizona Cardinals, Oct 07, 2018
Completion Percentag	e 76.0 vs. New York Giants, Nov 12, 2017 73.7 vs. Philadelphia Eagles, Oct 04, 2020	-	1 vs. New York Giants, Nov 12, 2017 2 more at 1.

DATE	TEAM	NO.	YDS.	AVG.	LG	TD
10/07/18	CARDINALS	34	349	10.3	45	2



							PA	SSING							RUSHI	١G			
DATE	OPPONENT	P/S	ATT	СМР	YDS	PCT	Y/A	Y/C	TD	INT	LG	SK/YD	RATE	ATT	YDS	LG	TD	W/L	SCORE
09/12	at Texans							DID NO	T PLA'	Y (NON	I-INJU	RY)						L	21-37
09/19	Broncos							DID NO	T PLA'	y (non	I-INJU	RY)						L	13-23
09/26	Cardinals							DID NO	T PLA'	Y (NON	I-INJU	RY)						L	19-31
09/30	at Bengals							DID NO	T PLA'	Y (NON	I-INJU	RY)						L	21-24
10/10	Titans							DID NO	T PLA'	Y (NON	I-INJU	RY)						L	19-37
10/17	Dolphins							DID NO	T PLA'	Y (NON	I-INJU	RY)						w	23-20
10/31	at Seahawks							DID NO	T PLA'	Y (NON	I-INJU	RY)						L	7-31
11/07	Bills	Р	2	2	33	100.0	16.5	16.5	0	0	28	0/0	118.8	0	0	0	0	W	9-6
11/14	at Colts							DID NO	T PLA'	Y (NON	I-INJU	RY)						L	17-23
11/21	49ers							DID NO	T PLA'	Y (NON	I-INJU	RY)						L	10-30
11/28	Falcons							DID NO	T PLA'	Y (NON	I-INJU	RY)						L	14-21
12/05	at Rams	Р	0	0	0	0.0	0.0	0.0	0	0	0	0/0	0.0	1	2	2	0	L	7-37
12/12	at Titans							DID NO	T PLA'	Y (NON	I-INJU	RY)						L	0-20
12/19	Texans		1					DID NO	T PLA'	Y (NON	I-INJU	RY)						L	16-30
12/26	at Jets							DID NO	T PLA'	Y (NON	I-INJU	RY)						L	21-26
01/02	at Patriots							DID NO	T PLA'	Y (NON	I-INJU	RY)						L	10-50
01/09	Colts							RE	SERVE	E/COV	ID-19							w	26-11
2021 T(	DTALS	2-0	2	2	33	100.0	16.5	16.5	0	0	28	0/0	118.8	1	2	2	0	3-14	





# RASHOD BERRY 56

**POSITION: OUTSIDE LINEBACKER** HT: 6-4 WT: 255 DOB: 10-14-1996 **COLLEGE: OHIO STATE** HOMETOWN: LORAIN, OHIO ACQ: W (DET)-'22 EXP: 3rd YEAR

@Shoddieslime\_13 0 @shoddieslime\_13



- Originally signed by New England as a rookie free agent on 4/27/20
  Signed by Detroit as a free agent on 8/18/21
  Claimed off of waivers by Jacksonville on 5/11/22

PRO

## 2021 (Lions)

• Appeared in five games and recorded two tackles (one solo) and one QB hit

#### 2020 (Patriots)

• Appeared in three games and recorded one tackle

#### COLLEGE

- Recorded 17 receptions for 198 yards and four touchdowns in 48 games played
- Played tight end at Ohio State for four seasons
- In 2018 as a junior, recorded nine receptions for 78 yards and two touchdowns

#### PERSONAL

- Two-time all-state honoree at Lorain High School in Ohio
- Lettered in football and basketball in high school

## **REGULAR SEASON COMPARISON: DEFENSIVE - ATLANTA FALCONS**

			1	ACKLES									MISC	
DATE OPP	W/L	GP/GS	тот	SOL0	ASST	SACK	YDS.	INT	TFL	PD	QBH	TD	FF	FR
12/26/2 DET @ ATL 1	Ĺ	Р	0	0	0	0.0	0.0	0	0	0	1	0	0	0
TOTALS	0/1	1/0	0	0	0	0.0	0.0	0	0	0	1	0	0	0

	RASHOD BERRY'S NFL REGULAR SEASON DEFENSIVE STATISTICS																										
	TACKLES INTERCEPTIONS O. FUMB ST MISC															SC											
DATE	TEAM	GP	GS	ΤK	S	Α	TFL	YDS	SK	YDS	QBH	NO	YDS	LG	TD	PD	FF	FR	TD	YDS	ΤK	S	Α	FF	FR	S	Α
2020	Patriots	3	0	1	1	0	0	0	0.0	0.0	0	0	0	0	0	0	0	0	0	0	0	0	0	0	0	0	0
2021	Lions	5	0	3	2	1	0	0	0.0	0.0	1	0	0	0	0	0	0	0	0	0	0	0	0	0	0	0	0
NFL TO	TALS	8	0	4	3	1	0	0	0.0	0.0	1	0	0	0	0	0	0	0	0	0	0	0	0	0	0	0	0

	RASHOD BERRY'S NFL REGULAR SEASON RUSHING/RECEIVING STATISTICS														
	RECEIVING RUSHING														
DATE	TEAM	GP	GS	NO.	YDS.	AVG.	LG	TD	NO.	YDS.	AVG.	LG	TD		
2020	Patriots	3	0	0	0	0.0	0	0	0	0	0.0	0	0		
2021	Lions	5	0	0	0	0.0	0	0	0	0	0.0	0	0		
NFL TO	TALS	8	0	0	0	0.0	0	0	0	0	0.0	0	0		

			RASHO	D BERRY'S N	FL REGULA	R SEASON I	RETURN STA	ristics							
	KICKOFF RETURNS PUNT RETURNS														
DATE	TEAM	RET.	YDS.	AVG.	LG	TD	NO.	FC	YDS.	AVG.	LG	TD			
2020	Patriots	0	0	0.0	0	0	0	0	0	0.0	0	0			
2021	Lions	0	0	0.0	0	0	0	0	0	0.0	0	0			
NFL TO	TALS	0	0	0.0	0	0	0	0	0	0.0	0	0			

## SINGLE-GAME HIGHS: DEFENSIVE

Total Tackles 2 vs. Green Bay Packers, Jan 09, 2022 1 vs. Arizona Cardinals, Dec 19, 2021 ...1 more at 1.

Solo Tackles

1 vs. Green Bay Packers, Jan 09, 2022 1 vs. Arizona Cardinals, Dec 19, 2021 ...1 more at 1.



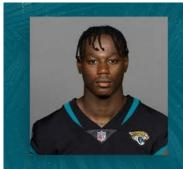
## 2021 GAME-BY-GAME REGULAR-SEASON STATISTICS (LIONS)

						T	ACKL	ES				NTER	CEPT	[]ON	IS		0. F	UMB	}			ST			MI	SC		
DATE	OPPONENT	P/S	T	( )	5 A	SK	YDS	TFL	YDS	QBH	I NC	) YDS	; LG	T	) PD	FF	FR	TD	YDS	ΤK	S	Α	FF	FR	S	Α	W/L	SCORE
10/10	at Vikings											PR/	CTIC	CE S	QUA	)											L	17-19
10/17	Bengals											PR/	CTIC	CE S	QUA	)											L	11-34
10/24	at Rams											PR/	CTIC	CE S	QUA	)											L	19-28
10/31	Eagles											PR/	CTIC	CE S	QUA	)											L	6-44
11/14	at Steelers											PR/	CTIC	CE S	QUA	)											Т	16-16
11/21	at Browns											PR/	CTIC	CE S	QUA	)											L	10-13
11/25	Bears											PR/	CTIC	CE S	QUA	)											L	14-16
12/05	Vikings	Р	(	) (	) ()	0.0	0.0	0	0	(	) (	) (	) ()	(	) ()	0	0	0	0	0	0	0	0	0	0	0	W	29-27
12/12	at Broncos	Р	(	) (	) ()	0.0	0.0	0	0	(	) (	) (	) ()	(	) ()	0	0	0	0	0	0	0	0	0	0	0	L	10-38
12/19	Cardinals	Р	1	<sup>•</sup>	1 0	0.0	0.0	0	0	(	) (	) (	) ()	(	) ()	0	0	0	0	0	0	0	0	0	0	0	W	30-12
12/26	at Falcons	Р	(	) (	) ()	0.0	0.0	0	0	1	(	) (	) ()	(	) ()	0	0	0	0	0	0	0	0	0	0	0	L	16-20
01/02	at Seahawks											ON	INAC	TIV	E LIS	Г			·								L	29-51
01/09	Packers	Р		2	1	0.0	0.0	0	0	(	) (	) (	) ()	(	) (	0	0	0	0	0	0	0	0	0	0	0	W	37-30
2021 T	OTALS	5-0	1		2 1	0.0	0.0	0	0	í	(	) (	) ()		) ()	0	0	0	0	0	0	0	0	0	0	0	3-9-1	

## 2021 GAME-BY-GAME REGULAR-SEASON STATISTICS (LIONS)

				RECI	EIVING				RUS	SHING			
DATE	OPPONENT	P/S	NO.	YDS.	AVG.	LG	TD	NO.	YDS.	AVG.	LG	TD W/	L/T SCORE
10/10	at Vikings					PF	ACTICE SO	QUAD					L 17-19
10/17	Bengals					PF	ACTICE SO	QUAD					L 11-34
10/24	at Rams					PF	ACTICE SO	QUAD					L 19-28
10/31	Eagles					PF	ACTICE SO	QUAD					L 6-44
11/14	at Steelers					PF	ACTICE SO	QUAD					Г 16-16
11/21	at Browns					PF	ACTICE SO	QUAD					L 10-13
11/25	Bears					PF	ACTICE SO	QUAD					L 14-16
12/05	Vikings	P	0	0	0.0	0	0	0	0	0.0	0	0 \	N 29-27
12/12	at Broncos	P	0	0	0.0	0	0	0	0	0.0	0	0	L 10-38
12/19	Cardinals	P	0	0	0.0	0	0	0	0	0.0	0	0 \	V 30-12
12/26	at Falcons	P	0	0	0.0	0	0	0	0	0.0	0	0	L 16-20
01/02	at Seahawks					ON	INACTIVE	E LIST					L 29-51
01/09	Packers	P	0	0	0.0	0	0	0	0	0.0	0	0 1	V 37-30
2021 TC	DTALS	5-0	0	0	0.0	0	0	0	0	0.0	0	0 3-	9-1





## MONTARIC BROWN 30

**POSITION: CORNERBACK** HT: 6-0 WT: 190 DOB: 8-24-1999 **COLLEGE: ARKANSAS** HOMETOWN: ASHDOWN, ARK. ACQ: D7-'22 EXP: R



## KEY TRANSACTIONS

• Originally drafted by Jacksonville in the seventh round (222nd overall) in the 2022 draft

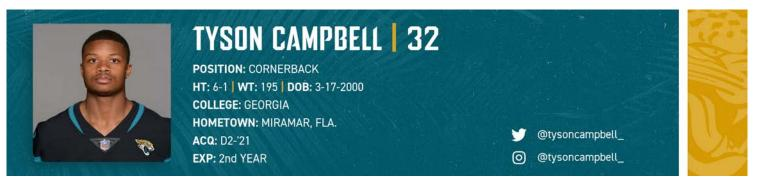
#### COLLEGE

- Started all 13 games for the Razorbacks in his final season leading the Southeastern Conference with five interceptions and making 54 total tackles to earn First-Team All-SEC honors... His five interceptions were the most by a Razorback since Tramain Thomas in 2011
  As a junior, played and started in eight games at cornerback... Logged 31 tackles (20 solo) with 2.0 tackles for loss, one interception and one forced fumble... Led the team with six passes broken up
- Started all 10 games at cornerback he played in for the Razorbacks in 2019... Totaled 760 plays, according to Pro Football Focus, with 659 snaps on defense, also seeing time on Arkansas' various special teams units... Recorded 39 total tackles, 25 solo, with one for loss, as well ٠
- as three pass breakups, an interception and a fumble recovery
- Played in 11 games, starting three for the Razorbacks as a freshman... Recorded nine tackles, eight unassisted, with one pass breakup

- Son of Danica Richard and Patrick Brown
- No. 1 ranked player in Arkansas after his senior year of high school
  Chose Arkansas over Alabama, Auburn, LSU, Oklahoma, Oklahoma State, Baylor and Missouri
  His favorite athlete growing up was Sean Taylor

				MONTAR		COLLEGE D Ckles	EFENSIVE ST	ATISTICS	INTERCEPTION	١S	FUMBLES
DATE	TEAM	GP	GS	ТК	S	Α	TFL	SK	NO	PD	FF
2018	Arkansas	11	3	9	8	1	0	0	0	1	0
2019	Arkansas	10	10	38	24	14	1	0	1	4	0
2020	Arkansas	8	8	31	20	11	2	0	1	7	1
2021	Arkansas	13	13	54	24	30	1	0	5	11	1
COLLE	GE TOTALS	42	34	132	76	56	4	0	7	23	1





#### **KEY TRANSACTIONS:**

• Originally drafted by Jacksonville in the second round (33rd overall) in the 2021 draft

PRO

#### 2021 (Jaguars)

- Concluded his rookie season with 14 starts in 15 games played... Had 73 total tackles, two interceptions and 10 passes defensed
   12/19 vs. HOU: Started at cornerback and recorded his second INT of the season, becoming the first Jaguars rookie cornerback since 2016 (Jalen Ramsey) to record at least two INTs in a season... Finished with four tackles, two passes defensed and one INT
   11/28 vs. ATL: Started at cornerback and posted the first INT of his career when he picked off Falcons QB Matt Ryan with 19 seconds remaining in the first half... Campbell finished the game with three tackles, three passes defensed and one INT... He is the fourth Jaguars rookie in the last 20 years to record at least three passes defensed and one INT in a single game, joining CBs CJ Henderson (2020), Jalen Ramsey (2016, twice) and S Marlon McCree (2002)

#### COLLEGE

- Played in 33 games at Georgia, including 30 starts and recorded 89 tackles, 11 passes defensed, three fumble recoveries, one INT and one forced fumble
- In 2018 against Missouri, he forced, recovered and returned a first-guarter fumble for a 64-yard touchdown

#### PERSONAL

- Attended the 2022 DUUUVAL draft party at Daily's Place as a player panelist
   2A state champion in the 100 meters and 200 meters
- Led American Heritage High School to a 50-5 record, including undefeated seasons as state champions in his junior and senior campaigns Favorite artist is Kodak Black

				TYS	ON I	CAM	PBELL	'S NFL	REG	ULAR	SEASC	IN DE	FENSI	VE S	TATI	STIC	S								
							TA	CKLES	5			I	NTERC	EPT	IONS	;		0. F	UME	3			ST		
DATE	TEAM	GP	GS	ΤK	S	Α	TFL	YDS	SK	YDS	QBH	NO	YDS	LG	TD	PD	FF	FR	TD	YDS	ΤK	S	Α	FF	FR
2021	Jaguars	15	14	73	49	24	2	4	0.0	0.0	0	2	3	3	0	10	0	0	0	0	0	0	0	0	0
NFL TO	TALS	15	14	73	49	24	2	4	0.0	0.0	0	2	3	3	0	10	0	0	0	0	0	0	0	0	0

#### SINGLE-GAME HIGHS: DEFENSIVE

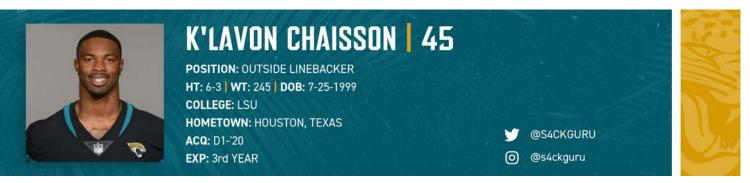
Total Tackles	9 at Cincinnati Bengals, Sep 30, 2021 8 vs. Indianapolis Colts, Jan 09, 2022	Tackles For Loss	1 vs. Indianapolis Colts, Jan 09, 2022 1 at Cincinnati Bengals, Sep 30, 2021
Solo Tackles Passes Defensed	1 more at 8. 6 vs. Indianapolis Colts, Jan 09, 2022 6 vs. Arizona Cardinals, Sep 26, 2021	Interceptions Interception Return Yards	1 vs. Houston Texans, Dec 19, 2021 1 vs. Atlanta Falcons, Nov 28, 2021 3 vs. Houston Texans, Dec 19, 2021
Passes Delenseu	3 vs. Atlanta Falcons, Nov 28, 2021 2 vs. Houston Texans, Dec 19, 2021		



0 0

						TA	CKLE	S			IN	TERCE	PTI	ONS	3		0. Fl	JME	3		5	ЗT			MIS	C		
DATE	OPPONENT	P/S	ΤK	S	Α	SK	YDS	TFL	YDS	QBH	NO	YDS	LG	TD	PD	FF	FR	TD	YDS	ΤK	S	A	FF	FR	S	Α	W/L	SCORE
09/12	at Texans	Р	2	2	0	0.0	0.0	0	0	0	0	0	0	0	0	0	0	0	0	0	0	0	0	0	0	0	L	21-37
09/19	Broncos	S	3	2	1	0.0	0.0	0	0	0	0	0	0	0	1	0	0	0	0	0	0	0	0	0	0	0	L	13-23
09/26	Cardinals	S	8	6	2	0.0	0.0	0	0	0	0	0	0	0	1	0	0	0	0	0	0	0	0	0	0	0	L	19-31
09/30	at Bengals	S	9	4	5	0.0	0.0	1	2	0	0	0	0	0	0	0	0	0	0	0	0	0	0	0	0	0	L	21-24
10/10	Titans											IN	ACT	IVE													L	19-37
10/17	Dolphins											IN	ACT	IVE													w	23-20
10/31	at Seahawks	S	4	3	1	0.0	0.0	0	0	0	0	0	0	0	1	0	0	0	0	0	0	0	0	0	0	0	L	7-31
11/07	Bills	S	5	4	1	0.0	0.0	0	0	0	0	0	0	0	0	0	0	0	0	0	0	0	0	0	0	0	w	9-6
11/14	at Colts	S	5	4	1	0.0	0.0	0	0	0	0	0	0	0	1	0	0	0	0	0	0	0	0	0	0	0	L	17-23
11/21	49ers	S	3	3	0	0.0	0.0	0	0	0	0	0	0	0	0	0	0	0	0	0	0	0	0	0	0	0	L	10-30
11/28	Falcons	S	3	2	1	0.0	0.0	0	0	0	1	0	0	0	3	0	0	0	0	0	0	0	0	0	0	0	L	14-21
12/05	at Rams	S	4	2	2	0.0	0.0	0	0	0	0	0	0	0	0	0	0	0	0	0	0	0	0	0	0	0	L	7-37
12/12	at Titans	S	4	2	2	0.0	0.0	0	0	0	0	0	0	0	0	0	0	0	0	0	0	0	0	0	0	0	L	0-20
12/19	Texans	S	4	3	1	0.0	0.0	0	0	0	1	3	3	0	2	0	0	0	0	0	0	0	0	0	0	0	L	16-30
12/26	at Jets	S	7	4	3	0.0	0.0	0	0	0	0	0	0	0	0	0	0	0	0	0	0	0	0	0	0	0	L	21-26
01/02	at Patriots	S	4	2	2	0.0	0.0	0	0	0	0	0	0	0	0	0	0	0	0	0	0	0	0	0	0	0	L	10-50
01/09	Colts	S	8	6	2	0.0	0.0	1	2	0	0	0	0	0	1	0	0	0	0	0	0	0	0	0	0	0	w	26-11
2021 TC	TALS	15-14	73	49	24	0.0	0.0	2	4	0	2	3	3	0	10	0	0	0	0	0	0	0	0	0	0	0	3-14	





#### **KEY TRANSACTIONS**

Originally drafted by Jacksonville in the first round (20th overall) in the 2020 draft... Pronounced KAY-luh-vahn Chase-on

PRO

#### 2021 (Jaguars)

- Finished the season with eight starts in 15 games played... Produced 31 total tackles, four QB hits and 1.0 sack
   10/10 vs. TEN: Started at outside linebacker and finished with a career-high six tackles, including 1.0 sack, two tackles for loss and three QB hits
- 9/30 at CIN: Saw action on defense and had one tackle and one QB hit

#### 2020 (Jaguars)

- Saw action in all 16 games as a rookie, starting three... Amassed 19 tackles (12 solo), three tackles for loss, 1.0 sack and one pass defensed
- 9/13 vs. IND: Saw extensive action (46 snaps) at defensive end in his NFL debut and posted two tackles (one solo)
- 9/20 at TEN: Saw action at defensive end and posted two tackles, including his first career sack
   10/11 at HOU: Made his first career start at defensive end and tallied one tackle and one pass defensed

#### COLLEGE

- Played in 26 games with 17 starts in his three years with the Tigers
  Capped career with 92 tackles, 19.0 tackles for loss and 9.5 sacks
  Three-time member of the SEC Academic Honor Roll

#### PERSONAL

- Inspired by his late father, Kelvin, who was a linebacker at Baylor from 1999-2001 "I'm not going to sit here and lie to you and say I've always dreamed of playing at the next level or I've always dreamed about playing in the NFL because that's not true. The inspiration to play the sport was something that ran deeper. With my size and the tradition in my family involving the sport, it was sort of an obligation or you were looked at differently. Created an Instagram account for his dog, Prince Nino: @lifeofnino
- Also passionate about financial literacy, the environment and social justice

#### K'LAVON CHAISSON'S NEL REGULAR SEASON DEFENSIVE STATISTICS

						UIII/	1000			JOLAIN	OLAO																
							TA	CKLE	s			Π	NTERO	EPT	IONS	5		0. FI	UME	3			ST			MIS	SC
DATE	TEAM	GP	GS	ТК	S	Α	TFL	YDS	SK	YDS	QBH	NO	YDS	LG	TD	PD	FF	FR	TD	YDS	ΤK	S	Α	FF	FR	S	Α
2020	Jaguars	16	3	19	12	7	3	13	1.0	8.0	9	0	0	0	0	1	0	0	0	0	0	0	0	0	0	0	0
2021	Jaguars	15	8	31	20	11	3	5	1.0	2.0	4	0	0	0	0	0	0	0	0	0	0	0	0	0	0	0	0
NFL TC	DTALS	31	11	50	32	18	6	18	2.0	10.0	13	0	0	0	0	1	0	0	0	0	0	0	0	0	0	0	0

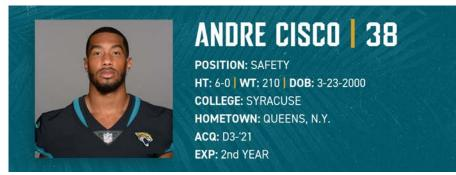
#### SINGLE-GAME HIGHS: DEFENSIVE

Total Tackles	6 vs. Tennessee Titans, Oct 10, 2021	Passes Defensed	1 at Houston Texans, Oct 11, 2020
	4 vs. San Francisco 49ers, Nov 21, 2021	Tackles For Loss	2 vs. Tennessee Titans, Oct 10, 2021
Solo Tackles Sacks	3 vs. San Francisco 49ers, Nov 21, 2021 3 vs. Tennessee Titans, Oct 10, 2021 1.0 vs. Tennessee Titans, Oct 10, 2021 1.0 at Tennessee Titans, Sep 20, 2020		1 at Tennessee Titans, Dec 12, 2021 3 more at 1.



						TA	CKLE	S			IN	TERCE	PTI	ONS			0. FI	JME	3		3	бT			MIS	C		
DATE	OPPONENT	P/S	TK	S	Α	SK	YDS	TFL	YDS	QBH	NO	YDS	LG	TD	PD	FF	FR	TD	YDS	ΤK	S	A	FF	FR	S	Α	W/L	SCORE
09/12	at Texans	S	2	1	1	0.0	0.0	0	0	0	0	0	0	0	0	0	0	0	0	0	0	0	0	0	0	0	L	21-37
09/19	Broncos	Р	3	1	2	0.0	0.0	0	0	0	0	0	0	0	0	0	0	0	0	0	0	0	0	0	0	0	L	13-23
09/26	Cardinals	S	3	2	1	0.0	0.0	0	0	0	0	0	0	0	0	0	0	0	0	0	0	0	0	0	0	0	L	19-31
09/30	at Bengals	Р	1	1	0	0.0	0.0	0	0	1	0	0	0	0	0	0	0	0	0	0	0	0	0	0	0	0	L	21-24
10/10	Titans	S	6	3	3	1.0	2.0	2	4	3	0	0	0	0	0	0	0	0	0	0	0	0	0	0	0	0	L	19-37
10/17	Dolphins	Р	0	0	0	0.0	0.0	0	0	0	0	0	0	0	0	0	0	0	0	0	0	0	0	0	0	0	w	23-20
10/31	at Seahawks	S	2	0	2	0.0	0.0	0	0	0	0	0	0	0	0	0	0	0	0	0	0	0	0	0	0	0	L	7-31
11/07	Bills	Р	1	0	1	0.0	0.0	0	0	0	0	0	0	0	0	0	0	0	0	0	0	0	0	0	0	0	w	9-6
11/14	at Colts	Р	2	2	0	0.0	0.0	0	0	0	0	0	0	0	0	0	0	0	0	0	0	0	0	0	0	0	L	17-23
11/21	49ers	S	4	3	1	0.0	0.0	0	0	0	0	0	0	0	0	0	0	0	0	0	0	0	0	0	0	0	L	10-30
11/28	Falcons	S	0	0	0	0.0	0.0	0	0	0	0	0	0	0	0	0	0	0	0	0	0	0	0	0	0	0	L	14-21
12/05	at Rams	Р	1	1	0	0.0	0.0	0	0	0	0	0	0	0	0	0	0	0	0	0	0	0	0	0	0	0	L	7-37
12/12	at Titans	Р	2	2	0	0.0	0.0	1	1	0	0	0	0	0	0	0	0	0	0	0	0	0	0	0	0	0	L	0-20
12/19	Texans	S	2	2	0	0.0	0.0	0	0	0	0	0	0	0	0	0	0	0	0	0	0	0	0	0	0	0	L	16-30
12/26	at Jets	S	2	2	0	0.0	0.0	0	0	0	0	0	0	0	0	0	0	0	0	0	0	0	0	0	0	0	L	21-26
01/02	at Patriots										R	ESERV	'E/C	OVIE	)-19	)											L	10-50
01/09	Colts										R	ESERV	'E/C	OVIE	D-19	)											w	26-11
2021 T	DTALS	15-8	31	20	11	1.0	2.0	3	5	4	0	0	0	0	0	0	0	0	0	0	0	0	0	0	0	0	3-14	





#### **KEY TRANSACTIONS:**

• Originally drafted by Jacksonville in the third round (65th overall) in the 2021 draft

PRO

#### 2021 (Jaguars)

- Concluded his rookie season with 21 total tackles, two passes defensed and one forced fumble
   1/9 vs. IND: Started at safety and recorded four total tackles (three solo) and one forced fumble
   12/26 at NYJ: Made the first start of his NFL career... Recorded four total tackles (two solo) and one pass defensed
- 9/12 at HOU: Saw action on defense and special teams in his NFL debut... Recorded one solo tackle

#### COLLEGE

- Played in 24 games at Syracuse
  Finished his career with 136 total tackles (94 solo), 13 interceptions and 29 passes defensed
  Three-year starter for the Orange and two-time All-ACC selection
- His 12 INTs from 2018-19 were the most by any player in college football during that span

#### PERSONAL

- Attended the 2022 DUUUVAL draft party at Daily's Place as a player panelist
- Has two sisters •
- As a senior at IMG Academy, had 15 tackles, one interception, four passes defensed and recovered three fumbles as IMG finished ranked No. 2 in the USA Today Super 25 poll Says the best birthday gift he ever received was his first car

andrecisco7

@ochocisco

0

	1 DECULAR OFACON	DEFENSIVE STATISTICS
ANURF LISUUS NE	I REGULAR SEASUN	INFEFNSIVE STATISTICS
	L INCOULAIN OLMOON	DELENOITE OTATIOTICO

							TA	CKLE	S			Ι	NTERC	EPT	IONS	;		0. F	UMB	}			ST			MIS	SC
DATE	TEAM	GP	GS	ΤK	S	Α	TFL	YDS	SK	YDS	QBH	NO	YDS	LG	TD	PD	FF	FR	TD	YDS	ΤK	S	Α	FF	FR	S	Α
2021	Jaguars	17	3	21	17	4	0	0	0.0	0.0	0	0	0	0	0	2	1	0	0	0	5	2	3	1	0	0	0
NFL TO	TALS	17	3	21	17	4	0	0	0.0	0.0	0	0	0	0	0	2	1	0	0	0	5	2	3	1	0	0	0

## SINGLE-GAME HIGHS: DEFENSIVE

Total Tackles Solo Tackles Passes Defensed	6 at New England Patriots, Jan 02, 2022 4 vs. Indianapolis Colts, Jan 09, 2022 1 more at 4. 5 at New England Patriots, Jan 02, 2022 3 vs. Indianapolis Colts, Jan 09, 2022 1 more at 3. 1 at New England Patriots, Jan 02, 2022 1 at New York Jets. Dec 26, 2021	Forced Fumbles Special Teams Tackles Special Teams Forced Fumbles	1 vs. Indianapolis Colts, Jan 09, 2022 1 at New York Jets, Dec 26, 2021 1 at Tennessee Titans, Dec 12, 2021 3 more at 1. 1 at Tennessee Titans, Dec 12, 2021
	1 at New York Jets, Dec 26, 2021		



						TA	CKLE	S			IN	TERC	EPTI	ONS			0. Fl	JMB	}			ST			MIS	C		
DATE	OPPONENT	P/S	ΤK	S	A	SK	YDS	TFL	YDS	QBH	NO	YDS	LG	TD	PD	FF	FR	TD	YDS	ΤK	S	A	FF	FR	S	Α	W/L	SCORE
09/12	at Texans	Р	1	1	0	0.0	0.0	0	0	0	0	0	0	0	0	0	0	0	0	0	0	0	0	0	0	0	L	21-37
09/19	Broncos	Р	1	1	0	0.0	0.0	0	0	0	0	0	0	0	0	0	0	0	0	0	0	0	0	0	0	0	L	13-23
09/26	Cardinals	Р	0	0	0	0.0	0.0	0	0	0	0	0	0	0	0	0	0	0	0	0	0	0	0	0	0	0	L	19-31
09/30	at Bengals	Р	0	0	0	0.0	0.0	0	0	0	0	0	0	0	0	0	0	0	0	0	0	0	0	0	0	0	L	21-24
10/10	Titans	Р	0	0	0	0.0	0.0	0	0	0	0	0	0	0	0	0	0	0	0	0	0	0	0	0	0	0	L	19-37
10/17	Dolphins	Р	0	0	0	0.0	0.0	0	0	0	0	0	0	0	0	0	0	0	0	0	0	0	0	0	0	0	W	23-20
10/31	at Seahawks	Р	0	0	0	0.0	0.0	0	0	0	0	0	0	0	0	0	0	0	0	0	0	0	0	0	0	0	L	7-31
11/07	Bills	Р	0	0	0	0.0	0.0	0	0	0	0	0	0	0	0	0	0	0	0	1	0	1	0	0	0	0	W	9-6
11/14	at Colts	Р	0	0	0	0.0	0.0	0	0	0	0	0	0	0	0	0	0	0	0	1	1	0	0	0	0	0	L	17-23
11/21	49ers	Р	3	3	0	0.0	0.0	0	0	0	0	0	0	0	0	0	0	0	0	1	1	0	0	0	0	0	L	10-30
11/28	Falcons	Р	0	0	0	0.0	0.0	0	0	0	0	0	0	0	0	0	0	0	0	0	0	0	0	0	0	0	L	14-21
12/05	at Rams	Р	1	1	0	0.0	0.0	0	0	0	0	0	0	0	0	0	0	0	0	0	0	0	0	0	0	0	L	7-37
12/12	at Titans	Р	0	0	0	0.0	0.0	0	0	0	0	0	0	0	0	0	0	0	0	1	0	1	1	0	0	0	L	0-20
12/19	Texans	Р	1	1	0	0.0	0.0	0	0	0	0	0	0	0	0	0	0	0	0	0	0	0	0	0	0	0	L	16-30
12/26	at Jets	S	4	2	2	0.0	0.0	0	0	0	0	0	0	0	1	0	0	0	0	1	0	1	0	0	0	0	L	21-26
01/02	at Patriots	S	6	5	1	0.0	0.0	0	0	0	0	0	0	0	1	0	0	0	0	0	0	0	0	0	0	0	L	10-50
01/09	Colts	S	4	3	1	0.0	0.0	0	0	0	0	0	0	0	0	1	0	0	0	0	0	0	0	0	0	0	W	26-11
2021 TC	TALS	17-3	21	17	4	0.0	0.0	0	0	0	0	0	0	0	2	1	0	0	0	5	2	3	1	0	0	0	3-14	





CHRIS CLAYBROOKS 27 **POSITION: CORNERBACK** HT: 5-9 WT: 180 DOB: 7-17-1997 **COLLEGE: MEMPHIS** HOMETOWN: NASHVILLE, TENN. ACQ: D7-'20 EXP: 3rd YEAR

@ChrisClaybrooks @huncho\_clay7 0

## **KEY TRANSACTIONS**

Originally drafted by Jacksonville in the seventh round (223rd overall) in the 2020 draft

PRO

#### 2021 (Jaguars)

- Played in 16 games and had two starts... Recorded 22 total tackles and two passes defensed
   1/2 at N.E.: Started at cornerback and led the team with nine total tackles (six solo) and two passes defensed
- 10/10 vs. TEN: Started at cornerback and recorded two solo tackles

#### 2020 (Jaguars)

- Saw action in 13 games as a rookie, starting in four... Tallied 38 tackles (32 solo), and three passes defensed... Also handled kickoff return duties, bringing back 12 returns for 289 yards (24.1 avg.)... Placed on injured reserve with a core muscle injury on Nov. 26... Activated from injured reserve on Dec. 19
- 10/11 at HOU: Earned his first career start at cornerback and totaled five tackles and two passes defensed
- 11/15 at G.B.: Saw action at cornerback, making one tackle for loss, and on special teams, where he downed two punts inside the Packers' 5-yard line
- 11/22 vs. PIT: Started at cornerback and posted a career-high nine tackles

#### COLLEGE

- Transferred to Memphis after two seasons of junior college at Fort Scott Community College (2016) and Coahoma Community College (2017)
- Moved to defensive back after playing high school and junior college careers on offense
- With the Tigers, played in 21 games and posted 54 tackles and had nine multi-tackle games... Added five passes defensed, two INTs, one forced fumble and 1.0 sack
- Also contributed on special teams, recording 11 kick returns for 338 yards and one TD
   Member of the Tiger 3.0 Club in the fall of 2018

#### PERSONAL

- Member of the varsity squad all four years at McGavock (Nashville, Tenn.) High School Started career as a wide receiver and moved to running back Named to the 2014 All-City Team as selected by the Metro Nashville Football Coaches Association
- Also played basketball
- Son of Christena and Barry Claybrooks
- Has one son, Chris Claybrooks Jr.

## PUDIS PLAVDDOOKS' NEL DECHLAD SEASON DECENSIVE STATISTICS

				UNN	0 0	-/411	IVUUI	NO NI		JULAN	OL/AOI	1/1			91/AH	0III	N)										
							TA	CKLES	5			Ι	NTERO	EPT	IONS	;		0. F	UME	3			ST			MI	SC
DATE	TEAM	GP	GS	ΤK	S	Α	TFL	YDS	SK	YDS	QBH	NO	YDS	LG	TD	PD	FF	FR	TD	YDS	ΤK	S	Α	FF	FR	S	Α
2020	Jaguars	13	4	38	32	6	1	3	0.0	0.0	0	0	0	0	0	3	0	0	0	0	1	1	0	0	0	0	0
2021	Jaguars	16	2	22	13	9	0	0	0.0	0.0	0	0	0	0	0	2	0	0	0	0	7	4	3	0	1	0	0
NFL TO	DTALS	29	6	60	45	15	1	3	0.0	0.0	0	0	0	0	0	5	0	0	0	0	8	5	3	0	1	0	0

#### SINGLE-GAME HIGHS: DEFENSIVE

Total Tackles	9 at New England Patriots, Jan 02, 2022 9 vs. Pittsburgh Steelers, Nov 22, 2020
Solo Tackles	7 vs. Pittsburgh Steelers, Nov 22, 2020 6 at New England Patriots, Jan 02, 2022 2 more at 6.
Passes Defensed	2 at New England Patriots, Jan 02, 2022 2 at Houston Texans, Oct 11, 2020

**Tackles For Loss** Special Teams Tackles 1 at Green Bay Packers, Nov 15, 2020

2 at New York Jets, Dec 26, 2021

1 vs. Indianapolis Colts, Jan 09, 2022 ...5 more at 1.

Special Teams Fumble Recoveries 1 vs. Atlanta Falcons, Nov 28, 2021



						TA	CKLE	S			IN	TERC	EPT	ONS			0. Fl	JMB	}			ST			MIS	iC		
DATE	OPPONENT	P/S	ΤK	S	Α	SK	YDS	TFL	YDS	QBH	NO	YDS	LG	TD	PD	FF	FR	TD	YDS	ΤK	S	A	FF	FR	S	Α	W/L/T	SCORE
09/12	at Texans	Р	1	0	1	0.0	0.0	0	0	0	0	0	0	0	0	0	0	0	0	1	0	1	0	0	0	0	L	21-37
09/19	Broncos	Р	4	2	2	0.0	0.0	0	0	0	0	0	0	0	0	0	0	0	0	0	0	0	0	0	0	0	L	13-23
09/26	Cardinals	Р	4	1	3	0.0	0.0	0	0	0	0	0	0	0	0	0	0	0	0	0	0	0	0	0	0	0	L	19-31
09/30	at Bengals	Р	0	0	0	0.0	0.0	0	0	0	0	0	0	0	0	0	0	0	0	0	0	0	0	0	0	0	L	21-24
10/10	Titans	S	2	2	0	0.0	0.0	0	0	0	0	0	0	0	0	0	0	0	0	0	0	0	0	0	0	0	L	19-37
10/17	Dolphins	Р	0	0	0	0.0	0.0	0	0	0	0	0	0	0	0	0	0	0	0	1	0	1	0	0	0	0	w	23-20
10/31	at Seahawks											IN	IACT	IVE													L	7-31
11/07	Bills	Р	0	0	0	0.0	0.0	0	0	0	0	0	0	0	0	0	0	0	0	0	0	0	0	0	0	0	w	9-6
11/14	at Colts	Р	0	0	0	0.0	0.0	0	0	0	0	0	0	0	0	0	0	0	0	0	0	0	0	0	0	0	L	17-23
11/21	49ers	Р	0	0	0	0.0	0.0	0	0	0	0	0	0	0	0	0	0	0	0	0	0	0	0	0	0	0	L	10-30
11/28	Falcons	Р	0	0	0	0.0	0.0	0	0	0	0	0	0	0	0	0	0	0	0	0	0	0	0	1	0	0	L	14-21
12/05	at Rams	Р	2	2	0	0.0	0.0	0	0	0	0	0	0	0	0	0	0	0	0	1	1	0	0	0	0	0	L	7-37
12/12	at Titans	Р	0	0	0	0.0	0.0	0	0	0	0	0	0	0	0	0	0	0	0	1	1	0	0	0	0	0	L	0-20
12/19	Texans	Р	0	0	0	0.0	0.0	0	0	0	0	0	0	0	0	0	0	0	0	0	0	0	0	0	0	0	L	16-30
12/26	at Jets	Р	0	0	0	0.0	0.0	0	0	0	0	0	0	0	0	0	0	0	0	2	1	1	0	0	0	0	L	21-26
01/02	at Patriots	S	9	6	3	0.0	0.0	0	0	0	0	0	0	0	2	0	0	0	0	0	0	0	0	0	0	0	L	10-50
01/09	Colts	Р	0	0	0	0.0	0.0	0	0	0	0	0	0	0	0	0	0	0	0	1	1	0	0	0	0	0	w	26-11
2021 TC	TALS	16-2	22	13	9	0.0	0.0	0	0	0	0	0	0	0	2	0	0	0	0	7	4	3	0	1	0	0	3-14	





## SNOOP CONNER 24

**POSITION: RUNNING BACK** HT: 5-10 WT: 222 DOB: 8-1-2000 **COLLEGE: MISSISSIPPI** HOMETOWN: HATTIESBURG, MISS. ACQ: D5-'22 EXP: R

## KEY TRANSACTIONS

• Originally drafted by Jacksonville in the fifth round (154th overall) in the 2022 draft

#### COLLEGE

Finished his junior season with 647 rushing yards on 130 attempts... Ranked third in the SEC and No. 24 nationally with 13 rushing touchdowns... His 13 rushing TDs rank fifth all-time by a Rebel during a single season... Also hauled in 14 catches for 82 yards during the 2021 campaign

@IAMSNOOPP

- Appeared in all 10 games during his sophomore campaign, including one start at running back... Finished third on the team with 93 carries for 421 yards and eight touchdowns
- Played in 12 games as a true freshman... Carried the ball 81 times for 512 yards and five touchdowns... Averaged 6.3 yards per carry with . a long of 84 yards

- Son of JD Conner and Michelle Cole
  Full name is Jarod Devon Conner

- Integrated marketing communications major
  Has a french bulldog named Cali and a pocket bully named Chino

			S	NOOP CONNER'	S COLLEGE R	USHING/RE	CEIVING ST	ATISTICS				
				RUS	HING				REC	EIVING		
DATE	TEAM	GP	NO.	YDS	AVG	LG	TD	NO.	YDS.	AVG.	LG	TD
2019	Mississippi	12	81	512	6.3	84	5	6	60	10.0	25	0
2020	Mississippi	10	93	421	4.5	34	8	12	83	6.9	27	0
2021	Mississippi	13	130	647	5.0	51	13	14	82	5.9	14	0
COLLE	GE TOTALS	35	304	1,580	5.2	84	26	32	225	7.0	27	0





## LOGAN COOKE 9

@LoganCooke2 @logancooke9

 $\left( \circ \right)$ 

## **KEY TRANSACTIONS**

• Originally drafted by Jacksonville in the seventh round (147th overall) of the 2018 draft

#### PRO

• Since net punting average began being tracked in 1976, Cooke's 43.1 career net punting average is the highest in NFL history (min. 250 punts).

#### 2021 (Jaguars)

- Handled the punting duties in 15 games and punted 64 times for a net average of 43.6 and a gross average of 47.3... He also placed 28
- Inside the particle drive times for 247 yards placing all five of his punts inside the 20... Cooke's net average of 49.4 was the third-highest in a single game in his career... Had a 68-yard punt downed on the 1-yard line
  I1/28 vs. ATL: Punted three times for 130 yards, placing two of his three punts inside the 20... Cooke became the fourth punter in financial time the state of the state
- franchise history to down at least 100 punts inside the 20
- 9/12 at HOU: Punted six times for 297 yards... Cooke's net punting average of 46.7 was the best among all punters in the NFL in Week 1

#### 2020 (Jaguars)

- Handled the team's punting duties in 14 games, punting 56 times for a gross punting average of 47.7, the second-highest season average in franchise history... His 43.4 net punting average was the third-highest in the AFC and is also the second-highest season average in franchise history

- 9/24 vs. MIA: Punted three times for 157 yards, including a 63-yard punt
   10/11 at HOU: Punted three times for 143 yards (44.7 net avg.) which were all downed inside the 20
   11/22 vs. PIT: Punted six times for 324 yards (54.0 gross avg. and 47.5 net avg.) and placed one punt inside the 20... Had a season-long 67-yard punt

#### 2019 (Jaguars)

- Finished the season with career-highs in gross punting average (46.8) and net punting average (44.5)... His 44.5 net punting average led all NFL punters (min. 10 punts) and set a new franchise record... Completed two passes for 16 yards
  12/15 at OAK: Punted five times for 248 yards (49.6 gross avg.), including two punts inside the 20 and a season-long punt of 66 yards
  12/22 at ATL: Punted five times for 254 yards (50.8 gross avg.), including one downed inside the 20... Completed one pass for 7 yards to S Cody Davis on a fake punt that resulted in a first down in the second quarter

#### 2018 (Jaguars)

• Downed 37 punts inside the 20, a franchise record and the third-most in the NFL... Punted 86 times, placing 43.0 percent of his punts inside the 20, the highest mark by a rookie in franchise history

#### COLLEGE

- Appeared in 45 career games serving as the primary punter his last three years and the primary kickoff specialist as a senior and fréshman
- Averaged 41.7 yards per punt during his career, which ranked seventh in school history
   Thirty Five of his 150 punts traveled more than 50 yards, and 60 were pinned inside the 20

- Married the former Mary Menger Jones in February 2020, the couple has one son named Cooper born in 2021
   Attended Columbia (Miss.) Academy
- All-state punter tallied 24 punts for an average of 44.2 yards in his senior season, while also seeing action at wide receiver and defensive back
- Avid hunter and fisherman, who also owns an outdoorsman company that specializes in turkey calls
- Involved with the Catch-A-Dream Foundation, which takes children with life-threatening illnesses on hunting and fishing adventures of a . lifetime
- After he and wife learned of the limitations Kenyans have to clean water, they partnered with Zoe Ministries in the summer of 2021 to help fund the drilling of a water well in a remote village on the Kenya-Uganda border

				LOGAN CO	IOKE'S NFL I	REGULAR SE	ASON PUNT	ING STATISTIC	S				
DATE	TEAM	GP	NO.	YDS.	AVG.	OPP. RET.	YDS.	NET YDS.	AVG.	тв	IN20	LG	вк
2018	Jaguars	16	86	3,872	45.0	36	184	3,548	41.3	7	37	72	0
2019	Jaguars	16	75	3,507	46.8	24	127	3,340	44.5	2	25	66	0
2020	Jaguars	14	56	2,669	47.7	21	148	2,421	43.2	5	19	67	0
2021	Jaguars	15	64	3,026	47.3	21	173	2,833	43.6	1	28	68	1
NFL TO	TALS	61	281	13,074	46.5	102	632	12,142	43.1	15	109	72	1



## SINGLE-GAME HIGHS: PUNTER

Punts	9 at Houston Texans, Dec 30, 2018 9 vs. Pittsburgh Steelers, Nov 18, 2018	Inside the 20	5 at Los Angeles Rams, Dec 05, 2021 5 at Indianapolis Colts, Nov 14, 2021
Gross Punting Yards	449 at Houston Texans, Dec 30, 2018 415 vs. Pittsburgh Steelers, Nov 18, 2018	Pass Attempts	1 at Atlanta Falcons, Dec 22, 2019 1 vs. Los Angeles Chargers, Dec 08, 2019
Gross Punting Avg	56.8 vs. Denver Broncos, Sep 19, 2021		1 more at 1.
	54.0 vs. Pittsburgh Steelers, Nov 22, 2020	Pass Completions	1 at Atlanta Falcons, Dec 22, 2019
Net Punting Yards	393 at Houston Texans, Dec 30, 2018 342 vs. Pittsburgh Steelers, Nov 18, 2018		1 vs. Los Angeles Chargers, Dec 08, 2019 1 more at 1.
Net Punting Avg	50.2 vs. Washington Redskins, Dec 16, 2018 49.5 vs. Denver Broncos, Sep 19, 2021	Yards Passing	9 vs. Los Angeles Chargers, Dec 08, 2019 7 at Atlanta Falcons, Dec 22, 2019
Longest Punts	72 vs. Washington Redskins, Dec 16, 2018 68 at Los Angeles Rams, Dec 05, 2021	Special Teams Tackles	1 vs. Houston Texans, Dec 19, 2021 1 vs. Arizona Cardinals, Sep 26, 2021 1 more at 1.

						OPP.		NET							
DATE	OPPONENT		NO.	YDS.	AVG.	RET.	YDS.	YDS.	AVG	TB	IN20	LG	BK	W/L	SCORE
09/12	at Texans	Р	6	297	49.5	3	17	280	46.7	0	1	58	0	L	21-37
09/19	Broncos	P	4	227	56.8	2	29	198	49.5	0	1	64	0	L	13-23
09/26	Cardinals	P	6	289	48.2	2	27	262	43.7	0	3	56	0	L	19-31
09/30	at Bengals	P	4	183	45.8	2	9	174	43.5	0	3	57	0	L	21-24
10/10	Titans	P	2	80	40.0	0	0	80	40.0	0	0	42	0	L	19-37
10/17	Dolphins	P	4	152	38.0	0	0	152	38.0	0	1	45	0	W	23-20
10/31	at Seahawks	P	4	195	48.8	1	20	155	38.8	1	0	54	0	L	7-31
11/07	Bills	P	4	180	45.0	1	0	180	45.0	0	1	53	0	W	9-6
11/14	at Colts	P	7	332	47.4	1	11	321	40.1	0	5	59	1	L	17-23
11/21	49ers	P	4	193	48.3	1	1	192	48.0	0	2	52	0	L	10-30
11/28	Falcons	P	3	130	43.3	1	3	127	42.3	0	2	44	0	L	14-21
12/05	at Rams	P	5	247	49.4	0	0	247	49.4	0	5	68	0	L	7-37
12/12	at Titans	P	5	225	45.0	3	13	212	42.4	0	3	54	0	L	0-20
12/19	Texans	P	5	237	47.4	3	31	206	41.2	0	1	54	0	L	16-30
12/26	at Jets	P	1	59	59.0	1	12	47	47.0	0	0	59	0	L	21-26
01/02	at Patriots						INJURED I	RESERVE						L	10-50
01/09	Colts						INJURED I	RESERVE						W	26-11
2021 T(	DTALS	15	64	3,026	47.3	21	173	2,833	43.6	1	28	68	1	3-14	





JEFF COTTON JR. 88

**POSITION: WIDE RECEIVER** HT: 6-2 WT: 204 DOB: 4-17-1997 **COLLEGE: IDAHO** HOMETOWN: TUCSON, ARIZ. ACQ: FA-'21 EXP: 1st YEAR

(O) @jcotton\_1

## **KEY TRANSACTIONS**

- Originally signed as an undrafted free agent by the Los Angeles Chargers on 4/30/20
   Signed by Jacksonville as a free agent on 7/31/21

PRO

#### 2021 (Jaguars)

- Elevated via practice squad/COVID-19 replacement in Week 17 at New England
   1/2 at NE: Saw action on offense and special teams

#### 2020 (Chargers)

Spent the 2020 season on the practice squad

COLLEGE

- Appeared in 21 games for Idaho catching 137 passes for 1,797 yards and 14 TDs
   In 2018, became the first Vandal to catch a TD pass in each of the first four games of a season since 2014

## PERSONAL

- Brother, Andrew Cotton, played basketball at Utah Valley and the New Mexico Military Institute
   Cousin, Bryce Cotton, played college basketball at Providence and spent time with the Utah Jazz, Phoenix Suns and Memphis Grizzlies
   Earned first-team all-region and first-team All-Southern Arizona as a senior at Mountain View High in Tucson, Ariz.
- Favorite music artist is Lil Baby

			JEFF C	COTTON JR.'	S NFL REGUL	AR SEASON	RUSHING/	RECEIVIN	G STATISTIC	S			
					REC	EIVING				RUS	SHING		
DATE	TEAM	GP	GS	NO.	YDS.	AVG.	LG	TD	NO.	YDS.	AVG.	LG	TD
2020	Chargers	0	0	0	0	0.0	0	0	0	0	0.0	0	0
2021	Jaguars	1	0	0	0	0.0	0	0	0	0	0.0	0	0
NFL TO	TALS	1	0	0	0	0.0	0	0	0	0	0.0	0	0

			JEFF CO	TTON JR.'S N	IFL REGULA	R SEASON	RETURN ST <i>i</i>	TISTICS				
			KICKOFF	RETURNS					PUNT RETU	RNS		
DATE	TEAM	RET.	YDS.	AVG.	LG	TD	NO.	FC	YDS.	AVG.	LG	TD
2020	Chargers	0	0	0.0	0	0	0	0	0	0.0	0	0
2021	Jaguars	0	0	0.0	0	0	0	0	0	0.0	0	0
NFL TO	TALS	0	0	0.0	0	0	0	0	0	0.0	0	0

				REC	EIVING				RUS	SHING				
DATE	OPPONENT	P/S	NO.	YDS.	AVG.	LG	TD	NO.	YDS.	AVG.	LG	TD	W/L	SCORE
09/12	at Texans					PF	RACTICE S	QUAD					L	21-37
09/19	Broncos					PF	RACTICE S	QUAD					L	13-23
09/26	Cardinals					PF	RACTICE S	QUAD					L	19-31
09/30	at Bengals					PF	RACTICE S	QUAD					L	21-24
10/10	Titans					PF	RACTICE S	QUAD					L	19-37
10/17	Dolphins					PF	RACTICE S	QUAD					w	23-20
10/31	at Seahawks					PF	RACTICE S	QUAD					L	7-31
11/07	Bills					PF	RACTICE S	QUAD					W	9-6
11/14	at Colts					PF	RACTICE S	QUAD					L	17-23
11/21	49ers					PF	RACTICE S	QUAD					L	10-30
11/28	Falcons					PF	RACTICE S	QUAD					L	14-21
12/05	at Rams					PF	RACTICE S	QUAD					L	7-37
12/12	at Titans					PF	RACTICE S	QUAD					L	0-20
12/19	Texans					PF	RACTICE S	QUAD					L	16-30
12/26	at Jets					PF	RACTICE S	QUAD					L	21-26
01/02	at Patriots	P	0	0	0.0	0	0	0	0	0.0	0	0	L	10-50
01/09	Colts					PF	RACTICE S	QUAD					W	26-11
2021 TC	DTALS	1-0	0	0	0.0	0	0	0	0	0.0	0	0	3-14	





XAVIER CRAWFORD 22 **POSITION: CORNERBACK** 

HT: 5-11 WT: 185 DOB: 12-10-1995 **COLLEGE: CENTRAL MICHIGAN** HOMETOWN: PITTSBURG, CALIF. ACQ: UFA (CHI)-'22 EXP: 4th YEAR

#### KEY TRANSACTIONS

- Originally drafted by Houston in the sixth round (195th overall) in the 2019 draft
  Claimed off waivers by Miami on 10/29/19
  Signed with Chicago on 12/30/19

- Signed with Jacksonville as an unrestricted free agent on 3/24/22

#### PRO

#### 2021 (Bears)

- Played in 13 games with one start, owning 11 tackles (nine solo) on the season
  11/25 at DET: Notched a career-high four tackles
  12/5 vs. ARI: Made his first-career start

#### 2020 (Bears)

. Saw action in three games; spent a majority of the season on the practice squad

#### 2019 (Texans & Dolphins)

Saw action in five games for the Miami Dolphins and Houston Texans, but did not record any stats

#### COLLEGE

- Finished his college career at Central Michigan, playing one season (2018) for the Chippewas, totaling 24 tackles (18 solo), 3.0 tackles for loss, two fumble recoveries, one interception and 12 passes defensed in 11 games as a redshirt junior Spent three seasons at Oregon State (2015-17), before suffering a season-ending injury in 2017 and transferring to Central Michigan
- Totaled 87 tackles (63 solo), 2.0 tackles for loss, 1.0 sack, one interception, 13 passes defensed and one forced fumble in 17 games during
- his time at Oregon State

#### PERSONAL

- Attended Pittsburg (Calif.) High School
- Played wide receiver and defensive back
- Participated in track & field
- Favorite athlete growing up was Kobe Bryant

				(AVI	ER (	:RA	WFOR	D'S N	FL RE	GULA	R SEAS	SON I	JEFENS	IVE	STAT	ISTI	K										
							TA	CKLE	S			I	NTERC	EPT	ONS	;		0. FU	MB				ST			MIS	C
DATE	TEAM	GP	GS	ТΚ	S	Α	TFL	YDS	SK	YDS	QBH	NO	YDS	LG	TD	PD	FF	FR	TD	YDS	ΤK	S	Α	FF	FR	S	Α
2019	2019 Texans 4 0  0  0  0  0  0  0.0  0.0  0  0  0  0  0  0  0  0  0  0  2  1  1  0  0  0  0 Went from <b>Houston</b> to <b>Miami</b> .																										
				÷		į		Wen	t fror	n <b>Hou</b>	ston to	Mia	mi.	÷				÷	÷	į.	÷		÷	÷	j.		
2019																											
2019	2019 TOTAL 6 0 0 0 0 0 0 0.0 0.0 0 0 0 0 0 0 0 0 0																										
2020	Bears	3	0	2	2	0	0	0	0.0	0.0	0	0	0	0	0	0	0	0	0	0	2	0	2	0	0	0	0
2021	Bears	13	1	11	9	2	0	0	0.0	0.0	0	0	0	0	0	0	0	0	0	0	4	2	2	0	0	0	0
NFL TO	TALS	22	1	13	11	2	0	0	0.0	0.0	0	0	0	0	0	0	0	0	0	0	8	3	5	0	0	0	0
Í.				v	WIE			00010	MEA	DOOTO			FENOIN	F 01	1110	TION											

				Χļ	WI	ĸι	KAW	ruku'	S NFL	. PUSI	SEASU	IN UE	FENSI	VE S	AIR		5										
							T/	ACKLE	S			I	NTERC	EPT	ONS			0. F	UMB	}			ST			MI	SC
DATE	TEAM	GP	GS	ΤK	S	Α	TFL	YDS	SK	YDS	QBH	NO	YDS	LG	TD	PD	FF	FR	TD	YDS	ΤK	S	Α	FF	FR	S	Α
2020	Bears	0	0	0	0	0	0	0	0.0	0.0	0	0	0	0	0	0	0	0	0	0	0	0	0	0	0	0	0
NFL TO	TALS	0	0	0	0	0	0	0	0.0	0.0	0	0	0	0	0	0	0	0	0	0	0	0	0	0	0	0	0

#### **SINGLE-GAME HIGHS: DEFENSIVE**

Total Tackles	4 at Detroit Lions, Nov 25, 2021
	3 vs. Green Bay Packers, Oct 17, 2021
Solo Tackles	3 at Detroit Lions, Nov 25, 2021
	2 at Green Bay Packers, Dec 12, 2021
	3 more at 2.

Special Teams Tackles 2 at Las Vegas Raiders, Oct 10, 2021 1 vs. San Francisco 49ers, Oct 31, 2021 ...5 more at 1.

@XCrawford\_22

@xcrawford\_22

0



						Т	ACKL	ES			IN	TERC	EPT	ONS			0. F	UMB				ST			MIS	С		
DATE	OPPONENT	P/S	ΤK	S	Α	SK	YDS	TFL	YDS	QBH	NO	YDS	LG	TD	PD	FF	FR	TD	YDS	ΤK	S	Α	FF	FR	S	Α	W/L	SCORE
09/12	at Rams	Р	0	0	0	0.0	0.0	0	0	0	0	0	0	0	0	0	0	0	0	0	0	0	0	0	0	0	L	14-34
09/19	Bengals	Р	0	0	0	0.0	0.0	0	0	0	0	0	0	0	0	0	0	0	0	0	0	0	0	0	0	0	w	20-17
09/26	at Browns	Р	0	0	0	0.0	0.0	0	0	0	0	0	0	0	0	0	0	0	0	0	0	0	0	0	0	0	L	6-26
10/03	Lions	Р	0	0	0	0.0	0.0	0	0	0	0	0	0	0	0	0	0	0	0	1	1	0	0	0	0	0	w	24-14
10/10	at Raiders	Р	0	0	0	0.0	0.0	0	0	0	0	0	0	0	0	0	0	0	0	2	1	1	0	0	0	0	w	20-9
10/17	Packers	Р	3	2	1	0.0	0.0	0	0	0	0	0	0	0	0	0	0	0	0	0	0	0	0	0	0	0	L	14-24
10/24	at Buccaneers	Р	0	0	0	0.0	0.0	0	0	0	0	0	0	0	0	0	0	0	0	0	0	0	0	0	0	0	L	3-38
10/31	49ers	Р	0	0	0	0.0	0.0	0	0	0	0	0	0	0	0	0	0	0	0	1	0	1	0	0	0	0	L	22-33
11/08	at Steelers	Р	0	0	0	0.0	0.0	0	0	0	0	0	0	0	0	0	0	0	0	0	0	0	0	0	0	0	L	27-29
11/21	Ravens	Р	0	0	0	0.0	0.0	0	0	0	0	0	0	0	0	0	0	0	0	0	0	0	0	0	0	0	L	13-16
11/25	at Lions	Р	4	3	1	0.0	0.0	0	0	0	0	0	0	0	0	0	0	0	0	0	0	0	0	0	0	0	w	16-14
12/05	Cardinals	S	2	2	0	0.0	0.0	0	0	0	0	0	0	0	0	0	0	0	0	0	0	0	0	0	0	0	L	22-33
12/12	at Packers	Р	2	2	0	0.0	0.0	0	0	0	0	0	0	0	0	0	0	0	0	0	0	0	0	0	0	0	L	30-45
12/20	Vikings											ON IN	VACT	IVE I	LIST	-											L	9-17
12/26	at Seahawks											ON IN	VACT	IVE I	LIST	-											w	25-24
01/02	Giants											INJUI	RED	RESE	RV	E											w	29-3
01/09	at Vikings											INJUI	RED	RESE	RV	E											L	17-31
2021 T	TALS	13-1	11	9	2	0.0	0.0	0	0	0	0	0	0	0	0	0	0	0	0	4	2	2	0	0	0	0	6-11	





# COY CRONK 64

**POSITION: OFFENSIVE LINEMAN** HT: 6-4 WT: 318 DOB: 1-18-1998 **COLLEGE: IOWA** HOMETOWN: LAFAYETTE, IND. ACQ: FA-'21 EXP: 1st YEAR



- Signed by Green Bay as an undrafted free agent on 5/14/21
   Signed to Jacksonville's practice squad on 10/22/21

PRO

#### Jaguars (2021)

• Spent majority of season on the practice squad

#### COLLEGE

Spent his graduate season at lowa (2020), playing in two games with two starts at right tackle, after playing three seasons at Indiana (2017-19) and starting all 40 games he appeared in at left tackle

#### PERSONAL


- Volunteered with "Fishing Has No Boundaries" while in college, which provides recreational fishing opportunities to anglers with disabilities
- Interned for Teamwork, a sport performance facility in Linton, Ind., during the summer of 2019, and helped local athletes improve their strength and conditioning • His father, Nick, played football at Wabash College
- Has one dog named Izzy

#### COY CRONK'S NFL REGULAR SEASON STATISTICS

DATE	TEAM	GP	GS	
2021	Jaguars	0	0	
NFL TO	TALS	0	0	

DATE	OPPONENT	P/S		W/L	SCORE
09/12	at Texans		NOT ON ROSTER	L	21-37
09/19	Broncos		NOT ON ROSTER	L	13-23
09/26	Cardinals		NOT ON ROSTER	L	19-31
09/30	at Bengals		NOT ON ROSTER	L	21-24
10/10	Titans		NOT ON ROSTER	L	19-37
10/17	Dolphins		NOT ON ROSTER	W	23-20
10/31	at Seahawks		PRACTICE SQUAD	L	7-31
11/07	Bills		PRACTICE SQUAD	W	9-6
11/14	at Colts		PRACTICE SQUAD	L	17-23
11/21	49ers		PRACTICE SQUAD	L	10-30
11/28	Falcons		PRACTICE SQUAD	L	14-21
12/05	at Rams		PRACTICE SQUAD	L	7-37
12/12	at Titans		PRACTICE SQUAD	L	0-20
12/19	Texans		PRACTICE SQUAD	L	16-30
12/26	at Jets		PRACTICE SQUAD	L	21-26
01/02	at Patriots		PRACTICE SQUAD	L	10-50
01/09	Colts		PRACTICE SQUAD	W	26-11
2021 TC	TALS	0-0		3-14	





## DE'SHAAN DIXON 47

**POSITION: OUTSIDE LINEBACKER** HT: 6-4 WT: 247 DOB: 12-16-1998 **COLLEGE: NORFOLK STATE** HOMETOWN: CHESAPEAKE, VA. ACQ: FA-'22 EXP: R

@thenames18 0 @deshaan\_dixon

## KEY TRANSACTIONS

• Originally signed by Jacksonville as a rookie free agent on 5/2/22


#### COLLEGE

- Saw action in eight games as a freshman in 2017... Registered eight tackles, one sack, two pass breakups and a fumble recovery
   Played in all 11 games in his second season with four starts.... Totaled 31 tackles, one for loss, with one pass deflection and three
- quarterback hurries on the year
  Became an All-MEAC third-team selection in his junior season... Led all Spartan defensive linemen with 61 total tackles ... Also posted seven tackles for loss, including 4.5 sacks and a team-leading seven quarterback hurries... Broke up three passes and recovered one fumble
- Appeared in 11 games in 2021 and tallied a career-high 9.0 sacks... Also added 54 total tackles and one forced fumble

- Majored in sociology
- Finished his senior year of high school with 52 tackles, 18 tackles for loss, nine sacks and 23 quarterback hurries
   Has three dogs named lackson Divon and Lofton

					DE'SHA	AN DIXON'	S COLLEG	E DEFENSI	VE STATIS	STICS						
						TACKLES	5				INTERC	EPTIO	NS		FUMBL	ES
DATE	TEAM	GP	ТК	S	Α	TFL	YDS	SK	YDS	NO	YDS	LG	TD	PD	FF	FR
2017	Norfolk State	8	8	2	6	1	6	1	6	0	0	0	0	2	0	1
2018	Norfolk State	11	31	13	18	4	13	0	0	0	0	0	0	1	0	0
2019	Norfolk State	12	61	23	28	7	22	4.5	18	0	0	0	0	3	0	1
2021	Norfolk State	11	54	31	23	12.5	59	9	51	0	0	0	0	4	1	0
COLLE	GE TOTALS	42	154	69	85	24.5	100	14.5	75	0	0	0	0	10	1	1





## EVAN ENGRAM 17

**POSITION: TIGHT END** HT: 6-3 WT: 240 DOB: 9-2-1994 **COLLEGE: OLE MISS** HOMETOWN: POWDER SPRINGS, GA. ACQ: UFA (NYG)-'22 EXP: 6th YEAR

#### KEY TRANSACTIONS

- Originally drafted by the New York Giants in the first round (23rd overall) in the 2017 draft
   Signed by Jacksonville as an unrestricted free agent on 3/16/22

PRO

#### 2021 (Giants)

- Appeared in 15 games and posted 46 catches for 408 yards and three TDs
   11/7 vs L.V.: Recorded three receptions for 38 yards and one TD

#### 2020 (Giants)

- · Selected to his first Pro Bowl
- Finished the season with 63 receptions for 654 yards and one TD
- 11/8 at WAS: Recorded five receptions for 48 yards and one TD

#### 2019 (Giants)

- Appeared in eight games with six starts and posted 44 receptions for 467 yards and three TDs
  9/8 at DAL: Caught 11 passes for 116 yards and one TD

#### 2018 (Giants)

- Finished the season with 45 receptions for 577 yards and three TDs
- 12/30 vs. DAL: Recorded five receptions for 81 yards and one TD

#### 2017 (Giants)

Recorded the fifth most receptions (64) and receiving yards (722) by a rookie in franchise history... He also had the seventh most touchdown receptions (6) by a rookie in franchise history
 12/3 at OAK: Posted seven receptions for 99 yards and one TD

@eazyengram

@eazyengram

0

## COLLEGE

- All-time Ole Miss leader in receptions (162), receiving yards (2,320) and TD catches (15) by a tight end
   First player in school history to earn All-SEC honors four times

- Ended his career as nation's leader among active TEs in career receiving yards
  Among all Rebels, ranks fourth in career receptions, fifth in receiving yards and tied for sixth in TD catches
  Two-year team captain and started in 42 of 45 games played in his Rebel career

- Sister, Mackenzie, played basketball at Georgia and was named Second Team All-SEC in her senior season (2017-18)
  Son of Michelle Zelina and Derrick Engram
  Made U.M.A.A. Honor Roll for Fall 2014
  Integrated marketing communications major
  Favorite musical artist is Drake
  Was teammates with WR Laguon Treadwell at Ole Miss
  In June of 2022, traveled to England to participate in An Evening With Jaguars Stars, an event hosted by Sky Sports' Neil Reynolds, as a player panelist in London and Manchester

			EVAN	I ENGRAM'S	NFL REGULA	R SEASON R	USHING/RE	CEIVING S	TATISTICS				
					REC	EIVING				RUS	SHING		
DATE	TEAM	GP	GS	NO.	YDS.	AVG.	LG	TD	NO.	YDS.	AVG.	LG	TD
2017	Giants	15	11	64	722	11.3	35	6	1	14	14.0	14	0
2018	Giants	11	8	45	577	12.8	54	3	3	36	12.0	14	0
2019	Giants	8	6	44	467	10.6	75t	3	3	7	2.3	5	0
2020	Giants	16	14	63	654	10.4	53	1	6	26	4.3	9	1
2021	Giants	15	12	46	408	8.9	30t	3	1	-3	-3.0	-3	0
NFL TO	TALS	65	51	262	2,828	10.8	75T	16	14	80	5.7	14	1



## SINGLE-GAME HIGHS: RUSHING/RECEIVING

Rush Attempts	2 at Philadelphia Eagles, Oct 22, 2020 2 at Dallas Cowboys, Oct 11, 2020	Receiving Average	25.7 at Washington Redskins, Dec 09, 2018 21.5 at Cincinnati Bengals, Nov 29, 2020
	2 more at 2.	Longest Receptions	75t at Tampa Bay Buccaneers, Sep 22, 2019
Rushing Yards	26 at Indianapolis Colts, Dec 23, 2018	5 1	54 vs. Tampa Bay Buccaneers, Nov 18, 2018
-	14 vs. Philadelphia Eagles, Dec 17, 2017	Receiving TDs	1 at Philadelphia Eagles, Dec 26, 2021
Longest Runs	14 at Indianapolis Colts, Dec 23, 2018		1 vs. Las Vegas Raiders, Nov 07, 2021
	14 vs. Philadelphia Eagles, Dec 17, 2017		14 more at 1.
Rushing TDs	1 at Dallas Cowboys, Oct 11, 2020	All-Purpose Yards	129 at Cincinnati Bengals, Nov 29, 2020
Receptions	11 at Dallas Cowboys, Sep 08, 2019		116 at Dallas Cowboys, Sep 08, 2019
	8 vs. Tennessee Titans, Dec 16, 2018	Most TDs	1 at Philadelphia Eagles, Dec 26, 2021
	1 more at 8.		1 vs. Las Vegas Raiders, Nov 07, 2021
Receiving Yards	129 at Cincinnati Bengals, Nov 29, 2020		15 more at 1.
	116 at Dallas Cowboys, Sep 08, 2019	Miscellaneous Tackles	1 at Dallas Cowboys, Oct 10, 2021
			1 at Los Angeles Rams, Oct 04, 2020

...3 more at 1.

## 100-YARD RECEIVING GAMES (3): REGULAR SEASON

DATE	TEAM	NO.	YDS.	AVG.	LG	TD
09/08/19	at Cowboys	11	116	10.5	22	1
09/22/19	at Buccaneers	6	113	18.8	75t	1
11/29/20	at Bengals	6	129	21.5	53	0

## 2021 GAME-BY-GAME REGULAR-SEASON STATISTICS (GIANTS)

				REC	EIVING				RUS	SHING				
DATE	OPPONENT	P/S	NO.	YDS.	AVG.	LG	TD	NO.	YDS.	AVG.	LG	TD	W/L	SCORE
09/12	Broncos					ON	INACTIVE	LIST					L	13-27
09/16	at Football Team						INACTIV	E					L	29-30
09/26	Falcons	S	2	21	10.5	13	0	0	0	0.0	0	0	L	14-17
10/03	at Saints	Р	5	27	5.4	8	0	1	-3	-3.0	-3	0	W	27-21+
10/10	at Cowboys	S	4	55	13.8	18	0	0	0	0.0	0	0	L	20-44
10/17	Rams	S	3	24	8.0	11	0	0	0	0.0	0	0	L	11-38
10/24	Panthers	S	6	44	7.3	18	0	0	0	0.0	0	0	W	25-3
11/01	at Chiefs	S	3	15	5.0	7	1	0	0	0.0	0	0	L	17-20
11/07	Raiders	S	3	38	12.7	30t	1	0	0	0.0	0	0	W	23-16
11/22	at Buccaneers	S	2	12	6.0	9	0	0	0	0.0	0	0	L	10-30
11/28	Eagles	S	3	37	12.3	20	0	0	0	0.0	0	0	W	13-7
12/05	at Dolphins	S	4	61	15.3	18	0	0	0	0.0	0	0	L	9-20
12/12	at Chargers	S	1	8	8.0	8	0	0	0	0.0	0	0	L	21-37
12/19	Cowboys	Р	4	33	8.3	15	0	0	0	0.0	0	0	L	6-21
12/26	at Eagles	Р	4	17	4.3	9t	1	0	0	0.0	0	0	L	10-34
01/02	at Bears	S	1	12	12.0	12	0	0	0	0.0	0	0	L	3-29
01/09	Football Team	S	1	4	4.0	4	0	0	0	0.0	0	0	L	7-22
2021 T	DTALS	15-12	46	408	8.9	30T	3	1	-3	-3.0	-3	0	4-13	

+ - Overtime





#### **KEY TRANSACTIONS**

Originally drafted by Jacksonville in the first round (25th overall) in the 2021 draft

PRO

#### 2021 (Jaguars)

Missed the 2021 season with a foot injury suffered on 8/14 against New Orleans

#### COLLEGE

- Rushed 686 times for 4,952 yards with 70 rushing touchdowns and caught 102 passes for 1,155 yards and eight receiving TDs
  NCAA FBS record holder for most career games scoring a touchdown (46 of 55 career games) and is the ACC career record-holder for rushing yards (4,952), total touchdowns (78), rushing touchdowns (70) and points (468)
  Named ACC Offensive Player of the Year in 2018 and 2019
  Finished his career ranked No. 1 in ACC history in both rushing yards (4,952) and rushing touchdowns (70)
  Part of a senior class that helped Clemson to four ACC titles, four College Football Playoff berths, two national championship appearances and a national title, all while becoming the first FBS senior class since 2010 to go undefeated at home

#### 2020

- Doak Walker Award finalist, Hornung Award finalist, Maxwell Award semifinalist, Walter Camp Player of the Year semifinalist, named as a first-team All-American as an all-purpose or athlete selection • Rushed 168 times for 914 yards with 14 rushing touchdowns over 12 games (all starts) and recorded Clemson single-season records for a
- running back in receptions (48) and receiving yards (588) and tying the running back mark for 100-yard receiving games (two) while adding two receiving touchdowns
- 9/12 at Wake Forest: Rushed 17 times for 102 yards and a touchdown and caught three passes for 47 yards, with his 18th career 100-yard • 10/24 vs. Syracuse: Rushed 16 times for 86 yards with a career-high-tying three rushing touchdowns and also added three catches for 20 yards with a career-high-tying three rushing touchdowns and also added three catches for 20 yards with a career-high-tying three rushing touchdowns and also added three catches for 20 yards with a career-high-tying three rushing touchdowns and also added three catches for 20 yards with a career-high-tying three rushing touchdowns and also added three catches for 20 yards with a career-high-tying three rushing touchdowns and also added three catches for 20 yards with a career-high-tying three rushing touchdowns and also added three catches for 20 yards with a career-high-tying three rushing touchdowns and also added three catches for 20 yards with a career-high-tying three rushing touchdowns and also added three catches for 20 yards with a career-high-tying three rushing touchdowns and also added three catches for 20 yards with a career-high-tying three rushing touchdowns and also added three catches for 20 yards with a career-high-tying three rushing touchdowns and also added three catches for 20 yards with a career-high-tying three rushing touchdowns and also added three catches for 20 yards with a career-high-tying three rushing touchdowns and also added three catches for 20 yards with a career-high-tying three rushing touchdowns and also added three catches for 20 yards with a career-high-tying three rushing touchdowns and also added three catches for 20 yards with a career-high-tying three rushing touchdowns and also added three catches for 20 yards with a career-high-tying three rushing touchdowns and also added three catches for 20 yards with a career-high-tying three rushing touchdowns and also added three catches for 20 yards with a career-high-tying three rushing touchdowns and also added three catches for 20 yards with a career-high-tying three rushing touchdowns and also added three catches for 20 yards with a career-high-tying three rushing touchdowns
- vards... Entered the top 10 in FBS history in career rushing touchdowns

#### 2019

- ACC Player of the Year, an honor he won for the second straight season, First-Team All-ACC selection, ACC Honor Roll selection
- Recorded 1,614 yards on 207 carries (7.8) and 19 rushing touchdowns plus 37 catches for 432 yards and four receiving touchdowns in 15 games
- 8/29 vs. Georgia Tech: Posted a career-high 205 yards and matched his career high with three rushing touchdowns on 12 carries
- 10/19 at Louisville: Rushed 14 times for 192 yards with one touchdown to share team offensive player of the game honors at Louisville, marking the 11th time in his career he averaged 10.0 yards per carry

#### 2018

- ACC Player of the Year, ACC Offensive Player of the Year, First-Team All-ACC
- Produced the most prolific rushing season in school history, rushing for a school-record 1,658 yards on 204 carries with a school-record 24 rushing touchdowns and 12 catches for 78 yards and two receiving touchdowns in 15 games (all starts)
- Tied the ACC record for total touchdowns with 26
   9/29 vs. Syracuse: Named ACC Running Back of the Week against Syracuse after posting career highs in rushing attempts (27), rushing yards (203) and rushing touchdowns (three)
   1/7 vs. Alabama: Tied Clemson bowl record with three total touchdowns (two rushing and one receiving) in the National Championship
- Game, finishing the contest with 86 yards on 14 carries and 5 yards on his touchdown reception

#### 2017

- Third-Team All-ACC selection, All-ACC Academic selection
- 9/2 vs. Kent State: Had a game-high 81 yards and a touchdown on eight carries in his collegiate debut against Kent State
   9/23 vs. Boston College: Rushed for a game-high 113 yards and two touchdowns on nine carries, named ACC Rookie-of-the-Week

- Earned degree in sports communication in 2020
- Rushed for 2,459 yards on 211 attempts (11.7 yards per rush), had 35 rushing touchdowns and 39 total touchdowns his senior year at Jennings High in 2016
- His younger brother, Trevor, is a running back at the University of Florida College decision came down to Clemson, LSU, Texas A&M and Tennessee
- Has a mini bernadoodle named Uno

	TRAVIS ETIENNE JR.'S NFL REGULAR SEASON RUSHING/RECEIVING STATISTICS															
	RUSHING									RECEIVING						
DATE	ATE TEAM GP GS NO. YDS. AVG. LG TD								NO.	YDS.	AVG.	LG	TD			
2021	Jaguars	0	0	0	0	0.0	0	0	0	0	0.0	0	0			
NFL TO	NFL TOTALS 0 0 0 0 0.0 0 0 0 0.0 0 0 0.0 0 0									0						



	TRAVIS ETIENNE JR.'S NFL REGULAR SEASON RETURN STATISTICS											
			KICKOFF	RETURNS					PUNT RETU	RNS		
DATE	TEAM	RET.	YDS.	AVG.	LG	TD	NO.	FC	YDS.	AVG.	LG	TD
2021	Jaguars	0	0	0.0	0	0	0	0	0	0.0	0	0
NFL TO	TALS	0	0	0.0	0	0	0	0	0	0.0	0	0

				RU	SHING				REC	EIVING				
DATE	OPPONENT	P/S	NO.	YDS.	AVG.	LG	TD	NO.	YDS.	AVG.	LG	TD	W/L	SCORE
09/12	at Texans					IN.	JURED RE	SERVE					L	21-37
09/19	Broncos					IN.	JURED RE	ESERVE					L	13-23
09/26	Cardinals					IN.	JURED RE	SERVE					L	19-31
09/30	at Bengals					IN.	JURED RE	ESERVE					L	21-24
10/10	Titans					IN.	JURED RE	SERVE					L	19-37
10/17	Dolphins					IN.	JURED RE	SERVE					W	23-20
10/31	at Seahawks					IN.	JURED RE	ESERVE					L	7-31
11/07	Bills					IN.	JURED RE	SERVE					W	9-6
11/14	at Colts					IN.	JURED RE	ESERVE					L	17-23
11/21	49ers					IN.	JURED RE	ESERVE					L	10-30
11/28	Falcons					IN.	JURED RE	SERVE					L	14-21
12/05	at Rams					IN.	JURED RE	SERVE					L	7-37
12/12	at Titans					IN.	JURED RE	ESERVE					L	0-20
12/19	Texans					IN.	JURED RE	SERVE					L	16-30
12/26	at Jets					RES	SERVE/CO	OVID-19					L	21-26
01/02	at Patriots					IN.	JURED RE	SERVE					L	10-50
01/09	Colts					IN.	JURED RE	SERVE					W	26-11
2021 T	OTALS	0-0	0	0	0.0	0	0	0	0	0.0	0	0	3-14	





## LUKE FARRELL 89

**POSITION: TIGHT END** HT: 6-5 WT: 250 DOB: 10-14-1997 **COLLEGE: OHIO STATE** HOMETOWN: PERRY, OHIO ACQ: D5-'21 EXP: 2nd YEAR

@LukeFarrell89

0 @lukefarrell89

## **KEY TRANSACTIONS**

Originally selected in the fifth round (145th overall) in the 2021 Draft

PRO

#### 2021 (Jaguars)

- Finished his rookie campaign with four starts in 15 games played... Compiled seven receptions for 56 yards
   9/30 at CIN: Started at tight end for the first time in his career... Recorded a 7-yard reception
   9/19 vs DEN: Saw action on offense and special teams in home debut... Recorded a 6-yard catch, his first career reception
- 9/12 at HOU: Appeared on offense and special teams in NFL debut

#### COLLEGE

- Played in 44 games for the Buckeyes and started 32 times
  Collegiate totals include 34 career receptions for 380 yards, four touchdowns and an 11.2 yards per reception average
  In 2020, caught a touchdown in the College Football Playoff semifinal versus Clemson

#### PERSONAL

- Farrell was an Associated Press All-State selection as a senior in 2015 after catching 33 passes for 446 yards at Perry High School
- The ninth tight end to be drafted in Jaguars history
- Graduated with his degree in human development and family studies Is the son of Kelly and Matt Farrell ٠
- ٠
- Has an older brother, Nolan, who attended Ohio State, and a sister, Celeste
  His favorite movie is The Big Lebowski

					RU	SHING							
DATE	TEAM	GP	GS	NO.	YDS.	AVG.	LG	TD	NO.	YDS.	AVG.	LG	TD
2021	Jaguars	15	4	7	56	8.0	21	0	0	0	0.0	0	0
NFL TO	TALS	15	4	7	56	8.0	21	0	0	0	0.0	0	0

	LUKE FARRELL'S NFL REGULAR SEASON RETURN STATISTICS														
KICKOFF RETURNS								PUNT RETURNS							
DATE	TEAM	RET.	YDS.	AVG.	LG	TD	NO.	FC	YDS.	AVG.	LG	TD			
2021	Jaguars	0	0	0.0	0	0	0	0	0	0.0	0	0			
NFL TO	NFL TOTALS 0 0 0.0 0 0					0	0	0	0	0.0	0	0			


## SINGLE-GAME HIGHS: RECEIVING

Receptions	1 at New England Patriots, Jan 02, 2022 1 at Seattle Seahawks, Oct 31, 2021 5 more at 1.	Longest Receptions All-Purpose Yards	21 vs. Miami Dolphins, Oct 17, 2021 13 vs. Tennessee Titans, Oct 10, 2021 21 vs. Miami Dolphins, Oct 17, 2021
Receiving Yards	21 vs. Miami Dolphins, Oct 17, 2021 13 vs. Tennessee Titans, Oct 10, 2021		13 vs. Tennessee Titans, Oct 10, 2021



	RECEIVING							RUSHING						
DATE	OPPONENT	P/S	NO.	YDS.	AVG.	LG	TD	NO.	YDS.	AVG.	LG	TD	W/L	SCORE
09/12	at Texans	Р	0	0	0.0	0	0	0	0	0.0	0	0	L	21-37
09/19	Broncos	Р	1	6	6.0	6	0	0	0	0.0	0	0	L	13-23
09/26	Cardinals	Р	1	-1	-1.0	-1	0	0	0	0.0	0	0	L	19-31
09/30	at Bengals	S	1	7	7.0	7	0	0	0	0.0	0	0	L	21-24
10/10	Titans	Р	1	13	13.0	13	0	0	0	0.0	0	0	L	19-37
10/17	Dolphins	Р	1	21	21.0	21	0	0	0	0.0	0	0	w	23-20
10/31	at Seahawks	Р	1	3	3.0	3	0	0	0	0.0	0	0	L	7-31
11/07	Bills	Р	0	0	0.0	0	0	0	0	0.0	0	0	w	9-6
11/14	at Colts	S	0	0	0.0	0	0	0	0	0.0	0	0	L	17-23
11/21	49ers	Р	0	0	0.0	0	0	0	0	0.0	0	0	L	10-30
11/28	Falcons						INACTIV	Έ					L	14-21
12/05	at Rams	Р	0	0	0.0	0	0	0	0	0.0	0	0	L	7-37
12/12	at Titans	Р	0	0	0.0	0	0	0	0	0.0	0	0	L	0-20
12/19	Texans						INACTIV	Έ					L	16-30
12/26	at Jets	P	0	0	0.0	0	0	0	0	0.0	0	0	L	21-26
01/02	at Patriots	S	1	7	7.0	7	0	0	0	0.0	0	0	L	10-50
01/09	Colts	S	0	0	0.0	0	0	0	0	0.0	0	0	w	26-11
2021 T(	DTALS	15-4	7	56	8.0	21	0	0	0	0.0	0	0	3-14	





# FOLORUNSO FATUKASI 94

**POSITION: DEFENSIVE LINEMAN** HT: 6-4 WT: 318 DOB: 3-4-1995 **COLLEGE: CONNECTICUT** HOMETOWN: FAR ROCKAWAY, NY ACQ: UFA (NYJ)-'22 EXP: 5th YEAR

0 @mr.fatukasi

#### KEY TRANSACTIONS

- Originally drafted by the Jets in the sixth round (180th overall) in the 2018 draft
   Signed by Jacksonville as an unrestricted free agent on 3/16/22

PRO

#### 2021 (Jets)

- Started in 15 games and finished the season with 46 tackles, including five tackles for loss
  Registered a single-season career high with 15 quarterback pressures
  1/22 vs. TB: Tallied four tackles, including two tackles for loss

#### 2020 (Jets)

- Played in 15 games with eight starts and recorded 42 total tackles, 2.0 sacks, two passes defensed, one fumble recovery and one forced fumble
- 12/13 at SEA: Recorded two tackles for loss and two quarterback hits

#### 2019 (Jets)

- Saw action in 14 games and tallied 27 total tackles, 1.0 sack and one pass defensed
- 12/22 vs. PIT: Recorded four tackles and 1.0 sack

#### 2018 (Jets)

Saw action in one game

#### COLLEGE

- In 2016, started all 12 games at defensive tackle... Completed the season with 43 tackles, 2.5 tackles for loss, three sacks, four quarterback hurries and a blocked kick... Set a new career-high with 10 tackles and recorded a sack at ECU (Oct. 29)
- In 2015, named All-American Athletic Conference honorable mention. Also led the team with eight tackles for a loss and was third in sacks with seven
- Played in all 12 games on the defensive line in 2014 and posted 31 tackles, including three tackles for loss

#### PERSONAL

- Selected by his teammates as a defensive captain at the start of the 2021 season
  Recipient of the Dennis Byrd Most Inspirational Player
  2019 Kyle Clifton "Good Guy" Award winner
  A communication sciences major
  His younger brother Olakunle attended Rutgers University and currently plays for the Tampa Bay Buccaneers

## FOLORUNSO FATUKASI'S NFL REGULAR SEASON DEFENSIVE STATISTICS

TACKLES							IN	ITERC	EPT	IONS	;		0. F	UME	3			ST			MIS	SC					
DATE	TEAM	GP	GS	TK	S	Α	TFL	YDS	SK	YDS	QBH	NO	YDS	LG	TD	PD	FF	FR	TD	YDS	ΤK	S	Α	FF	FR	S	Α
2018	Jets	1	0	0	0	0	0	0	0.0	0.0	0	0	0	0	0	0	0	0	0	0	0	0	0	0	0	0	0
2019	Jets	14	0	27	14	13	7	20	1.0	5.0	3	0	0	0	0	1	0	0	0	0	0	0	0	0	0	0	0
2020	Jets	15	8	42	22	20	6	16	2.0	7.0	5	0	0	0	0	2	1	1	0	2	0	0	0	0	0	0	0
2021	Jets	15	15	45	25	20	5	24	0.0	0.0	5	0	0	0	0	0	0	0	0	0	0	0	0	0	0	0	0
NFL TO	TALS	45	23	114	61	53	18	60	3.0	12.0	13	0	0	0	0	3	1	1	0	2	0	0	0	0	0	0	0

#### SINGLE-GAME HIGHS: DEFENSIVE

Total Tackles	7 vs. New England Patriots, Nov 09, 2020 6 at Los Angeles Chargers, Nov 22, 2020	Forced Fumbles Fumble Recoveries	1 vs. New England Patriots, Nov 09, 2020 1 vs. Cleveland Browns, Dec 27, 2020
Solo Tackles	4 vs. Tampa Bay Buccaneers, Jan 02, 2022 4 vs. Tennessee Titans, Oct 03, 2021 1 more at 4.	Tackles For Loss	2 vs. Tampa Bay Buccaneers, Jan 02, 2022 2 at Seattle Seahawks, Dec 13, 2020 1 more at 2.
Sacks	1.0 at Seattle Seahawks, Dec 13, 2020 1.0 vs. Miami Dolphins, Nov 29, 2020 1 more at 1.0.	Longest Opponent's Fumble Retu	<b>ırn</b> 2 vs. Cleveland Browns, Dec 27, 2020
Passes Defensed	1 vs. Las Vegas Raiders, Dec 06, 2020 1 vs. Denver Broncos, Oct 01, 2020 1 more at 1.		




## 2021 GAME-BY-GAME REGULAR-SEASON STATISTICS (JETS)

			TACKLES						INTERCEPTIONS								0. FUMB ST											
DATE	OPPONENT	P/S	TK	S	Α	SK	YDS	TFL	YDS	QBH	NO	YDS	LG	TD	PD	FF	FR	TD	YDS	ΤK	S.	A I	FF	FR	S	Α	W/L	SCORE
09/12	at Panthers	S	3	2	1	0.0	0.0	0	0	1	0	0	0	0	0	0	0	0	0	0	0	0	0	0	0	0	L	14-19
09/19	Patriots	S	1	0	1	0.0	0.0	0	0	0	0	0	0	0	0	0	0	0	0	0	0	0	0	0	0	0	L	6-25
09/26	at Broncos	S	4	1	3	0.0	0.0	0	0	0	0	0	0	0	0	0	0	0	0	0	0	0	0	0	0	0	L	0-26
10/03	Titans	S	5	4	1	0.0	0.0	0	0	0	0	0	0	0	0	0	0	0	0	0	0	0	0	0	0	0	W	27-24+
10/10	at Falcons	S	4	2	2	0.0	0.0	0	0	1	0	0	0	0	0	0	0	0	0	0	0	0	0	0	0	0	L	20-27
10/24	at Patriots	S	2	2	0	0.0	0.0	1	0	1	0	0	0	0	0	0	0	0	0	0	0	0	0	0	0	0	L	13-54
10/31	Bengals	S	2	1	1	0.0	0.0	1	0	1	0	0	0	0	0	0	0	0	0	0	0	0	0	0	0	0	w	34-31
11/04	at Colts	S	4	3	1	0.0	0.0	0	0	1	0	0	0	0	0	0	0	0	0	0	0	0	0	0	0	0	L	30-45
11/14	Bills	S	1	0	1	0.0	0.0	0	0	0	0	0	0	0	0	0	0	0	0	0	0	0	0	0	0	0	L	17-45
11/21	Dolphins	S	1	0	1	0.0	0.0	0	0	0	0	0	0	0	0	0	0	0	0	0	0	0	0	0	0	0	L	17-24
11/28	at Texans	S	2	1	1	0.0	0.0	0	0	0	0	0	0	0	0	0	0	0	0	0	0	0	0	0	0	0	W	21-14
12/05	Eagles	S	5	3	2	0.0	0.0	0	0	0	0	0	0	0	0	0	0	0	0	0	0	0	0	0	0	0	L	18-33
12/12	Saints	S	5	1	4	0.0	0.0	1	1	0	0	0	0	0	0	0	0	0	0	0	0	0	0	0	0	0	L	9-30
12/19	at Dolphins											DID	TOV	PLA'	Y												L	24-31
12/26	Jaguars											DID	ТОИ	PLA'	Y												W	26-21
01/02	Buccaneers	S	4	4	0	0.0	0.0	2	23	0	0	0	0	0	0	0	0	0	0	0	0	0	0	0	0	0	L	24-28
01/09	at Bills	S	2	1	1	0.0	0.0	0	0	0	0	0	0	0	0	0	0	0	0	0	0	0	0	0	0	0	L	10-27
2021 T	DTALS	15-15	45	25	20	0.0	0.0	5	24	5	0	0	0	0	0	0	0	0	0	0	0	0	0	0	0	0	4-13	

+ - Overtime





## NICK FORD 77

**POSITION: OFFENSIVE LINEMAN** HT: 6-5 WT: 310 DOB: 8-10-1999 **COLLEGE: UTAH** HOMETOWN: SAN PEDRO, CALIF. ACQ: FA-'22 EXP: R

@NickFord55 @nickford55 0

## **KEY TRANSACTIONS**

• Originally signed by Jacksonville as a rookie free agent on 5/2/22

#### COLLEGE

- Three-time All-Pac-12 offensive lineman, earning first-team in 2020 and 2021
  44 career games, 40 starts
  Started at center (15), right guard (13), left guard (9), right tackle (2) and left tackle (1) at Utah

## PERSONAL

- Played football and lettered in track and field at San Pedro HS in California
   His father played wide receiver at Cal from 1986-89
   Has two does a great date pared Clea and a Compan Shepard (Saint Pere)

• Ha	<ul> <li>His fattler played wide receiver at Catholin 1788-87</li> <li>Has two dogs, a great dane named Clea and a German Shepard/Saint Bernard mix named Groot</li> </ul>									
	NICK FORD'S COLLEGE STATISTICS									
DATE	TEAM	GP	GS							
2018	Utah	11	7							
2019	Utah	14	14							
2020	Utah	5	5							
2021	Utah	14	14							
COLLE	GE TOTALS	44	40							





# RUDY FORD 5

**POSITION: SAFETY** HT: 6-0 WT: 210 DOB: 1-11-1994 **COLLEGE: AUBURN** HOMETOWN: NEW HOPE, ALA. ACQ: UFA (PHI)-'21 EXP: 6th YEAR

@j2fordthree 0

# **KEY TRANSACTIONS**

- Originally drafted by Arizona in the sixth round (208th overall) of the 2017 Draft
   Traded to Philadelphia on 8/22/19
- Signed by Jacksonville as a free agent on 3/17/21

# PRO

# 2021 (Jaguars)

- Concluded his first season in Jacksonville with four starts in 15 games... Tallied 50 total tackles (37 solo) and three passes defensed
   12/5 at LAR: Started at safety and recorded six total tackles (three solo), including a 0.5 sack, marking the first sack of his career
   11/7 vs. BUF: Recorded the first interception of his career and finished his game with career highs in tackles (six) and passes defensed (three)... Ford's three passes defensed were the most by a Jaguars safety since S Jonathan Cyprien registered three passes defensed on Dec. 29, 2013

#### 2020 (Eagles)

- Saw action in eight games with one start in final regular season contest against Washington
  Recorded four total tackles (three solo) and 13 special teams tackles

# 2019 (Eagles)

- Appeared in 10 games in first season in Philadelphia mostly on special teams
- Finished the season with three total tackles (one solo) and five special teams tackles
- 11/17 vs. NE: Saw action at safety and recorded three total tackles (one solo)

# 2018 (Cardinals)

- Totaled four tackles on defense and eight stops on special teams in 13 games
  10/18 vs. DEN: Made his first-career start registering three tackles and one special teams tackle

# 2017 (Cardinals)

- Played on special teams in the first 10 games and totaled five special teams tackles before suffering a season-ending knee injury
- 9/10 at DET: Notched a special teams tackle in his NFL debut

#### COLLEGE

- In four seasons at Auburn, Ford appeared in 52 games (34 starts) and totaled 275 tackles, 1.5 sacks, 11.5 tackles for loss, five INTs, three forced fumbles and a fumble recovery
  Led the Tigers in tackles in both 2014 (93) and 2015 (118)

- Attended New Hope (Big Cove, Ala.) High School where he gained 1,669 yards and scored 27 TDs as a senior
  Class 3A first-team all-state selection, was also chosen to play in the Alabama-Mississippi All-Star game
  Named the top running back prospect in Alabama on Rivals.com
  Real first name is Johnathan, was given the nickname "Rudy" as a child by his uncle Phillip

					RUD	Y FOI	RD'S	NFL RE	GUL	AR SE/	ASON	DEFE	NSIVE	STA	tist	CS											
							TA	CKLES	;			11	ITERC	EPT	IONS	;		0. F	UME	3			ST			MIS	SC
DATE	TEAM	GP	GS	ΤK	S	Α	TFL	YDS	SK	YDS	QBH	NO	YDS	LG	TD	PD	FF	FR	TD	YDS	ΤK	S	Α	FF	FR	S	Α
2017	Cardinals	10	0	0	0	0	0	0	0.0	0.0	0	0	0	0	0	0	0	0	0	0	5	5	0	0	0	0	0
2018	Cardinals	13	1	3	1	2	0	0	0.0	0.0	0	0	0	0	0	0	0	0	0	0	6	6	0	0	0	0	0
2019	Eagles	10	0	2	1	1	0	0	0.0	0.0	0	0	0	0	0	0	0	0	0	0	4	2	2	0	0	0	0
2020	Eagles	8	1	4	3	1	1	1	0.0	0.0	0	0	0	0	0	0	0	0	0	0	11	10	1	0	0	0	0
2021	Jaguars	15	4	50	37	13	1	1	0.5	2.5	2	1	8	8	0	3	0	0	0	0	3	2	1	0	0	0	0
NFL TO	TALS	56	6	59	42	17	2	2	0.5	2.5	2	1	8	8	0	3	0	0	0	0	29	25	4	0	0	0	0

					R	UD\	/ FOR	D'S NF	L PO	STSEA	SON D	EFEN	SIVE S	TAT	STIC	S											
							T/	ACKLE	S				NTERC	EPT	IONS	;		0. F	UME	3			ST			MIS	SC
DATE	TEAM	GP	GS	ΤK	S	Α	TFL	YDS	SK	YDS	QBH	NO	YDS	LG	TD	PD	FF	FR	TD	YDS	ΤK	S	Α	FF	FR	S	Α
2019	Eagles	0	0	0	0	0	0	0	0.0	0.0	0	0	0	0	0	0	0	0	0	0	0	0	0	0	0	0	0
NFL TO	TALS	0	0	0	0	0	0	0	0.0	0.0	0	0	0	0	0	0	0	0	0	0	0	0	0	0	0	0	0



# SINGLE-GAME HIGHS: DEFENSIVE

Total Tackles	7 vs. Buffalo Bills, Nov 07, 2021 6 at Los Angeles Rams, Dec 05, 2021	Tackles For Loss	1 at Los Angeles Rams, Dec 05, 2021 1 at Dallas Cowboys, Dec 27, 2020
Solo Tackles	6 vs. Buffalo Bills, Nov 07, 2021 3 vs. Houston Texans, Dec 19, 2021	Interceptions Interception Return Yarc	1 vs. Buffalo Bills, Nov 07, 2021 Is 8 vs. Buffalo Bills, Nov 07, 2021
Sacks Passes Defensed	7 more at 3. 0.5 at Los Angeles Rams, Dec 05, 2021 3 vs. Buffalo Bills, Nov 07, 2021	Special Teams Tackles	3 at Washington Football Team, Sep 13, 2020 2 at New York Giants, Nov 15, 2020 4 more at 2.

						ТΔ	CKLE	8			IN	TERC	ЪT	IONS			0. F	IME	2			ST			MIS	C		
DATE	OPPONENT	P/S	ΤK	S	Α	SK	YDS	TFL	YDS	QBH		YDS					FR		YDS	ΤK			FF		S	A	W/L	SCORE
09/12	at Texans	Р	3	2	1	0.0	0.0	0	0	0	0	0	0	0	0	0	0	0	0	0	0	0	0	0	0	0	L	21-37
09/19	Broncos	Р	3	3	0	0.0	0.0	0	0	0	0	0	0	0	0	0	0	0	0	0	0	0	0	0	0	0	L	13-23
09/26	Cardinals	Р	3	3	0	0.0	0.0	0	0	0	0	0	0	0	0	0	0	0	0	0	0	0	0	0	0	0	L	19-31
09/30	at Bengals	Р	1	0	1	0.0	0.0	0	0	0	0	0	0	0	0	0	0	0	0	0	0	0	0	0	0	0	L	21-24
10/10	Titans	Р	0	0	0	0.0	0.0	0	0	0	0	0	0	0	0	0	0	0	0	0	0	0	0	0	0	0	L	19-37
10/17	Dolphins	Р	3	3	0	0.0	0.0	0	0	0	0	0	0	0	0	0	0	0	0	0	0	0	0	0	0	0	w	23-20
10/31	at Seahawks	Р	5	3	2	0.0	0.0	0	0	0	0	0	0	0	0	0	0	0	0	0	0	0	0	0	0	0	L	7-31
11/07	Bills	S	7	6	1	0.0	0.0	0	0	0	1	8	8	0	3	0	0	0	0	1	1	0	0	0	0	0	w	9-6
11/14	at Colts	S	4	3	1	0.0	0.0	0	0	0	0	0	0	0	0	0	0	0	0	0	0	0	0	0	0	0	L	17-23
11/21	49ers	Р	4	2	2	0.0	0.0	0	0	0	0	0	0	0	0	0	0	0	0	1	0	1	0	0	0	0	L	10-30
11/28	Falcons	Р	4	3	1	0.0	0.0	0	0	1	0	0	0	0	0	0	0	0	0	1	1	0	0	0	0	0	L	14-21
12/05	at Rams	S	6	3	3	0.5	2.5	1	1	1	0	0	0	0	0	0	0	0	0	0	0	0	0	0	0	0	L	7-37
12/12	at Titans	S	3	2	1	0.0	0.0	0	0	0	0	0	0	0	0	0	0	0	0	0	0	0	0	0	0	0	L	0-20
12/19	Texans	Р	3	3	0	0.0	0.0	0	0	0	0	0	0	0	0	0	0	0	0	0	0	0	0	0	0	0	L	16-30
12/26	at Jets	Р	1	1	0	0.0	0.0	0	0	0	0	0	0	0	0	0	0	0	0	0	0	0	0	0	0	0	L	21-26
01/02	at Patriots										F	ESER\	/E/0	COVI	D-19	7											L	10-50
01/09	Colts										R	ESER\	/E/(	COVII	D-19	7											w	26-11
2021 TC	OTALS	15-4	50	37	13	0.5	2.5	1	1	2	1	8	8	0	3	0	0	0	0	3	2	1	0	0	0	0	3-14	





LUKE FORTNER 79

HT: 6-4 WT: 307 DOB: 5-15-1998 HOMETOWN: SYLVANIA, OH

@lukefortner79 @lfort79 0

# KEY TRANSACTIONS

• Originally drafted by Jacksonville in the third round (65th overall) in the 2022 draft

#### COLLEGE

- Played in 55 career games with 36 consecutive starts

- Played in S5 Career games with S6 consecutive starts
  Elected as a team captain in his sixth season and finished as a Campbell trophy finalist
  In 2020, started in all 10 games he appeared in
  During his junior season in 2019, started 13 games at right guard
  In 2018 appeared in 11 of 13 games... Blocked for All-SEC and All-American running back, Benny Snell Jr., UK's all-time leading rusher and the first player in school history to rush for 1,000 yards in three straight seasons
  As a redshirt freshman in 2017, saw action in eight games

- Graduated from Kentucky in December of 2019 with a degree in mechanical engineering ... Completed his master's degree requirements in
- Graduated from Kentucky in December of 2019 with a degree in mechanical engineering ... Completed his master's degree requirements in aerospace engineering and will officially graduate in May of 2022
  Uncle, Don Svec, played football at Youngstown St.
  Along with other UK engineering students and a team of Toyota Manufacturing engineers, Fortner worked for months to help design, test and manufacture a specially-built push cart vehicle through a project called "Lift Them Up"... The push cart vehicle provided a Kentucky Children's Hospital patient the chance to both accompany the Wildcats on the Cat Walk and attend a game at Kroger Field
  His favorite athlete growing up was Cleveland Browns offensive lineman Joe Thomas

				LUKE FORTNER'S COLLEGE STATISTICS
DATE	TEAM	GP	GS	
2017	Kentucky	8	0	
2018	Kentucky	11	0	
2019	Kentucky	13	13	
2020	Kentucky	10	10	
2021	Kentucky	13	13	
COLLE	GE TOTALS	55	36	





**BENJIE FRANKLIN** 36

HT: 6-0 WT: 172 DOB: 10-22-1996 **COLLEGE: TARLETON STATE** HOMETOWN: HOUSTON, TEXAS

(O) @benjie.franklin

# KEY TRANSACTIONS

• Originally signed by Jacksonville as a rookie free agent on 5/2/22


#### COLLEGE

- Played two seasons at Navarro Junior College before transferring to Tarelton State
- As a junior in 2019, started all 12 games and finished the season with 38 tackles, including 31 solo, four interceptions and returned two for touchdowns, and seven passes defensed
  In 2020, finished the season with 29 tackles (20 solo), a fumble recovery, an interception, two blocked kicks and six pass breakups
  Played in nine games in 2021 and completed the season with 36 total tackles (32 solo), three INTs, nine passes defensed

- Graduated from Alief High School in Houston, Texas in 2016
- Letterman in football and basketball
- Has a dog named BJ
   His favorite athlete growing up was Deion Sanders

		BENJIE	FRANK	(LIN'S	COLLEG	E DEFE	ISIVE	STATISTICS								
				TA	CKLES					INTERC	EPTION	١S		FUM	IBLES	
DATE TEAM	GP	тк	S	Α	TFL	YDS	SK	YDS QBH	NO	YDS	LG	TD	PD	FF	FR Y	′DS
2019 Tarleton State	12	38	31	7	0	0	0	0 0	4	156	83	2	11	0	0	0
2020 Tarleton State	8	29	20	9	1.5	1	0	0 0	1	53	53	0	7	0	1	0
2021 Tarleton State	9	36	32	4	0	0	0	0 0	3	16	16	0	9	0	0	0
COLLEGE TOTALS	29	103	83	20	1.5	1	0	0 0	8	225	83	2	27	0	1	0





# ADAM GOTSIS 96

**POSITION: DEFENSIVE LINEMAN** HT: 6-4 WT: 290 DOB: 9-23-1992 **COLLEGE: GEORGIA TECH** HOMETOWN: MELBOURNE, AUSTRALIA ACQ: FA-'21 EXP: 6th YEAR

@gotsis96 @adamgotsis

# KEY TRANSACTIONS

- Originally drafted by Denver in the second round (63rd overall) of the 2016 NFL Draft
  Signed by Jacksonville on 8/2/20
  Re-signed by Jacksonville on 5/4/22

#### PRO

# 2021 (Jaguars)

- Finished the season with three starts in 16 games... Posted 27 total tackles (20 solo), 3.0 sacks, and seven QB hits
  1/9 vs. IND: Saw action along the defensive line and posted four solo tackles, including 1.0 sack
  9/19 vs. DEN: Saw action along the defensive line and recorded two total tackles (two solo) including 1.0 sack, and two QB hits

#### 2020 (Jaguars)

- Saw action in all 16 games, starting 13... Totaled 37 tackles (18 solo), four tackles for loss, three passes defensed and one forced fumble
   10/18 vs. DET: Started at defensive end and posted two tackles, including one tackle for loss and one pass defensed
   12/13 vs. TEN: Made his 40th career start at defensive end, assisting on three tackles and notching one tackle for loss

#### 2019 (Broncos)

Appeared in nine games with three starts before missing the last three contests due to a knee injury

#### 2018 (Broncos)

- Played in all 16 games and registered 38 tackles (25 solo), six passes defensed and 3.0 sacks
- 12/15 vs. CLE: Tied a career high with six tackles, including a strip sack and a fourth-down tackle for loss in the fourth quarter

# 2017 (Broncos)

• Totaled 41 tackles (28 solo), four passes defensed and 2.0 sacks

#### 2016 (Broncos)

Tallied 14 tackles (five solo), one pass defensed and one fumble recovery in his rookie season

#### COLLEGE

- Appeared in 48 games (37 starts), totaling 110 tackles (69 solo), 12.5 sacks, two INTs, two fumble recoveries and four blocked kicks
   Named to the All-ACC Second Team by both the media and coaches as a junior

- Attended Kew High School in Abbotsford, Victoria, Australia
- Competed in Australian Rules Football for eight years before playing American Rules Football in the Gridiron Victoria (club league with 13
- teams across the state of Victoria) for the Monash Warriors in Melbourne
- Became the highest-drafted Australian-born player in NFL history

				A	DAM (	GOTS	IS' N	FL REG	GULA	R SEAS	SON DE	FEN	SIVE S	TAT	ISTIL	S											
							TAC	KLES				11	ITERC	EPT	ION	5		0. F	UMB	}			ST			MIS	C
DATE	TEAM	GP	GS	TK	S	Α	TFL	YDS	SK	YDS	QBH	NO	YDS	LG	TD	PD	H	FR	TD	YDS	ΤK	S	Α	FF	FR	S	Α
2016	Broncos	16	0	14	5	9	0	0	0.0	0.0	3	0	0	0	0	1	0	1	0	0	0	0	0	0	0	0	0
2017	Broncos	16	13	41	28	13	4	10	2.0	4.0	5	0	0	0	0	4	0	1	0	0	0	0	0	0	0	0	0
2018	Broncos	16	12	38	25	13	4	16	3.0	17.0	7	0	0	0	0	6	2	1	0	0	0	0	0	0	0	0	0
2019	Broncos	9	3	16	11	5	1	2	0.0	0.0	0	0	0	0	0	2	0	0	0	0	0	0	0	0	0	0	0
2020	Jaguars	16	14	37	18	19	4	12	0.0	0.0	3	0	0	0	0	3	1	0	0	0	0	0	0	0	0	0	0
2021	Jaguars	16	3	27	20	7	6	24	3.0	17.0	7	0	0	0	0	0	0	0	0	0	0	0	0	0	0	0	0
NFL TO	TALS	89	45	173	107	66	19	64	8.0	38.0	25	0	0	0	0	16	3	3	0	0	0	0	0	0	0	0	0




# SINGLE-GAME HIGHS: DEFENSIVE

Total Tackles	6 vs. Cleveland Browns, Dec 15, 2018 6 at Indianapolis Colts, Dec 14, 2017	Forced Fumbles	1 at Baltimore Ravens, Dec 20, 2020 1 vs. Cleveland Browns, Dec 15, 2018
Solo Tackles	5 vs. Cleveland Browns, Dec 15, 2018 5 vs. Los Angeles Chargers, Sep 11, 2017	Fumble Recoveries	1 more at 1. 1 at New York Jets, Oct 07, 2018
Sacks	1.0 vs. Indianapolis Colts, Jan 09, 2022 1.0 at Cincinnati Bengals, Sep 30, 2021		1 vs. New York Jets, Dec 10, 2017 1 more at 1.
Passes Defensed	6 more at 1.0. 2 vs. Seattle Seahawks, Sep 09, 2018 2 vs. Cincinnati Bengals, Nov 19, 2017	Tackles For Loss	1 vs. Indianapolis Colts, Jan 09, 2022 1 at Los Angeles Rams, Dec 05, 2021 17 more at 1.

						ΤA	CKLE	S			INT	ERCE	EPTI	ONS			0. Fl	JMB			5	ST			MIS	С		
DATE	OPPONENT	P/S	ΤK	S	Α	SK	YDS	TFL	YDS	QBH	NO	YDS	LG	TD	PD	FF	FR	TD	YDS	ΤK	S	Α	FF	FR	S	Α	W/L	SCORE
09/12	at Texans											IN	ACT	IVE													L	21-37
09/19	Broncos	Р	2	2	0	1.0	9.0	1	9	2	0	0	0	0	0	0	0	0	0	0	0	0	0	0	0	0	L	13-23
09/26	Cardinals	S	4	2	2	0.0	0.0	1	3	0	0	0	0	0	0	0	0	0	0	0	0	0	0	0	0	0	L	19-31
09/30	at Bengals	S	3	2	1	1.0	6.0	1	6	1	0	0	0	0	0	0	0	0	0	0	0	0	0	0	0	0	L	21-24
10/10	Titans	S	1	1	0	0.0	0.0	0	0	0	0	0	0	0	0	0	0	0	0	0	0	0	0	0	0	0	L	19-37
10/17	Dolphins	Р	0	0	0	0.0	0.0	0	0	0	0	0	0	0	0	0	0	0	0	0	0	0	0	0	0	0	W	23-20
10/31	at Seahawks	Р	0	0	0	0.0	0.0	0	0	0	0	0	0	0	0	0	0	0	0	0	0	0	0	0	0	0	L	7-31
11/07	Bills	Р	0	0	0	0.0	0.0	0	0	1	0	0	0	0	0	0	0	0	0	0	0	0	0	0	0	0	W	9-6
11/14	at Colts	Р	2	2	0	0.0	0.0	0	0	1	0	0	0	0	0	0	0	0	0	0	0	0	0	0	0	0	L	17-23
11/21	49ers	Р	0	0	0	0.0	0.0	0	0	0	0	0	0	0	0	0	0	0	0	0	0	0	0	0	0	0	L	10-30
11/28	Falcons	Р	3	2	1	0.0	0.0	1	2	0	0	0	0	0	0	0	0	0	0	0	0	0	0	0	0	0	L	14-21
12/05	at Rams	Р	2	1	1	0.0	0.0	1	2	0	0	0	0	0	0	0	0	0	0	0	0	0	0	0	0	0	L	7-37
12/12	at Titans	Р	1	0	1	0.0	0.0	0	0	1	0	0	0	0	0	0	0	0	0	0	0	0	0	0	0	0	L	0-20
12/19	Texans	Р	2	2	0	0.0	0.0	0	0	0	0	0	0	0	0	0	0	0	0	0	0	0	0	0	0	0	L	16-30
12/26	at Jets	Р	1	1	0	0.0	0.0	0	0	0	0	0	0	0	0	0	0	0	0	0	0	0	0	0	0	0	L	21-26
01/02	at Patriots	Р	2	1	1	0.0	0.0	0	0	0	0	0	0	0	0	0	0	0	0	0	0	0	0	0	0	0	L	10-50
01/09	Colts	Р	4	4	0	1.0	2.0	1	2	1	0	0	0	0	0	0	0	0	0	0	0	0	0	0	0	0	w	26-11
2021 T	DTALS	16-3	27	20	7	3.0	17.0	6	24	7	0	0	0	0	0	0	0	0	0	0	0	0	0	0	0	0	3-14	





# SHAQUILL GRIFFIN 26

**POSITION: CORNERBACK** HT: 6-0 WT: 200 DOB: 7-20-1995 **COLLEGE: CENTRAL FLORIDA** HOMETOWN: ST. PETERSBURG, FLA. ACQ: UFA (SEA)-'21 EXP: 6th YEAR

@ShaquillG @shaquillg 0

# KEY TRANSACTIONS

- Originally drafted by Seattle in the third round (90th overall) of the 2017 draft
   Signed by Jacksonville as an unrestricted free agent on 3/16/21

# PRO

# 2021 (Jaguars)

- Voted a team captain for the 2021 season
- Finished his first season with the Jaguars with 49 total tackles (36 solo), seven passes defensed, and one forced fumble in 14 games (all starts)
- 9/19 vs. DEN: Started at left cornerback in home Jaguars debut... Recorded five total tackles (three solo) and one pass defensed 9/12 at HOU: Started at left cornerback in Jaguars debut... Had four total tackles (three solo) and one pass defensed

# 2020 (Seahawks)

- Played and started in 12 games... Recorded 63 total tackles and a career-high three interceptions
  09/27 vs. DAL: Hauled in first interception of the season
  10/04 at MIA: Had an interception in back-to-back games for the first time in his career
  12/20 at WAS: Recorded third INT of the season, a single-season career high

# 2019 (Seahawks)

- Was named to his first Pro Bowl as an injury replacement
- Started 14 games and had a career-high 65 total tackles and 13 passes defensed

# 2018 (Seahawks)

- Started in all 16 games
- Finished the season with 62 total tackles, 8 passes defensed and 2 interceptions

# 2017 (Seahawks)

- Started 11 of 15 games played in his rookie season
- 12/31 vs. ARI: Recorded his first career interception

# COLLEGE

- In four seasons, Griffin played in 46 career games and totaled 125 tackles, 36 passes defended and seven interceptions
- He also ran two picks back for touchdowns and blocked one kick as a Knight

# PERSONAL

Attended the 2022 DUUUVAL draft party at Daily's Place as a player panelist
With twin brother, Shaquem, started their own track club in St. Petersburg
Played little league football with Jaguars teammate Rayshawn Jenkins

- Was born a minute before Shaquem, with whom he played with at Central Florida

				SHAC	QUILL	GRIF	FIN'S	NFL I	REGU	LAR SI	EASON	DEF	ENSIV	E ST	ATIS	TICS											
							TAC	KLES				Π	NTERC	EPT	10NS	5		0. FI	UME	}			ST			MIS	SC
DATE	TEAM	GP	GS	TK	S	Α	TFL	YDS	SK	YDS	QBH	NO	YDS	LG	TD	PD	FF	FR	TD	YDS	ΤK	S	Α	FF	FR	S	Α
2017	Seahawks	15	11	58	50	8	2	7	1.0	5.0	1	1	0	0	0	15	0	0	0	0	1	0	1	0	0	0	0
2018	Seahawks	16	16	62	55	7	3	6	0.0	0.0	0	2	8	8	0	8	0	0	0	0	0	0	0	0	0	0	0
2019	Seahawks	14	14	65	45	20	2	2	0.0	0.0	0	0	0	0	0	13	0	0	0	0	0	0	0	0	0	0	0
2020	Seahawks	12	12	63	53	10	2	2	0.0	0.0	0	3	20	16	0	12	0	0	0	0	0	0	0	0	0	0	0
2021	Jaguars	14	14	49	36	13	0	0	0.0	0.0	2	0	0	0	0	7	1	0	0	0	0	0	0	0	0	0	0
NFL TO	TALS	71	67	297	239	58	9	17	1.0	5.0	3	6	28	16	0	55	1	0	0	0	1	0	1	0	0	0	0

				S	HAQ	UIL	. GRIF	FIN'S	NFL F	POSTS	EASON	DEF	ENSIV	E ST/	ATISI	IICS											
			· · · ·				TA	CKLE	5		·	Π	NTERC	EPT	ONS			0. F	UME	3			ST		i i	MIS	C
DATE	TEAM	GP	GS	ΤК	S	Α	TFL	YDS	SK	YDS	QBH	NO	YDS	LG	TD	PD	FF	FR	TD	YDS	ΤK	S	Α	FF	FR	S	Α
2018	Seahawks	1	1	4	4	0	0	0	0.0	0.0	0	0	0	0	0	2	0	0	0	0	0	0	0	0	0	0	0
2019	Seahawks	2	2	7	5	2	0	0	0.0	0.0	0	0	0	0	0	1	0	0	0	0	0	0	0	0	0	0	0
2020	Seahawks	1	1	1	1	0	0	0	0.0	0.0	0	0	0	0	0	0	0	0	0	0	0	0	0	0	0	0	0
NFL TO	TALS	4	4	12	10	2	0	0	0.0	0.0	0	0	0	0	0	3	0	0	0	0	0	0	0	0	0	0	0



# SINGLE-GAME HIGHS: DEFENSIVE

Total Tackles	11 vs. Dallas Cowboys, Sep 27, 2020 10 at Green Bay Packers, Sep 10, 2017	Tackles For Loss	1 vs. Los Angeles Rams, Dec 27, 2020 1 vs. New York Giants, Dec 06, 2020
Solo Tackles	11 vs. Dallas Cowboys, Sep 27, 2020 10 at Green Bay Packers, Sep 10, 2017	Interceptions	7 more at 1.
Sacks Passes Defense	1.0 at Dallas Cowboys, Dec 24, 2017	interceptions	2 at Chicago Bears, Sep 17, 2018 1 at Washington Football Team, Dec 20, 2020 3 more at 1.
	3 at Cleveland Browns, Oct 13, 2019 2 more at 3.	Interception Return Yar	rds 16 at Miami Dolphins, Oct 04, 2020 8 at Chicago Bears, Sep 17, 2018
Forced Fumbles	1 vs. Buffalo Bills, Nov 07, 2021	Special Teams Tackles	1 at Tennessee Titans, Sep 24, 2017
	SINGLE-GAME HIGH	S - POSTSEASON: DEFENSIVE	
Total Tackles	4 at Philadelphia Eagles, Jan 05, 2020 4 at Dallas Cowboys, Jan 05, 2019		at Dallas Cowboys, Jan 05, 2019 at Green Bay Packers, Jan 12, 2020
Solo Tackles	4 at Dallas Cowboys, Jan 05, 2019 3 at Green Bay Packers, Jan 12, 2020		

									UNITE	. NEOU		ULAU																
						TA	CKLE	S			IN	ITERC	EPT	ONS			0. F	UMB	3			ST			MIS	С		
DATE	OPPONENT	P/S	TK	S	Α	SK	YDS	TFL	YDS	QBH	NO	YDS	LG	TD	PD	FF	FR	TD	YDS	ΤК	S	Α	FF	FR	S	Α	W/L	SCORE
09/12	at Texans	S	4	3	1	0.0	0.0	0	0	0	0	0	0	0	1	0	0	0	0	0	0	0	0	0	0	0	L	21-37
09/19	Broncos	S	5	3	2	0.0	0.0	0	0	0	0	0	0	0	1	0	0	0	0	0	0	0	0	0	0	0	L	13-23
09/26	Cardinals	S	6	5	1	0.0	0.0	0	0	0	0	0	0	0	0	0	0	0	0	0	0	0	0	0	0	0	L	19-31
09/30	at Bengals	S	4	4	0	0.0	0.0	0	0	0	0	0	0	0	1	0	0	0	0	0	0	0	0	0	0	0	L	21-24
10/10	Titans	S	3	2	1	0.0	0.0	0	0	0	0	0	0	0	1	0	0	0	0	0	0	0	0	0	0	0	L	19-37
10/17	Dolphins	S	4	4	0	0.0	0.0	0	0	0	0	0	0	0	0	0	0	0	0	0	0	0	0	0	0	0	w	23-20
10/31	at Seahawks	S	3	1	2	0.0	0.0	0	0	0	0	0	0	0	0	0	0	0	0	0	0	0	0	0	0	0	L	7-31
11/07	Bills	S	3	2	1	0.0	0.0	0	0	0	0	0	0	0	0	1	0	0	0	0	0	0	0	0	0	0	w	9-6
11/14	at Colts	S	3	3	0	0.0	0.0	0	0	0	0	0	0	0	1	0	0	0	0	0	0	0	0	0	0	0	L	17-23
11/21	49ers	S	1	0	1	0.0	0.0	0	0	1	0	0	0	0	0	0	0	0	0	0	0	0	0	0	0	0	L	10-30
11/28	Falcons											IN	АСТ	IVE													L	14-21
12/05	at Rams											IN	ACT	IVE													L	7-37
12/12	at Titans	S	4	4	0	0.0	0.0	0	0	1	0	0	0	0	0	0	0	0	0	0	0	0	0	0	0	0	L	0-20
12/19	Texans	S	5	4	1	0.0	0.0	0	0	0	0	0	0	0	0	0	0	0	0	0	0	0	0	0	0	0	L	16-30
12/26	at Jets	S	0	0	0	0.0	0.0	0	0	0	0	0	0	0	1	0	0	0	0	0	0	0	0	0	0	0	L	21-26
01/02	at Patriots										R	ESER\	/E/C	OVIE	)-19	7											L	10-50
01/09	Colts	S	4	1	3	0.0	0.0	0	0	0	0	0	0	0	1	0	0	0	0	0	0	0	0	0	0	0	w	26-11
2021 TC	TALS	14-14	49	36	13	0.0	0.0	0	0	2	0	0	0	0	7	1	0	0	0	0	0	0	0	0	0	0	3-14	





# **KEY TRANSACTIONS**

• Originally drafted by Jacksonville in the third round (73rd overall) of the 2020 draft

PRO

#### 2021 (Jaguars)

- Finished the season with 46 total tackles (26 solo) including two tackles for loss and two passes defensed in 16 games (eight starts)
   12/19 vs. HOU: Started at defensive tackle and recorded three solo tackles, including one tackle for loss, and one pass defensed
   10/10 vs. TEN: Started at defensive tackle and tied for a team-high seven total tackles (five solo) and one pass defensed

#### 2020 (Jaguars)

- Saw action in 11 games during his rookie campaign, starting five, and totaled 30 tackles (14 solo), 1.0 sack, one fumble recovery, one pass defense and one tackle for loss... Placed on injured reserve on Dec. 5 with a knee injury **10/4 at CIN:** Saw action at defensive tackle and collected a career-high five tackles
- 10/25 at LAC: Started at defensive end and posted a career-high eight tackles, including one tackle for loss, and two guarterback hits

# **COLLEGE**

- Played in 54 games with 17 starts during four seasons in Columbus, accumulating 21 tackles for loss and 7.0 sacks
- Competed at the 2020 Senior Bowl
- Posted 33 reps on the bench press at the 2020 Combine, the most of any defensive lineman

#### PERSONAL

Named First-Team Associated Press All-State in 2014 after a 67-tackle, 13-tackle-for-loss season while helping Pickerington to an 11-1 record and into the second round of the state playoffs
 Named the Ohio Capital Conference's Ohio Division Player of the Year and Division I Central District Player of the Year as a senior

- Son of Sabrina and Damian Hamilton
  Younger brother, Ty, will be a junior at Ohio State this year
  Has one dog named Charlie

				DA	VON	HAN	ILTON	'S NFI	. REG	ULAR	SEASO	N DE	FENSI	/E S	TATI	STIC	S										
							TA	CKLE	S			I	NTERC	EPT	IONS	;		0. F	UMB	}			ST			MI	SC
DATE	TEAM	GP	GS	ТК	S	Α	TFL	YDS	SK	YDS	QBH	NO	YDS	LG	TD	PD	FF	FR	TD	YDS	ΤK	S	Α	FF	FR	S	Α
2020	Jaguars	11	6	30	14	16	2	11	1.0	10.0	5	0	0	0	0	1	0	1	0	0	0	0	0	0	0	0	0
2021	Jaguars	16	8	46	26	20	2	13	1.0	12.0	2	0	0	0	0	2	0	1	0	0	0	0	0	0	0	0	0
NFL TO	TALS	27	14	76	40	36	4	24	2.0	22.0	7	0	0	0	0	3	0	2	0	0	0	0	0	0	0	0	0

# SINGLE-GAME HIGHS: DEFENSIVE

Total Tackles	8 at Los Angeles Chargers, Oct 25, 2020	Passes Defensed	1 vs. Houston Texans, Dec 19, 2021
	7 vs. Tennessee Titans, Oct 10, 2021		1 vs. Tennessee Titans, Oct 10, 2021
Solo Tackles	4 at New England Patriots, Jan 02, 2022		1 more at 1.
	4 vs. Tennessee Titans, Oct 10, 2021	Fumble Recoveries	1 vs. Indianapolis Colts, Jan 09, 2022
	2 more at 4.		1 vs. Houston Texans, Nov 08, 2020
Sacks	1.0 at Indianapolis Colts, Nov 14, 2021	Tackles For Loss	1 vs. Houston Texans, Dec 19, 2021
	1.0 at Green Bay Packers, Nov 15, 2020		1 at Indianapolis Colts, Nov 14, 2021
			2 more at 1.



						TA	CKLES	5			IN	TERC	EPT	IONS			0. F	UMB	}			ST			MIS	SC		
DATE	OPPONENT	P/S	ΤK	S	Α	SK	YDS	TFL	YDS	QBH	NO	YDS	LG	TD	PD	FF	FR	TD	YDS	ΤK	S	A	FF	FR	S	Α	W/L	SCORE
09/12	at Texans	S	4	0	4	0.0	0.0	0	0	0	0	0	0	0	0	0	0	0	0	0	0	0	0	0	0	0	L	21-37
09/19	Broncos	Р	5	3	2	0.0	0.0	0	0	0	0	0	0	0	0	0	0	0	0	0	0	0	0	0	0	0	L	13-23
09/26	Cardinals	S	1	0	1	0.0	0.0	0	0	0	0	0	0	0	0	0	0	0	0	0	0	0	0	0	0	0	L	19-31
09/30	at Bengals	Р	3	2	1	0.0	0.0	0	0	0	0	0	0	0	0	0	0	0	0	0	0	0	0	0	0	0	L	21-24
10/10	Titans	S	7	4	3	0.0	0.0	0	0	0	0	0	0	0	1	0	0	0	0	0	0	0	0	0	0	0	L	19-37
10/17	Dolphins	Р	0	0	0	0.0	0.0	0	0	0	0	0	0	0	0	0	0	0	0	0	0	0	0	0	0	0	W	23-20
10/31	at Seahawks	S	1	0	1	0.0	0.0	0	0	0	0	0	0	0	0	0	0	0	0	0	0	0	0	0	0	0	L	7-31
11/07	Bills	Р	1	0	1	0.0	0.0	0	0	0	0	0	0	0	0	0	0	0	0	0	0	0	0	0	0	0	W	9-6
11/14	at Colts	Р	2	2	0	1.0	12.0	1	12	1	0	0	0	0	0	0	0	0	0	0	0	0	0	0	0	0	L	17-23
11/21	49ers	S	2	0	2	0.0	0.0	0	0	0	0	0	0	0	0	0	0	0	0	0	0	0	0	0	0	0	L	10-30
11/28	Falcons	S	0	0	0	0.0	0.0	0	0	1	0	0	0	0	0	0	0	0	0	0	0	0	0	0	0	0	L	14-21
12/05	at Rams									,		IN	ACT	IVE													L	7-37
12/12	at Titans	Р	4	3	1	0.0	0.0	0	0	0	0	0	0	0	0	0	0	0	0	0	0	0	0	0	0	0	L	0-20
12/19	Texans	S	3	3	0	0.0	0.0	1	1	0	0	0	0	0	1	0	0	0	0	0	0	0	0	0	0	0	L	16-30
12/26	at Jets	S	6	3	3	0.0	0.0	0	0	0	0	0	0	0	0	0	0	0	0	0	0	0	0	0	0	0	L	21-26
01/02	at Patriots	Р	5	4	1	0.0	0.0	0	0	0	0	0	0	0	0	0	0	0	0	0	0	0	0	0	0	0	L	10-50
01/09	Colts	Р	2	2	0	0.0	0.0	0	0	0	0	0	0	0	0	0	1	0	0	0	0	0	0	0	0	0	W	26-11
2021 TC	DTALS	16-8	46	26	20	1.0	12.0	2	13	2	0	0	0	0	2	0	1	0	0	0	0	0	0	0	0	0	3-14	





# TRE HERNDON 37

**POSITION: CORNERBACK** HT: 5-11 WT: 190 DOB: 3-5-1996 **COLLEGE: VANDERBILT** HOMETOWN: CHATTANOOGA, TENN. ACQ: FA-'18 EXP: 5th YEAR

**KEY TRANSACTIONS** 

Originally signed by Jacksonville as an undrafted rookie on 4/30/18

PRO

#### 2021 (Jaguars)

- Appeared in nine games making three starts... Had 17 total tackles inclduing one tackle for loss
  10/17 vs. MIA: Started at nickel cornerback and recorded five total tackles (three solo), including one tackle for loss
  9/30 at CIN: Started at nickel in his first game of the 2021 season... Recorded five solo tackles

#### 2020 (Jaguars)

• Saw action in all 16 games on the year, starting in 12... Amassed a career-high 76 tackles (64 solo), five passes defensed and 1.0 sack

@ 423hern

@423hern\_

- 11/22 vs. PIT: Started at cornerback and notched a season-high seven tackles and one pass defensed
- 12/13 vs. TEN: Started at cornerback, tying a career-best nine tackles (seven solo) and notched one pass defensed

#### 2019 (Jaguars)

- Appeared in all 16 games, making 14 starts and led the team in both passes defensed (13) and INTs (three)... Also amassed 54 tackles (41)
- solo) 9/15 at HOU: Recorded his first career start at cornerback, registering four tackles (three solo) and one pass defensed 9/15 at HOU: Recorded his first career start at cornerback, registering four tackles (three solo) and one pass defensed
- 12/22 at ATL: Started and posted three solo tackles, two passes defensed and one INT

#### 2018 (Jaguars)

- Tallied seven tackles (six solo) in 11 appearances
- 9/9 at NYG: Saw action on special teams and recorded one special teams tackle in his NFL debut

#### COLLEGE

- Played both outside cornerback and nickel back for the Commodores
- Appeared in 48 career games with 36 starts and totaled 126 tackles (93 solo), 25 passes defensed, 2.5 tackles for a loss, 2.0 sacks and two INTs
- Started 29 consecutive games starting his sophomore to senior season

- Three-year starter at East Hamilton (Chattanooga, Tenn.) High School where he helped the Hurricanes to a 10-3 record and 5A state playoffs in his senior year
- Named to Chattanooga Times-Free Press' "Best of Preps Team" and sportswriters' first-team all-state squad First football player from East Hamilton High School to sign a SEC scholarship Engaged to his fiancé, Treyleana, on July 17, 2021 Son of Sabrina and Willie Herndon Jr.

- ٠
- Has two dogs, a hound mix named Rambo and an American bull dog named Ali .
- Herndon, along with his fiancé, Treyleana, donated 10,000 meals to Feeding Northeast Florida to those in need during COVID-19
   Has a strong passion for real estate investment

				TR	E HER	NDO	N'S N	FL RE	GUL/	R SE/	SON D	EFEN	SIVE	STA	ilsti	CS											
							TAC	KLES				١N	ITERC	EPT	10NS	5		0. F	υмв	}			ST			MIS	SC
DATE	TEAM	GP	GS	ΤK	S	Α	TFL	YDS	SK	YDS	QBH	NO	YDS	LG	TD	PD	FF	FR	TD	YDS	ΤK	S	Α	FF	FR	S	Α
2018	Jaguars	11	0	7	6	1	0	0	0.0	0.0	0	0	0	0	0	0	0	0	0	0	6	4	2	0	0	0	0
2019	Jaguars	16	14	54	41	13	1	5	0.0	0.0	0	3	0	0	0	13	0	0	0	0	1	1	0	0	0	0	0
2020	Jaguars	16	12	76	64	12	4	16	1.0	8.0	2	0	0	0	0	5	0	0	0	0	0	0	0	0	0	0	0
2021	Jaguars	9	3	17	12	5	1	0	0.0	0.0	0	0	0	0	0	0	0	0	0	0	0	0	0	0	0	0	0
NFL TO	TALS	52	29	154	123	31	6	21	1.0	8.0	2	3	0	0	0	18	0	0	0	0	7	5	2	0	0	0	0




# SINGLE-GAME HIGHS: DEFENSIVE

Total Tackles	9 vs. Tennessee Titans, Dec 13, 2020 9 at Minnesota Vikings, Dec 06, 2020 1 more at 9.	Tackles For Loss	2 vs. Houston Texans, Nov 08, 2020 1 vs. Miami Dolphins, Oct 17, 2021 3 more at 1.
Solo Tackles	8 at Minnesota Vikings, Dec 06, 2020 7 at Indianapolis Colts, Jan 03, 2021 2 more at 7.	Interceptions Special Teams Tackles	2 vs. New York Jets, Oct 27, 2019 1 at Atlanta Falcons, Dec 22, 2019 2 vs. Tennessee Titans, Sep 23, 2018
Sacks Passes Defensed	1.0 vs. Houston Texans, Nov 08, 2020 2 at Atlanta Falcons, Dec 22, 2019 2 at Indianapolis Colts, Nov 17, 2019 2 more at 2.	·	1 vs. New York Jets, Oct 27, 2019 4 more at 1.

						TA	CKLE	S			INT	ERCI	PTI	ONS		0	). Fl	JMB			5	SΤ			MIS	C		
DATE	OPPONENT	P/S	ΤK	S	Α	SK	YDS	TFL	YDS	QBH	NO '	YDS	LG	TD I	PD	FF	FR	TD `	YDS	ΤK	S	A	FF	FR	S	Α	W/L	SCORE
09/12	at Texans											IN	ACT	IVE													L	21-37
09/19	Broncos											IN	ACT	IVE													L	13-23
09/26	Cardinals											IN	ACT	IVE													L	19-31
09/30	at Bengals	S	5	5	0	0.0	0.0	0	0	0	0	0	0	0	0	0	0	0	0	0	0	0	0	0	0	0	L	21-24
10/10	Titans	Р	3	2	1	0.0	0.0	0	0	0	0	0	0	0	0	0	0	0	0	0	0	0	0	0	0	0	L	19-37
10/17	Dolphins	S	5	3	2	0.0	0.0	1	0	0	0	0	0	0	0	0	0	0	0	0	0	0	0	0	0	0	W	23-20
10/31	at Seahawks	Р	0	0	0	0.0	0.0	0	0	0	0	0	0	0	0	0	0	0	0	0	0	0	0	0	0	0	L	7-31
11/07	Bills											IN	ACT	IVE													W	9-6
11/14	at Colts											IN	ACT	IVE													L	17-23
11/21	49ers											IN	ACT	IVE													L	10-30
11/28	Falcons	Р	0	0	0	0.0	0.0	0	0	0	0	0	0	0	0	0	0	0	0	0	0	0	0	0	0	0	L	14-21
12/05	at Rams	Р	0	0	0	0.0	0.0	0	0	0	0	0	0	0	0	0	0	0	0	0	0	0	0	0	0	0	L	7-37
12/12	at Titans											IN	ACT	IVE													L	0-20
12/19	Texans	Р	0	0	0	0.0	0.0	0	0	0	0	0	0	0	0	0	0	0	0	0	0	0	0	0	0	0	L	16-30
12/26	at Jets									D	ID NO	)T PL	AY (	NON-	INJ	URY)	)										L	21-26
01/02	at Patriots	S	1	0	1	0.0	0.0	0	0	0	0	0	0	0	0	0	0	0	0	0	0	0	0	0	0	0	L	10-50
01/09	Colts	Р	3	2	1	0.0	0.0	0	0	0	0	0	0	0	0	0	0	0	0	0	0	0	0	0	0	0	W	26-11
2021 T	DTALS	9-3	17	12	5	0.0	0.0	1	0	0	0	0	0	0	0	0	0	0	0	0	0	0	0	0	0	0	3-14	





**RAYSHAWN JENKINS** 2 **POSITION: SAFETY** 

HT: 6-1 WT: 200 DOB: 1-25-1994 COLLEGE: MIAMI (FLA.) HOMETOWN: ST. PETERSBURG, FLA. ACQ: UFA (LAC)-'21 EXP: 6th YEAR

Jenkz\_26

@jenkz\_26

# **KEY TRANSACTIONS**

- Originally drafted by the Los Angeles Chargers in the fourth round (117th overall) of the 2017 draft
   Signed by Jacksonville as an unrestricted free agent on 3/15/21

# PRO

# 2021 (Jaguars)

- Voted a team captain for the 2021 season
- Started in 14 games and tallied 66 tackles (49 solo), including one tackle for loss and recorded three passes defensed 11/14 at IND: Started at safety and recorded six total tackles (four solo) and one special teams tackle
- 9/12 at HOU: Started at safety and had six solo tackles, one tackle for loss, one pass defensed and one QB hit in his Jaguars debut

#### 2020 (Chargersn

• Played and started in 15 games... Had a career-high 84 tackles (58 solo), four tackles for loss and two interceptions... Also had 1.0 sack and tied a career high with four passes defensed

# 2019 (Chargers)

- Started all 16 games at safety, registering 52 tackles (34 solo) and two tackles for loss
  Recorded three INTs and four passes defensed on the year... Had three tackles on special teams

#### 2018 (Chargers)

- Appeared in 15 contests with one start at safety
- Posted 13 tackles (eight solo)... Recorded a half-sack, the first of his career, and 1.5 tackles for loss... Registered 10 tackles on special teams
- Started both postseason games at safety, recording 12 tackles (eight solo)... Added a special teams tackle

#### 2017 (Chargers)

- Played in 15 games, missing one with a concussion
- Totaled five tackles (four solo), a pass defensed and 11 tackles on special teams, pinning the opponent inside their own 20 four times

#### COLLEGE

- Played four seasons (2012-13, '15-16) at Miami with a medical redshirt in 2014, appearing in 49 career games with 33 starts
- Finished with 201 tackles, including eight tackles for loss and 1.5 sacks
- Posted nine INTs, 28 passes defensed and a fumble recovery
- Earned honorable mention All-Atlantic Coast Conference as a senior when he ranked third on the team with 76 tackles (56 solo) while ٠ leading the team with two INTs.

- Attended the 2022 DUUUVAL draft party at Daily's Place as a player panelist
- ٠
- Played youth football with teammate Shaquill Griffin .

- Earned a degree in criminology with a minor in sports administration from Miami Played quarterback, wide receiver, running back and defensive back at Admiral Farragut Academy in St. Petersburg, Fla. Also ran track as was named the school's Athlete of the Year after winning the 1A state title in the 110-meter hurdles and finishing second in the 300-meter hurdles
- Lettered four years in football and three in track & field

								NLUI	ULAN S	9E/49U	N UE	FENSI	VE O	IAH	մՈՐ	2										
						TAC	KLES				IN	ITERC	EPT	IONS	;		0. FI	JMB			5	ST			MIS	C
TEAM	GP	GS	ΤK	S	Α	TFL	YDS	SK	YDS	QBH	NO	YDS	LG	TD	PD	FF	FR	TD	YDS	ΤK	S	Α	FF	FR	S	Α
Chargers	15	0	5	4	1	0	0	0.0	0.0	1	0	0	0	0	1	0	0	0	0	8	6	2	0	0	0	0
Chargers	15	1	13	8	5	1	1	0.5	3.5	2	0	0	0	0	0	0	0	0	0	10	5	5	0	0	0	0
Chargers	16	16	53	34	19	2	9	0.0	0.0	0	3	10	8	0	4	0	0	0	0	1	0	1	0	0	0	0
Chargers	15	15	81	56	25	4	9	1.0	6.0	1	2	23	23	0	4	0	0	0	0	3	2	1	0	0	0	0
Jaguars	14	14	66	49	17	1	0	0.0	0.0	1	0	0	0	0	3	0	0	0	0	7	7	0	0	0	0	0
ALS	75	46	218	151	67	8	19	1.5	9.5	5	5	33	23	0	12	0	0	0	0	29	20	9	0	0	0	0
	Chargers Chargers Chargers Chargers Jaguars	Chargers15Chargers15Chargers16Chargers15Jaguars14	Chargers         15         0           Chargers         15         1           Chargers         16         16           Chargers         15         15           Jaguars         14         14	Chargers         15         0         5           Chargers         15         1         13           Chargers         16         16         53           Chargers         15         15         81           Jaguars         14         14         66	Chargers         15         0         5         4           Chargers         15         1         13         8           Chargers         16         16         53         34           Chargers         15         15         81         56           Jaguars         14         14         66         49	Chargers         15         0         5         4         1           Chargers         15         1         13         8         5           Chargers         16         16         53         34         19           Chargers         15         15         81         56         25           Jaguars         14         14         66         49         17	FEAM         GP         GS         TK         S         A         TFL           Chargers         15         0         5         4         1         0           Chargers         15         1         13         8         5         1           Chargers         16         16         53         34         19         2           Chargers         15         15         81         56         25         4           Jaguars         14         14         66         49         17         1	FEAM         GP         GS         TK         S         A         TFL         YDS           Chargers         15         0         5         4         1         0         0           Chargers         15         1         13         8         5         1         1           Chargers         16         16         53         34         19         2         9           Chargers         15         15         81         56         25         4         9           Jaguars         14         14         66         49         17         1         0	Chargers     15     0     5     4     1     0     0     0.0       Chargers     15     1     13     8     5     1     1     0.5       Chargers     16     16     53     34     19     2     9     0.0       Chargers     15     15     81     56     25     4     9     1.0       Jaguars     14     14     66     49     17     1     0     0.0	FEAM         GP         GS         TK         S         A         TFL         YDS         SK         YDS           Chargers         15         0         5         4         1         0         0         0.0         0.0           Chargers         15         1         13         8         5         1         1         0.5         3.5           Chargers         16         16         53         34         19         2         9         0.0         0.0           Chargers         15         15         81         56         25         4         9         1.0         6.0           Jaguars         14         14         66         49         17         1         0         0.0         0.0	FEAM         GP         GS         TK         S         A         TFL         YDS         SK         YDS         QBH           Chargers         15         0         5         4         1         0         0         0.0         0.0         1           Chargers         15         1         13         8         5         1         1         0.5         3.5         2           Chargers         16         16         53         34         19         2         9         0.0         0.0         0           Chargers         15         15         81         56         25         4         9         1.0         6.0         1           Jaguars         14         14         66         49         17         1         0         0.0         0.0         1	FEAM         GP         GS         TK         S         A         TFL         YDS         SK         YDS         OBH         NO           Chargers         15         0         5         4         1         0         0.0         0.0         1         0           Chargers         15         1         13         8         5         1         1         0.5         3.5         2         0           Chargers         16         16         53         34         19         2         9         0.0         0.0         0         3           Chargers         15         15         81         56         25         4         9         1.0         6.0         1         2           Jaguars         14         14         66         49         17         1         0         0.0         0.0         1         0	GP         GS         TK         S         A         TFL         YDS         SK         YDS         QBH         NO         YDS           Chargers         15         0         5         4         1         0         0.0         0.0         1         0         0           Chargers         15         1         13         8         5         1         1         0.5         3.5         2         0         0           Chargers         16         16         53         34         19         2         9         0.0         0.0         0         3         10           Chargers         15         15         81         56         25         4         9         1.0         6.0         1         2         23           Jaguars         14         14         66         49         17         1         0         0.0         0         1         0         0	GP         GS         TK         S         A         TFL         YDS         SK         YDS         QBH         NO         YDS         LG           Chargers         15         0         5         4         1         0         0.0         0.0         1         0         0         0           Chargers         15         1         13         8         5         1         1         0.5         3.5         2         0         0         0           Chargers         16         16         53         34         19         2         9         0.0         0.0         0         3         10         8           Chargers         15         15         81         56         25         4         9         1.0         6.0         1         2         23         23           Jaguars         14         14         66         49         17         1         0         0.0         0.0         1         0         0         0	GP         GS         TK         S         A         TFL         YDS         SK         YDS         QBH         NO         YDS         LG         TD           Chargers         15         0         5         4         1         0         0.0         0.0         1         0 <td< td=""><td>GP         GS         TK         S         A         TFL         YDS         SK         YDS         QBH         NO         YDS         LG         TD         PD           Chargers         15         0         5         4         1         0         0         0.0         1         0         0         0         0         1           Chargers         15         1         13         8         5         1         1         0.5         3.5         2         0</td><td>FEAM         GP         GS         TK         S         A         TFL         YDS         SK         YDS         QBH         NO         YDS         LG         TD         PD         FF           Chargers         15         0         5         4         1         0         0         0.0         0.0         1         0         0         0         0         0         0         1         0           Chargers         15         1         13         8         5         1         1         0.5         3.5         2         0</td><td>FEAM         GP         GS         TK         S         A         TFL         YDS         SK         YDS         QBH         NO         YDS         LG         TD         PD         FF         FR           Chargers         15         0         5         4         1         0         0         0.0         1         0         0         0         0         0         1         0         0         0         0         0         1         0</td><td>FEAM         GP         GS         TK         S         A         TFL         YDS         SK         YDS         QBH         NO         YDS         LG         TD         PD         FF         FR         TD           Chargers         15         0         5         4         1         0         0         0.0         1         0         0         0         0         0         1         0</td><td>FEAM         GP         GS         TK         S         A         TFL         YDS         SK         YDS         QBH         NO         YDS         LG         TD         PD         FF         FR         TD         YDS           Chargers         15         0         5         4         1         0         0.0         0.0         1         0</td><td>FEAM         GP         GS         TK         S         A         TFL         YDS         SK         YDS         QBH         NO         YDS         LG         TD         PD         FF         FR         TD         YDS         TK           Chargers         15         0         5         4         1         0         0.0         0.0         1         0</td><td>FEAM         GP         GS         TK         S         A         TFL         YDS         SK         YDS         QBH         NO         YDS         LG         TD         PD         FF         FR         TD         YDS         TK         S           Chargers         15         0         5         4         1         0         0.0         0.0         1         0</td><td>GP         GS         TK         S         A         TFL         YDS         SK         YDS         QBH         NO         YDS         LG         TD         PD         FF         FR         TD         YDS         TK         S         A           Chargers         15         0         5         4         1         0         0.0         0.0         1         0</td><td>FEAM         GP         GS         TK         S         A         TFL         YDS         SK         YDS         QBH         NO         YDS         LG         TD         PD         FF         FR         TD         YDS         TK         S         A         FF           Chargers         15         0         5         4         1         0         0.0         0.0         1         0</td><td>TEAM         GP         GS         TK         S         A         TFL         YDS         SK         YDS         QBH         NO         YDS         LG         TD         PD         FF         FR         TD         YDS         TK         S         A         FF         FR           Chargers         15         0         5         4         1         0         0.0         0.0         1         0</td><td>GP         GS         TK         S         A         TFL         YDS         SK         YDS         QBH         NO         YDS         LG         TD         PD         FF         FR         TD         YDS         TK         S         A         FF         FR         S           Chargers         15         0         5         4         1         0         0.0         0.0         1         0</td></td<>	GP         GS         TK         S         A         TFL         YDS         SK         YDS         QBH         NO         YDS         LG         TD         PD           Chargers         15         0         5         4         1         0         0         0.0         1         0         0         0         0         1           Chargers         15         1         13         8         5         1         1         0.5         3.5         2         0	FEAM         GP         GS         TK         S         A         TFL         YDS         SK         YDS         QBH         NO         YDS         LG         TD         PD         FF           Chargers         15         0         5         4         1         0         0         0.0         0.0         1         0         0         0         0         0         0         1         0           Chargers         15         1         13         8         5         1         1         0.5         3.5         2         0	FEAM         GP         GS         TK         S         A         TFL         YDS         SK         YDS         QBH         NO         YDS         LG         TD         PD         FF         FR           Chargers         15         0         5         4         1         0         0         0.0         1         0         0         0         0         0         1         0         0         0         0         0         1         0	FEAM         GP         GS         TK         S         A         TFL         YDS         SK         YDS         QBH         NO         YDS         LG         TD         PD         FF         FR         TD           Chargers         15         0         5         4         1         0         0         0.0         1         0         0         0         0         0         1         0	FEAM         GP         GS         TK         S         A         TFL         YDS         SK         YDS         QBH         NO         YDS         LG         TD         PD         FF         FR         TD         YDS           Chargers         15         0         5         4         1         0         0.0         0.0         1         0	FEAM         GP         GS         TK         S         A         TFL         YDS         SK         YDS         QBH         NO         YDS         LG         TD         PD         FF         FR         TD         YDS         TK           Chargers         15         0         5         4         1         0         0.0         0.0         1         0	FEAM         GP         GS         TK         S         A         TFL         YDS         SK         YDS         QBH         NO         YDS         LG         TD         PD         FF         FR         TD         YDS         TK         S           Chargers         15         0         5         4         1         0         0.0         0.0         1         0	GP         GS         TK         S         A         TFL         YDS         SK         YDS         QBH         NO         YDS         LG         TD         PD         FF         FR         TD         YDS         TK         S         A           Chargers         15         0         5         4         1         0         0.0         0.0         1         0	FEAM         GP         GS         TK         S         A         TFL         YDS         SK         YDS         QBH         NO         YDS         LG         TD         PD         FF         FR         TD         YDS         TK         S         A         FF           Chargers         15         0         5         4         1         0         0.0         0.0         1         0	TEAM         GP         GS         TK         S         A         TFL         YDS         SK         YDS         QBH         NO         YDS         LG         TD         PD         FF         FR         TD         YDS         TK         S         A         FF         FR           Chargers         15         0         5         4         1         0         0.0         0.0         1         0	GP         GS         TK         S         A         TFL         YDS         SK         YDS         QBH         NO         YDS         LG         TD         PD         FF         FR         TD         YDS         TK         S         A         FF         FR         S           Chargers         15         0         5         4         1         0         0.0         0.0         1         0

				R/	YS	A	WN JE	NKINS	' NFL	. Post	SEASC	)N DE	FENSI	VE S	TATI	STIC	S										
							T	ACKLE	S			[]	NTERC	EPT	IONS	;		0. F	UM	3			ST			MI	SC
DATE	TEAM	GP	GS	ΤK	S	Α	TFL	YDS	SK	YDS	QBH	NO	YDS	LG	TD	PD	FF	FR	TD	YDS	ΤK	S	Α	FF	FR	S	Α
2018	Chargers	2	2	12	8	4	0	0	0.0	0.0	0	0	0	0	0	0	0	0	0	0	1	0	1	0	0	0	0
NFL TO	TALS	2	2	12	8	4	0	0	0.0	0.0	0	0	0	0	0	0	0	0	0	0	1	0	1	0	0	0	0



# SINGLE-GAME HIGHS: DEFENSIVE

Total Tackles	10 at Buffalo Bills, Nov 29, 2020 9 vs. Miami Dolphins, Oct 17, 2021	Tackles For Loss	2 vs. Carolina Panthers, Sep 27, 2020 2 at Miami Dolphins, Sep 29, 2019
	2 more at 9.	Interceptions	1 vs. Atlanta Falcons, Dec 13, 2020
Solo Tackles	7 at Buffalo Bills, Nov 29, 2020 7 vs. Jacksonville Jaguars, Oct 25, 2020	·	1 at Denver Broncos, Nov 01, 2020 3 more at 1.
	1 more at 7.	Interception Return Yards	23 at Denver Broncos, Nov 01, 2020
Sacks	1.0 vs. Carolina Panthers, Sep 27, 2020	·	8 vs. Pittsburgh Steelers, Oct 13, 2019
	0.5 at Cleveland Browns, Oct 14, 2018	Special Teams Tackles	3 vs. Denver Broncos, Nov 18, 2018
Passes Defensed	2 at Denver Broncos, Nov 01, 2020	-	3 at Cleveland Browns, Oct 14, 2018
	1 vs. Miami Dolphins, Oct 17, 2021 9 more at 1.		

# SINGLE-GAME HIGHS - POSTSEASON: DEFENSIVE

19 Special Teams Tackles

1 at Baltimore Ravens, Jan 06, 2019

Total Tackles9 at New England Patriots, Jan 13, 2019<br/>3 at Baltimore Ravens, Jan 06, 2019Solo Tackles5 at New England Patriots, Jan 13, 2019<br/>3 at Baltimore Ravens, Jan 06, 2019

						TA	CKLES	S			IN	TERC	PT	ONS			0. FI	UME	3			ST			MIS	C		
DATE	OPPONENT	P/S	ΤK	S	Α	SK	YDS	TFL	YDS	QBH	NO	YDS	LG	TD	PD	FF	FR	TD	YDS	ΤK	S	Α	FF	FR	S	Α	W/L	SCORE
09/12	at Texans	S	6	6	0	0.0	0.0	1	0	1	0	0	0	0	1	0	0	0	0	0	0	0	0	0	0	0	L	21-37
09/19	Broncos	S	6	6	0	0.0	0.0	0	0	0	0	0	0	0	1	0	0	0	0	0	0	0	0	0	0	0	L	13-23
09/26	Cardinals	S	2	2	0	0.0	0.0	0	0	0	0	0	0	0	0	0	0	0	0	0	0	0	0	0	0	0	L	19-31
09/30	at Bengals	S	7	3	4	0.0	0.0	0	0	0	0	0	0	0	0	0	0	0	0	1	1	0	0	0	0	0	L	21-24
10/10	Titans	S	5	4	1	0.0	0.0	0	0	0	0	0	0	0	0	0	0	0	0	0	0	0	0	0	0	0	L	19-37
10/17	Dolphins	S	9	6	3	0.0	0.0	0	0	0	0	0	0	0	1	0	0	0	0	1	1	0	0	0	0	0	W	23-20
10/31	at Seahawks	S	6	4	2	0.0	0.0	0	0	0	0	0	0	0	0	0	0	0	0	0	0	0	0	0	0	0	L	7-31
11/07	Bills	S	2	2	0	0.0	0.0	0	0	0	0	0	0	0	0	0	0	0	0	2	2	0	0	0	0	0	W	9-6
11/14	at Colts	S	6	4	2	0.0	0.0	0	0	0	0	0	0	0	0	0	0	0	0	1	1	0	0	0	0	0	L	17-23
11/21	49ers	S	2	2	0	0.0	0.0	0	0	0	0	0	0	0	0	0	0	0	0	0	0	0	0	0	0	0	L	10-30
11/28	Falcons	S	6	5	1	0.0	0.0	0	0	0	0	0	0	0	0	0	0	0	0	2	2	0	0	0	0	0	L	14-21
12/05	at Rams	S	6	2	4	0.0	0.0	0	0	0	0	0	0	0	0	0	0	0	0	0	0	0	0	0	0	0	L	7-37
12/12	at Titans	S	3	3	0	0.0	0.0	0	0	0	0	0	0	0	0	0	0	0	0	0	0	0	0	0	0	0	L	0-20
12/19	Texans	S	0	0	0	0.0	0.0	0	0	0	0	0	0	0	0	0	0	0	0	0	0	0	0	0	0	0	L	16-30
12/26	at Jets										11	JURE	D R	ESEF	RVE												L	21-26
01/02	at Patriots										11	JURE	D R	ESEF	RVE												L	10-50
01/09	Colts										11	JURE	D R	ESEF	RVE												W	26-11
2021 T	DTALS	14-14	66	49	17	0.0	0.0	1	0	1	0	0	0	0	3	0	0	0	0	7	7	0	0	0	0	0	3-14	





# WILLIE JOHNSON | 81

**POSITION: WIDE RECEIVER** HT: 6-0 WT: 178 DOB: 12-23-1996 **COLLEGE: MARSHALL** HOMETOWN: FORT MYERS, FLA. ACQ: FA-'22 EXP: R

@kingmeUno1 1 @kingme\_\_un0 0

# **KEY TRANSACTIONS**

• Originally signed by Jacksonville as a rookie free agent on 5/16/22

### COLLEGE

- Finished his collegiate career with 114 receptions for 1,846 yards and 13 touchdowns in five seasons at Marshall
  In his senior season in 2021, set new career highs in receptions (32) and receiving yards (625)

- Attended South Fort Myers High School in Fort Myers, Fla.
   Had offers from Arizona, Miami (FL), Ole Miss, North Carolina, South Florida, Tennessee, Western Kentucky and Kent State coming out of high school

	WILLIE JOHNSON'S COLLEGE RUSHING/RECEIVING STATISTICS														
				RECE	IVING				RU	SHING					
DATE	TEAM	GP	NO.	YDS	AVG	LG	TD	NO.	YDS.	AVG.	LG	TD			
2016	Marshall	4	4	52	13.0	22	0	0	0	0	0	0			
2017	Marshall	11	36	443	12.3	49	4	0	0	0	0	0			
2018	Marshall	11	11	109	9.9	23	0	5	28	5.6	20	0			
2019	Marshall	12	13	349	26.8	70	4	8	141	17.6	46	2			
2020	Marshall	8	18	268	14.9	46	2	4	14	3.5	16	0			
2021	Marshall	13	32	625	19.5	65	3	3	26	8.7	19	0			
COLLE	GE TOTALS	59	114	1,846	16.2	70	13	20	209	10.5	46	2			





# JAMIR JONES 40

**POSITION: OUTSIDE LINEBACKER** HT: 6-3 WT: 255 DOB: 6-14-1998 **COLLEGE: NOTRE DAME** HOMETOWN: ROCHESTER, N.Y. ACQ: W (LAR)-'21 EXP: 3rd YEAR

# **KEY TRANSACTIONS**

Originally signed with Houston as an undrafted free agent on 4/27/20
 Signed to Pittsburgh's active roster on 4/7/21
 Claimed off of waivers by the Rams on 9/29/21

- Claimed off of waivers by Jacksonvile from the L.A. Rams on 12/27/21

#### PRO

#### 2021 (Steelers, Rams, Jaguars)

- 1/9 vs. IND: Saw action on special teams
- 1/2 at N.E.: Saw action on defense and special teams... Recorded two total tackles (one solo)
  Played in 15 games 10 with the Los Angeles Rams, three with Pittsburgh and two with Jacksonville

#### COLLEGE

- Played four seasons at the University of Notre Dame (2016-19)
   Played in 55 games and recorded 50 tackles (27 solo), including 7.5 tackles for loss and 4.5 sacks, two forced fumbles, one fumble recovery and one pass breakup
- Played in 11 games for the Irish and established single-season career highs in tackles (26), tackles for loss (6.5), sacks (4.5), quarterback hits (four), forced fumbles (two) and fumble recoveries (one) as a senior in 2019 Logged a season-high four tackles and 1.0 sack versus Bowling Green (10/5)
- Recorded a sack in four straight games against Virginia (9/28), Bowling Green (10/5), Southern California (10/12) and Michigan (10/26)

# PERSONAL

- As a senior, helped his team to a 13-0 record and 2015 New York State Public High School Athletic Association Class AA State Championship
- Recorded 98 tackles, including 68 solo stops, 23.0 tackles for loss and 6.5 sacks, and 18 quarterback hurries, one interception, five passes defended, two forced fumbles and one fumble recovery on defense and caught 43 passes for 822 yards (19.1 avg.) and nine touchdowns as a tight end as a senior
- Selected to participate in the 2016 Semper Fidelis All-American Bowl and was named to the 2015 New York State Sportswriters Association Class AA First Team and the American Family Insurance ALL-USA New York Football Second Team

	JAMIR JONES' NFL REGULAR SEASON DEFENSIVE STATISTICS																									
	TACKLES INTERCEPTIONS O. FUMB ST MISC																									
DATE	TEAM	GP	GS	ΤK	S /	A TFL	YDS	SK	YDS	QBH	NO	YDS	LG	TD	PD	FF	FR	TD	YDS	ΤK	S	Α	FF	FR	S	Α
2020	Texans	0	0	0	0	0 0	0	0.0	0.0	0	0	0	0	0	0	0	0	0	0	0	0	0	0	0	0	0
2021	Steelers	3	1	1	1	0 0	0	0.0	0.0	1	0	0	0	0	0	0	0	0	0	2	2	0	0	0	0	0
	Went from <b>Pittsburgh</b> to <b>L.A. Rams</b> .																									
2021	Rams	10	0	3	1	2 0	0	0.0	0.0	1	0	0	0	0	0	0	0	0	0	2	2	0	0	0	0	0
						· V	Vent fr	om L	.A. Rai	ns to .	Jacks	onville	e.								·					
2021	Jaguars	2	0	2	1	1 0	0	0.0	0.0	0	0	0	0	0	0	0	0	0	0	0	0	0	0	0	0	0
2021	TOTAL	15	1	6	3	3 0	0	0.0	0.0	2	0	0	0	0	0	0	0	0	0	4	4	0	0	0	0	0
NFL TC	DTALS	15	1	6	3	30	0	0.0	0.0	2	0	0	0	0	0	0	0	0	0	4	4	0	0	0	0	0

# SINGLE-GAME HIGHS: DEFENSIVE

Total Tackles	2 at New England Patriots, Jan 02, 2022 1 vs. Jacksonville Jaguars, Dec 05, 2021 3 more at 1.	Special Teams Tackles
Solo Tackles	1 at New England Patriots, Jan 02, 2022 1 vs. Detroit Lions, Oct 24, 2021 1 more at 1.	

1 vs. Tennessee Titans, Nov 07, 2021 1 at New York Giants, Oct 17, 2021 ...2 more at 1.

@TheJJammer

@jjammer44

0)



TACKLES INTERCEPTIONS O. FUMB ST MISC																												
DATE	OPPONENT	P/S	ΤK	S	Α	SK	YDS	TFL	YDS	QBH	NO	YDS	LG	TD	PD	FF	FR	TD	YDS	ΤK	S	A	FF	FR	S	Α	W/L	SCORE
09/12	at Bills	Р	0	0	0	0.0	0.0	0	0	0	0	0	0	0	0	0	0	0	0	0	0	0	0	0	0	0	W	23-16
09/19	Raiders	Р	1	1	0	0.0	0.0	0	0	1	0	0	0	0	0	0	0	0	0	1	1	0	0	0	0	0	L	17-26
09/26	Bengals	S	0	0	0	0.0	0.0	0	0	0	0	0	0	0	0	0	0	0	0	1	1	0	0	0	0	0	L	10-24
											Went	from					5.											
10/03	Cardinals											ON IN	IACT	IVE L	_IST	Γ											L	20-37
10/07	at Seahawks	Р	0	0	0	0.0	0.0	0	0	0	0	0	0	0	0	0	0	0	0	0	0	0	0	0	0	0	W	26-17
10/17	at Giants	Р	1	0	1	0.0	0.0	0	0	1	0	0	0	0	0	0	0	0	0	1	1	0	0	0	0	0	W	38-11
10/24	Lions	Р	1	1	0	0.0	0.0	0	0	0	0	0	0	0	0	0	0	0	0	0	0	0	0	0	0	0	W	28-19
10/31	at Texans	Р	0	0	0	0.0	0.0	0	0	0	0	0	0	0	0	0	0	0	0	0	0	0	0	0	0	0	W	38-22
11/07	Titans	Р	0	0	0	0.0	0.0	0	0	0	0	0	0	0	0	0	0	0	0	1	1	0	0	0	0	0	L	16-28
11/15	at 49ers	Р	0	0	0	0.0	0.0	0	0	0	0	0	0	0	0	0	0	0	0	0	0	0	0	0	0	0	L	10-31
11/28	at Packers	Р	0	0	0	0.0	0.0	0	0	0	0	0	0	0	0	0	0	0	0	0	0	0	0	0	0	0	L	28-36
12/05	Jaguars	Р	1	0	1	0.0	0.0	0	0	0	0	0	0	0	0	0	0	0	0	0	0	0	0	0	0	0	W	37-7
12/13	at Cardinals	Р	0	0	0	0.0	0.0	0	0	0	0	0	0	0	0	0	0	0	0	0	0	0	0	0	0	0	W	30-23
12/21	Seahawks	Р	0	0	0	0.0	0.0	0	0	0	0	0	0	0	0	0	0	0	0	0	0	0	0	0	0	0	W	20-10
12/26	at Vikings											DID	) NO	T PLA	Ϋ́												W	30-23
											Went	from	Ran	ns to	Jag	juars	<b>5</b> .											
01/02	at Patriots	Р	2	1	1	0.0	0.0	0	0	0	0	0	0	0	0	0	0	0	0	0	0	0	0	0	0	0	L	10-50
01/09	Colts	Р	0	0	0	0.0	0.0	0	0	0	0	0	0	0	0	0	0	0	0	0	0	0	0	0	0	0	W	26-11
2021 TC	TALS	15-1	6	3	3	0.0	0.0	0	0	2	0	0	0	0	0	0	0	0	0	4	4	0	0	0	0	0	10-7	





# TIM JONES 83

**POSITION: WIDE RECEIVER** HT: 6-1 WT: 200 DOB: 5-15-1998 **COLLEGE: SOUTHERN MISSISSIPPI** HOMETOWN: BILOXI, MISS. ACQ: FA-'21 EXP: 1st YEAR

@Timnjones5 0 @timnjones



# **KEY TRANSACTIONS**

Originally signed with Jacksonville as an undrafted free agent on 5/1/2021

PRO

# 2021 (Jaguars)

• Spent season on the practice squad

COLLEGE

# 2020

Played in six games during his senior campaign... Caught 30 passes for 480 yards and a career-best four touchdown receptions during the season... Finished his four-year career fourth in receptions at the school (150)

# 2019

• Started in all 13 games... Voted Second Team All-Conference USA... Led the team in receptions (73) and second in receiving yards (902)

# 2018

• Started all 11 games and was second for catches (42) and yards (508)... Recorded a reception in every game

# 2017

• Appeared in nine games and made two starts... Caught five passes for 121 yards and a touchdown grab

#### PERSONAL

Second-team Class 6A All-State selection by the Mississippi Association of Coaches at wide receiver
 Selected first-team 4-6A All-Region

- Finished prep career with 209 catches for 3,524 yards and 29 touchdowns


			TI	m Jones' Ni	FL REGULAR	SEASON RUS	HING/REC	EIVING ST	ATISTICS					
	RECEIVING RUSHING													
DATE	TEAM	GP	GS	NO.	YDS.	AVG.	LG	TD	NO.	YDS.	AVG.	LG	TD	
2021	Jaguars	0	0	0	0	0.0	0	0	0	0	0.0	0	0	
NFL TO	TALS	0	0	0	0	0.0	0	0	0	0	0.0	0	0	

			TIM	JONES' NFL I	REGULAR SI	EASON RET	URN STATIS	TICS					
KICKOFF RETURNS PUNT RETURNS													
DATE	TEAM	RET.	YDS.	AVG.	LG	TD	NO.	FC	YDS.	AVG.	LG	TD	
2021	Jaguars	0	0	0.0	0	0	0	0	0	0.0	0	0	
NFL TO	TALS	0	0	0.0	0	0	0	0	0	0.0	0	0	



				REC	EIVING				RU	SHING				
DATE	OPPONENT	P/S	NO.	YDS.	AVG.	LG	TD	N0.	YDS.	AVG.	LG	TD	W/L	SCORE
09/12	at Texans					Ν	IOT ON RO	STER					L	21-37
09/19	Broncos					N	IOT ON RO	STER					L	13-23
09/26	Cardinals					PF	RACTICE S	QUAD					L	19-31
09/30	at Bengals					PF	RACTICE S	QUAD					L	21-24
10/10	Titans					PF	RACTICE S	QUAD					L	19-37
10/17	Dolphins					PF	RACTICE S	QUAD					w	23-20
10/31	at Seahawks					PF	RACTICE S	QUAD					L	7-31
11/07	Bills					PF	RACTICE S	QUAD					W	9-6
11/14	at Colts					PF	RACTICE S	QUAD					L	17-23
11/21	49ers					PF	RACTICE S	QUAD					L	10-30
11/28	Falcons					PF	RACTICE S	QUAD					L	14-21
12/05	at Rams					PF	RACTICE S	QUAD					L	7-37
12/12	at Titans					PF	RACTICE S	QUAD					L	0-20
12/19	Texans					PF	RACTICE S	QUAD					L	16-30
12/26	at Jets					PF	RACTICE S	QUAD					L	21-26
01/02	at Patriots					PF	RACTICE S	QUAD					L	10-50
01/09	Colts					PF	RACTICE S	QUAD					w	26-11
2021 T(	DTALS	0-0	0	0	0.0	0	0	0	0	0.0	0	0	3-14	





# ZAY JONES 7

**POSITION: WIDE RECEIVER** HT: 6-2 WT: 200 DOB: 3-30-1995 **COLLEGE: EAST CAROLINA** HOMETOWN: AUSTIN, TEXAS ACQ: UFA (L.V.)-'22 EXP: 6th YEAR

**KEY TRANSACTIONS** 

- Originally drafted by Buffalo in the second round (37th overall) in the 2017 draft
   Acquired via trade by Las Vegas from Buffalo on 3/19/19
   Signed by Jacksonville as an unrestricted free agent on 3/16/22

PRO

# 2021 (Raiders)

Appeared in all 17 games and made nine starts, compiling 47 receptions for 546 yards and one TD...Finished third on the team in receptions (47) and fourth in receiving yards (546)
 1/15/22 at CIN la wild card game against Gissippati started and recorded five receptions for 41 yards with one TD.

@zayjones11

@zay

0

- 1/15/22 at CIN: In wild card game against Cincinnati started and recorded five receptions for 61 yards with one TD
   1/2/22 at IND: Set career highs in receptions (eight) and receiving yards (120)...Marked his first career 100-yard receiving game

#### 2020 (Raiders)

- Appeared in all 16 games for the second time in his career with two starts...Recorded 14 receptions for 154 yards with one TD in his 9/21/21 vs. NO: Recorded a 15-yard TD catch on his first reception of the season

#### 2019 (Bills/Raiders)

- Appeared in 15 games with nine starts between Buffalo and Oakland
- Recorded 20 catches for 147 yards after joining the Silver and Black prior to the Week 7 matchup
   Ended the season with 27 receptions for 216 yards

#### 2018 (Bills)

- Appeared in 16 games for the first time in his career, making 15 starts and logged a career-high 56 receptions for 652 yards and seven TDs. His seven TDs were tied for the second-most in the NFL by a second-year wide receiver in 2018
  Logged five TDs in December, the second-most by a player in December in franchise history...His five TD receptions over the last five games were tied for the most in the NFL with WR Julio Jones
  11/11/18 at NYJ: Posted a career-high eight receptions for 93 yards and one TD
  12/2/18 at MIA: Recorded four receptions for 67 yards and notched his first-career multi-TD reception game, totaling two TD scores

#### 2017 (Bills)

Appeared in 15 contests as a rookie, making 10 starts and compiled 27 receptions for 316 yards (11.7 avg.) and two TDs

#### COLLEGE

- Played four seasons at East Carolina and appeared in 50 games with 41 starts over his four years (2013-16) with the program
   Owns FBS, American Athletic Conference and ECU career (399) and single-season (158) standards in receptions... Fred Biletnikoff Award, William V. Campbell Trophy and Senior CLASS Award Finalist in 2016
   Stands 13th on the all-time NCAA (FBS) receiving yards list with 4,279 yards... Became 19th player in FBS history with 4,000-plus receiving
- yards Was named first team All-American in 2016 at East Carolina after he led all NCAA FBS receivers with 158 receptions and 1,746 yards. Set a NCAA FBS record with 399 receptions during his collegiate career (2013-16)

- Attended Stephen F. Austin (Texas) High School
   A first-team All-District (15-5A) selection at wide receiver and kick returner in 2012
   Father is Robert Jones, who played 10 seasons in the NFL for the Cowboys, Rams, Dolphins and Washington... He was drafted in the first round of the 1992 NFL Draft and won three super bowls with the Cowboys His brother Cayleb Jones also played in the NFL for the Philadelphia Eagles and Minnesota Vikings

	ZAY JONES' NFL REGULAR SEASON RUSHING/RECEIVING STATISTICS													
					RECE	IVING				RU	SHING			
DATE	TEAM	GP	GS	NO.	YDS.	AVG.	LG	TD	NO.	YDS.	AVG.	LG	TD	
2017	Bills	15	10	27	316	11.7	33	2	0	0	0.0	0	0	
2018	Bills	16	15	56	652	11.6	57	7	1	0	0.0	0	0	
2019	Bills	5	2	7	69	9.9	23	0	0	0	0.0	0	0	
	Went from <b>Buffalo</b> to <b>Oakland</b> .													
2019	Raiders	10	7	20	147	7.4	16	0	1	3	3.0	3	0	
2019	TOTAL	15	9	27	216	8.0	23	0	1	3	3.0	3	0	
2020	Raiders	16	2	14	154	11.0	37	1	0	0	0.0	0	0	
2021	Raiders	17	9	47	546	11.6	43	1	2	3	1.5	4	0	
NFL TO	TALS	79	45	171	1,884	11.0	57	11	4	6	1.5	4	0	



	ZAY JONES' NFL POSTSEASON RUSHING/RECEIVING STATISTICS													
	RECEIVING RUSHING													
DATE	TEAM	GP	GS	NO.	YDS.	AVG.	LG	TD	NO.	YDS.	AVG.	LG	TD	
2017	Bills	1	0	2	20	10.0	15	0	0	0	0.0	0	0	
2021	Raiders	1	1	5	61	12.2	17	1	0	0	0.0	0	0	
NFL TO	TALS	2	1	7	81	11.6	17	1	0	0	0.0	0	0	

# SINGLE-GAME HIGHS: RUSHING/RECEIVING

Rush Attempts Rushing Yards Longest Runs Receptions Receiving Yards Receiving Average	1 at Indianapolis Colts, Jan 02, 2022 1 at Dallas Cowboys, Nov 25, 2021 2 more at 1. 4 at Dallas Cowboys, Nov 25, 2021 3 vs. Detroit Lions, Nov 03, 2019 4 at Dallas Cowboys, Nov 25, 2021 3 vs. Detroit Lions, Nov 03, 2019 8 at Indianapolis Colts, Jan 02, 2022 8 at New York Jets, Nov 11, 2018 120 at Indianapolis Colts, Jan 02, 2022 93 vs. Miami Dolphins, Dec 30, 2018 1 more at 93. 17.0 at Los Angeles Chargers, Nov 19, 2017	Longest Receptions Receiving TDs All-Purpose Yards Special Teams Tackles Most TDs Miscellaneous Tackles	57 vs. Los Angeles Chargers, Sep 16, 2018 43 vs. Philadelphia Eagles, Oct 24, 2021 2 vs. Miami Dolphins, Dec 30, 2018 2 at Miami Dolphins, Dec 02, 2018 119 at Indianapolis Colts, Jan 02, 2022 93 vs. Miami Dolphins, Dec 30, 2018 1 more at 93. 1 vs. Cincinnati Bengals, Nov 21, 2021 1 vs. Miami Dolphins, Sep 26, 2021 2 vs. Miami Dolphins, Dec 30, 2018 2 at Miami Dolphins, Dec 30, 2018 2 at Miami Dolphins, Dec 02, 2018 1 at Indianapolis Colts, Jan 02, 2022 1 vs. Kansas City Chiefs, Nov 14, 2021
Necelving Average	16.8 at Miami Dolphins, Dec 02, 2018		4 more at 1.
	SINGLE-GAME HIGHS - PC	DSTSEASON: RECEIVING	
Receptions Receiving Yards	5 at Cincinnati Bengals, Jan 15, 2022 2 at Jacksonville Jaguars, Jan 07, 2018 61 at Cincinnati Bengals, Jan 15, 2022	Receiving TDs All-Purpose Yards	1 at Cincinnati Bengals, Jan 15, 2022 61 at Cincinnati Bengals, Jan 15, 2022 20 at Jacksonville Jaguars, Jan 07, 2018
Receiving Average Longest Receptions	20 at Jacksonville Jaguars, Jan 07, 2018 12.2 at Cincinnati Bengals, Jan 15, 2022	Most TDs Miscellaneous Tackles	1 at Cincinnati Bengals, Jan 15, 2022 1 at Cincinnati Bengals, Jan 15, 2022

# 100-YARD RECEIVING GAMES (1): REGULAR SEASON

DATE	TEAM	NO.	YDS.	AVG.	LG	TD
01/02/22	at Colts	8	120	15.0	42	0

# 2021 GAME-BY-GAME REGULAR-SEASON STATISTICS (RAIDERS)

				REC	EIVING				RUS	SHING				
DATE	OPPONENT	P/S	NO.	YDS.	AVG.	LG	TD	NO.	YDS.	AVG.	LG	TD	W/L	SCORE
09/13	Ravens	Р	2	46	23.0	31t	1	0	0	0.0	0	0	W	33-27+
09/19	at Steelers	Р	0	0	0.0	0	0	0	0	0.0	0	0	W	26-17
09/26	Dolphins	Р	1	15	15.0	15	0	0	0	0.0	0	0	W	31-28+
10/04	at Chargers	Р	1	5	5.0	5	0	0	0	0.0	0	0	L	14-28
10/10	Bears	Р	1	6	6.0	6	0	0	0	0.0	0	0	L	9-20
10/17	at Broncos	Р	0	0	0.0	0	0	0	0	0.0	0	0	W	34-24
10/24	Eagles	Р	1	43	43.0	43	0	0	0	0.0	0	0	W	33-22
11/07	at Giants	S	1	20	20.0	20	0	0	0	0.0	0	0	L	16-23
11/14	Chiefs	S	1	22	22.0	22	0	0	0	0.0	0	0	L	14-41
11/21	Bengals	S	1	20	20.0	20	0	0	0	0.0	0	0	L	13-32
11/25	at Cowboys	Р	5	59	11.8	35	0	1	4	4.0	4	0	W	36-33+
12/05	Football Team	S	3	21	7.0	13	0	0	0	0.0	0	0	L	15-17
12/12	at Chiefs	S	5	25	5.0	9	0	0	0	0.0	0	0	L	9-48
12/20	at Browns	S	6	67	11.2	16	0	0	0	0.0	0	0	W	16-14
12/26	Broncos	S	6	50	8.3	15	0	0	0	0.0	0	0	W	17-13
01/02	at Colts	S	8	120	15.0	42	0	1	-1	-1.0	-1	0	W	23-20
01/09	Chargers	S	5	27	5.4	11	0	0	0	0.0	0	0	W	35-32+
2021 TC	TALS	17-9	47	546	11.6	43	1	2	3	1.5	4	0	10-7	

+ - Overtime

# 2021 GAME-BY-GAME POSTSEASON STATISTICS (RAIDERS)

				REC	EIVING				RUS	SHING			
DATE	OPPONENT	P/S	NO.	YDS.	AVG.	LG	TD	NO.	YDS.	AVG.	LG	TD W/L	SCORE
01/15	at Bengals	S	5	61	12.2	17	1	0	0	0.0	0	0 L	19-26
2021 TC	DTALS	1-1	5	61	12.2	17	1	0	0	0.0	0	0 0-1	





# MARVIN JONES JR. 11

**POSITION: WIDE RECEIVER** HT: 6-2 WT: 199 DOB: 3-12-1990 **COLLEGE: CALIFORNIA** HOMETOWN: LONG BEACH, CALIF. ACQ: UFA (DET)-'21 EXP: 11th YEAR

@MarvinJonesJr @marvinjonesjr

**KEY TRANSACTIONS** 

- Originally drafted by Cincinnati in the fifth round (166th overall) of the 2012 draft
   Signed by Detroit as an unrestricted free agent on 3/16/16
- Signed with Jacksonville as an unrestricted free agent on 3/17/21

PRO

# 2021 (Jaguars)

- Voted a team captain for the 2021 season
  Jones has had a reception in 114 straight games, the sixth-longest active streak in the NFL
  Finished 2021 with 73 receptions for 832 yards and 4 touchdowns in 17 games (16 starts)
  1/9 vs. IND: Started at wide receiver and led the team in receptions (seven) and receiving yards (88)... Also had one receiving touchdown
  12/12 at TEN: Started for the 100th time in his career and recorded six receptions for 70 yards
  10/17 vs. MIA: Hauled in seven receptions for a team-high 100 yards and one touchdown, marking the 13th 100-yard receiving game of his career 9/19 vs. DEN: Caught six passes for 55 yards, including a 25-yard TD on the team's opening drive
- 9/12 at HOU: Started at wide receiver and had five receptions for 77 yards and one TD in his Jaguars debut

#### 2020 (Lions)

- Recorded three 100-yard performances, tying his single-season career high... Appeared in 16 games (all starts) and finished with 76 receptions for 978 yards (12.9 avg.) and nine touchdowns
  11/15 at WAS: Recorded eight receptions for 96 yards (12.0 avg.) and one touchdown
  12/6 at CHI: Produced the 10th 100-yard game of his carer with eight receptions for 116 yards (14.5 avg.) and a touchdown
  1/3/21 vs. MIN: Registered eight receptions for 180 yards (22.5 avg.) and two touchdowns

#### 2019 (Lions)

- Finished the season with 62 receptions for 779 yards and nine touchdowns, tying for fourth in the NFL for receiving touchdowns, despite being placed on IR in Week 15
- 9/22 at PHI: Totaled six receptions for 101 yards (16.8 avg.), including the game-winning receiving touchdown 10/20 vs. MIN: Set a career-high with 10 receptions for 93 yards (9.3 avg.) and tied a career high and franchise high with four receiving touchdowns, including three in the first half... It marked his second career game with four receiving touchdowns, joining Jerry Rice and Sterling Sharpe as the only players in NFL history with multiple four receiving touchdown games since 1950

#### 2018 (Lions)

- Totaled 62 catches, 779 yards and nine touchdowns
  10/28 vs. SEA: Recorded seven receptions for 117 yards (16.7 avg.) and two touchdowns

#### 2017 (Lions)

- Finished the year with 61 receptions, a career-high 1,101 yards and nine touchdowns
   10/15 at NO: Hauled in six receptions for 96 yards and one touchdown
- 10/29 vs. PIT: Recorded 128 yards on six receptions and surpassed 3,000 career yards

#### 2016 (Lions)

- In his first season with Detroit, totaled 930 receiving yards on 55 receptions
  9/18 vs. TEN: Recorded his second-career 100-yard receiving game by catching eight balls for 118 yards
  9/25 GB: His 205 receiving yards set a new career single-game high, including a career long 73-yard TD reception

#### 2015 (Bengals)

- Rebounded from his season-ending injury in 2014 to start 13 of 16 games in his final season in Cincinnati
- Finished the season with career highs in receptions (65) and receiving yards (816) and also tallied four touchdowns

#### 2014 (Bengals)

- Missed the first three games of the regular season with a foot injury
  Injured his ankle upon returning to practice in late September and was placed on Reserve/Injured for the remainder of the season

#### 2013 (Bengals)

- Played in all 16 games (three starts) for the first time in his career, hauling in 51 receptions for 712 yards and a career-high 10 touchdowns
- 10/27 vs. NYJ: Set a franchise record by racking up four touchdowns to go along with eight receptions for 122 yards

#### 2012 (Bengals)

- As a rookie, appeared in 11 games with five starts and totaled 18 receptions for 201 yards and one touchdown
  Moved into a starting role during the season's final stretch, catching 10 passes for 110 yards over the final two games
  12/30 vs. BAL: Scored his first-career touchdown on an 11-yard pass from QB Andy Dalton



# COLLEGE

Played four seasons (2008-11) at California, seeing action in 43 games and had all 38 of his starts in his last three seasons
 His 156 career receptions tied for seventh in school history, his 2,270 yards ranked sixth and his 13 receiving touchdowns tied for eighth

# PERSONAL

- Last offseason, commemorated Juneteenth by performing Lift Ev'ry Voice and Sing at the historic Ritz Theatre in Jacksonville
   Started learning spanish in 2016 and is now a fluent spanish speaker

He began singing in his church choir at the age of three, and as he grew older, he was offered an opportunity to receive his own music deal
 Auditioned on American Idol in 2017

He and his wife, Jasymn, have five children together Marvin III, Mareon, Murrell, Mya and Marlo
 Majored in African American Studies at California

			MARVIN	JONES JR.	'S NFL REGU	LAR SEASON	RUSHING/	RECEIVING	STATISTIC	S			
					REC	EIVING				RU	SHING		
DATE	TEAM	GP	GS	NO.	YDS.	AVG.	LG	TD	NO.	YDS.	AVG.	LG	TD
2012	Bengals	11	5	18	201	11.2	23	1	3	47	15.7	37	0
2013	Bengals	16	3	51	712	14.0	45	10	8	65	8.1	34	0
2014	Bengals	0	0	0	0	0.0	0	0	0	0	0.0	0	0
2015	Bengals	16	13	65	816	12.6	47	4	5	33	6.6	30	0
2016	Lions	15	15	55	930	16.9	73t	4	1	3	3.0	3	0
2017	Lions	16	16	61	1,101	18.0	58	9	0	0	0.0	0	0
2018	Lions	9	9	35	508	14.5	39t	5	0	0	0.0	0	0
2019	Lions	13	11	62	779	12.6	47	9	2	0	0.0	4	0
2020	Lions	16	16	76	978	12.9	43t	9	0	0	0.0	0	0
2021	Jaguars	17	16	73	832	11.4	33	4	0	0	0.0	0	0
NFL TO	TALS	129	104	496	6,857	13.8	73T	55	19	148	7.8	37	0

			MARV	IN JONES J	IR.'S NFL PO	STSEASON R	USHING/R	ECEIVING	STATISTICS				
					REC	EIVING				RU	SHING		
DATE	TEAM	GP	GS	NO.	YDS.	LG	TD	NO.	YDS.	AVG.	LG	TD	
2012	Bengals	1	1	3	34	11.3	15	0	0	0	0.0	0	0
2013	Bengals	1	0	8	130	16.3	49	0	0	0	0.0	0	0
2015	Bengals	1	1	4	32	8.0	13	0	0	0	0.0	0	0
2016	Lions	1	1	4	81	20.3	30	0	0	0	0.0	0	0
NFL TO	TALS	4	3	19	277	14.6	49	0	0	0	0.0	0	0

			MARVIN	JONES JR.'S	NFL REGUL	AR SEASON	I RETURN ST	ATISTICS				
			KICKOFF	RETURNS					PUNT RETU	RNS		
DATE	TEAM	RET.	YDS.	AVG.	LG	TD	N0.	FC	YDS.	AVG.	LG	TD
2012	Bengals	0	0	0.0	0	0	0	0	0	0.0	0	0
2013	Bengals	0	0	0.0	0	0	0	0	0	0.0	0	0
2014	Bengals	0	0	0.0	0	0	0	0	0	0.0	0	0
2015	Bengals	0	0	0.0	0	0	0	0	0	0.0	0	0
2016	Lions	0	0	0.0	0	0	0	0	0	0.0	0	0
2017	Lions	0	0	0.0	0	0	0	0	0	0.0	0	0
2018	Lions	0	0	0.0	0	0	0	0	0	0.0	0	0
2019	Lions	0	0	0.0	0	0	0	0	0	0.0	0	0
2020	Lions	0	0	0.0	0	0	0	0	0	0.0	0	0
2021	Jaguars	0	0	0.0	0	0	0	0	0	0.0	0	0
NFL TO	TALS	0	0	0.0	0	0	0	0	0	0.0	0	0

			MARVI	N JONES JR.'	'S NFL POS	TSEASON R	ETURN STA1	ISTICS				
			KICKOFF	RETURNS					PUNT RETU	RNS		
DATE	TEAM	RET.	YDS.	AVG.	LG	TD	NO.	FC	YDS.	AVG.	LG	TD
2012	Bengals	0	0	0.0	0	0	0	0	0	0.0	0	0
2013	Bengals	0	0	0.0	0	0	0	0	0	0.0	0	0
2015	Bengals	0	0	0.0	0	0	0	0	0	0.0	0	0
2016	Lions	0	0	0.0	0	0	0	0	0	0.0	0	0
NFL TO	TALS	0	0	0.0	0	0	0	0	0	0.0	0	0



# SINGLE-GAME HIGHS: RUSHING/RECEIVING

Rush Attempts	2 vs. Minnesota Vikings, Dec 22, 2013 1 vs. Dallas Cowboys, Nov 17, 2019 16 more at 1.	Longest Receptions Receiving TDs	73t at Green Bay Packers, Sep 25, 2016 58 vs. Chicago Bears, Dec 16, 2017 4 vs. Minnesota Vikings, Oct 20, 2019
Rushing Yards	37 vs. Dallas Cowboys, Dec 09, 2012	Receiving 105	4 vs. New York Jets, Oct 27, 2013
	34 at Buffalo Bills, Oct 13, 2013	All-Purpose Yards	205 at Green Bay Packers, Sep 25, 2016
Longest Runs	37 vs. Dallas Cowboys, Dec 09, 2012		180 vs. Minnesota Vikings, Jan 03, 2021
	34 at Buffalo Bills, Oct 13, 2013	Special Teams Tackles	2 vs. New England Patriots, Oct 06, 2013
Receptions	10 at Tennessee Titans, Dec 20, 2020		1 at Buffalo Bills, Oct 13, 2013
	10 vs. Minnesota Vikings, Oct 20, 2019		1 more at 1.
Receiving Yards	205 at Green Bay Packers, Sep 25, 2016	Most TDs	4 vs. Minnesota Vikings, Oct 20, 2019
	180 vs. Minnesota Vikings, Jan 03, 2021		4 vs. New York Jets, Oct 27, 2013
Receiving Average	34.2 at Green Bay Packers, Sep 25, 2016	Miscellaneous Tackles	
	28.3 vs. Chicago Bears, Dec 16, 2017		1 vs. Minnesota Vikings, Jan 03, 2021 10 more at 1.
	SINGLE-GAME HIGHS - P	OSTSEASON: RECEIVING	
Receptions	8 vs. San Diego Chargers, Jan 05, 2014	Longest Receptions	49 vs. San Diego Chargers, Jan 05, 2014
	4 at Seattle Seahawks, Jan 07, 2017		30 at Seattle Seahawks, Jan 07, 2017
D	1 more at 4.	All-Purpose Yards	130 vs. San Diego Chargers, Jan 05, 2014
Receiving Yards	130 vs. San Diego Chargers, Jan 05, 2014		81 at Seattle Seahawks, Jan 07, 2017
	81 at Seattle Seahawks, Jan 07, 2017	Miscellaneous Tackles	1 vs. San Diego Chargers, Jan 05, 2014

# 100-YARD RECEIVING GAMES (13): REGULAR SEASON

DATE	TEAM	NO.	YDS.	AVG.	LG	TD
10/27/13	JETS	8	122	15.3	45	4
09/18/16	TITANS	8	118	14.8	47	0
09/25/16	at Packers	6	205	34.2	73t	2
10/29/17	STEELERS	6	128	21.3	43	0
11/06/17	at Packers	7	107	15.3	25t	2
11/23/17	VIKINGS	6	109	18.2	43t	2
10/28/18	SEAHAWKS	7	117	16.7	39t	2
09/22/19	at Eagles	6	101	16.8	27	1
11/03/19	at Raiders	8	126	15.8	47	1
12/06/20	at Bears	8	116	14.5	25t	1
12/20/20	at Titans	10	112	11.2	39	1
01/03/21	VIKINGS	8	180	22.5	43t	2
10/17/21	DOLPHINS	7	100	14.3	28t	1
		100-YARD F	RECEIVING GAMES (1): POS	STSEASON		
DATE	TEAM	NO.	YDS.	AVG.	LG	TD

01/05/14 CHARGERS

Receiving Average 20.3 at Seattle Seahawks, Jan 07, 2017

16.3 vs. San Diego Chargers, Jan 05, 2014

8

# 2021 GAME-BY-GAME REGULAR-SEASON STATISTICS (JAGUARS)

130

16.3

49

				REC	EIVING				RU	SHING				
DATE	OPPONENT	P/S	NO.	YDS.	AVG.	LG	TD	NO.	YDS.	AVG.	LG	TD	W/L	SCORE
09/12	at Texans	S	5	77	15.4	33	1	0	0	0.0	0	0	L	21-37
09/19	Broncos	S	6	55	9.2	25t	1	0	0	0.0	0	0	L	13-23
09/26	Cardinals	S	6	62	10.3	14	0	0	0	0.0	0	0	L	19-31
09/30	at Bengals	Р	3	24	8.0	10	0	0	0	0.0	0	0	L	21-24
10/10	Titans	S	1	25	25.0	25	0	0	0	0.0	0	0	L	19-37
10/17	Dolphins	S	7	100	14.3	28t	1	0	0	0.0	0	0	W	23-20
10/31	at Seahawks	S	5	35	7.0	13	0	0	0	0.0	0	0	L	7-31
11/07	Bills	S	3	21	7.0	12	0	0	0	0.0	0	0	W	9-6
11/14	at Colts	S	2	35	17.5	23	0	0	0	0.0	0	0	L	17-23
11/21	49ers	S	4	52	13.0	22	0	0	0	0.0	0	0	L	10-30
11/28	Falcons	S	4	43	10.8	21	0	0	0	0.0	0	0	L	14-21
12/05	at Rams	S	2	11	5.5	6	0	0	0	0.0	0	0	L	7-37
12/12	at Titans	S	6	70	11.7	31	0	0	0	0.0	0	0	L	0-20
12/19	Texans	S	2	14	7.0	9	0	0	0	0.0	0	0	L	16-30
12/26	at Jets	S	8	74	9.3	19	0	0	0	0.0	0	0	L	21-26
01/02	at Patriots	S	2	46	23.0	24	0	0	0	0.0	0	0	L	10-50
01/09	Colts	S	7	88	12.6	29	1	0	0	0.0	0	0	W	26-11
2021 T	OTALS	17-16	73	832	11.4	33	4	0	0	0.0	0	0	3-14	



0



# KEY TRANSACTIONS

• Originally drafted by Jacksonville in the sixth round (197th overall) in the 2022 draft

# COLLEGE

- Appeared in 11 games in 2021 and totaled 46 tackles (33 solo), and seven passes defensed
  In 2019, played in nine games and had 26 tackles and one pass defensed
  In his sophomore season, saw action in 13 games and recorded 42 tackles (26 solo), five passes defensed and one INT
  In 2017, played in 10 games and recorded 14 tackles (13 solo) and three passes defensed

- Became the first ever draft pick in the history of Ouachita Baptist University
   Graduated with a degree in kinesiology and pre-professional studies
- Favorite athlete growing up was LeBron James

				JUNIO	R'S CI	DLLEGE	DEFEN	SIVE	STATIS	TICS								
						TACK	LES					INTER	CEPTI	ONS		FU	MBLE	S
DATE	TEAM	GP	ΤK	S	Α	TFL	YDS	SK	YDS	QBH	NO	YDS	LG	TD	PD	FF	FR	YDS
2017	Ouachita Baptist	10	14	13	1	0	0	0	0	0	0	0	0	0	3	0	0	0
2018	Ouachita Baptist	13	42	26	16	1.5	1	0	0	0	1	0	0	0	5	0	0	0
2019	Ouachita Baptist	9	26	19	7	1	1	0	0	0	0	0	0	0	1	0	0	0
2021	Ouachita Baptist	11	46	33	13	3	7	0	0	0	0	0	0	0	7	0	0	0
COLLEG	E TOTALS	43	128	91	37	3.5	9	0	0	0	1	0	0	0	16	0	0	0





# ARDEN KEY 49

**POSITION: DEFENSIVE LINEMAN** HT: 6-5 WT: 240 DOB: 5-3-1996 COLLEGE: LSU HOMETOWN: COLLEGE PARK, GA ACQ: UFA (S.F.)-'22 EXP: 5th YEAR

0 @ardenkey

# **KEY TRANSACTIONS**

- Orginally selected by Las Vegas in the third round (87th overall) of the 2018 Draft
   Signed by San Francisco as an unrestricted free agent on 4/23/21
   Signed by Jacksonville as an undrestricted free agent on 3/30/22

# PRO

# 2021 (49ers)

- Appeared in all 17 games and totaled 22 tackles (11 solo), 6.5 sacks and one pass defensed
  11/15 vs. LAR: Registered two tackles and 1.0 sack

# 2020 (Raiders)

Saw action in 14 games and compiled 15 tackles, including two tackles for loss, 11 QB hits and two passes defensed

# 2019 (Raiders)

• Played in seven games and totaled four tackles and 2.0 sacks

# 2018 (Raiders)

Appeared in all 16 contests and made 10 starts... Registered 30 total tackles and 1.0 sack

# COLLEGE

- Played in 31 games making 27 starts in three seasons at LSU... Recorded 131 total tackles, 26.5 tackles for loss and 21.0 sacks
   Selected First-Team All SEC in 2016 after compiling 56 total tackles, 12.0 sacks and 14.5 tackles for loss.. His 12.0 sacks set the single-
- season LSU sack record

# PERSONAL

- Attended Hapeville Charter Academy in Atlanta, Ga
   Son of Nicole Spencer and Arden Key Sr.
- Majored in interdisciplinary studies at LSU

# **REGULAR SEASON COMPARISON: DEFENSIVE - ATLANTA FALCONS**

				ACKLES									MISC	
DATE OPP	W/L	GP/GS	тот	SOLO	ASST	SACK	YDS.	INT	TFL	PD	QBH	TD	FF	FR
11/29/2 LV @ ATL 0	Ĺ	Р	0	0	0	0.0	0.0	0	0	0	3	0	0	0
12/19/2 SF vs. ATL	W	Р	1	1	0	1.0	11.0	0	1	0	2	0	0	0
TOTALS	1/1	2/0	1	1	0	1.0	11.0	0	1	0	5	0	0	0

					ARD	N K	EY'S I	NFL RE	GUL	AR SE/	SON D	EFEN	SIVE	STAT	ISTI	CS											
							TA	CKLES	5			IN	ITERC	EPT	IONS	;		0. F	UME	}			ST			MI:	SC
DATE	TEAM	GP	GS	ΤК	S	Α	TFL	YDS	SK	YDS	QBH	NO	YDS	LG	TD	PD	FF	FR	TD	YDS	ΤK	S	Α	FF	FR	S	Α
2018	Raiders	16	10	30	21	9	4	10	1.0	8.0	11	0	0	0	0	0	0	0	0	0	0	0	0	0	0	0	0
2019	Raiders	7	0	4	3	1	2	23	2.0	23.0	4	0	0	0	0	0	0	0	0	0	0	0	0	0	0	0	0
2020	Raiders	14	0	15	10	5	2	3	0.0	0.0	11	0	0	0	0	2	0	0	0	0	0	0	0	0	0	0	0
2021	49ers	17	0	22	11	11	5	38	6.5	51.5	17	0	0	0	0	1	0	0	0	0	0	0	0	0	0	0	0
NFL TO	TALS	54	10	71	45	26	13	74	9.5	82.5	43	0	0	0	0	3	0	0	0	0	0	0	0	0	0	0	0

					Į	RD	EN KE	Y'S NF	L PO	STSEA	SON D	EFEN	SIVE S	STAT	STIC	S											
							T	ACKLE	S				NTERO	CEPT	IONS	;		0. F	UME	3			ST			MIS	SC
DATE	TEAM	GP	GS	TK	S	Α	TFL	YDS	SK	YDS	QBH	NO	YDS	LG	TD	PD	FF	FR	TD	YDS	ΤK	S	Α	FF	FR	S	Α
2021	49ers	3	0	2		1	0	0	0.0	0.0	0	0	0	0	0	0	0	0	0	0	0	0	0	0	0	0	0
NFL TO	TALS	3	0	2	1	1	0	0	0.0	0.0	0	0	0	0	0	0	0	0	0	0	0	0	0	0	0	0	0



# SINGLE-GAME HIGHS: DEFENSIVE

	4 vs. Los Angeles Chargers, Nov 11, 2018 4 vs. Seattle Seahawks, Oct 14, 2018 4 vs. Seattle Seahawks, Oct 14, 2018	Passes Defensed	1 at Philadelphia Eagles, Sep 19, 2021 1 vs. Buffalo Bills, Oct 04, 2020 1 more at 1.
Sacks	3 vs. Los Angeles Chargers, Nov 11, 2018 1.0 vs. Houston Texans, Jan 02, 2022 1.0 vs. Atlanta Falcons, Dec 19, 2021 6 more at 1.0.	Tackles For Loss	1 vs. Houston Texans, Jan 02, 2022 1 vs. Atlanta Falcons, Dec 19, 2021 11 more at 1.
	SINGLE-GAME HIGHS	- POSTSEASON: DEFENSIV	/E

Total Tackles	1 at Green Bay Packers, Jan 22, 2022
	1 at Dallas Cowboys, Jan 16, 2022

# Solo Tackles 1 at

s 1 at Dallas Cowboys, Jan 16, 2022

# 2021 GAME-BY-GAME REGULAR-SEASON STATISTICS (49ERS)

						T/	ACKLE	S			IN	TERC	EPTI	ONS		(	0. Fl	JMB			S	Т			MIS	C		
DATE	OPPONENT	P/S	TK	S	Α	SK	YDS	TFL	YDS	QBH	NO	YDS	LG	TD	PD	FF	FR	TD	YDS	ΤK	S /	A F	FF	R	S	Α	W/L	SCORE
09/12	at Lions	Р	1	1	0	0.0	0.0	0	0	0	0	0	0	0	0	0	0	0	0	0	0	0	0	0	0	0	W	41-33
09/19	at Eagles	Р	1	1	0	0.0	0.0	0	0	1	0	0	0	0	1	0	0	0	0	0	0	0	0	0	0	0	W	17-11
09/26	Packers	Р	0	0	0	0.0	0.0	0	0	0	0	0	0	0	0	0	0	0	0	0	0	0	0	0	0	0	L	28-30
10/03	Seahawks	Р	2	1	1	0.0	0.0	0	0	0	0	0	0	0	0	0	0	0	0	0	0	0	0	0	0	0	L	21-28
10/10	at Cardinals	Р	1	0	1	0.0	0.0	0	0	0	0	0	0	0	0	0	0	0	0	0	0	0	0	0	0	0	L	10-17
10/24	Colts											NOT (	on f	OST	ER												L	18-30
10/31	at Bears											NOT (	on f	OST	ER												W	33-22
11/07	Cardinals											NOT (	on f	OST	ER												L	17-31
11/15	Rams	Р	2	2	0	1.0	8.0	1	8	1	0	0	0	0	0	0	0	0	0	0	0	0	0	0	0	0	W	31-10
11/21	at Jaguars	Р	2	1	1	1.0	6.0	1	6	1	0	0	0	0	0	0	0	0	0	0	0	0	0	0	0	0	W	30-10
11/28	Vikings	Р	2	0	2	0.0	0.0	0	0	0	0	0	0	0	0	0	0	0	0	0	0	0	0	0	0	0	W	34-26
12/05	at Seahawks	Р	3	0	3	0.5	4.0	0	0	1	0	0	0	0	0	0	0	0	0	0	0	0	0	0	0	0	L	23-30
12/12	at Bengals	Р	1	0	1	0.5	4.5	0	0	0	0	0	0	0	0	0	0	0	0	0	0	0	0	0	0	0	W	26-23+
12/19	Falcons	Р	1	1	0	1.0	11.0	1	11	2	0	0	0	0	0	0	0	0	0	0	0	0	0	0	0	0	W	31-13
12/23	at Titans	Р	1	0	1	0.0	0.0	0	0	1	0	0	0	0	0	0	0	0	0	0	0	0	0	0	0	0	L	17-20
01/02	Texans	Р	1	1	0	1.0	9.0	1	9	4	0	0	0	0	0	0	0	0	0	0	0	0	0	0	0	0	W	23-7
01/09	at Rams	Р	1	0	1	0.5	5.0	0	0	3	0	0	0	0	0	0	0	0	0	0	0	0	0	0	0	0	W	27-24+
2021 TC	DTALS	14-0	19	8	11	5.5	47.5	4	34	14	0	0	0	0	1	0	0	0	0	0	0	0	0	0	0	0	10-7	

+ - Overtime

# 2021 GAME-BY-GAME POSTSEASON STATISTICS (49ERS)

						Т	ACKL	ES			١N	ITERC	EPT	ONS			0. F	UMB	}			ST			MIS	С		
DATE	OPPONENT	P/S	ΤK	S	Α	SK	YDS	TFL	YDS	QBH	NO	YDS	LG	TD	PD	FF	FR	TD	YDS	ΤK	S	Α	FF	FR	S	Α	W/L	SCORE
01/16	at Cowboys	Р	1	1	0	0.0	0.0	0	0	0	0	0	0	0	0	0	0	0	0	0	0	0	0	0	0	0	W	23-17
01/22	at Packers	Р	1	0	1	0.0	0.0	0	0	0	0	0	0	0	0	0	0	0	0	0	0	0	0	0	0	0	W	13-10
01/30	at Rams	Р	0	0	0	0.0	0.0	0	0	0	0	0	0	0	0	0	0	0	0	0	0	0	0	0	0	0	L	17-20
2021 TC	DTALS	3-0	2	1	1	0.0	0.0	0	0	0	0	0	0	0	0	0	0	0	0	0	0	0	0	0	0	0	2-1	





CHRISTIAN KIRK 13 **POSITION: WIDE RECEIVER** HT: 5-11 WT: 200 DOB: 11-16-1996 **COLLEGE: TEXAS A&M** HOMETOWN: SCOTTSDALE, AZ @ckirk ACQ: UFA (ARZ)-'22 @ckirk EXP: 5th YEAR



- Originally drafted by Arizona in the second round (47th overall) in the 2018 draft
   Signed by Jacksonville as an unrestricted free agent on 3/16/22

# PRO

#### 2021 (Cardinals)

- Appeared in every game, including 11 starts, for the first time in his career
   Led the team in receptions (77), receiving yards (982) and targets (103) for five TDs averaging 12.8 yards per catch
   9/12 at TEN: scored two TDs and gained 70 yards on five receptions, marked the fourth multiple-TD game of his career
- 9/26 at JAX: caught seven passes for 104 yards (14.9 avg.), marked his fourth career 100-yard performance

#### 2020 (Cardinals)

- Played in 14 games (10 starts) and posted 48 receptions for 621 yards and a career-high six TDs ... added 22 punt returns for 132 yards ... 9/20 vs. WAS: Had two receptions for 57 yards including a 49-yard catch to extend a second quarter scoring drive 10/25 vs. SEA: Had five receptions for 37 yards and two TDs, becoming just the fifth different player in franchise history to have multiple TD receptions in back-to-back games
- 11/8 vs. MIA: Caught five passes for a season-high 123 yards and a 56-yard TD, marked his fifth-career TD reception of 50+ yards

#### 2019 (Cardinals)

- Totaled 68 receptions for 709 yards and three TDs in 13 games (all starts) ... added 10 carries for 93 yards

- 9/15 at BAL: had his first career 100-yard performance with a 114 yards on six receptions, joined Larry Fitzgerald as the first pair of Cardinals players with 100 receiving yards in a game since Fitzgerald (133) and Michael Floyd (101) vs. SF (11/13/16) ...
  9/22 vs. CAR: established a career high with 10 receptions and had a six-yard carry
  12/8 vs. PIT: Posted game-high marks with eight receptions for 85 yards, his 100th-career reception in his 22nd-career game against the Steelers, becoming the second-fastest player in franchise history to reach the milestone behind only Anguan Boldin (16 games)

#### 2018 (Cardinals)

- Turned in a highly productive rookie campaign with 43 receptions for 590 yards and three TDs, three carries for 35 yards and 21 punt returns for 164 yards in 12 games (seven starts) prior to a season-ending foot injury Named to the PFWA All-Rookie team as a punt returner ...
- At the time of his injury, ranked second in the NFL in receptions (43) and third in receiving yards (590) among rookie WRs with TD catches rookies with mulliple TD catches of 50+ yards

#### COLLEGE

- DULLEGE
  During his three seasons at Texas A&M, started 36 of 39 games played and totaled 234 receptions for 2,856 yards and 26 receiving TDs, 23 rushing attempts for 120 yards, 48 kickoff returns for 1,048 yards and a TD, and 37 punt returns for 814 yards and six TDs
  Despite playing just three seasons, fell just 29 receptions shy of breaking the SEC all-time receptions record (262 by Jordan Matthews) and 19 receptions shy of breaking the Aggies career receptions leader (252 by Ryan Swope)
  Earned first-team All-SEC honors as a return man and as an all-purpose player in both 2016 and 2017
  Named SEC Defensive Player of the Year, earned consensus First Team All American honors and was honored with the Bronco Nagurski Award, presented to the nation's top defensive player, as a senior in 2018
  Against New Mexico State in 2016, became the first player in A&M history with two punt return TDs in a game
  Left Texas A&M as the NCAA's career active leader in punt return average (22.0) and punt return TDs (6) ... his six career punt return TDs doubled the previous school career record

#### PFRSONA

- Attended Saguaro (Scottsdale, AZ) High School where he was named an All-American by Under Armour, MaxPreps and PrepStar and was the Gatorade Player of the Year in Arizona as a senior in 2014 Majored in University Studies with a concentration in Business at the Mays Business School Created the "Kicks from Kirk" program which offered fans the opportunity to win a free pair of Adidas shoes each week courtesy of Kirk by submitting a write up of someone who has significantly impacted their lives... Kirk selected a winner each week as part of the contest In the 2019 offseason, he teamed with the Stabler Foundation to provide backpacks for the Sunshine Pack Drive to benefit the Arizona Childray's Capreer Foundation (kirk donated (40) backpacks and took part in an ovent to bell collect arts and capts, backs, journals
- Children's Cancer Foundation. Kirk donated 400 backpacks and took part in an event to help collect arts and crafts, books, journals, games, headphones and other small goods to include in the packs for children

			CHRIS	TIAN KIRK'S	S NFL REGUL	AR SEASON F	RUSHING/RI	ECEIVING	STATISTICS				
					REC	EIVING				RU	SHING		
DATE	TEAM	GP	GS	NO.	YDS.	AVG.	LG	TD	NO.	YDS.	AVG.	LG	TD
2018	Cardinals	12	7	43	590	13.7	75t	3	3	35	11.7	23	0
2019	Cardinals	13	13	68	709	10.4	69t	3	10	93	9.3	28	0
2020	Cardinals	14	10	48	621	12.9	80t	6	2	3	1.5	3	0
2021	Cardinals	17	11	77	982	12.8	50	5	1	11	11.0	11	0
NFL TO	TALS	56	41	236	2,902	12.3	80T	17	16	142	8.9	28	0



			CHRISTIAN H	(IRK'S NFL PO	STSEASON R	USHING/R	ECEIVING S	TATISTICS				
				RE	CEIVING				RU	SHING		
DATE	TEAM	GP	GS NO.	YDS.	AVG.	LG	TD	NO.	YDS.	AVG.	LG	TD
2021	Cardinals	1	0 6	51	8.5	23	0	0	0	0.0	0	0
NFL TO	TALS	1	0 6	51	8.5	23	0	0	0	0.0	0	0
			CHRISTI	AN KIRK'S NFI	L REGULAR S	EASON RE	TURN STATI	STICS				
			KICKOFF	RETURNS					<b>PUNT RETUR</b>	NS		
DATE	TEAM	RET.	YDS.	AVG.	LG	TD	NO.	FC	YDS.	AVG.	LG	TD
2018	Cardinals	0	0	0.0	0	0	21	17	164	7.8	44	0
2019	Cardinals	0	0	0.0	0	0	7	6	39	5.6	20	0
2020	Cardinals	1	20	20.0	20	0	22	10	132	6.0	24	0
2021	Cardinals	0	0	0.0	0	0	1	6	-5	-5.0	0	0
NFL TO	TALS	1	20	20.0	20	0	51	39	330	6.5	44	0
			CHRIS	TIAN KIRK'S I	NFL POSTSEA	SON RETU	RN STATIST	ICS				
			KICKOEE	PETLIPNS					DINT RETUR	NS		

			KICKOFF	RETURNS					PUNT RETU	RNS		
DATE	TEAM	RET.	YDS.	AVG.	LG	TD	NO.	FC	YDS.	AVG.	LG	TD
2021	Cardinals	0	0	0.0	0	0	1	1	0	0.0	0	0
NFL TO	TALS	0	0	0.0	0	0	1	1	0	0.0	0	0

# SINGLE-GAME HIGHS: RUSHING/RECEIVING

Rush Attempts	2 at Seattle Seahawks, Dec 22, 2019 1 vs. San Francisco 49ers, Oct 10, 2021 13 more at 1.	Kickoff Return Yards Longest Kickoff Return Fair Catches	5 vs. San Francisco 49ers, Oct 28, 2018
Rushing Yards	28 vs. Cleveland Browns, Dec 15, 2019 23 at Green Bay Packers, Dec 02, 2018	Punt Return Yards	4 vs. Denver Broncos, Oct 18, 2018 77 at New York Giants, Dec 13, 2020
Longest Runs	28 vs. Cleveland Browns, Dec 15, 2019 23 at Green Bay Packers, Dec 02, 2018	Longest Punt Return	44 vs. Washington Redskins, Sep 09, 2018 44 vs. Washington Redskins, Sep 09, 2018
Receptions	10 vs. Carolina Panthers, Sep 22, 2019 9 at Detroit Lions, Dec 19, 2021	Punt Returns	26 at Los Angeles Chargers, Nov 25, 2018 6 at New York Giants, Dec 13, 2020
Receiving Yards	138 at Tampa Bay Buccaneers, Nov 10, 2019 123 vs. Miami Dolphins, Nov 08, 2020	Punt Return Average	4 vs. Oakland Raiders, Nov 18, 2018 12.8 at New York Giants, Dec 13, 2020
Receiving Average	28.7 vs. Los Angeles Rams, Dec 13, 2021 28.3 at San Francisco 49ers, Oct 07, 2018	Most TDs	9.5 vs. Oakland Raiders, Nov 18, 2018 3 at Tampa Bay Buccaneers, Nov 10, 2019
Longest Receptions	80t at Dallas Cowboys, Oct 19, 2020 75t at San Francisco 49ers, Oct 07, 2018		2 at Tennessee Titans, Sep 12, 2021 2 more at 2.
Receiving TDs	3 at Tampa Bay Buccaneers, Nov 10, 2019 2 at Tennessee Titans, Sep 12, 2021 2 more at 2.	Miscellaneous Tackles	1 vs. Pittsburgh Steelers, Dec 08, 2019 1 at Los Angeles Chargers, Nov 25, 2018 1 more at 1.
All-Purpose Yards	138 at Tampa Bay Buccaneers, Nov 10, 2019 119 vs. Miami Dolphins, Nov 08, 2020		
Kickoff Returns	1 vs. Philadelphia Eagles, Dec 20, 2020		
	SINGLE-GAME HIGHS - POSTS	EASON: RUSHING/RECEIVIN	G
Receptions Receiving Yards Receiving Average Longest Receptions	6 at Los Angeles Rams, Jan 17, 2022 51 at Los Angeles Rams, Jan 17, 2022 8.5 at Los Angeles Rams, Jan 17, 2022 23 at Los Angeles Rams, Jan 17, 2022 8 at Los Angeles Rams, Jan 17, 2022	Fair Catches	51 at Los Angeles Rams, Jan 17, 2022 I at Los Angeles Rams, Jan 17, 2022 I at Los Angeles Rams, Jan 17, 2022

# 100-YARD RECEIVING GAMES (4): REGULAR SEASON

TEAM	NO.	YDS.	AVG.	LG	TD
at Ravens	6	114	19.0	34	0
at Buccaneers	6	138	23.0	69t	3
DOLPHINS	5	123	24.6	56t	1
at Jaguars	7	104	14.9	33	0
	at Ravens at Buccaneers DOLPHINS	TEAMNO.at Ravens6at Buccaneers6DOLPHINS5	TEAMNO.YDS.at Ravens6114at Buccaneers6138DOLPHINS5123	TEAM         NO.         YDS.         AVG.           at Ravens         6         114         19.0           at Buccaneers         6         138         23.0           DOLPHINS         5         123         24.6	at Ravens611419.034at Buccaneers613823.069tDOLPHINS512324.656t



# 2021 GAME-BY-GAME REGULAR-SEASON STATISTICS (CARDINALS)

				REC	EIVING				RU	SHING			
DATE	OPPONENT	P/S	NO.	YDS.	AVG.	LG	TD	NO.	YDS.	AVG.	LG	TD W/L	SCORE
09/12	at Titans	Р	5	70	14.0	26t	2	0	0	0.0	0	0 W	38-13
09/19	Vikings	S	3	65	21.7	35	0	0	0	0.0	0	0 W	34-33
09/26	at Jaguars	P	7	104	14.9	33	0	0	0	0.0	0	0 W	31-19
10/03	at Rams	S	1	5	5.0	5	0	0	0	0.0	0	0 W	37-20
10/10	49ers	S	5	39	7.8	9	0	1	11	11.0	11	0 W	17-10
10/17	at Browns	S	5	75	15.0	21t	1	0	0	0.0	0	0 W	37-14
10/24	Texans	P	4	50	12.5	19	1	0	0	0.0	0	0 W	31-5
10/28	Packers	S	4	46	11.5	29	0	0	0	0.0	0	0 L	21-24
11/07	at 49ers	S	6	91	15.2	50	0	0	0	0.0	0	0 W	31-17
11/14	Panthers	S	7	58	8.3	20	0	0	0	0.0	0	0 L	10-34
11/21	at Seahawks	S	2	25	12.5	14	0	0	0	0.0	0	0 W	23-13
12/05	at Bears	P	1	4	4.0	4	0	0	0	0.0	0	0 W	33-22
12/13	Rams	S	3	86	28.7	47	0	0	0	0.0	0	0 L	23-30
12/19	at Lions	S	9	94	10.4	26t	1	0	0	0.0	0	0 L	12-30
12/25	Colts	P	7	48	6.9	14	0	0	0	0.0	0	0 L	16-22
01/02	at Cowboys	P	6	79	13.2	43	0	0	0	0.0	0	0 W	25-22
01/09	Seahawks	S	2	43	21.5	35	0	0	0	0.0	0	0 L	30-38
2021 TC	DTALS	17-11	77	982	12.8	50	5	1	11	11.0	11	0 11-6	

# 2021 GAME-BY-GAME POSTSEASON STATISTICS (CARDINALS)

			REC	EIVING				RU	SHING			
DATE OPPONENT	P/S	NO.	YDS.	AVG.	LG	TD	NO.	YDS.	AVG.	LG	TD W/L	SCORE
01/17 at Rams	Р	6	51	8.5	23	0	0	0	0.0	0	0 L	11-34
2021 TOTALS	1-0	6	51	8.5	23	0	0	0	0.0	0	0 0-1	





# **KEY TRANSACTIONS**

• Originally drafted by Jacksonville in the first round (1st overall) in the 2021 draft

PRO

#### 2021 (Jaguars)

- Voted a team captain for the 2021 season
- Finished his rookie season 359-of-602 for 3,641 passing yards and 12 touchdowns... Also compiled 334 rushing yards on 73 attempts and two touchdowns
- 1/9 vs. IND: Completed 23-of-32 passes for 223 yards and two TDs for a career-high passer rating of 111.8... Completed his first 12 passes of the game and capped off Jacksonville's first drive with a 2-yard TD pass to WR Laquon Treadwell
   9/12 at HOU: Finished his Jaguars and NFL debut 28-of-51 for 332 yards, 3 TDs and 3 INTs... Lawrence's 332 yards passing was the fourth-
- most by a rookie quarterback in their first start in NFL history... Lawrence is the only rookie in franchise history to throw for 300-plus yards and at least three TDs in a single game and is one of nine players in NFL history to throw for 300-plus yards and three TDs in their first career start

#### COLLEGE

- Started 36 of 40 games in three years at Clemson (2018-20)
- His career 34-2 record as a starter is the third-best winning percentage by a starting quarterback with at least 30 career starts since Division I split in 1978
- Completed 758-of-1138 career passes (66.6 percent) for 10,098 yards with 90 touchdowns Became the first quarterback in Atlantic Coast Conference history to win three ACC Championship games and was only the sixth quarterback in ACC history to record at least 10,000 career passing yards One of only 19 players in Clemson history to be a three-time All-ACC Academic Team honoree
- Holds Clemson career records in career winning percentage (.944), pass efficiency rating (164.3), yards per passing attempt (8.87) and tied for the most wins against Top 25 opponents (nine)
   2018 ACC Rookie of the Year, ACC Offensive Rookie of the Year, Second-Team All-ACC, AP ACC Newcomer of the Year and All-ACC
- Academic selection
- 2019 First-team All-ACC selection and second straight All-ACC Academic selection
   2020 voted ACC Player of the Year, ACC Offensive Player of the Year and First-Team All-ACC honoree

#### PERSONAL

- Lawrence was the first No. 1 overall selection in Jaguars history
   Married his longtime girlfriend, Marissa, on April 10, 2021 shortly before the 2021 NFL Draft
   One of 19 players in Clemson history to be a three-time All-ACC Academic Team honoree

- Brother Chase, 27, is an award-winning painter
  Started growing out his hair on a dare with three teammates during his freshman year of high school
  Has two dogs, Indi and Jones

	TREVOR LAWRENCE'S NFL REGULAR SEASON PASSING STATISTICS														
DATE	TEAM	GP	GS	ATT.	CMP.	PCT.	YDS	AVG.	TD	INT.	LG	SK	LST	RATE	
2021	Jaguars	17	17	602	359	59.6	3,641	6.0	12	17	58	32	238	71.9	
TOTALS	6	17	17	602	359	59.6	3,641	6.0	12	17	58	32	238	71.9	

	TREVOR LAWRENCE'S NFL REGULAR SEASON RUSHING STATISTICS														
DATE	TEAM	NO.	YDS.	AVG.	LG	TD									
2021	Jaguars	73	334	4.6	26	2									
TOTALS		73	334	4.6	26	2									

# TREVOR LAWRENCE'S NFL REGULAR SEASON PASSING/RUSHING STATISTICS

								PASS	NG							RUS	SHING		
DATE	TEAM	GP	GS	ATT.	CMP.	PCT.	YDS	AVG.	TD	INT.	LG	SK	LST	RATE	NO.	YDS.	AVG.	LG	TD
2021	Jaguars	17	17	602	359	59.6	3,641	6.0	12	17	58	32	238	71.9	73	334	4.6	26	2
TOTALS	5	17	17	602	359	59.6	3,641	6.0	12	17	58	32	238	71.9	73	334	4.6	26	2



# SINGLE-GAME HIGHS: QUARTERBACK


Pass Attempts	54 at Seattle Seahawks, Oct 31, 2021 51 at Houston Texans, Sep 12, 2021	Passer Rating	111.8 vs. Indianapolis Colts, Jan 09, 2022 96.5 at Cincinnati Bengals, Sep 30, 2021
Pass Completions	32 at Seattle Seahawks, Oct 31, 2021 28 at Houston Texans, Sep 12, 2021	Rush Attempts	10 vs. Indianapolis Colts, Jan 09, 2022 8 at Cincinnati Bengals, Sep 30, 2021
Yards Passing	332 at Houston Texans, Sep 12, 2021 319 vs. Miami Dolphins, Oct 17, 2021	Rushing Yards	39 vs. Atlanta Falcons, Nov 28, 2021 37 at New York Jets, Dec 26, 2021
TD Passes	3 at Houston Texans, Sep 12, 2021 2 vs. Indianapolis Colts, Jan 09, 2022	Rushing Average	4.5 at Cincinnati Bengals, Sep 30, 2021 4.0 vs. Tennessee Titans, Oct 10, 2021
Long Passes	58 vs. Tennessee Titans, Oct 10, 2021 52 at Cincinnati Bengals, Sep 30, 2021	Longest Runs	26 at New York Jets, Dec 26, 2021 15 at New England Patriots, Jan 02, 2022
Completion Percentage	71.9 vs. Indianapolis Colts, Jan 09, 2022 70.8 at Cincinnati Bengals, Sep 30, 2021	Rushing TDs	1 vs. Tennessee Titans, Oct 10, 2021 1 at Cincinnati Bengals, Sep 30, 2021

# 300-YARD PASSING GAMES (2): REGULAR SEASON

DATE	TEAM	N0.	YDS.	AVG.	LG	TD
09/12/21	at Texans	28	332	11.9	41t	3
10/17/21	DOLPHINS	25	319	12.8	29	1

							PA	SSING			RUSHING									
DATE	OPPONENT	P/S	ATT	CMP	YDS	PCT	Y/A	Y/C	TD	INT	LG	SK/YD	RATE	ATT	YDS	LG	TD	W/L	SCORE	
09/12	at Texans	S	51	28	332	54.9	6.5	11.9	3	3	41t	1/13	70.1	1	-2	-2	0	L	21-37	
09/19	Broncos	S	33	14	118	42.4	3.6	8.4	1	2	25t	1/4	37.2	2	21	11	0	L	13-23	
09/26	Cardinals	S	34	22	219	64.7	6.4	10.0	1	2	25	3/17	68.1	6	27	10	0	L	19-31	
09/30	at Bengals	S	24	17	204	70.8	8.5	12.0	0	0	52	1/2	96.5	8	36	11	1	L	21-24	
10/10	Titans	S	33	23	273	69.7	8.3	11.9	1	1	58	2/17	92.1	7	28	8	1	L	19-37	
10/17	Dolphins	S	41	25	319	61.0	7.8	12.8	1	0	29	2/7	93.4	2	11	12	0	W	23-20	
10/31	at Seahawks	S	54	32	238	59.3	4.4	7.4	1	1	17	1/11	68.3	3	11	8	0	L	7-31	
11/07	Bills	S	26	15	118	57.7	4.5	7.9	0	0	23	2/12	69.1	3	4	3	0	W	9-6	
11/14	at Colts	S	35	16	162	45.7	4.6	10.1	0	0	24	3/10	59.5	5	33	12	0	L	17-23	
11/21	49ers	S	25	16	158	64.0	6.3	9.9	0	0	22	3/12	81.8	3	23	10	0	L	10-30	
11/28	Falcons	S	42	23	228	54.8	5.4	9.9	1	1	26	1/12	68.4	5	39	10	0	L	14-21	
12/05	at Rams	S	28	16	145	57.1	5.2	9.1	0	0	28	2/9	71.3	4	10	9	0	L	7-37	
12/12	at Titans	S	40	24	221	60.0	5.5	9.2	0	4	41	3/37	35.5	1	2	2	0	L	0-20	
12/19	Texans	S	38	22	210	57.9	5.5	9.5	0	0	30	3/21	73.4	5	21	10	0	L	16-30	
12/26	at Jets	S	39	26	280	66.7	7.2	10.8	0	0	25	1/28	87.6	6	37	26	0	L	21-26	
01/02	at Patriots	S	27	17	193	63.0	7.1	11.4	1	3	40	2/20	57.1	2	16	15	0	L	10-50	
01/09	Colts	S	32	23	223	71.9	7.0	9.7	2	0	29	1/6	111.8	10	17	8	0	W	26-11	
2021 TC	TALS	17-17	602	359	3,641	59.6	6.0	10.1	12	17	58	32/238	71.9	73	334	26	2	3-14	÷	





# WALKER LITTLE 72

**POSITION: OFFENSIVE LINEMAN** HT: 6-7 WT: 325 DOB: 4-1-1999 **COLLEGE: STANFORD** HOMETOWN: HOUSTON, TEXAS ACQ: D2-'21 EXP: 2nd YEAR

@walkerlittle45 @walker\_little 0

# **KEY TRANSACTIONS**

• Originally drafted by Jacksonville in the second round (45th overall) in the 2021 draft

PRO

#### 2021 (Jaguars)

- Appeared in nine games with three starts as a rookie
- 1/9 vs. IND: Started at left tackle and playd all 68 offensive snaps
- 11/7 vs. BUF: Started at left tackle for the first time in his career and played all 61 offensive snaps... Replaced an injured Cam Robinson
- 10/17 vs. MIA: Saw action on RB James Robinson's 1-yard touchdown run in the second quarter... Helped Robinson score a rushing TD in his fourth straight game

# COLLEGE

- Started 13 games in 2018 and earned All-Pac 12 First Team honors as a sophomore in 2018 prior to missing the 2019 season (knee injury) Opted out of the 2020 season due to COVID-19 •
- ٠
- Voted Pac-12 Freshman Co-Offensive Player of the year as well as All-Pac-12 honorable mention in 2017
   Helped Bryce Love set single-game school record with 301 rushing yards (vs. Arizona State) in third career start
   Stanford's first true freshman to start at left tackle since 2000 (Kirk Chambers)

# PERSONAL

- Is one-quarter Jamaican from his maternal grandmother and has visited Jamaica throughout his high school and college years
   Led his high school (Episcopal) to a state title in 2014
- Grandfather, Gene Little, played football at Rice and professionally for the New York Giants
- Uncle, Jack Little, played football at Texas A&M and professionally for the Baltimore Colts

# WALKER LITTLE'S NFL REGULAR SEASON STATISTICS

DATE	TEAM	GP	GS	
2021	Jaguars	9	3	
NFL TO	TALS	9	3	

DATE	OPPONENT	P/S		W/L	SCORE
09/12	at Texans		INACTIVE	L	21-37
09/19	Broncos		INACTIVE	L	13-23
09/26	Cardinals		RESERVE/COVID-19	L	19-31
09/30	at Bengals		RESERVE/COVID-19	L	21-24
10/10	Titans		DID NOT PLAY (NON-INJURY)	L	19-37
10/17	Dolphins	Р		W	23-20
10/31	at Seahawks	Р		L	7-31
11/07	Bills	S		W	9-6
11/14	at Colts		DID NOT PLAY (NON-INJURY)	L	17-23
11/21	49ers	Р		L	10-30
11/28	Falcons		DID NOT PLAY (NON-INJURY)	L	14-21
12/05	at Rams	Р		L	7-37
12/12	at Titans		DID NOT PLAY (NON-INJURY)	L	0-20
12/19	Texans	Р		L	16-30
12/26	at Jets	Р		L	21-26
01/02	at Patriots	S		L	10-50
01/09	Colts	S		w	26-11
2021 T(	DTALS	9-3		3-14	





# DEVIN LLOYD 33

**POSITION: LINEBACKER** HT: 6-3 WT: 235 DOB: 9-30-1998 **COLLEGE: UTAH** HOMETOWN: CHULA VISTA, CALIF. ACQ: D1-'22 EXP: R

@DevinLloyd\_ @devinlloyd\_

0

# KEY TRANSACTIONS

• Originally drafted by Jacksonville in the first round (27th overall) in the 2022 draft

# COLLEGE


- 47 career games as a Ute with 32 starts
  2021 Consensus All-America, the tenth such Ute in program history
  Finished his career with 43 tackles for loss, fourth-most in program history
  Tied for second-most TFLs in a season (22 in 2021)

- Finished the 2021 season as the only active Pac-12 player with three career interception return TDs
  One of six Utes all-time with three-plus career interception return TDs
  Three games in 2021 with a 90-plus grade by PFF, leading all linebackers nationally
  Ten career All-America accolades, including eight First Team honors in 2021
  Two-time Butkus Award Finalist (2020, 2021)

- Son of Joe Lloyd and Ronyta Johnson
  Both his mother and his father served in the military
- Communications major
- Born in Kansas City

	DEVIN LLOYD'S COLLEGE DEFENSIVE STATISTICS																		
							TAC	<b>(LES</b>					INTER	CEPT	IONS		F	UMB	LES
DATE	TEAM	GP	GS	тк	S	Α	TFL	YDS	SK	YDS	QBH	NO	YDS	LG	TD	PD	FF	FR	YDS
2018	Utah	14	0	6	3	3	0	0	0	0	0	0	0	0	0	0	0	0	0
2019	Utah	14	14	91	48	43	11	55	6.5	41	0	1	64	64	1	2	0	0	0
2020	Utah	14	13	110	65	45	22	97	8.0	60	2	4	36	34	0	6	0	1	0
2021	Utah	5	5	48	33	15	10	39	2.0	23	1	0	0	0	0	0	1	0	0
TC	DTALS	47	32	255	149	106	43	191	16.5	124	3	5	100	98	1	8	1	1	0





JAKE LUTON 6

**POSITION: QUARTERBACK** HT: 6-6 WT: 225 DOB: 11-4-1996 **COLLEGE: OREGON STATE** HOMETOWN: MARYSVILLE, WASH. ACQ: D6-'20 EXP: 3rd YEAR

@jakeluton6 0



### KEY TRANSACTIONS

- Originally drafted by Jacksonville in the sixth round (189th overall) of the 2020 draft
  Signed to Seattle's active roster on 9/2/21
  Signed to Miami's practice squad on 11/17/21
- Signed a reserve/future contract with Jacksonville on 2/11/22

PRO

# 2021 (Seahawks)

Appeared in two games with Seattle

# 2020 (Jaguars)

- Started in three games during his rookie campaign, completing 60 of 110 passes (54.5 comp. pct.) for 624 yards and two TDs
   11/8 vs. HOU: Made his NFL debut and completed 26 of 38 passes for 304 yards and two total TDs (one rushing, one passing)... His 304-yard performance marked the most passing yards by a rookie quarterback in their debut in franchise history... His 13-yard rushing TD brought the Jaguars within 2 in the final minutes, joining QBs Jonathan Quinn (1998) and Byron Leftwich (2003) as the only rookie quarterbacks in franchise history to throw and rush for a TD in the same game

#### COLLEGE

- Completed his Oregon State career by playing in 23 games for the Beavers, including 21 starts, after spending seasons at Ventura Community College (2016) and Idaho (2015)
- Concluded his career ranked fifth at Oregon State with 42 career TD passes and seventh with 5,227 passing yards

- Attended Marysville-Pilchuck High School and led the Tomahawks to the Wesco 3A league championship as a senior... Three-year starter at quarterback and also earned three letters at pitcher in baseball
  Son of Judd and Heather Luton
  Has three brothers: Jordan, Jace and Jaxxon
  Enjoys camping, hiking and playing with his dog

	JAKE LUTON'S NFL REGULAR SEASON PASSING STATISTICS														
DATE														RATE	
2020	Jaguars	3	3	110	60	54.5	624	5.7	2	6	73t	7	52	54.5	
2021	Seahawks	2	0	0	0	0.0	0	0.0	0	0	0	0	0	0.0	
TOTALS	5	5	3	110	60	54.5	624	5.7	2	6	73T	7	52	54.5	

		JAKE LUT	'ON'S NFL	<b>REGULAR SEASON RUSHING ST</b>	ATISTICS									
DATE														
2020	Jaguars	1	13	13.0	13t	1								
2021	Seahawks	0	0	0.0	0	0								
TOTALS		1	13	13.0	13T	1								

	JAKE LUTON'S NFL REGULAR SEASON PASSING/RUSHING STATISTICS																		
	PASSING RUSHING																		
DATE	TEAM	GP	GS	ATT.	CMP.	PCT.	YDS	AVG.	TD	INT.	LG	SK	LST	RATE	NO.	YDS.	AVG.	LG	TD
2020	Jaguars	3	3	110	60	54.5	624	5.7	2	6	73t	7	52	54.5	1	13	13.0	13t	1
2021	Seahawks	2	0	0	0	0.0	0	0.0	0	0	0	0	0	0.0	0	0	0.0	0	0
TOTALS 5 3 110 60 54.5 624 5.7 2 6 73T 7 52 54.5 1									13	13.0	13T	1							



# SINGLE-GAME HIGHS: QUARTERBACK

Pass Attempts	38 vs. Houston Texans, Nov 08, 2020 37 vs. Pittsburgh Steelers, Nov 22, 2020	Passer Rating	90.2 vs. Houston Texans, Nov 08, 2020 62.7 at Green Bay Packers, Nov 15, 2020
Pass Completions	26 vs. Houston Texans, Nov 08, 2020 18 at Green Bay Packers, Nov 15, 2020	Rush Attempts Rushing Yards	1 vs. Houston Texans, Nov 08, 2020 13 vs. Houston Texans, Nov 08, 2020
Yards Passing	304 vs. Houston Texans, Nov 08, 2020 169 at Green Bay Packers, Nov 15, 2020	Longest Runs Rushing TDs	13t vs. Houston Texans, Nov 08, 2020 1 vs. Houston Texans, Nov 08, 2020
TD Passes	1 at Green Bay Packers, Nov 15, 2020 1 vs. Houston Texans, Nov 08, 2020	-	
Long Passes	73t vs. Houston Texans, Nov 08, 2020 36 vs. Houston Texans, Nov 08, 2020		
Completion Percentage	68.4 vs. Houston Texans, Nov 08, 2020 51.4 at Green Bay Packers, Nov 15, 2020		

# **300-YARD PASSING GAMES (1): REGULAR SEASON**

DATE	TEAM	NO.	YDS.	AVG.	LG	TD
11/08/20	TEXANS	26	304	11.7	73t	1

# 2021 GAME-BY-GAME REGULAR-SEASON STATISTICS (SEAHAWKS)

PASSING RUSHING																		
DATE	OPPONENT	P/S	ATT	СМР	VDC	РСТ			D INT	LG	SK/YD	RATE		YDS	LG	TD	W/L	SCORE
		P/5	ATT	CMP	YDS	PUT	Y/A				SK/TU	RAIE	ATT	105	LU	TD		
09/12	at Colts								INACTIVE								W	28-16
09/19	Titans							ON	INACTIVE	ELIST							L	30-33+
09/26	at Vikings							ON	INACTIVE	E LIST							L	17-30
10/03	at 49ers							PR	ACTICE S	QUAD							W	28-21
10/07	Rams							PR	ACTICE S	QUAD							L	17-26
10/17	at Steelers							PR	ACTICE S	QUAD							L	20-23+
10/25	Saints							PR	ACTICE S	QUAD							L	10-13
10/31	Jaguars							PR	ACTICE S	QUAD							W	31-7
11/14	at Packers							PR	ACTICE S	QUAD							L	0-17
11/21	Cardinals							N	T ON RO	STER							L	13-23
11/29	at Football							N	T ON RO	STER							L	15-17
12/05	Team 49ers							NI	T ON RO	TED							W	30-23
12/12	at Texans								T ON RO								W	33-13
12/21	at Rams							N	T ON RO	STER							L	10-20
12/26	Bears							N	T ON RO	STER							L	24-25
01/02	Lions							N	T ON RO	STER							W	51-29
01/09	at Cardinals							N	T ON RO	STER							W	38-30
2021 T(	DTALS	0-0	0	0	0	0.0	0.0	0.0	0 0	0	0/0	0.0	0	0	0	0	7-10	

+ - Overtime





CHRIS MANHERTZ 84

**POSITION: TIGHT END** HT: 6-6 WT: 260 DOB: 4-10-1992 **COLLEGE: CANISIUS** HOMETOWN: BRONX, N.Y. ACQ: UFA (CAR)-'21 EXP: 7th YEAR

@C\_Manhertz @c\_manhertz 0

# **KEY TRANSACTIONS**

- Signed as a free agent by Buffalo on 12/30/14 Signed as a free agent by New Orleans on 8/24/15 Signed to practice squad by New Orleans on 9/7/15
- Claimed off waivers by Carolina on 10/17/16
- Signed two-year contract with Carolina on 1/29/19
  Signed as a free agent by Jacksonville on 3/17/21

#### PRO

### 2021 (Jaguars)

- Finished 2021 with six receptions for 71 yards and one touchdown in 16 games (10 starts)
  9/26 vs. ARI: Started at tight end and helped the offense rush for 159 yards on 29 attempts
  9/12 at HOU: Started at tight end and recorded one reception for 22 yards and a touchdown... Manhertz caught QB Trevor Lawrence's first career passing touchdown with 5:05 remaining in the second quarter

#### 2020 (Panthers)

- Played in all 16 games making 12 starts
- Finished the season with six receptions for 52 yards

#### 2019 (Panthers)

 Played in 15 games with six starts in 2019, primarily as a blocking tight end... Made one catch for 11 yards... Helped running back Christian McCaffrey rush for 1,387 yards, ranking third in the NFL

#### 2018 (Panthers)

Recorded first NFL touchdown on a career-long 50-yard reception from RB Christian McCaffrey

### 2017 (Panthers)

 Saw action in all 16 games in 2017 with four starts before landing on injured reserve prior to the playoffs... Made two receptions for 17 vards

#### 2016 (Saints & Panthers)

Played in four games for Carolina and an additional three games with two starts for New Orleans in 2016

# COLLEGE

- Played basketball at Canisius
- Appeared in 116 games with 94 starts... Averaged 6.5 points and 6.8 rebounds per game... Finished career ranked fourth in school history
- with 789 rebounds Led the Golden Griffins in rebounding three consecutive seasons as sophomore (2011-12), junior (2012-13) and senior (2013-14)

#### PERSONAL

- Attended Cardinal Spellman HS in the Bronx, N.Y.
- Majored in health and wellness at Canisius
- Son, Chris Jr. was born shortly before the start of the 2021 season

CHRIS MANHERTZ'S NFL REGULAR SEASON RUSHING/RECEIVING STATISTICS RECEIVING RUSHING DATE TEAM GP GS NO. YDS AVG YDS AVG I G TD NO LG 2016 Saints 3 2 0 n 0.0 0 0 0 0 0.0 0 Went from New Orleans to Carolina 0 0 2016 Panthers 4 10 10.0 10 0 0 0.0 0 2016 TOTAL 7 2 10 10.0 10 0 0 0 0.0 ۵ 1 2017 Panthers 16 4 2 17 8.5 11 0 0 0 0.0 0 2018 Panthers 16 2 52 26.0 50t 0 0 0.0 0 4 1 2019 Ω Λ 0 Panthers 15 6 11 11.0 11 Λ 0.0 1 2020 12 52 8.7 17 0 0 0 0.0 0 Panthers 16 6 2021 17 10 71 11.8 22t Λ 0 0.0 ٥ Jaquars NFL TOTALS 50T

11.8

2

0



38

18

213

87

TD

0

0

0

0

0

0

0

0

0

0

0.0

0

			CHRIS MAN	IHERTZ'S NFL P	OSTSEASON	RUSHING/	RECEIVING	STATISTICS					
				R	ECEIVING				RL	JSHING			
DATE	TEAM	GP	GS N	D. YDS.	AVG.	LG	TD	NO.	YDS.	AVG.	LG	TD	
2017	Panthers	0	0	0 0	0.0	0	0	0	0	0.0	0	0	
NFL TO	TALS	0	0	0 0	0.0	0	0	0	0	0.0	0	0	
	CHRIS MANHERTZ'S NFL REGULAR SEASON RETURN STATISTICS												
	KICKOFF RETURNS PUNT RETURNS												
DATE	TEAM	RET.	YDS.	AVG.	LG	TD	NO.	FC	YDS.	AVG.	LG	TD	
2016	Saints	0	0	0.0	0	0	0	0	0	0.0	0	0	
				Went fro	om New Orle	ans to Car	rolina.						
2016	Panthers	0	0	0.0	0	0	0	0	0	0.0	0	0	
2016	TOTAL	0	0	0.0	0	0	0	0	0	0.0	0	0	
2017	Panthers	0	0	0.0	0	0	0	0	0	0.0	0	0	
2018	Panthers	0	0	0.0	0	O	0	0	0	0.0	0	0	
2019	Panthers	0	0	0.0	0	O	0	0	0	0.0	0	0	
2020	Panthers	0	0	0.0	0	0	0	0	0	0.0	0	0	
2021	Jaguars	0	0	0.0	0	0	0	0	0	0.0	0	0	
NFL TO	TALS	0	0	0.0	0	0	0	0	0	0.0	0	0	
			CHR	IS MANHERTZ'S	NFL POSTSE	ASON RE	TURN STATIS	TICS					

KICKOFF RETURNS PUNT RETURNS												
DATE	TEAM	RET.	YDS.	AVG.	LG	TD	NO.	FC	YDS.	AVG.	LG	TD
2017	Panthers	0	0	0.0	0	0	0	0	0	0.0	0	0
NFL TO	TALS	0	0	0.0	0	0	0	0	0	0.0	0	0

# SINGLE-GAME HIGHS: RECEIVING

Receptions	1 vs. Houston Texans, Dec 19, 2021 1 vs. Atlanta Falcons, Nov 28, 2021 16 more at 1.	Receiving TDs All-Purpose Yards	1 at Houston Texans, Sep 12, 2021 1 vs. New Orleans Saints, Dec 17, 2018 50 vs. New Orleans Saints, Dec 17, 2018
Receiving Yards	50 vs. New Orleans Saints, Dec 17, 2018	All-rui pose rui us	22 at Houston Texans, Sep 12, 2021
	22 at Houston Texans, Sep 12, 2021	Most TDs	1 at Houston Texans, Sep 12, 2021
Longest Receptions	50t vs. New Orleans Saints, Dec 17, 2018		1 vs. New Orleans Saints, Dec 17, 2018
	22t at Houston Texans, Sep 12, 2021		

				REC	EIVING				RUS	SHING			
DATE	OPPONENT	P/S	NO.	YDS.	AVG.	LG	TD	NO.	YDS.	AVG.	LG	TD W/L	SCORE
09/12	at Texans	S	1	22	22.0	22t	1	0	0	0.0	0	0 L	21-37
09/19	Broncos	S	0	0	0.0	0	0	0	0	0.0	0	0 L	13-23
09/26	Cardinals	S	0	0	0.0	0	0	0	0	0.0	0	0 L	19-31
09/30	at Bengals	S	1	7	7.0	7	0	0	0	0.0	0	0 L	21-24
10/10	Titans	S	0	0	0.0	0	0	0	0	0.0	0	0 L	19-37
10/17	Dolphins	S	1	11	11.0	11	0	0	0	0.0	0	0 W	23-20
10/31	at Seahawks	P	0	0	0.0	0	0	0	0	0.0	0	0 L	7-31
11/07	Bills	P	1	9	9.0	9	0	0	0	0.0	0	0 W	9-6
11/14	at Colts	S	0	0	0.0	0	0	0	0	0.0	0	0 L	17-23
11/21	49ers	P	0	0	0.0	0	0	0	0	0.0	0	0 L	10-30
11/28	Falcons	S	1	11	11.0	11	0	0	0	0.0	0	0 L	14-21
12/05	at Rams	S	0	0	0.0	0	0	0	0	0.0	0	0 L	7-37
12/12	at Titans	P	0	0	0.0	0	0	0	0	0.0	0	0 L	0-20
12/19	Texans	P	1	11	11.0	11	0	0	0	0.0	0	0 L	16-30
12/26	at Jets	P	0	0	0.0	0	0	0	0	0.0	0	0 L	21-26
01/02	at Patriots	P	0	0	0.0	0	0	0	0	0.0	0	0 L	10-50
01/09	Colts	S	0	0	0.0	0	0	0	0	0.0	0	0 W	26-11
2021 TC	DTALS	17-10	6	71	11.8	22T	1	0	0	0.0	0	0 3-14	





# WES MARTIN 67

**POSITION: OFFENSIVE LINEMAN** HT: 6-3 WT: 316 DOB: 5-9-1996 **COLLEGE: INDIANA** HOMETOWN: WEST MILTON, OHIO ACQ: W (NYG)-'22 EXP: 4th YEAR

@WesleyMartin76 @wesmartin76 0



### **KEY TRANSACTIONS**

- Orginally selected by Washington in the fourth round (131st overall) of the 2019 Draft
   Signed by the New York Giants as a free agent on 9/27/21
   Claimed off of waivers by Jacksonville on 5/11/22

#### PRO

# 2021 (Giants)

Appeared in seven games with one start

# 2020 (Commanders)

Played in all 16 games in his second season with five starts

#### 2019 (Commanders)

• In his rookie season, appeared in five games and made his first career start in Week 4

### COLLEGE

- Played in 50 career games making 37 starts
  Started all 12 games as a senior in 2018 and gave up two sacks in 935 snaps
  Started 12 games as a junior and recorded the most pass blocking snaps (569) among guards nationally wihtout allowing a sack
  Started 13 games at left guard as a sophomore in 2016
  Started in six games a freshman and appeared in all 13 contests

- PERSONAL
   Was a three-year football and three-year track and field letter winner in high school
  - Named first team all-state, all region, and all-conference as a senior in high scool

	WES MARTIN'S NFL REGULAR SEASON STATISTICS												
DATE	TEAM	GP	GS										
2019	Redskins	9	5										
2020	Football Team	16	5										
2021	Football Team	1	0										
				Went from <b>Washington</b> to <b>N.Y. Giants</b> .									
2021	Giants	0	0										
2021	TOTAL	1	0										
NFL TO	TALS	26	10										

# WES MARTIN'S NEL POSTSEASON STATISTICS

DATE	TEAM	GP	GS	
2020	Football Team	1	0	
NFL TOTALS		1	0	



# 2021 GAME-BY-GAME REGULAR-SEASON STATISTICS (FOOTBALL TEAM/GIANTS)

DATE	OPPONENT	P/S		W/L	SCORE
09/12	Chargers		DID NOT PLAY	L	16-20
09/16	Giants		DID NOT PLAY	W	30-29
09/26	at Bills		PRACTICE SQUAD	L	21-43
10/03	at Falcons		NOT ON ROSTER	W	34-30
10/10	Saints		NOT ON ROSTER	L	22-33
10/17	Chiefs		NOT ON ROSTER	L	13-31
10/24	at Packers		NOT ON ROSTER	L	10-24
10/31	at Broncos		NOT ON ROSTER	L	10-17
			Went from <b>Football Team</b> to <b>Giants</b> .		
11/07	Raiders		DID NOT PLAY (NON-INJURY)	W	23-16
			Went from <b>Giants</b> to <b>Football Team</b> .		
11/14	Buccaneers		NOT ON ROSTER	W	29-19
11/21	at Panthers		NOT ON ROSTER	W	27-21
11/29	Seahawks		NOT ON ROSTER	W	17-15
12/05	at Raiders		NOT ON ROSTER	W	17-15
12/12	Cowboys		NOT ON ROSTER	L	20-27
12/21	at Eagles		NOT ON ROSTER	L	17-27
12/26	at Cowboys		NOT ON ROSTER	L	14-56
01/02	Eagles		NOT ON ROSTER	L	16-20
01/09	at Giants	P		w	22-7
2021 TC	DTALS	1-0		8-10	





# **ROSS MATISCIK** 46

**POSITION: LONG SNAPPER** HT: 6-0 WT: 240 DOB: 9-13-1996 **COLLEGE: BAYLOR** HOMETOWN: MCKINNEY, TEXAS ACQ: FA-'20 EXP: 3rd YEAR

@rossmatiscik @ross\_matiscik 0

# **KEY TRANSACTIONS**

Originally signed by Jacksonville as a rookie free agent on 4/28/20

PRO

#### 2021 (Jaguars)

- Handled long snapping duties in all 17 games in 2021
  10/17 vs. MIA: Handled long snapping duties, helping K Matthew Wright convert on the game-tying 54-yard and game-winning 53-yard field goals
- 9/19 vs. DEN: Served as team's long snapper and recorded one special teams tackle on a punt return

### 2020 (Jaguars)

- Handled the team's long snapping duties in all 16 games on the season
   9/13 vs. IND: Served as the team's long snapper in NFL debut

### COLLEGE

- Appeared in 52 games throughout his college career, seeing time as a longsnapper for punts and place kicks, while also appearing at linebacker
- Played in 14 games in 2019, snapping on all punts and kicks and made 13 tackles, including 1.0 sack
  Served as the team's longsnapper for all 13 games and made 11 tackles on defense in 2018
  Played in 12 games as a sophomore in 2017 and totaled four tackles, one fumble recovery and one forced fumble
  Played in 12 games as a freshman and served as the primary long snapper

#### PERSONAL

- Attended McKinney Boyd (McKinney, Texas) High School and was a 2014 all-state selection at linebacker
   Father, Marty, played football at Bowling Green
   Brother, Paine, played football at Rice

# ROSS MATISCIK'S NFL REGULAR SEASON STATISTICS

DATE	TEAM	GP	
2020 2021	Jaguars	16	
2021	Jaguars	17	
	TALS	33	

DATE	ODDONENT		W//I	SCORE
DATE	OPPONENT		W/L	SCORE
09/12	at Texans	Р	L	21-37
09/19	Broncos	Р	L	13-23
09/26	Cardinals	Р	L	19-31
09/30	at Bengals	Р	L	21-24
10/10	Titans	Р	L	19-37
10/17	Dolphins	Р	W	23-20
10/31	at Seahawks	Р	L	7-31
11/07	Bills	Р	W	9-6
11/14	at Colts	Р	L	17-23
11/21	49ers	Р	L	10-30
11/28	Falcons	Р	L	14-21
12/05	at Rams	Р	L	7-37
12/12	at Titans	Р	L	0-20
12/19	Texans	Р	L	16-30
12/26	at Jets	Р	L	21-26
01/02	at Patriots	Р	L	10-50
01/09	Colts	Р	W	26-11
2021 T	DTALS	17	3-14	





# JAMES MCCOURT | 12

**POSITION: KICKER** HT: 6-1 WT: 216 DOB: 11-9-1997 **COLLEGE: ILLINOIS** HOMETOWN: PARKLAND, FLA. ACQ: W (LAC)-'22 EXP: R

# **KEY TRANSACTIONS**

Originally signed by the Los Angeles Chargers as a free agent on ????
 Claimed off waivers by Jacksonville on 8/23/22
 2022 (Chargers and Jaguars)

# COLLEGE

- Two-time All-Big Ten
  Most career 50+ yard field goals (8) in program history
  Single-season record holder for 50+ yard field goals (4, twice)
  39-yard field goal as tiem expired to beat No. 6 Wisconsin in the largest upset over a ranked team in Big Ten history in 40 years

- PERSONAL

   Born Nov. 9, 1997 in Ireland

   Also played lacrosse in high school

   Lists rugby payer Brian O'Driscoll as his favorite athlete because of his "outstanding work ethic on and off the field"





KC MCDERMOTT 62

**POSITION: OFFENSIVE LINEMAN** HT: 6-5 WT: 330 DOB: 4-18-1996 COLLEGE: MIAMI (FLA.) HOMETOWN: WELLINGTON, FLA. ACQ: FA-'18 EXP: 3rd YEAR

@kcmcdermott52 @kcmcdermott52 0

# **KEY TRANSACTIONS**

- Originally signed by Jacksonville as an undrafted rookie on 5/11/2018
  Released by Jacksonville on 8/31/21
  Signed to Jacksonville's practice squad on 9/1/21
  Signed to Jacksonville's active roster on 10/31/21

- PRO

#### 2021 (Jaguars)

- Appeared in nine games with one start
  1/9 vs. IND: Replaced Ben Bartch at right guard after Bartch briefly left the game with an ankle injury... Also saw action on special teams
  1/2 at N.E.: Started at right guard
  10/17 vs. MIA: Elevated from the practice squad and saw action on special teams

#### 2020 (Jaguars)

• On the active roster for seven games and appeared in five contests playing primarily on special teams... Spent the season on Jacksonville's practice squad before being promoted to the 53-man active roster on Nov. 14

### 2019 (Jaguars)

• Spent the entire season on the reserved/injured list

#### 2018 (Jaguars)

• Spent entire season as a member of the practice squad

#### COLLEGE

- Appeared in 40 career games, starting in the final 34 games of his career, along the offensive line for the Hurricanes
   Earned All-ACC Third-Team honors as a senior in 2017

#### PERSONAL

- Attended Palm Beach Central (Wellington, Fla.) High School and was a first-team all-state selection as a junior and a 2014 All-American selection by 247 sports
  He and his wife, Madison, have one son, Kasen

# KC MCDERMOTT'S NFL REGULAR SEASON STATISTICS

DATE	TEAM	GP	GS
2018	Jaguars	0	0
2019	Jaguars	0	0
2020	Jaguars	7	0
2021	Jaguars	9	1
NFL TO	TALS	16	1



DATE	OPPONENT	P/S		W/L	SCORE
09/12	at Texans		PRACTICE SQUAD	L	21-37
09/19	Broncos		PRACTICE SQUAD	L	13-23
09/26	Cardinals		PRACTICE SQUAD	L	19-31
09/30	at Bengals		PRACTICE SQUAD	L	21-24
10/10	Titans		PRACTICE SQUAD	L	19-37
10/17	Dolphins		PRACTICE SQUAD	W	23-20
10/31	at Seahawks	Р		L	7-31
11/07	Bills	Р		W	9-6
11/14	at Colts	Р		L	17-23
11/21	49ers	P		L	10-30
11/28	Falcons		INACTIVE	L	14-21
12/05	at Rams		INACTIVE	L	7-37
12/12	at Titans		DID NOT PLAY (NON-INJURY)	L	0-20
12/19	Texans	Р		L	16-30
12/26	at Jets	Р		L	21-26
01/02	at Patriots	S		L	10-50
01/09	Colts	Р		W	26-11
2021 TC	DTALS	8-1		3-14	





# **GRANT MORGAN** 55

**POSITION: LINEBACKER** HT: 5-11 WT: 224 DOB: 1-23-1998 **COLLEGE: ARKANSAS** HOMETOWN: GREENWOOD, ARK. ACQ: FA-'22 EXP: R

@grantmorgan15 2 0 @ grant\_morgan31

# KEY TRANSACTIONS

• Originally signed with Jacksonville as an undrafted free agent on 5/2/22

#### COLLEGE

- In 2021, capped a historic career at Arkansas as the school's first-ever Burlsworth Trophy winner for the nation's best player that started his career as a walk-on while also being named a finalist for the Jason Witten Collegiate Man of the Year Award
   In 2021, started all 13 games for the Razorbacks in his last year, eclipsing the 100-tackle mark for the second straight year with 101 stops
   2021 Chuck Bednarik Award Watch List
   2020 Walter Camp Second-Team All-America
   2020 First-Team All-SEC (AP, Coaches)

- Married to Sydnie
  Son of Matt Morgan and Annie Shaw
  Younger brother of former Arkansas wide receiver Drew Morgan
  Has four younger sisters, Paige, MJ, Ella, and Hattie, and a younger brother Braden
  Earned degrees in kinesiology and operations and management

GRANT MORGAN'S COLLEGE DEFENSIVE STATISTICS TACKLES INTERCEPTIONS FU													FUMBLES		
DATE TEAM GP GS TK S A TFL SK										NO YDS LG TD PD					
2017	Arkansas	12	0	38	22	16	3.5	1	0	0	0	0	2	1	
2018	Arkansas	12	0	24	8	16	2.5	0	0	0	0	0	1	0	
2019	Arkansas	12	0	39	9	30	3	1	0	0	0	0	0	0	
2020	Arkansas	9	9	111	40	71	7.5	2	1	23	23	1	6	0	
2021	Arkansas	13	13	101	40	61	7	0.5	1	0	0	0	4	0	
Т	OTALS	58	22	313	119	194	23.5	4.5	2	23	23	1	13	1	





### KEY TRANSACTIONS

• Originally drafted by Jacksonville in the third round (70th overall) in the 2022 draft

#### COLLEGE

- Named 2021 Second Team All American by both the Walter Camp Football Foundation and Pro Football Focus (PFF)
- 2021 Third Team All merica selection by Associated Press
- 2021 Third Team Att The field Selection by Associated riss
  One of only six national finalists for this year's Butkus Award, honoring the nation's best linebacker, and he was one of 18 national semifinalists for the Chuck Bednarik Award, recognizing the nation's outstanding defensive player
  Ranked No. 3 in the nation in solo tackles (6.5 per game) and ranked No. 4 in the nation in total tackles (10.9 per game) for the 2021 season
  Tied for No. 2 in the nation in interceptions returned for touchdowns, with two "Pick Sixes" on the year
  Credited with 142 tackles for the 2021 season, which ranks as the fourth best single†eason total in school history
- Tallied 267 career total tackles
- Elected a team captain as both a junior and senior at Wyoming

- Nearing completion of his bachelor's degree in mechanical engineering
   Named to the National Football Foundation Hampshire Honor Society in 2022 and earned Academic All†ountain West Conference honors four consecutive years
- The son of former Wyoming Cowboy Ty Muma, who lettered for the Cowboys in 1990 and '91

					CHA	D MUM/	'S COLLE	GE DEF	ENSIVE	STATIS	lics								
							TACK	<b>(LES</b>					INTER	CEPT	IONS		F	UMBI	LES
DATE	TEAM	GP	GS	TK	S	Α	TFL	YDS	SK	YDS	QBH	NO	YDS	LG	TD	PD	FF	FR	YDS
2018	Wyoming	2	0	2	1	1	0	0	0	0	0	0	0	0	0	0	0	0	0
2019	Wyoming	13	13	51	28	23	3	10	1	8	1	0	0	0	0	1	0	0	0
2020	Wyoming	5	5	61	27	34	4.5	10	0	0	0	0	0	0	0	1	1	1	0
2021	Wyoming	13	13	142	85	57	8	21	1.5	10	2	3	45	45	2	1	0	1	0
Т	OTALS	33	31	256	141	115	15.5	41	2.5	18	3	3	45	45	2	3	1	2	0





FOYESADE OLUOKUN 54

**POSITION: LINEBACKER** HT: 6-2 WT: 230 DOB: 8-2-1995 **COLLEGE: YALE** HOMETOWN: ST. LOUIS, MO. ACQ: UFA (ATL)-'22 EXP: 5th YEAR

@foyelicious

@foyelicious

# **KEY TRANSACTIONS**

- Originally drafted by Atlanta in the sixth round (200th overall) of the 2018 draft
   Signed by Jacksonville as an unrestricted free agent on 3/16/22

PRO

### 2021 (Falcons)

- Started all 17 games totaling 192 total tackles (102 solo), four tackles for loss, seven quarterback hits, one forced fumble, 2.0 sacks, three interceptions and six passes defensed
- In 2021, led the NFL in tackles (192) and also set new single-season career-highs in passes defensed (six), interceptions (three)
- 9/26 at NYG: Matched his career-high with 14 total tackles (nine solo), one tackle for loss and one quarterback hit in Week 3 vs. the New Ýork Giants

### 2020 (Falcons)

- Set single-season career-highs in sacks (3.0), forced fumbles (four) and quarterback hits (nine) in 15 games with 15 starts in 2020
- 11/8 vs. DEN: Recorded 10 tackles and 1.0 sack

#### 2019 (Falcons)

Recorded 56 tackles (32 solo), two tackles for loss and six special teams tackles in 16 games in 2019

#### 2018 (Falcons)

During rookie campaign, played in 16 games with seven starts, tallying 89 tackles (50 solo), two tackles for loss, two QB hits, one pass
defensed and one special teams tackle

#### COLLEGE

- Played in 42 total games for the Bulldogs and tallied 271 total tackles, 13.5 tackles for loss, and four interceptions

- Played in 42 total stops in 2016, earning Ivy League Honor Roll in games against Cornell and Princeton
  Played in just three games before suffering an injury in 2015. Blocked two FG attempts with eight tackles and two pass breakups
  Earned second-team All-Ivy League honors after playing in all 10 games and tallying a team-high 79 total tackles (36 solo) with two interceptions, one blocked kick, two pass breakups, and 1.5 tackles for a loss in 2014
  Named a second-team All-Ivy League performer after starting all 10 games during his freshman season... Received Yale's Charles Loftus Award for the most valuable freshman, posting 59 tackles, one tackle for loss, and four pass breakups

- Named all-league, all-district, and first-team all-state during his senior year at Johns Burroughs High School
   Earned eight varsity letters between football and basketball and was a team captain, all-league, and all-district in basketball
   Played high school football with Dallas Cowboys running back Ezekiel Elliott
   In 2019, he served as a celebrity chef at a March of Dimes fundraiser at the College Football Hall of Fame
   <u>https://www.foyeoluokun.com/</u> (Has his own clothing line and website)

				FOYES	SADE	DLUOI	(UN'S	NFL F	REGU	LAR S	EASON	DEF	ENSIV	E ST	ATIS	TICS	}										
							TAC	<b>(LES</b>				١N	ITERC	EPT	IONS	5		0. FI	υмв	}			ST			MIS	SC
DATE	TEAM	GP	GS	ΤK	S	Α	TFL	YDS	SK	YDS	QBH	NO	YDS	LG	TD	PD	FF	FR	TD	YDS	ΤK	S	Α	FF	FR	S	Α
2018	Falcons	16	7	89	55	34	2	4	0.0	0.0	2	0	0	0	0	1	1	0	0	0	2	1	1	0	0	0	0
2019	Falcons	16	3	56	32	24	2	3	0.0	0.0	0	0	0	0	0	0	1	0	0	0	6	4	2	0	0	0	0
2020	Falcons	15	15	117	78	39	4	18	3.0	19.0	9	2	65	51	0	4	4	1	0	0	0	0	0	0	0	0	0
2021	Falcons	17	17	192	102	90	4	19	2.0	14.0	7	3	80	56	0	6	1	0	0	0	0	0	0	0	0	0	0
NFL TO	TALS	64	42	454	267	187	12	44	5.0	33.0	18	5	145	56	0	11	7	1	0	0	8	5	3	0	0	0	0



# SINGLE-GAME HIGHS: DEFENSIVE

Total Tackles Solo Tackles	16 vs. Carolina Panthers, Oct 31, 2021 15 vs. Tampa Bay Buccaneers, Dec 05, 2021 12 vs. Carolina Panthers, Oct 11, 2020	Fumble Recoveries Tackles For Loss	1 at New Orleans Saints, Nov 22, 2020 1 vs. Detroit Lions, Dec 26, 2021 1 vs. New England Patriots, Nov 18, 2021
	10 vs. Carolina Panthers, Oct 31, 2021		10 more at 1.
Sacks	1.0 vs. New England Patriots, Nov 18, 2021 1.0 vs. Washington Football Team, Oct 03, 2021 3 more at 1.0.	Interceptions	1 at Buffalo Bills, Jan 02, 2022 1 vs. Detroit Lions, Dec 26, 2021 3 more at 1.
Passes Defensed	I 2 at Buffalo Bills, Jan 02, 2022 1 vs. Detroit Lions, Dec 26, 2021	•	56 at Miami Dolphins, Oct 24, 2021 51 at Kansas City Chiefs, Dec 27, 2020
Forced Fumbles	8 more at 1. 3 at Dallas Cowboys, Sep 20, 2020 1 at Tampa Bay Buccaneers, Sep 19, 2021 3 more at 1.	·	2 vs. Los Angeles Rams, Oct 20, 2019 1 vs. Carolina Panthers, Dec 08, 2019 5 more at 1.

# 2021 GAME-BY-GAME REGULAR-SEASON STATISTICS (FALCONS)

						TAC	KLES				IN	TERC	EPTI	IONS	5		0. FI	JMB	3		S	T			MIS	С		
DATE	OPPONENT	P/S	TK	S	Α	SK	YDS	TFL	YDS	QBH	NO	YDS	LG	TD	PD	FF	FR	TD	YDS	ΤК	S .	A F	FF	R	S	Α	W/L	SCORE
09/12	Eagles	S	8	4	4	0.0	0.0	0	0	1	0	0	0	0	0	0	0	0	0	0	0	0	C	0	0	0	L	6-32
09/19	at Buccaneers	S	9	4	5	0.0	0.0	0	0	0	0	0	0	0	0	1	0	0	0	0	0	0	C	0	0	0	L	25-48
09/26	at Giants	S	14	9	5	0.0	0.0	1	3	1	0	0	0	0	0	0	0	0	0	0	0	0	כ	0	0	0	W	17-14
10/03	Football Team	S	12	6	6	1.0	0.0	0	0	2	0	0	0	0	1	0	0	0	0	0	0	0	C	0	0	0	L	30-34
10/10	Jets	S	5	2	3	0.0	0.0	0	0	0	0	0	0	0	0	0	0	0	0	0	0	0	)	0	0	0	W	27-20
10/24	at Dolphins	S	13	8	5	0.0	0.0	0	0	0	1	56	56	0	1	0	0	0	0	0	0	0	C	0	0	0	W	30-28
10/31	Panthers	S	16	10	6	0.0	0.0	0	0	1	0	0	0	0	0	0	0	0	0	0	0	0	)	0	0	0	L	13-19
11/07	at Saints	S	9	3	6	0.0	0.0	0	0	1	0	0	0	0	0	0	0	0	0	0	0	0	C	0	0	0	W	27-25
11/14	at Cowboys	S	14	7	7	0.0	0.0	1	0	0	0	0	0	0	0	0	0	0	0	0	0	0	C	0	0	0	L	3-43
11/18	Patriots	S	10	4	6	1.0	14.0	1	14	1	0	0	0	0	0	0	0	0	0	0	0	0	)	0	0	0	L	0-25
11/28	at Jaguars	S	10	5	5	0.0	0.0	0	0	0	0	0	0	0	0	0	0	0	0	0	0	0	C	0	0	0	W	21-14
12/05	Buccaneers	S	15	8	7	0.0	0.0	0	0	0	0	0	0	0	0	0	0	0	0	0	0	0	)	0	0	0	L	17-30
12/12	at Panthers	S	7	3	4	0.0	0.0	0	0	0	0	0	0	0	1	0	0	0	0	0	0	0	כ	0	0	0	W	29-21
12/19	at 49ers	S	10	7	3	0.0	0.0	0	0	0	0	0	0	0	0	0	0	0	0	0	0	0	C	0	0	0	L	13-31
12/26	Lions	S	14	8	6	0.0	0.0	1	2	0	1	6	6	0	1	0	0	0	0	0	0	0	)	0	0	0	W	20-16
01/02	at Bills	S	13	7	6	0.0	0.0	0	0	0	1	18	18	0	2	0	0	0	0	0	0	0	C	0	0	0	L	15-29
01/09	Saints	S	13	7	6	0.0	0.0	0	0	0	0	0	0	0	0	0	0	0	0	0	0	0	)	0	0	0	L	20-30
2021 TC	DTALS	17-17	192	102	90	2.0	14.0	4	19	7	3	80	56	0	6	1	0	0	0	0	0	0 (	ו	0	0	0	7-10	





# AYO OYELOLA 35

**POSITION: SAFETY** HT: 5-11 WT: 213 DOB: 10-19-1998 **COLLEGE: UNIVERSITY OF NOTTINGHAM** HOMETOWN: ESSEX, ENGLAND ACQ: FA-'22 EXP: R

@AyoOyelola

O @aypexx

# KEY TRANSACTIONS

• Originally signed by Jacksonville via the NFL's International Pathway Program on 5/3/2022

#### COLLEGE

• Attended the University of Nottingham in the United Kingdom and earned a law degree in 2020

- Selected to participate in the NFL's International Pathway Program for the 2022-23 season
   In June of 2022, traveled back to England to participate in An Evening With Jaguars Stars, an event hosted by Sky Sports' Neil Reynolds as a player panelist with Jaguars' fans in London and Manchester
   Favorite movie is Pursuit of Happyness





# E.J. PERRY 4

**POSITION: QUARTERBACK** HT: 6-2 WT: 210 DOB: 1-1-1998 **COLLEGE: BROWN** HOMETOWN: ANDOVER, MASS. ACQ: FA-'22 EXP: R



- Originally signed by Jacksonville as a rookie free agent on 5/5/22
  Released by Jacksonville witha non-football injury designation on 7/24/22
  Signed by Jacksonville as a free agent on 8/9/22

#### COLLEGE

- Spent two seasons at Boston College (2017-18) before transferring to Brown where he played from 2019-21
   In his final season at Brown, led the Ivy League in seven different categories, including total offense (343.5), completions per game (29.5), touchdown passes (23), passing yards (3,033), passing yards per game (303.3), points responsible for (188), and points responsible for per
- game (18.8)
  In 2019, set an Ivy League record for Total Offense (3,678 yards)... First Team All-Ivy quarterback... Was the third player in Brown history to lead the team in rushing (730 yards) and passing (2,948 yards)
  Appeared in five games in 2018 and completed 69.2 percent of his passes for 277 yards and two touchdowns

#### PERSONAL

- Played for his father at Andover High School in Massachusetts
- Tied the Massachusetts state record for single-season touchdown passes with 47 as a senior
   Named the Offensive MVP at the East-West Shrine Bowl after going 13-for-18 passing for 241 yards and three touchdowns, while adding 14 rushing yards on four carries, and rushing in a pair of two-point conversions

# E.J. PERRY'S COLLEGE PASSING/RUSHING STATISTICS

					PAS	SING								Rl	JSHING
DATE TEAM	GP	CMP.	ATT.	PCT.	YDS	AVG.	TD	INT.	LG	RATE	NO.	YDS.	AVG.	LG	TD
2017 Boston College	1	0	0	0	0	0	0	0	0	0	0	0	0	0	0
2018 Boston College	5	27	39	69.2	277	55.4	2	0	38	145.8	20	70	3.5	24	1
2019 Brown	10	251	418	60.0	2,948	294.8	22	13	57	130.4	142	730	5.1	94	8
2021 Brown	10	295	444	66.4	3,033	303.3	23	14	48	134.6	111	402	3.6	56	7
COLLEGE TOTALS	26	573	901	65.2	6,258	217.8	47	27	57	136.9	273	1,202	4.4	94	16





# **GERRIT PRINCE** | 86

**POSITION: TIGHT END** HT: 6-5 WT: 241 DOB: 8-25-1997 **COLLEGE: ALABAMA BIRMINGHAM** HOMETOWN: SHAWNEE, KS. ACQ: FA-'22 EXP: R

@PrinceGerrit 5 0 @gerritprince

# KEY TRANSACTIONS

• Originally signed with Jacksonville as an undrafted free agent on 5/2/22

#### COLLEGE

- 2021 Second Team All-Conference USA
  In 2021, played in all thirteen games, making 11 starts and had 36 receptions for 699 yards and 10 TDs
  Earned Conference USA Offensive Player of the Week and the John Mackey Tight End of the Week for his performance against North Texas

- Previously attended Butler Community College
   Originally from Shawnee, Kansas and went to high school at Shawnee Morrison Northwest
   Favorite music artist is J. Cole

				GERRIT PRI	ICE'S COLLEGE RECEIVI	NG STATISTICS		
						RECEIVING		
DATE	TEAM	GP	GS	NO.	YDS	AVG	LG	TD
2018	UAB	4	0	1	4	4	4	0
2019	UAB	14	1	4	23	5.75	14	1
2020	UAB	8	6	9	102	11.33	21	4
2021	UAB	13	11	36	699	19.41	61	10
то	TALS	29	18	50	828	10.12	61	15





### **KEY TRANSACTIONS**

• Originally drafted by Jacksonville in the fourth round (140th overall) of the 2020 draft

PRO

#### 2021 (Jaguars)

- Appeared in all 17 games and posted 25 tackles from scrimmage and five special teams tackles
- 1/2 at N.E.: Saw action on defense and posted six total tackles (four solo)

- 12/26 at NYJ: Saw action on defense and special teams... Recorded the game with four total tackles (two solo)
   11/28 vs. ATL: Saw action on defense and special teams... Recorded five total tackles (three solo)
   9/12 at HOU: Saw action on defense and special teams... Recorded two assisted tackles and one assisted special teams tackle

#### 2020 (Jaguars)

- Saw action in 12 games during his rookie campaign, playing primarily on special teams and posting five special teams tackles... Placed on injured reserve on Nov. 7 with a knee injury... Activated from injured reserve on Dec. 5
   9/13 vs. IND: Saw 13 snaps on special teams in NFL debut
   10/4 at CIN: Saw action on special teams and tallied one special teams tackle

#### COLLEGE

- Only player in Miami (Fla.) history to start 52 games without missing a single start
   Finished his career with 356 tackles, which ranks ninth place in Miami (Fla.) history... Totaled 46.5 tackles for loss, 13.0 sacks, 13 passes defensed, five fumble recoveries, five fumble recoveries and one INT
- Named to the All-ACC team all four seasons, including earning First-Team honors as a junior and a senior

#### PERSONAL

- Attended Oakleaf (Orange Park, Fla.) High School, which is fewer than 25 miles from TIAA Bank Field
   Considers former Miami Hurricanes (and Panthers/Giants) LB Jon Beason his mentor
   Played Pop Warner football for the Orange Park Pee Wee Cyclones

- Was gathered with family in Jacksonville when he was drafted by the Jaguars
- Big fan of battle rap

### SHAQUILLE QUARTERMAN'S NFL REGULAR SEASON DEFENSIVE STATISTICS

							TA	CKLES	S				NTERC	EPT	IONS	5		0. F	UME	3			ST			MI	SC
DATE	TEAM	GP	GS	ТК	S	Α	TFL	YDS	SK	YDS	QBH	NO	YDS	LG	TD	PD	FF	FR	TD	YDS	ΤK	S	Α	FF	FR	S	Α
2020	Jaguars	12	0	0	0	0	0	0	0.0	0.0	0	0	0	0	0	0	0	0	0	0	6	4	2	0	0	0	0
2021	Jaguars	17	0	25	13	12	1	1	0.0	0.0	0	0	0	0	0	0	0	0	0	0	5	3	2	0	0	0	0
NFL TC	TALS	29	0	25	13	12	1	1	0.0	0.0	0	0	0	0	0	0	0	0	0	0	11	7	4	0	0	0	0

#### SINGLE-GAME HIGHS: DEFENSIVE

Total Tackles	6 at New England Patriots, Jan 02, 2022	Tackles For Loss	1 vs. Denver Broncos, Sep 19, 2021
	5 vs. Atlanta Falcons, Nov 28, 2021	Special Teams Tackles	2 vs. Atlanta Falcons, Nov 28, 2021
Solo Tackles	4 at New England Patriots, Jan 02, 2022		2 at Minnesota Vikings, Dec 06, 2020
	3 vs. Atlanta Falcons, Nov 28, 2021		1 more at 2.



						TA	CKLES	S			IN	TERCE	PT	ONS			0. FI	JME	3		S	Т			MIS	C		
DATE	OPPONENT	P/S	TK	S	Α	SK	YDS	TFL	YDS	QBH	NO	YDS	LG	TD	PD	FF	FR	TD	YDS	ΤК	S .	A I	FF	FR	S	Α	W/L	SCORE
09/12	at Texans	Р	2	0	2	0.0	0.0	0	0	0	0	0	0	0	0	0	0	0	0	1	0	1	0	0	0	0	L	21-37
09/19	Broncos	Р	4	2	2	0.0	0.0	1	1	0	0	0	0	0	0	0	0	0	0	0	0	0	0	0	0	0	L	13-23
09/26	Cardinals	Р	0	0	0	0.0	0.0	0	0	0	0	0	0	0	0	0	0	0	0	0	0	0	0	0	0	0	L	19-31
09/30	at Bengals	Р	0	0	0	0.0	0.0	0	0	0	0	0	0	0	0	0	0	0	0	0	0	0	0	0	0	0	L	21-24
10/10	Titans	Р	2	1	1	0.0	0.0	0	0	0	0	0	0	0	0	0	0	0	0	0	0	0	0	0	0	0	L	19-37
10/17	Dolphins	Р	1	0	1	0.0	0.0	0	0	0	0	0	0	0	0	0	0	0	0	0	0	0	0	0	0	0	W	23-20
10/31	at Seahawks	Р	0	0	0	0.0	0.0	0	0	0	0	0	0	0	0	0	0	0	0	0	0	0	0	0	0	0	L	7-31
11/07	Bills	Р	0	0	0	0.0	0.0	0	0	0	0	0	0	0	0	0	0	0	0	0	0	0	0	0	0	0	W	9-6
11/14	at Colts	Р	0	0	0	0.0	0.0	0	0	0	0	0	0	0	0	0	0	0	0	0	0	0	0	0	0	0	L	17-23
11/21	49ers	Р	0	0	0	0.0	0.0	0	0	0	0	0	0	0	0	0	0	0	0	0	0	0	0	0	0	0	L	10-30
11/28	Falcons	Р	5	3	2	0.0	0.0	0	0	0	0	0	0	0	0	0	0	0	0	2	2	0	0	0	0	0	L	14-21
12/05	at Rams	Р	1	1	0	0.0	0.0	0	0	0	0	0	0	0	0	0	0	0	0	0	0	0	0	0	0	0	L	7-37
12/12	at Titans	Р	0	0	0	0.0	0.0	0	0	0	0	0	0	0	0	0	0	0	0	1	0	1	0	0	0	0	L	0-20
12/19	Texans	Р	0	0	0	0.0	0.0	0	0	0	0	0	0	0	0	0	0	0	0	1	1	0	0	0	0	0	L	16-30
12/26	at Jets	Р	4	2	2	0.0	0.0	0	0	0	0	0	0	0	0	0	0	0	0	0	0	0	0	0	0	0	L	21-26
01/02	at Patriots	Р	6	4	2	0.0	0.0	0	0	0	0	0	0	0	0	0	0	0	0	0	0	0	0	0	0	0	L	10-50
01/09	Colts	Р	0	0	0	0.0	0.0	0	0	0	0	0	0	0	0	0	0	0	0	0	0	0	0	0	0	0	W	26-11
2021 TC	DTALS	17-0	25	13	12	0.0	0.0	1	1	0	0	0	0	0	0	0	0	0	0	5	3	2	0	0	0	0	3-14	





# WILL RICHARDSON JR. 76 **POSITION: OFFENSIVE LINEMAN**

HT: 6-6 WT: 320 DOB: 1-4-1996 **COLLEGE: NORTH CAROLINA STATE** HOMETOWN: BURLINGTON, N.C. ACQ: D4-'18 EXP: 4th YEAR

@Will\_MadlyLoved @Will\_MadlyLoved 0

# **KEY TRANSACTIONS**

• Originally drafted by Jacksonville in the fourth round (129th overall) of the 2018 draft

PRO

# 2021 (Jaguars)

- Played in 13 games, making two starts
  12/26 at NYJ: Started at right guard... Recovered a fumble for a touchdown in the second quarter for his first career TD
  12/5 at LAR: Started as a third offensive tackle... Replaced Ben Bartch in the fourth quarter at right guard... Played 17 total offensive
- 10/17 vs. MIA: Replaced Ben Bartch at right guard after Bartch left the game in the second quarter with a concussion... Played 42 offensive snaps
- 9/26 vs. ARI: Replaced Cam Robinson at left tackle after Robinson left the game with a shoulder injury in the third quarter... Helped the offense rush for 159 yards on 29 attempts... Also saw action on special teams

### 2020 (Jaguars)

• Saw action in all 16 games, appearing on offense and special teams... Part of an offensive line that helped rookie RB James Robinson tally the most scrimmage yards (1,414) and the second-most rushing yards (1,070) by an undrafted rookie in NFL history

### 2019 (Jaguars)

- Saw action in 15 games, starting two at left tackle for injured OL Cam Robinson during Weeks 1-2
- 9/8 vs. K.C.: Made his NFL debut with a start at left tackle
- 10/6 at CAR: Saw 45 snaps at right guard helping RB Leonard Fournette eclipse the 100-yard mark in back-to-back games for the first time since Fournette's rookie season in 2017

### 2018 (Jaguars)

Inactive for the first five games of the season, before being active in Week 6 but not playing... Placed on injured reserve on Oct. 20

#### COLLEGE

- Appeared in 34 games with 32 starts at offensive tackle for the Wolfpack
   Started all 11 games and was named Second-Team\_All-ACC by the league and the Atlantic Coast Sports Media Association in 2017 and was part of an offensive line that ranked second in the Power 5 in sacks allowed
- Did not allow a sack during his senior season in 2017


- Attended Cummings (Burlington, N.C.) High School, where he was a two-time Burlington Times-News All-Region Selection
- Special talents includes beat boxing
  Started a podcast in the Summer of 2020 called "The Sideline Story" and has interviewed several teammates

			WIL	L RICHARDSON JR.'S NFL REGULAR SEASON STATISTICS
DATE	TEAM	GP	GS	
2018	Jaguars	0	0	
2019	Jaguars	15	2	
2020	Jaguars	16	1	
2021	Jaguars	13	2	
NFL TO	TALS	44	5	



DATE	OPPONENT	P/S		W/L	SCORE
09/12	at Texans	Р		L	21-37
09/19	Broncos	Р		L	13-23
09/26	Cardinals	Р		L	19-31
09/30	at Bengals	Р		L	21-24
10/10	Titans	Р		L	19-37
10/17	Dolphins	Р		W	23-20
10/31	at Seahawks	Р		L	7-31
11/07	Bills	Р		W	9-6
11/14	at Colts	Р		L	17-23
11/21	49ers	Р		L	10-30
11/28	Falcons	Р		L	14-21
12/05	at Rams	S		L	7-37
12/12	at Titans		DID NOT PLAY (NON-INJURY)	L	0-20
12/19	Texans		INACTIVE	L	16-30
12/26	at Jets	S		L	21-26
01/02	at Patriots		INJURED RESERVE	L	10-50
01/09	Colts		RESERVE/COVID-19	W	26-11
2021 T	DTALS	13-2		3-14	





**ROY ROBERTSON-HARRIS** 95 **POSITION: DEFENSIVE LINEMAN** HT: 6-5 WT: 290 DOB: 7-23-1993 **COLLEGE: TEXAS-EL PASO** HOMETOWN: OAKLAND, CALIF. ACQ: UFA (CHI)-'21 EXP: 7th YEAR

@BigXander95

@bigxander95 0

# KEY TRANSACTIONS

- Orginally signed by Chicago as an undrafted free agent on 5/9/16
   Signed by Jacksonville as an unrestricted free agent on 3/17/21

PRO

### 2021 (Jaguars)

- Played in 14 games and recorded a career-high 37 tackles and 3.0 sacks
  12/19 vs. HOU: Started along the defensive line and recorded five total tackles (two solo)
  12/12 at TEN: Started along the defensive line and posted four total tackles (three solo), including 1.0 sack and one QB hit
- 11/28 vs. ATL: Started along the defensive line and posted two tackles and 1.0 sack, marking the first time in his career he has recorded at least 1.0 sack in back-to-back games 11/21 vs. S.F.: Started along the defensive line and totaled three tackles, including 1.0 sack and two QB hits
- 9/12 at HOU: Started at defensive end and recorded five total tackles (two solo) and one QB hit in Jaguars debut :

#### 2020 (Bears)

- Started the first four games along the defensive front
  9/13 vs. DET: Recorded two QBHs in the win over the Lions
  Was placed on Injured Reserve prior to Week 10

#### 2019 (Bears)

- Appeared in 15 games with seven starts, recording 30 tackles, 2.5 sacks, three pass defenses and three tackles for loss
  9/5 vs. GB: Posted three tackles, 1.0 sack, two tackles for loss and three quarterback hits
  9/29 vs. MIN: Had three tackles, 1.5 sacks for minus-13 yards and two quarterback hits

#### 2018 (Bears)

- Appeared in 16 games, recording 20 tackles, 3.0 sacks, two passes defensed
   9/9 at GB: Had 1.0 sack in the opener
- 1/6/19 vs. PHI: Appeared as a reserve in Wild Card playoff game

#### 2017 (Bears)

 Appeared in 13 games as a reserve, recording 12 tackles, 2.0 sacks, two tackles for loss, one pass defensed, one fumble recovery and one special teams tackle

#### COLLEGE

Tallied 138 career tackles, 25 tackles for loss, 10.5 sacks and nine pass breakups in four seasons at UTEP (2012-15)

- Attended South Grand Prairie High School
- Cousin, Carl Nicks, played for the New Orleans Saints and Tampa Bay Buccaneers and was a two-time Pro Bowler
- Multidisciplinary studies major at UTEP

			R	IY RO	BER	ISO)	N-HAR	ris' i	IFL RE	GULAR	SEAS	ON D	EFENS	SIVE	STA	IST	CS										
							TA	CKLE	s			IN	ITERC	EPT	IONS	;		0. F	UMB	}			ST			MIS	SC
DATE	TEAM	GP	GS	ΤK	S	Α	TFL	YDS	SK	YDS	QBH	NO	YDS	LG	TD	PD	FF	FR	TD	YDS	ΤK	S	Α	FF	FR	S	Α
2017	Bears	13	0	12	7	5	2	7	2.0	7.0	4	0	0	0	0	1	0	0	0	0	1	1	0	0	1	0	0
2018	Bears	16	0	22	10	12	3	22	3.0	25.0	11	0	0	0	0	2	0	0	0	0	0	0	0	0	0	0	0
2019	Bears	15	7	30	22	8	3	21	2.5	23.5	10	0	0	0	0	3	0	0	0	0	0	0	0	0	0	0	0
2020	Bears	8	6	10	7	3	1	5	0.0	0.0	5	0	0	0	0	0	0	0	0	0	0	0	0	0	0	0	0
2021	Jaguars	14	13	37	21	16	4	23	3.0	23.0	9	0	0	0	0	2	0	0	0	0	0	0	0	0	0	0	0
NFL TO	TALS	66	26	111	67	44	13	78	10.5	78.5	39	0	0	0	0	8	0	0	0	0	1	1	0	0	1	0	0

				ROY	RO	BEF	RTSON	-HARR	IS' N	FL PO	STSEA	SON	DEFEN	SIVE	STA	tist	CS										
							T	ACKLE	S				NTERC	EPT	IONS	;		0. F	UMB	3			ST			MI	SC
DATE	TEAM	GP	GS	ΤK	S	Α	TFL	YDS	SK	YDS	QBH	NO	YDS	LG	TD	PD	FF	FR	TD	YDS	TK	S	Α	井	FR	S	Α
2018	Bears	1	0	0	0	0	0	0	0.0	0.0	0	0	0	0	0	0	0	0	0	0	0	0	0	0	0	0	0
2020	Bears	0	0	0	0	0	0	0	0.0	0.0	0	0	0	0	0	0	0	0	0	0	0	0	0	0	0	0	0
NFL TO	TALS	1	0	0	0	0	0	0	0.0	0.0	0	0	0	0	0	0	0	0	0	0	0	0	0	0	0	0	0



# SINGLE-GAME HIGHS: DEFENSIVE

**Tackles For Loss** 

2 at Tennessee Titans, Dec 12, 2021 2 vs. Green Bay Packers, Sep 05, 2019 1 at Baltimore Ravens, Oct 15, 2017

Special Teams Tackles

Special Teams Fumble Recoveries 1 vs. Atlanta Falcons, Sep 10, 2017

Total Tackles	5 vs. Houston Texans, Dec 19, 2021 5 at Tennessee Titans, Dec 12, 2021 2 more at 5.
Solo Tackles	4 at Tennessee Titans, Dec 12, 2021 4 at Oakland Raiders, Oct 06, 2019 1 more at 4.
Sacks	1.5 vs. Minnesota Vikings, Sep 29, 2019 1.0 at Tennessee Titans, Dec 12, 2021 7 more at 1.0.
Passes Defensed	1 at New York Jets, Dec 26, 2021 1 at Indianapolis Colts, Nov 14, 2021 6 more at 1.

						TA	CKLE	5			IN	TERCE	PTI	ONS			0. Fl	JMB	}		S	Γ		MIS	SC		
DATE	OPPONENT	P/S	ΤK	S	Α	SK	YDS	TFL	YDS	QBH	NO	YDS	LG	TD	PD	FF	FR	TD	YDS	ΤK	S A	FF	FR	S	Α	W/L	SCORE
09/12	at Texans	S	5	2	3	0.0	0.0	0	0	1	0	0	0	0	0	0	0	0	0	0	0 0	0	0	0	0	L	21-37
09/19	Broncos	S	2	2	0	0.0	0.0	0	0	0	0	0	0	0	0	0	0	0	0	0	0 0	0	0	0	0	L	13-23
09/26	Cardinals											INA	ACTI	IVE												L	19-31
09/30	at Bengals											INA	ACTI	IVE												L	21-24
10/10	Titans											INA	ACTI	IVE												L	19-37
10/17	Dolphins	S	1	0	1	0.0	0.0	0	0	0	0	0	0	0	0	0	0	0	0	0	0 0	0	0	0	0	W	23-20
10/31	at Seahawks	Р	1	0	1	0.0	0.0	0	0	0	0	0	0	0	0	0	0	0	0	0	0 0	0	0	0	0	L	7-31
11/07	Bills	S	2	2	0	0.0	0.0	0	0	0	0	0	0	0	0	0	0	0	0	0	0 0	0	0	0	0	W	9-6
11/14	at Colts	S	2	2	0	0.0	0.0	0	0	0	0	0	0	0	1	0	0	0	0	0	0 0	0	0	0	0	L	17-23
11/21	49ers	S	4	2	2	1.0	8.0	1	8	2	0	0	0	0	0	0	0	0	0	0	0 0	0	0	0	0	L	10-30
11/28	Falcons	S	2	2	0	1.0	7.0	1	7	1	0	0	0	0	0	0	0	0	0	0	0 0	0	0	0	0	L	14-21
12/05	at Rams	S	1	0	1	0.0	0.0	0	0	0	0	0	0	0	0	0	0	0	0	0	0 0	0	0	0	0	L	7-37
12/12	at Titans	S	5	4	1	1.0	8.0	2	8	2	0	0	0	0	0	0	0	0	0	0	0 0	0	0	0	0	L	0-20
12/19	Texans	S	5	2	3	0.0	0.0	0	0	0	0	0	0	0	0	0	0	0	0	0	0 0	0	0	0	0	L	16-30
12/26	at Jets	S	4	1	3	0.0	0.0	0	0	0	0	0	0	0	1	0	0	0	0	0	0 0	0	0	0	0	L	21-26
01/02	at Patriots	S	3	2	1	0.0	0.0	0	0	0	0	0	0	0	0	0	0	0	0	0	0 0	0	0	0	0	L	10-50
01/09	Colts	S	0	0	0	0.0	0.0	0	0	3	0	0	0	0	0	0	0	0	0	0	0 0	0	0	0	0	W	26-11
2021 TC	DTALS	14-13	37	21	16	3.0	23.0	4	23	9	0	0	0	0	2	0	0	0	0	0	0 0	0	0	0	0	3-14	





# CAM ROBINSON 74

**POSITION: OFFENSIVE LINEMAN** HT: 6-6 WT: 335 DOB: 10-9-1995 **COLLEGE: ALABAMA** HOMETOWN: WEST MONROE, LA. ACQ: D2-'17 EXP: 6th YEAR

@\_crob68 രി

@crobinson\_68

# KEY TRANSACTIONS

- Originally drafted by Jacksonville in the second round (34th overall) of the 2017 draft on choice obtained from Seattle for Jaguars' second-round (35th) and sixth-round (187th overall) picks
- Jacksonville placed the franchise tag on Robinson on 3/9/21
- Reached a contract extension with Jacksonville on 6/13/22

PRO

### 2021 (Jaguars)

- Started 14 games at left tackle 12/26 at NYJ: Started at left tackle and played all 73 offensive snaps 11/28 vs. ATL: Started at left tackle and played all 73 offensive snaps 10/10 vs. TEN: Started at left tackle and helped RB James Robinson rush for a career-high 149 yards 9/26 vs. ARI: Started at left tackle and helped the offense rush for 159 yards on 29 attempts... Briefly left the game with a shoulder injury between the particular of the carted at left tackle and helped the offense rush for 159 yards on 29 attempts... Briefly left the game with a shoulder injury but returned to finish the contest

#### 2020 (Jaguars)

- Started all 16 games in which he appeared at left tackle... Part of an offensive line that helped rookie RB James Robinson tally the most scrimmage yards (1,414) and the second-most rushing yards (1,070) by an undrafted rookie in NFL history
   9/20 at TEN: Started at left tackle and helped the team rush for 165 yards

#### 2019 (Jaguars)

- Saw action and started in 14 games at left tackle after missing the first two weeks of the season with a knee injury... Part of an offensive line that helped RB Leonard Fournette gain 1,674 yards from scrimmage... Fournette became the only Jaguars player since 2011 to post at least 1,500 scrimmage yards in a single season... Winner of the 2019 Ed Block Courage Award
  9/29 at DEN: Started and aided in RB Leonard Fournette's career-high 225 yards rushing and an average of 7.1 yards per carry... The team finished with 269 total net rushing yards, the second-most in franchise history
  10/6 at CAR: Started at left tackle, helping RB Leonard Fournette eclipse the 100-yard mark in back-to-back games for the first time since fournette's career high 2019.
- Fournette's rookie season in 2017

### 2018 (Jaguars)

Started in the first two games of the season before having his 2018 campaign end early due to a knee injury

### 2017 (Jaguars)

- Part of an offensive line that helped the team lead the league in rushing for the first time in franchise history and allowed a franchise-low 24 sacks
- 9/10 at HOU: Made his NFL debut and started at left tackle and helped pave the way for the team to rush for 155 yards... Did not allow a
- 1/14 at PIT: Started and helped the team rush for 164 yards and did not allow a sack

### COLLEGE

- Started all 43 games at left tackle during his three seasons in Tuscaloosa
- Paved the way for 28 100-yard rushing performances
   Unanimous All-American and Outland Trophy winner, given annually to the nation's top interior lineman on offense or defense, in 2015
- Named First-Team All-SEC by both the conference coaches and the Associated Press
- Earned Freshman All-American honors by Sporting News and the Football Writers Association of America

#### PERSONAL

- Played at West Monroe (Louisiana) High School for Head Coach Jerry Arledge
   First-Team All-USA selection by the USA Today
- Rated as the No. 2 player in the nation by Scout.com
- ESPN rated him the No. 1 offensive tackle, No. 2 player in the state and No. 2 prospect in the ESPN 300

# CAM ROBINSON'S NEL REGULAR SEASON STATISTICS

DATE	TEAM	GP	GS	
2017	Jaguars	15	15	
2018	Jaguars	2	2	
2019	Jaguars	14	14	
2020	Jaguars	16	16	
2021	Jaguars	14	14	
NFL TO	TALS	61	61	



				CAM ROBINSON'S NFL POSTSEASON STATISTICS
DATE	TEAM	GP	GS	
2017	Jaguars	3	3	
NFL TO	TALS	3	3	

DATE	OPPONENT	P/S		W/L	SCORE
09/12	at Texans	S		L	21-37
09/19	Broncos	S		L	13-23
09/26	Cardinals	S		L	19-31
09/30	at Bengals	S		L	21-24
10/10	Titans	S		L	19-37
10/17	Dolphins	S		W	23-20
10/31	at Seahawks	S		L	7-31
11/07	Bills		DID NOT PLAY (NON-INJURY)	W	9-6
11/14	at Colts	S		L	17-23
11/21	49ers	S		L	10-30
11/28	Falcons	S		L	14-21
12/05	at Rams	S		L	7-37
12/12	at Titans	S		L	0-20
12/19	Texans	S		L	16-30
12/26	at Jets	S		L	21-26
01/02	at Patriots		RESERVE/COVID-19	L	10-50
01/09	Colts		RESERVE/COVID-19	W	26-11
2021 T	OTALS	14-14		3-14	





### **KEY TRANSACTIONS**

Originally signed by Jacksonville as a rookie free agent on 4/28/20

PRO

#### 2021 (Jaguars)

- Started in 13 games and recorded 164 rushes for 767 yards and eight touchdowns... He also caught 31 passes for 222 yards.
  Placed on injured reserve on 12/27 with an Achilles injury

- Placed on injured reserve on 12/27 with an Achilles injury
  12/19 vs. HOU: Started at running back and carried the ball 18 times for 75 yards and recorded his eighth rushing TD of the season and 15th of his career... Became the fourth undrafted player in the common-draft era to rush for at least 15 TDs in his first two seasons, joining RBs Arian Foster, Kevin Mack and Phillip Lindsay
  11/28 vs. ATL: Started at running back... Recorded 115 scrimmage yards (86 rushing and 29 receiving), marking his 11th career game with at least 100 scrimmage yards... In 24 career games, Robinson has totaled 2,266 scrimmage yards, the second-most of any Jaguars player through their first 24 career games
  9/30 at CIN: Started at running back and recorded 78 yards and 2 TDs on 18 rushing attempts, marking the third multi-TD game of his career... Robinson is the fourth player in Jaguars history to record at least three multi-TD games through his first 18 games, joining RBs Fred Taylor, Maurice Jones-Drew and Leonard Fournette... Has totaled four rushing TDs on Thursday Night Football, the most of any player in player in farchise bistory. player in franchise history
- 9/26 yes. ARI: Started at running back and finished with 134 scrimmage yards (88 rushing and 46 receiving yards), marking his 17th consecutive game with at least 50 scrimmage yards... Joined RBs Fred Taylor and Leonard Fournette as the only players in franchise history with at least 1,500 scrimmage yards (1,562) through 17 career games

### 2020 (Jaguars)

- His 1,414 scrimmage yards are the most scrimmage yards by an undrafted rookie in NFL history while his 1,070 rushing yards rank second
  Became the fourth undrafted rookie, and the fastest to do so, to total 1,000 rushing yards in NFL history
  9/13 vs. IND: Became the first undrafted rookie running back to start on Kickoff Weekend since 1990... Rushed 16 times for 62 yards and added one reception for 28 yards... His 90 scimmage yards were the sixth-most ever by an undrafted rookie on Kickoff Weekend
  9/20 at TEN: Rushed 16 times for 102 yards (6.4 avg.) and his first NFL TD... Added three receptions for 18 yards... Became the second
- undrafted rookie since 1988 to post at least 100 scrimmage yards and a rushing TD in his first or second career game (Colts RB James Mungro, 11/10/02)
- 10/25 at LAC: Posted 137 scrimmage yards (119 rushing, 18 receiving), one rushing TD and one receiving TD, including a 4-yard TD run and a 9-yard TD catch
- 1/29 vs. CLE: Started at running back and produced his fourth 100-yard rushing game of the season, amassing 128 yards on 22 attempts (5.82 rush avg.) and one TD... Added five receptions for 31 yards

#### COLLEGE

- Played in 46 games and finished career ranked No. 2 in the ISU record books in rushing yards (4,444), rushing TDs (44), all-purpose yards (5,218) and total TDs scored (46) Accumulated 136 total yards (80 rushing, 56 receiving) at the East-West Shrine Bowl, including a 63-yard rushing TD Named a consensus First-Team FCS All-American after leading the MVFC in rushing yards (1,899), yards per game (126.6) and TDs (16) in
- 2019
- Named Phil Steele First-Team All-American selection in 2018 after leading the MVC with 1,290 rushing yards and scoring 13 TDs Played in 11 games with the Redbirds in 2017 and ranked second in the MVFC and No. 11 in the FCS in rushing TDs (12) and third in the MVFC in yards (933)
- Appeared in nine games as a freshman, making two starts and rushed for 322 yards

- Four-year starter at Lutheran (Rockford, Ill.) High School, where he was also a standout in basketball Prior to the start of the 2021 season, switched his jersey number from No. 30 to No. 25 prior to this season, opting to return to the number he donned in pop warner, middle and high school... After switching his jersey number, he vowed to reward fans for their loyalty... He signed more than 100 jerseys for supporters that purchased the No. 30

			JAMES	<b>ROBINSON</b>	'S NFL REGUL	AR SEASON	RUSHING/	RECEIVING	STATISTIC	S			
					RUS	HING				REC	EIVING		
DATE	TEAM	GP	GS	NO.	YDS.	AVG.	LG	TD	NO.	YDS.	AVG.	LG	TD
2020	Jaguars	14	14	240	1,070	4.5	47	7	49	344	7.0	28	3
2021	Jaguars	14	13	164	767	4.7	58	8	31	222	7.2	26	0
NFL TO	TALS	28	27	404	1,837	4.5	58	15	80	566	7.1	28	3

			JAMES I	ROBINSON'S I	NFL REGUL/	R SEASON	RETURN ST/	ATISTICS				
			KICKOFF	RETURNS					PUNT RETU	RNS		
DATE	TEAM	RET.	YDS.	AVG.	LG	TD	NO.	FC	YDS.	AVG.	LG	TD
2020	Jaguars	0	0	0.0	0	0	0	0	0	0.0	0	0
2021	Jaguars	0	0	0.0	0	0	0	0	0	0.0	0	0
NFL TO	TALS	0	0	0.0	0	0	0	0	0	0.0	0	0



# SINGLE-GAME HIGHS: RUSHING/RECEIVING

Rush Attempts Rushing Yards	25 vs. Houston Texans, Nov 08, 2020 23 at Green Bay Packers, Nov 15, 2020 149 vs. Tennessee Titans. Oct 10, 2021	Receiving Average	13.8 vs. Miami Dolphins, Sep 24, 2020 9.7 vs. Atlanta Falcons, Nov 28, 2021 1 more at 9.7.
5	128 vs. Cleveland Browns, Nov 29, 2020	Longest Receptions	28 vs. Indianapolis Colts, Sep 13, 2020
Rushing Average	8.3 vs. Tennessee Titans, Oct 10, 2021 6.4 at Tennessee Titans, Sep 20, 2020	Receiving TDs	26 vs. Atlanta Falcons, Nov 28, 2021 1 at Baltimore Ravens, Dec 20, 2020
Longest Runs	58 vs. Tennessee Titans, Oct 10, 2021 47 vs. Tennessee Titans, Dec 13, 2020	5	1 at Los Angeles Chargers, Oct 25, 2020 1 more at 1.
Rushing TDs	2 at Cincinnati Bengals, Sep 30, 2021 2 vs. Miami Dolphins, Sep 24, 2020	All-Purpose Yards	159 vs. Cleveland Browns, Nov 29, 2020 147 vs. Tennessee Titans, Oct 10, 2021
Receptions	6 vs. Arizona Cardinals, Sep 26, 2021 6 at Minnesota Vikings, Dec 06, 2020 1 more at 6.	Most TDs	2 at Cincinnati Bengals, Sep 30, 2021 2 at Los Angeles Chargers, Oct 25, 2020 1 more at 2.
Receiving Yards	83 vs. Miami Dolphins, Sep 24, 2020 46 vs. Arizona Cardinals, Sep 26, 2021	Miscellaneous Tackles	2 at Houston Texans, Sep 12, 2021 1 vs. Pittsburgh Steelers, Nov 22, 2020

# 100-YARD RUSHING GAMES (5): REGULAR SEASON

DATE	TEAM	ATT.	YDS.	AVG.	LG	TD
09/20/20	at Titans	16	102	6.4	39	1
10/25/20	at Chargers	22	119	5.4	22	1
11/15/20	at Packers	23	109	4.7	20	0
11/29/20	BROWNS	22	128	5.8	27	1
10/10/21	TITANS	18	149	8.3	58	1

				RUS	SHING				REC	EIVING				
DATE	OPPONENT	P/S	NO.	YDS.	AVG.	LG	TD	NO.	YDS.	AVG.	LG	TD	W/L	SCORE
09/12	at Texans	S	5	25	5.0	7	0	3	29	9.7	15	0	L	21-37
09/19	Broncos	S	11	47	4.3	12	0	3	17	5.7	13	0	L	13-23
09/26	Cardinals	S	15	88	5.9	21	1	6	46	7.7	13	0	L	19-31
09/30	at Bengals	S	18	78	4.3	20	2	1	-2	-2.0	-2	0	L	21-24
10/10	Titans	S	18	149	8.3	58	1	1	-2	-2.0	-2	0	L	19-37
10/17	Dolphins	S	17	73	4.3	24	1	3	28	9.3	11	0	W	23-20
10/31	at Seahawks	S	4	22	5.5	14	0	1	17	17.0	17	0	L	7-31
11/07	Bills						INACTIV	Έ					w	9-6
11/14	at Colts	Р	12	57	4.8	18	1	4	27	6.8	9	0	L	17-23
11/21	49ers	S	12	29	2.4	7	1	2	9	4.5	6	0	L	10-30
11/28	Falcons	S	17	86	5.1	12	0	3	29	9.7	26	0	L	14-21
12/05	at Rams	S	8	24	3.0	13	0	1	11	11.0	11	0	L	7-37
12/12	at Titans	S	6	4	0.7	5	0	0	0	0.0	0	0	L	0-20
12/19	Texans	S	18	75	4.2	16	1	3	13	4.3	5	0	L	16-30
12/26	at Jets	S	3	10	3.3	9	0	0	0	0.0	0	0	L	21-26
01/02	at Patriots					INJ	URED RE	SERVE					L	10-50
01/09	Colts					INJ	URED RE	SERVE					w	26-11
2021 T	DTALS	14-13	164	767	4.7	58	8	31	222	7.2	26	0	3-14	





# **BRANDON RUSNAK** 29

**POSITION: DEFENSIVE BACK** HT: 5-11 WT: 200 DOB: 7-11-1995 **COLLEGE: MICHIGAN** HOMETOWN: WILMINGTON, DEL. ACQ: FA-'19 EXP: 4th YEAR

@brandon\_watson\_28 0



# **KEY TRANSACTIONS**

- Signed by Jacksonville as an undrafted rookie on 5/10/19
   Released by Jacksonville on 8/31/21
- Signed to Jacksonville's practice squad on 9/1/2 Signed by Jacksonville to the active roster on 12/28/21
- PRO

### 2021 (Jaguars)

- 1/9 vs. IND: Saw action on defense and special teams
  1/2 at N.E.: Saw action on defense and special teams
  12/26 at NYJ: Saw action on special teams and recorded one special teams tackle
- 9/12 at HOU: Promoted to active roster from the practice squad and played 18 snaps on special teams

#### 2020 (Jaguars)

- Appeared in all 16 games on the season, playing primarily on special teams... Notched five special teams tackles
   9/24 vs. MIA: Saw action at safety, collecting three tackles, and also appeared on special teams
   10/25 at LAC: Earned his first career start at free safety and made a career-high seven tackles

#### 2019 (Jaguars)

- Saw action in eight games during his rookie campaign... Notched one defensive tackle and four special teams tackles... Spent Weeks 1-8 on Jacksonville's practice squad before being activated to the 53-man roster prior to Week 9
   11/3 vs. HOU: Made his NFL debut, playing 19 snaps on special teams
   12/29 vs. IND: Saw action on defense and special teams, tallying one defensive tackle and one tackle on special teams

#### COLLEGE

- Appeared in 51 games for Michigan, totaling 79 tackles, 18 passes defensed and three INTs (two returned for a TD)
   Played in all 13 games at defensive back and contributed on special teams in 2018, amassing a total of 38 tackles and returned two of his three interceptions for TDs
- One of four players in program history with multiple INTs returned for touchdowns

#### PERSONAL

- Attended Eastern (Elkton, Md.) Christian Academy
- Has a passion for real estate investment

				BRA	NDO	NR	USNA	K'S N	<sup>-</sup> L RE	GULAR	SEAS	ON I	IEFENS	IVE	STAT	STI	<b>:</b> S										
							TA	CKLE	S		·		NTERC	EPT	IONS			0. F	UME	3			ST			MIS	SC
DATE	TEAM	GP	GS	ΤK	S	Α	TFL	YDS	SK	YDS	QBH	NO	YDS	LG	TD	PD	FF	FR	TD	YDS	ΤK	S	Α	FF	FR	S	Α
2019	Jaguars	8	0	1	1	0	0	0	0.0	0.0	0	0	0	0	0	0	0	0	0	0	4	3	1	0	0	0	0
2020	Jaguars	16	1	19	12	7	0	0	0.0	0.0	0	0	0	0	0	0	0	0	0	0	5	3	2	0	0	0	0
2021	Jaguars	4	0	0	0	0	0	0	0.0	0.0	0	0	0	0	0	0	0	0	0	0	1	1	0	0	0	0	0
NFL TO	TALS	28	1	20	13	7	0	0	0.0	0.0	0	0	0	0	0	0	0	0	0	0	10	7	3	0	0	0	0

### SINGLE-GAME HIGHS: DEFENSIVE

Total Tackles	7 at Los Angeles Chargers, Oct 25, 2020 5 vs. Detroit Lions. Oct 18, 2020
Solo Tackles	4 at Los Angeles Chargers, Oct 25, 2020 4 vs. Detroit Lions, Oct 18, 2020

1 at New York Jets, Dec 26, 2021 Special Teams Tackles 1 at Indianapolis Colts, Jan 03, 2021 ...8 more at 1.



						T	ACKL	ES			١N	ITERC	EPTI	ONS		0.	FUN	1B				ST			MIS	C		
DATE	OPPONENT	P/S	TK	S	Α	SK	YDS	TFL	YDS	QBH	NO	YDS	LG	TD PI	) F	FF F	R T	DY	DS	ΤK	S	Α	FF	FR	S	Α	W/L	SCORE
09/12	at Texans	Р	0	0	0	0.0	0.0	0	0	0	0	0	0	0	כ	0	0	0	0	0	0	0	0	0	0	0	L	21-37
09/19	Broncos											PRAC	TICE	E SQUA	D												L	13-23
09/26	Cardinals											PRAC	TICE	E SQUA	D												L	19-31
09/30	at Bengals											PRAC	TICE	E SQUA	D												L	21-24
10/10	Titans											PRAC	TICE	E SQUA	D												L	19-37
10/17	Dolphins											PRAC	TICE	E SQUA	D												w	23-20
10/31	at Seahawks											PRAC	TICE	E SQUA	D												L	7-31
11/07	Bills											PRAC	TICE	E SQUA	D												w	9-6
11/14	at Colts											PRAC	TICE	E SQUA	D												L	17-23
11/21	49ers											PRAC	TICE	E SQUA	D												L	10-30
11/28	Falcons											PRAC	TICE	E SQUA	D												L	14-21
12/05	at Rams											PRAC	TICE	E SQUA	D												L	7-37
12/12	at Titans											PRAC	TICE	E SQUA	D												L	0-20
12/19	Texans											PRAC	TICE	E SQUA	D												L	16-30
12/26	at Jets											PRAC	TICE	E SQUA	D												L	21-26
01/02	at Patriots	Р	0	0	0	0.0	0.0	0	0	0	0	0	0	0	כ	0	0	0	0	0	0	0	0	0	0	0	L	10-50
01/09	Colts	Р	0	0	0	0.0	0.0	0	0	0	0	0	0	0	ו	0	0	0	0	0	0	0	0	0	0	0	w	26-11
2021 TC	DTALS	3-0	0	0	0	0.0	0.0	0	0	0	0	0	0	0	)	0	0	0	0	0	0	0	0	0	0	0	3-14	





# CHAPELLE RUSSELL 53

**POSITION: LINEBACKER** HT: 6-2 WT: 236 DOB: 1-20-1997 **COLLEGE: TEMPLE** HOMETOWN: LAKEWOOD TOWNSHIP, N.J. ACQ: W (T.B.)-'20 EXP: 3rd YEAR

@DeuceRussell36 @deucerussell36\_ 0

# **KEY TRANSACTIONS**

- Originally selected by Tampa Bay in the seventh round (241st overall) of the 2020 Draft
   Claimed off waivers by Jacksonville on 1/11/21

# PRO

### 2021 (Jaguars)

- Played in 16 games and posted 14 tackles
  12/26 at NYJ: Recorded the first start of his NFL career... Finished the game tied for a team-high with seven total tackles (five solo)
  9/19 vs. DEN: Saw action on 17 special teams snaps
  9/12 at HOU: Appeared on special teams and assisted on one tackle

### 2020 (Buccaneers)

• Spent majority of the season as a member of the practice squad

#### COLLEGE

- Played in 45 games, recording 238 total tackles, 19.5 tackles for loss, 10 passes defensed, six fumble recoveries, three forced fumbles and 3.0 sacks
- Started all 13 games as a senior and finished with 73 total tackles, nine tackles for loss and three passes defensed
   As a junior in 2018 he led the NCAA in fumble recoveries with five, also had 70 total tackles and 1.5 sacks

#### PERSONAL

- Attended Lakewood High School Named to All-Class B South Team as a senior Has one brother named Anthony
- Born Chapelle Cook... Took his father's last name after high school

				CHA	PELLE	RUSS	ELL'S I	NFL R	EGULA	R SEA	SON	DEFEN	SIVE	STA	tisti	CS										
						Ţ	ACKLE	S			11	NTERC	EPT	ONS	;		0. F	UME	}			ST			MIS	SC
DATE	TEAM	GP	GS	ΤK	S	A TFL	YDS	SK	YDS	QBH	NO	YDS	LG	TD	PD	FF	FR	TD	YDS	ΤK	S	Α	FF	FR	S	Α
2020	Buccaneers	11	0	0	0	0 0	0	0.0	0.0	0	0	0	0	0	0	0	0	0	0	0	0	0	0	0	0	0
2021	Jaguars	16	1	14	8	6 0	0	0.0	0.0	0	0	0	0	0	0	0	0	0	0	4	2	2	0	0	0	0
NFL TO	TALS	27	1	14	8	50	0	0.0	0.0	0	0	0	0	0	0	0	0	0	0	4	2	2	0	0	0	0

				Cł	IAPE	LLE	RUS	SELL'	S NFL	POST	SEASO	IN DE	FENSI	VE S	TATI	STICS	8										
							TA	ACKLE	S				NTERC	EPT	IONS	3		0. F	UME	3			ST			MIS	SC
DATE	TEAM	GP	GS	ΤK	S	<b>A</b> 1	TFL	YDS	SK	YDS	QBH	NO	YDS	LG	TD	PD	FF	FR	TD	YDS	TK	S	Α	FF	FR	S	Α
2020	Buccaneers	0	0	0	0	0	0	0	0.0	0.0	0	0	0	0	0	0	0	0	0	0	0	0	0	0	0	0	0
NFL TO	TALS	0	0	0	0	0	0	0	0.0	0.0	0	0	0	0	0	0	0	0	0	0	0	0	0	0	0	0	0

# SINGLE-GAME HIGHS: DEFENSIVE

Total Tackles	7 at New York Jets, Dec 26, 2021
Solo Tackles	4 vs. Miami Dolphins, Oct 17, 2021 5 at New York Jets, Dec 26, 2021 2 vs. Miami Dolphins, Oct 17, 2021

Special Teams Tackles

1 at New York Jets, Dec 26, 2021 1 at Tennessee Titans, Dec 12, 2021 ...2 more at 1.



						Т	ACKL	ES			IN	TERC	EPTI	ONS		(	0. Fl	JMB				ST			MIS	С		
DATE	OPPONENT	P/S	ΤK	S	Α	SK	YDS	TFL	YDS	QBH	NO	YDS	LG	TD	PD	FF	FR	TD	YDS	ΤK	S	Α	FF	FR	S	Α	W/L	SCORE
09/12	at Texans	Р	0	0	0	0.0	0.0	0	0	0	0	0	0	0	0	0	0	0	0	1	0	1	0	0	0	0	L	21-37
09/19	Broncos	Р	0	0	0	0.0	0.0	0	0	0	0	0	0	0	0	0	0	0	0	0	0	0	0	0	0	0	L	13-23
09/26	Cardinals	Р	0	0	0	0.0	0.0	0	0	0	0	0	0	0	0	0	0	0	0	0	0	0	0	0	0	0	L	19-31
09/30	at Bengals	Р	0	0	0	0.0	0.0	0	0	0	0	0	0	0	0	0	0	0	0	0	0	0	0	0	0	0	L	21-24
10/10	Titans	Р	0	0	0	0.0	0.0	0	0	0	0	0	0	0	0	0	0	0	0	0	0	0	0	0	0	0	L	19-37
10/17	Dolphins	Р	4	2	2	0.0	0.0	0	0	o	0	0	0	0	0	0	0	0	0	0	0	0	0	0	0	0	w	23-20
10/31	at Seahawks	Р	0	0	0	0.0	0.0	0	0	0	0	0	0	0	0	0	0	0	0	0	0	0	0	0	0	0	L	7-31
11/07	Bills	Р	0	0	0	0.0	0.0	0	0	0	0	0	0	0	0	0	0	0	0	0	0	0	0	0	0	0	w	9-6
11/14	at Colts	Р	0	0	0	0.0	0.0	0	0	0	0	0	0	0	0	0	0	0	0	1	1	0	0	0	0	0	L	17-23
11/21	49ers	Р	1	0	1	0.0	0.0	0	0	0	0	0	0	0	0	0	0	0	0	0	0	0	0	0	0	0	L	10-30
11/28	Falcons	Р	0	0	0	0.0	0.0	0	0	o	0	0	0	0	0	0	0	0	0	0	0	0	0	0	0	0	L	14-21
12/05	at Rams	Р	2	1	1	0.0	0.0	0	0	0	0	0	0	0	0	0	0	0	0	0	0	0	0	0	0	0	L	7-37
12/12	at Titans	Р	0	0	0	0.0	0.0	0	0	o	0	0	0	0	0	0	0	0	0	1	0	1	0	0	0	0	L	0-20
12/19	Texans	Р	0	0	0	0.0	0.0	0	0	0	0	0	0	0	0	0	0	0	0	0	0	0	0	0	0	0	L	16-30
12/26	at Jets	S	7	5	2	0.0	0.0	0	0	0	0	0	0	0	0	0	0	0	0	1	1	0	0	0	0	0	L	21-26
01/02	at Patriots	Р	0	0	0	0.0	0.0	0	0	0	0	0	0	0	0	0	0	0	0	0	0	0	0	0	0	0	L	10-50
01/09	Colts											RESEF	RVE/	COV	ID-1	9											w	26-11
2021 T	DTALS	16-1	14	8	6	0.0	0.0	0	0	0	0	0	0	0	0	0	0	0	0	4	2	2	0	0	0	0	3-14	





# MEKHI SARGENT | 36

**POSITION: RUNNING BACK** HT: 5-8 WT: 208 DOB: 10-8-1997 **COLLEGE: IOWA** HOMETOWN: KEY WEST, FLA. ACQ: W (LAR)-'21 EXP: 2nd YEAR

(O) @kwsarge

# **KEY TRANSACTIONS**

- Originally signed with Tennessee as an undrafted free agent on 5/13/2021
   Signed with the Rams practice squad on 11/5/21
- Claimed off of waivers by Jacksonvile from the L.A. Rams on 12/27/21

PRO

#### 2021 (Titans and Rams)

- 1/9 vs. IND: Saw action at running back
- 1/2 at N.E.: Inactive
  Played in three games with Tennessee and three games with the Rams and totaled four carries for 9 yards
  Signed to the Rams active roster on 12/8/21

#### COLLEGE

- Attended the University of Iowa and appeared in 34 career games from 2018-20
   Carried the ball 354 times for 1,801 yards and 20 TDs, becoming the 11th player in Hawkeyes history to total 20-plus rushing TDs

#### PERSONAL

- Originally from Key West, Fla. and attended Key West High School
   Earned All-America honors as a senior
- Earned first-team all-state honors as a senior after earning third-team honors as a sophomore and junior
- Sport and recreation management major

			MEKHI	SARGENT'	S NFL REGUL	AR SEASON I	RUSHING/F	RECEIVING	STATISTICS	3			
					RUS	SHING				REC	EIVING		
DATE	TEAM	GP	GS	NO.	YDS.	AVG.	LG	TD	NO.	YDS.	AVG.	LG	TD
2021	Titans	3	0	2	4	2.0	2	0	0	0	0.0	0	0
					Went from	Tennessee	to L.A. Ran	ns.					
2021	Rams	3	0	2	5	2.5	3	0	0	0	0.0	0	0
					Went from	L.A. Rams to	Jacksonv	ille.					
2021	Jaguars	1	0	1	2	2.0	2	0	0	0	0.0	0	0
2021	TOTAL	7	0	5	11	2.2	3	0	0	0	0.0	0	0
NFL TO	TALS	7	0	5	11	2.2	3	0	0	0	0.0	0	0

# MEKHI SARGENT'S NFL REGULAR SEASON RETURN STATISTICS

			KICKOFF	RETURNS					PUNT RETU	RNS		
DATE	TEAM	RET.	YDS.	AVG.	LG	TD	NO.	FC	YDS.	AVG.	LG	TD
2021	Titans	0	0	0.0	0	0	0	0	0	0.0	0	0
				Went fr	rom Tennes	see to L.A.	Rams.					
2021	Rams	0	0	0.0	0	0	0	0	0	0.0	0	0
				Went fro	om L.A. Rar	ns to Jacks	onville.					
2021	Jaguars	0	0	0.0	0	0	0	0	0	0.0	0	0
2021	TOTAL	0	0	0.0	0	0	0	0	0	0.0	0	0
NFL TO	TALS	0	0	0.0	0	0	0	0	0	0.0	0	0

### SINGLE-GAME HIGHS: RUSHING/RECEIVING

Rush Attempts	2 vs. Jacksonville Jaguars, Dec 05, 2021 1 vs. Indianapolis Colts, Jan 09, 2022 2 more at 1.	Longest Runs	3 vs. Jacksonville Jaguars, Dec 05, 2021 2 vs. Indianapolis Colts, Jan 09, 2022 3 more at 2.
Rushing Yards	5 vs. Jacksonville Jaguars, Dec 05, 2021 2 vs. Indianapolis Colts, Jan 09, 2022 2 more at 2.	All-Purpose Yards	5 vs. Jacksonville Jaguars, Dec 05, 2021 2 vs. Indianapolis Colts, Jan 09, 2022 2 more at 2.



				RUS	SHING				REC	EIVING						
DATE	OPPONENT	P/S	N0.	YDS.	AVG.	LG	TD	NO.	YDS.	AVG.	LG	TD	W/L	SCORE		
09/12	Cardinals	Р	1	2	2.0	2	0	0	0	0.0	0	0	L	13-38		
09/19	at Seahawks	P	0	0	0.0	0	0	0	0	0.0	0	0	W	33-30+		
09/26	Colts	P	1	2	2.0	2	0	0	0	0.0	0	0	W	25-16		
10/03	at Jets			ON INACTIVE LIST L 24-												
10/10	at Jaguars			ON INACTIVE LIST W 3												
10/18	Bills					NO	INACTIV	E LIST					W	34-31		
10/24	Chiefs					I	DID NOT P	PLAY					W	27-3		
10/31	at Colts					I	DID NOT P	PLAY					W	34-31+		
						Went fi	rom Titan	s to Rams.								
11/07	Titans					PF	RACTICE S	QUAD					L	16-28		
11/15	at 49ers					PF	RACTICE S	QUAD					L	10-31		
11/28	at Packers					PF	RACTICE S	QUAD					L	28-36		
12/05	Jaguars	P	2	5	2.5	3	0	0	0	0.0	0	0	W	37-7		
12/13	at Cardinals	P	0	0	0.0	0	0	0	0	0.0	0	0	W	30-23		
12/21	Seahawks	P	0	0	0.0	0	0	0	0	0.0	0	0	W	20-10		
12/26	at Vikings						DID NOT P						W	30-23		
						Went fro		to <b>Jaguars</b> .								
01/02	at Patriots						INACTIV						L	10-50		
01/09	Colts	Р	1	2	2.0	2	0	0	0	0.0	0	0	W	26-11		
2021 T	DTALS	7-0	5	11	2.2	3	0	0	0	0.0	0	0	11-6			

+ - Overtime





**BRANDON SCHERFF** 68 **POSITION: OFFENSIVE LINEMAN** 

HT: 6-5 WT: 315 DOB: 12-26-1991 **COLLEGE: IOWA** HOMETOWN: DENISON, IOWA ACQ: UFA (WAS)-'22 EXP: 8th YEAR

@bscherff68

### **KEY TRANSACTIONS**

- Originally drafted by Washington in the first round (5th overall) in the 2015 draft
   Signed by Jacksonville as an unrestricted free agent on 3/16/22

# PRO

#### 2021 (Washington)

- Started in 11 games and only allowed 2.0 sacks
  Finished the 2021-22 season as the fourth-highest ranked guard according to PFF... He registered a 86.3 overall grade

#### 2020 (Washington)

- Played and started in all 13 games he appeared in
  Named first-team All-Pro becoming the first Washington player to be named first-team All-Pro since punter Matt Turk in 1996
  Ranked 98th on the NFL Top 100 Players of 2021 list

#### 2019 (Washington)

• Played and started in 11 games... Placed on injured reserve on [12/17].... Only gave up one and half sacks

#### 2018 (Washington)

Started in all eight games in which he appeared, allowing only one sack on the season

#### 2017 (Washington)

Started all 14 games in which he appeared, earning his second Pro Bowl selection

#### 2016 (Washington)

- Earned first career Pro Bowl selection
- Started all 16 games at right guard, joining Chris Samuels (2000-01) and Jon Jansen (1999-2000) as the only Washington offensive linemen to open their careers by starting 16 games in each of their first two NFL seasons

#### 2015 (Washington)

- Started all 16 regular season games and one postseason game played by the organization, earning PFWA All-Rookie honors Missed only one offensive snap on the year, exiting the field momentarily after losing his shoe... Became only the third rookie offensive lineman to start 16 games for Washington (Jon Jansen in 1999 and Chris Samuels in 2000)

#### COLLEGE

- Played collegiately at lowa from 2011-14, appearing in 43 games with 36 starts... In 2014, won the Outland Trophy, which is awarded annually to the nation's most outstanding interior lineman
- Started all 26 games over final two seasons at left tackle and had 36 career starts
- One of five seniors named to 2014 Leadership Group

#### PERSONAL

- Played for Jaguars Offensive Line Coach Phil Rauscher in Washington from 2018-19... Rauscher was the assistant offensive line coach for Washington in 2018 and promoted to offensive line coach in 2019 Played with Jaguars QB C.J. Beathard in college
- Atténded Denison (Iowa) High School, where he was a five sport athlete, competing in football, basketball, baseball, tennis and track and field
- Has a wife, Jenni, and a 5-year old son, Easton and a daughter, Baylor Has two german shorthaired pointers dogs, Trigger and Rusty... Both also serve as hunting dogs Avid fisherman and hunter... Hunted in South Dakota in the 2021 offseason and has also went ice fishing
- Spends his offseason back home in Iowa

# **BRANDON SCHERFE'S NEL REGULAR SEASON STATISTICS**

			-11	
DATE	TEAM	GP	GS	
2015	Redskins	16	16	
2016	Redskins	16	16	
2017	Redskins	14	14	
2018	Redskins	8	8	
2019	Redskins	11	11	
2020	Football Team	13	13	
2021	Football Team	11	11	
NFL TO	TALS	89	89	



	BRANDON SCHERFF'S NFL POSTSEASON STATISTICS										
DATE	TEAM	GP	GS								
2015	Redskins	1	1								
2020	Football Team	1	1								
NFL TO	TALS	2	2								

# 2021 GAME-BY-GAME REGULAR-SEASON STATISTICS (FOOTBALL TEAM)

DATE	OPPONENT	P/S		W/L	SCORE
09/12	Chargers	S		L	16-20
09/16	Giants	S		W	30-29
09/26	at Bills	S		L	21-43
10/03	at Falcons	S		W	34-30
10/10	Saints		ON INACTIVE LIST	L	22-33
10/17	Chiefs		ON INACTIVE LIST	L	13-31
10/24	at Packers		ON INACTIVE LIST	L	10-24
10/31	at Broncos		ON INACTIVE LIST	L	10-17
11/14	Buccaneers	S		W	29-19
11/21	at Panthers	S		W	27-21
11/29	Seahawks	S		W	17-15
12/05	at Raiders	S		W	17-15
12/12	Cowboys	S		L	20-27
12/21	at Eagles		DID NOT PLAY	L	17-27
12/26	at Cowboys		DID NOT PLAY	L	14-56
01/02	Eagles	S		L	16-20
01/09	at Giants	S		W	22-7
2021 T	DTALS	11-11		7-10	





TYLER SHATLEY 69

**POSITION: OFFENSIVE LINEMAN** HT: 6-3 WT: 305 DOB: 5-5-1991 **COLLEGE: CLEMSON** HOMETOWN: ICARD, N.C. ACQ: FA-'14 EXP: 9th YEAR

KEY TRANSACTIONS

- Originally signed by Jacksonville as an undrafted rookie on 5/12/14
   Re-signed with Jacksonville on 3/29/19

PRO

### 2021 (Jaguars)

- Appeared in 17 games and made eight starts
- 1/9 vs. IND: Started at center and played all 68 offensive snaps 1/1/4 at IND: Started at center and played all 66 offensive snaps 11/7 vs. BUF: Started at center and played all 61 offensive snaps 10/17 vs. Started at center and played all 76 offensive snaps 10/17 vs. MIA: Started at center and played all 76 offensive snaps

- 10/17 vs. MIA: Started at center and played all 66 offensive snaps

#### 2020 (Jaguars)

Appeared in all 16 games, making 10 starts along the offensive line... Part of an offensive line that helped rookie RB James Robinson tally the most scrimmage yards (1,414) and the second-most rushing yards (1,070), by an undrafted rookie in NFL history
 9/20 at TEN: Saw action at center, replacing OL Brandon Linder after he left the game with a knee injury in the third quarter, and on

@tyler\_shatley

@tyler.shatley

- special teams... Helped the team rush for 165 yards

#### 2019 (Jaguars)

Appeared in all 16 games, primarily assisting on special teams

#### 2018 (Jaguars)

Stepped in as the starting center after OL Brandon Linder was placed on injured reserve prior to Week 11

#### 2017 (Jaguars)

- Part of an offensive line that helped the team lead the league in rushing for the first time in franchise history and allowed a franchise-low
- 24 sacks • 11/5 vs. CIN: Started at center and helped the team rush for 149 yards... Part of a unit that did not allow a sack for the third time this season

### 2016 (Jaguars)

Made two starts at center and two at left guard while seeing action in all 16 games

#### 2015 (Jaguars)

Saw action in 13 games, primarily on special teams

#### 2014 (Jaguars)

• Earned spot on opening day roster after joining club as a rookie free agent... Was inactive for 15 games

### COLLEGE

- Began his career as a fullback for the Tigers, before moving to the defensive line in 2010 and the offensive line in the spring of 2012
- Played in 51 games with 27 starts
- Started 25 games on offense over his final two seasons and registered 60 knockdowns on 1,776 snaps
   As a senior in 2013, was a team captain and earned Third-Team All-ACC honors
   As a junior in 2013, named a Strength & Conditioning All-American by the NSCA

- Graduated with a degree in civil engineering

- Attended East Burke (Icard, N.C.) High School where he was the No. 3 rated fullback in the nation by Tom Lemming
- Did not play on the offensive line in high school
  As a fullback, had 2,000 rushing yards and 31 TDs in his junior and senior seasons
  Also served as the team's punter and averaged 40.7 yards per punt
- Full name is Christian Tyler Shatley
- He and his wife, Natalie, have two sons, Boone and Deacon, and a daughter, Sutton
- Is an avid fisherman



	TYLER SHATLEY'S NFL REGULAR SEASON STATISTICS										
DATE	TEAM	GP	GS								
2014	Jaguars	1	0								
2015	Jaguars	13	0								
2016	Jaguars	16	4								
2017	Jaguars	16	4								
2018	Jaguars	16	7								
2019	Jaguars	16	0								
2020	Jaguars	16	10								
2021	Jaguars	17	8								
NFL TO	TALS	111	33								
				TYLER SHATLEY'S NFL POSTSEASON STATISTICS							
DATE	TEAM	GP	GS								
2017	Jaguars	3	0								
NFL TO	TALS	3	0								

2021 GAME-BY-GAME REGI	II AR-SEASON STAT	ISTICS (JAGHARS)
	JLAN ULAUUN UTAI	

DATE	OPPONENT	D/C	W/L	S
		P/S	VV/L	
09/12	at Texans	P	L	2
09/19	Broncos	P	L	· ·
09/26	Cardinals	P	L	·
09/30	at Bengals	P	L	
10/10	Titans	P	L	1
10/17	Dolphins	S	W	2
10/31	at Seahawks	S	L	
11/07	Bills	S	W	
11/14	at Colts	S	L	1
11/21	49ers	S	L	'
11/28	Falcons	P	L	· ·
12/05	at Rams	P	L	
12/12	at Titans	S	L	
12/19	Texans	P	L	1
12/26	at Jets	P	L	2
01/02	at Patriots	S	L	1
01/09	Colts	S	W	2
2021 T	DTALS	17-8	3-14	





### **KEY TRANSACTIONS**

Originally drafted by Jacksonville in the second round (42nd overall) of the 2020 draft

PRO

#### 2021 (Jaguars)

- Concluded his second season with 63 receptions for 619 yards in 16 games, including 10 starts... Added 11 carries for 41 yards rushing
   11/21 vs. S.F.: Started at wide receiver and hauled in five passes for 50 yards... Became the second wide receiver in franchise history to record 1,000 receiving yards and 100 rushing yards in his first two seasons
   10/17 vs. MIA: Started at wide receiver and recorded six receptions for 54 yards... His 9-yard reception with 1 second left set up the game winning 53-yard field goal by K Matthew Wright
   10/10 vs. TEN: Started at wide receiver and hauled in one catch for a career-long 58 yards
   9/30 xt CIN: Started at wide receiver and hauled in one catch for a career-long 58 yards
- 9/30 at CIN: Started at wide receiver and had team-highs in both receptions (six) and receiving yards (99)... Hauled in a 52-yard pass at the end of the second quarter which was the longest reception of his career and the longest completion of Trevor Lawrence's career... Added an 11-yard rush, marking the first 100-yard scrimmage game of his career • 9/12 at HOU: Saw action at wide receiver and recorded a team-high seven receptions for 50 yards... Also added one rush for 9
- yards... With seven receptions in the game, became the fastest player (15 games) to reach 60 receptions in franchise history... After his 9yard carry in the second quarter, he became the fourth wide receiver in franchise history to reach 100 rushing yards for his career and the fastest (15 games) wide receiver to 100 rushing yards in team history

#### 2020 (Jaguars)

- Appeared in 14 games during his rookie campaign, making 12 starts... Notched a team-high 58 receptions for 600 yards (10.3 rec. avg.) and five receiving TDs... Also ran 18 times for 91 yards (5.1 rush avg.), the most by a rookie wide receiver in franchise history... His 58 receptions and five receiving TDs are the second-most by a Jaguars rookie in franchise history while his 600 receiving yards rank as the fourth-most
- 9/13 vs. IND: Started at wide receiver in his NFL debut and posted three receptions for 37 yards and one TD... Only rookie wide receiver to catch a TD pass in Week 1 12/6 at MIN: Started at wide receiver, recording three receptions for 38 yards (12.7 rec. avg.) and one TD... Also rushed twice for 30 yards,
- becoming the first wide receiver in franchise history to record 30+ rushing yards, 30+ receiving yards and one TD in the first half of a game
- **1/3 at IND:** Started at wide receiver, bringing in six receptions for 68 yards (11.3 rec. avg.) and two TDs, becoming the third rookie in franchise history to post at least two receiving TDs in the same game, joining Allen Hurns (2014) and Zach Miller (2009)

#### COLLEGE

- Declared for the draft following his junior season after appearing in 32 games and catching 149 career passes for 1,943 yards and 10 TDs... Declared for the draft following his junior season after appearing in 32 games and catching 147 career passes for 1,745 yards and roles. Added 42 rushes for 280 yards and seven TDs
  Finished his career ranked eighth in school history in all-time receptions (149) and 11th in all-time receiving yards (1,943)
  Scored a rushing and receiving TD in the same game five times during his career becoming the only player in school history to score two rushing TDs and two receiving TDs in the same game
  Totaled eight 100-yard receiving games, the fifth-most in school history
  Earned the Zach Jordan Award twice (2018 and 2019), presented annually to the school's most valuable player

- Played at DeSoto (Texas) High School and caught 46 passes for 825 yards and nine TDs as a senior
   Has grown his hair as a tribute to his father, Laviska Sr., who died when he was 10 years old
   Said his goal as an NFL player is to be a mix of Larry Fitzgerald, Julio Jones and Jarvis Landry

- Represented by Klutch Sports, the same agency as LeBron James
- Favorite movie is the Kingsman and is very interested in film Other hobbies include video games, Sodoku and pick-up basketball games

	LAVISKA SHENAULT JR.'S NFL REGULAR SEASON RUSHING/RECEIVING STATISTICS														
RECEIVING										RUSHING					
DATE	TEAM	GP	GS	NO.	YDS.	AVG.	LG	TD	NO.	YDS.	AVG.	LG	TD		
2020	Jaguars	14	12	58	600	10.3	36	5	18	91	5.1	17	0		
2021	Jaguars	16	10	63	619	9.8	58	0	11	41	3.7	11	0		
NFL TO	TALS	30	22	121	1,219	10.1	58	5	29	132	4.6	17	0		

	LAVISKA SHENAULT JR.'S NFL REGULAR SEASON RETURN STATISTICS												
			PUNT RETURNS										
DATE	TEAM	RET.	YDS.	AVG.	LG	TD	NO.	FC	YDS.	AVG.	LG	TD	
2020	Jaguars	0	0	0.0	0	0	0	0	0	0.0	0	0	
2021	Jaguars	0	0	0.0	0	0	0	0	0	0.0	0	0	
NFL TO	TALS	0	0	0.0	0	0	0	0	0	0.0	0	0	



### SINGLE-GAME HIGHS: RUSHING/RECEIVING

Rush Attempts	5 at Tennessee Titans, Sep 20, 2020 3 at Los Angeles Rams, Dec 05, 2021	Longest Receptions	58 vs. Tennessee Titans, Oct 10, 2021 52 at Cincinnati Bengals, Sep 30, 2021
Rushing Yards	37 at Tennessee Titans, Sep 20, 2020 30 at Minnesota Vikings, Dec 06, 2020	Receiving TDs	2 at Indianapolis Colts, Jan 03, 2021 1 vs. Chicago Bears, Dec 27, 2020
Longest Runs	17 at Minnesota Vikings, Dec 06, 2020		2 more at 1.
	14 at Tennessee Titans, Sep 20, 2020	All-Purpose Yards	110 at Cincinnati Bengals, Sep 30, 2021
Receptions	7 at Houston Texans, Sep 12, 2021		91 at Cincinnati Bengals, Oct 04, 2020
	7 at Houston Texans, Oct 11, 2020	Most TDs	2 at Indianapolis Colts, Jan 03, 2021
Receiving Yards	99 at Cincinnati Bengals, Sep 30, 2021 86 at Cincinnati Bengals, Oct 04, 2020		1 vs. Chicago Bears, Dec 27, 2020 2 more at 1.
Receiving Average	17.2 at Cincinnati Bengals, Oct 04, 2020 16.5 at Cincinnati Bengals, Sep 30, 2021	Miscellaneous Tackles	1 at Seattle Seahawks, Oct 31, 2021 1 vs. Denver Broncos, Sep 19, 2021 2 more at 1.

				REC	EIVING				RUS	SHING				
DATE	OPPONENT	P/S	NO.	YDS.	AVG.	LG	TD	NO.	YDS.	AVG.	LG	TD	W/L	SCORE
09/12	at Texans	Р	7	50	7.1	14	0	1	9	9.0	9	0	L	21-37
09/19	Broncos	P	2	-3	-1.5	5	0	1	0	0.0	0	0	L	13-23
09/26	Cardinals	Р	4	48	12.0	20	0	0	0	0.0	0	0	L	19-31
09/30	at Bengals	S	6	99	16.5	52	0	1	11	11.0	11	0	L	21-24
10/10	Titans	S	1	58	58.0	58	0	0	0	0.0	0	0	L	19-37
10/17	Dolphins	S	6	54	9.0	12	0	0	0	0.0	0	0	W	23-20
10/31	at Seahawks	S	2	13	6.5	7	0	1	8	8.0	8	0	L	7-31
11/07	Bills	S	4	24	6.0	9	0	1	-4	-4.0	-4	0	W	9-6
11/14	at Colts	S	3	15	5.0	6	0	2	6	3.0	5	0	L	17-23
11/21	49ers	S	5	50	10.0	16	0	0	0	0.0	0	0	L	10-30
11/28	Falcons	S	5	33	6.6	24	0	0	0	0.0	0	0	L	14-21
12/05	at Rams	P	3	30	10.0	17	0	3	1	0.3	3	0	L	7-37
12/12	at Titans	S	4	34	8.5	14	0	0	0	0.0	0	0	L	0-20
12/19	Texans	S	4	39	9.8	11	0	1	10	10.0	10	0	L	16-30
12/26	at Jets					RES	ERVE/CO	VID-19					L	21-26
01/02	at Patriots	P	2	13	6.5	11	0	0	0	0.0	0	0	L	10-50
01/09	Colts	P	5	62	12.4	18	0	0	0	0.0	0	0	W	26-11
2021 T	DTALS	16-10	63	619	9.8	58	0	11	41	3.7	11	0	3-14	





DAWUANE SMOOT 91 **POSITION: DEFENSIVE LINEMAN** 

HT: 6-3 WT: 275 DOB: 3-2-1995 **COLLEGE: ILLINOIS** 

HOMETOWN: GROVEPORT, OHIO ACQ: D3-'17

EXP: 6th YEAR

@bigsmoot\_94

@Bigsmoot\_94

### KEY TRANSACTIONS

- Originally drafted by Jacksonville in the third round (68th overall) of the 2017 draft
- Re-signed by Jacksonville in February 2021

PRO

### 2021 (Jaguars)

- Appeared in 16 games making 10 starts... Recorded 36 total tackles (22 solo), 6.0 sacks and 16 QB hits 1/9 vs. IND: Started at outisde linebacker and finished the game with 1.0 sack and one pass defensed 12/12 at TEN: Started along the defensive line and posted two total tackles, including 1.0 sack and three QB hits 10/10 vs. TEN: Sacked QB Ryan Tannehill for an 11-yard loss in the third quater and finished the game with 1.5 sacks, marking the third multi-sack game of his career

### 2020 (Jaguars)

- Saw action in all 16 games, starting seven... Notched a career-best 25 tackles (21 solo) and led the team with 5.5 sacks... Also posted five tackles for loss and two forced fumbles
- 10/11 at HOU: Earned his first career start at defensive end and collected two tackles, including 1.0 sack... One of his three pressures
- helped force CB Sidney Jones IV's second-quarter INT 12/20 at BAL: Started at defensive end and tallied three solo tackles, 1.0 sack and one forced fumble

### 2019 (Jaguars)

- Appeared in all 16 games, amassing 17 tackles (12 solo), 6.0 sacks and one fumble recovery
  9/19 vs. TEN: Posted three tackles (two solo) including his first two career sacks
  12/22 at ATL: Saw action at defensive end and notched 1.0 sack

- 12/29 vs. IND: Posted two tackles, 1.0 sack and one fumble recovery

### 2018 (Jaguars)

- 11/11 at IND: Made his season debut and recorded one tackle
- 12/2 vs. IND: Saw action on the defensive line, posting two tackles (one solo)

### 2017 (Jaguars)

- 9/10 at HOU: Made his NFL debut and recorded one solo tackle
- 11/26 at ARI: Recorded two solo tackles and two solo special teams tackles

### COLLEGE

- Finished his career with 24 straight starts
- Tied for sixth in Illinois history with 38.5 tackles for a loss and eighth with 16.5 career sacks
- Named team captain as a senior, starting all 12 games at defensive tackle and totaled 56 tackles, 15 for a loss, 10 QB pressures, 5.0 sacks, two forced fumbles and one pass defensed
- Recorded 8.0 sacks in his junior year

### PERSONAL

- Attended Groveport Madison (Ohio) High School
- In his final two seasons, totaled 204 tackles, 24.0 sacks, five forced fumbles, four passes defensed and one fumble recovery
   Earned defensive MVP at Madison his junior and senior years
   Has his own personal YouTube channel, 'Smoot TV', that chronicles his NFL journey on and off the field

- Received national media attention from various outlets after delivering his wife's baby, Ahlani, in his living room
- Does mixed martial arts training in the offseason

				DA	WUA	NE S	MOOT	'S NFI	REGL	JLAR SE	ASON	DEF	NSIV	ST	ATIS	TICS											
							Т	ACKLE	S			١N	NTERC	EPT	IONS	5		0. F	UMB				ST			MIS	C
DATE	TEAM	GP	GS	ТК	S	Α	TFL	YDS	SK	YDS	QBH	NO	YDS	LG	TD	PD	FF	FR	TD	YDS	ΤК	S	Α	FF	FR	S	Α
2017	Jaguars	16	0	15	11	4	2	1	0.0	0.0	5	0	0	0	0	0	0	0	0	0	5	3	2	0	0	0	0
2018	Jaguars	8	0	4	3	1	1	1	0.0	0.0	3	0	0	0	0	0	0	0	0	0	0	0	0	0	0	0	0
2019	Jaguars	16	0	17	12	5	6	32	6.0	32.0	7	0	0	0	0	0	0	1	0	0	0	0	0	0	0	0	0
2020	Jaguars	16	7	25	21	4	5	23	5.5	23.0	17	0	0	0	0	0	2	0	0	0	0	0	0	0	0	0	0
2021	Jaguars	16	10	36	22	14	7	48	6.0	48.5	16	0	0	0	0	3	1	0	0	0	0	0	0	0	0	0	0
NFL TO	TALS	72	17	97	69	28	21	105	17.5	103.5	48	0	0	0	0	3	3	1	0	0	5	3	2	0	0	0	0



				I	AW	UA	IE SM	IOOT'S	NFL	POST	SEASO	N DEF	ENSIV	E ST	ATIS	TICS											
							T	ACKLE	S				NTERO	EPT	IONS	;		0. F	UME	3			ST			MI	SC
DATE	TEAM	GP	GS	ΤK	S	Α	TFL	YDS	SK	YDS	QBH	NO	YDS	LG	TD	PD	FF	FR	TD	YDS	ΤK	S	Α	FF	FR	S	Α
2017	Jaguars	3	0	0	0	0	0	0	0.0	0.0	2	0	0	0	0	0	0	0	0	0	1	1	0	0	0	0	0
NFL TC	TALS	3	0	0	0	0	0	0	0.0	0.0	2	0	0	0	0	0	0	0	0	0	1	1	0	0	0	0	0

### SINGLE-GAME HIGHS: DEFENSIVE

Total Tackles	5 vs. Houston Texans, Dec 19, 2021 5 at Los Angeles Rams, Dec 05, 2021 1 more at 5.	Forced Fumbles	1 vs. Buffalo Bills, Nov 07, 2021 1 at Baltimore Ravens, Dec 20, 2020 1 more at 1.
Solo Tackles	3 at New York Jets, Dec 26, 2021 3 at Los Angeles Rams, Dec 05, 2021 5 more at 3.	Fumble Recoveries Tackles For Loss	1 vs. Indianapolis Colts, Dec 29, 2019 2 at Seattle Seahawks, Oct 31, 2021 2 at Minnesota Vikings, Dec 06, 2020
Sacks	2.0 at Minnesota Vikings, Dec 06, 2020 2.0 vs. Tennessee Titans, Sep 19, 2019	Special Teams Tackles	1 more at 2. 2 at Arizona Cardinals, Nov 26, 2017
Passes Defensed	1 vs. Indianapolis Colts, Jan 09, 2022 1 at Los Angeles Rams, Dec 05, 2021 1 more at 1.		1 vs. Indianapolis Colts, Dec 03, 2017 2 more at 1.

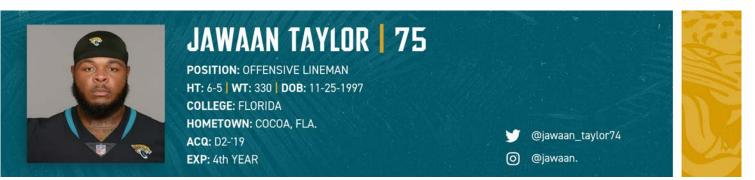
### SINGLE-GAME HIGHS - POSTSEASON: DEFENSIVE

Special Teams Tackles

1 at New England Patriots, Jan 21, 2018

						TACK	LES			IN	TERCE	PTI	ONS		(	0. Fl	JMB			5	ST			MIS	С		
DATE	OPPONENT	P/S	ΤK	S	Α :	ik yl	DS TFL	YDS	QBH	NO	YDS	LG	TD	PD	FF	FR	TD	YDS	ΤK	S	Α	FF	FR	S	Α	W/L	SCORE
09/12	at Texans	Р	0	0	0 0	.0 0	0.0 0.0	0	0	0	0	0	0	0	0	0	0	0	0	0	0	0	0	0	0	L	21-37
09/19	Broncos	S	1	0	1 (	.0 0	0.0 0.0	0	2	0	0	0	0	0	0	0	0	0	0	0	0	0	0	0	0	L	13-23
09/26	Cardinals	Р	2	2	0 0	.0 0	0.0 0.0	0	0	0	0	0	0	1	0	0	0	0	0	0	0	0	0	0	0	L	19-31
09/30	at Bengals	S	0	0	0 0	.0 0	0.0 0.0	0	1	0	0	0	0	0	0	0	0	0	0	0	0	0	0	0	0	L	21-24
10/10	Titans	Р	3	2	1 '	.5 1	1.0 1	11	3	0	0	0	0	0	0	0	0	0	0	0	0	0	0	0	0	L	19-37
10/17	Dolphins	S	2	0	2 (	.0 0	0.0 0.0	0	1	0	0	0	0	0	0	0	0	0	0	0	0	0	0	0	0	w	23-20
10/31	at Seahawks	Р	3	2	1 '	.0 1	1.0 2	13	1	0	0	0	0	0	0	0	0	0	0	0	0	0	0	0	0	L	7-31
11/07	Bills	S	3	3	0 1	.0	7.01	9	2	0	0	0	0	0	1	0	0	0	0	0	0	0	0	0	0	w	9-6
11/14	at Colts	S	5	3	2 (	.0 0	0.0 0.0	0	0	0	0	0	0	0	0	0	0	0	0	0	0	0	0	0	0	L	17-23
11/21	49ers	Р	0	0	0 0	.0 0	0.0 0.0	0	0	0	0	0	0	0	0	0	0	0	0	0	0	0	0	0	0	L	10-30
11/28	Falcons	Р	0	0	0 (	.0 0	0.0 0.0	0	0	0	0	0	0	0	0	0	0	0	0	0	0	0	0	0	0	L	14-21
12/05	at Rams	S	5	3	2 (	.5 2	2.5 0	0	1	0	0	0	0	1	0	0	0	0	0	0	0	0	0	0	0	L	7-37
12/12	at Titans	S	2	2	0 '	.0 5	7.0 1	7	3	0	0	0	0	0	0	0	0	0	0	0	0	0	0	0	0	L	0-20
12/19	Texans	S	5	1	4 (	.0 0	0.0 0.0	0	0	0	0	0	0	0	0	0	0	0	0	0	0	0	0	0	0	L	16-30
12/26	at Jets	S	4	3	1 (	.0 0	).0 1	0	1	0	0	0	0	0	0	0	0	0	0	0	0	0	0	0	0	L	21-26
01/02	at Patriots									R	ESERV	'E/C	OVIE	)-19												L	10-50
01/09	Colts									R	ESERV	'E/C	OVIE	)-19												w	26-11
2021 TC	DTALS	15-9	35	21	14 5	.0 40	).5 6	40	15	0	0	0	0	2	1	0	0	0	0	0	0	0	0	0	0	3-14	





### **KEY TRANSACTIONS**

Originally drafted by Jacksonville in the second round (35th overall) of the 2019 draft

PRO

### 2021 (Jaguars)

- Taylor has played in every offensive snap (3,228) since being drafted in 2019... Taylor is the only Jaguars player on offense or defense to
- appear in every snap from scrimmage since 2019 12/19 vs. HOU: Started at right tackle and played all 70 offensive snaps... Surpassed 3,000 consecutive snaps played
- 9/12 at HOU: Started at right tackle and appeared in all 74 offensive snaps

### 2020 (Jaguars)

Started all 16 games in which he appeared at right tackle... Part of an offensive line that helped rookie RB James Robinson tally the most scrimmage yards (1,414) and the second-most rushing yards (1,070) by an undrafted rookie in NFL history

#### 2019 (Jaguars)

• Started in all 16 games, becoming the first Jaguars rookie on offense to start in all 16 games since OL Maurice Williams in 2001... Part of an offensive line that helped RB Leonard Fournette gain 1,674 yards from scrimmage... Fournette became the only Jaguars player since 2011 to post at least 1,500 scrimmage yards in a single season

#### COLLEGE

- Did not miss a game in his three-year career for the Gators, playing in all 37 games with 35 starts (33 at right tackle, two at left tackle)
   Was part of a Gator offensive line in 2018 that allowed 18 sacks, the 20th-fewest in the NCAA and third-fewest in the SEC, garnering Second-Team All-SEC accolades from Athlon Sports
- Declared for the NFL Draft following his junior season

### **PERSONAL**

- Attended Cocoa (Fla.) High School
   Member of the 2015 Florida Class 4A First Team All-State
- As a senior, helped his team to a 10-3 record and reach the Class 4A State Semifinals
- Son of Robert and Wendy Taylor
- Learned to play the drums in church
- Avid fisherman and caught a 400 lb. goliath grouper while fishing in 2020

### JAWAAN TAYLOR'S NFL REGULAR SEASON STATISTICS

DATE	TEAM	GP	GS	
2019	Jaguars	16	16	
2020	Jaguars	16	16	
2021	Jaguars	17	17	
NFL TO	TALS	49	49	



DATE	OPPONENT	P/S	W/L	SCORE
09/12	at Texans	S	L	21-37
09/19	Broncos	S	L	13-23
09/26	Cardinals	S	L	19-31
09/30	at Bengals	S	L	21-24
10/10	Titans	S	L	19-37
10/17	Dolphins	S	W	23-20
10/31	at Seahawks	S	L	7-31
11/07	Bills	S	W	9-6
11/14	at Colts	S	L	17-23
11/21	49ers	S	L	10-30
11/28	Falcons	S	L	14-21
12/05	at Rams	S	L	7-37
12/12	at Titans	S	L	0-20
12/19	Texans	S	L	16-30
12/26	at Jets	S	L	21-26
01/02	at Patriots	S	L	10-50
01/09	Colts	S	W	26-11
2021 T	DTALS	17-17	3-14	





### DANIEL THOMAS 20

**POSITION: SAFETY** HT: 5-10 WT: 215 DOB: 7-1-1998 **COLLEGE: AUBURN** HOMETOWN: MONTGOMERY, ALA. ACQ: D5A-'20 EXP: 3rd YEAR

**KEY TRANSACTIONS** 

Originally drafted by Jacksonville in the fifth round (157th overall) of the 2020 draft

PRO

### 2021 (Jaguars)

- Appeared in 16 games and posted 24 tackles
- 1/9 vs. IND: Started at safety and recorded four total tackles
- 1/2 at N.E.: Started at safety and posted eight total tackles (five solo) 12/26 at NYJ: Saw action on defense and special teams and recorded six total tackles (three solo)
- 9/19 vs. DEN: Saw action in 15 special teams snaps

### 2020 (Jaguars)

- Appeared in nine games, making one start, before being placed on the reserve/injured list on Nov. 24 with an arm injury... Season totals include 15 tackles (13 solo), three special teams tackles, two passes defensed and one INT... Also blocked a punt and returned it for a TD in Week 7 vs. LAC, becoming the first Jaguars player to score on a blocked punt since CB Mike Harris in 2012
   9/13 vs. IND: Saw action on special teams in his NFL debut and made one special teams tackle
- 10/25 at LAC: Saw action at safety, posting one tackle, and on special teams, blocking a punt and returning it 16 yards for a third-quarter TD
- 11/22 vs. PIT: Made his second consecutive start, recording his first career interception off a pass from QB Ben Roethlisberger before exiting the game early with an arm injury

#### COLLEGE

- Played 51 games at Auburn during his four-year career, amassing 199 tackles (124 solo), 13 passes defensed, 9.0 tackles for loss, five INTs, three forced fumbles and two fumble recoveries
- Two-year starter at safety who was also a team captain during his senior campaign in 2019

### PERSONAL

- Attended Robert E. Lee (Alabama) High School, where he recorded 87 tackles, seven INTs, five tackles for loss, three punt return TDs and two INT returns for a TD
- Also played basketball, track and tennis ٠

- Son of Regina and Stanley Thomas
  Has three brothers: Davy, Mario and Joshua
  Received the 2019 Hard-Fighting Soldier Award for his leadership in Fellowship of Christian Athletes amid adversity

				D	NIE	L THI	DMAS	' NFL F	?EGU	LAR SI	ASON	DEF	ENSIV	E ST/	<b>ATIS</b>	TICS											
							TA	CKLES	5			I	NTERC	EPT	ONS	5		0. F	UME	}			ST			MIS	C
DATE	TEAM	GP	GS	ΤK	S	Α	TFL	YDS	SK	YDS	QBH	NO	YDS	LG	TD	PD	FF	FR	TD	YDS	ΤK	S	Α	FF	FR	S	Α
2020	Jaguars	10	2	15	13	2	0	0	0.0	0.0	0	1	53	53	0	2	0	0	0	0	3	3	0	0	0	0	0
2021	Jaguars	16	2	24	16	8	0	0	0.0	0.0	0	0	0	0	0	0	0	0	0	0	3	1	2	0	0	0	0
NFL TO	TALS	26	4	39	29	10	0	0	0.0	0.0	0	1	53	53	0	2	0	0	0	0	6	4	2	0	0	0	0

### SINGLE-GAME HIGHS: DEFENSIVE

Interceptions

**Special Teams Tackles** 

Total Tackles	8 at New England Patriots, Jan 02, 2022 7 at Green Bay Packers, Nov 15, 2020 1 more at 7.
Solo Tackles	7 at Houston Texans, Oct 11, 2020 5 at New England Patriots, Jan 02, 2022 1 more at 5.
Passes Defensed	2 vs. Pittsburgh Steelers, Nov 22, 2020

1 vs. Pittsburgh Steelers, Nov 22, 2020 Interception Return Yards 53 vs. Pittsburgh Steelers, Nov 22, 2020 2 at Cincinnati Bengals, Sep 30, 2021 1 vs. Houston Texans, Dec 19, 2021 ...3 more at 1.

@gamechanger021

@daniel\_\_dt21

0



						TA	CKLE	S			IN	TERC	EPT	ONS			0. Fl	JMB	}		9	бT			MIS	SC		
DATE	OPPONENT	P/S	ΤK	S	Α	SK	YDS	TFL	YDS	QBH	NO	YDS	LG	TD	PD	FF	FR	TD	YDS	ΤK	S	Α	FF	FR	S	Α	W/L	SCORE
09/12	at Texans											IN	IACT	IVE													L	21-37
09/19	Broncos	Р	0	0	0	0.0	0.0	0	0	0	0	0	0	0	0	0	0	0	0	0	0	0	0	0	0	0	L	13-23
09/26	Cardinals	Р	0	0	0	0.0	0.0	0	0	0	0	0	0	0	0	0	0	0	0	0	0	0	0	0	0	0	L	19-31
09/30	at Bengals	Р	0	0	0	0.0	0.0	0	0	0	0	0	0	0	0	0	0	0	0	2	0	2	0	0	0	0	L	21-24
10/10	Titans	Р	0	0	0	0.0	0.0	0	0	0	0	0	0	0	0	0	0	0	0	0	0	0	0	0	0	0	L	19-37
10/17	Dolphins	Р	0	0	0	0.0	0.0	0	0	0	0	0	0	0	0	0	0	0	0	0	0	0	0	0	0	0	W	23-20
10/31	at Seahawks	Р	0	0	0	0.0	0.0	0	0	0	0	0	0	0	0	0	0	0	0	0	0	0	0	0	0	0	L	7-31
11/07	Bills	Р	0	0	0	0.0	0.0	0	0	0	0	0	0	0	0	0	0	0	0	0	0	0	0	0	0	0	W	9-6
11/14	at Colts	Р	0	0	0	0.0	0.0	0	0	0	0	0	0	0	0	0	0	0	0	0	0	0	0	0	0	0	L	17-23
11/21	49ers	Р	4	2	2	0.0	0.0	0	0	0	0	0	0	0	0	0	0	0	0	0	0	0	0	0	0	0	L	10-30
11/28	Falcons	Р	0	0	0	0.0	0.0	0	0	0	0	0	0	0	0	0	0	0	0	0	0	0	0	0	0	0	L	14-21
12/05	at Rams	Р	0	0	0	0.0	0.0	0	0	0	0	0	0	0	0	0	0	0	0	0	0	0	0	0	0	0	L	7-37
12/12	at Titans	Р	0	0	0	0.0	0.0	0	0	0	0	0	0	0	0	0	0	0	0	0	0	0	0	0	0	0	L	0-20
12/19	Texans	Р	2	1	1	0.0	0.0	0	0	0	0	0	0	0	0	0	0	0	0	1	1	0	0	0	0	0	L	16-30
12/26	at Jets	Р	6	4	2	0.0	0.0	0	0	0	0	0	0	0	0	0	0	0	0	0	0	0	0	0	0	0	L	21-26
01/02	at Patriots	S	8	5	3	0.0	0.0	0	0	0	0	0	0	0	0	0	0	0	0	0	0	0	0	0	0	0	L	10-50
01/09	Colts	S	4	4	0	0.0	0.0	0	0	0	0	0	0	0	0	0	0	0	0	0	0	0	0	0	0	0	W	26-11
2021 TC	DTALS	16-2	24	16	8	0.0	0.0	0	0	0	0	0	0	0	0	0	0	0	0	3	1	2	0	0	0	0	3-14	





### JOSH THOMPSON 23

**POSITION: CORNERBACK** HT: 6-0 WT: 194 DOB: 10-20-1998 **COLLEGE: TEXAS** HOMETOWN: NACOGDOCHES, TEXAS ACQ: FA-'22 EXP: R

@\_Joshuat9 O @\_joshuat2

### KEY TRANSACTIONS

• Originally signed with Jacksonville as an undrafted free agent on 5/2/22

### COLLEGE


- Played in 45 games with 22 starts
- In 2021, played in and started nine games and recorded 34 tackles (23 solo), one tackle for loss, one fumble recovery, one interception (returned for a touchdown), one quarterback hurry and broke up two passes
   Invited to the 2022 Reese's Senior Bowl\_\_\_\_\_\_
- Made his debut against Maryland in 2017

### PERSONAL

- An All-American in high school who played in the 2017 Offense-Defense Bowl ... Also was an all-state and two-time all-district honoree
   Coached by Bobby Reyes at Nacogdoches

					JOSH	THOMP	PSON'S I	COLLEGE	DEFEN	SIVE ST	ATISTIC	5							
							TAC	KLES					INTER	CEPT	IONS		F	UMBL	ES
DATE	TEAM	GP	GS	ТК	S	Α	TFL	YDS	SK	YDS	QBH	NO	YDS	LG	TD	PD	FF	FR	YDS
2017	Texas	7	0	13	11	2	0	0	0	0	0	0	0	0	0	1	0	0	0
2018	Texas	13	3	22	17	5	0	0	0	0	0	0	0	0	0	1	0	0	0
2019	Texas	4	0	12	9	3	1.5	4	0	0	0	0	0	0	0	0	0	0	0
2020	Texas	10	10	28	19	9	3	8	0	0	2	1	0	0	0	4	0	0	0
2021	Texas	9	9	34	23	11	1	0	0	0	1	1	27	0	0	2	0	1	0
т	DTALS	43	22	109	79	30	5.5	12	0	0	3	2	27	0	0	8	0	1	0





## BADARA TRAORE 73

**POSITION: OFFENSIVE LINEMAN** HT: 6-7 WT: 327 DOB: 3-12-1997 **COLLEGE: LSU** HOMETOWN: BOSTON, MASS. ACQ: W (CHI)-'21 EXP: 2nd YEAR

@BadaraTraore74 0 @badara74traore

### **KEY TRANSACTIONS**

- Originally signed as a rookie free agent by Chicago on 4/26/20
   Claimed off of waivers by Jacksonville on 8/25/21

### PRO 2021 (Jaguars)

- Elevated via practice squad/COVID-19 replacement in Week 17 and Week 18
  1/9 vs. IND: Saw action on special teams
  1/2 at NE: Did not play

### 2020 (Bears)

Spent 2020 season on Chicago's practice squad

### COLLEGE

- Spent two years with the LSU after transferring from ASA College in Brooklyn, N.Y.
   Played in 26 games with five starts at LSU
   Prior to LSU, played two years as ASA College, earning first team All-Offense for the Northeast Football Conference

### PERSONAL

- Attended Matignon High School in Cambridge, Mass.
- Dad, Bakary Traore, was born in Bamako, Africa
  Mom, Rouguiatou Kaba, grew up in Conakry, Guinea

### BADARA TRADRE'S NFL REGULAR SEASON STATISTICS

DATE	TEAM	GP	GS
2020	Bears	0	0
2021	Jaguars	2	0
NFL TO	TALS	2	0

### **BADARA TRAORE'S NFL POSTSEASON STATISTICS**

DATE TEAM
2020 Bears
NFL TOTALS

DATE	OPPONENT	P/S		W/L	SCORE
09/12	at Texans		PRACTICE SQUAD	L	21-37
09/19	Broncos		PRACTICE SQUAD	L	13-23
09/26	Cardinals		PRACTICE SQUAD	L	19-31
09/30	at Bengals		PRACTICE SQUAD	L	21-24
10/10	Titans		PRACTICE SQUAD INJURED	L	19-37
10/17	Dolphins		PRACTICE SQUAD INJURED	W	23-20
10/31	at Seahawks		PRACTICE SQUAD INJURED	L	7-31
11/07	Bills		PRACTICE SQUAD	W	9-6
11/14	at Colts		PRACTICE SQUAD	L	17-23
11/21	49ers		PRACTICE SQUAD	L	10-30
11/28	Falcons		PRACTICE SQUAD	L	14-21
12/05	at Rams		PRACTICE SQUAD	L	7-37
12/12	at Titans		PRACTICE SQUAD	L	0-20
12/19	Texans		PRACTICE SQUAD	L	16-30
12/26	at Jets		PRACTICE SQUAD	L	21-26
01/02	at Patriots		PRACTICE SQUAD	L	10-50
01/09	Colts		PRACTICE SQUAD	w	26-11
2021 T	DTALS	0-0		3-14	





LAQUON TREADWELL 18 **POSITION: WIDE RECEIVER** 

HT: 6-2 WT: 215 DOB: 6-14-1995 **COLLEGE: MISSISSIPPI** HOMETOWN: CHICAGO, ILL. ACQ: PS (JAX)-'21 EXP: 7th YEAR

@SuccessfulQuon @successfulquon

### KEY TRANSACTIONS

- Drafted by Minnesota in the first round (23rd overall) of the 2016 NFL Draft
  Signed by Atlanta on 3/22/20
  Signed by Jacksonville on 6/18/21

- Signed to the active roster by Jacksonville on 11/6/21

### PRO

### 2021 (Jaguars)

- Played in 12 games with 10 starts... Posted 33 receptions for 434 yards and one touchdown
   1/9 vs. IND: Started at wide receiver and posted three receptions for 24 yards, including a 2-yard touchdown reception
   1/2 at N.E.: Started at wide receiver and led the team in receptions (six) and receiving yards (87)

### 2020 (Falcons)

- Recorded six receptions for 49 yards (8.2 avg.) and two touchdowns in five games
   12/27 at KC: Recorded two receptions for 11 yards and one touchdown

### 2019 (Vikings)

- Recorded nine receptions for 184 yards (20.4 avg.) and one touchdown in 13 games
   12/2 at SEA: Hauled in two catches for 58 yards and 1 TD

### 2018 (Vikings)

- Appeared in 15 games throughout his third season, tying his career high of seven starts
- Totaled 35 receptions for 302 yards and one TD on the season, all career highs
- 9/16 at GB: Scored his first career TD with a 14-yard grab in the 1st quarter... Totaled two catches for 23 yards and one TD on the day

### 2017 (Vikings)

- Totaled 20 catches for 200 yards while making seven starts and appearing in all 16 games
- 10/15 vs. GB: Tied his career-high with three catches and set a new career high with 51 yards

### 2016 (Vikings)

- Appeared in nine games and contributed mostly on special teams
   11/6 vs. DET: Hauled in his first career reception for 15 yards

### COLLEGE

- SEC Freshman of the Year (2013), First Team All-SEC (2015), Third Team All American (2015)
   All-time leading pass catcher in Ole Miss history with 202 career receptions (seventh-most in SEC history) in three seasons
   Finished his career ranked third in school history with 2,393 receiving yards, third with 21 TD catches and tied for second with nine career
- 100-yard receiving games
  Caught a pass in all 35 games in which he played

### PERSONAL

- Attended Crete-Monee High School in Crete, Ill.
- Led Crete-Monee to its first ever Illinois Class 6A state title Named Illinois Male Athlete of the Year by the NWI Times along with Chicago Player of the Year
- Also played basketball
- Played at Ole Miss with Jaguars teammate TE Evan Engram

### I ADUON TREADWELL'S NEL REGULAR SEASON RUSHING/RECEIVING STATISTICS

			LAQUUN	IKLAUWLL	L O NEL NLOU	LAN GLAGUN	KUSIIINU/	NLULIVINU	JUTANUIN				
					REC	EIVING				RU	SHING		
DATE	TEAM	GP	GS	NO.	YDS.	AVG.	LG	TD	NO.	YDS.	AVG.	LG	TD
2016	Vikings	9	1	1	15	15.0	15	0	0	0	0.0	0	0
2017	Vikings	16	7	20	200	10.0	25	0	0	0	0.0	0	0
2018	Vikings	15	7	35	302	8.6	22	1	0	0	0.0	0	0
2019	Vikings	13	1	9	184	20.4	58t	1	0	0	0.0	0	0
2020	Falcons	5	0	6	49	8.2	14	2	0	0	0.0	0	0
2021	Jaguars	12	10	33	434	13.2	41	1	0	0	0.0	0	0
NFL TO	TALS	70	26	104	1,184	11.4	58T	5	0	0	0.0	0	0



			LAQUC	IN TREADW	ELL'S NFL PO	STSEASON I	RUSHING/R	ECEIVING	STATISTICS				
					REC	EIVING				RU	SHING		
DATE	TEAM	GP	GS	NO.	YDS.	AVG.	LG	TD	NO.	YDS.	AVG.	LG	TD
2017	Vikings	2	0	0	0	0.0	0	0	0	0	0.0	0	0
2019	Vikings	1	0	0	0	0.0	0	0	0	0	0.0	0	0
NFL TO	TALS	3	0	0	0	0.0	0	0	0	0	0.0	0	0

			LAQUON 1	READWELL'S	NFL REGUL	AR SEASOI	N RETURN S1	TATISTICS				
			KICKOFF	RETURNS					PUNT RETU	RNS		
DATE	TEAM	RET.	YDS.	AVG.	LG	TD	NO.	FC	YDS.	AVG.	LG	TD
2016	Vikings	1	0	0.0	0	0	0	0	0	0.0	0	0
2017	Vikings	0	0	0.0	0	0	0	0	0	0.0	0	0
2018	Vikings	0	0	0.0	0	0	0	0	0	0.0	0	0
2019	Vikings	0	0	0.0	0	0	0	0	0	0.0	0	0
2020	Falcons	0	0	0.0	0	0	0	0	0	0.0	0	0
2021	Jaguars	0	0	0.0	0	0	0	0	0	0.0	0	0
NFL TO	TALS	1	0	0.0	0	0	0	0	0	0.0	0	0

			LAQUO	N TREADWELL	'S NFL POS	STSEASON I	RETURN STA	TISTICS							
	KICKOFF RETURNS PUNT RETURNS														
DATE	TEAM	RET.	YDS.	AVG.	LG	TD	NO.	FC	YDS.	AVG.	LG	TD			
2017	Vikings	0	0	0.0	0	0	0	0	0	0.0	0	0			
2019	Vikings	0	0	0.0	0	0	0	0	0	0.0	0	0			
NFL TO	TALS	0	0	0.0	0	0	0	0	0	0.0	0	0			

### SINGLE-GAME HIGHS: RUSHING/RECEIVING

Receptions	6 at New England Patriots, Jan 02, 2022 6 vs. Houston Texans, Dec 19, 2021	All-Purpose Yards	87 at New England Patriots, Jan 02, 2022 68 at Tennessee Titans, Dec 12, 2021
Receiving Yards	87 at New England Patriots, Jan 02, 2022 68 at Tennessee Titans, Dec 12, 2021	Kickoff Returns Special Teams Tackles	1 vs. New York Giants, Oct 03, 2016 1 vs. San Francisco 49ers, Nov 21, 2021
Receiving Average	19.3 at Kansas City Chiefs, Nov 03, 2019 17.0 at Tennessee Titans, Dec 12, 2021 1 more at 17.0.	Most TDs	1 at Jacksonville Jaguars, Dec 11, 2016 1 vs. Indianapolis Colts, Jan 09, 2022 1 at Kansas City Chiefs, Dec 27, 2020
Longest Receptions	41 at Tennessee Titans, Dec 12, 2021	Miscellaneous Tackles	3 more at 1. 1 vs. New Orleans Saints, Oct 28, 2018
Receiving TDs	1 vs. Indianapolis Colts, Jan 09, 2022 1 at Kansas City Chiefs, Dec 27, 2020 3 more at 1.		1 vs. Green Bay Packers, Oct 15, 2017 1 more at 1.

				REC	EIVING				RU	SHING				
DATE	OPPONENT	P/S	NO.	YDS.	AVG.	LG	TD	NO.	YDS.	AVG.	LG	TD	W/L	SCORE
09/12	at Texans					PR	ACTICE SO	QUAD					L	21-37
09/19	Broncos	P	0	0	0.0	0	0	0	0	0.0	0	0	L	13-23
09/26	Cardinals					PR	ACTICE SO	QUAD					L	19-31
09/30	at Bengals					PR	ACTICE SO	QUAD					L	21-24
10/10	Titans					PR	ACTICE SO	QUAD					L	19-37
10/17	Dolphins					PR	ACTICE SO	QUAD					W	23-20
10/31	at Seahawks					PR	ACTICE SO	QUAD					L	7-31
11/07	Bills					PR	ACTICE SO	QUAD					W	9-6
11/14	at Colts	S	1	18	18.0	18	0	0	0	0.0	0	0	L	17-23
11/21	49ers	S	1	11	11.0	11	0	0	0	0.0	0	0	L	10-30
11/28	Falcons	S	4	53	13.3	20	0	0	0	0.0	0	0	L	14-21
12/05	at Rams	S	4	62	15.5	28	0	0	0	0.0	0	0	L	7-37
12/12	at Titans	S	4	68	17.0	41	0	0	0	0.0	0	0	L	0-20
12/19	Texans	S	6	57	9.5	21	0	0	0	0.0	0	0	L	16-30
12/26	at Jets	S	4	54	13.5	20	0	0	0	0.0	0	0	L	21-26
01/02	at Patriots	S	6	87	14.5	40	0	0	0	0.0	0	0	L	10-50
01/09	Colts	S	3	24	8.0	14	1	0	0	0.0	0	0	W	26-11
2021 TC	TALS	10-9	33	434	13.2	41	1	0	0	0.0	0	0	3-14	





## JAY TUFELE 97

**POSITION: DEFENSIVE TACKLE** HT: 6-3 WT: 310 DOB: 7-25-1999 **COLLEGE: USC** HOMETOWN: SALT LAKE CITY, UTAH ACQ: D4-'21 EXP: 2nd YEAR

@tufele123

@jay\_tufele

1 vs. Indianapolis Colts, Jan 09, 2022

0

KEY TRANSACTIONS

• Originally drafted by Jacksonville in the fourth round (106th overall) in the 2021 draft

PRO

### 2021 (Jaguars)

- Played in four games in his rookie season
  1/9 vs. IND: Saw action on defense and recorded one total tackle
- 10/10 vs. TEN: Saw action on defense in NFL debut

### COLLEGE

- Appeared in 25 games with 18 career starts and posted 65 tackles, including 11 tackles for a loss
   In 2019, he earned All-Pac-12 First Team honors and won USC Defensive Lineman of the Year for the second consecutive season when he recorded 42 tackles, including 6.5 tackles for loss
- In 2018, he appeared in 12 games and made 23 tackles and was named to Phil Steele's All-Pac-12 Second Team
- Redshirted in 2017

### PERSONAL

- Made 2016 Prep Star All-American Dream Team, Tacoma News Tribune Western 100 and Orange County Register Fab 15 First Team as a senior defensive tackle at Bingham High in South Jordan, Utah
- As a junior in 2015, he was Salt Lake Tribune MVP while making 57 tackles and 10.5 sacks
- Also played rugby in high school
  Majored in sociology at USC

### JAY THEFTE'S NEL REGITAR SEASON DEFENSIVE STATISTICS.

					74	10			NLUU	LAN U		9.51		- 01/	11101	100											
							T/	ACKLE	S			П	NTERC	EPT	IONS			0. F	UMB	}			ST			MIS	SC
DATE	TEAM	GP	GS	ΤK	S	Α	TFL	YDS	SK	YDS	QBH	NO	YDS	LG	TD	PD	FF	FR	TD	YDS	ΤK	S	Α	FF	FR	S	Α
2021	Jaguars	4	0	2	1	1	0	0	0.0	0.0	0	0	0	0	0	0	0	0	0	0	0	0	0	0	0	0	0
NFL TO	TALS	4	0	2	1	1	0	0	0.0	0.0	0	0	0	0	0	0	0	0	0	0	0	0	0	0	0	0	0

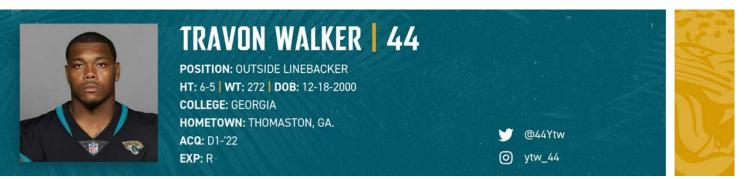
### SINGLE-GAME HIGHS: DEFENSIVE

Solo Tackles

1 vs. Indianapolis Colts, Jan 09, 2022 Total Tackles 1 at Los Angeles Rams, Dec 05, 2021

						T	ACKL	ES				INT	ERC	PTI	ONS		(	). Fl	JMB				ST			MIS	C		
DATE	OPPONENT	P/S	ΤK	S	Α	SK	YDS	TFL	YDS	QB	H N	° 0	YDS	LG	TD P	סי	FF	FR	TD	YDS	ΤK	S	A	FF	FR	S	Α	W/L	SCORE
09/12	at Texans												H	VAC	IVE													L	21-37
09/19	Broncos												11	VAC	IVE													L	13-23
09/26	Cardinals												H	VAC	IVE													L	19-31
09/30	at Bengals												11	VAC	IVE													L	21-24
10/10	Titans	Р	0	0	0	0.0	0.0	0	0		0	0	0	0	0	0	0	0	0	0	0	0	0	0	0	0	0	L	19-37
10/17	Dolphins										DIE	D N	OT PL	_AY (	NON-	INJ	URY	り										W	23-20
10/31	at Seahawks												NJUF	RED F	RESEF	RVE												L	7-31
11/07	Bills												NJUF	RED F	RESEF	RVE												W	9-6
11/14	at Colts												NJUF	RED F	RESEF	RVE												L	17-23
11/21	49ers												NJUF	RED F	RESEF	RVE												L	10-30
11/28	Falcons								INJ	URE	ED RE	SE	RVE -	DES	SIGNA	TE	) F0	r Re	ETUF	RN								L	14-21
12/05	at Rams	Р	1	0	1	0.0	0.0	0	0		0	0	0	0	0	0	0	0	0	0	0	0	0	0	0	0	0	L	7-37
12/12	at Titans												11	VAC	IVE													L	0-20
12/19	Texans												11	VAC	IVE													L	16-30
12/26	at Jets	Р	0	0	0	0.0	0.0	0	0		0	0	0	0	0	0	0	0	0	0	0	0	0	0	0	0	0	L	21-26
01/02	at Patriots											R	ESER	VE/	COVIE	D-19	7											L	10-50
01/09	Colts	Р	1	1	0	0.0	0.0	0	0		0	0	0	0	0	0	0	0	0	0	0	0	0	0	0	0	0	W	26-11
2021 TC	DTALS	4-0	2	1	1	0.0	0.0	0	0		0	0	0	0	0	0	0	0	0	0	0	0	0	0	0	0	0	3-14	





### KEY TRANSACTIONS

• Originally drafted by Jacksonville in the first round (first overall) in the 2022 draft

### COLLEGE

- In 2021, Started at defensive tackle in all 15 games
- Finished with 37 total tackles, second among interior linemen and had 6.0 QB sacks, 7.5 tackles for loss, and a team-high 36 QB hurries
   Career-high seven QB pressures in CFP Championship Game vs. Alabama
   2021 Pre-season third-team All-SEC, as voted by the league's 14 head coaches, as well as by attendees at SEC Media Days
- Freshman All-SEC Team, as voted by the league's 14 head coaches

### PERSONAL

- His full name is Yury Travon Walker
- Father, Stead Walker served in the Marine Corps
- Has two older sisters, Charmine and Nakeria ٠
- Recipient of the Bill and Susan Robbins Family Football Scholarship
- Won back to back Class 4A state championships in basketball in high school
- .

### His favorite athlete growing up was Kobe Bryant City officials proclaimed Jan. 18, 2022, Travon Walker Day in Walker's hometown, Thomaston, Ga.

					TRA	VON W	ALKER'S	COLLEG	E DEFE	NSIVE ST	ATISTIC	S							
							TA	CKLES					INTER	CEPT	IONS		F	UMBI	LES
DATE	TEAM	GP	GS	ТК	S	Α	TFL	YDS	SK	YDS	QBH	NO	YDS	LG	TD	PD	FF	FR	YDS
2019	Georgia	12	0	15	9	6	3.5	12	2.5	11	12	0	0	0	0	1	0	1	0
2020	Georgia	9	0	13	6	7	2	6	1	2	11	0	0	0	0	1	1	0	0
2021	Georgia	15	15	37	19	18	7.5	51	6	46	32	0	0	0	0	2	0	1	0
Т	OTALS	36	15	65	34	31	13	69	9.5	59	55	0	0	0	0	4	1	2	0



### DARIOUS WILLIAMS 21 **POSITION: CORNERBACK**

HT: 5-9 WT: 187 DOB: 3-15-1993 **COLLEGE: ALABAMA-BIRMINGHAM** HOMETOWN: JACKSONVILLE, FLA. ACQ: UFA (LAR)-'22 EXP: 5th YEAR

**KEY TRANSACTIONS** 

- Originally signed as an undrafted rookie by Baltimore following the 2018 draft
  Claimed off of waivers by the Los Angeles Rams on 10/8/18
  Signed by Jacksonville as an unrestricted free agent on 3/16/22

PRO

### 2021 (Rams)

- Appeared in 14 games (13 starts) and posted 71 total tackles, nine passes defensed and one fumble recovery
   Won Super Bowl LVI with the Rams

### 2020 (Rams)

- Played in all 16 games (10 starts) and tallied 44 tackles, 14 passes defensed and four INTs (including one pick-six)
   Finished tied for third in the NFC in interceptions (four) and was ranked the fourth-best cornerback in the league by PFF... Also led the team in interceptions (four) and passes defensed (14) and registered a career-best 44 tackles

@Dee\_Willl2

@dwill\_222

### 2019 (Rams)

Played in four games with three starts and recorded 11 tackles, four passes defensed and two INTs

### 2018 (Rams/Ravens)

Saw action in four games

### COLLEGE

- Attended Alabama Birmingham and was named First Team All-America by Pro Football Focus...First Team All-Conference USA
- Started all 13 games at the cornerback position and led Conference USA and ranked fifth in the NCAA in passes defended with 20 (1.5/game) Earned first-team All-SEC honors as a return man and as an all-purpose player in both 2016 and 2017

### PERSONAL

- Son of Dexter and Renita Williams
  Has one brother, Dexter
- Majored in Communications and Nutrition
- Attended Creekside High School in Jacksvonille

### **REGULAR SEASON COMPARISON: DEFENSIVE - ATLANTA FALCONS**

			Т	ACKLES									MISC	
DATE OPP	W/L	GP/GS	тот	SOL0	ASST	SACK	YDS.	INT	TFL	PD	QBH	TD	FF	FR
10/20/1 LA @ ATL 9	W	S	0	0	0	0.0	0.0	0	0	0	0	2	0	0
TOTALS	1/0	1/1	0	0	0	0.0	0.0	0	0	0	0	2	0	0

### DARIOUS WILLIAMS' NFL REGULAR SEASON DEFENSIVE STATISTICS

							TAC	KLES					NTERC	EPT	IONS	;		0. F	UMB	}			ST			MIS	SC
DATE	TEAM	GP	GS	TK	S	Α	TFL	YDS	SK	YDS	QBH	NO	YDS	LG	TD	PD	FF	FR	TD	YDS	ΤK	S	Α	FF	FR	S	Α
2018	Ravens	3	0	0	0	0	0	0	0.0	0.0	0	0	0	0	0	0	0	0	0	0	0	0	0	0	0	0	0
							Wer	nt fron	n Bal	timore	e to L.	۱. Ra	ms.					·									
2018	Rams	1	0	0	0	0	0	0	0.0	0.0	0	0	0	0	0	0	0	0	0	0	0	0	0	0	0	0	0
2018	TOTAL	4	0	0	0	0	0	0	0.0	0.0	0	0	0	0	0	0	0	0	0	0	0	0	0	0	0	0	0
2019	Rams	12	3	12	11	1	1	3	0.0	0.0	0	2	0	0	0	4	0	0	1	0	3	3	0	0	1	0	0
2020	Rams	16	10	44	37	7	1	1	0.0	0.0	0	4	21	19	0	14	0	0	0	0	0	0	0	0	0	0	0
2021	Rams	14	13	71	60	11	3	4	0.0	0.0	0	0	0	0	0	9	0	1	0	0	0	0	0	0	0	0	0
NFL TO	TALS	46	26	127	108	19	5	8	0.0	0.0	0	6	21	19	0	27	0	1	1	0	3	3	0	0	1	0	0

### DARIOUS WILLIAMS' NFL POSTSEASON DEFENSIVE STATISTICS

							TA	CKLES	5				NTER	CEPTI	ONS			0. F	UMB	}			ST			MIS	SC
DATE	TEAM	GP	GS	ΤK	S	Α	TFL	YDS	SK	YDS	QBH	NO	YDS	LG	TD	PD	FF	FR	TD	YDS	ΤK	S	Α	FF	FR	S	Α
2018	Rams	0	0	0	0	0	0	0	0.0	0.0	0	0	0	0	0	0	0	0	0	0	0	0	0	0	0	0	0
2020	Rams	2	1	7	6	1	0	0	0.0	0.0	0	1	42	42t	1	2	0	0	0	0	0	0	0	0	0	0	0
2021	Rams	4	4	24	13	11	1	2	0.0	0.0	0	0	0	0	0	3	0	0	0	0	0	0	0	0	0	0	0
NFL TO	TALS	6	5	31	19	12	1	2	0.0	0.0	0	1	42	42T	1	5	0	0	0	0	0	0	0	0	0	0	0



### SINGLE-GAME HIGHS: DEFENSIVE

Total Tackles	7 at Green Bay Packers, Nov 28, 2021 7 at Indianapolis Colts, Sep 19, 2021 1 more at 7.	Interceptions	2 vs. Seattle Seahawks, Nov 15, 2020 1 vs. New York Giants, Oct 04, 2020 3 more at 1.
Solo Tackles	7 at Green Bay Packers, Nov 28, 2021 7 at Indianapolis Colts, Sep 19, 2021	Interception Return Yards	19 vs. Seattle Seahawks, Nov 15, 2020 2 vs. New York Giants, Oct 04, 2020
Passes Defensed	3 at Arizona Cardinals, Dec 13, 2021 3 vs. Seattle Seahawks, Nov 15, 2020	Special Teams Tackles	2 at Atlanta Falcons, Oct 20, 2019 1 at Cleveland Browns, Sep 22, 2019
Fumble Recoveries Tackles For Loss	<ul> <li>1 at Baltimore Ravens, Jan 02, 2022</li> <li>1 at Minnesota Vikings, Dec 26, 2021</li> <li>1 at Arizona Cardinals, Dec 13, 2021</li> <li>3 more at 1.</li> </ul>	Special Teams Fumble Recov	<b>reries</b> 1 at Atlanta Falcons, Oct 20, 2019
	SINGLE-GAME HIGH	IS - POSTSEASON: DEFENSIVE	
Total Tackles	8 at Cincinnati Bengals, Feb 13, 2022 7 at Tampa Bay Buccaneers, Jan 23, 2022	Tackles For Loss Interceptions	1 at Tampa Bay Buccaneers, Jan 23, 2022 1 at Seattle Seahawks, Jan 09, 2021
Solo Tackles	5 at Tampa Bay Buccaneers, Jan 23, 2022 3 at Cincinnati Bengals, Feb 13, 2022 3 more at 3.	Interception Return Yards	42 at Seattle Seahawks, Jan 09, 2021
Passes Defensed	1 at Cincinnati Bengals, Feb 13, 2022 1 vs. San Francisco 49ers, Jan 30, 2022 3 more at 1.		

### 2021 GAME-BY-GAME REGULAR-SEASON STATISTICS (RAMS)

																						_				_		
						TA	CKLE	5			11	ITERC	PTI	ONS			0. Fl	JMB	3		S	Т			MIS	С		
DATE	OPPONENT	P/S	ΤK	S	Α	SK	YDS	TFL	YDS	QBH	NO	YDS	LG	TD	PD	FF	FR	TD	YDS	ΤK	S /	۱F	FF	R	S	Α	W/L	SCORE
09/12	Bears	S	7	5	2	0.0	0.0	0	0	0	0	0	0	0	1	0	0	0	0	0	0	)	0	0	0	0	W	34-14
09/19	at Colts	S	7	7	0	0.0	0.0	0	0	0	0	0	0	0	1	0	0	0	0	0	0	)	0	0	0	0	w	27-24
09/26	Buccaneers	S	6	5	1	0.0	0.0	0	0	0	0	0	0	0	0	0	0	0	0	0	0	)	0	0	0	0	W	34-24
10/03	Cardinals	S	5	4	1	0.0	0.0	0	0	0	0	0	0	0	0	0	0	0	0	0	0	)	0	0	0	0	L	20-37
10/07	at Seahawks	S	4	3	1	0.0	0.0	0	0	0	0	0	0	0	0	0	0	0	0	0	0	)	0	0	0	0	W	26-17
10/17	at Giants											DID	10T	PLA	ſ												W	38-11
10/24	Lions											RESE	RVE	/NFI	Ν												w	28-19
10/31	at Texans											NOT 0	ΝR	OSTE	R												W	38-22
11/07	Titans											NOT 0	ΝR	OSTE	R												L	16-28
11/15	at 49ers											NOT 0	ΝR	OSTE	R												L	10-31
11/28	at Packers	S	7	7	0	0.0	0.0	0	0	0	0	0	0	0	1	0	0	0	0	0	0	)	0	0	0	0	L	28-36
12/05	Jaguars	S	4	4	0	0.0	0.0	1	2	0	0	0	0	0	1	0	0	0	0	0	0 (	)	0	0	0	0	w	37-7
12/13	at Cardinals	S	6	6	0	0.0	0.0	1	2	0	0	0	0	0	3	0	0	0	0	0	0	)	0	0	0	0	w	30-23
12/21	Seahawks	S	4	3	1	0.0	0.0	0	0	0	0	0	0	0	0	0	0	0	0	0	0 (	)	0	0	0	0	w	20-10
12/26	at Vikings	S	4	3	1	0.0	0.0	1	0	0	0	0	0	0	1	0	0	0	0	0	0	)	0	0	0	0	w	30-23
01/02	at Ravens	S	6	4	2	0.0	0.0	0	0	0	0	0	0	0	1	0	1	0	0	0	0 (	)	0	0	0	0	w	20-19
01/09	49ers	S	6	4	2	0.0	0.0	0	0	0	0	0	0	0	0	0	0	0	0	0	0	)	0	0	0	0	L	24-27+
2021 T	DTALS	12-12	66	55	11	0.0	0.0	3	4	0	0	0	0	0	9	0	1	0	0	0	0 (	)	0	0	0	0	12-5	

+ - Overtime

### 2021 GAME-BY-GAME POSTSEASON STATISTICS (RAMS)

						-		·····																				
						TA	CKLE	S			11	ITERC	EPT	IONS	;		0. FI	JMB	}		S	Т			MIS	С		
DATE	OPPONENT	P/S	TK	S	Α	SK	YDS	TFL	YDS	QBH	NO	YDS	LG	TD	PD	FF	FR	TD	YDS	ΤK	S	A F	FF F	R	S	Α	W/L	SCORE
01/17	Cardinals	S	5	3	2	0.0	0.0	0	0	0	0	0	0	0	0	0	0	0	0	0	0	0	0	0	0	0	W	34-11
01/23	at Buccaneers	S	7	5	2	0.0	0.0	1	2	0	0	0	0	0	1	0	0	0	0	0	0	0	0	0	0	0	W	30-27
01/30	49ers	S	4	2	2	0.0	0.0	0	0	0	0	0	0	0	1	0	0	0	0	0	0	0	0	0	0	0	W	20-17
02/13	at Bengals	S	8	3	5	0.0	0.0	0	0	0	0	0	0	0	1	0	0	0	0	0	0	0	0	0	0	0	W	23-20
2021 T(	DTALS	4-4	24	13	11	0.0	0.0	1	2	0	0	0	0	0	3	0	0	0	0	0	0	0	0	0	0	0	4-0	





## DARRYL WILLIAMS 60

**POSITION: OFFENSIVE LINEMAN** HT: 6-3 WT: 304 DOB: 6-10-1997 **COLLEGE: MISSISSIPPI STATE** HOMETOWN: BESSEMER, ALA ACQ: FA-'22 EXP: 2nd YEAR

### **KEY TRANSACTIONS**

- Originally signed by Kansas City as an undrafted free agent on 4/26/20
  Signed by New England as a free agent on 6/21/22
  Signed by Jacksonville as a free agent on 7/30/22

PRO

### 2021 (Chiefs)

Spent the 2021 season on the Chiefs practice squad

### 2020 (Chiefs)

Spent the 2020 season on the Chiefs practice squad

### COLLEGE

- Three-year starter who played in 45 games with 38 starts (25 at left guard, 13 at center) at Mississippi State
  Voted one of five team captains for the 2019 season
  In three seasons as a starter, played 2,246 snaps (1,449 at left guard, 797 at center) and allowed just 2.0 sacks across 1,031 snaps in pass protection, according to Pro Football Focus
  Helped the Bulldogs lead the SEC and finish tied for fourth among Power 5 programs with 16 200-yard rushing performances from 2018-19

### PERSONAL

- Played all five positions on the line during his career at Bessemer City High School
   Played in the Alabama-Mississippi All-Star Classic in December 2014

DATE	TEAM	(	GP G	GS	
2020	Chiefs		0	0	
2021	Chiefs		0	0	
NFL TO	TALS		0	0	
					DARRYL WILLIAMS' NFL POSTSEASON STATISTICS
DATE	TEAM		°D (	20	

DATE	TEAM	GP	GS
2020 2021	Chiefs	0	0
2021	Chiefs	0	0
NFL TO	DTALS	0	0

### 2021 GAME-BY-GAME REGULAR-SEASON STATISTICS (CHIEFS)

DATE	OPPONENT	P/S		W/L	SCORE
09/12	Browns		PRACTICE SQUAD	W	33-29
09/19	at Ravens		PRACTICE SQUAD	L	35-36
09/26	Chargers		PRACTICE SQUAD	L	24-30
10/03	at Eagles		PRACTICE SQUAD	W	42-30
10/10	Bills		PRACTICE SQUAD	L	20-38
10/17	at Football		PRACTICE SQUAD	W	31-13
	Team				
10/24	at Titans		NOT ON ROSTER	L	3-27
11/01	Giants		NOT ON ROSTER	W	20-17
11/07	Packers		NOT ON ROSTER	W	13-7
11/14	at Raiders		PRACTICE SQUAD	W	41-14
11/21	Cowboys		PRACTICE SQUAD	W	19-9
12/05	Broncos		PRACTICE SQUAD	W	22-9
12/12	Raiders		PRACTICE SQUAD	W	48-9
12/16	at Chargers		PRACTICE SQUAD	W	34-28+
12/26	Steelers		PRACTICE SQUAD	W	36-10
01/02	at Bengals		PRACTICE SQUAD	L	31-34
01/08	at Broncos		PRACTICE SQUAD	W	28-24
2021 TC	TALS	0-0		12-5	

+ - Overtime



### 2021 GAME-BY-GAME POSTSEASON STATISTICS (CHIEFS)

DATE	OPPONENT	P/S		W/L	SCORE
01/16	Steelers		PRACTICE SQUAD	W	42-21
01/23	Bills		PRACTICE SQUAD	W	42-36+
01/30	Bengals		PRACTICE SQUAD	L	24-27+
2021 T(	DTALS	0-0		2-1	

+ - Overtime



# RAEQUAN WILLIAMS 99

**POSITION: DEFENSIVE TACKLE** HT: 6-4 WT: 305 DOB: 2-14-1997 **COLLEGE: MICHIGAN STATE** HOMETOWN: CHICAGO, IL ACQ: FA-'22 EXP: 2nd YEAR

**KEY TRANSACTIONS** 

- Originally signed by Philadelphia as an undrafted free agent on 4/26/20
  Signed to Philadelphia's practice squad on 11/6/21
  Signed a Reserve/Future contract with Jacksonville on 2/2/22

PRO

### 2021 (Eagles)

Spent the 2021 season on the practice squad

### 2020 (Eagles)

- Elevated to the active roster in Week 8,13 and 17
  1/3 vs. WAS: Recorded 1.0 sack

### COLLEGE

- Attended Michigan State and earned First-Team All-Big Ten honors in 2018 and 2019
   Recorded 160 tackles, including 29 tackles for loss and 11.5 sacks
   Four-year letterwinner started 42 consecutive games at nose tackle to close out his career, the longest starting streak by a position player in the Mark Dantonio era

@be\_great99

@begreat\_rae

0

### PERSONAL

- Son of LaTasha Williams
  Played basketball in high school
- Majored in advertising management

				RAE	QUΛ	N	NILLI/	MS' N	IFL R	EGULA	R SEA	SON	DEFEN	SIVE	STA	IISTI	CS										
							T/	ACKLE	S			Ι	NTERC	EPT	IONS	;		0. F	UME	3			ST			MIS	SC
DATE	TEAM	GP	GS	ΤK	S	Α	TFL	YDS	SK	YDS	QBH	NO	YDS	LG	TD	PD	FF	FR	TD	YDS	ΤK	S	Α	FF	FR	S	Α
2020	Eagles	6	0	5	3	2	1	5	1.0	5.0	1	0	0	0	0	0	0	0	0	0	0	0	0	0	0	0	0
2021	Eagles	1	1	2	1	1	0	0	0.0	0.0	0	0	0	0	0	0	0	0	0	0	0	0	0	0	0	0	0
NFL TO	TALS	7	1	7	4	3	1	5	1.0	5.0	1	0	0	0	0	0	0	0	0	0	0	0	0	0	0	0	0

				R	AEQ	UA	N WIL	LIAMS	' NFL	POST	SEASO	IN DE	FENSI	/E S1	TATIS	STICS	}										
							T/	ACKLE	S			I	NTERO	EPT	IONS	5		0. F	UME	3			ST			MI	SC
DATE	TEAM	GP	GS	ΤК	S	Α	TFL	YDS	SK	YDS	QBH	NO	YDS	LG	TD	PD	FF	FR	TD	YDS	ΤK	S	Α	FF	FR	S	Α
2021	Eagles	0	0	0	0	0	0	0	0.0	0.0	0	0	0	0	0	0	0	0	0	0	0	0	0	0	0	0	0
NFL TO	TALS	0	0	0	0	0	0	0	0.0	0.0	0	0	0	0	0	0	0	0	0	0	0	0	0	0	0	0	0

### SINGLE-GAME HIGHS: DEFENSIVE

Total Tackles	3 at Green Bay Packers, Dec 06, 2020	Sacks	1.0 vs. Washington Football Team, Jan 03, 2021
	2 vs. Dallas Cowboys, Jan 08, 2022	Tackles For Loss	1 vs. Washington Football Team, Jan 03, 2021
Solo Tackles	2 at Green Bay Packers, Dec 06, 2020		-



1 vs. Dallas Cowboys, Jan 08, 2022

...1 more at 1.


### 2021 GAME-BY-GAME REGULAR-SEASON STATISTICS (EAGLES)

						ACKL	ES.			IN	ITERC	EPTI	ONS	(	0. FU	JMB			S	Г		MIS	С		
DATE	OPPONENT P/	S	ΤK	S A	SK	YDS	TFL	YDS	QBH	NO	YDS	LG	TD PD	FF	FR	TD ۱	'DS	ΤK	S A	\ FF	FR	S	Α	W/L	SCORE
09/12	at Falcons										PRA	CTICE	SQUAD	)										W	32-6
09/19	49ers										PRA	CTICE	SQUAD	)										L	11-17
09/27	at Cowboys										PRA	CTICE	SQUAD	)										L	21-41
10/03	Chiefs										PRA	CTICE	SQUAD	)										L	30-42
10/10	at Panthers										PRA	CTICE	SQUAD	)										W	21-18
10/14	Buccaneers										PRA	CTICE	SQUAD	)										L	22-28
10/24	at Raiders										PRA	CTICE	SQUAD	)										L	22-33
10/31	at Lions										PRA	CTICE	SQUAD	)										W	44-6
11/07	Chargers										PRA	CTICE	SQUAD	)										L	24-27
11/14	at Broncos										PRA	CTICE	SQUAD	)										W	30-13
11/21	Saints										PRA	CTICE	SQUAD	)										W	40-29
11/28	at Giants										PRA	CTICE	SQUAD	)										L	7-13
12/05	at Jets										PRA	CTICE	SQUAD	)										W	33-18
12/21	Football Team										PRA	CTICE	SQUAD	)										W	27-17
12/26	Giants										PRA	CTICE	SQUAD	)										W	34-10
01/02	at Football										PRA	CTICE	SQUAD	)										W	20-16
	Team																								
01/08	Cowboys										PRA		SQUAD											L	26-51
2021 TC	TALS		0	0 0	0.0	0.0	0	0	0	0	0	0	0 0	0	0	0	0	0	0 0	) ()	0	Ω	0	9-8	

### 2021 GAME-BY-GAME POSTSEASON STATISTICS (EAGLES)

				Т	ACKL	ES			11	ITERC	EPT	IONS			0. F	UMB				ST			MIS	С		
DATE OPPONENT	P/S	TK	S A	SK	YDS	TFL	YDS	QBH	NO	YDS	LG	TD	PD	FF	FR	TD	YDS	ΤK	S	Α	FF	FR	S	Α	W/L	SCORE
01/16 at Buccaneers										PRA	СТІС	E SQ	UAD	)											L	15-31
2021 TOTALS		0	0 0	0.0	0.0	0	0	0	0	0	0	0	0	0	0	0	0	0	0	0	0	0	0	0	0-1	





ANDREW WINGARD 42

**POSITION: SAFETY** HT: 6-0 WT: 200 DOB: 12-5-1996 **COLLEGE: WYOMING** HOMETOWN: ARVADA, COLO. ACQ: FA-'19 EXP: 4th YEAR

@deweywingard 0

### **KEY TRANSACTIONS**

Originally signed by Jacksonville as an undrafted rookie on 5/10/19

PRO

### 2021 (Jaguars)

- Finished the season with 86 total tackles (56 solo), 1.0 sack and one interception in 15 games played (15 starts)
- 9/17 vs. MIA: Started at safety and totaled seven tackles (five solo), including one tackle for loss
   9/26 vs. ARi: Started at safety and recorded seven total tackles (four solo), one interception and one pass defensed... Recorded the third INT of his career when he intercepted QB Kyler Murray and returned it 22 yards in the third quarter
   9/19 vs. DEN: Started at safety and tallied a team-high eight tackles, including his second career sack

### 2020 (Jaguars)

- Saw action in 13 games, starting four... Tallied 42 tackles (30), five passes defensed, two INTs and one fumble recovery... Also made eight stops on special teams
- 9/13 vs. IND: Saw action at free safety, recording his first career INT in the fourth guarter, and on special teams, leading the team with two special teams stops
- 9/20 at TEN: Started at free safety and posted a career-high nine tackles (seven solo)
   11/29 vs. CLE: Started at safety and tallied three tackles (one solo), one pass defensed and his first-career fumble recovery, which he returned for 17 yards

### 2019 (Jaguars)

- Apppeared in all 16 games, making two starts, while compiling 19 tackles (14 solo), 1.0 sack and one forced fumble... Led the team with 11 special teams tackles 9/8 vs. K.C.: Made his NFL debut, seeing action at safety and on special teams and totaled one solo tackle and two special teams tackles
- 12/1 vs. T.B.: Made his first career start at strong safety, recording six tackles (five solo), including a strip-sack, marking the first sack of his career

### COLLEGE

- Finished second in Wyoming school history with 454 tackles while adding 18 passes defensed, 10 INTs and five forced fumbles Recorded 87 tackles (46 solo), three passes defensed and two INTs as a senior in 2018, earning First-Team All-Mountain West honors Named First-Team All-Mountain West as a junior in 2017 after totaling 114 tackles and a career-high five INTs Recorded 131 total tackles in 2016, which ranked fourth in the FBS and first in the Mountain West Played in all 12 games (11 starts) as a freshman in 2015 and registered 122 total tackles

- His 6.9 solo tackles per game ranked No. 1 in the Mountain West and No. 4 in the NCAA

#### PERSONAL

- Attended Ralston Valley (Arvada, Colo.) High School and rushed for 1,653 yards on 190 carries in his senior season
   Earned first-team all-state honors after totaling 2,702 all-purpose yards
   Father, Dan, was a punter at the University of Nebraska

- Avid skier and golfer

				ANDR	REW W	/ING	ARD'S	S NFL	REGL	ILAR S	EASO	DE	ENSI	VE S'	TATI	STIC	S										
							TAC	KLES			·	IN	TERC	EPT	IONS	3		0. F	UME	3			ST			MIS	SC
DATE	TEAM	GP	GS	ΤK	S	Α	TFL	YDS	SK	YDS	QBH	NO	YDS	LG	TD	PD	FF	FR	TD	YDS	ΤK	S	Α	FF	FR	S	Α
2019	Jaguars	16	2	19	14	5	0	0	1.0	3.0	2	0	0	0	0	0	1	0	0	0	11	8	3	0	0	0	0
2020	Jaguars	13	4	42	30	12	3	8	0.0	0.0	0	2	31	19	0	5	0	1	0	17	8	5	3	0	0	0	0
2021	Jaguars	15	15	86	56	30	2	2	1.0	1.0	1	1	23	23	0	1	0	0	0	0	2	1	1	0	0	0	0
NFL TO	TALS	44	21	147	100	47	5	10	2.0	4.0	3	3	54	23	0	6	1	1	0	17	21	14	7	0	0	0	0



### SINGLE-GAME HIGHS: DEFENSIVE

Total Tackles	9 vs. Houston Texans, Dec 19, 2021 9 at Cincinnati Bengals, Oct 04, 2020 1 more at 9.	Tackles For Loss	3 at Indianapolis Colts, Jan 03, 2021 1 vs. Miami Dolphins, Oct 17, 2021 1 more at 1.
Solo Tackles	7 at Tennessee Titans, Sep 20, 2020 5 vs. Houston Texans, Dec 19, 2021 7 more at 5.	Interceptions	1 vs. Arizona Cardinals, Sep 26, 2021 1 at Indianapolis Colts, Jan 03, 2021 1 more at 1.
Sacks	1.0 vs. Denver Broncos, Sep 19, 2021 1.0 vs. Tampa Bay Buccaneers, Dec 01, 2019	Interception Return Yards	23 vs. Arizona Cardinals, Sep 26, 2021 19 at Indianapolis Colts, Jan 03, 2021
Passes Defensed	1 vs. Arizona Cardinals, Sep 26, 2021 1 at Indianapolis Colts, Jan 03, 2021 4 more at 1.	Special Teams Tackles	3 at Atlanta Falcons, Dec 22, 2019 2 vs. Chicago Bears, Dec 27, 2020 2 more at 2.
Forced Fumbles Fumble Recoveries	1 vs. Tampa Bay Buccaneers, Dec 01, 2019 1 vs. Cleveland Browns, Nov 29, 2020	Longest Opponent's Fumble Retu	rn 17 vs. Cleveland Browns, Nov 29, 2020

						2021	GAM	E-BY	GAME	REGL	JLAR <sup>.</sup>	SEAS	ON S	STATI	STI	CS (	JAG	UAR	S)									
						TA	CKLE	S			IN	TERC	EPT	IONS			0. F	UMB	}			ST			MIS	C		
DATE	OPPONENT	P/S	TK	S	Α	SK	YDS	TFL	YDS	QBH	NO	YDS	LG	TD	PD	FF	FR	TD	YDS	ΤК	S	Α	FF	FR	S	Α	W/L	SCORE
09/12	at Texans	S	5	4	1	0.0	0.0	0	0	0	0	0	0	0	0	0	0	0	0	1	0	1	0	0	0	0	L	21-37
09/19	Broncos	S	8	5	3	1.0	1.0	1	1	1	0	0	0	0	0	0	0	0	0	0	0	0	0	0	0	0	L	13-23
09/26	Cardinals	S	7	4	3	0.0	0.0	0	0	0	1	23	23	0	1	0	0	0	0	0	0	0	0	0	0	0	L	19-31
09/30	at Bengals	S	6	4	2	0.0	0.0	0	0	0	0	0	0	0	0	0	0	0	0	1	1	0	0	0	0	0	L	21-24
10/10	Titans	S	5	5	0	0.0	0.0	0	0	0	0	0	0	0	0	0	0	0	0	0	0	0	0	0	0	0	L	19-37
10/17	Dolphins	S	7	5	2	0.0	0.0	1	1	0	0	0	0	0	0	0	0	0	0	0	0	0	0	0	0	0	w	23-20
10/31	at Seahawks	S	2	0	2	0.0	0.0	0	0	0	0	0	0	0	0	0	0	0	0	0	0	0	0	0	0	0	L	7-31
11/07	Bills	S	2	2	0	0.0	0.0	0	0	0	0	0	0	0	0	0	0	0	0	0	0	0	0	0	0	0	w	9-6
11/14	at Colts	S	3	2	1	0.0	0.0	0	0	0	0	0	0	0	0	0	0	0	0	0	0	0	0	0	0	0	L	17-23
11/21	49ers	S	7	4	3	0.0	0.0	0	0	0	0	0	0	0	0	0	0	0	0	0	0	0	0	0	0	0	L	10-30
11/28	Falcons	S	5	5	0	0.0	0.0	0	0	0	0	0	0	0	0	0	0	0	0	0	0	0	0	0	0	0	L	14-21
12/05	at Rams	S	8	3	5	0.0	0.0	0	0	0	0	0	0	0	0	0	0	0	0	0	0	0	0	0	0	0	L	7-37
12/12	at Titans	S	8	5	3	0.0	0.0	0	0	0	0	0	0	0	0	0	0	0	0	0	0	0	0	0	0	0	L	0-20
12/19	Texans	S	9	5	4	0.0	0.0	0	0	0	0	0	0	0	0	0	0	0	0	0	0	0	0	0	0	0	L	16-30
12/26	at Jets	S	4	3	1	0.0	0.0	0	0	0	0	0	0	0	0	0	0	0	0	0	0	0	0	0	0	0	L	21-26
01/02	at Patriots										R	ESER	VE/C		D-19	7											L	10-50
01/09	Colts										R	ESER	VE/C		D-19	7											W	26-11
2021 TC	DTALS	15-15	86	56	30	1.0	1.0	2	2	1	1	23	23	0	1	0	0	0	0	2	1	1	0	0	0	0	3-14	



## **2021 DEFENSIVE STATS**

POS.	PLAYER	TKL.	AST.	TOTAL	TFL	SACKS/YDS.	PR	FR	FF	INT./YDS.	PD				
LB	M. Jack	62	46	101AL	3	0.0/0.0	2	0	0	0/0	0				
LB	D. Wilson	62 57	40	108	3 5	3.0/28.0	2 5	0	1	1/1	5				
		57	30	86	2		5	0	0	,	Э 1				
S CB	A. Wingard	56 49	30 24	86 73	2	1.0/1.0 0.0/0.0	0	0		1/23 2/3	10				
	T. Campbell						-	-	0						
OLB	J. Allen	46	25	71	12	7.5/70.0	14	1	1	1/11	4				
S	R. Jenkins	49	17	66	1	0.0/0.0		0	0	0/0	3				
DT	M. Brown	30	27	57	4	2.0/6.0	3	0	0	0/0					
S	R. Ford	37	13	50	1	0.5/2.5	2	0	0	1/8	3				
CB	S. Griffin	36	13	49	0	0.0/0.0	2	0	1	0/0	7				
DT	D. Hamilton	26	20	46	2	1.0/12.0	2	1	0	0/0	2 2				
	DL D. Smoot 22 14 36 7 6.0/48.5 16 0 1 0/0														
					-				•		3				
DL	J. Ward	10	22	32	3	2.0/10.0	7	0	0	0/0	0				
OLB	K. Chaisson	20	11	31	3	1.0/2.0	4	0	0	0/0	0				
DL	A. Gotsis	20	7	27	6	3.0/17.0	7	0	0	0/0	0				
CB	N. Lawson	20	7	27	0	0.0/0.0	0	0	0	1/11	5				
LB	S. Quarterman	13	12	25	1	0.0/0.0	0	0	0	0/0	0				
S	D. Thomas	16	8	24	0	0.0/0.0	0	0	0	0/0	0				
СВ	C. Claybrooks	13	9	22	0	0.0/0.0	0	0	0	0/0	2				
S	A. Cisco	17	4	21	0	0.0/0.0	0	0	1	0/0	2				
СВ	T. Herndon	12	5	17	1	0.0/0.0	0	0	0	0/0	0				
DL	T. Bryan	10	5	15	4	2.0/16.0	8	0	0	0/0	0				
LB	C. Russell	8	6	14	0	0.0/0.0	0	0	0	0/0	0				
СВ	C. Henderson	6	2	8	1	0.0/0.0	0	0	0	0/0	0				
DE/OLB	L. McCray	4	2	6	1	0.0/0.0	0	0	0	0/0	0				
LB	D. Allen	1	4	5	0	0.0/0.0	0	0	1	0/0	0				
OLB	J. Jones	1	1	2	0	0.0/0.0	0	0	0	0/0	0				
DT	J. Tufele	1	1	2	0	0.0/0.0	0	0	0	0/0	0				
SS	B. McDougald	0	2	2	0	0.0/0.0	0	0	0	0/0	0				
DT	D. Costin	1	0	1	0	0.0/0.0	0	0	0	0/0	0				
	JAGUARS TOTALS	664	400	1,064	63	32.0/236.0	83	2	6	7/57	50				
	OPP. TOTALS	597	371	968	60	31.0/238.0	85	10	15	17/165	78				
Ast.=Assist, TFL=Tac	kle for a Loss, PR=Pressures, Int.=Interception, FR=Fumble Reco			,00	00	0110/20010	00	10	10	17,105	,0				

	2021 JAGUARS SPECI			,,	ed Fumble, FD-Fass belense				DEFENSIVE STATS BY RA	NK				1
POS. P	LAYER			COMB.	SACKS		INTERCEPTIONS		TACKLES FOR LOS		PASSES DEFENSE	כ	PRES	su
S Je	enkins, Rayshawn	7	0	7	PLAYER	NO.	PLAYER	NO.	PLAYER	NO.	PLAYER	NO.	PLAYER	
RB O	gunbowale, Dare	6	1	7	J. Allen	7.5	T. Campbell	2	J. Allen	12	T. Campbell	10	D. Smoot	
CB CI	laybrooks, Chris	4	3	7	D. Smoot	6.0	J. Allen	1	D. Smoot	7	S. Griffin	7	J. Allen	
DE/OLB M	IcCray, Lerentee	3	2	5	A. Gotsis	3.0	R. Ford	1	A. Gotsis	6	N. Lawson	5	R. Robertso	on-
LB Q	luarterman, Shaquille	3	2	5	R. Robertson-Harris	s 3.0	N. Lawson	1	D. Wilson	5	D. Wilson	5	T. Bryan	
S Ci	isco, Andre	2	3	5	D. Wilson	3.0	D. Wilson	1	M. Brown	4	J. Allen	4	A. Gotsis	
LB A	llen, Dakota	3	1	4	M. Brown	2.0	A. Wingard	1	T. Bryan	4	R. Ford	3	J. Ward	
LB R	lussell, Chapelle	2	2	4	T. Bryan	2.0			R. Robertson-Harris	4	R. Jenkins	3	D. Wilson	
LB A	dams, Tyrell	3	0	3	J. Ward	2.0			K. Chaisson	3	D. Smoot	3	K. Chaissor	۱
RB Co	ottrell, Nathan	2	1	3	K. Chaisson	1.0			M. Jack	3	A. Cisco	2	M. Brown	
S Fo	ord, Rudy	2	1	3	D. Hamilton	1.0			J. Ward	3	C. Claybrooks	2	R. Ford	
S Tł	homas, Daniel	1	2	3	A. Wingard	1.0			T. Campbell	2	D. Hamilton	2	S. Griffin	
LS M	latiscik, Ross	2	0	2	R. Ford	0.5			D. Hamilton	2	R. Robertson-Harris	2	D. Hamiltor	۱
LB W	Vilson, Damien	2	0	2					A. Wingard	2	M. Brown	1	M. Jack	
	ooke, Logan	1	1	2					R. Ford	1	A. Wingard	1	R. Jenkins	
CB La	awson, Nevin	1	1	2					C. Henderson	1			A. Wingard	
	Vingard, Andrew	1	1	2					T. Herndon	1				
DB R	lusnak, Brandon	1	0	1					R. Jenkins	1				
	mith, Jordan	1	0	1					L. McCray	1				
	readwell, Laquon	1	0	1					S. Quarterman	1				
TE H	Iollister, Jacob	0	1	1										
T	OTALS	48	22	70										



## 2021 BIG PLAYS

OR         OR<			RUS	HES			RECEPT	IONS			RETURNS	;	
9/12 at Houston         13         Cartos Hyde         2         10         13         Marvin Jones Jr. 21         1         Mark FG         2         10         4         10         2         10         4         10         2         10         2         10         2         10         2         10         2         10         2         10         2         10         2         10         2         10         2         10         2         10         2         10         2         2         10         2         2         10         10         102         Jamai Agnew (KB)         4         10           10/726 Arizons         18         Carros Hyde         2         TO         20         Laviska Shenul Lr. 2         2         NT         3         TO         3	DATE ODDONENT	CAIN		OTP		CAIN		OTR		CAIN		OTB	
Number of the section of the										GAIN	PLATER	UIR	RESULI
9/19         10         Tevor Laverace 12         2         0         10	09/12 at Houston	13	Carlos Hyde	2	ID								
Sector         Att         Display         Display         Att         Display													
op         op<         op<         op<         op<         op<         op<         <													
10         10         Trevor Laverance La James Robinson 11         2         Miss FG         24         James O'Shauphees Marvin Jones Jr. Marvin Jones Jr. 10         1         TD         102         Jamel Agnew (KR) 10         4         10           097.25 Arizona 11         13         Carlos Myole 10         2         TO         20         TO         20         Lavista Shemaul Jr. 10         2         James Robinson 10         3         TO         20         Lavista Shemaul Jr. 10         2         Downs         4         Functional participartinarticiparticipartinarticiparticipartinartinarticipar													
10.00000000000000000000000000000000000	N9/19 Denver	10	Trevor Lawrence	2	Miss FG					102t	Jamal Agnew (KR)	4	TD
11         Trevor Laverance 18         2         Trevor Laverance 17         4         INT 10         1         Intervor 10         2         Intervor 10	ory in Deliver			1			• •						
17         James Robinson         3'         TD         25         DJ Chark Jr.         4         Fumble         and set Robinson         and set Robinson           07/30 at Cincination         11         James Robinson         3'         TD         2         James Robinson         3'         TD         2         Jord Res Robinson         1         Laviska Shenault Jr.         1         Partial Agenew         7         TD         2         Jord Res Robinson         1         TC         TD         20         Laviska Shenault Jr.         3         TD         TD         3         TD													
17         James Robinson         3'         TOD         2'         July Churk, Jr.         4         Fumble         and sections on         3'         TOD         2'         Jurk Sections on         2'         Jurk Sections on         2'         Jurk Sections on         2'         Jurk Sections on         2'         TOD         3'         TOD         3' <t< td=""><td>09/26 Arizona</td><td>18</td><td>Carlos Hvde</td><td>2</td><td>TD</td><td>20</td><td>Laviska Shenault Jr.</td><td>2</td><td>INT</td><td></td><td></td><td></td><td></td></t<>	09/26 Arizona	18	Carlos Hvde	2	TD	20	Laviska Shenault Jr.	2	INT				
10         10         Immes Robinson 11         2         Punt 10         2         Laviska Shenaul L, 10         2         Downs 10         3         Downs 10         4         Punt 10         20         Laviska Shenaul L, 10         2         Laviska Shenaul L, 10         2         Downs 10         3         Downs 10         Downs 10         10         Downs 10		17	James Robinson	3'	TD	25	DJ Chark Jr.	4	Fumble				
Image: constrained set in the image: constrained present in the image: constrained pr		10	James Robinson	3'	TD								
99/30 at Cincinati         11         James Stenaul J.T. 11         1         Punt 11         57         10         70         3         TD To 3         TD To		21	James Robinson	3'	TD								
11         Image Agreew 12         1'         Image Rebinson 2         1'         TOD 20         20         Jamal Agreew 20         3'         TOD 20         2'         TOD 20         2'         Into 20         2'         Into 20         2'         Into 20         2'         Into 20         2'         Into 2'         2'         2'         2'         2'         2'         2'         2'         2'         2'         2'         2'         2'         2'         2'         2'         2'         2'		10	Trevor Lawrence	4	Punt								
11         Tevor Lawrence         1'         TD         20         Javiska Shenault Jr.         3'         TD         1'         D         1'         D           10/10 Tennessee         3'         James Robinson         2         TD         2'	09/30 at Cincinnati	11	Laviska Shenault Jr.	1	Punt	52	Laviska Shenault Jr.	2	Downs				
12         james Robinson 20         1         TD 30         TD 70         20		11	Jamal Agnew		TD	27	Jamal Agnew	3'	TD				
10/10 Tennessee     20     James Robinson 10     2     TD     7     Amine Jonisan     1     Participant State		11	Trevor Lawrence		TD	20	Laviska Shenault Jr.	3	TD				
10/10 Tennessee         58         James Robinson 10         1         TD         28         Marvin Jones Jr. 20         2         TD         4         TD         2         TD         4         DD         4			James Robinson										
International in anse Robinson 12 James Robinson 23 James Robinson 3 TD         2' Miss FG         22 James Robinson 3 TD         2' James Robinson 3 TO         2' James Robinson 3 TE         2' James Robinson 1 TE         2'			James Robinson										
Ind         James Robinson         2         Miss FG         58         Laviska Shenault Jr.         4         Downs         a         Ind         a           10/17 Miami         24         James Robinson         3         TD         24         James Robinson         3         TD         24         James Robinson         1         FG         Ind         FG	10/10 Tennessee												
Ind         James Robinson 3         TD         24         James Robinson 1         3         TD         24         Jamal Agew 3         Fumble         24         Jamal Agew 3         TD         24         Marvin Jones Jr. 2         Punt 2         TD         Jamal Agew 3         TD         24         Marvin Jones Jr. 2         TD         Jamal Agew 3         TD         Zd         Jamal Agew 3         TD         Zd         Jamal Agew 3         Mars FG         Zd         Dan Arnold 2         Fumble         Zd         Fumble 3         TD         Zd         Jamal Agew 3         Mars FG         Jama Agew 3         Mars FG         Zd         Dan Arnold 2         Z         Fumble 3         Zd         Jama Agew 3         TD         Zd         Jama Agew 3         Mars FG         Zd         Jam													
1B/17 Miami         24 12         James Robinson Trevor Lawrence         3 3         TD Fumble         24 20         Jamai Agnew Aarvin Jones Jr. 29         1 3         FG Marvin Jones Jr. 29         2 3         TD Punt 20         Punt Aarvin Jones Jr. 29         2 3         TD Punt 20         Punt 20         Punt 20         Pu						58	Laviska Shenault Jr.	4	Downs				
Information         12         Trevor Lawrence         3         Fumble         20         Marvin Jones Jr. 28         2         Punt Marvin Jones Jr. 21         2         Punt TO         TD         20         Marvin Jones Jr. 30         2         Punt TO         TD         TD         20         Marvin Jones Jr. 30         2         Punt TO         TD         TD         20         Marvin Jones Jr. 30         2         Punt TO         TD         Punt TO         TD         Punt To	-												
International sector         Internati	10/17 Miami						-						
Image: second		12	Trevor Lawrence	3	Fumble								
Image: space of the section													
Index leading         Image Robinson         Image Robinson <thimage rob<="" td=""><td></td><td></td><td></td><td></td><td></td><td></td><td>-</td><td></td><td></td><td></td><td></td><td></td><td></td></thimage>							-						
10/31 at Seattle         14         James Robinson         1         Punt         James Robinson         1         FG         1         James Robinson         3         Miss FG         28         Dan Arnold         2         Fumble         FG         1         James Robinson         3         Miss FG           11/14 at Indianapolis         64t         James Robinson         3         Miss FG         Marvin Jones Jr.         4         TD         4         TD         4         TD         1													
1/07 Buffalo         15         Cartos Hyde         2         FG         23         Jamal Agnew         1         FG         Fumble         Image of the second se	10/21 at Spattle	1/	Jamas Dabinsan	1	Punt	20	Marvin Jones Jr.	4	FU				
11         Jamal Agnew         3         Miss FG         28         Dan Arnold         2         Fumble         C         C         C           11/14 at Indianapolis         66t         Jamal Agnew         1         TD         24         Dan Arnold         2         FG         -						23	Jamal Agnow	1	FC	-			
11/14 at Indianapolis       66t 12       Jame Agnew Trevor Lawrence 10       1 James Robinson James Robinson 18       1 James Robinson 18       1 James Robinson 18       1 James Robinson 18       1 James Robinson 18       1 James Robinson 18       1 James Robinson 19       1 Trevor Lawrence 10       2 FG       2 Z       Marvin Jones Jr. 10       4 Z       1 Z       TD       4 Z       TD       1 Z       TD       2 Z       Marvin Jones Jr. 20       4 Z       TD       1 Z       TD       2 Z       Z       Marvin Jones Jr. 20       4 Z       TD       1 Z       Z       FG       TD       2 Z       Z       Marvin Jones Jr. 20       4 Z       TD       1 Z       Z       FG       Z	11/0/ Dullalo												
1/1         1/2         Trevor Lawrence James Robinson         2 3/4         Punt Miss FG         23 Miss FG         Marvin Jones Jr.         4 Miss FG         TD         Image for the formation of the format	11/1/, at Indianapolis			-									
10         James Robinson 14         3' James Robinson 18         Miss FG James Robinson 18         Miss FG Miss FG         Miss													
14 18 James Robinson         3 4         Miss FG TD													
Image: Notified State         Image: Addition         Imag													
11/21 San Francisco         10         Trevor Lawrence         2         FG         22         Marvin Jones Jr.         4         TD         Image: Constraint of the symbolic of the													
Indication         Trevor Lawrence         4'         FG         21         Marvin Jones Jr. James O'Shaughnessy         2'         FG         3         TD         5           10         Trevor Lawrence         4'         FG         21         James O'Shaughnessy         3         TD         5	11/21 San Francisco	10		2	FG	22	Marvin Jones Jr.	4	TD	-			
10Trevor Lawrence4FG21James O'Shaughnessy James Robinson3TD 4'FG1FG112/05 at LA. Rams10 James Robinson1TD James Robinson28Laquon Treadwell1TD 4'1FG 4'<	11/28 Atlanta	12	James Robinson	3	TD	24	Laviska Shenault Jr.	2'	FG				
Image: Constraint of the constr		10	Trevor Lawrence	4'	FG	21	Marvin Jones Jr.	2'	FG				
Image: constraint of the second sec		10	Trevor Lawrence	4	FG	21	James O'Shaughnessy	3	TD				
12/05 at L.A. Rams10 13Carlos Hyde James Robinson1TD 328 DownsLaquon Treadwell1TD and all1TD and all1TD and all1TD and all1TD all1TD all1TD all1TD all28 allLaquon Treadwell1TD all2Half all1TD all2Half all1TD all2Half all1TD all2Half all1TG all2Half all1FG all3Punt all12/12 at Tennessee10Laviska Shenault Jr. James Robinson1FG all30James O'Shaughnessy all1FG all48Jaydon Mickens (PR)3Punt all12/19 Houston10Laviska Shenault Jr. James Robinson1FG all30James O'Shaughnessy all1FG all48Jaydon Mickens (PR)3Punt all12/19 Houston10Laviska Shenault Jr. Trevor Lawrence1FG all30James O'Shaughnessy all1FG all48Jaydon Mickens (PR)3Punt all12/26 at N.Y. Jets26Trevor Lawrence4Downs20Laquon Treadwell 211TD Tovo Austin 22To all1TD all1TD all1FG1FG01/02 at New England15Trevor Lawrence1FG all2						26	James Robinson	4'	FG				
In your unit with the second of the second							Laquon Treadwell	4					
12/12 at Tennessee       Image: second	12/05 at L.A. Rams		1 1			28	Laquon Treadwell	1	TD				
Image: Constraint of the section of		13	James Robinson	3	Downs								
12/19 Houston10 12 12 16 10 10 10 10 10 10Laviska Shenault Jr. 1 1 1 1 2' 2' 41FG TD 2' 1 TD Game30 21 1 10 2' TD 10 2' 10 10 10 12' 100 100 12' 100 100 100 100 100 100 100 100 100 100 100 100 100 100 100 100 100 100 100 12' 13' 14' 	12/12 at Tennessee												
12 16 James Robinson 10 Trevor Lawrence1'TD 2'21 TD GameLaquon Treadwell 2'2TD Tequence2'TD Came12/26 at N.Y. Jets26 26Trevor Lawrence4Downs20 25 Tavon Austin 22 James O'Shaughnessy1TD 41TD TD 25 Tavon Austin 22 James O'Shaughnessy1TD 4001/02 at New England15 27 Frevor Lawrence1FG 40 2240 24 Marvin Jones Jr.1FG 22 2 INT 22 41FG 40 22101/09 Indianapolis12 Dare Ogunbowale2FG29 4Marvin Jones Jr.2FG1					=-								
16 10       James Robinson Trevor Lawrence       2' 4       TD Game       -	12/19 Houston						• •			48	Jaydon Mickens (PR)	3	Punt
10Trevor Lawrence4Game-Image: Constraint of the sector of the secto						21	Laquon Treadwell	2	ID				
12/26 at N.Y. Jets       26       Trevor Lawrence       4       Downs       20       Laquon Treadwell       1       TD       5       FG         01/02 at New England       15       Trevor Lawrence       1       FG       40       Laquon Treadwell       1       FG       7 </td <td></td>													
Image: Constraint of the second se	10/0/ at NIX 1-t-			-		20	Leaven Tressiturell	1	TD	-			
Image: space of the system     Image: space of the system <td>12/26 at N.Y. Jets</td> <td>26</td> <td>Trevor Lawrence</td> <td>4</td> <td>Downs</td> <td></td> <td></td> <td></td> <td></td> <td></td> <td></td> <td></td> <td></td>	12/26 at N.Y. Jets	26	Trevor Lawrence	4	Downs								
01/02 at New England     15     Trevor Lawrence     1     FG     40     Laquon Treadwell     1     FG       24     Marvin Jones Jr.     2     INT       22     Marvin Jones Jr.     2     Half       01/09 Indianapolis     12     Dare Ogunbowale     2     FG     29     Marvin Jones Jr.     2     FG													
10     12     Dare Ogunbowale     2     FG     29     Marvin Jones Jr.     2     INT     12	01/02 at New England	15		1	FG								
01/09 Indianapolis     12     Dare Ogunbowale     2     FG     2     Marvin Jones Jr.     2     Half     TD     1	o i juz al new Erigland	13		'									
Image: Constraint of the system         Image: Constand of the system         Image: Constando													
01/09 Indianapolis 12 Dare Ogunbowale 2 FG 29 Marvin Jones Jr. 2 FG 0													
	01/09 Indiananolis	12	Dare Ogunbowale	2	FG		-						
zo (Ryquell Armstead) 3 UU	or, or maidiapous		Ryquell Armstead	3	TD		That will Joines JL.	_	.0				

' - result within the same drive



## 2021 BIG YARDAGE GAMES

			2021 REGULAR SEAS	ON BIG YARDAGE GA	MES		
			100-YARD P/	ASS RECEIVERS			
DATE	OPPONENT	PLAYER	REC.	YDS.	AVG.	LG	TD
10/17	vs. Dolphins	Marvin Jones Jr.	7	100	14.3	28T	1
			100-YAR	D RUSHERS			
DATE	OPPONENT	PLAYER	ATT.	YDS.	AVG.	LG	TD
10/10	vs. Titans	James Robinson	18	149	8.3	58	1
			300-YAR	D PASSERS			
DATE	OPPONENT	PLAYER	ATT.	YDS.	COMP.	LG	TD
9/12	at Texans	Trevor Lawrence	51	332	28	41T	3
10/17	vs. Dolphins	Trevor Lawrence	41	319	25	29	1

			2021 OPPONENTS	BIG YARDAGE GAME	S		
				ASS RECEIVERS			
DATE	OPPONENT	PLAYER	REC.	YDS.	AVG.	LG	TD
9/12	at Texans	Brandin Cooks	5	132	26.4	52	0
9/19	vs. Broncos	Courtland Sutton	9	159	17.7	55	0
9/26	vs. Cardinals	A.J. Green	5	112	22.4	36	0
9/26	vs. Cardinals	Christian Kirk	7	104	14.9	33	0
9/30	at Bengals	Tyler Boyd	9	118	13.1	33	0
10/17	vs. Dolphins	Mike Gesicki	8	115	14.4	32	0
10/31	at Seahawks	Tyler Lockett	12	142	11.8	28	0
12/5	at Rams	Cooper Kupp	8	129	16.1	43	1
12/19	vs. Texans	Brandin Cooks	7	102	14.6	43T	2
			100-YAR	D RUSHERS			
DATE	OPPONENT	PLAYER	ATT.	YDS.	AVG.	LG	TD
10/10	vs. Titans	Derrick Henry	29	130	4.5	15	3
11/14	at Colts	Jonathan Taylor	21	116	5.5	34	1
11/28	vs. Falcons	Cordarrelle Patterson	16	108	6.8	27	2
12/5	at Rams	Sony Michel	24	121	5.0	25	1
12/26	at Jets	Michael Carter	16	118	7.4	38	0
1/2	at Patriots	Rhamondre Stevenson	19	107	5.6	15	2
			300-YAR	D PASSERS			
DATE	OPPONENT	PLAYER	ATT.	YDS.	COMP.	LG	TD
9/19	vs. Broncos	Teddy Bridgewater	34	328	26	55	2
9/26	vs. Cardinals	Kyler Murray	34	316	28	36	0
7/30	at Bengals	Joe Burrow	32	348	25	44	2
10/17	vs. Dolphins	Tua Tagovailoa	47	329	33	32	2



# 2021 TAKEAWAY/GIVEAWAY CHART

		FOF	RCED TURNOV	ERS		TURN	IOVERS CONV	ERTED		OUTCOME
DATE	OPPONENT	FUM	INTS	TOTAL	TD	FG	PTS.	PTS. PCT.	TD PCT.	NET DIFF.
00/10	Jacksonville	0	0	0	0	0	0	0.0	0.0	-3
09/12	at Houston	0	3	3	0	1	3	33.3	0.0	+3
00/10	Jacksonville	0	0	0	0	0	0	0.0	0.0	-2
09/19	Denver	0	2	2	0	2	6	100.0	0.0	+2
09/26	Jacksonville	0	1	1	0	0	0	0.0	0.0	-3
09/20	Arizona	2	2	4	1	0	6	25.0	100.0	+3
09/30	Jacksonville	0	0	0	0	0	0	0.0	0.0	0
09/30	at Cincinnati	0	0	0	0	0	0	0.0	0.0	0
10/10	Jacksonville	0	0	0	0	0	0	0.0	0.0	-2
10/10	Tennessee	1	1	2	1	0	7	50.0	100.0	+2
10/17	Jacksonville	0	1	1	0	0	0	0.0	0.0	0
10/17	Miami	1	0	1	0	0	0	0.0	0.0	0
10/21	Jacksonville	0	0	0	0	0	0	0.0	0.0	-1
10/31	at Seattle	0	1	1	1	0	7	100.0	100.0	+1
11/07	Jacksonville	1	2	3	0	1	3	33.3	0.0	+2
11/07	Buffalo	1	0	1	0	0	0	0.0	0.0	-2
11/1/	Jacksonville	0	0	0	0	0	0	0.0	0.0	-1
11/14	at Indianapolis	1	0	1	0	0	0	0.0	0.0	+1
11/21	Jacksonville	0	0	0	0	0	0	0.0	0.0	-2
11/21	San Francisco	2	0	2	1	1	10	100.0	50.0	+2
11/28	Jacksonville	0	1	1	0	0	0	0.0	0.0	-1
11/28	Atlanta	1	1	2	1	0	7	50.0	100.0	+1
12/05	Jacksonville	0	0	0	0	0	0	0.0	0.0	-2
12/05	at L.A. Rams	2	0	2	2	0	14	100.0	100.0	+2
12/12	Jacksonville	0	0	0	0	0	0	0.0	0.0	-4
12/12	at Tennessee	0	4	4	0	1	3	25.0	0.0	+4
12/19	Jacksonville	0	1	1	0	1	3	100.0	0.0	+1
12/19	Houston	0	0	0	0	0	0	0.0	0.0	-1
12/2/	Jacksonville	0	0	0	0	0	0	0.0	0.0	-1
12/26	at N.Y. Jets	1	0	1	0	0	0	0.0	0.0	+1
01/02	Jacksonville	0	0	0	0	0	0	0.0	0.0	-3
01/02	at New England	0	3	3	3	0	21	100.0	100.0	+3
01/09	Jacksonville	1	1	2	1	1	10	100.0	50.0	+2
01/09	Indianapolis	0	0	0	0	0	0	0.0	0.0	-2
	JAGUARS	2	7	9	1	3	16	44.4	25.0	-20
	OPPONENTS	12	17	29	10	5	84	51.7	66.7	+20



## **2021 RED ZONE EFFICIENCY**

								JAG	JARS									
		Num				Miss			Blk/					Drive End	s		Score	
Date	Opponent	Drives	TD	PAT	2-Pt.	PAT	FG	FGA	MFG	INT	Fum	Dwns	Half	Game	Pts	TD%	Pct.	Pts/Poss
09/12	at Houston	1	1	1	0	0	0	0	0	0	0	0	0	0	7	100.0	100.0	7.0
09/19	Denver	0	0	0	0	0	0	0	0	0	0	0	0	0	0	0.0	0.0	0.0
09/26	Arizona	4	2	1	0	1	0	0	0	1	1	0	0	0	13	50.0	50.0	3.3
09/30	at Cincinnati	4	3	3	0	0	0	0	0	0	0	1	0	0	21	75.0	75.0	5.3
10/10	Tennessee	5	3	1	0	1	0	0	0	1	0	1	0	0	19	60.0	60.0	3.8
10/17	Miami	2	1	1	0	0	0	0	0	0	0	1	0	0	7	50.0	50.0	3.5
10/31	at Seattle	1	1	1	0	0	0	0	0	0	0	0	0	0	7	100.0	100.0	7.0
11/07	Buffalo	2	0	0	0	0	2	2	0	0	0	0	0	0	6	0.0	100.0	3.0
11/14	at Indianapolis	1	1	0	1	0	0	0	0	0	0	0	0	0	8	100.0	100.0	8.0
11/21	San Francisco	2	1	1	0	0	1	1	0	0	0	0	0	0	10	50.0	100.0	5.0
11/28	Atlanta	3	1	0	1	0	2	2	0	0	0	0	0	0	14	33.3	100.0	4.7
12/05	at L.A. Rams	1	1	1	0	0	0	0	0	0	0	0	0	0	7	100.0	100.0	7.0
12/12	at Tennessee	0	0	0	0	0	0	0	0	0	0	0	0	0	0	0.0	0.0	0.0
12/19	Houston	3	1	1	0	0	2	2	0	0	0	0	0	0	13	33.3	100.0	4.3
12/26	at N.Y. Jets	4	2	0	0	0	1	1	0	0	0	1	0	0	15	50.0	75.0	3.8
01/02	at New England	1	0	0	0	0	1	1	0	0	0	0	0	0	3	0.0	100.0	3.0
01/09	Indianapolis	5	2	2	0	0	3	3	0	0	0	0	0	0	23	40.0	100.0	4.6
	TOTALS	39	20	13	2	2	12	12	0	2	1	4	0	0	173	51.3	82.1	4.4

								OPPC	DNENT									
		Num				Miss			Blk/					Drive End	s		Score	
Date	Opponent	Drives	TD	PAT	2-Pt.	PAT	FG	FGA	MFG	INT	Fum	Dwns	Half	Game	Pts	TD%	Pct.	Pts/Poss
09/12	at Houston	6	4	4	0	0	2	2	0	0	0	0	0	0	34	66.7	100.0	5.7
09/19	Denver	4	2	2	0	0	1	1	0	0	0	0	0	1	17	50.0	75.0	4.3
09/26	Arizona	4	3	3	0	0	1	1	0	0	0	0	0	0	24	75.0	100.0	6.0
09/30	at Cincinnati	2	1	1	0	0	1	1	0	0	0	0	0	0	10	50.0	100.0	5.0
10/10	Tennessee	5	4	3	0	1	1	1	0	0	0	0	0	0	30	80.0	100.0	6.0
10/17	Miami	4	2	2	0	0	2	2	0	0	0	0	0	0	20	50.0	100.0	5.0
10/31	at Seattle	4	3	3	0	0	1	1	0	0	0	0	0	0	24	75.0	100.0	6.0
11/07	Buffalo	1	0	0	0	0	1	1	0	0	0	0	0	0	3	0.0	100.0	3.0
11/14	at Indianapolis	4	1	1	0	0	3	3	0	0	0	0	0	0	16	25.0	100.0	4.0
11/21	San Francisco	3	2	2	0	0	1	1	0	0	0	0	0	0	17	66.7	100.0	5.7
11/28	Atlanta	3	3	3	0	0	0	0	0	0	0	0	0	0	21	100.0	100.0	7.0
12/05	at L.A. Rams	4	3	3	0	0	1	1	0	0	0	0	0	0	24	75.0	100.0	6.0
12/12	at Tennessee	3	2	2	0	0	1	1	0	0	0	0	0	0	17	66.7	100.0	5.7
12/19	Houston	1	0	0	0	0	1	1	0	0	0	0	0	0	3	0.0	100.0	3.0
12/26	at N.Y. Jets	4	1	1	0	0	1	1	0	0	0	2	0	0	10	25.0	50.0	2.5
01/02	at New England	6	6	5	0	0	0	0	0	0	0	0	0	0	41	100.0	100.0	6.8
01/09	Indianapolis	3	1	0	1	0	1	1	0	0	0	1	0	0	11	33.3	66.7	3.7
	TOTALS	61	38	35	1	1	19	19	0	0	0	3	0	1	322	62.3	93.4	5.3



## **2021 GOAL TO GO SITUATIONS**

								JAG	JARS									
						Miss			Blk/					Drive End	s		Score	
Date	Opponent	Pos	TD	PAT	2-Pt.	PAT	FG	FGA	MFG	INT	Fum	Dwns	Half	Game	Pts	TD%	Pct.	Pts/Poss
09/12	at Houston	1	1	1	0	0	0	0	0	0	0	0	0	0	7	100.0	100.0	7.0
09/19	Denver	0	0	0	0	0	0	0	0	0	0	0	0	0	0	0.0	0.0	0.0
09/26	Arizona	1	1	0	0	1	0	0	0	0	0	0	0	0	6	100.0	100.0	6.0
09/30	at Cincinnati	3	2	2	0	0	0	0	0	0	0	1	0	0	14	66.7	66.7	4.7
10/10	Tennessee	5	3	1	0	1	0	0	0	1	0	1	0	0	19	60.0	60.0	3.8
10/17	Miami	1	1	1	0	0	0	0	0	0	0	0	0	0	7	100.0	100.0	7.0
10/31	at Seattle	0	0	0	0	0	0	0	0	0	0	0	0	0	0	0.0	0.0	0.0
11/07	Buffalo	1	0	0	0	0	1	1	0	0	0	0	0	0	3	0.0	100.0	3.0
11/14	at Indianapolis	1	1	0	1	0	0	0	0	0	0	0	0	0	8	100.0	100.0	8.0
11/21	San Francisco	1	1	1	0	0	0	0	0	0	0	0	0	0	7	100.0	100.0	7.0
11/28	Atlanta	3	1	0	1	0	2	2	0	0	0	0	0	0	14	33.3	100.0	4.7
12/05	at L.A. Rams	1	1	1	0	0	0	0	0	0	0	0	0	0	7	100.0	100.0	7.0
12/12	at Tennessee	0	0	0	0	0	0	0	0	0	0	0	0	0	0	0.0	0.0	0.0
12/19	Houston	1	1	1	0	0	0	0	0	0	0	0	0	0	7	100.0	100.0	7.0
12/26	at N.Y. Jets	4	1	0	0	0	1	1	0	0	1	1	0	0	9	25.0	50.0	2.3
01/02	at New England	0	0	0	0	0	0	0	0	0	0	0	0	0	0	0.0	0.0	0.0
01/09	Indianapolis	3	2	2	0	0	1	1	0	0	0	0	0	0	17	66.7	100.0	5.7
	TOTALS	26	16	10	2	2	5	5	0	1	1	3	0	0	125	61.5	80.8	4.8

								OPPC	NENT									
						Miss			Blk/					Drive End	s		Score	
Date	Opponent	Pos	TD	PAT	2-Pt.	PAT	FG	FGA	MFG	INT	Fum	Dwns	Half	Game	Pts	TD%	Pct.	Pts/Poss
09/12	at Houston	4	3	3	0	0	1	1	0	0	0	0	0	0	24	75.0	100.0	6.0
09/19	Denver	2	0	0	0	0	1	1	0	0	0	0	0	1	3	0.0	50.0	1.5
09/26	Arizona	3	3	3	0	0	0	0	0	0	0	0	0	0	21	100.0	100.0	7.0
09/30	at Cincinnati	1	1	1	0	0	0	0	0	0	0	0	0	0	7	100.0	100.0	7.0
10/10	Tennessee	3	3	2	0	1	0	0	0	0	0	0	0	0	20	100.0	100.0	6.7
10/17	Miami	4	2	2	0	0	2	2	0	0	0	0	0	0	20	50.0	100.0	5.0
10/31	at Seattle	3	2	2	0	0	1	1	0	0	0	0	0	0	17	66.7	100.0	5.7
11/07	Buffalo	1	0	0	0	0	1	1	0	0	0	0	0	0	3	0.0	100.0	3.0
11/14	at Indianapolis	1	1	1	0	0	0	0	0	0	0	0	0	0	7	100.0	100.0	7.0
11/21	San Francisco	2	2	2	0	0	0	0	0	0	0	0	0	0	14	100.0	100.0	7.0
11/28	Atlanta	1	1	1	0	0	0	0	0	0	0	0	0	0	7	100.0	100.0	7.0
12/05	at L.A. Rams	3	3	3	0	0	0	0	0	0	0	0	0	0	21	100.0	100.0	7.0
12/12	at Tennessee	2	2	2	0	0	0	0	0	0	0	0	0	0	14	100.0	100.0	7.0
12/19	Houston	0	0	0	0	0	0	0	0	0	0	0	0	0	0	0.0	0.0	0.0
12/26	at N.Y. Jets	3	1	1	0	0	1	1	0	0	0	1	0	0	10	33.3	66.7	3.3
01/02	at New England	5	5	5	0	0	0	0	0	0	0	0	0	0	35	100.0	100.0	7.0
01/09	Indianapolis	1	0	0	0	0	0	0	0	0	0	1	0	0	0	0.0	0.0	0.0
	TOTALS	39	29	28	0	1	7	7	0	0	0	2	0	1	223	74.4	92.3	5.7



W	EEK 1	K 1: JAGUARS 21, TEXANS 37																				S	EPT	EMBEF	R 12, 2021
100	🖻 JAG	UARS	;										S	🖻 TEX	ANS										
#	RECD	LOST	POSS	OBTAINED	BEGAN	PLAYS	YDS	PEN	NET	1ST	ENDED	GIVEN UP	#	RECD	LOST	POSS	OBTAINED	BEGAN	PLAYS	YDS	PEN	NET	1ST	ENDED	GIVEN UP
1	14:11	13:41	0:30	Punt	JAX 21	3	13	-5	8	0	JAX 29	Punt	1	15:00	14:11	0:49	Kickoff	HOU 25	3	6	0	6	0	HOU 31	Punt
2	06:39	04:39	2:00	Kickoff	JAX 25	5	48	-10	38	1	HOU 37	Missed FG	2	13:41	06:39	7:02	Punt	HOU 16	14	84	0	84	5	JAX 1	Touchdown
3	02:25	12:20	5:05	Kickoff	JAX 25	11	80	-5	75	5	HOU 22	Touchdown	3	04:39	02:25	2:14	Missed FG	HOU 45	5	55	0	55	3	JAX 7	Touchdown
4	08:07	04:42	3:25	Kickoff	JAX 25	6	35	-10	25	2	JAX 43	Interception	4	12:20	08:07	4:13	Kickoff	HOU 24	9	59	-5	54	2	JAX 22	Field Goal
5	03:21	02:17	1:04	Punt	JAX 7	2	6	-5	1	0	JAX 8	Interception	5	04:42	03:21	1:21	Interception	JAX 48	3	8	-5	3	0	JAX 45	Punt
6	00:59	00:37	0:22	Kickoff	JAX 25	3	0	0	0	0	JAX 25	Punt	6	02:17	00:59	1:18	Interception	JAX 7	5	7	-7	0	1	JAX 7	Field Goal
7	00:08	00:00	0:08	Kickoff	JAX 25	1	-2	0	-2	0	JAX 25	End Half	7	00:37	00:08	0:29	Punt	HOU 31	4	69	0	69	2	JAX 8	Touchdown
8	15:00	13:39	1:21	Kickoff	JAX 25	3	5	0	5	0	JAX 30	Punt	8	13:39	09:47	3:52	Punt	HOU 28	6	22	0	22	1	HOU 41	Punt
9	09:47	08:08	1:39	Punt	JAX 11	3	8	0	8	0	JAX 19	Punt	9	08:08	03:24	4:44	Punt	HOU 32	9	68	0	68	4	JAX 5	Touchdown
10	03:24	01:48	1:36	Kickoff	JAX 25	4	60	15	75	3	HOU 41	Touchdown	10	01:48	00:15	1:33	Kickoff	HOU 22	3	6	0	6	0	HOU 28	Punt
11	00:15	14:49	0:26	Punt	JAX 21	3	7	0	7	0	JAX 28	Punt	11	14:49	11:56	2:53	Punt	HOU 31	7	38	24	62	3	JAX 7	Field Goal
12	11:56	09:39	JAX 25	8	38	0	38	2	HOU 37	Interception	12	09:39	07:41	1:58	Interception	HOU 24	3	9	0	9	0	HOU 33	Punt		
13	07:41	05:23	2:18	Punt	JAX 24	5	7	0	7	1	JAX 31	Punt	13	05:23	02:50	2:33	Punt	HOU 20	6	19	0	19	1	HOU 39	Punt
14	02:50	00:05	2:45	Punt	JAX 15	12	90	-5	85	6	HOU 4	Touchdown	14	00:05	00:00	0:05	Kickoff	HOU 25	1	-1	0	-1	0	HOU 25	End Game

#### WEEK 2: JAGUARS 13, BRONCOS 23 **SEPTEMBER 19, 2021** The second secon 🗫 BRONCOS RECD LOST POSS OBTAINED BEGAN PLAYS YDS PEN NET 1ST ENDED GIVEN UP RECD LOST POSS OBTAINED BEGAN PLAYS YDS PEN NET 1ST ENDED 15:00 09:21 5:39 Kickoff JAX 17 11 83 0 83 4 DEN 25 Touchdown 09:21 00:26 8:55 Kickoff DEN 25 13 56 5 61 5 JAX 14 1 1 18 -5 13 1 2 00:26 0:43 Kickoff 3 -2 -2 11:35 3:08 Punt DEN 33 5 DEN 46 14:43 JAX 25 0 0 JAX 23 Punt 2 14:43 38 DEN 34 11:35 08:34 3:01 JAX 28 Missed FG 08:34 Missed FG **DEN 42** DEN 43 3 Punt 6 36 3 07:25 1:09 3 0 1 0 Punt 7 Punt 80 0 4 07:25 05:56 1:29 JAX 14 3 0 7 0 JAX 21 Punt 4 05:56 01:54 4:02 **DEN 20** 8 80 4 **JAX 12** 5 01:54 00:19 1:35 Kickoff JAX 25 12 40 5 45 3 DEN 30 Missed FG 5 00:19 00:00 0:19 Missed FG DEN 38 4 39 0 39 1 **DEN 47 JAX 25** 15.00 DEN 25 **JAX 14** 6 12:35 10.30 2.05 Kickoff 3 n 0 0 JAX 25 6 12:35 2:25 75 0 75 2 0 Punt Kickoff 4 7 06.77 04.23 2.21 Punt JAX 17 4 18 5 23 JAX 40 Interception 7 10:30 06.770 3.46 Punt **DEN 19** 5 21 -5 16 1 **DEN 35** 8 01:04 00:01 1:03 Kickoff JAX 25 3 -5 JAX 26 Punt 8 04:23 01:04 3:19 Interception DEN 49 7 24 0 24 2 JAX 27 1 0 5 0 13:27 10:31 2:56 Punt JAX 10 35 40 3 DEN 45 Interception 00:01 13:27 1:34 Punt DEN 35 3 0 9 0 DEN 44 Q 7 9 10 05:42 05:26 0:16 Kickoff JAX 0 0 0 0 0 DEN 0 Touchdown 10 10:31 05:42 4:49 DEN 6 9 42 30 72 3 JAX 22 Interception 11 05:26 00:00 5:26 Kickoff JAX 39 9 33 0 33 3 JAX 5

W	EEK 3	: JAG	UAR	S 19, CARE	DINALS	5 31												S	EPT	EMBE	R 26, 2021				
1.50	🖻 JAG	UAR	S										5	CAP	RDINA	<b>LS</b>									
#	RECD	LOST	POSS	OBTAINED	BEGAN	PLAYS	YDS	PEN	NET	1ST	ENDED	GIVEN UP	#	RECD	LOST	POSS	OBTAINED	BEGAN	PLAYS	YDS	PEN	NET	1ST	ENDED	GIVEN UP
1	15:00	13:24	1:36	Kickoff	JAX 25	3	7	0	7	0	JAX 32	Punt	1	13:24	11:57	1:27	Punt	ARI 9	3	9	0	9	0	ARI 18	Punt
2	11:57	10:04	1:53	Punt	JAX 23	3	5	0	5	0	JAX 28	Punt	2	10:04	06:42	3:22	Punt	ARI 44	7	56	0	56	4	JAX 1	Touchdown
3	06:42	03:25	3:17	Kickoff	JAX 25	7	30	0	30	2	ARI 45	Punt	3	03:25	01:05	2:20	Punt	ARI 1	3	9	-5	4	0	ARI 5	Punt
4	01:05	12:18	3:47	Punt		7	33	0	33	2	ARI 17	Interception	4	12:18	09:04	3:14	Interception	ARI 14	5	28	-10	18	1	ARI 32	Punt
5	09:04	07:44	1:20	Punt	JAX 21	3	9	0	9	0	JAX 30	Punt	5	07:44	03:22	4:22	Punt	ARI 23	6	28	-10	18	2	ARI 41	Punt
6	03:22	00:21	3:01	Punt	JAX 26	9	79	-5	74	4	ARI 12	Touchdown	6	00:21	00:00	0:21	Kickoff	ARI 25	4	25	0	25	2	ARI 38	Missed FG
7	13:03	12:25	0:38	Interception	JAX 22	3	6	0	6	0	JAX 28	Punt	7	15:00	13:03	1:57	Kickoff	ARI 25	5	17	15	32	2	JAX 43	Interception
8	07:38	03:33	4:05	Kickoff	JAX 25	8	75	0	75	5	ARI 4	Touchdown	8	12:25	07:38	4:47	Punt	ARI 16	12	68	0	68	3	JAX 16	Field Goal
9	01:21	00:24	0:57	Kickoff	JAX 21	2	4	0	4	0	JAX 25	Interception	9	03:33	01:21	2:12	Kickoff	ARI 25	5	75	0	75	4	JAX 4	Touchdown
10	00:24	13:41	JAX 25	14	JAX 29	Punt	10	13:41	06:49	6:52	Punt	ARI 35	11	65	0	65	4	JAX 1	Touchdown						
11	06:49	04:11	2:38	Kickoff	JAX 25	8	36	51	4	ARI 24	Fumble	11	04:11	02:11	2:00	Fumble	ARI 24	5	27	-10	17	1	ARI 41	Punt	
12	02:11	04:11 2:38 Kickoff JAX 25 8 36 15 51 4 ARI 24 Fumble 00:00 2:11 Punt JAX 20 10 63 -10 53 3 ARI 16 Fumble																							

V	VEEK 4	4: JAG	UAR	S 21, BE	NGALS	24																	SEF	TEMBE	R 30, 2021
	🗞 ớ	GUAR	S										1	🔢 BE	NGAL	S									
#	RECD	LOST	POSS	OBTAINED	BEGAN	PLAYS	YDS	PEN	NET	1ST	ENDED	GIVEN UP	#	RECD	LOST	POSS	OBTAINED	BEGAN	PLAYS	YDS	PEN	NET	1ST	ENDED	GIVEN UP
1	15:00	10:49	4:11	Kickoff	JAX 25	7	24	0	24	2	JAX 49	Punt	1	10:49	05:21	5:28	Punt	CIN 9	9	76	-10	66	3	JAX 25	Missed FG
2	05:21	01:28	3:53	Missed FG	JAX 33	8	67	0	67	6	CIN 6	Touchdown	2	01:28	00:29	0:59	Kickoff	CIN 25	3	2	0	2	0	CIN 27	Punt
3	00:29														11:55	2:15	Punt	CIN 27	4	17	0	17	1	CIN 44	Punt
4	11:55	04:45	7:10	Punt	JAX 20	12	80	0	80	6	CIN 7	Touchdown	4	04:45	02:23	2:22	Kickoff	CIN 14	3	8	0	8	0	CIN 22	Punt
5	02:23	00:53	1:30	Punt	JAX 38	5	61	0	61	1	CIN 1	Downs	5	00:53	00:00	0:53	Downs	CIN 1	2	4	0	4	0	CIN 1	End Half
6	13:12	11:39	1:33	Kickoff	JAX 25	3	3	0	3	0	JAX 28	Punt	6	15:00	13:12	1:48	Kickoff	CIN 31	4	69	0	69	2	JAX 22	Touchdown
7	05:10													11:39	05:10	6:29	Punt	CIN 14	12	86	0	86	6	JAX 1	Touchdown
8	08:59	05:33 3:26 Kickoff JAX 25 6 25 0 25 1 JAX 48 Punt													08:59	5:28	Kickoff	CIN 25	10	75	0	75	4	JAX 31	Touchdown
														05:33	00:00	5:33	Punt	CIN 10	10	83	-10	73	5	JAX 17	Field Goal



GIVEN UP

Punt

Punt

Punt

Punt

Field Goal

Touchdown

Touchdown

Field Goal

Field Goal

End Game

End Half

W	EEK 5	JAG	UARS	5 19, TI	TANS 3	7																	C	ОСТОВЕ	R 10, 2021
2	JAG	UARS	;										1	🔞 TIT	ANS										
#	RECD	LOST	POSS	OBTAINED	BEGAN	PLAYS	YDS	PEN	NET	1ST	ENDED	GIVEN UP	#	RECD	LOST	POSS	OBTAINED	BEGAN	PLAYS	YDS	PEN	NET	1ST	ENDED	GIVEN UP
1	15:00	14:00	1:00	Kickoff	JAX 25	3	5	0	5	0	JAX 25	Fumble	1	11:21	08:05	3:16	Kickoff	TEN 25	5	28	-10	18	1	TEN 43	Punt
2	14:00	11:21	2:39	Kickoff	JAX 25	5	75	0	75	3	TEN 1	Touchdown	2	04:46	14:56	4:50	Punt	TEN 21	11	71	8	79	5	JAX 1	Touchdown
3	08:05	04:46	3:19	Punt	JAX 18	4	24	-5	19	1	JAX 37	Punt	3	09:55	05:49	4:06	Kickoff	TEN 25	8	75	0	75	5	JAX 14	Touchdown
4	14:56	09:55	5:01	Kickoff	JAX 30	9	0	TEN 1	Touchdown	4	02:22	00:31	1:51	Missed FG	TEN 43	7	41	0	41	2	JAX 16	Field Goal			
5	05:49	02:22	3:27	Kickoff	JAX 24	8	42	0	42	3	TEN 34	Missed FG	5	15:00	09:48	5:12	Kickoff	TEN 25	11	75	0	75	5	JAX 9	Touchdown
6	00:31	00:00	0:31	Kickoff	JAX 24	4	25	0	25	1	JAX 40	End Half	6	07:56	03:36	4:20	Punt	TEN 48	7	7	0	7	1	JAX 45	Punt
7	09:48	07:56	1:52	Kickoff	JAX 18	3	-4	0	-4	0	JAX 14	Punt	7	13:50	12:21	1:29	Kickoff	TEN 25	3	1	0	1	0	TEN 26	Punt
8	03:36	13:50	4:46	Punt	JAX 20	10	65	15	80	7	TEN 4	Touchdown	8	10:20	05:56	4:24	Downs	TEN 4	5	31	-10	21	1	TEN 25	Punt
9	12:21 10:20 2:01 Punt JAX 30 7 62 4 66 2 TEN 1 Downs													03:56	01:54	2:02	Downs	JAX 39	5	39	0	39	3	JAX 10	Touchdown
10	05:56	03:56	2:00	Punt	JAX 33	4	21	-15	6	0	JAX 39	Downs	Γ												
11	01:54																								

W	EEK é	5: JAG	UAR	S 23, DOLP												C	ОСТОВЕ	R 17, 2021							
1.50	🖻 JAG	<b>JUAR</b>	S										4	🖉 DOL	PHIN	S									
#	RECD	LOST	POSS	OBTAINED	BEGAN	PLAYS	YDS	PEN	NET	1ST	ENDED	GIVEN UP	#	RECD	LOST	POSS	OBTAINED	BEGAN	PLAYS	YDS	PEN	NET	1ST	ENDED	GIVEN UP
1	07:45	03:49	3:56	Kickoff	JAX 22	8	56	0	56	2	MIA 22	Field Goal	1	15:00	07:45	7:15	Kickoff	MIA 25	13	85	-10	75	6	JAX 6	Touchdown
2	14:15	12:39	1:36	Kickoff	JAX 25	3	7	-12	-5	0	JAX 20	Punt	2	03:49	14:15	4:34	Kickoff	MIA 19	9	76	-10	66	3	JAX 15	Field Goal
3	10:33	08:49	1:44	Punt	JAX 13	3	3	-5	-2	0	JAX 11	Punt	3	12:39	10:33	2:06	Punt	MIA 35	4	22	0	22	1	JAX 43	Punt
4	05:38	02:05	3:33	Kickoff	JAX 25	8	54	-19	35	2	MIA 40	Punt	4	08:49	05:38	3:11	Punt	JAX 38	8	32	0	32	1	JAX 6	Field Goal
5	01:45	00:40	1:05	Punt	MIA 49	6	49	0	49	3	MIA 28	Touchdown	5	02:05	01:45	0:20	Punt	MIA 3	3	9	0	9	0	MIA 12	Punt
6	15:00	12:29	2:31	Kickoff	JAX 25	5	65	10	75	5	MIA 1	Touchdown	6	00:40	00:00	0:40	Kickoff	MIA 25	6	35	0	35	2	JAX 40	Missed FG
7	06:01	01:18	4:43	Punt	JAX 18	8	48	0	48	4	MIA 31	Fumble	7	12:29	06:01	6:28	Kickoff	MIA 23	9	42	-15	27	2	MIA 44	Punt
8	01:07	14:15	1:52	Interception	MIA 39	5	30	0	30	1	MIA 9	Downs	8	01:18	01:07	0:11	Fumble	MIA 34	1	0	0	0	0	MIA 34	Interception
9	10:22	08:43	1:39	Kickoff	Punt	9	14:15	10:22	3:53	Downs	MIA 9	7	88	3	91	6	JAX 2	Touchdown							
10	06:39	03:40	2:59	Punt	JAX 20	9	44	0	44	2	MIA 36	Field Goal	10	08:43	06:39	2:04	Punt	MIA 25	4	21	-5	16	1	MIA 41	Punt
11	01:42	00:00	1:42	Downs	MIA 46	5	16	-5	11	1	MIA 35	Field Goal	11	03:40	01:42	1:58	Kickoff	MIA 25	7	21	0	21	1	MIA 46	Downs

W	EEK 8	: JAG	UARS	5 7, SEA	HAWK	5 31																	00	TOBER	31, 2021
50	🕈 JAG	UARS	;											🖻 SE/	HAW	KS									
#	RECD	LOST	POSS	OBTAINED	BEGAN	PLAYS	YDS	PEN	NET	1ST	ENDED	GIVEN UP	#	RECD	LOST	POSS	OBTAINED	BEGAN	PLAYS	YDS	PEN	NET	1ST	ENDED	GIVEN UP
1	15:00	09:28	5:32	Kickoff	JAX 25	9	26	0	26	3	SEA 49	Punt	1	09:28	04:19	5:09	Punt	SEA 20	10	65	15	80	5	JAX 1	Touchdown
2	04:19	02:45	1:34	Kickoff	JAX 16	3	8	0	8	0	JAX 24	Punt	2	02:45	00:46	1:59	Punt	SEA 25	3	8	0	8	0	SEA 33	Punt
3	00:46	13:30	2:16	Punt	JAX 19	4	36	-5	31	2	JAX 40	Interception	3	13:30	09:24	4:06	Interception	SEA 27	8	63	10	73	5	JAX 16	Touchdown
4	09:24	06:06	3:18	Kickoff	JAX 31	8	30	0	30	2	SEA 39	Downs	4	06:06	00:06	6:00	Downs	SEA 40	12	30	17	47	3	JAX 13	Field Goal
5	00:06	00:00	0:06	Kickoff	JAX 39	1	-1	0	-1	0	JAX 39	End Half	5	15:00	13:19	1:41	Kickoff	SEA 23	3	-9	0	-9	0	SEA 14	Punt
6	13:19	11:51	1:28	Punt	SEA 45	4	7	0	7	0	SEA 38	Downs	6	11:51	08:09	3:42	Downs	SEA 38	8	62	0	62	4	JAX 5	Touchdown
7	08:09	06:57	1:12	Kickoff	JAX 8	3	8	0	8	0	JAX 16	Punt	7	06:57	04:41	2:16	Punt	JAX 45	3	4	-5	-1	0	JAX 46	Punt
8	04:41	14:08	5:33	Punt	JAX 12	11	45	-5	40	3	SEA 48	Downs	8	14:08	12:15	1:53	Downs	SEA 48	3	12	-10	2	0	SEA 47	Punt
9	12:15														06:34	1:39	Punt	SEA 31	3	-6	0	-6	0	SEA 25	Punt
10	06:34	01:49	4:45	Punt	JAX 20	16	80	0	80	6	SEA 9	Touchdown	10	01:49	01:43	0:06	Kickoff	JAX 9	0	0	0	0	0	JAX 9	Touchdown
11	01:43	00:00 1:43 Kickoff JAX 9 7 41 0 41 2 JAX 42 End Game																							

W	EEK 9	: JAG	UAR	S 9, BILLS 6	, ,																		N	IOVEME	BER 7, 2021
50	The second secon													🛹 Bil	LS										
# RECD LOST POSS OBTAINED BEGAN PLAYS YDS PEN NET 1ST ENDED GIVEN UP #													#	RECD	LOST	POSS	OBTAINED	BEGAN	PLAYS	YDS	PEN	NET	1ST	ENDED	GIVEN UP
1	15:00	08:57	6:03	Kickoff	JAX 25	12	54	0	54	3	BUF 21	Field Goal	1	08:57	03:54	5:03	Kickoff	BUF 46	12	48	0	48	3	JAX 6	Field Goal
2	03:54	02:23	1:31	Kickoff	JAX 25	3	-7	0	-7	0	JAX 18	Punt	2	02:23	10:59	6:24	Punt	BUF 29	12	63	-15	48	4	JAX 23	Field Goal
3	10:59	05:30	5:29	Kickoff	JAX 25	10	48	-10	38	3	BUF 37	Field Goal	3	05:30	03:20	2:10	Kickoff	BUF 21	5	12	0	12	1	BUF 33	Punt
4	03:20	01:26	1:54	Punt	JAX 22	6	38	20	58	3	BUF 20	Fumble	4	01:26	00:03	1:23	Fumble	BUF 20	5	9	0	9	1	BUF 29	Punt
5	00:03	00:00	0:03	Punt	JAX 30	1	-1	0	-1	0	JAX 30	End Half	5	15:00	10:06	4:54	Kickoff	BUF 30	9	45	0	45	2	JAX 25	Interception
6	10:06	05:41	4:25	Interception	JAX 27	8	34	15	49	3	BUF 24	Missed FG	6	05:41	01:55	3:46	Missed FG	BUF 32	6	23	-15	8	1	BUF 40	Interception
7	01:55	12:10	4:45	Interception	BUF 30	10	28	-1	27	3	BUF 3	Field Goal	7	12:10	09:56	2:14	Kickoff	BUF 22	5	35	-5	30	2	JAX 48	Punt
8	09:56	08:17	1:39	Punt	JAX 20	3	8	-5	3	0	JAX 23	Punt	8	08:17	05:30	2:47	Punt	BUF 29	5	34	0	34	1	JAX 37	Fumble
9	05:30	02:59	2:31	Fumble	JAX 37	5	10	0	10	1	JAX 47	Punt	9	02:59	01:02	1:57	Punt	BUF 20	8	32	0	32	2	JAX 48	Downs
10	01:02	00:00	1:02	Downs	JAX 48	3	6	-5	1	0	JAX 49	Punt													



W	EEK 1	0: JA0	GUAF	RS 17, C	OLTS 2	3																	NO'	VEMBE	R 14, 2021
100	🗞 JAG	UARS											C	COL	TS										
#	RECD LOST POSS OBTAINED BEGAN PLAYS YDS PEN NET 1ST ENDED GIVEN UP												#	RECD	LOST	POSS	OBTAINED	BEGAN	PLAYS	YDS	PEN	NET	1ST	ENDED	GIVEN UP
1	09:57 08:23 1:34 Kickoff JAX 23 3 6 -5 1 0 JAX 24 Blocked Pun												1	15:00	09:57	5:03	Kickoff	IND 32	10	63	0	63	3	JAX 5	Field Goal
2	08:23 06:55 1:28 Kickoff JAX 9 3 2 0 2 0 JAX 11 Punt												2	06:55	02:48	4:07	Punt	IND 47	8	53	0	53	4	JAX 4	Touchdown
3	02:48 01:03 1:45 Kickoff JAX 22 4 78 0 78 2 JAX 34 Touchdown												3	01:03	14:48	1:15	Kickoff	IND 20	3	0	-5	-5	0	IND 15	Punt
4	02:48         01:03         1:45         Kickoff         JAX 22         4         78         0         78         2         JAX 34         Touchdowr           14:48         13:48         1:00         Punt         JAX 38         3         3         0         3         0         JAX 41         Punt												4	13:48	11:04	2:44	Punt	IND 11	3	14	-5	9	0	IND 20	Punt
5	11:04	09:05	1:59	Punt	JAX 37	3	17	-10	7	0	JAX 44	Punt	5	09:05	07:29	1:36	Punt	IND 10	3	4	0	4	0	IND 14	Punt
6	07:29	05:22	2:07	Punt	JAX 43	3	8	0	8	0	IND 49	Punt	6	05:22	01:43	3:39	Punt	IND 18	9	61	10	71	3	JAX 11	Field Goal
7	01:43	01:05	0:38	Kickoff	JAX 25	3	8	0	8	0	JAX 33	Punt	7	01:05	00:36	0:29	Punt	IND 26	4	10	0	10	1	IND 36	Punt
8	00:36	00:00	0:36	Punt	JAX 30	6	32	0	32	1	IND 38	Field Goal	8	10:55	09:14	1:41	Missed FG	IND 41	3	6	0	6	0	IND 47	Punt
9	15:00	10:55	4:05	Kickoff	JAX 20	9	51	-3	48	3	IND 32	Missed FG	9	04:20	00:44	3:36	Punt	IND 9	5	16	-5	11	1	IND 20	Punt
10	09:14	04:20	4:54	Punt	JAX 16	8	36	-15	21	2	JAX 37	Punt	10	10:34	08:24	2:10	Kickoff	IND 30	3	-3	0	-3	0	IND 27	Punt
11	00:44	10:34	5:10	Punt	JAX 35	10	60	5	65	5	IND 1	Touchdown	11	07:28	02:22	5:06	Punt	IND 17	11	74	-10	64	3	JAX 19	Field Goal
12	08:24	07:28	0:56	Punt	JAX 23	3	1	0	1	0	JAX 24	Punt	12	00:50	00:00	0:50	Fumble	IND 45	3	-3	0	-3	0	IND 43	End Game
13	02:22	00:50	1:32	Kickoff	JAX 25	6	29	0	29	2	IND 46	Fumble													

V	/EEK	11: JA	GUA	RS 10, 4	49ERS 3	30																	NO	VEMBE	R 21, 2021
1	🗞 JA	GUAR	S											🚯 49	ERS										
#	RECD LOST POSS OBTAINED BEGAN PLAYS YDS PEN NET 1ST ENDED GIVEN UP													RECD	LOST	POSS	OBTAINED	BEGAN	PLAYS	YDS	PEN	NET	1ST	ENDED	GIVEN UP
1	01:55														01:55	13:05	Kickoff	SF 11	20	77	10	87	7	JAX 2	Field Goal
2	11:24	11:16	0:08	Kickoff	JAX 25	1	6	0	6	0	JAX 25	Fumble	2	00:20	11:24	3:56	Punt	SF 20	7	80	0	80	4	JAX 25	Touchdown
3	08:25														08:25	2:51	Fumble	JAX 35	7	14	21	35	3	JAX 6	Touchdown
4	15:00	14:34	0:26	Kickoff	JAX 25	3	0	0	0	0	JAX 25	Punt	4	01:53	00:00	1:53	Kickoff	SF 25	7	45	0	45	2	JAX 30	Field Goal
5	08:49	05:04	3:45	Kickoff	JAX 23	6	17	0	17	1	JAX 40	Punt	5	14:34	08:49	5:45	Punt	SF 23	11	77	0	77	6	JAX 1	Touchdown
6	02:42	10:59	6:43	Punt	JAX 29	12	37	-20	17	3	JAX 46	Punt	6	05:04	02:42	2:22	Punt	SF 9	4	17	0	17	1	SF 26	Punt
7	05:33	03:04	2:29	Kickoff	JAX 25	8	63	12	75	6	SF 1	Touchdown	7	10:59	08:33	2:26	Punt	SF 15	3	-2	0	-2	0	SF 13	Punt
					-								8	08:33	05:33	3:00	Muffed Punt	JAX 44	5	17	0	17	1	JAX 27	Field Goal
													9	03:04	00:00	3:04	Kickoff	SF 25	5	9	0	9	1	SF 35	End Game

W	EEK 1	2: JA	GUA	RS 14, FAL	CONS	21																N	10V	EMBE	R 28, 2021
1.50	🖻 JAG	JAGUARS													CONS	5									
#	RECD LOST POSS OBTAINED BEGAN PLAYS YDS PEN NET 1ST ENDED GIVEN UP												#	RECD	LOST	POSS	OBTAINED	BEGAN	PLAYS	YDS	PEN	NET	1ST	ENDED	GIVEN UP
1	10:03	0:03 05:55 4:08 Punt JAX 14 8 28 -5 23 2 JAX 37 Punt												15:00	10:03	4:57	Kickoff	ATL 32	9	32	-10	22	2	JAX 46	Punt
2	00:38         12:22         3:16         Kickoff         JAX 28         7         37         0         37         2         ATL 35         Interception												2	05:55	00:38	5:17	Punt	ATL 19	9	81	0	81	6	JAX 7	Touchdown
3	08:27	07:44	0:43	Punt	JAX 20	2	9	0	9	0	JAX 28	Fumble	3	12:22	08:27	3:55	Interception	ATL 1	7	39	5	44	2	ATL 45	Punt
4	06:40	00:45	5:55	Kickoff	JAX 27	14	70	0	70	4	ATL 3	Field Goal	4	07:44	06:40	1:04	Fumble	JAX 29	4	16	13	29	2	JAX 12	Touchdown
5	00:19	00:00	0:19	Interception		4	9	0	9	0	ATL 41	Downs	5	00:45	00:19	0:26	Kickoff	ATL 24	2	7	0	7	0	ATL 31	Interception
6	15:00	12:48	2:12	Kickoff	JAX 21	5	25	0	25	1	JAX 46	Punt	6	12:48	07:47	5:01	Punt	ATL 12	9	88	0	88	5	JAX 12	Touchdown
7	07:47	06:20	1:27	Kickoff	JAX 25	3	7	0	7	0	JAX 32	Punt	7	06:20	04:06	2:14	Punt	ATL 27	3	9	0	9	0	ATL 36	Punt
8	07:47         06:20         1:27         Kickoff         JAX 25         3         7         0         7         0         JAX 32         Punt           04:06         00:22         3:44         Punt         JAX 28         9         72         0         72         5         ATL 7         Touchdown											Touchdown	8	00:22	12:57	2:25	Kickoff	ATL 29	6	29	0	29	2	JAX 42	Punt
9	12:57	06:28	6:29	Punt	JAX 10	14	89	-15	74	5	ATL 16	Field Goal	9	06:28	02:14	4:14	Kickoff	ATL 21	8	33	-11	22	2	ATL 43	Punt
10	02:14	01:19	0:55	Punt	JAX 18	7	11	0	11	1	JAX 29	Downs	10	01:19	00:00	1:19	Downs	JAX 29	2	-2	0	-2	0	JAX 30	End Game

W	EEK 1	3: JA(	JUAR	S 7, RA	MS 37																		D	ECEMB	ER 5, 2021
50															1S										
# RECD LOST POSS OBTAINED BEGAN PLAYS YDS PEN NET 1ST ENDED GIVEN UP												#	RECD	LOST	POSS	OBTAINED	BEGAN	PLAYS	YDS	PEN	NET	1ST	ENDED	GIVEN UP	
1	1 12:20 11:46 0:34 Kickoff JAX 31 2 3 0 3 0 JAX 33 Fumble												1	15:00	12:20	2:40	Kickoff	JAX 34	6	12	0	12	1	JAX 22	Field Goal
2	2 10:25 08:53 1:32 Kickoff JAX 25 3 6 0 6 0 JAX 31 Punt													11:46	10:25	1:21	Fumble	JAX 27	3	32	-5	27	2	JAX 5	Touchdown
3	04:55	13:23	6:32	Punt	JAX 27	13	61	12	73	6	LAR 1	Touchdown	3	08:53	04:55	3:58	Punt	LAR 1	7	26	0	26	2	LAR 27	Punt
4	07:41	06:12	1:29	Kickoff	JAX 40	3	-2	0	-2	0	JAX 38	Punt	4	13:23	07:41	5:42	Kickoff	LAR 17	10	57	0	57	2	JAX 26	Field Goal
5	03:41	02:15	1:26	Punt	JAX 49	3	4	5	9	1	LAR 42	Punt	5	06:12	03:41	2:31	Punt	LAR 9	5	11	0	11	1	LAR 20	Punt
6	00:19	00:00	0:19	Kickoff	JAX 25	3	11	0	11	1	JAX 36	End Half	6	02:15	00:19	1:56	Punt	LAR 11	10	55	15	70	4	JAX 19	Field Goal
7	15:00	14:01	0:59	Kickoff	JAX 25	3	5	0	5	0	JAX 30	Punt	7	14:01	11:43	2:18	Punt	LAR 15	4	85	0	85	2	JAX 29	Touchdown
8	11:43	08:36	3:07	Kickoff	JAX 25	7	38	0	38	2	LAR 37	Downs	8	08:36	03:27	5:09	Downs	LAR 38	10	67	-5	62	4	JAX 2	Touchdown
9	03:27	01:27	2:00	Kickoff	JAX 25	5	21	0	21	1	JAX 44	Fumble	9	01:27	10:52	5:35	Fumble	LAR 45	10	41	14	55	5	JAX 1	Touchdown
10	10:52	04:50	6:02	Kickoff	JAX 25	8	31	-5	26	2	LAR 49	Punt	10	04:50	02:15	2:35	Punt	LAR 9	4	32	0	32	1	LAR 41	Punt
11	02:15	00:00	2:15	Punt	JAX 1	5	19	0	19	1	JAX 18	End Game													



W	EEK 1	4: JA(	GUAF	RS 0, TI	TANS 2	0																D	DEC	EMBER	R 12, 2021
1	😵 JAGUARS														ANS										
#	RECD	LOST	POSS	OBTAINED	BEGAN	PLAYS	YDS	PEN	NET	1ST	ENDED	GIVEN UP	#	RECD	LOST	POSS	OBTAINED	BEGAN	PLAYS	YDS	PEN	NET	1ST	ENDED	GIVEN UP
1	10:03	05:42	4:21	Kickoff	JAX 25	6	4	0	4	1	JAX 29	Punt	1	15:00	10:03	4:57	Kickoff	TEN 26	10	59	15	74	6	JAX 5	Touchdown
2	00:37	11:14	4:23	Missed FG	JAX 37	6	29	-10	19	1	TEN 44	Punt	2	05:42	00:37	5:05	Punt	TEN 24	9	42	5	47	3	JAX 29	Missed FG
3	03:10	00:58	2:12	Kickoff	JAX 25	6	20	0	20	1	JAX 45	Punt	3	11:14	03:10	8:04	Punt	TEN 12	15	57	5	62	5	JAX 26	Field Goal
4	00:02	00:00	0:02	Punt	JAX 48	1	31	0	31	1	JAX 48	End Half	4	00:58	00:02	0:56	Punt	TEN 8	4	4	5	9	1	TEN 17	Punt
5	15:00	12:54	2:06	Kickoff	JAX 25	5	20	0	20	1	JAX 45	Interception	5	12:54	10:47	2:07	Interception	TEN 44	3	8	0	8	0	JAX 48	Punt
6	10:47	08:01	2:46	Punt	JAX 11	6	16	0	16	1	JAX 27	Punt	6	08:01	02:51	5:10	Punt	TEN 31	11	54	15	69	5	JAX 5	Touchdown
7	02:51	00:29	2:22	Kickoff	JAX 15	5	59	-10	49	2	TEN 36	Interception	7	00:29	11:59	3:30	Interception	TEN 33	5	8	0	8	1	TEN 41	Punt
8	11:59	10:50	1:09	Punt	JAX 29	3	7	-5	2	0	JAX 31	Interception	8	10:50	09:12	1:38	Interception	TEN 18	3	2	0	2	0	TEN 20	Punt
9	09:12	06:55	2:17	Punt	JAX 41	7	-2	0	-2	1	JAX 39	Punt	9	06:55	04:24	2:31	Punt	TEN 17	5	19	0	19	1	TEN 36	Punt
10	04:24	03:32	0:52	Punt	JAX 18	2	3	-9	-6	0	JAX 12	Interception	10	03:32	02:20	1:12	Interception	JAX 14	4	13	-10	3	0	JAX 11	Field Goal
11	02:20	01:47	0:33	Kickoff	JAX 25	4	5	0	5	0	JAX 27	Downs	11	01:47	00:00	1:47	Downs	JAX 30	3	-3	0	-3	0	JAX 32	End Game

### WEEK 15: JAGUARS 16, TEXANS 30

1	🖗 JAO	UAR	S										S	🖻 TEX	ANS										
#	RECD	LOST	POSS	OBTAINED	BEGAN	PLAYS	YDS	PEN	NET	1ST	ENDED	GIVEN UP	#	RECD	LOST	POSS	OBTAINED	BEGAN	PLAYS	YDS	PEN	NET	1ST	ENDED	GIVEN UP
1	06:39	01:42	4:57	Kickoff	JAX 17	9	64	15	79	4	HOU 4	Field Goal	1	15:00	06:39	8:21	Kickoff	HOU 25	15	75	0	75	5	JAX 22	Touchdown
2	01:26	12:09	4:17	Kickoff	JAX 25	10	75	0	75	6	HOU 1	Touchdown	2	01:42	01:26	0:16	Kickoff	HOU 0	0	0	0	0	0	JAX 0	Touchdown
3	09:25	07:49	1:36	Punt	JAX 18	3	-7	0	-7	0	JAX 11	Punt	3	12:09	09:25	2:44	Kickoff	HOU 25	3	11	-5	6	0	HOU 31	Punt
4	03:06	00:21	2:45	Kickoff	JAX 25	8	32	5	37	2	HOU 38	Downs	4	07:49	03:06	4:43	Punt	JAX 49	7	25	-10	15	1	JAX 34	Field Goal
5	15:00	12:52	2:08	Kickoff	JAX 14	3	-4	0	-4	0	JAX 10	Punt	5	00:21	00:00	0:21	Downs	HOU 38	5	29	0	29	2	JAX 33	Field Goal
6	10:39	04:47	5:52	Kickoff	JAX 25	12	60	-5	55	5	HOU 20	Field Goal	6	12:52	10:39	2:13	Punt	JAX 47	7	40	0	40	1	JAX 7	Field Goal
7	03:33	01:56	1:37	Punt	JAX 34	3	8	0	8	0	JAX 42	Punt	7	04:47	03:33	1:14	Kickoff	HOU 40	3	4	0	4	0	HOU 44	Punt
8	13:22	11:18	2:04	Interception	HOU 22	4	5	0	5	0	HOU 17	Field Goal	8	01:56	13:22	3:34	Punt	HOU 4	6	13	0	13	1	HOU 17	Interception
9	09:29	08:31	0:58	Punt	JAX 18	3	2	0	2	0	JAX 20	Punt	9	11:18	09:29	1:49	Kickoff	HOU 33	3	6	-5	1	0	HOU 34	Punt
10	06:26	05:09	1:17	Punt	JAX 4	3	4	0	4	0	JAX 8	Punt	10	08:31	06:26	2:05	Punt	HOU 40	5	23	-5	18	1	JAX 42	Punt
11	02:22	00:00	2:22	Kickoff	JAX 25	11	57	-10	47	4	HOU 39	End Game	11	05:09	02:22	2:47	Punt	HOU 45	6	55	0	55	2	JAX 43	Touchdown

N	/EEK 1	16: JA	GUA	RS 21, J	IETS 26																		DE	СЕМВЕ	R 26, 2021
12	🗞 🏷														ſS										
#	RECD													RECD	LOST	POSS	OBTAINED	BEGAN	PLAYS	YDS	PEN	NET	1ST	ENDED	GIVEN UP
1	15:00													08:12	03:54	4:18	Kickoff	NYJ 9	8	91	0	91	3	NYJ 48	Touchdown
2	03:54	13:08	5:46	Kickoff	JAX 25	12	75	0	75	5	NYJ 3	Touchdown	2	13:08	12:57	0:11	Kickoff	NYJ O	0	0	0	0	0	JAX 0	Touchdown
3	12:57	08:15	4:42	Kickoff	JAX 25	11	48	0	48	3	NYJ 27	Field Goal	3	08:15	07:10	1:05	Kickoff	NYJ 39	3	1	0	1	0	NYJ 40	Punt
4	07:10	05:09	2:01	Punt	JAX 9	4	11	5	16	1	JAX 25	Punt	4	05:09	00:10	4:59	Punt	NYJ 28	15	70	0	70	3	JAX 2	Downs
5	00:10	00:00	0:10	Downs	JAX 2	1	-1	0	-1	0	JAX 2	End Half	5	15:00	09:47	5:13	Kickoff	NYJ 28	9	48	0	48	3	JAX 24	Field Goal
6	09:47	07:05	2:42	Kickoff	JAX 24	5	-5	0	-5	2	JAX 47	Fumble	6	07:05	05:04	2:01	Fumble	JAX 13	4	9	0	9	0	JAX 8	Downs
7	05:04	00:25	4:39	Downs	JAX 4	10	80	-5	75	3	NYJ 21	Field Goal	7	00:25	09:16	6:09	Kickoff	NYJ 20	11	80	0	80	6	JAX 1	Touchdown
8	09:16	05:25	3:51	Kickoff	JAX 25	8	65	10	75	5	NYJ 1	Touchdown	8	05:25	01:47	3:38	Kickoff	NYJ 32	10	72	-5	67	3	JAX 1	Field Goal
9	01:47	00:08	1:39	Kickoff	JAX 25	11	74	0	74	4	NYJ 1	Downs	9	00:08	00:00	0:08	Downs	NYJ 1	1	2	0	2	0	NYJ 1	End Game

W	EEK 1	7: JA	GUAF	RS 10, F	PATRIO	TS 50																	J	ANUAF	RY 2, 2022
A.	🖻 JAG	UARS	;										-	💎 PA1	riot	S									
#	RECD														LOST	POSS	OBTAINED	BEGAN	PLAYS	YDS	PEN	NET	1ST	ENDED	GIVEN UP
1	15:00													12:52	05:49	7:03	Punt	NE 30	11	80	-10	70	5	JAX 2	Touchdown
2	15.00 12.32 2.08 Rickoff JAX 23 3 7 0 7 0 JAX 32 Pullit 05:49 02:18 3:31 Kickoff JAX 23 8 66 0 66 2 NE 11 Field Goal												2	02:18	12:02	5:16	Kickoff	NE 34	9	66	0	66	5	JAX 7	Touchdown
3	05:49         02:18         3:31         Kickoff         JAX 23         8         66         0         66         2         NE 11         Field Goa           12:02         08:17         3:45         Kickoff         JAX 22         6         40         0         40         2         NE 38         Intercept												3	08:17	04:40	3:37	Interception	JAX 33	7	33	0	33	3	JAX 6	Touchdown
4	04:40	01:59	2:41	Kickoff	JAX 19	5	21	0	21	1	JAX 40	Interception	4	01:59	00:48	1:11	Interception	JAX 43	6	28	15	43	4	JAX 4	Touchdown
5	00:48	00:00	0:48	Kickoff	JAX 14	3	16	0	16	1	JAX 41	End Half	5	15:00	11:14	3:46	Kickoff	NE 23	6	77	0	77	4	JAX 20	Touchdown
6	11:14	08:42	2:32	Kickoff	JAX 25	5	6	15	21	1	JAX 46	Punt	6	08:42	04:54	3:48	Punt	NE 20	7	36	-5	31	2	JAX 49	Punt
7	04:54	02:45	2:09	Punt	JAX 12	3	6	-10	-4	0	JAX 8	Interception	7	02:45	02:42	0:03	Interception	JAX 1	1	1	0	1	1	JAX 1	Touchdown
8	02:42	01:14	1:28	Kickoff	JAX 24	3	7	0	7	0	JAX 31	Punt	8	01:14	11:46	4:28	Punt	NE 22	11	53	0	53	3	JAX 25	Field Goal
9	11:46	10:53	0:53	Kickoff	JAX 25	3	9	0	9	0	JAX 34	Punt	9	10:53	07:07	3:46	Punt	NE 26	7	74	0	74	3	JAX 6	Touchdown
10	07:07	03:48	3:19	Kickoff	JAX 25	8	75	0	75	4	NE 28	Touchdown	10	03:48	00:00	3:48	Kickoff	NE 18	6	23	0	23	2	NE 42	End Game

W	EEK 1	8: JA	GUA	RS 26, COL	TS 11																			JANUA	ARY 9, 2022
10	🕏 JAG	UAR	S										ĺ	U со	LTS										
#	RECD LOST POSS OBTAINED BEGAN PLAYS YDS PEN NET 1ST ENDED GIVEN UP											GIVEN UP	#	RECD	LOST	POSS	OBTAINED	BEGAN	PLAYS	YDS	PEN	NET	1ST	ENDED	GIVEN UP
1	15:00 07:48 7:12 Kickoff JAX 25 12 80 -5 75 5 IND 2 Touchdown											Touchdown	1	07:48	05:57	1:51	Kickoff	IND 39	5	20	0	20	1	JAX 42	Downs
2	05:57 01:56 4:01 Downs JAX 21 5 24 -10 14 1 IND 45 Punt											Punt	2	01:56	09:08	7:48	Punt	IND 20	12	57	0	57	3	JAX 23	Field Goal
3												Field Goal	3	03:06	01:35	1:31	Kickoff	IND 25	3	-2	5	3	0	IND 28	Punt
4	01:35	00:00	1:35	Punt	JAX 27	11	64	7	71	5	IND 2	Field Goal	4	15:00	12:33	2:27	Kickoff	IND 20	4	3	0	3	1	IND 38	Fumble
5	12:33	11:32	1:01	Fumble	IND 23	4	2	0	2	0	IND 21	Field Goal	5	11:32	08:29	3:03	Kickoff	IND 25	6	32	-10	22	1	IND 47	Punt
6	08:29	06:59	1:30	Punt	JAX 20	3	1	0	1	0	JAX 21	Punt	6	06:59	06:52	0:07	Punt	IND 29	1	0	0	0	0	IND 29	Interception
7	06:52	03:08	3:44	Interception	IND 45	6	45	0	45	3	IND 3	Touchdown	7	03:08	12:53	5:15	Kickoff	IND 45	10	40	14	54	3	JAX 1	Downs
8	12:53	10:31	2:22	Downs	JAX 1	3	6	0	6	0	JAX 7	Punt	8	10:31	09:41	0:50	Punt	IND 43	4	-2	0	-2	0	IND 41	Downs
9	09:41	08:15	1:26	Downs	IND 41	6	18	10	28	1	IND 13	Field Goal	9	08:15	04:26	3:49	Kickoff	IND 25	9	85	-10	75	4	JAX 12	Touchdown
10	04:26	00:00	4:26	Kickoff	IND 49	7	7	0	7	1	IND 41	End Game													



DECEMBER 19, 2021

# 2021 INDIVIDUAL GAME-BY-GAME STATS: RUSHING

RUSHIN	<u>NG:</u>		JAM	ES ROBIN	SON			TREV	OR LAWR	ENCE			C/	ARLOS HYI	DE	
DATE	OPP.	NO.	YDS	AVG	LG	TD	NO.	YDS	AVG	LG	TD	NO.	YDS	AVG	LG	TD
09/12	at Houston	5	25	5.0	7	0	1	-2	-2.0	-2	0	9	44	4.9	13	0
09/19	Denver	11	47	4.3	12	0	2	21	10.5	11	0	2	7	3.5	6	0
09/26	Arizona	15	88	5.9	21	1	6	27	4.5	10	0	8	44	5.5	18	0
09/30	at Cincinnati	18	78	4.3	20	2	8	36	4.5	11	1			INACTIVE		
10/10	Tennessee	18	149	8.3	58	1	7	28	4.0	8	1	5	13	2.6	7	0
10/17	Miami	17	73	4.3	24	1	2	11	5.5	12	0	0	0	0.0		0
10/31	at Seattle	4	22	5.5	14	0	3	11	3.7	8	0	9	32	3.6	7	0
11/07	Buffalo			INACTIVE			3	4	1.3	3	0	21	67	3.2	15	0
11/14	at Indianapolis	12	57	4.8	18	1	5	33	6.6	12	0	2	4	2.0	5	0
11/21	San Francisco	12	29	2.4	7	1	3	23	7.7	10	0	0	0	0.0		0
11/28	Atlanta	17	86	5.1	12	0	5	39	7.8	10	0	6	16	2.7	8	0
12/05	at L.A. Rams	8	24	3.0	13	0	4	10	2.5	9	0	9	24	2.7	10	1
12/12	at Tennessee	6	4	0.7	5	0	1	2	2.0	2	0	1	2	2.0	2	0
12/19	Houston	18	75	4.2	16	1	5	21	4.2	10	0			INACTIVE		
12/26	at N.Y. Jets	3	10	3.3	9	0	6	37	6.2	26	0		INJU	JRED RESE	RVE	
01/02	at New England		INJL	JRED RESE	ERVE		2	16	8.0	15	0		INJU	JRED RESE	RVE	
01/09	Indianapolis		INJL	JRED RESE	ERVE		10	17	1.7	8	0		INJU	JRED RESE	RVE	
TOTALS	5	164	767	4.7	58	8	73	334	4.6	26	2	72	253	3.5	18	1

RUSHIN	NG:		DARE	OGUNBO	VALE			JA	MAL AGNE	W			RYQU	ELL ARMS	TEAD	
DATE	OPP.	NO.	YDS	AVG	LG	TD	NO.	YDS	AVG	LG	TD	NO.	YDS	AVG	LG	TD
09/12	at Houston	0	0	0.0		0	0	0	0.0		0		NO	T ON ROST	TER	
09/19	Denver	0	0	0.0		0	0	0	0.0		0		NO	T ON ROST	TER	
09/26	Arizona	0	0	0.0		0	0	0	0.0		0		NO	T ON ROST	TER	
09/30	at Cincinnati	2	3	1.5	2	0	1	11	11.0	11	0		NO	T ON ROST	TER	
10/10	Tennessee	0	0	0.0		0	1	8	8.0	8	0			Saints		
10/17	Miami	0	0	0.0		0	0	0	0.0		0			Saints		
10/31	at Seattle	2	9	4.5	5	0	0	0	0.0		0		NO	T ON ROST	TER	
11/07	Buffalo	1	1	1.0	1	0	1	11	11.0	11	0			Packers		
11/14	at Indianapolis	0	0	0.0		0	3	79	26.3	66t	1			Packers		
11/21	San Francisco	0	0	0.0		0	1	2	2.0	2	0			Packers		
11/28	Atlanta	0	0	0.0		0		INJL	IRED RESE	RVE				Packers		
12/05	at L.A. Rams	0	0	0.0		0		INJL	IRED RESE	RVE				Packers		
12/12	at Tennessee	0	0	0.0		0		INJL	IRED RESE	RVE				Packers		
12/19	Houston	1	1	1.0	1	0		INJL	IRED RESE	RVE				Packers		
12/26	at N.Y. Jets	17	57	3.4	9	1		INJL	IRED RESE	RVE			ON	NACTIVE	LIST	
01/02	at New England	9	36	4.0	5	0		INJL	IRED RESE	RVE		6	28	4.7	9	0
01/09	Indianapolis	11	30	2.7	12	0		INJL	IRED RESE	RVE		9	52	5.8	26	0
TOTALS	5	43	137	3.2	12	1	7	111	15.9	66T	1	15	80	5.3	26	0

RUSHIN	NG:		LAVISK	A SHENA	JLT JR.			TA	VON AUST	<u>'IN</u>			AND	REW WING	ARD	
DATE	OPP.	N0.	YDS	AVG	LG	TD	NO.	YDS	AVG	LG	TD	NO.	YDS	AVG	LG	TD
09/12	at Houston	1	9	9.0	9	0		INJU	IRED RESE	RVE		0	0	0.0		0
09/19	Denver	1	0	0.0		0		INJU	IRED RESE	RVE		0	0	0.0		0
09/26	Arizona	0	0	0.0		0		INJU	IRED RESE	RVE		0	0	0.0		0
09/30	at Cincinnati	1	11	11.0	11	0	0	0	0.0		0	0	0	0.0		0
10/10	Tennessee	0	0	0.0		0	0	0	0.0		0	0	0	0.0		0
10/17	Miami	0	0	0.0		0	0	0	0.0		0	0	0	0.0		0
10/31	at Seattle	1	8	8.0	8	0	0	0	0.0		0	0	0	0.0		0
11/07	Buffalo	1	-4	-4.0	-4	0	0	0	0.0		0	0	0	0.0		0
11/14	at Indianapolis	2	6	3.0	5	0	0	0	0.0		0	0	0	0.0		0
11/21	San Francisco	0	0	0.0		0	0	0	0.0		0	0	0	0.0		0
11/28	Atlanta	0	0	0.0		0	0	0	0.0		0	0	0	0.0		0
12/05	at L.A. Rams	3	1	0.3	3	0	0	0	0.0		0	0	0	0.0		0
12/12	at Tennessee	0	0	0.0		0	0	0	0.0		0	0	0	0.0		0
12/19	Houston	1	10	10.0	10	0	0	0	0.0		0	0	0	0.0		0
12/26	at N.Y. Jets		RESE	ERVE/COV	ID-19		3	21	7.0	8	0	1	4	4.0	4	0
01/02	at New England	0	0	0.0		0	0	0	0.0		0		RESE	RVE/COVI	D-19	
01/09	Indianapolis	0	0	0.0		0			INACTIVE				RESE	RVE/COVI	D-19	
TOTALS	5	11	41	3.7	11	0	3	21	7.0	8	0	1	4	4.0	4	0



## 2021 INDIVIDUAL GAME-BY-GAME STATS: RUSHING

RUSHI	NG:		<u>C.</u>	J. BEATHAI	RD			ME	KHI SARGI	ENT	
DATE	OPP.	NO.	YDS	AVG	LG	TD	NO.	YDS	AVG	LG	TD
09/12	at Houston		DID NOT	PLAY (NON	-INJURY)			-	Titans		
09/19	Denver		DID NOT	PLAY (NON	-INJURY)				Titans		
09/26	Arizona		DID NOT	PLAY (NON	-INJURY)				Titans		
09/30	at Cincinnati		DID NOT	PLAY (NON	-INJURY)				Titans		
10/10	Tennessee		DID NOT	PLAY (NON	-INJURY)				Titans		
10/17	Miami		DID NOT	PLAY (NON	-INJURY)				Titans		
10/31	at Seattle		DID NOT	PLAY (NON	-INJURY)				Titans		
11/07	Buffalo	0	0	0.0		0			Rams		
11/14	at Indianapolis		DID NOT	PLAY (NON	-INJURY)				Rams		
11/21	San Francisco		DID NOT	PLAY (NON	-INJURY)				Rams		
11/28	Atlanta		DID NOT	PLAY (NON	-INJURY)				Rams		
12/05	at L.A. Rams	1	2	2.0	2	0			Rams		
12/12	at Tennessee		DID NOT	PLAY (NON	-INJURY)				Rams		
12/19	Houston		DID NOT	PLAY (NON	-INJURY)				Rams		
12/26	at N.Y. Jets		DID NOT	PLAY (NON	-INJURY)				Rams		
01/02	at New England		DID NOT	PLAY (NON	-INJURY)				INACTIVE		
01/09	Indianapolis		RES	ERVE/COVI	D-19		1	2	2.0	2	0
TOTALS	S	1	2	2.0	2	0	3	7	2.3	3	0



# 2021 INDIVIDUAL GAME-BY-GAME STATS: RECEIVING

RECEIV	ING:		MAR	VIN JONE	S JR.			LAVISK	A SHENAU	JLT JR.			LAQU	ON TREAD	WELL	
DATE	OPP.	NO.	YDS	AVG	LG	TD	NO.	YDS	AVG	LG	TD	NO.	YDS	AVG	LG	TD
09/12	at Houston	5	77	15.4	33	1	7	50	7.1	14	0		PRA	CTICE SQ	JAD	
09/19	Denver	6	55	9.2	25t	1	2	-3	-1.5	5	0	0	0	0.0		0
09/26	Arizona	6	62	10.3	14	0	4	48	12.0	20	0		PRA	CTICE SQ	JAD	
09/30	at Cincinnati	3	24	8.0	10	0	6	99	16.5	52	0		PRA	CTICE SQU	JAD	
10/10	Tennessee	1	25	25.0	25	0	1	58	58.0	58	0		PRA	CTICE SQ	JAD	
10/17	Miami	7	100	14.3	28t	1	6	54	9.0	12	0		PRA	CTICE SQU	JAD	
10/31	at Seattle	5	35	7.0	13	0	2	13	6.5	7	0		PRA	CTICE SQ	JAD	
11/07	Buffalo	3	21	7.0	12	0	4	24	6.0	9	0		PRA	CTICE SQ	JAD	
11/14	at Indianapolis	2	35	17.5	23	0	3	15	5.0	6	0	1	18	18.0	18	0
11/21	San Francisco	4	52	13.0	22	0	5	50	10.0	16	0	1	11	11.0	11	0
11/28	Atlanta	4	43	10.8	21	0	5	33	6.6	24	0	4	53	13.3	20	0
12/05	at L.A. Rams	2	11	5.5	6	0	3	30	10.0	17	0	4	62	15.5	28	0
12/12	at Tennessee	6	70	11.7	31	0	4	34	8.5	14	0	4	68	17.0	41	0
12/19	Houston	2	14	7.0	9	0	4	39	9.8	11	0	6	57	9.5	21	0
12/26	at N.Y. Jets	8	74	9.3	19	0		RESE	RVE/COV	ID-19		4	54	13.5	20	0
01/02	at New England	2	46	23.0	24	0	2	13	6.5	11	0	6	87	14.5	40	0
01/09	Indianapolis	7	88	12.6	29	1	5	62	12.4	18	0	3	24	8.0	14	1
TOTALS		73	832	11.4	33	4	63	619	9.8	58	0	33	434	13.2	41	1

RECEIV	ING:		D	AN ARNOL	<u>D</u>			JAMES	O'SHAUGH	INESSY			JA	MAL AGN	W	
DATE	OPP.	NO.	YDS	AVG	LG	TD	NO.	YDS	AVG	LG	TD	NO.	YDS	AVG	LG	TD
09/12	at Houston			Panthers			6	48	8.0	22	0	0	0	0.0		0
09/19	Denver			Panthers			1	24	24.0	24	0	0	0	0.0		0
09/26	Arizona			Panthers				INJU	RED RESE	RVE		0	0	0.0		0
09/30	at Cincinnati	2	29	14.5	17	0		INJU	RED RESE	ERVE		1	27	27.0	27	0
10/10	Tennessee	6	64	10.7	18	0		INJU	RED RESE	RVE		6	41	6.8	8	0
10/17	Miami	2	27	13.5	19	0		INJU	RED RESE	ERVE		5	78	15.6	29	0
10/31	at Seattle	8	68	8.5	11	0		INJU	RED RESE	ERVE		6	38	6.3	9t	1
11/07	Buffalo	4	60	15.0	28	0		INJU	RED RESE	RVE		3	27	9.0	23	0
11/14	at Indianapolis	5	67	13.4	24	0		INJU	RED RESE	ERVE		0	0	0.0		0
11/21	San Francisco	0	0	0.0		0	INJURE	D RESERVE	- DESIGN	ATED FOR	RETURN	3	18	6.0	8	0
11/28	Atlanta	1	9	9.0	9	0	3	29	9.7	21	0		INJU	JRED RESE	RVE	
12/05	at L.A. Rams		INJU	JRED RESE	RVE		2	13	6.5	7	0		INJU	JRED RESE	RVE	
12/12	at Tennessee		INJU	JRED RESE	RVE		4	21	5.3	7	0		INJU	JRED RESE	RVE	
12/19	Houston		INJU	JRED RESE	RVE		4	60	15.0	30	0		INJU	JRED RESE	RVE	
12/26	at N.Y. Jets	INJURED	RESERVI	E - DESIGN	ATED FO	R RETURN	4	49	12.3	22	0		INJU	JRED RESE	RVE	
01/02	at New England		RESI	ERVE/COVI	D-19				INACTIVE				INJU	JRED RESE	RVE	
01/09	Indianapolis	INJURED	RESERVI	E - DESIGN	ATED FO	R RETURN			INACTIVE				INJU	JRED RESE	RVE	
TOTALS		28	324	11.6	28	0	24	244	10.2	30	0	24	229	9.5	29	1

RECEIV	ING:		JAM	IES ROBIN	<u>50N</u>			TA	VON AUST	<u>TIN</u>			<u>D.</u>	CHARK J	<u>R.</u>	
DATE	OPP.	NO.	YDS	AVG	LG	TD	NO.	YDS	AVG	LG	TD	NO.	YDS	AVG	LG	TD
09/12	at Houston	3	29	9.7	15	0		INJU	IRED RESE	RVE		3	86	28.7	41t	1
09/19	Denver	3	17	5.7	13	0		INJL	IRED RESE	RVE		1	19	19.0	19	0
09/26	Arizona	6	46	7.7	13	0		INJL	IRED RESE	ERVE		3	49	16.3	25	1
09/30	at Cincinnati	1	-2	-2.0	-2	0	1	8	8.0	8	0	0	0	0.0		0
10/10	Tennessee	1	-2	-2.0	-2	0	5	54	10.8	22	0		INJU	IRED RESE	RVE	
10/17	Miami	3	28	9.3	11	0	0	0	0.0		0		INJU	IRED RESE	RVE	
10/31	at Seattle	1	17	17.0	17	0	1	5	5.0	5	0		INJU	IRED RESE	RVE	
11/07	Buffalo			INACTIVE			0	0	0.0		0		INJU	IRED RESE	RVE	
11/14	at Indianapolis	4	27	6.8	9	0	0	0	0.0		0		INJU	IRED RESE	RVE	
11/21	San Francisco	2	9	4.5	6	0	1	18	18.0	18	0		INJU	IRED RESE	RVE	
11/28	Atlanta	3	29	9.7	26	0	2	21	10.5	14	1		INJU	IRED RESE	RVE	
12/05	at L.A. Rams	1	11	11.0	11	0	1	9	9.0	9	0		INJU	IRED RESE	RVE	
12/12	at Tennessee	0	0	0.0		0	3	17	5.7	7	0		INJU	IRED RESE	RVE	
12/19	Houston	3	13	4.3	5	0	1	11	11.0	11	0		INJU	IRED RESE	RVE	
12/26	at N.Y. Jets	0	0	0.0		0	6	68	11.3	25	0		INJU	IRED RESE	RVE	
01/02	at New England		INJU	JRED RESE	RVE		3	2	0.7	4	0		INJU	IRED RESE	RVE	
01/09	Indianapolis		INJU	JRED RESE	RVE				INACTIVE				INJU	IRED RESE	RVE	
TOTALS	5	31	222	7.2	26	0	24	213	8.9	25	1	7	154	22.0	41T	2



## 2021 INDIVIDUAL GAME-BY-GAME STATS: RECEIVING

RECEIV	'ING:		DARE	OGUNBO	WALE			CHR	IS MANHE	RTZ			C/	ARLOS HY	DE	
DATE	OPP.	NO.	YDS	AVG	LG	TD	NO.	YDS	AVG	LG	TD	NO.	YDS	AVG	LG	TD
09/12	at Houston	0	0	0.0		0	1	22	22.0	22t	1	2	14	7.0	9	0
09/19	Denver	0	0	0.0		0	0	0	0.0		0	0	0	0.0		0
09/26	Arizona	0	0	0.0		0	0	0	0.0		0	0	0	0.0		0
09/30	at Cincinnati	0	0	0.0		0	1	7	7.0	7	0			INACTIVE		
10/10	Tennessee	1	19	19.0	19	0	0	0	0.0		0	0	0	0.0		0
10/17	Miami	0	0	0.0		0	1	11	11.0	11	0	0	0	0.0		0
10/31	at Seattle	1	9	9.0	9	0	0	0	0.0		0	6	40	6.7	9	0
11/07	Buffalo	1	4	4.0	4	0	1	9	9.0	9	0	1	6	6.0	6	0
11/14	at Indianapolis	0	0	0.0		0	0	0	0.0		0	1	0	0.0		0
11/21	San Francisco	0	0	0.0		0	0	0	0.0		0	0	0	0.0		0
11/28	Atlanta	0	0	0.0		0	1	11	11.0	11	0	0	0	0.0		0
12/05	at L.A. Rams	0	0	0.0		0	0	0	0.0		0	1	-1	-1.0	-1	0
12/12	at Tennessee	2	5	2.5	3	0	0	0	0.0		0	1	6	6.0	6	0
12/19	Houston	1	5	5.0	5	0	1	11	11.0	11	0			INACTIVE		
12/26	at N.Y. Jets	2	15	7.5	9	0	0	0	0.0		0		INJU	JRED RESE	RVE	
01/02	at New England	2	32	16.0	28t	1	0	0	0.0		0		INJU	JRED RESE	RVE	
01/09	Indianapolis	3	25	8.3	11	0	0	0	0.0		0		INJU	JRED RESE	RVE	
TOTALS	5	13	114	8.8	28T	1	6	71	11.8	22T	1	12	65	5.4	9	0

RECEIV	ING:		LU	KE FARRE	LL			JAC	OB HOLLIS	TER			RYQU	ELL ARMS	TEAD	
DATE	OPP.	NO.	YDS	AVG	LG	TD	NO.	YDS	AVG	LG	TD	NO.	YDS	AVG	LG	TD
09/12	at Houston	0	0	0.0		0			INACTIVE				NO	T ON ROST	'ER	
09/19	Denver	1	6	6.0	6	0			INACTIVE				NO	T ON ROST	ER	
09/26	Arizona	1	-1	-1.0	-1	0	2	15	7.5	9	0		NO	T ON ROST	ER	
09/30	at Cincinnati	1	7	7.0	7	0	1	5	5.0	5	0		NO	T ON ROST	ER	
10/10	Tennessee	1	13	13.0	13	0	1	1	1.0	1t	1			Saints		
10/17	Miami	1	21	21.0	21	0	0	0	0.0		0			Saints		
10/31	at Seattle	1	3	3.0	3	0			INACTIVE				NO	T ON ROST	ER	
11/07	Buffalo	0	0	0.0		0			INACTIVE					Packers		
11/14	at Indianapolis	0	0	0.0		0			INACTIVE					Packers		
11/21	San Francisco	0	0	0.0		0			INACTIVE					Packers		
11/28	Atlanta			INACTIVE					INACTIVE					Packers		
12/05	at L.A. Rams	0	0	0.0		0			INACTIVE					Packers		
12/12	at Tennessee	0	0	0.0		0			INACTIVE					Packers		
12/19	Houston			INACTIVE			0	0	0.0		0			Packers		
12/26	at N.Y. Jets	0	0	0.0		0	2	20	10.0	11	0		ON	INACTIVE I	lst	
01/02	at New England	1	7	7.0	7	0		RES	ERVE/COV	ID-19		1	6	6.0	6	0
01/09	Indianapolis	0	0	0.0		0	3	14	4.7	7	0	2	10	5.0	9	0
TOTALS		7	56	8.0	21	0	9	55	6.1	11	1	3	16	5.3	9	0

RECEIV	'ING:		TYF	RON JOHNS	<u>60N</u>			JAY	DON MICK	<u>ENS</u>	
DATE	OPP.	NO.	YDS	AVG	LG	TD	NO.	YDS	AVG	LG	TD
09/12	at Houston	1	6	6.0	6	0		1	Buccaneers	5	
09/19	Denver			Raiders					Buccaneers	5	
09/26	Arizona			Raiders					Buccaneer	5	
09/30	at Cincinnati			Raiders				1	Buccaneers	5	
10/10	Tennessee			Raiders				1	Buccaneer	5	
10/17	Miami		ON	INACTIVE I	.IST				Buccaneers	5	
10/31	at Seattle			Raiders				1	Buccaneers	5	
11/07	Buffalo		ON	INACTIVE I	.IST				Buccaneer	5	
11/14	at Indianapolis			Raiders					Buccaneers	5	
11/21	San Francisco			Raiders				1	Buccaneers	5	
11/28	Atlanta			Raiders				1	Buccaneer	5	
12/05	at L.A. Rams			Raiders			2	10	5.0	12	0
12/12	at Tennessee			Raiders			0	0	0.0		0
12/19	Houston			Raiders			0	0	0.0		0
12/26	at N.Y. Jets			Raiders			0	0	0.0		0
01/02	at New England			Raiders				RESI	ERVE/COV	ID-19	
01/09	Indianapolis			Raiders			0	0	0.0		0
TOTALS	5	1	6	6.0	6	0	2	10	5.0	12	0



## 2021 INDIVIDUAL GAME-BY-GAME STATS: DEFENSIVE

						Μ	YLES JAC	: <u>к</u>									DAI	MIEN	WILS	50N									AND	REW V	WING	GARD				
DATE	OPP.	s	Α	тк	TFL	TFLY	SK SKY	INT	FR	FF	PR	PD	s	Α	тк	TFL	TFLY	SK	SKY	INT	FR	FF	PR	PD	S	Α	ТΚ	TFL	TFLY	SK	SKY	INT	FR	FF	PR	PD
09/12	at Houston	6	3	9	1	4	0.0 0.0	0	0	0	0	0	1	6	7	0	0	0.0	0.0	0	0	0	0	0	4	1	5	0	0	0.0	0.0	0	0	0	0	0
09/19	Denver	3	3	6	0	0	0.0 0.0	0	0	0	0	0	2	3	5	0	0	0.0	0.0	0	0	0	0	0	5	3	8	1	1	1.0	1.0	0	0	0	1	0
09/26	Arizona	6	4	10	0	0	0.0 0.0	0	0	0	0	0	6	3	9	0	0	0.0	0.0	0	0	0	0	0	4	3	7	0	0	0.0	0.0	1	0	0	0	1
09/30	at Cincinnati	2	5	7	0	0	0.0 0.0	0	0	0	0	0	3	3	6	0	0	0.0	0.0	0	0	0	0	0	4	2	6	0	0	0.0	0.0	0	0	0	0	0
10/10	Tennessee	2	2	4	0	0	0.0 0.0	0	0	0	0	0	4	2	6	1	1	0.0	0.0	0	0	0	0	0	5	0	5	0	0	0.0	0.0	0	0	0	0	0
10/17	Miami						INACTIVE	-					9	3	12	0	0	0.0	0.0	0	0	0	0	0	5	2	7	1	1	0.0	0.0	0	0	0	0	0
10/31	at Seattle	5	3	8	1	0	0.0 0.0	0	0	0	0	0	4	3	7	0	0	0.0	0.0	0	0	0	0	0	0	2	2	0	0	0.0	0.0	0	0	0	0	0
11/07	Buffalo	5	2	7	1	1	0.0 0.0	0	0	0	1	0	5	2	7	0	0	0.0	0.0	0	0	0	1	1	2	0	2	0	0	0.0	0.0	0	0	0	0	0
11/14	at Indianapolis	4	0	4	0	0	0.0 0.0	0	0	0	1	0	2	2	4	0	0	0.0	0.0	0	0	0	0	0	2	1	3	0	0	0.0	0.0	0	0	0	0	0
11/21	San Francisco	5	7	12	0	0	0.0 0.0	0	0	0	0	0	4	4	8	2	8	1.0	6.0	0	0	0	1	0	4	3	7	0	0	0.0	0.0	0	0	0	0	0
11/28	Atlanta	4	4	8	0	0	0.0 0.0	0	0	0	0	0	2	0	2	0	0	0.0	0.0	0	0	0	0	0	5	0	5	0	0	0.0	0.0	0	0	0	0	0
12/05	at L.A. Rams	3	4	7	0	0	0.0 0.0	0	0	0	0	0	2	4	6	0	0	0.0	0.0	0	0	0	0	0	3	5	8	0	0	0.0	0.0	0	0	0	0	0
12/12	at Tennessee	6	3	9	0	0	0.0 0.0	0	0	0	0	0	6	4	10	2	12	1.0	7.0	0	0	0	1	0	5	3	8	0	0	0.0	0.0	0	0	0	0	0
12/19	Houston	5	1	6	0	0	0.0 0.0	0	0	0	0	0	2	2	4	0	0	0.0	0.0	0	0	0	1	0	5	4	9	0	0	0.0	0.0	0	0	0	0	0
12/26	at N.Y. Jets												2	2	4	0	0	0.0	0.0	0	0	0	0	1	3	1	4	0	0	0.0	0.0	0	0	0	0	0
01/02	at New England	4	2	6	0	0	0.0 0.0	0	0	0	0	0	1	1	2	0	0	0.0	0.0	0	0	0	0	2					RES	SERVE/	covil	D-19				
01/09	Indianapolis	2	3	5	0	0	0.0 0.0	0	0	0	0	0	2	3	5	0	0	1.0	15.0	1	0	1	1	1					RES	SERVE/	covii	D-19				
TOTALS		62	46	108	3	5	0.0 0.0	0	0	0	2	0	57	47	104	5	21	3.0	28.	1	0	1	5	5	56	30	86	2	2	1.0	1.0	1	0	0	1	1

						2445	HAWN	IEN	KIN	s								TVS	ON CA	MP	RELL										IOSH	ALLE	N				
DATE	OPP.	s	А	тк	-	TFLY	SK SI		INT	⊆ FR	FF	PR	PD	s	А	тк	TFL	TFLY		SKY	INT	FR	FF	PR	PD	s	А	тк	TFL	TFLY	SK	SKY	INT	FR	FF	PR	PD
09/12	at Houston	6	0	6	1	0	0.0 0	.0	0	0	0	1	1	2	0	2	0	0	0.0	0.0	0	0	0	0	0	3	2	5	1	2	1.0	2.0	0	0	0	2	0
09/19	Denver	6	0	6	0	0	0.0 0	.0	0	0	0	0	1	2	1	3	0	0	0.0	0.0	0	0	0	0	1	1	2	3	1	16	1.0	16.0	0	0	0	1	0
09/26	Arizona	2	0	2	0	0	0.0 0	.0	0	0	0	0	0	6	2	8	0	0	0.0	0.0	0	0	0	0	1	0	1	1	0	0	0.0	0.0	0	0	0	0	0
09/30	at Cincinnati	3	4	7	0	0	0.0 0	.0	0	0	0	0	0	4	5	9	1	2	0.0	0.0	0	0	0	0	0	1	1	2	0	0	0.0	0.0	0	0	0	0	1
10/10	Tennessee	4	1	5	0	0	0.0 0	.0	0	0	0	0	0						INAC	TIVE						5	2	7	0	0	0.5	0.0	0	0	0	2	1
10/17	Miami	6	3	9	0	0	0.0 0	.0	0	0	0	0	1						INAC	TIVE						4	3	7	0	0	0.0	0.0	0	0	0	1	1
10/31	at Seattle	4	2	6	0	0	0.0 0	.0	0	0	0	0	0	3	1	4	0	0	0.0	0.0	0	0	0	0	1	5	1	6	4	31	2.0	24.0	0	0	0	2	0
11/07	Buffalo	2	0	2	0	0	0.0 0	.0	0	0	0	0	0	4	1	5	0	0	0.0	0.0	0	0	0	0	0	8	0	8	2	13	1.0	10.0	1	1	0	1	1
11/14	at Indianapolis	4	2	6	0	0	0.0 0	.0	0	0	0	0	0	4	1	5	0	0	0.0	0.0	0	0	0	0	1	2	0	2	0	0	0.0	0.0	0	0	0	3	0
11/21	San Francisco	2	0	2	0	0	0.0 0	.0	0	0	0	0	0	3	0	3	0	0	0.0	0.0	0	0	0	0	0	4	6	10	1	0	0.0	0.0	0	0	1	0	0
11/28	Atlanta	5	1	6	0	0	0.0 0	.0	0	0	0	0	0	2	1	3	0	0	0.0	0.0	1	0	0	0	3	2	1	3	0	0	0.0	0.0	0	0	0	0	0
12/05	at L.A. Rams	2	4	6	0	0	0.0 0	.0	0	0	0	0	0	2	2	4	0	0	0.0	0.0	0	0	0	0	0	0	2	2	0	0	0.0	0.0	0	0	0	0	0
12/12	at Tennessee	3	0	3	0	0	0.0 0	.0	0	0	0	0	0	2	2	4	0	0	0.0	0.0	0	0	0	0	0	2	0	2	0	0	0.0	0.0	0	0	0	0	0
12/19	Houston	0	0	0	0	0	0.0 0	.0	0	0	0	0	0	3	1	4	0	0	0.0	0.0	1	0	0	0	2	2	0	2	0	0	0.0	0.0	0	0	0	0	0
12/26	at N.Y. Jets					INJ	URED RE	SER	VE					4	3	7	0	0	0.0	0.0	0	0	0	0	0					RE:	SERVE	/COVIE	)-19				
01/02	at New England					INJ	IURED RE	SER	VE					2	2	4	0	0	0.0	0.0	0	0	0	0	0	4	3	7	1	1	0.0	0.0	0	0	0	0	0
01/09	Indianapolis					INJ	IURED RE	SER	VE					6	2	8	1	2	0.0	0.0	0	0	0	0	1	3	1	4	2	18	2.0	18.0	0	0	0	2	0
TOTALS		49	17	66	1	0	0.0 0	.0	0	0	0	1	3	49	24	73	2	4	0.0	0.0	2	0	0	0	10	46	25	71	12	81	7.5	70.0	1	1	1	14	4

			2       1       3       0       0       0.0       0.0       0       0       0       0         3       0       3       0       0       0.0       0.0       0       0       0       0       0         3       0       3       0       0       0.0       0.0       0														SHA	QUIL	L GRI	FFIN									MAI	LCOM BRO	<u>NWN</u>				
DATE	OPP.	S	А	ТΚ	TFL	TFLY	SK SKY	INT	FR	FF	PR	PD	S	Α	ТΚ	TFL	TFLY	SK	SKY	INT	FR	FF	PR	PD	S	Α	ТΚ	TFL	TFLY	SK SKY	INT	FR	FF	PR	PD
09/12	at Houston	2	1	3	0	0	0.0 0.0	0	0	0	0	0	3	1	4	0	0	0.0	0.0	0	0	0	0	1	4	3	7	0	0	0.0 0.0	0	0	0	0	0
09/19	Denver	3	0	3	0	0	0.0 0.0	0	0	0	0	0	3	2	5	0	0	0.0	0.0	0	0	0	0	1	0	1	1	0	0	0.0 0.0	0	0	0	1	0
09/26	Arizona	3	0	3	0	0	0.0 0.0	0	0	0	0	0	5	1	6	0	0	0.0	0.0	0	0	0	0	0	1	1	2	0	0	0.0 0.0	0	0	0	0	0
09/30	at Cincinnati	0	1	1	0	0	0.0 0.0	0	0	0	0	0	4	0	4	0	0	0.0	0.0	0	0	0	0	1	1	3	4	0	0	0.0 0.0	0	0	0	0	0
10/10	Tennessee	0	0	0	0	0	0.0 0.0	0	0	0	0	0	2	1	3	0	0	0.0	0.0	0	0	0	0	1	2	0	2	0	0	0.0 0.0	0	0	0	0	0
10/17	Miami	3	0	3	0	0	0.0 0.0	0	0	0	0	0	4	0	4	0	0	0.0	0.0	0	0	0	0	0	1	2	3	0	0	0.0 0.0	0	0	0	0	0
10/31	at Seattle	3	2	5	0	0	0.0 0.0	0	0	0	0	0	1	2	3	0	0	0.0	0.0	0	0	0	0	0	3	3	6	0	0	0.0 0.0	0	0	0	0	0
11/07	Buffalo	6	1	7	0	0	0.0 0.0	1	0	0	0	3	2	1	3	0	0	0.0	0.0	0	0	1	0	0	1	1	2	0	0	0.0 0.0	0	0	0	0	0
11/14	at Indianapolis	3	1	4	0	0	0.0 0.0	0	0	0	0	0	3	0	3	0	0	0.0	0.0	0	0	0	0	1	4	2	6	2	1	0.0 0.0	0	0	0	0	0
11/21	San Francisco	2	2	4	0	0	0.0 0.0	0	0	0	0	0	0	1	1	0	0	0.0	0.0	0	0	0	1	0	1	2	3	0	0	0.0 0.0	0	0	0	0	0
11/28	Atlanta	3	1	4	0	0	0.0 0.0	0	0	0	1	0						INAC	CTIVE						3	2	5	0	0	0.0 0.0	0	0	0	0	0
12/05	at L.A. Rams	3	3	6	1	1	0.5 2.5	0	0	0	1	0						INAC	CTIVE						1	1	2	0	0	0.0 0.0	0	0	0	0	0
12/12	at Tennessee	2	1	3	0	0	0.0 0.0	0	0	0	0	0	4	0	4	0	0	0.0	0.0	0	0	0	1	0	2	2	4	0	0	0.0 0.0	0	0	0	0	0
12/19	Houston	3	0	3	0	0	0.0 0.0	0	0	0	0	0	4	1	5	0	0	0.0	0.0	0	0	0	0	0	2	2	4	1	3	1.0 3.0	0	0	0	1	1
12/26	at N.Y. Jets	1	0	1	0	0	0.0 0.0	0	0	0	0	0	0	0	0	0	0	0.0	0.0	0	0	0	0	1	2	1	3	0	0	0.0 0.0	0	0	0	0	0
01/02	at New England					RES	ERVE/COV	ID-19									RES	ERVE	/covi	D-19					1	0	1	0	0	0.0 0.0	0	0	0	0	0
01/09	Indianapolis					RES	SERVE/COV	ID-19					1	3	4	0	0	0.0	0.0	0	0	0	0	1	1	1	2	1	3	1.0 3.0	0	0	0	1	0
TOTALS		37	13	50	1	1	0.5 2.5	1	0	0	2	3	36	13	49	0	0	0.0	0.0	0	0	1	2	7	30	27	57	4	7	2.0 6.0	0	0	0	3	1



# 2021 INDIVIDUAL GAME-BY-GAME STATS: DEFENSIVE

																															_				_	_	
						DA\	<u>/0N H</u>	IAMIL	TON									DAV	NUAN	IE SM	<u>00T</u>								<u>R0</u>	YRO	BERT	SON-I	HAR	<u>ris</u>			
DATE	OPP.	S	Α	тк	TFL	TFLY	SK	SKY	INT	FR	FF	PR	PD	S	Α	тк	TFL	TFLY	SK	SKY	INT	FR	FF	PR	PD	S	Α	тк	TFL	TFLY	SK	SKY	INT	FR	FF	PR	PD
09/12	at Houston	0	4	4	0	0	0.0	0.0	0	0	0	0	0	0	0	0	0	0	0.0	0.0	0	0	0	0	0	2	3	5	0	0	0.0	0.0	0	0	0	1	0
09/19	Denver	3	2	5	0	0	0.0	0.0	0	0	0	0	0	0	1	1	0	0	0.0	0.0	0	0	0	2	0	2	0	2	0	0	0.0	0.0	0	0	0	0	0
09/26	Arizona	0	1	1	0	0	0.0	0.0	0	0	0	0	0	2	0	2	0	0	0.0	0.0	0	0	0	0	1						INAC	CTIVE					
09/30	at Cincinnati	2	1	3	0	0	0.0	0.0	0	0	0	0	0	0	0	0	0	0	0.0	0.0	0	0	0	1	0						INAC	CTIVE					
10/10	Tennessee	4	3	7	0	0	0.0	0.0	0	0	0	0	1	2	1	3	1	11	1.5	11.0	0	0	0	3	0						INAC	CTIVE					
10/17	Miami	0	0	0	0	0	0.0	0.0	0	0	0	0	0	0	2	2	0	0	0.0	0.0	0	0	0	1	0	0	1	1	0	0	0.0	0.0	0	0	0	0	0
10/31	at Seattle	0	1	1	0	0	0.0	0.0	0	0	0	0	0	2	1	3	2	13	1.0	11.0	0	0	0	1	0	0	1	1	0	0	0.0	0.0	0	0	0	0	0
11/07	Buffalo	0	1	1	0	0	0.0	0.0	0	0	0	0	0	3	0	3	1	9	1.0	9.0	0	0	1	2	0	2	0	2	0	0	0.0	0.0	0	0	0	0	0
11/14	at Indianapolis	2	0	2	1	12	1.0	12.0	0	0	0	1	0	3	2	5	0	0	0.0	0.0	0	0	0	0	0	2	0	2	0	0	0.0	0.0	0	0	0	0	1
11/21	San Francisco	0	2	2	0	0	0.0	0.0	0	0	0	0	0	0	0	0	0	0	0.0	0.0	0	0	0	0	0	2	2	4	1	8	1.0	8.0	0	0	0	2	0
11/28	Atlanta	0	0	0	0	0	0.0	0.0	0	0	0	1	0	0	0	0	0	0	0.0	0.0	0	0	0	0	0	2	0	2	1	7	1.0	7.0	0	0	0	1	0
12/05	at L.A. Rams						INA	CTIVE						3	2	5	0	0	0.5	2.5	0	0	0	1	1	0	1	1	0	0	0.0	0.0	0	0	0	0	0
12/12	at Tennessee	3	1	4	0	0	0.0	0.0	0	0	0	0	0	2	0	2	1	7	1.0	7.0	0	0	0	3	0	4	1	5	2	8	1.0	8.0	0	0	0	2	0
12/19	Houston	3	0	3	1	1	0.0	0.0	0	0	0	0	1	1	4	5	0	0	0.0	0.0	0	0	0	0	0	2	3	5	0	0	0.0	0.0	0	0	0	0	0
12/26	at N.Y. Jets	3	3	6	0	0	0.0	0.0	0	0	0	0	0	3	1	4	1	0	0.0	0.0	0	0	0	1	0	1	3	4	0	0	0.0	0.0	0	0	0	0	1
01/02	at New England	4	1	5	0	0	0.0	0.0	0	0	0	0	0					RES	SERVE	COVIL	D-19					2	1	3	0	0	0.0	0.0	0	0	0	0	0
01/09	Indianapolis	2	0	2	0	0	0.0	0.0	0	1	0	0	0					RE	SERVE	COVIL	D-19					0	0	0	0	0	0.0	0.0	0	0	0	3	0
TOTALS		26	20	46	2	13	1.0	12.0	0	1	0	2	2	21	14	35	6	40	5.0	40.5	0	0	1	15	2	21	16	37	4	23	3.0	23.0	0	0	0	9	2

						K'LA'	VON	CHAI	SSON	1								A	DAM	GOTS	IS									NE	VIN LAWS	<u>ION</u>				
DATE	OPP.	s	Α	тк	TFL	TFLY	SK	SKY	INT	FR	FF	PR	PD	s	A	ТΚ	TFL	TFLY	SK	SKY	INT	FR	FF	PR	PD	s	A	ΤК	TFL	TFLY	SK SKY	INT	FR	FF	PR	PD
09/12	at Houston	1	1	2	0	0	0.0	0.0	0	0	0	0	0						INA	CTIVE											Raiders					
09/19	Denver	1	2	3	0	0	0.0	0.0	0	0	0	0	0	2	0	2	1	9	1.0	9.0	0	0	0	2	0						Raiders					
09/26	Arizona	2	1	3	0	0	0.0	0.0	0	0	0	0	0	2	2	4	1	3	0.0	0.0	0	0	0	0	0	0	0	0	0	0	0.0 0.0	0	0	0	0	0
09/30	at Cincinnati	1	0	1	0	0	0.0	0.0	0	0	0	1	0	2	1	3	1	6	1.0	6.0	0	0	0	1	0						INACTIVE					
10/10	Tennessee	3	3	6	2	4	1.0	2.0	0	0	0	3	0	1	0	1	0	0	0.0	0.0	0	0	0	0	0	0	0	0	0	0	0.0 0.0	0	0	0	0	0
10/17	Miami	0	0	0	0	0	0.0	0.0	0	0	0	0	0	0	0	0	0	0	0.0	0.0	0	0	0	0	0	3	2	5	0	0	0.0 0.0	1	0	0	0	2
10/31	at Seattle	0	2	2	0	0	0.0	0.0	0	0	0	0	0	0	0	0	0	0	0.0	0.0	0	0	0	0	0	0	0	0	0	0	0.0 0.0	0	0	0	0	0
11/07	Buffalo	0	1	1	0	0	0.0	0.0	0	0	0	0	0	0	0	0	0	0	0.0	0.0	0	0	0	1	0	1	1	2	0	0	0.0 0.0	0	0	0	0	0
11/14	at Indianapolis	2	0	2	0	0	0.0	0.0	0	0	0	0	0	2	0	2	0	0	0.0	0.0	0	0	0	1	0	0	0	0	0	0	0.0 0.0	0	0	0	0	0
11/21	San Francisco	3	1	4	0	0	0.0	0.0	0	0	0	0	0	0	0	0	0	0	0.0	0.0	0	0	0	0	0	3	0	3	0	0	0.0 0.0	0	0	0	0	0
11/28	Atlanta	0	0	0	0	0	0.0	0.0	0	0	0	0	0	2	1	3	1	2	0.0	0.0	0	0	0	0	0	3	3	6	0	0	0.0 0.0	0	0	0	0	1
12/05	at L.A. Rams	1	0	1	0	0	0.0	0.0	0	0	0	0	0	1	1	2	1	2	0.0	0.0	0	0	0	0	0	7	0	7	0	0	0.0 0.0	0	0	0	0	0
12/12	at Tennessee	2	0	2	1	1	0.0	0.0	0	0	0	0	0	0	1	1	0	0	0.0	0.0	0	0	0	1	0	0	0	0	0	0	0.0 0.0	0	0	0	0	0
12/19	Houston	2	0	2	0	0	0.0	0.0	0	0	0	0	0	2	0	2	0	0	0.0	0.0	0	0	0	0	0						INACTIVE					
12/26	at N.Y. Jets	2	0	2	0	0	0.0	0.0	0	0	0	0	0	1	0	1	0	0	0.0	0.0	0	0	0	0	0	1	1	2	0	0	0.0 0.0	0	0	0	0	0
01/02	at New England					RES	SERVE/	covi	D-19					1	1	2	0	0	0.0	0.0	0	0	0	0	0						INACTIVE					
01/09	Indianapolis					RES	SERVE/	COVI	D-19					4	0	4	1	2	1.0	2.0	0	0	0	1	0	2	0	2	0	0	0.0 0.0	0	0	0	0	2
TOTALS		20	11	31	3	5	1.0	2.0	0	0	0	4	0	20	7	27	6	24	3.0	17.0	0	0	0	7	0	20	7	27	0	0	0.0 0.0	1	0	0	0	5

						A	NDRE CIS	<u>00</u>									DA	NIEL TI	ЮМ	AS								SH/	QUI	LLE QUAR	TER	MAN			
DATE	OPP.	S	Α	тк	TFL	TFLY	SK SKY	INT	FR	FF	PR	PD	s	Α	тк	TFL	TFLY	SK S	KY	INT	FR	FF	PR	PD	S	A	тк	TFL	TFLY	SK SKY	INT	FR	FF	PR PI	b
09/12	at Houston	1	0	1	0	0	0.0 0.0	0	0	0	0	0						INACT	IVE						0	2	2	0	0	0.0 0.0	0	0	0	0 0	1
09/19	Denver	1	0	1	0	0	0.0 0.0	0	0	0	0	0	0	0	0	0	0	0.0 0	0.0	0	0	0	0	0	2	2	4	1	1	0.0 0.0	0	0	0	0 0	1
09/26	Arizona	0	0	0	0	0	0.0 0.0	0	0	0	0	0	0	0	0	0	0	0.0 0	0.0	0	0	0	0	0	0	0	0	0	0	0.0 0.0	0	0	0	0 0	, T
09/30	at Cincinnati	0	0	0	0	0	0.0 0.0	0	0	0	0	0	0	0	0	0	0	0.0 0	0.0	0	0	0	0	0	0	0	0	0	0	0.0 0.0	0	0	0	0 0	Π.
10/10	Tennessee	0	0	0	0	0	0.0 0.0	0	0	0	0	0	0	0	0	0	0	0.0 0	0.0	0	0	0	0	0	1	1	2	0	0	0.0 0.0	0	0	0	0 0	,
10/17	Miami	0	0	0	0	0	0.0 0.0	0	0	0	0	0	0	0	0	0	0	0.0 0	).0	0	0	0	0	0	0	1	1	0	0	0.0 0.0	0	0	0	0 0	1
10/31	at Seattle	0	0	0	0	0	0.0 0.0	0	0	0	0	0	0	0	0	0	0	0.0 0	0.0	0	0	0	0	0	0	0	0	0	0	0.0 0.0	0	0	0	0 0	,
11/07	Buffalo	0	0	0	0	0	0.0 0.0	0	0	0	0	0	0	0	0	0	0	0.0 0	0.0	0	0	0	0	0	0	0	0	0	0	0.0 0.0	0	0	0	0 0	1
11/14	at Indianapolis	0	0	0	0	0	0.0 0.0	0	0	0	0	0	0	0	0	0	0	0.0 0	0.0	0	0	0	0	0	0	0	0	0	0	0.0 0.0	0	0	0	0 0	, T
11/21	San Francisco	3	0	3	0	0	0.0 0.0	0	0	0	0	0	2	2	4	0	0	0.0 0	0.0	0	0	0	0	0	0	0	0	0	0	0.0 0.0	0	0	0	0 0	1
11/28	Atlanta	0	0	0	0	0	0.0 0.0	0	0	0	0	0	0	0	0	0	0	0.0 0	0.0	0	0	0	0	0	3	2	5	0	0	0.0 0.0	0	0	0	0 0	1
12/05	at L.A. Rams	1	0	1	0	0	0.0 0.0	0	0	0	0	0	0	0	0	0	0	0.0 0	).0	0	0	0	0	0	1	0	1	0	0	0.0 0.0	0	0	0	0 0	1
12/12	at Tennessee	0	0	0	0	0	0.0 0.0	0	0	0	0	0	0	0	0	0	0	0.0 0	0.0	0	0	0	0	0	0	0	0	0	0	0.0 0.0	0	0	0	0 0	1
12/19	Houston	1	0	1	0	0	0.0 0.0	0	0	0	0	0	1	1	2	0	0	0.0 0	0.0	0	0	0	0	0	0	0	0	0	0	0.0 0.0	0	0	0	0 0	1
12/26	at N.Y. Jets	2	2	4	0	0	0.0 0.0	0	0	0	0	1	4	2	6	0	0	0.0 0	0.0	0	0	0	0	0	2	2	4	0	0	0.0 0.0	0	0	0	0 0	1
01/02	at New England	5	1	6	0	0	0.0 0.0	0	0	0	0	1	5	3	8	0	0	0.0 0	).0	0	0	0	0	0	4	2	6	0	0	0.0 0.0	0	0	0	0 0	1
01/09	Indianapolis	3	1	4	0	0	0.0 0.0	0	0	1	0	0	4	0	4	0	0	0.0 0	0.0	0	0	0	0	0	0	0	0	0	0	0.0 0.0	0	0	0	0 0	1
TOTALS		17	4	21	0	0	0.0 0.0	0	0	1	0	2	16	8	24	0	0	0.0 0	0.0	0	0	0	0	0	13	12	25	1	1	0.0 0.0	0	0	0	0 0	



## 2021 INDIVIDUAL GAME-BY-GAME STATS: DEFENSIVE

						CHRI	S CL/	YBR	00K	s								TR	E HERNI	DON									T/	AVEN	BRYA	N				
DATE	OPP.	s	А	ТΚ	TFL	TFLY	SK	SKY	INT	FR	FF	PR	PD	s	A	тк	TFL	TFLY	SK SKY	INT	FR	FF	PR	PD	s	А	тк	TFL	TFLY	SK	SKY	INT	FR	FF	PR P	D
09/12	at Houston	0	1	1	0	0	0.0	0.0	0	0	0	0	0						INACTIVE						2	0	2	0	0	0.0	0.0	0	0	0	1 (	)
09/19	Denver	2	2	4	0	0	0.0	0.0	0	0	0	0	0						INACTIV						0	2	2	0	0	0.0	0.0	0	0	0	0 0	)
09/26	Arizona	1	3	4	0	0	0.0	0.0	0	0	0	0	0						INACTIVE						2	0	2	1	1	0.0	0.0	0	0	0	0 0	)
09/30	at Cincinnati	0	0	0	0	0	0.0	0.0	0	0	0	0	0	5	0	5	0	0	0.0 0.0	0	0	0	0	0	0	0	0	0	0	0.0	0.0	0	0	0	0 0	J
10/10	Tennessee	2	0	2	0	0	0.0	0.0	0	0	0	0	0	2	1	3	0	0	0.0 0.0	0	0	0	0	0	0	0	0	0	0	0.0	0.0	0	0	0	0 0	)
10/17	Miami	0	0	0	0	0	0.0	0.0	0	0	0	0	0	3	2	5	1	0	0.0 0.0	0	0	0	0	0						INAC	CTIVE					
10/31	at Seattle						INAC	CTIVE						0	0	0	0	0	0.0 0.0	0	0	0	0	0	0	1	1	0	0	0.0	0.0	0	0	0	0 0	)
11/07	Buffalo	0	0	0	0	0	0.0	0.0	0	0	0	0	0						INACTIVE						2	0	2	2	16	2.0	16.0	0	0	0	2 (	) )
11/14	at Indianapolis	0	0	0	0	0	0.0	0.0	0	0	0	0	0						INACTIVE						1	0	1	1	3	0.0	0.0	0	0	0	2 (	)
11/21	San Francisco	0	0	0	0	0	0.0	0.0	0	0	0	0	0						INACTIV						0	0	0	0	0	0.0	0.0	0	0	0	0 (	)
11/28	Atlanta	0	0	0	0	0	0.0	0.0	0	0	0	0	0	0	0	0	0	0	0.0 0.0	0	0	0	0	0	0	1	1	0	0	0.0	0.0	0	0	0	1 (	)
12/05	at L.A. Rams	2	0	2	0	0	0.0	0.0	0	0	0	0	0	0	0	0	0	0	0.0 0.0	0	0	0	0	0	1	1	2	0	0	0.0	0.0	0	0	0	0 (	)
12/12	at Tennessee	0	0	0	0	0	0.0	0.0	0	0	0	0	0						INACTIVE						1	0	1	0	0	0.0	0.0	0	0	0	1 (	)
12/19	Houston	0	0	0	0	0	0.0	0.0	0	0	0	0	0	0	0	0	0	0	0.0 0.0	0	0	0	0	0	0	0	0	0	0	0.0	0.0	0	0	0	1 (	)
12/26	at N.Y. Jets	0	0	0	0	0	0.0	0.0	0	0	0	0	0				DI	о мот	PLAY (NO	N-INJU	JRY)				0	0	0	0	0	0.0	0.0	0	0	0	0 (	)
01/02	at New England	6	3	9	0	0	0.0	0.0	0	0	0	0	2	0	1	1	0	0	0.0 0.0	0	0	0	0	0	1	0	1	0	0	0.0	0.0	0	0	0	0 (	)
01/09	Indianapolis	0	0	0	0	0	0.0	0.0	0	0	0	0	0	2	1	3	0	0	0.0 0.0	0	0	0	0	0						INAC	CTIVE					
TOTALS		13	9	22	0	0	0.0	0.0	0	0	0	0	2	12	5	17	1	0	0.0 0.0	0	0	0	0	0	10	5	15	4	20	2.0	16.0	0	0	0	8 (	þ

						J	IHAD WAI	RD									СНАР	PELLE RUS	SEL	L							С	J HE	NDER	SON				
DATE	OPP.	s	А	тк	TFL	TFLY	SK SKY	INT	FR	FF	PR	PD	s	A	тк	TFL	TFLY	SK SKY	INT	FR	FF	PR	PD	S A	тк	TFL	TFL	Y SK	SKY	INT	FR	FF	PR	PD
09/12	at Houston	2	2	4	0	0	0.0 0.0	0	0	0	1	0	0	0	0	0	0	0.0 0.0	0	0	0	0	0	3 1	4	0	0	0.0	0.0	0	0	0	0	0
09/19	Denver	0	2	2	0	0	0.0 0.0	0	0	0	1	0	0	0	0	0	0	0.0 0.0	0	0	0	0	0	3 1	4	1	0	0.0	0.0	0	0	0	0	0
09/26	Arizona	1	1	2	1	2	0.0 0.0	0	0	0	1	0	0	0	0	0	0	0.0 0.0	0	0	0	0	0				0	N INA	CTIVE	LIST				
09/30	at Cincinnati	1	1	2	0	0	0.0 0.0	0	0	0	0	0	0	0	0	0	0	0.0 0.0	0	0	0	0	0					Pa	nthers					
10/10	Tennessee	1	2	3	0	0	0.0 0.0	0	0	0	0	0	0	0	0	0	0	0.0 0.0	0	0	0	0	0					Pa	nthers					
10/17	Miami	0	1	1	0	0	0.0 0.0	0	0	0	1	0	2	2	4	0	0	0.0 0.0	0	0	0	0	0					Pa	nthers					
10/31	at Seattle	0	1	1	0	0	0.0 0.0	0	0	0	0	0	0	0	0	0	0	0.0 0.0	0	0	0	0	0					Pa	nthers					
11/07	Buffalo	0	0	0	0	0	0.0 0.0	0	0	0	0	0	0	0	0	0	0	0.0 0.0	0	0	0	0	0				- 1	NOT O	N ROS	TER				
11/14	at Indianapolis	0	1	1	0	0	0.0 0.0	0	0	0	0	0	0	0	0	0	0	0.0 0.0	0	0	0	0	0					Pa	nthers					
11/21	San Francisco	0	1	1	0	0	0.0 0.0	0	0	0	0	0	0	1	1	0	0	0.0 0.0	0	0	0	0	0					Pa	nthers					
11/28	Atlanta	0	2	2	0	0	0.0 0.0	0	0	0	0	0	0	0	0	0	0	0.0 0.0	0	0	0	0	0					Pa	nthers					
12/05	at L.A. Rams	1	1	2	0	0	0.0 0.0	0	0	0	0	0	1	1	2	0	0	0.0 0.0	0	0	0	0	0					Pa	nthers					
12/12	at Tennessee	1	0	1	1	8	1.0 8.0	0	0	0	1	0	0	0	0	0	0	0.0 0.0	0	0	0	0	0					Pa	nthers					
12/19	Houston	0	0	0	0	0	0.0 0.0	0	0	0	0	0	0	0	0	0	0	0.0 0.0	0	0	0	0	0					Pa	nthers					
12/26	at N.Y. Jets	2	3	5	1	2	1.0 2.0	0	0	0	1	0	5	2	7	0	0	0.0 0.0	0	0	0	0	0					Pa	nthers					
01/02	at New England	1	3	4	0	0	0.0 0.0	0	0	0	0	0	0	0	0	0	0	0.0 0.0	0	0	0	0	0					Pa	nthers					
01/09	Indianapolis	0	1	1	0	0	0.0 0.0	0	0	0	1	0					RES	ERVE/COVI	D-19									Pa	nthers					
TOTALS		10	22	32	3	12	2.0 10.0	0	0	0	7	0	8	6	14	0	0	0.0 0.0	0	0	0	0	0	62	8	1	0	0.0	0.0	0	0	0	0	0

						LERE	NTEE MC	CRA	(								DA	ΚΟΤΑ Α	LLE	EN										JAY	TUFEI	E				
DATE	OPP.	S	Α	тк	TFL	TFLY	SK SKY	INT	FR	FF	PR	PD	S	Α	тк	TFL	TFLY	SK SI	٢Y	INT	FR	FF	PR	PD	S	Α	тк	TFL	TFLY	r sk	SKY	INT	FR	FF	PR	PD
09/12	at Houston	0	1	1	0	0	0.0 0.0	0	0	0	0	0	0	1	1	0	0	0.0 0.	.0	0	0	0	0	0						INA	ACTIVE					
09/19	Denver						INACTIVE						0	0	0	0	0	0.0 0	.0	0	0	0	0	0						INA	ACTIVE					
09/26	Arizona	0	0	0	0	0	0.0 0.0	0	0	0	0	0	0	0	0	0	0	0.0 0.	.0	0	0	0	0	0						INA	ACTIVE					
09/30	at Cincinnati	0	0	0	0	0	0.0 0.0	0	0	0	0	0	0	0	0	0	0	0.0 0	.0	0	0	0	0	0						INA	ACTIVE					
10/10	Tennessee						INACTIVE						0	1	1	0	0	0.0 0	.0	0	0	0	0	0	0	0	0	0	0	0.0	0.0	0	0	0	0	0
10/17	Miami	0	0	0	0	0	0.0 0.0	0	0	0	0	0	1	2	3	0	0	0.0 0	.0	0	0	1	0	0				DI	D NO	T PLA	Y (NON	-INJUI	RY)			
10/31	at Seattle	0	0	0	0	0	0.0 0.0	0	0	0	0	0	0	0	0	0	0	0.0 0.	.0	0	0	0	0	0					IN.	JURE	D RESE	RVE				
11/07	Buffalo	0	0	0	0	0	0.0 0.0	0	0	0	0	0	0	0	0	0	0	0.0 0	.0	0	0	0	0	0					IN.	JURE	D RESE	RVE				
11/14	at Indianapolis	1	0	1	0	0	0.0 0.0	0	0	0	0	0	0	0	0	0	0	0.0 0.	.0	0	0	0	0	0					IN.	JURE	D RESE	RVE				
11/21	San Francisco	1	0	1	1	1	0.0 0.0	0	0	0	0	0						INACTI	VE										IN.	JURE	D RESE	RVE				
11/28	Atlanta	1	0	1	0	0	0.0 0.0	0	0	0	0	0						INACTI	VE								INJUI	RED R	ESER	VE - L	DESIGN	ATED F	FOR R	ETURM	1	
12/05	at L.A. Rams	1	0	1	0	0	0.0 0.0	0	0	0	0	0	0	0	0	0	0	0.0 0	.0	0	0	0	0	0	0	1	1	0	0	0.0	0.0	0	0	0	0	0
12/12	at Tennessee	0	1	1	0	0	0.0 0.0	0	0	0	0	0	0	0	0	0	0	0.0 0.	.0	0	0	0	0	0						INA	ACTIVE					
12/19	Houston	0	0	0	0	0	0.0 0.0	0	0	0	0	0	0	0	0	0	0	0.0 0	.0	0	0	0	0	0						INA	ACTIVE					
12/26	at N.Y. Jets					01	I INACTIVE L	.IST					0	0	0	0	0	0.0 0.	.0	0	0	0	0	0	0	0	0	0	0	0.0	0.0	0	0	0	0	0
01/02	at New England					RES	SERVE/COVI	D-19										INACTI	VE										RE	SERV	'E/COV	ID-19				
01/09	Indianapolis					RES	SERVE/COVI	D-19					0	0	0	0	0	0.0 0	.0	0	0	0	0	0	1	0	1	0	0	0.0	0.0	0	0	0	0	0
TOTALS		4	2	6	1	1	0.0 0.0	0	0	0	0	0	1	4	5	0	0	0.0 0	.0	0	0	1	0	0	1	1	2	0	0	0.0	0.0	0	0	0	0	0



## 2021 INDIVIDUAL GAME-BY-GAME STATS: DEFENSIVE

						<u>_</u> ]/	AMIR	JON	ES				
DATE	OPP.	S	Α	тк	TFL	TFLY	SK	SKY	INT	FR	FF	PR	PD
09/12	at Houston						Ste	elers					
09/19	Denver						Ste	elers					
09/26	Arizona						Ste	elers					
09/30	at Cincinnati						Ra	ms					
10/10	Tennessee						Ra	ms					
10/17	Miami						Ra	ms					
10/31	at Seattle						Ra	ms					
11/07	Buffalo						Ra	ms					
11/14	at Indianapolis						Ra	ms					
11/21	San Francisco						Ra	ms					
11/28	Atlanta						Ra	ms					
12/05	at L.A. Rams						Ra	ms					
12/12	at Tennessee						Ra	ms					
12/19	Houston						Ra	ms					
12/26	at N.Y. Jets						Ra	ms					
01/02	at New England	1	1	2	0	0	0.0	0.0	0	0	0	0	0
01/09	Indianapolis	0	0	0	0	0	0.0	0.0	0	0	0	0	0
TOTALS		1	2	3	0	0	0.0	0.0	0	0	0	0	0



# 2021 GAME-BY-GAME TEAM OFFENSE

			202	DECU		ASON		RS GAME		ME OF	ENCE							
	09/12	09/19	09/26	09/30	10/10	ASUN . 10/17	10/31	11/07	-BY-GA 11/14	11/21	ENSE 11/28	12/05	12/12	12/19	12/26	01/02	01/09	
	0			@			@	·	@			@	@		@	@		
	HOU	DEN	ARI	CIN	TEN	MIA	SEA	BUF	IND	SF	ATL	LAR	TEN	HOU	NYJ	NE	IND	Totals
FIRST DOWNS	20	12	20	21	24	21	20	16	15	14	20	14	9	21	27	11	19	304
Total	20 5	3	20	12	24 9	4	20	5	6	14 5	20 7	3	9	6	8	2	6	304 92
Rushing Passing	13	6	10	8	12	16	17	5	7	8	13	7	9	12	16	8	11	178
Penalty	2	3	1	1	3	1	1	6	2	1	0	4	Ó	3	3	1	2	34
THIRD DOWNS	-		•	•		•			-	•		-					-	••
Attempts	11	11	11	12	10	12	14	13	15	11	16	12	13	14	13	9	15	212
Converted	3	4	2	6	3	3	5	2	5	5	9	5	5	3	6	3	7	76
Percentage	27.3%	36.4%	18.2%	50.0%		25.0%	35.7%	15.4%	33.3%	45.5%		41.7%	38.5%		46.2%	33.3%	46.7%	35.8%
FOURTH DOWNS																		
Attempts	1	1	1	2	3	3	4	2	0	1	2	2	2	3	3	0	1	31
Converted	1	1	1	1	1	2	1	2	0	1	0	1	1	2	2	0	1	18
Percentage	100.0%	100.0%	100.0%	50.0%	33.3%	66.7%	25.0%	100.0%	0	100.0%	0.0%	50.0%	50.0%	66.7%	66.7%	0	100.0%	58.1%
TOT. OFFENSE																		
Net Yards	395	189	361	341	454	396	309	218	331	200	357	197	192	296	384	253	318	5,191
Plays	68	50	66	55	66	62	74	57	62	44	71	55	51	66	71	46	64	1,028
Avg./Play	5.8	3.8	5.5	6.2	6.9	6.4	4.2	3.8	5.3	4.5	5.0	3.6	3.8	4.5	5.4	5.5	5.0	5.0
RUSHING																		
Net Yards	76	75	159	139	198	84	82	79	179	54	141	61	8	107	132	80	101	1,755
Rush. Att.	16	16	29	30	31	19	19	27	24	16	28	25	8	25	31	17	31	392
Avg./Att.	4.8	4.7	5.5	4.6	6.4	4.4	4.3	2.9	7.5	3.4	5.0	2.4	1.0	4.3	4.3	4.7	3.3	4.5
PASSING																		
Net Yards	319	114	202	202	256	312	227	139	152	146	216	136	184	189	252	173	217	3,436
Attempts	51	33	34	24	33	41	54	28	35	25	42	28	40	38	39	27	32	604
Completions	28	14	22	17	23	25	32	17	16	16	23	16	24	22	26	17	23	361
Intercepted	3	2	2	0	1	0	1	0	0	0	1	0	4	0	0	3	0	17
Gross Yards	332	118	219	204	273	319	238	151	162	158	228	145	221	210	280	193	223	3,674
Sacked	1.0	1.0	3.0	1.0	2.0	2.0	1.0	2.0	3.0	3.0	1.0	2.0	3.0	3.0	1.0	2.0	1.0	32.0
Yards Lost	13	4	17	2	17	7	11	12	10	12	12	9	37	21	28	20	6	238
ADVANCES			~~	~~	~			0.7	~ (		~~		•					
Rushes	16	16	29	30	31	19	19	27	24	16	28	25	8	25	31	17	31	392
Completions	28	14 30	22	17	23 54	25 44	32 51	17 44	16	16 32	23 51	16 41	24	22 47	26	17 34	23 54	361
Totals	44 14	30 10	51 12	47 8	54 11	44 11	11	44 10	40 13	32 7	51 10	41	32 11	47	57 9	34 10	54 10	753 179
Total Drives	14	10	12	0				10	13	/	10				7	10	10	177
PENALTIES	10	7	4	2	,	8	10	8	8	•	,	2	9	4	2	3	6	104
Number	10 82	70	4 40	2 10	4 33	。 54	12 93	。 54	。 79	8 56	6 43	3 39	79	4 40	2 10	25	o 49	856
Yards	02	70	40	10		54	/3	54		50	43	- 57		40	10	23	47	0.00
FUMBLES	1	0	4	1	1	1	0	1	2	2	3	3	0	0	2	0	0	21
Number	0	0	4	0	1	1	0	1	2	2	3 1	2	0	0	2	0	0	12
Lost	0	0	2	0	-	1	0	-		2	-	2	0		-	U	0	12
PUNTING Manda	207	227	200	100	00	150	105	100	222	102	120	2/7	225	227	50	150	150	2 2 2 7
Yards	297 6	227 4	289 6	183 4	80 2	152 4	195 4	180 4	332 8	193 4	130 3	247 5	225 5	237 5	59 1	159 4	152 3	3,337 72
Punts Net Avg.	6 46.7	4 49.5	6 43.7	4 43.5	2 40.0	4 38.0	4 38.8	4 45.0	8 35.7	4 48.0	3 42.3	э 49.4	э 42.4	э 41.2	ı 47.0	4 39.8	3 41.7	43.3
Gross Avg.	40.7	47.5 56.8	43.7	45.8	40.0	38.0	30.0 48.8	45.0 45.0	41.5	48.0 48.3	42.3	47.4 49.4	42.4 45.0	41.2	47.0 59.0	37.0	50.7	43.3 46.3
SCORING	47.5	00.0	40.2	40.0	40.0	00.0	40.0	40.0	41.5	40.0	40.0	47.4	40.0	47.4	57.0	57.0	50.7	-0.5
Points	21	13	19	21	19	23	7	9	17	10	14	7	0	16	21	10	26	253
Q1	0	7	0	7	6	23	0	3	6	0	0	0	0	3	3	3	20 7	48
Q2	7	0	13	7	7	7	0	3	3	3	3	7	0	7	9	0	6	82
Q3	7	0	6	Ó	0	7	0	0	0	0	8	0	0	3	3	0	10	44
Q4	, 7	6	0 0	7	6	6	7	3	8	7	3	Ő	Õ	3	6	7	3	79
OT	0	0	0	0	0	0	0	0	0	0	Ō	0	0	0	0	0	0	0
TD Rushing	0	0	1	3	2	1	0	0	2	1	0	1	0	1	1	0	0	13
TD Passing	3	1	1	0	1	1	1	0	0	0	1	0	0	0	0	1	2	12
TD KO Returns	0	1	0	0	0	0	0	0	0	0	0	0	0	0	0	0	0	1
TD Punt Returns	0	0	0	0	0	0	0	0	0	0	0	0	0	0	0	0	0	0
TD Sp. Teams	0	0	1	0	0	0	0	0	0	0	0	0	0	0	0	0	0	1
TD Def. Returns	0	0	0	0	0	0	0	0	0	0	0	0	0	0	0	0	0	0
FG Attempts	1	2	0	0	1	3	0	4	2	1	2	0	0	3	3	1	4	27
FG Made	0	0	0	0	0	3	0	3	1	1	2	0	0	3	3	1	4	21
Safety	0	0	0	0	0	0	0	0	0	0	0	0	0	0	0	0	0	0
2-Pt Attempts	0	1 0	0	0	1 0	0	0	0 0	1	0	1 1	0 0	0 0	0 0	2	0	0 0	6 2
2-Pt Made Time of Possession	0 24:56	U 21:08	0 27:06	0 28:45		0 27:20	0 31:29	U 29:22	1 27:44	0 21:38	ı 29:08	U 26:15	U 23:03	U 29:53	0 32:18	0 23:14	U 33:19	2 465:08
	Z4.00	Z1.00	∠1.UO	∠0.40	20.30	Z1.ZU	JI.27	L7.LL	44 / .44	∠1.30	∠7.UÖ	∠0.IJ	∠J.UJ	∠7.33	JZ.10	∠ک.14	JJ.17	403.00



# 2021 GAME-BY-GAME TEAM DEFENSE

			202	1 DECL		ASON		S CAME	BV-CA		ENCE							
	09/12	09/19	09/26	09/30	10/10	10/17	10/31	11/07	11/14	11/21	11/28	12/05	12/12	12/19	12/26	01/02	01/09	
	@			@			@		@			@	@		@	@		_
	HOU	DEN	ARI	CIN	TEN	MIA	SEA	BUF	IND	SF	ATL	LAR	TEN	HOU	NYJ	NE	IND	Totals
FIRST DOWNS	22	22	23	21	23	23	17	17	15	25	21	24	22	13	18	32	13	351
Total Rushing	6	9	8	4	12	4	5	2	5	13	6	24 7	8	4	11	16	4	124
Passing	13	, 11	14	16	10	18	9	15	9	8	12	, 15	10	8	7	15	8	198
Penalty	3	2	1	1	1	1	3	0	1	4	3	2	4	1	, 0	1	1	29
THIRD DOWNS							-	-			-							
Attempts	21	11	9	9	11	17	10	15	15	12	12	12	15	18	12	10	12	221
Converted	12	2	1	5	5	9	3	6	4	6	5	5	6	10	4	8	4	95
Percentage	57.1%	18.2%	11.1%	55.6%	45.5%	52.9%	30.0%	40.0%	26.7%	50.0%	41.7%	41.7%	40.0%	55.6%	33.3%	80.0%	33.3%	43.0%
FOURTH DOWNS															-			
Attempts	0	2	2	0	1	2	1	1	0	1	0	1	0	0	5	0	5	21
Converted	0	2	2	0	1	1	1	0	0	1	0	1	0	0	3	0	2	14
Percentage	0	100.0%	100.0%	0	100.0%	50.0%	100.0%	0.0%	0	100.0%	0	100.0%	0	0	60.0%	0	40.0%	66.7%
TOT. OFFENSE																		
Net Yards	449	398	407	420	368	431	229	301	295	333	332	418	263	281	373	471	233	6,002
Plays	75	67	64	55	61	68	52	65	62	66	59	66	69	57	59	70	53	1,068
Avg./Play	6.0	5.9	6.4	7.6	6.0	6.3	4.4	4.6	4.8	5.0	5.6	6.3	3.8	4.9	6.3	6.7	4.4	5.6
RUSHING	1/0	<i></i>			101		10		107	104	1/0	100	100		050	101	<i></i>	0.107
Net Yards	160	96	91 20	78	184	77	69 25	72	127	171	149	128	102	75	273	181	94	2,127
Rush. Att.	41 3.9	30 3 2	30 3.0	22 3.5	36 5.1	20 3.9	25 2.8	14 5.1	27 4.7	42 4.1	29 5.1	27 4.7	34 3.0	26 2.9	36 7.6	36 5.0	18 5 2	493 4.3
Avg./Att.	3.7	3.2	3.0	3.5	5.1	3.7	2.8	5.1	4./	4.1	5.1	4./	3.0	2.9	7.6	5.0	5.2	4.3
PASSING	289	302	316	342	184	354	160	229	168	162	183	290	161	206	100	290	139	3,875
Net Yards	289	302 34	316	342 32	22	354 48	24	229 47	34	22	29	290 38	31	206 30	22	290 34	29	543
Attempts Completions	21	26	28	25	14	48 34	24	31	22	16	19	26	20	30 19	14	25	17	377
Intercepted	0	0	1	0	0	1	0	2	0	0	1	0	0	1	0	0	1	7
Gross Yards	291	328	316	348	197	354	195	264	180	176	190	295	191	209	102	290	185	4,111
Sacked	1.0	3.0	0.0	1.0	3.0	0.0	3.0	4.0	1.0	2.0	1.0	1.0	4.0	1.0	1.0	0.0	6.0	32.0
Yards Lost	2	26	0	6	13	0	35	35	12	14	7	5	30	3	2	0	46	236
ADVANCES								-										
Rushes	41	30	30	22	36	20	25	14	27	42	29	27	34	26	36	36	18	493
Completions	21	26	28	25	14	34	20	31	22	16	19	26	20	19	14	25	17	377
Totals	62	56	58	47	50	54	45	45	49	58	48	53	54	45	50	61	35	870
Total Drives	14	11	11	9	9	11	10	9	12	9	10	10	11	11	9	10	9	175
PENALTIES																		
Number	5	10	7	6	7	7	5	12	7	1	5	7	2	9	7	3	4	104
Yards	50	101	58	38	44	55	40	118	47	12	26	47	15	65	81	30	52	879
FUMBLES																		
Number	1	0	1	0	0	1	0	2	0	1	0	1	1	0	0	1	3	12
Lost	0	0	0	0	0	0	0	1	0	0	0	0	0	0	0	0	1	2
PUNTING									~ ~ ~		~~ /						=-	
Yards	266	180	253	142	170	158	226	148	319	88	224	150	192	193	55	40	78	2,882
Punts	6	4	5	3	4	4	5	3	7	2	5	3	5	4	1	1	2	64 40.7
Net Avg. Gross Avg.	44.2 44.3	44.5 45.0	44.6 50.6	40.7 47.3	37.5 42.5	34.5 39.5	41.8 45.2	38.0 49.3	41.3 45.6	44.0 44.0	35.0 44.8	50.0 50.0	38.4 38.4	36.0 48.3	51.0 55.0	37.0 40.0	39.0 39.0	40.7 45.0
	44.5	45.0	50.0	47.5	42.5	57.5	43.2	47.5	45.0	44.0	44.0	50.0	50.4	40.5	33.0	40.0	57.0	45.0
<u>SCORING</u> Points	37	23	31	24	37	20	31	6	23	30	21	37	20	30	26	50	11	457
Q1	14	3	7	0	7	20	7	3	17	3	7	10	20	14	6	7	0	119
Q2	13	7	, O	0	, 17	6	, 10	3	3	17	, 7	6	3	6	7	21	3	129
Q3	7	10	17	14	7	0	7	0	0	7	7	14	7	3	3	13	0	116
Q4	3	3	7	10	6	7	7	0	3	3	0	7	3	7	10	9	8	93
от	0	0	0	0	0	0	0	0	0	0	0	0	0	0	0	0	0	0
TD Rushing	2	0	3	1	3	0	1	0	1	1	2	1	2	0	1	4	0	22
TD Passing	2	2	0	2	1	2	2	0	0	2	1	3	0	2	1	3	1	24
TD KO Returns	0	0	0	0	0	0	1	0	0	0	0	0	0	1	1	0	0	3
TD Punt Returns	0	0	0	0	0	0	0	0	0	0	0	0	0	0	0	0	0	0
TD Sp. Teams	0 0	0 0	0 1	0 0	0 1	0 0	0 0	0 0	1 0	0 0	0 0	0 0	0 0	0 0	0 1	0 0	0 0	1 3
TD Def. Returns FG Attempts	3	U 3	2	2	1	3	1	2	3	3	0	0 3	0 3	0 3	2	1	1	36
FG Made	3	3	1	2	1	2	1	2	3	3	0	3	2	3	2	1	1	32
Safety	0	0	0	0 0	0	0	Ó	0	0	0	0	0	0	0	0	0 0	0	0
2-Pt Attempts	0 0	Ő	0 0	Ő	Õ	Õ	Ő	Õ	Õ	0 0	Õ	0	Õ	Õ	0	1	1	2
2-Pt Made	0	0	0	0	0	0	0	0	0	0	0	0	0	0	0	0	1	1
Time of Possession	35:04	38:52	32:54	31:15	31:30	32:40	28:31	30:38	32:16	38:22	30:52	33:45	36:57	30:07	27:42	36:46	26:41	554:52
•																		



# **2021 THIRD DOWN EFFICIENCY**

					J	AGUARS						
Date	Opponent	3rd & 1	3rd & 2	3rd & 3	3rd & 4	3rd & 5	3rd & 6	3rd & 7	3rd & 8	3rd & 9	3rd & 10+	Total
09/12	at Houston	1/1	0 / 0	0 / 1	0 / 0	0 / 2	1/1	0 / 1	0 / 0	0 / 0	1/5	3 / 11
09/19	Denver	0/0	1/1	1 / 2	1/1	0 / 1	0 / 1	0/0	0/0	0 / 1	1/4	4 / 11
09/26	Arizona	0 / 1	1/1	0 / 1	1/3	0 / 1	0/1	0 / 1	0 / 1	0 / 0	0 / 1	2 / 11
09/30	at Cincinnati	1/1	3 / 5	2 / 2	0 / 1	0 / 0	0/0	0 / 1	0 / 2	0 / 0	0 / 0	6 / 12
10/10	Tennessee	1/3	0 / 0	1/1	0 / 0	0 / 1	0 / 0	1/1	0 / 2	0 / 0	0 / 2	3 / 10
10/17	Miami	0 / 1	1/1	0 / 0	1/1	0/3	0 / 1	0 / 0	1/1	0 / 0	0/4	3 / 12
10/31	at Seattle	2/2	0 / 1	1/1	0 / 0	2 / 3	0/1	0 / 2	0/0	0 / 1	0/3	5 / 14
11/07	Buffalo	0/0	0 / 1	0 / 1	1 / 2	0 / 1	0 / 0	1/2	0 / 0	0 / 1	0 / 5	2 / 13
11/14	at Indianapolis	1/2	0 / 2	0 / 1	0 / 0	0 / 0	0/0	0 / 1	0 / 1	0/3	4 / 5	5 / 15
11/21	San Francisco	0/0	2 / 2	0 / 0	0 / 0	0 / 1	2/3	1/1	0 / 1	0 / 0	0/3	5 / 11
11/28	Atlanta	5/6	0/0	1 / 2	1/1	0 / 0	0/0	1/1	0 / 1	0 / 0	1 / 5	9 / 16
12/05	at L.A. Rams	0/0	0 / 1	1/1	0 / 1	0/1	0 / 1	1/2	1/1	1/2	1/2	5 / 12
12/12	at Tennessee	0/0	1/1	0 / 0	2/3	0 / 1	0/0	1 / 2	0/3	0 / 0	1/3	5 / 13
12/19	Houston	2/2	0 / 1	1 / 2	0 / 0	0 / 0	0/1	0 / 1	0 / 2	0 / 0	0 / 5	3 / 14
12/26	at N.Y. Jets	1/3	2/2	0 / 1	0 / 0	1/2	1 / 2	1/1	0 / 1	0 / 0	0 / 1	6 / 13
01/02	at New England	0 / 1	0 / 0	1/3	1/1	0 / 0	1/1	0 / 0	0/0	0 / 0	0/3	3 / 9
01/09	Indianapolis	1/1	0 / 1	1/1	2 / 2	0 / 0	0/0	0/0	1/4	0 / 1	2 / 5	7 / 15
	TOTALS	15 / 24	11 / 20	10 / 20	10 / 16	3 / 17	5 / 13	7 / 17	3 / 20	1/9	11 / 56	76 / 212
		62.5%	55.0%	50.0%	62.5%	17.6%	38.5%	41.2%	15.0%	11.1%	19.6%	35.8%

					0	PPONENT						
Date	Opponent	3rd & 1	3rd & 2	3rd & 3	3rd & 4	3rd & 5	3rd & 6	3rd & 7	3rd & 8	3rd & 9	3rd & 10+	Total
09/12	at Houston	3/5	2/3	1 / 2	4/6	1/1	0 / 1	0 / 1	0 / 0	1/1	0 / 1	12 / 21
09/19	Denver	0/2	0/0	0/0	0 / 1	0/0	1 / 2	0/0	1/2	0/1	0/3	2 / 11
09/26	Arizona	0/2	0 / 1	0 / 0	0 / 1	0/0	0/0	0/0	0 / 1	1/1	0/3	1/9
09/30	at Cincinnati	1/1	0 / 1	1/1	1/1	0/0	1/1	0/0	0 / 1	0 / 0	1/3	5/9
10/10	Tennessee	0/0	1/1	0 / 0	2/2	1/1	1/1	0/0	0 / 1	0/1	0/4	5 / 11
10/17	Miami	2/3	0 / 1	1/1	2/3	0/0	2 / 5	1/1	0 / 0	1/1	0 / 2	9 / 17
10/31	at Seattle	1/2	0/0	0 / 0	0 / 1	1/1	0 / 0	0 / 1	1/2	0 / 0	0/3	3 / 10
11/07	Buffalo	1/1	1/2	2/3	0/0	0/0	0 / 1	0 / 2	0 / 0	0/0	2/6	6 / 15
11/14	at Indianapolis	0/0	0/0	0 / 2	1/2	1/1	1 / 2	1/1	0 / 1	0/0	0/6	4 / 15
11/21	San Francisco	2/4	1/2	0 / 0	0 / 1	1/2	1/1	0 / 1	0/0	0/0	1/1	6 / 12
11/28	Atlanta	0/1	0 / 1	1 / 2	2/2	0/0	0 / 1	0 / 1	0 / 0	1/2	1/2	5 / 12
12/05	at L.A. Rams	1/2	2/3	1/1	0/0	0 / 1	0 / 1	1/1	0 / 0	0/0	0/3	5 / 12
12/12	at Tennessee	1/1	0/0	2 / 2	0/0	1/3	0 / 2	1/1	0 / 2	1/1	0/3	6 / 15
12/19	Houston	4/4	1/1	1/1	1/1	1/1	0 / 2	1/2	0/0	1/2	0/4	10 / 18
12/26	at N.Y. Jets	1/1	0 / 1	0 / 2	0 / 1	1/1	0 / 2	1/1	0 / 0	1/2	0 / 1	4 / 12
01/02	at New England	2/2	1/1	2/2	0/0	2/3	0 / 1	1/1	0 / 0	0/0	0/0	8 / 10
01/09	Indianapolis	0/1	1/2	1 / 2	0 / 0	0 / 1	0 / 0	1/1	0 / 0	0 / 0	1/5	4 / 12
	TOTALS	19 / 32 59.4%	10 / 20 50.0%	13 / 21 61.9%	13 / 22 59.1%	10 / 16 62.5%	7 / 23 30.4%	8 / 15 53.3%	2 / 10 20.0%	7 / 12 58.3%	6 / 50 12.0%	95 / 221 43.0%



# **2021 FOURTH DOWN EFFICIENCY**

				JAGL	JARS					OPPO	NENT		
Date	Opponent	4th & 1	4th & 2	4th & 3	4th & 4	4th & 5+	Total	4th & 1	4th & 2	4th & 3	4th & 4	4th & 5+	Total
09/12	at Houston	0 / 0	0 / 0	0 / 0	0 / 0	1/1	1/1	0 / 0	0/0	0 / 0	0/0	0/0	0 / 0
09/19	Denver	0 / 0	0 / 0	0/0	0 / 0	1/1	1/1	2 / 2	0/0	0/0	0/0	0/0	2 / 2
09/26	Arizona	0 / 0	0 / 0	0 / 0	1/1	0 / 0	1/1	1/1	1/1	0 / 0	0 / 0	0/0	2 / 2
09/30	at Cincinnati	0 / 1	1/1	0 / 0	0 / 0	0/0	1/2	0 / 0	0 / 0	0 / 0	0 / 0	0/0	0 / 0
10/10	Tennessee	1/2	0 / 0	0/0	0 / 1	0/0	1/3	0 / 0	1/1	0/0	0/0	0/0	1/1
10/17	Miami	0 / 1	0/0	0/0	0 / 0	2/2	2/3	0 / 1	1/1	0/0	0/0	0/0	1 / 2
10/31	at Seattle	0 / 0	0 / 0	0 / 1	0 / 0	1/3	1/4	1/1	0 / 0	0 / 0	0 / 0	0/0	1/1
11/07	Buffalo	1/1	1/1	0 / 0	0 / 0	0/0	2/2	0 / 0	0/0	0/0	0/0	0 / 1	0 / 1
11/14	at Indianapolis	0 / 0	0 / 0	0 / 0	0 / 0	0/0	0 / 0	0 / 0	0 / 0	0 / 0	0 / 0	0/0	0 / 0
11/21	San Francisco	1/1	0 / 0	0 / 0	0 / 0	0/0	1/1	1/1	0 / 0	0 / 0	0 / 0	0/0	1/1
11/28	Atlanta	0 / 1	0 / 0	0 / 0	0 / 0	0 / 1	0 / 2	0 / 0	0 / 0	0 / 0	0 / 0	0/0	0 / 0
12/05	at L.A. Rams	0 / 1	1/1	0/0	0 / 0	0/0	1/2	1/1	0/0	0/0	0/0	0/0	1/1
12/12	at Tennessee	0 / 0	0 / 0	0 / 0	0 / 0	1/2	1/2	0 / 0	0/0	0/0	0 / 0	0/0	0 / 0
12/19	Houston	0 / 1	0/0	0/0	0 / 0	2/2	2/3	0 / 0	0/0	0/0	0 / 0	0/0	0 / 0
12/26	at N.Y. Jets	1 / 2	1/1	0 / 0	0 / 0	0/0	2/3	1/1	1 / 2	1/1	0/0	0 / 1	3/5
01/02	at New England	0 / 0	0/0	0/0	0 / 0	0/0	0/0	0 / 0	0/0	0/0	0/0	0/0	0 / 0
01/09	Indianapolis	0 / 0	1/1	0 / 0	0 / 0	0 / 0	1/1	1/2	0 / 1	0 / 0	0 / 0	1/2	2 / 5
	TOTALS	4 / 11 36.4%	5 / 5 100.0%	0 / 1 0.0%	1 / 2 50.0%	8 / 12 66.7%	18 / 31 58.1%	8 / 10 80.0%	4 / 6 66.7%	1 / 1 100.0%	0 / 0 0.0%	1 / 4 25.0%	14 / 21 66.7%





### WEEK 1



#### 68,105 = NRG Stadium = Sep 12, 2021

Jacksonville Jaguars	0	7	7	7	_	21
Houston Texans	14	13	7	3	-	37

CORING DRIV	ES
-------------	----

TEAM	QTR	TIME	SCORING PLAY	XAL	HOU
Texans	1	06:39	M.Ingram 1 yd. run (J.Slye kick) (14-84, 7:02)	0	7
Texans	1	02:25	D.Johnson 7 yd. pass from Ty.Taylor (J.Slye kick) (5-55, 2:14)	0	14
Jaguars	2	12:20	C.Manhertz 22 yd. pass from T.Lawrence (J.Lambo kick) (11-75, 5:05)	7	14
Texans	2	08:07	J.Slye 40 yd. Field Goal (9-54, 4:13)	7	17
Texans	2	00:59	J.Slye 26 yd. Field Goal (5-0, 1:18)	7	20
Texans	2	00:08	D.Amendola 8 yd. pass from Ty.Taylor (J.Slye kick) (4-69, 0:29)	7	27
Texans	3	03:24	P.Lindsay 5 yd. run (J.Slye kick) (9-68, 4:44)	7	34
Jaguars	3	01:48	D.Chark 41 yd. pass from T.Lawrence (J.Lambo kick) (4-75, 1:36)	14	34
Texans	4	11:56	J.Slye 25 yd. Field Goal (7-62, 2:53)	14	37
Jaguars	4	00:05	M.Jones 4 yd. pass from T.Lawrence (J.Lambo kick) (12-85, 2:45)	21	37
		JACK	SONVILLE JAGUARS HOUSTON TEX	ANS	

JACKSONVILLE JAGUARS								
PASSING	ATT	СР	YDS	SK/YD	TD	LG	INT	RTG
Trevor Lawrence	51	28	332	1/13	3	41t	3	70.1
TOTAL	51	28	332	1/13	3	41T	3	70.1

RUSHING	ATT	YDS	AVG	LG	TD
Carlos Hyde	9	44	4.9	13	0
James Robinson	5	25	5.0	7	0
Laviska Shenault Jr.	1	9	9.0	9	0
Trevor Lawrence	1	-2	-2.0	-2	0
TOTAL	16	76	4.8	13	0
RECEIVING	NO	YDS	AVG	LG	TD
Laviska Shenault Jr.	7	50	7.1	14	0
James O'Shaughnessy	6	48	8.0	22	0

Marvin Jones Jr.	5	77	15.4	33	1
DJ Chark Jr.	3	86	28.7	41t	1
James Robinson	3	29	9.7	15	0
Carlos Hyde	2	14	7.0	9	0
Chris Manhertz	1	22	22.0	22t	1
Tyron Johnson	1	6	6.0	6	0
TOTAL	28	332	11.9	41T	3

TOP DEFENSE	тот	S0L0	AST	SCK	YDS	INT
Myles Jack	9	6	3	0.0	0.0	0
Malcom Brown	7	4	3	0.0	0.0	0
Damien Wilson	7	1	6	0.0	0.0	0

FIELD GOALS	FGM/FGA	PERCENT	RESULTS
Josh Lambo	0-1	0.0	55WL
TOTAL	0-1	0.0	

	,							
PASSING	ATT	CP	YDS	SK/YD	TD	LG	INT	RTG
Tyrod Taylor	33	21	291	1/2	2	52	0	112.1
TOTAL	33	21	291	1/2	2	52	0	112.1
RUSHING	/	ATT	Y	S	AVG		LG	TD
Mark Ingram II		26	5	35	3.3		11	1
Tyrod Taylor		4		40	10.0		29	0
Phillip Lindsay		8	:	25	3.1		8	1
David Johnson		3		10	3.3		5	0
TOTAL		41	16	50	3.9		29	2
RECEIVING		NO	YD	S	AVG		LG	TD
Brandin Cooks		5	13	2	26.4		52	0
Danny Amendola		5	3	4	6.8		8t	1
Pharaoh Brown		4	6	7	16.8		29	C

Danny Amenuola	J	54	0.0	01	
Pharaoh Brown	4	67	16.8	29	0
David Johnson	3	18	6.0	9	1
Chris Conley	2	27	13.5	17	0
Nico Collins	1	7	7.0	7	0
Rex Burkhead	1	6	6.0	6	0
TOTAL	21	291	13.9	52	2

TOP DEFENSE	тот	SOLO	AST	SCK	YDS	INT
Desmond King II	8	5	3	0.0	0.0	0
Zach Cunningham	7	3	4	0.0	0.0	0
Christian Kirksey	6	5	1	0.0	0.0	1

FIELD GOALS	FGM/FGA	PERCENT	RESULTS
Joey Slye	3-3	100.0	40G, 26G, 25G
TOTAL	3-3	100.0	

Team Statistics	Jaguars	Texans
First Downs	20	22
3rd-Down Eff. (Made/Att/Pct)	3/11/27%	12/21/57%
4th-Down Eff. (Made/Att/Pct)	1/1/100%	0/0/0%
Total Net Yards	395	449
Total Plays	68	75
Yards Per Play	5.8	6.0
Rushes/Net Yards	16/76	41/160
Net Passing	319	289
Pass Attempts/Completions	51/28	33/21
Had Intercepted	3	0
Sacked/Yards Lost	1/13	1/2
Punts/Average	6/49.5	6/44.3
Penalties/Yards	10/82	5/50
Fumbles/Lost	1/0	1/0
Possession Time	24:56	35:04





#### WEEK 2



#### 58,461 = TIAA Bank Field = Sep 19, 2021

Denver Broncos3	7	10	3 -	- 23
Jacksonville Jaguars7	0	0	6 -	- 13

	SCORING DRIVES								
TEAM	QTR	TIME	SCORING PLAY		DEN	JAX			
Jaguars	1	09:21	M.Jones 25 yd. pass from T.Lawrence (J.Lambo kick)	(11-83, 5:39)	0	7			
Broncos	1	00:26	B.McManus 32 yd. Field Goal (13-61, 8:55)		3	7			
Broncos	2	01:54	T.Patrick 12 yd. pass from T.Bridgewater (B.McManu	s kick) (8-80, 4:02)	10	7			
Broncos	3	12:35	N.Fant 14 yd. pass from T.Bridgewater (B.McManus I	ick) (4-75, 2:25)	17	7			
Broncos	3	01:04	B.McManus 46 yd. Field Goal (7-24, 3:19)		20	7			
Broncos	4	05:42	B.McManus 40 yd. Field Goal (9-72, 4:49)		23	7			
Jaguars	4	05:26	J.Agnew 102 yd. kickoff return (pass failed) (0-0, 0:16	)	23	13			
		JACK	SONVILLE JAGUARS	DENVER BRONCOS					

JACKSONVILLE JAGUARS											
PASSING	ATT	CP	YDS	SK/YD	TD	LG	INT	RTG			
Trevor Lawrence	33	14	118	1/4	1	25t	2	37.2			
TOTAL	33	14	118	1/4	1	25T	2	37.2			
RUSHING		ATT	YD	s	AVG	L	G	TD			
James Robinson		11	4	7	4.3	1	2	0			
Trevor Lawrence		2	2	1	10.5	1	1	0			
Carlos Hyde		2		7	3.5 6		6	0			
Laviska Shenault Jr.		1		0	0.0		0	0			
TOTAL	16		75		4.7	1	2	0			
RECEIVING		NO	YDS	5	AVG	L	G	TD			
Marvin Jones Jr.		6	55	5	9.2	25	it	1			
James Robinson		3	17	,	5.7	1	3	0			
Laviska Shenault Jr.		2	-3	3	-1.5		5	0			
James O'Shaughnessy		1	24		24.0	2	4	0			
DJ Chark Jr.		1	19	)	19.0	1	9	0			
Luke Farrell		1	6		6.0		6	0			
TOTAL		14	118	3	8.4	25	Т	1			

TOP DEFENSE	тот	S0L0	AST	SCK	YDS	INT
Andrew Wingard	8	5	3	1.0	1.0	0
Rayshawn Jenkins	6	6	0	0.0	0.0	0
Myles Jack	6	3	3	0.0	0.0	0

FIELD GOALS	FGM/FGA	PERCENT	RESULTS
Josh Lambo	0-2	0.0	52WR, 48WL
TOTAL	0-2	0.0	

PASSING	ATT	CP	YDS	SK/YD	TD	LG IN	T RTG
Teddy Bridgewater	34	26	328	3/26	2	55	0 125.6
TOTAL	34	26	328	3/26	2	55	0 125.6
RUSHING		ATT	Y	)S	AVG	LG	TD
Javonte Williams		13		64	4.9	16	0
Melvin Gordon III		13	:	31	2.4	8	0
Teddy Bridgewater		4		1	0.3	2	0
TOTAL		30		76	3.2	16	0
RECEIVING		NO	YD	S	AVG	LG	TD
Courtland Sutton		9	15	9	17.7	55	0
Noah Fant		4	3	3	8.3	14t	1
Albert Okwuegbunam		4	2	4	6.0	14	0
Tim Patrick		3	3	7	12.3	14	1
Melvin Gordon III		2	3	38 19.0		30	0
Kendall Hinton		1	15		15.0		0
Javonte Williams		1	1	0	10.0	10	0
Eric Saubert		1		7	7.0	7	0
KJ Hamler		1		5	5.0	5	0
TOTAL		26	32	8	12.6	55	2
TOP DEFENSE	TO	Г	SOL0	AST	SC	K YD	S INT
Kareem Jackson		6	4	2	0.	.0 0	.0 1
Justin Strnad		6	3	3	0.	.0 0	.0 0
Alexander Johnson		5	1	4	0.	.0 0	.0 0
FIELD GOALS		FGM/		PER	CENT		RESULTS
Brandon McManus			3-3		100.0	32	G, 46G, 40G
TOTAL			3-3		0.00		

Team Statistics	Broncos	Jaguars
First Downs	22	12
3rd-Down Eff. (Made/Att/Pct)	2/11/18%	4/11/36%
4th-Down Eff. (Made/Att/Pct)	2/2/100%	1/1/100%
Total Net Yards	398	189
Total Plays	67	50
Yards Per Play	5.9	3.8
Rushes/Net Yards	30/96	16/75
Net Passing	302	114
Pass Attempts/Completions	34/26	33/14
Had Intercepted	0	2
Sacked/Yards Lost	3/26	1/4
Punts/Average	4/45.0	4/56.8
Penalties/Yards	10/101	7/70
Fumbles/Lost	0/0	0/0
Possession Time	38:52	21:08





### WEEK 3



#### 58,012 = TIAA Bank Field = Sep 26, 2021

Arizona Cardinals7	0	17	7 —	31
Jacksonville Jaguars 0	13	6	0 —	19

	SCURING DRIVES									
TEAM	QTR	TIME	SCORING PLAY	ARI	JAX					
Cardinals	1	06:42	K.Murray 1 yd. run (M.Prater kick) (7-56, 3:22)	7	0					
Jaguars	2	00:21	D.Chark 12 yd. pass from T.Lawrence (J.Lambo kick) (9-	-74, 3:01) 7	7					
Jaguars	2	00:00	J.Agnew 109 yd. field goal return (kick failed, wl)	7	13					
Cardinals	3	07:38	M.Prater 34 yd. Field Goal (12-68, 4:47)	10	13					
Jaguars	3	03:33	J.Robinson 4 yd. run (kick failed, wr) (8-75, 4:05)	10	19					
Cardinals	3	01:21	J.Conner 4 yd. run (M.Prater kick) (5-75, 2:12)	17	19					
Cardinals	3	00:24	B.Murphy 29 yd. interception return (M.Prater kick)	24	19					
Cardinals	4	06:49	J.Conner 1 yd. run (M.Prater kick) (11-65, 6:52)	31	19					
		JACKSON	VILLE JAGUARS	ARIZONA CARDINALS						

DACCING

JACKSONVILLE JAGUARS										
PASSING	ATT	CP	YDS	SK/YD	TD	LG	INT	RTG		
Trevor Lawrence	34	22	219	3/17	1	25	2	68.1		
TOTAL	34	22	219	3/17	1	25	2	68.1		
IUTAL	J~+	~~	217	3/17		23	2			

RUSHING	ATT	YDS	AVG	LG	TD
James Robinson	15	88	5.9	21	1
Carlos Hyde	8	44	5.5	18	0
Trevor Lawrence	6	27	4.5	10	0
TOTAL	29	159	5.5	21	1

RECEIVING	NO	YDS	AVG	LG	TD
Marvin Jones Jr.	6	62	10.3	14	0
James Robinson	6	46	7.7	13	0
Laviska Shenault Jr.	4	48	12.0	20	0
DJ Chark Jr.	3	49	16.3	25	1
Jacob Hollister	2	15	7.5	9	0
Luke Farrell	1	-1	-1.0	-1	0
TOTAL	22	219	10.0	25	1

TOP DEFENSE	тот	S0L0	AST	SCK	YDS	INT
Myles Jack	10	6	4	0.0	0.0	0
Damien Wilson	9	6	3	0.0	0.0	0
Tyson Campbell	8	6	2	0.0	0.0	0
FIELD GOALS		FGM/FGA	F	ERCENT	F	RESULTS

FGM/FGA No Field Goals

PASSING	ALI	LP	TUS	SK/YD	Iυ	LG	INI	RIG
Kyler Murray	34	28	316	0/0	0	36	1	93.1
TOTAL	34	28	316	0/0	0	36	1	93.1
RUSHING		ATT	YD	S	AVG		LG	TD
James Conner		11	4	3	3.9		11	2
Chase Edmonds		11	2	6	2.4		7	0
Kyler Murray		7	1	9	2.7		9	1
Rondale Moore		1		3	3.0		3	0
TOTAL		30	9	1	3.0		11	3
RECEIVING		NO	YDS	5	AVG		LG	TD
Christian Kirk		7	104	i i	14.9		33	0
Chase Edmonds		7	49	7	7.0		12	0
A.J. Green		5	112	2	22.4		36	0
DeAndre Hopkins		3	21		7.0		8	0
Maxx Williams		3	19	7	6.3		7	0
Rondale Moore		2	1		0.5		3	0
James Conner		1	10	)	10.0		10	0
TOTAL		28	316	6	11.3	:	36	0
TOP DEFENSE	тс	т	SOLO	AST	SC	<	YDS	INT
Jordan Hicks		2	7	5	1.0		11.0	0
Jalen Thompson		7	4	3	0.0	)	0.0	0

VDC

ck /vn

TD 1.0 INF

baten mempeen			•	0.0	0.0	•
Marco Wilson	6	6	0	0.0	0.0	0
FIELD GOALS	FGM/FG	A	PER	CENT	RES	ULTS
Matt Prater	1.	-2		50.0	(68	3) 34G
TOTAL	1-	2		50.0		

Team Statistics	Cardinals	Jaguars
First Downs	23	20
3rd-Down Eff. (Made/Att/Pct)	1/9/11%	2/11/18%
4th-Down Eff. (Made/Att/Pct)	2/2/100%	1/1/100%
Total Net Yards	407	361
Total Plays	64	66
Yards Per Play	6.4	5.5
Rushes/Net Yards	30/91	29/159
Net Passing	316	202
Pass Attempts/Completions	34/28	34/22
Had Intercepted	1	2
Sacked/Yards Lost	0/0	3/17
Punts/Average	5/50.6	6/48.2
Penalties/Yards	7/58	4/40
Fumbles/Lost	1/0	4/2
Possession Time	32:54	27:06





#### WEEK 4



#### 63,198 Paul Brown Stadium Sep 30, 2021

Jacksonville Jaguars	7	7	0	7	_	21
Cincinnati Bengals	0	0	14	10	-	24

5

TEAM	QTR	TIME	SCORING PLAY	JAX	CIN
Jaguars	1	01:28	J.Robinson 6 yd. run (M.Wright kick) (8-67, 3:53)	7	0
Jaguars	2	04:45	T.Lawrence 7 yd. run (M.Wright kick) (12-80, 7:10)	14	0
Bengals	3	13:12	C.Uzomah 22 yd. pass from J.Burrow (E.McPherson kick) (4-69, 1:48)	14	7
Bengals	3	05:10	J.Mixon 1 yd. run (E.McPherson kick) (12-86, 6:29)	14	14
Jaguars	4	14:27	J.Robinson 4 yd. run (M.Wright kick) (11-77, 5:43)	21	14
Bengals	4	08:59	C.Uzomah 31 yd. pass from J.Burrow (E.McPherson kick) (10-75, 5:28)	21	21
Bengals	4	00:00	E.McPherson 35 yd. Field Goal (10-73, 5:33)	21	24

JACKSONVILLE JAGUARS										
PASSING	ATT	СР	YDS	SK/YD	TD	LG	INT	RTG		
Trevor Lawrence	24	17	204	1/2	0	52	0	96.5		
TOTAL	24	17	204	1/2	0	52	0	96.5		
RUSHING		ATT	YD	S	AVG		G	TD		
James Robinson		18	7	8	4.3		20	2		
Trevor Lawrence		8	3	6	4.5		11	1		
Jamal Agnew		1	1	1	11.0		11	0		
Laviska Shenault Jr.		1	1	1	11.0		11	0		
Dare Ogunbowale		2		3	1.5		2	0		
TOTAL		30	13	9	4.6	1	20	3		
RECEIVING		10	YDS	5	AVG	l	G	TD		
Laviska Shenault Jr.		6	99	7	16.5		52	0		
Marvin Jones Jr.		3	24	4	8.0	1	10	0		
Dan Arnold		2	29	7	14.5	1	17	0		
Jamal Agnew		1	27		27.0	2	27	0		
Tavon Austin		1		3	8.0		8	0		
Luke Farrell		1	5	7	7.0		7	0		
Chris Manhertz		1	5		7.0		7	0		
Jacob Hollister		1	Ę	-	5.0		5	0		
James Robinson		1	-2	2	-2.0		-2	0		
TOTAL		17	204	6	12.0	Ę	52	0		
TOP DEFENSE	T01		SOL0	AST	SCK		YDS	INT		
Tyson Campbell	ç	7	4	5	0.0		0.0	0		
Rayshawn Jenkins	5	7	3	4	0.0		0.0	0		
Myles Jack	2	7	2	5	0.0		0.0	0		
FIELD GOALS		FGM	/FGA	PE	RCENT		RE	SULTS		

No Field Goals

CINCINNATI BENGALS								
PASSING	ATT	СР	YDS	SK/YD	TD	LG	INT	RTG
Joe Burrow	32	25	348	1/6	2	44	0	132.8
TOTAL	32	25	348	1/6	2	44	0	132.8

RUSHING	ATT	YDS	AVG	LG	TD
Joe Mixon	16	67	4.2	11	1
Samaje Perine	3	7	2.3	4	0
Joe Burrow	3	4	1.3	4	0
TOTAL	22	78	3.5	11	1

RECEIVING	NO	YDS	AVG	LG	TD
Tyler Boyd	9	118	13.1	33	0
Ja'Marr Chase	6	77	12.8	44	0
C.J. Uzomah	5	95	19.0	31t	2
Trenton Irwin	1	25	25.0	25	0
Auden Tate	1	18	18.0	18	0
Samaje Perine	1	15	15.0	15	0
Joe Mixon	1	0	0.0	0	0
Mike D. Thomas	1	0	0.0	0	0
TOTAL	25	348	13.9	44	2

TOP DEFENSE	тот	SOLO	AST	SCK	YDS	INT
Logan Wilson	10	4	6	1.0	2.0	0
Germaine Pratt	9	5	4	0.0	0.0	0
Sam Hubbard	6	4	2	0.0	0.0	0

FIELD GOALS	FGM/FGA	PERCENT	RESULTS
Evan McPherson	1-2	50.0	43WL, 35G
TOTAL	1-2	50.0	

Team Statistics	Jaguars	Bengals
First Downs	21	21
3rd-Down Eff. (Made/Att/Pct)	6/12/50%	5/9/56%
4th-Down Eff. (Made/Att/Pct)	1/2/50%	0/0/0%
Total Net Yards	341	420
Total Plays	55	55
Yards Per Play	6.2	7.6
Rushes/Net Yards	30/139	22/78
Net Passing	202	342
Pass Attempts/Completions	24/17	32/25
Had Intercepted	0	0
Sacked/Yards Lost	1/2	1/6
Punts/Average	4/45.8	3/47.3
Penalties/Yards	2/10	6/38
Fumbles/Lost	1/0	0/0
Possession Time	28:45	31:15





### WEEK 5



#### 58,282 TIAA Bank Field Oct 10, 2021

Tennessee Titans	7	17	7	6	_	37
Jacksonville Jaguars	5	7	0	6	—	19

TEAM	QTR	TIME	SCORING PLAY		TEN	JAX
Titans	1	14:00	K.Byard 30 yd. fumble return (R.Bullock kick)		7	0
Jaguars	1	11:21	J.Robinson 1 yd. run (kick failed, hru) (5-75, 2:39)		7	6
Titans	2	14:56	D.Henry 1 yd. run (R.Bullock kick) (11-79, 4:50)		14	6
Jaguars	2	09:55	J.Hollister 1 yd. pass from T.Lawrence (M.Wright kick) (9-70, 5:01)		14	13
Titans	2	05:49	M.Pruitt 14 yd. pass from R.Tannehill (R.Bullock kick) (8-75, 4:06)		21	13
Titans	2	00:31	R.Bullock 34 yd. Field Goal (7-41, 1:51)		24	13
Titans	3	09:48	D.Henry 9 yd. run (R.Bullock kick) (11-75, 5:12)		31	13
Jaguars	4	13:50	T.Lawrence 4 yd. run (pass failed) (10-80, 4:46)		31	19
Titans	4	01:54	D.Henry 10 yd. run (kick failed, wr) (5-39, 2:02)		37	19
		JACK	SONVILLE JAGUARS	TENNESSEE TITANS		

PASSING

Ryan Tannehill TOTAL

JACKSUNVILLE JAGUARS								
PASSING	ATT	СР	YDS	SK/YD	TD	LG	INT	RTG
Trevor Lawrence	33	23	273	2/17	1	58	1	92.1
TOTAL	33	23	273	2/17	1	58	1	92.1

RUSHING	ATT	YDS	AVG	LG	TD
James Robinson	18	149	8.3	58	1
Trevor Lawrence	7	28	4.0	8	1
Carlos Hyde	5	13	2.6	7	0
Jamal Agnew	1	8	8.0	8	0
TOTAL	31	198	6.4	58	2

RECEIVING	NO	YDS	AVG	LG	TD
Dan Arnold	6	64	10.7	18	0
Jamal Agnew	6	41	6.8	8	0
Tavon Austin	5	54	10.8	22	0
Laviska Shenault Jr.	1	58	58.0	58	0
Marvin Jones Jr.	1	25	25.0	25	0
Dare Ogunbowale	1	19	19.0	19	0
Luke Farrell	1	13	13.0	13	0
Jacob Hollister	1	1	1.0	1t	1
James Robinson	1	-2	-2.0	-2	0
TOTAL	23	273	11.9	58	1

TOP DEFENSE	тот	S0L0	AST	SCK	YDS	INT
Josh Allen	7	5	2	0.5	0.0	0
DaVon Hamilton	7	4	3	0.0	0.0	0
Damien Wilson	6	4	2	0.0	0.0	0
FIELD GOALS		FGM/FGA		PERCENT		RESULTS
Matthew Wright		0-1		0.0		53CR
TOTAL		0-1		0.0		

RUSHING	ATT	YDS	AVG	LG	TD
Derrick Henry	29	130	4.5	15	3
Ryan Tannehill	3	21	7.0	8	0
Cameron Batson	2	15	7.5	11	0
Jeremy McNichols	1	9	9.0	9	0
Chester Rogers	1	9	9.0	9	0
TOTAL	36	184	5.1	15	3
RECEIVING	NO	YDS	AVG	LG	TD
Marcus Johnson	3	52	17.3	22	0
A.J. Brown	3	38	12.7	22	0
Anthony Firkser	3	33	11.0	14	0
Jeremy McNichols	2	26	13.0	25	0
Chester Rogers	1	26	26.0	26	0
MyCole Pruitt	1	14	14.0	14t	1
Josh Reynolds	1	8	8.0	8	0
TOTAL	14	197	14.1	26	1

СР

22 14 197 22 14 197

YDS

SK/YD

3/13 3/13

INT

TD LG

1 26 1 26

RTG

0 107.6 0 107.6

ATT

TOP DEFENSE	тот	SOLO	AST	SCK	YDS	INT
David Long Jr.	12	10	2	0.0	0.0	0
Kevin Byard	11	8	3	0.0	0.0	1
Dane Cruikshank	7	6	1	0.0	0.0	0
FIELD GOALS		FGM/FGA		PERCENT		RESULTS
Randy Bullock		1-1		100.0		34G
TOTAL		1-1		100.0		

Team Statistics	Titans	Jaguars
First Downs	23	24
3rd-Down Eff. (Made/Att/Pct)	5/11/45%	3/10/30%
4th-Down Eff. (Made/Att/Pct)	1/1/100%	1/3/33%
Total Net Yards	368	454
Total Plays	61	66
Yards Per Play	6.0	6.9
Rushes/Net Yards	36/184	31/198
Net Passing	184	256
Pass Attempts/Completions	22/14	33/23
Had Intercepted	0	1
Sacked/Yards Lost	3/13	2/17
Punts/Average	4/42.5	2/40.0
Penalties/Yards	7/44	4/33
Fumbles/Lost	0/0	1/1
Possession Time	31:30	28:30





#### WEEK 6



#### 60,784 Tottenham Hotspur Stadium Oct 17, 2021

Miami Dolphins	7	6	0	7	_	20
Jacksonville Jaguars	3	7	7	6	-	23

SCORING DRIVES
----------------

TEAM	QTR	TIME	SCORING PLAY		MIA	JAX
Dolphins	1	07:45	J.Waddle 6 yd. pass from T.Tagovailoa (J.Sanders	kick) (13-75, 7:15)	7	0
Jaguars	1	03:49	M.Wright 40 yd. Field Goal (8-56, 3:56)		7	3
Dolphins	2	14:15	J.Sanders 33 yd. Field Goal (9-66, 4:34)		10	3
Dolphins	2	05:38	J.Sanders 24 yd. Field Goal (8-32, 3:11)		13	3
Jaguars	2	00:40	M.Jones 28 yd. pass from T.Lawrence (M.Wright k	M.Jones 28 vd. pass from T.Lawrence (M.Wright kick) (6-49, 1:05)		10
Jaguars	3	12:29	J.Robinson 1 yd. run (M.Wright kick) (5-75, 2:31)		13	17
Dolphins	4	10:22	J.Waddle 2 yd. pass from T.Tagovailoa (J.Sanders	kick) (7-91, 3:53)	20	17
Jaguars	4	03:40	M.Wright 54 yd. Field Goal (9-44, 2:59)		20	20
Jaguars	4	00:00	M.Wright 53 yd. Field Goal (5-11, 1:42)		20	23
		JACKSO	NVILLE JAGUARS	MIAMI DOLPHINS		

PASSING

TOTAL

RUSHING

Tua Tagovailoa

Jacoby Brissett

Malcolm Brown

Salvon Ahmed

Tua Tagovailoa

Myles Gaskin

RECEIVING

lavlen Waddle

TOTAL

JALKSUNVILLE JABUAKS								
PASSING	ATT	СР	YDS	SK/YD	TD	LG	INT	RTG
Trevor Lawrence	41	25	319	2/7	1	29	0	93.4
TOTAL	41	25	319	2/7	1	29	0	93.4

RUSHING	ATT	YDS	AVG	LG	TD
James Robinson	17	73	4.3	24	1
Trevor Lawrence	2	11	5.5	12	0
TOTAL	19	84	4.4	24	1

RECEIVING	NO	YDS	AVG	LG	TD
Marvin Jones Jr.	7	100	14.3	28t	1
Laviska Shenault Jr.	6	54	9.0	12	0
Jamal Agnew	5	78	15.6	29	0
James Robinson	3	28	9.3	11	0
Dan Arnold	2	27	13.5	19	0
Luke Farrell	1	21	21.0	21	0
Chris Manhertz	1	11	11.0	11	0
TOTAL	25	319	12.8	29	1

TOP DEFENSE	тот	SOL0	AST	SCK	YDS	INT
Damien Wilson	12	9	3	0.0	0.0	0
Rayshawn Jenkins	9	6	3	0.0	0.0	0
Andrew Wingard	7	5	2	0.0	0.0	0
FIELD GOALS	F	GM/FGA	PER	CENT	R	ESULTS
Matthew Wright		3-3		100.0		54G, 53G
TOTAL		3-3		100.0		

	FCM		DEDOEN	T	Dis	CILLTC
Jevon Holland	6	4	2	0.0	0.0	0
Andrew Van Ginkel	6	5	1	0.0	0.0	0
Jerome Baker	8	5	3	0.0	0.0	0
TOP DEFENSE	тот	SOL0	AST	SCK	YDS	INT
TOTAL	34	354	10	).4	32	2
Malcolm Brown	1	/		7.0	7	0
Cethan Carter	1	8		3.0	8	0
Salvon Ahmed	1	15		5.0	15	C
Myles Gaskin	2	5		2.5	5	C
Albert Wilson	2	14		7.0	12	C
Mack Hollins	4	61		5.3	20	C
Durham Smythe	5	59		1.8	25	C
Mike Gesicki	8	115	14	4.4	32	(
Jaylen wadule	10	70		.0	14	

ATT СР YDS

47 33 329

1

48 34 354

1

ATT

5

7

3

5

20

NO

10

25

YDS

24

22

22

9

77

YDS

70

SK/YD

0/0

0/0

0/0

LG

32

INT

1

0 118.8

LG

16

5

8

4

16

LG

14

TD

2

2 32

AVG

4.8

3.1

7.3

1.8

3.9

AVG

70

0 25 RTG

95.1

97.0 1

TD

0

0

0

0

0

TD

2

2-3	66.7	33G, 24G, 58WL
2-3	66.0	

Team Statistics	Dolphins	Jaguars
First Downs	23	21
3rd-Down Eff. (Made/Att/Pct)	9/17/53%	3/12/25%
4th-Down Eff. (Made/Att/Pct)	1/2/50%	2/3/67%
Total Net Yards	431	396
Total Plays	68	62
Yards Per Play	6.3	6.4
Rushes/Net Yards	20/77	19/84
Net Passing	354	312
Pass Attempts/Completions	48/34	41/25
Had Intercepted	1	0
Sacked/Yards Lost	0/0	2/7
Punts/Average	4/39.5	4/38.0
Penalties/Yards	7/55	8/54
Fumbles/Lost	1/0	1/1
Possession Time	32:40	27:20





#### WEEK 8



#### 67,243 Lumen Field Oct 31, 2021



Jacksonville Jaguars	0	0	0	7	_	7
Seattle Seahawks	7	10	7	7	—	31

			SCOL	ING DRIVES		
TEAM	QTR	TIME	SCORING PLAY		JAX	SEA
Seahawks	1	04:19	G.Smith 1 yd. run (J.Myers kick) (10-80, 5:09)		0	7
Seahawks	2	09:24	D.Metcalf 16 yd. pass from G.Smith (J.Myers kic	() (8-73, 4:06)	0	14
Seahawks	2	00:06	J.Myers 31 yd. Field Goal (12-47, 6:00)		0	17
Seahawks	3	08:09	D.Metcalf 5 yd. pass from G.Smith (J.Myers kick	(8-62, 3:42)	0	24
Jaguars	4	01:49	J. Agnew: 9-yard pass from T. Lawrence (M. Wr	ght kick) (15-80, 4:51)	7	24
Seahawks	4	01:43	T. Homer: 44-yard run (J. Myers kick)		7	31
		JACKSON	VILLE JAGUARS	SEATTLE SEAHAWK	S	

PASSING	ATT	СР	YDS	SK/YD	TD	LG	INT	RTG
Trevor Lawrence	54	32	238	1/11	1	17	1	68.3
TOTAL	54	32	238	1/11	1	17	1	68.3
RUSHING		ATT	YD	S	AVG		LG	TD
Carlos Hyde		9	3	32	3.6		7	0
James Robinson		4	2	22	5.5		14	0
Trevor Lawrence		3	1	1	3.7		8	0
Dare Ogunbowale		2		9	4.5		5	0
Laviska Shenault Jr.		1		8	8.0		8	0
TOTAL		19	8	2	4.3		14	0

RECEIVING	NO	YDS	A	/G	LG	TD
Dan Arnold	8	68	8	3.5	11	0
Carlos Hyde	6	40	ė	5.7	9	0
Jamal Agnew	6	38	6	.3	9t	1
Marvin Jones Jr.	5	35	5	.0	13	0
Laviska Shenault Jr.	2	13	ł	5.5	7	0
James Robinson	1	17	17	.0	17	0
Tyron Johnson	1	10	10	0.0	10	0
Dare Ogunbowale	1	9	ç	2.0	9	0
Tavon Austin	1	5	Ę	5.0	5	0
Luke Farrell	1	3	3	3.0	3	0
TOTAL	32	238	7	.4	17	1
TOP DEFENSE	тот	SOL0	AST	SCK	YDS	INT
Myles Jack	8	5	3	0.0	0.0	0
Damien Wilson	7	4	3	0.0	0.0	0
Josh Allen	6	5	1	2.0	24.0	0

PERCENT

FGM/FGA No Field Goals

PASSING	ATT	СР	YDS	SK/YD	TD	LG	INT	RTG
Geno Smith	24	20	195	3/35	2	28	0	128.3
TOTAL	24	20	195	3/35	2	28	0	128.3
RUSHING		ATT	V	)S	AVC		LG	TD
					AVG			TD
Alex Collins		10		44	4.4		12	0
Travis Homer		4		9	2.3		7	0
Geno Smith		2		8	4.0		7	1
Rashaad Penny		7		7	1.0		5	0
DeeJay Dallas		1		6	6.0		6	0
Gerald Everett		1		-5	-5.0		-5	0
TOTAL		25		69	2.8		12	1
RECEIVING		NO	YD	s	AVG		LG	TD
Tyler Lockett		12	14	2	11.8		28	0
DK Metcalf		6	4	3	7.2		16t	2
Gerald Everett		1		7	7.0		7	0
Travis Homer		1		3	3.0		3	0
TOTAL		20	19	5	9.8		28	2

TOP DEFENSE	тот	SOLO	AST	SCK	YDS	INT
Bobby Wagner	14	7	7	0.0	0.0	0
Jamal Adams	10	5	5	0.0	0.0	0
Ugo Amadi	9	8	1	0.0	0.0	0
FIELD GOALS		FGM/FGA		PERCENT	;	RESULTS
Jason Myers		1-1		100.0		31G
TOTAL		1-1		100.0		

Team Statistics	Jaguars	Seahawks
First Downs	20	17
3rd-Down Eff. (Made/Att/Pct)	5/14/36%	3/10/30%
4th-Down Eff. (Made/Att/Pct)	1/4/25%	1/1/100%
Total Net Yards	309	229
Total Plays	74	52
Yards Per Play	4.2	4.4
Rushes/Net Yards	19/82	25/69
Net Passing	227	160
Pass Attempts/Completions	54/32	24/20
Had Intercepted	1	0
Sacked/Yards Lost	1/11	3/35
Punts/Average	4/48.8	5/45.2
Penalties/Yards	12/93	5/40
Fumbles/Lost	0/0	0/0
Possession Time	31:29	28:31

RESULTS



FIELD GOALS



#### WEEK 9



#### 63,110 = TIAA Bank Field = Nov 7, 2021

Buffalo Bills	. 3	3	0	0	_	6
Jacksonville Jaguars	. 3	3	0	3	-	9

SCORING DRIVES

									SCOKINI	I UKIVES						
TEAM	QTR		TIME	S	CORING	PLAY									BUF	JAX
Jaguars	1		08:57	М	.Wright 3	39 yd. F	ield Go	oal (12-	54, 6:03)						0	3
Bills	1		03:54		Bass 24										3	3
Bills	2		10:59		Bass 41										6	3
Jaguars	2		05:30						38, 5:29)						6	6
Jaguars	4	1	12:10	М	.Wright 2	21 yd. F	ield Go	oal (10-	27, 4:45)						6	9
	JA	CKSO	NVILLI	E JAGUA	RS						BUFFA	LO BILLS				
PASSING		ATT	СР	YDS	SK/YD	TD	LG	INT	RTG	PASSING	ATT C	P YDS	SK/YD	TD	LG INT	RT
Trevor Lawrence		26	15	118	2/12	0	23	0	69.1	Josh Allen	47 3	31 264	4/35	0	28 2	. 62.
C.J. Beathard		2	2	33	0/0	0	28	0	118.8	TOTAL	47 3	1 264	4/35	0	28 2	62.
TOTAL		28	17	151	2/12	0	28	0	75.1							
RUSHING		А	TT	YDS	;	AVG		LG	TD	RUSHING	ATT	YDS	-	AVG	LG	Т
Carlos Hyde			21	67		3.2		15	0	Josh Allen	5			10.0	22	
Jamal Agnew			1	11		11.0		11	0	Devin Singletary	6			2.7	5	
Trevor Lawrence			3	4		1.3		3	0	Zack Moss	3			2.0	7	
Dare Ogunbowale			1	1		1.0		1	0	TOTAL	14			5.1	22	
Laviska Shenault Jr.			1	-4	4	-4.0		-4	0							
TOTAL			27	79		2.9		15	0							
RECEIVING		N	10	YDS		AVG		LG	TD	RECEIVING	NO	YDS		AVG	LG	Т
Dan Arnold			4	60		15.0		28	0	Cole Beasley	8	33		4.1	9	
Laviska Shenault Jr.			4	24		6.0		9	0	Devin Singletary	7	43		6.1	14	
Jamal Agnew			3	27		9.0		23	0	Stefon Diggs	6	85		14.2	28	
Marvin Jones Jr.			3	21		7.0		12	0	Emmanuel Sanders	4	65		16.3	22	
Chris Manhertz			1	9		9.0		9	0	Zack Moss	2	18		9.0	13	
Carlos Hyde			1	6		6.0		6	0	Isaiah McKenzie	2	10		5.0	9	
Dare Ogunbowale			1	4		4.0		4	0	Tommy Sweeney	2	10		5.0	7	
TOTAL		1	17	151		8.9		28	0	TOTAL	31	264		8.5	28	
TOP DEFENSE		тот		SOL0	AST	SC	ĸ	YDS	INT	TOP DEFENSE	тот	SOLO	AST	SCK	YDS	IN
Josh Allen		8		8	0	1.	0	10.0	1	Tremaine Edmunds	8	3	5	0.0	0.0	
Rudy Ford		7		6	1	0.	0	0.0	1	Levi Wallace	7	6	1	0.0	0.0	
Myles Jack		7		5	2	0.	0	0.0	0	Siran Neal	6	4	2	0.0	0.0	
FIELD GOALS		FG	M/FG/	A F	PERCENT			RI	SULTS	FIELD GOALS	FC	GM/FGA	PI	RCENT	F	RESULT
Matthew Wright			3-	4	75.0	1	39G, 5	5G, 42V	VL, 21G	Tyler Bass		2-2		100.0	:	24G, 41
TOTAL			3-	4	75.0	l .				TOTAL		2-2		100.0		
				Team	Stati	stics				Bills	Jaguars					
				First Do						17	16					
				3rd-Dov		Ando //	++ /D~	e)		6/15/40%	2/13/15%					
				4th-Dow	•					0/1/0%	2/13/13/8					
							/PCl	J								
				Total Ne						301	218					
				Total Pl						65	57					
				Yards P						4.6	3.8					
				Rushes,		ds				14/72	27/79					
				Net Pas						229	139					
				-							20/17					
				Pass At			etions			47/31	28/17					
				Had Inte	ercepted		etions			2	0					
				Had Inte Sacked/	ercepted Yards L		etions			2 4/35	0 2/12					
				Had Inte Sacked/ Punts/A	ercepted Yards L Average	.ost	etions			2 4/35 3/49.3	0 2/12 4/45.0					
				Had Inte Sacked/	ercepted Yards L Average	.ost	etions			2 4/35	0 2/12					
				Had Inte Sacked/ Punts/A	ercepted Yards L Verage s/Yards	.ost	etions			2 4/35 3/49.3	0 2/12 4/45.0					





### WEEK 10





Jacksonville Jaguars	3	0	8 -	- 17
Indianapolis Colts 17	3	0	3 -	- 23

	CN	R	N	F	Π	RI	V	ES	

QTR	TIME	SCORING PLAY	JAX	IND
1	09:57	M.Badgley 24 yd. Field Goal (10-63, 5:03)	0	3
1	08:23	E.Speed 12 yd. return of blocked punt (M.Badgley kick)	0	10
1	02:48	J.Taylor 4 yd. run (M.Badgley kick) (8-53, 4:07)	0	17
1	01:03	J.Agnew 66 yd. run (kick failed, wr) (4-78, 1:45)	6	17
2	01:43	M.Badgley 29 yd. Field Goal (9-71, 3:39)	6	20
2	00:00	M.Wright 56 yd. Field Goal (6-32, 0:36)	9	20
4	10:34	J.Robinson 1 yd. run (T.Lawrence-D.Arnold pass) (10-65, 5:10)	17	20
4	02:22	M.Badgley 37 yd. Field Goal (11-64, 5:06)	17	23
	1 1 1 2 2 4	1         09:57           1         08:23           1         02:48           1         01:03           2         01:43           2         00:00           4         10:34	1         09:57         M.Badgley 24 yd. Field Goal (10-63, 5:03)           1         08:23         E.Speed 12 yd. return of blocked punt (M.Badgley kick)           1         02:48         J.Taylor 4 yd. run (M.Badgley kick) (8-53, 4:07)           1         01:03         J.Agnew 66 yd. run (kick failed, wr) (4-78, 1:45)           2         01:43         M.Badgley 29 yd. Field Goal (0-71, 3:39)           2         00:00         M.Wright 56 yd. Field Goal (6-32, 0:36)           4         10:34         J.Robinson 1 yd. run (T.Lawrence-D.Arnold pass) (10-65, 5:10)	1         09:57         M.Badgley 24 yd. Field Goal (10-63, 5:03)         0           1         08:23         E.Speed 12 yd. return of blocked punt (M.Badgley kick)         0           1         02:48         J.Taylor 4 yd. run (M.Badgley kick) (8-53, 4:07)         0           1         01:03         J.Agnew 66 yd. run (M.Eadgley kick) (8-53, 4:07)         0           1         01:03         J.Agnew 66 yd. run (kick failed, wr) (4-78, 1:45)         6           2         01:43         M.Badgley 29 yd. Field Goal (9-71, 3:39)         6           2         00:00         M.Wright 56 yd. Field Goal (6-32, 0:36)         9           4         10:34         J.Robinson 1 yd. run (T.Lawrence-D.Arnold pass) (10-65, 5:10)         17

	JACKSO	NVILL	E JAGU	ARS				
PASSING	ATT	СР	YDS	SK/YD	TD	LG	INT	RTG
Trevor Lawrence	35	16	162	3/10	0	24	0	59.5
TOTAL	35	16	162	3/10	0	24	0	59.5

RUSHING	ATT	YDS	AVG	LG	TD
Jamal Agnew	3	79	26.3	66t	1
James Robinson	12	57	4.8	18	1
Trevor Lawrence	5	33	6.6	12	0
Laviska Shenault Jr.	2	6	3.0	5	0
Carlos Hyde	2	4	2.0	5	0
TOTAL	24	179	7.5	66T	2
RECEIVING	NO	YDS	AVG	LG	TD
Dan Arnold	5	67	13.4	24	0
James Robinson	4	27	6.8	9	0
Laviska Shenault Jr.	3	15	5.0	6	0
Marvin Jones Jr.	2	35	17.5	23	0
Laquon Treadwell	1	18	18.0	18	0
Carlos Hyde	1	0	0.0	0	0
TOTAL	16	162	10.1	24	0

TOP DEFENSE	тот	SOL0	AST	SCK	YDS	INT		
Malcom Brown	6	4	2	0.0	0.0	0		
Rayshawn Jenkins	6	4	2	0.0	0.0	0		
Tyson Campbell	5	4	1	0.0	0.0	0		
FIELD GOALS		FGM/FGA	Р	ERCENT		RESULTS		

FIELD GUALS	FGM/FGA	PERCENT	RESULTS
Matthew Wright	1-2	50.0	56G, 51WR
TOTAL	1-2	50.0	

Team Statistics	Jaguars	Colts
First Downs	15	15
3rd-Down Eff. (Made/Att/Pct)	5/15/33%	4/15/27%
4th-Down Eff. (Made/Att/Pct)	0/0/0%	0/0/0%
Total Net Yards	331	295
Total Plays	62	62
Yards Per Play	5.3	4.8
Rushes/Net Yards	24/179	27/127
Net Passing	152	168
Pass Attempts/Completions	35/16	34/22
Had Intercepted	0	0
Sacked/Yards Lost	3/10	1/12
Punts/Average	8/41.5	7/45.6
Penalties/Yards	8/79	7/47
Fumbles/Lost	2/1	0/0
Possession Time	27:44	32:16

INDIANAPOLIS COLTS									
PASSING	ATT	СР	YDS	SK/YD	TD	LG	INT	RTG	
Carson Wentz	34	22	180	1/12	0	27	0	78.1	
TOTAL	34	22	180	1/12	0	27	0	78.1	

ATT	YDS	AVG	LG	TD
21	116	5.5	34	1
2	12	6.0	9	0
4	-1	-0.3	2	0
27	127	4.7	34	1
	21 2 4	21 116 2 12 4 -1	21 116 5.5 2 12 6.0 4 -1 -0.3	21 116 5.5 34 2 12 6.0 9 4 -1 -0.3 2

RECEIVING	NO	YDS	AVG	LG	TD
Jonathan Taylor	6	10	1.7	6	0
Michael Pittman Jr.	5	71	14.2	27	0
Jack Doyle	3	31	10.3	12	0
Nyheim Hines	2	17	8.5	10	0
Zach Pascal	2	9	4.5	12	0
Ashton Dulin	1	16	16.0	16	0
Kylen Granson	1	15	15.0	15	0
Mo Alie-Cox	1	6	6.0	6	0
T.Y. Hilton	1	5	5.0	5	0
ΤΟΤΛΙ	22	190	8.2	27	0

TOP DEFENSE	тот	S0L0	AST	SCK	YDS	INT	
Andrew Sendejo	7	6	1	0.0	0.0	0	
Bobby Okereke	7	5	2	0.0	0.0	0	
Shaquille Leonard	6	4	2	0.0	0.0	0	
	FCI		DEDC	ENT	PE	сни те	

FIELD GOALS	FGM/FGA	PERCENT	RESULTS
Michael Badgley	3-3	100.0	24G, 29G, 37G
TOTAL	3-3	100.0	

**F** 



### WEEK 11



#### 60,268 = TIAA Bank Field = Nov 21, 2021

San Francisco 49ers	3	17	7	3	_	30
Jacksonville Jaguars	0	3	0	7	-	10

									SCORIN	G DRIVES							
TEAM	QTR	TIME	SCO		AY											SF	JAX
49ers	1	01:55	R.G	ould 20 yc	d. Field G	Goal (20	)-87,13:0	15)								3	0
49ers	2	11:24	D.Sa	amuel 25	yd. run (	R.Goulo	d kick) ('	7-80, 3	3:56)							10	0
49ers	2	08:25	B.Ai	iyuk 6 yd.	pass fro	m J.Ga	roppolo	(R.Go	uld kick) (7	/-35, 2:51)						17	0
Jaguars	2	01:53		Vright 30 y												17	3
49ers	2	00:00		ould 48 yc												20	3
49ers	3	08:49							uld kick) (1	1-77, 5:45)						27	3
49ers	4	05:33		ould 45 yc												30	3
Jaguars	4	03:04	J.Ro	obinson 1	yd. run l	(M.Wrig	ght kick)	(8-75	, 2:29)							30	10
		JACKSO	INVILL	E JAGUA	RS						SAN FR	ANCI	SCO 49E	RS			
PASSING		ATT	СР		SK/YD	TD	LG	INT	RTG	PASSING	ATT	CP				LG INT	RTG
Trevor Lawren	ice	25	16	158	3/12	0	22	0	81.8	Jimmy Garoppolo	22	16	176	2/14		34 0	126.3
TOTAL		25	16	158	3/12	0	22	0	81.8	TOTAL	22	16	176	2/14	2	34 0	126.3
RUSHING			ATT	YDS	;	AVG	1	.G	TD	RUSHING		ATT	YDS		AVG	LG	TD
James Robinso	n		12	29	)	2.4		7	1	Deebo Samuel		8	79		9.9	25t	1
Trevor Lawren			3	23		7.7		0	0	Jeff Wilson Jr.		19	50		2.6	11	0
Jamal Agnew			1	2	2	2.0		2	0	Trey Sermon		10	32		3.2	12	0
TOTAL			16	54		3.4	1	0	1	Jimmy Garoppolo		2	6		3.0	3	0
										Trey Lance		3	4		1.3	7	0
										TOTAL		42	171		4.1	25T	1
RECEIVING			NO	YDS		AVG	L	G	TD	RECEIVING		NO	YDS		AVG	LG	TD
Laviska Shenau	ult Jr.		5	50		10.0	1	6	0	Brandon Aiyuk		7	85		12.1	34	1
Marvin Jones J			4	52		13.0		2	0	George Kittle		4	34		8.5	13	1
Jamal Agnew			3	18		6.0		8	0	Trey Sermon		1	23		23.0	23	0
James Robinso	n		2	9		4.5		6	0	Deebo Samuel		1	15		15.0	15	0
Tavon Austin			1	18		18.0	1	8	0	Jeff Wilson Jr.		1	8		8.0	8	0
Laguon Treadw	vell		1	11		11.0	1	1	0	Kyle Juszczyk		1	7		7.0	7	0
TOTAL			16	158		9.9	2	2	0	Jauan Jennings		1	4		4.0	4	0
										TOTAL		16	176		11.0	34	2
TOP DEFENSE		т0	Г	SOLO	AST	SC	K )	/DS	INT	TOP DEFENSE	то	т	SOL0	AST	SCK	YDS	INT
Myles Jack		12	2	5	7	0.	0	0.0	0	Fred Warner		7	4	3	0.0	0.0	0
Josh Allen		10	0	4	6	0.	0	0.0	0	Jimmie Ward		5	2	3	0.0	0.0	0
Damien Wilson	1	٤	В	4	4	1.	0	6.0	0	Ambry Thomas		4	4	0	0.0	0.0	0
FIELD GOALS			FGM,	/FGA	PI	RCENT	I	R	SULTS	FIELD GOALS		FGM/	FGA	PER	ENT	R	ESULTS
Matthew Wrigh	nt			1-1		100.0	)		30G	Robbie Gould			3-3		00.0	20G, 4	48G, 45G
TOTAL				1-1		100.0	)			TOTAL			3-3	1	00.0		
				Team	Stati	stirs	:			49ers	Jaguar	~s					
				First Do						25	-	14					
				3rd-Dow		/ade//	Att/Pct)			6/12/50%	5/11/45						
				4th-Dow						1/1/100%	1/1/100						
				Total Ne		idue/P	/)			333		00					
				Total Pla						555		44					
				Yards P		ala				5.0		4.5					
				Rushes/		ds				42/171	16/						
				Net Pase		_				162		46					
				Pass Att			etions			22/16	25/						
				Had Inte						0		0					
				Sacked/		.ost				2/14		12					
				Punts/A						2/44.0	4/48						
				Donaltio	c /Varde					1/12	0/	54					

1/12 1/0

38:22

8/56

2/2

21:38



Penalties/Yards Fumbles/Lost

Possession Time



### **WEEK 12**



#### 60,031 = TIAA Bank Field = Nov 28, 2021

Atlanta Falcons	7	7	7	0	_	21
Jacksonville Jaguars	0	3	8	3	-	14

S	CI	R	NG	DR	VES
---	----	---	----	----	-----

TEAM	QTR	TIME	SCORING PLAY	ATL	JAX
Falcons	1	00:38	C.Patterson 7 yd. run (Y.Koo kick) (9-81, 5:17)	7	0
Falcons	2	06:40	C.Patterson 12 yd. run (Y.Koo kick) (4-29, 1:04)	14	0
Jaguars	2	00:45	M.Wright 22 yd. Field Goal (14-70, 5:55)	14	3
Falcons	3	07:47	R.Gage 12 yd. pass from M.Ryan (Y.Koo kick) (9-88, 5:01)	21	3
Jaguars	3	00:22	T.Austin 7 yd. pass from T.Lawrence (T.Lawrence-J.O'Shaughnessy pass) (9-72, 3:44)	21	11
Jaguars	4	06:28	M.Wright 34 yd. Field Goal (14-74, 6:29)	21	14
		IAC			

	JAUKOU	NVILL	L JAUU	ANO				
PASSING	ATT	СР	YDS	SK/YD	TD	LG	INT	RTG
Trevor Lawrence	42	23	228	1/12	1	26	1	68.4
TOTAL	42	23	228	1/12	1	26	1	68.4
RUSHING	1	<b>ATT</b>	YD	S	AVG		LG	TD
James Robinson		17	2	86	51		12	0

James Robinson	17	86	5.1	IZ	U
Trevor Lawrence	5	39	7.8	10	0
Carlos Hyde	6	16	2.7	8	0
TOTAL	28	141	5.0	12	0

RECEIVING	NO	YDS	AVG	LG	TD
Laviska Shenault Jr.	5	33	6.6	24	0
Laquon Treadwell	4	53	13.3	20	0
Marvin Jones Jr.	4	43	10.8	21	0
James O'Shaughnessy	3	29	9.7	21	0
James Robinson	3	29	9.7	26	0
Tavon Austin	2	21	10.5	14	1
Chris Manhertz	1	11	11.0	11	0
Dan Arnold	1	9	9.0	9	0
TOTAL	23	228	9.9	26	1

					INT
8	4	4	0.0	0.0	0
6	5	1	0.0	0.0	0
6	3	3	0.0	0.0	0
	8 6 6	8 4 6 5 6 3	8         4         4           6         5         1           6         3         3	6 5 1 0.0	6 5 1 0.0 0.0

FIELD GOALS	FGM/FGA	PERCENT	RESULTS
Matthew Wright	2-2	100.0	22G, 34G
TOTAL	2-2	100.0	

	ATLA	NTA F	ALCONS	S				
PASSING	ATT	СР	YDS	SK/YD	TD	LG	INT	RTG
Matt Ryan	29	19	190	1/7	1	20	1	81.1
TOTAL	29	19	190	1/7	1	20	1	81.1
RUSHING		ATT	YD	S	AVG	l	G	TD
Cordarrelle Patterson		16	10	18	6.8	2	27	2
Wayne Gallman		4	1	9	4.8	1	5	0
Mike Davis		5	1	6	3.2		6	0
Matt Ryan		4		6	1.5		7	0
TOTAL		29	14	9	5.1	2	27	2
RECEIVING		NO	YDS	s	AVG	I	G	TD
Russell Gage		6	62	2	10.3	1	5	1
Mike Davis		3	2	5	8.3	1	8	0
Cordarrelle Patterson		2	27		13.5	2	20	0
Kyle Pitts		2	20	6	13.0		9	0
Tajae Sharpe		2	22	2	11.0	1	3	0
Keith Smith		2	10	6	8.0	1	0	0
Parker Hesse		1		7	7.0		7	0
Olamide Zaccheaus		1	ļ	5	5.0		5	0
TOTAL		19	190	D	10.0	2	0	1
TOP DEFENSE	т0		SOL0	AST	SCK		/DS	INT
Mykal Walker	1	1	6	5	0.0		0.0	0
Foyesade Oluokun	10	)	5	5	0.0		0.0	0
Adetokunbo Ogundeji	0	7	5	4	0.0		0.0	0
FIELD GOALS FGM/FGA PERCENT No Field Goals							RE	SULTS

Team Statistics	Falcons	Jaguars
First Downs	21	20
3rd-Down Eff. (Made/Att/Pct)	5/12/42%	9/16/56%
4th-Down Eff. (Made/Att/Pct)	0/0/0%	0/2/0%
Total Net Yards	332	357
Total Plays	59	71
Yards Per Play	5.6	5.0
Rushes/Net Yards	29/149	28/141
Net Passing	183	216
Pass Attempts/Completions	29/19	42/23
Had Intercepted	1	1
Sacked/Yards Lost	1/7	1/12
Punts/Average	5/44.8	3/43.3
Penalties/Yards	5/26	6/43
Fumbles/Lost	0/0	3/1
Possession Time	30:52	29:08





### WEEK 13



#### 70,801 = SoFi Stadium = Dec 5, 2021

Jacksonville Jaguars	0	7	0	0	_	7
Los Angeles Rams 1	0	6	14	7	-	37

								SCORI	NG DRIVES							
TEAM	QTR	TIME	SCOR	ING PLAY											JAX	LAR
Rams	1	12:20	M.Gay	/ 40 yd. Fie	ld Goal	(6-12, 2	2:40)								0	3
Rams	1	10:25	S.Micl	hel 5 yd. ru	ın (M.Ga	ay kick)	) (3-27, 1:21)	)							0	10
Jaguars	2	13:23					k) (13-73, 6:	32)							7	10
Rams	2	07:41		/ 44 yd. Fie											7	13
Rams	2	00:19		/ 37 yd. Fie											7	16
Rams	3	11:43					fford (M.Ga								7	23
Rams	3	03:27					Stafford (M.								7	30
Rams	4	10:52		,		rom M.S	Stafford (M.	Gay kick) ('	10-55, 5:35)						7	37
		JACKSI	INVILLE	JAGUAR	S					LOS A	NGELE	S RAMS				
PASSING		ATT	CP		K/YD	TD	LG INT		PASSING	ATT	СР		K/YD	TD	LG IN	
Trevor Lawren	се	28	16	145	2/9	0	28 0		Matthew Stafford	38	26	295	1/5	3		) 117.8
TOTAL		28	16	145	2/9	0	28 0	71.3	TOTAL	38	26	295	1/5	3	43 (	) 117.8
RUSHING			ATT	YDS		AVG	LG	TD	RUSHING	A	TT	YDS		AVG	LG	TD
Carlos Hyde			9	24		2.7	10	1	Sony Michel		24	121		5.0	25	1
James Robinso	n		8	24		3.0	13	0	Mekhi Sargent		2	5		2.5	3	0
Trevor Lawren	ce		4	10		2.5	9	0	Matthew Stafford		1	2		2.0	2	0
C.J. Beathard			1	2		2.0	2	0	TOTAL	:	27	128		4.7	25	1
Laviska Shenau	ult Jr.		3	1		0.3	3	0								
TOTAL			25	61		2.4	13	1								
RECEIVING			NO	YDS		AVG	LG	TD	RECEIVING	Ν	0	YDS		AVG	LG	TD
Laquon Treadw			4	62		15.5	28	0	Cooper Kupp		8	129		16.1	43	1
Laviska Shenau			3	30		10.0	17	0	Van Jefferson		6	41		6.8	19	1
James O'Shaug			2	13		6.5	7	0	Tyler Higbee		5	48		9.6	22	0
Marvin Jones J			2	11		5.5	6	0	Sony Michel		3	8		2.7	5	0
Jaydon Micken			2	10		5.0	12	0	Odell Beckham		2	28		14.0	27	1
James Robinso	n		1	11		11.0	11	0	Ben Skowronek		1	35		35.0	35	0
Tavon Austin			1	9		9.0	9	0	Kendall Blanton		1	6 295		6.0 11.3	6 43	0
Carlos Hyde TOTAL			16	-1 145		-1.0 9.1	-1 28	0	TOTAL	2	:0	275		11.3	43	3
TOP DEFENSE		то	<b>T</b> (	50L0	AST	SCK	( YDS	INT	TOP DEFENSE	тот		SOLO	AST	SC	K YD:	
Andrew Wingar			8	3	AST 5	0.0		0	Ernest Jones	9		5	ASI 4	0.		
Nevin Lawson	iu		o 7	7	0	0.0		0	Jordan Fuller	8		5	3	0.		
Myles Jack			, 7	3	4	0.0		0	Aaron Donald	5		1	4	1.		
FIELD GOALS			FGM/	FGA	PF	RCENT		ESULTS	FIELD GOALS		GM/F	GA	PERC	ENT		RESULTS
		N	o Field (						Matt Gay	-		3-3		00.0	400	, 44G, 37G
									TOTAL			3-3		00.0	100	1 1 10 10 10
				_		_				_						
				Team S		stics			Jaguars	Rams						
				First Dow		,			14	24						
				3rd-Down					5/12/42%	5/12/429						
				4th-Down		lade/At	tt/Pct)		1/2/50%	1/1/1009						
				Total Net					197	41						
				Total Play					55	6						
				Varde Per	Diav				3.6	6.1	3					

	0/12/42/0	0/12/42/0
4th-Down Eff. (Made/Att/Pct)	1/2/50%	1/1/100%
Total Net Yards	197	418
Total Plays	55	66
Yards Per Play	3.6	6.3
Rushes/Net Yards	25/61	27/128
Net Passing	136	290
Pass Attempts/Completions	28/16	38/26
Had Intercepted	0	0
Sacked/Yards Lost	2/9	1/5
Punts/Average	5/49.4	3/50.0
Penalties/Yards	3/39	7/47
Fumbles/Lost	3/2	1/0
Possession Time	26:15	33:45





#### WEEK 14



#### 67,808 ■ Nissan Stadium ■ Dec 12, 2021

Jacksonville Jaguars	0	0	0	0	_	0
Tennessee Titans						

									SCORING	G DRIVES							
TEAM G	ATR	TIME		SCORING												JAX	TEN
Titans	1	10:03							10-74, 4:57)							0	7
	2	03:10		R.Bullock												0	10
Indino	3 4	02:51 02:20							11-69, 5:10)							0	17 20
Titans	4			R.Bullock		Field Go	al (4-3	), I.IZJ								U	20
		JACKSO	INVILL	JAGUA	RS						TEN	ESSEE	TITANS				
PASSING		ATT	CP		SK/YD		LG	INT	RTG	PASSING	ATT	CP		SK/YD	TD	LG INT	RTO
Trevor Lawrence		40	24	221	3/37		41	4	35.5	Ryan Tannehill	31	20	191	4/30	0	24 0	81.5
TOTAL		40	24	221	3/37	0	41	4	35.5	TOTAL	31	20	191	4/30	0	24 0	81.5
RUSHING		ļ	ATT	YDS		AVG		LG	TD	RUSHING		ATT	YDS		AVG	LG	TI
James Robinson			6	4		0.7		5	0	D'Onta Foreman		13	47		3.6	8	
Carlos Hyde			1	2		2.0		2	0	Ryan Tannehill		4	29		7.3	17	1
Trevor Lawrence			1	2		2.0		2	0	Jeremy McNichols		8	16		2.0	12	(
TOTAL			8	8		1.0		5	0	Dontrell Hilliard		6	13		2.2	4	(
										Logan Woodside		3	-3		-1.0	-1	(
										TOTAL		34	102		3.0	17	:
RECEIVING			NO	YDS		AVG		LG	TD	RECEIVING		NO	YDS		AVG	LG	TI
Marvin Jones Jr.			6	70		11.7		31	0	Anthony Firkser		4	34		8.5	11	(
Laquon Treadwell			4	68		17.0		41	0	Julio Jones		4	33		8.3	16	(
Laviska Shenault Jr.			4	34		8.5		14	0	Geoff Swaim		3	45		15.0	24	(
James O'Shaughnessy			4	21		5.3		7	0	Nick Westbrook-Ikhine		3	31		10.3	15	(
Tavon Austin			3	17		5.7		7	0	D'Onta Foreman		2	15		7.5	11	(
Dare Ogunbowale			2	5		2.5		3	0	Chester Rogers		1	13		13.0	13	(
Carlos Hyde			1	6		6.0		6	0	Racey McMath		1	9		9.0	9	(
TOTAL			24	221		9.2		41	0	Cody Hollister		1	6		6.0	6	(
										MyCole Pruitt		1	5		5.0	5	(
										TOTAL		20	191		9.6	24	(
TOP DEFENSE		T01	T	SOLO	AST	SCI	<	YDS	INT	TOP DEFENSE	тс	т	SOLO	AST	SCK	YDS	INT
Damien Wilson		10	0	6	4	1.	0	7.0	0	Rashaan Evans		6	1	5	0.0	0.0	1
Myles Jack		ç	9	6	3	0.	0	0.0	0	Kevin Byard		5	2	3	0.0	0.0	(
Andrew Wingard		8	8	5	3	0.	0	0.0	0	Elijah Molden		5	2	3	0.0	0.0	(
FIELD GOALS			FGM/	FGA	Р	ERCENT		RE	SULTS	FIELD GOALS		FGM/F	GA	PERCE	NT	R	ESULTS
		No	o Field	Goals						Randy Bullock			2-3	6	6.7	47WR, 4	4G, 290
										TOTAL		2	2-3	6	6.0		
				Team	Ctat	icticc				Jaguars	Tita						
						ושנונש				•	IIIai						
				First Dov						9	, / /-	22					
				3rd-Dow	•					5/13/38%	6/15/4						
				4th-Dow			tt/Pc	t)		1/2/50%	0/0/	0%					
				Total Net	t Yards	6				192	2	263					
				Total Pla	iys					51		69					
				Yards Pe	er Plav					3.8		3.8					
				Rushes/						8/8	34/1						
				Net Pass						184		61					
				Pass Att		Comple	ations			40/24	31/						
				Had Inte			5110115			40/24	31/	20					
				Sacked/						3/37	4	/30					
				Punts/A						5/45.0	5/3						
				Penalties						9/79		o.4 ′15					
						5											
				Fumbles						0/0		/0					
				Possessi	ion I im	ne				23:03	36	:57					





### WEEK 15



#### 60,252 = TIAA Bank Field = Dec 19, 2021

Houston Texans	14	6	3	7	_	30
Jacksonville Jaguars	3	7	3	3	—	16

								SCORIN	G DRIVES							
TEAM	QTR	TIME	SCO	RING PLA	Y										HOU	JAX
Texans	1	06:39				om D.M	ills (K.Fairt	oairn kick) (	15-75, 8:21)						7	0
Jaguars	1	01:42		right 22 y											7	3
Texans	1	01:26		,				kick) (0-0,	D:16)						14	3
Jaguars	2	12:09	J.Ro	binson 1	/d. run (	M.Wrigh	nt kick) (10-	75, 4:17)							14	10
Texans	2	03:06	K.Fa	irbairn 52	yd. Fie	ld Goal (	7-15, 4:43)								17	10
Texans	2	00:00	K.Fa	irbairn 51	yd. Fie	ld Goal (	5-29, 0:21)								20	10
Texans	3	10:39	K.Fa	irbairn 25	yd. Fie	ld Goal (	7-40, 2:13)								23	10
Jaguars	3	04:47					2-55, 5:52)								23	13
Jaguars	4	11:18		right 35 y											23	16
Texans	4	02:22	B.Co	oks 43 yd	. pass fr	om D.M	ills (K.Fairt	oairn kick) (	6-55, 2:47)						30	16
		JACKSO	NVILLE	JAGUAR	8					HOUS	STON	TEXANS				
PASSING		ATT	СР	YDS	SK/YD	TD	LG INT	RTG	PASSING	ATT	СР	YDS S	K/YD	TD	LG II	NT RTG
Trevor Lawrence		38	22	210	3/21	0	30 0	73.4	Davis Mills	30	19	209	1/3	2	43t	1 92.2
TOTAL		38	22	210	3/21	0	30 0	73.4	TOTAL	30	19	209	1/3	2	43T	1 92.2
RUSHING			ATT	YDS		AVG	LG	TD	RUSHING		ATT	YDS		AVG	LG	TD
James Robinson			18	75		4.2	16	1	Rex Burkhead		16	41		2.6	8	0
Trevor Lawrence			5	21		4.2	10	0	David Johnson		6	24		4.0	6	0
Laviska Shenault Jr.			1	10		10.0	10	0	Royce Freeman		3	8		2.7	4	0
Dare Ogunbowale			1	1		1.0	1	0	Davis Mills		1	2		2.0	2	0
TOTAL			25	107		4.3	16	1	TOTAL		26	75		2.9	8	0
RECEIVING			NO	YDS		AVG	LG	TD	RECEIVING	1	10	YDS	A	VG	LG	TD
Laguon Treadwell			6	57		9.5	21	0	Brandin Cooks		7	102	1	4.6	43t	2
James O'Shaughnes	sv		4	60		15.0	30	0	Phillip Dorsett		2	43	2	21.5	33	0
Laviska Shenault Jr.	,		4	39		9.8	11	0	Jordan Akins		2	24	1	2.0	18	0
James Robinson			3	13		4.3	5	0	Nico Collins		2	14		7.0	7	0
Marvin Jones Jr.			2	14		7.0	9	0	Chris Conley		2	12		6.0	11	0
Tavon Austin			1	11		11.0	11	0	Pharaoh Brown		2	5		2.5	3	0
Chris Manhertz			1	11		11.0	11	0	Rex Burkhead		1	6		6.0	6	0
Dare Ogunbowale			1	5		5.0	5	0	David Johnson		1	3		3.0	3	0
TOTAL			22	210		9.5	30	0	TOTAL		19	209	1	1.0	43T	2
TOP DEFENSE		T01	г <u></u>	50L0	AST	SCK	YDS	INT	TOP DEFENSE	T01		SOL0	AST	SC	K YD	S INT
Andrew Wingard		ç	7	5	4	0.0	0.0	0	Tavierre Thomas	11	1	7	4	0.0	00.	
Myles Jack		(	5	5	1	0.0	0.0	0	Garret Wallow	11	1	6	5	1.0	0 1.	0 0
Shaquill Griffin		Ę		4	1	0.0		0	Neville Hewitt	ç	7	4	5	0.0		
FIELD GOALS			FGM/F	GA	PERC	ENT	R	ESULTS	FIELD GOALS		FGM/	FGA	PERC	ENT		RESULTS
Matthew Wright				3-3		00.0		38G, 35G	Ka'imi Fairbairn			3-3		00.0	520	, 51G, 25G
TOTAL				3-3		00.0	-,-	,	TOTAL			3-3		0.00		
				Team	Stati	stice			Texans	Jaguar						
						SULS				•						
				First Dow					13		21					
				3rd-Dowr	ΣEff (Μ	12de/At	t/Pctl		10/18/56%	3/1//21	%					

	ICAdiis	Jaguai S
First Downs	13	21
3rd-Down Eff. (Made/Att/Pct)	10/18/56%	3/14/21%
4th-Down Eff. (Made/Att/Pct)	0/0/0%	2/3/67%
Total Net Yards	281	296
Total Plays	57	66
Yards Per Play	4.9	4.5
Rushes/Net Yards	26/75	25/107
Net Passing	206	189
Pass Attempts/Completions	30/19	38/22
Had Intercepted	1	0
Sacked/Yards Lost	1/3	3/21
Punts/Average	4/48.3	5/47.4
Penalties/Yards	9/65	4/40
Fumbles/Lost	0/0	0/0
Possession Time	30:07	29:53





### **WEEK 16**



SK/YD TD

1/2 1/2

LG INT

22

1

1 22

AVG

7.4

22.8

4.1

4.0

3.0

7.6

AVG

RTG

TD

0

1

0

0

0

1

TD

0 89.6

LG

38

52t

12

4

3

52T

LG

0 89.6

#### 67,120 MetLife Stadium Dec 26, 2021

Jacksonville Jaguars	3	9	3	6	_	21
New York Jets	6	7	3	10	-	26

						_
TEAM	QTR	TIME	SCORING PLAY		JAX	NYJ
Jaguars	1	08:12	M.Wright 21 yd. Field Goal (12-73, 6:48)		3	0
Jets	1	03:54	Z.Wilson 52 yd. run (kick blocked) (8-91, 4:18)		3	6
Jaguars	2	13:08	W.Richardson fumble recovery in end zone (run fail	ed) (12-75, 5:46)	9	6
Jets	2	12:57	B.Berrios 102 yd. kickoff return (E.Pineiro kick) (0-0	, 0:11)	9	13
Jaguars	2	08:15	M.Wright 45 yd. Field Goal (11-48, 4:42)		12	13
Jets	3	09:47	E.Pineiro 42 yd. Field Goal (9-48, 5:13)		12	16
Jaguars	3	00:25	M.Wright 40 yd. Field Goal (10-75, 4:39)		15	16
Jets	4	09:16	C.McDermott 1 yd. pass from Z.Wilson (E.Pineiro kid	:k) (11-80, 6:09)	15	23
Jaguars	4	05:25	D.Ogunbowale 1 yd. run (pass failed) (8-75, 3:51)		21	23
Jets	4	01:47	E.Pineiro 20 yd. Field Goal (10-67, 3:38)		21	26
		JACK	SONVILLE JAGUARS	NEW YORK JETS		

PASSING

TOTAL

TOTAL

RUSHING

Michael Carter

Zach Wilson

Tevin Coleman

Braden Mann

RECEIVING

Braxton Berrios

Zach Wilson

JACKSUNVILLE JAGUAKS									
PASSING	ATT	СР	YDS	SK/YD	TD	LG	INT	RTG	
Trevor Lawrence	39	26	280	1/28	0	25	0	87.6	
TOTAL	39	26	280	1/28	0	25	0	87.6	
RUSHING		\TT	YD	s	AVG		IG	TD	

Nooninto	~	105	A10	LO	
Dare Ogunbowale	17	57	3.4	9	1
Trevor Lawrence	6	37	6.2	26	0
Tavon Austin	3	21	7.0	8	0
James Robinson	3	10	3.3	9	0
Andrew Wingard	1	4	4.0	4	0
Nathan Cottrell	1	3	3.0	3	0
TOTAL	31	132	4.3	26	1
RECEIVING	NO	YDS	AVG	LG	TD
Marvin Jones Jr.	8	74	9.3	19	0
Tavon Austin	6	68	11.3	25	0
Laquon Treadwell	4	54	13.5	20	0
James O'Shaughnessy	4	49	12.3	22	0

	2	20		10.0		0
Dare Ogunbowale	2	15		7.5	9	0
TOTAL	26	280		10.8	25	0
TOP DEFENSE	тот	SOLO	AST	SCK	YDS	INT
TOF DEFENSE	101	3010	AJI	JUN	103	IINT
Chapelle Russell	7	5	2	0.0	0.0	0
Tyson Campbell	7	4	3	0.0	0.0	0
Daniel Thomas	6	4	2	0.0	0.0	0

2

20

10.0

11

0

FIELD GOALS	FGM/FGA	PERCENT	RESULTS
Matthew Wright	3-3	100.0	21G, 45G, 40G
TOTAL	3-3	100.0	

FIELD GOALS	EGM/EGA DE			CENT	DE	
Javelin Guidry	7	5	2	0.0	0.0	0
Jarrad Davis	8	6	2	0.0	0.0	0
C.J. Mosley	10	6	4	1.0	28.0	0
TOP DEFENSE	тот	SOL0	AST	SCK	YDS	INT
TOTAL	14	102		7.3	22	1
Conor McDermott	1	1		1.0	1t	1
Tevin Coleman	1	4		4.0	4	0
Michael Carter	2	6		3.0	4	0
Keelan Cole	2	25	1	2.5	19	0
Tyler Kroft	3	29		9.7	22	0
Braxton Berrios	5	37		7.4	12	U

ATT CP YDS

22 14 22 14

ATT

16

4

14

1

1

36

NO

102

102

YDS

118

91

57

4

3

273

YDS

FIELD GOALS	FGM/FGA	PERCENT	RESULTS
Eddy Pineiro	2-2	100.0	42G, 20G
TOTAL	2-2	100.0	

Team Statistics	Jaguars	Jets
First Downs	27	18
3rd-Down Eff. (Made/Att/Pct)	6/13/46%	4/12/33%
4th-Down Eff. (Made/Att/Pct)	2/3/67%	3/5/60%
Total Net Yards	384	373
Total Plays	71	59
Yards Per Play	5.4	6.3
Rushes/Net Yards	31/132	36/273
Net Passing	252	100
Pass Attempts/Completions	39/26	22/14
Had Intercepted	0	0
Sacked/Yards Lost	1/28	1/2
Punts/Average	1/59.0	1/55.0
Penalties/Yards	2/10	7/81
Fumbles/Lost	2/1	0/0
Possession Time	32:18	27:42



Jacob Hollister



#### WEEK 17



#### 65,878 = Gillette Stadium = Jan 2, 2022

Jacksonville Jaguars	0	0	7	_	10
New England Patriots7					

SCORING DRIVES						
TEAM	QTR	TIME	SCORING PLAY		JAX	NE
Patriots	1	05:49	D.Harris 2 yd. run (N.Folk kick) (11-70, 7:03)		0	7
Jaguars	1	02:18	M.Wright 29 yd. Field Goal (8-66, 3:31)		3	7
Patriots	2	12:02	D.Harris 7 yd. run (N.Folk kick) (9-66, 5:16)		3	14
Patriots	2	04:40	K.Wilkerson 6 yd. pass from M.Jones (N.Folk kick) (7-33, 3:37)		3	21
Patriots	2	00:48	J.Meyers 4 yd. pass from M.Jones (N.Folk kick) (6-43, 1:11)		3	28
Patriots	3	11:14	K.Wilkerson 20 yd. pass from M.Jones (kick blocked) (6-77, 3:46)		3	34
Patriots	3	02:42	R.Stevenson 1 yd. run (N.Folk kick) (1-1, 0:03)		3	41
Patriots	4	11:46	N.Folk 43 yd. Field Goal (11-53, 4:28)		3	44
Patriots	4	07:07	R.Stevenson 6 yd. run (run failed) (7-74, 3:46)		3	50
Jaguars	4	03:48	D.Ogunbowale 28 yd. pass from T.Lawrence (M.Wright kick) (8-75, 3:19)		10	50
JACKSONVILLE JAGUARS NEW ENGLAND P.						

PASSING

Mac Jones

TOTAL

RUSHING

Mac Jones

Jonnu Smith

Brian Hoyer TOTAL

Nick Folk

TOTAL

Damien Harris

Kendrick Bourne

Brandon Bolden

Rhamondre Stevenson

Brian Hoyer

JACKSONVILLE JAGUARS								
PASSING	ATT	СР	YDS	SK/YD	TD	LG	INT	RTG
Trevor Lawrence	27	17	193	2/20	1	40	3	57.1
TOTAL	27	17	193	2/20	1	40	3	57.1

RUSHING	ATT	YDS	AVG	LG	TD
Dare Ogunbowale	9	36	4.0	5	0
Ryquell Armstead	6	28	4.7	9	0
Trevor Lawrence	2	16	8.0	15	0
TOTAL	17	80	4.7	15	0

RECEIVING	NO	YDS	AVG	LG	TD
Laquon Treadwell	6	87	14.5	40	0
Tavon Austin	3	2	0.7	4	0
Marvin Jones Jr.	2	46	23.0	24	0
Dare Ogunbowale	2	32	16.0	28t	1
Laviska Shenault Jr.	2	13	6.5	11	0
Luke Farrell	1	7	7.0	7	0
Ryquell Armstead	1	6	6.0	6	0
TOTAL	17	193	11.4	40	1

TOP DEFENSE	тот	SOLO	AST	SCK	YDS	INT
Chris Claybrooks	9	6	3	0.0	0.0	0
Daniel Thomas	8	5	3	0.0	0.0	0
Josh Allen	7	4	3	0.0	0.0	0

100.0	29G
100.0	

RECEIVING	NO	YDS	ļ	AVG	LG	TD
Jakobi Meyers	8	73		9.1	17	1
Kendrick Bourne	5	76	1	15.2	46	0
Kristian Wilkerson	4	42	1	10.5	20t	2
Hunter Henry	3	37	1	12.3	17	(
Brandon Bolden	2	21	1	10.5	13	(
Jonnu Smith	1	20	2	20.0	20	(
Damien Harris	1	12	1	12.0	12	(
Gunner Olszewski	1	9		9.0	9	(
TOTAL	25	290	1	1.6	46	3
TOP DEFENSE	тот	SOL0	AST	SCK	YDS	INT
Adrian Phillips	5	3	2	0.0	0.0	(
J.C. Jackson	4	4	0	0.0	0.0	1
Jalen Mills	4	3	1	0.0	0.0	(
FIELD GOALS	FG	M/FGA	PE	RCENT	RE	SULTS

1-1 1-1

ATT CP YDS

30 22 227

4 3 63

34 25 290

ATT

19

9

2

2

1

1

2

36

SK/YD

0/0

0/0

0/0

YDS

107

35

17

12

5

4

1

181

TD LG INT

3

3 46

AVG

5.6

3.9

8.5

6.0

5.0

4.0

0.5 **5.0** 

100.0

100.0

20t

0 46

0 128.1

0 116.7

0 128.3

LG

15

7t

9

10

5

4

2 15 RTG

TD

2

2

0

0

0

0

0

4

43G

Team Statistics	Jaguars	Patriots
First Downs	11	32
3rd-Down Eff. (Made/Att/Pct)	3/9/33%	8/10/80%
4th-Down Eff. (Made/Att/Pct)	0/0/0%	0/0/0%
Total Net Yards	253	471
Total Plays	46	70
Yards Per Play	5.5	6.7
Rushes/Net Yards	17/80	36/181
Net Passing	173	290
Pass Attempts/Completions	27/17	34/25
Had Intercepted	3	0
Sacked/Yards Lost	2/20	0/0
Punts/Average	4/39.8	1/40.0
Penalties/Yards	3/25	3/30
Fumbles/Lost	0/0	1/0
Possession Time	23:14	36:46





### WEEK 18

#### 60,516 = TIAA Bank Field = Jan 9, 2022



Indianapolis Colts	0	3	0	8	_	11
Jacksonville Jaguars	7	6	10	3	-	26

								SCORIN	G DRIVES							
TEAM	QTR	TIME		ING PLAY											IND	JAX
Jaguars	2	07:48 09:08						Wright kick)	(12-75, 7:12)						0 3	7 7
Colts	2	09:08		dgley 41 yd. ight 22 yd. F											3	10
Jaguars Jaguars	2	00:00		ight 20 yd. F											3	13
Jaguars	3	11:32		ight 39 yd. F											3	16
Jaguars	3	03:08		nes 3 yd. pa:				aht kick) (6-	45. 3:44)						3	23
Jaguars	4	08:15		ight 31 yd. F				5							3	26
Colts	4	04:26						tz-M.Pittma	n pass) (9-75, 3:49)						11	26
		JACKS	ONVIL	LE JAGUAR	8					INDIA	NAPOI	LIS COLTS				
PASSING		ATT	СР		K/YD	TD	LG INT	RTG	PASSING	ATT	СР		SK/YD	TD	LG INT	RTG
Trevor Lawrence	e	32		223	1/6		29 0	111.8	Carson Wentz	29	17	185	6/46	1	33 1	74.6
TOTAL		32		223	1/6		29 0	111.8	TOTAL	29	17	185	6/46	1	33 1	74.6
RUSHING			ATT	YDS		AVG	LG	TD	RUSHING		ATT	YDS		AVG	LG	TD
Ryquell Armstea	əd		9	52		5.8	26	0	Jonathan Taylor		15	77		5.1	23	0
Dare Ogunbowal			11	30		2.7	12	0	Carson Wentz		3	17		5.7	10	0
Trevor Lawrence	е		10	17		1.7	8	0	TOTAL		18	94		5.2	23	0
Mekhi Sargent			1	2		2.0	2	0								
TOTAL			31	101		3.3	26	0								
RECEIVING			NO	YDS		AVG	LG	TD	RECEIVING		NO	YDS		AVG	LG	TD
Marvin Jones Jr			7	88		12.6	29	1	Michael Pittman Jr.		6	64		10.7	21	1
Laviska Shenaul			5	62		12.4	18	0	Jonathan Taylor		3	18		6.0	11	0
Dare Ogunbowal			3	25		8.3	11	0	T.Y. Hilton		2	39		19.5	33	0
Laquon Treadwe	ell		3	24		8.0	14	1	Mo Alie-Cox		2	27		13.5	18	0
Jacob Hollister			3	14		4.7	7	0	Nyheim Hines		2	19		9.5	10	0
Ryquell Armstea	ad		2 23	10 223		5.0 9.7	9 29	0	Jack Doyle		1	11 7		11.0 7.0	11 7	0
TOTAL			23	223		9.7	29	Z	Zach Pascal TOTAL		1 17	185		10.9	33	0
TOP DEFENSE		т	ЭТ	SOLO	AST	SCK	YDS	INT	TOP DEFENSE	TO	г	SOLO	AST	SCK	YDS	INT
Tyson Campbell			8	6	2	0.0		0	Kenny Moore II	1		8	2	0.0		0
Myles Jack			5	2	3	0.0	0.0	0	Khari Willis		7	4	3	0.0	0.0	0
Damien Wilson			5	2	3	1.0	15.0	1	Shaquille Leonard		7	1	6	0.0	0.0	0
FIELD GOALS			FGM/F		PERCEN			ESULTS	FIELD GOALS		FGM	/FGA	PE	RCENT	R	ESULTS
Matthew Wright				4-4	100.		22G, 20G, 3	89G, 31G	Michael Badgley			1-1		100.0		41G
TOTAL			4	4-4	100.	0			TOTAL			1-1		100.0		
				Team	Stati	stics			Colts	Jaguar	's					
			First Dow	vns				13	-	19						
			3rd-Dowr		lade /∆t	t/Pct)		4/12/33%	7/15/47							
			4th-Dowr					2/5/40%	1/1/100							
		Total Net Yards						27, 37, 4878		18						
		Total Plays						53		64						
			Yards Per Play						4.4		5.0					
			Rushes/Net Yards						18/94	31/1						
			Net Passing						139		17					
			Pass Attempts/Completions						29/17	32/3						
				Had Inter					27/17	52/	0					
				Sacked/					6/46	1	/6					
				Punts/Av					2/39.0	3/50	•					
				Penalties					4/52	6/						
				Fumbles					3/1		/0					
			Possession Time						26:41	33:						
				1 0336350		6			20.41		17					

