





01.07.23 | 8:15 P.M. | TIAA BANK FIELD

WEEK 18







JOHN DEVER | SENIOR VICE PRESIDENT AND CHIEF COMMUNICATIONS OFFICER | DEVERJ@NFL.JAGUARS.COM

AMANDA HOLT | DIRECTOR OF COMMUNICATIONS | HOLTAF@NFL.JAGUARS.COM

DAVID WOLF | MANAGER OF PUBLIC RELATIONS | WOLFD@NFL.JAGUARS.COM

DYLAN MORTON | PUBLIC RELATIONS COORDINATOR | MORTOND@NFL.JAGUARS.COM

@JAGUARS | @JAGUARSPR | JAGUARS.COM



JACKSONVILLE JAGUARS VS. TENNESSEE TITANS I JANUARY 7 I 8:15 P.M. ET



THE SOUTH ON THE LINE

Jacksonville faces Tennessee in Week 18 at TIAA Bank Field at 8:15 p.m. ET with the AFC South Division title on the line. The Jaguars enter the game with an 8-8 record having won four games in a row.

"We understand that this is a huge game," Head Coach Doug Pederson said. "The message is just continuing to build upon what we've done for 17 weeks. That's improving each week, that's staying the course, trusting the process. My job is to make sure the guys are as fresh and healthy and all that by the time we get to Saturday this week. It's their job to study the game plan. That's all part of the process, and again, you don't have to go too far overboard to let them know that this is a pretty big game."

The game will be broadcast on ESPN with Joe Buck (play-by-play), Troy Aikman (analyst) and Lisa Salters (sideline reporter) on the call. It marks Jacksonville's 30th home prime-time game and the team's first home prime-time game on a Saturday. The divisional showdown will mark the first time the Jaguars have hosted a prime-time game outside of Thursday Night Fotball since they welcomed the San Diego Chargers to TIAA Bank Field on Monday Night Fotball in 2011.

WEEK 18: WHAT'S AT STAKE

- With a victory on Sunday, it will mark the second time the Jaguars have won the AFC South with their first division title coming in 2017.
 The Jaguars joined the AFC South in 2002 and previously won the AFC Central two times.
- Head Coach Doug Pederson has won eight games this season, the second-most in franchise history by any coach in their first season with the team. With a victory, Coach Pederson will have posted a winning record in four of his six seasons as head coach.
- The Jaguars will have a 4-2 record against the AFC South with a victory against the Titans. It would mark the third time since joining the AFC South that Jacksonville has posted a winning record within the division. The win would also mark the Jaguars first season sweep of the Titans since 2005.
- A victory would clinch a postseason berth, marking the first playoff appearance for 38 players on the Jaguars 53-man roster, including QB Trevor Lawrence, RB Travis Etienne Jr, OLB Josh Allen and TE Evan Engram.
- With a win, the Jaguars will extend their winning streak to five games. It will mark the Jaguars first five-game win streak in a single season since Weeks 9-14 in 2005. It would be the longest win streak in franchise history the Jaguars closed out a season with.

NUMBERS TO KNOW

80

With two receptions apiece, WRs Zay Jones and Christian Kirk will reach 80 receptions, becoming the first Jaguars teammates to surpass 80 receptions in the same season since WRs Keenan McCardell and Jimmy Smith (2001).

92

With 92 yards on Sunday, RB Travis Etienne Jr. will join RBs Fred Taylor (six times) and Maurice Jones-Drew (three times) as the only players to rush for at least 1,200 yards in a single season.

REWRITING THE RECORD BOOKS

• QB Trevor Lawrence has completed 367-of-552 passes for 3,901 yards and 24 TDs. With two completions on Saturday, Lawrence will set the Jaguars single season record for completions in a single season.

Lawrence's 3,901 yards stand as the fourth-most in single season franchise history and with 99 passing yards on Saturday, he will join QBs Blake Bortles (4,428 in 2015) and Mark Brunell (4,367 in 1996) as the only quarterbacks to throw for 4,000 yards in a single season.



COMPLETIONS, SINGLE SEASON FRANCHISE HISTORY

PLAYER	COMPLETIONS	YARDS
QB Blake Bortles (2016)	368	3,905
QB Trevor Lawrence (2022)	367	3,901
QB Trevor Lawrence (2021)	359	3,641

2022 REGULAR SEASON SCHEDULE			
Date	Opponent	Time/(TV)	
Sun. Sept. 11	at Washington Commanders	L, 28-22	
Sun. Sept. 18	Indianapolis Colts	W, 24-0	
Sun. Sept. 25	at Los Angeles Chargers	W, 38-10	
Sun. Oct. 2	at Philadelphia Eagles	L, 29-21	
Sun. Oct. 9	Houston Texans	L, 13-6	
Sun. Oct. 16	at Indianapolis Colts	L, 34-27	
Sun. Oct. 23	New York Giants	L, 23-17	
Sun. Oct. 30	Denver Broncos	L, 21-17	
Sun. Nov. 6	Las Vegas Raiders	W, 27-20	
Sun. Nov. 13	at Kansas City Chiefs	L, 27-17	
	вуе		
Sun. Nov. 27	Baltimore Ravens	W, 28-27	
Sun. Dec. 4	at Detroit Lions	L, 40-14	
Sun. Dec. 11	at Tennessee Titans	W, 36-22	
Sun. Dec. 18	Dallas Cowboys	W, 40-34 (OT)	
Thu. Dec. 22	at New York Jets	W, 19-3	
Sun. Jan. 1	at Houston Texans	W, 31-3	
Sat. Jan 7	Tennessee Titans	ESPN/ABC	

JAGUARS INFORMATION

WEEK 18 MEDIA SCHEDULE

Wednesday, Jan. 4

11:05 a.m.: Offensive Coordinator Press Taylor and Defensive

Coordinator Mike Caldwell available in the TV Studio

12:50 - 1:15 p.m.: Practice open to media

2:35 p.m.: QB Trevor Lawrence available to media in the TV Studio

2:35 p.m. - 3:20 p.m.: Locker Room open to media

Thursday, Jan. 5

11:45 a.m.: Head Coach Doug Pederson available in the TV Studio

1 - 1:15 p.m.: Practice open to media

2:05 p.m. - 2:50 p.m.: Locker Room open to media

Friday, Jan. 6

NO MEDIA AVAILABILITY

<u>Saturday, Jan. 7</u> **8:15 p.m.:** Kickoff vs. Tennessee (ABC/ESPN)

BROADCAST





Joe Buck (play-by-play)



Troy Aikman (analyst)



Lisa Salters (sideline reporter)





Frank Frangie (play-by-play)



Jeff Lageman



Tony Boselli (analyst)



Bucky Brooks (field analyst)





Javier Carrero (play-by-play)



Victor Cora (analyst)

The Transfer	AFC SOUTH	STANDINE	is <u> </u>		
TEAM	RECORD	PCT.	PF	PA	DIFF
Jacksonville Jaguars	8-8	.500	384	334	+50
Tennessee Titans	7-9	.438	282	339	-57
Indianapolis Colts	4-11-1	.281	258	395	-137
Houston Texans	2-13-1	.156	257	389	-132

JAGUARS - TITANS SERIES

Head Coach: Mike Vrabel (since 2018 · 48-33, .593)

Stadium: Nissan Stadium (since 1999 · 69,143)

Regular Season Series: 22-33 (.389) Home Record: 12-15 (.444) Road Record: 10-18 (.333) Postseason Series: 0-1 (.000)

Date	Location	Result	Attendance
Dec. 11, 2022	Tennessee	W, 36-22	68,409
Dec. 12, 2021	Tennessee	L, 20-0	67,808
Oct. 10, 2021	Jacksonville	L, 37-19	58,282
Dec. 13, 2020	Jacksonville	L, 31-10	15,896
Sept. 20, 2020	Tennessee	L, 33-30	0
Nov. 24, 2019	Tennessee	L, 42-20	60,926
Sept. 19, 2019	Jacksonville	W, 20-7	58, 613
Dec. 6, 2018	Tennessee	L, 30-9	60,344
Sept. 23, 2018	Jacksonville	L, 9-6	64,015
Dec. 31, 2017	Tennessee	L, 15-10	65,501
Sept. 17, 2017	Jacksonville	L, 37-16	61,709
Dec. 24, 2016	Jacksonville	W, 38-17	59, 621
Oct. 27, 2016	Tennessee	L, 36-22	61,619
Dec. 6, 2015	Tennessee	L, 42-39	57,355
Nov. 19, 2015	Jacksonville	W, 19-13	60,121
Dec. 18, 2014	Jacksonville	W, 21-13	61,202
Oct. 12, 2014	Tennessee	L, 16-14	69,143
Dec. 22, 2013	Jacksonville	L, 20-16	60,559
Nov. 10, 2013	Tennessee	W, 29-27	69,143
Dec. 30, 2012	Tennessee	L, 38-20	69,143
Nov. 25, 2012	Jacksonville	W, 24-19	63,323
Dec. 24, 2011	Tennessee	L, 23-17	69,143
Dec. 5, 2010	Tennessee	W, 17-6	69,143
Oct. 18, 2010	Jacksonville	L, 30-3	63,625
Nov. 1, 2009	Tennessee	L, 30-13	69,143
Oct. 4, 2009	Jacksonville	W, 37-17	49,014
Nov. 16, 2008	Jacksonville	L, 24-14	65,258
Sept. 7, 2008	Tennessee	L, 17-10	69,143
Nov. 11, 2007	Tennessee	W, 28-13	69,143
Sept. 9, 2007	Jacksonville _	L, 13-10	65,437
Dec. 17, 2006	Tennessee	L, 24-17	69,143
Nov. 5, 2006	Jacksonville	W, 37-7	66,524
Jan. 1, 2006	Jacksonville	W, 40-13	65,485
Nov. 20, 2005	Tennessee	W, 31-28	69,149
Nov. 21, 2004	Jacksonville T anananan	L, 18-15	69,703
Sept. 26, 2004	Tennessee	W, 15-12	68,932
Nov. 16, 2003	Tennessee	L, 10-3	68,809 55.010
Oct. 26, 2003 Dec. 22, 2002	Jacksonville Jacksonville	L, 30-17 L, 28-10	55,918 51,022
Oct. 13, 2002	Tennessee	L, 23-10	51,033 68,804
Nov. 4, 2001	Tennessee	L, 28-24	68,798
Sept. 23, 2001	Jacksonville	W, 13-6	65,994
Nov. 26, 2000	Jacksonville	W, 16-13	65,454
Oct. 16, 2000	Tennessee	L, 27-13	68,498
Jan. 23, 2000	Jacksonville*	L, 33-14	75,206
Dec. 26, 1999	Tennessee	L, 41-14	66,641
Sept. 26, 1999	Jacksonville	L, 20-19	61,502
Dec. 13, 1998	Jacksonville	L, 16-13	65,657
Sept. 27, 1998	Tennessee	W, 27-22	34,656
Nov. 16, 1997	Jacksonville	W, 17-9	70,070
Nov. 2, 1997	Tennessee	W, 30-24	27,208
Dec. 8, 1996	Houston	W, 23-17	20,196
Sept. 8, 1996	Jacksonville	L, 34-27	66,468
Oct. 1, 1995	Houston	W, 17-16	36,346
Sept. 3, 1995	Jacksonville	L, 10-3	72,363

^{*} Playoff Game



1ST DOWNTOWN JACKSONVILLE

1ST DOWNTOWN JACKSONVILLE

As the Jacksonville Jaguars kick off their 28th season playing in Downtown Jacksonville, the team is hard at work establishing a vision for what the next quarter century will look like in and around the sports complex. On June 3, 2021, the Jaguars, together with their affiliated real estate development entity of Iguana Investments, announced development plans for Downtown Jacksonville including The Jacksonville Shipyards, a multi-faceted project that will feature a Four Seasons Hotel and Residences, a Class A office building and improvements to the city-owned marina and public spaces. The team also unveiled a vision for a football performance center, which will be the first step in creating the "Stadium of the Future" for Jaguars fans.



JACKSONVILLE

"My goal is for Downtown Jacksonville to be the envy of cities here in the U.S. and elsewhere, and I see no reason why we can't achieve that goal," said Jaguars team Owner Shad Khan. "I am confident we have the local leadership, spirit and commitment to revitalize Downtown Jacksonville in a manner that will make the world take notice while also serving the needs of the community and the people who make Jacksonville their home."

To learn more about the status of each of these projects, visit www.1stdowntownjax.com. 1st DownTown Jacksonville is an all-encompassing initiative that captures the Jaguars' commitment to Downtown development, establishes a destination for up-to-date information about the Jaguars' plans and offers everyone the opportunity to personally get involved in the effort.

THE SHIPYARDS

For over a century, the Jacksonville Shipyards located across the street from TIAA Bank Field bustled with activity as an economic port of call. Today, the Shipyards stand empty, but Shad Khan's vision looks to deliver a Downtown experience that blends urban design with entertainment. A modernized marina, a landmark five-star hotel and residences and a six-story office building will create hundreds of new jobs and generate vital tourism revenue.

On October 12, 2021, the Jacksonville City Council approved legislation for the Shipyards, which includes private investment of more than \$300 million dollars. On June 10, 2022, Iguana Investments closed on the final property purchase via the Downtown Investment Authority. The Jaguars and Iguana Investments began subsurface preparations earlier this summer with an anticipated completion in 2026.

mpletion in 2026.



MILLER ELECTRIC CENTER

On August 24, 2021, the Jacksonville City Council approved legislation for an all-new Sports Performance Center, and the Jaguars broke ground on the new facility in January 2022. A 50/50 public-private partnership between the Jaguars and the City of Jacksonville, the \$120 million facility is a state of the art 125,000 square-foot space that will house all of the team's football staff and football operations including locker rooms, training and medical facilities, office space and a draft room. It will include two full-size grass practice fields as well as one indoor field along with shaded public viewing stands, concession areas and a team store. On June 13, 2022, the team announced a multi-year naming rights partnership with Miller Electric Company, an electrical contractor headquartered in Jacksonville. The Miller Electric Center is scheduled to open next summer ahead of the 2023 season.



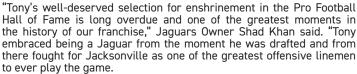


PRO FOOTBALL HALL OF FAME


TONY BOSELLI: PRO FOOTBALL HALL OF FAME


On Feb. 10, 2022, former Jaguars All-Pro left tackle Tony Boselli, the franchise's first-ever draft selection in 1995, cemented his place in NFL history as the Jaguars' first ever member of the Pro Football Hall of Fame. Boselli was officially enshrined in the Pro Football Hall of Fame and received his gold jacket in Canton with the rest of the 2022 Pro Football Hall of Fame class on Aug. 6, 2022. "There is nothing more important. There is nothing more powerful. The support and love of my family, in all of its forms and throughout my 50 years, is why I am here today. As the first Jacksonville Jaguar to be welcomed as a member of the Pro Football Hall of Fame. It is a profound honor, and I thank the Hall for the privilege, and I thank you for allowing me to be your teammates," Boselli said.





"Tony has also represented the Jaguars with class since the day he arrived. Beyond his exceptional on-field performance, since retirement he has been an integral member of the Jaguars family while calling Jacksonville home for more than 25 years. No one understands, defends, supports or loves the Jaguars and Duval like Tony Boselli. I think I speak for everyone when I say congratulations, Tony. Gold looks good on you."





Boselli was the second overall pick in the 1995 NFL Draft and the first-ever draft selection by the Jaguars. A five-time Pro Bowl selection (1996-2000) and three-time All-Pro (1997-99), he started 90 of 91 career games as well as six playoff games from 1995-2001. Boselli led the way for Jaguars all-time leading rusher RB Fred Taylor to post nearly 3,500 yards and 32 TDs in the four seasons during which he blocked for Taylor. In addition to clearing the way for Taylor, he protected Jaguars all-time leading passer QB Mark Brunell.

Boselli serves as a game day radio analyst and frequent contributor to Jaguars.com while also serving as the lead analyst for Thursday Night Football on Westwood One.

"You don't get here by yourself," Boselli said. "There's a bunch of people in my life that helped me get to this point. Part of it's the guys I played with in Jacksonville, the coaches I've had. To be able to represent that organization – since I got drafted there as the first pick in 1995 and now going into the Hall of Fame – is something I'm proud of," Boselli said. "I take it seriously, representing the organization, and it's something I love."







HC DOUG PEDERSON & GM TRENT BAALKE



DOUG PEDERSON HEAD COACH

The Jacksonville Jaguars hired two-time Super Bowl champion and former NFL QB Doug Pederson as head coach on Feb. 3, 2022.

Pederson, 54, joins the Jaguars after most recently spending five seasons as the head coach (2016-20) of the Philadelphia Eagles, compiling a 46-39-1 record during the regular season and postseason. During his time in Philadelphia, the Eagles made the postseason in three consecutive seasons (2017-19) and won two NFC East titles (2017 and 2019). In 2017, Pederson led the Eagles to their first-ever Super Bowl Championship in Super Bowl LII with a 41-33 victory against the Patriots.

Pederson was key in the development of QB Carson Wentz, who threw for 16,811 yards and 113 TDs from 2016-20. Wentz established several single-season franchise records during his time in Philadelphia, including in completions (388 in 2019), completion percentage (69,6 pct. in 2018), passing yards (4,039 in 2019) and passing touchdowns (33 in 2017) under Pederson's tutelage. In 2020, Wentz threw for 2,620 yards and 16 TDs while rookie QB Jalen Hurts threw for 1,061 yards and six TDs. The Eagles posted the NFL's third-most sacks (49) with Pro Bowl DE Brandon Graham leading the team with 8.0 sacks.

In 2019, the Eagles claimed their second NFC East division title in Pederson's tenure. Philadelphia made their third straight playoff appearance, posting four consecutive wins against divisional opponents to close the season.

In 2018, the Eagles offense ranked fifth in completions (422), eighth in passing yards (4,524) and eighth in passing yards per game (282.8) while Pederson's defense ranked seventh in rushing defense (1,551), tied for eighth in sacks (44), eighth in first downs allowed (308) and ninth in touchdowns allowed (37).

Pederson directed a historic campaign in 2017, as Philadelphia finished the regular season with a franchise-record-tying 13 wins, earned an NFC East title and the No. 1 seed in the NFC and delivered the first Super Bowl championship in Eagles history. Pederson became the eighth head coach in NFL history to win the Super Bowl in his first two seasons with a team and seventh to win the Super Bowl in his first playoff appearance. In 2017, Wentz earned Associated Press Second-Team All-Pro and Pro Bowl honors. From Weeks 1-14 – prior to suffering a season-ending injury – the second-year signal caller led the league in passing TDs (33), had the fourth-highest passer rating (101.9) and threw for the NFL's 10th-most passing yards (3,296).

As a first-year head coach in 2016, the Eagles finished with a 7-9 record while Wentz set Eagles rookie records in passing yards (3,782), completions (379) and passing touchdowns (16). The defense ranked tied for fifth in rushing TDs allowed (10), sixth in first downs allowed (300), tied for ninth in interceptions (16), 10th in passes defensed (77) and 11th in opposing QB passer rating (85.7). Prior to arriving in Philadelphia, Pederson served as the offensive coordinator of the Kansas City Chiefs from 2013-15, helping the team post a 31-17 regular season record over three seasons.

Before joining Kansas City, Pederson coached the quarterbacks in Philadelphia from 2011-12. In his first year in that role, Pederson saw Michael Vick become the second quarterback in NFL history to top the 3,000-yard passing and 500-yard rushing plateaus in consecutive seasons.

A 12-year NFL veteran, Pederson played quarterback for the Green Bay Packers, Miami Dolphins, Philadelphia Eagles and Cleveland Browns after originally being drafted by the Carolina Panthers in the 1995 expansion draft.

The Bellingham, Wash. native attended Northeast Louisiana (now Louisiana Monroe), where he was a three-year starter at quarterback. He finished his career with 6,445 yards and 33 touchdowns on 571-of-1,032 passing.

Pederson and his wife Jeannie, have three sons, Drew, Josh and Joel.

TRENT BAALKE

GENERAL MANAGER



Trent Baalke was hired as the Jaguars general manager on Jan. 21, 2021.

He originally joined the Jaguars in February 2020 as the team's director of player personnel before being named the interim general manager on Nov. 29, 2020.

In his first draft as general manager in Jacksonville, Baalke and the Jaguars selected QB Trevor Lawrence with the first overall selection of the 2021 draft. With the pick, Lawrence became both Baalke and Jacksonville's first-ever number one overall selection. The Clemson product set rookie franchise records in both completions (359) and passing yards (3,641) in his inaugural season with the Jaguars. Lawrence's 359 completions were also second in team history among all passers. Second-round selection CB Tyson Campbell finished his rookie season with 10 passes defensed, good for fifth all-time among rookies in franchise history. Seven of Baalke's nine 2021 draft selections saw playing time during the 2021 season.

Prior to arriving in Jacksonville, Baalke spent 12 seasons with the San Francisco 49ers, rising from the ranks of western region scout (2005-07) to director of player personnel (2008-09) to vice president of player personnel (2010) to general manager (2011-16). He was named Executive of the Year following the 2011 season by the Pro Football Writers of America and Pro Football Weekly after transforming a 6-10 team into a 13-3 team in his first season as general manager with San Francisco.

During Baalke's tenure in the Bay Area, the 49ers appeared in three consecutive NFC Championship games (2011-13) and Super Bowl XLVII, while tallying a 5-3 postseason record. After Baalke began overseeing all player acquisitions in 2010, six acquired players accounted for nine All-Pro selections while eight of those players earned Pro Bowl honors. Overall, the 49ers produced 24 All-Pro selections and 35 Pro Bowl nods from 2010-16.

He spent four years with the Washington Football Team's scouting staff where he served as the college scouting coordinator in his final season. From 2001-03, he served as Washington's national scout. Baalke started his NFL career as a personnel scout with the New York Jets from 1998-2000.

Prior to his NFL career, Baalke worked as a defensive line and strength and conditioning coach at South Dakota State from 1990-95 before working as the athletic director at Shanley High School in Fargo, N.D. in 1996 and 1997. He began his coaching career as a graduate assistant at North Dakota State in 1989 helping the team finish with a 14-0 record and Division II National Championship.

The Rosendale, Wis. native earned a bachelor's degree in health and physical education at Bemidji State (Minn.) where he played outside linebacker and was an All-Northern Sun Conference and All-Midwest Region honoree. He and his wife, Beth, have two daughters, Katy and Cassie.



ASSISTANT COACHES



Press Taylor - Offensive Coordinator NFL Experience: 10 | Jaquars Experience: 1

Last Position: Senior Offensive Assistant (Indianapolis Colts)

Press Taylor is in his first season as the offensive coordinator for the Jacksonville Jaguars in 2022. He spent the 2021 season as a senior offensive assistant with the Colts after spending eight seasons (2013-20) in a variety of roles with the Eagles. Taylor spent the 2013-20 seasons on Philadelphia's coaching staff, including five seasons with Jaguars Head Coach Doug Pederson from 2016-20. Prior to joining Philadelphia, Taylor served as a graduate assistant/quarterbacks coach for two seasons (2011-12) at Tulsa, where he helped the Golden Hurricane win the 2012 Conference USA Championship and Liberty Bowl title after finishing with a 10-3 record.



Mike Caldwell - Defensive Coordinator NFL Experience: 15 | Jaquars Experience: 1 Last Position: Inside Linebackers Coach (Tampa Bay Buccaneers)

Mike Caldwell enters his first season as the defensive coordinator for the Jaguars in 2022. Caldwell spent the last three seasons (2019-21) as the Buccaneers inside linebackers coach. During that span, the Buccaneers led the NFL in rushing defense (82.5 yards per game allowed) and defensive rushing average (3.72 yards per carry), produced the NFL's third most takeaways (82). An 11-year NFL veteran, Caldwell played with the Cleveland Browns (1993-95), Baltimore Ravens (1996), Arizona Cardinals (1997), Philadelphia Eagles (1998-2001), Chicago Bears (2002) and Carolina Panthers (2003). He attended Middle Tennessee State University, where his collegiate career earned him a spot in the Football Hall of Fame at MTSU.



Heath Farwell - Special Teams Coordinator NFL Experience: 7 | Jaguars Experience: 1 Last Position: Special Teams Coordinator (Buffalo Bills)

for seventh-longest in the NFL last season).

Heath Farwell enters his first season with the Jaguars as the team's special teams coordinator. Farwell spent the last three seasons (2019-21) as the Bills special teams coordinator after stops with the Panthers and Seahawks. Farwell brings six years of NFL coaching experience and 10 years as an NFL linebacker, playing for the Minnesota Vikings (2005-10) and Seattle Seahawks (2011-14). He served as the Seahawks special teams captain and won Super Bowl XLVIII during the 2013-14 season, In 2021, Farwell coached K Tyler Bass, who made 28-of-32 field goal attempts, including a 57-yard field goal (tied

ASSISTANT COACHES



Richard Angulo Tight Ends Coach



Andrew Breiner Assistant Quarterbacks Coach



Henry Burris Offensive Quality Control Coach



Jim Bob Cooter Passing Game Coordinator



Chris Jackson Wide Receivers Coach



Mike McCoy Quarterbacks Coach



Bernie Parmalee Running Backs Coach



Phil Rauscher Offensive Line Coach



Tyler Tettleton Assistant Running Backs Coach



Todd Washington Assistant Offensive Line Coach



Nick Williams Offensive Quality Control Coach



Brentson Buckner Defensive Line Coach Defensive Quality Inside Linebackers



Sean Cullina Control Coach



Tony Gilbert Coach



Cody Grimm Safeties Coach



Tee Mitchell Defensive Quality Control Coach



Patrick Reilly Control Coach



Rory Segrest Defensive Quality Assistant Defensive Line Coach



Luke Thompson **Assistant Special** Teams Coach



Bill Shuev Outside Linebackers Coach



Bob Sutton Senior Defensive Assistant



Deshea Townsend Passing Game Coordinator/ Cornerbacks Coach



FROM PLAYERS TO COACHES

The Jaguars coaching staff consists of 12 former NFL players, including Head Coach Doug Pederson. Seven members of the staff have won Super Bowls and eight coaches have previously coached with Pederson.



Doug Pederson

Current Title: Head Coach Playing Position: Quarterback College: Louisiana Monroe Teams: G.B., MIA, PHI, CLE



MIKE CALDWELL

Current Title: Defensive Coord. Playing Position: Linebacker College: Middle Tennessee State Teams: CLE, BAL, ARI, CHI, CAR



HEATH FARWELL

Current Title: Special Teams Coord. Plaiyng Position: Linebacker College: San Jose State/San Diego State Teams: MIN. SEA



MIKE McCoy

Curent Title: Quarterbacks Coach Playing Position: Quarterback College: Long Beach State/Utah Teams: DEN, ĞB, S.F., PHI



CHRIS JACKSON

Current Title: Wide Receivers Coach Current Title: Tight Ends Coach Playing Position: Wide Receiver **College:** Orange Coast/Washington State Teams: TEN, GB



RICHARD ANGULO

Playing Position: Tight End College: Western New Mexico Teams: STL, MIN, JAX




BERNIE PARMALEE

Current Title: Running Backs Coach Position: Running Back College: Ball State Teams: MIA, NYJ



TODD WASHINGTON

Title: Offensive Line Coach Position: Guard/Center College: Virginia Tech Teams: TB, HOU



Brentson Buckner

Title: Defensive Line Coach **Position:** Defensive Tackle College: Clemson Teams: PIT, CIN, S.F., CAR



Tony Gilbert

Title: Linebackers Coach Position: Linebacker College: Georgia Teams: JAX, ATL



CODY GRIMM

Title: Safeties Coach Position: Safety College: Virginia Tech

Teams: TB



DESHEA TOWNSEND

Title: Passing Game Coordinator/ Cornerbacks Coach

Position: Cornerback College: Alabama Teams: PIT, IND

JAGUARS NOTES

TOP OF HIS CLASS

QB Trevor Lawrence has completed 726 passes since entering the NFL, the most among all quarterbacks from the 2021 draft class.

CAREER COMPLETIONS, 2021 DRAFT CLASS

RK.	PLAYER (TEAM)	COMPLETIONS
1.	QB Trevor Lawrence (JAX)	726
2.	QB Mac Jones (N.E.)	614
3.	QB Davis Mills (HOU)	533
4.	QB Justin Fields (CHI)	351
5.	QB Zach Wilson (NYJ)	345

Lawrence's 7,542 passing yards are the most among all quarterbacks from the 2021 draft class.

CAREER PASSING YARDS, 2021 DRAFT CLASS

RK.	PLAYER (TEAM)	PASS YARDS
1.	QB Trevor Lawrence (JAX)	7,542
2.	QB Mac Jones (N.E.)	6,554
3.	QB Davis Mills (HOU)	5,484
4.	QB Justin Fields (CHI)	4,112
5.	QB Zach Wilson (NYJ)	4,022

Lawrence has rushed for 628 yards since entering the NFL in 2021, the second-most among all quarterbacks from the 2021 draft class.

CAREER RUSHING YARDS, QUARTERBACKS, 2021 DRAFT CLASS

RK.	PLAYER (TEAM)	ATTEMPTS	RUSH YDS
1.	QB Justin Fields (CHI)	232	1,563
2.	QB Trevor Lawrence (JAX)	131	628
3.	QB Zach Wilson (NYJ)	57	287
4.	QB Trey Lance (S.F.)	54	235
5.	QB Mac Jones (N.E.)	87	226

QB Trevor Lawrence has thrown 36 touchdowns since the beginning of his NFL career. He currently leads all quarterbacks in the 2021 draft class for passing touchdowns.

RK.	PLAYER	PASSING TDS
1.	QB Trevor Lawrence (JAX)	36
2.	QB Mac Jones (N.E.)	33
3.	QB Davis Mills (HOU)	30
4.	QB Justin Fields (CHI)	24
5.	QB Zach Wilson (NYJ)	15

44 77 NOTE THE QUOTE: TREVOR LAWRENCE

"He just kind of handles his business the way he does and prepares the same, studies the same, and I think what you're seeing is just him learning from mistakes that were made previously in the season, opportunities that we've missed, and he's just capitalizing that. That's a good player that's just taking correction and coaching and understanding what we're asking him to do. Just being better as a player."

- Head Coach Doug Pederson

"I judge a man by how he comes to work every day and the things that he is able to do for his team, whether he's battling through injury or that he's going through something at home, whether he had a poor game last game, or whether he was written off last year. That's kind of how I view who a man is, and Trevor Lawrence has proved to me, if not anyone that he is here, and he's here to stay."

- WR Zay Jones

A MONTH TO REMEMBER

QB Trevor Lawrence had a single game best 129.8 passer rating to close out the Jaguars slate of games in November. His 108.2 passer rating in the months of November through December was the highest in the NFL.

PASSER RATING, NOV.-DEC. (Min. 150 attempts), NFL

RK.	PLAYER	PASSER RATING
1.	QB Trevor Lawrence (JAX)	108.2
2.	QB Jalen Hurts (PHI)	104.1
3.	QB Jared Goff (DET)	102.9
4.	QB Joe Burrow (CIN)	102.6
5.	QB Patrick Mahomes (K.C.)	101.5

Lawrence's 69.7 completion percentage in the months of November through December was the third-highest in the NFL. Lawrence only threw one interception in these two months.

COMPLETION PERCENTAGE, NOV.-DEC., NFL

RK.	PLAYER	COMPLETION %
1.	QB Justin Herbert (LAC)	69.9
2.	QB Dak Prescott (DAL)	69.8
3.	QB Trevor Lawrence (JAX)	69.7
4.	QB Geno Smith (SEA)	68.8
5.	QB Joe Burrow (CIN)	68.7

THROUGH THE AIR AND ON THE GROUND

QB Trevor Lawrence rushed for his fifth TD of the season against the Jets in Week 16, becoming the first Jaguars quarterback to rush for at least five TDs in a season since QB David Garrard in 2010.

Lawrence has thrown for 24 TDs and rushed for five TDs in 2022. He is one of four players in the NFL with at least 20 passing TDs and five rushing TDs.

PLAYERS WITH AT LEAST 20 PASSING TDS & FIVE RUSHING TDS, NFL, 2022

PLAYER	PASSING TDS	RUSHING TDS
QB Trevor Lawrence (JAX)	24	5
QB Josh Allen (BUF)	32	7
QB Jalen Hurts (PHI)	22	13
QB Joe Burrow (CIN)	34	5

RUSHING TDS, SINGLE SEASON, FRANCHISE HISTORY

PLAYER	PASSING TDS	RUSHING TDS
QB David Garrard (2010)	23	5
QB Trevor Lawrence (2022)	24	5
QB Mark Brunell (1995)	15	4

DUVAL WALL

The Jaguars offensive line has given up zero sacks in a game six times this season. Jacksonville has surrendered 27 sacks through 16 games. Jaguars quarterbacks have been sacked on just 4.57 percent of their dropbacks this year, the fourth lowest mark in the NFL.

SACK PERCENTAGE, NFL, 2022

R	C. TEAM	SACK PERCENTAGE
1	. Tampa	2.98
2	. Kansas City	3.70
3	. Detroit	3.99
4	. Jacksonville	4.57
5	. Dallas	4.78



JAGUARS NOTES

HOW GOOD IS THAT?

Since Week 9, QB Trevor Lawrence has been at or near the top in several passing categories.

106.0

With a QB rating of **106.0**, Lawrence has the best rating of any quarterback in the NFL since Week 9. His eight games with a QB rating of at least 100.0 this season is a franchise record.

70.5

Lawrence's **70.5** completion percentage is first in the NFL since Week 9. He has completed at least 70 percent of his passes in five of his last eight games.

14

In his last eight games, Lawrence has thrown **14** touchdown passes including a single game careerhigh four in week 15 against Dallas.

2

Since Week 9, Lawrence has thrown just **two** interceptions to 14 passing touchdowns, which is fourth in interception percentage (0.7%).



RUNNING FREETIENE

RB Travis Etienne Jr. reached 1,000 rushing yards in Week 16 against the Jets. He became the fourth running back in franchise history to record at least 1,000 rushing yards in his first 15 career games. Through Jaguars players' first 16 games, Etienne Jr. is second.

RUSHING YARDS, FIRST 16 GAMES FRANCHISE HISTORY

RK.	PLAYER	YEAR	YARDS
1.	RB Fred Taylor	1998	1,223
2.	RB Travis Etienne Jr.	2022	1,108
3.	RB James Robinson	2020	1,070
4.	RB Leonard Fournette	2017	1,040
5.	RB Maurice Jones-Drew	2006	941

FA7Y F

TE Evan Engram has caught 69 passes for 739 yards and four TDs this season. With last Sunday's 16-yard reception at the Texans, Engram set a new franchise record for receiving yards by a tight end. Engram's 69 receptions and his 739 yards are the fourth-most among tight ends in the NFL this season.

RECEPTIONS, TIGHT ENDS, NFL, 2022

RK.	PLAYER (YEAR)	RECEPTIONS	YARDS
1.	TE Travis Kelce (K.C.)	104	1,300
2.	TE T.J. Hockenson (DET/MIN)	85	898
3.	TE Mark Andrews (BAL)	73	847
4.	TE Evan Engram (JAX)	69	739
5.	TE Tyler Higbee (LAR)	68	587

RECEIVING YARDS BY TIGHT ENDS, SEASON, FRANCHISE HISTORY

RK.	PLAYER (YEAR)	RECEPTIONS	YARDS
1.	TE Evan Engram (2022)	69	739
2.	TE Kyle Brady (2000)	64	729
3.	TE Marcedes Lewis (2010)	58	700
4.	TE Pete Mitchell (1996)	52	575
5.	TE Marcedes Lewis (2012)	52	540

44 77 NOTE THE QUOTE: EVAN ENGRAM

"He's been awesome. The whole season, honestly. We've talked a lot about it, he's one of my favorite teammates, just the way he prepares, the way he works. I don't think there's a guy who practices harder than Evan. He works super hard, and to see that pay off finally in the stats. Obviously, there's a lot that he does that kind of goes unnoticed. I think he's had a great year."

- QB Trevor Lawrence

TREMENDOUS TRIO



WR Zay Jones (78), WR Christian Kirk (78) and TE Evan Engram (69) have each caught 60-plus passes this season. The Jaguars are one of only two teams in the NFL to have three players with 60-or-more receptions this season. If Engram catches one pass, it will be the first time in franchise history that three players have had 70+ receptions in a season.

NO FLY ZONE

Through 16 games, the Jaguars lead the NFL with 90 passes defensed. Jacksonville has recorded at least five passes defensed in 11 of 16 contests this season.

PASSES DEFENSED NFL, 2022

RK.	TEAM	PASSES DEFENSED
1.	Jacksonville Jaguars	90
2.	Buffalo Bills	83
3.	Minnesota Vikings	81
4.	Cleveland Browns	78
	Kansas City Chiefs	78
6.	Philadelphia Eagles	76
	Pittsburgh Steelers	76
	Seattle Seahawks	76
	Tennessee Titans	76



JAGUARS NOTES

DYNAMIC DUO

Jaguars cornerbacks Darious Williams (15) and Tyson Campbell (14) have both set new career highs in passes defensed this season. Both also rank in the top six in the NFL this season in passes defensed. The pair is the only cornerback tandem to rank in the top six this season.

PASSES DEFENSED NFL, 2022

RK.	PLAYER (TEAM)	PASSES DEFENSED
1.	CB Sauce Gardner (NYJ)	16
2.	CB Darious Williams (JAX)	15
	CB James Bradberry (PHI)	15
	CB Jalen Ramsey (LAR)	15
	CB Tariq Woolen (SEA)	15
6.	CB Tyson Campbell (JAX)	14
	CB Patrick Peterson (MIN)	14
	CB Cameron Sutton (PIT)	14
	CB Michael Davis (LAC)	14
	CB Trevon Diggs (DAL)	14
	CB Denzel Ward (CLE)	14

KEEP IT 100



LB Foye Oluokun (171 tackles), S Rayshawn Jenkins (109 tackles) and LB Devin Lloyd (112 tackles) have all surpassed the 100 tackles mark this season. The Jaguars are one of four teams in the NFL with three players with at least 100 tackles this season. Both Jenkins and Lloyd have reached 100 total tackles for the first time in their career.

FOYELICIOUS

LB Foye Oluokun has posted a team high 119 solo tackles through Week 17. In four consecutive games against Baltimore, Tennessee, Detroit and Dallas, he produced double-digit solo tackle efforts. He currently leads the NFL in both solo tackles (119) and total tackles (171).

SOLO TACKLES NFL, 2022

	RK.	PLAYER (TEAM)	SOLO TACKLES	TOTAL TACKLES
Ī	1.	LB Foye Oluokun (JAX)	119	171
	2.	LB Jordyn Brooks (SEA)	103	161
	3.	LB Nick Bolton (K.C.)	100	165
	4.	LB Zaire Franklin (IND)	97	160
	5.	LB Bobby Okereke (IND)	95	146

Oluokun's 18 total tackles in Week 12 against Baltimore and S Rayshawn Jenkins' 18 total tackles in Week 15 against Dallas are tied for the third most in a single game in the NFL this season. This is the most in franchise history in a single game since 2015.

TACKLES IN A SINGLE GAME, NFL, 2022

RK.	PLAYER	SOLO TACKLES	TACKLES
1.	LB Alex Singleton (DEN)	19	21
2.	LB Alex Singleton (DEN)	13	20
3.	S Rayshawn Jenkins (JAX)	9	18
	LB Foye Oluokun (JAX)	13	18
	LB Kamu Grugier-Hill (HOU)	14	18
	LB Josey Sewell (DEN)	8	18
	LB Nick Bolton (K.C.)	8	18

TAKETH AWAY

In their last four games, the Jaguars defense has forced nine turnovers including a fumble returned for a touchdown last week at Houston. Jacksonville currently ranks fifth in the NFL with 25 takeaways.

TURNOVERS NFL. 2022

RK.	TEAM	INTS	FUMBLES	TAKEAWAYS
1.	DAL	15	17	32
2.	PHI	17	10	27
	N.E.	18	9	27
4.	S.F.	17	9	26
5.	JAX	13	12	25

MAKING HISTORY

S Rayshawn Jenkins posted a career high total (18) and solo (9) tackles to lead the Jaguars defense in Jacksonville's Week 15 victory against the Cowboys.

Jenkins recorded a single-game career-high two interceptions and according to Pro Football Reference, Jenkins is the only player in NFL history to record at least 18 tackles and two INTs in a game.

Among players with two INTs in a single game in franchise history, S Rayshawn Jenkins is the only player with two INTs and 10-plus tackles.

The sixth-year safety was voted as the AFC Defensive Player of the Week for Week 15.



COOKE'S CORNER

In Week 17 at Houston, P Logan Cooke punted five times with a long of 57 yards, and four punts were downed inside the 20. One of those punts was downed at the 1-yard line by CB Chris Claybrooks.

NET PUNTING AVERAGE, NFL HISTORY MIN. 250 PUNTS

RK.	PLAYER (TEAM/YEAR)	PUNTS	PUNTING AVG.
1.	P Logan Cooke (JAX, 2018-2022)	335	43.1
2.	P Johnny Hekker (2012-2022)	802	43.0
3.	P Michael Dickson (SEA, 2018-2022)	357	42.7
4.	P Cameron Johnston (PHI/HOU, 2018-2022)	375	42.0
5.	P Thomas Morstead (2009-2022)	794	41.6



JAGUARS STATE OF MIND

WHERE DOES THE JAGAURS ROSTER COME FROM?

Jaguars players on the active roster represent 20 states and two countries. The state with the most players is Florida with seven. Both DL Adam Gotsis and CB Tevaughn Campbell are the only two players not originally from the United States on the active roster. Gotsis is originally from Melbourne, Australia while Campbell is from Toronto, Canada.



ALABAMA (1)

S Daniel Thomas - Montgomery

ARIZONA (1)

WR Christian Kirk - Scottsdale

ARKANSAS (1)

CB Montaric Brown - Ashdown

CALIFORNIA (5)

DL Roy Robertson-Harris - Oakland LB Devin Lloyd - Chula Vista WR Marvin Jones Jr. - Long Beach WR Jamal Agnew - San Diego LB Caleb Johnson - Point Loma

COLORADO (2)

S Andrew Wingard - Arvada LB Chad Muma - Lone Tree

FLORIDA (6)

CB Darious Williams - Jacksonville OL Jawaan Taylor - Cocoa LB Shaquille Quarterman - Orange Park S Rayshawn Jenkins - St. Petersburg CB Tyson Campbell - Miramar S Tyree Gillespie - Ocala

GEORGIA (4)

OLB Travon Walker - Thomaston QB Trevor Lawrence - Cartersville OLB Arden Key - College Park TE Evan Engram - Powder Springs

ILLINOIS (3)

K Riley Patterson - Edwardsville WR Kendric Pryor - Hazel Crest OL Blake Hance - Jacksonville

IOWA (1)

OL Brandon Scherff - Denison

KENTUCKY (1)

DL Corey Peters - Louisville

LOUISIANA (1)

RB Travis Etienne Jr. - Jennings

MISSISSIPPI (4)

RB Snoop Conner - Hattiesburg P Logan Cooke - Darbun WR Tim Jones - Biloxi

MISSOURI (1)

LB Foyesade Oluokun - St. Louis

NEW JERSEY (1)

OLB Josh Allen - Montclair

NEW YORK (3)

S Andre Cisco - Queens DL Folorunso Fatukasi - Far Rockaway TE Chris Manhertz - Bronx

NORTH CAROLINA (1)

OL Tyler Shatley - Icard

OHIO (3)

TE Luke Farrell - Perry OL Luke Fortner - Sylvania DT DaVon Hamilton - Pickerington

TENNESSEE (3)

QB C.J. Beathard - Franklin CB Chris Claybrooks - Nashville CB Tre Herndon - Chattanooga

IEXAS (5)

WR Zay Jones - Austin OL Walker Little - Houston LS Ross Matiscik - Mckinney RB JaMycal Hasty - Longview OLB K'Lavon Chaisson - Houston

VIRGINIA (1)

OLB De'Shaan Dixon - Chesapeake

WISCONSIN (2)

TE Dan Arnold - Janesville OL Cole Van Lanen - Green Bay

AUSTRALIA (1)

DL Adam Gotsis - Melbourne

CANADA (1)

CB Tevaughn Campbell - Toronto



TEAM RANKINGS

Selfmore Revens	AMERICAN FOOTBALL CONFERENCE									
Saltmore Revers			OFFENSE		TOTAL		DACC			
Buffalo Bills	Baltimore Ravens									
Cincinnal Bengals		•	•		-					
Deriver Forcings		8	14	4	3	4	8			
Houston Feans					•					
Incidanapolis Colts					•					
Jacksonville Jagours							-			
Name	· · · · · · · · · · · · · · · · · · ·									
Los Angeles Chargers		*1	8	*1		8				
Mant Displains	3	-	-	•		· -				
New England Patriots 13 10 10 5 5 9										
New York Jess 10	•	_		_	·-	•				
Pitsbury Steelers 11					-					
Tennessee Tians							•			
OFFENSE OFFENSE TOTAL RUSH PASS		15	5	16	14	*1	16			
NATIONAL CARDINAL FACING ACTIONAL CARDINAL FACING ACTIONAL F		NATIONAL		IFERENCE						
Arizona Cardinals		TOTAL		DACC	TOTAL		DACC			
Atlanta Falcons	Arizona Cardinals									
Carolina Panthers					·					
Chicago Bears 15			_							
Detroit Lions			•				7			
Green Bay Packers 8										
Los Angeles Rams 16 15 13 7 2 11 Minnesota Vikings 6 14 2 15 8 16 New Orleans Saints 9 3 12 11 13 8 Philadelphia Eagles *1 4 4 *1 6 *1* Son Francisco Vers 3 6 6 2 *1* 10 Son Francisco Vers 3 6 6 2 *1* 10 7 11 5 12 15 9 7 11 5 12 15 9 7 11 5 12 15 9 7 11 5 12 15 9 7 11 5 12 15 9 7 11 8 12 12				-		• •				
Minnesota Vikings	·		•	•						
New Orleans Saints					•					
New York Giants										
San Francisco 49ers 3 6 6 2 11 10 San Francisco 49ers 7 11 5 12 15 9 Tampa Bay Buccaneers 5 16 11 1 3 4 5 5 5 Washington Commanders 11 10 11 3 4 4 5 5 5 Washington Commanders 11 10 11 3 4 4 5 5 5 Washington Commanders 11 10 11 3 4 4 5 5 5 Washington Commanders 11 10 11 3 4 4 5 5 5 Washington Commanders 11 10 11 3 4 4 4 5 5 5 Washington Commanders 11 10 11 3 4 4 4 5 5 5 Washington Commanders 11 10 11 3 4 4 4 4 4 4 5 5 5 5 Washington Commanders 11 10 11 3 4 4 4 4 4 4 4 5 5 5 5 Washington Commanders 11 10 11 3 4 4 4 4 4 4 4 4 4 4 4 4 4 4 4 4 4		9		12	11					
Seattle Seahawks 7	Philadelphia Eagles	•	•		·	_	-			
Tampa Bay Buccaneers 5 16 *1 4 5 5 Washington Commanders 11 10 11 3 3 4 4 NATIONAL FOOTBALL LEAGUE OFFENSE DEFENSE TOTAL RUSH PASS Arizona Cardinals 21 20 18 21 13 25 Atlanta Falcons 25 3 31 29 24 26 Baltimore Ravens 18 2 29 111 3 24 Buffalo Bills 4 9 8 *1 4 8 Carolina Parithers 27 12 28 22 19 23 Chicago Bears 28 *1 32 28 31 14 28 Carolina Parithers 27 12 28 22 19 23 Chicago Bears 28 *1 32 22 19 2 22 19						· · · · · · · · · · · · · · · · · · ·				
Washington Commanders							· · · · · · · · · · · · · · · · · · ·			
NATIONAL FOOTBALL LEAGUE				•	•		-			
Arizona Cardinals 21 20 18 21 13 25 Atlanta Falcons 25 3 31 29 24 28 Baltimore Ravens 18 2 29 11 3 24 Buffalo Bills 4 9 8 *1 4 8 Carolina Panthers 27 12 28 22 19 23 Cinciana Bears 28 *1 32 28 31 14 Cincianati Bengals 14 29 6 6 5 15 Cincinati Bengals 14 29 6 6 5 15 Cincinati Bengals 14 29 6 6 5 15 Dallas Cowboys 8 7 14 14 21 7 10 Denver Broncos 24 22 19 7 12 12 25 7 Deltroit Lions 3 13 1				11	3	/1	/1			
Arizona Cardinals 21 20 18 21 13 25 Atlanta Falcons 25 3 31 29 24 26 Baltimore Ravens 18 2 29 11 3 24 Buffalo Bills 4 9 8 *1 4 8 Carolina Panthers 27 12 28 22 19 23 Chicago Bears 28 *1 32 28 31 14 Cicicanda Browns 13 6 22 12 25 7 Cleveland Browns 13 6 22 12 25 7 Dallas Cowboys 8 7 14 14 21 T 10 Dervor Lions 3 11 7 32 29 30 Green Bay Packers 16 13 17 18 26 4 Houston Texans 32 31 17 32 29	Washington Communicers				3		4			
Atlanta Falcons	Washington communicers	NATION	AL FOOTBALL L OFFENSE	EAGUE		DEFENSE				
Baltimore Ravens 18 2 29 11 3 24 Buffalo Bilts 4 9 8 *1 4 8 Carolina Panthers 27 12 28 21 19 23 Chicago Bears 28 *1 32 28 31 14 Cincinnati Bengals 14 29 6 6 5 5 7 Cincinnati Bengals 14 29 6 6 5 5 7 Cincinnati Bengals 14 29 6 6 5 5 7 Cicveland Browns 13 6 22 12 25 7 Dallas Cowboys 8 7 14 14 21 T 10 Denver Broncos 24 22 19 7 12 12 29 30 30 30 30 30 30 30 30 30 30 30 31 11<		NATION TOTAL	AL FOOTBALL L OFFENSE RUSH	EAGUE PASS	TOTAL	DEFENSE RUSH	PASS			
Buffalo Bills 4 9 8 *1 4 8 Carolina Panthers 27 12 28 22 19 23 Cincina Bengals 14 29 6 6 5 15 Cincinati Bengals 14 29 6 6 5 15 Cleveland Browns 13 6 22 12 25 7 Dallas Cowboys 8 7 14 14 21 T 10 Denver Broncos 24 22 19 7 12 12 Dervoit Lions 3 11 7 32 29 30 Green Bay Packers 16 13 17 18 26 4 Houston Texans 32 31 15 30 32 29 30 Green Bay Packers 16 13 17 18 26 4 Houston Texans 12 12 13 17 <t< td=""><td>Arizona Cardinals</td><td>NATION TOTAL 21</td><td>AL FOOTBALL L OFFENSE RUSH 20</td><td>PASS 18</td><td>TOTAL 21</td><td>DEFENSE RUSH 13</td><td>PASS 25</td></t<>	Arizona Cardinals	NATION TOTAL 21	AL FOOTBALL L OFFENSE RUSH 20	PASS 18	TOTAL 21	DEFENSE RUSH 13	PASS 25			
Chicago Bears 28 *1 32 28 31 14 Cincinarti Bengals 14 29 6 6 5 15 Cleveland Browns 13 6 22 12 25 7 Dallas Cowboys 8 7 14 14 21 T 10 Denver Broncos 24 22 19 7 12 12 Dervoit Lions 3 11 7 32 29 30 Green Bay Packers 16 13 17 18 26 4 Houston Texans 32 31 25 30 32 13 Indianapolis Cotts 29 24 23 16 23 11 Jacksonville Jaguars 7 10 10 23 11 28 Kansas City Chiefs *1 21 *1 13 9 19 Las Vegas Raiders 10 16 11 26	Arizona Cardinals	NATION TOTAL 21 25	AL FOOTBALL L OFFENSE RUSH 20 3	PASS 18 31	TOTAL 21 29	DEFENSE RUSH 13 24	PASS 25 26			
Cincinnati Bengals 14 29 6 6 5 15 Cleveland Browns 13 6 22 12 25 7 Dallas Cowboys 8 7 14 14 21 T 10 Derroit Lions 8 7 14 14 21 T 10 Derroit Lions 3 11 7 32 29 30 Green Bay Packers 16 13 17 18 26 4 Houston Texans 32 31 25 30 32 13 Indianapolis Cotts 29 24 23 16 23 11 Jacksonville Jaguars 7 10 10 23 11 28 Kansas City Chiefs *1 21 *1 13 9 19 Las Vegas Raiders 10 16 11 26 17 29 Los Angeles Chargers 9 30 4 <t< td=""><td>Arizona Cardinals</td><td>NATION TOTAL 21 25 18</td><td>AL FOOTBALL L OFFENSE RUSH 20 3 2</td><td>PASS 18 31 29</td><td>TOTAL 21 29 11</td><td>DEFENSE RUSH 13 24 3</td><td>PASS 25 26 24</td></t<>	Arizona Cardinals	NATION TOTAL 21 25 18	AL FOOTBALL L OFFENSE RUSH 20 3 2	PASS 18 31 29	TOTAL 21 29 11	DEFENSE RUSH 13 24 3	PASS 25 26 24			
Cleveland Browns 13 6 22 12 25 7 Dallas Covboys 8 7 14 14 21 T 10 Denver Broncos 24 22 19 7 12 12 12 Detroit Lions 3 11 7 32 29 30 Green Bay Packers 16 13 17 18 26 4 Houston Texans 32 31 25 30 32 13 Indianapolis Colts 29 24 23 16 23 11 Jacksonville Jaguars 7 10 10 23 11 28 Kansas City Chiefs *1 21 *1 13 9 19 Las Vegas Raiders 10 16 11 26 17 29 Los Angeles Chargers 9 30 4 19 27 6 Los Angeles Chargers 9 30 4	Arizona Cardinals	NATION TOTAL 21 25 18 4 27	AL FOOTBALL L OFFENSE RUSH 20 3 2 9 12	PASS 18 31 29 8 28	TOTAL 21 29 11 *1 22	DEFENSE RUSH 13 24 3 4	PASS 25 26 24 8 23			
Dallas Cowboys 8 7 14 14 21 T 10 Denver Broncos 24 22 19 7 12 12 Derroit Lions 3 111 7 32 29 30 Green Bay Packers 16 13 17 18 26 4 Houston Texans 32 31 25 30 32 13 Indianapolis Colts 29 24 23 16 23 11 Jacksonville Jaguars 7 10 10 23 11 28 Kansas City Chiefs *1 21 *1 13 9 19 Las Vegas Raiders 10 16 11 26 17 29 Kansas City Chiefs *1 21 *1 13 9 19 Las Vegas Raiders 10 16 11 26 17 29 Las Vegas Raiders 10 16 11 26	Arizona Cardinals	NATION TOTAL 21 25 18 4 27 28	AL FOOTBALL L OFFENSE RUSH 20 3 2 9 12 *1	PASS 18 31 29 8 28 32	TOTAL 21 29 11 *1 22 28	DEFENSE RUSH 13 24 3 4 19 31	PASS 25 26 24 8 23 14			
Denver Broncos 24 22 19 7 12 12 Detroit Lions 3 11 7 32 29 30 Green Bay Packers 16 13 17 18 26 4 Houston Texans 32 31 25 30 32 13 Indianapolis Colts 29 24 23 16 23 11 Jacksonville Jaguars 7 10 10 23 11 28 Kansas City Chiefs *1 21 *1 13 9 19 Las Vegas Raiders 10 16 11 26 17 29 Los Angeles Chargers 9 30 4 19 27 6 Los Angeles Rams 31 28 27 17 10 22 Miami Dolphins 6 26 3 20 8 27 Mew England Patriots 26 23 21 9 6	Arizona Cardinals Atlanta Falcons Baltimore Ravens Buffalo Bills Carolina Panthers Chicago Bears Cincinnati Bengals	NATION TOTAL 21 25 18 4 27 28 14	AL FOOTBALL L OFFENSE RUSH 20 3 2 9 12 *1 29	PASS 18 31 29 8 28 32 6	TOTAL 21 29 11 *1 22 28 6	DEFENSE RUSH 13 24 3 4 19 31 5	PASS 25 26 24 8 23 14			
Detroit Lions 3 11 7 32 29 30 Green Bay Packers 16 13 17 18 26 4 Houston Texans 32 31 25 30 32 13 Indianapolis Cotts 29 24 23 16 23 11 Jacksonville Jaguars 7 10 10 23 11 28 Kansas City Chiefs *1 21 *1 13 9 19 Las Vegas Raiders 10 16 11 26 17 29 Los Angeles Chargers 9 30 4 19 27 6 Los Angeles Rams 31 28 27 17 10 22 Miami Dotphins 6 26 3 20 8 27 Minnesota Vikings 12 27 5 31 20 31 New Orlands Saints 19 19 16 10 21	Arizona Cardinals Atlanta Falcons Baltimore Ravens Buffalo Bills Carolina Panthers Chicago Bears Cincinnati Bengals Cleveland Browns	NATION TOTAL 21 25 18 4 27 28 14 13	AL FOOTBALL L OFFENSE RUSH 20 3 2 9 12 *1 29 6	PASS 18 31 29 8 28 32 6 22	TOTAL 21 29 11 *1 22 28 6 12	DEFENSE RUSH 13 24 3 4 19 31 5 25	PASS 25 26 24 8 23 14 15			
Houston Texans	Arizona Cardinals Atlanta Falcons Baltimore Ravens Buffalo Bills Carolina Panthers Chicago Bears Cincinnati Bengals Cleveland Browns Dallas Cowboys	NATION TOTAL 21 25 18 4 27 28 14 13 8	AL FOOTBALL L OFFENSE RUSH 20 3 2 9 12 *1 29 6 7	PASS 18 31 29 8 28 32 6 22 14	TOTAL 21 29 11 *1 22 28 6 12	DEFENSE RUSH 13 24 3 4 19 31 5 25 21 T	PASS 25 26 24 8 23 14 15 7			
Indianapolis Colts 29	Arizona Cardinals Atlanta Falcons Baltimore Ravens Buffalo Bills Carolina Panthers Chicago Bears Cincinnati Bengals Cleveland Browns Dallas Cowboys Denver Broncos	NATION TOTAL 21 25 18 4 27 28 14 13 8 24	AL FOOTBALL L OFFENSE RUSH 20 3 2 9 12 *1 29 6 7 22	PASS 18 31 29 8 28 32 6 22 14	TOTAL 21 29 11 *1 22 28 6 12 14 7	DEFENSE RUSH 13 24 3 4 19 31 5 25 21 T 12	PASS 25 26 24 8 23 14 15 7 10			
Jacksonville Jaguars 7 10 10 23 11 28 Kansas City Chiefs *1 21 *1 13 9 19 Las Vegas Raiders 10 16 11 26 17 29 Los Angeles Chargers 9 30 4 19 27 6 Los Angeles Rams 31 28 27 17 10 22 Miami Dolphins 6 26 3 20 8 27 Minnesota Vikings 12 27 5 31 20 31 New England Patriots 26 23 21 9 6 17 New Orleans Saints 19 19 16 10 21 T 3 New York Giants 17 4 26 24 28 16 New York Jets 22 25 15 4 16 2 Philadelphia Eagles 2 5 9 2	Arizona Cardinals Atlanta Falcons Baltimore Ravens Buffalo Bills Carolina Panthers Chicago Bears Cincinnati Bengals Cleveland Browns Dallas Cowboys Denver Broncos Detroit Lions	NATION TOTAL 21 25 18 4 27 28 14 13 8 24 3	AL FOOTBALL L OFFENSE RUSH 20 3 2 9 12 *1 29 6 7 22 11	PASS 18 31 29 8 28 32 6 22 14 19 7	TOTAL 21 29 11 *1 22 28 6 12 14 7	DEFENSE RUSH 13 24 3 4 19 31 5 25 21 T 12 29	PASS 25 26 24 8 23 14 15 7 10 12 30			
Kansas City Chiefs *1 21 *1 13 9 19 Las Vegas Raiders 10 16 11 26 17 29 Los Angeles Chargers 9 30 4 19 27 6 Los Angeles Rams 31 28 27 17 10 22 Miami Dolphins 6 26 3 20 8 27 Minnesota Vikings 12 27 5 31 20 8 27 Minnesota Vikings 12 27 5 31 20 3 <	Arizona Cardinals	NATION TOTAL 21 25 18 4 27 28 14 13 8 24 3 16 32	AL FOOTBALL L OFFENSE RUSH 20 3 2 9 12 *1 29 6 7 22 11 13 31	PASS 18 31 29 8 28 32 6 22 14 19 7 17 25	TOTAL 21 29 11 *1 22 28 6 12 14 7 32 18	DEFENSE RUSH 13 24 3 4 19 31 5 25 21 T 12 29 26 32	PASS 25 26 24 8 23 14 15 7 10 12 30 4 13			
Las Vegas Raiders 10 16 11 26 17 29 Los Angeles Chargers 9 30 4 19 27 6 Los Angeles Rams 31 28 27 17 10 22 Miami Dolphins 6 26 3 20 8 27 Minnesota Vikings 12 27 5 31 20 31 New England Patriots 26 23 21 9 6 17 New Orleans Saints 19 19 16 10 21 T 3 New York Giants 17 4 26 24 28 16 New York Jets 22 25 15 4 16 2 Philadelphia Eagles 2 2 25 15 4 16 2 Philadelphia Eagles 2 5 9 2 18 *1 San Francisco 49ers 2 5 8 13 3 *1 20 Seattle Seahawks 15 18	Arizona Cardinals Atlanta Falcons Baltimore Ravens Buffalo Bills Carolina Panthers Chicago Bears Cincinnati Bengals Cleveland Browns Dallas Cowboys Denver Broncos Detroit Lions Green Bay Packers Houston Texans Indianapolis Colts	NATION TOTAL 21 25 18 4 27 28 14 13 8 24 3 16 32 29	AL FOOTBALL L OFFENSE RUSH 20 3 2 9 12 *1 29 6 7 22 11 13 31 24	PASS 18 31 29 8 28 32 6 22 14 19 7 17 25 23	TOTAL 21 29 11 *1 22 28 6 12 14 7 32 18 30 16	DEFENSE RUSH 13 24 3 4 19 31 5 25 21 T 12 29 26 32 23	PASS 25 26 24 8 23 14 15 7 10 12 30 4 13			
Los Angeles Chargers 9 30 4 19 27 6 Los Angeles Rams 31 28 27 17 10 22 Miami Dolphins 6 26 3 20 8 27 Minnesota Vikings 12 27 5 31 20 31 New England Patriots 26 23 21 9 6 17 New Orleans Saints 19 19 16 10 21 T 3 New York Giants 17 4 26 24 28 16 New York Jets 22 25 15 4 16 2 Philadelphia Eagles 2 2 25 15 4 16 2 Philadelphia Eagles 2 5 9 2 18 *1 Pittsburgh Steelers 23 17 24 15 7 21 San Francisco 49ers 5 8 13 3 *1 20 Seattle Seahawks 15 18 12	Arizona Cardinals Atlanta Falcons Baltimore Ravens Buffalo Bills Carolina Panthers Chicago Bears Cincinnati Bengals Cleveland Browns Dallas Cowboys Denver Broncos Detroit Lions Green Bay Packers Houston Texans Indianapolis Cotts Jacksonville Jaguars	NATION TOTAL 21 25 18 4 27 28 14 13 8 24 3 16 32 29 7	AL FOOTBALL L OFFENSE RUSH 20 3 2 9 12 *1 29 6 7 22 11 13 31 24 10	PASS 18 31 29 8 28 32 6 22 14 19 7 17 25 23 10	TOTAL 21 29 11 *1 22 28 6 12 14 7 32 18 30 16 23	DEFENSE RUSH 13 24 3 4 19 31 5 25 21 T 12 29 26 32 23 11	PASS 25 26 24 8 23 14 15 7 10 12 30 4 13 11 28			
Los Angeles Rams 31 28 27 17 10 22 Miami Dolphins 6 26 3 20 8 27 Minnesota Vikings 12 27 5 31 20 31 New England Patriots 26 23 21 9 6 17 New Orleans Saints 19 19 16 10 21 T 3 New York Giants 17 4 26 24 28 16 New York Jets 22 25 15 4 16 2 Philadelphia Eagles 2 5 9 2 18 *1 Pittsburgh Steelers 23 17 24 15 7 21 San Francisco 49ers 5 8 13 3 *1 20 Seattle Seahawks 15 18 12 27 30 18 Tampa Bay Buccaneers 11 32 2 2 8 15 9 Tennessee Titans 30 15 30 25 2 32 Washington Commanders 20 14 20 5 14 5	Arizona Cardinals Atlanta Falcons Baltimore Ravens Buffalo Bills Carolina Panthers Chicago Bears Cincinnati Bengals Cleveland Browns Dallas Cowboys Denver Broncos Detroit Lions Green Bay Packers Houston Texans Indianapolis Colts Jacksonville Jaguars Kansas City Chiefs	NATION TOTAL 21 25 18 4 27 28 14 13 8 24 3 16 32 29 7 *1	AL FOOTBALL L OFFENSE RUSH 20 3 2 9 12 *1 29 6 7 22 11 13 31 24 10 21	PASS 18 31 29 8 28 32 6 22 14 19 7 17 25 23 10 *1	TOTAL 21 29 11 *1 22 28 6 12 14 7 32 18 30 16 23	DEFENSE RUSH 13 24 3 4 19 31 5 25 21 T 12 29 26 32 23 11	PASS 25 26 24 8 23 14 15 7 10 12 30 4 13 11 28			
Minnesota Vikings 12 27 5 31 20 31 New England Patriots 26 23 21 9 6 17 New Orleans Saints 19 19 16 10 21 T 3 New York Giants 17 4 26 24 28 16 New York Jets 22 25 15 4 16 2 Philadelphia Eagles 2 5 9 2 18 *1 Pittsburgh Steelers 23 17 24 15 7 21 San Francisco 49ers 5 8 13 3 *1 20 Seattle Seahawks 15 18 12 27 30 18 Tampa Bay Buccaneers 11 32 2 8 15 9 Tennessee Titans 30 15 30 25 2 32 Washington Commanders 20 14 20 5 14 5	Arizona Cardinals Atlanta Falcons Baltimore Ravens Buffalo Bills Carolina Panthers Chicago Bears Cincinnati Bengals Cleveland Browns Dallas Cowboys Denver Broncos Detroit Lions Green Bay Packers Houston Texans Indianapolis Colts Jacksonville Jaguars Kansas City Chiefs Las Vegas Raiders	NATION TOTAL 21 25 18 4 27 28 14 13 8 24 3 16 32 29 7 *1	AL FOOTBALL L OFFENSE RUSH 20 3 2 9 12 *1 29 6 7 22 11 13 31 24 10 21 16	PASS 18 31 29 8 28 32 6 22 14 19 7 17 25 23 10 *1	TOTAL 21 29 11 *1 22 28 6 12 14 7 32 18 30 16 23 13 26	DEFENSE RUSH 13 24 3 4 19 31 5 25 21 T 12 29 26 32 23 11 9 17	PASS 25 26 24 8 23 14 15 7 10 12 30 4 13 11 28 19			
New England Patriots 26 23 21 9 6 17 New Orleans Saints 19 19 16 10 21 T 3 New York Giants 17 4 26 24 28 16 New York Jets 22 25 15 4 16 2 Philadelphia Eagles 2 5 9 2 18 *1 Pittsburgh Steelers 23 17 24 15 7 21 San Francisco 49ers 5 8 13 3 *1 20 Seattle Seahawks 15 18 12 27 30 18 Tampa Bay Buccaneers 11 32 2 8 15 9 Tennessee Titans 30 15 30 25 2 32 Washington Commanders 20 14 20 5 14 5	Arizona Cardinals Atlanta Falcons Baltimore Ravens Buffalo Bills Carolina Panthers Chicago Bears Cincinnati Bengals Cleveland Browns Dallas Cowboys Denver Broncos Detroit Lions Green Bay Packers Houston Texans Indianapolis Colts Jacksonville Jaguars Kansas City Chiefs Las Vegas Raiders Los Angeles Chargers	NATION TOTAL 21 25 18 4 27 28 14 13 8 24 3 16 32 29 7 *1 10 9	AL FOOTBALL L OFFENSE RUSH 20 3 2 9 12 *1 29 6 7 22 11 13 31 24 10 21 16 30	PASS 18 31 29 8 28 32 6 22 14 19 7 17 25 23 10 *1 11 4	TOTAL 21 29 11 *1 22 28 6 12 14 7 32 18 30 16 23 13 26 19	DEFENSE RUSH 13 24 3 4 19 31 5 25 21 T 12 29 26 32 23 11 9 17 27	PASS 25 26 24 8 23 14 15 7 10 12 30 4 13 11 28 19 29 6			
New Orleans Saints 19 19 16 10 21 T 3 New York Giants 17 4 26 24 28 16 New York Jets 22 25 15 4 16 2 Philadelphia Eagles 2 5 9 2 18 *1 Pittsburgh Steelers 23 17 24 15 7 21 San Francisco 49ers 5 8 13 3 *1 20 Seattle Seahawks 15 18 12 27 30 18 Tampa Bay Buccaneers 11 32 2 8 15 9 Tennessee Titans 30 15 30 25 2 32 Washington Commanders 20 14 20 5 14 5	Arizona Cardinals Atlanta Falcons Baltimore Ravens Buffalo Bills Carolina Panthers Chicago Bears Cincinnati Bengals Cleveland Browns Dallas Cowboys Denver Broncos Detroit Lions Green Bay Packers Houston Texans Indianapolis Colts Jacksonville Jaguars Kansas City Chiefs Las Vegas Raiders Los Angeles Chargers Los Angeles Rams Miami Dolphins	NATION TOTAL 21 25 18 4 27 28 14 13 8 24 3 16 32 29 7 *1 10 9 31 6	AL FOOTBALL L OFFENSE RUSH 20 3 2 9 12 *1 29 6 7 22 11 13 31 24 10 21 16 30 28 26	PASS 18 31 29 8 28 32 6 22 14 19 7 17 25 23 10 *1 11 4 27 3	TOTAL 21 29 11 *1 22 28 6 12 14 7 32 18 30 16 23 13 26 19 17 20	DEFENSE RUSH 13 24 3 4 19 31 5 25 21 T 12 29 26 32 23 11 9 17 27 10 8	PASS 25 26 24 8 23 14 15 7 10 12 30 4 13 11 28 19 29 6 22 27			
New York Giants 17 4 26 24 28 16 New York Jets 22 25 15 4 16 2 Philadelphia Eagles 2 5 9 2 18 *1 Pittsburgh Steelers 23 17 24 15 7 21 San Francisco 49ers 5 8 13 3 *1 20 Seattle Seahawks 15 18 12 27 30 18 Tampa Bay Buccaneers 11 32 2 8 15 9 Tennessee Titans 30 15 30 25 2 32 Washington Commanders 20 14 20 5 14 5	Arizona Cardinals Atlanta Falcons Baltimore Ravens Buffalo Bills Carolina Panthers Chicago Bears Cincinnati Bengals Cleveland Browns Dallas Cowboys Denver Broncos Detroit Lions Green Bay Packers Houston Texans Indianapolis Colts Jacksonville Jaguars Kansas City Chiefs Las Vegas Raiders Los Angeles Chargers Los Angeles Rams Miami Dolphins Minnesota Vikings	NATION TOTAL 21 25 18 4 27 28 14 13 8 24 3 16 32 29 7 *1 10 9 31 6 12	AL FOOTBALL L OFFENSE RUSH 20 3 2 9 12 *1 29 6 7 22 11 13 31 24 10 21 16 30 28 26 27	PASS 18 31 29 8 28 32 6 22 14 19 7 17 25 23 10 *1 11 4 27 3 5	TOTAL 21 29 11 *1 22 28 6 12 14 7 32 18 30 16 23 13 26 19 17 20 31	DEFENSE RUSH 13 24 3 4 19 31 5 25 21 T 12 29 26 32 23 11 9 17 27 10 8 20	PASS 25 26 24 8 23 14 15 7 10 12 30 4 13 11 28 19 29 6 22 27 31			
New York Jets 22 25 15 4 16 2 Philadelphia Eagles 2 5 9 2 18 *1 Pittsburgh Steelers 23 17 24 15 7 21 San Francisco 49ers 5 8 13 3 *1 20 Seattle Seahawks 15 18 12 27 30 18 Tampa Bay Buccaneers 11 32 2 8 15 9 Tennessee Titans 30 15 30 25 2 32 Washington Commanders 20 14 20 5 14 5	Arizona Cardinals Atlanta Falcons Baltimore Ravens Buffalo Bills Carolina Panthers Chicago Bears Cincinnati Bengals Cleveland Browns Dallas Cowboys Denver Broncos Detroit Lions Green Bay Packers Houston Texans Indianapolis Colts Jacksonville Jaguars Kansas City Chiefs Las Vegas Raiders Los Angeles Chargers Los Angeles Chargers Miami Dolphins Minnesota Vikings New England Patriots	NATION TOTAL 21 25 18 4 27 28 14 13 8 24 3 16 32 29 7 *1 10 9 31 6 12 26	AL FOOTBALL L OFFENSE RUSH 20 3 2 9 12 *1 29 6 7 22 11 13 31 24 10 21 16 30 28 26 27 23	PASS 18 31 29 8 28 32 6 22 14 19 7 17 25 23 10 *1 11 4 27 3 5 21	TOTAL 21 29 11 *1 22 28 6 12 14 7 32 18 30 16 23 13 26 19 17 20 31	DEFENSE RUSH 13 24 3 4 19 31 5 25 21 T 12 29 26 32 23 11 9 17 27 10 8 20 6	PASS 25 26 24 8 23 14 15 7 10 12 30 4 13 11 28 19 29 6 22 27 31 17			
Philadelphia Eagles 2 5 9 2 18 *1 Pittsburgh Steelers 23 17 24 15 7 21 San Francisco 49ers 5 8 13 3 *1 20 Seattle Seahawks 15 18 12 27 30 18 Tampa Bay Buccaneers 11 32 2 8 15 9 Tennessee Titans 30 15 30 25 2 32 Washington Commanders 20 14 20 5 14 5	Arizona Cardinals Atlanta Falcons Baltimore Ravens Buffalo Bills Carolina Panthers Chicago Bears Cincinnati Bengals Cleveland Browns Dallas Cowboys Denver Broncos Detroit Lions Green Bay Packers Houston Texans Indianapolis Colts Jacksonville Jaguars Kansas City Chiefs Las Vegas Raiders Los Angeles Chargers Los Angeles Rams Miami Dolphins Minnesota Vikings New England Patriots New Orleans Saints	NATION TOTAL 21 25 18 4 27 28 14 13 8 24 3 16 32 29 7 *1 10 9 31 6 12 26 19	AL FOOTBALL L OFFENSE RUSH 20 3 2 9 12 *1 29 6 7 22 11 13 31 24 10 21 16 30 28 26 27 23 19	PASS 18 31 29 8 28 32 6 22 14 19 7 17 25 23 10 *1 11 4 27 3 5 21 16	TOTAL 21 29 11 *1 22 28 6 12 14 7 32 18 30 16 23 13 26 19 17 20 31 9 10	DEFENSE RUSH 13 24 3 4 19 31 5 25 21 T 12 29 26 32 23 11 9 17 27 10 8 20 6 21 T	PASS 25 26 24 8 23 14 15 7 10 12 30 4 13 11 28 19 29 6 22 27 31 17 3			
Pittsburgh Steelers 23 17 24 15 7 21 San Francisco 49ers 5 8 13 3 *1 20 Seattle Seahawks 15 18 12 27 30 18 Tampa Bay Buccaneers 11 32 2 8 15 9 Tennessee Titans 30 15 30 25 2 32 Washington Commanders 20 14 20 5 14 5	Arizona Cardinals Atlanta Falcons Baltimore Ravens Buffalo Bills Carolina Panthers Chicago Bears Cincinnati Bengals Cleveland Browns Dallas Cowboys Denver Broncos Detroit Lions Green Bay Packers Houston Texans Indianapolis Colts Jacksonville Jaguars Kansas City Chiefs Las Vegas Raiders Los Angeles Chargers Los Angeles Rams Miami Dolphins Minnesota Vikings New England Patriots New Orleans Saints New York Giants	NATION TOTAL 21 25 18 4 27 28 14 13 8 24 3 16 32 29 7 *1 10 9 31 6 12 26 19 17	AL FOOTBALL L OFFENSE RUSH 20 3 2 9 12 *1 29 6 7 22 11 13 31 24 10 21 16 30 28 26 27 23 19 4	PASS 18 31 29 8 28 32 6 22 14 19 7 17 25 23 10 *1 11 4 27 3 5 21 16 26	TOTAL 21 29 11 *1 22 28 6 12 14 7 32 18 30 16 23 13 26 19 17 20 31 9 10 24	DEFENSE RUSH 13 24 3 4 19 31 5 25 21 T 12 29 26 32 23 11 9 17 27 10 8 20 6 21 T 28	PASS 25 26 24 8 23 14 15 7 10 12 30 4 13 11 28 19 29 6 22 27 31 17 3 16			
San Francisco 49ers 5 8 13 3 *1 20 Seattle Seahawks 15 18 12 27 30 18 Tampa Bay Buccaneers 11 32 2 8 15 9 Tennessee Titans 30 15 30 25 2 32 Washington Commanders 20 14 20 5 14 5	Arizona Cardinals Atlanta Falcons Baltimore Ravens Buffalo Bills Carolina Panthers Chicago Bears Cincinnati Bengals Cleveland Browns Dallas Cowboys Denver Broncos Detroit Lions Green Bay Packers Houston Texans Indianapolis Colts Jacksonville Jaguars Kansas City Chiefs Las Vegas Raiders Los Angeles Chargers Los Angeles Rams Miami Dolphins Minnesota Vikings New England Patriots New York Giants New York Giants New York Jets	NATION TOTAL 21 25 18 4 27 28 14 13 8 24 3 16 32 29 7 *1 10 9 31 6 12 26 19 17 22	AL FOOTBALL L OFFENSE RUSH 20 3 2 9 12 *1 29 6 7 22 11 13 31 24 10 21 16 30 28 26 27 23 19 4 25	PASS 18 31 29 8 28 32 6 22 14 19 7 17 25 23 10 *1 11 4 27 3 5 21 16 26 15	TOTAL 21 29 11 *1 22 28 6 12 14 7 32 18 30 16 23 13 26 19 17 20 31 9 10 24 4	DEFENSE RUSH 13 24 3 4 19 31 5 25 21 T 12 29 26 32 23 11 9 17 27 10 8 20 6 21 T 28 16	PASS 25 26 24 8 23 14 15 7 10 12 30 4 13 11 28 19 29 6 22 27 31 17 3 16 2			
Tampa Bay Buccaneers 11 32 2 8 15 9 Tennessee Titans 30 15 30 25 2 32 Washington Commanders 20 14 20 5 14 5	Arizona Cardinals	NATION TOTAL 21 25 18 4 27 28 14 13 8 24 3 16 32 29 7 *1 10 9 31 6 12 26 19 17 22 2	AL FOOTBALL L OFFENSE RUSH 20 3 2 9 12 *1 29 6 7 22 11 13 31 24 10 21 16 30 28 26 27 23 19 4 25 5	PASS 18 31 29 8 28 32 6 22 14 19 7 17 25 23 10 *1 11 4 27 3 5 21 16 26 15 9	TOTAL 21 29 11 *1 22 28 6 12 14 7 32 18 30 16 23 13 26 19 17 20 31 9 10 24 4 2	DEFENSE RUSH 13 24 3 4 19 31 5 25 21 T 12 29 26 32 23 11 9 17 27 10 8 20 6 21 T 28 16 18	PASS 25 26 24 8 23 14 15 7 10 12 30 4 13 11 28 19 29 6 22 27 31 17 3 16 2 *1			
Tennessee Titans 30 15 30 25 2 32 Washington Commanders 20 14 20 5 14 5	Arizona Cardinals Atlanta Falcons Baltimore Ravens Buffalo Bills Carolina Panthers Chicago Bears Cincinnati Bengals Cleveland Browns Dallas Cowboys Denver Broncos Detroit Lions Green Bay Packers Houston Texans Indianapolis Colts Jacksonville Jaguars Kansas City Chiefs Las Vegas Raiders Los Angeles Chargers Los Angeles Chargers Los Angeles Rams Miami Dolphins Minnesota Vikings New England Patriots New Orleans Saints New York Giants New York Jets Phitadelphia Eagles Pittsburgh Steelers San Francisco 49ers	NATION TOTAL 21 25 18 4 27 28 14 13 8 24 3 16 32 29 7 *1 10 9 31 6 12 26 19 17 22 2 23 5	AL FOOTBALL L OFFENSE RUSH 20 3 2 9 12 *1 29 6 7 22 11 13 31 24 10 21 16 30 28 26 27 23 19 4 25 5 17 8	PASS 18 31 29 8 28 32 6 22 14 19 7 17 25 23 10 *1 11 4 27 3 5 21 16 26 15 9 24 13	TOTAL 21 29 11 *1 22 28 6 12 14 7 32 18 30 16 23 13 26 19 17 20 31 9 10 24 4 2 15 3	DEFENSE RUSH 13 24 3 4 19 31 5 25 21 T 12 29 26 32 23 11 9 17 27 10 8 20 6 21 T 28 16 16 18 7	PASS 25 26 24 8 23 14 15 7 10 12 30 4 13 11 28 19 29 6 22 27 31 17 3 16 2 *1 21 20			
Washington Commanders	Arizona Cardinals Atlanta Falcons Baltimore Ravens Buffalo Bills Carolina Panthers Chicago Bears Cincinnati Bengals Cleveland Browns Dallas Cowboys Denver Broncos Detroit Lions Green Bay Packers Houston Texans Indianapolis Colts Jacksonville Jaguars Kansas City Chiefs Las Vegas Raiders Los Angeles Chargers Los Angeles Rams Miami Dolphins Minnesota Vikings New England Patriots New Orleans Saints New York Giants New York Jets Philadelphia Eagles Pittsburgh Steelers San Francisco 49ers Seattle Seahawks	NATION TOTAL 21 25 18 4 27 28 14 13 8 24 3 16 32 29 7 *1 10 9 31 6 12 26 19 17 22 2 23 5 15	AL FOOTBALL L OFFENSE RUSH 20 3 2 9 12 *1 29 6 7 22 11 13 31 24 10 21 16 30 28 26 27 23 19 4 25 5 17 8 18	PASS 18 31 29 8 28 32 6 22 14 19 7 17 25 23 10 *1 11 4 27 3 5 21 16 26 15 9 24 13 12	TOTAL 21 29 11 *1 22 28 6 12 14 7 32 18 30 16 23 13 26 19 17 20 31 9 10 24 4 2 15 3 27	DEFENSE RUSH 13 24 3 4 19 31 5 25 21 17 12 29 26 32 23 11 9 17 27 10 8 20 6 21 1 28 16 18 7 *1	PASS 25 26 24 8 23 14 15 7 10 12 30 4 13 11 28 19 29 6 22 27 31 17 3 16 2 *1 21 20 18			
	Arizona Cardinals Atlanta Falcons Baltimore Ravens Buffalo Bills Carolina Panthers Chicago Bears Cincinnati Bengals Cleveland Browns Dallas Cowboys Denver Broncos Detroit Lions Green Bay Packers Houston Texans Indianapolis Colts Jacksonville Jaguars Kansas City Chiefs Las Vegas Raiders Los Angeles Chargers Los Angeles Rams Miami Dolphins Minnesota Vikings New England Patriots New Orleans Saints New York Jets Philadelphia Eagles Pittsburgh Steelers San Francisco 49ers Seattle Seahawks Tampa Bay Buccaneers	NATION TOTAL 21 25 18 4 27 28 14 13 8 24 3 16 32 29 7 *1 10 9 31 6 12 26 19 17 22 23 5 15 11	AL FOOTBALL L OFFENSE RUSH 20 3 2 9 12 *1 29 6 7 22 11 13 31 24 10 21 16 30 28 26 27 23 19 4 25 5 17 8 18 32	PASS 18 31 29 8 28 32 6 22 14 19 7 17 25 23 10 *1 11 4 27 3 5 21 16 26 15 9 24 13 12 2	TOTAL 21 29 11 *1 22 28 6 12 14 7 32 18 30 16 23 13 26 19 17 20 31 9 10 24 4 2 15 3 27 8	DEFENSE RUSH 13 24 3 4 19 31 5 25 21 T 12 29 26 32 23 11 9 17 27 10 8 20 6 21 T 28 16 18 7 *1 30 15	PASS 25 26 24 8 23 14 15 7 10 12 30 4 13 11 28 19 29 6 22 27 31 17 3 16 2 *1 21 20 18			
	Arizona Cardinals Atlanta Falcons Baltimore Ravens Buffalo Bills Carolina Panthers Chicago Bears Cincinnati Bengals Cleveland Browns Dallas Cowboys Denver Broncos Detroit Lions Green Bay Packers Houston Texans Indianapolis Colts Jacksonville Jaguars Kansas City Chiefs Las Vegas Raiders Los Angeles Chargers Los Angeles Rams Miami Dolphins Minnesota Vikings New England Patriots New Orleans Saints New York Giants New York Giants New York Jets Philadelphia Eagles Pittsburgh Steelers San Francisco 49ers Seattle Seahawks Tampa Bay Buccaneers Tennessee Titans	NATION TOTAL 21 25 18 4 27 28 14 13 8 24 3 16 32 29 7 *1 10 9 31 6 12 26 19 17 22 2 23 5 15 11 30	AL FOOTBALL L OFFENSE RUSH 20 3 2 9 12 *1 29 6 7 22 11 13 31 24 10 21 16 30 28 26 27 23 19 4 25 5 17 8 18 32 15	PASS 18 31 29 8 28 32 6 22 14 19 7 17 25 23 10 *1 11 4 27 3 5 21 16 26 15 9 24 13 12 2 30	TOTAL 21 29 11 *1 22 28 6 12 14 7 32 18 30 16 23 13 26 19 17 20 31 9 10 24 4 2 15 3 27 8	DEFENSE RUSH 13 24 3 4 19 31 5 25 21 T 12 29 26 32 23 11 9 17 27 10 8 20 6 21 T 28 16 18 7 *1 30 15 2	PASS 25 26 24 8 23 14 15 7 10 12 30 4 13 11 28 19 29 6 22 27 31 17 3 16 2 *1 21 20 18 9 32			



JAGUARS STATS

JACKSONVILLE .	JAGUAR!	S / REGUL	AR SE	ASON V	VEEK 17	/ THRO	UGH S	UNDAY,	JANUAR	
WON 8, LOST 8						DOLLG	PEDE	RSON (16	GAMES)	* RUSI
	L	22-28		O+ 14	/ashington				8,192	T. Etie
09/11 09/18	w	24-0			anapolis			5	8,360	J. Robi T. Law
09/25	W	38-10			A. Charger	s			7,964	J. Hast
10/02	L	21-29			hiladelphia			6	9,879	J. Agn
10/09	L	6-13		Hou					0,018	S. Con
10/16	Ļ	27-34			dianapolis				5,749	Z. Jone
10/23	L L	17-23			Giants				5,664	E. Engi
10/30 11/06	w	17-21 27-20		Den	ver Vegas				6,215 2,758	C. Kirk
11/13	Ľ	17-27			ansas City				2,730 3.493	C. Bear
11/27	w	28-27			imore				9,560	OPPON
12/04	L	14-40			etroit				0,743	* RECE
12/11	W	36-22		at T	ennessee				8,409	C. Kirk
12/18	W	40-34 (OT)		Dall					9,050	Z. Jone
12/22	W	19-3			.Y. Jets				0,043	E. Engi
01/01	VV	31-3	22 TEAR	at H I STATI	ouston			6	4,581	M. Jon
		20	ZZ ILAI	IJIAII	31103		AX	0	PP.	T. Etiei J. Agni
FIRST DOWNS							39		331	J. Hast
Rushing Passing							12 98		110 197	D. Arno
Penalty							70 29		24	J. Robi C. Man
	vn-Made/	Att				85/2		89/		T. Jone
	vn Efficien					41.			.8%	L. Farr
	own-Made					14/	27		/28	TEAM
Fourth Do	own Efficie	ency				51.9	9%		.6%	OPPON
TOTAL NET YARDS						5,8			594	* INTE
Avg. Per						36			5.9	A. Cisc
Total Play Avg. Per	ys Dlav					1,0	125 5.7	1,	034 5.5	R. Jenl
NET YARDS RUSHIN	IC IC					2,0		1.5	3.3 304	D. Lloy
Avg. Per						13			2.8	T. Cam
Total Rus							34		431	A. Win
Avg. Per	Rush						4.8		4.2	T. Wall
NET YARDS PASSIN	IG					3,7			390	OPPON
Avg. Per						234			3.1	
	'ards Lost					27/1	80	31/	189	* FUM
Gross Yai						3,9		4,	079	T. Law T. Etie
	/Completi	ons				564/3		572/		C. Kirk
Pct. of Co						66.3	3%	63	.8% 13	T. Shat
Had Inter PUNTS/AVERAGE	сергеа					54/49	9	57/4		L. Fort
	ng Averag	10					3.3		0.8	J. Robi
PUNT RETURN/AVO	ing Averag	ic.				27/7	7.3	28/	7.2	TEAM
KICKOFF RETURN/	AVG.					25/23	3.8	38/2	1.3	OPPON
INTERCEPTION RET	URN/AVG	i .				13/15		9/	6.7	* PUN
PENALTIES/YARDS						86/6	49	84/6	543	L. Cool
FUMBLES/BALL LOS	ST					18/		21,	/12	TEAM
TOUCHDOWNS							43		38	OPPON
Rushing							16		14	* PUN
Passing							24		24	J. Agn
Returns /ATT	EL ADTO					0.11	3		0	C. Kirk
EXTRA POINTS/ATT	EMPIS	т				34/	35 /7	29	/31 4/7	TEAM
						28/	33	23	/24	OPPON
FIELD GOALS/ATTE AVG. TIME OF POSS	ESSION					30:		29	:54	* KICK
* SCORE BY PERIOD)S	Q1		Q2	Q3	Q4		OT.	PTS	J. Agno J. Hast
TEAM OPPONENTS		69 72		16 18	102 42	91 102		6 0	384 334	C. Clay
SCORING	ΤI		PA		K-PAT	FG	2PT	S	PTS	TEAM
R. Patterson	0	D RU	PA 0	RT 0		28/33	2P1	0	118	OPPON
C. Kirk	7	Ö	7	0	34/35 0/0	0/0	Ö	Ö	42	* FIELI
T. Etienne Jr.	5		Ó	Ö	0/0	0/0	1	Ö	32	R. Patt
Z. Jones	5	ŏ	5	ŏ	0/0	0/0	i	Ö	32	TEAM
T. Lawrence	5	5	0	0	0/0	0/0	0	0	30	OPPON
E. Engram	4		4	0	0/0	0/0	1	0	26	
J. Robinson	4	3	1	0	0/0	0/0	0	0	24	
J. Agnew	3	0	3	0	0/0	0/0	2	0	22	
J. Hasty	3		1	0	0/0	0/0	0	0	18	
M. Jones Jr.	3	0	3 0	0 1	0/0	0/0	0	0 0	18	
T. Campbell	1	0	0	1	0/0	0/0	0	0	6	
A. Cisco S. Conner	i	1	0	0	0/0 0/0	0/0 0/0	0	0	6 6	
R. Jenkins	i	Ó	Ö	1	0/0	0/0	0	0	6	
TEAM	4:	3 16	24	3	34/35	28/33	5	ŏ	384	
OPPONENTS	38	3 14	24	Ō	29/31	23/24	4	0	334	

, 2023						
* RUSHING	NO	YDS	AVC		LONG	TD
T. Etienne Jr.	NO. 213	1,108	AVG 5.2		62t	5
	81	340			50t	
J. Robinson			4.2			3
T. Lawrence	58	294	5.1		24	5
J. Hasty	43	189	4.4		61t	5 2
J. Agnew	12	86	7.2		30	0
S. Conner	12	42	3.5		8	1
	4	18	4.5		14	
Z. Jones						0
E. Engram	2	13	6.5		13	0
C. Kirk	5	11	2.2		5	0
C. Beathard	4	-4	-1.0		-1	0
TEAM	434	2,097	4.8		62t	1Ă
OPPONENTS	431	1,802	4.2		50	16 14
UPPUNENTS	431	1,002	4.2		50	14
* RECEIVING	TAR 125	NO	YDS	AVG	LONG	TD
C. Kirk	125	NO. 78	YDS 1,009	AVG 12.9	49	7
Z. Jones	115	78	802	10.3	59t	5
						3
E. Engram	94	69	739	10.7	36	4
M. Jones Jr.	75	44	500	11.4	37	3
T. Etienne Jr.	43	33	299	9.1	30	0
J. Agnew	29	22	179	8.1	24	3
	25	20	126	6.3	28t	1
J. Hasty	13	9	135	15.0	26	
D. Arnold						0
J. Robinson	11	9	46	5.1	10	1
C. Manhertz	8	6	42	7.0	21	0
T. Jones	4	3	30	10.0	20	Ō
L. Farrell	3	3	29	9.7	15	Ö
			27			
TEAM	545	374	3,936 4,079	10.5	59t	24
OPPONENTS	550	365	4,079	11.2	62	24
* INTERCEPTIONS	NO	VDC	AVC		LONG	TD
	NO. 3	YDS 72	AVG 24.0		LUNG	
A. Cisco	3		24.0		59t	1
R. Jenkins	3	64	21.3		52t	1
D. Lloyd	3	42	14.0		19	0
T. Campbell	2	3	1.5		3	ő
	1	13	13.0		13	
A. Wingard		13	13.0			0
		•				
T. Walker	11	9	9.0		9	0
	13	203	15.6		59t	0 2
T. Walker						0 2 0
T. Walker TEAM OPPONENTS	13 9	203 60	15.6 6.7		59t 29	2 0
T. Walker TEAM OPPONENTS * FUMBLES	13 9 FUM	203 60 LST	15.6 6.7		59t 29 REC	2 0 TD
T. Walker TEAM OPPONENTS FUMBLES T. Lawrence	13 9 FUM	203 60 LST 8	15.6 6.7 FF 0		59t 29 REC 0	2 0 TD 0
T. Walker TEAM OPPONENTS * FUMBLES	13 9 FUM 11 5	203 60 LST	15.6 6.7		59t 29 REC 0 1	2 0 TD
T. Walker TEAM OPPONENTS * FUMBLES T. Lawrence T. Etienne Jr.	13 9 FUM	203 60 LST 8	15.6 6.7 FF 0		59t 29 REC 0	2 0 TD 0 0
T. Walker TEAM OPPONENTS FUMBLES T. Lawrence T. Etienne Jr. C. Kirk	13 9 FUM 11 5	203 60 LST 8 3 1	15.6 6.7 FF 0 0		59t 29 REC 0 1 2	2 0 TD 0 0
T. Walker TEAM OPPONENTS FUMBLES T. Lawrence T. Etienne Jr. C. Kirk T. Shatley	FUM 11 5 1	203 60 LST 8 3 1	15.6 6.7 FF 0 0 0		59t 29 REC 0 1 2	2 0 TD 0 0 0
T. Walker TEAM OPPONENTS FUMBLES T. Lawrence T. Etienne Jr. C. Kirk T. Shatley L. Fortner	FUM 11 5 1 0	203 60 LST 8 3 1 0	15.6 6.7 FF 0 0 0 0		59t 29 REC 0 1 2 1	2 0 TD 0 0 0 0
T. Walker TEAM OPPONENTS FUMBLES T. Lawrence T. Etienne Jr. C. Kirk T. Shatley L. Fortner J. Robinson	FUM 11 5 1 0 0	203 60 LST 8 3 1 0 0	15.6 6.7 FF 0 0 0 0		59t 29 REC 0 1 2 1 1	2 0 TD 0 0 0 0
T. Walker TEAM OPPONENTS FUMBLES T. Lawrence T. Etienne Jr. C. Kirk T. Shatley L. Fortner J. Robinson TEAM	FUM 11 5 1 0 0 1 18	203 60 LST 8 3 1 0 0	15.6 6.7 FF 0 0 0 0 0		59t 29 REC 0 1 2 1 1 0 5	2 0 TD 0 0 0 0
T. Walker TEAM OPPONENTS FUMBLES T. Lawrence T. Etienne Jr. C. Kirk T. Shatley L. Fortner J. Robinson TEAM	FUM 11 5 1 0 0	203 60 LST 8 3 1 0 0	15.6 6.7 FF 0 0 0 0		59t 29 REC 0 1 2 1 1	TD 0 0 0 0 0 0 0 0 0 0 0 0 0 0 0 0 0 0 0
T. Walker TEAM OPPONENTS FUMBLES T. Lawrence T. Etienne Jr. C. Kirk T. Shatley L. Fortner J. Robinson TEAM OPPONENTS	FUM 11 5 1 0 0 1 18 21	203 60 LST 8 3 1 0 0 0 12 12	15.6 6.7 FF 0 0 0 0 0 0		59t 29 REC 0 1 2 1 0 5 1	2 0 TD 0 0 0 0 0 0
T. Walker TEAM OPPONENTS FUMBLES T. Lawrence T. Etienne Jr. C. Kirk T. Shatley L. Fortner J. Robinson TEAM OPPONENTS PUNTING	FUM 11 5 1 0 0 1 18 21	203 60 LST 8 3 1 0 0 0 12 12 12	15.6 6.7 FF 0 0 0 0 0 0	ТВ	59t 29 REC 0 1 2 1 1 1 0 5 1	2 0 TD 0 0 0 0 0 0 0
T. Walker TEAM OPPONENTS • FUBBLES T. Lawrence T. Etienne Jr. C. Kirk T. Shatley L. Fortner J. Robinson TEAM OPPONENTS • PUNTING L. Cooke	FUM 11 5 1 0 0 1 18 21 NO.	203 60 LST 8 3 1 0 0 1 12 12 12 YDS AVG 2,658 49,2	15.6 6.7 FF 0 0 0 0 0 0 0 0	6	59t 29 REC 0 1 2 1 1 0 5 1 1 U	2 0 TD 0 0 0 0 0 0 0 0 0 0 0 0 0 0 0 0 0
T. Walker TEAM OPPONENTS FUMBLES T. Lawrence T. Etienne Jr. C. Kirk T. Shatley L. Fortner J. Robinson TEAM OPPONENTS PUNTING	FUM 11 5 1 0 0 1 18 21 NO. 54 54	203 60 LST 8 3 1 0 0 0 12 12 YDS AVG 2,658 49,2	15.6 6.7 FF 0 0 0 0 0 0		59t 29 REC 0 1 2 1 1 1 0 5 1	2 0 TD 0 0 0 0 0 0 0 0 0 0 0 0 0 0 0 0 0
T. Walker TEAM OPPONENTS FUMBLES T. Lawrence T. Etienne Jr. C. Kirk T. Shatley L. Fortner J. Robinson TEAM OPPONENTS PUNTING L. Cooke TEAM	FUM 11 5 1 0 0 1 18 21 NO. 54 54	203 60 LST 8 3 1 0 0 0 12 12 YDS AVG 2,658 49,2	15.6 6.7 FF 0 0 0 0 0 0 0 0 0	6 6	59t 29 REC 0 1 1 2 1 1 0 5 1 IN LG 20 70 70	2 0 0 0 0 0 0 0 0 0 0 0 0 0
T. Walker TEAM OPPONENTS FUMBLES T. Lawrence T. Etienne Jr. C. Kirk T. Shatley L. Fortner J. Robinson TEAM OPPONENTS PUNTING L. Cooke TEAM OPPONENTS	13 9 FUM 11 5 1 0 0 1 18 21 NO. 54 54 57	203 60 LST 8 3 1 0 0 0 12 12 12 YDS AVG 2,658 49.2 2,658 49.2 2,652 46.0	15.6 6.7 FF 0 0 0 0 0 0 0 0 0 0 0 0 0 0 0	6 6 5	59t 29 REC 0 1 2 1 1 0 5 1 1 IN LG 20 70 20 70 21 60	2 0 0 0 0 0 0 0 0 0 0 0 0 0 0 0 0 0 0 0
T. Walker TEAM OPPONENTS FUMBLES T. Lawrence T. Etienne Jr. C. Kirk T. Shatley L. Fortner J. Robinson TEAM OPPONENTS PUNTING L. Cooke TEAM	13 9 FUM 11 5 1 0 0 1 18 21 NO. 54 54 57	203 60 LST 8 3 1 1 0 0 12 12 12 YDS AVG 2,658 49.2 2,658 49.2 2,658 49.2	15.6 6.7 FF 0 0 0 0 0 0 0 0 0 0 0 0 0 0 0	6 6 5	59t 29 REC 0 1 1 2 1 1 0 5 1 1 1 0 2 2 7 0 2 0 7 0 0 7 0 0 0 0 0 0 0 0 0	2 0 0 0 0 0 0 0 0 0 0 0 0 0
T. Walker TEAM OPPONENTS • FUMBLES T. Lawrence T. Etienne Jr. C. Kirk T. Shatley L. Fortner J. Robinson TEAM OPPONENTS • PUNTING L. Cooke TEAM OPPONENTS • PUNT RETURNS	FUM 11 5 1 0 0 1 18 21 NO. 54 54	203 60 LST 8 3 1 0 0 0 12 12 12 YDS AVG 2,658 49.2 2,658 49.2 2,652 46.0	15.6 6.7 FF 0 0 0 0 0 0 0 0 0	6 6	59t 29 REC 0 1 2 1 1 0 5 1 1 IN LG 20 70 20 70 21 60	2 0 0 0 0 0 0 0 0 0 0 0 0 0 0 0 0 0 0 0
T. Walker TEAM OPPONENTS FUMBLES T. Lawrence T. Etienne Jr. C. Kirk T. Shatley L. Fortner J. Robinson TEAM OPPONENTS PUNTING L. Cooke TEAM OPPONENTS PUNT RETURNS J. Agnew	13 9 FUM 11 15 1 0 0 0 1 18 21 NO: 54 54 57	203 60 LST 8 3 1 0 0 0 0 12 12 12 YDS AVG 2,658 49.2 2,658 49.2 2,652 46.0	15.6 6.7 FF 0 0 0 0 0 0 0 0 0 0 0 0 0 0 0 0 0 0	6 5 AVG 7.5	59t 29 REC 0 1 2 1 1 0 5 1 1	2 0 0 0 0 0 0 0 0 0 0 0 0 0 0 0 0 0 0 0
T. Walker TEAM OPPONENTS • FUMBLES T. Lawrence T. Etienne Jr. C. Kirk T. Shatley L. Fortner J. Robinson TEAM OPPONENTS • PUNTING L. Cooke TEAM OPPONENTS • PUNT RETURNS J. Agnew C. Kirk	13 9 FUM 11 15 5 1 0 0 1 18 21 NO. 54 57 RET 23 4	203 60 LST 8 3 1 0 0 0 12 12 12 YDS AVG 2,658 49.2 2,658 49.2 2,658 49.2 2,622 46.0	15.6 6.7 FF 0 0 0 0 0 0 0 0 0 0 0 0 0 0 0 0 0 0	6 5 7.5 6.3	59t 29 REC 0 1 2 1 1 0 5 5 1 IN LG 20 70 20 70 21 60 LONG 19 10	2 0 0 0 0 0 0 0 0 0 0 0 0 0 0 0 0 0 0 0
T. Walker TEAM OPPONENTS FUMBLES T. Lawrence T. Etienne Jr. C. Kirk T. Shatley L. Fortner J. Robinson TEAM OPPONENTS PUNTING L. Cooke TEAM OPPONENTS J. Agnew C. Kirk TEAM TEAM TEAM TEAM TEAM TEAM TEAM TEAM	13 9 FUM 11 5 1 0 0 1 18 21 NO. 54 54 57 RET 23 4 27	203 60 LST 8 3 1 0 0 0 0 12 12 12 YDS AVG 2,658 49.2 2,658 49.2 2,658 49.2 2,652 46.0	15.6 6.7 FF 0 0 0 0 0 0 0 0 0 0 0 0 0 0 0 0 0 0	6 5 7.5 6.3	59t 29 REC 0 1 1 2 1 1 0 5 1 1	2 0 0 0 0 0 0 0 0 0 0 0 0 0 0 0 0 0 0 0
T. Walker TEAM OPPONENTS • FUMBLES T. Lawrence T. Etienne Jr. C. Kirk T. Shatley L. Fortner J. Robinson TEAM OPPONENTS • PUNTING L. Cooke TEAM OPPONENTS • PUNT RETURNS J. Agnew C. Kirk	13 9 FUM 11 15 5 1 0 0 1 18 21 NO. 54 57 RET 23 4	203 60 LST 8 3 1 0 0 0 12 12 12 YDS AVG 2,658 49.2 2,658 49.2 2,658 49.2 2,622 46.0	15.6 6.7 FF 0 0 0 0 0 0 0 0 0 0 0 0 0 0 0 0 0 0	6 5 AVG 7.5	59t 29 REC 0 1 2 1 1 0 5 5 1 IN LG 20 70 20 70 21 60 LONG 19 10	2 0 0 0 0 0 0 0 0 0 0 0 0 0 0 0 0 0 0 0
T. Walker TEAM OPPONENTS FUMBLES T. Lawrence T. Etienne Jr. C. Kirk T. Shatley L. Fortner J. Robinson TEAM OPPONENTS PUNTING L. Cooke TEAM OPPONENTS PUNT RETURNS J. Agnew C. Kirk TEAM OPPONENTS	13 9 FUM 11 5 1 0 0 1 18 21 NO. 54 54 57 RET 23 4 27 28	203 60 LST 8 3 1 0 0 0 0 12 12 12 YPS AVG 2,658 49.2 2,658 49.2 2,658 49.2 2,652 46.0	15.6 6.7 FF 0 0 0 0 0 0 0 0 0 0 0 0 0 0 0 0 0 0	6 5 7.5 6.3	59t 29 REC 0 1 1 2 1 1 0 5 1 1	20 00 00 00 00 00 00 00 00 00 00 00 00 0
T. Walker TEAM OPPONENTS FUMBLES T. Lawrence T. Etienne Jr. C. Kirk T. Shatley L. Fortner J. Robinson TEAM OPPONENTS PUNTING L. Cooke TEAM OPPONENTS PUNT RETURNS J. Agnew C. Kirk TEAM OPPONENTS KICKOFF RETURNS	13 9 FUM 111 5 1 0 0 0 1 18 21 NO. 54 57 RET 23 4 27 28 NO.	203 60 LST 8 3 1 0 0 0 12 12 12 YDS AVG 2,658 49.2 2,658 49.2 2,658 49.2 2,652 46.0 FC 12 2 14 9	15.6 6.7 FF 0 0 0 0 0 0 0 0 0 0 0 0 0 0 0 0 0 0	6 5 7.5 6.3	59t 29 REC 0 1 2 1 1 0 5 5 1 1 IIN LG 20 70 20 70 20 1 60 LONG 19 19 19 19 LONG	2 0 0 0 0 0 0 0 0 0 0 0 0 0 0 0 0 0 0 0
T. Walker TEAM OPPONENTS FUMBLES T. Lawrence T. Etienne Jr. C. Kirk T. Shatley L. Fortner J. Robinson TEAM OPPONENTS PUNTING L. Cooke TEAM OPPONENTS PONT RETURNS J. Agnew C. Kirk TEAM OPPONENTS KICKOFF RETURNS J. Agnew	13 9 FUM 11 5 1 0 0 1 18 21 8 54 54 57 7 RET 23 4 27 28 NO.	203 60 LST 8 3 1 1 0 0 0 12 12 12 2,658 49.2 2,658 49.2 2,622 46.0 FC 12 2 14 9	15.6 6.7 FF 0 0 0 0 0 0 0 0 0 0 0 0 0 0 0 0 0 0	6 5 7.5 6.3	F9R 29 REC 0 1 1 2 2 1 1 1 0 5 5 1 1 IN LG 20 70 70 20 70 21 60 19 19 19 19 LONG 52	2 0 0 0 0 0 0 0 0 0 0 0 0 0 0 0 0 0 0 0
T. Walker TEAM OPPONENTS FUMBLES T. Lawrence T. Etienne Jr. C. Kirk T. Shatley L. Fortner J. Robinson TEAM OPPONENTS PUNTING L. Cooke TEAM OPPONENTS PUNT RETURNS J. Agnew C. Kirk TEAM OPPONENTS KICKOFF RETURNS J. Agnew J. Hasty	13 9 FUM 11 5 0 0 1 18 21 NO. 54 57 RET 23 4 27 28 NO. 17	203 60 LST 8 3 1 0 0 0 12 12 12 2,658 49.2 2,658 49.2 2,652 46.0 FC 12 2 14 9	15.6 6.7 FF 0 0 0 0 0 0 0 0 0 0 0 0 0 0 0 0 0 0	6 5 7.5 6.3	59t 29 REC 0 1 2 1 1 0 5 1 1 IN LG 20 70 21 60 LONG 19 19 19 LONG 52 29	2 0 0 0 0 0 0 0 0 0 0 0 0 0 0 0 0 0 0 0
T. Walker TEAM OPPONENTS • FUNBLES T. Lawrence T. Etienne Jr. C. Kirk T. Shatley L. Fortner J. Robinson TEAM OPPONENTS • PUNTING L. Cooke TEAM OPPONENTS • PUNT RETURNS J. Agnew C. Kirk TEAM OPPONENTS • KICKOFF RETURNS J. Agnew J. Hasty C. Claybrooks	13 9 FUM 11 5 10 0 1 18 21 NO. 54 54 57 RET 23 4 27 28 NO. 17 4 4	203 60 LST 8 3 1 0 0 0 12 12 12 YDS AVG 2,658 49.2 2,658 49.2 2,658 49.2 2,622 46.0 FC 12 2 14 9 YDS	15.6 6.7 FF 0 0 0 0 0 0 0 0 0 0 0 0 0 0 0 0 0 0	6 5 7.5 6.3	F9R 29 REC 0 1 2 1 1 1 0 5 1 IN LG 20 70 20 70 20 70 21 60 LONG 19 10 19 119 119 129 129 229	20 00 00 00 00 00 00 00 00 00 00 00 00 0
T. Walker TEAM OPPONENTS FUMBLES T. Lawrence T. Etienne Jr. C. Kirk T. Shatley L. Fortner J. Robinson TEAM OPPONENTS PUNTING L. Cooke TEAM OPPONENTS PUNT RETURNS J. Agnew C. Kirk TEAM OPPONENTS L. Cooke TEAM OPPONENTS PUNT RETURNS J. Agnew J. Agnew J. Agnew J. Agnew J. Agnew J. Agnew J. Hasty C. Claybrooks TEAM	13 9 FUM 11 5 1 0 0 1 18 21 NO. 54 57 RET 23 44 27 28 NO. 17	203 60 60 LST 8 3 1 0 0 0 12 12 12 YDS AVG 2,658 49.2 2,658 49.2 2,652 46.0 FC 12 2 14 9 YDS 422 97 77 596	15.6 6.7 FF 0 0 0 0 0 0 0 0 0 0 0 0 0 0 0 0 0 0	6 5 7.5 6.3	59t 29 REC 0 1 2 1 1 0 5 1 1	20 00 00 00 00 00 00 00 00 00 00 00 00 0
T. Walker TEAM OPPONENTS FUMBLES T. Lawrence T. Etienne Jr. C. Kirk T. Shatley L. Fortner J. Robinson TEAM OPPONENTS PUNTING L. Cooke TEAM OPPONENTS PUNT RETURNS J. Agnew C. Kirk TEAM OPPONENTS L. Cooke TEAM OPPONENTS PUNT RETURNS J. Agnew J. Agnew J. Agnew J. Agnew J. Agnew J. Agnew J. Hasty C. Claybrooks TEAM	13 9 FUM 11 5 10 0 1 18 21 NO. 54 54 57 RET 23 4 27 28 NO. 17 4 4	203 60 60 LST 8 3 1 0 0 0 12 12 12 YDS AVG 2,658 49.2 2,658 49.2 2,652 46.0 FC 12 2 14 9 YDS 422 97 77 596	15.6 6.7 FF 0 0 0 0 0 0 0 0 0 0 0 0 0 0 0 0 0 0	6 5 7.5 6.3	F9R 29 REC 0 1 2 1 1 1 0 5 1 IN LG 20 70 20 70 20 70 21 60 LONG 19 10 19 119 119 129 129 229	20 00 00 00 00 00 00 00 00 00 00 00 00 0
T. Walker TEAM OPPONENTS FUMBLES T. Lawrence T. Etienne Jr. C. Kirk T. Shatley L. Fortner J. Robinson TEAM OPPONENTS PUNTING L. Cooke TEAM OPPONENTS PUNT RETURNS J. Agnew C. Kirk TEAM OPPONENTS KICKOFF RETURNS J. Agnew J. Hasty C. Claybrooks TEAM OPPONENTS	13 9 FUM 11 5 1 0 0 1 18 21 NO. 54 57 RET 23 4 27 28 NO. 17 4 4 25 38	203 60 LST 8 3 1 0 0 0 0 12 12 12 YDS AVG 2,658 49.2 2,658 49.2 2,652 46.0 FC 12 2 14 9 17 77 77 77 77 596 811	15.6 6.7 FF 0 0 0 0 0 0 0 0 0 0 0 0 0 0 0 0 0 0	6 5 7.5 6.3	59t 29 REC 0 1 2 1 1 0 5 1 1	20 00 00 00 00 00 00 00 00 00 00 00 00 0
T. Walker TEAM OPPONENTS • FUNBLES T. Lawrence T. Etienne Jr. C. Kirk T. Shatley L. Fortner J. Robinson TEAM OPPONENTS • PUNTING L. Cooke TEAM OPPONENTS • PUNT RETURNS J. Agnew C. Kirk TEAM OPPONENTS • KICKOFF RETURNS J. Agnew J. Hasty C. Claybrooks TEAM OPPONENTS • KICKOFF RETURNS J. Agnew J. Hasty C. Claybrooks TEAM OPPONENTS	13 9 FUM 11 5 1 0 0 1 18 21 NO. 54 57 RET 23 4 27 28 NO. 17 4 4 25 38	203 60 LST 8 3 1 0 0 0 0 12 12 12 YDS AVG 2,658 49.2 2,658 49.2 2,652 46.0 FC 12 2 14 9 17 77 77 77 77 596 811	15.6 6.7 FF 0 0 0 0 0 0 0 0 0 0 0 0 0 0 0 0 0 0	6 5 7.5 6.3	59t 29 REC 0 1 2 1 1 0 5 1 1	20 TD 0 0 0 0 0 0 0 TD 0 0 0 0 0 0 0 0 0 0 0 0 0
T. Walker TEAM OPPONENTS FUMBLES T. Lawrence T. Etienne Jr. C. Kirk T. Shatley L. Fortner J. Robinson TEAM OPPONENTS PUNTING L. Cooke TEAM OPPONENTS PUNT RETURNS J. Agnew C. Kirk TEAM OPPONENTS KICKOFF RETURNS J. Agnew J. Hasty C. Claybrooks TEAM OPPONENTS FIELD GOALS R. Patterson	13 9 FUM 11 5 1 0 0 1 1 18 21 NO. 54 57 RET 23 4 4 27 28 NO. 17 28 NO. 17 28 29 20 20 20 20 20 20 20 20 20 20	203 60 60 LST 8 3 1 0 0 0 12 12 12 YDS AVG 2,658 49.2 2,658 49.2 2,652 46.0 FC 12 2 14 9 YDS 4/22 97 77 596 811 20-29 7/77	15.6 6.7 FF 0 0 0 0 0 0 0 0 0 0 0 0 0 0 0 0 0 0	6 5 7.5 6.3	59t 29 REC 0 1 2 1 1 0 5 1 1	20 TD 0 0 0 0 0 0 0 0 0 0 0 0 0 0 0
T. Walker TEAM OPPONENTS • FUNBLES T. Lawrence T. Etienne Jr. C. Kirk T. Shatley L. Fortner J. Robinson TEAM OPPONENTS • PUNTING L. Cooke TEAM OPPONENTS • PUNT RETURNS J. Agnew C. Kirk TEAM OPPONENTS • KICKOFF RETURNS J. Agnew J. Hasty C. Claybrooks TEAM OPPONENTS • KICKOFF RETURNS J. Agnew J. Hasty C. Claybrooks TEAM OPPONENTS	13 9 FUM 11 5 1 0 0 1 18 21 NO. 54 57 RET 23 4 27 28 NO. 17 4 4 25 38	203 60 LST 8 3 1 0 0 0 0 12 12 12 YDS AVG 2,658 49.2 2,658 49.2 2,652 46.0 FC 12 2 14 9 17 77 77 77 77 596 811	15.6 6.7 FF 0 0 0 0 0 0 0 0 0 0 0 0 0 0 0 0 0 0	6 5 7.5 6.3	59t 29 REC 0 1 2 1 1 0 5 1 1	20 TD 0 0 0 0 0 0 0 TD 0 0 0 0 0 0 0 0 0 0 0 0 0

2-Pt Conv: Z. Jones 1, J. Agnew 1, E. Engram 1, J. Agnew 1, T. Etienne Jr. 1, TM 5-8, OPP 4-7

R. Patterson: (33G, 37RU, 43G, 45G) (52G) (22G, 23G, 23G) (-) (26G, 45G) (-) (27G) (37G) (44G, 41RU, 48G) (51WL, 41WL, 35G) (22G, 29G) (31G, 42G) (37G, 43G, 33G) (33G, 48G) (32G, 45G, 44WL, 41G, 37G) (53G) (59P) (25G) (28G) (50G, 51G) (28G, 42G) (33G, 33G, 34G) (38G, 38G) (27G, 29G, 55G, 24G, 67SH) (45G, 47G, 38G, 44G) (24G, 53G) (37G) (56G)

SACKS: J. Allen 6.0, D. Smoot 5.0, A. Key 4.5, T. Walker 3.5, D. Hamilton 2.5, R. Robertson-Harris 2.0, A. Gotsis 1.5, F. Fatukasi 1.5, C. Muma 1.5, F. Oluokun 1.0, K. Chaisson 1.0, A. Cisco 1.0, TM 31.0, OPP 26.0 FUM/LOST: T. Lawrence 11/8, T. Etienne Jr. 5/3, C. Kirk 1/1, J. Robinson 1/0, TM 18/12, OPP 21/12

* PASSING	ATT	CMP	YDS	CMP%	YDS/ATT	TD	TD%	INT	INT%	LONG	SACK	LOST	RATING
T. Lawrence	552	367	3,901	66.5	7.1	24	4.3	8	1.4	59t	26	175	95.4
C. Beathard	11	7	35	63.6	3.2	0	0.0	1	9.1	11	1	5	30.5
C. Kirk	1	0	0	0.0	0.0	0	0.0	0	0.0	0	0	0	39.6
TEAM	564	374	3,936	66.3	7.0	24	4.3	9	1.6	59t	27	180	94.0
OPPONENTS	572	365	4,079	63.8	7.1	24	4.2	13	2.3	62	31	189	89.5

TITANS STATS

ENNESSEE TITANS	/ REGU	JLAR SI	EASON	I WEEK	17 / THI	ROUGH	THURS	SDAY, DE	CEMBE
/ON 7, LOST 9	L 2	0_21		KI V	Gianta			,	17 ONE
9/11 9/19		0-21 -41			'. Giants Buffalo				57,805 70,683
	- ,	4-22			Vegas			É	68,649
0/02	W 2	4-17		at I	ndianapoli			6	55,781
0/09	W 2	1-17		at \	Vashingtor			5	51,836
	W 1	9-10			ianapolis				59,459
		7-10			Houston				8,467
17.00	- '	7-20 (OT)	J		Kansas City	/			73,475
		7-10 7-17			over Green Bay				59,240 77,506
		7-17 6-20			cinnati			,	59,441
		0-35			Philadelphi	a			59,879
/11		2-36			ksonville:	-			88.409
	L 1	4-17			.A. Charge	ers			70,240
/24	L 1	4-19			uston			6	66,634
2/29	L 1	3-27		Dal	las			6	59,292
		20	22 TE/	AM STAT	ISTICS	-	EN		OPP.
RST DOWNS							58		326
Rushing						1	00		91
Passing						1	39		205
Penalty							19		30
Third Down-I						74/2	202	72,	/214
Third Down E						36.	6% /1/	33	3.6%
Fourth Down Fourth Down						50.	/14 n%		9/26 3.1%
OTAL NET YARDS	Linciend	у				50. 4,7			3.1% ,756
Avg. Per Gan	ne						5.8		59.8
Total Plays							20		,053
Avg. Per Pla	y						5.1		5.5
ET YARDS RUSHING						1,9	84		,288
Avg. Per Gar	ne						4.0		80.5
Total Rushes							448		376
Avg. Per Rus ET YARDS PASSING	in					2,7	4.4 4.0	,	3.4 .468
	no						1.8		,468 :79.3
Avg. Per Gar Sacked/Yard	le Loet					45/2			/9.3 /255
Gross Yards	is LUST						148		,723
Attempts/Co	mnletion	s				427/2			,723 /419
Pct. of Comp		-					1%		5.6%
Had Intercep							10		14
UNTS/AVERAGE						87/5	3.0		44.8
Net Punting	Average						4.0		40.1
UNT RETURN/AVG.						35/		57/	10.6
ICKOFF RETURN/AVO	i.					34/2	1.2	28/ 10/	18.7
ITERCEPTION RETUR ENALTIES/YARDS	N/AVG.					14/1 105/9	116	111/	13.U /811
JMBLES/BALL LOST						21/		111/	18/5
OUCHDOWNS						-1/	33		39
Rushing							16		9
Passing							15		28
Returns	DTC						2		2
XTRA POINTS/ATTEM						31,		30	0/32
NO POINT CONVERSI ELD GOALS/ATTEMP						17/	/1 /21	22	3/7 3/25
VG. TIME OF POSSES	SION					28			3/25 1:06
SCORE BY PERIODS		Q1		Q2	Q3	Q/		OT	PTS
EAM PPONENTS		80 57		111 96	54 102	37 81	7	0	282 339
CORING	TD.				K-PAT	FG			PTS
Henry	TD 13	RU 13	PA 0	RT 0	0/0	0/0	2PT 0	S 0	78
Bullock	0	0	0	0	27/27	14/17	0	0	78 69
Hilliard	4	Ö	4	0	0/0	0/0	0	Ö	24
	3	ő	3	ŏ	0/0	0/0	Ö	Ö	18
Westbrook-Ikhine	2	Ö	2	Ö	0/0	0/0	1	Ö	14
	2	0	1	1	0/0	0/0	0	0	12
Okonkwo	2	0	2	0	0/0	0/0	0	0	12
Okonkwo Burks		2	0	0	0/0	0/0	0	0	12
Okonkwo Burks Hooper	2	0	2	0	0/0	0/0	0	0	12
Okonkwo Burks Hooper Tannehill Woods	2		0	0	1/1	3/4	0	0	10
Okonkwo Burks Hooper Tannehill Woods Shudak	2 0	0				0/0	0		
Okonkwo Burks Hooper Tannehill Woods Shudak Adams	2 0 1	0	0	1	0/0	0/0		0	6
Okonkwo Burks Hooper Tannehill Woods Shudak Adams Swaim	2 0 1 1	0 0 0	0 1	Ó	0/0	0/0	Ō	Ö	6
Okonkwo Burks Hooper Tannehill Woods Shudak Adams Swaim Willis	2 0 1 1	0 0 0 1	0 1 0	0	0/0 0/0	0/0 n/n	0	0	6 6
Westbrook-Ikhine Okonkwo Burks Hooper Tannehill Woods Shudak Adams Swaim Willis Lambo	2 0 1 1 1 0	0 0 0 1	0 1 0 0	0 0 0	0/0 0/0 3/4	0/0 n/n	0 0 0	0 0 0	6 6 3
Okonkwo Burks Hooper Tannehill Woods Shudak Adams Swaim Willis	2 0 1 1	0 0 0 1	0 1 0	0	0/0 0/0	0/0	0	0	6 6

2022						
* RUSHING	NO.	YDS	AVG		LONG	TI
D. Henry	NO. 319	1,429	AVG 4.5		56	13
D. Hilliard M. Willis	22 27	145 123	6.6 4.6		30 17	(
R. Tannehill	34	98	2.9		17	2
H. Haskins	23	90	3.9		12	(
T. Burks J. Ward	4 4	47 26	11.8 6.5		20 12	(
J. Dobbs	3	12	4.0		7	
J. Chestnut	9	12	1.3		5	(
C. Okonkwo	3 448	2 1 ,984	0.7 4.4		6 56	(
OPPONENTS	376	1,288	3.4		68	16
* RECEIVING	TAR	NO.	YDS	AVG	LONG	Т
R. Woods	86	49	487	AVG 9.9	41	2
A. Hooper	56 49	37 25	406 397	11.0 15.9	24 63t	1
N. Westbrook-Ikhine T. Burks	49 47	25 29	425	14.7	51	3
C. Okonkwo	42	29	408	14.1	48	2
D. Henry	40	32	379	11.8	69	(
D. Hilliard G. Swaim	26 15	21 11	177 53	8.4 4.8	31 13	4
K. Philips	13	8	78	9.8	21	(
H. Haskins	10	9	44	4.9	10	(
R. McMath	8 5	2 3	40 54	20.0 18.0	39 27	(
C. Hollister C. Conley	5	4	54 46	11.5	27	(
J. Chestnut	3	3	41	13.7	33	ì
C. Board	1	1	6	6.0	6	9
J. Ward M. Kinsey	1 1	1 1	4 3	4.0 3.0	4 3	(
J. Gordon	1	0	0	0.0	0	(
TEAM	409	265 419	3,048	11.5	69	15
OPPONENTS	607		4,723	11.3	75t	28
* INTERCEPTIONS K. Byard	NO. 4	YDS 57	AVG 14.3		LONG 28	TI
D. Long Jr.	2	4	2.0		4	(
A. Adams	1	76	76.0		76t	
J. Gibbens	1 1	7	7.0 4.0		7	(
R. McCreary T. Mitchell	i	4 1	1.0		4 1	(
J. Kalu	1	0	0.0		0	ì
K. Fulton	1	0	0.0		0	(
A. Hooker T. Tart	1 1	0	0.0 0.0		0 0	(
TEAM	14	149	10.6		76t	
OPPONENTS	10	150	15.0		43t	
* FUMBLES	FUM	LST	FF		REC	ΤL
D. Henry M. Willis	6 3	3 2	0 0		1 1	(
K. Philips	2	2	ŏ		Ö	(
R. Tannehill	3	2	0		0	(
R. Woods	1 2	1 1	0 0		0 1	(
J. Dobbs A. Hooker	1	Ó	1		Ó	(
M. Kinsey	1	0	0		1	Ċ
T. Burks	0	0	0		1	
B. Jones J. Thompson	0 1	0 0	0 0		1 0	(
C. Board	i	Ö	Ö		1	Č
T. Avery	0	0	0		1	(
N. Westbrook-Ikhine	0 21	0 11	0 1		1 9	(
OPPONENTS	21 18	5	Ö		6	į
* PUNTING	NO.	YDS AVG	NFT	TB	IN	IG E
* PUNTING R. Stonehouse	NO. 87	YDS AVG 4,613 53.0	NET 44.0	TB 9	IN 30	LG E
R. Stonehouse TEAM	87	4,613 53.0	44.0 44.0	9 9	30 30	74 (
R. Stonehouse TEAM OPPONENTS	87 80	4,613 53.0 3,585 44.8	44.0 44.0 40.1	9 9 4	30 30 28	74 (74 (69 (
R. Stonehouse TEAM	87 80 RET 14	4,613 53.0 3,585 44.8	44.0 44.0	9 9	30 30	74 (74 (69 (
R. Stonehouse TEAM OPPONENTS PUNT RETURNS C. Board R. Woods	87 80 RET 14 10	4,613 53.0 3,585 44.8 FC 5 13	44.0 44.0 40.1 YDS 147 88	9 9 4 AVG 10.5 8.8	30 30 28 LONG 19 21	74 (74 (69 (10 (10 (10 (10 (10 (10 (10 (10 (10 (10
R. Stonehouse TEAM OPPONENTS PUNT RETURNS C. Board R. Woods K. Philips	87 80 RET 14 10 5	4,613 53.0 3,585 44.8 FC 5 13 2	44.0 44.0 40.1 YDS 147 88 62	9 9 4 10.5 8.8 12.4	30 30 28 LONG 19 21 46	74 (74 (69 TE
R. Stonehouse TEAM OPPONENTS PUNT RETURNS C. Board R. Woods K. Phillips D. Hilliard	87 80 RET 14 10 5	4,613 53.0 3,585 44.8 FC 5 13 2 0	44.0 44.0 40.1 YDS 147 88 62 4	9 4 10.5 8.8 12.4 2.0	30 30 28 LONG 19 21 46 4	74 (74 (69 TE
R. Stonehouse TEAM OPPONENTS PUNT RETURNS C. Board R. Woods K. Philips	87 80 RET 14 10 5 2 1	4,613 53.0 3,585 44.8 FC 5 13 2 0 0	44.0 44.0 40.1 YDS 147 88 62 4 0	9 4 10.5 8.8 12.4 2.0 0.0 0.0	30 30 28 19 21 46 4 0	74 (74 (69 TE
R. Stonehouse TEAM OPPONENTS PUNT RETURNS C. Board R. Woods K. Philips D. Hilliard A. Hooker J. Thompson M. Kinsey	87 80 RET 14 10 5 2 1 1	4,613 53.0 3,585 44.8 FC 5 13 2 0 0 0 0 3	44.0 44.0 40.1 YDS 147 88 62 4 0 0	9 4 10.5 8.8 12.4 2.0 0.0 0.0	30 30 28 LONG 19 21 46 4 0 0	74 (69 TE
R. Stonehouse TEAM OPPONENTS PUNT RETURNS C. Board R. Woods K. Philips D. Hilliard A. Hooker J. Thompson M. Kinsey TEAM	87 80 RET 14 10 5 2 1 1 2 35	4,613 53.0 3,585 44.8 FC 5 13 2 0 0 0 0 3 3 23	44.0 44.0 40.1 YDS 147 88 62 4 0 0 0 301	9 9 4 10.5 8.8 12.4 2.0 0.0 0.0 8.6	30 30 28 LONG 19 21 46 4 0 0	74 (69 TE
R. Stonehouse TEAM OPPONENTS PUNT RETURNS C. Board R. Woods K. Phillips D. Hilliard A. Hooker J. Thompson M. Kinsey TEAM OPPONENTS	87 80 RET 14 10 5 2 1 1 2 35 57	4,613 53.0 3,585 44.8 FC 5 13 2 0 0 0 0 3 3 23 11	44.0 44.0 40.1 YDS 147 88 62 4 0 0 0 301 603	9 4 10.5 8.8 12.4 2.0 0.0 0.0	30 30 28 LONG 19 21 46 4 0 0 0	74 (69 (10 (10 (10 (10 (10 (10 (10 (10 (10 (10
R. Stonehouse TEAM OPPONENTS PUNT RETURNS C. Board R. Woods K. Philips D. Hilliard A. Hooker J. Thompson M. Kinsey TEAM	87 80 RET 14 10 5 2 1 1 2 35 57 NO.	4,613 53.0 3,585 44.8 FC 5 13 2 0 0 0 0 3 23 11 YDS 414	44.0 44.0 40.1 YDS 147 88 62 4 0 0 0 301 603 AVG 21.8	9 9 4 10.5 8.8 12.4 2.0 0.0 0.0 8.6	30 30 28 LONG 19 21 46 4 0 0 0 46 27 LONG 37	74 (69 TE
R. Stonehouse TEAM OPPONENTS PUNT RETURNS C. Board R. Woods K. Philips D. Hilliard A. Hooker J. Thompson M. Kinsey TEAM OPPONENTS * KICKOFF RETURNS H. Haskins J. Chesthut	87 80 RET 14 10 5 2 1 1 2 35 57 NO.	4,613 53.0 3,585 44.8 FC 5 13 2 0 0 0 0 3 23 11 YDS 414 169	44.0 44.0 40.1 YDS 147 88 62 4 0 0 0 301 603 AVG 21.8	9 9 4 10.5 8.8 12.4 2.0 0.0 0.0 8.6	30 30 28 LONG 19 21 46 4 0 0 46 27 LONG 37 33	74 (74 (69 (14 (14 (14 (14 (14 (14 (14 (14 (14 (14
R. Stonehouse TEAM OPPONENTS PUNT RETURNS C. Board R. Woods K. Philips D. Hilliard A. Hooker J. Thompson M. Kinsey TEAM OPPONENTS * KICKOFF RETURNS H. Haskins J. Chestnut C. Board	87 80 RET 14 10 5 2 1 1 2 35 57 NO.	4,613 53.0 3,585 44.8 FC 5 13 2 0 0 0 0 3 23 11 YDS 414 169 82	44.0 44.0 40.1 YDS 147 88 62 4 0 0 301 603 AVG 21.8 21.1 20.5	9 9 4 10.5 8.8 12.4 2.0 0.0 0.0 8.6	30 30 28 LONG 19 21 46 4 0 0 0 46 27 LONG 37 33 32	74 (774 (69 (744 (744 (744 (744 (744 (744 (744 (74
R. Stonehouse TEAM OPPONENTS PUNT RETURNS C. Board R. Woods K. Philips D. Hilliard A. Hooker J. Thompson M. Kinsey TEAM OPPONENTS KICKOFF RETURNS H. Haskins J. Chestnut C. Board T. Cannon	87 80 RET 14 10 5 2 1 1 2 35 57 NO.	4,613 53.0 3,585 44.8 FC 5 13 2 0 0 0 0 3 23 11 YDS 414 169	44.0 44.0 40.1 YDS 147 88 62 4 0 0 301 603 AVG 21.8 21.1 20.5 16.5	9 9 4 10.5 8.8 12.4 2.0 0.0 0.0 8.6	30 30 28 LONG 19 21 46 4 0 0 0 46 27 LONG 37 33 22 19	74 (774 (69) 10 (10
R. Stonehouse TEAM OPPONENTS PUNT RETURNS C. Board R. Woods K. Philips D. Hilliard A. Hooker J. Thompson M. Kinsey TEAM OPPONENTS * KICKOFF RETURNS H. Haskins J. Chestnut C. Board T. Cannon D. Hilliard TEAM	87 80 RET 14 10 5 2 1 1 2 35 57 NO. 19 8 4 2 1 34	4,613 53.0 3,585 544.8 FC 5 13 2 0 0 0 0 3 23 11 YDS 414 169 82 33 23 721	44.0 44.0 40.1 YDS 147 88 62 4 0 0 301 603 AVG 21.8 21.1 20.5 16.5 23.0 21.2	9 9 4 10.5 8.8 12.4 2.0 0.0 0.0 8.6	30 30 28 19 21 46 4 4 0 0 0 46 45 27 20 19 21 21 21 21 21 21 21 21 21 21 21 21 21	74 (774 (69 (744 (744 (744 (744 (744 (744 (744 (74
R. Stonehouse TEAM OPPONENTS PUNT RETURNS C. Board R. Woods K. Philips D. Hilliard A. Hooker J. Thompson M. Kinsey TEAM OPPONENTS * KICKOFF RETURNS H. Haskins J. Chestnut C. Board T. Cannon D. Hilliard TEAM OPPONENTS	87 80 RET 14 10 5 2 1 1 2 35 57 NO. 19 8 4 2	4,613 53.0 3,585 44.8 FC 5 13 2 0 0 0 0 3 3 23 11 YDS 414 169 82 33 23 721 523	44.0 44.0 40.1 YDS 147 88 62 4 0 0 0 301 603 AVG 21.8 21.1 20.5 16.5 23.0 21.2 18.7	9 4 AVG 10.5 8.8 12.4 2.0 0.0 0.0 8.6 10.6	30 30 28 19 21 146 46 40 0 0 0 48 27 LONG 37 33 22 19 23 37 33 37 32	74 (774 (69 (744 (744 (744 (744 (744 (744 (744 (74
R. Stonehouse TEAM OPPONENTS PUNT RETURNS C. Board R. Woods K. Philips D. Hilliard A. Hooker J. Thompson M. Kinsey TEAM OPPONENTS KICKOFF RETURNS H. Haskins J. Chesthut C. Board T. Cannon D. Hilliard TEAM OPPONENTS FIELD GOALS	87 80 RET 14 10 5 2 1 1 2 35 57 NO. 19 8 4 4 2 1 34 2 1 1 34 1 1 1 1 1 1 1 1 1 1 1 1 1 1 1 1	4,613 53.0 3,585 44.8 FC 5 13 2 0 0 0 0 3 3 23 11 YDS 414 169 82 33 23 721 523	44.0 44.0 40.1 YDS 147 88 62 4 0 0 0 301 603 AVG 21.8 21.1 20.5 16.5 23.0 21.2 18.7	9 4 AVG 10.5 8.8 12.4 2.0 0.0 0.0 8.6 10.6	30 30 28 19 21 146 46 40 0 0 0 48 27 LONG 37 33 22 19 23 37 33 37 32	74 (774 (69 TI (194
R. Stonehouse TEAM OPPONENTS PUNT RETURNS C. Board R. Woods K. Philips D. Hilliard A. Hooker J. Thompson M. Kinsey TEAM OPPONENTS * KICKOFF RETURNS H. Haskins J. Chestnut C. Board T. Cannon D. Hilliard TEAM OPPONENTS * FIELD GOALS R. Bullock	87 80 RET 14 10 5 2 1 1 2 35 57 NO. 19 8 4 4 2 1 34 28 1 1-19 0/0	4,613 53.0 3,585 44.8 FC 5 13 2 0 0 0 0 3 23 11 YDS 414 169 82 33 23 721 523 20-29 5/5	44.0 44.0 40.1 YDS 147 88 62 4 0 0 301 603 AVG 21.8 21.1 20.5 16.5 23.0 21.2 18.7 30.39 4/4	9 4 AVG 10.5 8.8 12.4 2.0 0.0 0.0 8.6 10.6	30 30 28 19 21 46 4 4 0 0 0 246 27 27 27 27 27 27 27 27 27 27 27 27 27	74 (774 (69 (744 (744 (744 (744 (744 (744 (744 (74
R. Stonehouse TEAM OPPONENTS PUNT RETURNS C. Board R. Woods K. Philips D. Hilliard A. Hooker J. Thompson M. Kinsey TEAM OPPONENTS KICKOFF RETURNS H. Haskins J. Chesthut C. Board T. Cannon D. Hilliard TEAM OPPONENTS FIELD GOALS	87 80 RET 14 10 5 2 1 1 2 35 57 NO. 19 8 4 4 2 1 34 2 1 1 34 1 1 1 1 1 1 1 1 1 1 1 1 1 1 1 1	4,613 53.0 3,585 44.8 FC 5 13 2 0 0 0 0 3 3 23 11 YDS 414 169 82 33 23 721 523	44.0 44.0 40.1 YDS 147 88 62 4 0 0 0 301 603 AVG 21.8 21.1 20.5 16.5 23.0 21.2 18.7 30-39	9 4 AVG 10.5 8.8 12.4 2.0 0.0 0.0 8.6 10.6	30 30 28 19 21 146 46 40 0 0 0 48 27 LONG 37 33 22 19 23 37 33 37 32	74 (774 (69 TI (194

SACKS: D. Autry 8.0, J. Simmons 7.5, D. Walker 7.0, R. Weaver 5.5, B. Dupree 4.0, M. Edwards Jr. 3.0, N. Jones 1.0, D. Cole 1.0, T. Tart 0.5, S. Okuayin 3/2, R. Tannehill 3/2, K. Philips 2/2, J. Dobbs 2/1, R. Woods 1/1, J. Thompson 1/0, C. Board 1/0, A. Hooker 1/0, M. Kinsey 1/0, TM 21/11, OPP 18/5

-, -,, -,		.,	, .,	, .,	-,		., .,	, ,	-, -				
* PASSING	ATT	CMP	YDS	CMP%	YDS/ATT	TD	TD%	INT	INT%	LONG	SACK	LOST	RATING
R. Tannehill	325	212	2,536	65.2	7.8	13	4.0	6	1.8	69	33	238	94.6
M. Willis	61	31	276	50.8	4.5	0	0.0	3	4.9	48	10	49	42.8
J. Dobbs	39	20	232	51.3	5.9	1	2.6	1	2.6	39	2	12	67.5
D. Henry	2	2	4	100.0	2.0	1	50.0	0	0.0	3t	0	0	118.8
TEAM	427	265	3,048	62.1	7.1	15	3.5	10	2.3	69	45	299	85.5
OPPONENTS	639	419	4,723	65.6	7.4	28	4.4	14	2.2	75t	38	255	93.0



LAST MATCHUP VS. TITANS



2022 WEEK 14

68,409 ■ Nissan Stadium ■ Dec 11, 2022



Jacksonville Jaguars 7	13	13	3 —	36
Tennessee Titans 14	0	0	8 –	22

										SCORIN	IG DRIVES										
TEAM	QTR	TIME		ING PL																JAX	TEN
Titans	1	09:09			. run (R.B															0	7
Jaguars	1	06:01								on kick) (3-										7	7
Titans	1	03:03							R.Bulloc	k kick) (6-7	5, 2:58)									7	14
Jaguars	2	08:52			37 yd. Fie															10	14
Jaguars	2	03:10			43 yd. Fie															13	14
Jaguars	2	00:11								kick) (6-78	3, 1:38)									20	14
Jaguars	3	07:53			l yd. run (>									26	14
Jaguars	3	03:07							ss faile	d) (5-63, 2:	09)									33	14
Jaguars	4	10:52 07:15			33 yd. Fie				L:II (r	T	0.011) (10	((),) ()							36 36	14 22
Titans	4	07.15	N.Wes	STDFOOK	-iknine 2	ya. pas	s from I	k. ranr	nenill (i	k. i anneniu-	C.Okonkwo	pass) (10-	64, 3:37)							30	22
		ا	ACKSO	NVILLE	JAGUA	RS								TENN	ESSEE	TITANS					
PASSING			ATT	CP	YDS :	SK/YD	TD	LG	INT	RTG	PASS	ING		ATT	CP	YDS	SK/YD	TD	LG	INT	RTO
Trevor Lawre	nce		42	30	368	0/0	3	25	0	121.9	Ryan	Tannehill		38	25	254	4/27	2	27	1	91.3
TOTAL			42	30	368	0/0	3	25	0	121.9	TOTA	L		38	25	254	4/27	2	27	1	91.3
RUSHING			A	ATIT	YDS		AVG		LG	TD	RUSI	IING			ATT	YDS	;	AVG		LG	TI
Travis Etienne	Jr.			17	32		1.9		7	0	Derri	ck Henry			17	121		7.1		50	
JaMycal Hasty	,			4	13		3.3		10	0	Ryan	Tannehill			2	16	,	8.0		8	
Jamal Agnew				1	8		8.0		8	0	Chig	Okonkwo			1	()	0.0		0	
Trevor Lawrei	nce			3	7		2.3		7	1	TOTA	L			20	137	1	6.9	ļ	50	
TOTAL				25	60		2.4		10	1											
RECEIVING			١	10	YDS		AVG		LG	TD	RECE	IVING			NO	YDS		AVG	I	_G	TI
Evan Engram				11	162		14.7		25	2	Chig	Okonkwo			6	45		7.5		15	
Zay Jones				8	77		9.6		20t	1		n Hooper			5	68		13.6		24	- 1
Christian Kirk				5	45		9.0		23	0	Robe	rt Woods			5	49		9.8		18	
Jamal Agnew				3	36		12.0		16	0	Derri	ck Henry			3	34		11.3		16	
Marvin Jones				1	22		22.0		22	0		Westbrook			3	23		7.7		13	
Chris Manhert	z			1	21		21.0		21	0		s Chestnut			2	8		4.0		4	
Dan Arnold				1	5		5.0		5	0		Conley			1	27		27.0		27	
TOTAL			;	30	368		12.3		25	3	TOTA	L			25	254		10.2	2	27	:
TOP DEFENSE			TOT		SOLO	AST	SC		YDS	INT		DEFENSE		T0		S0L0	AST	SCK		YDS	IN
Foyesade Oluc	kun		14		10	4	0.		0.0	0		y Rice		1:		7	5	0.0		0.0	- 1
Devin Lloyd			8		4	4	0.		0.0	0		ew Adams		1		8	2	0.0		0.0	(
Andrew Winga	ird		7	7	6	1	0.	.0	0.0	1	Bud [Oupree			6	5	1	0.0		0.0	(
FIELD GOALS				FGM/		PE	RCENT			ESULTS	FIELD	GOALS			FGM,		PE	RCENT		RE	SULT
Riley Patterso	n				3-3		100.0		(37	, 43, 33)				N	o Field	Goals					
TOTAL					3-3		100.0														

Team Statistics	Jaguars	Titans
First Downs	22	22
3rd-Down Eff. (Made/Att/Pct)	6/13/46%	5/10/50%
4th-Down Eff. (Made/Att/Pct)	0/1/0%	0/1/0%
Total Net Yards	428	364
Total Plays	67	62
Yards Per Play	6.4	5.9
Rushes/Net Yards	25/60	20/137
Net Passing	368	227
Pass Attempts/Completions	42/30	38/25
Had Intercepted	0	1
Sacked/Yards Lost	0/0	4/27
Punts/Average	3/44.3	3/50.0
Penalties/Yards	9/70	5/50
Fumbles/Lost	0/0	4/3
Possession Time	32:52	27:08

ALPHABETICAL ROSTER

NO.	NAME	POS	HT	WT	DOB	EXP	COLLEGE	HOMETOWN	HOW ACQ
	Agnew, Jamal	WR	5-10	190	4/3/1995	6	San Diego	San Diego, Calif.	UFA (DET)-'21
	Allen, Josh	OLB	6-5	255	7/13/1997	4	Kentucky	Montclair, N.J.	D1-'19
	Arnold, Dan	TE	6-6	240	3/15/1995	5	Wisconsin-Platteville	Janesville, Wisc.	T (CAR)-'21
	Beathard, C.J.	QB	6-2	215	11/16/1993	6	Iowa	Franklin, Tenn.	UFA (S.F.)-'21
	Brown, Montaric	CB	6-0	190	8/24/1999	R	Arkansas	Ashdown, Ark.	D7-'22
	Campbell, Tevaughn	СВ	6-0	200	6/14/1993	4	Regina	Toronto, Canada	FA-'22
	Campbell, Tyson	CB	6-1	195	3/17/2000	2	Georgia	Miramar, Fla.	D2-'21
	Chaisson, K'Lavon	OLB	6-3	245	7/25/1999	3	LSU	Houston, Texas	D1-'20
	Cisco, Andre	S	6-0	210	3/23/2000	2	Syracuse	Queens, N.Y.	D3-'21
	Claybrooks, Chris	CB	5-9	180	7/17/1997	3	Memphis	Nashville, Tenn.	D7-'20
	Conner, Snoop	RB	5-10	222	8/1/2000	R	Mississippi	Hattiesburg, Miss.	D5-'22
•		P				5			
	Cooke, Logan		6-5	230	7/28/1995		Mississippi State	Darbun, Miss.	D7b-'18
	Dixon, De'Shaan	OLB	6-4	247	12/16/1998	R	Norfolk State	Chesapeake, Va.	FA-'22
	Engram, Evan	TE	6-3	240	9/2/1994	6	Ole Miss	Powder Springs, Ga.	UFA (NYG)-'22
	Etienne Jr., Travis	RB	5-10	215	1/26/1999	2	Clemson	Jennings, La.	D1-'21
'	Farrell, Luke	TE	6-5	250	10/14/1997	2	Ohio State	Perry, Ohio	D5-'21
	Fatukasi, Folorunso	DL	6-4	318	3/4/1995	5	Connecticut	Far Rockaway, N.Y.	UFA (NYJ)-'22
'	Fortner, Luke	0L	6-4	307	5/15/1998	R	Kentucky	Sylvania, Ohio	D3-'22
	Gotsis, Adam	DL	6-4	290	9/23/1992	6	Georgia Tech	Melbourne, Australia	FA-'21
	Hamilton, DaVon	DT	6-4	335	2/1/1997	3	Ohio State	Pickerington, Ohio	D3-'20
	Hance, Blake	0L	6-5	310	1/11/1996	3	Northwestern	Jacksonville, Ill.	W (S.F.)-'22
	Hasty, JaMycal	RB	5-8	205	9/12/1996	3	Baylor	Longview, Texas	W (S.F.)-'22
	Herndon, Tre	CB	5-11	190	3/5/1996	5	Vanderbilt	Chattanooga, Tenn.	FA-'18
	Jenkins, Rayshawn	S	6-1	200	1/25/1994	6	Miami (Fla.)	St. Petersburg, Fla.	UFA (LAC)-'21
	Johnson, Caleb	LB	6-2	220	7/28/1998	2	Houston Baptist	Point Loma, Calif.	W (CHI)-'22
		WR	6-2	199		11	California	Long Beach, Calif.	W (CHI)-22 UFA (DET)-'21
	Jones Jr., Marvin				3/12/1990				
	Jones, Tim	WR	6-1	200	5/15/1998	1	Southern Mississippi	Biloxi, Miss.	FA-'21
	Jones, Zay	WR	6-2	200	3/30/1995	6	East Carolina	Austin, Texas	UFA (L.V.)-'22
	Junior, Gregory	CB	6-0	190	6/21/1999	R	Ouachita Baptist	Crossett, Ark.	D6-'22
	Key, Arden	OLB	6-5	240	5/3/1996	5	LSU	College Park, Ga.	UFA (S.F.)-'22
	Kirk, Christian	WR	5-11	200	11/16/1996	5	Texas A&M	Scottsdale, Ariz.	UFA (ARZ)-'22
	Lawrence, Trevor	QB	6-6	220	10/6/1999	2	Clemson	Cartersville, Ga.	D1-'21
	Ledbetter, Jeremiah	DL	6-3	299	5/29/1994	3	Arkansas	Gainesville, Ga.	FA-'21
	Little, Walker	0L	6-7	325	4/1/1999	2	Stanford	Houston, Texas	D2-'21
	Lloyd, Devin	LB	6-3	235	9/30/1998	R	Utah	Chula Vista, Calif.	D1-'22
	Manhertz, Chris	TE	6-6	260	4/10/1992	7	Canisius	Bronx. N.Y.	UFA (CAR)-'21
	Matiscik, Ross	LS	6-0	240	9/13/1996	3	Baylor	McKinney, Texas	FA-'20
	Muma, Chad	LB	6-3	239	8/18/1999	R	Wyoming	Lone Tree, Colo.	D3-'22
		LB	6-2	230	8/2/1995	5	Yale	St. Louis, Mo.	UFA (ATL)-'22
: I	Oluokun, Foyesade								
	Patterson, Riley	K	6-0	190	9/7/1999	2	Memphis	Edwardsville, Ill.	W (DET)-'22
}	Peters, Corey	DL	6-3	335	6/8/1988	12	Kentucky	Louisville, KY	FA-'22
i	Pryor, Kendric	WR	5-11	189	1/6/1998	R	Wisconsin	Hazel Crest, Ill.	W (CIN)-'22
)	Quarterman, Shaquille	LB	6-0	240	10/28/1997	3	Miami (Fla.)	Orange Park, Fla.	D4-'20
5	Robertson-Harris, Roy	DL	6-5	290	7/23/1993	7	Texas-El Paso	Oakland, Calif.	UFA (CHI)-'21
	Scherff, Brandon	OL	6-5	315	12/26/1991	8	Iowa	Denison, Iowa	UFA (WAS)-'22
	Shatley, Tyler	0L	6-3	305	5/5/1991	9	Clemson	Icard, N.C.	FA-'14
	Taylor, Jawaan	0L	6-5	330	11/25/1997	4	Florida	Cocoa, Fla.	D2-'19
	Thomas, Daniel	S	5-10	215	7/1/1998	3	Auburn	Montgomery, Ala.	D5a-'20
	Van Lanen, Cole	0L	6-5	312	4/23/1998	2	Wisconsin	Green Bay, Wis.	T (G.B.)-'22
	Walker, Travon	OLB	6-5	272	12/18/2000	R	Georgia	Thomaston, Ga.	D1-'22
	Williams, Darious	CB	5-9	187	3/15/1993	5	Alabama-Birmingham	Jacksonville. Fla.	UFA (LAR)-'22
	Wingard, Andrew	S	6-0	200	12/5/1996	4	Wyoming	Arvada, Colo.	FA-'19
		3	0-0	200	12/3/1770	4	· · · · · · · · · · · · · · · · · · ·	Ai vaua, COIO.	1 M- 17
	Squad (17)				0/5-/-	_			
	Austin Jr., Kevin	WR	6-2	200	3/30/2000	R	Notre Dame	Fort Lauderdale, Fla.	FA-'22
	Berry, Rashod	OLB	6-4	255	10/14/1996	3	Ohio State	Lorain, Ohio	W (DET)-'22
	Charlton, Taco	DE/OLB	6-6	270	11/7/1994	6	Michigan	Columbus, Ohio	FA-'22
	Cronk, Coy	0L	6-4	318	1/18/1998	1	lowa	Lafayette, Ind.	FA-'21
	Gillespie, Tyree	S	6-0	210	9/5/1997	2	Missouri	Ocala, Fla.	W (TEN)-'22
	McCourt, James	K	6-1	216	11/9/1997	R	Illinois	Parkland, Fla.	W (LAC)-'22
	Moore, Jaylon	WR	5-11	198	7/1/1997	1	Tennessee-Martin	Memphis, TN	FA-'22
	Murray, Jimmy	OL OL	6-5	318	5/5/1995	3	Holy Cross	Evanston, IL	FA-'22
	Oyelola, Ayo	S	5-11	213	10/19/1998	R	University of Nottingham	Essex, England	FA-'22
	Perry, E.J.	QB	6-2	210	1/1/1998	R	Brown	Andover, Mass.	FA-22 FA-22
	Prince, Gerrit	TE	6-5	241	8/25/1997	R	Alabama Birmingham	Shawnee, Kan.	FA-'22
	Sanborn, Garrison	LS	6-1	240	7/31/1985	10	Florida State	Tampa, FL	FA-"22
	Sargent, Mekhi	RB	5-8	208	10/8/1997	2	lowa	Key West, Fla.	W (LAR)-'21
	Thompson, Deionte	S	6-1	195	2/11/1997	4	Alabama	Orange, TX	FA-'22
	Thurman, Nick	DT	6-4	295	6/12/1995	3	Houston	Dallas, Texas	FA-'22
	Williams, Darryl	OL	6-3	304	6/10/1997	2	Mississippi State	Bessemer, Ala.	FA-'22
	Williams, Seth	WR	6-3	211	4/10/2000	2	Auburn	Cottondale, Ala.	FA-'22
ured I	Reserve (6)								
ui eu l	Bartch, Ben	OL	6-6	315	7/22/1998	3	St. John's (Minn.)	Dayton, Ore.	D4-'20
	Griffin, Shaquill	CB	6-0	200	7/20/1995			St. Petersburg, Fla.	
		CB				6 R	Central Florida Marshall	St. Petersburg, Fla. Fort Myers, Fla.	UFA (SEA)-'21
		1445							
	Johnson, Willie	WR	6-0	178	12/23/1996				FA-'22
	Johnson, Willie Robinson, Cam	OL	6-6	335	10/9/1995	6	Alabama	West Monroe, La.	D2-'17
	Johnson, Willie								

NUMERICAL ROSTER

١٥.	NAME	POS	HT	WT	DOB	AGE	EXP_	COLLEGE	HOMETOWN	HOW ACQ
	Etienne Jr., Travis	RB	5-10	215	1/26/99	23	2	Clemson	Jennings, La.	D1-'21
	Jenkins, Rayshawn	S	6-1	200	1/25/94	28	6	Miami (Fla.)	St. Petersburg, Fla.	UFA (LAC)-'21
	Beathard, C.J.	QB	6-2	215	11/16/93	29	6	lowa	Franklin, Tenn.	UFA (S.F.)-'21
	Cisco, Andre	S	6-0	210	3/23/00	22	2	Syracuse	Queens, N.Y.	D3-'21
	Claybrooks, Chris	CB	5-9	180	7/17/97	25	3	Memphis	Nashville, Tenn.	D7-'20
	Jones, Zay	WR	6-2	200	3/30/95	27	6	East Carolina	Austin. Texas	UFA (L.V.)-'22
	Cooke, Logan	P	6-5	230	7/28/95	27	5	Mississippi State	Darbun, Miss.	D7b-'18
	Patterson, Riley	K	6-0	190	9/7/99	23	2	Memphis	Edwardsville, Ill.	W (DET)-'22
		WR								
	Jones Jr., Marvin		6-2	199	3/12/90	32	11	California	Long Beach, Calif.	UFA (DET)-'21
	Kirk, Christian	WR	5-11	200	11/16/96	26	5	Texas A&M	Scottsdale, Ariz.	UFA (ARZ)-'22
	Pryor, Kendric	WR	5-11	189	1/6/98	24	R	Wisconsin	Hazel Crest, Ill.	W (CIN)-'22
	Jones, Tim	WR	6-1	200	5/15/98	24	1	Southern Mississippi	Biloxi, Miss.	FA-'21
	Lawrence, Trevor	QB	6-6	220	10/6/99	23	2	Clemson	Cartersville, Ga.	D1-'21
	Engram, Evan	TE	6-3	240	9/2/94	28	6	Ole Miss	Powder Springs, Ga.	UFA (NYG)-'22
	Thomas, Daniel	S	5-10	215	7/1/98	24	3	Auburn	Montgomery, Ala.	D5a-'20
	Hasty, JaMycal	RB	5-8	205	9/12/96	26	3	Baylor	Longview, Texas	W (S.F.)-'22
	Oluokun, Foyesade	LB	6-2	230	8/2/95	27	5	Yale	St. Louis, Mo.	UFA (ATL)-'22
	Conner, Snoop	RB	5-10	222	8/1/00	22	R	Mississippi	Hattiesburg, Miss.	D5-'22
	Campbell, Tevaughn	CB	6-0	200	6/14/93	29	4	Regina	Toronto, Canada	FA-'22
	Brown, Montaric	CB	6-0	190	8/24/99	23	R	Arkansas	Ashdown, Ark.	D7-'22
	Williams, Darious	CB	5-9	187	3/15/93	29	5	Alabama-Birmingham	Jacksonville, Fla.	UFA (LAR)-'22
	Campbell, Tyson	CB	6-1	195	3/17/00	22	2	Georgia	Miramar, Fla.	D2-'21
	Lloyd, Devin	LB	6-3	235	9/30/98	24	R	Utah	Chula Vista, Calif.	D1-'22
		CB	6-3 6-0	190		23	R	Ouachita Baptist	Crossett, Ark.	D1-22 D6-'22
	Junior, Gregory				6/21/99					
	Herndon, Tre	CB	5-11	190	3/5/96	26	5	Vanderbilt	Chattanooga, Tenn.	FA-'18
	Agnew, Jamal	WR	5-10	190	4/3/95	27	6	San Diego	San Diego, Calif.	UFA (DET)-'21
	Allen, Josh	OLB	6-5	255	7/13/97	25	4	Kentucky	Montclair, N.J.	D1-'19
	Wingard, Andrew	S	6-0	200	12/5/96	26	4	Wyoming	Arvada, Colo.	FA-'19
	Walker, Travon	OLB	6-5	272	12/18/00	22	R	Georgia	Thomaston, Ga.	D1-'22
	Chaisson, K'Lavon	OLB	6-3	245	7/25/99	23	3	LSU	Houston, Texas	D1-'20
	Matiscik, Ross	LS	6-0	240	9/13/96	26	3	Baylor	McKinney, Texas	FA-'20
	Dixon, De'Shaan	OLB	6-4	247	12/16/98	24	R	Norfolk State	Chesapeake, Va.	FA-'22
	Muma, Chad	LB	6-3	239	8/18/99	23	R	Wyoming	Lone Tree, Colo.	D3-'22
	Key, Arden	OLB	6-5	240	5/3/96	26	5	LSU	College Park, Ga.	UFA (S.F.)-'22
	Quarterman, Shaquille	LB	6-0	240	10/28/97	25	3	Miami (Fla.)	Orange Park, Fla.	D4-'20
		DT		335			3			D3-'20
	Hamilton, DaVon		6-4		2/1/97	25		Ohio State	Pickerington, Ohio	
	Johnson, Caleb	LB	6-2	220	7/28/98	24	2	Houston Baptist	Point Loma, Calif.	W (CHI)-'22
	Scherff, Brandon	OL	6-5	315	12/26/91	31	8	lowa	Denison, Iowa	UFA (WAS)-'22
	Shatley, Tyler	OL	6-3	305	5/5/91	31	9	Clemson	Icard, N.C.	FA-'14
	Van Lanen, Cole	OL	6-5	312	4/23/98	24	2	Wisconsin	Green Bay, Wis.	T (G.B.)-'22
	Little, Walker	0L	6-7	325	4/1/99	23	2	Stanford	Houston, Texas	D2-'21
	Hance, Blake	OL	6-5	310	1/11/96	26	3	Northwestern	Jacksonville, Ill.	W (S.F.)-'22
	Taylor, Jawaan	0L	6-5	330	11/25/97	25	4	Florida	Cocoa, Fla.	D2-'19
	Fortner, Luke	OL	6-4	307	5/15/98	24	R	Kentucky	Sylvania, Ohio	D3-'22
	Manhertz, Chris	TE	6-6	260	4/10/92	30	7	Canisius	Bronx, N.Y.	UFA (CAR)-'21
	Arnold, Dan	TE	6-6	240	3/15/95	27	5	Wisconsin-Platteville	Janesville, Wisc.	T (CAR)-'21
	Farrell, Luke	TE	6-5	250	10/14/97	25	2	Ohio State	Perry, Ohio	D5-'21
	Fatukasi, Folorunso	DL	6-4	318	3/4/95	27	5	Connecticut	Far Rockaway, N.Y.	UFA (NYJ)-'22
	Robertson-Harris, Roy	DL	6-5	290	7/23/93	29	7	Texas-El Paso	Oakland, Calif.	UFA (CHI)-'21
	Gotsis, Adam	DL	6-4	290	9/23/92	30	6		Melbourne, Australia	FA-'21
								Georgia Tech		
	Peters, Corey	DL	6-3	335	6/8/88	34	12	Kentucky	Louisville, KY	FA-'22
	Ledbetter, Jeremiah	DL	6-3	299	5/29/94	28	3	Arkansas	Gainesville, Ga.	FA-'21
actice	Squad (17)									
	Perry, E.J.	QB	6-2	210	1/1/98	25	R	Brown	Andover, Mass.	FA-'22
	McCourt, James	K	6-1	216	11/9/97	25	R	Illinois	Parkland, Fla.	W (LAC)-'22
	Thompson, Deionte	S	6-1	195	2/11/97	25	4	Alabama	Orange, TX	FA-'22
	Gillespie, Tyree	Š	6-0	210	9/5/97	25	2	Missouri	Ocala, Fla.	W (TEN)-'22
	Oyelola, Ayo	S	5-11	213	10/19/98	24	R	University of Nottingham	Essex, England	FA-'22
	Sargent, Mekhi	RB	5-8	208	10/17/76	25	2	lowa	Key West, Fla.	W (LAR)-'21
	Berry, Rashod	OLB	6-4	255	10/8/9/	26	3	Ohio State	Lorain. Ohio	W (LAR)-21 W (DET)-'22
	Sanborn, Garrison	LS	6-1	240	7/31/85	37	10	Florida State	Tampa, FL	FA-"22
	Williams, Darryl	OL.	6-3	304	6/10/97	25	2	Mississippi State	Bessemer, Ala.	FA-'22
	Murray, Jimmy	OL.	6-5	318	5/5/95	27	3	Holy Cross	Evanston, IL	FA-'22
	Cronk, Coy	OL	6-4	318	1/18/98	24	1	lowa	Lafayette, Ind.	FA-'21
	Austin Jr., Kevin	WR	6-2	200	3/30/00	22	R	Notre Dame	Fort Lauderdale, Fla.	FA-'22
	Williams, Seth	WR	6-3	211	4/10/00	22	2	Auburn	Cottondale, Ala.	FA-'22
	Moore, Jaylon	WR	5-11	198	7/1/97	25	1	Tennessee-Martin	Memphis, TN	FA-'22
	Prince, Gerrit	TE	6-5	241	8/25/97	25	R	Alabama Birmingham	Shawnee, Kan.	FA-'22
	Charlton, Taco	DE/OLB		270	11/7/94	28	6	Michigan	Columbus, Ohio	FA-'22
	Thurman, Nick	DE/OLD	6-4	295	6/12/95	27	3	Houston	Dallas, Texas	FA-'22
ıred l	Reserve (6) Griffin, Shaquill	СВ	6-0	200	7/20/95	27	6	Central Florida	St. Petersburg, Fla.	UFA (SEA)-'21
	Robinson, Cam	OL.	6-6	335	10/9/95	27	6	Alabama	West Monroe, La.	D2-'17
	Bartch, Ben	0L	6-6	315	7/22/98	24	3	St. John's (Minn.)	Dayton, Ore.	D4-'20
							D	Manakall	Fant Marana Fla	LV 133
	Johnson, Willie	WR	6-0	178	12/23/96	26	R	Marshall	Fort Myers, Fla.	FA-'22
		WR DL	6-0 6-3 6-7	275 250	3/2/95 4/10/98	26 27 24	6 2	Illinois Alabama-Birmingham	Groveport, Ohio	D3-'17 D4-'21



DEPTH CHART

		,,		
		(As of Januar) OFFEN		
WD	11 Mamin Janes In)E	
WR LT	11 Marvin Jones Jr.	<u>14</u> <u>Kendric Pryor</u>		
LG	72 Walker Little	70 Distraction -		
C	69 Tyler Shatley	73 Blake Hance		
RG	79 Luke Fortner 68 Brandon Scherff	70 Cole Van Lane	n	
RT		70 Cole van Lane	II	
TE	75 Jawaan Taylor 84 Chris Manhertz	89 Luke Farrell		
TE	17 Evan Engram	85 Dan Arnold		
QB	16 Trevor Lawrence	3 C.J. Beathard		
RB	1 Travis Ftienne Jr.			24 Snoop Conner
WR	13 Christian Kirk	22 JaMycal Hasty		24 Shoop Conner
WR		39 Jamal Agnew 15 Tim Jones		
VVK	7 Zay Jones	15 Till Jolles		
		DEFEN	SE	
NT	52 DaVon Hamilton			
DE	95 Roy Robertson-Harris	96 Adam Gotsis		99 Jeremiah Ledbetter
DE	94 Folorunso Fatukasi	98 Corey Peters		
WILL	41 Josh Allen	49 Arden Key		47 De'Shaan Dixon
SAM	44 Travon Walker	45 K'Lavon Chais	son	
LB	23 Foyesade Oluokun	48 Chad Muma		
LB	33 Devin Lloyd	50 Shaquille Quai	rterman	57 Caleb Johnson
СВ	31 Darious Williams	29 Tevaughn Cam	npbell	34 Gregory Junior
СВ	32 Tyson Campbell	30 Montaric Brow	<u>′n</u>	
СВ	37 Tre Herndon	6 Chris Claybroo	oks	
FS	5 Andre Cisco	20 Daniel Thomas	5	
SS	2 Rayshawn Jenkins	42 Andrew Winga	nrd	
		SPECIAL	ISTS	
K	10 Riley Patterson			
Н	9 Logan Cooke			
LS	46 Ross Matiscik			
P	9 Logan Cooke			
PR	39 Jamal Agnew	13 Christian Kirk		
KR	39 Jamal Agnew	22 JaMycal Hasty		6 Chris Claybrooks
		PRONUNCIAT	ION GUIDE	
C I Res	athard			juh-MY-kuh
	hn Campbell		, ,	Juli-Mit-kuli
	Chaisson			MATTA-sici
	n Dixon			M00-ma
	Etienne Jr			Foy-eh-sa-day oh-LOU-a-kuhr
	ırrell fow so Fatukasi fow			SCHER-ef TRAY-vor
	otsis10W			IRA1-VOI
Dal/and	lansiltan		, and correcting and mining	Willo ure



POSITIONAL ROSTER

NO.	NAME	POS.	HT.	WT.	AGE	EXP.	COLLEGE	HOMETOWN	HOW ACQ.
					QUARTE	ERBACK	S (2)		
3	Beathard, C.J.	QB	6-2	215	29	6	lowa	Franklin, Tenn.	UFA (S.F.)-'21
16	Lawrence, Trevor	QB	6-6	220	23	2	Clemson	Cartersville, Ga.	D1-'21
					RUNNIN				
1	Etienne Jr., Travis	RB	5-10	215	23	2	Clemson	Jennings, La.	D1-'21
22 24	Hasty, JaMycal	RB RB	5-8 5-10	205 222	26 22	3 R	Baylor	Longview, Texas	W (S.F.)-'22 D5-'22
24	Conner, Snoop	Kb	3-10	222			Mississippi	Hattiesburg, Miss.	D5-22
7	Janes Zov	WR	6-2	200	WIDE RE	6		Avetin Taylor	HEV (L.M.) 133
7 11	Jones, Zay Jones Jr., Marvin	WR	6-2 6-2	199	32	0 11	East Carolina California	Austin, Texas Long Beach, Calif.	UFA (L.V.)-'22 UFA (DET)-'21
13	Kirk, Christian	WR	5-11	200	26	5	Texas A&M	Scottsdale, Ariz.	UFA (ARZ)-'22
14	Pryor, Kendric	WR	5-11	189	24	R	Wisconsin	Hazel Crest, Ill.	W (CIN)-'22
15	Jones, Tim	WR	6-1	200	24	1	Southern Mississippi	Biloxi, Miss.	FA-'21
39	Agnew, Jamal	WR	5-10	190	27	6	San Diego	San Diego, Calif.	UFA (DET)-'21
					TIGHT	T ENDS I	(4)		
17	Engram, Evan	TE	6-3	240	28	6	Ole Miss	Powder Springs, Ga.	UFA (NYG)-'22
84	Manhertz, Chris	TE	6-6	260	30	7	Canisius	Bronx, N.Y.	UFA (CAR)-'21
85	Arnold, Dan	TE TE	6-6 6-5	240 250	27 25	5 2	Wisconsin-Platteville	Janesville, Wisc.	T (CAR)-'21
89	Farrell, Luke	IE	6-3	250			Ohio State	Perry, Ohio	D5-'21
		a.		04.5	OFFENS				,
68	Scherff, Brandon	OL	6-5	315	31	8	lowa	Denison, Iowa	UFA (WAS)-'22
69 70	Shatley, Tyler Van Lanen, Cole	OL OL	6-3 6-5	305 312	31 24	9 2	Clemson Wisconsin	Icard, N.C. Green Bay, Wis.	FA-'14 T (G.B.)-'22
72	Little, Walker	OL OL	6-7	325	23	2	Stanford	Houston, Texas	D2-'21
73	Hance, Blake	0L	6-5	310	26	3	Northwestern	Jacksonville, Ill.	W (S.F.)-'22
75	Taylor, Jawaan	OL	6-5	330	25	4	Florida	Cocoa, Fla.	D2-'19
79	Fortner, Luke	0L	6-4	307	24	R	Kentucky	Sylvania, Ohio	D3-'22
					LINEBA	CKERS	(10)		
23	Oluokun, Foyesade	LB	6-2	230	27	5	Yale	St. Louis, Mo.	UFA (ATL)-'22
33	Lloyd, Devin	LB	6-3	235	24	R	Utah	Chula Vista, Calif.	D1-'22
41	Allen, Josh	OLB	6-5 6-5	255	25 22	4 R	Kentucky	Montclair, N.J.	D1-'19
44 45	Walker, Travon Chaisson, K'Lavon	OLB OLB	6-3	272 245	23	3	Georgia LSU	Thomaston, Ga. Houston, Texas	D1-'22 D1-'20
43 47	Dixon, De'Shaan	OLB	6-4	247	24	R	Norfolk State	Chesapeake, Va.	FA-'22
48	Muma, Chad	LB	6-3	239	23	R	Wyoming	Lone Tree, Colo.	D3-'22
49	Key, Arden	OLB	6-5	240	26	5	LSU	College Park, Ga.	UFA (S.F.)-'22
50	Quarterman, Shaquille	LB	6-0	240	25	3	Miami (Fla.)	Orange Park, Fla.	D4-'20
57	Johnson, Caleb	LB	6-2	220	24	2	Houston Baptist	Point Loma, Calif.	W (CHI)-'22
					DEFENSI \	/E BACK	(S (11)		
2	Jenkins, Rayshawn	S	6-1	200	28	6	Miami (Fla.)	St. Petersburg, Fla.	UFA (LAC)-'21
5	Cisco, Andre	S	6-0	210	22	2	Syracuse	Queens, N.Y.	D3-'21
6	Claybrooks, Chris	CB S	5-9 5-10	180 215	25 24	3 3	Memphis	Nashville, Tenn.	D7-'20 D5a-'20
20 29	Thomas, Daniel Campbell, Tevaughn	CB	6-0	200	29	4	Auburn Regina	Montgomery, Ala. Toronto, Canada	FA-'22
30	Brown, Montaric	CB	6-0	190	23	R	Arkansas	Ashdown, Ark.	D7-'22
31	Williams, Darious	СВ	5-9	187	29	5	Alabama-Birmingham	Jacksonville, Fla.	UFA (LAR)-'22
32	Campbell, Tyson	CB	6-1	195	22	2	Georgia	Miramar, Fla.	D2-'21
34	Junior, Gregory	СВ	6-0	190	23	R	Ouachita Baptist	Crossett, Ark.	D6-'22
37	Herndon, Tre	СВ	5-11	190	26	5	Vanderbilt	Chattanooga, Tenn.	FA-'18
42	Wingard, Andrew	S	6-0	200	26	4	Wyoming	Arvada, Colo.	FA-'19
					DEFENS				
52	Hamilton, DaVon	DT	6-4 4-7	335	25 27	3	Ohio State	Pickerington, Ohio	D3-'20
94 95	Fatukasi, Folorunso Robertson-Harris, Roy	DL DL	6-4 6-5	318 290	27 29	5 7	Connecticut Texas-El Paso	Far Rockaway, N.Y. Oakland, Calif.	UFA (NYJ)-'22 UFA (CHI)-'21
95 96	Gotsis, Adam	DL	6-3 6-4	290	30	6	Georgia Tech	Melbourne, Australia	UFA (CHI)-21 FA-'21
98	Peters, Corey	DL	6-3	335	34	12	Kentucky	Louisville, KY	FA-'22
99	Ledbetter, Jeremiah	DL	6-3	299	28	3	Arkansas	Gainesville, Ga.	FA-'21
					SPECI	ALISTS	(3)		
9	Cooke, Logan	Р	6-5	230	27	5	Mississippi State	Darbun, Miss.	D7b-'18
10	Patterson, Riley	K	6-0	190	23	2	Memphis	Edwardsville, Ill.	W (DET)-'22
46	Matiscik, Ross	LS	6-0	240	26	3	Baylor	McKinney, Texas	FA-'20



HOW BUILT

YEAR	DRAFTEES (21)	FREE AGENTS (20)	COLLEGE FREE AGENTS (5)	TRADES/WAIVERS (6)	PRACTICE SQUAD (0)	SUP. DRAFT (0)
2014		OL Tyler Shatley (FA-'14)				
2015		DL Corey Peters (FA-'22)				
2018	P Logan Cooke (7)		CB Tre Herndon (FA-'18)			
2019	OLB Josh Allen (1) OL Jawaan Taylor (2)		S Andrew Wingard (FA-'19)			
2020	OLB K'Lavon Chaisson (1) DT DaVon Hamilton (3) LB Shaquille Quarterman (4) S Daniel Thomas (5) CB Chris Claybrooks (7)		LS Ross Matiscik (FA-'20)			
2021	RB Travis Etienne Jr. (1) QB Trevor Lawrence (1) CB Tyson Campbell (2) OL Walker Little (2) S Andre Cisco (3) TE Luke Farrell (5)	WR Jamal Agnew (UFA DET -'21) QB C.J. Beathard (UFA S.F'21) DL Adam Gotsis (FA-'21) S Rayshawn Jenkins (UFA LAC - '21) WR Marvin Jones Jr. (UFA DET - '21) DL Jeremiah Ledbetter (FA-'21) TE Chris Manhertz (UFA CAR - '21) K Riley Patterson (W DET -'22) DL Roy Robertson-Harris (UFA CHI -'21)	WR Tim Jones (FA-'21)	TE Dan Arnold (T CAR -21)		
2022	OLB Travon Walker (1) LB Devin Lloyd (1b) OL Luke Fortner (3) LB Chad Muma (3) RB Snoop Conner (5) CB Gregory Junior (6) CB Montaric Brown (7)	CB Tevaughn Campbell (FA-'22) TE Evan Engram (UFA NYG -'22) DL Folorunso Fatukasi (UFA NYJ -'22) WR Zay Jones (UFA L.V'22) OLB Arden Key (UFA S.F'22) WR Christian Kirk (UFA ARZ -'22) LB Foyesade Oluokun (UFA ATL -'22) OL Brandon Scherff (UFA WAS -'22) CB Darious Williams (UFA LAR -'22)		OL Blake Hance (W S.F'22) RB JaMycal Hasty (W S.F'22) LB Caleb Johnson (W CHI -'22) WR Kendric Pryor (W CIN -'22) OL Cole Van Lanen (T G.B'22)		

PLAYER PARTICIPATION

Page							GULAR SE															
Part	DI AVEDE																		CD	CC	DND	IN
Segregation of the segretary of the segr								IU/23														
December P.	Josh Allen	WILL	WILL	WILL	WILL	WILL		WILL		WILL	WILL	WILL	WILL	WILL	WILL	WILL	WILL	-				
See Name Park 1969	Israel Antwine																					
In the factors Columb Col																<u> </u>						_
Service New Property Part	Ben Bartch																					
Secret Primes	C.J. Beathard																	-	4	0	12	_
The properties Column Co	Rashod Berry	^	^				PS								PS	PS	PS	_				
Campare Part		CB.	CB.				CB.								CB.	CB	CB.			-		_
March Carlottick	K'Lavon Chaisson				I																	
Part	Andre Cisco	FS	FS	FS	FS	FS								1	FS	FS	FS	-				
agen Corbone P	Chris Claybrooks	Р	Р		Р			Р														
Second PS	· ·	1	1		/			/					<u> </u>									_
Principality of the control of a principal pri						-							-									
Sem Experiment Till Till Till Till Till Till Till Til	De'Shaan Dixon	1	- 1	1	Р	1	1	Р	Р	1	1	I	1		- 1			-				_
Treate Servery P P P P P P P P P P P P P P P P P P	Mario Edwards Jr.																					_
American	Evan Engram																					
Security of the control of the contr						_												_				
Sex Front PS 2	Folorunso Fatukasi														_							_
P	Nick Ford								^	^			^	^	^		^		0	0		_
Manusher P	Luke Fortner			C	C	C	C	C	C	C	C	C			C							_
Description CB	· · · · · · · · · · · · · · · · · · ·			P	P	DF	P	1	N	P	P	P			P							_
Development mention NT NT NT NT NT NT NT N	Shaquill Griffin							1							_							_
Albertal-bardy	DaVon Hamilton	NT	NT	P	NT	NT	NT		NT	NT	NT	Р	P	NT	NT	NT	NT		16	13	0	0
The February P P C B P P P P P P P P P P P P P P P P	Blake Hance																			-		
See																<u> </u>						-
P																				-		
Servin Junes S. WR P WR WR - 15 10 0 0 1 1 1 1 1 1 1 1 1 1 1 1 1 1 1	Caleb Johnson																	-			0	$\overline{}$
Image	Willie Johnson																			_		-
Department Part P														-								-
Page					/ /								-									
Description (rick WR WR WR WR WR WR WR W	Gregory Junior	-			PS			-														-
Trever Lawrence QB	Arden Key					_																
Intermetal Ledotter	Christian Kirk																	_				
Waker Little																		_				-
District Mathematic P	Walker Little	Р	Р	Р	Р	Р										RT		-		_	-	
Noss Matacick P P P P P P P P P P P P P P P P P P P	Devin Lloyd	-							LB					LB			LB		16	_	0	-
James McDurt	Chris Manhertz																	_				
Compared															_							$\overline{}$
PS PS PS PS PS PS PS PS	KC McDermott									^												
Part Program PS	John Miller																	-				
P	Jaylon Moore																					
Immy Murray		-																				
Power Powe	Jimmy Murray																					
P	Foyesade Oluokun	LB	LB	LB	LB	LB	LB	LB	LB	LB	LB	LB	LB	LB	LB	LB	LB	-	16	16	0	0
ELI-Perry PS	Ayo Oyelola																					
PS PS PS PS PS PS PS PS							<u> </u>						<u> </u>	<u> </u>	<u> </u>		<u> </u>	_				
Perit Prince																		_				
P P P P P P P P P P P P P P P P P P P	Gerrit Prince							PS								PS						-
Myst Ray	Kendric Pryor					_																_
DE DE DE DE DE DE DE DE																						
Cam Robinson LT LT LT LT LT LT LT L																						
Sarrison Sanborn A A A A A A A A A A A A A A A A A A A	Cam Robinson		-	-				-	-													
Mekhi Sargent	James Robinson																	-				-
Real Content Real																						
Figure F																						
Fig.	Tyler Shatley																	_				_
Foundation Fou	Jordan Smith	IR	IR	IR	IR	IR	IR	IR	IR	IR	IR	IR	IR	IR	IR	IR	IR	-	0		0	0
	Dawuane Smoot																					
	•																			_		$\overline{}$
Deignite Thompson	Daniel Thomas																					
Note	Deionte Thompson											^						_				-
Description P P P P P P P P P	Josh Thompson																					
Travon Walker SAM	Nick Thurman																	_				_
Darrigus Williams																						_
Darryl Williams	Darious Williams	-	-																			_
Seth Williams ^ <	Darryl Williams	PS	PS	PS	PS	PS	PS	PS	PS	PS	PS	PS	PS	PS	PS	PS	PS		0	0	0	0
Andrew Wingard P P P P P P P P P P P P P P P P P P P	Raequan Williams																			_		
· · · · · · · · · · · · · · · · · · ·																						
	LEGEND:											33	<i>3</i> 3	33				_	10	ن	U	U

CAPS=Starter, P=Player was a substitution, X=Did Not Play (Non-injury), N=On Inactive List, NOT=Not on Roster, IR=Injured Reserve, PS=Practice Squad, I=Inactive, IRD=Injured Reserve - Designated For Return, NOTT=Not on any Team, ^=With Other Team



GAME-BY-GAME STARTERS

						2022 R	EGULAR SEASON						
							OFFENSE						
DATE	OPPONENT	WR	WR	LT	LG	С	RG	RT	TE	QB	RB	WR	TE
9/11	at Washington	Marvin Jones Jr.	Zay Jones	Cam Robinson	Ben Bartch	Luke Fortner	Brandon Scherff	Jawaan Taylor	Evan Engram	Trevor Lawrence	James Robinson	Christian Kirk	
9/18	Indianapolis	Marvin Jones Jr.	Christian Kirk	Cam Robinson	Ben Bartch	Luke Fortner	Brandon Scherff	Jawaan Taylor	Evan Engram	Trevor Lawrence	James Robinson		Chris Manhertz
9/25	at L.A. Chargers	Marvin Jones Jr.	Christian Kirk	Cam Robinson	Ben Bartch	Luke Fortner	Brandon Scherff	Jawaan Taylor	Evan Engram	Trevor Lawrence	James Robinson	Zay Jones	
10/2	at Philadelphia	Marvin Jones Jr.	Christian Kirk	Cam Robinson	Ben Bartch	Luke Fortner	Brandon Scherff	Jawaan Taylor	Chris Manhertz	Trevor Lawrence	James Robinson	Tim Jones	
10/9	Houston	Zay Jones	Christian Kirk	Cam Robinson	Ben Bartch	Luke Fortner	Brandon Scherff	Jawaan Taylor	Evan Engram	Trevor Lawrence	James Robinson		Chris Manhertz
10/16	at Indianapolis	Zay Jones	Christian Kirk	Cam Robinson	Tyler Shatley	Luke Fortner	Brandon Scherff	Jawaan Taylor	Evan Engram	Trevor Lawrence	Travis Etienne Jr.		Chris Manhertz
10/23	N.Y. Giants	Zay Jones	Christian Kirk	Cam Robinson	Tyler Shatley	Luke Fortner	Brandon Scherff	Jawaan Taylor	Evan Engram	Trevor Lawrence	Travis Etienne Jr.		Chris Manhertz
10/30	Denver	Zay Jones	Christian Kirk	Cam Robinson	Tyler Shatley	Luke Fortner	Brandon Scherff	Jawaan Taylor	Evan Engram	Trevor Lawrence	Travis Etienne Jr.	Marvin Jones Jr.	
11/6	Las Vegas	Zay Jones	Christian Kirk	Cam Robinson	Tyler Shatley	Luke Fortner	Brandon Scherff	Jawaan Taylor	Chris Manhertz	Trevor Lawrence	Travis Etienne Jr.	Marvin Jones Jr.	
11/13	at Kansas City	Zay Jones	Christian Kirk	Cam Robinson	Tyler Shatley	Luke Fortner	Brandon Scherff	Jawaan Taylor	Chris Manhertz	Trevor Lawrence	Travis Etienne Jr.	Marvin Jones Jr.	
11/27	Baltimore	Zay Jones	Christian Kirk	Cam Robinson	Tyler Shatley	Luke Fortner	Brandon Scherff	Jawaan Taylor	Evan Engram	Trevor Lawrence	Travis Etienne Jr.		Chris Manhertz
12/4	at Detroit	Zay Jones	Christian Kirk	Cam Robinson	Tyler Shatley	Luke Fortner	Brandon Scherff	Jawaan Taylor	Evan Engram	Trevor Lawrence	Travis Etienne Jr.		Chris Manhertz
12/11	at Tennessee	Zay Jones	Christian Kirk	Cam Robinson	Tyler Shatley	Luke Fortner	Brandon Scherff	Jawaan Taylor	Evan Engram	Trevor Lawrence	Travis Etienne Jr.	Marvin Jones Jr.	
12/18	Dallas	Zay Jones	Christian Kirk	Cam Robinson	Tyler Shatley	Luke Fortner	Brandon Scherff	Jawaan Taylor	Evan Engram	Trevor Lawrence	Travis Etienne Jr.	Marvin Jones Jr.	
12/22	at N.Y. Jets	Zay Jones	Christian Kirk	Walker Little	Tyler Shatley	Luke Fortner	Brandon Scherff	Jawaan Taylor	Evan Engram	Trevor Lawrence	Travis Etienne Jr.		Chris Manhertz
1/1	at Houston	Zay Jones	Christian Kirk	Walker Little	Tyler Shatley	Luke Fortner	Brandon Scherff	Jawaan Taylor	Evan Engram	Trevor Lawrence	Travis Etienne Jr.	Marvin Jones Jr.	
1/7	Tennessee				-						-		

						2022 REGU	JLAR SEASO	1						
						DEF	ENSE							
DATE	OPPONENT	NT	DL	DL	OLB	LB	LB	OLB	СВ	СВ	FS	SS	NICKEL	S
9/11	at Washington	DaVon Hamilton	Folorunso Fatukasi	Roy Robertson-Harris	Travon Walker	Foyesade Oluokun	Devin Lloyd	Josh Allen	Tyson Campbell	Shaquill Griffin	Andre Cisco	Rayshawn Jenkins		
9/18	Indianapolis	DaVon Hamilton	Folorunso Fatukasi	Roy Robertson-Harris	Travon Walker	Foyesade Oluokun	Devin Lloyd	Josh Allen	Tyson Campbell	Shaquill Griffin	Andre Cisco	Rayshawn Jenkins		
9/25	at L.A. Chargers		Folorunso Fatukasi	Roy Robertson-Harris	Travon Walker	Foyesade Oluokun	Devin Lloyd	Josh Allen	Tyson Campbell	Tre Herndon	Andre Cisco	Rayshawn Jenkins	Darious Williams	
10/2	at Philadelphia	DaVon Hamilton	Folorunso Fatukasi	Roy Robertson-Harris	Travon Walker	Foyesade Oluokun	Devin Lloyd	Josh Allen	Tyson Campbell	Shaquill Griffin	Andre Cisco	Rayshawn Jenkins		
10/9	Houston	DaVon Hamilton	Adam Gotsis	Roy Robertson-Harris	Travon Walker	Foyesade Oluokun	Devin Lloyd	Josh Allen	Tyson Campbell	Shaquill Griffin	Andre Cisco	Rayshawn Jenkins		
10/16	at Indianapolis	DaVon Hamilton	Corey Peters	Roy Robertson-Harris	Travon Walker	Foyesade Oluokun	Devin Lloyd	Josh Allen	Tyson Campbell	Shaquill Griffin	Andre Cisco	Rayshawn Jenkins		
10/23	N.Y. Giants	DaVon Hamilton	Corey Peters	Roy Robertson-Harris	Travon Walker	Foyesade Oluokun	Devin Lloyd	Josh Allen	Tyson Campbell	Darious Williams	Andre Cisco	Rayshawn Jenkins		
10/30	Denver	DaVon Hamilton	Folorunso Fatukasi	Roy Robertson-Harris	Travon Walker	Foyesade Oluokun	Devin Lloyd	Josh Allen	Tyson Campbell	Darious Williams	Andre Cisco	Rayshawn Jenkins		
11/6	Las Vegas	DaVon Hamilton	Folorunso Fatukasi	Roy Robertson-Harris	Travon Walker	Foyesade Oluokun	Devin Lloyd	Josh Allen	Tyson Campbell	Darious Williams	Andre Cisco	Rayshawn Jenkins		
11/13	at Kansas City	DaVon Hamilton	Folorunso Fatukasi	Roy Robertson-Harris	Travon Walker	Foyesade Oluokun	Devin Lloyd	Josh Allen	Tyson Campbell	Darious Williams	Andre Cisco	Rayshawn Jenkins		
11/27	Baltimore		Folorunso Fatukasi	Roy Robertson-Harris	Travon Walker	Foyesade Oluokun	Chad Muma	Josh Allen	Tyson Campbell	Darious Williams	Andre Cisco	Rayshawn Jenkins		Andrew Wingard
12/4	at Detroit		Folorunso Fatukasi	Roy Robertson-Harris	Travon Walker	Foyesade Oluokun	Chad Muma	Josh Allen	Tyson Campbell	Darious Williams	Andrew Wingard	Rayshawn Jenkins	Montaric Brown	Andre Cisco
12/11	at Tennessee	DaVon Hamilton	Folorunso Fatukasi	Roy Robertson-Harris	Travon Walker	Foyesade Oluokun	Devin Lloyd	Josh Allen	Tyson Campbell	Darious Williams	Andrew Wingard	Rayshawn Jenkins		
12/18	Dallas	DaVon Hamilton	Folorunso Fatukasi	Roy Robertson-Harris	Arden Key	Foyesade Oluokun	Devin Lloyd	Josh Allen	Tyson Campbell	Darious Williams	Andre Cisco	Rayshawn Jenkins		
12/22	at N.Y. Jets	DaVon Hamilton	Corey Peters	Roy Robertson-Harris	Arden Key	Foyesade Oluokun	Devin Lloyd	Josh Allen	Tyson Campbell	Darious Williams	Andre Cisco	Rayshawn Jenkins		
1/1	at Houston	DaVon Hamilton	Folorunso Fatukasi	Roy Robertson-Harris	Arden Key	Foyesade Oluokun	Devin Lloyd	Josh Allen	Tyson Campbell	Darious Williams	Andre Cisco	Rayshawn Jenkins		
1/7	Tennessee					-								-

Rookies underlined.

WEEK-BY-WEEK LEADERS

																				RECOVERED				
DATE	OPPONENT	SCORING PLAYER		RUSHING YAI PLAYER		RECEPTION PLAYER		RECEIVING YA		TACKLES PLAYER		SOLO TACKLI PLAYER		SACKS PLAYER				FORCED FUMBLE PLAYER N		FUMBLES PLAYER NO.	PASSING YA		CARRIES , PLAYER	
09/11	at Commanders	J. Robinson		J. Robinson	66	C. Kirk Z. Jones		C. Kirk		D. Lloyd		D. Lloyd		T. Walker			_		_	F. Oluokun 1			J. Robinson	NO. 11
09/18	Colts	C. Kirk	12	J. Robinson	64	E. Engram	7	C. Kirk		A. Cisco D. Lloyd	6	A. Cisco	4	J. Allen	2.0	A. Cisco D. Lloyd R. Jenkins	J	J. Allen	1	=	T. Lawrence	23	5 J. Robinson	23
09/25	at Chargers	R. Patterson	12	J. Robinson	100	Z. Jones	10	Z. Jones	85	F. Oluokun	8	F. Oluokun	7	D. Smoot	1.0	D. Lloyd	1 0). Smoot	П	F. Oluokun 1	T. Lawrence	26	2 J. Robinson	17
10/02	at Eagles	J. Agnew	12	T. Etienne Jr.	32	J. Agnew	4	C. Kirk	60	F. Oluokun	16	F. Oluokun	12	J. Allen	1.0	A. Cisco	-	-	-	-	T. Lawrence	17	4 J. Robinson T. Etienne Jr.	8
10/09	Texans	R. Patterson	6	T. Etienne Jr.	71	M. Jones Jr.	7	M. Jones Jr.	104	R. Jenkins	12	R. Jenkins	7	F. Oluokun	1.0	-	T	-	-	=	T. Lawrence	28	6 J. Robinson T. Etienne Jr.	10
10/16	at Colts	T. Lawrence	12	T. Etienne Jr.		E. Engram Z. Jones	5	Z. Jones	42	F. Oluokun	12	S. Griffin R. Jenkins T. Campbell	7				Т	T. Campbell	1		T. Lawrence	16	5 J. Robinson	12
10/23	Giants	T. Etienne Jr.	8	T. Etienne Jr.	114	C. Kirk	7	C. Kirk	96	F. Oluokun	12	A. Cisco	7	T. Walker	1.0		Τ-	-	7	-	T. Lawrence	31	T. Etienne Jr.	14
10/30	Broncos	T. Etienne Jr. E. Engram	6	T. Etienne Jr.	156	E. Engram	4	E. Engram	55	F. Oluokun	9	F. Oluokun	8	D. Smoot	1.5	T. Campbell	-	-	ŀ	-	T. Lawrence	13	3 T. Etienne Jr.	24
11/06	Raiders	T. Etienne Jr.	12	T. Etienne Jr.	109	C. Kirk	8	C. Kirk	76	F. Oluokun	9	F. Oluokun	7	D. Smoot	2.0		Т	. Herndon	П	D. Lloyd 1	T. Lawrence	23	5 T. Etienne Jr.	28
11/13	at Chiefs	C. Kirk	12	T. Etienne Jr.	45	C. Kirk	9	C. Kirk	105	F. Oluokun J. Allen	7	F. Oluokun	7			A. Cisco	l F	R. Jenkins	1	D. Lloyd 1	T. Lawrence	25	9 T. Etienne Jr.	11
11/27	Ravens	R. Patterson	8	J. Hasty	28	Z. Jones	11	Z. Jones	145	F. Oluokun	18	F. Oluokun	13	D. Hamilton	1.0	-	0	R. Jenkins D. Hamilton A. Wingard	- 1	D. Hamilton 1 T. Campbell	T. Lawrence	32	1 J. Hasty	12
12/04	at Lions	E. Engram R. Patterson	6	T. Etienne Jr.	54	C. Kirk	6	C. Kirk	104	F. Oluokun	15	F. Oluokun	11	C. Muma	1.5	-	Ŧ	-	1	=	T. Lawrence	17	9 T. Etienne Jr.	13
12/11	at Titans	E. Engram R. Patterson	12	T. Etienne Jr.	32	E. Engram	11	E. Engram	162	F. Oluokun	14	F. Oluokun	10	A. Key J. Allen T. Walker F. Fatukasi	1.0	A. Wingard		. Walker S. Quarterman		A. Key 1 J. Allen D. Smoot	T. Lawrence	36	8 T. Etienne Jr.	17
12/18	Cowboys	Z. Jones	18	T. Etienne Jr.	103	E. Engram	8	Z. Jones	109	R. Jenkins	18	R. Jenkins F. Oluokun	9	A. Key	1.5	R. Jenkins	2 -	-	-	-	T. Lawrence	31	8 T. Etienne Jr.	19
12/22	at Jets	R. Patterson	13	T. Etienne Jr.	83	E. Engram	7	E. Engram	113	D. Lloyd	9	T. Campbell	7	D. Hamilton A. Cisco R. Robertson- Harris	1.0	D. Lloyd	F	. Oluokun 2	2	T. Herndon 1	T. Lawrence	22	9 T. Etienne Jr.	22
01/01	at Texans	R. Patterson	7	T. Etienne Jr.	108	J. Hasty M. Jones Jr.	6	M. Jones Jr.	61	F. Oluokun	9	G. Junior	5	J. Allen K. Chaisson	1.0	-	J	J. Allen	1	T. Campbell 1	T. Lawrence	15	2 J. Hasty	10
	Titans	-		-		-		-		-		-		-		-	Ε	-	_	-	-		-	
	TIMES LED DING TIES)	R. PATTERSON	7	T. ETIENNE JR.	. 12	E. ENGRAM	6	C. KIRK	7	F. OLUOKUN	11	F. OLUOKUN	9	J. ALLEN	4	A. CISCO D. LLOYD	3]	I. ALLEN		F. OLUOKUN 2 D. LLOYD T. CAMPBELL	T. LAWRENCE	16	T. ETIENNE JR	. 10



JAMAL AGNEW 39

POSITION: WIDE RECEIVER HT: 5-10 | WT: 190 | DOB: 4-3-1995 **COLLEGE: SAN DIEGO** HOMETOWN: SAN DIEGO, CALIF. ACQ: UFA (DET)-'21 EXP: 6th YEAR



@jamalagnew



@two_6ix



KEY TRANSACTIONS

- Originally selected by Detroit in the fifth round (165th overall) of the 2017 Draft
 Signed by Jacksonville as an unrestricted free agent on 3/17/21

- Leads the NFL with seven return TDs (four punt returns, two kickoff returns and one field goal return) since he entered the league in 2017
 He is the fourth player in NFL history to record at least one rushing TD, one receiving TD, one kick return TD and one field goal return TD
- during their career

2022 (Jaguars)

- 1/1 at HOU: Returned one kickoff for 20 yards and four punts for 36 yards... Caught one pass for 4 yards
 12/22 at NYJ: Returned one kickoff for 25 yards and one punt for 4 yards... Caught one pass for 8 yards
 12/18 vs. DAL: Returned one punt for 13 yards... Caught two passes for 12 yards and rushed for 52 yards on three attempts
 12/11 at TEN: Returned three punts for 20 yards and two kickoffs for 42 yards... Caught three passes for 36 yards and rushed for 8 yards on one attempt

 12/4 at DET: Rushed for 3 yards on one attempt... Returned two kickoffs for 46 yards... Caught a pass from QB Trevor Lawrence to

- 12/4 at DET: Rushed for 3 yards on one attempt... Returned two kickoffs for 46 yards... Caught a pass from QB Trevor Lawrence to complete a two-point conversion
 11/27 vs. BAL: Caught five passes for 37 yards and one touchdown
 11/13 at K.C.: Returned one punt for 19 yards and two kickoffs for 72 yards... Recorded three receptions for four yards
 11/6 vs. L.V.: Returned two punts for 16 yards and two kickoffs for 62 yards with a long of 52
 10/30 vs. DEN: Inactive (knee)
 10/23 vs. NYG: Inactive (knee)
 10/16 at IND: Saw action at wide receiver and on special teams... Caught one pass for 5 yards and rushed for 19 yards on one attempt... Returned one punt for 8 yards and one kickoff for 23 yards... Agnew left the game early with a knee injury
 10/9 vs. HOU: Saw action at wide receiver and on special teams... Returned two punts for 21 yards... Rushed one time for 3 yards
 10/2 at PHI: Saw action at wide receiver and on special teams... Recorded four receptions for 50 yards and two touchdowns... Returned two punts for eight yards... Posted one special teams tackle... Agney posted multiple touchdowns for the first time in his career
- two punts for eight yards... Posted one special teams tackle... Agnew posted multiple touchdowns for the first time in his career
- 9/25 at LAC: Recorded one reception for 17 yards and three punt returns for 18 yards
- 9/18 vs. IND: Saw action on offense and special teams
 9/11 at WAS: Rushed for 6 yards on one attempt... Caught one pass for 6 yards... Had one punt return for 2 yards

2021 (Jaguars)

- He is the second player in NFL history (Timmy Brown, 1962) to return a field goal for a TD, return a kickoff for a TD, catch a TD and run for a TD in the same season... Agnew and RB Maurice Jones-Drew are the only players in franchise history with a rushing TD, receiving TD and kickoff return for a TD in the same season

- Saw action in 10 games in 2021 and caught 24 passes for 229 yards and one touchdown and recorded seven rushes for 111 yards and a touchdown... He also returned 22 kicks for 525 yards and one touchdown
 Placed on injured reserve on 11/22 with a hip injury
 11/14 at IND: Recorded a 66-yard rushing TD, marking the longest rush by a wide receiver in franchise history with 1 minute remaining in the first quarter... His 66-yard run was also the longest run by an NFL wide receiver since 2016 (Tyreek Hill, Dec. 25, 2016)... Agnew's 66-yard rushing TD was the longest rushing TD by a Jaguars player since RB Leonard Fournette scored on a 75-yard TD against the Rams in Week 6 of the 2017 season
- yard rushing ID was the longest rushing ID by a Jaguars player since RB Leonard Fournette scored on a 75-yard ID against the Rains in Week 6 of the 2017 season

 9/26 vs. ARI: Returned a missed field goal 109 yards for a TD on the final play of the second quarter and tied the record for the longest return in NFL history... Became the ninth player in NFL history with multiple 100-plus yard special teams returns in the same season and the 15th player in NFL history with two return touchdowns through the first three weeks of an NFL season... Agnew became the first player in NFL history with 100-plus yard TDs in consecutive games

 9/19 vs. DEN: Posted a career-long 102-yard kickoff return for a TD, marking his sixth career return touchdown (four punt and two kickoff). His 102 yard return was the longest kick return in franchise history and the first kickoff return for a TD for the team since Dec
- kickoff)... His 102-yard return was the longest kick return in franchise history and the first kickoff return for a TD for the team since Dec. 18, 2016 against Houston

2020 (Lions)

- Topped 1,000 all-purpose yards in 2020 for the first time in his career
 Recorded 13 receptions for 89 yards
 Fielded 28 kickoffs for 783 yards (28.0 avg)

2019 (Lions)

- Returned 17 kickoffs for 454 yards (26.7 avg) including a 100-yard kickoff returned for a touchdown
 Had 19 punt returns for 175 yards and one returned for a touchdown
 Was the only player in the NFL to have a kickoff return touchdown and punt return touchdown in 2019

2018 (Lions)

- Played in six games, and averaged 27 yards on eight kickoff returns
 Had 12 punt returns for 57 yards

2017 (Lions)



- Voted First Team All-Pro as a punt returner in his rookie season
 NFC Special Teams Player of the Week in Week 2
 Led the NFL in punt return yards (447), punt return average (15.4) and punt return touchdowns (two)
 His 88-yard punt return for a touchdown was the league's longest of the season and the longest punt return touchdown by a rookie since WR Tavon Austin raced back a 98-yard return for the Rams in 2013

COLLEGE

- Played 44 games and recorded 148 total tackles (118 solo), 59 pass defenses, 12.5 tackles for loss, one sack and one fumble recovery
 In 2016, posted 31 tackles, 13 pass defenses and two interceptions
 In 2015, recorded 30 tackles, four interceptions and 11 pass breakups en route to being named the Torero's Defensive MVP
 Finished his 2014 campaign leading the nation in pass defenses for FCS players (2.1 per game)
 In his freshman season he started 10 of the 11 games on which he appeared and was All-Pioneer Football League Honorable Mention

- Named San Diego's Most Outstanding First Year Player.

PERSONAL

- Attended the 2022 DUUUVAL draft party at Daily's Place as a player panelist
 Attended Point Loma High School (San Diego, Calif)
 He is the youngest of five children (two brothers and two sisters)
 He is one of two players to be drafted from the University of San Diego (QB Josh Johnson)
 Shares his birthday (April 3) with his mother, Arlene

			JAMA	L AGNEW'S	NFL REGULA	AR SEASON F	RUSHING/F	RECEIVING	STATISTICS	3			
					REC	EIVING				RU	SHING		
DATE	TEAM	GP	GS	NO.	YDS.	AVG.	LG	TD	NO.	YDS.	AVG.	LG	TD
2017	Lions	13	0	2	18	9.0	12	0	2	9	4.5	5	0
2018	Lions	6	0	0	0	0.0	0	0	1	17	17.0	17	0
2019	Lions	13	0	1	-2	-2.0	-2	0	1	9	9.0	9	0
2020	Lions	14	2	13	89	6.8	20	0	6	33	5.5	11	0
2021	Jaguars	10	2	24	229	9.5	29	1	7	111	15.9	66t	1
2022	Jaguars	14	0	22	179	8.1	24	3	12	86	7.2	30	0
NFL TO	TALS	70	4	62	513	8.3	29	4	29	265	9.1	66T	1

			JAMAI	L AGNEW'S N	FL REGULAR	SEASON R	ETURN STAT	ISTICS				
			KICKOF	F RETURNS					PUNT RETU	RNS		
DATE	TEAM	RET.	YDS.	AVG.	LG	TD	NO.	FC	YDS.	AVG.	LG	TD
2017	Lions	11	196	17.8	25	0	29	16	447	15.4	88t	2
2018	Lions	8	216	27.0	45	0	12	3	57	4.8	16	0
2019	Lions	17	454	26.7	100t	1	19	13	175	9.2	64t	1
2020	Lions	28	783	28.0	71	0	14	14	178	12.7	74t	1
2021	Jaguars	22	525	23.9	102t	1	11	21	74	6.7	14	0
2022	Jaguars	17	422	24.8	52	0	23	12	172	7.5	19	0
NFL TO	TALS	103	2,596	25.2	102T	2	108	79	1,103	10.2	88T	4

SINGLE-GAME HIGHS: RUSHING/RECEIVING

Rush Attempts	3 vs. Dallas Cowboys, Dec 18, 2022	Longest Kickoff Return	102t vs. Denver Broncos, Sep 19, 2021
	3 at Indianapolis Colts, Nov 14, 2021		100t at Philadelphia Eagles, Sep 22, 2019
Rushing Yards	79 at Indianapolis Colts, Nov 14, 2021	Kickoff Return TDs	1 vs. Denver Broncos, Sep 19, 2021
_	52 vs. Dallas Cowboys, Dec 18, 2022		1 at Philadelphia Eagles, Sep 22, 2019
Longest Runs	66t at Indianapolis Colts, Nov 14, 2021	Fair Catches	6 at Chicago Bears, Nov 10, 2019
•	30 vs. Dallas Cowboys, Dec 18, 2022		4 at Cincinnati Bengals, Dec 24, 2017
Rushing TDs	1 at Indianapolis Colts, Nov 14, 2021	Punt Return Yards	106 at New Orleans Saints, Oct 15, 2017
Receptions	6 at Seattle Seahawks, Oct 31, 2021		101 at New York Giants, Sep 18, 2017
	6 vs. Tennessee Titans, Oct 10, 2021	Longest Punt Return	88t at New York Giants, Sep 18, 2017
Receiving Yards	78 vs. Miami Dolphins, Oct 17, 2021		74t vs. Tampa Bay Buccaneers, Dec 26, 2020
gg	50 at Philadelphia Eagles, Oct 02, 2022		1 more at 74.
Receiving Average	15.6 vs. Miami Dolphins, Oct 17, 2021	Punt Returns	5 at Arizona Cardinals, Sep 08, 2019
receiving / reciage	12.5 at Philadelphia Eagles, Oct 02, 2022	T dist storal is	5 vs. Minnesota Vikings, Dec 23, 2018
Longest Receptions	29 vs. Miami Dolphins, Oct 17, 2021	Punt Return TDs	1 vs. Tampa Bay Buccaneers, Dec 26, 2020
Longest Neceptions	27 at Cincinnati Bengals, Sep 30, 2021	Tune neturn 155	1 at Denver Broncos, Dec 22, 2019
Receiving TDs	2 at Philadelphia Eagles, Oct 02, 2022		2 more at 1.
Receiving 1D3	1 vs. Baltimore Ravens, Nov 27, 2022	Punt Return Average	33.7 at New York Giants, Sep 18, 2017
	1 more at 1.	runt Neturn Average	26.5 at New Orleans Saints, Oct 15, 2017
All-Purpose Yards		Kickoff Datum Average	·
All-Pui pose Tai us	210 at Indianapolis Colts, Nov 14, 2021	Kickoli Retui ii Avei age	29.0 at Tennessee Titans, Dec 20, 2020
Vielett Detume	155 at San Francisco 49ers, Sep 16, 2018	Cresial Teams Teakles	28.8 at San Francisco 49ers, Sep 16, 2018
Kickoff Returns	5 at Indianapolis Colts, Nov 14, 2021	Special reams rackles	2 vs. Tampa Bay Buccaneers, Dec 26, 2020
V:-1# D-t V1-	5 at San Francisco 49ers, Sep 16, 2018		2 at Green Bay Packers, Oct 14, 2019
Kickoff Return Yards	144 at San Francisco 49ers, Sep 16, 2018	M TD.	1 more at 2.
	120 vs. Denver Broncos, Sep 19, 2021	Most TDs	2 at Philadelphia Eagles, Oct 02, 2022
			1 vs. Baltimore Ravens, Nov 27, 2022
			9 more at 1.

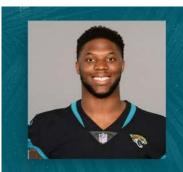
2022 GAME-BY-GAME REGULAR-SEASON STATISTICS (JAGUARS)

				REC	EIVING				RU:	SHING				
DATE	OPPONENT	P/S	NO.	YDS.	AVG.	LG	TD	NO.	YDS.	AVG.	LG	TD	W/L	SCORE
09/11	at Commanders	Р	1	6	6.0	6	0	1	6	6.0	6	0	L	22-28
09/18	Colts	Р	0	0	0.0	0	0	2	1	0.5	2	0	W	24-0
09/25	at Chargers	Р	1	17	17.0	17	0	0	0	0.0	0	0	W	38-10
10/02	at Eagles	Р	4	50	12.5	24	2	0	0	0.0	0	0	L	21-29
10/09	Texans	Р	0	0	0.0	0	0	1	3	3.0	3	0	L	6-13
10/16	at Colts	Р	1	5	5.0	5	0	1	19	19.0	19	0	L	27-34
10/23	Giants						INACTI	VΕ					L	17-23
10/30	Broncos						INACTI\	VΕ					L	17-21
11/06	Raiders	Р	0	0	0.0	0	0	0	0	0.0	0	0	W	27-20
11/13	at Chiefs	Р	3	4	1.3	6	0	0	0	0.0	0	0	L	17-27
11/27	Ravens	Р	5	37	7.4	17	1	0	0	0.0	0	0	W	28-27
12/04	at Lions	Р	0	0	0.0	0	0	1	3	3.0	3	0	L	14-40
12/11	at Titans	Р	3	36	12.0	16	0	1	8	8.0	8	0	W	36-22
12/18	Cowboys	Р	2	12	6.0	7	0	3	52	17.3	30	0	W	40-34+
12/22	at Jets	Р	1	8	8.0	8	0	0	0	0.0	0	0	W	19-3
01/01	at Texans	Р	1	4	4.0	4	0	2	-6	-3.0	0	0	W	31-3
2022 TO	OTALS	14-0	22	179	8.1	24	3	12	86	7.2	30	0	8-8	

^{+ -} Overtime

2021 GAME-BY-GAME REGULAR-SEASON STATISTICS (JAGUARS)

				REC		RU	SHING							
DATE	OPPONENT	P/S	NO.	YDS.	AVG.	LG	TD	NO.	YDS.	AVG.	LG	TD	W/L	SCORE
09/12	at Texans	Р	0	0	0.0	0	0	0	0	0.0	0	0	L	21-37
09/19	Broncos	Р	0	0	0.0	0	0	0	0	0.0	0	0	L	13-23
09/26	Cardinals	Р	0	0	0.0	0	0	0	0	0.0	0	0	L	19-31
09/30	at Bengals	Р	1	27	27.0	27	0	1	11	11.0	11	0	L	21-24
10/10	Titans	Р	6	41	6.8	8	0	1	8	8.0	8	0	L	19-37
10/17	Dolphins	S	5	78	15.6	29	0	0	0	0.0	0	0	W	23-20
10/31	at Seahawks	S	6	38	6.3	9t	1	0	0	0.0	0	0	L	7-31
11/07	Bills	Р	3	27	9.0	23	0	1	11	11.0	11	0	W	9-6
11/14	at Colts	Р	0	0	0.0	0	0	3	79	26.3	66t	1	L	17-23
11/21	49ers	Р	3	18	6.0	8	0	1	2	2.0	2	0	L	10-30
11/28	Falcons					IN.	JURED RE	SERVE					L	14-21
12/05	at Rams					IN.	JURED RE	SERVE					L	7-37
12/12	at Titans					IN.	JURED RE	SERVE					L	0-20
12/19	Texans					IN.	JURED RE	SERVE					L	16-30
12/26	at Jets					IN.	JURED RE	SERVE					L	21-26
01/02	at Patriots					IN.	JURED RE	SERVE					L	10-50
01/09	Colts					IN.	JURED RE	SERVE					W	26-11
2021 TO	TALS	10-2	24	229	9.5	29	1	7	111	15.9	66T	1	3-14	



JOSH ALLEN 41

POSITION: OUTSIDE LINEBACKER HT: 6-5 WT: 255 DOB: 7-13-1997 **COLLEGE: KENTUCKY** HOMETOWN: MONTCLAIR, N.J. ACQ: D1-'19 EXP: 4th YEAR



@JoshAllen41



joshallen_41



KEY TRANSACTIONS

• Originally drafted by Jacksonville in the first round (7th overall) in the 2019 draft

2022 (Jaguars)

Voted a team captain for the 2022 season

- 1/1 at HOU: Started at outside linebacker and recorded six tackles (three solo), 1.0 sack, and one forced fumble
- 12/22 at NYJ: Started at outside linebacker and recorded two solo tackles, including one tackle for loss
 12/18 vs. DAL: Started at outside linebacker and recorded three tackles (two solo) and 1.0 sack
 12/11 at TEN: Started at outside linebacker and recorded three solo tackles, 1.0 sack, and one fumble recovery
 12/4 at DET: Started at outside linebacker and recorded two solo tackles and one pass defensed

- 11/27 vs. BAL: Started at outside linebacker and recorded five tackles (one solo), including one tackle for loss
- 11/13 at K.C.: Started at outside linebacker and posted seven tackles (four solo) and one QB hit 11/6 vs. L.V.: Started at outside linebacker and recorded three tackles (one solo)

- 10/30 vs. DEN: Started at outside linebacker and recorded three tackles (one solo)
 10/30 vs. DEN: Started at outside linebacker and recorded two solo tackles and one QB hit
 10/23 vs. NYG: Started at outside linebacker and recorded two tackles (one solo) and one QB hit
 10/16 at IND: Started at outside linebacker and posted one tackle and one QB hit
 10/9 vs. HOU: Started at outside linebacker and posted one tackle for loss
 10/2 at PHI: Started at outside linebacker and recorded seven tackles (three solo) including 1.0 sack for 10 yards and two QB hits
 9/25 at LAC: Recorded a career-high eight QB pressures in the game, according to NextGen Stats, bringing his season total to 15... Allen ranks second in the NFL in QB pressures this season, trailing only Browns DE Myles Garrett (16)... Recorded one tackle, four QB hits, and one pass defensed one pass defensed
- 9/18 vs. IND: Recorded 2.0 sacks, marking his second consecutive home game with at least 2.0 sacks... Allen forced a fumble for the second consecutive week, joining DE Yannick Ngakoue and DE Andre Branch as the only players to record two forced fumbles through the first two weeks of a season
- 9/11 at WAS: Recorded four total tackles (three solo), including two tackles for loss, and one forced fumble

2021 (Jaguars)

- Voted a team captain for the 2021 season
 1/9 vs. IND: Sacked QB Carson Wentz twice in the first half, marking the fourth multi-sack game of his career... Finished the game with four total tackles (three solo), including 2.0 sacks
- 11/7 vs. BUF: Finished the game with a career-high eight tackles, including two tackles for loss and 1.0 sack... Allen also recorded the first INT of his career, becoming the second defensive lineman in franchise history to post at least 1.0 sack, one INT and one fumble recovery in a single game (DE Tony Brackens)... Allen is the only player in the NFL over the last three seasons (2019-21) to accomplish the feat... Allen
- sacked Bills QB Josh Allen, marking the first time a player sacked a QB with the same first and last name in NFL history

 9/12 at HOU: Started at outside linebacker and recorded five total tackles, including 1.0 sack, and two QB hits... With his sack, Allen joined DE Yannick Ngakoue and DE Tony Brackens as the only players in franchise history to tally at least 14.0 sacks in their first 25 career

2020 (Jaguars)

- Saw action in eight games, making seven starts
 Tallied 13 tackles (seven solo), 2.5 sacks, two tackles for loss and one pass defensed
 Named team captain as voted on by his teammates
 Placed on injured reserve on Nov. 24 with a knee injury

- 9/24 vs. MIA: Started at defensive end and tallied two solo tackles, including his first sack of the season
- 11/8 vs. HOU: Started at defensive end and made four tackles, including a half-sack

2019 (Jaguars)

- Appeared in all 16 games, making four starts, during his rookie campaign
- Became the seventh player in franchise history to compile double-digit sacks in a season Amassed 44 tackles (31 solo), 11 tackles for loss, 10.5 sacks and two forced fumbles
- Finished the year second on the team with 11 tackles for loss... His 10.5 sacks recorded in 2019 led all NFL rookies and were the most by a rookie in franchise history

- rookie in franchise history
 One of five NFL players over the last 10 seasons to post at least 10.0 sacks and multiple forced fumbles in their rookie seasons
 Became the first rookie in Jaguars history to make the Pro Bowl
 10/13 vs. N.O.: Notched two tackles and 1.0 sack, becoming the third player in franchise history to post at least 4.0 sacks through six career games, joining DE Yannick Ngakoue and former DT John Henderson
 10/27 vs. NYJ: Saw action at DE, amassing 2.0 sacks, one tackle for loss and a forced fumble... Became the first Jaguars rookie since DE Yannick Ngakoue in 2016 to post at least 1.0 sack in four straight games
 12/15 at OAK: Saw action at DE and tallied three tackles (two solo), including 1.0 sack, his 10th of the season

- Did not miss a game during his four-year career with the Wildcats, playing in all 51 games with 35 starts
 Career totals include 220 tackles, 31.5 sacks, 11 forced fumbles, eight passes defensed and two fumble recoveries
 Named SEC Defensive Player of the Year, earned consensus First Team All American honors and was honored with the Bronco Nagurski Award, presented to the nation's top defensive player, as a senior in 2018



• Allen's 17.0 sacks in 2018 were the most by an SEC player in a single season since the NCAA started official sack records in 2000, finishing the season ranked second nationally in sacks (17.0), fourth in forced fumbles (five) and sixth in tackles for loss (21.5)

PERSONAL

Solo Tackles

- He and his wife, Kaitlyn, have two sons, Wesley, Julian, and one daughter, Vanessa
- Son of Kim Allen and Robert Allen
- Josh's sister, Myisha Hines-Allen, played collegiate basketball at Louisville and is currently a forward for the Washington Mystics, the 2019 WNBA champions
- Uncle, Gregory Hines, played college basketball at Hampton and went on to a 12-year pro career
- Majored in communications
- In June of 2022, traveled to England to participate in An Evening With Jaguars Stars as a player panelist with Jaguars' fans in London and Manchester

				ال	OSH A		N'S N	FL RE(GULAR	SEASO	N DEF	ENSI	VE ST	ATIS	TICS												
							TA	CKLE	S			ΙN	TERC	EPT	ION:	5		0. F	UME	}			ST			MI:	SC
DATE	TEAM	GP	GS	TK	S	Α	TFL	YDS	SK	YDS	QBH	NO	YDS	LG	TD	PD	FF	FR	TD	YDS	TK	S	Α	FF	FR	S	Α
2019	Jaguars	16	4	44	31	13	11	77	10.5	74.0	23	0	0	0	0	0	2	0	0	0	0	0	0	0	0	0	0
2020	Jaguars	8	7	13	7	6	2	9	2.5	7.0	11	0	0	0	0	1	0	0	0	0	0	0	0	0	0	0	0
2021	Jaguars	16	15	71	46	25	12	81	7.5	70.0	14	1	11	11	0	4	1	1	0	0	0	0	0	0	0	0	0
2022	Jaguars	16	16	52	32	20	10	45	6.0	40.0	20	0	0	0	0	2	3	1	0	1	0	0	0	0	0	0	0
NFL TO	TALS	56	42	180	116	64	35	212	26.5	191.0	68	1	11	11	0	7	6	2	0	1	0	0	0	0	0	0	0

SINGLE-GAME HIGHS: DEFENSIVE

Total Tackles 10 vs. San Francisco 49ers, Nov 21, 2021

8 vs. Buffalo Bills, Nov 07, 2021 8 vs. Buffalo Bills, Nov 07, 2021

5 at Seattle Seahawks, Oct 31, 2021

...1 more at 5.
Sacks 2.0 vs. Indianapolis Colts, Sep 18, 2022

2.0 vs. Indianapolis Colts, Jan 09, 2022

...3 more at 2.0.

Passes Defensed 1 at Detroit Lions, Dec 04, 2022

1 at Los Angeles Chargers, Sep 25, 2022

...5 more at 1.

Forced Fumbles 1 at Houston Texans, Jan 01, 2023

1 vs. Indianapolis Colts, Sep 18, 2022

...4 more at 1.

Fumble Recoveries

1 at Tennessee Titans, Dec 11, 2022
1 vs. Buffalo Bills, Nov 07, 2021
4 at Seattle Seahawks, Oct 31, 2021
2 vs. Dallas Cowboys, Dec 18, 2022
...6 more at 2.

Interceptions
1 vs. Buffalo Bills, Nov 07, 2021

Interception Return Yards 11 vs. Buffalo Bills, Nov 07, 2021
Longest Opponent's Fumble Return 1 at Tennessee Titans, Dec 11, 2022

2022 GAME-BY-GAME REGULAR-SEASON STATISTICS (JAGUARS)

			TACKLES /S TK S A SK YDS TFL YDS								IN	TERC	ΕΡΤ	IONS	;		0. F	UME	}			ST			MIS	C		
DATE	OPPONENT	P/S	TK	S	Α	SK	YDS	TFL	YDS	QBH	NO	YDS	LG	TD	PD	FF	FR	TD	YDS	TK	S	Α	FF I	FR	S	Α	W/L	SCORE
09/11	at Commanders	S	4	3	1	0.0	0.0	2	10	1	0	0	0	0	0	1	0	0	0	0	0	0	0	0	0	0	L	22-28
09/18	Colts	S	3	2	1	2.0	11.0	1	9	2	0	0	0	0	0	1	0	0	0	0	0	0	0	0	0	0	W	24-0
09/25	at Chargers	S	1	0	1	0.0	0.0	0	0	4	0	0	0	0	1	0	0	0	0	0	0	0	0	0	0	0	W	38-10
10/02	at Eagles	S	7	3	4	1.0	10.0	1	10	2	0	0	0	0	0	0	0	0	0	0	0	0	0	0	0	0	L	21-29
10/09	Texans	S	1	1	0	0.0	0.0	1	0	0	0	0	0	0	0	0	0	0	0	0	0	0	0	0	0	0	L	6-13
10/16	at Colts	S	1	1	0	0.0	0.0	0	0	1	0	0	0	0	0	0	0	0	0	0	0	0	0	0	0	0	L	27-34
10/23	Giants	S	2	1	1	0.0	0.0	0	0	1	0	0	0	0	0	0	0	0	0	0	0	0	0	0	0	0	L	17-23
10/30	Broncos	S	2	2	0	0.0	0.0	0	0	1	0	0	0	0	0	0	0	0	0	0	0	0	0	0	0	0	L	17-21
11/06	Raiders	S	3	1	2	0.0	0.0	0	0	0	0	0	0	0	0	0	0	0	0	0	0	0	0	0	0	0	W	27-20
11/13	at Chiefs	S	7	4	3	0.0	0.0	0	0	1	0	0	0	0	0	0	0	0	0	0	0	0	0	0	0	0	L	17-27
11/27	Ravens	S	5	2	3	0.0	0.0	1	4	0	0	0	0	0	0	0	0	0	0	0	0	0	0	0	0	0	W	28-27
12/04	at Lions	S	2	2	0	0.0	0.0	0	0	0	0	0	0	0	1	0	0	0	0	0	0	0	0	0	0	0	L	14-40
12/11	at Titans	S	3	3	0	1.0	8.0	1	8	2	0	0	0	0	0	0	1	0	1	0	0	0	0	0	0	0	W	36-22
12/18	Cowboys	S	3	2	1	1.0	2.0	2	4	2	0	0	0	0	0	0	0	0	0	0	0	0	0	0	0	0	W	40-34+
12/22	at Jets	S	2	2	0	0.0	0.0	1	0	0	0	0	0	0	0	0	0	0	0	0	0	0	0	0	0	0	W	19-3
01/01	at Texans	S	6	3	3	1.0	9.0	0	0	3	0	0	0	0	0	1	0	0	0	0	0	0	0	0	0	0	W	31-3
2022 TO	TALS	16-16	52	32	20	6.0	40.0	10	45	20	0	0	0	0	2	3	1	0	1	0	0	0	0	0	0	0	8-8	

+ - Overtime

2021 GAME-BY-GAME REGULAR-SEASON STATISTICS (JAGUARS)

						TΑ	CKLES	5			ΙN	TERC	EPT	IONS	;		0. F	UME	3		S				MIS	С		
DATE	OPPONENT	P/S	TK	S	Α	SK	YDS	TFL	YDS	QBH	ИО	YDS	LG	TD	PD	FF	FR	TD	YDS	TK	S	A F	FΙ	FR	S	Α	W/L	SCORE
09/12	at Texans	S	5	3	2	1.0	2.0	1	2	2	0	0	0	0	0	0	0	0	0	0	0	0	0	0	0	0	L	21-37
09/19	Broncos	S	3	1	2	1.0	16.0	1	16	1	0	0	0	0	0	0	0	0	0	0	0	0	0	0	0	0	L	13-23
09/26	Cardinals	S	1	0	1	0.0	0.0	0	0	0	0	0	0	0	0	0	0	0	0	0	0	0	0	0	0	0	L	19-31
09/30	at Bengals	S	2	1	1	0.0	0.0	0	0	0	0	0	0	0	1	0	0	0	0	0	0	0	0	0	0	0	L	21-24
10/10	Titans	S	7	5	2	0.5	0.0	0	0	2	0	0	0	0	1	0	0	0	0	0	0	0	0	0	0	0	L	19-37
10/17	Dolphins	S	7	4	3	0.0	0.0	0	0	1	0	0	0	0	1	0	0	0	0	0	0	0	0	0	0	0	W	23-20
10/31	at Seahawks	S	6	5	1	2.0	24.0	4	31	2	0	0	0	0	0	0	0	0	0	0	0	0	0	0	0	0	L	7-31
11/07	Bills	S	8	8	0	1.0	10.0	2	13	1	1	11	11	0	1	0	1	0	0	0	0	0	0	0	0	0	W	9-6
11/14	at Colts	S	2	2	0	0.0	0.0	0	0	3	0	0	0	0	0	0	0	0	0	0	0	0	0	0	0	0	L	17-23
11/21	49ers	S	10	4	6	0.0	0.0	1	0	0	0	0	0	0	0	1	0	0	0	0	0	0	0	0	0	0	L	10-30
11/28	Falcons	S	3	2	1	0.0	0.0	0	0	0	0	0	0	0	0	0	0	0	0	0	0	0	0	0	0	0	L	14-21
12/05	at Rams	S	2	0	2	0.0	0.0	0	0	0	0	0	0	0	0	0	0	0	0	0	0	0	0	0	0	0	L	7-37
12/12	at Titans	S	2	2	0	0.0	0.0	0	0	0	0	0	0	0	0	0	0	0	0	0	0	0	0	0	0	0	L	0-20
12/19	Texans	Р	2	2	0	0.0	0.0	0	0	0	0	0	0	0	0	0	0	0	0	0	0	0	0	0	0	0	L	16-30
12/26	at Jets										R	ESERV	/E/C	OVIE	D-19)								·			L	21-26
01/02	at Patriots	S	7	4	3	0.0	0.0	1	1	0	0	0	0	0	0	0	0	0	0	0	0	0	0	0	0	0	L	10-50
01/09	Colts	S	4	3	1	2.0	18.0	2	18	2	0	0	0	0	0	0	0	0	0	0	0	0	0	0	0	0	W	26-11
2021 TO	OTALS	16-15	71	46	25	7.5	70.0	12	81	14	1	11	11	0	4	1	1	0	0	0	0	0	0	0	0	0	3-14	



DAN ARNOLD 85

POSITION: TIGHT END HT: 6-6 WT: 240 DOB: 3-15-1995 **COLLEGE: WISCONSIN-PLATTEVILLE** HOMETOWN: JANESVILLE, WISC.

ACQ: T (CAR)-'21 **EXP: 5th YEAR**



@1darnold



@danarnold_85



- Signed as an undrafted free agent by New Orleans on 6/5/17
- Signed to the Saints practice squad on 9/1/19
 Claimed off waivers by Arizona on 12/5/19
- Signed as a free agent with Carolina on 3/22/21
 Traded to Jacksonville on 9/27/21

PRO

2022 (Jaguars)

- 1/1 at HOU: Saw action at tight end and on special teams
 12/22 at NYJ: Saw action at tight end and on special teams
 12/18 vs. DAL: Saw action at tight end and on special teams
 12/11 at TEN: Saw action at tight end and on special teams
 12/11 at TEN: Saw action at tight end and on special teams and caught one pass for 5 yards
 12/4 at DET: Saw action at tight end and on special teams
 11/27 vs. BAL: Saw action at tight end and on special teams... Caught one pass for 8 yards
 11/6 vs. L.V.: Saw action at tight end and on special teams... Caught one pass for 19 yards

- 10/30 vs. DEN: Saw action at tight end and on special teams... Caught one pass for 8 yards
- 10/23 vs. NYG: Saw action at tight end and on special teams.... Caught one pass for 24 yards
 10/16 at IND: Saw action at tight end and on special teams.... Caught one pass for 24 yards
 10/9 vs. HOU: Saw action at tight end and on special teams... Recorded one reception for 20 yards
 10/2 at PHI: Saw action at tight end and recorded one reception for 26 yards
 9/25 at LAC: Saw action on offense and special teams...

- 9/18 vs. IND: Saw action on offense and special teams and caught one pass for 8 yards
- 9/11 at WAS: Saw action on offense and special teams

2021 (Panthers & Jaguars)

- Finished the 2021 campaign with 35 receptions for 408 yards in 11 games
- 10/31 at SEA: Started at tight end for the first time as a Jaguar and led the team with a career-high eight receptions for 68 yards
 9/30 at CIN: Recorded two catches for 29 yards including a 17-yard reception in his Jaguars debut
- In three games with Carolina, registered seven receptions for 84 yards

2020 (Cardinals)

- Played in 16 games with five starts, recording career highs in receptions (31), yards (438) and touchdowns (438)
 12/6 vs. LAR: Recorded two receptions for 61 yards and two touchdowns, including a career-long 59-yard TD
- 12/13 at NYG: Caught a touchdown in back-to-back games as he finished with two receptions for 27 yards and one touchdown

2019 (Saints & Cardinals)

 Spent first half of 2019 season on New Orleans practice squad... Promoted and played in two games for the Saints before being waived... Signed by Arizona and saw action in three games, making six catches for 102 yards and two touchdowns

2018 (Saints)

Played in 10 games for New Orleans in 2018... Had 12 receptions for 150 yards and one touchdown

2017 (Saints)

Spent 2017 season on injured reserve with the Saints

- Played at Division III University of Wisconsin-Platteville for four seasons (2013-16)
- Had 2,097 receiving yards in final two seasons
- Won the conference championship in indoor 60-meter hurdles

PERSONAL

- Went to Shanley High School in Fargo, N.D.
- Has a dog named NolaConsiders himself a car enthusiast
- His favorite holiday is 4th of July



			DAN	ARNOLD'S	NFL REGULAR	SEASON RU	SHING/REC	EIVING ST	ATISTICS				
					REC	EIVING				RU:	SHING		
DATE	TEAM	GP	GS	NO.	YDS.	AVG.	LG	TD	NO.	YDS.	AVG.	LG	TD
2018	Saints	10	1	12	150	12.5	25t	1	0	0	0.0	0	0
2019	Saints	2	0	2	25	12.5	19	0	0	0	0.0	0	0
					Went from	New Orlean	s to Arizona	a.					
2019	Cardinals	3	1	6	102	17.0	37	2	0	0	0.0	0	0
2019	TOTAL	5	1	8	127	15.9	37	2	0	0	0.0	0	0
2020	Cardinals	16	5	31	438	14.1	59t	4	0	0	0.0	0	0
2021	Panthers	3	1	7	84	12.0	19	0	0	0	0.0	0	0
					Went from	Carolina to .	Jacksonvill	е.					
2021	Jaguars	8	4	28	324	11.6	28	0	0	0	0.0	0	0
2021	TOTAL	11	5	35	408	11.7	28	0	0	0	0.0	0	0
2022	Jaguars	16	0	9	135	15.0	26	0	0	0	0.0	0	0
NFL TO	TALS	58	12	95	1,258	13.2	59T	7	0	0	0.0	0	0

			D	AN ARNOLD'	S NFL POSTS	SEASON RUSI	HING/RECE	IVING ST	ATISTICS						
					REC	EIVING				RU:	SHING				
DATE															
2018	Saints	1	0	0	0	0.0	0	0	0	0	0.0	0	0		
NFL TO	TALS	1	0	0	0	0.0	0	0	0	0	0.0	0	0		

			DAN /	ARNOLD'S NFL	REGULAR	SEASON RE	TURN STATI	STICS				
			KICKOFF	RETURNS					PUNT RETU	RNS		
DATE	TEAM	RET.	YDS.	AVG.	LG	TD	NO.	FC	YDS.	AVG.	LG	TD
2018	Saints	0	0	0.0	0	0	0	0	0	0.0	0	0
2019	Saints	0	0	0.0	0	0	0	0	0	0.0	0	0
				Went fr	om New O	rleans to Ar	rizona.					
2019	Cardinals	0	0	0.0	0	0	0	0	0	0.0	0	0
2019	TOTAL	0	0	0.0	0	0	0	0	0	0.0	0	0
2020	Cardinals	0	0	0.0	0	0	0	0	0	0.0	0	0
2021	Panthers	0	0	0.0	0	0	0	0	0	0.0	0	0
				Went fr	om Carolin	a to Jackso	nville.					
2021	Jaguars	1	13	13.0	13	0	0	0	0	0.0	0	0
2021	TOTAL	1	13	13.0	13	0	0	0	0	0.0	0	0
2022	Jaguars	0	0	0.0	0	0	0	0	0	0.0	0	0
NFL TO	TALS	1	13	13.0	13	0	0	0	0	0.0	0	0

			DA	N ARNOLD'S	NFL POSTSI	EASON RET	URN STATIST	ICS				
			KICKOF	F RETURNS					PUNT RETU	RNS		
DATE	TEAM	RET.	YDS.	AVG.	LG	TD	NO.	FC	YDS.	AVG.	LG	TD
2018	Saints	0	0	0.0	0	0	0	0	0	0.0	0	0
NFL TO	TALS	0	0	0.0	0	0	0	0	0	0.0	0	0

SINGLE-GAME HIGHS: RUSHING/RECEIVING

Receptions 8 at Seattle Seahawks, Oct 31, 2021 6 vs. Tennessee Titans, Oct 10, 2021

Receiving Yards 76 at Los Angeles Rams, Dec 29, 2019 68 at Seattle Seahawks, Oct 31, 2021 19.0 at Los Angeles Rams, Dec 29, 2019

18.3 vs. New Orleans Saints, Sep 19, 2021

Longest Receptions 59t vs. Los Angeles Rams, Dec 06, 2020
41 vs. Seattle Seahawks, Oct 25, 2020

Receiving TDs 2 vs. Los Angeles Rams, Dec 06, 2020 1 at New York Giants, Dec 13, 2020

...4 more at 1.

All-Purpose Yards

Kickoff Returns Kickoff Return Yards Longest Kickoff Return Most TDs 81 at Seattle Seahawks, Oct 31, 2021 76 at Los Angeles Rams, Dec 29, 2019 1 at Seattle Seahawks, Oct 31, 2021 13 at Seattle Seahawks, Oct 31, 2021 13 at Seattle Seahawks, Oct 31, 2021 2 vs. Los Angeles Rams, Dec 06, 2020 1 at New York Giants, Dec 13, 2020 ...4 more at 1.



2022 GAME-BY-GAME REGULAR-SEASON STATISTICS (JAGUARS)

				REC	EIVING				RUS	HING				
DATE	OPPONENT	P/S	NO.	YDS.	AVG.	LG	TD	NO.	YDS.	AVG.	LG	TD	W/L	SCORE
09/11	at Commanders	Р	0	0	0.0	0	0	0	0	0.0	0	0	L	22-28
09/18	Colts	Р	1	8	8.0	8	0	0	0	0.0	0	0	W	24-0
09/25	at Chargers	Р	0	0	0.0	0	0	0	0	0.0	0	0	W	38-10
10/02	at Eagles	Р	1	26	26.0	26	0	0	0	0.0	0	0	L	21-29
10/09	Texans	Р	1	20	20.0	20	0	0	0	0.0	0	0	L	6-13
10/16	at Colts	Р	0	0	0.0	0	0	0	0	0.0	0	0	L	27-34
10/23	Giants	Р	1	24	24.0	24	0	0	0	0.0	0	0	L	17-23
10/30	Broncos	Р	1	8	8.0	8	0	0	0	0.0	0	0	L	17-21
11/06	Raiders	Р	1	19	19.0	19	0	0	0	0.0	0	0	W	27-20
11/13	at Chiefs	Р	1	8	8.0	8	0	0	0	0.0	0	0	L	17-27
11/27	Ravens	Р	0	0	0.0	0	0	0	0	0.0	0	0	W	28-27
12/04	at Lions	Р	0	0	0.0	0	0	0	0	0.0	0	0	L	14-40
12/11	at Titans	Р	1	5	5.0	5	0	0	0	0.0	0	0	W	36-22
12/18	Cowboys	Р	0	0	0.0	0	0	0	0	0.0	0	0	W	40-34+
12/22	at Jets	Р	1	17	17.0	17	0	0	0	0.0	0	0	W	19-3
01/01	at Texans	Р	0	0	0.0	0	0	0	0	0.0	0	0	W	31-3
2022 TO	OTALS	16-0	9	135	15.0	26	0	0	0	0.0	0	0	8-8	

^{+ -} Overtime

2021 GAME-BY-GAME REGULAR-SEASON STATISTICS (PANTHERS/JAGUARS)

				REC	EIVING				RUS	SHING				
DATE	OPPONENT	P/S	NO.	YDS.	AVG.	LG	TD	NO.	YDS.	AVG.	LG	TD	W/L	SCORE
09/12	Jets	S	2	6	3.0	5	0	0	0	0.0	0	0	W	19-14
09/19	Saints	Р	3	55	18.3	19	0	0	0	0.0	0	0	W	26-7
09/23	at Texans	Р	2	23	11.5	12	0	0	0	0.0	0	0	W	24-9
							n Panther	s to Jaguar	S.					
09/30	at Bengals	Р	2	29	14.5	17	0	0	0	0.0	0	0	L	21-24
10/10	Titans	Р	6	64	10.7	18	0	0	0	0.0	0	0	L	19-37
10/17	Dolphins	Р	2	27	13.5	19	0	0	0	0.0	0	0	W	23-20
10/31	at Seahawks	S	8	68	8.5	11	0	0	0	0.0	0	0	L	7-31
11/07	Bills	S	4	60	15.0	28	0	0	0	0.0	0	0	W	9-6
11/14	at Colts	Р	5	67	13.4	24	0	0	0	0.0	0	0	L	17-23
11/21	49ers	S	0	0	0.0	0	0	0	0	0.0	0	0	L	10-30
11/28	Falcons	S	1	9	9.0	9	0	0	0	0.0	0	0	L	14-21
12/05	at Rams					INJ	URED RE	SERVE					L	7-37
12/12	at Titans					INJ	URED RE	SERVE					L	0-20
12/19	Texans					INJ	URED RE	SERVE					L	16-30
12/26	at Jets				INJURE	D RESERV	E - DESIG	NATED FO	R RETURN				L	21-26
01/02	at Patriots					RES	ERVE/CC)VID-19					L	10-50
01/09	Colts				INJURE	D RESERV	E - DESIG	NATED FO	R RETURN				W	26-11
2021 TO	DTALS	11-5	35	408	11.7	28	0	0	0	0.0	0	0	6-11	



C.J. BEATHARD 3

POSITION: QUARTERBACK HT: 6-2 WT: 215 DOB: 11-16-1993 **COLLEGE: IOWA** HOMETOWN: FRANKLIN, TENN. ACQ: UFA (S.F.)-'21 EXP: 6th YEAR



@cjbeathard



@ceejaybeat_hard



- Originally drafted by San Francisco in the third round (107th overall) in the 2017 Draft
- Signed by Jacksonville as an unrestricted free agent on 3/24/21

PRO

2022 (Jaguars)

- 1/1 at HOU: Replaced QB Trevor Lawrence in the third quarter and completed five of eight passes for 29 yards 12/22 at NYJ: Saw action on offense 12/18 vs. DAL: Did not play 12/11 at TEN: Did not play 12/4 at DET: Completed two of three passes for 6 yards 11/27 vs. BAL: Did not play 11/12 vs. DAL: Did not play

- 11/13 at K.C.: Did not play 11/6 vs. L.V.: Did not play
- 10/30 vs. DEN: Did not play 10/23 vs. NYG: Did not play
- 10/16 at IND: Did not play 10/9 vs. HOU: Did not play
- 10/2 at PHI: Did not play
- 9/25 at LAC: Saw action on offense
- 9/18 vs. IND: Did not play
- 9/11 at WAS: Did not play

2021 (Jaguars)

- Appeared in two games in 2021
 11/7 vs. BUF: Replaced QB Trevor Lawrence in the second quarter after Lawrence briefly left the game with an ankle injury... Finished the game 2-of-2 for 33 yards

2020 (49ers)

Appeared in six games (two starts) and completed 66 of 104 attempts for 787 yards and six TDs.

2019 (49ers)

· Did not play

2018 (49ers)

- Played in six games (five starts) and completed 102 of 169 attempts for 1,252 yards and eight TDs
 9/30 at LAC: Completed 23 of 37 attempts for 298 yards and tied his career high with two TDs

2017 (49ers)

- Played in seven games (five starts) and completed 123 of 224 attempts for 1,430 yards and four TDs. Set the single-season franchise record for attempts (224), completions (123) and passing yards (1,430) by a rookie quarterback
 Added 26 carries for 136 yards and three TDs rushing
 His three rushing TDs set the single-season franchise record for rushing TDs by a rookie quaterback

- In four seasons with Iowa, played in 41 games (28 starts) and completed 454 of 782 attempts for 5,562 yards, 40 TDs and 19 INTs
- Finished his collegiate career ranked sixth in school history in career TD passes (40), seventh in completions (454) and attempts (782) and eighth in passing yards (5,562)
 In 2016, was named a captain and earned Academic All-Big Ten and honorable mention All-Big Ten honors
 As a junior, was named the team's Most Valuable Player (offense) and was named a captain
 Also earned Second-Team All-Big Ten honors, the "Extra Heartbeat" Award (offense) and Players' Choice Award (offense)

- · Attended Battle Ground Academy (Franklin, Tenn.) and led the state of Tennessee in passing yards, completions and TDs as a junior and senior
- Earned first-team all-state honors and was runner-up for "Mr. Football Award" in Tennessee as a senior
- Named first-team all-region and region MVP as a junior and senior
- Four-year letterman in both football and baseball
- Born Casey Jarrett Beathard
- Majored in leisure studies (recreation and sport business) at Iowa
- Has one daughter named Lyla



				C.J. BEA1	THARD'S NE	L REGULAR	SEASON PA	SSING STA	TISTICS					
DATE	TEAM	GP	GS	ATT.	CMP.	PCT.	YDS	AVG.	TD	INT.	LG	SK	LST	RATE
2017	49ers	7	5	224	123	54.9	1,430	6.4	4	6	83t	19	141	69.2
2018	49ers	6	5	169	102	60.4	1,252	7.4	8	7	82t	18	156	81.8
2019	49ers	0	0	0	0	0.0	0	0.0	0	0	0	0	0	0.0
2020	49ers	6	2	104	66	63.5	787	7.6	6	0	49t	9	71	105.7
2021	Jaguars	2	0	2	2	100.0	33	16.5	0	0	28	0	0	118.8
2022	Jaguars	4	0	11	7	63.6	35	3.2	0	1	11	1	5	30.5
TOTAL!	S	25	12	510	300	58.8	3,537	6.9	18	14	83T	47	373	80.3

				C.J. BI	EATHARD'S	NFL POSTSI	EASON PAS	SSING STAT	ISTICS					
DATE	TEAM	GP	GS	ATT.	CMP.	PCT.	YDS	AVG.	TD	INT.	LG	SK	LST	RATE
2019	49ers	0	0	0	0	0.0	0	0.0	0	0	0	0	0	0.0
TOTALS	S	0	0	0	0	0.0	0	0.0	0	0	0	0	0	0.0

		C.J. BEATH	ARD'S N	FL REGULAR SEASON RUSHING ST	TATISTICS	
DATE	TEAM	NO.	YDS.	AVG.	LG	TD
2017	49ers	26	136	5.2	16	3
2018	49ers	19	69	3.6	13	1
2019	49ers	0	0	0.0	0	0
2020	49ers	6	28	4.7	17	0
2021	Jaguars	1	2	2.0	2	0
2022	Jaguars	4	-4	-1.0	0	0
TOTALS		56	231	4.1	17	4

		C.J. BEA	THARD'S	NFL POSTSEASON RUSHING STA	ATISTICS	
DATE	TEAM	NO.	YDS.	AVG.	LG	TD
2019	49ers	0	0	0.0	0	0
TOTALS		0	0	0.0	0	0

			C.	J. BEAT	HARD'S	NFL REG	ULAR SE	ASON P	ASSIN	G/RUS	HING S	TATIS	TICS						
								PASS	ING							RU:	SHING		
DATE															NO.	YDS.	AVG.	LG	TD
2017	49ers	7	5	224	123	54.9	1,430	6.4	4	6	83t	19	141	69.2	26	136	5.2	16	3
2018	49ers	6	5	169	102	60.4	1,252	7.4	8	7	82t	18	156	81.8	19	69	3.6	13	1
2019	49ers	0	0	0	0	0.0	0	0.0	0	0	0	0	0	0.0	0	0	0.0	0	0
2020	49ers	6	2	104	66	63.5	787	7.6	6	0	49t	9	71	105.7	6	28	4.7	17	0
2021	Jaguars	2	0	2	2	100.0	33	16.5	0	0	28	0	0	118.8	1	2	2.0	2	0
2022	Jaguars	4	0	11	7	63.6	35	3.2	0	1	11	1	5	30.5	4	-4	-1.0	0	0
TOTALS	5	25	12	510	300	58.8	3,537	6.9	18	14	83T	47	373	80.3	56	231	4.1	17	4

				i.J. Be <i>l</i>	ATHARD'	S NFL PI	USISEA	SUN PA	SSINU	/KUSHI	NU SI	Alisi	IUS						
								PASS	ING										
DATE	TEAM	GP	GS	ATT.	CMP.	PCT.	YDS	AVG.	TD	INT.	LG	SK	LST	RATE	NO.	YDS.	AVG.	LG	TD
2019	49ers	0	0	0	0	0.0	0	0.0	0	0	0	0	0	0.0	0	0	0.0	0	0
TOTALS		0	0	0	0	0.0	0	0.0	0	0	0	0	0	0.0	0	0	0.0	0	0

SINGLE-GAME HIGHS: QUARTERBACK

Pass Attempts	54 vs. Arizona Cardinals, Oct 07, 2018	Passer Rating	153.3 at Dallas Cowboys, Dec 20, 2020
	51 vs. Arizona Cardinals, Nov 05, 2017		125.4 at Arizona Cardinals, Dec 26, 2020
Pass Completions	34 vs. Arizona Cardinals, Oct 07, 2018	Rush Attempts	7 at Los Angeles Chargers, Sep 30, 2018
	25 vs. Seattle Seahawks, Jan 03, 2021	_	6 vs. Seattle Seahawks, Nov 26, 2017
Yards Passing	349 vs. Arizona Cardinals, Oct 07, 2018		1 more at 6.
	298 at Los Angeles Chargers, Sep 30, 2018	Rushing Yards	40 at Philadelphia Eagles, Oct 29, 2017
TD Passes	3 at Arizona Cardinals, Dec 26, 2020	-	30 vs. Dallas Cowboys, Oct 22, 2017
	2 at Green Bay Packers, Oct 15, 2018	Rushing Average	2.7 at Los Angeles Chargers, Sep 30, 2018
	3 more at 2.	Longest Runs	17 at Arizona Cardinals, Dec 26, 2020
Long Passes	83t vs. New York Giants, Nov 12, 2017	· ·	16 vs. Dallas Cowboys, Oct 22, 2017
	82t at Los Angeles Chargers, Sep 30, 2018	Rushing TDs	1 vs. Arizona Cardinals, Oct 07, 2018
Completion Percentage	76.0 vs. New York Giants, Nov 12, 2017	-	1 vs. New York Giants, Nov 12, 2017
_	73.7 vs. Philadelphia Eagles, Oct 04, 2020		2 more at 1.

300-YARD PASSING GAMES (1): REGULAR SEASON

DATE	TEAM	NO.	YDS.	AVG.	LG	TD
10/07/18	CARDINALS	34	349	10.3	45	2



2022 GAME-BY-GAME REGULAR-SEASON STATISTICS (JAGUARS)

							P/	ASSING							RUSHII	١G			
DATE	OPPONENT	P/S	ATT	CMP	YDS	PCT	Y/A	Y/C	TD	INT	LG	SK/YD	RATE	ATT	YDS	LG	TD	W/L	SCORE
09/11	at Commanders							DID NO	T PLA	10N) Y	ULINJU	RY)						L	22-28
09/18	Colts							DID NO	T PLA	10N) Y	ULNI-N	RY)						W	24-0
09/25	at Chargers	Р	0	0	0	0.0	0.0	0.0	0	0	0	0/0	0.0	1	-1	-1	0	W	38-10
10/02	at Eagles							DID NO	T PLA	10N) Y	ULNI-N	RY)						L	21-29
10/09	Texans							DID NO	T PLA	10N) Y	ULNI-N	RY)						L	6-13
10/16	at Colts							DID NO	T PLA	10N) Y	ULNI-N	RY)						L	27-34
10/23	Giants							DID NO	T PLA	10N) Y	ULNI-N	RY)						L	17-23
10/30	Broncos							DID NO	T PLA	10N) Y	ULNI-N	RY)						L	17-21
11/06	Raiders							DID NO	T PLA	10N) Y	ULNI-N	RY)						W	27-20
11/13	at Chiefs							DID NO	T PLA	10N) Y	ULNI-N	RY)						L	17-27
11/27	Ravens							DID NO	T PLA	10N) Y	ULNI-N	RY)						W	28-27
12/04	at Lions	Р	3	2	6	66.7	2.0	3.0	0	0	3	0/0	70.1	0	0	0	0	L	14-40
12/11	at Titans							DID NO	T PLA	10N) Y	ULNI-N	RY)						W	36-22
12/18	Cowboys							DID NO	T PLA	10N) Y	ULNI-N	RY)						W	40-34+
12/22	at Jets	Р	0	0	0	0.0	0.0	0.0	0	0	0	0/0	0.0	3	-3	-1	0	W	19-3
01/01	at Texans	Р	8	5	29	62.5	3.6	5.8	0	1	11	1/5	29.7	0	0	0	0	W	31-3
2022 TO	TALS	4-0	11	7	35	63.6	3.2	5.0	0	1	11	1/5	30.5	4	-4	-1	0	8-8	

^{+ -} Overtime

2021 GAME-BY-GAME REGULAR-SEASON STATISTICS (JAGUARS)

							PA	SSING							RUSHIN	lG			
DATE	OPPONENT	P/S	ATT	СМР	YDS	PCT	Y/A	Y/C	TD	INT	LG	SK/YD	RATE	ATT	YDS	LG	TD	W/L	SCORE
09/12	at Texans							DID NO	T PLA	Y (NON	-INJL	JRY)						L	21-37
09/19	Broncos							DID NO	T PLA	Y (NON	-INJL	JRY)						L	13-23
09/26	Cardinals							DID NO	T PLA	Y (NON	-INJL	JRY)						L	19-31
09/30	at Bengals							DID NO	T PLA	Y (NON	-INJL	JRY)						L	21-24
10/10	Titans							DID NO	T PLA	Y (NON	-INJL	JRY)						L	19-37
10/17	Dolphins							DID NO	T PLA	Y (NON	-INJL	JRY)						W	23-20
10/31	at Seahawks							DID NO	T PLA	Y (NON	-INJL	JRY)						L	7-31
11/07	Bills	Р	2	2	33	100.0	16.5	16.5	0	0	28	0/0	118.8	0	0	0	0	W	9-6
11/14	at Colts							DID NO	T PLA	Y (NON	-INJL	JRY)						L	17-23
11/21	49ers							DID NO	T PLA	Y (NON	-INJL	JRY)						L	10-30
11/28	Falcons							DID NO	T PLA	Y (NON	-INJL	JRY)						L	14-21
12/05	at Rams	Р	0	0	0	0.0	0.0	0.0	0	0	0	0/0	0.0	1	2	2	0	L	7-37
12/12	at Titans							DID NO	T PLA	Y (NON	-INJL	JRY)						L	0-20
12/19	Texans							DID NO	T PLA	Y (NON	-INJL	JRY)						L	16-30
12/26	at Jets							DID NO	T PLA	Y (NON	-INJL	JRY)						L	21-26
01/02	at Patriots							DID NO	T PLA	Y (NON	-INJL	JRY)						L	10-50
01/09	Colts							RE:	SERV	E/COVI	D-19							W	26-11
2021 TO	TALS	2-0	2	2	33	100.0	16.5	16.5	0	0	28	0/0	118.8	1	2	2	0	3-14	



MONTARIC BROWN 30

POSITION: CORNERBACK HT: 6-0 WT: 190 DOB: 8-24-1999 **COLLEGE: ARKANSAS** HOMETOWN: ASHDOWN, ARK.

ACQ: D7-'22 EXP: R



KEY TRANSACTIONS

• Originally drafted by Jacksonville in the seventh round (222nd overall) in the 2022 draft

2022 (Jaguars)

- 1/1 at HOU: Inactive 12/22 at NYJ: Inactive

- 12/18 vs. DAL: Inactive 12/11 at TEN: Saw action on 11 special teams snaps
- 12/4 at DET: Saw action on defense and special teams... Recorded one special teams tackle
- 11/27 vs. BAL: Saw action on defense and special teams
- 11/13 at K.C.: Saw action on defense and special teams and recorded a career-high three solo tackles 11/6 vs. L.V.: Saw action on defense and posted two total tackles and saw action on special teams
- 10/30 vs. DEN: Saw action on special teams
- 10/23 vs. NYG: Saw action on special teams
- 10/16 at IND: Inactive
- 10/9 vs. HOU: Inactive 10/2 at PHI: Inactive
- 9/25 at LAC: Saw action on four special teams snaps in his regular season NFL debut
- 9/18 vs. IND: Inactive 9/11 at WAS: Inactive

COLLEGE

- Started all 13 games for the Razorbacks in his final season leading the Southeastern Conference with five interceptions and making 54 total tackles to earn First-Team All-SEC honors... His five interceptions were the most by a Razorback since Tramain Thomas in 2011
 As a junior, played and started in eight games at cornerback... Logged 31 tackles (20 solo) with 2.0 tackles for loss, one interception and one forced fumble... Led the team with six passes broken up
 Started all 10 games at cornerback be played in for the Pagerbacks in 2019. Totaled 760 plays, according to Pro Football Focus, with 65
- Started all 10 games at cornerback he played in for the Razorbacks in 2019... Totaled 760 plays, according to Pro Football Focus, with 659 snaps on defense, also seeing time on Arkansas' various special teams units... Recorded 39 total tackles, 25 solo, with one for loss, as well as three pass breakups, an interception and a fumble recovery
- · Played in 11 games, starting three for the Razorbacks as a freshman... Recorded nine tackles, eight unassisted, with one pass breakup

2 vs. Las Vegas Raiders, Nov 06, 2022

- No. 1 ranked player in Arkansas after his senior year of high school
 Chose Arkansas over Alabama, Auburn, LSU, Oklahoma, Oklahoma State, Baylor and Missouri
- His favorite athlete growing up was Sean Taylor

				MON	TAR	RIC	BROV	VN'S N	FL RI	GULA	R SEA	SON I	DEFEN	SIVE	STA	ISII	CS										
							T/	ACKLE	S				NTERO	EPT	ONS	;		0. F	UME	3			ST			MI:	SC
DATE	TEAM	GP	GS	ΤK	S	Α	TFL	YDS	SK	YDS	QBH	NO	YDS	LG	TD	PD	FF	FR	TD	YDS	TK	S	Α	FF	FR	S	Α
2022	Jaguars	8	1	5	4	1	0	0	0.0	0.0	0	0	0	0	0	0	0	0	0	0	1	0	1	0	0	0	0
NFL TO	TALS	8	1	5	4	1	0	0	0.0	0.0	0	0	0	0	0	0	0	0	0	0	1	0	1	0	0	0	0

SINGLE-GAME HIGHS: DEFENSIVE

Total Tackles 3 at Kansas City Chiefs, Nov 13, 2022 Solo Tackles

3 at Kansas City Chiefs, Nov 13, 2022 1 vs. Las Vegas Raiders, Nov 06, 2022



					T	ACKL	ES			INT	TERCE	PTI0	NS		0	. Fl	JMB			9	ĬΤ			MIS	С		
DATE	OPPONENT	P/S	TK	S A	SK	YDS	TFL	YDS	QBH	NO	YDS L	.G T	D P	D	FF I	FR '	TD	YDS	ΤK	S.	Α	FF	FR	S	Α	W/L	SCORE
09/11	at Commanders										IN	ACTI	IVE													L	22-28
09/18	Colts										IN	ACTI	IVE													W	24-0
09/25	at Chargers	Р	0	0 0	0.0	0.0	0	0	0	0	0	0	0	0	0	0	0	0	0	0	0	0	0	0	0	W	38-10
10/02	at Eagles										IN	ACTI	IVE													L	21-29
10/09	Texans										IN	ACTI	IVE													L	6-13
10/16	at Colts										IN	ACTI	IVE													L	27-34
10/23	Giants	Р	0	0 0	0.0	0.0	0	0	0	0	0	0	0	0	0	0	0	0	0	0	0	0	0	0	0	L	17-23
10/30	Broncos	Р	0	0 0	0.0	0.0	0	0	0	0	0	0	0	0	0	0	0	0	0	0	0	0	0	0	0	L	17-21
11/06	Raiders	Р	2	1 1	0.0	0.0	0	0	0	0	0	0	0	0	0	0	0	0	0	0	0	0	0	0	0	W	27-20
11/13	at Chiefs	Р	3	3 0	0.0	0.0	0	0	0	0	0	0	0	0	0	0	0	0	0	0	0	0	0	0	0	L	17-27
11/27	Ravens	Р	0	0 0	0.0	0.0	0	0	0	0	0	0	0	0	0	0	0	0	0	0	0	0	0	0	0	W	28-27
12/04	at Lions	S	0	0 0	0.0	0.0	0	0	0	0	0	0	0	0	0	0	0	0	1	0	1	0	0	0	0	L	14-40
12/11	at Titans	Р	0	0 0	0.0	0.0	0	0	0	0	0	0	0	0	0	0	0	0	0	0	0	0	0	0	0	W	36-22
12/18	Cowboys										IN	ACTI	IVE													W	40-34+
12/22	at Jets										IN	ACTI	IVE													W	19-3
01/01	at Texans										IN	ACTI	IVE													W	31-3
2022 TO	TALS	8-1	5	4 1	0.0	0.0	0	0	0	0	0	0	0	0	0	0	0	0	1	0	1	0	0	0	0	8-8	

^{+ -} Overtime



TEVAUGHN CAMPBELL 29

POSITION: CORNERBACK HT: 6-0 WT: 200 DOB: 6-14-1993

COLLEGE: REGINA HOMETOWN: TORONTO, CANADA

ACQ: FA-'22 EXP: 4th YEAR



KEY TRANSACTIONS

- Originally signed by the New York Jets as an undrafted free agent on 2/6/19
 Signed to the Los Angeles Chargers' practice squad on 9/11/19
 Signed by the Los Angeles Chargers on 12/30/19
 Signed to Las Vegas's practice squad on 10/17/22
 Signed by Jacksonville off the Raiders' practice squad on 10/26/22

PRO

2022 (Jaguars)

- 1/1 at HOU: Inactive
 12/22 at NYJ: Saw action on special teams
 12/18 vs. DAL: Saw action on special teams
- 12/11 at TEN: Inactive
- 12/4 at DET: Saw action on defense and special teams and recorded two solo tackles
- 11/27 vs. BAL: Saw action on defense and special teams and recorded one solo tackle
- 11/13 at K.C.: Inactive 11/6 vs. L.V.: Inactive
- 10/30 vs. DEN: Inactive
- 2021 (Chargers)

Totaled 30 tackles (22 solo), four passes defensed, two forced fumbles, and one fumble recovery in 16 games with seven starts

2020 (Chargers)

• Totaled 14 tackles (nine solo), one interception, one touchdown, three passes defensed and one forced fumble in 14 games with four starts

2019 (Chargers)

• Spent two games on the active roster and 12 weeks on the practice squad

COLLEGE

- In the 2014-15 season, Campbell started the team's first seven Canada West games at cornerback ... Missed the Week 8 game against Alberta and the postseason game at Calgary due to injury... Finished the season as the school's all-time leader in average yards per kickoff return (21.2) and No. 2 in average yards per punt return (10.48)
 In the 2013-14 season, Campbell enjoyed a breakout season, earning second-team All-Canadian honors as a defensive back and being named a Canada West all-star at both defensive back and kick returner... Started all eight games at cornerback for the Rams
 In the 2011-12 season, Campbell played in five of the team's eight Canada West games in his first season of eligibility

- A dual-sport athlete in college, Campbell ran track for the Rams and finished his career with four U SPORTS/CIS medals (one gold, three silver) and seven Canada West medals (five gold, one silver, one bronze)... Set the school record in the 60m (6.67)
 Competed with the Canada national rugby sevens team during the 2017 World Rugby Sevens Series during stops in New Zealand, Las
- Vegas, Vancouver, Hong Kong and Singapore Born in Toronto, Ontario, Canada

			TE	VAL	JGHN	CA	MPBEL	L'S N	FL RE	GULA	R SEAS	SON E	DEFEN	SIVE	STA	TISTI	CS										
							TAC	CKLES	;			11	NTERC	EPT	ONS	;		0. F	UME	}			ST			MIS	С
DATE	TEAM	GP	GS	ΤK	S	Α	TFL	YDS	SK	YDS	QBH	ИО	YDS	LG	TD	PD	FF	FR	TD	YDS	TK	S	Α	FF	FR	S	Α
2019	Jets	0	0	0	0	0	0	0	0.0	0.0	0	0	0	0	0	0	0	0	0	0	0	0	0	0	0	0	0
					·		Wer	nt fron	n N.Y	. Jets	to L.A	. Cha	rgers.				·	·				·		·	Ċ		
2019	Chargers	0	0	0	0	0	0	0	0.0	0.0	0	0	0	0	0	0	0	0	0	0	0	0	0	0	0	0	0
2019	TOTAL	0	0	0	0	0	0	0	0.0	0.0	0	0	0	0	0	0	0	0	0	0	0	0	0	0	0	0	0
2020	Chargers	14	4	19	14	5	0	0	0.0	0.0	1	1	6	6t	1	3	0	0	0	0	3	2	1	1	0	0	0
2021	Chargers	16	7	38	30	8	0	0	0.0	0.0	0	0	0	0	0	4	2	1	1	61	2	1	1	0	0	0	0
2022	Chargers	0	0	0	0	0	0	0	0.0	0.0	0	0	0	0	0	0	0	0	0	0	0	0	0	0	0	0	0
			·			·	Wen	t from	L.A.	Char	gers to	Las	Vegas				· ·										
2022	Raiders	0	0	0	0	0	0	0	0.0	0.0	0	0	0	0	0	0	0	0	0	0	0	0	0	0	0	0	0
2022	TOTAL	0	0	0	0	0	0	0	0.0	0.0	0	0	0	0	0	0	0	0	0	0	0	0	0	0	0	0	0
NFL TO	TALS	30	11	57	44	13	0	0	0.0	0.0	1	1	6	6T	1	7	2	1	1	61	5	3	2	1	0	0	0
	,																			·							



SINGLE-GAME HIGHS: DEFENSIVE

6 vs. Kansas City Chiefs, Dec 16, 2021 **Total Tackles**

6 at Cincinnati Bengals, Dec 05, 2021

...1 more at 6.

Solo Tackles 6 vs. Minnesota Vikings, Nov 14, 2021

4 vs. Kansas City Chiefs, Dec 16, 2021

...2 more at 4.

Passes Defensed 2 at Kansas City Chiefs, Sep 26, 2021 2 vs. New York Jets, Nov 22, 2020

Forced Fumbles 2 at Kansas City Chiefs, Sep 26, 2021 **Fumble Recoveries** 1 at Cincinnati Bengals, Dec 05, 2021

Interceptions **Interception Return Yards** Special Teams Tackles

1 vs. New York Jets, Nov 22, 2020 6 vs. New York Jets, Nov 22, 2020 1 vs. Las Vegas Raiders, Oct 04, 2021 1 vs. Dallas Cowboys, Sep 19, 2021

...3 more at 1.

Special Teams Forced Fumbles 1 vs. Jacksonville Jaguars, Oct 25, 2020 Longest Opponent's Fumble Return 61 at Cincinnati Bengals, Dec 05, 2021


2022 GAME-BY-GAME REGULAR-SEASON STATISTICS (CHARGERS)

				TACKLES		INTERCE	TIONS	O. FUM	3	ST		MISC		
DATE	OPPONENT	P/S	TK S A	SK YDS TFL	YDS Q	BH NO YDS L	G TD PD I	FF FR TD	YDS T	KSA	FF FR	S A	W/L	SCORE
09/11	Raiders					INJURE	D RESERVE						W	24-19
09/15	at Chiefs					INJURE	D RESERVE						L	24-27
09/25	Jaguars					INJURE	D RESERVE						L	10-38
10/02	at Texans					INJURE	D RESERVE						W	34-24
10/09	at Browns					INJURE	D RESERVE						W	30-28
10/17	Broncos					INJURE	D RESERVE						W	19-16+
10/23	Seahawks					INJURE	D RESERVE						L	23-37
11/06	at Falcons					INJURE	D RESERVE						W	20-17
11/13	at 49ers					INJURE	D RESERVE						L	16-22
11/20	Chiefs					INJURE	D RESERVE						L	27-30
11/27	at Cardinals					INJURE	D RESERVE						W	25-24
12/11	Dolphins					INJURE	D RESERVE						W	23-17
12/18	Titans					INJURE	D RESERVE						W	17-14
12/26	at Colts					INJURE	D RESERVE						W	20-3
01/01	Rams					INJURE	D RESERVE						W	31-10
2022 TO	DTALS		0 0 0	0.0 0.0	0	0 0 0	0 0 0	0 0 0	0	0 0 0	0 0	0 0	10-5	

^{+ -} Overtime

						TA	CKLE	S			IN	TERC	ΕΡΤ	IONS			0. F	JMB	}			ST			MIS	C		
DATE	OPPONENT	P/S	TK	S	Α	SK	YDS	TFL	YDS	QBH	NO	YDS	LG	TD	PD	FF	FR	TD	YDS	TK	S	Α	FF	FR	S	Α	W/L	SCORE
09/12	at Football Team	Р	0	0	0	0.0	0.0	0	0	0	0	0	0	0	0	0	0	0	0	0	0	0	0	0	0	0	W	20-16
09/19	Cowboys	Р	0	0	0	0.0	0.0	0	0	0	0	0	0	0	0	0	0	0	0	1	0	1	0	0	0	0	L	17-20
09/26	at Chiefs	S	4	3	1	0.0	0.0	0	0	0	0	0	0	0	2	2	0	0	0	0	0	0	0	0	0	0	W	30-24
10/04	Raiders	Р	2	2	0	0.0	0.0	0	0	0	0	0	0	0	0	0	0	0	0	1	1	0	0	0	0	0	W	28-14
10/10	Browns	Р	2	2	0	0.0	0.0	0	0	0	0	0	0	0	0	0	0	0	0	0	0	0	0	0	0	0	W	47-42
10/17	at Ravens	Р	0	0	0	0.0	0.0	0	0	0	0	0	0	0	0	0	0	0	0	0	0	0	0	0	0	0	L	6-34
10/31	Patriots	Р	1	1	0	0.0	0.0	0	0	0	0	0	0	0	0	0	0	0	0	0	0	0	0	0	0	0	L	24-27
11/07	at Eagles	S	1	1	0	0.0	0.0	0	0	0	0	0	0	0	0	0	0	0	0	0	0	0	0	0	0	0	W	27-24
11/14	Vikings	S	6	6	0	0.0	0.0	0	0	0	0	0	0	0	0	0	0	0	0	0	0	0	0	0	0	0	L	20-27
11/21	Steelers	Р	4	4	0	0.0	0.0	0	0	0	0	0	0	0	1	0	0	0	0	0	0	0	0	0	0	0	W	41-37
11/28	at Broncos	S	5	2	3	0.0	0.0	0	0	0	0	0	0	0	0	0	0	0	0	0	0	0	0	0	0	0	L	13-28
12/05	at Bengals	S	6	4	2	0.0	0.0	0	0	0	0	0	0	0	0	0	1	1	61	0	0	0	0	0	0	0	W	41-22
12/12	Giants	S	1	1	0	0.0	0.0	0	0	0	0	0	0	0	1	0	0	0	0	0	0	0	0	0	0	0	W	37-21
12/16	Chiefs	S	6	4	2	0.0	0.0	0	0	0	0	0	0	0	0	0	0	0	0	0	0	0	0	0	0	0	L	28-34+
12/26	at Texans										R	ESER'	VE/	COVI	D-1	9											L	29-41
01/02	Broncos	Р	0	0	0	0.0	0.0	0	0	0	0	0	0	0	0	0	0	0	0	0	0	0	0	0	0	0	W	34-13
01/09	at Raiders	Р	0	0	0	0.0	0.0	0	0	0	0	0	0	0	0	0	0	0	0	0	0	0	0	0	0	0	L	32-35+
2021 TO	TALS	16-7	38	30	8	0.0	0.0	0	0	0	0	0	0	0	4	2	1	1	61	2	1	1	0	0	0	0	9-8	

^{+ -} Overtime



TYSON CAMPBELL 32

POSITION: CORNERBACK HT: 6-1 WT: 195 DOB: 3-17-2000 **COLLEGE: GEORGIA** HOMETOWN: MIRAMAR, FLA.

ACQ: D2-'21 EXP: 2nd YEAR



@tysoncampbell_



@tysoncampbell_



KEY TRANSACTIONS:

Originally drafted by Jacksonville in the second round (33rd overall) in the 2021 draft

2022 (Jaguars)

- 1/1 at HOU: Started at cornerback and recorded three tackles (two solo) and one fumble recovery that he returned for his first career 12/22 at NYJ: Started at cornerback and posted seven solo tackles, including one tackle for loss, and two passes defensed 12/18 vs. DAL: Started at cornerback and posted five tackles (four solo)... Was the sixth captain of the game 12/11 at TEN: Started at cornerback and posted one tackle and a team-high three passes defensed 12/4 at DET: Started at cornerback and recorded four solo tackles and one pass defensed 12/4 at DET: Started at cornerback and recorded four solo tackles and one pass defensed

- 11/27 vs. BAL: Started at cornerback and recorded one solo tackle and one fumble recovery
- 11/13 at K.C.: Started at cornerback and recorded two solo tackles 11/6 vs. L.V.: Started at cornerback and recorded two solo tackles and one pass defensed

- 10/30 vs. DEN: Started at cornerback and recorded five total tackles (three solo), one interception and one pass defensed
 10/23 vs. NYG: Started at cornerback and recorded six tackles (five solo)
 10/16 at IND: Started at cornerback and recorded seven tackles (seven solo), three passes defensed, and one forced fumble... Campbell surpassed 100 tackles for his career (101 total tackles)
- 10/9 vs. HOU: Started at cornerback and recorded six tackles (four solo)
 10/2 at PHI: Started at cornerback and recorded five tackles (two solo) and one pass defensed
- 9/25 at LAC: Started at cornerback and recorded four solo tackles, including one tackle for loss, and one pass defensed
- 9/18 vs. IND: Started at cornerback and posted three solo tackles
- 9/11 at WAS: Started at cornerback and recorded three tackles (two solo) and his third career interception... Campbell became the first Jaguars player since 2020 (S Andrew Wingard and CB CJ Henderson) to record an interception in Week 1

2021 (Jaguars)

- Concluded his rookie season with 14 starts in 15 games played... Had 73 total tackles, two interceptions and 10 passes defensed 12/19 vs. HOU: Started at cornerback and recorded his second INT of the season, becoming the first Jaguars rookie cornerback since 2016
- (Jalen Ramsey) to record at least two INTs in a season... Finished with four tackles, two passes defensed and one INT 11/28 vs. ATL: Started at cornerback and posted the first INT of his career when he picked off Falcons QB Matt Ryan with 19 seconds remaining in the first half... Campbell finished the game with three tackles, three passes defensed and one INT... He is the fourth Jaquars rookie in the last 20 years to record at least three passes defensed and one INT in a single game, joining CBs CJ Henderson (2020), Jalen Ramsey (2016, twice) and S Marlon McCree (2002)

COLLEGE

- Played in 33 games at Georgia, including 30 starts and recorded 89 tackles, 11 passes defensed, three fumble recoveries, one INT and one forced fumble
- In 2018 against Missouri, he forced, recovered and returned a first-quarter fumble for a 64-yard touchdown

- Attended the 2022 DUUUVAL draft party at Daily's Place as a player panelist
 2A state champion in the 100 meters and 200 meters
- Led American Heritage High School to a 50-5 record, including undefeated seasons as state champions in his junior and senior campaigns
- Favorite artist is Kodak Black

				TYS	DN CA	MPB	ELL'S	NFL F	REGU	LAR SI	EASON	DEF	ENSIV	E ST	ATIS	TICS											
							TAC	KLES				11	NTERC	EPT	IONS	3		0. F	UME	3			ST			MIS	C
DATE	TEAM	GP	GS	TK	S	Α	TFL	YDS	SK	YDS	QBH	NO	YDS	LG	TD	PD	FF	FR	TD	YDS	TK	S	Α	FF	FR	S	Α
2021	Jaguars	15	14	73	49	24	2	4	0.0	0.0	0	2	3	3	0	10	0	0	0	0	0	0	0	0	0	0	0
2022	Jaguars	16	16	65	52	13	2	9	0.0	0.0	0	2	3	3	0	14	1	2	1	12	0	0	0	0	0	0	0
NFL TO	TALS	31	30	138	101	37	4	13	0.0	0.0	0	4	6	3	0	24	1	2	1	12	0	0	0	0	0	0	0



SINGLE-GAME HIGHS: DEFENSIVE

Total Tackles 9 at Cincinnati Bengals, Sep 30, 2021

8 vs. Indianapolis Colts, Jan 09, 2022

...1 more at 8. 7 at New York Jets, Dec 22, 2022 Solo Tackles

7 at Indianapolis Colts, Oct 16, 2022 **Passes Defensed** 3 at Tennessee Titans, Dec 11, 2022 3 at Indianapolis Colts, Oct 16, 2022

...1 more at 3.

1 at Indianapolis Colts, Oct 16, 2022 1 vs. Baltimore Ravens, Nov 27, 2022 Forced Fumbles

Fumble Recoveries

Tackles For Loss

Interceptions

1 at New York Jets, Dec 22, 2022 1 at Los Angeles Chargers, Sep 25,

2022

...2 more at 1.

1 at Washington Commanders, Sep 11,

2022

1 vs. Houston Texans, Dec 19, 2021

...1 more at 1.

Interception Return Yards 3 vs. Houston Texans, Dec 19, 2021

Longest Opponent's Fumble Return 12 at Houston Texans, Jan 01, 2023

2022 GAME-BY-GAME REGULAR-SEASON STATISTICS (JAGUARS)

						TΑ	CKLES	S			ΙN	TERCE	PTI	ONS			0. F	JMB				ST			MIS	C		
DATE	OPPONENT	P/S	TK	S	Α	SK	YDS	TFL	YDS	QBH	NO	YDS	LG	TD	PD	FF	FR	TD	YDS	TK	S	ΑI	FF	FR	S	Α	W/L	SCORE
09/11	at Commanders	S	3	2	1	0.0	0.0	0	0	0	1	3	3	0	1	0	0	0	0	0	0	0	0	0	0	0	L	22-28
09/18	Colts	S	3	3	0	0.0	0.0	0	0	0	0	0	0	0	0	0	0	0	0	0	0	0	0	0	0	0	W	24-0
09/25	at Chargers	S	4	4	0	0.0	0.0	1	5	0	0	0	0	0	1	0	0	0	0	0	0	0	0	0	0	0	W	38-10
10/02	at Eagles	S	5	2	3	0.0	0.0	0	0	0	0	0	0	0	1	0	0	0	0	0	0	0	0	0	0	0	L	21-29
10/09	Texans	S	6	4	2	0.0	0.0	0	0	0	0	0	0	0	0	0	0	0	0	0	0	0	0	0	0	0	L	6-13
10/16	at Colts	S	7	7	0	0.0	0.0	0	0	0	0	0	0	0	3	1	0	0	0	0	0	0	0	0	0	0	L	27-34
10/23	Giants	S	7	5	2	0.0	0.0	0	0	0	0	0	0	0	0	0	0	0	0	0	0	0	0	0	0	0	L	17-23
10/30	Broncos	S	5	3	2	0.0	0.0	0	0	0	1	0	0	0	1	0	0	0	0	0	0	0	0	0	0	0	L	17-21
11/06	Raiders	S	2	2	0	0.0	0.0	0	0	0	0	0	0	0	1	0	0	0	0	0	0	0	0	0	0	0	W	27-20
11/13	at Chiefs	S	2	2	0	0.0	0.0	0	0	0	0	0	0	0	0	0	0	0	0	0	0	0	0	0	0	0	L	17-27
11/27	Ravens	S	1	1	0	0.0	0.0	0	0	0	0	0	0	0	0	0	1	0	0	0	0	0	0	0	0	0	W	28-27
12/04	at Lions	S	4	4	0	0.0	0.0	0	0	0	0	0	0	0	1	0	0	0	0	0	0	0	0	0	0	0	L	14-40
12/11	at Titans	S	1	0	1	0.0	0.0	0	0	0	0	0	0	0	3	0	0	0	0	0	0	0	0	0	0	0	W	36-22
12/18	Cowboys	S	5	4	1	0.0	0.0	0	0	0	0	0	0	0	0	0	0	0	0	0	0	0	0	0	0	0	W	40-34+
12/22	at Jets	S	7	7	0	0.0	0.0	1	4	0	0	0	0	0	2	0	0	0	0	0	0	0	0	0	0	0	W	19-3
01/01	at Texans	S	3	2	1	0.0	0.0	0	0	0	0	0	0	0	0	0	1	1	12	0	0	0	0	0	0	0	W	31-3
2022 TO	TALS	16-16	65	52	13	0.0	0.0	2	9	0	2	3	3	0	14	1	2	1	12	0	0	0	0	0	0	0	8-8	

^{+ -} Overtime

						TΑ	CKLES	S			ΙN	TERC	PΤ	ONS	5). Fl	JMB			S	T			MIS	С		
DATE	OPPONENT	P/S	TK	S	Α	SK	YDS	TFL	YDS	QBH	NO	YDS	LG	TD	PD	FF	FR	TD	YDS	TK	S	A FI	FF	R	S	Α	W/L	SCORE
09/12	at Texans	Р	2	2	0	0.0	0.0	0	0	0	0	0	0	0	0	0	0	0	0	0	0) ()	0	0	0	L	21-37
09/19	Broncos	S	3	2	1	0.0	0.0	0	0	0	0	0	0	0	1	0	0	0	0	0	0) ()	0	0	0	L	13-23
09/26	Cardinals	S	8	6	2	0.0	0.0	0	0	0	0	0	0	0	1	0	0	0	0	0	0) ()	0	0	0	L	19-31
09/30	at Bengals	S	9	4	5	0.0	0.0	1	2	0	0	0	0	0	0	0	0	0	0	0	0) ()	0	0	0	L	21-24
10/10	Titans											IN	ACT	IVE													L	19-37
10/17	Dolphins											IN	ACT!	IVE													W	23-20
10/31	at Seahawks	S	4	3	1	0.0	0.0	0	0	0	0	0	0	0	1	0	0	0	0	0	0) ()	0	0	0	L	7-31
11/07	Bills	S	5	4	1	0.0	0.0	0	0	0	0	0	0	0	0	0	0	0	0	0	0) ()	0	0	0	W	9-6
11/14	at Colts	S	5	4	1	0.0	0.0	0	0	0	0	0	0	0	1	0	0	0	0	0	0) ()	0	0	0	L	17-23
11/21	49ers	S	3	3	0	0.0	0.0	0	0	0	0	0	0	0	0	0	0	0	0	0	0) ()	0	0	0	L	10-30
11/28	Falcons	S	3	2	1	0.0	0.0	0	0	0	1	0	0	0	3	0	0	0	0	0	0) ()	0	0	0	L	14-21
12/05	at Rams	S	4	2	2	0.0	0.0	0	0	0	0	0	0	0	0	0	0	0	0	0	0) ()	0	0	0	L	7-37
12/12	at Titans	S	4	2	2	0.0	0.0	0	0	0	0	0	0	0	0	0	0	0	0	0	0) ()	0	0	0	L	0-20
12/19	Texans	S	4	3	1	0.0	0.0	0	0	0	1	3	3	0	2	0	0	0	0	0	0) ()	0	0	0	L	16-30
12/26	at Jets	S	7	4	3	0.0	0.0	0	0	0	0	0	0	0	0	0	0	0	0	0	0) ()	0	0	0	L	21-26
01/02	at Patriots	S	4	2	2	0.0	0.0	0	0	0	0	0	0	0	0	0	0	0	0	0	0) ()	0	0	0	L	10-50
01/09	Colts	S	8	6	2	0.0	0.0	1	2	0	0	0	0	0	1	0	0	0	0	0	0) ()	0	0	0	W	26-11
2021 TO	TALS	15-14	73	49	24	0.0	0.0	2	4	0	2	3	3	0	10	0	0	0	0	0	0) ()	0	0	0	3-14	



K'LAVON CHAISSON | 45

POSITION: OUTSIDE LINEBACKER HT: 6-3 WT: 245 DOB: 7-25-1999 **COLLEGE: LSU HOMETOWN: HOUSTON, TEXAS** ACQ: D1-'20



@S4CKGURU



@s4ckguru



• Originally drafted by Jacksonville in the first round (20th overall) in the 2020 draft... Pronounced KAY-luh-vahn Chase-on

2022 (Jaguars)

- 1/1 at HOU: Saw action on defense and special temas and posted four tackles (three solo) and 1.0 sack
- 12/22 at NYJ: Saw action on defense and special teams and recorded one solo tackle
- 12/18 vs. DAL: Saw action on defense and special teams and recorded one QB hit

EXP: 3rd YEAR

- 12/11 at TEN: Returned to action on defense and special teams after missing the previous seven games with a knee injury... Recorded one tackle **10/9 vs. HOU:** Saw action on defense and special teams... Left the game early with a knee injury
- 10/2 at PHI: Inactive (ankle)
- 9/25 at LAC: Saw action on defense and special teams
- 9/18 vs. IND: Saw action on defense and special teams and recorded one tackle
- 9/11 at WAS: Recorded one tackle and one special teams tackle

2021 (Jaguars)

- Finished the season with eight starts in 15 games played... Produced 31 total tackles, four QB hits and 1.0 sack
- 10/10 vs. TEN: Started at outside linebacker and finished with a career-high six tackles, including 1.0 sack, two tackles for loss and three
- 9/30 at CIN: Saw action on defense and had one tackle and one QB hit

2020 (Jaguars)

- Saw action in all 16 games as a rookie, starting three... Amassed 19 tackles (12 solo), three tackles for loss, 1.0 sack and one pass
- 9/13 vs. IND: Saw extensive action (46 snaps) at defensive end in his NFL debut and posted two tackles (one solo)
- 9/20 at TEN: Saw action at defensive end and posted two tackles, including his first career sack
- 10/11 at HOU: Made his first career start at defensive end and tallied one tackle and one pass defensed

- Played in 26 games with 17 starts in his three years with the Tigers
 Capped career with 92 tackles, 19.0 tackles for loss and 9.5 sacks
 Three-time member of the SEC Academic Honor Roll

- Inspired by his late father, Kelvin, who was a linebacker at Baylor from 1999-2001
- I'lm not going to sit here and lie to you and say I've always dreamed of playing at the next level or I've always dreamed about playing in the NFL because that's not true. The inspiration to play the sport was something that ran deeper. With my size and the tradition in my family involving the sport, it was sort of an obligation or you were looked at differently."
 Created an Instagram account for his dog, Prince Nino: @lifeofnino
 Also passionate about financial literacy, the environment and social justice

				K'LA	VON	CH/	AISSO	N'S NF	L RE	GULAR	SEASI	DN D	EFENS	IVE S	STAT	ISTIC	S										
							TΑ	CKLES	3			11	NTERC	EPT	IONS	;		0. F	UME	3			ST			MIS	SC
DATE	TEAM	GP	GS	TK	S	Α	TFL	YDS	SK	YDS	QBH	NO	YDS	LG	TD	PD	FF	FR	TD	YDS	TK	S	Α	FF	FR	S	Α
2020	Jaguars	16	3	19	12	7	3	13	1.0	8.0	9	0	0	0	0	1	0	0	0	0	0	0	0	0	0	0	0
2021	Jaguars	15	8	31	20	11	3	5	1.0	2.0	4	0	0	0	0	0	0	0	0	0	0	0	0	0	0	0	0
2022	Jaguars	8	0	8	5	3	1	9	1.0	9.0	2	0	0	0	0	0	0	0	0	0	1	1	0	0	0	0	0
NFL TO	TALS	39	11	58	37	21	7	27	3.0	19.0	15	0	0	0	0	1	0	0	0	0	1	1	0	0	0	0	0



SINGLE-GAME HIGHS: DEFENSIVE

Total Tackles 6 vs. Tennessee Titans, Oct 10, 2021

4 at Houston Texans, Jan 01, 2023

...1 more at 4.

Solo Tackles 3 at Houston Texans, Jan 01, 2023

3 vs. San Francisco 49ers, Nov 21, 2021

...1 more at 3.

Sacks 1.0 at Houston Texans, Jan 01, 2023

1.0 vs. Tennessee Titans, Oct 10, 2021

...1 more at 1.0.

Passes Defensed Tackles For Loss

1 at Houston Texans, Oct 11, 2020 2 vs. Tennessee Titans, Oct 10, 2021

1 at Houston Texans, Jan 01, 2023

...4 more at 1.

Special Teams Tackles 1 at Washington Commanders, Sep 11, 2022

2022 GAME-BY-GAME REGULAR-SEASON STATISTICS (JAGUARS)

						TACKL	ES			ΙN	TERC	EPT	ONS			0. F	UME	}			ST			MIS	C		
DATE	OPPONENT	P/S	TK	S	A SK	YDS	TFL	YDS	QBH	ИО	YDS	LG	TD	PD	FF	FR	TD	YDS	TK	S	Α	FF	FR	S	Α	W/L	SCORE
09/11	at Commanders	Р	1	1	0.0	0.0	0	0	0	0	0	0	0	0	0	0	0	0	1	1	0	0	0	0	0	L	22-28
09/18	Colts	Р	1	0	1 0.0	0.0	0	0	0	0	0	0	0	0	0	0	0	0	0	0	0	0	0	0	0	W	24-0
09/25	at Chargers	Р	0	0	0.0	0.0	0	0	0	0	0	0	0	0	0	0	0	0	0	0	0	0	0	0	0	W	38-10
10/02	at Eagles										- 1	NAC	TIVE													L	21-29
10/09	Texans	Р	0	0	0.0	0.0	0	0	0	0	0	0	0	0	0	0	0	0	0	0	0	0	0	0	0	L	6-13
10/16	at Colts										INJUF	RED	RESE	RV	E											L	27-34
10/23	Giants										INJUF	RED	RESE	RV	E											L	17-23
10/30	Broncos										INJUF	RED	RESE	RV	E											L	17-21
11/06	Raiders										INJUF	RED	RESE	RV	E											W	27-20
11/13	at Chiefs										INJU	RED	RESE	RV	E											L	17-27
11/27	Ravens							INJ	URED	RESI	ERVE	- DE	SIGN	ATE	D FC	R R	ETU	RN								W	28-27
12/04	at Lions							INJ	URED	RESI	ERVE	- DE	SIGN	ATE	D FC	R R	ETU	RN								L	14-40
12/11	at Titans	Р	1	0	1 0.0	0.0	0	0	0	0	0	0	0	0	0	0	0	0	0	0	0	0	0	0	0	W	36-22
12/18	Cowboys	Р	0	0	0.0	0.0	0	0	1	0	0	0	0	0	0	0	0	0	0	0	0	0	0	0	0	W	40-34+
12/22	at Jets	Р	1	1	0.0	0.0	0	0	0	0	0	0	0	0	0	0	0	0	0	0	0	0	0	0	0	W	19-3
01/01	at Texans	Р	4	3	1 1.0	9.0	1	9	1	0	0	0	0	0	0	0	0	0	0	0	0	0	0	0	0	W	31-3
2022 TO	TALS	8-0	8	5	3 1.0	9.0	1	9	2	0	0	0	0	0	0	0	0	0	1	1	0	0	0	0	0	8-8	

^{+ -} Overtime

						TA	CKLES	S			11	ITERC	ЕРТ	IONS			0. F	UMB	3		S	Τ			MIS	C		
DATE	OPPONENT	P/S	TK	S	Α	SK	YDS	TFL	YDS	QBH	ИО	YDS	LG	TD	PD	FF	FR	TD	YDS	TK	S	A F	FΙ	FR	S	Α	W/L	SCORE
09/12	at Texans	S	2	1	1	0.0	0.0	0	0	0	0	0	0	0	0	0	0	0	0	0	0	0	0	0	0	0	L	21-37
09/19	Broncos	Р	3	1	2	0.0	0.0	0	0	0	0	0	0	0	0	0	0	0	0	0	0	0	0	0	0	0	L	13-23
09/26	Cardinals	S	3	2	1	0.0	0.0	0	0	0	0	0	0	0	0	0	0	0	0	0	0	0	0	0	0	0	L	19-31
09/30	at Bengals	Р	1	1	0	0.0	0.0	0	0	1	0	0	0	0	0	0	0	0	0	0	0	0	0	0	0	0	L	21-24
10/10	Titans	S	6	3	3	1.0	2.0	2	4	3	0	0	0	0	0	0	0	0	0	0	0	0	0	0	0	0	L	19-37
10/17	Dolphins	Р	0	0	0	0.0	0.0	0	0	0	0	0	0	0	0	0	0	0	0	0	0	0	0	0	0	0	W	23-20
10/31	at Seahawks	S	2	0	2	0.0	0.0	0	0	0	0	0	0	0	0	0	0	0	0	0	0	0	0	0	0	0	L	7-31
11/07	Bills	Р	1	0	1	0.0	0.0	0	0	0	0	0	0	0	0	0	0	0	0	0	0	0	0	0	0	0	W	9-6
11/14	at Colts	Р	2	2	0	0.0	0.0	0	0	0	0	0	0	0	0	0	0	0	0	0	0	0	0	0	0	0	L	17-23
11/21	49ers	S	4	3	1	0.0	0.0	0	0	0	0	0	0	0	0	0	0	0	0	0	0	0	0	0	0	0	L	10-30
11/28	Falcons	S	0	0	0	0.0	0.0	0	0	0	0	0	0	0	0	0	0	0	0	0	0	0	0	0	0	0	L	14-21
12/05	at Rams	Р	1	1	0	0.0	0.0	0	0	0	0	0	0	0	0	0	0	0	0	0	0	0	0	0	0	0	L	7-37
12/12	at Titans	Р	2	2	0	0.0	0.0	1	1	0	0	0	0	0	0	0	0	0	0	0	0	0	0	0	0	0	L	0-20
12/19	Texans	S	2	2	0	0.0	0.0	0	0	0	0	0	0	0	0	0	0	0	0	0	0	0	0	0	0	0	L	16-30
12/26	at Jets	S	2	2	0	0.0	0.0	0	0	0	0	0	0	0	0	0	0	0	0	0	0	0	0	0	0	0	L	21-26
01/02	at Patriots										R	ESER\	/E/(OVII	D-19	7			'								L	10-50
01/09	Colts										R	ESER\	/E/(OVII	D-19	7											W	26-11
2021 TO	OTALS	15-8	31	20	11	1.0	2.0	3	5	4	0	0	0	0	0	0	0	0	0	0	0	0	0	0	0	0	3-14	



ANDRE CISCO 5

POSITION: SAFETY HT: 6-0 WT: 210 DOB: 3-23-2000 **COLLEGE: SYRACUSE** HOMETOWN: QUEENS, N.Y. ACQ: D3-'21



andrecisco7



@ochocisco



Originally drafted by Jacksonville in the third round (65th overall) in the 2021 draft

EXP: 2nd YEAR

2022 (Jaguars)

- 1/1 at HOU: Started at safety and recorded one solo tackle
- 12/22 at NYJ: Started at safety and recorded three tackles (one solo) and 1.0 sack... His sack in the first quarter marked the first of his
- 12/18 vs. DAL: Started at safety and recorded four tackles (two solo) and one special teams tackle 12/11 at TEN: Inactive (shoulder)
- 12/4 at DET: Inactive (shoulder)
- 11/27 vs. BAL: Started at safety and posted seven tackles (six solo) and two passes defensed
- 11/13 at K.C.: Started at safety and posted three solo tackles, two passes defensed, and one interception 11/6 vs. L.V.: Started at safety and recorded five tackles (two solo) and one pass defensed

- 10/30 vs. DEN: Started at safety and recorded four total tackles (three solo) and one pass defensed
 10/32 vs. NYG: Started at safety and recorded eight tackles (seven solo) and one pass defensed
 10/16 at IND: Started at safety and posted a career-high nine tackles, including a career-high six solo
 10/9 vs. HOU: Started at safety and posted two tackles (one solo)
 10/2 at PHI: Started at safety and recorded three tackles (two solo), one pass defensed, and one interception returned 59 yards for a touchdown... His pick six was the first of his career

 9/25 at LAC: Started at safety and recorded four tackles (two solo) and one special teams tackle
- 9/18 vs. IND: Started at safety and recorded a team-high six tackles (four solo) and his first career interception
- 9/11 at WAS: Started at safety and recorded five solo tackles

2021 (Jaguars)

- Concluded his rookie season with 21 total tackles, two passes defensed and one forced fumble
 1/9 vs. IND: Started at safety and recorded four total tackles (three solo) and one forced fumble
 12/26 at NYJ: Made the first start of his NFL career... Recorded four total tackles (two solo) and one pass defensed
- 9/12 at HOU: Saw action on defense and special teams in his NFL debut... Recorded one solo tackle

COLLEGE

- Played in 24 games at Syracuse
 Finished his career with 136 total tackles (94 solo), 13 interceptions and 29 passes defensed
 Three-year starter for the Orange and two-time All-ACC selection
 His 12 INTs from 2018-19 were the most by any player in college football during that span

- Attended the 2022 DUUUVAL draft party at Daily's Place as a player panelist
- Has two sisters
- As a senior at IMG Academy, had 15 tackles, one interception, four passes defensed and recovered three fumbles as IMG finished ranked No. 2 in the USA Today Super 25 poll
 Says the best birthday gift he ever received was his first car

				A	NDR	E CI	sco's	NFL F	REGUI	LAR SI	EASON	DEF	ENSIV	E STA	TIST	CS											
							TA	CKLES	3				NTER	CEPTI	ONS			0. F	UME	3			ST			MIS	SC
DATE	TEAM	GP	GS	TK	S	Α	TFL	YDS	SK	YDS	QBH	NO	YDS	LG	TD	PD	FF	FR	TD	YDS	ΤK	S	Α	FF	FR	S	Α
2021	Jaguars	17	3	21	17	4	0	0	0.0	0.0	0	0	0	0	0	2	1	0	0	0	5	2	3	1	0	0	0
2022	Jaguars	14	14	65	45	20	1	8	1.0	8.0	1	3	72	59t	1	9	0	0	0	0	3	3	0	0	0	0	0
NFL TO	TALS	31	17	86	62	24	1	8	1.0	8.0	1	3	72	59T	1	11	1	0	0	0	8	5	3	1	0	0	0

SINGLE-GAME HIGHS: DEFENSIVE

Total Tackles	9 at Indianapolis Colts, Oct 16, 2022	Interceptions	1 at Kansas City Chiefs, Nov 13, 2022
	8 vs. New York Giants, Oct 23, 2022		1 at Philadelphia Eagles, Oct 02, 2022
Solo Tackles	7 vs. New York Giants, Oct 23, 2022		1 more at 1.
	6 vs. Baltimore Ravens, Nov 27, 2022	Interception Return Yards	1 vs. Indianapolis Colts, Sep 18, 2022
	1 more at 6.	Special Teams Tackles	1 vs. Dallas Cowboys, Dec 18, 2022
Passes Defensed	2 vs. Baltimore Ravens, Nov 27, 2022		1 at Philadelphia Eagles, Oct 02, 2022
	2 at Kansas City Chiefs, Nov 13, 2022		6 more at 1.
Forced Fumbles	1 vs. Indianapolis Colts. Jan 09, 2022	Special Teams Forced Fumble	s 1 at Tennessee Titans Dec 12 2021




2022 GAME-BY-GAME REGULAR-SEASON STATISTICS (JAGUARS)

						TΑ	CKLES	S			11	NTERC	EPTI	ONS			0. F	UME	3		5	ìΤ			MIS	C		
DATE	OPPONENT	P/S	TK	S	Α	SK	YDS	TFL	YDS	QBH	NO	YDS	LG	TD	PD	FF	FR	TD	YDS	TK	S.	A F	F	FR	S	Α	W/L	SCORE
09/11	at Commanders	S	5	5	0	0.0	0.0	0	0	0	0	0	0	0	0	0	0	0	0	0	0	0	0	0	0	0	L	22-28
09/18	Colts	S	6	4	2	0.0	0.0	0	0	0	1	1	1	0	1	0	0	0	0	0	0	0	0	0	0	0	W	24-0
09/25	at Chargers	S	4	2	2	0.0	0.0	0	0	0	0	0	0	0	0	0	0	0	0	1	1	0	0	0	0	0	W	38-10
10/02	at Eagles	S	3	2	1	0.0	0.0	0	0	0	1	59	59	1	1	0	0	0	0	1	1	0	0	0	0	0	L	21-29
10/09	Texans	S	2	1	1	0.0	0.0	0	0	0	0	0	0	0	0	0	0	0	0	0	0	0	0	0	0	0	L	6-13
10/16	at Colts	S	9	6	3	0.0	0.0	0	0	0	0	0	0	0	0	0	0	0	0	0	0	0	0	0	0	0	L	27-34
10/23	Giants	S	8	7	1	0.0	0.0	0	0	0	0	0	0	0	1	0	0	0	0	0	0	0	0	0	0	0	L	17-23
10/30	Broncos	S	4	3	1	0.0	0.0	0	0	0	0	0	0	0	1	0	0	0	0	0	0	0	0	0	0	0	L	17-21
11/06	Raiders	S	6	2	4	0.0	0.0	0	0	0	0	0	0	0	1	0	0	0	0	0	0	0	0	0	0	0	W	27-20
11/13	at Chiefs	S	3	3	0	0.0	0.0	0	0	0	1	8	8	0	2	0	0	0	0	0	0	0	0	0	0	0	L	17-27
11/27	Ravens	S	7	6	1	0.0	0.0	0	0	0	0	0	0	0	2	0	0	0	0	0	0	0	0	0	0	0	W	28-27
12/04	at Lions											IN	ACTI	VΕ													L	14-40
12/11	at Titans											IN	ACTI	VΕ													W	36-22
12/18	Cowboys	S	4	2	2	0.0	0.0	0	0	0	0	0	0	0	0	0	0	0	0	1	1	0	0	0	0	0	W	40-34+
12/22	at Jets	S	3	1	2	1.0	8.0	1	8	1	0	4	4	0	0	0	0	0	0	0	0	0	0	0	0	0	W	19-3
01/01	at Texans	S	1	1	0	0.0	0.0	0	0	0	0	0	0	0	0	0	0	0	0	0	0	0	0	0	0	0	W	31-3
2022 TO	TALS	14-14	65	45	20	1.0	8.0	1	8	1	3	72	59T	1	9	0	0	0	0	3	3	0	0	0	0	0	8-8	

^{+ -} Overtime

					T	ACKLE	S			IN	TERC	EPT	ONS			0. F	UMB				ŝΤ			MIS	C		
DATE	OPPONENT	P/S	TK	S	A SK	YDS	TFL	YDS	QBH	NO	YDS	LG	TD	PD	FF	FR	TD	YDS	TK	S	Α	FF	FR	S	Α	W/L	SCORE
09/12	at Texans	Р	1	1	0.0	0.0	0	0	0	0	0	0	0	0	0	0	0	0	0	0	0	0	0	0	0	L	21-37
09/19	Broncos	Р	1	1	0.0	0.0	0	0	0	0	0	0	0	0	0	0	0	0	0	0	0	0	0	0	0	L	13-23
09/26	Cardinals	Р	0	0	0.0	0.0	0	0	0	0	0	0	0	0	0	0	0	0	0	0	0	0	0	0	0	L	19-31
09/30	at Bengals	Р	0	0	0.0	0.0	0	0	0	0	0	0	0	0	0	0	0	0	0	0	0	0	0	0	0	L	21-24
10/10	Titans	Р	0	0	0.0	0.0	0	0	0	0	0	0	0	0	0	0	0	0	0	0	0	0	0	0	0	L	19-37
10/17	Dolphins	Р	0	0	0.0	0.0	0	0	0	0	0	0	0	0	0	0	0	0	0	0	0	0	0	0	0	W	23-20
10/31	at Seahawks	Р	0	0	0.0	0.0	0	0	0	0	0	0	0	0	0	0	0	0	0	0	0	0	0	0	0	L	7-31
11/07	Bills	Р	0	0	0.0	0.0	0	0	0	0	0	0	0	0	0	0	0	0	1	0	1	0	0	0	0	W	9-6
11/14	at Colts	Р	0	0	0.0	0.0	0	0	0	0	0	0	0	0	0	0	0	0	1	1	0	0	0	0	0	L	17-23
11/21	49ers	Р	3	3	0.0	0.0	0	0	0	0	0	0	0	0	0	0	0	0	1	1	0	0	0	0	0	L	10-30
11/28	Falcons	Р	0	0	0.0	0.0	0	0	0	0	0	0	0	0	0	0	0	0	0	0	0	0	0	0	0	L	14-21
12/05	at Rams	Р	1	1	0.0	0.0	0	0	0	0	0	0	0	0	0	0	0	0	0	0	0	0	0	0	0	L	7-37
12/12	at Titans	Р	0	0	0.0	0.0	0	0	0	0	0	0	0	0	0	0	0	0	1	0	1	1	0	0	0	L	0-20
12/19	Texans	Р	1	1	0.0	0.0	0	0	0	0	0	0	0	0	0	0	0	0	0	0	0	0	0	0	0	L	16-30
12/26	at Jets	S	4	2	2 0.0	0.0	0	0	0	0	0	0	0	1	0	0	0	0	1	0	1	0	0	0	0	L	21-26
01/02	at Patriots	S	6	5	1 0.0	0.0	0	0	0	0	0	0	0	1	0	0	0	0	0	0	0	0	0	0	0	L	10-50
01/09	Colts	S	4	3	1 0.0	0.0	0	0	0	0	0	0	0	0	1	0	0	0	0	0	0	0	0	0	0	W	26-11
2021 TO	TALS	17-3	21	17	4 0.0	0.0	0	0	0	0	0	0	0	2	1	0	0	0	5	2	3	1	0	0	0	3-14	



CHRIS CLAYBROOKS | 6

POSITION: CORNERBACK HT: 5-9 WT: 180 DOB: 7-17-1997 **COLLEGE: MEMPHIS**

HOMETOWN: NASHVILLE, TENN.

ACQ: D7-'20 EXP: 3rd YEAR



@ChrisClaybrooks



@huncho_clay7



• Originally drafted by Jacksonville in the seventh round (223rd overall) in the 2020 draft

2022 (Jaguars)

- 1/1 at HOU: Saw action on defense and special teams and recorded one special teams tackle... Downed Logan Cooke's first punt at Houston's 1 yard line
 12/22 at NYJ: Saw action on special teams
 12/18 vs. DAL: Saw action on special teams

- 12/11 at TEN: Saw action on 14 special teams snaps and recorded one special teams tackle
 12/4 at DET: Saw action on defense and special teams... Recorded one solo tackle and two special teams tackles
- 11/27 vs. BAL: Saw action at cornerback and speical teams and recorded one solo tackle
- 11/13 at K.C.: Saw action on defense and special teams and posted one solo tackle 11/6 vs. L.V.: Saw action on 12 special teams snaps

- 10/30 vs. DEN: Saw action on special teams and recorded one special teams tackle
 10/23 vs. NYG: Saw action on special teams and recorded one special teams tackle
 10/16 at IND: Saw action on special teams and returned three kickoffs for 55 yards
 10/9 vs. HOU: Saw action on 11 special teams snaps and recorded one special teams tackle
- 10/2 at PHI: Saw action on special teams and recorded one special teams tackle 9/25 at LAC: Saw action on 13 special teams snaps
- 9/18 vs. IND: Played 15 snaps on special teams
- 9/11 at WAS: Saw action on special teams

2021 (Jaguars)

- Played in 16 games and had two starts... Recorded 22 total tackles and two passes defensed 1/2 at N.E.: Started at cornerback and led the team with nine total tackles (six solo) and two passes defensed
- 10/10 vs. TEN: Started at cornerback and recorded two solo tackles

2020 (Jaguars)

- Saw action in 13 games as a rookie, starting in four... Tallied 38 tackles (32 solo), and three passes defensed... Also handled kickoff return
 duties, bringing back 12 returns for 289 yards (24.1 avg.)... Placed on injured reserve with a core muscle injury on Nov. 26... Activated
 from injured reserve on Dec. 19
- 10/11 at HOU: Earned his first career start at cornerback and totaled five tackles and two passes defensed
- 11/15 at G.B.: Saw action at cornerback, making one tackle for loss, and on special teams, where he downed two punts inside the Packers'
- 11/22 vs. PIT: Started at cornerback and posted a career-high nine tackles

COLLEGE

- Transferred to Memphis after two seasons of junior college at Fort Scott Community College (2016) and Coahoma Community College
- Moved to defensive back after playing high school and junior college careers on offense
- With the Tigers, played in 21 games and posted 54 tackles and had nine multi-tackle games... Added five passes defensed, two INTs, one forced fumble and 1.0 sack
- Also contributed on special teams, recording 11 kick returns for 338 yards and one TD
 Member of the Tiger 3.0 Club in the fall of 2018

- Member of the varsity squad all four years at McGavock (Nashville, Tenn.) High School
 Started career as a wide receiver and moved to running back
 Named to the 2014 All-City Team as selected by the Metro Nashville Football Coaches Association
- Also played basketball
- Son of Christena and Barry Claybrooks
 Has one son, Chris Claybrooks Jr.

				CHR	IS CI	LAYI	ROO	(S' NF	L REC	GULAR	SEAS	DN D	EFENS	IVE	STAT	ISTI	CS										
							TA	CKLES	3			11	NTERC	EPT	IONS	;		0. F	UME	3			ST			MI:	SC
DATE	TEAM	GP	GS	TK	S	Α	TFL	YDS	SK	YDS	QBH	NO	YDS	LG	TD	PD	FF	FR	TD	YDS	ΤK	S	Α	FF	FR	S	Α
2020	Jaguars	13	4	38	32	6	1	3	0.0	0.0	0	0	0	0	0	3	0	0	0	0	1	1	0	0	0	0	0
2021	Jaguars	16	2	22	13	9	0	0	0.0	0.0	0	0	0	0	0	2	0	0	0	0	7	4	3	0	1	0	0
2022	Jaguars	16	0	3	3	0	0	0	0.0	0.0	0	0	0	0	0	0	0	0	0	0	9	6	3	0	0	0	0
NFL TO	TALS	45	6	63	48	15	1	3	0.0	0.0	0	0	0	0	0	5	0	0	0	0	17	11	6	0	1	0	0



SINGLE-GAME HIGHS: DEFENSIVE

9 at New England Patriots, Jan 02, 2022 9 vs. Pittsburgh Steelers, Nov 22, 2020 **Total Tackles**

Solo Tackles 7 vs. Pittsburgh Steelers, Nov 22, 2020 6 at New England Patriots, Jan 02, 2022

...2 more at 6.

Passes Defensed 2 at New England Patriots, Jan 02, 2022

2 at Houston Texans, Oct 11, 2020

Tackles For Loss 1 at Green Bay Packers, Nov 15, 2020 **Special Teams Tackles**

2 at Detroit Lions, Dec 04, 2022 2 vs. Houston Texans, Oct 09, 2022

...1 more at 2.

Special Teams Fumble Recoveries 1 vs. Atlanta Falcons, Nov 28, 2021

2022 GAME-BY-GAME REGULAR-SEASON STATISTICS (JAGUARS)

						T/	ACKL	ES			IN	TERC	EPT	ONS			0. F	UMB	}			ST			MIS	C		
DATE	OPPONENT	P/S	TK	S	Α	SK	YDS	TFL	YDS	QBH	NO	YDS	LG	TD	PD	FF	FR	TD	YDS	TK	S	Α	FF	FR	S	Α	W/L	SCORE
09/11	at Commanders	Р	0	0	0	0.0	0.0	0	0	0	0	0	0	0	0	0	0	0	0	0	0	0	0	0	0	0	L	22-28
09/18	Colts	Р	0	0	0	0.0	0.0	0	0	0	0	0	0	0	0	0	0	0	0	0	0	0	0	0	0	0	W	24-0
09/25	at Chargers	Р	0	0	0	0.0	0.0	0	0	0	0	0	0	0	0	0	0	0	0	0	0	0	0	0	0	0	W	38-10
10/02	at Eagles	Р	0	0	0	0.0	0.0	0	0	0	0	0	0	0	0	0	0	0	0	1	0	1	0	0	0	0	L	21-29
10/09	Texans	Р	0	0	0	0.0	0.0	0	0	0	0	0	0	0	0	0	0	0	0	2	1	1	0	0	0	0	L	6-13
10/16	at Colts	Р	0	0	0	0.0	0.0	0	0	0	0	0	0	0	0	0	0	0	0	0	0	0	0	0	0	0	L	27-34
10/23	Giants	Р	0	0	0	0.0	0.0	0	0	0	0	0	0	0	0	0	0	0	0	1	0	1	0	0	0	0	L	17-23
10/30	Broncos	Р	0	0	0	0.0	0.0	0	0	0	0	0	0	0	0	0	0	0	0	1	1	0	0	0	0	0	L	17-21
11/06	Raiders	Р	0	0	0	0.0	0.0	0	0	0	0	0	0	0	0	0	0	0	0	0	0	0	0	0	0	0	W	27-20
11/13	at Chiefs	Р	1	1	0	0.0	0.0	0	0	0	0	0	0	0	0	0	0	0	0	0	0	0	0	0	0	0	L	17-27
11/27	Ravens	Р	1	1	0	0.0	0.0	0	0	0	0	0	0	0	0	0	0	0	0	0	0	0	0	0	0	0	W	28-27
12/04	at Lions	Р	1	1	0	0.0	0.0	0	0	0	0	0	0	0	0	0	0	0	0	2	2	0	0	0	0	0	L	14-40
12/11	at Titans	Р	0	0	0	0.0	0.0	0	0	0	0	0	0	0	0	0	0	0	0	1	1	0	0	0	0	0	W	36-22
12/18	Cowboys	Р	0	0	0	0.0	0.0	0	0	0	0	0	0	0	0	0	0	0	0	0	0	0	0	0	0	0	W	40-34+
12/22	at Jets	Р	0	0	0	0.0	0.0	0	0	0	0	0	0	0	0	0	0	0	0	0	0	0	0	0	0	0	W	19-3
01/01	at Texans	Р	0	0	0	0.0	0.0	0	0	0	0	0	0	0	0	0	0	0	0	1	1	0	0	0	0	0	W	31-3
2022 TO	TALS	16-0	3	3	0	0.0	0.0	0	0	0	0	0	0	0	0	0	0	0	0	9	6	3	0	0	0	0	8-8	

^{+ -} Overtime

						TA	CKLE	S			IN	ITERCI	EPΤ	IONS			0. Fl	JMB				SΤ			MIS	C		
DATE	OPPONENT	P/S	TK	S	Α	SK	YDS	TFL	YDS	QBH	NO	YDS	LG	TD	PD	FF	FR	TD	YDS	TK	S	A	FF	FR	S	A	W/L/T	SCORE
09/12	at Texans	Р	1	0	1	0.0	0.0	0	0	0	0	0	0	0	0	0	0	0	0	1	0	1	0	0	0	0	L	21-37
09/19	Broncos	Р	4	2	2	0.0	0.0	0	0	0	0	0	0	0	0	0	0	0	0	0	0	0	0	0	0	0	L	13-23
09/26	Cardinals	Р	4	1	3	0.0	0.0	0	0	0	0	0	0	0	0	0	0	0	0	0	0	0	0	0	0	0	L	19-31
09/30	at Bengals	Р	0	0	0	0.0	0.0	0	0	0	0	0	0	0	0	0	0	0	0	0	0	0	0	0	0	0	L	21-24
10/10	Titans	S	2	2	0	0.0	0.0	0	0	0	0	0	0	0	0	0	0	0	0	0	0	0	0	0	0	0	L	19-37
10/17	Dolphins	Р	0	0	0	0.0	0.0	0	0	0	0	0	0	0	0	0	0	0	0	1	0	1	0	0	0	0	W	23-20
10/31	at Seahawks											IN	IAC1	ΠVΕ					·					·			L	7-31
11/07	Bills	Р	0	0	0	0.0	0.0	0	0	0	0	0	0	0	0	0	0	0	0	0	0	0	0	0	0	0	W	9-6
11/14	at Colts	Р	0	0	0	0.0	0.0	0	0	0	0	0	0	0	0	0	0	0	0	0	0	0	0	0	0	0	L	17-23
11/21	49ers	Р	0	0	0	0.0	0.0	0	0	0	0	0	0	0	0	0	0	0	0	0	0	0	0	0	0	0	L	10-30
11/28	Falcons	Р	0	0	0	0.0	0.0	0	0	0	0	0	0	0	0	0	0	0	0	0	0	0	0	1	0	0	L	14-21
12/05	at Rams	Р	2	2	0	0.0	0.0	0	0	0	0	0	0	0	0	0	0	0	0	1	1	0	0	0	0	0	L	7-37
12/12	at Titans	Р	0	0	0	0.0	0.0	0	0	0	0	0	0	0	0	0	0	0	0	1	1	0	0	0	0	0	L	0-20
12/19	Texans	Р	0	0	0	0.0	0.0	0	0	0	0	0	0	0	0	0	0	0	0	0	0	0	0	0	0	0	L	16-30
12/26	at Jets	Р	0	0	0	0.0	0.0	0	0	0	0	0	0	0	0	0	0	0	0	2	1	1	0	0	0	0	L	21-26
01/02	at Patriots	S	9	6	3	0.0	0.0	0	0	0	0	0	0	0	2	0	0	0	0	0	0	0	0	0	0	0	L	10-50
01/09	Colts	Р	0	0	0	0.0	0.0	0	0	0	0	0	0	0	0	0	0	0	0	1	1	0	0	0	0	0	W	26-11
2021 TO	TALS	16-2	22	13	9	0.0	0.0	0	0	0	0	0	0	0	2	0	0	0	0	7	4	3	0	1	0	0	3-14	



SNOOP CONNER 24

POSITION: RUNNING BACK HT: 5-10 | WT: 222 | DOB: 8-1-2000 **COLLEGE: MISSISSIPPI** HOMETOWN: HATTIESBURG, MISS. ACQ: D5-'22 EXP: R



KEY TRANSACTIONS

• Originally drafted by Jacksonville in the fifth round (154th overall) in the 2022 draft

2022 (Jaguars)

- 1/1 at HOU: Saw action at running back and rushed for 17 yards on 5 attempts... Scored his first career touchdown on a 3-yard rush
 12/22 at NYJ: Saw action at running back and rushed for 5 yards on two attempts
 12/18 vs. DAL: Saw action at running back and rushed for 3 yards on one attempt
 12/11 at TEN: Did not play

- 12/4 at DET: Saw action at running back and rushed for 6 yards on one attempt
- 11/27 vs. BAL: Saw action at running back and rushed for 11 yards on three attempts
- 11/13 at K.C.: Did not play 11/6 vs. L.V.: Saw action at running back
- 10/30 vs. DEN: Saw action at running back
- 10/23 vs. NYG: Inactive 10/16 at IND: Inactive

- 10/9 vs. HOU: Inactive 10/2 at PHI: Inactive
- 9/25 at LAC: Inactive
- 9/18 vs. IND: Inactive
- 9/11 at WAS: Inactive

COLLEGE

- Finished his junior season with 647 rushing yards on 130 attempts... Ranked third in the SEC and No. 24 nationally with 13 rushing touchdowns... His 13 rushing TDs rank fifth all-time by a Rebel during a single season... Also hauled in 14 catches for 82 yards during the
- Appeared in all 10 games during his sophomore campaign, including one start at running back... Finished third on the team with 93 carries
- for 421 yards and eight touchdowns
 Played in 12 games as a true freshman... Carried the ball 81 times for 512 yards and five touchdowns... Averaged 6.3 yards per carry with a long of 84 yards

PERSONAL

- Son of JD Conner and Michelle Cole
- Full name is Jarod Devon Conner
- Integrated marketing communications major
- Has a french bulldog named Cali and a pocket bully named Chino

			SNOC	OP CONNER'	S NFL REGUL	AR SEASON	RUSHING/I	RECEIVING	STATISTICS				
					RU	SHING				REC	EIVING		
DATE	TEAM	GP	GS	NO.	YDS.	AVG.	LG	TD	NO.	YDS.	AVG.	LG	TD
2022	Jaguars	7	0	12	42	3.5	8	1	0	0	0.0	0	0
NFL TO	TALS	7	0	12	42	3.5	8	1	0	0	0.0	0	0

			SNOOP	CONNER'S N	FL REGULAF	R SEASON F	RETURN STAT	TISTICS				
			KICKOFF	RETURNS					PUNT RETU	RNS		
DATE	TEAM	RET.	YDS.	AVG.	LG	TD	NO.	FC	YDS.	AVG.	LG	TD
2022	Jaguars	0	0	0.0	0	0	0	0	0	0.0	0	0
NFL TO	TALS	0	0	0.0	0	0	0	0	0	0.0	0	0

SINGLE-GAME HIGHS: RUSHING/RECEIVING

Rush Attempts 5 at Houston Texans, Jan 01, 2023 All-Purpose Yards 17 at Houston Texans, Jan 01, 2023

3 vs. Baltimore Ravens, Nov 27, 2022 11 vs. Baltimore Ravens, Nov 27, 2022 **Rushing Yards** 17 at Houston Texans, Jan 01, 2023 Most TDs 1 at Houston Texans, Jan 01, 2023

11 vs. Baltimore Ravens, Nov 27, 2022 Longest Runs 8 at Houston Texans, Jan 01, 2023 6 at Detroit Lions, Dec 04, 2022



				RUS	HING				REC	EIVING				
DATE	OPPONENT	P/S	NO.	YDS.	AVG.	LG	TD	NO.	YDS.	AVG.	LG	TD	W/L	SCORE
09/11	at Commanders						INACTIV	Έ					L	22-28
09/18	Colts						INACTIV	Έ					W	24-0
09/25	at Chargers						INACTIV	Έ					W	38-10
10/02	at Eagles						INACTIV	Έ					L	21-29
10/09	Texans						INACTIV	Έ					L	6-13
10/16	at Colts						INACTIV	Έ					L	27-34
10/23	Giants						INACTIV	Έ					L	17-23
10/30	Broncos	Р	0	0	0.0	0	0	0	0	0.0	0	0	L	17-21
11/06	Raiders	Р	0	0	0.0	0	0	0	0	0.0	0	0	W	27-20
11/13	at Chiefs					DID NOT	PLAY (NO	N-INJURY)				L	17-27
11/27	Ravens	Р	3	11	3.7	5	0	0	0	0.0	0	0	W	28-27
12/04	at Lions	Р	1	6	6.0	6	0	0	0	0.0	0	0	L	14-40
12/11	at Titans					DID NOT	PLAY (NO	N-INJURY)				W	36-22
12/18	Cowboys	Р	1	3	3.0	3	0	0	0	0.0	0	0	W	40-34+
12/22	at Jets	Р	2	5	2.5	3	0	0	0	0.0	0	0	W	19-3
01/01	at Texans	Р	5	17	3.4	8	1	0	0	0.0	0	0	W	31-3
2022 TO	DTALS	7-0	12	42	3.5	8	1	0	0	0.0	0	0	8-8	

^{+ -} Overtime



LOGAN COOKE 9

POSITION: PUNTER HT: 6-5 WT: 230 DOB: 7-28-1995 **COLLEGE: MISSISSIPPI STATE** HOMETOWN: DARBUN, MISS. ACQ: D7B-'18



@LoganCooke2



@logancooke9



KEY TRANSACTIONS

• Originally drafted by Jacksonville in the seventh round (147th overall) of the 2018 draft

EXP: 5th YEAR

 Since net punting average began being tracked in 1976, Cooke's career 43.1 net punting average is the highest in NFL history (min. 250 punts).

2022 (Jaguars)

Was voted a captain for the 2022 season

1/1 at HOU: Punted five times for 217 yards with a long of 57... Four punts were downed inside the 20... One punt was downed at the one 1/1 at HOU: Punted five times for 217 yards with a long of 57... Four punts were downed inside the 20... One punt was downed at the one yard line by CB Chris Claybrooks
12/22 at NYJ: Punted twice for 64 yards... Both punts were downed inside the 20
12/18 vs. DAL: Punted three times for 160 yards with a long of 61
12/11 at TEN: Punted three times for 133 yards with a long of 49... One punt was downed inside the 20
12/4 at DET: Punted three times for 137 yards with a long of 54... One punt was downed inside the 20
11/27 vs. BAL: Punted three times for 206 yards with a long of 70 yards, a season high. This is his second-longest career punt... One punt

was downed inside the 20... Recorded a career high gross punting average (68.7) and net punting average (55.3) 11/13 at K.C.: Punted six times for 281 yards with a long of 63 yards... Two punts were downed inside the 20 including one punt inside the

10-yard line
11/6 vs. L.V.: Punted six times for 281 yards with a long of 60 yards
10-yard line
11/6 vs. L.V.: Punted three times for 163 yards with a long of 60 yards
10/30 vs. DEN: Punted six times for a total of 287 yards with a long of 63 yards... Four punts were downed inside the 20
10/23 vs. NYG: Punted twice for 106 yards with a long of 57 yards
10/16 at IND: Punted three times for a total of 151 yards with a long of 61 yards... One punt was downed inside the 20
10/9 vs. HOU: Punted three times for a total of 159 yards with a long of 62 yards... One punt was downed inside the 20
10/2 at PHI: Punted three times for 160 yards with a long of 61 yards... Cooke's net average of 52.7 was the best in the NFL in Week 4
9/25 at I AC: Punted one time for 56 yards. His lone punt was downed inside the 20

9/25 at LAC: Punted one time for 56 yards... His lone punt was downed inside the 20

9/18 vs. IND: Punted for 228 yards on five punts, the longest being 55 yards, with one punt downed inside the 20
 9/11 at WAS: Punted three times for 150 yards with the longest being 61 yards, with one punt downed inside the 20

2021 (Jaguars)

- Handled the punting duties in 15 games and punted 64 times for a net average of 43.6 and a gross average of 47.3... He also placed 28
- punts inside the 20

 12/5 at LAR: Punted five times for 247 yards placing all five of his punts inside the 20... Cooke's net average of 49.4 was the third-highest in a single game in his career... Had a 68-yard punt downed on the 1-yard line

 11/28 vs. ATL: Punted three times for 130 yards, placing two of his three punts inside the 20... Cooke became the fourth punter in franchise history to down at least 100 punts inside the 20

 2/12 at LOUE Punted six times for 297 yards. Cooke's net punting average of 46.7 was the best among all punters in the NFL in Week 1

• 9/12 at HOU: Punted six times for 297 yards... Cooke's net punting average of 46.7 was the best among all punters in the NFL in Week 1

Handled the team's punting duties in 14 games, punting 56 times for a gross punting average of 47.7, the second-highest season average
in franchise history... His 43.4 net punting average was the third-highest in the AFC and is also the second-highest season average in

- franchise history

 9/24 vs. MIA: Punted three times for 157 yards, including a 63-yard punt

 10/11 at HOU: Punted three times for 143 yards (44.7 net avg.) which were all downed inside the 20

 11/22 vs. PIT: Punted six times for 324 yards (54.0 gross avg. and 47.5 net avg.) and placed one punt inside the 20... Had a season-long 67-yard punt

2019 (Jaguars)

Finished the season with career-highs in gross punting average (46.8) and net punting average (44.5)... His 44.5 net punting average led all NFL punters (min. 10 punts) and set a new franchise record... Completed two passes for 16 yards
12/15 at OAK: Punted five times for 248 yards (49.6 gross avg.), including two punts inside the 20 and a season-long punt of 66 yards
12/22 at ATL: Punted five times for 254 yards (50.8 gross avg.), including one downed inside the 20... Completed one pass for 7 yards to S Cody Davis on a fake punt that resulted in a first down in the second quarter

2018 (Jaguars)

• Downed 37 punts inside the 20, a franchise record and the third-most in the NFL... Punted 86 times, placing 43.0 percent of his punts inside the 20, the highest mark by a rookie in franchise history

COLLEGE

- Appeared in 45 career games serving as the primary punter his last three years and the primary kickoff specialist as a senior and freshman

Averaged 41.7 yards per punt during his career, which ranked seventh in school history Thirty Five of his 150 punts traveled more than 50 yards, and 60 were pinned inside the 20

Married the former Mary Menger Jones in February 2020, the couple has one son named Cooper born in 2021



Attended Columbia (Miss.) Academy

 All-state punter tallied 24 punts for an average of 44.2 yards in his senior season, while also seeing action at wide receiver and defensive back

Avid hunter and fisherman, who also owns an outdoorsman company that specializes in turkey calls

- Involved with the Catch-A-Dream Foundation, which takes children with life-threatening illnesses on hunting and fishing adventures of a lifetime
- After he and wife learned of the limitations Kenyans have to clean water, they partnered with Zoe Ministries in the summer of 2021 to help fund the drilling of a water well in a remote village on the Kenya-Uganda border

				LOGAN CO	OKE'S NFL	REGULAR SE	ASON PUNT	ING STATISTIC	S				
DATE	TEAM	GP	NO.	YDS.	AVG.	OPP. RET.	YDS.	NET YDS.	AVG.	ТВ	IN20	LG	вк
2018	Jaguars	16	86	3,872	45.0	36	184	3,548	41.3	7	37	72	0
2019	Jaguars	16	75	3,507	46.8	24	127	3,340	44.5	2	25	66	0
2020	Jaguars	14	56	2,669	47.7	21	148	2,421	43.2	5	19	67	0
2021	Jaguars	15	64	3,026	47.3	21	173	2,833	43.6	1	28	68	1
2022	Jaguars	16	54	2,658	49.2	28	201	2,337	43.3	6	20	70	0
NFL TO	TALS	77	335	15,732	47.0	130	833	14,479	43.1	21	129	72	1

SINGLE-GAME HIGHS: PUNTER


Punts 9 at Houston Texans, Dec 30, 2018 Inside the 20 5 at Los Angeles Rams, Dec 05, 2021 9 vs. Pittsburgh Steelers, Nov 18, 2018 5 at Indianapolis Colts, Nov 14, 2021 449 at Houston Texans, Dec 30, 2018 1 at Atlanta Falcons, Dec 22, 2019 **Gross Punting Yards** Pass Attempts 415 vs. Pittsburgh Steelers, Nov 18, 2018 1 vs. Los Angeles Chargers, Dec 08, 2019 68.7 vs. Baltimore Ravens, Nov 27, 2022 **Gross Punting Avg** ...1 more at 1. 59.0 at New York Jets, Dec 26, 2021 1 at Atlanta Falcons, Dec 22, 2019 **Pass Completions** ...1 more at 59.0. 1 vs. Los Angeles Chargers, Dec 08, 2019 **Net Punting Yards** 393 at Houston Texans, Dec 30, 2018 ...1 more at 1. 342 vs. Pittsburgh Steelers, Nov 18, 2018 Yards Passing 9 vs. Los Angeles Chargers, Dec 08, 2019 **Net Punting Avg** 55.3 vs. Baltimore Ravens, Nov 27, 2022 7 at Atlanta Falcons, Dec 22, 2019 52.7 at Philadelphia Eagles, Oct 02, 2022 Special Teams Tackles 1 vs. Houston Texans, Dec 19, 2021 72 vs. Washington Redskins, Dec 16, 2018 **Longest Punts** 1 vs. Arizona Cardinals, Sep 26, 2021 70 vs. Baltimore Ravens, Nov 27, 2022 ...1 more at 1.

2022 GAME-BY-GAME REGULAR-SEASON STATISTICS (JAGUARS)

						OPP.		NET							
DATE	OPPONENT		NO.	YDS.	AVG.	RET.	YDS.	YDS.	AVG	TB	IN20	LG	BK	W/L	SCORE
09/11	at Commanders	Р	3	150	50.0	2	22	128	42.7	0	1	61	0	L	22-28
09/18	Colts	Р	5	228	45.6	3	19	189	37.8	1	1	55	0	W	24-0
09/25	at Chargers	Р	1	56	56.0	1	6	50	50.0	0	1	56	0	W	38-10
10/02	at Eagles	Р	3	160	53.3	1	2	158	52.7	0	0	61	0	L	21-29
10/09	Texans	Р	3	159	53.0	2	13	146	48.7	0	1	62	0	L	6-13
10/16	at Colts	Р	3	151	50.3	2	19	132	44.0	0	1	61	0	L	27-34
10/23	Giants	Р	2	106	53.0	1	2	104	52.0	0	0	57	0	L	17-23
10/30	Broncos	Р	6	287	47.8	4	22	245	40.8	1	4	63	0	L	17-21
11/06	Raiders	Р	3	163	54.3	3	29	134	44.7	0	0	60	0	W	27-20
11/13	at Chiefs	Р	6	281	46.8	2	11	230	38.3	2	2	63	0	L	17-27
11/27	Ravens	Р	3	206	68.7	0	0	166	55.3	2	1	70	0	W	28-27
12/04	at Lions	Р	3	137	45.7	2	20	117	39.0	0	1	54	0	L	14-40
12/11	at Titans	Р	3	133	44.3	3	4	129	43.0	0	1	49	0	W	36-22
12/18	Cowboys	Р	3	160	53.3	1	16	144	48.0	0	0	61	0	W	40-34+
12/22	at Jets	Р	2	64	32.0	0	0	64	32.0	0	2	38	0	W	19-3
01/01	at Texans	Р	5	217	43.4	1	16	201	40.2	0	4	57	0	W	31-3
2022 TO	TALS	16	54	2,658	49.2	28	201	2,337	43.3	6	20	70	0	8-8	

+ - Overtime

						OPP.		NET							
DATE	OPPONENT		NO.	YDS.	AVG.	RET.	YDS.	YDS.	AVG	ТВ	IN20	LG	BK	W/L	SCORE
09/12	at Texans	Р	6	297	49.5	3	17	280	46.7	0	1	58	0	L	21-37
09/19	Broncos	Р	4	227	56.8	2	29	198	49.5	0	1	64	0	L	13-23
09/26	Cardinals	Р	6	289	48.2	2	27	262	43.7	0	3	56	0	L	19-31
09/30	at Bengals	Р	4	183	45.8	2	9	174	43.5	0	3	57	0	L	21-24
10/10	Titans	Р	2	80	40.0	0	0	80	40.0	0	0	42	0	L	19-37
10/17	Dolphins	Р	4	152	38.0	0	0	152	38.0	0	1	45	0	W	23-20
10/31	at Seahawks	Р	4	195	48.8	1	20	155	38.8	1	0	54	0	L	7-31
11/07	Bills	Р	4	180	45.0	1	0	180	45.0	0	1	53	0	W	9-6
11/14	at Colts	Р	7	332	47.4	1	11	321	40.1	0	5	59	1	L	17-23
11/21	49ers	Р	4	193	48.3	1	1	192	48.0	0	2	52	0	L	10-30
11/28	Falcons	Р	3	130	43.3	1	3	127	42.3	0	2	44	0	L	14-21
12/05	at Rams	Р	5	247	49.4	0	0	247	49.4	0	5	68	0	L	7-37
12/12	at Titans	Р	5	225	45.0	3	13	212	42.4	0	3	54	0	L	0-20
12/19	Texans	Р	5	237	47.4	3	31	206	41.2	0	1	54	0	L	16-30
12/26	at Jets	Р	1	59	59.0	1	12	47	47.0	0	0	59	0	L	21-26
01/02	at Patriots						INJURED I	RESERVE						L	10-50
01/09	Colts						INJURED I	RESERVE						W	26-11
2021 TO	OTALS	15	64	3,026	47.3	21	173	2,833	43.6	1	28	68	1	3-14	



DE'SHAAN DIXON 47

POSITION: OUTSIDE LINEBACKER HT: 6-4 WT: 247 DOB: 12-16-1998 **COLLEGE: NORFOLK STATE** HOMETOWN: CHESAPEAKE, VA.

ACQ: FA-'22 EXP: R



@thenames18



@deshaan_dixon



KEY TRANSACTIONS

• Originally signed by Jacksonville as a rookie free agent on 5/2/22

2022 (Jaguars)

- 1/1 at HOU: Inactive
 12/22 at NYJ: Inactive
 12/18 vs. DAL: Inactive
 12/11 at TEN: Inactive

- 12/4 at DET: Inactive 11/27 vs. BAL: Inactive
- 11/13 at K.C.: Inactive 11/6 vs. L.V.: Inactive

- 10/30 vs. DEN: Saw action on special teams
- 10/23 vs. NYG: Saw action on defense and recorded one tackle and saw action on special teams
- 10/16 at IND: Inactive
- 10/9 vs. HOU: Inactive 10/2 at PHI: Saw action on defense in his regular season NFL debut
- 9/25 at LAC: Inactive 9/18 vs. IND: Inactive
- 9/11 at WAS: Inactive

COLLEGE

- Saw action in eight games as a freshman in 2017... Registered eight tackles, one sack, two pass breakups and a fumble recovery
 Played in all 11 games in his second season with four starts.... Totaled 31 tackles, one for loss, with one pass deflection and three
- quarterback hurries on the year

 Became an All-MEAC third-team selection in his junior season... Led all Spartan defensive linemen with 61 total tackles ... Also posted seven tackles for loss, including 4.5 sacks and a team-leading seven quarterback hurries... Broke up three passes and recovered one
- Appeared in 11 games in 2021 and tallied a career-high 9.0 sacks... Also added 54 total tackles and one forced fumble

PERSONAL


- Majored in sociology
- Finished his senior year of high school with 52 tackles, 18 tackles for loss, nine sacks and 23 quarterback hurries
- Has three dogs named Jackson, Dixon, and Lofton

				DE'	SHA	AN DI	XON'S N	IFL RE	GULAF	R SEAS	ON D	EFENS	IVE	STAT	ISTIC	S										
	TACKLES INTERCEPTIONS O. FUMB ST MISC DATE TEAM GP GS TK S A TFL YDS SK YDS QBH NO YDS LG TD PD FF FR TD YDS TK S A FF FR S A																									
DATE	TEAM	GP	GS	TK	S	A TI	L YDS	SK	YDS	QBH	МО	YDS	LG	TD	PD	FF	FR	TD	YDS	TK	S	Α	FF	FR	S	Α
2022	Jaguars	3	0	1	0	1	0 0	0.0	0.0	0	0	0	0	0	0	0	0	0	0	0	0	0	0	0	0	0
NFL TO	TALS	3	0	1	0	1	0 0	0.0	0.0	0	0	0	0	0	0	0	0	0	0	0	0	0	0	0	0	0



					T/	ACKLE	S			IN.	TERCE	PTI0	NS		0.	FUN	4B			Sī			MIS	C		
DATE	OPPONENT	P/S	TK :	S A	SK	YDS	TFL	YDS	QBH	ИО	YDS	LG T	D PI	D F	FF	R T	D YE	S	ΓK :	S A	FF	FR	S	Α	W/L	SCORE
09/11	at Commanders										IN	IACTI	VE												L	22-28
09/18	Colts										IN	IACTI	VE												W	24-0
09/25	at Chargers										IN	IACTI	VE												W	38-10
10/02	at Eagles	Р	0	0 0	0.0	0.0	0	0	0	0	0	0	0	0	0	0	0	0	0	0 0	0	0	0	0	L	21-29
10/09	Texans										IN	IACTI	VE												L	6-13
10/16	at Colts										IN	IACTI	VE												L	27-34
10/23	Giants	Р	1	0 1	0.0	0.0	0	0	0	0	0	0	0	0	0	0	0	0	0	0 0	0	0	0	0	L	17-23
10/30	Broncos	Р	0	0 0	0.0	0.0	0	0	0	0	0	0	0	0	0	0	0	0	0	0 0	0	0	0	0	L	17-21
11/06	Raiders										IN	IACTI	VE												W	27-20
11/13	at Chiefs										IN	IACTI	VE												L	17-27
11/27	Ravens										IN	IACTI	VE												W	28-27
12/04	at Lions										IN	IACTI	VE												L	14-40
12/11	at Titans										IN	IACTI	VE												W	36-22
12/18	Cowboys										IN	IACTI	VE												W	40-34+
12/22	at Jets										IN	IACTI	VE												W	19-3
01/01	at Texans										IN	IACTI	VE												W	31-3
2022 TO	TALS	3-0	1	0 1	0.0	0.0	0	0	0	0	0	0	0	0	0	0	0	0	0	0 0	0	0	0	0	8-8	

^{+ -} Overtime



EVAN ENGRAM 17

POSITION: TIGHT END HT: 6-3 WT: 240 DOB: 9-2-1994 **COLLEGE: OLE MISS** HOMETOWN: POWDER SPRINGS, GA. ACQ: UFA (NYG)-'22



@eazyengram



@eazyengram





Originally drafted by the New York Giants in the first round (23rd overall) in the 2017 draft
 Signed by Jacksonville as an unrestricted free agent on 3/16/22

EXP: 6th YEAR

PRO

2022 (Jaguars)

- 1/1 at HOU: Started at tight end and caught one pass for 16 yards and rushed for 13 yards on one attempt... Set a new single-season franchise record for receiving yards by a tight end, surpassing TE Kyle Brady's 729 yards in 2000
 12/22 at NYJ: Started at tight end and caught seven passes for 113 yards... Broke Jaguars single-season record for receptions by a tight
- 12/18 vs. DAL: Started at tight end and caught eight passes for 62 yards
- 12/11 at TEN: Started at tight end and caught 11 passes for a career high 162 yards and 2 touchdowns... Set a career high in receiving yards in a game... First multi-TD game of his career 12/4 at DET: Started at tight end and caught five passes for 30 yards and one touchdown
- 11/27 vs. BAL: Started at tight end and caught one pass for four yards

- 11/13 at K.C.: Saw action at tight end and caught three passes for 14 yards
 11/6 vs. L.V.: Saw action at tight end and caught one pass for 8 yards
 10/30 vs. DEN: Started at tight end and caught four passes for a team-high 55 yards and one touchdown marking his first touchdown as a Jaguar
 10/23 vs. NYG: Started at tight end and caught four passes for 67 yards
 10/16 at IND: Started at tight end and surpassed 3,000 receiving yards for his career, catching five passes for 40 yards
 10/9 vs. HOU: Was named the Jaguars honorary sixth captain... Started at tight end and caught six passes for 69 yards

- 10/2 at PHI: Recorded one reception for 16 yards
- 9/25 at LAC: Started at tight end and recorded one reception for 9 yards
- 9/18 vs. IND: Recorded a team-high seven receptions for 46 yards
- 9/11 at WAS: Recorded four receptions for 28 yards

2021 (Giants)

- Appeared in 15 games and posted 46 catches for 408 yards and three TDs
- 11/7 vs L.V.: Recorded three receptions for 38 yards and one TD

2020 (Giants)

- Selected to his first Pro Bowl
 Finished the season with 63 receptions for 654 yards and one TD
 11/8 at WAS: Recorded five receptions for 48 yards and one TD

- Appeared in eight games with six starts and posted 44 receptions for 467 yards and three TDs
- 9/8 at DAL: Caught 11 passes for 116 yards and one TD

2018 (Giants)

- Finished the season with 45 receptions for 577 yards and three TDs
- 12/30 vs. DAL: Recorded five receptions for 81 yards and one TD

2017 (Giants)

- Recorded the fifth most receptions (64) and receiving yards (722) by a rookie in franchise history... He also had the seventh most touchdown receptions (6) by a rookie in franchise history
 12/3 at OAK: Posted seven receptions for 99 yards and one TD

- All-time Ole Miss leader in receptions (162), receiving yards (2,320) and TD catches (15) by a tight end
 First player in school history to earn All-SEC honors four times
- Ended his career as nation's leader among active TEs in career receiving yards
- Among all Rebels, ranks fourth in career receptions, fifth in receiving yards and tied for sixth in TD catches
- Two-year team captain and started in 42 of 45 games played in his Rebel career

PERSONAL

- Sister, Mackenzie, played basketball at Georgia and was named Second Team All-SEC in her senior season (2017-18)
- Son of Michelle Zélina and Derrick Engram
- Made U.M.A.A. Honor Roll for Fall 2014
- Integrated marketing communications major
- Favorite musical artist is Drake
 In June of 2022, traveled to England to participate in An Evening With Jaguars Stars, an event hosted by Sky Sports' Neil Reynolds, as a player panelist in London and Manchester



			EVAN	ENGRAM'S	NFL REGULA	R SEASON RI	USHING/RE	CEIVING S	TATISTICS				
					REC	EIVING				RU:	SHING		
DATE	TEAM	GP	GS	NO.	YDS.	AVG.	LG	TD	NO.	YDS.	AVG.	LG	TD
2017	Giants	15	11	64	722	11.3	35	6	1	14	14.0	14	0
2018	Giants	11	8	45	577	12.8	54	3	3	36	12.0	14	0
2019	Giants	8	6	44	467	10.6	75t	3	3	7	2.3	5	0
2020	Giants	16	14	63	654	10.4	53	1	6	26	4.3	9	1
2021	Giants	15	12	46	408	8.9	30t	3	1	-3	-3.0	-3	0
2022	Jaguars	16	13	69	739	10.7	36	4	2	13	6.5	13	0
NFL TO	TALS	81	64	331	3,567	10.8	75T	20	16	93	5.8	14	1

SINGLE-GAME HIGHS: RUSHING/RECEIVING

Rush Attempts Receiving Average 2 at Philadelphia Eagles, Oct 22, 2020 25.7 at Washington Redskins, Dec 09, 2018 2 at Dallas Cowboys, Oct 11, 2020 21.5 at Cincinnati Bengals, Nov 29, 2020 ...2 more at 2. **Longest Receptions** 75t at Tampa Bay Buccaneers, Sep 22, 2019 **Rushing Yards** 26 at Indianapolis Colts, Dec 23, 2018 54 vs. Tampa Bay Buccaneers, Nov 18, 2018 14 vs. Philadelphia Eagles, Dec 17, 2017 2 at Tennessee Titans, Dec 11, 2022 **Receiving TDs** 14 at Indianapolis Colts, Dec 23, 2018 1 at Detroit Lions, Dec 04, 2022 **Longest Runs** 14 vs. Philadelphia Eagles, Dec 17, 2017 ...17 more at 1. **Rushing TDs** 1 at Dallas Cowboys, Oct 11, 2020 All-Purpose Yards 162 at Tennessee Titans, Dec 11, 2022 129 at Cincinnati Bengals, Nov 29, 2020 Receptions 11 at Tennessee Titans, Dec 11, 2022 **Most TDs** 11 at Dallas Cowboys, Sep 08, 2019 2 at Tennessee Titans, Dec 11, 2022 **Receiving Yards** 162 at Tennessee Titans, Dec 11, 2022 1 at Detroit Lions, Dec 04, 2022 129 at Cincinnati Bengals, Nov 29, 2020 ...18 more at 1. Miscellaneous Tackles 1 at Dallas Cowboys, Oct 10, 2021

1 at Dallas Cowboys, Oct 10, 2021 1 at Los Angeles Rams, Oct 04, 2020 ...3 more at 1.

100-YARD RECEIVING GAMES (5): REGULAR SEASON

DATE	TEAM	NO.	YDS.	AVG.	LG	TD
09/08/19	at Cowboys	11	116	10.5	22	1
09/22/19	at Buccaneers	6	113	18.8	75t	1
11/29/20	at Bengals	6	129	21.5	53	0
12/11/22	at Titans	11	162	14.7	25	2
12/22/22	at Jets	7	113	16.1	36	0

				REC	EIVING				RU:	SHING				
DATE	OPPONENT	P/S	NO.	YDS.	AVG.	LG	TD	NO.	YDS.	AVG.	LG	TD	W/L	SCORE
09/11	at Commanders	S	4	28	7.0	11	0	0	0	0.0	0	0	L	22-28
09/18	Colts	S	7	46	6.6	12	0	0	0	0.0	0	0	W	24-0
09/25	at Chargers	S	1	9	9.0	9	0	1	0	0.0	0	0	W	38-10
10/02	at Eagles	Р	1	16	16.0	16	0	0	0	0.0	0	0	L	21-29
10/09	Texans	S	6	69	11.5	28	0	0	0	0.0	0	0	L	6-13
10/16	at Colts	S	5	40	8.0	16	0	0	0	0.0	0	0	L	27-34
10/23	Giants	S	4	67	16.8	28	0	0	0	0.0	0	0	L	17-23
10/30	Broncos	S	4	55	13.8	22t	1	0	0	0.0	0	0	L	17-21
11/06	Raiders	Р	1	8	8.0	8	0	0	0	0.0	0	0	W	27-20
11/13	at Chiefs	Р	3	14	4.7	7	0	0	0	0.0	0	0	L	17-27
11/27	Ravens	S	1	4	4.0	4	0	0	0	0.0	0	0	W	28-27
12/04	at Lions	S	5	30	6.0	7	1	0	0	0.0	0	0	L	14-40
12/11	at Titans	S	11	162	14.7	25	2	0	0	0.0	0	0	W	36-22
12/18	Cowboys	S	8	62	7.8	13	0	0	0	0.0	0	0	W	40-34+
12/22	at Jets	S	7	113	16.1	36	0	0	0	0.0	0	0	W	19-3
01/01	at Texans	S	1	16	16.0	16	0	1	13	13.0	13	0	W	31-3
2022 TO	DTALS	16-13	69	739	10.7	36	4	2	13	6.5	13	0	8-8	

^{+ -} Overtime



			RUS	SHING										
DATE	OPPONENT	P/S	NO.	YDS.	AVG.	LG	TD	NO.	YDS.	AVG.	LG	TD	W/L	SCORE
09/12	Broncos					ON	INACTIVE	LIST					L	13-27
09/16	at Football Team						INACTIV	E					L	29-30
09/26	Falcons	S	2	21	10.5	13	0	0	0	0.0	0	0	L	14-17
10/03	at Saints	Р	5	27	5.4	8	0	1	-3	-3.0	-3	0	W	27-21+
10/10	at Cowboys	S	4	55	13.8	18	0	0	0	0.0	0	0	L	20-44
10/17	Rams	S	3	24	8.0	11	0	0	0	0.0	0	0	L	11-38
10/24	Panthers	S	6	44	7.3	18	0	0	0	0.0	0	0	W	25-3
11/01	at Chiefs	S	3	15	5.0	7	1	0	0	0.0	0	0	L	17-20
11/07	Raiders	S	3	38	12.7	30t	1	0	0	0.0	0	0	W	23-16
11/22	at Buccaneers	S	2	12	6.0	9	0	0	0	0.0	0	0	L	10-30
11/28	Eagles	S	3	37	12.3	20	0	0	0	0.0	0	0	W	13-7
12/05	at Dolphins	S	4	61	15.3	18	0	0	0	0.0	0	0	L	9-20
12/12	at Chargers	S	1	8	8.0	8	0	0	0	0.0	0	0	L	21-37
12/19	Cowboys	Р	4	33	8.3	15	0	0	0	0.0	0	0	L	6-21
12/26	at Eagles	Р	4	17	4.3	9t	1	0	0	0.0	0	0	L	10-34
01/02	at Bears	S	1	12	12.0	12	0	0	0	0.0	0	0	L	3-29
01/09	Football Team	S	1	4	4.0	4	0	0	0	0.0	0	0	L	7-22
2021 TO		15-12	46	408	8.9	30T	3	1	-3	-3.0	-3	0	4-13	

^{+ -} Overtime



TRAVIS ETIENNE JR. | 1

POSITION: RUNNING BACK HT: 5-10 WT: 215 DOB: 1-26-1999 **COLLEGE: CLEMSON** HOMETOWN: JENNINGS, LA.

ACQ: D1-'21 **EXP: 2nd YEAR**



@swaggy_t1



@t.etiennejr



• Originally drafted by Jacksonville in the first round (25th overall) in the 2021 draft

2022 (Jaguars)

- 1/1 at HOU: Started at running back and rushed for 108 yards on nine attempts, including a 62-yard rushing touchdown... Caught three passes for 32 yards
 12/22 at NYJ: Started at running back and rushed for 83 yards on 22 attempts... Became fourth player in franchise history to rush for
- 1,000 yards in his first 15 games
- 12/18 vs. DAL: Started at running back and rushed for 103 yards on 19 attempts marking his fourth 100-yard rushing game this season... Caught two passes for 24 yards
- 12/11 at TEN: Started at running back and rushed for 32 yards on 17 attempts 12/4 at DET: Started at running back and rushed for 54 yards on 13 attempts
- 11/27 vs. BAL: Started at running back and rushed for three yards on two attempts before leaving the game early due to a foot injury
- 11/13 at K.C.: Started at running back and rushed for 45 yards on 11 attempts... Caught three passes for 28 yards 11/6 vs. L.V.: Started at running back and rushed for 109 yards and two touchdowns on 28 attempts... Caught two passes for 17 yards... Etienne joined Fred Taylor (twice) as the only players in team history to record three consecutive games with at least 100 rushing yards and one TD
- 10/30 vs. DEN: Started at running back and rushed for a career-high 156 yards and one touchdown on 24 attempts 10/23 vs. NYG: Started at running back and rushed for 114 yards on 14 carries and one touchdown and caught one pass for five yards... Etienne Jr. also recorded a two-point conversion, which marked the first time the Jaguars scored eight points on their opening drive in franchise history (courtesy of Elias Sports)
- 10/16 at IND: Started at running back and rushed for a career-high 86 yards on 10 carries (8.6 yards per carry) and caught two passes for yards, totaling 108 scrimmage yards
- 10/9 vs. HOU: Rushed for 71 yards on 10 attempts and caught three passes for 43 yards... Totaled 114 scrimmage yards and surpassed 100 scrimmage yards for the first time in his career 10/2 at PHI: Rushed for a team-high 32 yards on eight carries
- 9/25 at LAC: Rushed for 45 yards on 13 attempts and recorded three receptions for 30 yards
- 9/18 vs. IND: In his regular season home debut, rushed for 20 yards on nine attempts and caught three passes for 33 yards
- 9/11 at WAS: Tallied 65 scrimmage yards (47 rushing and 18 receiving), marking the sixth-most of any Jaguars player in their NFL debut

2021 (Jaguars)

Missed the 2021 season with a foot injury suffered on 8/14 against New Orleans

- Rushed 686 times for 4,952 yards with 70 rushing touchdowns and caught 102 passes for 1,155 yards and eight receiving TDs
 NCAA FBS record holder for most career games scoring a touchdown (46 of 55 career games) and is the ACC career record-holder for rushing yards (4,952), total touchdowns (78), rushing touchdowns (70) and points (468)
 Named ACC Offensive Player of the Year in 2018 and 2019

- Finished his career ranked No. 1 in ACC history in both rushing yards (4,952) and rushing touchdowns (70)
 Part of a senior class that helped Clemson to four ACC titles, four College Football Playoff berths, two national championship appearances and a national title, all while becoming the first FBS senior class since 2010 to go undefeated at home

PERSONAL

- Earned degree in sports communication in 2020
- Rushed for 2,459 yards on 211 attempts (11.7 yards per rush), had 35 rushing touchdowns and 39 total touchdowns his senior year at Jennings High in 2016
 His younger brother, Trevor, is a running back at the University of Florida
 College decision came down to Clemson, LSU, Texas A&M and Tennessee

- Has a mini bernedoodle named Uno

			TRAVIS	ETIENNE JR	l'S NFL REGL	ILAR SEASON	RUSHING/	RECEIVIN	G STATISTIC	CS					
	RUSHING RECEIVING														
DATE	TEAM	GP	GS	NO.	YDS.	AVG.	LG	TD	NO.	YDS.	AVG.	LG	TD		
2021	Jaguars	0	0	0	0	0.0	0	0	0	0	0.0	0	0		
2022	Jaguars	16	11	213	1,108	5.2	62t	5	33	299	9.1	30	0		
NFL TO	TALS	16	11	213	1,108	5.2	62T	5	33	299	9.1	30	0		

			TRAVIS E	TIENNE JR.'S	NFL REGUL	.AR SEASO	N RETURN S1	TATISTICS							
	KICKOFF RETURNS PUNT RETURNS PUNT RETURNS TO THE PROPERTY OF T														
DATE	TEAM	RET.	YDS.	AVG.	LG	TD	NO.	FC	YDS.	AVG.	LG	TD			
2021	Jaguars	0	0	0.0	0	0	0	0	0	0.0	0	0			
2022	Jaguars	0	0	0.0	0	0	0	0	0	0.0	0	0			
NFL TO	TALS	0	0	0.0	0	0	0	0	0	0.0	0	0			

SINGLE-GAME HIGHS: RUSHING/RECEIVING

Rush Attempts 28 vs. Las Vegas Raiders, Nov 06, 2022 24 vs. Denver Broncos, Oct 30, 2022

Rushing Yards 156 vs. Denver Broncos, Oct 30, 2022 114 vs. New York Giants, Oct 23, 2022

Rushing Average 12.0 at Houston Texans, Jan 01, 2023 8.6 at Indianapolis Colts, Oct 16, 2022

Longest Runs 62t at Houston Texans, Jan 01, 2023 49 vs. Denver Broncos, Oct 30, 2022

...1 more at 49.

Rushing TDs 2 vs. Las Vegas Raiders, Nov 06, 2022

1 at Houston Texans, Jan 01, 2023

...2 more at 1.

Receptions 3 at Houston Texans, Jan 01, 2023

3 at New York Jets, Dec 22, 2022

...6 more at 3.

Receiving Yards

Receiving Average

Longest Receptions

All-Purpose Yards

Most TDs

43 vs. Houston Texans, Oct 09, 2022 33 vs. Indianapolis Colts, Sep 18, 2022 14.3 vs. Houston Texans, Oct 09, 2022 11.0 vs. Indianapolis Colts, Sep 18, 2022 30 at Houston Texans, Jan 01, 2023 24 at Kansas City Chiefs, Nov 13, 2022 162 vs. Denver Broncos, Oct 30, 2022

140 at Houston Texans, Jan 01, 2023 2 vs. Las Vegas Raiders, Nov 06, 2022 1 at Houston Texans, Jan 01, 2023

...2 more at 1.

100-YARD RUSHING GAMES (5): REGULAR SEASON

DATE	TEAM	ATT.	YDS.	AVG.	LG	TD
10/23/22	GIANTS	14	114	8.1	49	1
10/30/22	BRONCOS	24	156	6.5	49	1
11/06/22	RAIDERS	28	109	3.9	18	2
12/18/22	COWBOYS	19	103	5.4	16	0
01/01/23	at Texans	9	108	12.0	62t	1

2022 GAME-BY-GAME REGULAR-SEASON STATISTICS (JAGUARS)

				RUS	SHING				REC	EIVING				
DATE	OPPONENT	P/S	NO.	YDS.	AVG.	LG	TD	NO.	YDS.	AVG.	LG	TD	W/L	SCORE
09/11	at Commanders	Р	4	47	11.8	27	0	2	18	9.0	23	0	L	22-28
09/18	Colts	Р	9	20	2.2	6	0	3	33	11.0	14	0	W	24-0
09/25	at Chargers	Р	13	45	3.5	9	0	3	30	10.0	16	0	W	38-10
10/02	at Eagles	Р	8	32	4.0	11	0	0	0	0.0	0	0	L	21-29
10/09	Texans	Р	10	71	7.1	30	0	3	43	14.3	20	0	L	6-13
10/16	at Colts	S	10	86	8.6	48	0	2	22	11.0	22	0	L	27-34
10/23	Giants	S	14	114	8.1	49	1	1	5	5.0	5	0	L	17-23
10/30	Broncos	S	24	156	6.5	49	1	3	6	2.0	6	0	L	17-21
11/06	Raiders	S	28	109	3.9	18	2	2	17	8.5	9	0	W	27-20
11/13	at Chiefs	S	11	45	4.1	10	0	3	28	9.3	24	0	L	17-27
11/27	Ravens	S	2	3	1.5	3	0	0	0	0.0	0	0	W	28-27
12/04	at Lions	S	13	54	4.2	13	0	3	12	4.0	13	0	L	14-40
12/11	at Titans	S	17	32	1.9	7	0	0	0	0.0	0	0	W	36-22
12/18	Cowboys	S	19	103	5.4	16	0	2	24	12.0	13	0	W	40-34+
12/22	at Jets	S	22	83	3.8	19	0	3	29	9.7	22	0	W	19-3
01/01	at Texans	S	9	108	12.0	62t	1	3	32	10.7	30	0	W	31-3
2022 TO	OTALS	16-11	213	1,108	5.2	62T	5	33	299	9.1	30	0	8-8	

^{+ -} Overtime

				RU:	SHING				RECI	EIVING				
DATE	OPPONENT	P/S	NO.	YDS.	AVG.	LG	TD	NO.	YDS.	AVG.	LG	TD	W/L	SCORE
09/12	at Texans					INJ	URED RE	SERVE					L	21-37
09/19	Broncos					INJ	URED RE	SERVE					L	13-23
09/26	Cardinals					INJ	URED RE	SERVE					L	19-31
09/30	at Bengals					INJ	URED RE	SERVE					L	21-24
10/10	Titans					INJ	URED RE	SERVE					L	19-37
10/17	Dolphins					INJ	URED RE	SERVE					W	23-20
10/31	at Seahawks					INJ	URED RE	SERVE					L	7-31
11/07	Bills					INJ	URED RE	SERVE					W	9-6
11/14	at Colts					INJ	URED RE	SERVE					L	17-23
11/21	49ers					INJ	URED RE	SERVE					L	10-30
11/28	Falcons					INJ	URED RE	SERVE					L	14-21
12/05	at Rams					INJ	URED RE	SERVE					L	7-37
12/12	at Titans					INJ	URED RE	SERVE					L	0-20
12/19	Texans					INJ	URED RE	SERVE					L	16-30
12/26	at Jets					RES	ERVE/C	OVID-19					L	21-26
01/02	at Patriots					INJ	URED RE	SERVE					L	10-50
01/09	Colts					INJ	URED RE	SERVE					W	26-11
2021 TO	DTALS	0-0	0	0	0.0	0	0	0	0	0.0	0	0	3-14	





LUKE FARRELL | 89

POSITION: TIGHT END

HT: 6-5 WT: 250 DOB: 10-14-1997

COLLEGE: OHIO STATE HOMETOWN: PERRY, OHIO

ACQ: D5-'21 **EXP: 2nd YEAR**



@LukeFarrell89



@lukefarrell89



• Originally selected in the fifth round (145th overall) in the 2021 Draft

2022 (Jaguars)

- 1/1 at HOU: Saw action at tight end and on special teams
- 12/22 at NYJ: Saw action at tight end and on special teams
- 12/18 vs. DAL: Saw action at tight end and on special teams 12/11 at TEN: Saw action at tight end and on special teams
- 12/4 at DET: Saw action at tight end and on special teams... Caught one pass for 3 yards
- 11/27 vs. BAL: Saw action at tight end and on special teams
- 11/13 at K.C.: Saw action at tight end and on special teams
 11/6 vs. L.V.: Saw action at tight end and on special teams... Caught one pass for 15 yards
- 10/30 vs. DEN: Saw action on tight end and on special teams 10/23 vs. NYG: Saw action at tight end and on special teams 10/16 at IND: Saw action at tight end and on special teams

- 10/9 vs. HOU: Saw action at tight end and on special teams
- 10/2 at PHI: Saw action on special teams 9/25 at LAC: Saw action on offense and special teams
- 9/18 vs. IND: Saw action on offense and special teams
- 9/11 at WAS: Saw action on offense and special teams

2021 (Jaguars)

- Finished his rookie campaign with four starts in 15 games played... Compiled seven receptions for 56 yards **9/30 at CIN:** Started at tight end for the first time in his career... Recorded a 7-yard reception
- 9/19 vs DEN: Saw action on offense and special teams in home debut... Recorded a 6-yard catch, his first career reception
- 9/12 at HOU: Appeared on offense and special teams in NFL debut

COLLEGE

- Played in 44 games for the Buckeyes and started 32 times
 Collegiate totals include 34 career receptions for 380 yards, four touchdowns and an 11.2 yards per reception average
 In 2020, caught a touchdown in the College Football Playoff semifinal versus Clemson

PERSONAL

- Farrell was an Associated Press All-State selection as a senior in 2015 after catching 33 passes for 446 yards at Perry High School

- The ninth tight end to be drafted in Jaguars history
 Graduated with his degree in human development and family studies
 Is the son of Kelly and Matt Farrell
 Has an older brother, Nolan, who attended Ohio State, and a sister, Celeste
 His favorite movie is The Big Lebowski

			LUKE	FARRELL'S	NFL REGULA	R SEASON R	USHING/R	ECEIVING S	STATISTICS				
					REC	EIVING				RU:	SHING		
DATE	TEAM	GP	GS	NO.	YDS.	AVG.	LG	TD	NO.	YDS.	AVG.	LG	TD
2021	Jaguars	15	4	7	56	8.0	21	0	0	0	0.0	0	0
2022	Jaguars	16	0	3	29	9.7	15	0	0	0	0.0	0	0
NFL TO	TALS	31	4	10	85	8.5	21	0	0	0	0.0	0	0

			LUKE I	FARRELL'S NF	L REGULAR	SEASON R	ETURN STAT	ISTICS				
			KICKOFF	RETURNS					PUNT RETU	RNS		
DATE	TEAM	RET.	YDS.	AVG.	LG	TD	NO.	FC	YDS.	AVG.	LG	TD
2021	Jaguars	0	0	0.0	0	0	0	0	0	0.0	0	0
2022	Jaguars	0	0	0.0	0	0	0	0	0	0.0	0	0
NFL TO	TALS	0	0	0.0	0	0	0	0	0	0.0	0	0



SINGLE-GAME HIGHS: RECEIVING

1 at New England Patriots, Jan 02, 2022 1 at Seattle Seahawks, Oct 31, 2021 Receptions

...5 more at 1.

21 vs. Miami Dolphins, Oct 17, 2021 **Receiving Yards**

13 vs. Tennessee Titans, Oct 10, 2021

Longest Receptions

21 vs. Miami Dolphins, Oct 17, 2021 15 vs. Las Vegas Raiders, Nov 06, 2022

All-Purpose Yards

21 vs. Miami Dolphins, Oct 17, 2021 13 vs. Tennessee Titans, Oct 10, 2021

2022 GAME-BY-GAME REGULAR-SEASON STATISTICS (JAGUARS)

				REC	EIVING				RUS	SHING				
DATE	OPPONENT	P/S	NO.	YDS.	AVG.	LG	TD	NO.	YDS.	AVG.	LG	TD	W/L	SCORE
09/11	at Commanders	Р	0	0	0.0	0	0	0	0	0.0	0	0	L	22-28
09/18	Colts	Р	0	0	0.0	0	0	0	0	0.0	0	0	W	24-0
09/25	at Chargers	Р	0	0	0.0	0	0	0	0	0.0	0	0	W	38-10
10/02	at Eagles	Р	0	0	0.0	0	0	0	0	0.0	0	0	L	21-29
10/09	Texans	Р	0	0	0.0	0	0	0	0	0.0	0	0	L	6-13
10/16	at Colts	Р	1	11	11.0	11	0	0	0	0.0	0	0	L	27-34
10/23	Giants	Р	0	0	0.0	0	0	0	0	0.0	0	0	L	17-23
10/30	Broncos	Р	0	0	0.0	0	0	0	0	0.0	0	0	L	17-21
11/06	Raiders	Р	1	15	15.0	15	0	0	0	0.0	0	0	W	27-20
11/13	at Chiefs	Р	0	0	0.0	0	0	0	0	0.0	0	0	L	17-27
11/27	Ravens	Р	0	0	0.0	0	0	0	0	0.0	0	0	W	28-27
12/04	at Lions	Р	1	3	3.0	3	0	0	0	0.0	0	0	L	14-40
12/11	at Titans	Р	0	0	0.0	0	0	0	0	0.0	0	0	W	36-22
12/18	Cowboys	Р	0	0	0.0	0	0	0	0	0.0	0	0	W	40-34+
12/22	at Jets	Р	0	0	0.0	0	0	0	0	0.0	0	0	W	19-3
01/01	at Texans	Р	0	0	0.0	0	0	0	0	0.0	0	0	W	31-3
2022 TO	OTALS	16-0	3	29	9.7	15	0	0	0	0.0	0	0	8-8	

^{+ -} Overtime

				REC	EIVING				RUS	SHING				
DATE	OPPONENT	P/S	NO.	YDS.	AVG.	LG	TD	NO.	YDS.	AVG.	LG	TD	W/L	SCORE
09/12	at Texans	Р	0	0	0.0	0	0	0	0	0.0	0	0	L	21-37
09/19	Broncos	Р	1	6	6.0	6	0	0	0	0.0	0	0	L	13-23
09/26	Cardinals	Р	1	-1	-1.0	-1	0	0	0	0.0	0	0	L	19-31
09/30	at Bengals	S	1	7	7.0	7	0	0	0	0.0	0	0	L	21-24
10/10	Titans	Р	1	13	13.0	13	0	0	0	0.0	0	0	L	19-37
10/17	Dolphins	Р	1	21	21.0	21	0	0	0	0.0	0	0	W	23-20
10/31	at Seahawks	Р	1	3	3.0	3	0	0	0	0.0	0	0	L	7-31
11/07	Bills	Р	0	0	0.0	0	0	0	0	0.0	0	0	W	9-6
11/14	at Colts	S	0	0	0.0	0	0	0	0	0.0	0	0	L	17-23
11/21	49ers	Р	0	0	0.0	0	0	0	0	0.0	0	0	L	10-30
11/28	Falcons						INACTIV	Έ					L	14-21
12/05	at Rams	Р	0	0	0.0	0	0	0	0	0.0	0	0	L	7-37
12/12	at Titans	Р	0	0	0.0	0	0	0	0	0.0	0	0	L	0-20
12/19	Texans						INACTIV	Έ					L	16-30
12/26	at Jets	Р	0	0	0.0	0	0	0	0	0.0	0	0	L	21-26
01/02	at Patriots	S	1	7	7.0	7	0	0	0	0.0	0	0	L	10-50
01/09	Colts	S	0	0	0.0	0	0	0	0	0.0	0	0	W	26-11
2021 TO	DTALS	15-4	7	56	8.0	21	0	0	0	0.0	0	0	3-14	



FOLORUNSO FATUKASI | 94

POSITION: DEFENSIVE LINEMAN HT: 6-4 WT: 318 DOB: 3-4-1995 **COLLEGE: CONNECTICUT** HOMETOWN: FAR ROCKAWAY, N.Y. ACQ: UFA (NYJ)-'22 EXP: 5th YEAR



PRO

2022 (Jaguars)

- 1/1 at HOU: Started at defensive end and recorded one QB hit
- 12/22 at NYJ: Inactive (ankle)
- 12/18 vs. DAL: Started at defensive end and recorded one tackle and 0.5 sack
- 12/11 at TEN: Started at defensive end and recorded one solo tackle and 1.0 sack 12/4 at DET: Started at defensive end and recorded two tackles
- 11/27 vs. BAL: Started at defensive end and recorded one solo tackle
- 11/13 at K.C.: Started at defensive end and recorded two solo tackles including one tackle for loss
- 11/6 vs. L.V.: Started at defensive end and recorded three tackles (one solo)
- 10/30 vs. DEN: Started at defensive end and recorded five total tackles (one solo) and one pass defensed
- 10/23 vs. NYG: Saw action on defense and special teams and recorded four solo tackles
- 10/16 at IND: Inactive (quad) 10/9 vs. HOU: Inactive (quad)
- 10/2 at PHI: Named sixth captain for the game... Started on the defensive line and left the game early with a quad injury
- **9/25 at LAC:** Started at defensive tackle
- 9/18 vs. IND: Started on the defensive line and recorded one solo tackle and one pass defensed
- 9/11 at WAS: Started at defensive tackle and recorded three solo tackles and one pass defensed

2021 (Jets)

- Started in 15 games and finished the season with 46 tackles, including five tackles for loss
- Registered a single-season career high with 15 quarterback pressures
- 1/22 vs. TB: Tallied four tackles, including two tackles for loss

2020 (Jets)

- Played in 15 games with eight starts and recorded 42 total tackles, 2.0 sacks, two passes defensed, one fumble recovery and one forced
- fumble
 12/13 at SEA: Recorded two tackles for loss and two quarterback hits

2019 (Jets)

- Saw action in 14 games and tallied 27 total tackles, 1.0 sack and one pass defensed
- 12/22 vs. PIT: Recorded four tackles and 1.0 sack

2018 (Jets)

Saw action in one game

COLLEGE

- In 2016, started all 12 games at defensive tackle... Completed the season with 43 tackles, 2.5 tackles for loss, three sacks, four quarterback hurries and a blocked kick... Set a new career-high with 10 tackles and recorded a sack at ECU (Oct. 29)
- In 2015, named All-American Athletic Conference honorable mention. Also led the team with eight tackles for a loss and was third in sacks
- Played in all 12 games on the defensive line in 2014 and posted 31 tackles, including three tackles for loss

- Selected by his teammates as a defensive captain at the start of the 2021 season
- Recipient of the Dennis Byrd Most Inspirational Player
 2019 Kyle Clifton "Good Guy" Award winner
- A communication sciences major
- His younger brother Olakunle attended Rutgers University and currently plays for the Tampa Bay Buccaneers

			7	OLOR	UNSI	J FA1	UKAS	SI'S NI	L RE	GULAR	SEAS	ON D	EFENS	SIVE	STA	IISII	CS										
							TAC	CKLES				11	ITERC	EPT	IONS	5		0. F	UME	3			ST			MIS	SC
DATE	TEAM	GP	GS	TK	S	Α	TFL	YDS	SK	YDS	QBH	NO	YDS	LG	TD	PD	FF	FR	TD	YDS	TK	S	Α	FF	FR	S	Α
2018	Jets	1	0	0	0	0	0	0	0.0	0.0	0	0	0	0	0	0	0	0	0	0	0	0	0	0	0	0	0
2019	Jets	14	0	27	14	13	7	20	1.0	5.0	3	0	0	0	0	1	0	0	0	0	0	0	0	0	0	0	0
2020	Jets	15	8	42	22	20	6	16	2.0	7.0	5	0	0	0	0	2	1	1	0	2	0	0	0	0	0	0	0
2021	Jets	15	15	45	25	20	5	24	0.0	0.0	5	0	0	0	0	0	0	0	0	0	0	0	0	0	0	0	0
2022	Jaguars	13	12	22	13	9	2	5	1.5	5.5	3	0	0	0	0	3	0	0	0	0	0	0	0	0	0	0	0
NFL TO	TALS	58	35	136	74	62	20	65	4.5	17.5	16	0	0	0	0	6	1	1	0	2	0	0	0	0	0	0	0



SINGLE-GAME HIGHS: DEFENSIVE

Total Tackles 7 vs. New England Patriots, Nov 09, 2020

6 at Los Angeles Chargers, Nov 22, 2020 Solo Tackles 4 vs. Tampa Bay Buccaneers, Jan 02, 2022

4 vs. Tennessee Titans, Oct 03, 2021

...1 more at 4.

1.0 at Tennessee Titans, Dec 11, 2022 1.0 at Seattle Seahawks, Dec 13, 2020 Sacks

...2 more at 1.0.

Passes Defensed 1 vs. Indianapolis Colts, Sep 18, 2022

1 at Washington Commanders, Sep 11, 2022

...3 more at 1.

Forced Fumbles 1 vs. New England Patriots, Nov 09, 2020 1 vs. Cleveland Browns, Dec 27, 2020 **Fumble Recoveries Tackles For Loss** 2 vs. Tampa Bay Buccaneers, Jan 02, 2022 2 at Seattle Seahawks, Dec 13, 2020

...1 more at 2.

Longest Opponent's Fumble Return 2 vs. Cleveland Browns, Dec 27, 2020


2022 GAME-BY-GAME REGULAR-SEASON STATISTICS (JAGUARS)

				TACKLES INTERCEPTIONS											(O. Fl	JMB	}			ST			MIS	C			
DATE	OPPONENT	P/S	TK	S	Α	SK	YDS	TFL	YDS	QBH	NO	YDS	LG	TD	PD	FF	FR	TD	YDS	TK	S	Α	FF	FR	S	Α	W/L	SCORE
09/11	at Commanders	S	3	3	0	0.0	0.0	0	0	0	0	0	0	0	1	0	0	0	0	0	0	0	0	0	0	0	L	22-28
09/18	Colts	S	1	1	0	0.0	0.0	0	0	0	0	0	0	0	1	0	0	0	0	0	0	0	0	0	0	0	W	24-0
09/25	at Chargers	S	0	0	0	0.0	0.0	0	0	0	0	0	0	0	0	0	0	0	0	0	0	0	0	0	0	0	W	38-10
10/02	at Eagles	S	0	0	0	0.0	0.0	0	0	0	0	0	0	0	0	0	0	0	0	0	0	0	0	0	0	0	L	21-29
10/09	Texans											IN	ACT	IVE													L	6-13
10/16	at Colts											IN	ACT	IVE													L	27-34
10/23	Giants	Р	3	3	0	0.0	0.0	0	0	0	0	0	0	0	0	0	0	0	0	0	0	0	0	0	0	0	L	17-23
10/30	Broncos	S	5	1	4	0.0	0.0	0	0	0	0	0	0	0	1	0	0	0	0	0	0	0	0	0	0	0	L	17-21
11/06	Raiders	S	3	1	2	0.0	0.0	0	0	0	0	0	0	0	0	0	0	0	0	0	0	0	0	0	0	0	W	27-20
11/13	at Chiefs	S	2	2	0	0.0	0.0	1	1	0	0	0	0	0	0	0	0	0	0	0	0	0	0	0	0	0	L	17-27
11/27	Ravens	S	1	1	0	0.0	0.0	0	0	0	0	0	0	0	0	0	0	0	0	0	0	0	0	0	0	0	W	28-27
12/04	at Lions	S	2	0	2	0.0	0.0	0	0	0	0	0	0	0	0	0	0	0	0	0	0	0	0	0	0	0	L	14-40
12/11	at Titans	S	1	1	0	1.0	4.0	1	4	1	0	0	0	0	0	0	0	0	0	0	0	0	0	0	0	0	W	36-22
12/18	Cowboys	S	1	0	1	0.5	1.5	0	0	1	0	0	0	0	0	0	0	0	0	0	0	0	0	0	0	0	W	40-34+
12/22	at Jets									·		IN	ACT	IVE										ď			W	19-3
01/01	at Texans	S	0	0	0	0.0	0.0	0	0	1	0	0	0	0	0	0	0	0	0	0	0	0	0	0	0	0	W	31-3
2022 TO	TALS	13-12	22	13	9	1.5	5.5	2	5	3	0	0	0	0	3	0	0	0	0	0	0	0	0	0	0	0	8-8	

^{+ -} Overtime

						TΑ	CKLES	5			IN	ITERC	ΕPΤ	ONS	5		0. F	UME	3		S			М	ISC		
DATE	OPPONENT	P/S	TK	S	Α	SK	YDS	TFL	YDS	QBH	NO	YDS	LG	TD	PD	FF	FR	TD	YDS	ΤK	SA	FF	FR	S	Α	W/L	SCORE
09/12	at Panthers	S	3	2	1	0.0	0.0	0	0	1	0	0	0	0	0	0	0	0	0	0	0 0	0	0	C	0	L	14-19
09/19	Patriots	S	1	0	1	0.0	0.0	0	0	0	0	0	0	0	0	0	0	0	0	0	0 0	0	0	(0	L	6-25
09/26	at Broncos	S	4	1	3	0.0	0.0	0	0	0	0	0	0	0	0	0	0	0	0	0	0 0	0	0	(0	L	0-26
10/03	Titans	S	5	4	1	0.0	0.0	0	0	0	0	0	0	0	0	0	0	0	0	0	0 0	0	0	(0	W	27-24+
10/10	at Falcons	S	4	2	2	0.0	0.0	0	0	1	0	0	0	0	0	0	0	0	0	0	0 0	0	0	(0	L	20-27
10/24	at Patriots	S	2	2	0	0.0	0.0	1	0	1	0	0	0	0	0	0	0	0	0	0	0 0	0	0	(0	L	13-54
10/31	Bengals	S	2	1	1	0.0	0.0	1	0	1	0	0	0	0	0	0	0	0	0	0	0 0	0	0	(0	W	34-31
11/04	at Colts	S	4	3	1	0.0	0.0	0	0	1	0	0	0	0	0	0	0	0	0	0	0 0	0	0	(0	L	30-45
11/14	Bills	S	1	0	1	0.0	0.0	0	0	0	0	0	0	0	0	0	0	0	0	0	0 0	0	0	(0	L	17-45
11/21	Dolphins	S	1	0	1	0.0	0.0	0	0	0	0	0	0	0	0	0	0	0	0	0	0 0	0	0	(0	L	17-24
11/28	at Texans	S	2	1	1	0.0	0.0	0	0	0	0	0	0	0	0	0	0	0	0	0	0 0	0	0	(0	W	21-14
12/05	Eagles	S	5	3	2	0.0	0.0	0	0	0	0	0	0	0	0	0	0	0	0	0	0 0	0	0	(0	L	18-33
12/12	Saints	S	5	1	4	0.0	0.0	1	1	0	0	0	0	0	0	0	0	0	0	0	0 0	0	0	(0	L	9-30
12/19	at Dolphins											DID	TOP	PLA	·Υ											L	24-31
12/26	Jaguars											DID I	TON	PLA	·Υ											W	26-21
01/02	Buccaneers	S	4	4	0	0.0	0.0	2	23	0	0	0	0	0	0	0	0	0	0	0	0 0	0	0	(0	L	24-28
01/09	at Bills	S	2	1	1	0.0	0.0	0	0	0	0	0	0	0	0	0	0	0	0	0	0 0	0	0	(0	L	10-27
2021 TO	TALS	15-15	45	25	20	0.0	0.0	5	24	5	0	0	0	0	0	0	0	0	0	0	0 0	0	0	(0	4-13	,

^{+ -} Overtime



LUKE FORTNER 79

POSITION: OFFENSIVE LINEMAN HT: 6-4 WT: 307 DOB: 5-15-1998 **COLLEGE: KENTUCKY** HOMETOWN: SYLVANIA, OHIO

ACQ: D3-'22 EXP: R



@lukefortner79



@lfort79



• Originally drafted by Jacksonville in the third round (65th overall) in the 2022 draft

2022 (Jaguars)

- 1/1 at HOU: Started at center and played all 63 offensive snaps and five special teams snaps
- 12/22 at NYJ: Started at center and played all 72 offensive snaps and six special teams snaps
 12/18 vs. DAL: Started at center and played all 72 offensive snaps and six special teams snaps
 12/11 at TEN: Started at center and played all 72 offensive snaps and six special teams snaps
 12/14 at DET: Started at center and played all 76 offensive snaps and two special teams snaps
 12/14 at DET: Started at center and played all 56 offensive snaps and two special teams snaps

- 11/27 vs. BAL: Started at center and played all 63 offensive snaps and four special teams snaps

- 11/13 at K.C.: Started at center and played all 64 offensive snaps and five special teams snaps 11/6 vs. L.V.: Started at center and played all 69 offensive snaps and six special teams snaps 10/30 vs. DEN: Started at center and played all 72 offensive snaps and three special teams snaps
- 10/23 vs. NYG: Started at center and played all 71 offensive snaps and three special teams snaps 10/16 at IND: Started at center and played all 63 offensive snaps and three special teams snaps 10/9 vs. HOU: Started at center and played all 75 offensive snaps and two special teams snaps 10/9 at PHI: Started at center and played all 47 offensive snaps and three special teams snaps 10/2 at PHI: Started at center and played all 47 offensive snaps and three special teams snaps

- 9/25 at LAC: Started at center and played all 76 offensive snaps and six special teams snaps
 9/18 vs. IND: Started at center and played all 71 offensive snaps and four special teams snaps
 9/11 at WAS: Started at center and played all 70 offensive snaps and five special teams snaps

- Played in 55 career games with 36 consecutive starts
- Elected as a team captain in his sixth season and finished as a Campbell trophy finalist

- In 2020, started in all 10 games he appeared in
 During his junior season in 2019, started 13 games at right guard
 In 2018 appeared in 11 of 13 games... Blocked for All-SEC and All-American running back, Benny Snell Jr., UK's all-time leading rusher and the first player in school history to rush for 1,000 yards in three straight seasons
 As a redshirt freshman in 2017, saw action in eight games


- Graduated from Kentucky in December of 2019 with a degree in mechanical engineering ... Completed his master's degree requirements in
- Graduated from Kentucky in December of 2019 with a degree in mechanical engineering ... Completed his master's degree requirements in aerospace engineering and officially graduated in May of 2022
 Uncle, Don Svec, played football at Youngstown St.
 Along with other UK engineering students and a team of Toyota Manufacturing engineers, Fortner worked for months to help design, test and manufacture a specially-built push cart vehicle through a project called "Lift Them Up"... The push cart vehicle provided a Kentucky Children's Hospital patient the chance to both accompany the Wildcats on the Cat Walk and attend a game at Kroger Field
 His favorite athlete growing up was Cleveland Browns offensive lineman Joe Thomas

				LUKE FORTNER'S NFL REGULAR SEASON STATISTICS
DATE	TEAM	GP	GS	
2022	Jaguars	16	16	
NFL TO	TALS	16	16	



DATE	OPPONENT	P/S	W/L	SCORE
09/11	at Commanders	S	L	22-28
09/18	Colts	S	W	24-0
09/25	at Chargers	S	W	38-10
10/02	at Eagles	S	L	21-29
10/09	Texans	S	L	6-13
10/16	at Colts	S	L	27-34
10/23	Giants	S	L	17-23
10/30	Broncos	S	L	17-21
11/06	Raiders	S	W	27-20
11/13	at Chiefs	S	L	17-27
11/27	Ravens	S	W	28-27
12/04	at Lions	S	L	14-40
12/11	at Titans	S	W	36-22
12/18	Cowboys	S	W	40-34+
12/22	at Jets	S	W	19-3
01/01	at Texans	S	W	31-3
2022 TO	TALS	16-16	8-8	

^{+ -} Overtime



ADAM GOTSIS | 96

POSITION: DEFENSIVE LINEMAN HT: 6-4 WT: 290 DOB: 9-23-1992 **COLLEGE: GEORGIA TECH** HOMETOWN: MELBOURNE, AUSTRALIA

ACQ: FA-'21 EXP: 6th YEAR



@gotsis96



@adamgotsis



- Originally drafted by Denver in the second round (63rd overall) of the 2016 NFL Draft
 Signed by Jacksonville on 8/2/20
 Re-signed by Jacksonville on 5/4/22

PRO

2022 (Jaguars)

- 1/1 at HOU: Saw action on defense and special teams and recorded two QB hits
 12/22 at NYJ: Saw action on defense and special teams and recorded one solo tackle
 12/18 vs. DAL: Saw action on defense and special teams and recorded one tackle
- 12/11 at TEN: Saw action on defense and special teams and recorded one QB hit... Played his 100th career NFL game
- 12/4 at DET: Saw action on defense and special teams
- 11/27 vs. BAL: Saw action on defense and special teams and recorded one tackle and one special teams tackle
- 11/13 at K.C.: Saw action on defense and special teams... Recorded one tackle and one fumble recovery 11/6 vs. L.V.: Saw action on defense and on 24 special teams snaps
- 10/30 vs. DEN: Inactive
- 10/30 vs. DEN: Mactive
 10/23 vs. NYG: Inactive
 10/16 at IND: Saw action on defense and special teams and recorded two tackles (one solo) including one tackle for loss
 10/9 vs. HOU: Started on the defensive line and recorded one solo tackle and one pass defensed
 10/2 at PHI: Recorded four tackles, including 0.5 sack, two QB hits, and one pass defensed

- 9/25 at LAC: Saw action along the defensive line and recorded one tackle for loss
- 9/18 vs. IND: Recorded two solo tackles, including 1.0 sack... Also had three QB hits
- 9/11 at WAS: Posted one tackle in 24 defensive snaps... Also played seven special teams snaps

2021 (Jaguars)

- Finished the season with three starts in 16 games... Posted 27 total tackles (20 solo), 3.0 sacks, and seven QB hits
- 1/9 vs. IND: Saw action along the defensive line and posted four solo tackles, including 1.0 sack
- 9/19 vs. DEN: Saw action along the defensive line and recorded two total tackles (two solo) including 1.0 sack, and two QB hits

2020 (Jaguars)

- Saw action in all 16 games, starting 13... Totaled 37 tackles (18 solo), four tackles for loss, three passes defensed and one forced fumble
 10/18 vs. DET: Started at defensive end and posted two tackles, including one tackle for loss and one pass defensed
- 12/13 vs. TEN: Made his 40th career start at defensive end, assisting on three tackles and notching one tackle for loss

2019 (Broncos)

Appeared in nine games with three starts before missing the last three contests due to a knee injury

2018 (Broncos)

- Played in all 16 games and registered 38 tackles (25 solo), six passes defensed and 3.0 sacks
 12/15 vs. CLE: Tied a career high with six tackles, including a strip sack and a fourth-down tackle for loss in the fourth quarter

2017 (Broncos)

• Totaled 41 tackles (28 solo), four passes defensed and 2.0 sacks

Tallied 14 tackles (five solo), one pass defensed and one fumble recovery in his rookie season

- Appeared in 48 games (37 starts), totaling 110 tackles (69 solo), 12.5 sacks, two INTs, two fumble recoveries and four blocked kicks
- Named to the All-ACC Second Team by both the media and coaches as a junior

- Attended Kew High School in Abbotsford, Victoria, Australia
 Competed in Australian Rules Football for eight years before playing American Rules Football in the Gridiron Victoria (club league with 13 teams across the state of Victoria) for the Monash Warriors in Melbourne
- Became the highest-drafted Australian-born player in NFL history



				ΑI	JAM G	OTS	IS' N	L REG	GULAI	R SEAS	SON DE	FEN	SIVE S	TAT	ISTIC	S											
							TAC	KLES				П	NTERC	EPT	IONS	;		0. F	UME	3			ST			MI:	SC
DATE	TEAM	GP	GS	TK	S	Α	TFL	YDS	SK	YDS	QBH	Ю	YDS	Ŋ	TD	PD	픾	FR	TD	YDS	TK	S	Α	FF	FR	S	Α
2016	Broncos	16	0	14	5	9	0	0	0.0	0.0	3	0	0	0	0	1	0	1	0	0	0	0	0	0	0	0	0
2017	Broncos	16	13	41	28	13	4	10	2.0	4.0	5	0	0	0	0	4	0	1	0	0	0	0	0	0	0	0	0
2018	Broncos	16	12	38	25	13	4	16	3.0	17.0	7	0	0	0	0	6	2	1	0	0	0	0	0	0	0	0	0
2019	Broncos	9	3	16	11	5	1	2	0.0	0.0	0	0	0	0	0	2	0	0	0	0	0	0	0	0	0	0	0
2020	Jaguars	16	14	37	18	19	4	12	0.0	0.0	3	0	0	0	0	3	1	0	0	0	0	0	0	0	0	0	0
2021	Jaguars	16	3	27	20	7	6	24	3.0	17.0	7	0	0	0	0	0	0	0	0	0	0	0	0	0	0	0	0
2022	Jaguars	14	1	15	7	8	3	11	1.5	5.5	8	0	0	0	0	2	0	0	0	0	1	1	0	0	1	0	0
NFL TO	TALS	103	46	188	114	74	22	75	9.5	43.5	33	0	0	0	0	18	3	3	0	0	1	1	0	0	1	0	0

SINGLE-GAME HIGHS: DEFENSIVE

Total Tackles 6 vs. Cleveland Browns, Dec 15, 2018 6 at Indianapolis Colts, Dec 14, 2017

Solo Tackles 5 vs. Cleveland Browns, Dec 15, 2018

5 vs. Los Angeles Chargers, Sep 11, 2017 1.0 vs. Indianapolis Colts, Sep 18, 2022 1.0 vs. Indianapolis Colts, Jan 09, 2022

...7 more at 1.0.

Passes Defensed 2 vs. Seattle Seahawks, Sep 09, 2018

2 vs. Cincinnati Bengals, Nov 19, 2017 Forced Fumbles 1 at Baltimore Ravens, Dec 20, 2020

1 vs. Cleveland Browns, Dec 15, 2018

...1 more at 1.

Fumble Recoveries 1 at New York Jets, Oct 07, 2018

1 vs. New York Jets, Dec 10, 2017

...1 more at 1. **Tackles For Loss**...1 more at 1.
1 at Indianapolis Colts, Oct 16, 2022

1 at Los Angeles Chargers, Sep 25, 2022 ...20 more at 1.

Special Teams Tackles 1 vs. Baltimore Ravens, Nov 27, 2022 Special Teams Fumble Recoveries 1 at Kansas City Chiefs, Nov 13, 2022

2022 GAME-BY-GAME REGULAR-SEASON STATISTICS (JAGUARS)

				TACKLES TK S A SK YDS TFL YDS							IN	TERC	EPT	IONS			0. Fl	JMB	}			šΤ			MIS	С		
DATE	OPPONENT	P/S	TK	S	Α	SK	YDS	TFL	YDS	QBH	NO	YDS	LG	TD	PD	FF	FR	TD	YDS	TK	S	Α	FF	FR	S	Α	W/L/T	SCORE
09/11	at Commanders	Р	1	1	0	0.0	0.0	0	0	0	0	0	0	0	0	0	0	0	0	0	0	0	0	0	0	0	L	22-28
09/18	Colts	Р	2	2	0	1.0	4.0	1	4	3	0	0	0	0	0	0	0	0	0	0	0	0	0	0	0	0	W	24-0
09/25	at Chargers	Р	1	1	0	0.0	0.0	1	3	0	0	0	0	0	0	0	0	0	0	0	0	0	0	0	0	0	W	38-10
10/02	at Eagles	Р	4	0	4	0.5	1.5	0	0	2	0	0	0	0	1	0	0	0	0	0	0	0	0	0	0	0	L	21-29
10/09	Texans	S	1	1	0	0.0	0.0	0	0	0	0	0	0	0	1	0	0	0	0	0	0	0	0	0	0	0	L	6-13
10/16	at Colts	Р	2	1	1	0.0	0.0	1	4	0	0	0	0	0	0	0	0	0	0	0	0	0	0	0	0	0	L	27-34
10/23	Giants											1	NAC	TIVE													L	17-23
10/30	Broncos											1	NAC	TIVE													L	17-21
11/06	Raiders	Р	0	0	0	0.0	0.0	0	0	0	0	0	0	0	0	0	0	0	0	0	0	0	0	0	0	0	W	27-20
11/13	at Chiefs	Р	1	0	1	0.0	0.0	0	0	0	0	0	0	0	0	0	0	0	0	0	0	0	0	1	0	0	L	17-27
11/27	Ravens	Р	1	0	1	0.0	0.0	0	0	0	0	0	0	0	0	0	0	0	0	1	1	0	0	0	0	0	W	28-27
12/04	at Lions	Р	0	0	0	0.0	0.0	0	0	0	0	0	0	0	0	0	0	0	0	0	0	0	0	0	0	0	L	14-40
12/11	at Titans	Р	0	0	0	0.0	0.0	0	0	1	0	0	0	0	0	0	0	0	0	0	0	0	0	0	0	0	W	36-22
12/18	Cowboys	Р	1	0	1	0.0	0.0	0	0	0	0	0	0	0	0	0	0	0	0	0	0	0	0	0	0	0	W	40-34+
12/22	at Jets	Р	1	1	0	0.0	0.0	0	0	0	0	0	0	0	0	0	0	0	0	0	0	0	0	0	0	0	W	19-3
01/01	at Texans	Р	0	0	0	0.0	0.0	0	0	2	0	0	0	0	0	0	0	0	0	0	0	0	0	0	0	0	W	31-3
2022 TO	DTALS	14-1	15	7	8	1.5	5.5	3	11	8	0	0	0	0	2	0	0	0	0	1	1	0	0	1	0	0	8-8	

^{+ -} Overtime

Sacks

						TACKL	ES			IN	TERC	PΤΙ	ONS			0. Fl	JMB	}		9	T			MIS	С		
DATE	OPPONENT	P/S	TK	S	A SI	YDS	TFL	YDS	QBH	NO	YDS	LG	TD	PD	FF	FR	TD	YDS	TK	S	A F	FI	FR	S	Α	W/L	SCORE
09/12	at Texans										IN	ACT	IVE													L	21-37
09/19	Broncos	Р	2	2	0 1.0	9.0	1	9	2	0	0	0	0	0	0	0	0	0	0	0	0	0	0	0	0	L	13-23
09/26	Cardinals	S	4	2	2 0.0	0.0	1	3	0	0	0	0	0	0	0	0	0	0	0	0	0	0	0	0	0	L	19-31
09/30	at Bengals	S	3	2	1 1.0	6.0	1	6	1	0	0	0	0	0	0	0	0	0	0	0	0	0	0	0	0	L	21-24
10/10	Titans	S	1	1	0.0	0.0	0	0	0	0	0	0	0	0	0	0	0	0	0	0	0	0	0	0	0	L	19-37
10/17	Dolphins	Р	0	0	0.0	0.0	0	0	0	0	0	0	0	0	0	0	0	0	0	0	0	0	0	0	0	W	23-20
10/31	at Seahawks	Р	0	0	0.0	0.0	0	0	0	0	0	0	0	0	0	0	0	0	0	0	0	0	0	0	0	L	7-31
11/07	Bills	Р	0	0	0.0	0.0	0	0	1	0	0	0	0	0	0	0	0	0	0	0	0	0	0	0	0	W	9-6
11/14	at Colts	Р	2	2	0.0	0.0	0	0	1	0	0	0	0	0	0	0	0	0	0	0	0	0	0	0	0	L	17-23
11/21	49ers	Р	0	0	0.0	0.0	0	0	0	0	0	0	0	0	0	0	0	0	0	0	0	0	0	0	0	L	10-30
11/28	Falcons	Р	3	2	1 0.0	0.0	1	2	0	0	0	0	0	0	0	0	0	0	0	0	0	0	0	0	0	L	14-21
12/05	at Rams	Р	2	1	1 0.0	0.0	1	2	0	0	0	0	0	0	0	0	0	0	0	0	0	0	0	0	0	L	7-37
12/12	at Titans	Р	1	0	1 0.0	0.0	0	0	1	0	0	0	0	0	0	0	0	0	0	0	0	0	0	0	0	L	0-20
12/19	Texans	Р	2	2	0.0	0.0	0	0	0	0	0	0	0	0	0	0	0	0	0	0	0	0	0	0	0	L	16-30
12/26	at Jets	Р	1	1	0.0	0.0	0	0	0	0	0	0	0	0	0	0	0	0	0	0	0	0	0	0	0	L	21-26
01/02	at Patriots	Р	2	1	1 0.0	0.0	0	0	0	0	0	0	0	0	0	0	0	0	0	0	0	0	0	0	0	L	10-50
01/09	Colts	Р	4	4	0 1.0	2.0	1	2	1	0	0	0	0	0	0	0	0	0	0	0	0	0	0	0	0	W	26-11
2021 TO	TALS	16-3	27	20	7 3.0	17.0	6	24	7	0	0	0	0	0	0	0	0	0	0	0	0	0	0	0	0	3-14	





DAVON HAMILTON | 52

POSITION: DEFENSIVE TACKLE HT: 6-4 WT: 335 DOB: 2-1-1997 **COLLEGE: OHIO STATE**

HOMETOWN: PICKERINGTON, OHIO

ACQ: D3-'20 EXP: 3rd YEAR





@davonhamilton53



KEY TRANSACTIONS

• Originally drafted by Jacksonville in the third round (73rd overall) of the 2020 draft

2022 (Jaguars)

- 1/1 at HOU: Started at defensive tackle and recorded two tackles (one solo)
- 12/22 at NYJ: Started at defensive tackle and recorded four tackles (two solo) and 1.0 sack
- 12/18 vs. DAL: Started at defensive tackle and recorded four tackles (three solo) and one pass defensed
- 12/11 at TEN: Started at defensive tackle and posted one solo tackle
- 12/4 at DET: Saw action on defense and special teams and posted five tackles and a half-sack
- 11/27 vs. BAL: Saw action on defense and on special teams and recorded three tackles (one solo) including one tackle for loss, 1.0 sack, one forced fumble, and one fumble recovery
- 11/13 at K.C.: Started at defensive tackle and recorded one solo tackle and one QB hit 11/6 vs. L.V.: Started at defensive tackle and recorded three tackles (one solo) including one tackle for loss
- 10/30 vs. DEN: Started at defensive tackle and recorded four total tackles (three solo)
 10/23 vs. NYG: Started at defensive tackle and recorded six tackles (three solo) including one tackle for loss
- 10/16 at IND: Started at defensive tackle and recorded six tackles (two solo) and one QB hit 10/9 vs. HOU: Started at defensive tackle and recorded two tackles (one solo) and one QB hit
- 10/2 at PHI: Started at defensive tackle and recorded five tackles (three solo) 9/25 at LAC: Saw action on the defensive line
- 9/18 vs. IND: Started at defensive tackle and recorded one tackle
- 9/11 at WAS: Started at defensive tackle and recorded two solo tackles including one tackle for loss

2021 (Jaguars)

- Finished the season with 46 total tackles (26 solo) including two tackles for loss and two passes defensed in 16 games (eight starts) 12/19 vs. HOU: Started at defensive tackle and recorded three solo tackles, including one tackle for loss, and one pass defensed
- 10/10 vs. TEN: Started at defensive tackle and tied for a team-high seven total tackles (five solo) and one pass defensed

2020 (Jaguars)

- Saw action in 11 games during his rookie campaign, starting five, and totaled 30 tackles (14 solo), 1.0 sack, one fumble recovery, one pass defense and one tackle for loss... Placed on injured reserve on Dec. 5 with a knee injury **10/4 at CIN:** Saw action at defensive tackle and collected a career-high five tackles
- 10/25 at LAC: Started at defensive end and posted a career-high eight tackles, including one tackle for loss, and two quarterback hits

- Played in 54 games with 17 starts during four seasons in Columbus, accumulating 21 tackles for loss and 7.0 sacks
- Competed at the 2020 Senior Bowl
- Posted 33 reps on the bench press at the 2020 Combine, the most of any defensive lineman

- Named First-Team Associated Press All-State in 2014 after a 67-tackle, 13-tackle-for-loss season while helping Pickerington to an 11-1 record and into the second round of the state playoffs
- Named the Ohio Capital Conference's Ohio Division Player of the Year and Division I Central District Player of the Year as a senior
- Son of Sabrina and Damian Hamilton
- Younger brother, Ty, will be a junior at Ohio State this year
 Has one dog named Charlie

				DAV	ON H	AMI	LTON'	S NFL	REGL	ILAR S	EASO	DEF	ENSIV	E ST	ATIS	TICS	}										
																MIS	SC.										
DATE	TEAM	GP	GS	TK	S	Α	TFL	YDS	SK	YDS	QBH	NO	YDS	LG	TD	PD	FF	FR	TD	YDS	TK	S	Α	FF	FR	S	Α
2020	Jaguars	11	6	30	14	16	2	11	1.0	10.0	5	0	0	0	0	1	0	1	0	0	0	0	0	0	0	0	0
2021	Jaguars	16	8	46	26	20	2	13	1.0	12.0	2	0	0	0	0	2	0	1	0	0	0	0	0	0	0	0	0
2022	Jaguars	16	13	50	24	26	5	10	2.5	7.0	6	0	0	0	0	1	1	1	0	0	0	0	0	0	0	0	0
NFL TO	TALS	43	27	126	64	62	9	34	4.5	29.0	13	0	0	0	0	4	1	3	0	0	0	0	0	0	0	0	0



SINGLE-GAME HIGHS: DEFENSIVE

Total Tackles 8 at Los Angeles Chargers, Oct 25, 2020

7 vs. New York Giants, Oct 23, 2022

...1 more at 7.

Solo Tackles 4 at New England Patriots, Jan 02, 2022

4 vs. Tennessee Titans, Oct 10, 2021

...2 more at 4.

Sacks 1.0 at New York Jets, Dec 22, 2022

1.0 vs. Baltimore Ravens, Nov 27, 2022

...2 more at 1.0.

Passes Defensed 1 vs. Dallas Cowboys, Dec 18, 2022

1 vs. Houston Texans, Dec 19, 2021

...2 more at 1.

Forced Fumbles
Fumble Recoveries

Tackles For Loss

1 vs. Baltimore Ravens, Nov 27, 2022 1 vs. Indianapolis Colts, Jan 09, 2022

1 vs. Houston Texans, Nov 08, 2020 1 at New York Jets, Dec 22, 2022 1 vs. Baltimore Ravens, Nov 27, 2022

...7 more at 1.

2022 GAME-BY-GAME REGULAR-SEASON STATISTICS (JAGUARS)

						TΑ	CKLE	S			I۱	ITERCI	EPT	IONS			0. Fl	UME	}			SΤ			MIS	С		
DATE	OPPONENT	P/S	TK	S	Α	SK	YDS	TFL	YDS	QBH	NO	YDS	LG	TD	PD	FF	FR	TD	YDS	TK	S	Α	FF	FR	S	Α	W/L	SCORE
09/11	at Commanders	S	2	1	1	0.0	0.0	1	1	0	0	0	0	0	0	0	0	0	0	0	0	0	0	0	0	0	L	22-28
09/18	Colts	S	1	1	0	0.0	0.0	0	0	0	0	0	0	0	0	0	0	0	0	0	0	0	0	0	0	0	W	24-0
09/25	at Chargers	Р	0	0	0	0.0	0.0	0	0	0	0	0	0	0	0	0	0	0	0	0	0	0	0	0	0	0	W	38-10
10/02	at Eagles	S	5	3	2	0.0	0.0	0	0	0	0	0	0	0	0	0	0	0	0	0	0	0	0	0	0	0	L	21-29
10/09	Texans	S	2	1	1	0.0	0.0	0	0	1	0	0	0	0	0	0	0	0	0	0	0	0	0	0	0	0	L	6-13
10/16	at Colts	S	6	2	4	0.0	0.0	0	0	1	0	0	0	0	0	0	0	0	0	0	0	0	0	0	0	0	L	27-34
10/23	Giants	S	7	3	4	0.0	0.0	1	1	0	0	0	0	0	0	0	0	0	0	0	0	0	0	0	0	0	L	17-23
10/30	Broncos	S	4	3	1	0.0	0.0	0	0	0	0	0	0	0	0	0	0	0	0	0	0	0	0	0	0	0	L	17-21
11/06	Raiders	S	3	1	2	0.0	0.0	1	2	0	0	0	0	0	0	0	0	0	0	0	0	0	0	0	0	0	W	27-20
11/13	at Chiefs	S	1	1	0	0.0	0.0	0	0	1	0	0	0	0	0	0	0	0	0	0	0	0	0	0	0	0	L	17-27
11/27	Ravens	Р	3	1	2	1.0	1.0	1	1	1	0	0	0	0	0	1	1	0	0	0	0	0	0	0	0	0	W	28-27
12/04	at Lions	Р	5	0	5	0.5	1.0	0	0	1	0	0	0	0	0	0	0	0	0	0	0	0	0	0	0	0	L	14-40
12/11	at Titans	S	1	1	0	0.0	0.0	0	0	0	0	0	0	0	0	0	0	0	0	0	0	0	0	0	0	0	W	36-22
12/18	Cowboys	S	4	3	1	0.0	0.0	0	0	0	0	0	0	0	1	0	0	0	0	0	0	0	0	0	0	0	W	40-34+
12/22	at Jets	S	4	2	2	1.0	5.0	1	5	1	0	0	0	0	0	0	0	0	0	0	0	0	0	0	0	0	W	19-3
01/01	at Texans	S	2	1	1	0.0	0.0	0	0	0	0	0	0	0	0	0	0	0	0	0	0	0	0	0	0	0	W	31-3
2022 TO	TALS	16-13	50	24	26	2.5	7.0	5	10	6	0	0	0	0	1	1	1	0	0	0	0	0	0	0	0	0	8-8	

+ - Overtime

						ΤA	CKLE	S			IN	TERC	EPT	IONS	;		0. F	UMB	}			ìΤ			MIS	C		
DATE	OPPONENT	P/S	TK	S	Α	SK	YDS	TFL	YDS	QBH	NO	YDS	LG	TD	PD	FF	FR	TD	YDS	TK	S	Α	FF	FR	S	Α	W/L	SCORE
09/12	at Texans	S	4	0	4	0.0	0.0	0	0	0	0	0	0	0	0	0	0	0	0	0	0	0	0	0	0	0	L	21-37
09/19	Broncos	Р	5	3	2	0.0	0.0	0	0	0	0	0	0	0	0	0	0	0	0	0	0	0	0	0	0	0	L	13-23
09/26	Cardinals	S	1	0	1	0.0	0.0	0	0	0	0	0	0	0	0	0	0	0	0	0	0	0	0	0	0	0	L	19-31
09/30	at Bengals	Р	3	2	1	0.0	0.0	0	0	0	0	0	0	0	0	0	0	0	0	0	0	0	0	0	0	0	L	21-24
10/10	Titans	S	7	4	3	0.0	0.0	0	0	0	0	0	0	0	1	0	0	0	0	0	0	0	0	0	0	0	L	19-37
10/17	Dolphins	Р	0	0	0	0.0	0.0	0	0	0	0	0	0	0	0	0	0	0	0	0	0	0	0	0	0	0	W	23-20
10/31	at Seahawks	S	1	0	1	0.0	0.0	0	0	0	0	0	0	0	0	0	0	0	0	0	0	0	0	0	0	0	L	7-31
11/07	Bills	Р	1	0	1	0.0	0.0	0	0	0	0	0	0	0	0	0	0	0	0	0	0	0	0	0	0	0	W	9-6
11/14	at Colts	Р	2	2	0	1.0	12.0	1	12	1	0	0	0	0	0	0	0	0	0	0	0	0	0	0	0	0	L	17-23
11/21	49ers	S	2	0	2	0.0	0.0	0	0	0	0	0	0	0	0	0	0	0	0	0	0	0	0	0	0	0	L	10-30
11/28	Falcons	S	0	0	0	0.0	0.0	0	0	1	0	0	0	0	0	0	0	0	0	0	0	0	0	0	0	0	L	14-21
12/05	at Rams											IN	ACT	IVE													L	7-37
12/12	at Titans	Р	4	3	1	0.0	0.0	0	0	0	0	0	0	0	0	0	0	0	0	0	0	0	0	0	0	0	L	0-20
12/19	Texans	S	3	3	0	0.0	0.0	1	1	0	0	0	0	0	1	0	0	0	0	0	0	0	0	0	0	0	L	16-30
12/26	at Jets	S	6	3	3	0.0	0.0	0	0	0	0	0	0	0	0	0	0	0	0	0	0	0	0	0	0	0	L	21-26
01/02	at Patriots	Р	5	4	1	0.0	0.0	0	0	0	0	0	0	0	0	0	0	0	0	0	0	0	0	0	0	0	L	10-50
01/09	Colts	Р	2	2	0	0.0	0.0	0	0	0	0	0	0	0	0	0	1	0	0	0	0	0	0	0	0	0	W	26-11
2021 TO	TALS	16-8	46	26	20	1.0	12.0	2	13	2	0	0	0	0	2	0	1	0	0	0	0	0	0	0	0	0	3-14	



BLAKE HANCE 73

POSITION: OFFENSIVE LINEMAN HT: 6-5 WT: 310 DOB: 1-11-1996 **COLLEGE: NORTHWESTERN** HOMETOWN: JACKSONVILLE, ILL.

ACQ: W (S.F.)-'22 EXP: 3rd YEAR



KEY TRANSACTIONS

- Originally signed by Buffalo as a rookie free agent on 5/9/19
 Signed by Washington on 6/3/19
 Signed to Jacksonville's practice squad on 9/2/19
 Signed by the New York Jets on 9/23/20
 Signed by Cleveland on 1/2/21
 Re-signed by Cleveland on 4/13/22

- Claimed off waivers by San Francisco on 8/31/22
 Claimed off waivers by Jacksonville on 11/1/22

PRO

Jaguars (2022)

- 1/1 at HOU: Saw action on offense and special teams
 12/22 at NYJ: Replaced Brandon Scherff after he briefly left the game with an ankle injury and saw action on special teams
 12/18 vs. DAL: Saw action on special teams
- 12/11 at TEN: Saw action on special teams
- **/4 at DET:** Saw action at guard and on special teams
- 11/27 vs. BAL: Saw action on special teams
- 11/13 at K.C.: Saw action on special teams
 11/6 vs. L.V.: Saw action on special teams

49ers (2022)

Played in six games and allowed zero sacks

Browns (2021)

• Played in 17 games with eight starts

- Appeared in 51 games with 46 starts in four years at Northwestern
 Started all 13 games in 2017, four at left guard and nine at left tackle
 Started 8 games as a freshman in 2015 and was named to the Big Ten All-Freshman Team

- Attended Jacksonville High School in Ilinois where he earned four varisty letters as a tight end, defensive end, and long snapper Recorded 113 catches for 1,459 yards and seven touchdowns as well as 104 tackles and 9.0 sacks Also played four years of varsity basketball, earning the team's offensive MVP honor and was a two-year starting pitcher in varsity
- Earned an undergraduate degree in economics and master's degree in management studies

		, ,		3 3									
	BLAKE HANCE'S NFL REGULAR SEASON STATISTICS												
DATE	TEAM	GP	GS										
2019	Redskins	0	0										
2020	Jets	0	0										
2021	Browns	17	8										
2022	Browns	0	0										
				Went from Cleveland to San Francisco.									
2022	49ers	6	0										
				Went from San Francisco to Jacksonville.									
2022	Jaguars	1	0										
2022	TOTAL	7	0										
NFL TO	TALS	24	8										

	BLAKE HANCE'S NFL POSTSEASON STATISTICS												
DATE	TEAM	GP	GS										
2020	Browns	2	0										
NFL TO	TALS	2	0										



2022 GAME-BY-GAME REGULAR-SEASON STATISTICS (BROWNS/49ERS/JAGUARS)

DATE	OPPONENT	P/S		W/L	SCORE
09/11	at Panthers		DID NOT PLAY	W	26-24
			Went from Browns to 49ers .		
09/18	Seahawks	Р		W	27-7
09/25	at Broncos	Р		L	10-11
10/03	Rams	Р		W	24-9
10/09	at Panthers	Р		W	37-15
10/16	at Falcons	Р		L	14-28
10/23	Chiefs	Р		L	23-44
10/30	at Rams		DID NOT PLAY	W	31-14
			Went from 49ers to Jaguars .		
11/06	Raiders	Р	-	W	27-20
			Went from Jaguars to 49ers .		
11/13	Chargers		DID NOT PLAY	W	22-16
11/21	at Cardinals		DID NOT PLAY	W	38-10
11/27	Saints		DID NOT PLAY	W	13-0
12/04	Dolphins		DID NOT PLAY	W	33-17
12/11	Buccaneers		DID NOT PLAY	W	35-7
12/15	at Seahawks		DID NOT PLAY	W	21-13
12/24	Commanders		DID NOT PLAY	W	37-20
01/01	at Raiders		DID NOT PLAY	W	37-34+
2022 T	OTALS	7-0		14-3	

^{+ -} Overtime

DATE	OPPONENT	P/S	W/L	SCORE
09/12	at Chiefs	Р	L	29-33
09/19	Texans	Р	W	31-21
09/26	Bears	Р	W	26-6
10/03	at Vikings	Р	W	14-7
10/10	at Chargers	S	L	42-47
10/17	Cardinals	S	L	14-37
10/21	Broncos	S	W	17-14
10/31	Steelers	Р	L	10-15
11/07	at Bengals	S	W	41-16
11/14	at Patriots	S	L	7-45
11/21	Lions	S	W	13-10
11/28	at Ravens	Р	L	10-16
12/12	Ravens	Р	W	24-22
12/20	Raiders	S	L	14-16
12/25	at Packers	S	L	22-24
01/03	at Steelers	Р	L	14-26
01/09	Bengals	Р	W	21-16
2021 TO	DTALS	17-8	8-9	



JAMYCAL HASTY 22

POSITION: RUNNING BACK HT: 5-8 WT: 205 DOB: 9-12-1996

COLLEGE: BAYLOR

HOMETOWN: LONGVIEW, TEXAS

ACQ: W (S.F.)-'22 EXP: 3rd YEAR



KEY TRANSACTIONS

- Originally signed with San Francisco on 4/28/20
 Signed to San Francisco's practice squad on 9/6/20
 Waived by San Francisco on 8/30/22
- Claimed off waivers by Jacksonville on 8/31/22

PRO

2022 (Jaguars)

- 1/1 at HOU: Saw action at running back and on special teams... Rushed for 33 yards on 10 attempts, including one touchdown... Caught six
- passes for 23 yards
 12/22 at NYJ: Saw action at running back and on special teams... Rushed for 10 yards on three attempts and caught one pass for 11 yards
 12/22 at NYJ: Saw action at running back and on special teams and rushed for 13 yards on one attempt
- 12/18 vs. DAL: Saw action at running back and on special teams and rushed for 13 yards on one attempt
- 12/11 at TEN: Saw action at running back and on special teams and rushed for 13 yards on four attempts
- 12/4 at DET: Saw action at running back and on special teams
- 11/27 vs. BAL: Saw action at running back and rushed for 28 yards on 12 attempts... Caught five passes for 67 yards and the first touchdown reception of his career, which was also the longest reception of his career... Hasty finished with a career-high 95 scrimmage
- 11/13 at K.C.: Saw action at running back and on special teams.... Rushed for 4 yards on one attempt
 11/6 vs. L.V.: Saw action at running back and on special teams... Rushed for 6 yards on three attempts and caught one pass for five yards
 10/30 vs. DEN: Saw action at running back and on special teams... Rushed for 13 yards on four attempts... Recorded one special teams

- 10/23 vs. NYG: Saw action at running back and on special teams... Rushed for six yards on one attempt
 10/16 at IND: Saw action at running back and on special teams... Rushed for 57 yards on three attempts to tie his career high and scored one touchdown on a career-long 61-yard run
- 10/9 vs. HOU: Saw action at running back and rushed for 6 yards on one attempt
- 10/2 at PHI: Saw action on offense and special teams and recorded two receptions for 22 yards 9/25 at LAC: Saw action on offense and special teams
- 9/18 vs. IND: Saw action on special teams
- 9/11 at WAS: Saw action at running back and on special teams

2021 (49ers)

Played in 11 games and rushed for 68 yards

2020 (49ers)

Played in eight games and rushed for 148 yards

- 2019 All-Big 12 honorable mention
- Played 45 games with 16 career starts
- Rushed for 1,998 yards on 386 attempts and 15 touchdows

Earned a degree in Health, Kinesiology, and Leisure Studies

			JAMYO	CAL HASTY'	S NFL REGUI	LAR SEASON	RUSHING/I	RECEIVING	STATISTIC	S			
					RU	SHING				REC	EIVING		
DATE	TEAM	GP	GS	NO.	YDS.	AVG.	LG	TD	NO.	YDS.	AVG.	LG	TD
2020	49ers	8	0	39	148	3.8	20	1	7	33	4.7	16	0
2021	49ers	11	0	16	68	4.3	21	1	23	157	6.8	23	0
2022	Jaguars	16	0	43	189	4.4	61t	2	20	126	6.3	28t	1
NFL TO	TALS	35	0	98	405	4.1	61T	4	50	316	6.3	28T	1

			J	AMYCAL HA	STY'S NFL PI	OSTSEASON I	RUSHING/	RECEIVING	STATISTIC	S			
					R	USHING				R	CEIVING		
DATE	TEAM	GP	GS	NO.	YDS.	AVG.	LG	TD	NO.	YDS.	AVG.	LG	TD
2021	49ers	3	0	0	0	0.0	0	0	1	6	6.0	6	0
NFL TO	TALS	3	0	0	0	0.0	0	0	1	6	6.0	6	0



			JAMYC	AL HASTY'S N	IFL REGULA	R SEASON	RETURN STA	TISTICS				
			KICKOFF	RETURNS					PUNT RETU	RNS		
DATE	TEAM	RET.	YDS.	AVG.	LG	TD	NO.	FC	YDS.	AVG.	LG	TD
2020	49ers	3	57	19.0	21	0	0	0	0	0.0	0	0
2021	49ers	9	145	16.1	28	0	0	0	0	0.0	0	0
2022	Jaguars	4	97	24.3	29	0	0	0	0	0.0	0	0
NFL TO	TALS	16	299	18.7	29	0	0	0	0	0.0	0	0

			JAMY	CAL HASTY'S	NFL POST	SEASON RE	TURN STATI	STICS				
			KICKOFF	RETURNS					PUNT RETU	RNS		
DATE	TEAM	RET.	YDS.	AVG.	LG	TD	NO.	FC	YDS.	AVG.	LG	TD
2021	49ers	3	61	20.3	32	0	0	0	0	0.0	0	0
NFL TO	TALS	3	61	20.3	32	0	0	0	0	0.0	0	0

SINGLE-GAME HIGHS: RUSHING/RECEIVING

Rush Attempts	12 vs. Baltimore Ravens, Nov 27, 2022	All-Purpose Yards	95 vs. Baltimore Ravens, Nov 27, 2022
	12 at Seattle Seahawks, Nov 01, 2020		74 vs. New York Giants, Oct 23, 2022
Rushing Yards	57 at Indianapolis Colts, Oct 16, 2022	Kickoff Returns	3 vs. New York Giants, Oct 23, 2022
	57 at New England Patriots, Oct 25, 2020		3 at Cincinnati Bengals, Dec 12, 2021
Rushing Average	6.3 at New England Patriots, Oct 25, 2020	Kickoff Return Yards	68 vs. New York Giants, Oct 23, 2022
	4.1 vs. Los Angeles Rams, Oct 18, 2020		63 at Cincinnati Bengals, Dec 12, 2021
Longest Runs	61t at Indianapolis Colts, Oct 16, 2022	Longest Kickoff Return	29 vs. Denver Broncos, Oct 30, 2022
•	21 at Philadelphia Eagles, Sep 19, 2021	_	28 vs. Houston Texans, Jan 02, 2022
Rushing TDs	1 at Detroit Lions, Sep 12, 2021	Kickoff Return Average	22.7 vs. New York Giants, Oct 23, 2022
•	1 at Seattle Seahawks, Nov 01, 2020	_	21.0 at Cincinnati Bengals, Dec 12, 2021
Receptions	6 at Houston Texans, Jan 01, 2023	Special Teams Tackles	1 vs. Houston Texans, Jan 02, 2022
•	5 vs. Baltimore Ravens, Nov 27, 2022	•	1 at Seattle Seahawks, Dec 05, 2021
Receiving Yards	67 vs. Baltimore Ravens, Nov 27, 2022		4 more at 1.
•	29 at Chicago Bears, Oct 31, 2021	Most TDs	1 at Houston Texans, Jan 01, 2023
Receiving Average	13.4 vs. Baltimore Ravens, Nov 27, 2022		1 vs. Baltimore Ravens, Nov 27, 2022
	8.7 at Tennessee Titans, Dec 23, 2021		3 more at 1.
Longest Receptions	28t vs. Baltimore Ravens, Nov 27, 2022	Miscellaneous Tackles	1 vs. Indianapolis Colts, Oct 24, 2021
•	24 vs. Baltimore Ravens, Nov 27, 2022		, , ,

	_ : ::: : : : : : : : : : : : : : :		
	SINGLE-GAME HIGHS - PO	OSTSEASON: RUSHING/RECEIVING	i e
Receptions Receiving Yards	1 at Los Angeles Rams, Jan 30, 2022 6 at Los Angeles Rams, Jan 30, 2022	Kickoff Returns	2 at Dallas Cowboys, Jan 16, 2022 1 at Green Bay Packers, Jan 22, 2022
Longest Receptions All-Purpose Yards	6 at Los Angeles Rams, Jan 30, 2022 32 at Green Bay Packers, Jan 22, 2022	Kickoff Return Yards	32 at Green Bay Packers, Jan 22, 2022 29 at Dallas Cowboys, Jan 16, 2022
	29 at Dallas Cowboys, Jan 16, 2022	Longest Kickoff Return	32 at Green Bay Packers, Jan 22, 2022 16 at Dallas Cowboys, Jan 16, 2022

				RU	SHING				REC	EIVING				
DATE	OPPONENT	P/S	NO.	YDS.	AVG.	LG	TD	NO.	YDS.	AVG.	LG	TD	W/L	SCORE
09/11	at Commanders	Р	0	0	0.0	0	0	0	0	0.0	0	0	L	22-28
09/18	Colts	Р	0	0	0.0	0	0	0	0	0.0	0	0	W	24-0
09/25	at Chargers	Р	0	0	0.0	0	0	0	0	0.0	0	0	W	38-10
10/02	at Eagles	Р	0	0	0.0	0	0	2	22	11.0	15	0	L	21-29
10/09	Texans	Р	1	6	6.0	6	0	0	0	0.0	0	0	L	6-13
10/16	at Colts	Р	3	57	19.0	61t	1	0	0	0.0	0	0	L	27-34
10/23	Giants	Р	1	6	6.0	6	0	0	0	0.0	0	0	L	17-23
10/30	Broncos	Р	4	13	3.3	12	0	3	-3	-1.0	3	0	L	17-21
11/06	Raiders	Р	3	6	2.0	4	0	1	5	5.0	5	0	W	27-20
11/13	at Chiefs	Р	1	4	4.0	4	0	1	-1	-1.0	-1	0	L	17-27
11/27	Ravens	Р	12	28	2.3	13	0	5	67	13.4	28t	1	W	28-27
12/04	at Lions	Р	0	0	0.0	0	0	0	0	0.0	0	0	L	14-40
12/11	at Titans	Р	4	13	3.3	10	0	0	0	0.0	0	0	W	36-22
12/18	Cowboys	Р	1	13	13.0	13	0	1	2	2.0	2	0	W	40-34+
12/22	at Jets	Р	3	10	3.3	6	0	1	11	11.0	11	0	W	19-3
01/01	at Texans	Р	10	33	3.3	11	1	6	23	3.8	11	0	W	31-3
2022 TO	DTALS	16-0	43	189	4.4	61T	2	20	126	6.3	28T	1	8-8	

^{+ -} Overtime



				RU:	SHING				REC	EIVING				
DATE	OPPONENT	P/S	NO.	YDS.	AVG.	LG	TD	NO.	YDS.	AVG.	LG	TD	W/L	SCORE
09/12	at Lions	Р	1	3	3.0	3t	1	1	15	15.0	15	0	W	41-33
09/19	at Eagles	Р	5	38	7.6	21	0	4	21	5.3	8	0	W	17-11
09/26	Packers					ı	DID NOT F	PLAY					L	28-30
10/03	Seahawks						DID NOT F	PLAY					L	21-28
10/10	at Cardinals					- 1	DID NOT F	PLAY					L	10-17
10/24	Colts	Р	3	1	0.3	2	0	3	15	5.0	9	0	L	18-30
10/31	at Bears	Р	3	4	1.3	2	0	2	29	14.5	23	0	W	33-22
11/07	Cardinals	Р	1	2	2.0	2	0	3	11	3.7	5	0	L	17-31
11/15	Rams					10	INACTIV	'E LIST					W	31-10
11/21	at Jaguars					10	INACTIV	'E LIST					W	30-10
11/28	Vikings					10	INACTIV	'E LIST					W	34-26
12/05	at Seahawks	Р	0	0	0.0	0	0	0	0	0.0	0	0	L	23-30
12/12	at Bengals	Р	0	0	0.0	0	0	3	10	3.3	4	0	W	26-23+
12/19	Falcons	Р	1	13	13.0	13	0	1	3	3.0	3	0	W	31-13
12/23	at Titans	Р	1	3	3.0	3	0	3	26	8.7	12	0	L	17-20
01/02	Texans	Р	0	0	0.0	0	0	1	6	6.0	6	0	W	23-7
01/09	at Rams	Р	1	4	4.0	4	0	2	21	10.5	13	0	W	27-24+
2021 TO	OTALS	11-0	16	68	4.3	21	1	23	157	6.8	23	0	10-7	

^{+ -} Overtime

2021 GAME-BY-GAME POSTSEASON STATISTICS (49ERS)

				RUS	SHING				REC	EIVING				
DATE	OPPONENT	P/S	NO.	YDS.	AVG.	LG	TD	NO.	YDS.	AVG.	LG	TD	W/L	SCORE
01/16	at Cowboys	Р	0	0	0.0	0	0	0	0	0.0	0	0	W	23-17
01/22	at Packers	Р	0	0	0.0	0	0	0	0	0.0	0	0	W	13-10
01/30	at Rams	Р	0	0	0.0	0	0	1	6	6.0	6	0	L	17-20
2021 T	OTALS	3-0	0	0	0.0	0	0	1	6	6.0	6	0	2-1	



TRE HERNDON 37

POSITION: CORNERBACK HT: 5-11 | WT: 190 | DOB: 3-5-1996 **COLLEGE: VANDERBILT** HOMETOWN: CHATTANOOGA, TENN.

ACQ: FA-'18 **EXP: 5th YEAR**



@ 423hern



@423hern_



Originally signed by Jacksonville as an undrafted rookie on 4/30/18

2022 (Jaguars)

- 1/1 at HOU: Saw action on defense and special teams and recorded three tackles (two solo)
- 12/22 at NYJ: Saw action at cornerback and on special teams and recorded four solo tackles, including one tackle for loss, and one fumble
- 12/18 vs. DAL: Saw action at cornerback and on special teams and recorded four solo tackles
- 12/11 at TEN: Saw action at cornerback and recorded three total tackles (two solo) and two passes defensed
- 12/4 at DET: Inactive
- 11/27 vs. BAL: Inactive
- 11/13 at K.C.: Saw action at cornerback and on special teams and recorded one solo tackle
 11/6 vs. L.V.: Saw action at cornerback and on special teams... Recorded three total tackles, one pass defensed and one forced fumble
- 10/30 vs. DEN: Saw action at cornerback and on special teams and recorded five solo tackles
 10/23 vs. NYG: Saw action at cornerback and on special teams and recorded three tackles (two solo) and one pass defensed
 10/16 at IND: Saw action on special teams and recorded one special teams tackle
 10/9 vs. HOU: Saw action on special teams

- 10/2 at PHI: Saw action on special teams
 9/25 at LAC: Started at cornerback and recorded six tackles (five solo) and one pass defensed
- 9/18 vs. IND: Saw action on defense and special teams
- 9/11 at WAS: Saw action on special teams

2021 (Jaguars)

- Appeared in nine games making three starts... Had 17 total tackles inclduing one tackle for loss
 10/17 vs. MIA: Started at nickel cornerback and recorded five total tackles (three solo), including one tackle for loss
- 9/30 at CIN: Started at nickel in his first game of the 2021 season... Recorded five solo tackles

2020 (Jaguars)

- Saw action in all 16 games on the year, starting in 12... Amassed a career-high 76 tackles (64 solo), five passes defensed and 1.0 sack
- 11/22 vs. PIT: Started at cornerback and notched a season-high seven tackles and one pass defensed
 12/13 vs. TEN: Started at cornerback, tying a career-best nine tackles (seven solo) and notched one pass defensed

2019 (Jaguars)

- Appeared in all 16 games, making 14 starts and led the team in both passes defensed (13) and INTs (three)... Also amassed 54 tackles (41
- 9/15 at HOU: Recorded his first career start at cornerback, registering four tackles (three solo) and one pass defensed
- 12/22 at ATL: Started and posted three solo tackles, two passes defensed and one INT

2018 (Jaguars)

- Tallied seven tackles (six solo) in 11 appearances
- 9/9 at NYG: Saw action on special teams and recorded one special teams tackle in his NFL debut

- Played both outside cornerback and nickel back for the Commodores
- Appeared in 48 career games with 36 starts and totaled 126 tackles (93 solo), 25 passes defensed, 2.5 tackles for a loss, 2.0 sacks and two INTs
- Started 29 consecutive games starting his sophomore to senior season

PERSONAL

- Three-year starter at East Hamilton (Chattanooga, Tenn.) High School where he helped the Hurricanes to a 10-3 record and 5A state playoffs in his senior year
- Named to Chattanooga Times-Free Press' "Best of Preps Team" and sportswriters' first-team all-state squad First football player from East Hamilton High School to sign a SEC scholarship Engaged to his fiancé, Treyleana, on July 17, 2021

 Son of Sabrina and Willie Herndon Jr.

- Has two dogs, a hound mix named Rambo and an American bull dog named Ali Herndon, along with his fiancé, Treyleana, donated 10,000 meals to Feeding Northeast Florida to those in need during COVID-19
- Has a strong passion for real estate investment



				TR	E HER	NDO	N'S N	FL RE	GULA	R SEA	SON D	EFEN	ISIVE	STAT	181	CS											
							TAC	KLES				11	NTERO	EPT	IONS	5		0. F	UME	3			ST			MI:	SC
DATE	TEAM	GP	GS	TK	S	Α	TFL	YDS	SK	YDS	QBH	NO	YDS	LG	TD	PD	7	FR	TD	YDS	TK	S	Α	FF	FR	S	Α
2018	Jaguars	11	0	7	6	1	0	0	0.0	0.0	0	0	0	0	0	0	0	0	0	0	6	4	2	0	0	0	0
2019	Jaguars	16	14	54	41	13	1	5	0.0	0.0	0	3	0	0	0	13	0	0	0	0	1	1	0	0	0	0	0
2020	Jaguars	16	12	76	64	12	4	16	1.0	8.0	2	0	0	0	0	5	0	0	0	0	0	0	0	0	0	0	0
2021	Jaguars	9	3	17	12	5	1	0	0.0	0.0	0	0	0	0	0	0	0	0	0	0	0	0	0	0	0	0	0
2022	Jaguars	14	1	32	26	6	1	1	0.0	0.0	0	0	0	0	0	5	1	1	0	14	2	0	2	0	0	0	0
NFL TO	TALS	66	30	186	149	37	7	22	1.0	8.0	2	3	0	0	0	23	1	1	0	14	9	5	4	0	0	0	0

SINGLE-GAME HIGHS: DEFENSIVE


Total Tackles	9 vs. Tennessee Titans, Dec 13, 2020 9 at Minnesota Vikings, Dec 06, 2020 1 more at 9.	Fumble Recoveries Tackles For Loss	1 at New York Jets, Dec 22, 2022 2 vs. Houston Texans, Nov 08, 2020 1 at New York Jets, Dec 22, 2022
Solo Tackles	8 at Minnesota Vikings, Dec 06, 2020		4 more at 1.
	7 at Indianapolis Colts, Jan 03, 2021	Interceptions	2 vs. New York Jets, Oct 27, 2019
	2 more at 7.		1 at Atlanta Falcons, Dec 22, 2019
Sacks	1.0 vs. Houston Texans, Nov 08, 2020	Special Teams Tackles	2 vs. Tennessee Titans, Sep 23, 2018
Passes Defensed	2 at Tennessee Titans, Dec 11, 2022	-	1 at Los Angeles Chargers, Sep 25, 2022
	2 at Atlanta Falcons, Dec 22, 2019		5 more at 1.
	3 more at 2.	Longest Opponent's Fumble Retu	rn 14 at New York Jets, Dec 22, 2022
Forced Fumbles	1 vs. Las Vegas Raiders, Nov 06, 2022		

2022 GAME-BY-GAME REGULAR-SEASON STATISTICS (JAGUARS)

						ACKL	S			١N	ITERC	EPT	ONS			0. F	UMB	3			šΤ			MIS	C		
DATE	OPPONENT	P/S	TK	S	A SK	YDS	TFL	YDS	QBH	NO	YDS	LG	TD	PD	FF	FR	TD	YDS	TK	S	Α	FF	FR	S	Α	W/L	SCORE
09/11	at Commanders	Р	0	0	0.0	0.0	0	0	0	0	0	0	0	0	0	0	0	0	0	0	0	0	0	0	0	L	22-28
09/18	Colts	Р	0	0	0.0	0.0	0	0	0	0	0	0	0	0	0	0	0	0	0	0	0	0	0	0	0	W	24-0
09/25	at Chargers	S	6	5	1 0.0	0.0	0	0	0	0	0	0	0	1	0	0	0	0	1	0	1	0	0	0	0	W	38-10
10/02	at Eagles	Р	0	0	0.0	0.0	0	0	0	0	0	0	0	0	0	0	0	0	0	0	0	0	0	0	0	L	21-29
10/09	Texans	Р	0	0	0.0	0.0	0	0	0	0	0	0	0	0	0	0	0	0	0	0	0	0	0	0	0	L	6-13
10/16	at Colts	Р	0	0	0.0	0.0	0	0	0	0	0	0	0	0	0	0	0	0	1	0	1	0	0	0	0	L	27-34
10/23	Giants	Р	3	1	2 0.0	0.0	0	0	0	0	0	0	0	1	0	0	0	0	0	0	0	0	0	0	0	L	17-23
10/30	Broncos	Р	5	5	0.0	0.0	0	0	0	0	0	0	0	0	0	0	0	0	0	0	0	0	0	0	0	L	17-21
11/06	Raiders	Р	3	3	0.0	0.0	0	0	0	0	0	0	0	1	1	0	0	0	0	0	0	0	0	0	0	W	27-20
11/13	at Chiefs	Р	1	1	0.0	0.0	0	0	0	0	0	0	0	0	0	0	0	0	0	0	0	0	0	0	0	L	17-27
11/27	Ravens										IN	IACT	IVE													W	28-27
12/04	at Lions										IN	IACT	IVE													L	14-40
12/11	at Titans	Р	3	1	2 0.0	0.0	0	0	0	0	0	0	0	2	0	0	0	0	0	0	0	0	0	0	0	W	36-22
12/18	Cowboys	Р	4	4	0.0	0.0	0	0	0	0	0	0	0	0	0	0	0	0	0	0	0	0	0	0	0	W	40-34+
12/22	at Jets	Р	4	4	0.0	0.0	1	1	0	0	0	0	0	0	0	1	0	14	0	0	0	0	0	0	0	W	19-3
01/01	at Texans	Р	3	2	1 0.0	0.0	0	0	0	0	0	0	0	0	0	0	0	0	0	0	0	0	0	0	0	W	31-3
2022 TO	TALS	14-1	32	26	6 0.0	0.0	1	1	0	0	0	0	0	5	1	1	0	14	2	0	2	0	0	0	0	8-8	

^{+ -} Overtime

						TA	CKLE	S			ΙN	TERC	PΤ	IONS			0. F	UMB	3		S	Γ		М	ISC			
DATE	OPPONENT	P/S	TK	S	Α	SK	YDS	TFL	YDS	QBH	NO	YDS	LG	TD	PD	FF	FR	TD	YDS	ΤK	S A	FF	FR		S A	Α	W/L	SCORE
09/12	at Texans											IN	AC1	ΠVΕ													L	21-37
09/19	Broncos											IN	AC1	ΠVΕ													L	13-23
09/26	Cardinals											IN	AC1	ΠVΕ													L	19-31
09/30	at Bengals	S	5	5	0	0.0	0.0	0	0	0	0	0	0	0	0	0	0	0	0	0	0 0) (1 1	0	0	L	21-24
10/10	Titans	Р	3	2	1	0.0	0.0	0	0	0	0	0	0	0	0	0	0	0	0	0	0 0) (1 1	0	0	L	19-37
10/17	0/17 Dolphins S 5 3 2 0.0 0.0 1 0 0 0 0 0 0 0 0 0 0 0 0 0 0 0															23-20												
10/31	at Seahawks	Р	0	0	0	0.0	0.0	0	0	0	0	0	0	0	0	0	0	0	0	0	0 0) (1 1	0	0	L	7-31
11/07	Bills											IN	AC1	ΠVΕ													W	9-6
11/14	at Colts											IN	AC1	ΠVΕ													L	17-23
11/21	49ers											IN	AC1	ΠVΕ													L	10-30
11/28	Falcons	Р	0	0	0	0.0	0.0	0	0	0	0	0	0	0	0	0	0	0	0	0	0 0) () (0	0	L	14-21
12/05	at Rams	Р	0	0	0	0.0	0.0	0	0	0	0	0	0	0	0	0	0	0	0	0	0 0) () () (0	0	L	7-37
12/12	at Titans											IN	AC1	ΠVΕ													L	0-20
12/19	Texans	Р	0	0	0	0.0	0.0	0	0	0	0	0	0	0	0	0	0	0	0	0	0 0) () (0	0	L	16-30
12/26	at Jets									D	ID N	OT PL	AY (NON	-INJ	JURY	()										L	21-26
01/02	at Patriots	S	1	0	1	0.0	0.0	0	0	0	0	0	0	0	0	0	0	0	0	0	0 0) () (1 1	0	0	L	10-50
01/09	Colts	Р	3	2	1	0.0	0.0	0	0	0	0	0	0	0	0	0	0	0	0	0	0 0) () () (0	0	w	26-11
2021 TO	TALS	9-3	17	12	5	0.0	0.0	1	0	0	0	0	0	0	0	0	0	0	0	0	0 0) (0		0	0	3-14	



RAYSHAWN JENKINS 2

POSITION: SAFETY HT: 6-1 WT: 200 DOB: 1-25-1994 COLLEGE: MIAMI (FLA.)

HOMETOWN: ST. PETERSBURG, FLA.

ACQ: UFA (LAC)-'21 EXP: 6th YEAR



Jenkz 26



@jenkz_26



- Originally drafted by the Los Angeles Chargers in the fourth round (113th overall) of the 2017 draft
 Signed by Jacksonville as an unrestricted free agent on 3/15/21

PRO

2022 (Jaguars)

- 1/1 at HOU: Started at safety and recorded five tackles (four solo), including one tackle for loss
 12/22 at NYJ: Started at safety and recorded eight tackles (four solo), including one tackle for loss
 12/18 vs. DAL: Started at safety and recorded a career-high 18 tackles (nine solo) and a single-game career-high two interceptions, including a pick-6 to give the Jaguars the win in overtime... According to Pro Football Reference, Jenkins is the only player in NFL history to record at least 18 tackles and two interceptions in a game
 12/11 at TEN: Started at safety and posted four tackles (three solo) and two special teams tackles

- 12/4 at DET: Started at safety and posted five tackles (three solo)
 11/27 vs. BAL: Started at safety and recorded seven tackles (five solo) and one forced fumble
- 11/13 at K.C.: Started at safety and recorded five tackles (four solo) and one forced fumble
 11/6 vs. L.V.: Started at safety and posted five tackles (two solo), including one tackle for loss, before leaving the game early with a head
- Injury
 10/30 vs. DEN: Started at safety and recorded nine tackles (eight solo)
 10/23 vs. NYG: Started at safety and recorded five takles (three solo) and two passes defensed
 10/16 at IND: Started at safety and recorded eight tackles (seven solo) and one pass defensed
 10/9 vs. HOU: Started at safety and recorded a career-high 12 tackles (seven solo)
 10/2 at PHI: Started at safety and recorded five tackles (four solo) and one pass defensed
 9/25 at LAC: Started at safety and recorded tive tackles (four solo)

- 9/18 vs. IND: Started at safety and recorded three tackles (two solo), four passes defensed and one interception 9/11 at WAS: Started at safety and recorded two tackles (one solo), one QB hit and one pass defensed

2021 (Jaguars)

- Voted a team captain for the 2021 season Started in 14 games and tallied 66 tackles (49 solo), including one tackle for loss and recorded three passes defensed 11/14 at IND: Started at safety and recorded six total tackles (four solo) and one special teams tackle
- 9/12 at HOU: Started at safety and had six solo tackles, one tackle for loss, one pass defensed and one QB hit in his Jaguars debut

2020 (Chargersn

• Played and started in 15 games... Had a career-high 84 tackles (58 solo), four tackles for loss and two interceptions... Also had 1.0 sack and tied a career high with four passes defensed

- Started all 16 games at safety, registering 52 tackles (34 solo) and two tackles for loss
- Recorded three INTs and four passes defensed on the year... Had three tackles on special teams

2018 (Chargers)

- Appeared in 15 contests with one start at safety
 Posted 13 tackles (eight solo)... Recorded a half-sack, the first of his career, and 1.5 tackles for loss... Registered 10 tackles on special
- Started both postseason games at safety, recording 12 tackles (eight solo)... Added a special teams tackle

2017 (Chargers)

- Played in 15 games, missing one with a concussion
 Totaled five tackles (four solo), a pass defensed and 11 tackles on special teams, pinning the opponent inside their own 20 four times

- Played four seasons (2012-13, '15-16) at Miami with a medical redshirt in 2014, appearing in 49 career games with 33 starts

- Finished with 201 tackles, including eight tackles for loss and 1.5 sacks
 Posted nine INTs, 28 passes defensed and a fumble recovery
 Earned honorable mention All-Atlantic Coast Conference as a senior when he ranked third on the team with 76 tackles (56 solo) while leading the team with two INTs.

- Attended the 2022 DUUUVAL draft party at Daily's Place as a player panelist
- Has 17 siblings
- Played youth football with teammate Shaquill Griffin
- Earned a degree in criminology with a minor in sports administration from Miami
- Played quarterback, wide receiver, running back and defensive back at Admiral Farragut Academy in St. Petersburg, Fla.
 Also ran track as was named the school's Athlete of the Year after winning the 1A state title in the 110-meter hurdles and finishing second in the 300-meter hurdles



			RAYS	HAW	N JEN	KINS'	NFL I	REGL	ILAR S	SEASO	N DE	FENSI	VE S1	ATI	STICS	}										
						TAC	(LES					NTER	CEPTI	ONS	;		0. F	UME	}			ST			MIS	C
TEAM	GP	GS	TK	S	Α	TFL	YDS	SK	YDS	QBH	NO	YDS	LG	TD	PD	FF	FR	TD	YDS	ΤK	S	Α	FF	FR	S	Α
Chargers 15 0 5 4 1 0 0 0.0 0.0 1 0 0 0 1 0 0 0 8 6															2	0	0	0	0							
Chargers	15	1	13	8	5	1	1	0.5	3.5	2	0	0	0	0	0	0	0	0	0	10	5	5	0	0	0	0
Chargers	16	16	53	34	19	2	9	0.0	0.0	0	3	10	8	0	4	0	0	0	0	1	0	1	0	0	0	0
Chargers	15	15	81	56	25	4	9	1.0	6.0	1	2	23	23	0	4	0	0	0	0	3	2	1	0	0	0	0
Jaguars	14	14	66	49	17	1	0	0.0	0.0	1	0	0	0	0	3	0	0	0	0	7	7	0	0	0	0	0
Jaguars	16	16	105	67	38	3	9	0.0	0.0	1	3	64	52t	1	11	2	0	0	0	4	2	2	0	0	0	0
ALS	91	62	323	218	105	11	28	1.5	9.5	6	8	97	52T	1	23	2	0	0	0	33	22	11	0	0	0	0
	Chargers Chargers Chargers Chargers Jaguars Jaguars	Chargers 15 Chargers 15 Chargers 16 Chargers 15 Jaguars 14 Jaguars 16	TEAM GP GS Chargers 15 0 Chargers 15 1 Chargers 16 16 Chargers 15 15 Jaguars 14 14 Jaguars 16 16	TEAM GP GS TK Chargers 15 0 5 Chargers 15 1 13 Chargers 16 16 53 Chargers 15 15 81 Jaguars 14 14 66 Jaguars 16 16 105	TEAM GP GS TK S Chargers 15 0 5 4 Chargers 15 1 13 8 Chargers 16 16 53 34 Chargers 15 15 81 56 Jaguars 14 14 66 49 Jaguars 16 16 105 67	TEAM GP GS TK S A Chargers 15 0 5 4 1 Chargers 15 1 13 8 5 Chargers 16 16 53 34 19 Chargers 15 15 81 56 25 Jaguars 14 14 66 49 17 Jaguars 16 16 105 67 38	TEAM GP GS TK S A TFL Chargers 15 0 5 4 1 0 Chargers 15 1 13 8 5 1 Chargers 16 16 53 34 19 2 Chargers 15 15 81 56 25 4 Jaguars 14 14 66 49 17 1 Jaguars 16 16 105 67 38 3	TACKLES TEAM GP GS TK S A TFL YDS Chargers 15 0 5 4 1 0 0 0 Chargers 15 1 13 8 5 1 1 Chargers 16 16 53 34 19 2 9 Chargers 15 15 81 56 25 4 9 Jaguars 14 14 66 49 17 1 0 Jaguars 16 16 105 67 38 3 9	TACKLES TEAM GP GS TK S A TFL YDS SK Chargers 15 0 5 4 1 0 0 0.0 Chargers 15 1 13 8 5 1 1 0.5 Chargers 16 16 53 34 19 2 9 0.0 Chargers 15 15 81 56 25 4 9 1.0 Jaguars 14 14 66 49 17 1 0 0.0 Jaguars 16 16 105 67 38 3 9 0.0	TACKLES TEAM GP GS TK S A TFL YDS SK YDS Chargers 15 0 5 4 1 0 0 0.0 0.0 Chargers 15 1 13 8 5 1 1 0.5 3.5 Chargers 16 16 53 34 19 2 9 0.0 0.0 Chargers 15 15 81 56 25 4 9 1.0 6.0 Jaguars 14 14 66 49 17 1 0 0.0 0.0 Jaguars 16 16 105 67 38 3 9 0.0 0.0	TEAM GP GS TK S A TFL YDS SK YDS QBH Chargers 15 0 5 4 1 0 0 0.0 0.0 1 Chargers 15 1 13 8 5 1 1 0.5 3.5 2 Chargers 16 16 53 34 19 2 9 0.0 0.0 0 Chargers 15 15 81 56 25 4 9 1.0 6.0 1 Jaguars 14 14 66 49 17 1 0 0.0 0.0 1 Jaguars 16 16 105 67 38 3 9 0.0 0.0 1	TACKLES TEAM GP GS TK S A TFL YDS SK YDS QBH NO Chargers 15 0 5 4 1 0 0 0 0 0 0 0 1 0 Chargers 15 1 13 8 5 1 1 0 0 0 0 0 0 0 0 0 1 0 0	TEAM GP GS TK S A TFL YDS SK YDS QBH NO YDS Chargers 15 0 5 4 1 0 0 0.0 0.0 1 0 0 Chargers 15 1 13 8 5 1 1 0.5 3.5 2 0 0 Chargers 16 16 53 34 19 2 9 0.0 0.0 0 3 10 Chargers 15 15 81 56 25 4 9 1.0 6.0 1 2 23 Jaguars 14 14 66 49 17 1 0 0.0 0.0 1 0 0 Jaguars 16 16 105 67 38 3 9 0.0 0.0 1 3 64	TACKLES INTERCEPTI TEAM GP GS TK S A TFL YDS SK YDS QBH NO YDS LG Chargers 15 0 5 4 1 0 0 0 0.0 0.0 1 0 0 0 Chargers 15 1 13 8 5 1 1 0.5 3.5 2 0 0 0 0 Chargers 16 16 53 34 19 2 9 0.0 0.0 0 3 10 8 Chargers 15 15 81 56 25 4 9 1.0 6.0 1 2 23 23 Jaguars 14 14 66 49 17 1 0 0.0 0.0 0.0 1 0 0 Jaguars 16 16 105 67 38 3 9 0.0 0.0 1 3 64 52t	TACKLES INTERCEPTIONS TEAM GP GS TK S A TFL YDS SK YDS QBH NO YDS LG TD Chargers 15 0 5 4 1 0 0 0 0.0 0.0 1 0 0 0 0 Chargers 15 1 13 8 5 1 1 0.5 3.5 2 0 0 0 0 0 Chargers 16 16 53 34 19 2 9 0.0 0.0 0 3 10 8 0 Chargers 15 15 81 56 25 4 9 1.0 6.0 1 2 23 23 0 Jaguars 14 14 66 49 17 1 0 0.0 0.0 0.0 1 0 0 0 Jaguars 16 16 105 67 38 3 9 0.0 0.0 1 3 64 52t 1	TACKLES INTERCEPTIONS TEAM GP GS TK S A TFL YDS SK YDS QBH NO YDS LG TD PD Chargers 15 0 5 4 1 0 0 0.0 0.0 1 0	TACKLES INTERCEPTIONS TEAM GP GS TK S A TFL YDS SK YDS QBH NO YDS LG TD PD FF Chargers 15 0 5 4 1 0 0 0 0.0 0.0 1 0 0 0 0 0 0 0 1 0 Chargers 15 1 13 8 5 1 1 0.5 3.5 2 0 0 0 0 0 0 0 0 0 Chargers 16 16 53 34 19 2 9 0.0 0.0 0 3 10 8 0 4 0 Chargers 15 15 81 56 25 4 9 1.0 6.0 1 2 23 23 0 4 0 Jaguars 14 14 66 49 17 1 0 0.0 0.0 1 3 64 52t 1 11 2 Jaguars 16 16 105 67 38 3 9 0.0 0.0 1 3 64 52t 1 11 2	TACKLES INTERCEPTIONS O.F. TEAM GP GS TK S A TFL YDS SK YDS QBH NO YDS LG TD PD FF FR Chargers 15 0 5 4 1 0 0 0.0 0.0 1 0 0 0 0 0 0 0 0 Chargers 15 1 13 8 5 1 1 0.5 3.5 2 0 0 0 0 0 0 0 Chargers 16 16 53 34 19 2 9 0.0 0.0 0 3 10 8 0 4 0 Chargers 15 15 81 56 25 4 9 1.0 6.0 1 2 23 23 0 4 0 Jaguars 14 14 66 49 17 1 0 0.0 0.0 1 0 0 0 0 3 Jaguars 16 16 105 67 38 3 9 0.0 0.0 1 3 64 52t 1 11 2 0	TACKLES INTERCEPTIONS O. FUME TEAM GP GS TK S A TFL YDS SK YDS QBH NO YDS LG TD PD FF FR TD Chargers 15 0 5 4 1 0 0 0 0.0 0.0 1 0 0 0 0 0 1 0 0 0 Chargers 15 1 13 8 5 1 1 0.5 3.5 2 0 0 0 0 0 0 0 0 0 0 0 Chargers 16 16 53 34 19 2 9 0.0 0.0 0 3 10 8 0 4 0 0 0 Chargers 15 15 81 56 25 4 9 1.0 6.0 1 2 23 23 0 4 0 0 0 Jaguars 14 14 66 49 17 1 0 0.0 0.0 0.0 1 3 64 52t 1 11 2 0 0 Jaguars 16 16 105 67 38 3 9 0.0 0.0 1 3 64 52t 1 11 2 0 0	TEAM GP GS TK S A TFL YDS SK YDS QBH NO YDS LG TD PD FF FR TD YDS Chargers 15 0 5 4 1 0 0 0 0.0 0.0 1 0 0 0 0 0 0 1 0 0 0 0	TACKLES INTERCEPTIONS O. FUMB TEAM GP GS TK S A TFL YDS SK YDS QBH NO YDS LG TD PD FF FR TD YDS TK Chargers 15 0 5 4 1 0 0 0 0.0 0.0 1 0 0 0 0 0 1 0 0 0 0 0	TACKLES INTERCEPTIONS O. FUMB STEAM GP GS TK S A TFL YDS SK YDS QBH NO YDS LG TD PD FF FR TD YDS TK S Chargers 15 0 5 4 1 0 0 0.0 0.0 1 0 0 0 0 0 0 0 0	TACKLES INTERCEPTIONS O. FUMB ST TEAM GP GS TK S A TFL YDS SK YDS QBH NO YDS LG TD PD FF FR TD YDS TK S A Chargers 15 0 5 4 1 0 0 0 0.0 0.0 1 0 0 0 0 0 1 0 0 0 0 0	TACKLES INTERCEPTIONS O. FUMB ST TEAM GP GS TK S A TFL YDS SK YDS QBH NO YDS LG TD PD FF FR TD YDS TK S A FF Chargers 15 0 5 4 1 0 0 0 0.0 0.0 1 0 0 0 0 0 1 0 0 0 0 0	TACKLES INTERCEPTIONS O. FUMB ST TEAM GP GS TK S A TFL YDS SK YDS QBH NO YDS LG TD PD FF FR TD YDS TK S A FF FR	TACKLES INTERCEPTIONS O. FUMB ST MISTERM GP GS TK S A TFL YDS SK YDS QBH NO YDS LG TD PD FF FR TD YDS TK S A FF FR S Chargers 15 0 5 4 1 0 0 0 0.0 0.0 1 0 0 0 0 0 1 0 0 0 0 8 6 2 0 0 0 0 Chargers 15 1 13 8 5 1 1 0.5 3.5 2 0 0 0 0 0 0 0 0 0 0 0 10 5 5 0 0 0 Chargers 16 16 53 34 19 2 9 0.0 0.0 0 3 10 8 0 4 0 0 0 0 0 1 0 1 0 1 0 0 0 Chargers 15 15 81 56 25 4 9 1.0 6.0 1 2 23 23 0 4 0 0 0 0 3 2 1 0 0 0 Jaguars 14 14 66 49 17 1 0 0.0 0.0 1 0 0 0 0 0 0 0 0 0 0 7 7 0 0 0 0 Jaguars 16 16 16 105 67 38 3 9 0.0 0.0 1 3 64 52t 1 11 2 0 0 0 0 4 2 2 0 0 0

				RI	IYS	łΑ	WN JE	NKINS	' NFL	POST	SEASO	N DE	FENSI	VE S	TATI	STICS	3										
							T/	ACKLE	S				NTERO	EPT	IONS	3		0. F	UMB	}			ST			MI:	SC
DATE	TEAM	GP	GS	ΤK	S	Α	TFL	YDS	SK	YDS	QBH	NO	YDS	LG	TD	PD	FF	FR	TD	YDS	TK	S	Α	FF	FR	S	Α
2018	Chargers	2	2	12	8	4	0	0	0.0	0.0	0	0	0	0	0	0	0	0	0	0	1	0	1	0	0	0	0
NFL TO	TALS	2	2	12	8	4	0	0	0.0	0.0	0	0	0	0	0	0	0	0	0	0	1	0	1	0	0	0	0

SINGLE-GAME HIGHS: DEFENSIVE

Total Tackles	18 vs. Dallas Cowboys, Dec 18, 2022	Tackles For Loss	2 vs. Carolina Panthers, Sep 27, 2020
	12 vs. Houston Texans, Oct 09, 2022		2 at Miami Dolphins, Sep 29, 2019
Solo Tackles	9 vs. Dallas Cowboys, Dec 18, 2022	Interceptions	2 vs. Dallas Cowboys, Dec 18, 2022
	7 at Indianapolis Colts, Oct 16, 2022		1 vs. Indianapolis Colts, Sep 18, 2022
	4 more at 7.		5 more at 1.
Sacks	1.0 vs. Carolina Panthers, Sep 27, 2020	Interception Return Yards	54 vs. Dallas Cowboys, Dec 18, 2022
	0.5 at Cleveland Browns, Oct 14, 2018		23 at Denver Broncos, Nov 01, 2020
Passes Defensed	4 vs. Indianapolis Colts, Sep 18, 2022	Special Teams Tackles	3 vs. Denver Broncos, Nov 18, 2018
	2 vs. Dallas Cowboys, Dec 18, 2022		3 at Cleveland Browns, Oct 14, 2018
	2 more at 2.		
Forced Fumbles	1 vs. Baltimore Ravens, Nov 27, 2022		
	1 at Kansas City Chiefs, Nov 13, 2022		

	SINGLE-GAME HI	GHS - PUSTSEASUN: DEFENSIVE	
Total Tackles	9 at New England Patriots, Jan 13, 2019 3 at Baltimore Ravens. Jan 06, 2019	Special Teams Tackles	1 at Baltimore Ravens, Jan 06, 2019
Solo Tackles	5 at New England Patriots, Jan 13, 2019 3 at Baltimore Ravens, Jan 06, 2019		

						TA	CKLES	5			11	NTERC	EPTI	ONS			0. F	UME	3		S	T			MIS	C		
DATE	OPPONENT	P/S	TK	S	Α	SK	YDS	TFL	YDS	QBH	NO	YDS	LG	TD	PD	FF	FR	TD	YDS	TK	S	A F	FF	R	S	Α	W/L	SCORE
09/11	at Commanders	S	2	1	1	0.0	0.0	0	0	1	0	0	0	0	1	0	0	0	0	0	0	0	0	0	0	0	L	22-28
09/18	Colts	S	3	2	1	0.0	0.0	0	0	0	1	10	10	0	4	0	0	0	0	0	0	0	0	0	0	0	W	24-0
09/25	at Chargers	S	5	4	1	0.0	0.0	0	0	0	0	0	0	0	0	0	0	0	0	0	0	0	0	0	0	0	W	38-10
10/02	at Eagles	S	6	4	2	0.0	0.0	0	0	0	0	0	0	0	1	0	0	0	0	0	0	0	0	0	0	0	L	21-29
10/09	Texans	S	12	7	5	0.0	0.0	0	0	0	0	0	0	0	0	0	0	0	0	0	0	0	0	0	0	0	L	6-13
10/16	at Colts	S	8	7	1	0.0	0.0	0	0	0	0	0	0	0	1	0	0	0	0	0	0	0	0	0	0	0	L	27-34
10/23	Giants	S	5	3	2	0.0	0.0	0	0	0	0	0	0	0	2	0	0	0	0	0	0	0	0	0	0	0	L	17-23
10/30	Broncos	S	7	5	2	0.0	0.0	0	0	0	0	0	0	0	0	0	0	0	0	1	0	1	0	0	0	0	L	17-21
11/06	Raiders	S	5	2	3	0.0	0.0	1	2	0	0	0	0	0	0	0	0	0	0	0	0	0	0	0	0	0	W	27-20
11/13	at Chiefs	S	5	4	1	0.0	0.0	0	0	0	0	0	0	0	0	1	0	0	0	0	0	0	0	0	0	0	L	17-27
11/27	Ravens	S	7	5	2	0.0	0.0	0	0	0	0	0	0	0	0	1	0	0	0	0	0	0	0	0	0	0	W	28-27
12/04	at Lions	S	5	3	2	0.0	0.0	0	0	0	0	0	0	0	0	0	0	0	0	0	0	0	0	0	0	0	L	14-40
12/11	at Titans	S	4	3	1	0.0	0.0	0	0	0	0	0	0	0	0	0	0	0	0	2	1	1	0	0	0	0	W	36-22
12/18	Cowboys	S	18	9	9	0.0	0.0	0	0	0	2	54	52	1	2	0	0	0	0	0	0	0	0	0	0	0	W	40-34+
12/22	at Jets	S	8	4	4	0.0	0.0	1	7	0	0	0	0	0	0	0	0	0	0	1	1	0	0	0	0	0	W	19-3
01/01	at Texans	S	5	4	1	0.0	0.0	1	0	0	0	0	0	0	0	0	0	0	0	0	0	0	0	0	0	0	W	31-3
2022 TO	TALS	16-16	105	67	38	0.0	0.0	3	9	1	3	64	52T	1	11	2	0	0	0	4	2	2	0	0	0	0	8-8	

^{+ -} Overtime

						TΑ	CKLES	S			I١	ITERC	EPT	IONS	,	(0. F	UME	}		S	Τ			MIS	С		
DATE	OPPONENT	P/S	TK	S	Α	SK	YDS	TFL	YDS	QBH	NO	YDS	LG	TD	PD	FF	FR	TD	YDS	TK	S	A F	F F	₹R	S	Α	W/L	SCORE
09/12	at Texans	S	6	6	0	0.0	0.0	1	0	1	0	0	0	0	1	0	0	0	0	0	0	0	0	0	0	0	L	21-37
09/19	Broncos	S	6	6	0	0.0	0.0	0	0	0	0	0	0	0	1	0	0	0	0	0	0	0	0	0	0	0	L	13-23
09/26	Cardinals	S	2	2	0	0.0	0.0	0	0	0	0	0	0	0	0	0	0	0	0	0	0	0	0	0	0	0	L	19-31
09/30	at Bengals	S	7	3	4	0.0	0.0	0	0	0	0	0	0	0	0	0	0	0	0	1	1	0	0	0	0	0	L	21-24
10/10	Titans	S	5	4	1	0.0	0.0	0	0	0	0	0	0	0	0	0	0	0	0	0	0	0	0	0	0	0	L	19-37
10/17	Dolphins	S	9	6	3	0.0	0.0	0	0	0	0	0	0	0	1	0	0	0	0	1	1	0	0	0	0	0	W	23-20
10/31	at Seahawks	S	6	4	2	0.0	0.0	0	0	0	0	0	0	0	0	0	0	0	0	0	0	0	0	0	0	0	L	7-31
11/07	Bills	S	2	2	0	0.0	0.0	0	0	0	0	0	0	0	0	0	0	0	0	2	2	0	0	0	0	0	W	9-6
11/14	at Colts	S	6	4	2	0.0	0.0	0	0	0	0	0	0	0	0	0	0	0	0	1	1	0	0	0	0	0	L	17-23
11/21	49ers	S	2	2	0	0.0	0.0	0	0	0	0	0	0	0	0	0	0	0	0	0	0	0	0	0	0	0	L	10-30
11/28	Falcons	S	6	5	1	0.0	0.0	0	0	0	0	0	0	0	0	0	0	0	0	2	2	0	0	0	0	0	L	14-21
12/05	at Rams	S	6	2	4	0.0	0.0	0	0	0	0	0	0	0	0	0	0	0	0	0	0	0	0	0	0	0	L	7-37
12/12	at Titans	S	3	3	0	0.0	0.0	0	0	0	0	0	0	0	0	0	0	0	0	0	0	0	0	0	0	0	L	0-20
12/19	Texans	S	0	0	0	0.0	0.0	0	0	0	0	0	0	0	0	0	0	0	0	0	0	0	0	0	0	0	L	16-30
12/26	at Jets										ll.	NJURE	ED R	ESE	RVE												L	21-26
01/02	at Patriots										Ш	NJURE	ED R	ESE	RVE												L	10-50
01/09	Colts										П	NJURE	D R	ESE	RVE												W	26-11
2021 TO	OTALS	14-14	66	49	17	0.0	0.0	1	0	1	0	0	0	0	3	0	0	0	0	7	7 (0	0	0	0	0	3-14	



CALEB JOHNSON 57

POSITION: LINEBACKER HT: 6-2 WT: 220 DOB: 7-28-1998 **COLLEGE: HOUSTON BAPTIST** HOMETOWN: POINT LOMA, CALIF. ACQ: W (CHI)-'22 EXP: 2nd YEAR



KEY TRANSACTIONS

- Originally signed as a rookie free agent by Chicago on 5/14/21
 Claimed off of waivers by Jacksonville on 9/1/22

PRO

2022 (Jaguars)

- 1/1 at HOU: Saw action on 17 special teams snaps and recorded two special teams tackles 12/22 at NYJ: Saw action on 14 special teams snaps 12/18 vs. DAL: Saw action on 21 special teams snaps

- 12/16 vs. DAL: Saw action on 17 special teams snaps
 12/11 at TEN: Saw action on 17 special teams snaps
 12/4 at DET: Saw action on 16 special teams snaps and recorded one special teams tackle
 11/27 vs. BAL: Saw action on 17 special teams snaps
- 11/13 at K.C.: Saw action on 17 special teams snaps and recorded two special teams tackles and one forced fumble 11/6 vs. L.V.: Saw action on 17 special teams snaps and recorded one special teams tackle

- 10/30 vs. DEN: Saw action on 20 special teams snaps
 10/30 vs. NYG: Saw action on 13 special teams snaps
 10/16 at IND: Saw action on 17 special teams snaps and recorded two special teams tackles
 10/9 vs. HOU: Saw action on 15 special teams snaps
 10/12 vs. HOU: Saw action on 15 special teams snaps
- 10/2 at PHI: Saw action on 16 special teams snaps and recorded one special teams tackle
 9/25 at LAC: Saw action on 16 special teams snaps
 9/18 vs. IND: Saw action on 16 special teams snaps
 9/11 at WAS: Saw action on 17 special teams snaps

2021 (Bears)

- Played in 14 games with Chicago, primarily on special teams... Tallied seven special teams tackles and one fumble recovery
 9/26/21 at CLE: Recovered a fumble on special teams

- Three-year starter at Houston Baptist... Became first player in Houston Baptist football program's seven-year history to sign with NFL team
 Named Southland Conference co-defensive player of the year in 2020 after recording 49 tackles while playing in just four games
 Ranks first all-time in school history with seven fumble recoveries, second with 10.0 sacks and third with 278 tackles

				CAI	EB	10	HNSO	N'S NI	FL RE	GULAF	R SEAS	ON D	IEFENS	IVE	STAT	ISTIC	S										
							T/	CKLE	S				NTERC	EPT	IONS			0. F	UMB				ŝΤ			MIS	C
DATE	TEAM	GP	GS	TK	S	Α	TFL	YDS	SK	YDS	QBH	NO	YDS	LG	TD	PD	FF	FR	TD	YDS	TK	S	Α	FF	FR	S	Α
2021	Bears	14	0	1	0	1	0	0	0.0	0.0	0	0	0	0	0	0	0	0	0	0	7	4	3	0	1	0	0
2022	Jaguars	13	0	0	0	0	0	0	0.0	0.0	0	0	0	0	0	0	0	0	0	0	15	9	6	1	0	0	0
								Went	rom	Jacks	onville	to C	hicago).													
2022	Bears	0	0	0	0	0	0	0	0.0	0.0	0	0	0	0	0	0	0	0	0	0	0	0	0	0	0	0	0
2022	TOTAL	13	0	0	0	0	0	0	0.0	0.0	0	0	0	0	0	0	0	0	0	0	15	9	6	1	0	0	0
NFL TO	TALS	27	0	1	0	1	0	0	0.0	0.0	0	0	0	0	0	0	0	0	0	0	22	13	9	1	1	0	0

SINGLE-GAME HIGHS: DEFENSIVE

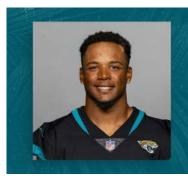
Total Tackles Special Teams Tackles 1 at Detroit Lions, Nov 25, 2021 3 vs. Detroit Lions, Oct 03, 2021 2 at Houston Texans, Jan 01, 2023 ...4 more at 2.

Special Teams Fumble Recoveries 1 at Cleveland Browns, Sep 26, 2021



						T	ACKL	ES			IN	TERC	EPTI	ONS			0. F	UMB	}			ST			MIS	С		
DATE	OPPONENT	P/S	TK	S	Α	SK	YDS	TFL	YDS	QBH	NO	YDS	LG	TD	PD	FF	FR	TD	YDS	ΤK	S	Α	FF	FR	S	Α	W/L	SCORE
09/11	at Commanders	Р	0	0	0	0.0	0.0	0	0	0	0	0	0	0	0	0	0	0	0	2	2	0	0	0	0	0	L	22-28
09/18	Colts	Р	0	0	0	0.0	0.0	0	0	0	0	0	0	0	0	0	0	0	0	1	0	1	0	0	0	0	W	24-0
09/25	at Chargers	Р	0	0	0	0.0	0.0	0	0	0	0	0	0	0	0	0	0	0	0	0	0	0	0	0	0	0	W	38-10
10/02	at Eagles	Р	0	0	0	0.0	0.0	0	0	0	0	0	0	0	0	0	0	0	0	1	0	1	0	0	0	0	L	21-29
10/09	Texans	Р	0	0	0	0.0	0.0	0	0	0	0	0	0	0	0	0	0	0	0	0	0	0	0	0	0	0	L	6-13
10/16	at Colts	Р	0	0	0	0.0	0.0	0	0	0	0	0	0	0	0	0	0	0	0	2	0	2	0	0	0	0	L	27-34
10/23	Giants	Р	0	0	0	0.0	0.0	0	0	0	0	0	0	0	0	0	0	0	0	0	0	0	0	0	0	0	L	17-23
10/30	Broncos	Р	0	0	0	0.0	0.0	0	0	0	0	0	0	0	0	0	0	0	0	0	0	0	0	0	0	0	L	17-21
11/06	Raiders	Р	0	0	0	0.0	0.0	0	0	0	0	0	0	0	0	0	0	0	0	1	1	0	0	0	0	0	W	27-20
11/13	at Chiefs	Р	0	0	0	0.0	0.0	0	0	0	0	0	0	0	0	0	0	0	0	2	2	0	1	0	0	0	L	17-27
11/27	Ravens	Р	0	0	0	0.0	0.0	0	0	0	0	0	0	0	0	0	0	0	0	2	0	2	0	0	0	0	W	28-27
12/04	at Lions	Р	0	0	0	0.0	0.0	0	0	0	0	0	0	0	0	0	0	0	0	1	1	0	0	0	0	0	L	14-40
12/11	at Titans	Р	0	0	0	0.0	0.0	0	0	0	0	0	0	0	0	0	0	0	0	0	0	0	0	0	0	0	W	36-22
2022 TO	TALS	13-0	0	0	0	0.0	0.0	0	0	0	0	0	0	0	0	0	0	0	0	12	6	6	1	0	0	0	5-8	

							,					327		- 17												_		
							ACKL	ES			IN.	TERC	321	ONS			0. Fl	JMB				ST			MIS	C		
DATE	OPPONENT	P/S	TK	S	Α	SK	YDS	TFL	YDS	QBH	NO	YDS	LG	TD	PD	FF	FR	TD	YDS	TK	S	Α	FF	FR	S	Α	W/L/T	SCORE
09/12	at Rams	Р	0	0	0	0.0	0.0	0	0	0	0	0	0	0	0	0	0	0	0	0	0	0	0	0	0	0	L	14-34
09/19	Bengals	Р	0	0	0	0.0	0.0	0	0	0	0	0	0	0	0	0	0	0	0	0	0	0	0	0	0	0	W	20-17
09/26	at Browns	Р	0	0	0	0.0	0.0	0	0	0	0	0	0	0	0	0	0	0	0	1	1	0	0	1	0	0	L	6-26
10/03	Lions	Р	0	0	0	0.0	0.0	0	0	0	0	0	0	0	0	0	0	0	0	3	2	1	0	0	0	0	W	24-14
10/10	at Raiders	Р	0	0	0	0.0	0.0	0	0	0	0	0	0	0	0	0	0	0	0	0	0	0	0	0	0	0	W	20-9
10/17	Packers											ON IN	IACT	IVE I	LIST	-											L	14-24
10/24	at Buccaneers										I	RESEF	RVE/	COV	ID-1	9											L	3-38
10/31	49ers											ON IN	IACT	IVE I	LIST	•											L	22-33
11/08	at Steelers	Р	0	0	0	0.0	0.0	0	0	0	0	0	0	0	0	0	0	0	0	0	0	0	0	0	0	0	L	27-29
11/21	Ravens	Р	0	0	0	0.0	0.0	0	0	0	0	0	0	0	0	0	0	0	0	0	0	0	0	0	0	0	L	13-16
11/25	at Lions	Р	1	0	1	0.0	0.0	0	0	0	0	0	0	0	0	0	0	0	0	0	0	0	0	0	0	0	W	16-14
12/05	Cardinals	Р	0	0	0	0.0	0.0	0	0	0	0	0	0	0	0	0	0	0	0	1	1	0	0	0	0	0	L	22-33
12/12	at Packers	Р	0	0	0	0.0	0.0	0	0	0	0	0	0	0	0	0	0	0	0	1	0	1	0	0	0	0	L	30-45
12/20	Vikings	Р	0	0	0	0.0	0.0	0	0	0	0	0	0	0	0	0	0	0	0	0	0	0	0	0	0	0	L	9-17
12/26	at Seahawks	Р	0	0	0	0.0	0.0	0	0	0	0	0	0	0	0	0	0	0	0	1	0	1	0	0	0	0	W	25-24
01/02	Giants	Р	0	0	0	0.0	0.0	0	0	0	0	0	0	0	0	0	0	0	0	0	0	0	0	0	0	0	W	29-3
01/09	at Vikings	Р	0	0	0	0.0	0.0	0	0	0	0	0	0	0	0	0	0	0	0	0	0	0	0	0	0	0	L	17-31
2021 TO	TALS	14-0	1	0	1	0.0	0.0	0	0	0	0	0	0	0	0	0	0	0	0	7	4	3	0	1	0	0	6-11	



TIM JONES 15

POSITION: WIDE RECEIVER HT: 6-1 WT: 200 DOB: 5-15-1998 **COLLEGE: SOUTHERN MISSISSIPPI** HOMETOWN: BILOXI, MISS. ACQ: FA-'21



@Timnjones5



@timnjones



Originally signed with Jacksonville as an undrafted free agent on 5/1/2021

EXP: 1st YEAR

2022 (Jaguars)

- 1/1 at HOU: Saw action at wide receiver and on special teams
- 12/22 at NYJ: Saw action at wide receiver and on special teams... Had one special teams tackle
- 12/18 vs. DAL: Saw action at wide receiver and on special teams 12/11 at TEN: Saw action at wide receiver and on special teams
- 12/4 at DET: Saw action at wide receiver and on special teams... Caught one pass for 3 yards
- 11/27 vs. BAL: Saw action at wide receiver and on special teams
- 11/13 at K.C.: Saw action at wide receiver and on special teams 11/6 vs. L.V.: Saw action at wide receiver and on special teams
- 10/30 vs. DEN: Saw action at wide receiver and on special teams
- 10/23 vs. NYG: Saw action at wide receiver and caught one pass for seven yards... Saw action on special teams 10/16 at IND: Saw action at wide receiver and on special teams... Caught one pass for 20 yards
- 10/9 vs. HOU: Saw action at wide receiver and on special teams
- 10/2 at PHI: Made his first career NFL start at wide receiver and saw action on special teams
- 9/25 at LAC: Saw action at wide receiver and on special teams
- 9/18 vs. IND: Played 15 special teams snaps
- 9/11 at WAS: Saw action at wide recevier and on special teams

2021 (Jaguars)

Spent season on the practice squad

COLLEGE

- At Southern Mississippie, played in six games during his senior campaign... Caught 30 passes for 480 yards and a career-best four
- touchdown receptions during the season... Finished his four-year career fourth in receptions at the school (150)
 Started in all 13 games his junior year and was voted Second Team All-Conference USA... Led the team in receptions (73) and second in receiving yards (902)

- Second-team Class 6A All-State selection by the Mississippi Association of Coaches at wide receiver
 Selected first-team 4-6A All-Region
- Finished prep career with 209 catches for 3,524 yards and 29 touchdowns

			TI	M JONES' N	FL REGULAR	SEASON RUS	HING/REC	EIVING ST	ATISTICS						
	RECEIVING RUSHING TE TEAM GP GS NO YDS AVG LG TD NO YDS AVG LG														
DATE	TEAM	GP	GS	NO.	YDS.	AVG.	LG	TD	NO.	YDS.	AVG.	LG	TD		
2021	Jaguars	0	0	0	0	0.0	0	0	0	0	0.0	0	0		
2022	Jaguars	16	1	3	30	10.0	20	0	0	0	0.0	0	0		
NFL TO	TALS	16	1	3	30	10.0	20	0	0	0	0.0	0	0		

			TIM	JUNES' NFL I	REGULAR S	EASUN RET	URN STATIS	TICS				
			KICKOFF	RETURNS					PUNT RETU	RNS		
DATE	TEAM	RET.	YDS.	AVG.	LG	TD	NO.	FC	YDS.	AVG.	LG	TD
2021	Jaguars	0	0	0.0	0	0	0	0	0	0.0	0	0
2022	Jaguars	0	0	0.0	0	0	0	0	0	0.0	0	0
NFL TO	TALS	0	0	0.0	0	0	0	0	0	0.0	0	0

SINGLE-GAME HIGHS: RECEIVING


Longest Receptions 20 at Indianapolis Colts, Oct 16, 2022 7 vs. New York Giants, Oct 23, 2022



				REC	EIVING		RUSHING							
DATE	OPPONENT	P/S	NO.	YDS.	AVG.	LG	TD	NO.	YDS.	AVG.	LG	TD	W/L	SCORE
09/11	at Commanders	Р	0	0	0.0	0	0	0	0	0.0	0	0	L	22-28
09/18	Colts	Р	0	0	0.0	0	0	0	0	0.0	0	0	W	24-0
09/25	at Chargers	Р	0	0	0.0	0	0	0	0	0.0	0	0	W	38-10
10/02	at Eagles	S	0	0	0.0	0	0	0	0	0.0	0	0	L	21-29
10/09	Texans	Р	0	0	0.0	0	0	0	0	0.0	0	0	L	6-13
10/16	at Colts	Р	1	20	20.0	20	0	0	0	0.0	0	0	L	27-34
10/23	Giants	Р	1	7	7.0	7	0	0	0	0.0	0	0	L	17-23
10/30	Broncos	Р	0	0	0.0	0	0	0	0	0.0	0	0	L	17-21
11/06	Raiders	Р	0	0	0.0	0	0	0	0	0.0	0	0	W	27-20
11/13	at Chiefs	Р	0	0	0.0	0	0	0	0	0.0	0	0	L	17-27
11/27	Ravens	Р	0	0	0.0	0	0	0	0	0.0	0	0	W	28-27
12/04	at Lions	Р	1	3	3.0	3	0	0	0	0.0	0	0	L	14-40
12/11	at Titans	Р	0	0	0.0	0	0	0	0	0.0	0	0	W	36-22
12/18	Cowboys	Р	0	0	0.0	0	0	0	0	0.0	0	0	W	40-34+
12/22	at Jets	Р	0	0	0.0	0	0	0	0	0.0	0	0	W	19-3
01/01	at Texans	Р	0	0	0.0	0	0	0	0	0.0	0	0	W	31-3
2022 TO	OTALS	16-1	3	30	10.0	20	0	0	0	0.0	0	0	8-8	

^{+ -} Overtime

				REC	EIVING				RU:	SHING				
DATE	OPPONENT	P/S	NO.	YDS.	AVG.	LG	TD	NO.	YDS.	AVG.	LG	TD	W/L	SCORE
09/12	at Texans					N	OT ON RO	STER					L	21-37
09/19	Broncos					N	OT ON RO	STER					L	13-23
09/26	Cardinals					PF	RACTICE S	SQUAD					L	19-31
09/30	at Bengals					PF	RACTICE S	SQUAD					L	21-24
10/10	Titans					PF	RACTICE S	SQUAD					L	19-37
10/17	Dolphins					PF	RACTICE S	SQUAD					W	23-20
10/31	at Seahawks		PRACTICE SQUAD PRACTICE SQUAD											7-31
11/07	Bills			W	9-6									
11/14	at Colts					PF	RACTICE S	SQUAD					L	17-23
11/21	49ers					PF	RACTICE S	SQUAD					L	10-30
11/28	Falcons					PF	RACTICE S	SQUAD					L	14-21
12/05	at Rams					PF	RACTICE S	SQUAD					L	7-37
12/12	at Titans					PF	RACTICE S	SQUAD					L	0-20
12/19	Texans					PF	RACTICE S	SQUAD					L	16-30
12/26	at Jets		PRACTICE SQUAD										L	21-26
01/02	at Patriots					PF	RACTICE S	SQUAD					L	10-50
01/09	Colts					PF	RACTICE S	SQUAD					W	26-11
2021 TO	DTALS	0-0	0	0	0.0	0	0	0	0	0.0	0	0	3-14	



ZAY JONES 7

POSITION: WIDE RECEIVER HT: 6-2 WT: 200 DOB: 3-30-1995 **COLLEGE: EAST CAROLINA HOMETOWN: AUSTIN, TEXAS** ACQ: UFA (L.V.)-'22 EXP: 6th YEAR



@zayjones11



@zay



KEY TRANSACTIONS

- Originally drafted by Buffalo in the second round (37th overall) in the 2017 draft
 Acquired via trade by Las Vegas from Buffalo on 3/19/19
 Signed by Jacksonville as an unrestricted free agent on 3/16/22

PRO

2022 (Jaguars)

- 1/1 at HOU: Started at wide receiver and caught three passes for 24 yards
 12/22 at NYJ: Started at wide receiver and caught one pass for 14 yards
 12/18 vs. DAL: Started at wide receiver and caught six passes for 109 yards and a career-high three touchdowns, marking the third mulit-touchdown game of his career... Jones' 59-yard touchdown reception was the longest of his career... Jones joined Marcedes Lewis (2017), Allen Robinson (2015) and Jimmy Smith (2000) as the only players in franchise history with three receiving TDs in a single game
 12/11 at TEN: Started at wide receiver and caught two passes for 77 yards and one touchdown
 12/4 at DET: Started at wide receiver and caught two passes for 16 yards
 11/27 vs. RAI: Started at wide receiver and set career highs in prepartions (11) and receiving yards (1/5). Caught the game-winning two-

- 11/27 vs. BAL: Started at wide receiver and set career highs in receptions (11) and receiving yards (145)... Caught the game-winning twopoint conversion

- 11/13 at K.C.: Started at wide receiver and caught eight passes for 68 yards
 11/6 vs. L.V.: Started at wide receiver and caught five passes for 40 yards
 10/30 vs. DEN: Started at wide receiver and caught three passes for 28 yards and rushed one time for 7 yards
 10/23 vs. NYG: Started at wide receiver and caught four passees for 54 yards and rushed for 14 yards on one attempt
 10/16 at IND: Started at wide receiver and pasted three passes for 12 yards
- 10/9 vs. HOU: Started at wide receiver and posted three receptions for 12 yards
- 10/2 at PHI: Inactive (ankle)
- 9/25 at LAC: Started at wide receiver and had 10 receptions for 85 yards and one TD... His 10 receptions and 85 receiving yards both led the team
- 9/18 vs. IND: Recorded three receptions for 23 yards
- 9/11 at WAS: Started at wide receiver and caught six passes for 65 yards

2021 (Raiders)

- Appeared in all 17 games and made nine starts, compiling 47 receptions for 546 yards and one TD...Finished third on the team in receptions (47) and fourth in receiving yards (546)
 1/15/22 at CIN: In wild card game against Cincinnati started and recorded five receptions for 61 yards with one TD
- 1/2/22 at IND: Set career highs in receptions (eight) and receiving yards (120)...Marked his first career 100-yard receiving game

2020 (Raiders)

 Appeared in all 16 games for the second time in his career with two starts...Recorded 14 receptions for 154 yards with one TD in his second season with the Raiders

2019 (Bills/Raiders)

- Appeared in 15 games with nine starts between Buffalo and Oakland
- Recorded 20 catches for 147 yards after joining the Silver and Black prior to the Week 7 matchup
 Ended the season with 27 receptions for 216 yards

2018 (Bills)

- Appeared in 16 games for the first time in his career, making 15 starts and logged a career-high 56 receptions for 652 yards and seven TDs. His seven TDs were tied for the second-most in the NFL by a second-year wide receiver in 2018 _____
- Logged five TDs in December, the second-most by a player in December in franchise history...His five TD receptions over the last five games were tied for the most in the NFL with WR Julio Jones

2017 (Bills)

Appeared in 15 contests as a rookie, making 10 starts and compiled 27 receptions for 316 yards (11.7 avg.) and two TDs

- Played four seasons at East Carolina and appeared in 50 games with 41 starts over his four years (2013-16) with the program
 Owns FBS, American Athletic Conference and ECU career (399) and single-season (158) standards in receptions... Fred Biletnikoff Award, William V. Campbell Trophy and Senior CLASS Award Finalist in 2016
 Stands 13th on the all-time NCAA (FBS) receiving yards list with 4,279 yards... Became 19th player in FBS history with 4,000-plus receiving
- yards

 Was named first team All-American in 2016 at East Carolina after he led all NCAA FBS receivers with 158 receptions and 1,746 yards.
- Set a NCAA FBS record with 399 receptions during his collegiate career (2013-16)

- Attended Stephen F. Austin (Texas) High School
- A first-team All-District (15-5A) selection at wide receiver and kick returner in 2012
- Father is Robert Jones, who played 10 seasons in the NFL for the Cowboys, Rams, Dolphins and Washington... He was drafted in the first



round of the 1992 NFL Draft and won three super bowls with the Cowboys

• His brother Cayleb Jones also played in the NFL for the Philadelphia Eagles and Minnesota Vikings

			ZA	Y JONES' N	FL REGULAR S	SEASON RUS	HING/RECE	IVING STA	TISTICS				
					REC	EIVING				RU:	SHING		
DATE	TEAM	GP	GS	NO.	YDS.	AVG.	LG	TD	NO.	YDS.	AVG.	LG	TD
2017	Bills	15	10	27	316	11.7	33	2	0	0	0.0	0	0
2018	Bills	16	15	56	652	11.6	57	7	1	0	0.0	0	0
2019	Bills	5	2	7	69	9.9	23	0	0	0	0.0	0	0
					Went fro	om Buffalo to	Oakland.						
2019	Raiders	10	7	20	147	7.4	16	0	1	3	3.0	3	0
2019	TOTAL	15	9	27	216	8.0	23	0	1	3	3.0	3	0
2020	Raiders	16	2	14	154	11.0	37	1	0	0	0.0	0	0
2021	Raiders	17	9	47	546	11.6	43	1	2	3	1.5	4	0
2022	Jaguars	15	14	78	802	10.3	59t	5	4	18	4.5	14	0
NFL TO	TALS	94	59	249	2,686	10.8	59T	16	8	24	3.0	14	0

	ZAY JONES' NFL POSTSEASON RUSHING/RECEIVING STATISTICS														
	RECEIVING RUSHING														
DATE	TEAM	GP	GS	NO.	YDS.	AVG.	LG	TD	NO.	YDS.	AVG.	LG	TD		
2017	Bills	1	0	2	20	10.0	15	0	0	0	0.0	0	0		
2021	Raiders	1	1	5	61	12.2	17	1	0	0	0.0	0	0		
NFL TO	TALS	2	1	7	81	11.6	17	1	0	0	0.0	0	0		

SINGLE-GAME HIGHS: RUSHING/RECEIVING

Rush Attempts	1 at Indianapolis Colts, Jan 02, 2022 1 at Dallas Cowboys, Nov 25, 2021	Longest Receptions	59t vs. Dallas Cowboys, Dec 18, 2022 57 vs. Los Angeles Chargers, Sep 16, 2018
5 w .	2 more at 1.	Receiving TDs	3 vs. Dallas Cowboys, Dec 18, 2022
Rushing Yards	14 vs. New York Giants, Oct 23, 2022 7 vs. Denver Broncos, Oct 30, 2022		2 vs. Miami Dolphins, Dec 30, 20181 more at 2.
Longest Runs	14 vs. New York Giants, Oct 23, 2022 7 vs. Denver Broncos. Oct 30, 2022	All-Purpose Yards	145 vs. Baltimore Ravens, Nov 27, 2022 119 at Indianapolis Colts, Jan 02, 2022
Receptions	11 vs. Baltimore Ravens, Nov 27, 2022 10 at Los Angeles Chargers, Sep 25, 2022	Special Teams Tackles	1 vs. Cincinnati Bengals, Nov 21, 2021 1 vs. Miami Dolphins, Sep 26, 2021
Receiving Yards	145 vs. Baltimore Ravens, Nov 27, 2022 120 at Indianapolis Colts, Jan 02, 2022	Most TDs	3 vs. Dallas Cowboys, Dec 18, 2022 2 vs. Miami Dolphins, Dec 30, 2018
Receiving Average	18.2 vs. Dallas Cowboys, Dec 18, 2022		1 more at 2.
	17.0 at Los Angeles Chargers, Nov 19, 2017	Miscellaneous Tackles	1 at Indianapolis Colts, Jan 02, 2022 1 vs. Kansas City Chiefs, Nov 14, 2021 4 more at 1.

SINGLE-GAME HIGHS - POSTSEASON: RECEIVING

Receptions	5 at Cincinnati Bengals, Jan 15, 2022	Receiving TDs	1 at Cincinnati Bengals, Jan 15, 2022
	2 at Jacksonville Jaguars, Jan 07, 2018	All-Purpose Yards	61 at Cincinnati Bengals, Jan 15, 2022
Receiving Yards	61 at Cincinnati Bengals, Jan 15, 2022		20 at Jacksonville Jaguars, Jan 07, 2018
	20 at Jacksonville Jaguars, Jan 07, 2018	Most TDs	1 at Cincinnati Bengals, Jan 15, 2022
Receiving Average	12.2 at Cincinnati Bengals, Jan 15, 2022	Miscellaneous Tackles	1 at Cincinnati Bengals, Jan 15, 2022
Longest Receptions	17 at Cincinnati Bengals, Jan 15, 2022		
	15 at Jacksonville Jaguars, Jan 07, 2018		

100-YARD RECEIVING GAMES (3): REGULAR SEASON

DATE	TEAM	NO.	YDS.	AVG.	LG	TD
01/02/22	at Colts	8	120	15.0	42	0
11/27/22	RAVENS	11	145	13.2	29	0
12/18/22	COWBOYS	6	109	18.2	59t	3

				REC	EIVING		RUSHING							
DATE	OPPONENT	P/S	NO.	YDS.	AVG.	LG	TD	NO.	YDS.	AVG.	LG	TD	W/L	SCORE
09/11	at Commanders	S	6	65	10.8	18	0	0	0	0.0	0	0	L	22-28
09/18	Colts	Р	3	23	7.7	10	0	0	0	0.0	0	0	W	24-0
09/25	at Chargers	S	10	85	8.5	16	1	1	0	0.0	0	0	W	38-10
10/02	at Eagles						INACTIV	/E					L	21-29
10/09	Texans	S	3	12	4.0	7	0	0	0	0.0	0	0	L	6-13
10/16	at Colts	S	5	42	8.4	18	0	0	0	0.0	0	0	L	27-34
10/23	Giants	S	4	54	13.5	20	0	1	14	14.0	14	0	L	17-23
10/30	Broncos	S	3	28	9.3	17	0	1	7	7.0	7	0	L	17-21
11/06	Raiders	S	5	40	8.0	22	0	0	0	0.0	0	0	W	27-20
11/13	at Chiefs	S	8	68	8.5	14	0	0	0	0.0	0	0	L	17-27
11/27	Ravens	S	11	145	13.2	29	0	0	0	0.0	0	0	W	28-27
12/04	at Lions	S	2	16	8.0	10	0	0	0	0.0	0	0	L	14-40
12/11	at Titans	S	8	77	9.6	20t	1	0	0	0.0	0	0	W	36-22
12/18	Cowboys	S	6	109	18.2	59t	3	0	0	0.0	0	0	W	40-34+
12/22	at Jets	S	1	14	14.0	14	0	1	-3	-3.0	-3	0	W	19-3
01/01	at Texans	S	3	24	8.0	11	0	0	0	0.0	0	0	W	31-3
2022 TO	OTALS	15-14	78	802	10.3	59T	5	4	18	4.5	14	0	8-8	

^{+ -} Overtime

2021 GAME-BY-GAME REGULAR-SEASON STATISTICS (RAIDERS)

				REC	EIVING		RUSHING							
DATE	OPPONENT	P/S	NO.	YDS.	AVG.	LG	TD	NO.	YDS.	AVG.	LG	TD	W/L	SCORE
09/13	Ravens	Р	2	46	23.0	31t	1	0	0	0.0	0	0	W	33-27+
09/19	at Steelers	Р	0	0	0.0	0	0	0	0	0.0	0	0	W	26-17
09/26	Dolphins	Р	1	15	15.0	15	0	0	0	0.0	0	0	W	31-28+
10/04	at Chargers	Р	1	5	5.0	5	0	0	0	0.0	0	0	L	14-28
10/10	Bears	Р	1	6	6.0	6	0	0	0	0.0	0	0	L	9-20
10/17	at Broncos	Р	0	0	0.0	0	0	0	0	0.0	0	0	W	34-24
10/24	Eagles	Р	1	43	43.0	43	0	0	0	0.0	0	0	W	33-22
11/07	at Giants	S	1	20	20.0	20	0	0	0	0.0	0	0	L	16-23
11/14	Chiefs	S	1	22	22.0	22	0	0	0	0.0	0	0	L	14-41
11/21	Bengals	S	1	20	20.0	20	0	0	0	0.0	0	0	L	13-32
11/25	at Cowboys	Р	5	59	11.8	35	0	1	4	4.0	4	0	W	36-33+
12/05	Football Team	S	3	21	7.0	13	0	0	0	0.0	0	0	L	15-17
12/12	at Chiefs	S	5	25	5.0	9	0	0	0	0.0	0	0	L	9-48
12/20	at Browns	S	6	67	11.2	16	0	0	0	0.0	0	0	W	16-14
12/26	Broncos	S	6	50	8.3	15	0	0	0	0.0	0	0	W	17-13
01/02	at Colts	S	8	120	15.0	42	0	1	-1	-1.0	-1	0	W	23-20
01/09	Chargers	S	5	27	5.4	11	0	0	0	0.0	0	0	W	35-32+
2021 TO	OTALS	17-9	47	546	11.6	43	1	2	3	1.5	4	0	10-7	

^{+ -} Overtime

2021 GAME-BY-GAME POSTSEASON STATISTICS (RAIDERS)

			RECEIVING					RUS	SHING				
DATE OPPONENT	P/S	NO.	YDS.	AVG.	LG	TD	NO.	YDS.	AVG.	LG	TD	W/L	SCORE
01/15 at Bengals	S	5	61	12.2	17	1	0	0	0.0	0	0	L	19-26
2021 TOTALS	1-1	5	61	12.2	17	1	0	0	0.0	0	0	0-1	



MARVIN JONES JR. 11

POSITION: WIDE RECEIVER HT: 6-2 WT: 199 DOB: 3-12-1990 **COLLEGE: CALIFORNIA** HOMETOWN: LONG BEACH, CALIF. ACQ: UFA (DET)-'21



@MarvinJonesJr



@marvinjonesjr



Originally drafted by Cincinnati in the fifth round (166th overall) of the 2012 draft
 Signed by Detroit as an unrestricted free agent on 3/16/16

EXP: 11th YEAR

- Signed with Jacksonville as an unrestricted free agent on 3/17/21

2022 (Jaguars)

- 1/1 at HOU: Started at wide receiver and caught six passes for 61 yards
 12/22 at NYJ: Caught three passes for 15 yards
 12/18 vs. DAL: Started at wide recevier and caught two passes for 17 yards and one touchdown
 12/11 at TEN: Started at wide receiver and caught one pass for 22 yards
 12/12 or DET: Caught one page for 17 yards

- 12/4 at DET: Caught one pass for 17 yards
 11/27 vs. BAL: Caught three passes for 22 yards and a touchdown reception with 14 seconds remaining to bring the Jaguars within one point, setting up a game-winning two-point conversion
 11/13 at K.C.: Started at wide receiver and caught one pass for 33 yards
 11/6 vs. L.V.: Started at wide receiver and caught five passes for 48 yards

- 10/30 vs. DEN: Started at wide receiver 10/23 vs. NYG: Caught four passes for 57 yards
- 10/16 at IND: Inactive (hamstring)
- 10/9 vs. HOU: Caught seven passes for a team-leading 104 yards to surpass 7,000 receiving yards in his career
- 10/2 at PHI: Started at wide receiver
- 9/25 at LAC: Started at wide receiver and caught four passes for 33 yards, extending his streak to 117 consecutive games with a reception... Jones Jr. caught an 11-yard touchdown pass in the fourth quarter
 • 9/18 vs. IND: Caught three passes for 33 yards, marking his 116th consecutive game with a reception
 • 9/11 at WAS: Started at wide receiver and caught four passes for 38 yards

2021 (Jaguars)

- Voted a team captain for the 2021 season
- Jones has had a reception in 114 straight games, the sixth-longest active streak in the NFL Finished 2021 with 73 receptions for 832 yards and 4 touchdowns in 17 games (16 starts)
- 1/9 vs. IND: Started at wide receiver and led the team in receptions (seven) and receiving yards (88)... Also had one receiving touchdown 12/12 at TEN: Started for the 100th time in his career and recorded six receptions for 70 yards
- 10/17 vs. MIA: Hauled in seven receptions for a team-high 100 yards and one touchdown, marking the 13th 100-yard receiving game of his
- 9/19 vs. DEN: Caught six passes for 55 yards, including a 25-yard TD on the team's opening drive
- 9/12 at HOU: Started at wide receiver and had five receptions for 77 yards and one TD in his Jaguars debut

2020 (Lions)

- Recorded three 100-yard performances, tying his single-season career high... Appeared in 16 games (all starts) and finished with 76 receptions for 978 yards (12.9 avg.) and nine touchdowns
 11/15 at WAS: Recorded eight receptions for 96 yards (12.0 avg.) and one touchdown
 12/6 at CHI: Produced the 10th 100-yard game of his carer with eight receptions for 116 yards (14.5 avg.) and a touchdown
 1/3/21 vs. MIN: Registered eight receptions for 180 yards (22.5 avg.) and two touchdowns

2019 (Lions)

- Finished the season with 62 receptions for 779 yards and nine touchdowns, tying for fourth in the NFL for receiving touchdowns, despite being placed on IR in Week 15
- 9/22 at PHI: Totaled six receptions for 101 yards (16.8 avg.), including the game-winning receiving touchdown
 10/20 vs. MIN: Set a career-high with 10 receptions for 93 yards (9.3 avg.) and tied a career high and franchise high with four receiving touchdowns, including three in the first half... It marked his second career game with four receiving touchdowns, joining Jerry Rice and Sterling Sharpe as the only players in NFL history with multiple four receiving touchdown games since 1950

- Totaled 62 catches, 779 yards and nine touchdowns
- 10/28 vs. SEA: Recorded seven receptions for 117 yards (16.7 avg.) and two touchdowns

- Finished the year with 61 receptions, a career-high 1,101 yards and nine touchdowns
 10/15 at NO: Hauled in six receptions for 96 yards and one touchdown
 10/29 vs. PIT: Recorded 128 yards on six receptions and surpassed 3,000 career yards

2016 (Lions)

- In his first season with Detroit, totaled 930 receiving yards on 55 receptions 9/18 vs. TEN: Recorded his second-career 100-yard receiving game by catching eight balls for 118 yards
- 9/ 25 GB: His 205 receiving yards set a new career single-game high, including a career long 73-yard TD reception



2015 (Bengals)

- Rebounded from his season-ending injury in 2014 to start 13 of 16 games in his final season in Cincinnati
- Finished the season with career highs in receptions (65) and receiving yards (816) and also tallied four touchdowns

2014 (Bengals)

- Missed the first three games of the regular season with a foot injury
 Injured his ankle upon returning to practice in late September and was placed on Reserve/Injured for the remainder of the season

2013 (Bengals)

- Played in all 16 games (three starts) for the first time in his career, hauling in 51 receptions for 712 yards and a career-high 10
- touchdowns

 10/27 vs. NYJ: Set a franchise record by racking up four touchdowns to go along with eight receptions for 122 yards

2012 (Bengals)

- As a rookie, appeared in 11 games with five starts and totaled 18 receptions for 201 yards and one touchdown
 Moved into a starting role during the season's final stretch, catching 10 passes for 110 yards over the final two games
 12/30 vs. BAL: Scored his first-career touchdown on an 11-yard pass from QB Andy Dalton

- Played four seasons (2008-11) at California, seeing action in 43 games and had all 38 of his starts in his last three seasons
 His 156 career receptions tied for seventh in school history, his 2,270 yards ranked sixth and his 13 receiving touchdowns tied for eighth

- Last offseason, commemorated Juneteenth by performing Lift Ev'ry Voice and Sing at the historic Ritz Theatre in Jacksonville
 Started learning spanish in 2016 and is now a fluent spanish speaker
- He began singing in his church choir at the age of three, and as he grew older, he was offered an opportunity to receive his own music deal
 Auditioned on American Idol in 2017
- He and his wife, Jasymn, have five children together Marvin III, Mareon, Murrell, Mya and Marlo
- Majored in African American Studies at California

MARVIN JONES JR.'S NFL REGULAR SEASON RUSHING/RECEIVING STATISTICS													
					REC	EIVING				RU:	SHING		
DATE	TEAM	GP	GS	NO.	YDS.	AVG.	LG	TD	NO.	YDS.	AVG.	LG	TD
2012	Bengals	11	5	18	201	11.2	23	1	3	47	15.7	37	0
2013	Bengals	16	3	51	712	14.0	45	10	8	65	8.1	34	0
2014	Bengals	0	0	0	0	0.0	0	0	0	0	0.0	0	0
2015	Bengals	16	13	65	816	12.6	47	4	5	33	6.6	30	0
2016	Lions	15	15	55	930	16.9	73t	4	1	3	3.0	3	0
2017	Lions	16	16	61	1,101	18.0	58	9	0	0	0.0	0	0
2018	Lions	9	9	35	508	14.5	39t	5	0	0	0.0	0	0
2019	Lions	13	11	62	779	12.6	47	9	2	0	0.0	4	0
2020	Lions	16	16	76	978	12.9	43t	9	0	0	0.0	0	0
2021	Jaguars	17	16	73	832	11.4	33	4	0	0	0.0	0	0
2022	Jaguars	15	10	44	500	11.4	37	3	0	0	0.0	0	0
NFL TO	TALS	144	114	540	7,357	13.6	73T	58	19	148	7.8	37	0

	MARVIN JONES JR.'S NFL POSTSEASON RUSHING/RECEIVING STATISTICS												
					REC	EIVING				RU:	SHING		
DATE	TEAM	GP	GS	NO.	YDS.	AVG.	LG	TD	NO.	YDS.	AVG.	LG	TD
2012	Bengals	1	1	3	34	11.3	15	0	0	0	0.0	0	0
2013	Bengals	1	0	8	130	16.3	49	0	0	0	0.0	0	0
2015	Bengals	1	1	4	32	8.0	13	0	0	0	0.0	0	0
2016	Lions	1	1	4	81	20.3	30	0	0	0	0.0	0	0
NFL TO	TALS	4	3	19	277	14.6	49	0	0	0	0.0	0	0

			MARVIN (JONES JR.'S	NFL REGUL	AR SEASON	RETURN ST	ATISTICS				
			KICKOFF	RETURNS					PUNT RETU	RNS		
DATE	TEAM	RET.	YDS.	AVG.	LG	TD	NO.	FC	YDS.	AVG.	LG	TD
2012	Bengals	0	0	0.0	0	0	0	0	0	0.0	0	0
2013	Bengals	0	0	0.0	0	0	0	0	0	0.0	0	0
2014	Bengals	0	0	0.0	0	0	0	0	0	0.0	0	0
2015	Bengals	0	0	0.0	0	0	0	0	0	0.0	0	0
2016	Lions	0	0	0.0	0	0	0	0	0	0.0	0	0
2017	Lions	0	0	0.0	0	0	0	0	0	0.0	0	0
2018	Lions	0	0	0.0	0	0	0	0	0	0.0	0	0
2019	Lions	0	0	0.0	0	0	0	0	0	0.0	0	0
2020	Lions	0	0	0.0	0	0	0	0	0	0.0	0	0
2021	Jaguars	0	0	0.0	0	0	0	0	0	0.0	0	0
2022	Jaguars	0	0	0.0	0	0	0	0	0	0.0	0	0
NFL TO	TALS	0	0	0.0	0	0	0	0	0	0.0	0	0



			MARVI	N JONES JR.	'S NFL POS	TSEASON R	ETURN STA1	ISTICS				
			KICKOFF	RETURNS					PUNT RETU	RNS		
DATE	TEAM	RET.	YDS.	AVG.	LG	TD	NO.	FC	YDS.	AVG.	LG	TD
2012	Bengals	0	0	0.0	0	0	0	0	0	0.0	0	0
2013	Bengals	0	0	0.0	0	0	0	0	0	0.0	0	0
2015	Bengals	0	0	0.0	0	0	0	0	0	0.0	0	0
2016	Lions	0	0	0.0	0	0	0	0	0	0.0	0	0
NFL TO	TALS	0	0	0.0	0	0	0	0	0	0.0	0	0

SINGLE-GAME HIGHS: RUSHING/RECEIVING

Rush Attempts	2 vs. Minnesota Vikings, Dec 22, 2013	Longest Receptions	73t at Green Bay Packers, Sep 25, 2016
	1 vs. Dallas Cowboys, Nov 17, 2019		58 vs. Chicago Bears, Dec 16, 2017
	16 more at 1.	Receiving TDs	4 vs. Minnesota Vikings, Oct 20, 2019
Rushing Yards	37 vs. Dallas Cowboys, Dec 09, 2012		4 vs. New York Jets, Oct 27, 2013
_	34 at Buffalo Bills, Oct 13, 2013	All-Purpose Yards	205 at Green Bay Packers, Sep 25, 2016
Longest Runs	37 vs. Dallas Cowboys, Dec 09, 2012	-	180 vs. Minnesota Vikings, Jan 03, 2021
	34 at Buffalo Bills, Oct 13, 2013	Special Teams Tackles	2 vs. New England Patriots, Oct 06, 2013
Receptions	10 at Tennessee Titans, Dec 20, 2020		1 at Buffalo Bills, Oct 13, 2013
	10 vs. Minnesota Vikings, Oct 20, 2019		1 more at 1.
Receiving Yards	205 at Green Bay Packers, Sep 25, 2016	Most TDs	4 vs. Minnesota Vikings, Oct 20, 2019
	180 vs. Minnesota Vikings, Jan 03, 2021		4 vs. New York Jets, Oct 27, 2013
Receiving Average	34.2 at Green Bay Packers, Sep 25, 2016	Miscellaneous Tackles	1 at Tennessee Titans, Dec 12, 2021
	28.3 vs. Chicago Bears, Dec 16, 2017		1 vs. Minnesota Vikings, Jan 03, 2021
			10 more at 1.
	SINGLE-GAME HIGHS -	POSTSEASON: RECEIVING	
D	0 C D: 01 OF 001/	Laurant Danastiana	/O C D: OI OF OO1/

Receiving Yards	205 at Green Bay Packers, Sep 25, 2016	Most I Ds	4 vs. Minnesota Vikings, Oct 20, 2019
	180 vs. Minnesota Vikings, Jan 03, 2021		4 vs. New York Jets, Oct 27, 2013
Receiving Average	34.2 at Green Bay Packers, Sep 25, 2016	Miscellaneous Tackles	
	28.3 vs. Chicago Bears, Dec 16, 2017		1 vs. Minnesota Vikings, Jan 03, 2021 10 more at 1.
	SINGLE-GAME HIGH	S - POSTSEASON: RECEIVING	
Receptions	8 vs. San Diego Chargers, Jan 05, 2014	Longest Receptions	49 vs. San Diego Chargers, Jan 05, 2014
	4 at Seattle Seahawks, Jan 07, 2017		30 at Seattle Seahawks, Jan 07, 2017
	1 more at 4.	All-Purpose Yards	130 vs. San Diego Chargers, Jan 05, 2014
Receiving Yards	130 vs. San Diego Chargers, Jan 05, 2014		81 at Seattle Seahawks, Jan 07, 2017
•	81 at Seattle Seahawks, Jan 07, 2017	Miscellaneous Tackles	1 vs. San Diego Chargers, Jan 05, 2014
Receiving Average	20.3 at Seattle Seahawks, Jan 07, 2017		
	16.3 vs. San Diego Chargers, Jan 05, 2014		

100-YARD RECEIVING GAMES (14): REGULAR SEASON

DATE	TEAM	NO.	YDS.	AVG.	LG	TD
10/27/13	JETS	8	122	15.3	45	4
09/18/16	TITANS	8	118	14.8	47	0
09/25/16	at Packers	6	205	34.2	73t	2
10/29/17	STEELERS	6	128	21.3	43	0
11/06/17	at Packers	7	107	15.3	25t	2
11/23/17	VIKINGS	6	109	18.2	43t	2
10/28/18	SEAHAWKS	7	117	16.7	39t	2
09/22/19	at Eagles	6	101	16.8	27	1
11/03/19	at Raiders	8	126	15.8	47	1
12/06/20	at Bears	8	116	14.5	25t	1
12/20/20	at Titans	10	112	11.2	39	1
01/03/21	VIKINGS	8	180	22.5	43t	2
10/17/21	DOLPHINS	7	100	14.3	28t	1
10/09/22	TEXANS	7	104	14.9	37	0
		100-YARD R	ECEIVING GAMES (1): POS	TSEASON		
DATE	TEAM	NO.	YDS.	AVG.	LG	TD
01/05/14	CHARGERS	8	130	16.3	49	0

				REC	EIVING				RUS	SHING				
DATE	OPPONENT	P/S	NO.	YDS.	AVG.	LG	TD	NO.	YDS.	AVG.	LG	TD	W/L	SCORE
09/11	at Commanders	S	4	38	9.5	12	0	0	0	0.0	0	0	L	22-28
09/18	Colts	S	3	33	11.0	13	0	0	0	0.0	0	0	W	24-0
09/25	at Chargers	S	4	33	8.3	11t	1	0	0	0.0	0	0	W	38-10
10/02	at Eagles	S	0	0	0.0	0	0	0	0	0.0	0	0	L	21-29
10/09	Texans	Р	7	104	14.9	37	0	0	0	0.0	0	0	L	6-13
10/16	at Colts						INACTIV	/E					L	27-34
10/23	Giants	Р	4	57	14.3	28	0	0	0	0.0	0	0	L	17-23
10/30	Broncos	S	0	0	0.0	0	0	0	0	0.0	0	0	L	17-21
11/06	Raiders	S	5	48	9.6	15	0	0	0	0.0	0	0	W	27-20
11/13	at Chiefs	S	1	33	33.0	33	0	0	0	0.0	0	0	L	17-27
11/27	Ravens	Р	3	22	7.3	10t	1	0	0	0.0	0	0	W	28-27
12/04	at Lions	Р	1	17	17.0	17	0	0	0	0.0	0	0	L	14-40
12/11	at Titans	S	1	22	22.0	22	0	0	0	0.0	0	0	W	36-22
12/18	Cowboys	S	2	17	8.5	10t	1	0	0	0.0	0	0	W	40-34+
12/22	at Jets	Р	3	15	5.0	7	0	0	0	0.0	0	0	W	19-3
01/01	at Texans	S	6	61	10.2	17	0	0	0	0.0	0	0	W	31-3
2022 TO	OTALS	15-10	44	500	11.4	37	3	0	0	0.0	0	0	8-8	

^{+ -} Overtime

				REC	EIVING				RUS	SHING				
DATE	OPPONENT	P/S	NO.	YDS.	AVG.	LG	TD	NO.	YDS.	AVG.	LG	TD	W/L	SCORE
09/12	at Texans	S	5	77	15.4	33	1	0	0	0.0	0	0	L	21-37
09/19	Broncos	S	6	55	9.2	25t	1	0	0	0.0	0	0	L	13-23
09/26	Cardinals	S	6	62	10.3	14	0	0	0	0.0	0	0	L	19-31
09/30	at Bengals	Р	3	24	8.0	10	0	0	0	0.0	0	0	L	21-24
10/10	Titans	S	1	25	25.0	25	0	0	0	0.0	0	0	L	19-37
10/17	Dolphins	S	7	100	14.3	28t	1	0	0	0.0	0	0	W	23-20
10/31	at Seahawks	S	5	35	7.0	13	0	0	0	0.0	0	0	L	7-31
11/07	Bills	S	3	21	7.0	12	0	0	0	0.0	0	0	W	9-6
11/14	at Colts	S	2	35	17.5	23	0	0	0	0.0	0	0	L	17-23
11/21	49ers	S	4	52	13.0	22	0	0	0	0.0	0	0	L	10-30
11/28	Falcons	S	4	43	10.8	21	0	0	0	0.0	0	0	L	14-21
12/05	at Rams	S	2	11	5.5	6	0	0	0	0.0	0	0	L	7-37
12/12	at Titans	S	6	70	11.7	31	0	0	0	0.0	0	0	L	0-20
12/19	Texans	S	2	14	7.0	9	0	0	0	0.0	0	0	L	16-30
12/26	at Jets	S	8	74	9.3	19	0	0	0	0.0	0	0	L	21-26
01/02	at Patriots	S	2	46	23.0	24	0	0	0	0.0	0	0	L	10-50
01/09	Colts	S	7	88	12.6	29	1	0	0	0.0	0	0	W	26-11
2021 TO	OTALS	17-16	73	832	11.4	33	4	0	0	0.0	0	0	3-14	



GREGORY JUNIOR 34

POSITION: CORNERBACK HT: 6-0 WT: 190 DOB: 6-21-1999 **COLLEGE: OUACHITA BAPTIST** HOMETOWN: CROSSETT, ARK.

ACQ: D6-'22 EXP: R



@objunior27



@objunior_



• Originally drafted by Jacksonville in the sixth round (197th overall) in the 2022 draft

2022 (Jaguars)

- 1/1 at HOU: Appeared in his first career game and recorded six tackles (five solo)
 12/22 at NYJ: Inactive

COLLEGE

- Appeared in 11 games in 2021 and totaled 46 tackles (33 solo) and seven passes defensed
 In 2019, played in nine games and had 26 tackles and one pass defensed
 In his sophomore season, saw action in 13 games and recorded 42 tackles (26 solo), five passes defensed and one INT
 In 2017, played in 10 games and recorded 14 tackles (13 solo) and three passes defensed

- Became the first ever draft pick in the history of Ouachita Baptist University
 Graduated with a degree in kinesiology and pre-professional studies
 Favorite athlete growing up was LeBron James

				GRI	G 0	RY	JUNIC	DR'S N	FL RE	GULAI	R SEAS	SON E	EFENS	IVE S	Alf		S										
							T	ACKLE	S				NTERO	EPTI	ONS	3		0. F	UME	3			ST			MIS	C
DATE	TEAM	GP	GS	TK	S	Α	TFL	YDS	SK	YDS	QBH	NO	YDS	LG	TD	PD	FF	FR	TD	YDS	TK	S	Α	FF	FR	S	Α
2022	Jaguars	1	0	6	5	1	0	0	0.0	0.0	0	0	0	0	0	0	0	0	0	0	0	0	0	0	0	0	0
NFL TO	TALS	1	0	6	5	1	0	0	0.0	0.0	0	0	0	0	0	0	0	0	0	0	0	0	0	0	0	0	0

SINGLE-GAME HIGHS: DEFENSIVE

Total Tackles 6 at Houston Texans, Jan 01, 2023 Solo Tackles 5 at Houston Texans, Jan 01, 2023

2022 GAME-BY-GAME REGULAR-SEASON STATISTICS (JAGUARS)

					T	ACKLES	S			11	NTERC	EPTI0	NS		0. F	UMB			Sī			ΜI	SC		
DATE	OPPONENT	P/S	TK	S A	SK	YDS 1	ΓFL	YDS	QBH	NO	YDS	LG T	D PI) FF	FFR	TD	YDS	TK	S A	FF	FR	S	Α	W/L	SCORE
09/11	at Commanders										PRAC	TICE	SQUA	D										L	22-28
09/18	Colts										PRAC	TICE	SQUA	νD										W	24-0
09/25	at Chargers										PRAC	TICE	SQUA	νD										W	38-10
10/02	at Eagles										PRAC	TICE	SQUA	νD										L	21-29
10/09	Texans										PRAC	TICE	SQUA	νD										L	6-13
10/16	at Colts										PRAC	TICE	SQUA	νD										L	27-34
10/23	Giants										PRAC	TICE	SQUA	νD										L	17-23
10/30	Broncos										PRAC	TICE	SQUA	νD										L	17-21
11/06	Raiders										PRAC	TICE	SQUA	νD										W	27-20
11/13	at Chiefs										PRAC	TICE	SQUA	νD										L	17-27
11/27	Ravens										PRAC	TICE	SQUA	νD										W	28-27
12/04	at Lions										PRAC	TICE	SQUA	νD										L	14-40
12/11	at Titans										PRAC	TICE	SQUA	νD										W	36-22
12/18	Cowboys										PRAC	TICE	SQUA	νD										W	40-34+
12/22	at Jets										- 1	NACTI	IVE											W	19-3
01/01	at Texans	Р	6	5 1	0.0	0.0	0	0	0	0	0	0	0		0 0	0	0	0	0 0	0	0	0	0	W	31-3
2022 TO	OTALS	1-0	6	5 1	0.0	0.0	0	0	0	0	0	0	0) (0 0	0	0	0	0 0	0	0	0	0	8-8	

+ - Overtime





ARDEN KEY 49

POSITION: OUTSIDE LINEBACKER HT: 6-5 WT: 240 DOB: 5-3-1996

COLLEGE: LSU

HOMETOWN: COLLEGE PARK, GA.

ACQ: UFA (S.F.)-'22 **EXP: 5th YEAR**





KEY TRANSACTIONS

- Orginally selected by Las Vegas in the third round (87th overall) of the 2018 Draft
- Signed by San Francisco as an unrestricted free agent on 4/23/
- Signed by Jacksonville as an undrestricted free agent on 3/30/22

PRO

2022 (Jaguars)

- 1/1 at HOU: Started at outside linebacker and recorded two tackles (one solo) and one QB hit
 12/22 at NYJ: Started at outside linebacker and saw action on special teams and recorded one tackle and one QB hit
- 12/18 vs. DAL: Started at outside linebacker and saw action on special teams and recorded three tackles (one solo) two QB hits, and 1.5
- 12/11 at TEN: Saw action on defense and on special teams and recorded four tackles (two solo), 1.0 sack, and one fumble recovery
- 12/4 at DET: Saw action on defense and special teams and recoreded three tackles (two solo)
- 11/27 vs. BAL: Saw action on defense and special teams and recorded one QB hit and one pass defensed
- 11/13 at K.C.: Saw action on defense and on special teams and posted two solo tackles 11/6 vs. L.V.: Saw action on defense and on special teams and posted one tackle
- 10/30 vs. DEN: Saw action on defense and special teams and posted two total tackles (one solo) including one tackle for loss, 1.0 sack, and one pass defensed
- 10/23 vs. NYG: Saw action on defense and on special teams and posted two solo tackles 10/16 at IND: Saw action on defense and special teams and posted one tackle
- 10/9 vs. HOU: Saw action on defense and special teams and posted two QB hits
- 10/2 at PHI: Saw action on defense and special teams and recorded one solo tackle
- 9/25 at LAC: Saw action along the defensive line and posted one tackle for loss
- 9/18 vs. IND: Posted 1.0 sack and played 15 defensive snaps
- 9/11 at WAS: Saw action on defense

2021 (49ers)

- Appeared in all 17 games and totaled 22 tackles (11 solo), 6.5 sacks and one pass defensed
 11/15 vs. LAR: Registered two tackles and 1.0 sack

2020 (Raiders)

Saw action in 14 games and compiled 15 tackles, including two tackles for loss, 11 QB hits and two passes defensed

2019 (Raiders)

• Played in seven games and totaled four tackles and 2.0 sacks

2018 (Raiders)

Appeared in all 16 contests and made 10 starts... Registered 30 total tackles and 1.0 sack

- Played in 31 games making 27 starts in three seasons at LSU... Recorded 131 total tackles, 26.5 tackles for loss and 21.0 sacks
- Selected First-Team All SEC in 2016 after compiling 56 total tackles, 12.0 sacks and 14.5 tackles for loss.. His 12.0 sacks set the singleseason LSU sack record

PERSONAL

- Attended Hapeville Charter Academy in Atlanta, Ga
- Son of Nicole Spencer and Arden Key Sr
- Majored in interdisciplinary studies at LSU

					ARD	EN K	EY'S	NFL R	EGULA	R SEAS	ON DE	FENS	IVE S	TATI	STIC	S											
							U	ACKL	ES			11	NTERC	EPT	IONS	3		0. F	UME	3			ST			MIS	SC
DATE	TEAM	GP	GS	TK	S	Α	TFL	YDS	SK	YDS	QBH	NO	YDS	J	TD	PD	픾	FR	TD	YDS	TK	S	Α	FF	FR	S	Α
2018	Raiders	16	10	30	21	9	4	10	1.0	8.0	11	0	0	0	0	0	0	0	0	0	0	0	0	0	0	0	0
2019	Raiders	7	0	4	3	1	2	23	2.0	23.0	4	0	0	0	0	0	0	0	0	0	0	0	0	0	0	0	0
2020	Raiders	14	0	15	10	5	2	3	0.0	0.0	11	0	0	0	0	2	0	0	0	0	0	0	0	0	0	0	0
2021	49ers	17	0	22	11	11	5	38	6.5	51.5	17	0	0	0	0	1	0	0	0	0	0	0	0	0	0	0	0
2022	Jaguars	16	3	24	15	9	5	29	4.5	30.5	12	0	0	0	0	2	0	1	0	0	0	0	0	0	0	0	0
NFL TO	TALS	70	13	95	60	35	18	103	14.0	113.0	55	0	0	0	0	5	0	1	0	0	0	0	0	0	0	0	0



					A	ĶΟ	EN KE	Y'S NF	L POS	STSEA	SON D	EFEN	SIVE S	TATI	STIC	S											
							T	ACKLE	S				NTERO	EPT	ONS			0. F	UME	3			ST			MIS	SC
DATE	TEAM	GP	GS	TK	S	Α	TFL	YDS	SK	YDS	QBH	Ы	YDS	LG	TD	PD	FF	FR	TD	YDS	TK	S	Α	FF	FR	S	Α
2021	49ers	3	0	2	1	1	0	0	0.0	0.0	0	0	0	0	0	0	0	0	0	0	0	0	0	0	0	0	0
NFL TO	TALS	3	0	2	1	1	0	0	0.0	0.0	0	0	0	0	0	0	0	0	0	0	0	0	0	0	0	0	0

SINGLE-GAME HIGHS: DEFENSIVE

Total Tackles 4 at Tennessee Titans, Dec 11, 2022 **Passes Defensed**

4 vs. Los Angeles Chargers, Nov 11, 2018 1 vs. Denver Broncos, Oct 30, 2022

1 vs. Baltimore Ravens. Nov 27, 2022

...1 more at 4.3 more at 1.

Solo Tackles 4 vs. Seattle Seahawks, Oct 14, 2018 Fumble Recoveries 1 at Tennessee Titans, Dec 11, 2022 Tackles For Loss 1 vs. Dallas Cowboys, Dec 18, 2022

1.5 vs. Dallas Cowboys, Dec 18, 2022 1 at Tennessee Titans, Dec 11, 2022

1.0 at Tennessee Titans, Dec 11, 2022 ...16 more at 1.

...10 more at 1.0.

SINGLE-GAME HIGHS - POSTSEASON: DEFENSIVE

Total Tackles 1 at Green Bay Packers, Jan 22, 2022 Solo Tackles 1 at Dallas Cowboys, Jan 16, 2022

1 at Dallas Cowboys, Jan 16, 2022

2022 GAME-BY-GAME REGULAR-SEASON STATISTICS (JAGUARS)

						T/	CKLE	S			IN	ITERC	PΤ	ONS	,		0. Fl	JME	}		S	T			MIS	С		
DATE	OPPONENT	P/S	TK	S	Α	SK	YDS	TFL	YDS	QBH	NO	YDS	LG	TD	PD	FF	FR	TD	YDS	TK	S	\ FI	FF	R	S	Α	W/L	SCORE
09/11	at Commanders	Р	0	0	0	0.0	0.0	0	0	0	0	0	0	0	0	0	0	0	0	0	0 () ()	0	0	0	L	22-28
09/18	Colts	Р	1	1	0	1.0	8.0	1	8	1	0	0	0	0	0	0	0	0	0	0	0 () ()	0	0	0	W	24-0
09/25	at Chargers	Р	1	1	0	0.0	0.0	1	0	0	0	0	0	0	0	0	0	0	0	0	0 () ()	0	0	0	W	38-10
10/02	at Eagles	Р	1	1	0	0.0	0.0	0	0	0	0	0	0	0	0	0	0	0	0	0	0 () ()	0	0	0	L	21-29
10/09	Texans	Р	0	0	0	0.0	0.0	0	0	2	0	0	0	0	0	0	0	0	0	0	0 () ()	0	0	0	L	6-13
10/16	at Colts	Р	1	1	0	0.0	0.0	0	0	0	0	0	0	0	0	0	0	0	0	0	0 () ()	0	0	0	L	27-34
10/23	Giants	Р	2	2	0	0.0	0.0	0	0	0	0	0	0	0	0	0	0	0	0	0	0 () ()	0	0	0	L	17-23
10/30	Broncos	Р	2	1	1	1.0	7.0	1	7	2	0	0	0	0	1	0	0	0	0	0	0 () ()	0	0	0	L	17-21
11/06	Raiders	Р	1	0	1	0.0	0.0	0	0	0	0	0	0	0	0	0	0	0	0	0	0 () ()	0	0	0	W	27-20
11/13	at Chiefs	Р	2	2	0	0.0	0.0	0	0	0	0	0	0	0	0	0	0	0	0	0	0 () ()	0	0	0	L	17-27
11/27	Ravens	Р	0	0	0	0.0	0.0	0	0	1	0	0	0	0	1	0	0	0	0	0	0 () ()	0	0	0	W	28-27
12/04	at Lions	Р	3	2	1	0.0	0.0	0	0	0	0	0	0	0	0	0	0	0	0	0	0 () ()	0	0	0	L	14-40
12/11	at Titans	Р	4	2	2	1.0	6.0	1	6	2	0	0	0	0	0	0	1	0	0	0	0 () ()	0	0	0	W	36-22
12/18	Cowboys	S	3	1	2	1.5	9.5	1	8	2	0	0	0	0	0	0	0	0	0	0	0 () ()	0	0	0	W	40-34+
12/22	at Jets	S	1	0	1	0.0	0.0	0	0	1	0	0	0	0	0	0	0	0	0	0	0 () ()	0	0	0	W	19-3
01/01	at Texans	S	2	1	1	0.0	0.0	0	0	1	0	0	0	0	0	0	0	0	0	0	0 () ()	0	0	0	W	31-3
2022 TO	TALS	16-3	24	15	9	4.5	30.5	5	29	12	0	0	0	0	2	0	1	0	0	0	0 () ()	0	0	0	8-8	

^{+ -} Overtime

Sacks


						T/	ACKLE	S			١N	ITERC	EPT	ONS			0. Fl	JMB				ST			MIS	C		
DATE	OPPONENT	P/S	TK	S	Α	SK	YDS '	TFL	YDS	QBH	NO	YDS	LG	TD	PD	FF	FR	TD	YDS	TK	S	Α	FF	FR	S	Α	W/L	SCORE
09/12	at Lions	Р	1	1	0	0.0	0.0	0	0	0	0	0	0	0	0	0	0	0	0	0	0	0	0	0	0	0	W	41-33
09/19	at Eagles	Р	1	1	0	0.0	0.0	0	0	1	0	0	0	0	1	0	0	0	0	0	0	0	0	0	0	0	W	17-11
09/26	Packers	Р	0	0	0	0.0	0.0	0	0	0	0	0	0	0	0	0	0	0	0	0	0	0	0	0	0	0	L	28-30
10/03	Seahawks	Р	2	1	1	0.0	0.0	0	0	0	0	0	0	0	0	0	0	0	0	0	0	0	0	0	0	0	L	21-28
10/10	at Cardinals	Р	1	0	1	0.0	0.0	0	0	0	0	0	0	0	0	0	0	0	0	0	0	0	0	0	0	0	L	10-17
10/24	Colts											NOT (ON F	ROST	ER												L	18-30
10/31	at Bears											NOT (ON F	ROST	ER												W	33-22
11/07	Cardinals											NOT (ON F	ROST	ER												L	17-31
11/15	Rams	Р	2	2	0	1.0	8.0	1	8	1	0	0	0	0	0	0	0	0	0	0	0	0	0	0	0	0	W	31-10
11/21	at Jaguars	Р	2	1	1	1.0	6.0	1	6	1	0	0	0	0	0	0	0	0	0	0	0	0	0	0	0	0	W	30-10
11/28	Vikings	Р	2	0	2	0.0	0.0	0	0	0	0	0	0	0	0	0	0	0	0	0	0	0	0	0	0	0	W	34-26
12/05	at Seahawks	Р	3	0	3	0.5	4.0	0	0	1	0	0	0	0	0	0	0	0	0	0	0	0	0	0	0	0	L	23-30
12/12	at Bengals	Р	1	0	1	0.5	4.5	0	0	0	0	0	0	0	0	0	0	0	0	0	0	0	0	0	0	0	W	26-23+
12/19	Falcons	Р	1	1	0	1.0	11.0	1	11	2	0	0	0	0	0	0	0	0	0	0	0	0	0	0	0	0	W	31-13
12/23	at Titans	Р	1	0	1	0.0	0.0	0	0	1	0	0	0	0	0	0	0	0	0	0	0	0	0	0	0	0	L	17-20
01/02	Texans	Р	1	1	0	1.0	9.0	1	9	4	0	0	0	0	0	0	0	0	0	0	0	0	0	0	0	0	W	23-7
01/09	at Rams	Р	1	0	1	0.5	5.0	0	0	3	0	0	0	0	0	0	0	0	0	0	0	0	0	0	0	0	W	27-24+
2021 TO	OTALS	14-0	19	8	11	5.5	47.5	4	34	14	0	0	0	0	1	0	0	0	0	0	0	0	0	0	0	0	10-7	

^{+ -} Overtime



2021 GAME-BY-GAME POSTSEASON STATISTICS (49ERS)

						T	ACKL	ES			IN	TERC	EPT	ONS			0. F	UME	3			ST			MIS	С		
DATE	OPPONENT	P/S	TK	S	Α	SK	YDS	TFL	YDS	QBH	NO	YDS	LG	TD	PD	FF	FR	TD	YDS	TK	S	Α	FF	FR	S	Α	W/L	SCORE
01/16	at Cowboys	Р	1	1	0	0.0	0.0	0	0	0	0	0	0	0	0	0	0	0	0	0	0	0	0	0	0	0	W	23-17
01/22	at Packers	Р	1	0	1	0.0	0.0	0	0	0	0	0	0	0	0	0	0	0	0	0	0	0	0	0	0	0	W	13-10
01/30	at Rams	Р	0	0	0	0.0	0.0	0	0	0	0	0	0	0	0	0	0	0	0	0	0	0	0	0	0	0	L	17-20
2021 TO	TALS	3-0	2	1	1	0.0	0.0	0	0	0	0	0	0	0	0	0	0	0	0	0	0	0	0	0	0	0	2-1	



CHRISTIAN KIRK 13

POSITION: WIDE RECEIVER HT: 5-11 | WT: 200 | DOB: 11-16-1996 **COLLEGE: TEXAS A&M** HOMETOWN: SCOTTSDALE, ARIZ. ACQ: UFA (ARZ)-'22 **EXP: 5th YEAR**



@ckirk



@ckirk



KEY TRANSACTIONS

- Originally drafted by Arizona in the second round (47th overall) in the 2018 draft
 Signed by Jacksonville as an unrestricted free agent on 3/16/22

2022 (Jaguars)

- 1/1 at HOU: Started at wide receiver and caught two passes for 21 yards, surpassing 1,000 receiving yards for the season, joining WR Keenan McCardell as the only Jaguars players to reach 1,000 receiving yards in their first season in Jacksonville... Kirk also set a new career high in receptions in a season
 12/22 at NYJ: Started at wide receiver and caught three passes for 22 yards... Rushed for 4 yards on one attempt

12/18 vs. DAL: Started at wide receiver and caught six passes for 92 yards.

12/11 at TEN: Started at wide receiver and caught five passes for 45 yards... Surpassed 300 receptions for his career

12/14 at DET: Started at wide receiver and led the team with six receptions for 104 yards

11/27 vs. BAL: Started at wide receiver and caught four passes for 46 yards
11/13 at K.C.: Started at wide receiver and led the team in receptions (9) and yards (105) with two touchdown receptions... Kirk's second TD set a single season career high

11/6 vs. L.V.: Started at wide recevier and led the team in receptions (8) and receiving yards (76) with one TD reception

10/30 vs. DEN: Started at wide receiver and caught three passes for 40 yards

10/30 vs. DEN: Started at wide receiver and caught three passes for 40 yards
10/123 vs. NYG: Started at wide receiver and caught seven passes for a team-leading 96 yards
10/16 at IND: Started at wide receiver and caught four passes for 24 yards and one touchdown
10/9 vs. HOU: Started at wide receiver and caught one pass for 11 yards
10/2 at PHI: Started at wide receiver and rushed for 3 yards on one attempt and caught two passes for a team high 60 yards
9/25 at LAC: Started at wide receiver and posted six receptions for 72 yards and one touchdown
9/18 vs. IND: Posted six receptions for 78 yards and two TDs, including a 10-yard TD reception to cap Jacksonville's opening drive... This marked his sixth career multi-TD game

9/11 at WAS: Started at wide receiver and surpassed 3,000 career receiving yards as he posted six receptions for 117 yards... Kirk joined Troy Edwards (2003) and Allen Hurns (2014) as the only players to post 100-plus receiving yards in their Jaguars debut

2021 (Cardinals)

Appeared in every game, including 11 starts, for the first time in his career
Led the team in receptions (77), receiving yards (982) and targets (103) for five TDs averaging 12.8 yards per catch
9/12 at TEN: scored two TDs and gained 70 yards on five receptions, marked the fourth multiple-TD game of his career
9/26 at JAX: caught seven passes for 104 yards (14.9 avg.), marked his fourth career 100-yard performance

2020 (Cardinals)

Played in 14 games (10 starts) and posted 48 receptions for 621 yards and a career-high six TDs ... added 22 punt returns for 132 yards ... **9/20 vs. WAS:** Had two receptions for 57 yards including a 49-yard catch to extend a second quarter scoring drive **10/25 vs. SEA:** Had five receptions for 37 yards and two TDs, becoming just the fifth different player in franchise history to have multiple TD receptions in back-to-back games

• 11/8 vs. MIA: Caught five passes for a season-high 123 yards and a 56-yard TD, marked his fifth-career TD reception of 50+ yards

2019 (Cardinals)

Totaled 68 receptions for 709 yards and three TDs in 13 games (all starts) ... added 10 carries for 93 yards
9/15 at BAL: had his first career 100-yard performance with a 114 yards on six receptions, joined Larry Fitzgerald as the first pair of Cardinals players with 100 receiving yards in a game since Fitzgerald (133) and Michael Floyd (101) vs. SF (11/13/16) ...
9/22 vs. CAR: established a career high with 10 receptions and had a six-yard carry
12/8 vs. PIT: Posted game-high marks with eight receptions for 85 yards, his 100th-career reception in his 22nd-career game against the

Steelers, becoming the second-fastest player in franchise history to reach the milestone behind only Anquan Boldin (16 games)

2018 (Cardinals)

Turned in a highly productive rookie campaign with 43 receptions for 590 yards and three TDs, three carries for 35 yards and 21 punt returns for 164 yards in 12 games (seven starts) prior to a season-ending foot injury
Named to the PFWA All-Rookie team as a punt returner ...
At the time of his injury, ranked second in the NFL in receptions (43) and third in receiving yards (590) among rookie WRs with TD catches of 75 and 59 yards, joined Giants RB Saquon Barkley (five), Browns RB Nick Chubb (two) and Falcons WR Calvin Ridley (two) as the only rookies with mutliple TD catches of 50+ yards

- During his three seasons at Texas A&M, started 36 of 39 games played and totaled 234 receptions for 2,856 yards and 26 receiving TDs, 23 rushing attempts for 120 yards, 48 kickoff returns for 1,048 yards and a TD, and 37 punt returns for 814 yards and six TDs
 Despite playing just three seasons, fell just 29 receptions shy of breaking the SEC all-time receptions record (262 by Jordan Matthews) and 19 receptions shy of breaking the Aggies career receptions leader (252 by Ryan Swope)
 Earned first-team All-SEC honors as a return man and as an all-purpose player in both 2016 and 2017
 Against New Mexico State in 2016, became the first player in A&M history with two punt return TDs in a game
 Loft Texas A&M as the NCAA's career active leader in punt return TDs.

- Left Texas A&M as the NCAA's career active leader in punt return average (22.0) and punt return TDs (6) ... his six career punt return TDs doubled the previous school career record



PERSONAL

- Attended Saguaro (Scottsdale, AZ) High School where he was named an All-American by Under Armour, MaxPreps and PrepStar and was the Gatorade Player of the Year in Arizona as a senior in 2014
 Majored in University Studies with a concentration in Business at the Mays Business School
 Created the "Kicks from Kirk" program which offered fans the opportunity to win a free pair of Adidas shoes each week courtesy of Kirk by submitting a write up of someone who has significantly impacted their lives... Kirk selected a winner each week as part of the contest
 In the 2019 offseason, he teamed with the Stabler Foundation to provide backpacks for the Sunshine Pack Drive to benefit the Arizona Children's Cancer Foundation. Kirk donated 400 backpacks and took part in an event to help collect arts and crafts, books, journals, games, headphones and other small goods to include in the packs for children

			CHRIS	TIAN KIRK'S	S NFL REGUL <i>i</i>	AR SEASON F	RUSHING/RI	ECEIVING S	STATISTICS				
					REC	EIVING				RU:	SHING		
DATE	TEAM	GP	GS	NO.	YDS.	AVG.	LG	TD	NO.	YDS.	AVG.	LG	TD
2018	Cardinals	12	7	43	590	13.7	75t	3	3	35	11.7	23	0
2019	Cardinals	13	13	68	709	10.4	69t	3	10	93	9.3	28	0
2020	Cardinals	14	10	48	621	12.9	80t	6	2	3	1.5	3	0
2021	Cardinals	17	11	77	982	12.8	50	5	1	11	11.0	11	0
2022	Jaguars	16	16	78	1,009	12.9	49	7	5	11	2.2	5	0
NFL TO	TALS	72	57	314	3,911	12.5	80T	24	21	153	7.3	28	0

			CHI	RISTIAN KIRI	K'S NFL POS	TSEASON RU	SHING/RE	CEIVING S	TATISTICS				
					REC	EIVING				RUS	SHING		
DATE	TEAM	GP	GS	NO.	YDS.	AVG.	LG	TD	NO.	YDS.	AVG.	LG	TD
2021	Cardinals	1	0	6	51	8.5	23	0	0	0	0.0	0	0
NFL TO	TALS	1	0	6	51	8.5	23	0	0	0	0.0	0	0

			CHRIST	IAN KIRK'S N	FL REGULA	R SEASON I	RETURN STA	TISTICS				
			KICKOFF	RETURNS					PUNT RETU	RNS		
DATE	TEAM	RET.	YDS.	AVG.	LG	TD	NO.	FC	YDS.	AVG.	LG	TD
2018	Cardinals	0	0	0.0	0	0	21	17	164	7.8	44	0
2019	Cardinals	0	0	0.0	0	0	7	6	39	5.6	20	0
2020	Cardinals	1	20	20.0	20	0	22	10	132	6.0	24	0
2021	Cardinals	0	0	0.0	0	0	1	6	-5	-5.0	0	0
2022	Jaguars	0	0	0.0	0	0	4	2	25	6.3	10	0
NFL TO	TALS	1	20	20.0	20	0	55	41	355	6.5	44	0

			CHRI	STIAN KIRK'S	NFL POSTS	SEASON RE	TURN STATIS	STICS				
			KICKOFF	RETURNS					PUNT RETU	RNS		
DATE	TEAM	RET.	YDS.	AVG.	LG	TD	NO.	FC	YDS.	AVG.	LG	TD
2021	Cardinals	0	0	0.0	0	0	1	1	0	0.0	0	0
NFL TO	TALS	0	0	0.0	0	0	1	1	0	0.0	0	0

SINGLE-GAME HIGHS: RUSHING/RECEIVING

Rush Attempts	2 at Seattle Seahawks, Dec 22, 2019 1 vs. San Francisco 49ers, Oct 10, 2021 13 more at 1.	Kickoff Return Yards Longest Kickoff Return Fair Catches	20 vs. Philadelphia Eagles, Dec 20, 2020 20 vs. Philadelphia Eagles, Dec 20, 2020 5 vs. San Francisco 49ers, Oct 28, 2018
Rushing Yards	28 vs. Cleveland Browns, Dec 15, 2019	Punt Return Yards	4 vs. Denver Broncos, Oct 18, 2018
Longest Runs	23 at Green Bay Packers, Dec 02, 2018 28 vs. Cleveland Browns, Dec 15, 2019		77 at New York Giants, Dec 13, 2020 44 vs. Washington Redskins, Sep 09, 2018
Receptions	23 at Green Bay Packers, Dec 02, 2018 10 vs. Carolina Panthers, Sep 22, 2019	Longest Punt Return	44 vs. Washington Redskins, Sep 09, 2018 26 at Los Angeles Chargers, Nov 25, 2018
	9 at Kansas City Chiefs, Nov 13, 2022 1 more at 9.	Punt Returns	6 at New York Giants, Dec 13, 2020 4 vs. Denver Broncos, Oct 30, 2022
Receiving Yards	138 at Tampa Bay Buccaneers, Nov 10, 2019	Punt Return Average	1 more at 4.
Receiving Average	123 vs. Miami Dolphins, Nov 08, 2020 28.7 vs. Los Angeles Rams, Dec 13, 2021	•	12.8 at New York Giants, Dec 13, 2020 9.5 vs. Oakland Raiders, Nov 18, 2018
Longest Receptions	28.3 at San Francisco 49ers, Oct 07, 2018 80t at Dallas Cowboys, Oct 19, 2020	Most TDs	3 at Tampa Bay Buccaneers, Nov 10, 2019 2 at Kansas City Chiefs, Nov 13, 2022
	75t at San Francisco 49ers, Oct 07, 2018		4 more at 2.
Receiving TDs	3 at Tampa Bay Buccaneers, Nov 10, 2019 2 at Kansas City Chiefs, Nov 13, 2022 4 more at 2.	Miscellaneous Tackles	1 vs. Pittsburgh Steelers, Dec 08, 2019 1 at Los Angeles Chargers, Nov 25, 2018 1 more at 1.
All-Purpose Yards	138 at Tampa Bay Buccaneers, Nov 10, 2019 119 vs. Miami Dolphins, Nov 08, 2020		
1/1 1 // B :	4 5 5 5 5 5 6 6 6 6 6 6 6 6 6 6 6 6 6 6		

Kickoff Returns

1 vs. Philadelphia Eagles, Dec 20, 2020

SINGLE-GAME HIGHS - POSTSEASON: RUSHING/RECEIVING

Receptions Receiving Yards Receiving Average Longest Receptions 6 at Los Angeles Rams, Jan 17, 2022 51 at Los Angeles Rams, Jan 17, 2022 8.5 at Los Angeles Rams, Jan 17, 2022 23 at Los Angeles Rams, Jan 17, 2022 8 at Los Angeles Rams, Jan 17, 2022

All-Purpose Yards Fair Catches Punt Returns 51 at Los Angeles Rams, Jan 17, 2022 1 at Los Angeles Rams, Jan 17, 2022 1 at Los Angeles Rams, Jan 17, 2022

100-YARD RECEIVING GAMES (7): REGULAR SEASON

DATE	TEAM	NO.	YDS.	AVG.	LG	TD
09/15/19	at Ravens	6	114	19.0	34	0
11/10/19	at Buccaneers	6	138	23.0	69t	3
11/08/20	DOLPHINS	5	123	24.6	56t	1
09/26/21	at Jaguars	7	104	14.9	33	0
09/11/22	at Commanders	6	117	19.5	49	0
11/13/22	at Chiefs	9	105	11.7	24	2
12/04/22	at Lions	6	104	17 3	37	n

2022 GAME-BY-GAME REGULAR-SEASON STATISTICS (JAGUARS)

				RECI	EIVING				RUS	SHING				
DATE	OPPONENT	P/S	NO.	YDS.	AVG.	LG	TD	NO.	YDS.	AVG.	LG	TD	W/L	SCORE
09/11	at Commanders	S	6	117	19.5	49	0	0	0	0.0	0	0	L	22-28
09/18	Colts	S	6	78	13.0	26	2	0	0	0.0	0	0	W	24-0
09/25	at Chargers	S	6	72	12.0	35	1	0	0	0.0	0	0	W	38-10
10/02	at Eagles	S	2	60	30.0	45	0	1	3	3.0	3	0	L	21-29
10/09	Texans	S	1	11	11.0	6	0	0	0	0.0	0	0	L	6-13
10/16	at Colts	S	4	24	6.0	12	1	1	4	4.0	4	0	L	27-34
10/23	Giants	S	7	96	13.7	34	0	1	5	5.0	5	0	L	17-23
10/30	Broncos	S	3	40	13.3	25	0	0	0	0.0	0	0	L	17-21
11/06	Raiders	S	8	76	9.5	23	1	0	0	0.0	0	0	W	27-20
11/13	at Chiefs	S	9	105	11.7	24	2	0	0	0.0	0	0	L	17-27
11/27	Ravens	S	4	46	11.5	17	0	1	-5	-5.0	-5	0	W	28-27
12/04	at Lions	S	6	104	17.3	37	0	0	0	0.0	0	0	L	14-40
12/11	at Titans	S	5	45	9.0	23	0	0	0	0.0	0	0	W	36-22
12/18	Cowboys	S	6	92	15.3	30	0	0	0	0.0	0	0	W	40-34+
12/22	at Jets	S	3	22	7.3	12	0	1	4	4.0	4	0	W	19-3
01/01	at Texans	S	2	21	10.5	13	0	0	0	0.0	0	0	W	31-3
2022 TO	DTALS	16-16	78	1,009	12.9	49	7	5	11	2.2	5	0	8-8	

^{+ -} Overtime

2021 GAME-BY-GAME REGULAR-SEASON STATISTICS (CARDINALS)

				REC	EIVING				RU	SHING				
DATE	OPPONENT	P/S	NO.	YDS.	AVG.	LG	TD	NO.	YDS.	AVG.	LG	TD V	I/L S	CORE
09/12	at Titans	Р	5	70	14.0	26t	2	0	0	0.0	0	0	W 3	38-13
09/19	Vikings	S	3	65	21.7	35	0	0	0	0.0	0	0	w 3	34-33
09/26	at Jaguars	Р	7	104	14.9	33	0	0	0	0.0	0	0	w 3	31-19
10/03	at Rams	S	1	5	5.0	5	0	0	0	0.0	0	0	w 3	37-20
10/10	49ers	S	5	39	7.8	9	0	1	11	11.0	11	0	W 1	17-10
10/17	at Browns	S	5	75	15.0	21t	1	0	0	0.0	0	0	W 3	37-14
10/24	Texans	Р	4	50	12.5	19	1	0	0	0.0	0	0	w :	31-5
10/28	Packers	S	4	46	11.5	29	0	0	0	0.0	0	0	L 2	21-24
11/07	at 49ers	S	6	91	15.2	50	0	0	0	0.0	0	0	w 3	31-17
11/14	Panthers	S	7	58	8.3	20	0	0	0	0.0	0	0	L 1	10-34
11/21	at Seahawks	S	2	25	12.5	14	0	0	0	0.0	0	0	W 2	23-13
12/05	at Bears	Р	1	4	4.0	4	0	0	0	0.0	0	0	w 3	33-22
12/13	Rams	S	3	86	28.7	47	0	0	0	0.0	0	0	L 2	23-30
12/19	at Lions	S	9	94	10.4	26t	1	0	0	0.0	0	0	L 1	12-30
12/25	Colts	Р	7	48	6.9	14	0	0	0	0.0	0	0	L 1	16-22
01/02	at Cowboys	Р	6	79	13.2	43	0	0	0	0.0	0	0	W 2	25-22
01/09	Seahawks	S	2	43	21.5	35	0	0	0	0.0	0	0	L 3	30-38
2021 TO	OTALS	17-11	77	982	12.8	50	5	1	11	11.0	11	0 1	1-6	

2021 GAME-BY-GAME POSTSEASON STATISTICS (CARDINALS)

			REC	EIVING				RU	SHING				
DATE OPPONENT	P/S	NO.	YDS.	AVG.	LG	TD	NO.	YDS.	AVG.	LG	TD	W/L	SCORE
01/17 at Rams	Р	6	51	8.5	23	0	0	0	0.0	0	0	L	11-34
2021 TOTALS	1-0	6	51	8.5	23	0	0	0	0.0	0	0	0-1	





TREVOR LAWRENCE 16

POSITION: QUARTERBACK HT: 6-6 WT: 220 DOB: 10-6-1999 **COLLEGE: CLEMSON** HOMETOWN: CARTERSVILLE, GA. ACQ: D1-'21



@Trevorlawrencee



@tlawrence16



KEY TRANSACTIONS

• Originally drafted by Jacksonville in the first round (1st overall) in the 2021 draft

EXP: 2nd YEAR

2022 (Jaguars)

Was voted a team captain for the 2022 season

- 1/1 at HOU: Completed 17-of-21 passes for 152 yards before leaving the game in the third quarter with the Jaguars holding a 28-0 lead 12/22 at NYJ: Completed 20-of-31 passes for 229 yards and rushed for 51 yards on seven attempts and one touchdown 12/18 vs. DAL: Completed 27-of-42 passes for 318 yards, four passing touchdowns, and a 109.9 rating... Marked the first four-touchdown
- game of his career
- 12/11 at TEN: Lawrence completed 30-of-42 passes for a career high 368 yards, three passing touchdowns, one rushing touchdown, and a 121.9 rating... Lawrence surpassed 3,000 passing yards this season, becoming the first Jaguars QB to throw for at least 3,000 yards in each of the first two seasons of his career... Became the first player in franchise history with at least 300 passing yards, multiple passing
- each of the first two seasons of his career... Became the first player in franchise history with at least 300 passing yards, multiple passing touchdowns, and a rushing touchdown in a single game

 12/4 at DET: Completed 17-of-31 passes for 179 yards and one touchdown

 11/27 vs. BAL: Lawrence completed 29-of-37 passes for 321 yards and 3 TDs, including a TD to WR Marvin Jones Jr. with 14 seconds remaining and a completion to Zay Jones for the game-winning two-point conversion... Finished with a career-high 129.8 rating, marking the highest in franchise history among quarterbacks with 37-or-more passing attempts... It marked his fourth career game-winning drive 11/13 at K.C.: Completed 29-of-40 passes for 259 yards and two touchdowns and a 106.1 QB rating

 11/6 vs. L.V.: Completed 25-of-31 passes for 235 yards and one touchdown and a 109.0 QB rating... His 80.6 completion percetage was his third game over 80 percent, tying him with QB Mark Brunell and QB David Garrard for the most in franchise history... Rushed for a careerhigh 53 yards on six attempts

 10/30 vs. DEN: Completed 18-of-31 passes for 133 yards and one touchdown... Rushed for 15 yards on three attempts

 10/23 vs. NYG: Completed 22-of-43 passes for 310 yards and one rushing touchdown... Lawrence became the first QB to post a rushing touchdown in back-to-back games since Blake Bortles in 2015...

- touchdown in back-to-back games since Blake Bortles in 2015...

 10/16 at IND: Completed 20-of-22 passes for 163 yards including one touchdown and rushed for 23 yards on six carries... Lawrence rushed for a career-high two touchdowns... His 90.9 completion percentage was a career high... Lawrence surpassed 5,000 career passing yards (5,036 yards). 10/9 vs HOU: Completed 25-of-47 passes for 286 yards

- 10/2 at PHI: Completed 11-of-23 passes for 174 yards and two touchdowns 9/25 at LAC: Completed 28-of-39 passes for 262 yards and three TDs and a 115.5 passer rating... Lawrence has recorded a 6-1 TD to INT ratio this season, the second-best in the NFL behind only Chiefs QB Patrick Mahomes (8-1)... Lawrence has now thrown a TD in five
- 9/11 at WAS: Completed 24-of-42 passes for 275 yards and one touchdown

2021 (Jaguars)

- Voted a team captain for the 2021 season
- Finished his rookie season 359-of-602 for 3,641 passing yards and 12 touchdowns... Also compiled 334 rushing yards on 73 attempts and
- 1/9 vs. IND: Completed 23-of-32 passes for 223 yards and two TDs for a career-high passer rating of 111.8... Completed his first 12 passes of the game and capped off Jacksonville's first drive with a 2-yard TD pass to WR Laquon Treadwell
 9/12 at HOU: Finished his Jaguars and NFL debut 28-of-51 for 332 yards, 3 TDs and 3 INTs... Lawrence's 332 yards passing was the fourthmost by a rookie quarterback in their first start in NFL history... Lawrence is the only rookie in franchise history to throw for 300-plus yards and at least three TDs in a single game and is one of nine players in NFL history to throw for 300-plus yards and three TDs in their first career start

- Started 36 of 40 games in three years at Clemson (2018-20)
- His career 34-2 record as a starter is the third-best winning percentage by a starting quarterback with at least 30 career starts since
- Division I split in 1978

 Completed 758-of-1138 career passes (66.6 percent) for 10,098 yards with 90 touchdowns

 Became the first quarterback in Atlantic Coast Conference history to win three ACC Championship games and was only the sixth quarterback in ACC history to record at least 10,000 career passing yards

 One of only 19 players in Clemson history to be a three-time All-ACC Academic Team honoree
- Holds Clemson career records in career winning percentage (.944), pass efficiency rating (164.3), yards per passing attempt (8.87) and tied for the most wins against Top 25 opponents (nine) 2018 ACC Rookie of the Year, ACC Offensive Rookie of the Year, Second-Team All-ACC, AP ACC Newcomer of the Year and All-ACC
- Academic selection
- 2019 First-team All-ACC selection and second straight All-ACC Academic selection
 2020 voted ACC Player of the Year, ACC Offensive Player of the Year and First-Team All-ACC honoree

- Lawrence was the first No. 1 overall selection in Jaguars history
 Married his longtime girlfriend, Marissa, on April 10, 2021 shortly before the 2021 NFL Draft
 One of 19 players in Clemson history to be a three-time All-ACC Academic Team honoree
 Brother Chase, 27, is an award-winning painter



Started growing out his hair on a dare with three teammates during his freshman year of high school
Has two dogs, Indi and Jones

			1	REVOR LAW	RENCE'S N	FL REGULA	R SEASON I	PASSING ST	TATISTIC	S				
DATE	TEAM	GP	GS	ATT.	CMP.	PCT.	YDS	AVG.	TD	INT.	LG	SK	LST	RATE
2021	Jaguars	17	17	602	359	59.6	3,641	6.0	12	17	58	32	238	71.9
2022	Jaguars	16	16	552	367	66.5	3,901	7.1	24	8	59t	26	175	95.4
TOTALS	5	33	33	1,154	726	62.9	7,542	6.5	36	25	59T	58	413	83.1

		TREVOR LAW	RENCE'S	NFL REGULAR SEASON RUSHING	STATISTICS	
DATE	TEAM	NO.	YDS.	AVG.	LG	TD
2021	Jaguars	73	334	4.6	26	2
2022	Jaguars	58	294	5.1	24	5
TOTALS		131	628	4.8	26	7

			TREV	OR LAW	RENCE'S	NFL RE	GULAR S	EASON	PASS	ING/RU	SHING	STAT	ISTICS						
								PASSI	NG							RU!	SHING		
DATE	TEAM	GP	GS	ATT.	CMP.	PCT.	YDS	AVG.	TD	INT.	LG	SK	LST	RATE	NO.	YDS.	AVG.	LG	TD
2021	Jaguars	17	17	602	359	59.6	3,641	6.0	12	17	58	32	238	71.9	73	334	4.6	26	2
2022	Jaguars	16	16	552	367	66.5	3,901	7.1	24	8	59t	26	175	95.4	58	294	5.1	24	5
TOTALS	5	33	33	1,154	726	62.9	7,542	6.5	36	25	59T	58	413	83.1	131	628	4.8	26	7

SINGLE-GAME HIGHS: QUARTERBACK

Pass Attempts	54 at Seattle Seahawks, Oct 31, 2021 51 at Houston Texans, Sep 12, 2021	Passer Rating	129.8 vs. Baltimore Ravens, Nov 27, 2022 121.9 at Tennessee Titans, Dec 11, 2022
Pass Completions	32 at Seattle Seahawks, Oct 31, 2021 30 at Tennessee Titans, Dec 11, 2022	Rush Attempts	10 vs. Indianapolis Colts, Jan 09, 2022 8 at Cincinnati Bengals, Sep 30, 2021
Yards Passing	368 at Tennessee Titans, Dec 11, 2022 332 at Houston Texans, Sep 12, 2021	Rushing Yards	53 vs. Las Vegas Raiders, Nov 06, 2022 51 at New York Jets, Dec 22, 2022
TD Passes	4 vs. Dallas Cowboys, Dec 18, 2022 3 at Tennessee Titans, Dec 11, 2022	Rushing Average	7.3 at New York Jets, Dec 22, 2022 4.5 at Cincinnati Bengals, Sep 30, 2021
	3 more at 3.	Longest Runs	26 at New York Jets, Dec 26, 2021
Long Passes	59t vs. Dallas Cowboys, Dec 18, 2022	•	24 vs. Las Vegas Raiders, Nov 06, 2022
•	58 vs. Tennessee Titans, Oct 10, 2021 90.9 at Indianapolis Colts, Oct 16, 2022 83.3 vs. Indianapolis Colts, Sep 18, 2022	Rushing TDs	2 at Indianapolis Colts, Oct 16, 2022 1 at New York Jets, Dec 22, 2022 4 more at 1.

300-YARD PASSING GAMES (6): REGULAR SEASON

DATE	TEAM	NO.	YDS.	AVG.	LG	TD
09/12/21	at Texans	28	332	11.9	41t	3
10/17/21	DOLPHINS	25	319	12.8	29	1
10/23/22	GIANTS	22	310	14.1	34	0
11/27/22	RAVENS	29	321	11.1	29	3
12/11/22	at Titans	30	368	12.3	25	3
12/18/22	COWBOYS	27	318	11.8	59t	4

2022 GAME-BY-GAME REGULAR-SEASON STATISTICS (JAGUARS)

		PASSING RUSHING																	
DATE	OPPONENT	P/S	ATT	CMP	YDS	PCT	Y/A	Y/C	TD	INT	LG	SK/YD	RATE	ATT	YDS	LG	TD	W/L	SCORE
09/11	at Commanders	S	42	24	275	57.1	6.5	11.5	1	1	49	2/15	75.0	2	4	6	0	L	22-28
09/18	Colts	S	30	25	235	83.3	7.8	9.4	2	0	26	0/0	121.5	3	11	8	0	W	24-0
09/25	at Chargers	S	39	28	262	71.8	6.7	9.4	3	0	35	0/0	115.5	3	7	6	0	W	38-10
10/02	at Eagles	S	23	11	174	47.8	7.6	15.8	2	1	45	4/26	84.3	2	7	7	0	L	21-29
10/09	Texans	S	47	25	286	53.2	6.1	11.4	0	2	37	0/0	54.0	4	29	12	0	L	6-13
10/16	at Colts	S	22	20	165	90.9	7.5	8.3	1	0	22	4/29	113.1	6	23	13	2	L	27-34
10/23	Giants	S	43	22	310	51.2	7.2	14.1	0	0	34	0/0	74.8	4	3	1t	1	L	17-23
10/30	Broncos	S	31	18	133	58.1	4.3	7.4	1	2	25	2/19	52.2	3	15	9	0	L	17-21
11/06	Raiders	S	31	25	235	80.6	7.6	9.4	1	0	23	0/0	109.0	6	53	24	0	W	27-20
11/13	at Chiefs	S	40	29	259	72.5	6.5	8.9	2	0	33	5/19	106.1	4	26	18	0	L	17-27
11/27	Ravens	S	37	29	321	78.4	8.7	11.1	3	0	29	4/27	129.8	2	1	1	0	W	28-27
12/04	at Lions	S	31	17	179	54.8	5.8	10.5	1	0	37	2/14	82.6	4	32	12	0	L	14-40
12/11	at Titans	S	42	30	368	71.4	8.8	12.3	3	0	25	0/0	121.9	3	7	7	1	W	36-22
12/18	Cowboys	S	42	27	318	64.3	7.6	11.8	4	1	59t	1/7	109.0	3	21	11	0	W	40-34+
12/22	at Jets	S	31	20	229	64.5	7.4	11.5	0	0	36	1/11	86.6	7	51	15	1	W	19-3
01/01	at Texans	S	21	17	152	81.0	7.2	8.9	0	1	30	1/8	77.0	2	4	4	0	W	31-3
2022 TO	TALS	16-16	552	367	3,901	66.5	7.1	10.6	24	8	59T	26/175	95.4	58	294	24	5	8-8	

+ - Overtime



							PA	SSING							RUSHII	٧G			
DATE	OPPONENT	P/S	ATT	CMP	YDS	PCT	Y/A	Y/C	TD	INT	LG	SK/YD	RATE	ATT	YDS	LG	TD	W/L	SCORE
09/12	at Texans	S	51	28	332	54.9	6.5	11.9	3	3	41t	1/13	70.1	1	-2	-2	0	L	21-37
09/19	Broncos	S	33	14	118	42.4	3.6	8.4	1	2	25t	1/4	37.2	2	21	11	0	L	13-23
09/26	Cardinals	S	34	22	219	64.7	6.4	10.0	1	2	25	3/17	68.1	6	27	10	0	L	19-31
09/30	at Bengals	S	24	17	204	70.8	8.5	12.0	0	0	52	1/2	96.5	8	36	11	1	L	21-24
10/10	Titans	S	33	23	273	69.7	8.3	11.9	1	1	58	2/17	92.1	7	28	8	1	L	19-37
10/17	Dolphins	S	41	25	319	61.0	7.8	12.8	1	0	29	2/7	93.4	2	11	12	0	W	23-20
10/31	at Seahawks	S	54	32	238	59.3	4.4	7.4	1	1	17	1/11	68.3	3	11	8	0	L	7-31
11/07	Bills	S	26	15	118	57.7	4.5	7.9	0	0	23	2/12	69.1	3	4	3	0	W	9-6
11/14	at Colts	S	35	16	162	45.7	4.6	10.1	0	0	24	3/10	59.5	5	33	12	0	L	17-23
11/21	49ers	S	25	16	158	64.0	6.3	9.9	0	0	22	3/12	81.8	3	23	10	0	L	10-30
11/28	Falcons	S	42	23	228	54.8	5.4	9.9	1	1	26	1/12	68.4	5	39	10	0	L	14-21
12/05	at Rams	S	28	16	145	57.1	5.2	9.1	0	0	28	2/9	71.3	4	10	9	0	L	7-37
12/12	at Titans	S	40	24	221	60.0	5.5	9.2	0	4	41	3/37	35.5	1	2	2	0	L	0-20
12/19	Texans	S	38	22	210	57.9	5.5	9.5	0	0	30	3/21	73.4	5	21	10	0	L	16-30
12/26	at Jets	S	39	26	280	66.7	7.2	10.8	0	0	25	1/28	87.6	6	37	26	0	L	21-26
01/02	at Patriots	S	27	17	193	63.0	7.1	11.4	1	3	40	2/20	57.1	2	16	15	0	L	10-50
01/09	Colts	S	32	23	223	71.9	7.0	9.7	2	0	29	1/6	111.8	10	17	8	0	W	26-11
2021 TO	TALS	17-17	602	359	3,641	59.6	6.0	10.1	12	17	58	32/238	71.9	73	334	26	2	3-14	



JEREMIAH LEDBETTER | 99

POSITION: DEFENSIVE LINEMAN HT: 6-3 WT: 299 DOB: 5-29-1994

COLLEGE: ARKANSAS

HOMETOWN: GAINESVILLE, GA.

ACQ: FA-'21 EXP: 3rd YEAR



@leddy_55



@leddy5455



- Originally selected by Detroit in the sixth round (205th overall) of the 2017 Draft Signed to Tampa Bay's practice squad on 9/3/18 Signed to Baltimore's practice squad on 10/2/19

- Signed to Tampa Bay's practice squad on 10/22/19
- Signed to Arizona's practice squad on 9/3/21 Signed to Jacksonville's practice squad on 11/1/21
- Signed to Jacksonville's active roster on 12/28/22

2022 (Jaguars)

- 1/1 at HOU: Inactive
 12/22 at NYJ: Saw action on defense

2021 (Jaguars)

· Spent the season on the practice squad

2020 (Buccaneers)

Appeared in three games and recorded two tackles, incuding 1.0 sack, one tackle for loss and two QB hits

2019 (Ravens)

• Member of Ravens practice squad

2018 (Buccaneers)

Appeared in one game and recorded one tackle

Played in 16 games and recorded six total tackles including 0.5 sack and four QB Hits

- In two seasons at Arkansas, compiled 104 tackles, including 15.0 for loss and 7.5 sacks... Started 25 of 26 games played
 Played two seasons at Hutchinson Community College (2013-14)... Finished his junior college career with 144 total tackles and 22.5 career sacks ... His 22.5 career sacks ranks second in Blue Dragons history

- Father, Weldon, played running back at Oklahoma from 1979-82 and was selected in the seventh round of the 1983 NFL Draft by the Tampa Bay Buccaneers
- Cousin, Isaac Byrd, played wide receiver at Kansas and was a sixth round selection by the Tennessee Titans in the 1997 NFL Draft

			J	EREN	ΠAI	H LEC	DBET	TER'S	NFL	REGUL	AR SE/	ASON	DEFE	NSIV	E ST	ATIST	ics										
							TA	CKLE	S				NTERC	EPT	ONS			0. Fl	JMB	}			ST			MIS	C
DATE	TEAM	GP	GS	TK	S	Α .	TFL	YDS	SK	YDS	QBH	NO	YDS	LG	TD	PD	FF	FR	TD	YDS	TK	S	Α	FF	FR	S	Α
2017	Lions	16	0	14	6	8	0	0	0.5	1.5	4	0	0	0	0	0	0	0	0	0	0	0	0	0	0	0	0
2018	Buccaneers	1	0	1	1	0	0	0	0.0	0.0	0	0	0	0	0	0	0	0	0	0	0	0	0	0	0	0	0
2019	Buccaneers	0	0	0	0	0	0	0	0.0	0.0	0	0	0	0	0	0	0	0	0	0	0	0	0	0	0	0	0
2020	Buccaneers	3	0	3	2	1	1	11	1.0	11.0	2	0	0	0	0	0	0	0	0	0	0	0	0	0	0	0	0
2021	Cardinals	0	0	0	0	0	0	0	0.0	0.0	0	0	0	0	0	0	0	0	0	0	0	0	0	0	0	0	0
							١	Went f	rom	Arizon	a to Ja	ckso	nville.									·					
2021	Jaguars	0	0	0	0	0	0	0	0.0	0.0	0	0	0	0	0	0	0	0	0	0	0	0	0	0	0	0	0
2021	TOTAL	0	0	0	0	0	0	0	0.0	0.0	0	0	0	0	0	0	0	0	0	0	0	0	0	0	0	0	0
2022	Jaguars	1	0	0	0	0	0	0	0.0	0.0	1	0	0	0	0	0	0	0	0	0	0	0	0	0	0	0	0
NFL TO	TALS	21	0	18	9	9	1	11	1.5	12.5	7	0	0	0	0	0	0	0	0	0	0	0	0	0	0	0	0

SINGLE-GAME HIGHS: DEFENSIVE

Total Tackles 2 vs. Green Bay Packers, Oct 18, 2020 Sacks 1.0 at Detroit Lions, Dec 26, 2020

0.5 at Chicago Bears, Nov 19, 2017 2 vs. Green Bay Packers, Dec 31, 2017

Tackles For Loss 1 at Detroit Lions, Dec 26, 2020 ...1 more at 2. 1 at Detroit Lions, Dec 26, 2020 Solo Tackles

1 vs. Green Bay Packers, Oct 18, 2020

...7 more at 1.



					T/	ACKL	ES				INTERO	EPTI	ONS		(). FU	MB			S	Ī			MIS	С		
DATE	OPPONENT	P/S	TK :	S A	SK	YDS	TFL	YDS	QBH	N	O YDS	LG	TD I	PD	FF I	FR i	ר סז	/DS	TK	S	A F	Ŧ I	FR	S	Α	W/L	SCORE
10/16	at Colts										PRA	CTICE	SQL	JAD				-								L	27-34
10/23	Giants										PRA	CTICE	SQL	JAD												L	17-23
10/30	Broncos										PRA	CTICE	SQL	JAD												L	17-21
11/06	Raiders										PRA	CTICE	SQL	JAD												W	27-20
11/13	at Chiefs										PRA	CTICE	SQL	JAD												L	17-27
11/27	Ravens										PRA	CTICE	SQL	JAD												W	28-27
12/04	at Lions										PRA	CTICE	SQL	JAD												L	14-40
12/11	at Titans										PRA	CTICE	SQL	JAD												W	36-22
12/18	Cowboys										PRA	CTICE	SQL	JAD												W	40-34+
12/22	at Jets	Р	0 (0 0	0.0	0.0	0	0	1		0 0	0	0	0	0	0	0	0	0	0	0	0	0	0	0	W	19-3
01/01	at Texans										ON I	NACT	IVE L	IST												W	31-3
2022 TO	TALS	1-0	0 (0 0	0.0	0.0	0	0	1		0 0	0	0	0	0	0	0	0	0	0	0	0	0	0	0	6-5	

^{+ -} Overtime

2021 GAME-BY-GAME REGULAR-SEASON STATISTICS (CARDINALS/JAGUARS)

					TACKL	ES		INT	TERCEPT	IONS	0	. FUME	3		ST		MISC		
DATE	OPPONENT	P/S	TK S	A S	K YDS	TFL YD	S QBH	NO '	YDS LG	TD PD	FF F	R TD	YDS	TK S	A FF	FR	S A	W/L	SCORE
09/12	at Titans								NOT ON	ROSTER								W	38-13
09/19	Vikings								NOT ON	ROSTER								W	34-33
09/26	at Jaguars								NOT ON	ROSTER								W	31-19
10/03	at Rams								NOT ON	ROSTER								W	37-20
10/10	49ers								NOT ON	ROSTER								W	17-10
10/17	at Browns								NOT ON	ROSTER								W	37-14
10/24	Texans								NOT ON	ROSTER								W	31-5
10/28	Packers								NOT ON	ROSTER								L	21-24
11/07	at 49ers							- 1	PRACTIC	E SQUAD)							W	31-17
11/14	Panthers							1	PRACTIC	E SQUAD)							L	10-34
11/21	at Seahawks							1	PRACTIC	E SQUAD)							W	23-13
							٧	Vent fr	om Card	inals to J	aguar	s.							
11/28	Falcons							I	PRACTIC	E SQUAD)							L	14-21
12/05	at Rams								PRACTIC	E SQUAD)							L	7-37
12/12	at Titans							- 1	PRACTIC	E SQUAD)							L	0-20
12/19	Texans							1	PRACTIC	E SQUAD)							L	16-30
12/26	at Jets							- 1	PRACTIC	E SQUAD)							L	21-26
01/02	at Patriots							1	PRACTIC	E SQUAD)							L	10-50
01/09	Colts								PRACTIC	E SQUAD)							W	26-11
2021 TO	TALS		0 0	0 0	0.0	0	0 0	0	0 0	0 0	0	0 0	0	0 0	0 0	0	0 0	10-8	

2020 GAME-BY-GAME POSTSEASON STATISTICS (BUCCANEERS)

					I	ACKL	ES				NTER	CEPT	IONS		C). FUI	ΜВ			Sī			MIS	SC		
DATE	OPPONENT	P/S	TK	S A	SK	YDS	TFL	YDS	QBH	NO	YDS	LG	TD	PD	FF I	FR T	D YI	os 1	ΓK	S A	FF	FR	S	A	W/L	SCORE
01/09	at Football Team										ON	INAC	ΓIVE	LIST	•										W	31-23
01/17	at Saints										ON	INAC	ΠΛΕ	LIST											W	30-20
01/24	at Packers										ON	INAC	ΠΛΕ	LIST											W	31-26
02/07	Chiefs										ON	INAC	ΠΛΕ	LIST											W	31-9
2020 TC	TALS		0	0 0	0.0	0.0	0	0	0	0) (0	0	0	0	0	0	0	0	0 0	0	0	0	0	4-0	



WALKER LITTLE 72

POSITION: OFFENSIVE LINEMAN HT: 6-7 WT: 325 DOB: 4-1-1999 **COLLEGE: STANFORD HOMETOWN: HOUSTON, TEXAS** ACQ: D2-'21



@walkerlittle45



@walker_little



• Originally drafted by Jacksonville in the second round (45th overall) in the 2021 draft

EXP: 2nd YEAR

2022 (Jaguars)

- 1/1 at HOU: Started at left tackle and played all 63 offensive snaps and five special teams snaps
 12/22 at NYJ: Started at left tackle and played all 72 offensive snaps and six special teams snaps
- 12/18 vs. DAL: Saw action at tackle and on special teams 12/11 at TEN: Saw action on special teams
- 12/4 at DET: Saw action on offense and special teams
- 11/27 vs. BAL: Saw action on offense and special teams
- 11/13 at K.C.: Saw action on special teams
 11/6 vs. L.V.: Saw action on offense and special teams
- 10/30 vs. DEN: Saw action on special teams
- 10/23 vs. NYG: Saw action on special teams
 10/16 at IND: Saw action on the offensive line and special teams
 10/16 at IND: Saw action on the offensive line and special teams
 10/2 at PHI: Saw action on special teams
 10/2 at PHI: Saw action on special teams

- 9/25 at LAC: Saw action on offense and special teams
- 9/18 vs. IND: Saw action on special teams
- 9/11 at WAS: Saw action on the offensive line and five special teams snaps

2021 (Jaguars)

- Appeared in nine games with three starts as a rookie
 1/9 vs. IND: Started at left tackle and playd all 68 offensive snaps
- 11/7 vs. BUF: Started at left tackle for the first time in his career and played all 61 offensive snaps... Replaced an injured Cam Robinson
- 10/17 vs. MIA: Saw action on RB James Robinson's 1-yard touchdown run in the second quarter... Helped Robinson'score a rushing TD in his fourth straight game

- Started 13 games in 2018 and earned All-Pac 12 First Team honors as a sophomore in 2018 prior to missing the 2019 season (knee injury)
- Opted out of the 2020 season due to COVID-19
- Voted Pac-12 Freshman Co-Offensive Player of the year as well as All-Pac-12 honorable mention in 2017
 Helped Bryce Love set single-game school record with 301 rushing yards (vs. Arizona State) in third career start
 Stanford's first true freshman to start at left tackle since 2000 (Kirk Chambers)

- Is one-quarter Jamaican from his maternal grandmother and has visited Jamaica throughout his high school and college years
 Led his high school (Episcopal) to a state title in 2014
 Grandfather, Gene Little, played football at Rice and professionally for the New York Giants
 Uncle, Jack Little, played football at Texas A&M and professionally for the Baltimore Colts

				WALKER LITTLE'S NFL REGULAR SEASON STATISTICS
DATE	TEAM	GP	GS	
2021	Jaguars	9	3	
2022	Jaguars	16	2	
NFL TO	TALS	25	5	



DATE	OPPONENT	P/S	W/L	SCORE
09/11	at Commanders	Р	L	22-28
09/18	Colts	Р	W	24-0
09/25	at Chargers	Р	W	38-10
10/02	at Eagles	Р	L	21-29
10/09	Texans	Р	L	6-13
10/16	at Colts	Р	L	27-34
10/23	Giants	Р	L	17-23
10/30	Broncos	Р	L	17-21
11/06	Raiders	Р	W	27-20
11/13	at Chiefs	Р	L	17-27
11/27	Ravens	Р	W	28-27
12/04	at Lions	Р	L	14-40
12/11	at Titans	Р	W	36-22
12/18	Cowboys	Р	W	40-34+
12/22	at Jets	S	W	19-3
01/01	at Texans	S	W	31-3
2022 TO	OTALS	16-2	8-8	

^{+ -} Overtime

DATE	OPPONENT	P/S		W/L	SCORE
09/12	at Texans		INACTIVE	L	21-37
09/19	Broncos		INACTIVE	L	13-23
09/26	Cardinals		RESERVE/COVID-19	L	19-31
09/30	at Bengals		RESERVE/COVID-19	L	21-24
10/10	Titans		DID NOT PLAY (NON-INJURY)	L	19-37
10/17	Dolphins	Р		W	23-20
10/31	at Seahawks	Р		L	7-31
11/07	Bills	S		W	9-6
11/14	at Colts		DID NOT PLAY (NON-INJURY)	L	17-23
11/21	49ers	Р		L	10-30
11/28	Falcons		DID NOT PLAY (NON-INJURY)	L	14-21
12/05	at Rams	Р		L	7-37
12/12	at Titans		DID NOT PLAY (NON-INJURY)	L	0-20
12/19	Texans	Р		L	16-30
12/26	at Jets	Р		L	21-26
01/02	at Patriots	S		L	10-50
01/09	Colts	S		W	26-11
2021 TO	TALS	9-3		3-14	



DEVIN LLOYD 33

POSITION: LINEBACKER HT: 6-3 WT: 235 DOB: 9-30-1998 **COLLEGE: UTAH** HOMETOWN: CHULA VISTA, CALIF. ACQ: D1-'22





KEY TRANSACTIONS

• Originally drafted by Jacksonville in the first round (27th overall) in the 2022 draft

2022 (Jaguars)

1/1 at HOU: Started at linebacker and recorded five tackles (one solo)

EXP: R

- 12/22 at NYJ: Started at linebacker and recorded nine tackles (six solo), one interception and one pass defensed
- 12/18 vs. DAL: Started at linebacker and recorded nine tackles (seven solo) 12/11 at TEN: Started at linebacker and recorded eight tackles (four solo)
- 12/4 at DET: Saw action on defense and special teams
- 11/27 vs. BAL: Saw action on defense and special teams and recorded two solo tackles
- 11/13 at K.C.: Started at linebacker and posted three tackles (two solo) and one fumble recovery
 11/6 vs. L.V.: Started at linebacker and posted one solo tackle, one QB hit, one pass defensed, and one fumble recovery
 10/30 vs. DEN: Started at linebacker and recorded five tackles and one QB hit

- 10/23 vs. NYG: Started at linebacker and recorded seven tackles (two solo)
 10/16 at IND: Started at linebacker and posted seven tackles (five solo)
 10/9 vs. HOU: Started at linebacker and posted 11 tackles (six solo)
 10/2 at PHI: Started at linebacker and recorded 14 tackles (four solo)
- 9/25 at LAC: Posted an INT in his second consecutive game and is leading all NFL rookies in INTs... He is the first rookie in franchise history to record two INTs in their first three career games... Recorded seven tackles (five solo) and three passes defensed 9/18 vs. IND: Recorded a team-high six tackles (three solo) and one pass defensed... Posted his first career interception in second career
- game
 9/11 at WAS: Started at linebacker and recorded a team-high 11 tackles (8 solo) in his NFL debut... 11 tackles is the most by a player in his NFL debut since LB Devin Bush recorded 11 tackles in 2019

- 47 career games as a Ute with 32 starts
- 2021 Consensus All-America, the tenth such Ute in program history

- 2021 Consensus All-America, the tenth such Ute in program history
 Finished his career with 43 tackles for loss, fourth-most in program history
 Tied for second-most TFLs in a season (22 in 2021)
 Finished the 2021 season as the only active Pac-12 player with three career interception return TDs
 One of six Utes all-time with three-plus career interception return TDs
 Three games in 2021 with a 90-plus grade by PFF, leading all linebackers nationally
 Ten career All-America accolades, including eight First Team honors in 2021
 Two-time Butkus Award Finalist (2020, 2021)

- Son of Joe Lloyd and Ronyta Johnson Both his mother and his father served in the military
- Communications major
- Born in Kansas City

REGULAR SEASON COMPARISON: DEFENSIVE - TENNESSEE TITANS

			Ţ	ACKLES									MISC	
DATE OPP	W/L	GP/GS	TOT	S0L0	ASST	SACK	YDS.	INT	TFL	PD	QBH	TD	FF	FR
12/11/2 JAX @ TEN 2	W	S	8	4	4	0.0	0.0	0	0	0	0	0	0	0
TOTALS	1/0	1/1	8	4	4	0.0	0.0	0	0	0	0	0	0	0

	DEVIN LLOYD'S NFL REGULAR SEASON DEFENSIVE STATISTICS																											
TACKLES												INTERCEPTIONS 0. FUMB											ST				MISC	
DATE	TEAM	GP	GS	TK	S	Α	TFL	YDS	SK	YDS	QBH	NO	YDS	LG	TD	PD	FF	FR	TD	YDS	TK	S	Α	FF	FR	S	Α	
2022	Jaguars	16	14	112	58	54	0	0	0.0	0.0	2	3	42	19	0	8	0	2	0	28	0	0	0	0	0	0	0	
NFL TO	TALS	16	14	112	58	54	0	0	0.0	0.0	2	3	42	19	0	8	0	2	0	28	0	0	0	0	0	0	0	



SINGLE-GAME HIGHS: DEFENSIVE

Total Tackles 14 at Philadelphia Eagles, Oct 02, 2022

11 vs. Houston Texans, Oct 09, 2022

...1 more at 11.

Solo Tackles 8 at Washington Commanders, Sep 11, 2022

7 vs. Dallas Cowboys, Dec 18, 2022

Passes Defensed 3 at Los Angeles Chargers, Sep 25, 2022

3 vs. Indianapolis Colts, Sep 18, 2022

Fumble Recoveries

1 at Kansas City Chiefs, Nov 13, 2022 1 vs. Las Vegas Raiders, Nov 06, 2022

Interceptions 1 at New York Jets, Dec 22, 2022

1 at Los Angeles Chargers, Sep 25, 2022

...1 more at 1.

Interception Return Yards 19 at New York Jets, Dec 22, 2022

13 vs. Indianapolis Colts, Sep 18, 2022

			TA				CKLES					INTERCEPTIONS					O. FUMB					ST				C		
DATE	OPPONENT	P/S	TK	S	Α	SK	YDS	TFL	YDS	QBH	NO	YDS	LG	TD	PD	FF	FR	TD	YDS	TK	S	ΑI	FF I	FR	S	Α	W/L	SCORE
09/11	at Commanders	S	11	8	3	0.0	0.0	0	0	0	0	0	0	0	0	0	0	0	0	0	0	0	0	0	0	0	L	22-28
09/18	Colts	S	6	3	3	0.0	0.0	0	0	0	1	13	13	0	3	0	0	0	0	0	0	0	0	0	0	0	W	24-0
09/25	at Chargers	S	7	5	2	0.0	0.0	0	0	0	1	10	10	0	3	0	0	0	0	0	0	0	0	0	0	0	W	38-10
10/02	at Eagles	S	14	4	10	0.0	0.0	0	0	0	0	0	0	0	0	0	0	0	0	0	0	0	0	0	0	0	L	21-29
10/09	Texans	S	11	6	5	0.0	0.0	0	0	0	0	0	0	0	0	0	0	0	0	0	0	0	0	0	0	0	L	6-13
10/16	at Colts	S	7	5	2	0.0	0.0	0	0	0	0	0	0	0	0	0	0	0	0	0	0	0	0	0	0	0	L	27-34
10/23	Giants	S	7	2	5	0.0	0.0	0	0	0	0	0	0	0	0	0	0	0	0	0	0	0	0	0	0	0	L	17-23
10/30	Broncos	S	5	0	5	0.0	0.0	0	0	1	0	0	0	0	0	0	0	0	0	0	0	0	0	0	0	0	L	17-21
11/06	Raiders	S	1	1	0	0.0	0.0	0	0	1	0	0	0	0	1	0	1	0	11	0	0	0	0	0	0	0	W	27-20
11/13	at Chiefs	S	3	2	1	0.0	0.0	0	0	0	0	0	0	0	0	0	1	0	17	0	0	0	0	0	0	0	L	17-27
11/27	Ravens	Р	3	2	1	0.0	0.0	0	0	0	0	0	0	0	0	0	0	0	0	0	0	0	0	0	0	0	W	28-27
12/04	at Lions	Р	6	2	4	0.0	0.0	0	0	0	0	0	0	0	0	0	0	0	0	0	0	0	0	0	0	0	L	14-40
12/11	at Titans	S	8	4	4	0.0	0.0	0	0	0	0	0	0	0	0	0	0	0	0	0	0	0	0	0	0	0	W	36-22
12/18	Cowboys	S	9	7	2	0.0	0.0	0	0	0	0	0	0	0	0	0	0	0	0	0	0	0	0	0	0	0	W	40-34+
12/22	at Jets	S	9	6	3	0.0	0.0	0	0	0	1	19	19	0	1	0	0	0	0	0	0	0	0	0	0	0	W	19-3
01/01	at Texans	S	5	1	4	0.0	0.0	0	0	0	0	0	0	0	0	0	0	0	0	0	0	0	0	0	0	0	W	31-3
2022 TO	TALS	16-14	112	58	54	0.0	0.0	0	0	2	3	42	19	0	8	0	2	0	28	0	0	0	0	0	0	0	8-8	

^{+ -} Overtime



CHRIS MANHERTZ | 84

POSITION: TIGHT END HT: 6-6 WT: 260 DOB: 4-10-1992 **COLLEGE: CANISIUS** HOMETOWN: BRONX, N.Y. ACQ: UFA (CAR)-'21

EXP: 7th YEAR



@C Manhertz



@c_manhertz



- Signed as a free agent by Buffalo on 12/30/14
 Signed as a free agent by New Orleans on 8/24/15
 Signed to practice squad by New Orleans on 9/7/15
- Claimed off waivers by Carolina on 10/17/16
- Signed two-year contract with Carolina on 1/29/19
 Signed as a free agent by Jacksonville on 3/17/21

PRO

2022 (Jaguars)

- 1/1 at HOU: Saw action at tight end and special teams
- 12/22 at NYJ: Started at tight end and saw action on special teams 12/18 vs. DAL: Saw action at tight end and on special teams
- 12/11 at TEN: Saw action at tight end and on special teams and caught one pass for 21 yards... Appeared in his 100th career NFL game
- /4 at DET: Started at tight end and saw action on special teams

- 11/27 vs. BAL: Started at tight end and saw action on special teams
 11/13 at K.C.: Started at tight end and saw action on special teams
 11/6 vs. L.V.: Started at tight end and caught one pass for seven yards... Saw action on special teams
 10/30 vs. DEN: Saw action at tight end and on special teams
 10/23 vs. NYG: Started at tight end and saw action on special teams
 10/14 at IND: Started at tight end and saw action on special teams

- 10/16 at IND: Started at tight end and saw action on special teams
- 10/9 vs. HOU: Started at tight end and recorded two receptions for 15 yards... Saw action on special teams
- 10/2 at PHI: Started at tight end and recorded one reception... Saw action on special teams
- 9/25 at LAC: Saw action on 36 offensive snaps and nine special teams snaps
- 9/18 vs. IND: Started at tight end and played 33 offensive snaps and five special teams snaps
- 9/11 at WAS: Saw action at tight end and played in 25 offensive and 10 special teams snaps

2021 (Jaguars)

- Finished 2021 with six receptions for 71 yards and one touchdown in 16 games (10 starts)
- 9/26 vs. ARI: Started at tight end and helped the offense rush for 159 yards on 29 attempts 9/12 at HOU: Started at tight end and recorded one reception for 22 yards and a touchdown... Manhertz caught QB Trevor Lawrence's first career passing touchdown with 5:05 remaining in the second quarter

2020 (Panthers)

- Played in all 16 games making 12 starts
- Finished the season with six receptions for 52 yards

2019 (Panthers)

• Played in 15 games with six starts in 2019, primarily as a blocking tight end... Made one catch for 11 yards... Helped running back Christian McCaffrey rush for 1,387 yards, ranking third in the NFL

2018 (Panthers)

Recorded first NFL touchdown on a career-long 50-yard reception from RB Christian McCaffrey

2017 (Panthers)

 Saw action in all 16 games in 2017 with four starts before landing on injured reserve prior to the playoffs... Made two receptions for 17 vards

2016 (Saints & Panthers)

Played in four games for Carolina and an additional three games with two starts for New Orleans in 2016

- Played basketball at Canisius
- Appeared in 116 games with 94 starts... Averaged 6.5 points and 6.8 rebounds per game... Finished career ranked fourth in school history with 789 rebounds
- Led the Golden Griffins in rebounding three consecutive seasons as sophomore (2011-12), junior (2012-13) and senior (2013-14)

- Attended Cardinal Spellman HS in the Bronx, N.Y.
- Majored in health and wellness at Canisius
- Son, Chris Jr. was born shortly before the start of the 2021 season



			CHRIS	MANHERTZ	'S NFL REGU	LAR SEASON	RUSHING/I	RECEIVING	STATISTICS	3			
					REC	EIVING				RUS	SHING		
DATE	TEAM	GP	GS	NO.	YDS.	AVG.	LG	TD	NO.	YDS.	AVG.	LG	TD
2016	Saints 3 2 Panthers 4 0			0	0	0.0	0	0	0	0	0.0	0	0
					Went from	New Orlean	s to Carolin	na.					
2016	Panthers	4	0	1	10	10.0	10	0	0	0	0.0	0	0
2016	TOTAL	7	2	1	10	10.0	10	0	0	0	0.0	0	0
2017	Panthers	16	4	2	17	8.5	11	0	0	0	0.0	0	0
2018	Panthers	16	4	2	52	26.0	50t	1	0	0	0.0	0	0
2019	Panthers	15	6	1	11	11.0	11	0	0	0	0.0	0	0
2020	Panthers	16	12	6	52	8.7	17	0	0	0	0.0	0	0
2021	Jaguars	17	10	6	71	11.8	22t	1	0	0	0.0	0	0
2022	Jaguars	16	10	6	42	7.0	21	0	0	0	0.0	0	0
NFL TO	TALS	103	48	24	255	10.6	50T	2	0	0	0.0	0	0

			CHR	IS MANHER1	Z'S NFL POS	STSEASON RI	JSHING/RE	CEIVING S	STATISTICS						
	RECEIVING RUSHING DATE TEAM GP GS NO. YDS. AVG. LG TD NO. YDS. AVG. LG TE														
DATE															
2017	Panthers	0	0	0	0	0.0	0	0	0	0	0.0	0	0		
NFL TO	TALS	0	0	0	0	0.0	0	0	0	0	0.0	0	0		

			CHRIS M	IANHERTZ'S N	IFL REGULA	R SEASON	RETURN ST	ATISTICS				
			KICKOFF	RETURNS					PUNT RETU	RNS		
DATE	TEAM	RET.	YDS.	AVG.	LG	TD	NO.	FC	YDS.	AVG.	LG	TD
2016	Saints	0	0	0.0	0	0	0	0	0	0.0	0	0
				Went fr	om New Or	leans to Ca	rolina.					
2016	Panthers	0	0	0.0	0	0	0	0	0	0.0	0	0
2016	TOTAL	0	0	0.0	0	0	0	0	0	0.0	0	0
2017	Panthers	0	0	0.0	0	0	0	0	0	0.0	0	0
2018	Panthers	0	0	0.0	0	0	0	0	0	0.0	0	0
2019	Panthers	0	0	0.0	0	0	0	0	0	0.0	0	0
2020	Panthers	0	0	0.0	0	0	0	0	0	0.0	0	0
2021	Jaguars	0	0	0.0	0	0	0	0	0	0.0	0	0
2022	Jaguars	0	0	0.0	0	0	0	0	0	0.0	0	0
NFL TO	TALS	0	0	0.0	0	0	0	0	0	0.0	0	0

			CHRIS	MANHERTZ'S	S NFL POST	SEASON RI	ETURN STATI	STICS							
	KICKOFF RETURNS PUNT RETURNS ATE TEAM DET VIDS AVG. LC TD NO EC VIDS AVG. LC TE														
DATE	TEAM	RET.	YDS.	AVG.	LG	TD	NO.	FC	YDS.	AVG.	LG	TD			
2017	Panthers	0	0	0.0	0	0	0	0	0	0.0	0	0			
NFL TO	TALS	0	0	0.0	0	0	0	0	0	0.0	0	0			

SINGLE-GAME HIGHS: RECEIVING

Receptions 2 vs. Houston Texans, Oct 09, 2022 1 vs. Las Vegas Raiders, Nov 06, 2022

...20 more at 1.

Receiving Yards 50 vs. New Orleans Saints, Dec 17, 2018 22 at Houston Texans, Sep 12, 2021

50t vs. New Orleans Saints, Dec 17, 2018

22t at Houston Texans, Sep 12, 2021

Receiving TDs

All-Purpose Yards

Most TDs

1 at Houston Texans, Sep 12, 2021 1 vs. New Orleans Saints, Dec 17, 2018 50 vs. New Orleans Saints, Dec 17, 2018 22 at Houston Texans, Sep 12, 2021 1 at Houston Texans, Sep 12, 2021

1 vs. New Orleans Saints, Dec 17, 2018


Longest Receptions

2022 GAME-BY-GAME REGULAR-SEASON STATISTICS (JAGUARS)

				REC	EIVING				RUS	HING				
DATE	OPPONENT	P/S	NO.	YDS.	AVG.	LG	TD	NO.	YDS.	AVG.	LG	TD	W/L	SCORE
09/11	at Commanders	Р	0	0	0.0	0	0	0	0	0.0	0	0	L	22-28
09/18	Colts	S	0	0	0.0	0	0	0	0	0.0	0	0	W	24-0
09/25	at Chargers	Р	0	0	0.0	0	0	0	0	0.0	0	0	W	38-10
10/02	at Eagles	S	1	0	0.0	0	0	0	0	0.0	0	0	L	21-29
10/09	Texans	S	2	15	7.5	12	0	0	0	0.0	0	0	L	6-13
10/16	at Colts	S	0	0	0.0	0	0	0	0	0.0	0	0	L	27-34
10/23	Giants	S	0	0	0.0	0	0	0	0	0.0	0	0	L	17-23
10/30	Broncos	Р	1	-1	-1.0	-1	0	0	0	0.0	0	0	L	17-21
11/06	Raiders	S	1	7	7.0	7	0	0	0	0.0	0	0	W	27-20
11/13	at Chiefs	S	0	0	0.0	0	0	0	0	0.0	0	0	L	17-27
11/27	Ravens	S	0	0	0.0	0	0	0	0	0.0	0	0	W	28-27
12/04	at Lions	S	0	0	0.0	0	0	0	0	0.0	0	0	L	14-40
12/11	at Titans	Р	1	21	21.0	21	0	0	0	0.0	0	0	W	36-22
12/18	Cowboys	Р	0	0	0.0	0	0	0	0	0.0	0	0	W	40-34+
12/22	at Jets	S	0	0	0.0	0	0	0	0	0.0	0	0	W	19-3
01/01	at Texans	Р	0	0	0.0	0	0	0	0	0.0	0	0	W	31-3
2022 TO	OTALS	16-10	6	42	7.0	21	0	0	0	0.0	0	0	8-8	

^{+ -} Overtime

				REC	EIVING				RU:	SHING				
DATE	OPPONENT	P/S	NO.	YDS.	AVG.	LG	TD	NO.	YDS.	AVG.	LG	TD	W/L	SCORE
09/12	at Texans	S	1	22	22.0	22t	1	0	0	0.0	0	0	L	21-37
09/19	Broncos	S	0	0	0.0	0	0	0	0	0.0	0	0	L	13-23
09/26	Cardinals	S	0	0	0.0	0	0	0	0	0.0	0	0	L	19-31
09/30	at Bengals	S	1	7	7.0	7	0	0	0	0.0	0	0	L	21-24
10/10	Titans	S	0	0	0.0	0	0	0	0	0.0	0	0	L	19-37
10/17	Dolphins	S	1	11	11.0	11	0	0	0	0.0	0	0	W	23-20
10/31	at Seahawks	Р	0	0	0.0	0	0	0	0	0.0	0	0	L	7-31
11/07	Bills	Р	1	9	9.0	9	0	0	0	0.0	0	0	W	9-6
11/14	at Colts	S	0	0	0.0	0	0	0	0	0.0	0	0	L	17-23
11/21	49ers	Р	0	0	0.0	0	0	0	0	0.0	0	0	L	10-30
11/28	Falcons	S	1	11	11.0	11	0	0	0	0.0	0	0	L	14-21
12/05	at Rams	S	0	0	0.0	0	0	0	0	0.0	0	0	L	7-37
12/12	at Titans	Р	0	0	0.0	0	0	0	0	0.0	0	0	L	0-20
12/19	Texans	Р	1	11	11.0	11	0	0	0	0.0	0	0	L	16-30
12/26	at Jets	Р	0	0	0.0	0	0	0	0	0.0	0	0	L	21-26
01/02	at Patriots	Р	0	0	0.0	0	0	0	0	0.0	0	0	L	10-50
01/09	Colts	S	0	0	0.0	0	0	0	0	0.0	0	0	W	26-11
2021 TO	OTALS	17-10	6	71	11.8	22T	1	0	0	0.0	0	0	3-14	



ROSS MATISCIK 46

POSITION: LONG SNAPPER HT: 6-0 WT: 240 DOB: 9-13-1996 **COLLEGE: BAYLOR HOMETOWN: MCKINNEY, TEXAS** ACQ: FA-'20

EXP: 3rd YEAR



@rossmatiscik



@ross_matiscik



Originally signed by Jacksonville as a rookie free agent on 4/28/20

2022 (Jaguars)

- 1/1 at HOU: Served as team's long snapper on ten special teams snaps
- 12/22 at NYJ: Served as team's long snapper on eight special teams snaps
- 12/18 vs. DAL: Served as team's long snapper on nine special teams snaps
 12/11 at TEN: Served as team's long snapper on six special teams snaps and recorded one special teams tackle
- 12/4 at DET: Served as team's long snapper on five special teams snaps and recorded one special teams tackle
- 11/27 vs. BAL: Served as team's long snapper on seven special teams snaps
- 11/13 at K.C.: Served as team's long snapper on 11 special teams snaps 11/6 vs. L.V.: Served as team's long snapper on nine special teams snaps

- 10/30 vs. DEN: Served as team's long snapper on nine special teams snaps
 10/23 vs. NYG: Served as team's long snapper on five special teams snaps
 10/16 at IND: Served as team's long snapper on six special teams snaps and recorded one special teams tackle
- 10/9 vs. HOU: Served as team's long snapper on five special teams snaps
- 10/2 at PHI: Served as team's long snapper on six special teams snaps
- 9/25 at LAC: Served as team's long snapper on seven special teams snaps
- 9/18 vs. IND: Served as team's long snapper on nine special teams snaps
- 9/11 at WAS: Served as team's long snapper on eight special teams snaps

2021 (Jaguars)

- Handled long snapping duties in all 17 games in 2021
 10/17 vs. MIA: Handled long snapping duties, helping K Matthew Wright convert on the game-tying 54-yard and game-winning 53-yard
- 9/19 vs. DEN: Served as team's long snapper and recorded one special teams tackle on a punt return

2020 (Jaguars)

- Handled the team's long snapping duties in all 16 games on the season
- 9/13 vs. IND: Served as the team's long snapper in NFL debut

COLLEGE

- · Appeared in 52 games throughout his college career, seeing time as a longsnapper for punts and place kicks, while also appearing at linebacker

- Played in 14 games in 2019, snapping on all punts and kicks and made 13 tackles, including 1.0 sack Served as the team's longsnapper for all 13 games and made 11 tackles on defense in 2018 Played in 12 games as a sophomore in 2017 and totaled four tackles, one fumble recovery and one forced fumble
- Played in 12 games as a freshman and served as the primary long snapper

PERSONAL

- Attended McKinney Boyd (McKinney, Texas) High School and was a 2014 all-state selection at linebacker
- Father, Marty, played football at Bowling Green
- Brother, Paine, played football at Rice

		RI	ISS MATISCIK'S NFL REGULAR SEASON STATISTICS
DATE	TEAM	GP	
2020	Jaguars	16	
2021	Jaguars	17	
2022	Jaguars	16	
NFL TO	TALS	49	



2022 GAME-BY-GAME REGULAR-SEASON STATISTICS (JAGUARS)

DATE OPPONENT		W/L	SCOF
09/11 at Commander	s P	L	22-2
09/18 Colts	Р	W	24-0
09/25 at Chargers	Р	W	38-1
10/02 at Eagles	Р	L	21-2
10/09 Texans	Р	L	6-13
10/16 at Colts	Р	L	27-3
10/23 Giants	Р	L	17-2
10/30 Broncos	Р	L	17-2
11/06 Raiders	Р	W	27-2
11/13 at Chiefs	Р	L	17-2
11/27 Ravens	Р	W	28-2
12/04 at Lions	Р	L	14-4
12/11 at Titans	Р	W	36-2
12/18 Cowboys	Р	W	40-34
12/22 at Jets	Р	w	19-3
01/01 at Texans	Р	W	31-3
2022 TOTALS	16	8-8	

^{+ -} Overtime

DATE	OPPONENT		W/L	SCORE
09/12	at Texans	Р	L	21-37
09/19	Broncos	Р	L	13-23
09/26	Cardinals	Р	L	19-31
09/30	at Bengals	Р	L	21-24
10/10	Titans	Р	L	19-37
10/17	Dolphins	Р	W	23-20
10/31	at Seahawks	Р	L	7-31
11/07	Bills	Р	W	9-6
11/14	at Colts	Р	L	17-23
11/21	49ers	Р	L	10-30
11/28	Falcons	Р	L	14-21
12/05	at Rams	Р	L	7-37
12/12	at Titans	Р	L	0-20
12/19	Texans	Р	L	16-30
12/26	at Jets	Р	L	21-26
01/02	at Patriots	Р	L	10-50
01/09	Colts	Р	W	26-11
2021 TO	TALS	17	3-14	



CHAD MUMA 48

POSITION: LINEBACKER HT: 6-3 WT: 239 DOB: 8-18-1999 **COLLEGE: WYOMING** HOMETOWN: LONE TREE, COLO.

ACQ: D3-'22 EXP: R



@chad_muma



@ chad_muma



• Originally drafted by Jacksonville in the third round (70th overall) in the 2022 draft

2022 (Jaguars)

- 1/1 at HOU: Saw action at linebacker and on special teams and posted five tackles (three solo) and one QB hit
- 12/22 at NYJ: Saw action at linebacker and on special teams
- 12/18 vs. DAL: Saw action at linebacker and on special teams and recorded one special teams tackle 12/11 at TEN: Inactive (ankle)
- 12/4 at DET: Started at linebacker and posted 11 tackles (seven solo) and 1.5 sack
- 11/27 vs. BAL: Made his first career start at linebacker and played all 72 defensive snaps and 9 special teams snaps... Muma recorded a career high in tackles (9) and solo tackles (4)
 11/13 at K.C.: Saw action at linebacker and on special teams... Recorded a career-high five tackles (three solo)
 11/6 vs. L.V.: Saw action at linebacker and on 17 special teams snaps... Recorded one pass defensed and one special teams tackle

- 10/30 vs. DEN: Saw action at linebacker and on special teams
 10/23 vs. NYG: Saw action at linebacker and on special teams
 10/16 at IND: Saw action at linebacker and on special teams
 10/9 vs. HOU: Saw action at linebacker and on special teams... Recorded one tackle
- 10/2 at PHI: Saw action on defense and special teams 9/25 at LAC: Saw action on 16 special teams snaps
- 9/18 vs. IND: Saw action on 16 special teams snaps and recorded two special teams tackles (one solo)
- 9/11 at WAS: Saw action at linebacker and played in eight defensive and 17 special teams snaps

- Named 2021 Second Team All American by both the Walter Camp Football Foundation and Pro Football Focus (PFF)
 2021 Third Team All merica selection by Associated Press
 One of only six national finalists for this year's Butkus Award, honoring the nation's best linebacker, and he was one of 18 national Ranked No. 2 in the nation in interceptions returned for touchdowns, with two "Pick Sixes" on the year

 Credited with 142 tackles for the 2021 season, which ranks as the fourth best single†eason total in school history

- Tallied 267 career total tackles
- Elected a team captain as both a junior and senior at Wyoming

- Nearing completion of his bachelor's degree in mechanical engineering
 Named to the National Football Foundation Hampshire Honor Society in 2022 and earned Academic All†ountain West Conference honors four consecutive years
- The son of former Wyoming Cowboy Ty Muma, who lettered for the Cowboys in 1990 and '91

					CHAL	MU	MA'S	NFL R	EGUL	AR SE	ASON	1)444	NSIVE	STA	TIST	CS											
TACKLES INTERCEPTIONS O. FUMB ST DATE TEAM GP GS TK S A TFL YDS SK YDS QBH NO YDS LG TD PD FF FR TD YDS TK S A FF F															MI	SC											
DATE	TEAM	GP	GS	TK	S	Α	TFL	YDS	SK	YDS	QBH	NO	YDS	LG	TD	PD	FF	FR	TD	YDS	TK	S	Α	FF	FR	S	Α
2022	Jaguars	15	2	31	17	14	2	2	1.5	2.0	3	0	0	0	0	1	0	0	0	0	9	5	4	0	0	0	0
NFL TO	TALS	15	2	31	17	14	2	2	1.5	2.0	3	0	0	0	0	1	0	0	0	0	9	5	4	0	0	0	0

SINGLE-GAME HIGHS: DEFENSIVE

Total Tackles 11 at Detroit Lions, Dec 04, 2022 **Passes Defensed** 1 vs. Las Vegas Raiders, Nov 06, 2022 9 vs. Baltimore Ravens, Nov 27, 2022 Tackles For Loss 2 at Detroit Lions, Dec 04, 2022 7 at Detroit Lions, Dec 04, 2022 3 vs. Indianapolis Colts, Sep 18, 2022 Solo Tackles Special Teams Tackles 4 vs. Baltimore Ravens, Nov 27, 2022 2 vs. Denver Broncos, Oct 30, 2022 Sacks 1.5 at Detroit Lions, Dec 04, 2022



						TA	CKLES	S			ΙN	TERC	PΤ	IONS	5		0. F	UMB	}		S	T			MIS	C		
DATE	OPPONENT	P/S	TK	S	Α	SK	YDS	TFL	YDS	QBH	NO	YDS	LG	TD	PD	FF	FR	TD	YDS	TK	S	A F	F F	R	S	Α	W/L	SCORE
09/11	at Commanders	Р	0	0	0	0.0	0.0	0	0	0	0	0	0	0	0	0	0	0	0	1	0	1	0	0	0	0	L	22-28
09/18	Colts	Р	0	0	0	0.0	0.0	0	0	0	0	0	0	0	0	0	0	0	0	3	1 :	2	0	0	0	0	W	24-0
09/25	at Chargers	Р	0	0	0	0.0	0.0	0	0	0	0	0	0	0	0	0	0	0	0	0	0 ()	0	0	0	0	W	38-10
10/02	at Eagles	Р	0	0	0	0.0	0.0	0	0	0	0	0	0	0	0	0	0	0	0	0	0 (0	0	0	0	0	L	21-29
10/09	Texans	Р	1	0	1	0.0	0.0	0	0	0	0	0	0	0	0	0	0	0	0	0	0 (0	0	0	0	0	L	6-13
10/16	at Colts	Р	0	0	0	0.0	0.0	0	0	0	0	0	0	0	0	0	0	0	0	0	0 ()	0	0	0	0	L	27-34
10/23	Giants	Р	0	0	0	0.0	0.0	0	0	0	0	0	0	0	0	0	0	0	0	0	0 (0	0	0	0	0	L	17-23
10/30	Broncos	Р	0	0	0	0.0	0.0	0	0	0	0	0	0	0	0	0	0	0	0	2	1	1	0	0	0	0	L	17-21
11/06	Raiders	Р	0	0	0	0.0	0.0	0	0	0	0	0	0	0	1	0	0	0	0	1	1 (0	0	0	0	0	W	27-20
11/13	at Chiefs	Р	5	3	2	0.0	0.0	0	0	0	0	0	0	0	0	0	0	0	0	0	0 (0	0	0	0	0	L	17-27
11/27	Ravens	S	9	4	5	0.0	0.0	0	0	0	0	0	0	0	0	0	0	0	0	0	0 (0	0	0	0	0	W	28-27
12/04	at Lions	S	11	7	4	1.5	2.0	2	2	2	0	0	0	0	0	0	0	0	0	0	0 ()	0	0	0	0	L	14-40
12/11	at Titans											IN	4CT	IVE													W	36-22
12/18	Cowboys	Р	0	0	0	0.0	0.0	0	0	0	0	0	0	0	0	0	0	0	0	1	1 (0	0	0	0	0	W	40-34+
12/22	at Jets	Р	0	0	0	0.0	0.0	0	0	0	0	0	0	0	0	0	0	0	0	0	0 (0	0	0	0	0	W	19-3
01/01	at Texans	Р	5	3	2	0.0	0.0	0	0	1	0	0	0	0	0	0	0	0	0	1	1 (0	0	0	0	0	W	31-3
2022 TO	TALS	15-2	31	17	14	1.5	2.0	2	2	3	0	0	0	0	1	0	0	0	0	9	5 4	4	0	0	0	0	8-8	

^{+ -} Overtime



FOYESADE OLUOKUN 23

POSITION: LINEBACKER HT: 6-2 WT: 230 DOB: 8-2-1995 **COLLEGE: YALE** HOMETOWN: ST. LOUIS, MO. ACQ: UFA (ATL)-'22 **EXP: 5th YEAR**



@foyelicious



@foyelicious



- Originally drafted by Atlanta in the sixth round (200th overall) of the 2018 draft
 Signed by Jacksonville as an unrestricted free agent on 3/16/22

2022 (Jaguars)

- Voted a captain for the 2022 season
 1/1 at HOU: Started at linebacker and recorded nine tackles (four solo) and one pass defensed
 12/22 at NYJ: Started at linebacker and recorded six tackles (three solo), one QB hit, two passes defensed, and two forced fumbles
 12/18 vs. DAL: Started at linebacker and recorded 14 tackles (9 solo), including one tackle for loss... Oluokun surpassed 600 career
- tackles in the game
 12/11 at TEN: Started at linebacker and led the team with 14 tackles (10 solo)... Surpassed 100 solo tackles for the season
 12/4 at DET: Started at linebacker and led the team with 15 tackles (11 solo) and posted one QB hit

- 11/27 vs. BAL: Recorded a career-high 18 tackles (13 solo), tied for the second-most by any player in the NFL this season... Oluokun's 18 11/27 vs. BAL: Recorded a career-high 18 tackles (13 solo), tied for the second-most by any player in the NFL this season... Oluc tackles were the most by any Jaguars player since LB Paul Posluszny recorded 18 in 2015
 11/13 at K.C.: Started at linebacker and led the team with seven solo tackles
 11/6 vs. L.V.: Started at linebacker and recorded a team-high nine tackles (seven solo), including one tackle for loss
 10/30 vs. DEN: Started at linebacker and recorded a team-high nine tackles (eight solo)
 10/23 vs. NYG: Started at linebacker and recorded a team-high 12 tackles (7 solo) including one tackle for loss
 10/16 at IND: Started at linebacker and posted a team-high 12 tackles (six solo) and one QB hit... Saw action on special teams
 10/9 vs. HOU: Started at linebacker and recorded eight tackles (six solo) including 1.0 sack and two QB hits
 10/2 at PHI: Started at linebacker and led the team with 16 tackles (12 solo)... His 16 total tackles tied a career high (10/31/21)
 9/25 at LAC: Started at linebacker and recorded a team-leading eight tackles (seven solo), one fumble recovery, and one QB hit

- 9/18 vs. IND: Started at linebacker and posted four tackles (three solo), two quarterback hits, and one pass defensed
- 9/11 at WAS: Started at linebacker and recorded 10 tackles (six solo) and one fumble recovery

2021 (Falcons)

- Started all 17 games totaling 192 total tackles (102 solo), four tackles for loss, seven quarterback hits, one forced fumble, 2.0 sacks, three
 interceptions and six passes defensed
- In 2021, led the NFL in tackles (192) and also set new single-season career-highs in passes defensed (six), interceptions (three)

 9/26 at NYG: Matched his career-high with 14 total tackles (nine solo), one tackle for loss and one quarterback hit in Week 3 vs. the New Ýork Giants

2020 (Falcons)

- Set single-season career-highs in sacks (3.0), forced fumbles (four) and quarterback hits (nine) in 15 games with 15 starts in 2020
 11/8 vs. DEN: Recorded 10 tackles and 1.0 sack

2019 (Falcons)

Recorded 56 tackles (32 solo), two tackles for loss and six special teams tackles in 16 games in 2019

2018 (Falcons)

During rookie campaign, played in 16 games with seven starts, tallying 89 tackles (50 solo), two tackles for loss, two QB hits, one pass
defensed and one special teams tackle

COLLEGE

- Played in 42 total games for the Bulldogs and tallied 271 total tackles, 13.5 tackles for loss, and four interceptions
 Made 75 total stops in 2016, earning lvy League Honor Roll in games against Cornell and Princeton
 Played in just three games before suffering an injury in 2015. Blocked two FG attempts with eight tackles and two pass breakups
- Earned second-team All-Ivy League honors after playing in all 10 games and tallying a team-high 79 total tackles (36 solo) with two interceptions, one blocked kick, two pass breakups, and 1.5 tackles for a loss in 2014 Named a second-team All-Ivy League performer after starting all 10 games during his freshman season... Received Yale's Charles Loftus
- Award for the most valuable freshman, posting 59 tackles, one tackle for loss, and four pass breakups

- Named all-league, all-district, and first-team all-state during his senior year at Johns Burroughs High School
 Earned eight varsity letters between football and basketball and was a team captain, all-league, and all-district in basketball
- Played high school football with Dallas Cowboys running back Ezekiel Elliott
- In 2019, he served as a celebrity chef at a March of Dimes fundraiser at the College Football Hall of Fame
 https://www.foyeoluokun.com/ (Has his own clothing line and website)



				FOYES	SADE	OLUOI	KUN'S	NFL I	REGU	LAR S	EASON	DEF	ENSIV	E Si	ATIS	TICS	3										
							TAC	KLES				11	NTERC	EPT	IONS	3		0. F	UME	}			SТ			MIS	SC.
DATE	TEAM	YDS	QBH	ОИ	YDS	ŋ	TD	PD	FF	FR	TD	YDS	TK	S	Α	FF	FR	S	Α								
2018	Falcons	16	7	89	55	34	2	4	0.0	0.0	2	0	0	0	0	1	1	0	0	0	2	1	1	0	0	0	0
2019	Falcons	16	3	56	32	24	2	3	0.0	0.0	0	0	0	0	0	0	1	0	0	0	6	4	2	0	0	0	0
2020	Falcons	15	15	117	78	39	4	18	3.0	19.0	9	2	65	51	0	4	4	1	0	0	0	0	0	0	0	0	0
2021	Falcons	17	17	192	102	90	4	19	2.0	14.0	7	3	80	56	0	6	1	0	0	0	0	0	0	0	0	0	0
2022	Jaguars	16	16	171	118	53	11	22	1.0	8.0	8	0	0	0	0	4	2	2	0	0	0	0	0	0	0	0	0
NFL TO	TALS	80	58	625	385	240	23	66	6.0	41.0	26	5	145	56	0	15	9	3	0	0	8	5	3	0	0	0	0

SINGLE-GAME HIGHS: DEFENSIVE

Total Tackles 18 vs. Baltimore Ravens, Nov 27, 2022 **Fumble Recoveries** 1 at Los Angeles Chargers, Sep 25, 2022 1 at Washington Commanders, Sep 11, 2022 16 at Philadelphia Eagles, Oct 02, 2022 ...1 more at 16. ...1 more at 1. Solo Tackles 13 vs. Baltimore Ravens, Nov 27, 2022 Tackles For Loss 3 vs. Baltimore Ravens, Nov 27, 2022 12 at Philadelphia Eagles, Oct 02, 2022 3 at Philadelphia Eagles, Oct 02, 2022 ...1 more at 12. Interceptions 1 at Buffalo Bills, Jan 02, 2022 Sacks 1.0 vs. Houston Texans, Oct 09, 2022 1 vs. Detroit Lions, Dec 26, 2021 1.0 vs. New England Patriots, Nov 18, 2021 ...3 more at 1. ...4 more at 1.0. Interception Return Yards 56 at Miami Dolphins, Oct 24, 2021 Passes Defensed 2 at New York Jets, Dec 22, 2022 51 at Kansas City Chiefs, Dec 27, 2020

Forced Fumbles 2 at New York Jets, Dec 22, 2022 Special Teams Tackles 2 vs. Los Angeles Rams, Oct 20, 2019
2 at New York Jets, Dec 22, 2022 1 vs. Carolina Panthers, Dec 08, 2019
2 at New York Jets, Dec 22, 2022 ...5 more at 1.

2022 GAME-BY-GAME REGULAR-SEASON STATISTICS (JAGUARS)

					TA	CKLES	5			IN'	TERC	EΡΤ	ONS			0. FU	MВ			S	T			MIS	С		
DATE	OPPONENT	P/S	TK	S	A SK	YDS	TFL	YDS	QBH	NO	YDS	LG	TD	PD	FF	FR 1	[D '	YDS	TK	S	A FI	F	R	S	Α	W/L	SCORE
09/11	at Commanders	S	10	6	4 0.0	0.0	0	0	0	0	0	0	0	0	0	1	0	0	0	0	0 ()	0	0	0	L	22-28
09/18	Colts	S	4	3	1 0.0	0.0	0	0	2	0	0	0	0	1	0	0	0	0	0	0	0 ()	0	0	0	W	24-0
09/25	at Chargers	S	8	7	1 0.0	0.0	0	0	1	0	0	0	0	0	0	1	0	0	0	0	0 ()	0	0	0	W	38-10
10/02	at Eagles	S	16	12	4 0.0	0.0	3	4	0	0	0	0	0	0	0	0	0	0	0	0	0 ()	0	0	0	L	21-29
10/09	Texans	S	8	6	2 1.0	8.0	2	8	2	0	0	0	0	0	0	0	0	0	0	0	0 ()	0	0	0	L	6-13
10/16	at Colts	S	12	6	6 0.0	0.0	0	0	1	0	0	0	0	0	0	0	0	0	0	0	0 ()	0	0	0	L	27-34
10/23	Giants	S	12	6	6 0.0	0.0	1	1	0	0	0	0	0	0	0	0	0	0	0	0	0 ()	0	0	0	L	17-23
10/30	Broncos	S	9	8	1 0.0	0.0	0	0	0	0	0	0	0	0	0	0	0	0	0	0	0 ()	0	0	0	L	17-21
11/06	Raiders	S	9	7	2 0.0	0.0	1	0	0	0	0	0	0	0	0	0	0	0	0	0	0 ()	0	0	0	W	27-20
11/13	at Chiefs	S	7	7	0.0	0.0	0	0	0	0	0	0	0	0	0	0	0	0	0	0	0 ()	0	0	0	L	17-27
11/27	Ravens	S	18	13	5 0.0	0.0	3	2	0	0	0	0	0	0	0	0	0	0	0	0	0 ()	0	0	0	W	28-27
12/04	at Lions	S	15	11	4 0.0	0.0	0	0	1	0	0	0	0	0	0	0	0	0	0	0	0 ()	0	0	0	L	14-40
12/11	at Titans	S	14	10	4 0.0	0.0	0	0	0	0	0	0	0	0	0	0	0	0	0	0	0 ()	0	0	0	W	36-22
12/18	Cowboys	S	14	9	5 0.0	0.0	1	7	0	0	0	0	0	0	0	0	0	0	0	0	0 ()	0	0	0	W	40-34+
12/22	at Jets	S	6	3	3 0.0	0.0	0	0	1	0	0	0	0	2	2	0	0	0	0	0	0 ()	0	0	0	W	19-3
01/01	at Texans	S	9	4	5 0.0	0.0	0	0	0	0	0	0	0	1	0	0	0	0	0	0	0 ()	0	0	0	W	31-3
2022 TO	TALS	16-16	171	118	53 1.0	8.0	11	22	8	0	0	0	0	4	2	2	0	0	0	0	0 (0	0	0	8-8	

^{+ -} Overtime

2021 GAME-BY-GAME REGULAR-SEASON STATISTICS (FALCONS)

					TA	CKLES				INT	TERCE	PTI	ONS). FL	JMB	}		S	T			MIS	C		
DATE	OPPONENT	P/S	TK	S	A SK	YDS	TFL	YDS Q	3H N	' OI	YDS	LG '	TD	PD	FF	FR '	TD	YDS	ΤK	S	A F	FF	R	S	Α	W/L	SCORE
09/12	Eagles	S	8	4	4 0.0	0.0	0	0	1	0	0	0	0	0	0	0	0	0	0	0)	0	0	0	0	L	6-32
09/19	at Buccaneers	S	9	4	5 0.0	0.0	0	0	0	0	0	0	0	0	1	0	0	0	0	0	0	0	0	0	0	L	25-48
09/26	at Giants	S	14	9	5 0.0	0.0	1	3	1	0	0	0	0	0	0	0	0	0	0	0)	0	0	0	0	W	17-14
10/03	Football Team	S	12	6	6 1.0	0.0	0	0	2	0	0	0	0	1	0	0	0	0	0	0)	0	0	0	0	L	30-34
10/10	Jets	S	5	2	3 0.0	0.0	0	0	0	0	0	0	0	0	0	0	0	0	0	0	0	0	0	0	0	W	27-20
10/24	at Dolphins	S	13	8	5 0.0	0.0	0	0	0	1	56	56	0	1	0	0	0	0	0	0	0	0	0	0	0	W	30-28
10/31	Panthers	S	16	10	6 0.0	0.0	0	0	1	0	0	0	0	0	0	0	0	0	0	0	0	Ð	0	0	0	L	13-19
11/07	at Saints	S	9	3	6 0.0	0.0	0	0	1	0	0	0	0	0	0	0	0	0	0	0	0	0	0	0	0	W	27-25
11/14	at Cowboys	S	14	7	7 0.0	0.0	1	0	0	0	0	0	0	0	0	0	0	0	0	0)	0	0	0	0	L	3-43
11/18	Patriots	S	10	4	6 1.0	14.0	1	14	1	0	0	0	0	0	0	0	0	0	0	0	0	0	0	0	0	L	0-25
11/28	at Jaguars	S	10	5	5 0.0	0.0	0	0	0	0	0	0	0	0	0	0	0	0	0	0	0	0	0	0	0	W	21-14
12/05	Buccaneers	S	15	8	7 0.0	0.0	0	0	0	0	0	0	0	0	0	0	0	0	0	0)	0	0	0	0	L	17-30
12/12	at Panthers	S	7	3	4 0.0	0.0	0	0	0	0	0	0	0	1	0	0	0	0	0	0	0	0	0	0	0	W	29-21
12/19	at 49ers	S	10	7	3 0.0	0.0	0	0	0	0	0	0	0	0	0	0	0	0	0	0)	0	0	0	0	L	13-31
12/26	Lions	S	14	8	6 0.0	0.0	1	2	0	1	6	6	0	1	0	0	0	0	0	0	0	0	0	0	0	W	20-16
01/02	at Bills	S	13	7	6 0.0	0.0	0	0	0	1	18	18	0	2	0	0	0	0	0	0	0	0	0	0	0	L	15-29
01/09	Saints	S	13	7	6 0.0	0.0	0	0	0	0	0	0	0	0	0	0	0	0	0	0	0	Ð	0	0	0	L	20-30
2021 TO	TALS	17-17	192	102	90 2.0	14.0	4	19	7	3	80	56	0	6	1	0	0	0	0	0 () (0	0	0	0	7-10	





RILEY PATTERSON 10

POSITION: KICKER

HT: 6-0 WT: 190 DOB: 9-7-1999

COLLEGE: MEMPHIS

HOMETOWN: EDWARDSVILLE, ILL.

ACQ: W (DET)-'22 **EXP: 2nd YEAR**



KEY TRANSACTIONS

- Originally signed as a rookie free agent by Minnesota on 5/5/21
 Signed to to New England's practice squad on 10/19/21
 Signed by Detroit on 11/16/21

- Claimed off of waivers by Jacksonville on 8/31/22

PRO

2022 (Jaguars)

- 1/1 at HOU: Connected on a career long 53-yard field goal
 12/22 at NYJ: Connected on four (32, 35, 41, and 37 yard) field goal attempts
 12/18 vs. DAL: Connected on two (33 and 48 yard) field goals... His 48-yard field goal as time expired sent the game into overtime
 12/11 at TEN: Connected on three (37, 43, 33 yard) field goal attempts
 12/4 at DET: Connected on two (31 and 42 yard) field goal attempts
 11/27 vs. BAL: Connected on two (22 and 29 yards) field goal attempts
- 11/13 at K.C.: Connected on a 35 yard field goal... Opened the game with an onside kick and recovered the ball 11/6 vs. L.V.: Connected on two (44 and 48 yards) field goal attempts 10/30 vs. DEN: Connected on a 37 yard field goal attempt 10/23 vs. NYG: Connected on a 27 yard field goal attempt 10/16 at IND: Made all three extra point attempts 10/16 at IND: Made all three extra point attempts 10/16 vards) field goal attempts 10/16 vards 10/16 vard

- 10/9 vs. HOU: Connected on two of two (26 and 45 yards) field goal attempts
- 10/2 at PHI: Made all three extra point attempts
- 9/25 at LAC: Connected on three of three (22, 23, and 23 yards) field goal attempts
 9/18 vs. IND: Connected on a career-long 52-yard field goal
 9/11 at WAS: Connected on three of four (33, 43, 45 yards) field goal attempts

2021 (Lions)

- Appeared in seven games for the Lions
- Converted 10-straight field goals to start his career in 2021

 12/26 vs. ARZ: Converted 3-of-3 field goal attempts and made his only extra point opportunity... Was named NFC Special Teams Plaer of

COLLEGE

- Played four seasons at Memphis, where he went 64-83 (77.1%) on field-goal attempts with a career-long of 56 yards and went 240-246 (97.6%) on point-after tries, accruing 432 points
 Patterson ranks second in Memphis history in field-goal percentage (77.1%) and points (432)... He also ranks third in program history in field-goals made (64) and field-goals attempted (83)

- Attended Edwardsville (III.) High School, where he earned First-Team All-Southwestern Conference honors and named to the St. Louis
 Post-Dispatch All-Metro Third-Team in 2016.
- Ranked as the fourth-best kicker in the 2017 high school recruiting class by Kohl's Kicking and Punting
 Interned with St. Jude in their Sports Marketing department in the summer of 2019
- Son of Kevin and Tracy Patterson

			RILEY	PATTERSON'S	NFL REGULAR	SEASON KII	CKING STATIS	STICS			
DATE	TEAM	GP	FGM	FGA	PCT.	LG	XP	XPA	PCT.	BLK	PTS
2021	Patriots	0	0	0	0.0	0	0	0	0.0	0	0
		,		Went	from New Eng	land to Detr	oit.		,		
2021	Lions	7	13	14	92.9	49	16	16	100.0	0	55
2021	TOTAL	7	13	14	92.9	49	16	16	100.0	0	55
2022	Jaguars	16	28	33	84.8	53	34	35	97.1	0	118
NFL TO	TALS	23	41	47	87.2	53	50	51	98.0	0	173

			RILEY PATTEI	RSON'S NFL RI	EGULAR SEAS	ON FIELD-GOA	L ACCURACY	STATISTICS			
DATE	TEAM	1-19	PCT.	20-29	PCT.	30-39	PCT.	40-49	PCT.	50+	PCT.
2021	Patriots	0-0	0.0	0-0	0.0	0-0	0.0	0-0	0.0	0-0	0.0
				Went	t from New Er	ngland to Detr	oit.				
2021	Lions	0-0	0.0	3-3	100.0	6-6	100.0	4-4	100.0	0-1	0.0
2021	TOTAL	0-0	0.0	3-3	100.0	6-6	100.0	4-4	100.0	0-1	0.0
2022	Jaguars	0-0	0.0	7-7	100.0	9-10	90.0	10-13	76.9	2-3	66.7
NFL TO	TALS	0-0	0.0	10-10	100.0	15-16	93.8	14-17	82.4	2-4	50.0



SINGLE-GAME HIGHS: KICKER

Field Goals Made 4 at New York Jets, Dec 22, 2022

3 at Tennessee Titans, Dec 11, 2022

...6 more at 3.

Field Goal Attempts 5 at New York Jets, Dec 22, 2022

4 at Washington Commanders, Sep 11, 2022

Longest Field Goals Made

52 vs. Indianapolis Colts, Sep 18, 2022 49 vs. Minnesota Vikings, Dec 05, 2021 Longest Field Goals Attempt 55 at Seattle Seahawks, Jan 02, 2022 52 vs. Indianapolis Colts, Sep 18, 2022

4 at Houston Texans, Jan 01, 2023 **PATs Made** 4 vs. Dallas Cowboys, Dec 18, 2022

...1 more at 4.

PAT Attempts 4 at Houston Texans, Jan 01, 2023

4 vs. Dallas Cowboys, Dec 18, 2022

...1 more at 4.

Points 13 at New York Jets, Dec 22, 2022

13 vs. Green Bay Packers, Jan 09, 2022 Special Teams Tackles 1 at Seattle Seahawks, Jan 02, 2022

Kickoff Average 65.2 vs. Dallas Cowboys, Dec 18, 2022

64.8 at Los Angeles Chargers, Sep 25, 2022

Field Goal Percentage 80.0 at New York Jets, Dec 22, 2022

75.0 at Washington Commanders, Sep 11, 2022

2022 GAME-BY-GAME REGULAR-SEASON STATISTICS (JAGUARS)

				FIELD GOA	LS			EXT	RA POINTS				
DATE	OPPONENT		FGM	FGA	PCT	LG	XP	XPA	PCT	BLK	PTS	W/L	SCORE
09/11	at Commanders	Р	3	4	75.0	45	1	1	100.0	0	10	L	22-28
09/18	Colts	Р	1	1	100.0	52	3	3	100.0	0	6	W	24-0
09/25	at Chargers	Р	3	3	100.0	23	3	3	100.0	0	12	W	38-10
10/02	at Eagles	Р	0	0	0.0	0	3	3	100.0	0	3	L	21-29
10/09	Texans	Р	2	2	100.0	45	0	0	0.0	0	6	L	6-13
10/16	at Colts	Р	0	0	0.0	0	3	3	100.0	0	3	L	27-34
10/23	Giants	Р	1	1	100.0	27	0	1	0.0	1	3	L	17-23
10/30	Broncos	Р	1	1	100.0	37	2	2	100.0	0	5	L	17-21
11/06	Raiders	Р	2	3	66.7	48	3	3	100.0	0	9	W	27-20
11/13	at Chiefs	Р	1	3	33.3	35	2	2	100.0	0	5	L	17-27
11/27	Ravens	Р	2	2	100.0	29	2	2	100.0	0	8	W	28-27
12/04	at Lions	Р	2	2	100.0	42	0	0	0.0	0	6	L	14-40
12/11	at Titans	Р	3	3	100.0	43	3	3	100.0	0	12	W	36-22
12/18	Cowboys	Р	2	2	100.0	48	4	4	100.0	0	10	W	40-34+
12/22	at Jets	Р	4	5	80.0	45	1	1	100.0	0	13	W	19-3
01/01	at Texans	Р	1	1	100.0	53	4	4	100.0	0	7	W	31-3
2022 TO	OTALS	16	28	33	84.8	53	34	35	97.1	1	118	8-8	

^{+ -} Overtime

2021 GAME-BY-GAME REGULAR-SEASON STATISTICS (PATRIOTS/LIONS)

				FIELD GOA	LS			EXT	RA POINTS				
DATE	OPPONENT		FGM	FGA	PCT	LG	XP	XPA	PCT	BLK	PTS	W/L	SCORE
09/12	Dolphins					NOT C	N ROSTER					L	16-17
09/19	at Jets					NOT C	N ROSTER					W	25-6
09/26	Saints					NOT C	N ROSTER					L	13-28
10/03	Buccaneers					NOT C	N ROSTER					L	17-19
10/10	at Texans					NOT C	N ROSTER					W	25-22
10/17	Cowboys					NOT C	N ROSTER					L	29-35+
10/24	Jets					PRACT	ICE SQUAD)				W	54-13
10/31	at Chargers					PRACT	ICE SQUAD)				W	27-24
11/07	at Panthers					PRACT	ICE SQUAD)				W	24-6
11/14	Browns					PRACT	ICE SQUAD)				W	45-7
					W	lent from F	Patriots to L	Lions.					
11/21	at Browns					ON INA	CTIVE LIST	Γ				L	10-13
11/25	Bears	Р	0	0	0.0	0	2	2	100.0	0	2	L	14-16
12/05	Vikings	Р	3	3	100.0	49	2	2	100.0	0	11	W	29-27
12/12	at Broncos	Р	1	1	100.0	36	1	1	100.0	0	4	L	10-38
12/19	Cardinals	Р	3	3	100.0	47	3	3	100.0	0	12	W	30-12
12/26	at Falcons	Р	3	3	100.0	37	1	1	100.0	0	10	L	16-20
01/02	at Seahawks	Р	0	1	0.0	0	3	3	100.0	0	3	L	29-51
01/09	Packers	Р	3	3	100.0	36	4	4	100.0	0	13	W	37-30
2021 TO	DTALS	7	13	14	92.9	49	16	16	100.0	0	55	9-9	

^{+ -} Overtime



COREY PETERS | 98

POSITION: DEFENSIVE LINEMAN HT: 6-3 WT: 335 DOB: 6-8-1988

COLLEGE: KENTUCKY HOMETOWN: LOUISVILLE, KY

ACQ: FA-'22 EXP: 12th YEAR



KEY TRANSACTIONS

- Originally drafted by Atlanta in the third round (83rd overall) of the 2010 NFL Draft
 Re-signed (one-year contract) with the Falcons on 3/4/14
 Signed a three-year contract with the Cardinals as an unrestricted free agent on 3/11/15
- Signed a three-year contract extension with the Cardinals on 12/1/17
- Signed a one-year contract with the Cardinals on 8/2/21.
 Signed to Jacksonville's practice squad on 9/12/22

PRO

2022 (Jaguars)

- 1/1 at HOU: Saw action on defense and posted two tackles (one solo)
- 12/22 at NYJ: Saw action on defense
 12/18 vs. DAL: Saw action on defense and recorded one solo tackle
- 12/11 at TEN: Inactive
- 12/4 at DET: Saw action on defense
- 11/27 vs. BAL: Saw action on defense and recorded two tackles (one solo), including one tackle for loss
- 11/13 at K.C.: Saw action on defense and posted one solo tackle for loss
 11/6 vs. L.V.: Saw action on defense and posted two total tackles, including one tackle for loss
- 10/30 vs. DEN: Saw action on defense
 10/23 vs. NYG: Started on the defensive line and recorded one tackle
 10/16 at IND: Started at defensive end and posted one QB hit
- 10/9 vs. HOU: Saw ation on defense and special teams and recorded four tackles (two solo)

2021 (Cardinals)

- Saw action in 14 contests making 11 starts and totaling 24 tackles (10 solo), three tackles for loss, one pass defensed and one fumble recovery
- In his first game back from injury (knee), recorded two tackles (both solo), two tackles for loss and one fumble recovery @ Ten (9/12); advanced his fumble recovery to the Titans one-yard line leading to a Cardinals TD on the next drive

2020 (Cardinals)

- Named a team captain for the third consecutive season and selected as the Arizona Cardinals/Walter Payton NFL Man of the Year
- Totaled 15 tackles, three tackles for loss, 2.0 sacks, four QB hits and a pass defensed in nine games (all starts) before suffering a seasonending knee injury

2019 (Cardinals)

- After being selected as a team captain for the second consecutive season, started all 16 games for the first time in his career and totaled 47 tackles, six tackles for loss, 2.5 sacks and six QB hits
- Registered a season-high five tackles, a tackle for loss, a QB pressure and a half-sack vs. Atl (10/13)

2018 (Cardinals)

- After being selected as a team captain for the first time in his career, started all 15 games played and had a career-high 51 tackles, nine tackles for loss, 2.5 sacks, a pass defensed, a fumble recovery, six QB pressure and five QB hits
 Selected as the Cardinals Art Rooney Sportsmanship Award nominee and named the Steve Schoenfeld Media Good Guy by the local PFWA
- Set a career-high with eight tackles, including a career-high-tying six solo tackles and a tackle for loss vs. 0ak (11/18)

2017 (Cardinals)

Started all 12 games in which he played and totaled 30 tackles, eight for loss, a sack, a pass defensed, nine QB pressures and five QB hits
for the NFL's sixth ranked defense

2016 (Cardinals)

- Started 14 of 15 games played and had 30 tackles, including eight for loss, while adding 13 QB pressures and two QB hits Made his Cardinals debut after missing 2015 season with Achilles injury and had one tackle vs. NE (9/11) Tackled LeSean McCoy in the end zone for a safety in the fourth quarter @ Buf (9/25); had two solo tackles with one for loss Posted a season-high six tackles, with one for loss @ Atl (11/27)

2015 (Falcons)

Suffered a torn left Achilles during training camp and was placed on injured reserve on 8/21.

Making his return from a torn right Achilles suffered late in the 2013 season, appeared in 14 games (two starts) and had 32 tackles and two sacks... Tied for second on the team with six tackles for loss

2013 (Falcons)

Started 15 games and had 48 total tackles (35 solo) and five sacks, while also adding six tackles for loss and two passes defensed ... had



one of the best games of his career in the season opener @ NO (9/8), setting a career high with six solo tackles while taking down Drew Brees for his first sack of the season

Registered his fifth sack of the season, a single-season career high, when he took down Colin Kaepernick on a third down play in the first half @ SF (12/23); suffered a torn right achilles later in the game that ended his season.

2012 (Falcons)

- After spending the first six weeks of the season on the reserve/non-football injury list, went on to appear in 10 regular season games (eight starts) and started both postseason contests
- Recorded 21 tackles, a pass defensed and his first career forced fumble in the regular season and added six tackles, a sack and a pass
- defensed in postseason play Started at DT in the NFC Championship Game vs. SF (1/20/13) and finished with four tackles, a sack, a tackle for loss and a pass defensed; took down Colin Kaepernick for a nine-yard loss on third down in the first quarter, forcing a 49ers punt.

2011 (Falcons)

- Started all 15 games he played during the regular season and started the team's Wild Card matchup against the Giants ... named the Falcons Walter Payton Man of the Year
- Had 33 tackles, thrée sacks, his first career INT and his first career fumble recovery (which he returned 13 yards for his first career TD)

2010 (Falcons)

- Made an immediate impact during his rookie season, starting 15 of 16 regular season contests and the Divisional Playoff vs. Green Bay
- Totaled 40 tackles, a sack and a pass defensed
- Posted a season-high five tackles (four solo) @ Cle (10/10)
- Tied his season high with five tackles @ Car (12/12)

COLLEGE

- Three-year starter who totaled 146 tackles (83 solo), 27 tackles for loss, 11.5 sacks, 11 passes defensed, three fumble recoveries and a forced fumble
- forced fumble

 Two-time SEC Academic Honor Roll member (2007-08)

 Named the Wildcats Most Outstanding Defensive Player as a senior in 2009 after posting a career-high 56 tackles, four sacks, 12 tackles for loss, five passes defensed and a forced fumble

 Totaled 36 tackles while appearing in 13 games as a junior in 2008, adding 10 tackles for loss and 4.0 sacks

 As a sophomore in 2007, was named Most Improved Defensive Player as chosen by the Wildcat coaches

 Totaled 43 tackles on the season, including four for loss and 2.5 sacks

 As a freshman in 2006, appeared in 11 games (two starts) and totaled 18 tackles on the season

- Attended Central (Louisville, KY) High School where he was a four-year letterman and three-year starter on the defensive line
 First-team (Louisville Courier-Journal) and second-team (AP) All-State selection as a senior with 91 tackles, 15 sacks, three INTs, five forced fumbles, three fumble recoveries and seven passes defensed Played in the Kentucky-Tennessee High School All-Star game Part of a Central team that went to the state playoffs all three years he was a starter

- Lettered and advanced to the state meet four consecutive years in wrestling
- Participated in baseball and track and field In June of 2019, was inducted into the Kentucky Pro Football Hall of Fame
- Earned a degree in Secondary Education

				CO	IREY F	PETER	S' NE	L REC	ULAR	SEASO	N DEF	NSIN	/E ST/	ATIST	IICS											
								KLES					TERC						UME			S			MIS	C
DATE	TEAM	GP	GS	TK	S	Α	TFL	YDS	SK	YDS	QBH	NO	YDS	LG	TD	PD	FF	FR	TD	YDS	TK	SA	FF	FR	S	Α
2010	Falcons	16	15	40	30	10	2	0	1.0	4.0	1	0	0	0	0	1	0	0	0	0	1	1 0	0	0	0	0
2011	Falcons	15	15	33	26	7	6	0	3.0	29.0	6	1	1	1	0	2	0	1	1	13	0	0 0	0	0	0	0
2012	Falcons	10	8	21	15	6	0	0	0.0	0.0	0	0	0	0	0	1	1	0	0	0	0	0 0	0	0	0	0
2013	Falcons	15	15	53	37	16	6	46	5.0	41.0	7	0	0	0	0	2	0	0	0	0	0	0 0	0	0	0	0
2014	Falcons	15	2	32	18	14	6	42	2.0	14.0	5	0	0	0	0	0	0	0	0	0	0	0 0	0	0	0	0
2015	Cardinals	0	0	0	0	0	0	0	0.0	0.0	0	0	0	0	0	0	0	0	0	0	0	0 0	0	0	0	0
2016	Cardinals	15	14	30	23	7	8	7	0.0	0.0	2	0	0	0	0	0	0	0	0	0	0	0 0	0	0	0	0
2017	Cardinals	12	12	30	21	9	8	11	1.0	6.0	5	0	0	0	0	1	0	0	0	0	0	0 0	0	0	0	0
2018	Cardinals	15	15	51	31	20	9	17	2.5	11.0	5	0	0	0	0	1	0	1	0	0	0	0 0	0	0	0	0
2019	Cardinals	16	16	47	28	19	6	22	2.5	17.5	6	0	0	0	0	0	0	0	0	0	1	1 0	0	0	0	0
2020	Cardinals	9	9	15	10	5	3	20	2.0	19.0	4	0	0	0	0	1	0	0	0	0	0	0 0	0	0	0	0
2021	Cardinals	14	11	24	10	14	3	3	0.0	0.0	0	0	0	0	0	1	0	1	0	4	0	0 0	0	0	0	0
2022	Jaguars	11	3	13	7	6	3	4	0.0	0.0	1	0	0	0	0	0	0	0	0	0	0	0 0	0	0	0	0
NFL TO	TALS	163	135	389	256	133	60	172	19.0	141.5	42	1	1	1	0	10	1	3	1	17	2	2 0	0	0	0	0

					COR	łΕΥ	PÉTE	RS' NF	L PO	STSEA	SON D	EFEN	SIVE S	STAT	ISTIC	S											
							ΤA	CKLE	S			II.	NTERC	EPT	IONS	;		0. F	UMB	}			ST			MIS	C
DATE	TEAM	GP	GS	TK	S	Α	TFL	YDS	SK	YDS	QBH	NO	YDS	LG	TD	PD	FF	FR	TD	YDS	TK	S	Α	FF	FR	S	Α
2010	Falcons	1	1	5	4	1	1	0	0.0	0.0	0	0	0	0	0	0	0	0	0	0	0	0	0	0	0	0	0
2011	Falcons	1	1	1	1	0	1	0	0.0	0.0	0	0	0	0	0	0	0	0	0	0	0	0	0	0	0	0	0
2012	Falcons	2	2	6	5	1	1	0	1.0	9.0	1	0	0	0	0	1	0	0	0	0	0	0	0	0	0	0	0
2021	Cardinals	1	1	2	2	0	1	2	0.0	0.0	1	0	0	0	0	0	0	0	0	0	0	0	0	0	0	0	0
NFL TO	TALS	5	5	14	12	2	4	2	1.0	9.0	2	0	0	0	0	1	0	0	0	0	0	0	0	0	0	0	0

SINGLE-GAME HIGHS: DEFENSIVE

Total Tackles 8 vs. Oakland Raiders, Nov 18, 2018

7 at Seattle Seahawks, Dec 30, 2018

...2 more at 7.

Solo Tackles 6 vs. Oakland Raiders, Nov 18, 2018

6 at New Orleans Saints, Sep 08, 2013 2.0 at Minnesota Vikings, Oct 14, 2018 1.0 vs. Detroit Lions, Sep 27, 2020

...15 more at 1.0.

Passes Defensed 1 at Dallas Cowboys, Jan 02, 2022

1 at Dallas Cowboys, Oct 19, 2020

...8 more at 1.

Forced Fumbles 1 at Detroit Lions, Dec 22, 2012 1 at Tennessee Titans, Sep 12, 2021 **Fumble Recoveries**

1 vs. Chicago Bears, Sep 23, 2018

...1 more at 1.

Tackles For Loss 4 vs. Tampa Bay Buccaneers, Sep 18, 2014 2 at Tennessee Titans, Sep 12, 2021

...9 more at 2.

Interceptions 1 vs. Carolina Panthers, Oct 16, 2011 1 vs. Carolina Panthers, Oct 16, 2011 **Interception Return Yards** 1 at Buffalo Bills, Sep 25, 2016 Safeties

Special Teams Tackles 1 at Seattle Seahawks, Dec 22, 2019 1 vs. Cincinnati Bengals, Oct 24, 2010

Longest Opponent's Fumble Return 13 vs. Jacksonville Jaguars, Dec 15, 2011

4 at Tennessee Titans, Sep 12, 2021

SINGLE-GAME HIGHS - POSTSEASON: DEFENSIVE

Total Tackles 5 vs. Green Bay Packers, Jan 15, 2011

4 vs. San Francisco 49ers, Jan 20, 2013

4 vs. Green Bay Packers, Jan 15, 2011 Solo Tackles 3 vs. San Francisco 49ers, Jan 20, 2013

1.0 vs. San Francisco 49ers, Jan 20, 2013 Sacks

Passes Defensed 1 vs. San Francisco 49ers, Jan 20, 2013 Tackles For Loss 1 at Los Angeles Rams, Jan 17, 2022

1 vs. San Francisco 49ers, Jan 20, 2013

...2 more at 1.

2022 GAME-BY-GAME REGULAR-SEASON STATISTICS (JAGUARS)

						T/	ACKL	ES			IN	TERCI	EPTI	ONS			O. Fl	JMB				ĬΤ			MIS	С		
DATE	OPPONENT	P/S	TK	S	Α	SK	YDS	TFL	YDS	QBH	NO	YDS	LG	TD	PD	FF	FR	TD '	YDS	TK	S	A I	FF I	FR	S	Α	W/L	SCORE
09/11	at Commanders											PRAC	TICE	E SQI	JAD												L	22-28
09/18	Colts											PRAC	TICE	E SQI	JAD												W	24-0
09/25	at Chargers											PRAC	TICE	E SQI	JAD												W	38-10
10/02	at Eagles											PRAC	TICE	E SQI	JAD												L	21-29
10/09	Texans											PRAC	TICE	E SQI	JAD												L	6-13
10/16	at Colts	S	0	0	0	0.0	0.0	0	0	1	0	0	0	0	0	0	0	0	0	0	0	0	0	0	0	0	L	27-34
10/23	Giants	S	1	0	1	0.0	0.0	0	0	0	0	0	0	0	0	0	0	0	0	0	0	0	0	0	0	0	L	17-23
10/30	Broncos	Р	0	0	0	0.0	0.0	0	0	0	0	0	0	0	0	0	0	0	0	0	0	0	0	0	0	0	L	17-21
11/06	Raiders	Р	2	1	1	0.0	0.0	1	1	0	0	0	0	0	0	0	0	0	0	0	0	0	0	0	0	0	W	27-20
11/13	at Chiefs	Р	1	1	0	0.0	0.0	1	3	0	0	0	0	0	0	0	0	0	0	0	0	0	0	0	0	0	L	17-27
11/27	Ravens	Р	2	1	1	0.0	0.0	1	0	0	0	0	0	0	0	0	0	0	0	0	0	0	0	0	0	0	W	28-27
12/04	at Lions	Р	0	0	0	0.0	0.0	0	0	0	0	0	0	0	0	0	0	0	0	0	0	0	0	0	0	0	L	14-40
12/11	at Titans											ll.	NAC	TIVE													W	36-22
12/18	Cowboys	Р	1	1	0	0.0	0.0	0	0	0	0	0	0	0	0	0	0	0	0	0	0	0	0	0	0	0	W	40-34+
12/22	at Jets	S	0	0	0	0.0	0.0	0	0	0	0	0	0	0	0	0	0	0	0	0	0	0	0	0	0	0	W	19-3
01/01	at Texans	Р	2	1	1	0.0	0.0	0	0	0	0	0	0	0	0	0	0	0	0	0	0	0	0	0	0	0	W	31-3
2022 TO		10-3	9	5	4	0.0	0.0	3	4	1	0	0	0	0	0	0	0	0	0	0	0	0	0	0	0	0	8-8	

^{+ -} Overtime


Sacks

2021 GAME-BY-GAME REGULAR-SEASON STATISTICS (CARDINALS)

						TΑ	CKLES	S			IN	TERC	₽T	IONS	;		0. F	UMB	}		9	šΤ			MIS	C		
DATE	OPPONENT	P/S	TK	S	Α	SK	YDS	TFL 1	YDS	QBH	NO	YDS	LG	TD	PD	FF	FR	TD	YDS	TK	S	ΑI	FF	FR	S	Α	W/L	SCORE
09/12	at Titans	Р	2	2	0	0.0	0.0	2	2	0	0	0	0	0	0	0	1	0	4	0	0	0	0	0	0	0	W	38-13
09/19	Vikings	S	2	1	1	0.0	0.0	0	0	0	0	0	0	0	0	0	0	0	0	0	0	0	0	0	0	0	W	34-33
09/26	at Jaguars	Р	2	1	1	0.0	0.0	0	0	0	0	0	0	0	0	0	0	0	0	0	0	0	0	0	0	0	W	31-19
10/03	at Rams	Р	0	0	0	0.0	0.0	0	0	0	0	0	0	0	0	0	0	0	0	0	0	0	0	0	0	0	W	37-20
10/10	49ers	S	0	0	0	0.0	0.0	0	0	0	0	0	0	0	0	0	0	0	0	0	0	0	0	0	0	0	W	17-10
10/17	at Browns										R	ESER\	/E/C	OVII	D-19	7											W	37-14
10/24	Texans										R	ESER\	E/C	OVII	D-19	7											W	31-5
10/28	Packers										R	ESER\	/E/C	OVII	D-19	7											L	21-24
11/07	at 49ers	S	0	0	0	0.0	0.0	0	0	0	0	0	0	0	0	0	0	0	0	0	0	0	0	0	0	0	W	31-17
11/14	Panthers	S	2	1	1	0.0	0.0	0	0	0	0	0	0	0	0	0	0	0	0	0	0	0	0	0	0	0	L	10-34
11/21	at Seahawks	S	2	0	2	0.0	0.0	0	0	0	0	0	0	0	0	0	0	0	0	0	0	0	0	0	0	0	W	23-13
12/05	at Bears	S	1	0	1	0.0	0.0	0	0	0	0	0	0	0	0	0	0	0	0	0	0	0	0	0	0	0	W	33-22
12/13	Rams	S	3	1	2	0.0	0.0	0	0	0	0	0	0	0	0	0	0	0	0	0	0	0	0	0	0	0	L	23-30
12/19	at Lions	S	1	0	1	0.0	0.0	0	0	0	0	0	0	0	0	0	0	0	0	0	0	0	0	0	0	0	L	12-30
12/25	Colts	S	3	1	2	0.0	0.0	0	0	0	0	0	0	0	0	0	0	0	0	0	0	0	0	0	0	0	L	16-22
01/02	at Cowboys	S	2	1	1	0.0	0.0	1	1	0	0	0	0	0	1	0	0	0	0	0	0	0	0	0	0	0	W	25-22
01/09	Seahawks	S	4	2	2	0.0	0.0	0	0	0	0	0	0	0	0	0	0	0	0	0	0	0	0	0	0	0	L	30-38
2021 TO	TALS	14-11	24	10	14	0.0	0.0	3	3	0	0	0	0	0	1	0	1	0	4	0	0	0	0	0	0	0	11-6	

2021 GAME-BY-GAME POSTSEASON STATISTICS (CARDINALS)

						T.	ACKL	ES			IN	ITERC	EPT	IONS	;		0. F	UME	3		9	ĬΤ			MIS	С		
DATE	OPPONENT	P/S	TK	S	Α	SK	YDS	TFL	YDS	QBH	NO	YDS	LG	TD	PD	FF	FR	TD	YDS	TK	S	A I	FF I	FR	S	Α	W/L	SCORE
01/17	at Rams	S	2	2	0	0.0	0.0	1	2	1	0	0	0	0	0	0	0	0	0	0	0	0	0	0	0	0	L	11-34
2021 TO	TALS	1-1	2	2	0	0.0	0.0	1	2	1	0	0	0	0	0	0	0	0	0	0	0	0	0	0	0	0	0-1	



KENDRIC PRYOR 14

POSITION: WIDE RECEIVER HT: 5-11 | WT: 189 | DOB: 1-6-1998 **COLLEGE: WISCONSIN** HOMETOWN: HAZEL CREST, ILL. ACQ: W (CIN)-'22 EXP: R



KEY TRANSACTIONS

- Originally singed by Cincinnati on 5/13/22
 Waived by Cincinnati on 8/30/22
- Claimed off waivers by Jacksonville on 8/31/22

PRO

2022 (Jaguars)

- 1/1 at HOU: Inactive
 12/22 at NYJ: Inactive
 12/18 vs. DAL: Inactive
 12/11 at TEN: Inactive
 12/11 at TEN: Inactive

- 12/4 at DET: Inactive 11/27 vs. BAL: Inactive

- 11/27 vs. BAL: Inactive
 11/13 at K.C.: Inactive
 11/6 vs. L.V.: Inactive
 10/30 vs. DEN: Did not play
 10/23 vs. NYG: Did not play
 10/16 at IND: Did not play
 10/9 vs. HOU: Inactive
 10/2 at PHI: Inactive
 9/25 at I AC: Inactive

- 9/25 at LAC: Inactive
- 9/18 vs. IND: Inactive
- 9/11 at WAS: Inactive

COLLEGE

- Was on the Senior Bowl Watch List
 Played in 53 games with 37 starts at wide receiver
 Recorded 99 catches for 1,265 yards and seven touchdowns
 Rushed for 409 yards and five touchdowns on 40 rushing attempts

Majored in Life Sciences Communication and Community and Environmental Sociology

			KEI	IDRIC PRYO	R'S NFL REG	ULAR SEASOI	N RUSHINI	G/RECEIVI	NG STATISTI	CS					
	RECEIVING RUSHING														
DATE	TEAM	GP	GS	NO.	YDS.	AVG.	LG	TD	NO.	YDS.	AVG.	LG	TD		
2022	Jaguars	1	1	0	0	0.0	0	0	0	0	0.0	0	0		
NFL TO	TALS	1	1	0	0	0.0	0	0	0	0	0.0	0	0		

			KENDRI	C PRYOR'S N	IFL REGULA	R SEASON	RETURN STA	TISTICS				
			KICKOFF	RETURNS					PUNT RETU	RNS		
DATE	TEAM	RET.	YDS.	AVG.	LG	TD	NO.	FC	YDS.	AVG.	LG	TD
2022	Jaguars	0	0	0.0	0	0	0	0	0	0.0	0	0
NFL TO	TALS	0	0	0.0	0	0	0	0	0	0.0	0	0



				REC	EIVING				RU	SHING				
DATE	OPPONENT	P/S	NO.	YDS.	AVG.	LG	TD	NO.	YDS.	AVG.	LG	TD	W/L	SCORE
09/11	at Commanders						INACTIV	Έ					L	22-28
09/18	Colts						INACTIV	Έ					W	24-0
09/25	at Chargers						INACTIV	Έ					W	38-10
10/02	at Eagles						INACTIV	Έ					L	21-29
10/09	Texans						INACTIV	Έ					L	6-13
10/16	at Colts					DID NOT	PLAY (NO	N-INJURY)				L	27-34
10/23	Giants					DID NOT	FPLAY (NO)N-INJURY)				L	17-23
10/30	Broncos					DID NOT	FPLAY (NO)N-INJURY)				L	17-21
11/06	Raiders						INACTIV	Έ					W	27-20
11/13	at Chiefs						INACTIV	Έ					L	17-27
11/27	Ravens						INACTIV	Έ					W	28-27
12/04	at Lions						INACTIV	Έ					L	14-40
12/11	at Titans						INACTIV	Έ					W	36-22
12/18	Cowboys						INACTIV	Έ					W	40-34+
12/22	at Jets						INACTIV	Έ					W	19-3
01/01	at Texans						INACTIV	Έ					W	31-3
2022 TO	TALS	0-0	0	0	0.0	0	0	0	0	0.0	0	0	8-8	

^{+ -} Overtime




SHAQUILLE QUARTERMAN 50

POSITION: LINEBACKER HT: 6-0 WT: 240 DOB: 10-28-1997 COLLEGE: MIAMI (FLA.)

HOMETOWN: ORANGE PARK, FLA.

ACQ: D4-'20 EXP: 3rd YEAR







• Originally drafted by Jacksonville in the fourth round (140th overall) of the 2020 draft

2022 (Jaguars)

- 1/1 at HOU: Saw action at linebacker and on special teams and recorded three tackles (two solo)
- 12/22 at NYJ: Saw action on 14 special teams snaps
- 12/18 vs. DAL: Saw action on 21 special teams snaps and recorded one special teams tackle
 12/11 at TEN: Saw action on defense and special teams and posted one solo tackle, one forced fumble, and two special teams tackles
- 12/4 at DET: Saw action on 16 special teams snaps 11/27 vs. BAL: Saw action on 17 special teams snaps
- 11/13 at K.C.: Saw action on 17 special teams snaps and recorded one special teams tackle 11/6 vs. L.V.: Saw action on 17 special teams snaps and recorded one special teams tackle

- 10/30 vs. DEN: Saw action on 20 special teams snaps 10/23 vs. NYG: Saw action on 13 special teams snaps 10/16 at IND: Saw action on 17 special teams snaps and recorded one special teams tackle
- 10/9 vs. HOU: Saw action on 15 special teams snaps
- 10/2 at PHI: Saw action on 16 special teams snaps 9/25 at LAC: Saw action on 16 special teams snaps
- 9/18 vs. IND: Saw action on 16 special teams snaps
- 9/11 at WAS: Saw action on special teams

2021 (Jaguars)

- Appeared in all 17 games and posted 25 tackles from scrimmage and five special teams tackles
- 1/2 at N.E.: Saw action on defense and posted six total tackles (four solo)
- 12/26 at NYJ: Saw action on defense and special teams... Finished the game with four total tackles (two solo)
- 11/28 vs. ATL: Saw action on defense and special teams... Recorded five total tackles (three solo)
 9/12 at HOU: Saw action on defense and special teams... Recorded two assisted tackles and one assisted special teams tackle

2020 (Jaguars)

- Saw action in 12 games during his rookie campaign, playing primarily on special teams and posting five special teams tackles... Placed on injured reserve on Nov. 7 with a knee injury... Activated from injured reserve on Dec. 5 9/13 vs. IND: Saw 13 snaps on special teams in NFL debut
- 10/4 at CIN: Saw action on special teams and tallied one special teams tackle

- Only player in Miami (Fla.) history to start 52 games without missing a single start
 Finished his career with 356 tackles, which ranks ninth place in Miami (Fla.) history... Totaled 46.5 tackles for loss, 13.0 sacks, 13 passes defensed, five fumble recoveries, five fumble recoveries and one INT
- · Named to the All-ACC team all four seasons, including earning First-Team honors as a junior and a senior

- Attended Oakleaf (Orange Park, Fla.) High School, which is fewer than 25 miles from TIAA Bank Field
 Considers former Miami Hurricanes (and Panthers/Giants) LB Jon Beason his mentor
 Played Pop Warner football for the Orange Park Pee Wee Cyclones

- Was gathered with family in Jacksonville when he was drafted by the Jaguars
- Big fan of battle rap

			SH	AQU	LLE	QUA	RTER	MAN'S	NFL	REGU	LAR SI	ASO	N DEF	ENS	VE S	TAT	STIC	S									
							TA	CKLES	;			11	NTERC	EPT	IONS	3		0. F	UME	}			ST			MI:	SC
DATE	TEAM	GP	GS	TK	S	Α	TFL	YDS	SK	YDS	QBH	NO	YDS	LG	TD	PD	FF	FR	TD	YDS	TK	S	Α	FF	FR	S	Α
2020	Jaguars	12	0	0	0	0	0	0	0.0	0.0	0	0	0	0	0	0	0	0	0	0	6	4	2	0	0	0	0
2021	Jaguars	17	0	25	13	12	1	1	0.0	0.0	0	0	0	0	0	0	0	0	0	0	5	3	2	0	0	0	0
2022	Jaguars	16	0	4	3	1	0	0	0.0	0.0	0	0	0	0	0	0	1	0	0	0	11	4	7	0	0	0	0
NFL TO	TALS	45	0	29	16	13	1	1	0.0	0.0	0	0	0	0	0	0	1	0	0	0	22	11	11	0	0	0	0



SINGLE-GAME HIGHS: DEFENSIVE

Total Tackles 6 at New England Patriots, Jan 02, 2022

5 vs. Atlanta Falcons, Nov 28, 2021 4 at New England Patriots, Jan 02, 2022

4 at New England Patriots, Jan 02, 202 3 vs. Atlanta Falcons, Nov 28, 2021

Forced Fumbles 1 at Tennessee Titans, Dec 11, 2022

Tackles For Loss Special Teams Tackles 1 vs. Denver Broncos, Sep 19, 2021 2 at Tennessee Titans, Dec 11, 2022 2 vs. Denver Broncos, Oct 30, 2022

...4 more at 2.


2022 GAME-BY-GAME REGULAR-SEASON STATISTICS (JAGUARS)

						T/	ACKL	ES			IN	TERC	EPTI	ONS			0. F	JMB	}			ST			MIS	C		
DATE	OPPONENT	P/S	TK	S	Α	SK	YDS	TFL	YDS	QBH	NO	YDS	LG	TD	PD	FF	FR	TD	YDS	TK	S	Α	FF	FR	S	Α	W/L	SCORE
09/11	at Commanders	Р	0	0	0	0.0	0.0	0	0	0	0	0	0	0	0	0	0	0	0	0	0	0	0	0	0	0	L	22-28
09/18	Colts	Р	0	0	0	0.0	0.0	0	0	0	0	0	0	0	0	0	0	0	0	2	0	2	0	0	0	0	W	24-0
09/25	at Chargers	Р	0	0	0	0.0	0.0	0	0	0	0	0	0	0	0	0	0	0	0	0	0	0	0	0	0	0	W	38-10
10/02	at Eagles	Р	0	0	0	0.0	0.0	0	0	0	0	0	0	0	0	0	0	0	0	0	0	0	0	0	0	0	L	21-29
10/09	Texans	Р	0	0	0	0.0	0.0	0	0	0	0	0	0	0	0	0	0	0	0	1	1	0	0	0	0	0	L	6-13
10/16	at Colts	Р	0	0	0	0.0	0.0	0	0	0	0	0	0	0	0	0	0	0	0	1	1	0	0	0	0	0	L	27-34
10/23	Giants	Р	0	0	0	0.0	0.0	0	0	0	0	0	0	0	0	0	0	0	0	0	0	0	0	0	0	0	L	17-23
10/30	Broncos	Р	0	0	0	0.0	0.0	0	0	0	0	0	0	0	0	0	0	0	0	2	1	1	0	0	0	0	L	17-21
11/06	Raiders	Р	0	0	0	0.0	0.0	0	0	0	0	0	0	0	0	0	0	0	0	1	0	1	0	0	0	0	W	27-20
11/13	at Chiefs	Р	0	0	0	0.0	0.0	0	0	0	0	0	0	0	0	0	0	0	0	1	0	1	0	0	0	0	L	17-27
11/27	Ravens	Р	0	0	0	0.0	0.0	0	0	0	0	0	0	0	0	0	0	0	0	0	0	0	0	0	0	0	W	28-27
12/04	at Lions	Р	0	0	0	0.0	0.0	0	0	0	0	0	0	0	0	0	0	0	0	0	0	0	0	0	0	0	L	14-40
12/11	at Titans	Р	1	1	0	0.0	0.0	0	0	0	0	0	0	0	0	1	0	0	0	2	0	2	0	0	0	0	W	36-22
12/18	Cowboys	Р	0	0	0	0.0	0.0	0	0	0	0	0	0	0	0	0	0	0	0	1	1	0	0	0	0	0	W	40-34+
12/22	at Jets	Р	0	0	0	0.0	0.0	0	0	0	0	0	0	0	0	0	0	0	0	0	0	0	0	0	0	0	W	19-3
01/01	at Texans	Р	3	2	1	0.0	0.0	0	0	0	0	0	0	0	0	0	0	0	0	0	0	0	0	0	0	0	W	31-3
2022 TO	TALS	16-0	4	3	1	0.0	0.0	0	0	0	0	0	0	0	0	1	0	0	0	11	4	7	0	0	0	0	8-8	

^{+ -} Overtime

Solo Tackles

						TΑ	CKLE	S			ΙN	ITERC	EPT	IONS	5		0. F	JME	3		S	T			MIS	С		
DATE	OPPONENT	P/S	TK	S	Α	SK	YDS	TFL	YDS	QBH	NO	YDS	LG	TD	PD	FF	FR	TD	YDS	TK	S	\ F	FF	R	S	A	W/L	SCORE
09/12	at Texans	Р	2	0	2	0.0	0.0	0	0	0	0	0	0	0	0	0	0	0	0	1	0	ı	0	0	0	0	L	21-37
09/19	Broncos	Р	4	2	2	0.0	0.0	1	1	0	0	0	0	0	0	0	0	0	0	0	0 ()	0	0	0	0	L	13-23
09/26	Cardinals	Р	0	0	0	0.0	0.0	0	0	0	0	0	0	0	0	0	0	0	0	0	0 ()	0	0	0	0	L	19-31
09/30	at Bengals	Р	0	0	0	0.0	0.0	0	0	0	0	0	0	0	0	0	0	0	0	0	0 ()	0	0	0	0	L	21-24
10/10	Titans	Р	2	1	1	0.0	0.0	0	0	0	0	0	0	0	0	0	0	0	0	0	0 ()	0	0	0	0	L	19-37
10/17	Dolphins	Р	1	0	1	0.0	0.0	0	0	0	0	0	0	0	0	0	0	0	0	0	0 ()	0	0	0	0	W	23-20
10/31	at Seahawks	Р	0	0	0	0.0	0.0	0	0	0	0	0	0	0	0	0	0	0	0	0	0 ()	0	0	0	0	L	7-31
11/07	Bills	Р	0	0	0	0.0	0.0	0	0	0	0	0	0	0	0	0	0	0	0	0	0 ()	0	0	0	0	W	9-6
11/14	at Colts	Р	0	0	0	0.0	0.0	0	0	0	0	0	0	0	0	0	0	0	0	0	0 ()	0	0	0	0	L	17-23
11/21	49ers	Р	0	0	0	0.0	0.0	0	0	0	0	0	0	0	0	0	0	0	0	0	0 ()	0	0	0	0	L	10-30
11/28	Falcons	Р	5	3	2	0.0	0.0	0	0	0	0	0	0	0	0	0	0	0	0	2	2 ()	0	0	0	0	L	14-21
12/05	at Rams	Р	1	1	0	0.0	0.0	0	0	0	0	0	0	0	0	0	0	0	0	0	0 ()	0	0	0	0	L	7-37
12/12	at Titans	Р	0	0	0	0.0	0.0	0	0	0	0	0	0	0	0	0	0	0	0	1	0	1	0	0	0	0	L	0-20
12/19	Texans	Р	0	0	0	0.0	0.0	0	0	0	0	0	0	0	0	0	0	0	0	1	1 ()	0	0	0	0	L	16-30
12/26	at Jets	Р	4	2	2	0.0	0.0	0	0	0	0	0	0	0	0	0	0	0	0	0	0 ()	0	0	0	0	L	21-26
01/02	at Patriots	Р	6	4	2	0.0	0.0	0	0	0	0	0	0	0	0	0	0	0	0	0	0 ()	0	0	0	0	L	10-50
01/09	Colts	Р	0	0	0	0.0	0.0	0	0	0	0	0	0	0	0	0	0	0	0	0	0 ()	0	0	0	0	W	26-11
2021 TO	TALS	17-0	25	13	12	0.0	0.0	1	1	0	0	0	0	0	0	0	0	0	0	5	3 2	2	0	0	0	0	3-14	



ROY ROBERTSON-HARRIS | 95

POSITION: DEFENSIVE LINEMAN HT: 6-5 WT: 290 DOB: 7-23-1993 **COLLEGE: TEXAS-EL PASO** HOMETOWN: OAKLAND, CALIF. ACQ: UFA (CHI)-'21



@BigXander95



@bigxander95



Orginally signed by Chicago as an undrafted free agent on 5/9/16
 Signed by Jacksonville as an unrestricted free agent on 3/17/21

EXP: 7th YEAR

2022 (Jaguars)

- 1/1 at HOU: Started at defensive end and recorded two tackles (one solo) and two QB hits
 12/22 at NYJ: Started at defensive end and recorded two tackles (one solo), 1.0 sack, and one pass defensed
 12/18 vs. DAL: Started at defensive end and recorded five solo tackles
 12/11 at TEN: Started at defensive end and recorded three tackles (one solo) and one pass defensed
 12/4 at DET: Started at defensive end and recorded one takle

- 11/27 vs. BAL: Started at defensive end and recorded one tackle
- 11/13 at K.C.: Started at defensive end and recorded two solo tackles and one QB hit 11/6 vs. L.V.: Started at defensive end and recorded two solo tackles including one tackle for loss

- 10/30 vs. DEN: Started at defensive end and recorded two solo tackles including one tackle for loss
 10/30 vs. DEN: Started at defensive end and recorded four tackles (three solo)
 10/23 vs. NYG: Started at defensive end and posted two solo tackles including one tackle for loss and one QB hit
 10/16 at IND: Started on the defensive line and recorded two tackles, one QB hit, and one pass defensed
 10/9 vs. HOU: Started on the defensive line and posted one solo tackle
 10/2 at PHI: Started on the defensive line and recorded nine tackles (three solo)... His nine total tackles set a new career high
 9/25 at LAC: Started on the defensive line and posted one solo tackle
- 9/18 vs. IND: Started on the defensive line and recorded three solo tackles, including 1.0 sack and two tackles for loss
- 9/11 at WAS: Started on the defensive line and recorded two tackles (one solo) and one pass defensed

2021 (Jaguars)

- Played in 14 games and recorded a career-high 37 tackles and 3.0 sacks
 12/19 vs. HOU: Started along the defensive line and recorded five total tackles (two solo)
 12/12 at TEN: Started along the defensive line and posted four total tackles (three solo), including 1.0 sack and one QB hit
 11/28 vs. ATL: Started along the defensive line and posted two tackles and 1.0 sack, marking the first time in his career he has recorded at least 1.0 sack in back-to-back games
 11/21 vs. S.F.: Started along the defensive line and totaled three tackles, including 1.0 sack and two QB hits
- 9/12 at HOU: Started at defensive end and recorded five total tackles (two solo) and one QB hit in Jaquars debut :

2020 (Bears)

- Started the first four games along the defensive front
- 9/13 vs. DET: Recorded two QBHs in the win over the Lions
- Was placed on Injured Reserve prior to Week 10

2019 (Bears)

- Appeared in 15 games with seven starts, recording 30 tackles, 2.5 sacks, three pass defenses and three tackles for loss
 9/5 vs. GB: Posted three tackles, 1.0 sack, two tackles for loss and three quarterback hits
 9/29 vs. MIN: Had three tackles, 1.5 sacks for minus-13 yards and two quarterback hits

2018 (Bears)

- Appeared in 16 games, recording 20 tackles, 3.0 sacks, two passes defensed
 9/9 at GB: Had 1.0 sack in the opener
 1/6/19 vs. PHI: Appeared as a reserve in Wild Card playoff game

Appeared in 13 games as a reserve, recording 12 tackles, 2.0 sacks, two tackles for loss, one pass defensed, one fumble recovery and one

Tallied 138 career tackles, 25 tackles for loss, 10.5 sacks and nine pass breakups in four seasons at UTEP (2012-15)

- Attended South Grand Prairie High School
- · Cousin, Carl Nicks, played for the New Orleans Saints and Tampa Bay Buccaneers and was a two-time Pro Bowler
- Multidisciplinary studies major at UTEP



			RO	IY RO	BER	TSON	-HAR	RIS' N	IFL RE	GULAR	SEAS	ON D	EFENS	IVE	STA	1811	CS										
							TA	CKLES	S			11	NTERC	ΕPΤ	IONS	;		0. F	UMB	}			ST			MIS	SC
DATE	TEAM	GP	GS	TK	S	Α	TFL	YDS	SK	YDS	QBH	NO	YDS	LG	TD	PD	FF	FR	TD	YDS	TK	S	Α	FF	FR	S	Α
2017	Bears	13	0	12	7	5	2	7	2.0	7.0	4	0	0	0	0	1	0	0	0	0	1	1	0	0	1	0	0
2018	Bears	16	0	22	10	12	3	22	3.0	25.0	11	0	0	0	0	2	0	0	0	0	0	0	0	0	0	0	0
2019	Bears	15	7	30	22	8	3	21	2.5	23.5	10	0	0	0	0	3	0	0	0	0	0	0	0	0	0	0	0
2020	Bears	8	6	10	7	3	1	5	0.0	0.0	5	0	0	0	0	0	0	0	0	0	0	0	0	0	0	0	0
2021	Jaguars	14	13	37	21	16	4	23	3.0	23.0	9	0	0	0	0	2	0	0	0	0	0	0	0	0	0	0	0
2022	Jaguars	16	16	43	26	17	6	28	2.0	16.0	9	0	0	0	0	4	0	0	0	0	0	0	0	0	0	0	0
NFL TO	TALS	82	42	154	93	61	19	106	12.5	94.5	48	0	0	0	0	12	0	0	0	0	1	1	0	0	1	0	0

				ROY	RO	B	RTSON	-HARR	ris' n	IFL PO	STSEA	SON	DEFEN	SIVE	STA	TISTI	CS										
							T/	ACKLE	S				NTERO	EPT	ONS	;		0. F	UME	}			ST			MI	SC
DATE	TEAM	GP	GS	TK	S	Α	TFL	YDS	SK	YDS	QBH	NO	YDS	LG	TD	PD	FF	FR	TD	YDS	TK	S	A	FF	FR	S	Α
2018	Bears	1	0	0	0	0	0	0	0.0	0.0	0	0	0	0	0	0	0	0	0	0	0	0	0	0	0	0	0
2020	Bears	0	0	0	0	0	0	0	0.0	0.0	0	0	0	0	0	0	0	0	0	0	0	0	0	0	0	0	0
NFL TO	TALS	1	0	0	0	0	0	0	0.0	0.0	0	0	0	0	0	0	0	0	0	0	0	0	0	0	0	0	0

SINGLE-GAME HIGHS: DEFENSIVE

Tackles For Loss

Special Teams Tackles

Total Tackles 9 at Philadelphia Eagles, Oct 02, 2022

5 vs. Dallas Cowboys, Dec 18, 2022

...4 more at 5.

Solo Tackles 5 vs. Dallas Cowboys, Dec 18, 2022

4 at Tennessee Titans, Dec 12, 2021

...2 more at 4.

Sacks 1.5 vs. Minnesota Vikings, Sep 29, 2019

1.0 at New York Jets, Dec 22, 2022

...9 more at 1.0.

Passes Defensed 1 at New York Jets, Dec 22, 2022

1 at Tennessee Titans, Dec 11, 2022

...10 more at 1.

2022 GAME-BY-GAME REGULAR-SEASON STATISTICS (JAGUARS)

									,, <u> </u>								~								_		
						TΑ	CKLES	5			118	TERC	₽T	ONS			0. F	UME	3		S			MI:	SC		
DATE	OPPONENT	P/S	TK	S	Α	SK	YDS	TFL	YDS	QBH	NO	YDS	LG	TD	PD	FF	FR	TD	YDS	TK	SA	FF	FR	S	Α	W/L	SCORE
09/11	at Commanders	S	3	1	2	0.0	0.0	0	0	0	0	0	0	0	1	0	0	0	0	0	0 0	0	0	0	0	L	22-28
09/18	Colts	S	3	3	0	1.0	8.0	2	12	2	0	0	0	0	0	0	0	0	0	0	0 (0	0	0	0	W	24-0
09/25	at Chargers	S	1	1	0	0.0	0.0	0	0	0	0	0	0	0	0	0	0	0	0	0	0 (0	0	0	0	W	38-10
10/02	at Eagles	S	9	3	6	0.0	0.0	1	1	0	0	0	0	0	0	0	0	0	0	0	0 0	0	0	0	0	L	21-29
10/09	Texans	S	1	1	0	0.0	0.0	0	0	0	0	0	0	0	0	0	0	0	0	0	0 0	0	0	0	0	L	6-13
10/16	at Colts	S	2	0	2	0.0	0.0	0	0	1	0	0	0	0	1	0	0	0	0	0	0 0	0	0	0	0	L	27-34
10/23	Giants	S	2	2	0	0.0	0.0	1	4	1	0	0	0	0	0	0	0	0	0	0	0 0	0	0	0	0	L	17-23
10/30	Broncos	S	4	3	1	0.0	0.0	0	0	0	0	0	0	0	0	0	0	0	0	0	0 0	0	0	0	0	L	17-21
11/06	Raiders	S	2	2	0	0.0	0.0	1	3	0	0	0	0	0	0	0	0	0	0	0	0 0	0	0	0	0	W	27-20
11/13	at Chiefs	S	2	2	0	0.0	0.0	0	0	1	0	0	0	0	0	0	0	0	0	0	0 0	0	0	0	0	L	17-27
11/27	Ravens	S	1	0	1	0.0	0.0	0	0	0	0	0	0	0	0	0	0	0	0	0	0 0	0	0	0	0	W	28-27
12/04	at Lions	S	1	0	1	0.0	0.0	0	0	0	0	0	0	0	0	0	0	0	0	0	0 0	0	0	0	0	L	14-40
12/11	at Titans	S	3	1	2	0.0	0.0	0	0	0	0	0	0	0	1	0	0	0	0	0	0 0	0	0	0	0	W	36-22
12/18	Cowboys	S	5	5	0	0.0	0.0	0	0	0	0	0	0	0	0	0	0	0	0	0	0 0	0	0	0	0	W	40-34+
12/22	at Jets	S	2	1	1	1.0	8.0	1	8	2	0	0	0	0	1	0	0	0	0	0	0 0	0	0	0	0	W	19-3
01/01	at Texans	S	2	1	1	0.0	0.0	0	0	2	0	0	0	0	0	0	0	0	0	0	0 0	0	0	0	0	W	31-3
2022 TO	TALS	16-16	43	26	17	2.0	16.0	6	28	9	0	0	0	0	4	0	0	0	0	0	0 (0	0	0	0	8-8	

+ - Overtime



2 vs. Indianapolis Colts, Sep 18, 2022

2 at Tennessee Titans, Dec 12, 2021

1 at Baltimore Ravens, Oct 15, 2017

...1 more at 2.

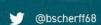
Special Teams Fumble Recoveries 1 vs. Atlanta Falcons, Sep 10, 2017

						ΤA	CKLES	;			ΙN	TERCE	PΤ	ONS			0. F	UME	}		S	Г		N	4IS(0		
DATE	OPPONENT	P/S	TK	S	Α	SK	YDS '	TFL	YDS	QBH	NO	YDS	LG	TD	PD	FF	FR	TD	YDS	ΤK	SA	\ FF	FF	?	S	Α	W/L	SCORE
09/12	at Texans	S	5	2	3	0.0	0.0	0	0	1	0	0	0	0	0	0	0	0	0	0	0 () () ()	0	0	L	21-37
09/19	Broncos	S	2	2	0	0.0	0.0	0	0	0	0	0	0	0	0	0	0	0	0	0	0 () () (0	0	L	13-23
09/26	Cardinals											INA	ACTI	VΕ													L	19-31
09/30	at Bengals											INA	ACTI	VE													L	21-24
10/10	Titans											INA	ACTI	VΕ													L	19-37
10/17	Dolphins	S	1	0	1	0.0	0.0	0	0	0	0	0	0	0	0	0	0	0	0	0	0 () () (0	0	W	23-20
10/31	at Seahawks	Р	1	0	1	0.0	0.0	0	0	0	0	0	0	0	0	0	0	0	0	0	0 () () (0	0	L	7-31
11/07	Bills	S	2	2	0	0.0	0.0	0	0	0	0	0	0	0	0	0	0	0	0	0	0 () () (0	0	W	9-6
11/14	at Colts	S	2	2	0	0.0	0.0	0	0	0	0	0	0	0	1	0	0	0	0	0	0 () () (0	0	L	17-23
11/21	49ers	S	4	2	2	1.0	8.0	1	8	2	0	0	0	0	0	0	0	0	0	0	0 () () (0	0	L	10-30
11/28	Falcons	S	2	2	0	1.0	7.0	1	7	1	0	0	0	0	0	0	0	0	0	0	0 () () (0	0	L	14-21
12/05	at Rams	S	1	0	1	0.0	0.0	0	0	0	0	0	0	0	0	0	0	0	0	0	0 () () (0	0	L	7-37
12/12	at Titans	S	5	4	1	1.0	8.0	2	8	2	0	0	0	0	0	0	0	0	0	0	0 () () (0	0	L	0-20
12/19	Texans	S	5	2	3	0.0	0.0	0	0	0	0	0	0	0	0	0	0	0	0	0	0 () () (0	0	L	16-30
12/26	at Jets	S	4	1	3	0.0	0.0	0	0	0	0	0	0	0	1	0	0	0	0	0	0 () () (0	0	L	21-26
01/02	at Patriots	S	3	2	1	0.0	0.0	0	0	0	0	0	0	0	0	0	0	0	0	0	0 () () (0	0	L	10-50
01/09	Colts	S	0	0	0	0.0	0.0	0	0	3	0	0	0	0	0	0	0	0	0	0	0 () () (0	0	W	26-11
2021 TO	TALS	14-13	37	21	16	3.0	23.0	4	23	9	0	0	0	0	2	0	0	0	0	0	0 () () ()	0	0	3-14	



BRANDON SCHERFF | 68

POSITION: OFFENSIVE LINEMAN HT: 6-5 WT: 315 DOB: 12-26-1991 **COLLEGE: IOWA** HOMETOWN: DENISON, IOWA ACQ: UFA (WAS)-'22





KEY TRANSACTIONS

Originally drafted by Washington in the first round (5th overall) in the 2015 draft
 Signed by Jacksonville as an unrestricted free agent on 3/16/22

EXP: 8th YEAR

2022 (Jaguars)

- Voted a captain for the 2022 season
 1/1 at HOU: Started at right guard and played 44 offensive snaps
 12/22 at NYJ: Started at right guard and played 68 offensive snaps... Briefly left the game with an ankle injury
 12/18 vs. DAL: Started at right guard and played all 70 offensive snaps and one special teams snap
 12/11 at TEN: Started at right guard and played all 72 offensive snaps
 12/4 at DET: Started at right guard and played 52 offensive snaps

- 11/27 vs. BAL: Started at right guard and played 32 offensive snaps... Started his 100th career game 11/13 at K.C.: Started at right guard and played all 63 offensive snaps 11/13 at K.C.: Started at right guard and played all 64 offensive snaps 11/16 vs. L.V.: Started at right guard and played all 69 offensive snaps 10/30 vs. DEN: Started at right guard and played all 72 offensive snaps 10/23 vs. NYG: Started at right guard and played 65 offensive snaps 10/16 at IND: Started at right guard and saw action on 62 offensive snaps 10/9 vs. HOU: Started at right guard and played all 75 offensive snaps 10/2 at PHI: Started at right guard and played all 47 offensive snaps 10/2 at PAI: Started at right guard and played 15 offensive snaps 10/25 at IAC: Started at right guard and played 75 offensive snaps

- 9/25 at LAC: Started at right guard and played 75 offensive snaps
- 9/18 vs. IND: Started at right guard and played all 71 offensive snaps
- 9/11 at WAS: Started at right guard and played in all 70 offensive snaps

2021 (Washington)

- Started in 11 games and only allowed 2.0 sacks
- Finished the 2021-22 season as the fourth-highest ranked guard according to PFF... He registered a 86.3 overall grade

2020 (Washington)

- Played and started in all 13 games he appeared in
 Named first-team All-Pro becoming the first Washington player to be named first-team All-Pro since punter Matt Turk in 1996
 Ranked 98th on the NFL Top 100 Players of 2021 list

2019 (Washington)

Played and started in 11 games... Placed on injured reserve on [12/17].... Only gave up one and half sacks

2018 (Washington)

Started in all eight games in which he appeared, allowing only one sack on the season

2017 (Washington)

Started all 14 games in which he appeared, earning his second Pro Bowl selection

2016 (Washington)

- Earned first career Pro Bowl selection
- Started all 16 games at right guard, joining Chris Samuels (2000-01) and Jon Jansen (1999-2000) as the only Washington offensive linemen to open their careers by starting 16 games in each of their first two NFL seasons

2015 (Washington)

- Started all 16 regular season games and one postseason game played by the organization, earning PFWA All-Rookie honors
 Missed only one offensive snap on the year, exiting the field momentarily after losing his shoe... Became only the third rookie offensive lineman to start 16 games for Washington (Jon Jansen in 1999 and Chris Samuels in 2000)

COLLEGE

- Played collegiately at Iowa from 2011-14, appearing in 43 games with 36 starts... In 2014, won the Outland Trophy, which is awarded annually to the nation's most outstanding interior lineman
- Started all 26 games over final two seasons at left tackle and had 36 career starts
 One of five seniors named to 2014 Leadership Group

- Played for Jaguars Offensive Line Coach Phil Rauscher in Washington from 2018-19... Rauscher was the assistant offensive line coach for Washington in 2018 and promoted to offensive line coach in 2019
 Played with Jaguars QB C.J. Beathard in college
- · Atténded Denison (Iowa) High School, where he was a five sport athlete, competing in football, basketball, baseball, tennis and track and



field

- Has a wife, Jenni, and a 5-year old son, Easton and a daughter, Baylor
 Has two german shorthaired pointers dogs, Trigger and Rusty... Both also serve as hunting dogs
 Avid fisherman and hunter... Hunted in South Dakota in the 2021 offseason and has also went ice fishing
 Spends his offseason back home in Iowa

			BR	ANDON SCHERFF'S NFL REGULAR SEASON STATISTICS
DATE	TEAM	GP	GS	
2015	Redskins	16	16	
2016	Redskins	16	16	
2017	Redskins	14	14	
2018	Redskins	8	8	
2019	Redskins	11	11	
2020	Football Team	13	13	
2021	Football Team	11	11	
2022	Jaguars	16	16	
NFL TO	TALS	105	105	

				BRANDON SCHERFF'S NFL POSTSEASON STATISTICS
DATE	TEAM	GP	GS	
2015	Redskins	1	1	
2020	Football Team	1	1	
NFL TO	TALS	2	2	

2022 GAME-BY-GAME REGULAR-SEASON STATISTICS (JAGUARS)

DATE	OPPONENT	P/S	W/L	SCORE
09/11	at Commanders	S	L	22-28
09/18	Colts	S	W	24-0
09/25	at Chargers	S	W	38-10
10/02	at Eagles	S	L	21-29
10/09	Texans	S	L	6-13
10/16	at Colts	S	L	27-34
10/23	Giants	S	L	17-23
10/30	Broncos	S	L	17-21
11/06	Raiders	S	W	27-20
11/13	at Chiefs	S	L	17-27
11/27	Ravens	S	W	28-27
12/04	at Lions	S	L	14-40
12/11	at Titans	S	W	36-22
12/18	Cowboys	S	W	40-34+
12/22	at Jets	S	W	19-3
01/01	at Texans	S	W	31-3
2022 TO	OTALS	16-16	8-8	

^{+ -} Overtime

2021 GAME-BY-GAME REGULAR-SEASON STATISTICS (FOOTBALL TEAM)

DATE	OPPONENT	P/S		W/L	SCORE
09/12	Chargers	S		L	16-20
09/16	Giants	S		W	30-29
09/26	at Bills	S		L	21-43
10/03	at Falcons	S		W	34-30
10/10	Saints		ON INACTIVE LIST	L	22-33
10/17	Chiefs		ON INACTIVE LIST	L	13-31
10/24	at Packers		ON INACTIVE LIST	L	10-24
10/31	at Broncos		ON INACTIVE LIST	L	10-17
11/14	Buccaneers	S		W	29-19
11/21	at Panthers	S		W	27-21
11/29	Seahawks	S		W	17-15
12/05	at Raiders	S		W	17-15
12/12	Cowboys	S		L	20-27
12/21	at Eagles		DID NOT PLAY	L	17-27
12/26	at Cowboys		DID NOT PLAY	L	14-56
01/02	Eagles	S		L	16-20
01/09	at Giants	S		W	22-7
2021 TO	OTALS	11-11		7-10	



TYLER SHATLEY 69

POSITION: OFFENSIVE LINEMAN HT: 6-3 WT: 305 DOB: 5-5-1991 **COLLEGE: CLEMSON** HOMETOWN: ICARD, N.C. ACQ: FA-'14



@tyler_shatley



@tyler.shatley



KEY TRANSACTIONS

Originally signed by Jacksonville as an undrafted rookie on 5/12/14
 Re-signed with Jacksonville on 3/29/19

EXP: 9th YEAR

PRO

2022 (Jaguars)

- 1/1 at HOU: Started at left guard and played 60 offensive snaps and five special teams snaps
 12/22 at NYJ: Started at left guard and played 69 offensive snaps and six special teams snaps
 12/18 vs. DAL: Started at left guard and played all 70 offensive snaps and six special teams snaps... Surpassed DR John Henderson for sole possession of 10th place in franchise history in games played (125)
 12/11 at TEN: Started at left guard and played all 72 offensive snaps and six special teams snaps... Tied DT John Henderson for 10th all time in franchise history in games played (124)
- time in franchise history in games played (124)
 12/4 at DET: Started at left guard and played 52 offensvie snaps sand two special teams snaps
- 11/27 vs. BAL: Started at left guard and played all 63 offensive snaps and four special teams snaps

- 11/13 at K.C.: Started at left guard and played all 64 offensive snaps and five special teams snaps
 11/6 vs. L.V.: Started at left guard and played all 69 offensive snaps and six special teams snaps
 10/30 vs. DEN: Started at left guard and played all 72 offensive snaps and three special teams snaps... Recorded one fumble recovery
 10/23 vs. NYG: Started at left guard and played all 71 offensive snaps
 10/14 vs. LV.: Started at left guard and played all 71 offensive snaps

- 10/16 at IND: Started at left guard and played all 63 offensive snaps and three special teams snaps
 10/9 vs. HOU: Replaced Ben Bartch at right guard after Bartch left the game with a knee injury in the second quarter... Also saw action on
- 10/2 at PHI: Saw action on special teams
 9/25 at LAC: Saw action on offense and special teams
- 9/18 vs. IND: Saw action on special teams
- 9/11 at WAS: Saw action on the offensive line

2021 (Jaguars)

- Appeared in 17 games and made eight starts 1/9 vs. IND: Started at center and played all 68 offensive snaps

- 11/14 at IND: Started at center and played all 66 offensive snaps
 11/7 vs. BUF: Started at center and played all 61 offensive snaps
 10/31 at SEA: Started at center and played all 76 offensive snaps
 10/17 vs. MIA: Started at center and played all 66 offensive snaps

2020 (Jaguars)

- Appeared in all 16 games, making 10 starts along the offensive line... Part of an offensive line that helped rookie RB James Robinson tally the most scrimmage yards (1,414) and the second-most rushing yards (1,070), by an undrafted rookie in NFL history
 9/20 at TEN: Saw action at center, replacing 0L Brandon Linder after he left the game with a knee injury in the third quarter, and on special teams... Helped the team rush for 165 yards

2019 (Jaguars)

Appeared in all 16 games, primarily assisting on special teams

Stepped in as the starting center after OL Brandon Linder was placed on injured reserve prior to Week 11

2017 (Jaguars)

- Part of an offensive line that helped the team lead the league in rushing for the first time in franchise history and allowed a franchise-low
- 11/5 vs. CIN: Started at center and helped the team rush for 149 yards... Part of a unit that did not allow a sack for the third time this season

2016 (Jaguars)

Made two starts at center and two at left guard while seeing action in all 16 games

2015 (Jaguars)

• Saw action in 13 games, primarily on special teams

2014 (Jaguars)

Earned spot on opening day roster after joining club as a rookie free agent... Was inactive for 15 games

COLLEGE



- Began his career as a fullback for the Tigers, before moving to the defensive line in 2010 and the offensive line in the spring of 2012
- Played in 51 games with 27 starts
 Started 25 games on offense over his final two seasons and registered 60 knockdowns on 1,776 snaps
 As a senior in 2013, was a team captain and earned Third-Team All-ACC honors
 As a junior in 2013, named a Strength & Conditioning All-American by the NSCA
- Graduated with a degree in civil engineering

PERSONAL

- Attended East Burke (Icard, N.C.) High School where he was the No. 3 rated fullback in the nation by Tom Lemming
 Did not play on the offensive line in high school
 As a fullback, had 2,000 rushing yards and 31 TDs in his junior and senior seasons
 Also served as the team's punter and averaged 40.7 yards per punt
 Full name is Christian Tyler Shatley
 He and his wife Natalia base two case Beans and Beases and a develope Court

- He and his wife, Natalie, have two sons, Boone and Deacon, and a daughter, Sutton
- Is an avid fisherman

				TYLER SHATLEY'S NFL REGULAR SEASON STATISTICS
DATE	TEAM	GP	GS	
2014	Jaguars	1	0	
2015	Jaguars	13	0	
2016	Jaguars	16	4	
2017	Jaguars	16	4	
2018	Jaguars	16	7	
2019	Jaguars	16	0	
2020	Jaguars	16	10	
2021	Jaguars	17	8	
2022	Jaguars	16	11	
NFL TO	TALS	127	44	


				TYLER SHATLEY'S NFL POSTSEASON STATISTICS
DATE	TEAM	GP	GS	
2017	Jaguars	3	0	
NFL TO	TALS	3	0	

2022 GAME-BY-GAME REGULAR-SEASON STATISTICS (JAGUARS)

DATE	OPPONENT	P/S	W/L	SCORE
09/11	at Commanders	Р	L	22-28
09/18	Colts	Р	W	24-0
09/25	at Chargers	Р	W	38-10
10/02	at Eagles	Р	L	21-29
10/09	Texans	Р	L	6-13
10/16	at Colts	S	L	27-34
10/23	Giants	S	L	17-23
10/30	Broncos	S	L	17-21
11/06	Raiders	S	W	27-20
11/13	at Chiefs	S	L	17-27
11/27	Ravens	S	W	28-27
12/04	at Lions	S	L	14-40
12/11	at Titans	S	W	36-22
12/18	Cowboys	S	W	40-34+
12/22	at Jets	S	W	19-3
01/01	at Texans	S	W	31-3
2022 TO	TALS	16-11	8-8	

^{+ -} Overtime

DATE	OPPONENT	P/S	W/L	SCORE
09/12	at Texans	Р	L	21-37
09/19	Broncos	Р	L	13-23
09/26	Cardinals	Р	L	19-31
09/30	at Bengals	Р	L	21-24
10/10	Titans	Р	L	19-37
10/17	Dolphins	S	W	23-20
10/31	at Seahawks	S	L	7-31
11/07	Bills	S	W	9-6
11/14	at Colts	S	L	17-23
11/21	49ers	S	L	10-30
11/28	Falcons	Р	L	14-21
12/05	at Rams	Р	L	7-37
12/12	at Titans	S	L	0-20
12/19	Texans	Р	L	16-30
12/26	at Jets	Р	L	21-26
01/02	at Patriots	S	L	10-50
01/09	Colts	S	W	26-11
2021 TO	OTALS	17-8	3-14	



JAWAAN TAYLOR 75

POSITION: OFFENSIVE LINEMAN HT: 6-5 WT: 330 DOB: 11-25-1997 **COLLEGE: FLORIDA** HOMETOWN: COCOA, FLA. ACQ: D2-'19



@jawaan_taylor74



@jawaan.



• Originally drafted by Jacksonville in the second round (35th overall) of the 2019 draft

EXP: 4th YEAR

2022 (Jaguars)

- 1/1 at HOU: Started at right tackle and played 60 offensive snaps
- 12/22 at NYJ: Started at right tackle and played 69 offensive snaps
 12/18 vs. DAL: Started at right tackle and played 55 offensive snaps and two special teams snaps... Briefly left the game with a hamstring
- 12/11 at TEN: Started at right tackle and played all 72 offensive snaps and six special teams snaps 12/4 at DET: Started at right tackle and played all 56 offensive snaps and two special teams snaps
- 11/27 vs. BAL: Started at right tackle and played all 63 offensive snaps and four special teams snaps

- 11/27 vs. BAL: Started at right tackle and played all 63 offensive snaps and four special teams snaps 11/13 at K.C.: Started at right tackle and played all 64 offensive snaps and five special teams snaps 11/6 vs. L.V.: Started at right tackle and played all 69 offensive snaps and six special teams snaps 10/30 vs. DEN: Started at right tackle and played all 72 offensive snaps and three special teams snaps 10/13 vs. NYG: Started at right tackle and played all 63 offensive snaps and three special teams snaps 10/16 at IND: Started at right tackle and played all 75 offensive snaps and three special teams snaps 10/2 at PHI: Started at right tackle and played all 47 offensive snaps and three special teams snaps 9/25 at LAC: Started at right tackle and played all 71 offensive snaps and two special teams snaps 9/18 vs. IND: Started at right tackle and played all 71 offensive snaps and four special teams snaps 9/11 at WAS: Started at right tackle and played 65 offensive snaps and four special teams snaps

- 9/11 at WAS: Started at right tackle and played 65 offensive and five special teams snaps

2021 (Jaguars)

- 12/19 vs. HOU: Started at right tackle and played all 70 offensive snaps... Surpassed 3,000 consecutive snaps played 9/12 at HOU: Started at right tackle and appeared in all 74 offensive snaps

2020 (Jaguars)

• Started all 16 games in which he appeared at right tackle... Part of an offensive line that helped rookie RB James Robinson tally the most scrimmage yards (1,414) and the second-most rushing yards (1,070) by an undrafted rookie in NFL history

2019 (Jaguars)

Started in all 16 games, becoming the first Jaguars rookie on offense to start in all 16 games since OL Maurice Williams in 2001... Part of
an offensive line that helped RB Leonard Fournette gain 1,674 yards from scrimmage... Fournette became the only Jaguars player since
2011 to post at least 1,500 scrimmage yards in a single season

- Did not miss a game in his three-year career for the Gators, playing in all 37 games with 35 starts (33 at right tackle, two at left tackle)
 Was part of a Gator offensive line in 2018 that allowed 18 sacks, the 20th-fewest in the NCAA and third-fewest in the SEC, garnering Second-Team All-SEC accolades from Athlon Sports
- Declared for the NFL Draft following his junior season

PERSONAL

- Attended Cocoa (Fla.) High School
 Member of the 2015 Florida Class 4A First Team All-State
- As a senior, helped his team to a 10-3 record and reach the Class 4A State Semifinals
- Son of Robert and Wendy Taylor
- Learned to play the drums in church
 Avid fisherman and caught a 400 lb. goliath grouper while fishing in 2020

				JAWAAN TAYLOR'S NFL REGULAR SEASON STATISTICS
DATE	TEAM	GP	GS	
2019	Jaguars	16	16	
2020	Jaguars	16	16	
2021	Jaguars	17	17	
2022	Jaguars	16	16	
NFL TO	TALS	65	65	



2022 GAME-BY-GAME REGULAR-SEASON STATISTICS (JAGUARS)

DATE	OPPONENT	P/S	W/L	SCORE
09/11	at Commanders	S	L	22-28
09/18	Colts	S	W	24-0
09/25	at Chargers	S	W	38-10
10/02	at Eagles	S	L	21-29
10/09	Texans	S	L	6-13
10/16	at Colts	S	L	27-34
10/23	Giants	S	L	17-23
10/30	Broncos	S	L	17-21
11/06	Raiders	S	W	27-20
11/13	at Chiefs	S	L	17-27
11/27	Ravens	S	W	28-27
12/04	at Lions	S	L	14-40
12/11	at Titans	S	W	36-22
12/18	Cowboys	S	W	40-34+
12/22	at Jets	S	W	19-3
01/01	at Texans	S	W	31-3
2022 TO	TALS	16-16	8-8	

^{+ -} Overtime

DATE	OPPONENT	P/S	W/L	SCORE
09/12	at Texans	S	L	21-37
09/19	Broncos	S	L	13-23
09/26	Cardinals	S	L	19-31
09/30	at Bengals	S	L	21-24
10/10	Titans	S	L	19-37
10/17	Dolphins	S	W	23-20
10/31	at Seahawks	S	L	7-31
11/07	Bills	S	W	9-6
11/14	at Colts	S	L	17-23
11/21	49ers	S	L	10-30
11/28	Falcons	S	L	14-21
12/05	at Rams	S	L	7-37
12/12	at Titans	S	L	0-20
12/19	Texans	S	L	16-30
12/26	at Jets	S	L	21-26
01/02	at Patriots	S	L	10-50
01/09	Colts	S	W	26-11
2021 TO	OTALS	17-17	3-14	



DANIEL THOMAS 20

POSITION: SAFETY HT: 5-10 | WT: 215 | DOB: 7-1-1998 **COLLEGE: AUBURN** HOMETOWN: MONTGOMERY, ALA. ACQ: D5A-'20



@gamechanger021



@daniel__dt21



KEY TRANSACTIONS

• Originally drafted by Jacksonville in the fifth round (157th overall) of the 2020 draft

EXP: 3rd YEAR

2022 (Jaguars)

- 1/1 at HOU: Saw action on defense and special teams
- 12/22 at NYJ: Saw action on 14 special teams snaps
- 12/18 vs. DAL: Saw action on 21 special teams snaps
 12/11 at TEN: Saw action on defense and special teams and recorded three tackles (two solo)
- 12/4 at DET: Saw action on defense and special teams
- 11/27 vs. BAL: Saw action on 17 special teams snaps
- 11/13 at K.C.: Saw action on 17 special teams snaps 11/6 vs. L.V.: Saw action on 17 special teams snaps
- 10/30 vs. DEN: Saw action on 20 special teams snaps and recorded one special teams tackle 10/23 vs. NYG: Saw action on 13 special teams snaps 10/16 at IND: Saw action on 17 special teams snaps and recorded one special teams tackle

- 10/9 vs. HOU: Saw action on 15 special teams snaps
- 10/2 at PHI: Saw action on 16 special teams snaps
- 9/25 at LAC: Saw action on 16 special teams snaps and recorded one special teams solo tackle
- 9/18 vs. IND: Inactive
- 9/11 at WAS: Inactive

2021 (Jaguars)

- Appeared in 16 games and posted 24 tackles
 1/9 vs. IND: Started at safety and recorded four total tackles
- 1/2 at N.E.: Started at safety and posted eight total tackles (five solo)
 12/26 at NYJ: Saw action on defense and special teams and recorded six total tackles (three solo)
- 9/19 vs. DEN: Saw action in 15 special teams snaps

2020 (Jaguars)

- Appeared in nine games, making one start, before being placed on the reserve/injured list on Nov. 24 with an arm injury... Season totals include 15 tackles (13 solo), three special teams tackles, two passes defensed and one INT... Also blocked a punt and returned it for a TD in Week 7 vs. LAC, becoming the first Jaguars player to score on a blocked punt since CB Mike Harris in 2012
 9/13 vs. IND: Saw action on special teams in his NFL debut and made one special teams tackle
- 10/25 at LAC: Saw action at safety, posting one tackle, and on special teams, blocking a punt and returning it 16 yards for a third-quarter
- 11/22 vs. PIT: Made his second consecutive start, recording his first career interception off a pass from QB Ben Roethlisberger before exiting the game early with an arm injury

- Played 51 games at Auburn during his four-year career, amassing 199 tackles (124 solo), 13 passes defensed, 9.0 tackles for loss, five INTs, three forced fumbles and two fumble recoveries

 Two-year starter at safety who was also a team captain during his senior campaign in 2019

- Attended Robert E. Lee (Alabama) High School, where he recorded 87 tackles, seven INTs, five tackles for loss, three punt return TDs and two INT returns for a TD
- Also played basketball, track and tennis
- Son of Regina and Stanley Thomas Has three brothers: Davy, Mario and Joshua
- Received the 2019 Hard-Fighting Soldier Award for his leadership in Fellowship of Christian Athletes amid adversity

				D	ANIE	LTHO)MAS	' NFL I	REGUI	LAR S	EASON	DEFI	ENSIV	E ST	ATIS	TICS											
							TA	CKLES	3			11	NTERC	EPT	IONS	3		0. F	UME	3			ST			MIS	SC
DATE	TEAM	GP	GS	ΤK	S	Α	TFL	YDS	SK	YDS	QBH	NO	YDS	LG	TD	PD	FF	FR	TD	YDS	TK	S	Α	FF	FR	S	Α
2020	Jaguars	10	2	15	13	2	0	0	0.0	0.0	0	1	53	53	0	2	0	0	0	0	3	3	0	0	0	0	0
2021	Jaguars	16	2	24	16	8	0	0	0.0	0.0	0	0	0	0	0	0	0	0	0	0	3	1	2	0	0	0	0
2022	Jaguars	14	0	3	2	1	0	0	0.0	0.0	0	0	0	0	0	0	0	0	0	0	5	3	2	0	0	0	0
NFL TO	TALS	40	4	42	31	11	0	0	0.0	0.0	0	1	53	53	0	2	0	0	0	0	11	7	4	0	0	0	0



SINGLE-GAME HIGHS: DEFENSIVE

Total Tackles 8 at New England Patriots, Jan 02, 2022

7 at Green Bay Packers, Nov 15, 2020

...1 more at 7.

Solo Tackles 7 at Houston Texans, Oct 11, 2020

5 at New England Patriots, Jan 02, 2022

...1 more at 5.

Passes Defensed 2 vs. Pittsburgh Steelers, Nov 22, 2020 Interceptions Special Teams Tackles

1 vs. Pittsburgh Steelers, Nov 22, 2020 Interception Return Yards 53 vs. Pittsburgh Steelers, Nov 22, 2020 2 at Cincinnati Bengals, Sep 30, 2021 1 at Kansas City Chiefs, Nov 13, 2022

...8 more at 1.

2022 GAME-BY-GAME REGULAR-SEASON STATISTICS (JAGUARS)

						TA	CKL	ES			IN	TERCE	PTI	ONS			0. F	JME	3		S			1	٩IS	С		
DATE	OPPONENT	P/S	TK	S	Α	SK	YDS	TFL	YDS	QBH	NO	YDS	LG	TD	PD	FF	FR	TD	YDS	TK	S A	FF	FF	2	S	Α	W/L	SCORE
09/11	at Commanders											11	VAC	TIVE													L	22-28
09/18	Colts											11	VAC	TIVE													W	24-0
09/25	at Chargers	Р	0	0	0	0.0	0.0	0	0	0	0	0	0	0	0	0	0	0	0	1	1 0) (()	0	0	W	38-10
10/02	at Eagles	Р	0	0	0	0.0	0.0	0	0	0	0	0	0	0	0	0	0	0	0	0	0 0) (()	0	0	L	21-29
10/09	Texans	Р	0	0	0	0.0	0.0	0	0	0	0	0	0	0	0	0	0	0	0	1	0 1	(()	0	0	L	6-13
10/16	at Colts	Р	0	0	0	0.0	0.0	0	0	0	0	0	0	0	0	0	0	0	0	1	1 0) (()	0	0	L	27-34
10/23	Giants	Р	0	0	0	0.0	0.0	0	0	0	0	0	0	0	0	0	0	0	0	0	0 0) (()	0	0	L	17-23
10/30	Broncos	Р	0	0	0	0.0	0.0	0	0	0	0	0	0	0	0	0	0	0	0	1	0 1	(()	0	0	L	17-21
11/06	Raiders	Р	0	0	0	0.0	0.0	0	0	0	0	0	0	0	0	0	0	0	0	0	0 0) (()	0	0	W	27-20
11/13	at Chiefs	Р	0	0	0	0.0	0.0	0	0	0	0	0	0	0	0	0	0	0	0	1	1 0) (()	0	0	L	17-27
11/27	Ravens	Р	0	0	0	0.0	0.0	0	0	0	0	0	0	0	0	0	0	0	0	0	0 0) (()	0	0	W	28-27
12/04	at Lions	Р	0	0	0	0.0	0.0	0	0	0	0	0	0	0	0	0	0	0	0	0	0 0) (()	0	0	L	14-40
12/11	at Titans	Р	3	2	1	0.0	0.0	0	0	0	0	0	0	0	0	0	0	0	0	0	0 0) (()	0	0	W	36-22
12/18	Cowboys	Р	0	0	0	0.0	0.0	0	0	0	0	0	0	0	0	0	0	0	0	0	0 0) (()	0	0	W	40-34+
12/22	at Jets	Р	0	0	0	0.0	0.0	0	0	0	0	0	0	0	0	0	0	0	0	0	0 0) (()	0	0	W	19-3
01/01	at Texans	Р	0	0	0	0.0	0.0	0	0	0	0	0	0	0	0	0	0	0	0	0	0 0) (()	0	0	W	31-3
2022 TO		14-0	3	2	1	0.0	0.0	0	0	0	0	0	0	0	0	0	0	0	0	5	3 2		()	0	0	8-8	

^{+ -} Overtime

						TΑ	CKLE	S			ΙN	TERC	РΤ	ONS			0. F	JMB	3		S	Γ		M	IISC)		
DATE	OPPONENT	P/S	TK	S	Α	SK	YDS	TFL	YDS	QBH	NO	YDS	LG	TD	PD	FF	FR	TD	YDS	TK	S	\ FF	FR		S.	Α	W/L	SCORE
09/12	at Texans											IN	ACT	IVE													L	21-37
09/19	Broncos	Р	0	0	0	0.0	0.0	0	0	0	0	0	0	0	0	0	0	0	0	0	0 () (0	4	0	0	L	13-23
09/26	Cardinals	Р	0	0	0	0.0	0.0	0	0	0	0	0	0	0	0	0	0	0	0	0	0 () (0	4	0	0	L	19-31
09/30	at Bengals	Р	0	0	0	0.0	0.0	0	0	0	0	0	0	0	0	0	0	0	0	2	0 2	2 (0	1	0	0	L	21-24
10/10	Titans	Р	0	0	0	0.0	0.0	0	0	0	0	0	0	0	0	0	0	0	0	0	0 () (0	4	0	0	L	19-37
10/17	Dolphins	Р	0	0	0	0.0	0.0	0	0	0	0	0	0	0	0	0	0	0	0	0	0 () (0	ı	0	0	W	23-20
10/31	at Seahawks	Р	0	0	0	0.0	0.0	0	0	0	0	0	0	0	0	0	0	0	0	0	0 () (0	4	0	0	L	7-31
11/07	Bills	Р	0	0	0	0.0	0.0	0	0	0	0	0	0	0	0	0	0	0	0	0	0 () (0	ı	0	0	W	9-6
11/14	at Colts	Р	0	0	0	0.0	0.0	0	0	0	0	0	0	0	0	0	0	0	0	0	0 () (0	4	0	0	L	17-23
11/21	49ers	Р	4	2	2	0.0	0.0	0	0	0	0	0	0	0	0	0	0	0	0	0	0 () (0	ı	0	0	L	10-30
11/28	Falcons	Р	0	0	0	0.0	0.0	0	0	0	0	0	0	0	0	0	0	0	0	0	0 () (0	1	0	0	L	14-21
12/05	at Rams	Р	0	0	0	0.0	0.0	0	0	0	0	0	0	0	0	0	0	0	0	0	0 () (0	ı	0	0	L	7-37
12/12	at Titans	Р	0	0	0	0.0	0.0	0	0	0	0	0	0	0	0	0	0	0	0	0	0 () (0	1	0	0	L	0-20
12/19	Texans	Р	2	1	1	0.0	0.0	0	0	0	0	0	0	0	0	0	0	0	0	1	1 () (0	ı	0	0	L	16-30
12/26	at Jets	Р	6	4	2	0.0	0.0	0	0	0	0	0	0	0	0	0	0	0	0	0	0 () (0	1	0	0	L	21-26
01/02	at Patriots	S	8	5	3	0.0	0.0	0	0	0	0	0	0	0	0	0	0	0	0	0	0 () (0		0	0	L	10-50
01/09	Colts	S	4	4	0	0.0	0.0	0	0	0	0	0	0	0	0	0	0	0	0	0	0 () (0		0	0	W	26-11
2021 TO	TALS	16-2	24	16	8	0.0	0.0	0	0	0	0	0	0	0	0	0	0	0	0	3	1 2	? (0		0	0	3-14	



COLE VAN LANEN 70

POSITION: OFFENSIVE LINEMAN HT: 6-5 WT: 312 DOB: 4-23-1998 **COLLEGE: WISCONSIN** HOMETOWN: GREEN BAY, WIS.

ACQ: T (G.B.)-'22 EXP: 2nd YEAR



KEY TRANSACTIONS

- Originally selected by Green Bay in the sixth round (214th overall) of the 2021 Draft
 Traded to Jacksonville on 8/23/222

PRO

2022 (Jaguars)

- 1/1 at HOU: Saw action on offense and special teams
 12/22 at NYJ: Saw action on offense and special teams
- 12/18 vs. DAL: Saw action on special teams
- 12/11 at TEN: Saw action on special teams 12/4 at DET: Saw action at guard and on special teams
- 11/27 vs. BAL: Saw action on special teams 11/13 at K.C.: Saw action on special teams 11/6 vs. L.V.: Saw action on special teams

- 10/30 vs. DEN: Saw action on special teams 10/23 vs. NYG: Saw action at guard and on special teams 10/16 at IND: Saw action at guard and on special teams
- 10/9 vs. HOU: Saw action on special teams
- 10/2 at PHI: Inactive (hamstring)
- 9/25 at LAC: Saw action on special teams
- 9/18 vs. IND: Saw action on special teams
- 9/11 at WAS: Saw action at guard

Spent majority of the season on the practice squad... Appeared in one game

- Played in 45 games with 19 starts at left tackle in his four seasons with the Badgers, with 18 of those starts coming over his final two
- Earned first-team All-Big Ten honors as a senior in 2020.
 Helped the Badgers rank in the top 15 in the country in rushing in both 2018 (273.4 ypg, No. 6) and 2019 (233.1 ypg, No. 15) as RB Jonathan Taylor posted back-to-back 2,000-yard rushing seasons.

 Received second-team All-Big Ten recognition from the coaches and media as a junior in 2019

- Swept discus and shot put titles at 2015 Wisconsin Division 1 state meet as a junior
 Invited to 2016 U.S. Army All-American Bowl

- Earned his degree in personal finance
 Father, Thomas, won the Wisconsin Division 2 state titles in discus and shot put for West De Pere (Wis.) High School in 1994

			C	OLE VAN LANEN'S NFL REGULAR SEASON STATISTICS
DATE	TEAM	GP	GS	
2021	Packers	1	0	
2022	Jaguars	15	0	
NFL TO	TALS	16	0	

				COLE VAN LANEN'S NFL POSTSEASON STATISTICS
DATE	TEAM	GP	GS	
2021	Packers	0	0	
NFL TO	TALS	0	0	



2022 GAME-BY-GAME REGULAR-SEASON STATISTICS (JAGUARS)

DATE	OPPONENT	P/S		W/L	SCORE
09/11	at Commanders	Р		L	22-28
09/18	Colts	Р		W	24-0
09/25	at Chargers	Р		W	38-10
10/02	at Eagles		INACTIVE	L	21-29
10/09	Texans	Р		L	6-13
10/16	at Colts	Р		L	27-34
10/23	Giants	Р		L	17-23
10/30	Broncos	Р		L	17-21
11/06	Raiders	Р		W	27-20
11/13	at Chiefs	Р		L	17-27
11/27	Ravens	Р		W	28-27
12/04	at Lions	Р		L	14-40
12/11	at Titans	Р		W	36-22
12/18	Cowboys	Р		W	40-34+
12/22	at Jets	Р		W	19-3
01/01	at Texans	Р		W	31-3
2022 TO	OTALS	15-0		8-8	

^{+ -} Overtime

2021 GAME-BY-GAME REGULAR-SEASON STATISTICS (PACKERS)

DATE	OPPONENT	P/S		W/L	SCORE
09/12	at Saints		PRACTICE SQUAD	L	3-38
09/20	Lions		PRACTICE SQUAD	W	35-17
09/26	at 49ers		PRACTICE SQUAD	W	30-28
10/03	Steelers		PRACTICE SQUAD	W	27-17
10/10	at Bengals		PRACTICE SQUAD	W	25-22+
10/17	at Bears		PRACTICE SQUAD	W	24-14
10/24	Football Team		PRACTICE SQUAD	W	24-10
10/28	at Cardinals		PRACTICE SQUAD	W	24-21
11/07	at Chiefs		PRACTICE SQUAD	L	7-13
11/14	Seahawks		PRACTICE SQUAD	W	17-0
11/21	at Vikings		PRACTICE SQUAD	L	31-34
11/28	Rams		PRACTICE SQUAD	W	36-28
12/12	Bears		PRACTICE SQUAD	W	45-30
12/19	at Ravens		DID NOT PLAY (NON-INJURY)	W	31-30
12/25	Browns		DID NOT PLAY (NON-INJURY)	W	24-22
01/02	Vikings	Р		W	37-10
01/09	at Lions		PRACTICE SQUAD	L	30-37
2021 TO	OTALS	1-0		13-4	

^{+ -} Overtime

2021 GAME-BY-GAME POSTSEASON STATISTICS (PACKERS)

DATE	OPPONENT	P/S		W/L	SCORE
01/22	49ers		PRACTICE SQUAD	L	10-13
2021 TO	DTALS	0-0		0-1	



TRAVON WALKER 44

POSITION: OUTSIDE LINEBACKER HT: 6-5 WT: 272 DOB: 12-18-2000

COLLEGE: GEORGIA

HOMETOWN: THOMASTON, GA.

ACQ: D1-'22 EXP: R



@44Ytw



ytw_44



Originally drafted by Jacksonville in the first round (first overall) in the 2022 draft

2022 (Jaguars)

- 1/1 at HOU: Saw action on defense and special teams and recorded one QB hit
- 12/22 at NYJ: Inactive (ankle)
- 12/18 vs. DAL: Inactive (ankle)
 12/11 at TEN: Started at outside linebacker and recorded three tackles (two solo), 1.0 sack, and one forced fumble
- 12/4 at DET: Started at outside linebacker and recorded five tackles (two solo), including one tackle for loss, and one QB hit
- 11/27 vs. BAL: Started at outside linebacker and recoreded one tackle
- 11/13 at K.C.: Started at outside linebacker and recorded two tackles (one solo) and one QB hit 11/6 vs. L.V.: Started at outside linebacker and posted two solo tackles
- 10/30 vs. DEN: Started at outside linebacker and tied his season high with five tackles (one solo) and 0.5 sack
- 10/23 vs. NYG: Started at outside linebacker and recorded five tackles (two solo) and recorded 1.0 sack 10/16 at IND: Started at outside linebacker and recorded four tackles (one solo) and one QB hit
- 10/9 vs. HOU: Started at outside linebacker and posted five tackles (three solo)
- 10/2 at PHI: Started at outside linebacker and posted five tackles (three solo), including one tackle for loss
- 9/25 at LAC: Started at outside linebacker and posted two tackles and one pass defensed
- 9/18 vs. IND: Started at outside linebacker and recorded two solo tackles and one quarterback hit
- 9/11 at WAS: Started at outside linebacker and posted four tackles, including 1.0 sack, and one INT... Walker became the second player in franchise history (Kevin Hardy) to record at least 1.0 sack and one INT in their first career game... It's the first time a player has accomplished the feat in their NFL debut since 2018

COLLEGE

- In 2021, Started at defensive tackle in all 15 games
- Finished with 37 total tackles, second among interior linemen and had 6.0 QB sacks, 7.5 tackles for loss, and a team-high 36 QB hurries
- Career-high seven QB pressures in CFP Championship Game vs. Alabama
 2021 Pre-season third-team All-SEC, as voted by the league's 14 head coaches, as well as by attendees at SEC Media Days
 Freshman All-SEC Team, as voted by the league's 14 head coaches

- His full name is Yury Travon Walker
 Father, Stead Walker served in the Marine Corps
 Has two older sisters, Charmine and Nakeria

 The Stead Stead Stead Relation Family For

- Recipient of the Bill and Susan Robbins Family Football Scholarship
 Won back to back Class 4A state championships in basketball in high school
 His favorite athlete growing up was Kobe Bryant
 City officials proclaimed Jan. 18, 2022, Travon Walker Day in Walker's hometown, Thomaston, Ga.

REGULAR SEASON COMPARISON: DEFENSIVE - TENNESSEE TITANS

			1	ACKLES									MISC	
DATE OPP	W/L	GP/GS	TOT	S0L0	ASST	SACK	YDS.	INT	TFL	PD	QBH	TD	FF	FR
12/11/2 JAX @ TEN	W	S	3	2	1	1.0	9.0	0	0	0	1	0	1	0
2														
TOTALS	1/0	1/1	3	2	1	1.0	9.0	0	0	0	1	0	1	0

				TR/	VON	AW P	LKER	'S NFL	REG	ULAR S	SEASOI	N DEI	ENSIV	E ST	ATIS	STICS	}										
							TA	CKLES	3			II	NTERC	EPT					UME				ST			MIS	C
DATE	TEAM	GP	GS	TK	S	Α	TFL	YDS	SK	YDS	QBH	NO	YDS	LG	TD	PD	FF	FR	TD	YDS	ΤK	S	Α	FF	FR	S	Α
2022	Jaguars	15	14	45	22	23	4	18	3.5	23.0	9	1	9	9	0	2	1	0	0	0	0	0	0	0	0	0	0
NFL TO	TALS	15	14	45	22	23	4	18	3.5	23.0	9	1	9	9	0	2	1	0	0	0	0	0	0	0	0	0	0



SINGLE-GAME HIGHS: DEFENSIVE

Total Tackles 5 at Detroit Lions, Dec 04, 2022

5 vs. Denver Broncos, Oct 30, 2022

...3 more at 5.

3 vs. Houston Texans, Oct 09, 2022

3 at Philadelphia Eagles, Oct 02, 2022

...1 more at 3.

Sacks

1.0 at Tennessee Titans, Dec 11, 2022 1.0 vs. New York Giants, Oct 23, 2022

...1 more at 1.0.

Passes Defensed 1 at Los Angeles Chargers, Sep 25, 2022 1 at Washington Commanders, Sep 11, 2022

Tackles For Loss 1 at Detroit Lions, Dec 04, 2022

1 vs. New York Giants, Oct 23, 2022

...2 more at 1.

Interceptions 1 at Washington Commanders, Sep 11, 2022

Interception Return Yards 9 at Washington Commanders, Sep 11, 2022

2022 GAME-BY-GAME REGULAR-SEASON STATISTICS (JAGUARS)

						ΤA	CKLES	;			IN	TERC	ΕPΤ	IONS			0. F	UME	3		S	T			MIS	С		
DATE	OPPONENT	P/S	TK	S	Α	SK	YDS '	TFL	YDS	QBH	NO	YDS	LG	TD	PD	FF	FR	TD	YDS	TK	S	\ FI	F	R	S	Α	W/L	SCORE
09/11	at Commanders	S	4	3	1	1.0	8.0	1	8	1	1	9	9	0	1	0	0	0	0	0	0) ()	0	0	0	L	22-28
09/18	Colts	S	2	2	0	0.0	0.0	0	0	1	0	0	0	0	0	0	0	0	0	0	0) ()	0	0	0	W	24-0
09/25	at Chargers	S	2	0	2	0.0	0.0	0	0	0	0	0	0	0	1	0	0	0	0	0	0) ()	0	0	0	W	38-10
10/02	at Eagles	S	5	3	2	0.0	0.0	1	2	0	0	0	0	0	0	0	0	0	0	0	0) ()	0	0	0	L	21-29
10/09	Texans	S	5	3	2	0.0	0.0	0	0	0	0	0	0	0	0	0	0	0	0	0	0) ()	0	0	0	L	6-13
10/16	at Colts	S	4	1	3	0.0	0.0	0	0	1	0	0	0	0	0	0	0	0	0	0	0) ()	0	0	0	L	27-34
10/23	Giants	S	5	2	3	1.0	2.0	1	2	1	0	0	0	0	0	0	0	0	0	0	0) ()	0	0	0	L	17-23
10/30	Broncos	S	5	1	4	0.5	4.0	0	0	1	0	0	0	0	0	0	0	0	0	0	0) ()	0	0	0	L	17-21
11/06	Raiders	S	2	2	0	0.0	0.0	0	0	0	0	0	0	0	0	0	0	0	0	0	0) ()	0	0	0	W	27-20
11/13	at Chiefs	S	2	1	1	0.0	0.0	0	0	1	0	0	0	0	0	0	0	0	0	0	0) ()	0	0	0	L	17-27
11/27	Ravens	S	1	0	1	0.0	0.0	0	0	0	0	0	0	0	0	0	0	0	0	0	0) ()	0	0	0	W	28-27
12/04	at Lions	S	5	2	3	0.0	0.0	1	6	1	0	0	0	0	0	0	0	0	0	0	0) ()	0	0	0	L	14-40
12/11	at Titans	S	3	2	1	1.0	9.0	0	0	1	0	0	0	0	0	1	0	0	0	0	0) ()	0	0	0	W	36-22
12/18	Cowboys											IN	4CT	IVE													W	40-34+
12/22	at Jets											IN	4CT	IVE													W	19-3
01/01	at Texans	Р	0	0	0	0.0	0.0	0	0	1	0	0	0	0	0	0	0	0	0	0	0) ()	0	0	0	W	31-3
2022 TO	TALS	14-13	45	22	23	3.5	23.0	4	18	9	1	9	9	0	2	1	0	0	0	0	0) ()	0	0	0	8-8	

+ - Overtime

Solo Tackles



DARIOUS WILLIAMS 31

POSITION: CORNERBACK HT: 5-9 WT: 187 DOB: 3-15-1993 **COLLEGE: ALABAMA-BIRMINGHAM** HOMETOWN: JACKSONVILLE, FLA.

ACQ: UFA (LAR)-'22 **EXP: 5th YEAR**





KEY TRANSACTIONS

- Originally signed as an undrafted rookie by Baltimore following the 2018 draft
 Claimed off of waivers by the Los Angeles Rams on 10/8/18
- Signed by Jacksonville as an unrestricted free agent on 3/16/22

2022 (Jaguars)

- 1/1 at HOU: Started at cornerback and recorded four tackles (two solo)
- 12/22 at NYJ: Started at cornerback and recorded one solo tackle and two passes defensed
- 12/18 vs. DAL: Started at cornerback and recorded two tackles (one solo) and one pass defensed
 12/11 at TEN: Started at cornerback and posted three tackles (two solo), including one tackle for loss, and one pass defensed
 12/4 at DET: Startee at cornerback and recorded three tackles (two solo) and two passes defensed
- 11/27 vs. BAL: Started at cornerback and recorded three tackles (two solo)

- 11/27 VS. BAC: Started at cornerback and recorded time clackes (two solo)
 11/13 at K.C.: Started at cornerback and posted three solo tackles
 11/6 vs. L.V.: Started at cornerback and posted four tackles (three solo) and one pass defensed... Saw action on special teams
 10/30 vs. DEN: Started at cornerback and saw action on special teams... Recorded three tackles and one pass defensed
 10/23 vs. NYG: Started at cornerback and saw action on special teams... Recorded eight tackles (five solo) and three passes defensed
 10/16 at IND: Saw action at cornerback and on special teams and recorded two tackles (one solo)
- 10/9 vs. HOU: Saw action at cornerback and on special teams and recorded one pass defensed 10/2 at PHI: Recorded one solo tackle and one pass defensed... Saw action on special teams
- 9/25 at LAC: Started at cornerback and posted four tackles (three solo) and two passes defensed
- 9/18 vs. IND: Saw action at cornerback and played in 33 defensive snaps, assisting on one tackle, and one special teams snap
 9/11 at WAS: Saw action at cornerback and played in 53 defensive and two special teams snaps

2021 (Rams)

- Appeared in 14 games (13 starts) and posted 71 total tackles, nine passes defensed and one fumble recovery
- Won Super Bowl LVI with the Rams

2020 (Rams)

- Played in all 16 games (10 starts) and tallied 44 tackles, 14 passes defensed and four INTs (including one pick-six)
 Finished tied for third in the NFC in interceptions (four) and was ranked the fourth-best cornerback in the league by PFF... Also led the team in interceptions (four) and passes defensed (14) and registered a career-best 44 tackles

2019 (Rams)

· Played in four games with three starts and recorded 11 tackles, four passes defensed and two INTs

2018 (Rams/Ravens)

Saw action in four games

- Attended Alabama Birmingham and was named First Team All-America by Pro Football Focus...First Team All-Conference USA Started all 13 games at the cornerback position and led Conference USA and ranked fifth in the NCAA in passes defended with 20 (15 / 2002) Formed first to an All CFO (1.5/game) Earned first-team All-SEC honors as a return man and as an all-purpose player in both 2016 and 2017

PERSONAL

- Son of Dexter and Renita Williams
- Has one brother, Dexter Majored in Communications and Nutrition
- Atténded Creekside High School in Jacksvonille

				DAR	IOUS \	WILL	IAMS'	NFL F	REGU	LAR S	EASON	DEF	ENSIV	E ST	ATIS	TICS											
							TAC	KLES				II.	ITERC	EPT	IONS	;		0. F	UMB	3			ST			MIS	С
DATE	TEAM	GI	o GS	TK	S	Α	TFL	YDS	SK	YDS	QBH	NO	YDS	LG	TD	PD	FF	FR	TD	YDS	TK	S	Α	FF	FR	S	Α
2018	Ravens		3 (0	0	0	0	0	0.0	0.0	0	0	0	0	0	0	0	0	0	0	0	0	0	0	0	0	0
							Wen	t fron	Bal	timore	to L.	۱. Ra	ms.														
2018	Rams		1 (0	0	0	0	0	0.0	0.0	0	0	0	0	0	0	0	0	0	0	0	0	0	0	0	0	0
2018	TOTAL		, (0 0	0	0	0	0	0.0	0.0	0	0	0	0	0	0	0	0	0	0	0	0	0	0	0	0	0
2019	Rams	1:	2 3	12	11	1	1	3	0.0	0.0	0	2	0	0	0	4	0	0	1	0	3	3	0	0	1	0	0
2020	Rams	1	5 10) 44	37	7	1	1	0.0	0.0	0	4	21	19	0	14	0	0	0	0	0	0	0	0	0	0	0
2021	Rams	1-	4 13	71	60	11	3	4	0.0	0.0	0	0	0	0	0	9	0	1	0	0	0	0	0	0	0	0	0
2022	Jaguars	1	5 11	45	29	16	2	1	0.0	0.0	0	0	0	0	0	15	0	0	0	0	0	0	0	0	0	0	0
NFL TO	TALS	6	2 37	172	137	35	7	9	0.0	0.0	0	6	21	19	0	42	0	1	1	0	3	3	0	0	1	0	0



					ARIC	OUS	WILLI	AMS' I	NFL P	OSTS	ASON	DEF	NSIV	STA	181	CS											
							TA	CKLES	3			I	NTER	CEPTI	ONS			0. F	UMB	}			ST			MIS	SC.
DATE	TEAM	GP	GS	TK	S	A	TFL	YDS	SK	YDS	QBH	NO	YDS	LG	TD	PD	FF	FR	TD	YDS	ΤK	S	A	FF	FR	S	Α
2018	Rams	0	0	0	0	0	0	0	0.0	0.0	0	0	0	0	0	0	0	0	0	0	0	0	0	0	0	0	0
2020	Rams	2	1	7	6	1	0	0	0.0	0.0	0	1	42	42t	1	2	0	0	0	0	0	0	0	0	0	0	0
2021	Rams	4	4	24	13	11	1	2	0.0	0.0	0	0	0	0	0	3	0	0	0	0	0	0	0	0	0	0	0
NFL TO	TALS	6	5	31	19	12	1	2	0.0	0.0	0	1	42	42T	1	5	0	0	0	0	0	0	0	0	0	0	0

SINGLE-GAME HIGHS: DEFENSIVE

Total Tackles 8 vs. New York Giants, Oct 23, 2022 Interceptions 2 vs. Seattle Seahawks, Nov 15, 2020 7 at Green Bay Packers, Nov 28, 2021 1 vs. New York Giants, Oct 04, 2020 ...2 more at 7.

...3 more at 1.

Solo Tackles 7 at Green Bay Packers, Nov 28, 2021 Interception Return Yards 7 at Indianapolis Colts, Sep 19, 2021

19 vs. Seattle Seahawks, Nov 15, 2020 2 vs. New York Giants, Oct 04, 2020 2 at Atlanta Falcons, Oct 20, 2019

3 vs. New York Giants, Oct 23, 2022 Passes Defensed 3 at Arizona Cardinals, Dec 13, 2021

1 at Cleveland Browns, Sep 22, 2019

...1 more at 3.

Fumble Recoveries 1 at Baltimore Ravens, Jan 02, 2022 Tackles For Loss

Special Teams Fumble Recoveries 1 at Atlanta Falcons, Oct 20, 2019

1 at Tennessee Titans, Dec 11, 2022 1 at Washington Commanders, Sep 11, 2022

...5 more at 1.

SINGLE-GAME HIGHS - POSTSEASON: DEFENSIVE

Total Tackles 8 at Cincinnati Bengals, Feb 13, 2022

7 at Tampa Bay Buccaneers, Jan 23, 2022 5 at Tampa Bay Buccaneers, Jan 23, 2022 Interceptions Interception Return Yards 42 at Seattle Seahawks, Jan 09, 2021

Tackles For Loss

Special Teams Tackles

1 at Tampa Bay Buccaneers, Jan 23, 2022 1 at Seattle Seahawks, Jan 09, 2021

3 at Cincinnati Bengals, Feb 13, 2022 ...3 more at 3.

Passes Defensed 1 at Cincinnati Bengals, Feb 13, 2022

1 vs. San Francisco 49ers, Jan 30, 2022

...3 more at 1.

2022 GAME-BY-GAME REGULAR-SEASON STATISTICS (JAGUARS)

						TΑ	CKLES	S			11	ITERC	EPT	IONS	5		0. F	UME	3		S	T		M	IISC	,		
DATE	OPPONENT	P/S	TK	S	Α	SK	YDS	TFL	YDS	QBH	NO	YDS	LG	TD	PD	FF	FR	TD	YDS	TK	S	A FF	FR		S A	A	W/L	SCORE
09/11	at Commanders	Р	3	3	0	0.0	0.0	1	1	0	0	0	0	0	0	0	0	0	0	0	0	0 0	C	ı	0	0	L	22-28
09/18	Colts	Р	1	0	1	0.0	0.0	0	0	0	0	0	0	0	0	0	0	0	0	0	0	0 0	C	ı	0	0	W	24-0
09/25	at Chargers	S	4	3	1	0.0	0.0	0	0	0	0	0	0	0	2	0	0	0	0	0	0	0 0	C	ı	0	0	W	38-10
10/02	at Eagles	Р	1	1	0	0.0	0.0	0	0	0	0	0	0	0	1	0	0	0	0	0	0	0 0	C		0	0	L	21-29
10/09	Texans	Р	0	0	0	0.0	0.0	0	0	0	0	0	0	0	1	0	0	0	0	0	0	0 0	C	ı	0	0	L	6-13
10/16	at Colts	Р	2	1	1	0.0	0.0	0	0	0	0	0	0	0	0	0	0	0	0	0	0	0 0	C	ı	0	0	L	27-34
10/23	Giants	S	8	5	3	0.0	0.0	0	0	0	0	0	0	0	3	0	0	0	0	0	0	0 0	C	ı	0	0	L	17-23
10/30	Broncos	S	3	0	3	0.0	0.0	0	0	0	0	0	0	0	1	0	0	0	0	0	0	0 0	C	ı	0	0	L	17-21
11/06	Raiders	S	4	3	1	0.0	0.0	0	0	0	0	0	0	0	1	0	0	0	0	0	0	0 0	C		0	0	W	27-20
11/13	at Chiefs	S	3	3	0	0.0	0.0	0	0	0	0	0	0	0	0	0	0	0	0	0	0	0 0	C	ı	0	0	L	17-27
11/27	Ravens	S	3	2	1	0.0	0.0	0	0	0	0	0	0	0	0	0	0	0	0	0	0	0 0	C	ı	0	0	W	28-27
12/04	at Lions	S	3	2	1	0.0	0.0	0	0	0	0	0	0	0	2	0	0	0	0	0	0	0 0	C	ı	0	0	L	14-40
12/11	at Titans	S	3	2	1	0.0	0.0	1	0	0	0	0	0	0	1	0	0	0	0	0	0	0 0	C	ı	0	0	W	36-22
12/18	Cowboys	S	2	1	1	0.0	0.0	0	0	0	0	0	0	0	1	0	0	0	0	0	0	0 0	C		0	0	W	40-34+
12/22	at Jets	S	1	1	0	0.0	0.0	0	0	0	0	0	0	0	2	0	0	0	0	0	0	0 0	C		0	0	W	19-3
01/01	at Texans	S	4	2	2	0.0	0.0	0	0	0	0	0	0	0	0	0	0	0	0	0	0	0 0	C		0	0	W	31-3
2022 TC	TALS	16-11	45	29	16	0.0	0.0	2	1	0	0	0	0	0	15	0	0	0	0	0	0	0 0	0		0	0	8-8	

+ - Overtime

Solo Tackles

2021 GAME-BY-GAME REGULAR-SEASON STATISTICS (RAMS)

						TΑ	CKLES	S			IN	TERC	PΤΙ	ONS	;	(0. Fl	JMB	3		S	T			MIS	C		
DATE	OPPONENT	P/S	TK	S	Α	SK	YDS	TFL	YDS	QBH	NO	YDS	LG	TD	PD	FF	FR	TD	YDS	TK	S	A F	FF	R	S	Α	W/L	SCORE
09/12	Bears	S	7	5	2	0.0	0.0	0	0	0	0	0	0	0	1	0	0	0	0	0	0	0	0	0	0	0	W	34-14
09/19	at Colts	S	7	7	0	0.0	0.0	0	0	0	0	0	0	0	1	0	0	0	0	0	0	0	0	0	0	0	W	27-24
09/26	Buccaneers	S	6	5	1	0.0	0.0	0	0	0	0	0	0	0	0	0	0	0	0	0	0	0	0	0	0	0	W	34-24
10/03	Cardinals	S	5	4	1	0.0	0.0	0	0	0	0	0	0	0	0	0	0	0	0	0	0	0	0	0	0	0	L	20-37
10/07	at Seahawks	S	4	3	1	0.0	0.0	0	0	0	0	0	0	0	0	0	0	0	0	0	0	0	0	0	0	0	W	26-17
10/17	at Giants											DID N	TO	PLA	Υ												W	38-11
10/24	Lions											RESE	RVE	/NF	IN												W	28-19
10/31	at Texans											NOT 0	ΝR	OSTI	ER												W	38-22
11/07	Titans											NOT 0	ΝR	OSTI	ER												L	16-28
11/15	at 49ers											NOT 0	ΝR	0STI	ER												L	10-31
11/28	at Packers	S	7	7	0	0.0	0.0	0	0	0	0	0	0	0	1	0	0	0	0	0	0	0	0	0	0	0	L	28-36
12/05	Jaguars	S	4	4	0	0.0	0.0	1	2	0	0	0	0	0	1	0	0	0	0	0	0	0	0	0	0	0	W	37-7
12/13	at Cardinals	S	6	6	0	0.0	0.0	1	2	0	0	0	0	0	3	0	0	0	0	0	0	0	0	0	0	0	W	30-23
12/21	Seahawks	S	4	3	1	0.0	0.0	0	0	0	0	0	0	0	0	0	0	0	0	0	0	0	0	0	0	0	W	20-10
12/26	at Vikings	S	4	3	1	0.0	0.0	1	0	0	0	0	0	0	1	0	0	0	0	0	0	0	0	0	0	0	W	30-23
01/02	at Ravens	S	6	4	2	0.0	0.0	0	0	0	0	0	0	0	1	0	1	0	0	0	0	0	0	0	0	0	W	20-19
01/09	49ers	S	6	4	2	0.0	0.0	0	0	0	0	0	0	0	0	0	0	0	0	0	0	0	0	0	0	0	L	24-27+
2021 TO	TALS	12-12	66	55	11	0.0	0.0	3	4	0	0	0	0	0	9	0	1	0	0	0	0	0	0	0	0	0	12-5	

^{+ -} Overtime


2021 GAME-BY-GAME POSTSEASON STATISTICS (RAMS)

																		•										
						TΑ	CKLE	S			IN	TERC	EPT	IONS	S		0. F	UME	3		S	T			MIS	С		
DATE	OPPONENT	P/S	TK	S	Α	SK	YDS	TFL	YDS	QBH	NO	YDS	LG	TD	PD	FF	FR	TD	YDS	TK	S	A F	FF	R	S	Α	W/L	SCORE
01/17	Cardinals	S	5	3	2	0.0	0.0	0	0	0	0	0	0	0	0	0	0	0	0	0	0	0	0	0	0	0	W	34-11
01/23	at Buccaneers	S	7	5	2	0.0	0.0	1	2	0	0	0	0	0	1	0	0	0	0	0	0	0	0	0	0	0	W	30-27
01/30	49ers	S	4	2	2	0.0	0.0	0	0	0	0	0	0	0	1	0	0	0	0	0	0	0	0	0	0	0	W	20-17
02/13	at Bengals	S	8	3	5	0.0	0.0	0	0	0	0	0	0	0	1	0	0	0	0	0	0	0	0	0	0	0	W	23-20
2021 TO	TALS	4-4	24	13	11	0.0	0.0	1	2	0	0	0	0	0	3	0	0	0	0	0	0 (0	0	0	0	0	4-0	



ANDREW WINGARD | 42

POSITION: SAFETY HT: 6-0 WT: 200 DOB: 12-5-1996 **COLLEGE: WYOMING** HOMETOWN: ARVADA, COLO. ACQ: FA-'19



KEY TRANSACTIONS

Originally signed by Jacksonville as an undrafted rookie on 5/10/19

EXP: 4th YEAR

2022 (Jaguars)

- 1/1 at HOU: Saw action on defense and special teams and recorded two solo tackles and one special teams tackle
- 12/22 at NYJ: Saw action on offense and special teams and recorded one solo tackle, including one tackle for loss
- 12/18 vs. DAL: Saw action on 21 special teams snaps and recorded one special teams tackle
 12/11 at TEN: Started at safety and recorded seven tackles (six solo), including one tackle for loss, one QB hit, and one interception
- 12/4 at DET: Started at safety and recorded a season-high nine tackles (7 solo)
- 11/27 vs. BAL: Started at safety and saw action on special teams... Recorded two tackles (one solo), one forced fumble, and one special
- 11/13 at K.C.: Saw action on 17 special teams snaps and recorded one special teams tackle
 11/6 vs. L.V.: Saw action at safety and on special teams... Replaced S Rayshawn Jenkins after he left the game with a head injury... Récorded one solo tackle and oné special teams tackle
- 10/30 vs. DEN: Saw action on defense and on 20 special teams snaps and recorded one special teams tackle 10/23 vs. NYG: Saw action on 13 special teams snaps and recorded one special teams tackle 10/16 at IND: Saw action on defense and special teams

- 10/9 vs. HOU: Saw action on 15 special teams snaps and recorded one special teams tackle 10/2 at PHI: Saw action on 16 special teams snaps and recorded two special teams tackles
- 9/25 at LAC: Saw action on 16 special teams snaps
- 9/18 vs. IND: Saw action on 16 special teams snaps
- 9/11 at WAS: Saw action on special teams

2021 (Jaguars)

- Finished the season with 86 total tackles (56 solo), 1.0 sack and one interception in 15 games played (15 starts)
- 10/17 vs. MIA: Started at safety and totaled seven tackles (five solo), including one tackle for loss
- 9/26 vs. ARI: Started at safety and recorded seven total tackles (four solo), one interception and one pass defensed... Recorded the third
- INT of his career when he intercepted QB Kyler Murray and returned it 22 yards in the third quarter 9/19 vs. DEN: Started at safety and tallied a team-high eight tackles, including his second career sack

2020 (Jaguars)

- Saw action in 13 games, starting four... Tallied 42 tackles (30), five passes defensed, two INTs and one fumble recovery... Also made eight stops on special teams
- 9/13 vs. IND: Saw action at free safety, recording his first career INT in the fourth quarter, and on special teams, leading the team with two special teams stops
- 9/20 at TEN: Started at free safety and posted a career-high nine tackles (seven solo)
- 11/29 vs. CLE: Started at safety and tallied three tackles (one solo), one pass defensed and his first-career fumble recovery, which he returned for 17 yards

2019 (Jaguars)

- Apppeared in all 16 games, making two starts, while compiling 19 tackles (14 solo), 1.0 sack and one forced fumble... Led the team with 11
- special teams tackles
 9/8 vs. K.C.: Made his NFL debut, seeing action at safety and on special teams and totaled one solo tackle and two special teams tackles
 12/1 vs. T.B.: Made his first career start at strong safety, recording six tackles (five solo), including a strip-sack, marking the first sack of his career

COLLEGE

- Finished second in Wyoming school history with 454 tackles while adding 18 passes defensed, 10 INTs and five forced fumbles
 Recorded 87 tackles (46 solo), three passes defensed and two INTs as a senior in 2018, earning First-Team All-Mountain West honors
 Named First-Team All-Mountain West as a junior in 2017 after totaling 114 tackles and a career-high five INTs
 Recorded 131 total tackles in 2016, which ranked fourth in the FBS and first in the Mountain West
 Played in all 12 games (11 starts) as a freshman in 2015 and registered 122 total tackles
 His 6.9 solo tackles per game ranked No. 1 in the Mountain West and No. 4 in the NCAA

PERSONAL

- Attended Ralston Valley (Arvada, Colo.) High School and rushed for 1,653 yards on 190 carries in his senior season
 Earned first-team all-state honors after totaling 2,702 all-purpose yards
- Father, Dan, was a punter at the University of Nebraska
- Avid skier and golfer



				ANDR	REW V	VING	ARD'S	S NFL	REGL	JLAR S	SEASO	N DE	FENSI	VE S	TAT	STIC	S										
							TAC	KLES				ΙN	TERC	EPT	IONS	3		0. F	UME	3			ST			MIS	SC
DATE	TEAM	GP	GS	TK	S	Α	TFL	YDS	SK	YDS	QBH	ИО	YDS	LG	TD	PD	FF	FR	TD	YDS	ΤK	S	Α	FF	FR	S	Α
2019	Jaguars	16	2	19	14	5	0	0	1.0	3.0	2	0	0	0	0	0	1	0	0	0	11	8	3	0	0	0	0
2020	Jaguars	13	4	42	30	12	3	8	0.0	0.0	0	2	31	19	0	5	0	1	0	17	8	5	3	0	0	0	0
2021	Jaguars	15	15	86	56	30	2	2	1.0	1.0	1	1	23	23	0	1	0	0	0	0	2	1	1	0	0	0	0
2022	Jaguars	16	3	22	18	4	2	1	0.0	0.0	1	1	13	13	0	1	1	0	0	0	14	8	6	0	0	0	0
NFL TO	TALS	60	24	169	118	51	7	11	2.0	4.0	4	4	67	23	0	7	2	1	0	17	35	22	13	0	0	0	0

SINGLE-GAME HIGHS: DEFENSIVE

Total Tackles	9 at Detroit Lions, Dec 04, 2022 9 vs. Houston Texans, Dec 19, 2021 2 more at 9.	Tackles For Loss	3 at Indianapolis Colts, Jan 03, 2021 1 at Tennessee Titans, Dec 11, 2022 2 more at 1.
Solo Tackles	7 at Detroit Lions, Dec 04, 2022 7 at Tennessee Titans, Sep 20, 2020	Interceptions	1 at Tennessee Titans, Dec 11, 2022 1 vs. Arizona Cardinals, Sep 26, 2021
Sacks	1.0 vs. Denver Broncos, Sep 19, 2021		2 more at 1.
Dancas Dafanas d	1.0 vs. Tampa Bay Buccaneers, Dec 01, 2019	Interception Return Yards	23 vs. Arizona Cardinals, Sep 26, 2021
Passes Defensed	1 at Tennessee Titans, Dec 11, 2022		19 at Indianapolis Colts, Jan 03, 2021
	1 vs. Arizona Cardinals, Sep 26, 2021 5 more at 1.	Special Teams Tackles	3 at Atlanta Falcons, Dec 22, 2019 2 vs. Las Vegas Raiders, Nov 06, 2022
Forced Fumbles	1 vs. Baltimore Ravens, Nov 27, 2022		5 more at 2.
	1 vs. Tampa Bay Buccaneers, Dec 01, 2019	Longest Opponent's Fumble Retu	ırn 17 vs. Cleveland Browns, Nov 29, 2020
Fumble Recoveries	1 vs. Cleveland Browns, Nov 29, 2020		

2022 GAME-BY-GAME REGULAR-SEASON STATISTICS (JAGUARS)

						TA	CKLE	S			IN	TERC	EPT	ONS			0. Fl	JMB	}			ST			MIS	C		
DATE	OPPONENT	P/S	TK	S	Α	SK	YDS	TFL	YDS	QBH	NO	YDS	LG	TD	PD	FF	FR	TD	YDS	TK	S	Α	FF	FR	S	Α	W/L	SCORE
09/11	at Commanders	Р	0	0	0	0.0	0.0	0	0	0	0	0	0	0	0	0	0	0	0	1	1	0	0	0	0	0	L	22-28
09/18	Colts	Р	0	0	0	0.0	0.0	0	0	0	0	0	0	0	0	0	0	0	0	2	1	1	0	0	0	0	W	24-0
09/25	at Chargers	Р	0	0	0	0.0	0.0	0	0	0	0	0	0	0	0	0	0	0	0	0	0	0	0	0	0	0	W	38-10
10/02	at Eagles	Р	0	0	0	0.0	0.0	0	0	0	0	0	0	0	0	0	0	0	0	2	2	0	0	0	0	0	L	21-29
10/09	Texans	Р	0	0	0	0.0	0.0	0	0	0	0	0	0	0	0	0	0	0	0	1	1	0	0	0	0	0	L	6-13
10/16	at Colts	Р	0	0	0	0.0	0.0	0	0	0	0	0	0	0	0	0	0	0	0	0	0	0	0	0	0	0	L	27-34
10/23	Giants	Р	0	0	0	0.0	0.0	0	0	0	0	0	0	0	0	0	0	0	0	1	0	1	0	0	0	0	L	17-23
10/30	Broncos	Р	0	0	0	0.0	0.0	0	0	0	0	0	0	0	0	0	0	0	0	1	0	1	0	0	0	0	L	17-21
11/06	Raiders	Р	1	1	0	0.0	0.0	0	0	0	0	0	0	0	0	0	0	0	0	2	1	1	0	0	0	0	W	27-20
11/13	at Chiefs	Р	0	0	0	0.0	0.0	0	0	0	0	0	0	0	0	0	0	0	0	1	0	1	0	0	0	0	L	17-27
11/27	Ravens	S	2	1	1	0.0	0.0	0	0	0	0	0	0	0	0	1	0	0	0	1	0	1	0	0	0	0	W	28-27
12/04	at Lions	S	9	7	2	0.0	0.0	0	0	0	0	0	0	0	0	0	0	0	0	0	0	0	0	0	0	0	L	14-40
12/11	at Titans	S	7	6	1	0.0	0.0	1	1	1	1	13	13	0	1	0	0	0	0	0	0	0	0	0	0	0	W	36-22
12/18	Cowboys	Р	0	0	0	0.0	0.0	0	0	0	0	0	0	0	0	0	0	0	0	1	1	0	0	0	0	0	W	40-34+
12/22	at Jets	Р	1	1	0	0.0	0.0	1	0	0	0	0	0	0	0	0	0	0	0	0	0	0	0	0	0	0	W	19-3
01/01	at Texans	Р	2	2	0	0.0	0.0	0	0	0	0	0	0	0	0	0	0	0	0	1	1	0	0	0	0	0	W	31-3
2022 TO	TALS	16-3	22	18	4	0.0	0.0	2	1	1	1	13	13	0	1	1	0	0	0	14	8	6	0	0	0	0	8-8	

^{+ -} Overtime

2021 GAME-BY-GAME REGULAR-SEASON STATISTICS (JAGUARS)

						TΑ	CKLES	S			IN	TERC	ΕPΤ	IONS	5		0. F	UMB	3			ST			MIS	C		
DATE	OPPONENT	P/S	TK	S	A	SK	YDS	TFL	YDS	QBH	NO	YDS	LG	TD	PD	FF	FR	TD	YDS	TK	S	Α	FF	FR	S	Α	W/L	SCORE
09/12	at Texans	S	5	4	1	0.0	0.0	0	0	0	0	0	0	0	0	0	0	0	0	1	0	1	0	0	0	0	L	21-37
09/19	Broncos	S	8	5	3	1.0	1.0	1	1	1	0	0	0	0	0	0	0	0	0	0	0	0	0	0	0	0	L	13-23
09/26	Cardinals	S	7	4	3	0.0	0.0	0	0	0	1	23	23	0	1	0	0	0	0	0	0	0	0	0	0	0	L	19-31
09/30	at Bengals	S	6	4	2	0.0	0.0	0	0	0	0	0	0	0	0	0	0	0	0	1	1	0	0	0	0	0	L	21-24
10/10	Titans	S	5	5	0	0.0	0.0	0	0	0	0	0	0	0	0	0	0	0	0	0	0	0	0	0	0	0	L	19-37
10/17	Dolphins	S	7	5	2	0.0	0.0	1	1	0	0	0	0	0	0	0	0	0	0	0	0	0	0	0	0	0	W	23-20
10/31	at Seahawks	S	2	0	2	0.0	0.0	0	0	0	0	0	0	0	0	0	0	0	0	0	0	0	0	0	0	0	L	7-31
11/07	Bills	S	2	2	0	0.0	0.0	0	0	0	0	0	0	0	0	0	0	0	0	0	0	0	0	0	0	0	W	9-6
11/14	at Colts	S	3	2	1	0.0	0.0	0	0	0	0	0	0	0	0	0	0	0	0	0	0	0	0	0	0	0	L	17-23
11/21	49ers	S	7	4	3	0.0	0.0	0	0	0	0	0	0	0	0	0	0	0	0	0	0	0	0	0	0	0	L	10-30
11/28	Falcons	S	5	5	0	0.0	0.0	0	0	0	0	0	0	0	0	0	0	0	0	0	0	0	0	0	0	0	L	14-21
12/05	at Rams	S	8	3	5	0.0	0.0	0	0	0	0	0	0	0	0	0	0	0	0	0	0	0	0	0	0	0	L	7-37
12/12	at Titans	S	8	5	3	0.0	0.0	0	0	0	0	0	0	0	0	0	0	0	0	0	0	0	0	0	0	0	L	0-20
12/19	Texans	S	9	5	4	0.0	0.0	0	0	0	0	0	0	0	0	0	0	0	0	0	0	0	0	0	0	0	L	16-30
12/26	at Jets	S	4	3	1	0.0	0.0	0	0	0	0	0	0	0	0	0	0	0	0	0	0	0	0	0	0	0	L	21-26
01/02	at Patriots										R	ESER\	/E/C	OVI	D-19	7								·			L	10-50
01/09	Colts										R	ESER\	/E/C	OVI	D-19	7											W	26-11
2021 TO	TALS	15-15	86	56	30	1.0	1.0	2	2	1	1	23	23	0	1	0	0	0	0	2	1	1	0	0	0	0	3-14	



DEFENSIVE STATS

POS.	PLAYER	TKL.	AST.	TOTAL	TFL	SACKS/YDS.	PR	FR	FF	INT./YDS.	PD
LB	Foyesade Oluokun	118	53	171	11	1.0/8.0	8	2	2	0/0	4
LB	Devin Lloyd	58	54	112	0	0.0/0.0	2	2	0	3/42	8
S	Rayshawn Jenkins	67	38	105	3	0.0/0.0	1	0	2	3/64	11
СВ	Tyson Campbell	52	13	65	2	0.0/0.0	0	2	1	2/3	14
S	Andre Cisco	45	20	65	1	1.0/8.0	1	0	0	3/68	9
OLB	Josh Allen	32	20	52	10	6.0/40.0	20	1	3	0/0	2
DT	DaVon Hamilton	24	26	50	5	2.5/7.0	6	1	1	0/0	1
CB	Darious Williams	29	16	45	2	0.0/0.0	0	0	0	0/0	15
OLB	Travon Walker	22	23	45	4	3.5/23.0	9	0	1	1/9	2
DL	Roy Robertson-Harris	26	17	43	6	2.0/16.0	9	0	0	0/0	4
CB	Tre Herndon	26	6	32	1	0.0/0.0	0	1	1	0/0	5
LB	Chad Muma	17	14	31	2	1.5/2.0	3	0	0	0/0	1
CB	Shaquill Griffin	23	6	29	3	0.0/0.0	0	0	0	0/0	4
OLB	Arden Key	15	9	24	5	4.5/30.5	12	1	0	0/0	2
S	Andrew Wingard	18	4	22	2	0.0/0.0	1	0	1	1/13	1
DL	Dawuane Smoot	14	8	22	6	5.0/34.5	12	1	1	0/0	2
DL	Folorunso Fatukasi	13	9	22	2	1.5/5.5	3	0	0	0/0	3
DL	Adam Gotsis	7	8	15	3	1.5/5.5	8	0	0	0/0	2
DL	Corey Peters	7	6	13	3	0.0/0.0	1	0	0	0/0	0
OLB	K'Lavon Chaisson	5	3	8	1	1.0/9.0	2	0	0	0/0	0
CB	Gregory Junior	5	1	6	0	0.0/0.0	0	0	0	0/0	0
CB	Montaric Brown	4	1	5	0	0.0/0.0	0	0	0	0/0	0
LB	Shaquille Quarterman	3	1	4	0	0.0/0.0	0	0	1	0/0	0
CB	Tevaughn Campbell	3	0	3	0	0.0/0.0	0	0	0	0/0	0
CB	Chris Claybrooks	3	0	3	0	0.0/0.0	0	0	0	0/0	0
S	Daniel Thomas	2	1	3	0	0.0/0.0	0	0	0	0/0	0
OLB	De'Shaan Dixon	0	1	1	0	0.0/0.0	0	0	0	0/0	0
DL	Jeremiah Ledbetter	0	0	0	0	0.0/0.0	1	0	0	0/0	0
	JAGUARS TOTALS	638	358	996	72	31.0/189.0	99	11	14	13/199	90
	OPP. TOTALS	655	322	977	77	26.0/169.0	60	12	12	9/60	61

	ZUZZ JAUUANS SI L	CIAL IL	AIII	
POS.	PLAYER	TKL.	AST.	COMB.
LB	Johnson, Caleb	9	6	15
S	Wingard, Andrew	8	6	14
LB	Quarterman, Shaquille	4	7	11
CB	Claybrooks, Chris	6	3	9
LB	Muma, Chad	5	4	9
S	Thomas, Daniel	3	2	5
S	Jenkins, Rayshawn	2	2	4
LB	Summers, Ty	2	2	4
LS	Matiscik, Ross	1	3	4
S	Cisco, Andre	3	0	3
WR	Jones, Tim	1	2	3
CB	Herndon, Tre	0	2	2
OLB	Chaisson, K'Lavon	1	0	1
TE	Farrell, Luke	1	0	1
DL	Gotsis, Adam	1	0	1
CB	Brown, Montaric	0	1	1
RB	Hasty, JaMycal	0	1	1
	TOTALS	47	<i>l</i> .1	88

				DEFENSIVE STATS BY R	ANK				
SACKS		INTERCEPTION	NS .	TACKLES FOR LOS	S	PASSES DEFENSE	D	PRESSURES	
PLAYER	NO.	PLAYER	NO.	PLAYER	NO.	PLAYER	NO.	PLAYER	NO.
J. Allen	6.0	A. Cisco	3	F. Oluokun	11	D. Williams	15	J. Allen	20
D. Smoot	5.0	R. Jenkins	3	J. Allen	10	T. Campbell	14	A. Key	12
A. Key	4.5	D. Lloyd	3	R. Robertson-Harris	6	R. Jenkins	11	D. Smoot	12
T. Walker	3.5	T. Campbell	2	D. Smoot	6	A. Cisco	9	R. Robertson-Harris	9
D. Hamilton	2.5	T. Walker	1	D. Hamilton	5	D. Lloyd	8	T. Walker	9
R. Robertson-Harris	2.0	A. Wingard	1	A. Key	5	T. Herndon	5	A. Gotsis	8
F. Fatukasi	1.5			T. Walker	4	S. Griffin	4	F. Oluokun	8
A. Gotsis	1.5			A. Gotsis	3	F. Oluokun	4	D. Hamilton	6
C. Muma	1.5			S. Griffin	3	R. Robertson-Harris	4	F. Fatukasi	3
K. Chaisson	1.0			R. Jenkins	3	F. Fatukasi	3	C. Muma	3
A. Cisco	1.0			C. Peters	3	J. Allen	2	K. Chaisson	2
F. Oluokun	1.0			T. Campbell	2	A. Gotsis	2	D. Lloyd	2
				F. Fatukasi	2	A. Key	2	A. Cisco	1
				C. Muma	2	D. Smoot	2	R. Jenkins	1
				D. Williams	2	T. Walker	2	J. Ledbetter	1
				A. Wingard	2	D. Hamilton	1	C. Peters	1
				K. Chaisson	1	C. Muma	1	A. Wingard	1
				A. Cisco	1	A. Wingard	1	_	
				T. Herndon	1				

BIG PLAYS

			RUSHE	S			RE	CEPTIONS			RETURNS	5	
DATE	OPPONENT	GAIN	PLAYER	QTR	DR RESULT	GAIN	PLAYER	QTR	DR RESULT	GAIN	PLAYER	QTR	DR RESULT
09/11	at Washington	22	James Robinson	1	FG	25	Christian Kirk	1	FG				
•	3	12	Travis Etienne Jr.	2	Downs	23	Travis Etienne Jr.	2	Downs				
		11t	James Robinson	4	TD	49	Christian Kirk	3	TD				
		27	Travis Etienne Jr.	4	Punt								
09/18	Indianapolis	37t	James Robinson	2	TD	26	Christian Kirk	2	TD				
						21	Christian Kirk	3	TD				
09/25	at L.A. Chargers	20	James Robinson	1	Downs	35	Christian Kirk	2	FG				
		13	James Robinson	1	FG								
		50t	James Robinson	3	TD	0,			TD	F0:			INIT
10/02	at Philadelphia	11	Travis Etienne Jr.	4	Fumble	24	Jamal Agnew	1'	TD TD	59t	Andre Cisco (INT)	1	INT
						26 45	Dan Arnold Christian Kirk	4	TD				
10/09	Houston	18	Travis Etienne Jr.	1'	Punt	20	Travis Etienne Jr.	1	FG				
10/09	Houston	30	Travis Etienne Jr.	1'	Punt	37	Marvin Jones Jr.	2	Downs				
		12	Trevor Lawrence	4	Downs	25	Evan Engram	2'	FG				
			Trevor Lawrence		5011115	20	Dan Arnold	2'	FG				
						28	Evan Engram	3	INT				
						20	Marvin Jones Jr.	3	Downs				
10/16	at Indianapolis	48	Travis Etienne Jr.	1	Punt	22	Travis Etienne Jr.	1	TD				
		14	James Robinson	1'	TD	20	Tim Jones	3	TD				
		19	Jamal Agnew	1'	TD								
		61t	JaMycal Hasty	2	TD								
		27	Travis Etienne Jr.	3	TD								
		11	James Robinson	3	Downs								
		13	Trevor Lawrence	4	TD								
10/23	N.Y. Giants	14	Zay Jones	1	TD	24	Dan Arnold	1	TD				
		15	Travis Etienne Jr.	1	FG	28	Evan Engram	1	FG				
		12	Travis Etienne Jr.	2	Fumble	34	Christian Kirk	2	Fumble				
		49	Travis Etienne Jr.	3	TD	20	Zay Jones	4	Downs				
						28	Marvin Jones Jr.	4	Game				
10/30	Denver	15	Travis Etienne Jr.	1	TD	22t	Evan Engram	1	TD				
		12	Travis Etienne Jr.	2	INT	25	Christian Kirk	4	TD				
		49	Travis Etienne Jr.	2	FG								
		12	JaMycal Hasty	3	Punt								
/		11	Travis Etienne Jr.	4	TD	00			FIII			_	TD
11/06	Las Vegas	16	Trevor Lawrence	2'	TD	23	Christian Kirk	1 2	Fumble	52	Jamal Agnew (KR)	3	TD
		13 24	Travis Etienne Jr.		TD FG	22	Zay Jones	2	TD				
		16	Trevor Lawrence	2 4'	Miss FG								
		18	Travis Etienne Jr. Travis Etienne Jr.	4	Miss FG								
11/13	at Kansas City	18	Trevor Lawrence	2	TD	24	Christian Kirk	1	Punt	33	Jamal Agnew (KR)	1	Punt
11/13	at Naiisas City	10	Travis Etienne Jr.	3	FG	24	Travis Etienne Jr.	2	Miss FG	39	Jamal Agnew (KR)	2	TD
		.0	Travis Ederine 51.	"	'0	33	Marvin Jones Jr.	2	TD	0,	Jamat Agriew (KK)	-	"
11/27	Baltimore	13	JaMycal Hasty	2	TD	24	Zay Jones	1	Downs				
, _,	Datamore		Jul 1, cut 11abty			28t	JaMycal Hasty	2	TD				
						24	JaMycal Hasty	2	FG				
						27	Zay Jones	4	TD				
						29	Zay Jones	4	TD				
12/04	at Detroit	13	Travis Etienne Jr.	1	Fumble	37	Christian Kirk	1	FG				
		10	Trevor Lawrence	2	FG	25	Christian Kirk	2	FG				
		12	Trevor Lawrence	3	TD	20	Christian Kirk	3	TD				
12/11	at Tennessee	10	JaMycal Hasty	3	TD	25	Evan Engram	2	FG	31	Jamal Agnew (KR)	3	TD
						23	Christian Kirk	2'	TD				
						20t	Zay Jones	2'	TD				
						21	Evan Engram	3,	TD				
						21t	Evan Engram	3'	TD				
						22	Marvin Jones Jr.	3	Downs				
						21	Chris Manhertz	4	Punt			-	
12/18	Dallas	11	Travis Etienne Jr.	1	Fumble	30	Christian Kirk	3	FG	52t	Rayshawn Jenkins (INT)	5	INT
		18	Jamal Agnew	2	TD	59t	Zay Jones	3	TD				
		15	Travis Etienne Jr.	2	Half	27	Christian Kirk	4	TD				
		10	Travis Etienne Jr.	3	TD								
		30 16	Jamal Agnew Travis Etienne Jr.	4'	TD TD								
		13	JaMycal Hasty	4'	TD								
		11	Trevor Lawrence	4	Fumble								
12/22	at N.Y. Jets	19	Travis Etienne Jr.	1	FG	22	Evan Engram	1	FG				
12/22	at 14.1. Jets	13	Trevor Lawrence	1	TD	36	Evan Engram Evan Engram	2	FG				
		15	Trevor Lawrence	2	FG	22	Travis Etienne Jr.	2	Miss FG				
			Lawrence			23	Evan Engram	3	FG				
01/01	at Houston	27	Travis Etienne Jr.	1	Punt	30	Travis Etienne Jr.	2	Half				
, • 1	31.10031011	62t	Travis Etienne Jr.	2	TD	"	Eucline JI.	-					
		11	JaMycal Hasty	2	Half								
		13	Evan Engram	3	INT								
Saturdav. Jan.	7 I Tennessee			-				-		-			

^{&#}x27; - result within the same drive



BIG YARDAGE GAMES

			2022 REGULAR SEASO	N BIG YARDAGE G	AMES		
			100-YARD PAS		7AIAL-9		
DATE	OPPONENT	PLAYER	REC.	YDS.	AVG.	LG	TD
9/11	at Commanders	Christian Kirk	6	117	19.5	49	0
10/9	vs. Texans	Marvin Jones Jr.	7	104	14.9	37	0
11/13	at Chiefs	Christian Kirk	9	105	11.7	24	2
11/27	vs. Ravens	Zay Jones	11	145	13.2	29	0
12/4	at Lions	Christian Kirk	6	104	17.3	37	0
12/11	at Titans	Evan Engram	11	162	14.7	25	2
12/18	vs. Cowboys	Zay Jones	6	109	18.2	59T	3
12/22	at Jets	Evan Engram	7	113	16.1	36	0
		3	100-YARD	RUSHERS			
DATE	OPPONENT	PLAYER	ATT.	YDS.	AVG.	LG	TD
9/25	at Chargers	James Robinson	17	100	5.9	50T	1
10/23	vs. Giants	Travis Etienne Jr.	14	114	8.1	49	1
10/30	vs. Broncos	Travis Etienne Jr.	24	156	6.5	49	1
11/6	vs. Raiders	Travis Etienne Jr.	28	109	3.9	18	2
12/18	vs. Cowboys	Travis Etienne Jr.	19	103	5.4	16	0
1/1	at Texans	Travis Etienne Jr.	9	108	12.0	62T	1
			300-YARD	PASSERS			
DATE	OPPONENT	PLAYER	ATT.	YDS.	COMP.	LG	TD
10/23	vs. Giants	Trevor Lawrence	43	310	22	34	0
11/27	vs. Ravens	Trevor Lawrence	37	321	29	29	3
12/11	at Titans	Trevor Lawrence	42	368	30	25	3
12/18	vs. Cowboys	Trevor Lawrence	42	318	27	59T	4
			2022 OPPONENTS B		1ES		
		B1 43/EB		SS RECEIVERS			
DATE	OPPONENT	PLAYER	REC.	YDS.	AVG.	LG	TD
10/16	at Colts	Michael Pittman Jr.	13	134	10.3	20	0
11/6	vs. Raiders	Davante Adams	10	146	14.6	38T	2
12/4	at Lions	Amon-Ra St. Brown	11	114	10.4	15	2
12/18	vs. Cowboys	CeeDee Lamb	7	126	18.0	39	0
DATE	OPPONENT	PLAYER		RUSHERS	41/0		TD
			ATT. 27	YDS. 134	AVG. 5.0	LG 35	TD
10/2	at Eagles	Miles Sanders	24	110	4.6	20	0
10/23 10/23	vs. Giants	Saquon Barkley	11	107	4.6 9.7	24	1
	vs. Giants	Daniel Jones	17	107	7.7 7.1	50	1
12/11	at Titans	Derrick Henry	***	PASSERS	7.1	JU	· · · · · · · · · · · · · · · · · · ·
DATE	OPPONENT	PLAYER	ATT.	YDS.	COMP.	LG	TD
9/11	at Commanders	Carson Wentz	41	313	27	49T	4
10/16	at Collinations	Matt Ryan	58	389	42	32T	3
11/13	at Chiefs	Patrick Mahomes	35	331	26	46	4
11/13			41	340	31	40	2
12/4	at Lions	Jared Goff	41	340	31	41	۷

TAKEAWAY/GIVEAWAY CHART

		FOF	RCED TURNOV	ERS		TURN	OVERS CONV	ERTED		OUTCOME
DATE	OPPONENT	FUM	INTS	TOTAL	TD	FG	PTS.	PTS. PCT.	TD PCT.	NET DIFF.
00/11	Jacksonville	1	2	3	1	1	10	66.7	50.0	+2
09/11	at Washington	0	1	1	0	0	0	0.0	0.0	-2
09/18	Jacksonville	0	3	3	1	0	7	33.3	100.0	+3
09/18	Indianapolis	0	0	0	0	0	0	0.0	0.0	-3
09/25	Jacksonville	1	1	2	1	1	10	100.0	50.0	+2
09/25	at L.A. Chargers	0	0	0	0	0	0	0.0	0.0	-2
10/02	Jacksonville	0	1	1	1	0	6	100.0	100.0	-4
10/02	at Philadelphia	4	1	5	3	1	22	80.0	75.0	+4
10/09	Jacksonville	0	0	0	0	0	0	0.0	0.0	-2
10/07	Houston	0	2	2	0	0	0	0.0	0.0	+2
10/16	Jacksonville	0	0	0	0	0	0	0.0	0.0	-1
10/16	at Indianapolis	1	0	1	0	0	0	0.0	0.0	+1
10/23	Jacksonville	0	0	0	0	0	0	0.0	0.0	-1
10/23	N.Y. Giants	1	0	1	0	1	3	100.0	0.0	+1
10/30	Jacksonville	0	1	1	1	0	7	100.0	100.0	-1
10/30	Denver	0	2	2	0	0	0	0.0	0.0	+1
11/06	Jacksonville	1	0	1	0	0	0	0.0	0.0	0
11/06	Las Vegas	1	0	1	1	0	7	100.0	100.0	0
11/13	Jacksonville	2	1	3	1	0	7	33.3	100.0	+3
11/13	at Kansas City	0	0	0	0	0	0	0.0	0.0	-3
11/00	Jacksonville	2	0	2	1	1	10	100.0	50.0	+1
11/27	Baltimore	1	0	1	1	0	7	100.0	100.0	-1
12/04	Jacksonville	0	0	0	0	0	0	0.0	0.0	-1
12/04	at Detroit	1	0	1	1	0	7	100.0	100.0	+1
12/11	Jacksonville	3	1	4	2	2	20	100.0	50.0	+4
12/11	at Tennessee	0	0	0	0	0	0	0.0	0.0	-4
12/18	Jacksonville	0	2	2	2	0	13	100.0	100.0	-1
12/18	Dallas	2	1	3	1	1	10	66.7	50.0	+1
12/22	Jacksonville	1	1	2	0	1	3	50.0	0.0	+1
12/22	at N.Y. Jets	1	0	1	0	1	3	100.0	0.0	-1
01 /01	Jacksonville	1	0	1	1	0	6	100.0	100.0	-1
01/01	at Houston	0	2	2	0	0	0	0.0	0.0	+1
Saturday, Jan. 7 I 8:15 p.m.	Tennessee									
	JAGUARS OPPONENTS	12 12	13 9	25 21	12 7	6 4	99 59	72.0 52.4	66.7 63.6	+4 -4

RED ZONE EFFICIENCY

								JAGI	JARS									
		Num				Miss			Blk/					Drive End	s		Score	
Date	Opponent	Drives	TD	PAT	2-Pt.	PAT	FG	FGA	MFG	INT	Fum	Dwns	Half	Game	Pts	TD%	Pct.	Pts/Poss
09/11	at Washington	5	2	1	0	0	1	2	1	0	0	1	0	0	16	40.0	60.0	3.2
09/18	Indianapolis	2	2	2	0	0	0	0	0	0	0	0	0	0	14	100.0	100.0	7.0
09/25	at L.A. Chargers	6	3	2	1	0	3	3	0	0	0	0	0	0	31	50.0	100.0	5.2
10/02	at Philadelphia	3	2	2	0	0	0	0	0	1	0	0	0	0	14	66.7	66.7	4.7
10/09	Houston	3	0	0	0	0	2	2	0	1	0	0	0	0	6	0.0	66.7	2.0
10/16	at Indianapolis	3	3	2	0	0	0	0	0	0	0	0	0	0	20	100.0	100.0	6.7
10/23	N.Y. Giants	5	2	0	1	1	1	1	0	0	1	0	0	1	17	40.0	60.0	3.4
10/30	Denver	3	1	1	0	0	1	1	0	1	0	0	0	0	10	33.3	66.7	3.3
11/06	Las Vegas	4	3	3	0	0	0	0	0	0	0	0	0	1	21	75.0	75.0	5.3
11/13	at Kansas City	3	2	2	0	0	1	1	0	0	0	0	0	0	17	66.7	100.0	5.7
11/27	Baltimore	4	2	1	1	0	2	2	0	0	0	0	0	0	21	50.0	100.0	5.3
12/04	at Detroit	2	1	0	1	0	1	1	0	0	0	0	0	0	11	50.0	100.0	5.5
12/11	at Tennessee	4	2	2	0	0	2	2	0	0	0	0	0	0	20	50.0	100.0	5.0
12/18	Dallas	4	3	3	0	0	1	1	0	0	0	0	0	0	24	75.0	100.0	6.0
12/22	at N.Y. Jets	3	1	1	0	0	2	2	0	0	0	0	0	0	13	33.3	100.0	4.3
01/01	at Houston	2	2	2	0	0	0	0	0	0	0	0	0	0	14	100.0	100.0	7.0
01/07	Tennessee																	
	TOTALS	56	31	24	4	1	17	18	1	3	1	1	0	2	269	55.4	85.7	4.8

								OPPO	NENT									
		Num				Miss			Blk/					Drive End	s		Score	
Date	Opponent	Drives	TD	PAT	2-Pt.	PAT	FG	FGA	MFG	INT	Fum	Dwns	Half	Game	Pts	TD%	Pct.	Pts/Poss
09/11	at Washington	2	2	2	0	0	0	0	0	0	0	0	0	0	14	100.0	100.0	7.0
09/18	Indianapolis	2	0	0	0	0	0	0	0	0	0	2	0	0	0	0.0	0.0	0.0
09/25	at L.A. Chargers	3	1	1	0	0	1	1	0	0	0	1	0	0	10	33.3	66.7	3.3
10/02	at Philadelphia	6	4	2	0	1	1	1	0	0	0	0	0	1	29	66.7	83.3	4.8
10/09	Houston	1	1	1	0	0	0	0	0	0	0	0	0	0	7	100.0	100.0	7.0
10/16	at Indianapolis	4	3	2	0	0	1	1	0	0	0	0	0	0	23	75.0	100.0	5.8
10/23	N.Y. Giants	5	1	1	0	0	3	3	0	0	0	1	0	0	16	20.0	80.0	3.2
10/30	Denver	3	3	3	0	0	0	0	0	0	0	0	0	0	21	100.0	100.0	7.0
11/06	Las Vegas	1	0	0	0	0	1	1	0	0	0	0	0	0	3	0.0	100.0	3.0
11/13	at Kansas City	5	4	3	0	1	0	0	0	0	1	0	0	0	27	80.0	80.0	5.4
11/27	Baltimore	5	2	1	1	0	3	3	0	0	0	0	0	0	24	40.0	100.0	4.8
12/04	at Detroit	4	4	4	0	0	0	0	0	0	0	0	0	0	28	100.0	100.0	7.0
12/11	at Tennessee	3	3	2	1	0	0	0	0	0	0	0	0	0	22	100.0	100.0	7.3
12/18	Dallas	4	3	3	0	0	1	1	0	0	0	0	0	0	24	75.0	100.0	6.0
12/22	at N.Y. Jets	2	0	0	0	0	1	1	0	0	0	1	0	0	3	0.0	50.0	1.5
01/01	at Houston	1	0	0	0	0	0	0	0	0	0	1	0	0	0	0.0	0.0	0.0
01/07	Tennessee																	
	TOTALS	51	31	25	2	2	12	12	0	0	1	6	0	1	251	8.06	84.3	4.9

GOAL TO GO SITUATIONS

								JAGI	JARS									
						Miss			Blk/					Drive End	s		Score	
Date	Opponent	Pos	TD	PAT	2-Pt.	PAT	FG	FGA	MFG	INT	Fum	Dwns	Half	Game	Pts	TD%	Pct.	Pts/Poss
09/11	at Washington	2	1	0	0	0	0	0	0	0	0	1	0	0	6	50.0	50.0	3.0
09/18	Indianapolis	0	0	0	0	0	0	0	0	0	0	0	0	0	0	0.0	0.0	0.0
09/25	at L.A. Chargers	4	2	1	1	0	2	2	0	0	0	0	0	0	21	50.0	100.0	5.3
10/02	at Philadelphia	2	2	2	0	0	0	0	0	0	0	0	0	0	14	100.0	100.0	7.0
10/09	Houston	1	0	0	0	0	1	1	0	0	0	0	0	0	3	0.0	100.0	3.0
10/16	at Indianapolis	3	3	2	0	0	0	0	0	0	0	0	0	0	20	100.0	100.0	6.7
10/23	N.Y. Giants	2	2	0	1	1	0	0	0	0	0	0	0	0	14	100.0	100.0	7.0
10/30	Denver	1	1	1	0	0	0	0	0	0	0	0	0	0	7	100.0	100.0	7.0
11/06	Las Vegas	2	2	2	0	0	0	0	0	0	0	0	0	0	14	100.0	100.0	7.0
11/13	at Kansas City	2	1	1	0	0	1	1	0	0	0	0	0	0	10	50.0	100.0	5.0
11/27	Baltimore	3	2	1	1	0	1	1	0	0	0	0	0	0	18	66.7	100.0	6.0
12/04	at Detroit	1	1	0	1	0	0	0	0	0	0	0	0	0	8	100.0	100.0	8.0
12/11	at Tennessee	1	1	1	0	0	0	0	0	0	0	0	0	0	7	100.0	100.0	7.0
12/18	Dallas	3	3	3	0	0	0	0	0	0	0	0	0	0	21	100.0	100.0	7.0
12/22	at N.Y. Jets	1	1	1	0	0	0	0	0	0	0	0	0	0	7	100.0	100.0	7.0
01/01	at Houston	2	2	2	0	0	0	0	0	0	0	0	0	0	14	100.0	100.0	7.0
01/07	Tennessee	-													-		-	
	TOTALS	30	24	17	4	1	5	5	0	0	0	1	0	0	184	80.0	96.7	6.1

								OPPO	NENT									
						Miss			Blk/				l l	Drive End	s		Score	
Date	Opponent	Pos	TD	PAT	2-Pt.	PAT	FG	FGA	MFG	INT	Fum	Dwns	Half	Game	Pts	TD%	Pct.	Pts/Poss
09/11	at Washington	1	1	1	0	0	0	0	0	0	0	0	0	0	7	100.0	100.0	7.0
09/18	Indianapolis	1	0	0	0	0	0	0	0	0	0	1	0	0	0	0.0	0.0	0.0
09/25	at L.A. Chargers	1	0	0	0	0	1	1	0	0	0	0	0	0	3	0.0	100.0	3.0
10/02	at Philadelphia	2	2	1	0	1	0	0	0	0	0	0	0	0	13	100.0	100.0	6.5
10/09	Houston	1	1	1	0	0	0	0	0	0	0	0	0	0	7	100.0	100.0	7.0
10/16	at Indianapolis	4	3	2	0	0	1	1	0	0	0	0	0	0	23	75.0	100.0	5.8
10/23	N.Y. Giants	1	1	1	0	0	0	0	0	0	0	0	0	0	7	100.0	100.0	7.0
10/30	Denver	3	3	3	0	0	0	0	0	0	0	0	0	0	21	100.0	100.0	7.0
11/06	Las Vegas	0	0	0	0	0	0	0	0	0	0	0	0	0	0	0.0	0.0	0.0
11/13	at Kansas City	2	2	2	0	0	0	0	0	0	0	0	0	0	14	100.0	100.0	7.0
11/27	Baltimore	3	1	1	0	0	2	2	0	0	0	0	0	0	13	33.3	100.0	4.3
12/04	at Detroit	4	4	4	0	0	0	0	0	0	0	0	0	0	28	100.0	100.0	7.0
12/11	at Tennessee	2	2	1	1	0	0	0	0	0	0	0	0	0	15	100.0	100.0	7.5
12/18	Dallas	1	1	1	0	0	0	0	0	0	0	0	0	0	7	100.0	100.0	7.0
12/22	at N.Y. Jets	0	0	0	0	0	0	0	0	0	0	0	0	0	0	0.0	0.0	0.0
01/01	at Houston	0	0	0	0	0	0	0	0	0	0	0	0	0	0	0.0	0.0	0.0
01/07	Tennessee																-	
	TOTALS	26	21	18	1	1	4	4	0	0	0	1	0	0	158	80.8	96.2	6.1

W	EEK 1	: JAC	SUAF	RS 22, COM	IMAND	RS 2	28															S	EP	TEMBE	R 11, 2022
S	🎙 JAG	UAR	S										Ą	W COI	MMAI	NDEF	RS								
#	RECD	LOST	POSS	OBTAINED	BEGAN	PLAYS	YDS	PEN	NET	1ST	ENDED	GIVEN UP	#	RECD	LOST	POSS	OBTAINED	BEGAN	PLAYS	YDS	PEN	NET	1ST	ENDED	GIVEN UP
1	15:00	11:57	3:03	Kickoff	JAX 25	7	60	0	60	4	WAS 15	Field Goal	1	11:57	07:36	4:21	Kickoff	WAS 26	8	74	0	74	4	JAX 3	Touchdown
2	07:36	04:18	3:18	Kickoff	JAX 25	6	8	-10	-2	1	JAX 23	Punt	2	04:18	11:47	7:31	Punt	WAS 29	14	54	17	71	6	JAX 7	Touchdown
3	11:47	10:42	1:05	Kickoff	JAX 25	3	5	0	5	0	JAX 30	Punt	3	10:42	09:07	1:35	Punt	WAS 28	3	3	0	3	0	WAS 31	Punt
4	09:07	04:59	4:08	Punt	JAX 29	8	47	21	68	4	WAS 3	Downs	4	04:59	01:22	3:37	Downs	WAS 3	8	58	0	58	3	JAX 39	Fumble
5	01:22	00:16	1:06	Fumble	JAX 34	10	52	-5	47	3	WAS 19	Missed FG	5	00:16	00:00	0:16	Missed FG	WAS 27	1	-1	0	-1	0	WAS 27	End Half
6	11:58	08:50	3:08	Punt	JAX 20	6	80	0	80	4	WAS 3	Touchdown	6	15:00	11:58	3:02	Kickoff	WAS 25	5	7	0	7	1	WAS 32	Punt
7	06:45	01:16	5:29	Punt	JAX 20	11	50	5	55	4	WAS 25	Field Goal	7	08:50	06:45	2:05	Kickoff	WAS 25	5	12	6	18	1	WAS 43	Punt
8	14:19	12:04	2:15	Interception	WAS 45	6	31	-12	19	1	WAS 26	Field Goal	8	01:16	14:19	1:57	Kickoff	WAS 25	4	9	5	14	1	WAS 39	Interception
9	11:52	11:45	0:07	Interception	WAS 11	1	11	0	11	1	WAS 11	Touchdown	9	12:04	11:52	0:12	Kickoff	WAS 25	1	0	0	0	0	WAS 25	Interception
10	09:36	06:48	2:48	Kickoff	JAX 25	4	27	0	27	1	WAS 48	Punt	10	11:45	09:36	2:09	Kickoff	WAS 22	4	78	0	78	2	JAX 49	Touchdown
11	01:46	01:10	0:36	Kickoff	JAX 25	4	12	7	19	1	JAX 44	Interception	11	06:48	01:46	5:02	Punt	WAS 10	13	90	0	90	7	JAX 24	Touchdown
													12	01:10	00:00	1:10	Interception	WAS 26	4	6	5	11	1	WAS 38	End Game

W	EEK 2	: JAG	UAR	S 24, COLT	S 0																	:	SEF	TEMBE	R 18, 2022
100	💝 JAG	UAR	S										C) COL	TS										
#	RECD	LOST	POSS	OBTAINED	BEGAN	PLAYS	YDS	PEN	NET	1ST	ENDED	GIVEN UP	#	RECD	LOST	POSS	OBTAINED	BEGAN	PLAYS	YDS	PEN	NET	1ST	ENDED	GIVEN UP
1	11:32	02:21	9:11	Interception	JAX 32	15	68	0	68	5	IND 10	Touchdown	1	15:00	11:32	3:28	Kickoff	IND 25	7	35	0	35	2	JAX 40	Interception
2	15:00	13:30	1:30	Punt	JAX 16	3	0	0	0	0	JAX 16	Punt	2	02:21	00:00	2:21	Kickoff	IND 38	3	5	0	5	0	IND 43	Punt
3	11:32	07:52	3:40	Punt	JAX 21	6	89	-10	79	4	IND 37	Touchdown	3	13:30	11:32	1:58	Punt	IND 44	3	-6	0	-6	0	IND 38	Punt
4	05:43	01:43	4:00	Punt	JAX 25	10	41	0	41	3	IND 34	Field Goal	4	07:52	05:43	2:09	Kickoff	IND 22	3	9	-5	4	0	IND 26	Punt
5	00:12	00:00	0:12	Punt	JAX 17	1	-1	0	-1	0	JAX 17	End Half	5	01:43	00:12	1:31	Kickoff	IND 25	5	25	-5	20	1	IND 45	Punt
6	15:00	10:09	4:51	Kickoff	JAX 25	8	29	-5	24	2	JAX 49	Punt	6	10:09	07:59	2:10	Punt	IND 20	5	21	0	21	1	IND 41	Punt
7	07:59	00:17	7:42	Punt	JAX 8	12	82	10	92	7	IND 5	Touchdown	7	00:17	10:29	4:48	Kickoff	IND 23	10	70	-6	64	3	JAX 13	Downs
8	10:29	08:21	2:08	Downs	JAX 13	3	7	0	7	0	JAX 20	Punt	8	08:21	06:16	2:05	Punt	IND 33	7	59	0	59	2	JAX 8	Downs
9	06:16	05:12	1:04	Downs	JAX 9	3	2	0	2	0	JAX 11	Punt	9	05:12	04:24	0:48	Punt	JAX 42	2	0	0	0	0	JAX 42	Interception
10	04:24	02:37	1:47	Interception	JAX 46	3	5	0	5	0	IND 49	Punt	10	02:37	02:31	0:06	Punt	IND 13	1	0	0	0	0	IND 13	Interception
11	02:31	00:21	2:10	Interception	IND 34	4	9	0	9	0	IND 29	Downs	11	00:21	00:00	0:21	Downs	IND 25	2	-3	0	-3	0	IND 26	End Game

V	VEEK 3	3: JAC	UAR	S 38, CHA	RGERS	10																	SEP	ТЕМВ	R 25, 2022
	🤝 JA(GUAR	S											N CH∕	ARGEF	RS									
#	RECD	LOST	POSS	OBTAINED	BEGAN	PLAYS	YDS	PEN	NET	1ST	ENDED	GIVEN UP	#	RECD	LOST	POSS	OBTAINED	BEGAN	PLAYS	YDS	PEN	NET	1ST	ENDED	GIVEN UP
1	15:00	12:08	2:52	Kickoff	JAX 25	6	31	5	36	2	LAC 39	Downs	1	12:08	10:40	1:28	Downs	LAC 40	3	3	0	3	0	LAC 43	Punt
2	10:40	07:18	3:22	Punt	JAX 15	5	20	0	20	1	JAX 35	Punt	2	07:18	05:11	2:07	Punt	LAC 15	3	19	-10	9	0	LAC 24	Punt
3	05:11	14:57	5:14	Punt	JAX 33	12	68	-5	63	4	LAC 4	Field Goal	3	14:57	14:41	0:16	Kickoff	LAC 9	1	0	0	0	0	LAC 9	Interception
4	14:41	13:52	0:49	Interception	LAC 5	4	0	0	0	0	LAC 5	Field Goal	4	13:52	12:21	1:31	Kickoff	LAC 25	5	3	0	3	1	LAC 39	Fumble
5	12:21	10:23	1:58	Fumble	LAC 28	5	28	0	28	2	LAC 14	Touchdown	5	10:23	06:10	4:13	Kickoff	LAC 25	9	75	0	75	5	JAX 15	Touchdown
6	06:10	01:02	5:08	Kickoff	JAX 25	11	70	0	70	3	LAC 5	Field Goal	6	01:02	00:11	0:51	Kickoff	LAC 25	4	16	-5	11	1	LAC 36	Punt
7	00:11	00:00	0:11	Punt	JAX 21	1	-1	0	-1	0	JAX 21	End Half	7	15:00	11:51	3:09	Kickoff	LAC 25	10	78	-10	68	2	JAX 7	Field Goal
8	11:51	10:38	1:13	Kickoff	JAX 25	5	75	0	75	2		Touchdown	8	10:38	09:42	0:56	Kickoff	LAC 25	3	6	0	6	0	LAC 31	Punt
9	09:42	01:15	8:27	Punt	JAX 40	14	55	5	60	6	LAC 4	Touchdown	9	01:15	14:04	2:11	Kickoff	LAC 25	7	53	-10	43	1	JAX 32	Downs
10	14:04	04:54	9:10	Downs	JAX 32	14	68	0	68	5	LAC 11	Touchdown	10	04:54	00:03	4:51	Kickoff	LAC 25	14	59	5	64	6	JAX 11	Downs
1	1 00:03	00:00	0:03	Downs	JAX 11	1	-1	0	-1	0	JAX 11	End Game													

٧	VEEK 4	: JAG	UARS	S 21, EA	GLES 2	9																	(СТОВ	ER 2, 2022
	🐯 JAG	UARS											4	₹ EAG	ELES										
#	RECD	LOST	POSS	OBTAINED	BEGAN	PLAYS	YDS	PEN	NET	1ST	ENDED	GIVEN UP	#	RECD	LOST	POSS	OBTAINED	BEGAN	PLAYS	YDS	PEN	NET	1ST	ENDED	GIVEN UP
1	15:00	14:00	1:00	Kickoff	JAX 23	3	5	0	5	0	JAX 28	Punt	1	14:00	11:15	2:45	Punt	PHI 21	6	20	-5	15	1	PHI 36	Interception
2	08:22	03:50	4:32	Punt	JAX 20	8	80	0	80	4	PHI 4	Touchdown	2	11:15	08:22	2:53	Kickoff	PHI 29	5	18	0	18	1	PHI 47	Punt
3	01:14	13:26	2:48	Downs	JAX 40	6	15	0	15	1	PHI 34	Fumble	3	03:50	01:14	2:36	Kickoff	PHI 22	5	38	0	38	1	JAX 40	Downs
4	09:13	08:24	0:49	Kickoff	JAX 25	3	0	0	0	0	JAX 25	Punt	4	13:26	09:13	4:13	Fumble	PHI 43	7	62	-5	57	4	JAX 3	Touchdown
5	03:55	03:00	0:55	Kickoff	JAX 25	3	9	0	9	0	JAX 34	Fumble	5	08:24	03:55	4:29	Punt	PHI 29	9	66	5	71	5	JAX 10	Touchdown
6	00:26	00:00	0:26	Kickoff	JAX 25	1	3	0	3	0	JAX 25	End Half	6	03:00	00:26	2:34	Fumble	JAX 35	8	35	0	35	3	JAX 10	Touchdown
7	12:41	11:39	1:02	Punt	JAX 17	3	0	0	0	0	JAX 17	Punt	7	15:00	12:41	2:19	Kickoff	PHI 30	4	23	0	23	1	JAX 47	Punt
8	09:42	04:17	5:25	Punt	JAX 28	9	51	5	56	4	PHI 16	Interception	8	11:39	09:42	1:57	Punt	PHI 22	3	7	0	7	0	PHI 29	Punt
9	13:42	12:06	1:36	Kickoff	JAX 20	3	3	0	3	1	JAX 31	Fumble	9	04:17	13:42	5:35	Interception	PHI 12	11	50	28	78	4	JAX 10	Field Goal
10	08:49	07:19	1:30	Kickoff	JAX 32	6	68	0	68	3	PHI 8	Touchdown	10	12:06	08:49	3:17	Fumble	JAX 24	6	24	0	24	2	JAX 5	Touchdown
11	01:54	01:48	0:06	Downs	JAX 21	1	-7	0	-7	0	JAX 21	Fumble	11	07:19	01:54	5:25	Kickoff	PHI 25	11	54	0	54	3	JAX 21	Downs
													12	01:48	00:00	1:48	Fumble	JAX 13	3	-3	0	-3	0	JAX 15	End Game

	WEEK 5	: JAG	UAR	S 6, TEX	(ANS 1	3																	0	СТОВЕ	R 9, 2022
I	W JAC	SUARS	5										Ş) TE	(ANS										
ı	RECD	LOST	POSS	OBTAINED	BEGAN	PLAYS	YDS	PEN	NET	1ST	ENDED	GIVEN UP	#	RECD	LOST	POSS	OBTAINED	BEGAN	PLAYS	YDS	PEN	NET	1ST	ENDED	GIVEN UP
	13:58	12:21	1:37	Punt	JAX 20	3	1	0	1	0	JAX 21	Punt	1	15:00	13:58	1:02	Kickoff	HOU 25	3	4	0	4	0	HOU 29	Punt
1	10:13	07:10	3:03	Punt	JAX 3	6	54	0	54	2	HOU 43	Punt	2	12:21	10:13	2:08	Punt	HOU 31	4	21	0	21	1	JAX 48	Punt
1	05:25	01:22	4:03	Punt	JAX 32	11	60	0	60	4	HOU 8	Field Goal	3	07:10	05:25	1:45	Punt	HOU 4	4	22	0	22	1	HOU 26	Punt
	12:24	08:07	4:17	Kickoff	JAX 8	8	55	0	55	2	HOU 37	Downs	4	01:22	12:24	3:58	Kickoff	HOU 25	8	44	0	44	2	JAX 31	Field Goal
!	03:23	00:06	3:17	Kickoff	JAX 23	9	66	-15	51	3	HOU 26	Field Goal	5	08:07	03:23	4:44	Downs	HOU 37	8	30	0	30	3	JAX 33	Field Goal
	15:00	10:04	4:56	Kickoff	JAX 25	9	68	0	68	3	HOU 7	Interception	6	00:06	00:00	0:06	Kickoff	HOU 25	1	-1	0	-1	0	HOU 25	End Half
Γ	7 01:54	12:27	4:27	Punt	JAX 9	10	48	5	53	3	HOU 38	Downs	7	10:04	01:54	8:10	Interception	HOU 2	12	49	0	49	3	JAX 49	Punt
1	3 10:21	09:59	0:22	Punt	JAX 20	3	0	-5	-5	0	JAX 15	Punt	8	12:27	10:21	2:06	Downs	HOU 38	3	4	0	4	0	HOU 42	Punt
1	03:11	01:41	1:30	Kickoff	JAX 14	9	36	0	36	2		Downs	9	09:59	03:11	6:48	Punt	HOU 26	12	74	0	74	5	JAX 1	Touchdown
	00:41	00:00	0:41	Punt	JAX 13	7	34	0	34	3	JAX 47	Interception	10	01:41	00:41	1:00	Downs		3	1	0	1	0	JAX 49	Punt

W	EEK 6:	JAG	UARS	27, COL	TS 34																		C	СТОВЕ	R 16, 2022
1	JAG	UARS	;										(U co	LTS										
#	RECD	LOST	POSS	OBTAINED	BEGAN	PLAYS	YDS	PEN	NET	1ST	ENDED	GIVEN UP	#	RECD	LOST	POSS	OBTAINED	BEGAN	PLAYS	YDS	PEN	NET	1ST	ENDED	GIVEN UP
1	12:11	09:04	3:07	Punt	JAX 15	6	45	0	45	2	IND 40	Punt	1	15:00	12:11	2:49	Kickoff	IND 14	7	48	-10	38	2	JAX 48	Punt
2	07:18	03:48	3:30	Punt	JAX 44	6	56	0	56	4	IND 1	Touchdown	2	09:04	07:18	1:46	Punt	IND 10	3	9	0	9	0	IND 19	Punt
3	13:56	11:27	2:29	Kickoff	JAX 25	4	70	5	75	2	JAX 39	Touchdown	3	03:48	13:56	4:52	Kickoff	IND 23	13	67	0	67	4	JAX 10	Field Goal
4	08:43	06:34	2:09	Punt	JAX 12	3	0	0	0	0	JAX 12	Punt	4	11:27	08:43	2:44	Kickoff	IND 25	6	41	-10	31	2	JAX 44	Punt
5	02:06	01:31	0:35	Kickoff	JAX 23	3	-4	0	-4	0	JAX 19	Punt	5	06:34	02:06	4:28	Punt	IND 46	8	55	-1	54	4	JAX 4	Touchdown
6	00:21	00:00	0:21	Kickoff	JAX 25	1	-1	0	-1	0	JAX 25	End Half	6	01:31	00:21	1:10	Punt	IND 39	9	37	0	37	2	JAX 24	Field Goal
7	15:00	10:55	4:05	Kickoff	JAX 25	7	75	0	75	5	IND 2	Touchdown	7	10:55	05:44	5:11	Kickoff	IND 25	10	60	15	75	6	JAX 3	Touchdown
8	05:44	01:09	4:35	Kickoff	JAX 19	9	47	0	47	3	IND 32	Downs	8	01:09	12:47	3:22	Downs	IND 34	9	51	15	66	5	JAX 10	Touchdown
9	12:47	02:44	10:03	Kickoff	JAX 16	18	72	12	84	8	IND 4	Touchdown	9	02:44	00:17	2:27	Kickoff	IND 34	11	66	0	66	4	JAX 32	Touchdown
10	00:17	00:00	0:17	Kickoff	JAX 25	2	13	0	13	1	JAX 41	Fumble													

W	/EEK :	7: JAG	UAR	S 17, G	IANTS 2	23																	(ОСТОВЕ	R 23, 2022
100	🗞 JA(GUAR	S											👊 GIA	ANTS										
#	RECD	LOST	POSS	OBTAINED	BEGAN	PLAYS	YDS	PEN	NET	1ST	ENDED	GIVEN UP	#	RECD	LOST	POSS	OBTAINED	BEGAN	PLAYS	YDS	PEN	NET	1ST	ENDED	GIVEN UP
1	10:21	06:58	3:23	Kickoff	JAX 30	6	70	0	70	5	NYG 7	Touchdown	1	15:00	10:21	4:39	Kickoff	NYG 25	9	75	0	75	4	JAX 32	Touchdown
2	04:07	13:23	5:44	Punt	JAX 21	12	70	0	70	4	NYG 9	Field Goal	2	06:58	04:07	2:51	Kickoff	NYG 25	7	20	0	20	2	NYG 45	Punt
3	07:27	03:26	4:01	Kickoff	JAX 19	8	81	-5	76	4	NYG 17	Fumble	3	13:23	07:27	5:56	Kickoff	NYG 25	10	69	-9	60	3	JAX 15	Field Goal
4	00:28	00:00	0:28	Kickoff	JAX 25	5	25	0	25	1		Downs	4	03:26	00:28	2:58	Fumble	NYG 20	12	65	0	65	4	JAX 15	Field Goal
5	15:00	11:45	3:15	Kickoff	JAX 27	7	66	7	73	4	NYG 1	Touchdown	5	11:45	06:20	5:25	Kickoff	NYG 25	11	61	11	72	4	JAX 3	Downs
6	06:20	04:53	1:27	Downs	JAX 4	3	6	0	6	0	JAX 10	Punt	6	04:53	01:51	3:02	Punt	NYG 33	5	16	5	21	1	JAX 46	Punt
7	01:51	11:25	5:26	Punt	JAX 20	12	70	-10	60	3	NYG 20	Downs	7	11:25	05:31	5:54	Downs	NYG 21	10	69	10	79	6	JAX 1	Touchdown
8	05:31	04:29	1:02	Kickoff	JAX 25	3	10	-5	5	0	JAX 30	Punt	8	04:29	01:04	3:25	Punt	NYG 23	9	61	0	61	3	JAX 16	Field Goal
9	∩1·∩4	กก·กก	1.04	Kickoff	JAX 25	10	54	20	74	6	NYG 17	End Game	П												

W	/EEK 8	3: JAG	UAF	RS 17, BRO	NCOS 2	21																	00	СТОВЕ	R 30, 2022
10	💝 JAC	JUAR	S										4	► BR(ONCO	S									
#	RECD	LOST	POSS	OBTAINED	BEGAN	PLAYS	YDS	PEN	NET	1ST	ENDED	GIVEN UP	#	RECD	LOST	POSS	OBTAINED	BEGAN	PLAYS	YDS	PEN	NET	1ST	ENDED	GIVEN UP
1	13:28	11:08	2:20	Punt	JAX 27	4	9	5	14	1	JAX 41	Punt	1	15:00	13:28	1:32	Kickoff	DEN 22	3	-3	0	-3	0	DEN 19	Punt
2	10:36	07:40	2:56	Interception	DEN 37	5	47	-10	37	2	DEN 22	Touchdown	2	11:08	10:36	0:32	Punt	DEN 17	2	2	0	2	0	DEN 19	Interception
3	05:04	12:42	7:22	Punt	JAX 19	13	44	36	80	8	DEN 1	Interception	3	07:40	05:04	2:36	Kickoff	DEN 25	4	22	-15	7	0	DEN 32	Punt
4	10:52	08:43	2:09	Punt	JAX 27	6	54	0	54	1	DEN 19	Field Goal	4	12:42	10:52	1:50	Interception	DEN 20	3	9	-4	5	0	DEN 25	Punt
5	02:44	01:01	1:43	Kickoff	JAX 33	7	24	-9	15	2	JAX 48	Punt	5	08:43	02:44	5:59	Kickoff	DEN 25	11	75	0	75	5	JAX 6	Touchdown
6	15:00	09:29	5:31	Kickoff	JAX 24	8	29	0	29	2	DEN 47	Punt	6	01:01	00:00	1:01	Punt	DEN 9	9	36	0	36	3	DEN 45	Downs
7	05:07	02:06	3:01	Kickoff	JAX 25	5	14	5	19	2	JAX 44	Punt	7	09:29	05:07	4:22	Punt	DEN 2	9	98	0	98	5	JAX 1	Touchdown
8	00:30	14:20	1:10	Punt	JAX 39	3	3	-5	-2	0	JAX 37	Punt	8	02:06	00:30	1:36	Punt	DEN 25	3	-6	0	-6	0	DEN 19	Punt
9	12:51	08:18	4:33	Punt	JAX 29	8	33	-10	23	2	DEN 48	Punt	9	14:20	12:51	1:29	Punt	DEN 20	3	8	-5	3	0	DEN 23	Punt
10	07:06	03:54	3:12	Punt	DEN 47	6	47	0	47	4	DEN 1	Touchdown	10	08:18	07:06	1:12	Punt	DEN 7	3	0	0	0	0	DEN 7	Punt
11	01:43	01:36	0:07	Kickoff	JAX 25	1	0	0	0	0	JAX 25	Interception	11	03:54	01:43	2:11	Kickoff	DEN 20	7	80	0	80	4	JAX 2	Touchdown
													12	01:36	00:00	1:36	Interception	JAX 35	4	10	0	10	1	JAX 26	End Game

W	EEK 9	: JAG	UAR!	5 27, RA	IDERS :	20																	N	OVEMB	ER 6, 2022
T	JAG	UARS											(V)	RAI	DERS										
#	RECD	LOST	POSS	OBTAINED	BEGAN	PLAYS	YDS	PEN	NET	1ST	ENDED	GIVEN UP	#	RECD	LOST	POSS	OBTAINED	BEGAN	PLAYS	YDS	PEN	NET	1ST	ENDED	GIVEN UP
1	13:31	10:13	3:18	Punt	JAX 30	7	41	0	41	2	LV 26	Fumble	1	15:00	13:31	1:29	Kickoff	LV 25	3	0	0	0	0	LV 25	Punt
2	04:45	03:04	1:41	Kickoff	JAX 8	3	4	0	4	0	JAX 12	Punt	2	10:13	04:45	5:28	Fumble	LV 29	10	91	-20	71	4	JAX 25	Touchdown
3	14:08	12:33	1:35	Kickoff	JAX 25	3	6	0	6	0	JAX 31	Punt	3	03:04	14:08	3:56	Punt	LV 45	8	36	0	36	2	JAX 19	Field Goal
4	10:51	04:50	6:01	Kickoff	JAX 25	10	75	0	75	5	LV 1	Touchdown	4	12:33	10:51	1:42	Punt	LV 31	3	69	0	69	2	JAX 38	Touchdown
5	00:45	00:00	0:45	Kickoff	JAX 25	8	49	0	49	2	LV 26	Field Goal	5	04:50	00:45	4:05	Kickoff	LV 25	10	55	0	55	4	JAX 20	Field Goal
6	15:00	10:15	4:45	Kickoff	LV 45	9	55	-10	45	4	LV 7	Touchdown	6	10:15	07:02	3:13	Kickoff	LV 18	5	22	0	22	1	LV 40	Punt
7	07:02	14:56	7:06	Punt	JAX 18	12	82	0	82	5	LV 5	Touchdown	7	14:56	09:56	5:00	Kickoff	LV 18	9	37	0	37	3	JAX 45	Punt
8	09:56	07:28	2:28	Punt	JAX 9	5	21	0	21	1	JAX 30	Punt	8	07:28	06:19	1:09	Punt	LV 27	3	3	-5	-2	0	LV 25	Punt
9	06:19	03:03	3:16	Punt	JAX 18	9	59	0	59	3	LV 23	Missed FG	9	03:03	02:25	0:38	Missed FG	LV 31	4	8	0	8	0	LV 39	Downs
10	02:25	01:03	1:22	Downs	LV 39	4	9	0	9	0	LV 30	Field Goal	10	01:03	00:08	0:55	Kickoff	LV 25	4	0	0	0	0	LV 18	Fumble
11	00:08	00:00	0:08	Fumble	LV 14	1	-1	0	-1	0	LV 14	End Game													



٧	VEEK 1	O: JA	GUA	RS 17, CHI	EFS 27	1														NC	VEMBE	R 13, 2022			
	W JAC	UAR	S										地	► CHII	EFS										
#	RECD	LOST	POSS	OBTAINED	BEGAN	PLAYS	YDS	PEN	NET	1ST	ENDED	GIVEN UP	#	RECD	LOST	POSS	OBTAINED	BEGAN	PLAYS	YDS	PEN	NET	1ST	ENDED	GIVEN UP
1	15:00	12:49	2:11	Onside Kick	JAX 46	5	15	0	15	1	KC 39	Punt	1	12:49	08:56	3:53	Punt	KC 20	9	71	0	71	3	JAX 13	Fumble
2	08:56															2:38	Punt	KC 20	5	80	0	80	4	JAX 6	Touchdown
3	03:32 01:12 2:20 Kickoff JAX 33 3 -6 0 -6 0 JAX 27 Punt													01:12	14:35	1:37	Punt	KC 21	5	12	0	12	1	KC 33	Punt
4	14:35	14:35 11:18 3:17 Punt JAX 46 7 26 -5 21 1 KC 33 Missed FG													09:55	1:23	Missed FG	KC 41	3	59	0	59	2	JAX 18	Touchdown
5	09:55														06:25	1:24	Punt	KC 37	3	6	0	6	0	KC 43	Punt
6	06:25	03:21	3:04	Punt	JAX 6	4	24	0	24	1	JAX 30	Punt	6	03:21	00:46	2:35	Punt	KC 14	8	76	10	86	6	JAX 13	Touchdown
7	00:46	00:11	0:35	Kickoff	JAX 39	5	61	0	61	3	KC 3	Touchdown	7	00:11	00:07	0:04	Kickoff		0	0	0	0	0		Fumble
8	00:07	00:00	0:07	Fumble	KC 32	2	9	0	9	0	KC 23	Missed FG	8	05:46	00:38	5:08	Kickoff	KC 25	10	75	0	75	4	JAX 7	Touchdown
9	15:00	05:46 9:14 Kickoff JAX 25 17 63 -5 58 5 KC 17 Field Goal													07:55	4:13	Punt	KC 7	8	43	0	43	3		Interception
10	00:38	12:08 3:30 Kickoff JAX 25 17 63 -5 58 5 KC 17 Field Goal 12:08 3:30 Kickoff JAX 25 6 24 0 24 2 JAX 49 Punt													00:00	5:26	Kickoff	KC 10	11	61	0	61	3	JAX 28	End Game
1	07:55																								

V	VEEK 1	EK 12: JAGUARS 28, RAVENS 27																					ИΟΊ	VEMBE	R 27, 2022
*	🐯 JAG	UARS											级	≥ RAV	ENS										
#	RECD	LOST	POSS	OBTAINED	BEGAN	PLAYS	YDS	PEN	NET	1ST	ENDED	GIVEN UP	#	RECD	LOST	POSS	OBTAINED	BEGAN	PLAYS	YDS	PEN	NET	1ST	ENDED	GIVEN UP
1	09:23	06:01	3:22	Kickoff	JAX 25	6	25	0	25	1		Downs	1	15:00	09:23	5:37	Kickoff	BAL 25	11	70	-5	65	3	JAX 10	Field Goal
2	02:03														02:03	3:58	Downs		8	38	0	38	2	JAX 12	Field Goal
3	3 11:52 09:57 1:55 Fumble 4 50 0 50 3 BAL 28 Touchdown													00:51	11:52	3:59	Punt	BAL 20	7	30	0	30	1		Fumble
4	04:51 00:09 4:42 Kickoff JAX 25 12 71 0 71 4 BAL 4 Field Goal													09:57	04:51	5:06	Kickoff	BAL 25	12	38	0	38	3	JAX 37	Field Goal
5	15:00	13:20	1:40	Kickoff	JAX 25	3	7	0	7	0	JAX 32	Punt	5	00:09	00:00	0:09	Kickoff	BAL 29	1	-1	0	-1	0	BAL 29	End Half
6	07:51	06:09	1:42	Kickoff	JAX 25	3	9	-4	5	0	JAX 30	Punt	6	13:20	07:51	5:29	Punt	BAL 20	10	74	0	74	4	JAX 6	Field Goal
7	02:44	00:19	2:25	Punt	JAX 20	4	5	0	5	1	JAX 28	Fumble	7	06:09	02:44	3:25	Punt	BAL 2	8	40	5	45	4	BAL 47	Punt
8	13:07	05:55	7:12	Kickoff	JAX 25	14	75	0	75	5	BAL 1	Touchdown	8	00:19	13:07	2:12	Fumble	JAX 25	7	25	0	25	3	JAX 1	Touchdown
9	05:42														05:42	0:13	Kickoff	BAL 6	1	4	0	4	0	BAL 6	Fumble
10	02:02	2 00:14 1:48 Kickoff JAX 25 10 80 -5 75 4 BAL 10 Touchdow												04:19	02:02	2:17	Kickoff	BAL 25	6	85	-10	75	3	JAX 12	Touchdown
														00:14	00:00	0:14	Kickoff	BAL 39	2	12	0	12	1	JAX 49	Missed FG

١	VEEK '	13: JA	GUA	RS 14, L	IONS 4	0																	D	ЕСЕМВ	ER 4, 2022
	🤝 JA(SUAR	S										,	🔑 LIO	NS										
#	RECD	LOST	POSS	OBTAINED	BEGAN	PLAYS	YDS	PEN	NET	1ST	ENDED	GIVEN UP	#	RECD	LOST	POSS	OBTAINED	BEGAN	PLAYS	YDS	PEN	NET	1ST	ENDED	GIVEN UP
1	15:00	14:08	0:52	Kickoff	JAX 21	2	17	0	17	0	JAX 25	Fumble	1	14:08	10:55	3:13	Fumble	JAX 38	7	38	0	38	4	JAX 1	Touchdown
2	10:55	07:42	3:13	Kickoff	JAX 25	10	67	-5	62	3	DET 13	Field Goal	2	07:42	04:04	3:38	Kickoff	DET 25	7	75	0	75	4	JAX 10	Touchdown
3	04:04	00:56	3:08	Kickoff	JAX 25	7	30	0	30	2	DET 45	Punt	3	00:56	12:39	3:17	Punt	DET 15	9	59	0	59	3	JAX 26	Field Goal
4	12:39	11:32	1:07	Kickoff	JAX 25	3	3	0	3	0	JAX 28	Punt	4	11:32	06:58	4:34	Punt	DET 30	8	41	0	41	2	JAX 29	Field Goal
5	06:58	04:15	2:43	Kickoff	JAX 25	9	51	0	51	2	DET 24	Field Goal	5	04:15	00:31	3:44	Kickoff	DET 33	11	47	0	47	3	JAX 20	Field Goal
6	00:31	00:00	0:31	Kickoff	JAX 25	3	8	0	8	1	JAX 42	End Half	6	15:00	10:35	4:25	Kickoff	DET 39	10	56	5	61	5	JAX 1	Touchdown
7	10:35	02:54	7:41	Kickoff	JAX 25	16	80	-5	75	6	DET 3	Touchdown	7	02:54	12:21	5:33	Kickoff	DET 25	12	54	-5	49	4	JAX 26	Field Goal
8	12:21														02:43	7:33	Punt	DET 32	12	68	0	68	6	JAX 4	Touchdown
9	02:43													00:53	00:00	0:53	Downs	JAX 31	2	-1	0	-1	0	JAX 31	End Game

W	EEK 1	4: JA	GUA	RS 36, TITA												DE	CEMBE	R 11, 2022							
S	🦫 JAG	UAR!	S										S.	TIT	ANS										
#	RECD	LOST	POSS	OBTAINED	BEGAN	PLAYS	YDS	PEN	NET	1ST	ENDED	GIVEN UP	#	RECD	LOST	POSS	OBTAINED	BEGAN	PLAYS	YDS	PEN	NET	1ST	ENDED	GIVEN UP
1	09:09	08:13	0:56	Kickoff	JAX 25	3	5	0	5	0	JAX 30	Punt	1	15:00	09:09	5:51	Kickoff	TEN 24	10	66	10	76	6	JAX 3	Touchdown
2	06:46	06:01	0:45	Fumble	TEN 20	3	20	0	20	1	TEN 12	Touchdown	2	08:13	06:46	1:27	Punt	TEN 24	3	-5	0	-5	0	TEN 28	Fumble
3	03:03	00:22	2:41	Kickoff	JAX 25	5	12	0	12	1	JAX 37	Punt	3	06:01	03:03	2:58	Kickoff	TEN 25	6	75	0	75	3	JAX 10	Touchdown
4	12:56	08:52	4:04	Interception	JAX 46	7	55	-20	35	2	TEN 19	Field Goal	4	00:22	12:56	2:26	Punt	TEN 29	5	33	0	33	2	JAX 38	Interception
5	07:16	03:10	4:06	Punt	JAX 29	10	46	0	46	3	TEN 25	Field Goal	5	08:52	07:16	1:36	Kickoff	TEN 25	3	6	0	6	0	TEN 31	Punt
6	01:49	00:11	1:38	Fumble	JAX 22	6	78	0	78	3	TEN 20	Touchdown	6	03:10	01:49	1:21	Kickoff	TEN 40	3	39	0	39	1	JAX 37	Fumble
7	15:00	07:53	7:07	Kickoff	JAX 28	12	79	-7	72	5	TEN 1	Touchdown	7	00:11	00:00	0:11	Kickoff	TEN 40	2	16	0	16	1	JAX 48	End Half
8	05:16	03:07	2:09	Punt	JAX 37	5	43	20	63	3	TEN 21	Touchdown	8	07:53	05:16	2:37	Kickoff	TEN 25	3	-8	-12	-20	0	TEN 5	Punt
9	01:33	14:09	2:24	Punt	JAX 35	5	34	-5	29	1	TEN 36	Downs	9	03:07	01:33	1:34	Kickoff	TEN 23	3	0	0	0	0	TEN 23	Punt
10	14:04	10:52	3:12	Fumble	TEN 30	6	16	0	16	1	TEN 14	Field Goal	10	14:09	14:04	0:05	Downs	TEN 36	1	-6	0	-6	0	TEN 36	Fumble
11	1 07:15 05:24 1:51 Kickoff JAX 14 4 28 0 28 1 JAX 42 Punt												11	10:52	07:15	3:37	Kickoff	TEN 36	10	79	-15	64	5	JAX 2	Touchdown
12	01:59													05:24	01:59	3:25	Punt	TEN 9	13	63	0	63	4	JAX 28	Downs

W	EEK 1	5: JA	RS 40, COV	VBOYS	34												I	DEC	ЕМВЕ	R 18, 2022					
19	JAG	UAR!	S										×	COI	NBOY	'S									
#	RECD	LOST	POSS	OBTAINED	BEGAN	PLAYS	YDS	PEN	NET	1ST	ENDED	GIVEN UP	#	RECD	LOST	POSS	OBTAINED	BEGAN	PLAYS	YDS	PEN	NET	1ST	ENDED	GIVEN UP
1	10:37	07:25	3:12	Punt	JAX 9	7	32	0	32	2	JAX 43	Fumble	1	15:00	10:37	4:23	Kickoff	DAL 25	8	34	-5	29	2	JAX 46	Punt
2	04:31	02:51	1:40	Kickoff	JAX 25	3	3	0	3	0	JAX 28	Punt	2	07:25	04:31	2:54	Fumble	JAX 41	6	41	0	41	3	JAX 10	Touchdown
3	13:01 07:45 5:16 Kickoff JAX 25 9 75 0 75 6 DAL 5 Touchdo													02:51	13:01	4:50	Punt	DAL 14	10	69	17	86	5	JAX 20	Touchdown
4	01:55	55 01:31 0:24 Kickoff JAX 25 3 6 -5 1 0 JAX 26 Punt												07:45	01:55	5:50	Kickoff	DAL 34	11	66	0	66	5	JAX 1	Touchdown
5	4 01:55 01:31 0:24 Kickoff JAX 25 3 6 -5 1 0 JAX 26 Punt 5 00:41 00:00 0:41 Punt JAX 14 5 36 0 36 2 JAX 35 End Half													01:31	00:41	0:50	Punt	DAL 23	4	13	0	13	1	DAL 36	Punt
6	15:00	10:35	4:25	Kickoff	JAX 25	10	61	0	61	3	DAL 14	Field Goal	6	10:35	07:36	2:59	Kickoff	DAL 25	8	69	0	69	2	JAX 6	Field Goal
7	07:36	06:27	1:09	Kickoff	JAX 25	4	12	0	12	1	JAX 37	Interception	7	06:27	05:21	1:06	Interception	JAX 42	4	7	0	7	0	JAX 35	Field Goal
8	05:21	03:57	1:24	Kickoff	JAX 25	3	75	0	75	2	JAX 41	Touchdown	8	03:57	02:53	1:04	Kickoff	DAL 16	2	-8	0	-8	0	DAL 8	Interception
9	02:53	01:23	1:30	Interception	DAL 39	4	39	0	39	2	DAL 10	Touchdown	9	01:23	14:17	2:06	Kickoff	DAL 19	3	4	0	4	0	DAL 23	Punt
10	14:17	10:03	4:14	Punt	JAX 25	8	75	0	75	4	DAL 3	Touchdown	10	10:03	03:02	7:01	Kickoff	DAL 25	13	75	0	75	5	JAX 13	Touchdown
11	03:02														01:01	0:27	Fumble	DAL 38	3	0	0	0	0	DAL 38	Punt
12	01:01														06:52	1:56	Punt	DAL 20	4	27	0	27	1	DAL 47	Interception
13	10:00																								

V	VEEK 1	6: JA	GUAI	RS 19, J	ETS 3																		DE	СЕМВЕ	R 22, 2022
*	W JAC	UARS											-	JET	S										
#	RECD	LOST	POSS	OBTAINED	BEGAN	PLAYS	YDS	PEN	NET	1ST	ENDED	GIVEN UP	#	RECD	LOST	POSS	OBTAINED	BEGAN	PLAYS	YDS	PEN	NET	1ST	ENDED	GIVEN UP
1	15:00 13:36 1:24 Kickoff JAX 25 3 -7 0 -7 0 JAX 29 Fumble													13:36	11:37	1:59	Fumble	JAX 16	4	-3	0	-3	0	JAX 19	Field Goal
2	11:37	07:15	4:22	Kickoff	JAX 25	10	61	0	61	2	NYJ 14	Field Goal	2	07:15	04:41	2:34	Kickoff	NYJ 25	6	33	-5	28	1	JAX 47	Punt
3	04:41	11:26	8:15	Punt	JAX 4	16	96	0	96	8	NYJ 1	Touchdown	3	11:26	07:39	3:47	Kickoff	NYJ 33	5	32	-9	23	2	JAX 44	Punt
4	07:39	02:55	4:44	Punt	JAX 12	8	61	0	61	2	NYJ 27	Field Goal	4	02:55	01:51	1:04	Kickoff	NYJ 25	3	-2	0	-2	0	NYJ 23	Punt
5	01:51	00:25	1:26	Punt	JAX 33	7	40	0	40	1	NYJ 27	Missed FG	5	00:25	00:00	0:25	Missed FG	NYJ 34	4	6	-5	1	0	NYJ 35	Interception
6	13:30	07:06	6:24	Punt	JAX 28	12	59	-10	49	3	NYJ 23	Field Goal	6	15:00	13:30	1:30	Kickoff	NYJ 17	3	9	-5	4	0	NYJ 21	Punt
7	05:04	03:31	1:33	Punt	NYJ 45	3	5	0	5	0	NYJ 40	Punt	7	07:06	05:04	2:02	Kickoff	NYJ 40	3	3	-10	-7	0	NYJ 33	Punt
8	10:24	05:39	4:45	Downs	JAX 13	10	48	0	48	3	NYJ 39	Punt	8	03:31	10:24	8:07	Punt	NYJ 14	16	83	-10	73	4	JAX 13	Downs
9	04:10	03:46	0:24	Fumble	NYJ 24	4	5	0	5	0	NYJ 19	Field Goal	9	05:39	04:10	1:29	Punt	NYJ 1	5	21	15	36	1	NYJ 28	Fumble
10	01:35														01:35	2:11	Kickoff	NYJ 26	8	45	-5	40	2	JAX 34	Downs

W	EEK 1	(17: JAGUARS 31, TEXANS 3																					JAN	IUARY '	1, 2023
54	JAG	UARS	5										\$	TEX	ANS										
#	RECD	LOST	POSS	OBTAINED	BEGAN	PLAYS	YDS	PEN	NET	1ST	ENDED	GIVEN UP	#	RECD	LOST	POSS	OBTAINED	BEGAN	PLAYS	YDS	PEN	NET	1ST	ENDED	GIVEN UP
1	11:30	08:24	3:06	Downs	HOU 45	8	45	0	45	4	HOU 5	Touchdown	1	15:00	11:30	3:30	Kickoff	HOU 26	7	19	0	19	1	HOU 45	Downs
2	06:50	03:41	3:09	Punt	JAX 23	5	32	5	37	2	HOU 40	Punt	2	08:24	06:50	1:34	Kickoff	HOU 26	3	7	0	7	0	H0U 33	Punt
3	01:14	14:13	2:01	Punt	JAX 35	5	12	5	17	1	HOU 48	Punt	3	03:41	01:14	2:27	Punt	H0U 1	4	8	21	29	1	HOU 30	Punt
4	12:30	12:21	Punt	JAX 38	1	62	0	62	1	JAX 38	Touchdown	4	14:13	12:30	1:43	Punt	H0U 11	3	6	0	6	0	H0U 17	Punt	
5	09:07	08:21	Punt	JAX 9	2	5	0	5	0	JAX 14	Interception	5	12:21	11:35	0:46	Kickoff	HOU 23	2	-7	0	-7	0	HOU 25	Fumble	
6	06:49	04:45	2:04	Downs	JAX 10	3	7	0	7	0	JAX 17	Punt	6	11:35	09:07	2:28	Kickoff	HOU 25	3	14	-5	9	0	H0U 34	Punt
7	01:53	00:00	1:53	Punt	JAX 10	6	39	0	39	1	JAX 38	End Half	7	08:21	06:49	1:32	Interception	JAX 41	5	31	0	31	1	JAX 10	Downs
8	15:00	09:28	5:32	Kickoff	JAX 25	11	65	10	75	7	HOU 3	Touchdown	8	04:45	01:53	2:52	Punt	HOU 42	6	16	0	16	1	JAX 42	Punt
9	05:49	00:45	5:04	Kickoff	JAX 21	10	58	0	58	4	H0U 21	Interception	9	09:28	05:49	3:39	Kickoff	HOU 25	7	47	-10	37	2	JAX 38	Field Goal
10	11:38	10:00	1:38	Downs	HOU 48	3	-4	0	-4	0	JAX 48	Punt	10	00:45	11:38	4:07	Interception	HOU 10	11	39	0	39	3	HOU 49	Downs
11	08:15	06:06	2:09	Punt	HOU 40	4	5	0	5	0	HOU 35	Field Goal	11	10:00	08:15	1:45	Punt	HOU 10	3	-5	0	-5	0	H0U 5	Punt
12	03:53	01:54	1:59	Downs	JAX 41	3	6	0	6	0	JAX 47	Punt	12	06:06	03:53	2:13	Kickoff	HOU 31	7	38	-10	28	1	HOU 47	Downs
			1.34 1.37 DOWNS DAX 41 3 0 0 0 DAX 47 Full													1:54	Punt	H0U 11	7	64	0	64	3	HOU 46	End Game

INDIVIDUAL GAME-BY-GAME STATS: RUSHING

RUSHI	NG:		TRAV	IS ETIENN	E JR.			JAM	IES ROBIN	SON			TREV	OR LAWR	NCE	
DATE	OPP.	NO.	YDS	AVG	LG	TD	NO.	YDS	AVG	LG	TD	NO.	YDS	AVG	LG	TD
09/11	at Washington	4	47	11.8	27	0	11	66	6.0	22	1	2	4	2.0	6	0
09/18	Indianapolis	9	20	2.2	6	0	23	64	2.8	37t	1	3	11	3.7	8	0
09/25	at L.A. Chargers	13	45	3.5	9	0	17	100	5.9	50t	1	3	7	2.3	6	0
10/02	at Philadelphia	8	32	4.0	11	0	8	29	3.6	9	0	2	7	3.5	7	0
10/09	Houston	10	71	7.1	30	0	10	27	2.7	9	0	4	29	7.3	12	0
10/16	at Indianapolis	10	86	8.6	48	0	12	54	4.5	14	0	6	23	3.8	13	2
10/23	N.Y. Giants	14	114	8.1	49	1	0	0	0.0		0	4	3	0.8	1t	1
10/30	Denver	24	156	6.5	49	1						3	15	5.0	9	0
11/06	Las Vegas	28	109	3.9	18	2						6	53	8.8	24	0
11/13	at Kansas City	11	45	4.1	10	0						4	26	6.5	18	0
11/27	Baltimore	2	3	1.5	3	0						2	1	0.5	1	0
12/04	at Detroit	13	54	4.2	13	0						4	32	8.0	12	0
12/11	at Tennessee	17	32	1.9	7	0						3	7	2.3	7	1
12/18	Dallas	19	103	5.4	16	0						3	21	7.0	11	0
12/22	at N.Y. Jets	22	83	3.8	19	0			INACTIVE			7	51	7.3	15	1
01/01	at Houston	9	108	12.0	62t	1						2	4	2.0	4	0
01/07	Tennessee															
TOTALS	3	213	1,108	5.2	62T	5	81	340	4.2	50T	3	58	294	5.1	24	5

RUSHII	NG:		JAN	YCAL HA	STY			J <i>F</i>	MAL AGNE	W			SN	OOP CONN	ER	
DATE	OPP.	NO.	YDS	AVG	LG	TD	NO.	YDS	AVG	LG	TD	NO.	YDS	AVG	LG	TD
09/11	at Washington	0	0	0.0		0	1	6	6.0	6	0			INACTIVE		
09/18	Indianapolis	0	0	0.0		0	2	1	0.5	2	0			INACTIVE		
09/25	at L.A. Chargers	0	0	0.0		0	0	0	0.0		0			INACTIVE		
10/02	at Philadelphia	0	0	0.0		0	0	0	0.0		0			INACTIVE		
10/09	Houston	1	6	6.0	6	0	1	3	3.0	3	0			INACTIVE		
10/16	at Indianapolis	3	57	19.0	61t	1	1	19	19.0	19	0			INACTIVE		
10/23	N.Y. Giants	1	6	6.0	6	0			INACTIVE					INACTIVE		
10/30	Denver	4	13	3.3	12	0			INACTIVE			0	0	0.0		0
11/06	Las Vegas	3	6	2.0	4	0	0	0	0.0		0	0	0	0.0		0
11/13	at Kansas City	1	4	4.0	4	0	0	0	0.0		0		DID NOT	PLAY (NON	-INJURY)	
11/27	Baltimore	12	28	2.3	13	0	0	0	0.0	-	0	3	11	3.7	5	0
12/04	at Detroit	0	0	0.0		0	1	3	3.0	3	0	1	6	6.0	6	0
12/11	at Tennessee	4	13	3.3	10	0	1	8	8.0	8	0		DID NOT	PLAY (NON	-INJURY)	
12/18	Dallas	1	13	13.0	13	0	3	52	17.3	30	0	1	3	3.0	3	0
12/22	at N.Y. Jets	3	10	3.3	6	0	0	0	0.0		0	2	5	2.5	3	0
01/01	at Houston	10	33	3.3	11	1	2	-6	-3.0		0	5	17	3.4	8	1
01/07	Tennessee															
TOTALS	5	43	189	4.4	61T	2	12	86	7.2	30	0	12	42	3.5	8	1

RUSHIN	NG:		7	ZAY JONES				EV	AN ENGRA	AM_			CHI	RISTIAN K	IRK	
DATE	OPP.	NO.	YDS	AVG	LG	TD	NO.	YDS	AVG	LG	TD	NO.	YDS	AVG	LG	TD
09/11	at Washington	0	0	0.0		0	0	0	0.0		0	0	0	0.0		0
09/18	Indianapolis	0	0	0.0		0	0	0	0.0		0	0	0	0.0		0
09/25	at L.A. Chargers	1	0	0.0		0	1	0	0.0		0	0	0	0.0		0
10/02	at Philadelphia			INACTIVE			0	0	0.0		0	1	3	3.0	3	0
10/09	Houston	0	0	0.0		0	0	0	0.0		0	0	0	0.0		0
10/16	at Indianapolis	0	0	0.0		0	0	0	0.0		0	1	4	4.0	4	0
10/23	N.Y. Giants	1	14	14.0	14	0	0	0	0.0		0	1	5	5.0	5	0
10/30	Denver	1	7	7.0	7	0	0	0	0.0		0	0	0	0.0		0
11/06	Las Vegas	0	0	0.0		0	0	0	0.0		0	0	0	0.0		0
11/13	at Kansas City	0	0	0.0		0	0	0	0.0	-	0	0	0	0.0		0
11/27	Baltimore	0	0	0.0		0	0	0	0.0		0	1	-5	-5.0	-5	0
12/04	at Detroit	0	0	0.0		0	0	0	0.0		0	0	0	0.0		0
12/11	at Tennessee	0	0	0.0		0	0	0	0.0		0	0	0	0.0		0
12/18	Dallas	0	0	0.0		0	0	0	0.0		0	0	0	0.0		0
12/22	at N.Y. Jets	1	-3	-3.0	-3	0	0	0	0.0		0	1	4	4.0	4	0
01/01	at Houston	0	0	0.0		0	1	13	13.0	13	0	0	0	0.0		0
01/07	Tennessee															
TOTALS	5	4	18	4.5	14	0	2	13	6.5	13	0	5	11	2.2	5	0

INDIVIDUAL GAME-BY-GAME STATS: RUSHING

RUSHIN	<u>G:</u>		C.J	. BEATHA	RD	
DATE	OPP.	NO.	YDS	AVG	LG	TD
09/11	at Washington		DID NOT I	PLAY (NON	I-INJURY)	
09/18	Indianapolis		DID NOT I	PLAY (NON	I-INJURY)	
09/25	at L.A. Chargers	1	-1	-1.0	-1	0
10/02	at Philadelphia		DID NOT I	PLAY (NON	I-INJURY)	
10/09	Houston		DID NOT I	PLAY (NON	I-INJURY)	
10/16	at Indianapolis		DID NOT I	PLAY (NON	I-INJURY)	
10/23	N.Y. Giants		DID NOT I	PLAY (NON	I-INJURY)	
10/30	Denver		DID NOT I	PLAY (NON	I-INJURY)	
11/06	Las Vegas		DID NOT I	PLAY (NON	I-INJURY)	
11/13	at Kansas City		DID NOT I	PLAY (NON	I-INJURY)	
11/27	Baltimore		DID NOT I	PLAY (NON	I-INJURY)	
12/04	at Detroit	0	0	0.0		0
12/11	at Tennessee		DID NOT I	PLAY (NON	I-INJURY)	
12/18	Dallas		DID NOT I	PLAY (NON	I-INJURY)	
12/22	at N.Y. Jets	3	-3	-1.0	-1	0
01/01	at Houston	0	0	0.0		0
01/07	Tennessee					
TOTALS		4	-4	-1.0	-1	0

INDIVIDUAL GAME-BY-GAME STATS: RECEIVING

RECEIVING:		<u>CH</u>	RISTIAN K	IRK				ZAY JONES	<u> </u>			EV	AN ENGRA	M.	
DATE OPP.	NO.	YDS	AVG	LG	TD	NO.	YDS	AVG	LG	TD	NO.	YDS	AVG	LG	TD
09/11 at Washington	6	117	19.5	49	0	6	65	10.8	18	0	4	28	7.0	11	0
09/18 Indianapolis	6	78	13.0	26	2	3	23	7.7	10	0	7	46	6.6	12	0
09/25 at L.A. Chargers	6	72	12.0	35	1	10	85	8.5	16	1	1	9	9.0	9	0
10/02 at Philadelphia	2	60	30.0	45	0			INACTIVE			1	16	16.0	16	0
10/09 Houston	1	11	11.0	6	0	3	12	4.0	7	0	6	69	11.5	28	0
10/16 at Indianapolis	4	24	6.0	12	1	5	42	8.4	18	0	5	40	8.0	16	0
10/23 N.Y. Giants	7	96	13.7	34	0	4	54	13.5	20	0	4	67	16.8	28	0
10/30 Denver	3	40	13.3	25	0	3	28	9.3	17	0	4	55	13.8	22t	1
11/06 Las Vegas	8	76	9.5	23	1	5	40	8.0	22	0	1	8	8.0	8	0
11/13 at Kansas City	9	105	11.7	24	2	8	68	8.5	14	0	3	14	4.7	7	0
11/27 Baltimore	4	46	11.5	17	0	11	145	13.2	29	0	1	4	4.0	4	0
12/04 at Detroit	6	104	17.3	37	0	2	16	8.0	10	0	5	30	6.0	7	1
12/11 at Tennessee	5	45	9.0	23	0	8	77	9.6	20t	1	11	162	14.7	25	2
12/18 Dallas	6	92	15.3	30	0	6	109	18.2	59t	3	8	62	7.8	13	0
12/22 at N.Y. Jets	3	22	7.3	12	0	1	14	14.0	14	0	7	113	16.1	36	0
01/01 at Houston	2	21	10.5	13	0	3	24	8.0	11	0	1	16	16.0	16	0
01/07 Tennessee															
TOTALS	78	1,009	12.9	49	7	78	802	10.3	59T	5	69	739	10.7	36	4

RECEIV	'ING:		MAR	VIN JONES	S JR.			TRAV	IS ETIENN	E JR.			J	AMAL AGNE	W	
DATE	OPP.	NO.	YDS	AVG	LG	TD	NO.	YDS	AVG	LG	TD	NO.	YDS	AVG	LG	TD
09/11	at Washington	4	38	9.5	12	0	2	18	9.0	23	0	1	6	6.0	6	0
09/18	Indianapolis	3	33	11.0	13	0	3	33	11.0	14	0	0	0	0.0		0
09/25	at L.A. Chargers	4	33	8.3	11t	1	3	30	10.0	16	0	1	17	17.0	17	0
10/02	at Philadelphia	0	0	0.0		0	0	0	0.0		0	4	50	12.5	24	2
10/09	Houston	7	104	14.9	37	0	3	43	14.3	20	0	0	0	0.0		0
10/16	at Indianapolis			INACTIVE			2	22	11.0	22	0	1	5	5.0	5	0
10/23	N.Y. Giants	4	57	14.3	28	0	1	5	5.0	5	0			INACTIVE		
10/30	Denver	0	0	0.0		0	3	6	2.0	6	0			INACTIVE		
11/06	Las Vegas	5	48	9.6	15	0	2	17	8.5	9	0	0	0	0.0		0
11/13	at Kansas City	1	33	33.0	33	0	3	28	9.3	24	0	3	4	1.3	6	0
11/27	Baltimore	3	22	7.3	10t	1	0	0	0.0		0	5	37	7.4	17	1
12/04	at Detroit	1	17	17.0	17	0	3	12	4.0	13	0	0	0	0.0		0
12/11	at Tennessee	1	22	22.0	22	0	0	0	0.0		0	3	36	12.0	16	0
12/18	Dallas	2	17	8.5	10t	1	2	24	12.0	13	0	2	12	6.0	7	0
12/22	at N.Y. Jets	3	15	5.0	7	0	3	29	9.7	22	0	1	8	8.0	8	0
01/01	at Houston	6	61	10.2	17	0	3	32	10.7	30	0	1	4	4.0	4	0
01/07	Tennessee															
TOTALS	5	44	500	11.4	37	3	33	299	9.1	30	0	22	179	8.1	24	3

RECEIV	ING:		D	AN ARNOL	D			JAL	YCAL HA	STY			JAM	IES ROBIN	SON	
DATE	OPP.	NO.	YDS	AVG	LG	TD	NO.	YDS	AVG	LG	TD	NO.	YDS	AVG	LG	TD
09/11	at Washington	0	0	0.0		0	0	0	0.0		0	1	3	3.0	3t	1
09/18	Indianapolis	1	8	8.0	8	0	0	0	0.0		0	2	14	7.0	10	0
09/25	at L.A. Chargers	0	0	0.0		0	0	0	0.0		0	3	16	5.3	7	0
10/02	at Philadelphia	1	26	26.0	26	0	2	22	11.0	15	0	0	0	0.0		0
10/09	Houston	1	20	20.0	20	0	0	0	0.0		0	2	12	6.0	10	0
10/16	at Indianapolis	0	0	0.0		0	0	0	0.0		0	1	1	1.0	1	0
10/23	N.Y. Giants	1	24	24.0	24	0	0	0	0.0	-	0	0	0	0.0		0
10/30	Denver	1	8	8.0	8	0	3	-3	-1.0	3	0					
11/06	Las Vegas	1	19	19.0	19	0	1	5	5.0	5	0					
11/13	at Kansas City	1	8	8.0	8	0	1	-1	-1.0	-1	0					
11/27	Baltimore	0	0	0.0		0	5	67	13.4	28t	1					
12/04	at Detroit	0	0	0.0		0	0	0	0.0		0					
12/11	at Tennessee	1	5	5.0	5	0	0	0	0.0	-	0					
12/18	Dallas	0	0	0.0		0	1	2	2.0	2	0					
12/22	at N.Y. Jets	1	17	17.0	17	0	1	11	11.0	11	0			INACTIVE		
01/01	at Houston	0	0	0.0		0	6	23	3.8	11	0					
01/07	Tennessee															
TOTALS	5	9	135	15.0	26	0	20	126	6.3	28T	1	9	46	5.1	10	1

INDIVIDUAL GAME-BY-GAME STATS: RECEIVING

RECEIVII	NG:		CHR	IS MANHE	RTZ				TIM JONES	<u> </u>			LU	KE FARRE	<u>LL</u>	
DATE	OPP.	NO.	YDS	AVG	LG	TD	NO.	YDS	AVG	LG	TD	NO.	YDS	AVG	LG	TD
09/11	at Washington	0	0	0.0		0	0	0	0.0		0	0	0	0.0		0
09/18	Indianapolis	0	0	0.0		0	0	0	0.0		0	0	0	0.0		0
09/25	at L.A. Chargers	0	0	0.0		0	0	0	0.0		0	0	0	0.0		0
10/02	at Philadelphia	1	0	0.0		0	0	0	0.0		0	0	0	0.0		0
10/09	Houston	2	15	7.5	12	0	0	0	0.0		0	0	0	0.0		0
10/16	at Indianapolis	0	0	0.0		0	1	20	20.0	20	0	1	11	11.0	11	0
10/23	N.Y. Giants	0	0	0.0		0	1	7	7.0	7	0	0	0	0.0		0
10/30	Denver	1	-1	-1.0	-1	0	0	0	0.0		0	0	0	0.0		0
11/06	Las Vegas	1	7	7.0	7	0	0	0	0.0	-	0	1	15	15.0	15	0
11/13	at Kansas City	0	0	0.0		0	0	0	0.0	-	0	0	0	0.0		0
11/27	Baltimore	0	0	0.0		0	0	0	0.0		0	0	0	0.0		0
12/04	at Detroit	0	0	0.0		0	1	3	3.0	3	0	1	3	3.0	3	0
12/11	at Tennessee	1	21	21.0	21	0	0	0	0.0		0	0	0	0.0		0
12/18	Dallas	0	0	0.0		0	0	0	0.0		0	0	0	0.0		0
12/22	at N.Y. Jets	0	0	0.0		0	0	0	0.0	-	0	0	0	0.0		0
01/01	at Houston	0	0	0.0		0	0	0	0.0		0	0	0	0.0		0
01/07	Tennessee															
TOTALS		6	42	7.0	21	0	3	30	10.0	20	0	3	29	9.7	15	0

INDIVIDUAL GAME-BY-GAME STATS: DEFENSIVE

					F	OYE:	SADE OLU	oku	N							R	AYSI	HAWN JE	NKIN	<u>s</u>								Di	VIN LLO	<u>/D</u>			
DATE	OPP.	s	Α	TK	TFL	TFLY	SK SKY	INT	FR	FF	PR	PD	s	A	TK	TFL	TFLY	SK SKY	INT	FR	FF	PR	PD	s	Α	TK	TFL	TFLY	SK SKY	INT	FR	FF	PR PD
09/11	at Washington	6	4	10	0	0	0.0 0.0	0	1	0	0	0	1	1	2	0	0	0.0 0.0	0	0	0	1	1	8	3	11	0	0	0.0 0.0	0	0	0	0 0
09/18	Indianapolis	3	1	4	0	0	0.0 0.0	0	0	0	2	1	2	1	3	0	0	0.0 0.0	1	0	0	0	4	3	3	6	0	0	0.0 0.0	1	0	0	0 3
09/25	at L.A. Chargers	7	1	8	0	0	0.0 0.0	0	1	0	1	0	4	1	5	0	0	0.0 0.0	0	0	0	0	0	5	2	7	0	0	0.0 0.0	1	0	0	0 3
10/02	at Philadelphia	12	4	16	3	4	0.0 0.0	0	0	0	0	0	4	2	6	0	0	0.0 0.0	0	0	0	0	1	4	10	14	0	0	0.0 0.0	0	0	0	0 0
10/09	Houston	6	2	8	2	8	1.0 8.0	0	0	0	2	0	7	5	12	0	0	0.0 0.0	0	0	0	0	0	6	5	11	0	0	0.0 0.0	0	0	0	0 0
10/16	at Indianapolis	6	6	12	0	0	0.0 0.0	0	0	0	1	0	7	1	8	0	0	0.0 0.0	0	0	0	0	1	5	2	7	0	0	0.0 0.0	0	0	0	0 0
10/23	N.Y. Giants	6	6	12	1	1	0.0 0.0	0	0	0	0	0	3	2	5	0	0	0.0 0.0	0	0	0	0	2	2	5	7	0	0	0.0 0.0	0	0	0	0 0
10/30	Denver	8	1	9	0	0	0.0 0.0	0	0	0	0	0	5	2	7	0	0	0.0 0.0	0	0	0	0	0	0	5	5	0	0	0.0 0.0	0	0	0	1 0
11/06	Las Vegas	7	2	9	1	0	0.0 0.0	0	0	0	0	0	2	3	5	1	2	0.0 0.0	0	0	0	0	0	1	0	1	0	0	0.0 0.0	0	1	0	1 1
11/13	at Kansas City	7	0	7	0	0	0.0 0.0	0	0	0	0	0	4	1	5	0	0	0.0 0.0	0	0	1	0	0	2	1	3	0	0	0.0 0.0	0	1	0	0 0
11/27	Baltimore	13	5	18	3	2	0.0 0.0	0	0	0	0	0	5	2	7	0	0	0.0 0.0	0	0	1	0	0	2	1	3	0	0	0.0 0.0	0	0	0	0 0
12/04	at Detroit	11	4	15	0	0	0.0 0.0	0	0	0	1	0	3	2	5	0	0	0.0 0.0	0	0	0	0	0	2	4	6	0	0	0.0 0.0	0	0	0	0 0
12/11	at Tennessee	10	4	14	0	0	0.0 0.0	0	0	0	0	0	3	1	4	0	0	0.0 0.0	0	0	0	0	0	4	4	8	0	0	0.0 0.0	0	0	0	0 0
12/18	Dallas	9	5	14	1	7	0.0 0.0	0	0	0	0	0	9	9	18	0	0	0.0 0.0	2	0	0	0	2	7	2	9	0	0	0.0 0.0	0	0	0	0 0
12/22	at N.Y. Jets	3	3	6	0	0	0.0 0.0	0	0	2	1	2	4	4	8	1	7	0.0 0.0	0	0	0	0	0	6	3	9	0	0	0.0 0.0	1	0	0	0 1
01/01	at Houston	4	5	9	0	0	0.0 0.0	0	0	0	0	1	4	1	5	1	0	0.0 0.0	0	0	0	0	0	1	4	5	0	0	0.0 0.0	0	0	0	0 0
01/07	Tennessee																					-											
TOTALS		118	53	171	11	22	1.0 8.0	0	2	2	8	4	67	38	105	3	9	0.0 0.0	3	0	2	1	11	58	54	112	0	0	0.0 0.0	3	2	0	2 8

																																		_		
						TYS	ON CA	MPB	ELL									<u>At</u>	NDRE CIS	<u>co</u>									لِ	OSH	ALLE	1				
DATE	OPP.	s	Α	TK	TFL	TFLY	SK S	KY	INT	FR	FF	PR	PD	S	Α	TK	TFL	TFLY	SK SKY	INT	FR	FF	PR	PD	S	A	TK	TFL	TFLY	SK	SKY	INT	FR	FF	PR P	PD
09/11	at Washington	2	1	3	0	0	0.0	0.0	1	0	0	0	1	5	0	5	0	0	0.0 0.0	0	0	0	0	0	3	1	4	2	10	0.0	0.0	0	0	1	1 (0
09/18	Indianapolis	3	0	3	0	0	0.0	0.0	0	0	0	0	0	4	2	6	0	0	0.0 0.0	1	0	0	0	1	2	1	3	1	9	2.0	11.0	0	0	1	2 (0
09/25	at L.A. Chargers	4	0	4	1	5	0.0	0.0	0	0	0	0	1	2	2	4	0	0	0.0 0.0	0	0	0	0	0	0	1	1	0	0	0.0	0.0	0	0	0	4	1
10/02	at Philadelphia	2	3	5	0	0	0.0	0.0	0	0	0	0	1	2	1	3	0	0	0.0 0.0	1	0	0	0	1	3	4	7	1	10	1.0	10.0	0	0	0	2 (0
10/09	Houston	4	2	6	0	0	0.0	0.0	0	0	0	0	0	1	1	2	0	0	0.0 0.0	0	0	0	0	0	1	0	1	1	0	0.0	0.0	0	0	0	0 (0
10/16	at Indianapolis	7	0	7	0	0	0.0	0.0	0	0	1	0	3	6	3	9	0	0	0.0 0.0	0	0	0	0	0	1	0	1	0	0	0.0	0.0	0	0	0	1 (0
10/23	N.Y. Giants	5	2	7	0	0	0.0	0.0	0	0	0	0	0	7	1	8	0	0	0.0 0.0	0	0	0	0	1	1	1	2	0	0	0.0	0.0	0	0	0	1 (0
10/30	Denver	3	2	5	0	0	0.0	0.0	1	0	0	0	1	3	1	4	0	0	0.0 0.0	0	0	0	0	1	2	0	2	0	0	0.0	0.0	0	0	0	1 (0
11/06	Las Vegas	2	0	2	0	0	0.0	0.0	0	0	0	0	1	2	4	6	0	0	0.0 0.0	0	0	0	0	1	1	2	3	0	0	0.0	0.0	0	0	0	0 (0
11/13	at Kansas City	2	0	2	0	0	0.0	0.0	0	0	0	0	0	3	0	3	0	0	0.0 0.0	1	0	0	0	2	4	3	7	0	0	0.0	0.0	0	0	0	1 (0
11/27	Baltimore	1	0	1	0	0	0.0	0.0	0	1	0	0	0	6	1	7	0	0	0.0 0.0	0	0	0	0	2	2	3	5	1	4	0.0	0.0	0	0	0	0 (0
12/04	at Detroit	4	0	4	0	0	0.0	0.0	0	0	0	0	1						INACTIVE						2	0	2	0	0	0.0	0.0	0	0	0	0	1
12/11	at Tennessee	0	1	1	0	0	0.0	0.0	0	0	0	0	3						INACTIVE						3	0	3	1	8	1.0	8.0	0	1	0	2 (0
12/18	Dallas	4	1	5	0	0	0.0	0.0	0	0	0	0	0	2	2	4	0	0	0.0 0.0	0	0	0	0	0	2	1	3	2	4	1.0	2.0	0	0	0	2 (0
12/22	at N.Y. Jets	7	0	7	1	4	0.0	0.0	0	0	0	0	2	1	2	3	1	8	1.0 8.0	0	0	0	1	0	2	0	2	1	0	0.0	0.0	0	0	0	0 (0
01/01	at Houston	2	1	3	0	0	0.0	0.0	0	1	0	0	0	1	0	1	0	0	0.0 0.0	0	0	0	0	0	3	3	6	0	0	1.0	9.0	0	0	1	3 (0
01/07	Tennessee																																			
TOTALS		52	13	65	2	9	0.0	0.0	2	2	1	0	14	45	20	65	1	8	1.0 8.0	3	0	0	1	9	32	20	52	10	45	6.0	40.0	0	1	3	20 2	2

					. !	DARI	<u>ous v</u>	VILL	AMS	<u> </u>								<u>TF</u>	E HERNI	<u> 100</u>								<u>R0</u>	<u>Y RO</u>	BERT	SON-H	HAR	<u>RIS</u>			
DATE	OPP.	s	Α	TK	TFL	TFLY	SK :	SKY	INT	FR	FF	PR	PD	s	A	TK	TFL	TFLY	SK SK	INT	FR	FF	PR	PD	S	Α	TK	TFL	TFLY	SK	SKY	INT	FR	FF	PR I	PD
09/11	at Washington	3	0	3	1	1	0.0	0.0	0	0	0	0	0	0	0	0	0	0	0.0 0.0	0	0	0	0	0	1	2	3	0	0	0.0	0.0	0	0	0	0	1
09/18	Indianapolis	0	1	1	0	0	0.0	0.0	0	0	0	0	0	0	0	0	0	0	0.0 0.0	0	0	0	0	0	3	0	3	2	12	1.0	8.0	0	0	0	2	0
09/25	at L.A. Chargers	3	1	4	0	0	0.0	0.0	0	0	0	0	2	5	1	6	0	0	0.0 0.0	0	0	0	0	1	1	0	1	0	0	0.0	0.0	0	0	0	0	0
10/02	at Philadelphia	1	0	1	0	0	0.0	0.0	0	0	0	0	1	0	0	0	0	0	0.0 0.0	0	0	0	0	0	3	6	9	1	1	0.0	0.0	0	0	0	0	0
10/09	Houston	0	0	0	0	0	0.0	0.0	0	0	0	0	1	0	0	0	0	0	0.0 0.0	0	0	0	0	0	1	0	1	0	0	0.0	0.0	0	0	0	0	0
10/16	at Indianapolis	1	1	2	0	0	0.0	0.0	0	0	0	0	0	0	0	0	0	0	0.0 0.0	0	0	0	0	0	0	2	2	0	0	0.0	0.0	0	0	0	1	1
10/23	N.Y. Giants	5	3	8	0	0	0.0	0.0	0	0	0	0	3	1	2	3	0	0	0.0 0.0	0	0	0	0	1	2	0	2	1	4	0.0	0.0	0	0	0	1	0
10/30	Denver	0	3	3	0	0	0.0	0.0	0	0	0	0	1	5	0	5	0	0	0.0 0.0	0	0	0	0	0	3	1	4	0	0	0.0	0.0	0	0	0	0	0
11/06	Las Vegas	3	1	4	0	0	0.0	0.0	0	0	0	0	1	3	0	3	0	0	0.0 0.0	0	0	1	0	1	2	0	2	1	3	0.0	0.0	0	0	0	0	0
11/13	at Kansas City	3	0	3	0	0	0.0	0.0	0	0	0	0	0	1	0	1	0	0	0.0 0.0	0	0	0	0	0	2	0	2	0	0	0.0	0.0	0	0	0	1	0
11/27	Baltimore	2	1	3	0	0	0.0	0.0	0	0	0	0	0						INACTIV	:					0	1	1	0	0	0.0	0.0	0	0	0	0	0
12/04	at Detroit	2	1	3	0	0	0.0	0.0	0	0	0	0	2						INACTIV						0	1	1	0	0	0.0	0.0	0	0	0	0	0
12/11	at Tennessee	2	1	3	1	0	0.0	0.0	0	0	0	0	1	1	2	3	0	0	0.0 0.0	0	0	0	0	2	1	2	3	0	0	0.0	0.0	0	0	0	0	1
12/18	Dallas	1	1	2	0	0	0.0	0.0	0	0	0	0	1	4	0	4	0	0	0.0 0.0	0	0	0	0	0	5	0	5	0	0	0.0	0.0	0	0	0	0	0
12/22	at N.Y. Jets	1	0	1	0	0	0.0	0.0	0	0	0	0	2	4	0	4	1	1	0.0 0.0	0	1	0	0	0	1	1	2	1	8	1.0	8.0	0	0	0	2	1
01/01	at Houston	2	2	4	0	0	0.0	0.0	0	0	0	0	0	2	1	3	0	0	0.0 0.0	0	0	0	0	0	1	1	2	0	0	0.0	0.0	0	0	0	2	0
01/07	Tennessee																																			
TOTALS		29	16	45	2	1	0.0	0.0	0	0	0	0	15	26	6	32	1	1	0.0 0.0	0	1	1	0	5	26	17	43	6	28	2.0	16.0	0	0	0	9	4

INDIVIDUAL GAME-BY-GAME STATS: DEFENSIVE

	DAVON HAM	ILTON	SHAQUILL GRIFFIN	TRAVON WALKER
DATE OPP.	S A TK TFL TFLY SK SKY			S A TK TFL TFLY SK SKY INT FR FF PR PD
09/11 at Washington	1 1 2 1 1 0.0 0.0			3 1 4 1 8 1.0 8.0 1 0 0 1 1
09/18 Indianapolis	1 0 1 0 0 0.0 0.0			2 0 2 0 0 0.0 0.0 0 0 0 1 0
09/25 at L.A. Chargers	0 0 0 0 0 0.0 0.0			0 2 2 0 0 0.0 0.0 0 0 0 0 1
10/02 at Philadelphia	3 2 5 0 0 0.0 0.0			3 2 5 1 2 0.0 0.0 0 0 0 0 0
10/09 Houston	1 1 2 0 0 0.0 0.0			3 2 5 0 0 0.0 0.0 0 0 0 0 0
10/16 at Indianapolis	2 4 6 0 0 0.0 0.0		7 2 9 2 4 0.0 0.0 0 0 0 0 2 1	
10/23 N.Y. Giants	3 4 7 1 1 0.0 0.0			2 3 5 1 2 1.0 2.0 0 0 0 1 0
10/30 Denver	3 1 4 0 0 0.0 0.0		INJURED RESERVE 1	
11/06 Las Vegas	1 2 3 1 2 0.0 0.0			2 0 2 0 0 0.0 0.0 0 0 0 0 0
11/13 at Kansas City	1 0 1 0 0 0.0 0.0			1 1 2 0 0 0.0 0.0 0 0 0 1 0
11/27 Baltimore	1 2 3 1 1 1.0 1.0			0 1 1 0 0 0.0 0.0 0 0 0 0 0
12/04 at Detroit	0 5 5 0 0 0.5 1.0			2 3 5 1 6 0.0 0.0 0 0 0 1 0
12/11 at Tennessee	1 0 1 0 0 0.0 0.0			2 1 3 0 0 1.0 9.0 0 0 1 1 0
12/18 Dallas	3 1 4 0 0 0.0 0.0		INJURED RESERVE	INACTIVE
12/10 Dattas 12/22 at N.Y. Jets	2 2 4 1 5 1.0 5.0		INJURED RESERVE	INACTIVE
01/01 at Houston	1 1 2 0 0 0.0 0.0			0 0 0 0 0 0.0 0.0 0 0 0 1 0
01/07 Tennessee	1 1 2 0 0 0.0 0.0		MBONES NESERVE	3 0 0 0 0 0.0 0.0 0 0 0 1 0
TOTALS	24 26 50 5 10 2.5 7.0	0 0 1 1 6 1	23 6 29 3 4 0.0 0.0 0 0 0 4 2	22 23 45 4 18 3.5 23.0 1 0 1 9 2
TOTALS	- 24 - 20 - 30 - 3 - 10 - 2.5 /.0	,	23 0 27 3 4 0.0 0.0 0 0 0 0 4 2	2 23 43 4 10 3.3 23.0 1 0 1 7 2
	ANDREW WIN	NGARD	CHAD MUMA	ARDEN KEY
DATE OPP.	S A TK TFL TFLY SK SKY			S A TK TFL TFLY SK SKY INT FR FF PR PD
09/11 at Washington	0 0 0 0 0 0.0 0.0	0 0 0 0 0	0 0 0 0 0 0.0 0.0 0 0 0 0 0	0 0 0 0 0 0.0 0.0 0 0 0 0
09/18 Indianapolis	0 0 0 0 0 0.0 0.0	0 0 0 0 0	0 0 0 0 0 0.0 0.0 0 0 0 0 1	1 0 1 1 8 1.0 8.0 0 0 0 1 0
09/25 at L.A. Chargers	0 0 0 0 0 0.0 0.0			1 0 1 1 0 0.0 0.0 0 0 0 0 0
10/02 at Philadelphia	0 0 0 0 0 0.0 0.0	0 0 0 0 0	0 0 0 0 0 0.0 0.0 0 0 0 0 0	1 0 1 0 0 0.0 0.0 0 0 0 0 0
10/09 Houston	0 0 0 0 0 0.0 0.0			0 0 0 0 0 0.0 0.0 0 0 0 2 0
10/16 at Indianapolis	0 0 0 0 0 0.0 0.0	0 0 0 0 0	0 0 0 0 0 0.0 0.0 0 0 0 0 0	1 0 1 0 0 0.0 0.0 0 0 0 0 0
10/23 N.Y. Giants	0 0 0 0 0 0.0 0.0			2 0 2 0 0 0.0 0.0 0 0 0 0
10/30 Denver	0 0 0 0 0 0.0 0.0		0 0 0 0 0 0.0 0.0 0 0 0 0 0	
11/06 Las Vegas	1 0 1 0 0 0.0 0.0			0 1 1 0 0 0.0 0.0 0 0 0 0 0
11/13 at Kansas City	0 0 0 0 0 0.0 0.0			2 0 2 0 0 0.0 0.0 0 0 0 0 0
11/27 Baltimore	1 1 2 0 0 0.0 0.0	0 0 1 0 0	4 5 9 0 0 0.0 0.0 0 0 0 0 0	0 0 0 0 0 0.0 0.0 1 1
12/04 at Detroit	7 2 9 0 0 0.0 0.0			2 1 3 0 0 0.0 0.0 0 0 0 0 0
12/11 at Tennessee	6 1 7 1 1 0.0 0.0	0 1 0 0 1 1		2 2 4 1 6 1.0 6.0 0 1 0 2 0
12/18 Dallas	0 0 0 0 0 0.0 0.0	0 0 0 0 0	0 0 0 0 0 0.0 0.0 0 0 0 0 0	1 2 3 1 8 1.5 9.5 0 0 0 2 0
12/22 at N.Y. Jets	1 0 1 1 0 0.0 0.0	0 0 0 0 0	0 0 0 0 0 0.0 0.0 0 0 0 0 0	0 1 1 0 0 0.0 0.0 0 0 0 1 0
01/01 at Houston	2 0 2 0 0 0.0 0.0	0 0 0 0 0	3 2 5 0 0 0.0 0.0 0 0 0 1 0	1 1 2 0 0 0.0 0.0 0 0 0 1 0
01/07 Tennessee				
TOTALS	18 4 22 2 1 0.0 0.0	1 0 1 1 1	17 14 31 2 2 1.5 2.0 0 0 0 3 1 1	15 9 24 5 29 4.5 30.5 0 1 0 12 2
				<u> </u>
	DAWUANE S	<u> MOOT</u>	<u>FOLORUNSO FATUKASI</u>	ADAM GOTSIS
DATE OPP.	S A TK TFL TFLY SK SK	Y INT FR FF PR PD	S A TK TFL TFLY SK SKY INT FR FF PR PD	S A TK TFL TFLY SK SKY INT FR FF PR PD
09/11 at Washington	1 0 1 0 0 0.0 0.0	0 0 0 0 1 0	3 0 3 0 0 0.0 0.0 0 0 0 1	1 0 1 0 0 0.0 0.0 0 0 0 0 0
09/18 Indianapolis	0 0 0 0 0 0.0 0.0			2 0 2 1 4 1.0 4.0 0 0 0 3 0
09/25 at L.A. Chargers	2 0 2 0 0 1.0 11.			1 0 1 1 3 0.0 0.0 0 0 0 0 0
10/02 at Philadelphia	0 1 1 0 0 0.5 1.5			0 4 4 0 0 0.5 1.5 0 0 0 2 1
10/09 Houston	1 0 1 0 0 0.0 0.0			1 0 1 0 0 0.0 0.0 0 0 0 1
10/16 at Indianapolis	0 0 0 0 0 0.0 0.0			1 1 2 1 4 0.0 0.0 0 0 0 0 0
10/23 N.Y. Giants	0 1 1 0 0 0.0 0.0		3 0 3 0 0 0.0 0.0 0 0 0 0 0	INACTIVE
10/30 Denver	1 2 3 1 7 1.5 11.		1 4 5 0 0 0.0 0.0 0 0 0 1	INACTIVE
11/06 Las Vegas	2 0 2 2 11 2.0 11.			0 0 0 0 0.0 0.0 0 0 0 0
11/13 at Kansas City	1 0 1 0 0 0.0 0.0			0 1 1 0 0 0.0 0.0 0 0 0 0
11/27 Baltimore	0 0 0 0 0 0.0 0.0			0 1 1 0 0 0.0 0.0 0 0 0 0 0
12/04 at Detroit	1 2 3 0 0 0.0 0.0	0 0 0 0 0	0 2 2 0 0 0.0 0.0 0 0 0 0 0	0 0 0 0 0.00.00 0 0 0 0
12/11 at Tennessee	0 0 0 0 0 0.0 0.0			0 0 0 0 0 0.0 0.0 0 0 1 0
12/18 Dallas	4 2 6 3 3 0.0 0.0	0 0 0 0 2 1		0 1 1 0 0 0.0 0.0 0 0 0 0 0
12/22 at N.Y. Jets	1 0 1 0 0 0.0 0.0		INACTIVE	1 0 1 0 0 0.0 0.0 0 0 0 0
01/01 at Houston	INJURED RES	SERVE	0 0 0 0 0 0.0 0.0 0 0 1 0	0 0 0 0 0 0.0 0.0 0 0 0 2 0
01/07 Tennessee				
TOTALS	1/ 0 22 / 21 50 2/	F 0 1 1 12 2	12 0 22 2 5 15 5 5 0 0 0 2 2	7 0 15 2 11 1555 0 0 0 2

INDIVIDUAL GAME-BY-GAME STATS: DEFENSIVE

																															-							
						<u>CC</u>	JKE	PETE	:RS									K'LA	VON C	HAI	SSUN									GRI	:G0	RY JI	JNIC	<u>DK</u>				
DATE	OPP.	s	Α	ΤK	TFL	TFLY	SK	SKY	INT	FR	FF	PR	PD	s	Α	TK	TFL	TFLY	SK	SKY	INT	FR	FF	PR	PD	S	A '	TK	TFL	TFLY	SK	SK	Y IN	NT I	FR F	FF I	PR	PD
09/11	at Washington					PF	RACT	CE SQL	JAD					1	0	1	0	0	0.0	0.0	0	0	0	0	0					PI	RACT	ICE S	QUAE)				
09/18	Indianapolis					PF	RACT	CE SQL	JAD					0	1	1	0	0	0.0	0.0	0	0	0	0	0					PI	RACT	ICE S	QUAE)				
09/25	at L.A. Chargers					PF	RACT	CE SQL	JAD					0	0	0	0	0	0.0	0.0	0	0	0	0	0					PI	RACT	ICE S	QUAE	,				
10/02	at Philadelphia					PF	RACT	CE SQL	JAD										INAC	TIVE										PI	RACT	ICE S	QUAE	,				
10/09	Houston					PF	RACT	CE SQL	JAD					0	0	0	0	0	0.0	0.0	0	0	0	0	0					PI	RACT	ICE S	QUAE)				
10/16	at Indianapolis	0	0	0	0	0	0.0	0.0	0	0	0	1	0				_	IN	URED	RESE	RVE			_						PI	RACT	ICE S	QUAE	,				
10/23	N.Y. Giants	0	1	1	0	0	0.0	0.0	0	0	0	0	0					IN.	URED .	RESE	RVE									PI	RACT	ICE S	QUAE)				
10/30	Denver	0	0	0	0	0	0.0	0.0	0	0	0	0	0					IN	URED .	RESE	RVE									Pi	RACT	ICE S	QUAE	,				
11/06	Las Vegas	1	1	2	1	1	0.0	0.0	0	0	0	0	0					IN	IURED .	RESE	RVE									PI	RACT	ICE S	QUAE)				
11/13	at Kansas City	1	0	1	1	3	0.0	0.0	0	0	0	0	0					IN.	URED .	RESE	RVE									PI	RACT	ICE S	QUAE	,				
11/27	Baltimore	1	1	2	1	0	0.0	0.0	0	0	0	0	0			INJUF	RED F	RESERV	/E - DE	SIGNA	TED F	OR R	ETUR	٧						PI	RACT	ICE S	QUAE	,				
12/04	at Detroit	0	0	0	0	0	0.0	0.0	0	0	0	0	0			INJUF	RED F	RESERV	/E - DE	SIGNA	TED F	OR R	ETUR	٧						PI	RACT	ICE S	QUAE	,				
12/11	at Tennessee						INA	CTIVE						0	1	1	0	0	0.0	0.0	0	0	0	0	0					PI	RACT	ICE S	QUAE)				
12/18	Dallas	1	0	1	0	0	0.0	0.0	0	0	0	0	0	0	0	0	0	0	0.0	0.0	0	0	0	1	0					Pi	RACT	ICE S	QUAE	,				
12/22	at N.Y. Jets	0	0	0	0	0	0.0	0.0	0	0	0	0	0	1	0	1	0	0	0.0	0.0	0	0	0	0	0						IN.	ACTIV	Έ					
01/01	at Houston	1	1	2	0	0	0.0	0.0	0	0	0	0	0	3	1	4	1	9	1.0	9.0	0	0	0	1	0	5	1	6	0	0	0.0	0.0	0 (0	0 1	0	0	0
01/07	Tennessee																•																					
TOTALS		5	4	9	3	4	0.0	0.0	0	0	0	1	0	5	3	8	1	9	1.0	9.0	0	0	0	2	0	5	1	6	0	0	0.	0.0	0 (0	0 (0	0	0

						MON	ITARIC I	RO	WN								SHA	AQUI	LLE (UAR	TERM	AN								CHRI	S CL	AYBR	OOK	s			
DATE	OPP.	s	Α	TK	TFL	TFLY			_	FR	FF	PR	PD	s	Α	TK	_	TFLY		SKY	INT	FR	FF	PR	PD	s	Α	TK	TFL			SKY	INT	FR	FF	PR	PD
09/11	at Washington						INACTIV	Έ						0	0	0	0	0	0.0	0.0	0	0	0	0	0	0	0	0	0	0	0.0	0.0	0	0	0	0	0
09/18	Indianapolis						INACTIV	Έ						0	0	0	0	0	0.0	0.0	0	0	0	0	0	0	0	0	0	0	0.0	0.0	0	0	0	0	0
09/25	at L.A. Chargers	0	0	0	0	0	0.0 0.	0	0	0	0	0	0	0	0	0	0	0	0.0	0.0	0	0	0	0	0	0	0	0	0	0	0.0	0.0	0	0	0	0	0
10/02	at Philadelphia						INACTIV	Έ						0	0	0	0	0	0.0	0.0	0	0	0	0	0	0	0	0	0	0	0.0	0.0	0	0	0	0	0
10/09	Houston						INACTIV	Έ						0	0	0	0	0	0.0	0.0	0	0	0	0	0	0	0	0	0	0	0.0	0.0	0	0	0	0	0
10/16	at Indianapolis						INACTIV	Έ						0	0	0	0	0	0.0	0.0	0	0	0	0	0	0	0	0	0	0	0.0	0.0	0	0	0	0	0
10/23	N.Y. Giants	0	0	0	0	0	0.0 0.	0	0	0	0	0	0	0	0	0	0	0	0.0	0.0	0	0	0	0	0	0	0	0	0	0	0.0	0.0	0	0	0	0	0
10/30	Denver	0	0	0	0	0	0.0 0.	0	0	0	0	0	0	0	0	0	0	0	0.0	0.0	0	0	0	0	0	0	0	0	0	0	0.0	0.0	0	0	0	0	0
11/06	Las Vegas	1	1	2	0	0	0.0 0.	0	0	0	0	0	0	0	0	0	0	0	0.0	0.0	0	0	0	0	0	0	0	0	0	0	0.0	0.0	0	0	0	0	0
11/13	at Kansas City	3	0	3	0	0	0.0 0.	0	0	0	0	0	0	0	0	0	0	0	0.0	0.0	0	0	0	0	0	1	0	1	0	0	0.0	0.0	0	0	0	0	0
11/27	Baltimore	0	0	0	0	0	0.0 0.	0	0	0	0	0	0	0	0	0	0	0	0.0	0.0	0	0	0	0	0	1	0	1	0	0	0.0	0.0	0	0	0	0	0
12/04	at Detroit	0	0	0	0	0	0.0 0.	0	0	0	0	0	0	0	0	0	0	0	0.0	0.0	0	0	0	0	0	1	0	1	0	0	0.0	0.0	0	0	0	0	0
12/11	at Tennessee	0	0	0	0	0	0.0 0.	0	0	0	0	0	0	1	0	1	0	0	0.0	0.0	0	0	1	0	0	0	0	0	0	0	0.0	0.0	0	0	0	0	0
12/18	Dallas						INACTIV	Έ						0	0	0	0	0	0.0	0.0	0	0	0	0	0	0	0	0	0	0	0.0	0.0	0	0	0	0	0
12/22	at N.Y. Jets						INACTIV	Έ						0	0	0	0	0	0.0	0.0	0	0	0	0	0	0	0	0	0	0	0.0	0.0	0	0	0	0	0
01/01	at Houston						INACTIV	Έ						2	1	3	0	0	0.0	0.0	0	0	0	0	0	0	0	0	0	0	0.0	0.0	0	0	0	0	0
01/07	Tennessee																•		•	·									•		•						
TOTALS		4	1	5	0	0	0.0 0.	0	0	0	0	0	0	3	1	4	0	0	0.0	0.0	0	0	1	0	0	3	0	3	0	0	0.0	0.0	0	0	0	0	0

						DAI	NIEL THO	MAS								JE	REM	IAH L	LEDB	ETTE	R								DE.	SHA	AN DI	KON				
DATE	OPP.	s	Α	ΤK	TFL	TFLY	SK SKY	INT	FR	FF	PR	PD	s	Α	ΤK	TFL	TFLY	SK	SKY	INT	FR	FF	PR	PD	s	Α	TK	TFL	TFLY	SK	SKY	INT	FR	FF	PR	PD
09/11	at Washington						INACTIVE																							INA	CTIVE					
09/18	Indianapolis						INACTIVE																							INA	CTIVE					
09/25	at L.A. Chargers	0	0	0	0	0	0.0 0.0	0	0	0	0	0																		INA	CTIVE					
10/02	at Philadelphia	0	0	0	0	0	0.0 0.0	0	0	0	0	0													0	0	0	0	0	0.0	0.0	0	0	0	0	0
10/09	Houston	0	0	0	0	0	0.0 0.0	0	0	0	0	0																		INA	CTIVE					
10/16	at Indianapolis	0	0	0	0	0	0.0 0.0	0	0	0	0	0					PRA	ACTIC	E SQU	IAD										INA	CTIVE					
10/23	N.Y. Giants	0	0	0	0	0	0.0 0.0	0	0	0	0	0					PRA	ACTIC	E SQU	IAD					0	1	1	0	0	0.0	0.0	0	0	0	0	0
10/30	Denver	0	0	0	0	0	0.0 0.0	0	0	0	0	0					PRA	ACTIC	E SQU	IAD					0	0	0	0	0	0.0	0.0	0	0	0	0	0
11/06	Las Vegas	0	0	0	0	0	0.0 0.0	0	0	0	0	0					PRA	ACTIC	E SQU	IAD								•		INA	CTIVE					
11/13	at Kansas City	0	0	0	0	0	0.0 0.0	0	0	0	0	0					PRA	ACTIC	E SQU	IAD										INA	CTIVE					\neg
11/27	Baltimore	0	0	0	0	0	0.0 0.0	0	0	0	0	0					PRA	ACTIC	E SQU	IAD										INA	CTIVE					
12/04	at Detroit	0	0	0	0	0	0.0 0.0	0	0	0	0	0					PRA	ACTIC	E SQU	IAD										INA	CTIVE					\Box
12/11	at Tennessee	2	1	3	0	0	0.0 0.0	0	0	0	0	0					PRA	ACTIC	E SQU	IAD										INA	CTIVE					
12/18	Dallas	0	0	0	0	0	0.0 0.0	0	0	0	0	0					PRA	ACTIC	E SQU	IAD										INA	CTIVE					
12/22	at N.Y. Jets	0	0	0	0	0	0.0 0.0	0	0	0	0	0	0	0	0	0	0	0.0	0.0	0	0	0	1	0						INA	CTIVE					
01/01	at Houston	0	0	0	0	0	0.0 0.0	0	0	0	0	0					ON	INACT	IVE L	IST										INA	CTIVE					\neg
01/07	Tennessee																																			
TOTALS		2	1	3	0	0	0.0 0.0	0	0	0	0	0	0	0	0	0	0	0.0	0.0	0	0	0	1	0	0	1	1	0	0	0.0	0.0	0	0	0	0	0

GAME-BY-GAME TEAM OFFENSE

			20	22 DEC	III AD C	EACON	IACIIA	DC CAN	IE DV C	AME OF	TENCE							
	09/11	09/18	09/25	10/02	10/09	10/16	10/23	10/30	11/06	11/13	11/27	12/04	12/11	12/18	12/22	01/01	01/07	
	@	0.,.0	@	@	.0,0,	@	.0,20	.0,00	, 00	@	, _,	@	@	.2, .0	@	@	0.,0,	
	WAS	IND	LAC	PHI	HOU	IND	NYG	DEN	LV	KC	BAL	DET	TEN	DAL	NYJ	HOU	TEN	Totals
FIRST DOWNS	0.4	0.1	0.5	10	00	0.5	0.17	0.4	00	15	10	1,	00	0.4	10	00		222
Total	24 6	21 6	25 8	13 3	22 6	25 13	27 7	24 12	22 10	17 3	18 1	14 5	22 3	26 13	19 9	20 7		339 112
Rushing	o 13	o 14	o 16	3 9	o 15	8	, 15	6	12	ა 14	16	9	ა 18	13	10	10		198
Passing Penalty	5	1	1	1	1	4	5	6	0	0	10	0	1	0	0	3		29
							<u> </u>									<u> </u>		2,
THIRD DOWNS	12	15	15	7	14	10	13	11	15	14	13	12	13	12	16	12		204
Attempts Converted	3	6	8	2	6	5	6	4	9	4	4	3	6	8	7	4		85
Percentage	25.0%	40.0%	53.3%	28.6%	42.9%	50.0%	46.2%	36.4%	60.0%	28.6%	30.8%	25.0%	46.2%	66.7%	43.8%	33.3%		41.7%
FOURTH DOWNS	20.070	40.070	00.070	20.070	42.770	00.070	40.270	00.470	00.070	20.070	00.070	20.070	40.270	00.770	40.070	00.070		
Attempts	1	3	3	1	3	2	4	0	0	2	3	4	1	0	0	0		27
Converted	Ö	2	2	Ö	0	1	2	0	0	2	2	3	Ö	0	0	0		14
Percentage	0.0%	66.7%		0.0%	0.0%	50.0%	50.0%	Ō	0	100.0%	66.7%	75.0%	0.0%	0	0	0		51.9%
TOT. OFFENSE																		
Net Yards	383	331	413	219	422	379	452	305	403	315	332	266	428	503	365	337		5,853
Plays	62	67	75	46	73	59	65	65	68	61	61	55	67	70	71	60		1,025
Avg./Play	6.2	4.9	5.5	4.8	5.8	6.4	7.0	4.7	5.9	5.2	5.4	4.8	6.4	7.2	5.1	5.6		5.7
RUSHING																		
Net Yards	123	96	151	71	136	243	142	191	168	75	38	95	60	192	147	169		2,097
Rush. Att.	18	37	36	19	26	33	21	32	37	16	20	19	25	27	39	29		434
Avg./Att.	6.8	2.6	4.2	3.7	5.2	7.4	6.8	6.0	4.5	4.7	1.9	5.0	2.4	7.1	3.8	5.8		4.8
PASSING																		
Net Yards	260	235	262	148	286	136	310	114	235	240	294	171	368	311	218	168		3,756
Attempts	42	30	39	23	47	22	44	31	31	40	37	34	42	42	31	29		564
Completions	24	25	28	11	25	20	22	18	25	29	29	19	30	27	20	22		374
Intercepted	1	0	0	1	2	0	0	2	0	0	0	0	0	1	0	2		9
Gross Yards	275	235	262	174	286	165	310	133	235	259	321	185	368	318	229	181		3,936
Sacked	2.0	0.0	0.0	4.0	0.0	4.0	0.0	2.0	0.0	5.0	4.0	2.0	0.0	1.0	1.0	2.0		27.0
Yards Lost	15	0	0	26	0	29	0	19	0	19	27	14	0	7	11	13		180
<u>ADVANCES</u>																		
Rushes	18	37	36	19	26	33	21	32	37	16	20	19	25	27	39	29		434
Completions	24	25	28	11	25	20	22	18	25	29	29	19	30	27	20	22		374
Totals	42	62	64	30	51	53	43 9	50	62	45	49	38 9	55	54	59	51		808
Total Drives	11	11	11	11	10	10	7	11	11	11	10	9	12	13	10	12		172
PENALTIES	40	_	•	,		,	10	_	,	_	,	_	•	,	•	•		۰,
Number	13	3	2	4	6	4	13	5	4	5 30	4	5	9	4	3	2		86
Yards	90	19	10	38	48	44	81	54	30	30	19	24	70	37	25	30		649
FUMBLES		0	0	-	0	0				•	0		0	•				40
Number	1	0	0	5	0	2	1	1	1	0	2	1	0	2	1	1		18
Lost	0	0	0	4	0	1	1	0	ı	0	1	1	0	2	1	0		12
PUNTING	450	000	-,	4.0	450	454	407	000	4.0	004	001	100	100	4.0		045		
Yards	150	228	56	160	159	151	106	287	163	281	206	137	133	160	64	217		2,658
Punts	3 42.7	5	1 50.0	3 52.7	3	3 44.0	2	6	3	6	3	3	3	3	2	5		54 43.3
Net Avg.	50.0	37.8 45.6	56.0	53.3	48.7 53.0	50.3	52.0 53.0	40.8 47.8	44.7 54.3	38.3 46.8	55.3 68.7	39.0 45.7	43.0 44.3	48.0 53.3	32.0 32.0	40.2 43.4		43.3 49.2
Gross Avg.	50.0	43.0	30.0	JJ.J	J3.U	50.5	JJ.U	47.0	54.5	40.0	00.7	43.7	44.3	33.3	32.0	43.4		47.2
SCORING Deinte	22	24	38	21	6	27	17	17	27	17	28	14	36	40	19	31		384
Points Q1	3	24 7	38 0	14	3	7	8	7	0	0	28 0	3	36 7	40 0	3	31 7		69
Q2	0	10	16	0	3	7	3	3	10	7	10	3	13	7	10	14		116
Q3	9	7	15	0	0	7	6	0	7	3	0	8	13	, 17	3	7		102
Q4	10	0	7	7	0	6	0	7	10	7	18	0	3	10	3	3		91
OT	0	0	0	0	0	0	0	0	0	Ó	0	0	0	6	0	0		6
TD Rushing	1	1	1	0	0	3	2	1	2	Ö	0	0	1	0	1	3		16
TD Passing	1	2	3	2	0	1	0	1	1	2	3	1	3	4	0	0		24
TD KO Returns	0	0	0	0	0	0	0	0	0	0	0	0	0	0	0	0		0
TD Punt Returns	0	0	0	0	0	0	0	0	0	0	0	0	0	0	0	0		0
TD Sp. Teams	0	0	0	0	0	0	0	0	0	0	0	0	0	0	0	0		0
TD Def. Returns	0	0	0	1	0	0	0	0	0	0	0	0	0	1	0	1		3
FG Attempts	4	1	3	0	2	0	1	1	3	3	2	2	3	2	5	1		33
FG Made	3	1	3	0	2	0	1	1	2	1	2	2	3	2	4	1		28
Safety	0	0	0	0	0	0	0	0	0	0	0	0	0	0	0	0		0
2-Pt Attempts	1	0	1	0	0	1	1	0	0	0	1	1	1	0	0	0		7 4
																		-
2-Pt Made Time of Possession	0 27:03	0 38:15	1 38:27	0 20:09	0 28:13	0 31:11	1 25:50	0 34:04	0 32:25	0 31:39	1 27:21	1 23:10	0 32:52	0 27:42	0 34:52	0 29:30		482:43

GAME-BY-GAME TEAM DEFENSE

			20	22 DEC	III AD C	FACON	LACILA	DC CAL	AE DV C	AME DE	FENCE							
	09/11	09/18	09/25	10/02	10/09	10/16	10/23	10/30	11/06	11/13	11/27	12/04	12/11	12/18	12/22	01/01	01/07	
	@	07/10	@	@	10,07	@	10,20	10,00	11/00	@	11/2/	@	@	12,10	@	@	01,07	
	WAS	IND	LAC	PHI	HOU	IND	NYG	DEN	LV	KC	BAL	DET	TEN	DAL	NYJ	HOU	TEN	Totals
FIRST DOWNS		_																
Total	26	9	16	25	15	29	27	18	16	26	24	31	22	24	10	13		331
Rushing	7	3	2	14	7	4	13	7	5	7	13	8	7	9	1	3		110
Passing	16 3	6 0	13 1	8 3	6 2	22 3	11 3	11 0	11 0	17 2	10 1	21 2	14 1	14 1	8 1	9 1		197
Penalty	3	U		3		3	3	U	U				<u>'</u>	_ '	<u>'</u>			24
THIRD DOWNS	10	10	10	15	10	15	10	11	10	10	1,	10	10	1/	10	177		202
Attempts	10	10	13	15	13 5	15	12	11	12	10 7	14 8	12 8	10 5	16	13	17		203 89
Converted	7 70.0%	2 20.0%	5 38.5%	4 26.7%	38.5%	10 66.7%	6 50.0%	2 18.2%	3 25.0%	70.0%	57.1%	66.7%	50.0%	9 56.3%	2 15.4%	6 35.3%		43.8%
Percentage	70.0%	20.0%	36.3%	20.7%	36.3%	00.7%	50.0%	10.270	25.0%	70.0%	37.1%	00.7%	50.0%	36.3%	13.4%	33.3%		43.0%
FOURTH DOWNS	0	0	0	-	•	0		•	•			0		0	-	,		20
Attempts	0	2 0	2 0	5 3	0	0 0	1 0	3	3 1	1 1	1 0	0	1 0	0	5 1	4		28 8
Converted	0 0	0.0%	0.0%	60.0%	0 0	0	0.0%	2 66.7%	33.3%	100.0%	0.0%	0 0	0.0%	0 0	20.0%	0 0.0%		28.6%
Percentage	U	0.0%	0.0%	60.0%		U	0.0%	00.770	33.3%	100.0%	0.0%	U	0.0%		20.0%	0.0%		20.0%
TOT. OFFENSE	200	210	212	/01	2/0	/2/	/2/	221	221	/0/	/15	/ 27	2//	207	227	077		F /0/
Net Yards	390 70	218 48	312 58	401 77	248 56	434 74	436 70	331 61	321 57	486 62	415 68	437 74	364 62	397 74	227 56	277 67		5,694
Plays	70 5.6		5.4	5.2	36 4.4	74 5.9		5.4	5.6		6.1	74 5.9	62 5.9	74 5.4				1,034 5.5
Avg./Play	5.6	4.5	5.4	5.2	4.4	5.7	6.2	5.4	5.0	7.8	0.1	5.7	5.7	5.4	4.1	4.1		5.5
RUSHING Net Vende	O.F	E/	27	210	11/	/ 5	227	101	72	155	1/2	100	107	15/	,,	0/		1 907
Net Yards	85 28	54 13	26 12	210 50	116 31	45 16	236 39	101 28	73 19	155 27	162 35	100 31	137 20	154 41	66 20	84 21		1,804 431
Rush. Att.	3.0	4.2	2.2	50 4.2	3.7	2.8	6.1	28 3.6	3.8	5.7	35 4.6	3.2	20 6.9	3.8	3.3	4.0		4.2
Avg./Att.	3.0	4.2	۷.۷	4.2	ა./	2.0	0.1	3.0	ა.0	5.7	4.0	٥.۷	0.7	3.0	ა.ა	4.0		4.4
PASSING Net Verde	205	1//	207	101	122	200	200	220	2/0	221	252	227	227	2/2	1/1	102		3,890
Net Yards	305	164	286	191	132	389	200	230	248	331	253	337	227	243	161	193		572
Attempts	41 27	30 16	45 25	25 16	24 16	58	30 19	30 18	36 21	35	32 16	41 31	38	30 23	33 19	44 25		365
Completions	2	3	25 1	1	0	42 0	0	1	0	26 1	0	0	25 1	23	17	0		13
Intercepted	313	ა 195	297	204	140	389	202	252	259	331	254	340	254	256	182	211		4,079
Gross Yards Sacked	1.0	5.0	1.0	2.0	1.0	0.0	1.0	3.0	2.0	0.0	1.0	2.0	4.0	3.0	3.0	2.0		31.0
Yards Lost	8	3.0	1.0	13	8	0.0	2	22	11	0.0	1.0	3	27	13	21	18		189
		- 51	- ' '	- 13					- ' '					- 13	- 21	-10		107
ADVANCES Rushes	28	13	12	50	31	16	39	28	19	27	35	31	20	41	20	21		431
Completions	27	16	25	16	16	42	19	18	21	26	16	31	25	23	19	25		365
Totals	55	29	37	66	47	58	58	46	40	53	51	62	45	64	39	46		796
Total Drives	12	11	10	12	10	9	8	12	10	10	11	9	12	12	10	13		171
PENALTIES	·-					· ·												
Number	6	5	7	3	4	7	8	12	5	0	3	1	5	2	9	7		84
Yards	63	30	54	20	25	52	67	80	45	0	20	10	50	18	64	, 45		643
FUMBLES															•			
Number	1	2	1	1	0	2	0	0	1	3	3	0	4	0	2	1		21
Lost	1	0	1	0	0	0	0	0	1	2	2	0	3	0	1	1		12
PUNTING	•		•						•						•			
Yards	147	227	175	134	293	110	80	306	196	91	53	0	150	185	201	274		2,622
Punts	3	5	4	3	6	3	2	6	4	2	1	0	3	4	5	6		57
Net Avg.	41.7	44.0	39.3	35.3	42.0	34.0	30.0	46.8	45.0	36.0	33.0	0.0	43.3	43.0	39.4	39.7		40.8
Gross Avg.	49.0	45.4	43.8	44.7	48.8	36.7	40.0	51.0	49.0	45.5	53.0	0.0	50.0	46.3	40.2	45.7		46.0
SCORING																		
Points	28	0	10	29	13	34	23	21	20	27	27	40	22	34	3	3		334
Q1	7	0	0	0	0	0	7	0	7	7	6	14	14	7	3	0		72
Q2	7	0	7	20	6	13	6	7	13	13	3	9	0	14	0	0		118
Q3	0	0	3	0	0	6	0	7	0	7	3	7	0	6	0	3		42
Q4	14	0	0	9	7	15	10	7	0	0	15	10	8	7	0	0		102
OT	0	0	0	Ó	0	0	0	0	0	0	0	0	0	0	Ö	Ö		0
TD Rushing	0	0	0	4	1	1	1	2	0	0	1	2	1	1	Ö	Ö		14
TD Passing	4	Ö	1	0	0	3	1	1	2	4	1	2	2	3	0	Ö		24
TD KO Returns	0	Ö	0	Ö	0	Ö	0	0	0	0	0	0	0	Ō	Ö	Ö		0
TD Punt Returns	0	0	0	0	0	0	0	0	0	0	Ō	0	0	0	Ō	Ō		0
TD Sp. Teams	Ö	Ö	Ō	Ö	0	Ö	Ō	Ö	Ō	Ö	Ö	Ö	Ō	Ö	Ö	Ö		Ō
TD Def. Returns	Ö	Ö	Ō	Ö	0	Ö	Ō	Ö	Ō	Ö	Ö	Ö	Ō	Ö	Ö	Ö		Ō
FG Attempts	0	0	1	1	2	2	3	0	2	0	5	4	0	2	1	1		24
FG Made	Ö	Ö	1	1	2	2	3	Ö	2	Ö	4	4	Ō	2	1	1		23
Safety	Ö	Ö	0	0	0	0	0	Ö	0	Ö	0	0	Ō	0	0	0		0
2-Pt Attempts	2	0	0	1	0	2	0	0	0	0	1	0	1	0	Ō	Ō		7
2-Pt Made	1	0	0	0	0	1	0	0	0	0	1	0	1	0	0	0		4
Time of Possession	32:57	21:45	21:33	39:51	31:47	28:49	34:10	25:56	27:35	28:21	32:39	36:50	27:08	35:26	25:08	30:30		480:25

THIRD DOWN EFFICIENCY

	JAGUARS											
Date	Opponent	3rd & 1	3rd & 2	3rd & 3	3rd & 4	3rd & 5	3rd & 6	3rd & 7	3rd & 8	3rd & 9	3rd & 10+	Total
09/11	at Washington	1 / 1	0/0	0 / 1	0/1	1/3	0 / 1	0/0	0/0	1/1	0/4	3 / 12
09/18	Indianapolis	1/2	1 / 1	0/0	1 / 1	0/2	1/2	0/0	2/4	0/1	0/2	6 / 15
09/25	at L.A. Chargers	0/3	2/2	1 / 1	0/0	1/3	2/2	0/0	1 / 1	0 / 1	1/2	8 / 15
10/02	at Philadelphia	0 / 1	0/0	0/1	0/0	1/2	0/0	0/0	0/0	0/0	1/3	2/7
10/09	Houston	1/1	1 / 1	0/0	1 / 1	1 / 1	0/0	0/2	1/3	0 / 1	1/4	6 / 14
10/16	at Indianapolis	2/3	0/2	1 / 1	0/0	0/0	0/0	0/0	0/0	1/2	1/2	5 / 10
10/23	N.Y. Giants	2/3	0/1	0 / 1	0 / 1	0 / 1	0/0	0/0	1 / 1	0/0	3/5	6 / 13
10/30	Denver	3/3	0/0	0/0	0/0	0/0	1 / 1	0/1	0/2	0/1	0/3	4 / 11
11/06	Las Vegas	3/5	1 / 1	2/3	2/3	0 / 1	0/0	0 / 1	1 / 1	0/0	0/0	9 / 15
11/13	at Kansas City	0/0	0/1	1/3	0/1	1 / 1	0/0	1/4	0/0	0/2	1/2	4 / 14
11/27	Baltimore	0 / 1	2/2	1 / 1	0/1	0/3	1 / 1	0/0	0 / 1	0 / 1	0/2	4 / 13
12/04	at Detroit	0/2	0/0	0/1	0/0	0/2	1/2	2/3	0 / 1	0/0	0/1	3 / 12
12/11	at Tennessee	0/0	2/2	1 / 1	0/1	1/2	2/2	0/0	0/0	0/0	0/5	6 / 13
12/18	Dallas	2/2	0/0	2/2	0/0	1/2	0/0	0/1	0/0	0 / 1	3 / 4	8 / 12
12/22	at N.Y. Jets	4/4	0/0	0/1	0/0	0/2	1/3	1 / 1	0/0	1/1	0/4	7 / 16
01/01	at Houston	0/0	2/2	0/1	0/0	1 / 4	0 / 1	1 / 1	0/0	0/0	0/3	4 / 12
01/07	Tennessee	-										
	TOTALS	19 / 31	11 / 15	9 / 18	4 / 10	8 / 29	9 / 15	5 / 14	6 / 14	3 / 12	11 / 46	85 / 204
		61.3%	73.3%	50.0%	40.0%	27.6%	60.0%	35.7%	42.9%	25.0%	23.9%	41.7%
Data	Onnonent	3rd & 1	3rd & 2	3rd & 3		PPONENT	3rd & 6	3rd & 7	3rd & 8	3rd & 0	3rd & 10+	Total
Date	Opponent at Washington	3rd & 1	3rd & 2	3rd & 3	3rd & 4	3rd & 5	3rd & 6	3rd & 7	3rd & 8	3rd & 9	3rd & 10+	Total
09/11	at Washington	1/1	0 / 1	0/0	3rd & 4 0 / 0	3rd & 5 2 / 2	0/0	0/0	3/3	0/0	1/3	7 / 10
09/11 09/18	at Washington Indianapolis	1/1	0/1	0/0	3rd & 4 0 / 0 1 / 1	3rd & 5 2 / 2 0 / 0	0/0	0/0	3/3	0/0	1/3	7 / 10 2 / 10
09/11 09/18 09/25	at Washington Indianapolis at L.A. Chargers	1 / 1 0 / 0 0 / 1	0 / 1 1 / 1 0 / 1	0 / 0 0 / 1 0 / 0	3rd & 4 0 / 0 1 / 1 0 / 0	3rd & 5 2 / 2 0 / 0 0 / 0	0 / 0 0 / 1 2 / 2	0 / 0 0 / 2 1 / 3	3/3 0/0 0/0	0/0 0/0 0/0	1/3 0/4 2/6	7 / 10 2 / 10 5 / 13
09/11 09/18 09/25 10/02	at Washington Indianapolis at L.A. Chargers at Philadelphia	1 / 1 0 / 0 0 / 1 1 / 2	0/1 1/1 0/1 0/1	0/0 0/1 0/0 1/2	3rd & 4 0 / 0 1 / 1 0 / 0 0 / 0	3rd & 5 2/2 0/0 0/0 2/3	0 / 0 0 / 1 2 / 2 0 / 1	0/0 0/2 1/3 0/1	3/3 0/0 0/0 0/2	0/0 0/0 0/0 0/0	1/3 0/4 2/6 0/3	7 / 10 2 / 10 5 / 13 4 / 15
09/11 09/18 09/25 10/02 10/09	at Washington Indianapolis at L.A. Chargers at Philadelphia Houston	1/1 0/0 0/1 1/2 1/1	0/1 1/1 0/1 0/1 1/2	0/0 0/1 0/0 1/2 0/0	3rd & 4 0 / 0 1 / 1 0 / 0 0 / 0 0 / 1	3rd & 5 2/2 0/0 0/0 2/3 1/2	0/0 0/1 2/2 0/1 1/2	0/0 0/2 1/3 0/1 0/1	3/3 0/0 0/0 0/0 0/2 0/1	0 / 0 0 / 0 0 / 0 0 / 0 0 / 0	1/3 0/4 2/6 0/3 1/2	7 / 10 2 / 10 5 / 13 4 / 15 5 / 13
09/11 09/18 09/25 10/02 10/09 10/16	at Washington Indianapolis at L.A. Chargers at Philadelphia Houston at Indianapolis	1/1 0/0 0/1 1/2 1/1 1/1	0/1 1/1 0/1 0/1 1/2 1/1	0/0 0/1 0/0 1/2 0/0	3rd & 4 0 / 0 1 / 1 0 / 0 0 / 0 0 / 1 2 / 3	3rd & 5 2 / 2 0 / 0 0 / 0 2 / 3 1 / 2 0 / 1	0/0 0/1 2/2 0/1 1/2 0/1	0/0 0/2 1/3 0/1 0/1 3/4	3/3 0/0 0/0 0/0 0/2 0/1 0/0	0/0 0/0 0/0 0/0 0/0 0/1	1/3 0/4 2/6 0/3 1/2 3/4	7 / 10 2 / 10 5 / 13 4 / 15 5 / 13 10 / 15
09/11 09/18 09/25 10/02 10/09 10/16 10/23	at Washington Indianapolis at L.A. Chargers at Philadelphia Houston at Indianapolis N.Y. Giants	1/1 0/0 0/1 1/2 1/1 1/1	0/1 1/1 0/1 0/1 1/2 1/1 2/3	0/0 0/1 0/0 1/2 0/0 0/0 2/2	3rd & 4 0 / 0 1 / 1 0 / 0 0 / 0 0 / 1 2 / 3 0 / 2	3rd & 5 2 / 2 0 / 0 0 / 0 2 / 3 1 / 2 0 / 1 1 / 1	0/0 0/1 2/2 0/1 1/2 0/1 0/0	0/0 0/2 1/3 0/1 0/1 3/4 0/0	3/3 0/0 0/0 0/2 0/1 0/0 0/0	0/0 0/0 0/0 0/0 0/0 0/1 0/0 0/0	1/3 0/4 2/6 0/3 1/2 3/4 0/3	7 / 10 2 / 10 5 / 13 4 / 15 5 / 13 10 / 15 6 / 12
09/11 09/18 09/25 10/02 10/09 10/16 10/23 10/30	at Washington Indianapolis at L.A. Chargers at Philadelphia Houston at Indianapolis N.Y. Giants Denver	1/1 0/0 0/1 1/2 1/1 1/1 1/1 0/2	0/1 1/1 0/1 0/1 1/2 1/1 2/3 0/0	0/0 0/1 0/0 1/2 0/0 0/0 2/2 0/0	3rd & 4 0 / 0 1 / 1 0 / 0 0 / 0 0 / 1 2 / 3 0 / 2 0 / 1	3rd & 5 2/2 0/0 0/0 2/3 1/2 0/1 1/1 1/1	0/0 0/1 2/2 0/1 1/2 0/1 0/0	0/0 0/2 1/3 0/1 0/1 3/4 0/0 1/2	3/3 0/0 0/0 0/2 0/1 0/0 0/0	0/0 0/0 0/0 0/0 0/0 0/1 0/0 0/0	1/3 0/4 2/6 0/3 1/2 3/4 0/3 0/3	7 / 10 2 / 10 5 / 13 4 / 15 5 / 13 10 / 15 6 / 12 2 / 11
09/11 09/18 09/25 10/02 10/09 10/16 10/23 10/30 11/06	at Washington Indianapolis at L.A. Chargers at Philadelphia Houston at Indianapolis N.Y. Giants Denver Las Vegas	1/1 0/0 0/1 1/2 1/1 1/1 1/1 0/2 0/0	0/1 1/1 0/1 0/1 1/2 1/1 2/3 0/0 0/1	0/0 0/1 0/0 1/2 0/0 0/0 2/2 0/0 0/1	3rd & 4 0 / 0 1 / 1 0 / 0 0 / 0 0 / 0 0 / 1 2 / 3 0 / 2 0 / 1 0 / 0	3rd & 5 2 / 2 0 / 0 0 / 0 2 / 3 1 / 2 0 / 1 1 / 1 1 / 1 0 / 0	0/0 0/1 2/2 0/1 1/2 0/1 0/0 0/1 0/1	0/0 0/2 1/3 0/1 0/1 3/4 0/0 1/2 0/1	3/3 0/0 0/0 0/2 0/1 0/0 0/0 0/1 1/1	0/0 0/0 0/0 0/0 0/0 0/1 0/0 0/0 0/0 2/2	1/3 0/4 2/6 0/3 1/2 3/4 0/3 0/3 0/5	7/10 2/10 5/13 4/15 5/13 10/15 6/12 2/11 3/12
09/11 09/18 09/25 10/02 10/09 10/16 10/23 10/30 11/06 11/13	at Washington Indianapolis at L.A. Chargers at Philadelphia Houston at Indianapolis N.Y. Giants Denver Las Vegas at Kansas City	1/1 0/0 0/1 1/2 1/1 1/1 1/1 0/2 0/0 0/1	0/1 1/1 0/1 0/1 1/2 1/1 2/3 0/0 0/1 1/1	0/0 0/1 0/0 1/2 0/0 0/0 2/2 0/0 0/1 0/0	3rd & 4 0 / 0 1 / 1 0 / 0 0 / 0 0 / 1 2 / 3 0 / 2 0 / 1 0 / 0 2 / 3	3rd & 5 2 / 2 0 / 0 0 / 0 2 / 3 1 / 2 0 / 1 1 / 1 1 / 1 0 / 0 0 / 0	0/0 0/1 2/2 0/1 1/2 0/1 0/0 0/1 0/1 1/1	0/0 0/2 1/3 0/1 0/1 3/4 0/0 1/2 0/1 1/1	3/3 0/0 0/0 0/2 0/1 0/0 0/0 0/1 1/1 2/2	0/0 0/0 0/0 0/0 0/0 0/1 0/0 0/0 0/0 2/2 0/0	1/3 0/4 2/6 0/3 1/2 3/4 0/3 0/3 0/5 0/1	7 / 10 2 / 10 5 / 13 4 / 15 5 / 13 10 / 15 6 / 12 2 / 11 3 / 12 7 / 10
09/11 09/18 09/25 10/02 10/09 10/16 10/23 10/30 11/06 11/13 11/27	at Washington Indianapolis at L.A. Chargers at Philadelphia Houston at Indianapolis N.Y. Giants Denver Las Vegas at Kansas City Baltimore	1/1 0/0 0/1 1/2 1/1 1/1 1/1 0/2 0/0 0/1 2/2	0/1 1/1 0/1 0/1 1/2 1/1 2/3 0/0 0/1 1/1 2/3	0/0 0/1 0/0 1/2 0/0 0/0 2/2 0/0 0/1 0/0 1/1	3rd & 4 0 / 0 1 / 1 0 / 0 0 / 0 0 / 1 2 / 3 0 / 2 0 / 1 0 / 0 2 / 3 1 / 2	3rd & 5 2 / 2 0 / 0 0 / 0 2 / 3 1 / 2 0 / 1 1 / 1 1 / 1 0 / 0 0 / 0 0 / 0	0/0 0/1 2/2 0/1 1/2 0/1 0/0 0/1 0/1 1/1 0/0	0/0 0/2 1/3 0/1 0/1 3/4 0/0 1/2 0/1 1/1 0/0	3/3 0/0 0/0 0/2 0/1 0/0 0/0 0/1 1/1 2/2 1/1	0/0 0/0 0/0 0/0 0/0 0/1 0/0 0/0 0/0 2/2 0/0	1/3 0/4 2/6 0/3 1/2 3/4 0/3 0/3 0/5 0/1	7 / 10 2 / 10 5 / 13 4 / 15 5 / 13 10 / 15 6 / 12 2 / 11 3 / 12 7 / 10 8 / 14
09/11 09/18 09/25 10/02 10/09 10/16 10/23 10/30 11/06 11/13 11/27 12/04	at Washington Indianapolis at L.A. Chargers at Philadelphia Houston at Indianapolis N.Y. Giants Denver Las Vegas at Kansas City Baltimore at Detroit	1/1 0/0 0/1 1/2 1/1 1/1 1/1 0/2 0/0 0/1 2/2 3/3	0/1 1/1 0/1 0/1 1/2 1/1 2/3 0/0 0/1 1/1 2/3 1/1	0/0 0/1 0/0 1/2 0/0 0/0 2/2 0/0 0/1 0/0 1/1 0/1	3rd & 4 0 / 0 1 / 1 0 / 0 0 / 0 0 / 1 2 / 3 0 / 2 0 / 1 0 / 0 2 / 3 1 / 2 0 / 0	3rd & 5 2 / 2 0 / 0 0 / 0 2 / 3 1 / 2 0 / 1 1 / 1 1 / 1 0 / 0 0 / 0 0 / 0 0 / 1 0 / 0	0/0 0/1 2/2 0/1 1/2 0/1 0/0 0/1 0/1 1/1 0/0 0/1	0/0 0/2 1/3 0/1 0/1 3/4 0/0 1/2 0/1 1/1 0/0 2/2	3/3 0/0 0/0 0/0 0/2 0/1 0/0 0/0 0/1 1/1 2/2 1/1 0/0	0/0 0/0 0/0 0/0 0/1 0/0 0/0 0/0	1/3 0/4 2/6 0/3 1/2 3/4 0/3 0/3 0/5 0/1 1/4 0/2	7 / 10 2 / 10 5 / 13 4 / 15 5 / 13 10 / 15 6 / 12 2 / 11 3 / 12 7 / 10 8 / 14 8 / 12
09/11 09/18 09/25 10/02 10/09 10/16 10/23 10/30 11/06 11/13 11/27 12/04	at Washington Indianapolis at L.A. Chargers at Philadelphia Houston at Indianapolis N.Y. Giants Denver Las Vegas at Kansas City Baltimore at Detroit at Tennessee	1/1 0/0 0/1 1/2 1/1 1/1 1/1 0/2 0/0 0/1 2/2 3/3 0/0	0/1 1/1 0/1 0/1 1/2 1/1 2/3 0/0 0/1 1/1 2/3 1/1 3/3	0/0 0/1 0/0 1/2 0/0 0/0 2/2 0/0 0/1 0/0 1/1 0/1	3rd & 4 0 / 0 1 / 1 0 / 0 0 / 0 0 / 1 2 / 3 0 / 2 0 / 1 0 / 0 2 / 3 1 / 2 0 / 0 0 / 1	3rd & 5 2 / 2 0 / 0 0 / 0 2 / 3 1 / 2 0 / 1 1 / 1 1 / 1 0 / 0 0 / 0 0 / 0 0 / 1 1 / 1	0/0 0/1 2/2 0/1 1/2 0/1 0/0 0/1 0/1 1/1 0/0 0/1 1/1 1/2	0/0 0/2 1/3 0/1 0/1 3/4 0/0 1/2 0/1 1/1 0/0 2/2 0/0	3/3 0/0 0/0 0/0 0/2 0/1 0/0 0/0 0/1 1/1 2/2 1/1 0/0 0/0	0/0 0/0 0/0 0/0 0/1 0/0 0/0 0/0	1/3 0/4 2/6 0/3 1/2 3/4 0/3 0/3 0/5 0/1 1/4 0/2 0/3	7 / 10 2 / 10 5 / 13 4 / 15 5 / 13 10 / 15 6 / 12 2 / 11 3 / 12 7 / 10 8 / 14 8 / 12 5 / 10
09/11 09/18 09/25 10/02 10/09 10/16 10/23 10/30 11/06 11/13 11/27 12/04 12/11	at Washington Indianapolis at L.A. Chargers at Philadelphia Houston at Indianapolis N.Y. Giants Denver Las Vegas at Kansas City Baltimore at Detroit at Tennessee Dallas	1/1 0/0 0/1 1/2 1/1 1/1 1/1 0/2 0/0 0/1 2/2 3/3 0/0 4/5	0/1 1/1 0/1 0/1 1/2 1/1 2/3 0/0 0/1 1/1 2/3 1/1 3/3 0/0	0/0 0/1 0/0 1/2 0/0 0/0 2/2 0/0 0/1 0/0 1/1 0/1 0/0 1/2	3rd & 4 0 / 0 1 / 1 0 / 0 0 / 0 0 / 0 0 / 1 2 / 3 0 / 2 0 / 1 0 / 0 2 / 3 1 / 2 0 / 0 0 / 1 1 / 3	3rd & 5 2 / 2 0 / 0 0 / 0 2 / 3 1 / 2 0 / 1 1 / 1 1 / 1 0 / 0 0 / 0 0 / 1 0 / 0 1 / 1 0 / 0	0/0 0/1 2/2 0/1 1/2 0/1 0/0 0/1 0/1 1/1 0/0 0/1 1/1 1/2 1/1	0/0 0/2 1/3 0/1 0/1 3/4 0/0 1/2 0/1 1/1 0/0 2/2 0/0 0/2	3/3 0/0 0/0 0/0 0/2 0/1 0/0 0/0 0/1 1/1 2/2 1/1 0/0 0/0 2/2	0/0 0/0 0/0 0/0 0/1 0/0 0/0 0/0	1/3 0/4 2/6 0/3 1/2 3/4 0/3 0/3 0/5 0/1 1/4 0/2 0/3	7/10 2/10 5/13 4/15 5/13 10/15 6/12 2/11 3/12 7/10 8/14 8/12 5/10 9/16
09/11 09/18 09/25 10/02 10/09 10/16 10/23 10/30 11/06 11/13 11/27 12/04 12/11 12/18	at Washington Indianapolis at L.A. Chargers at Philadelphia Houston at Indianapolis N.Y. Giants Denver Las Vegas at Kansas City Baltimore at Detroit at Tennessee Dallas at N.Y. Jets	1/1 0/0 0/1 1/2 1/1 1/1 1/1 0/2 0/0 0/1 2/2 3/3 0/0 4/5 0/2	0/1 1/1 0/1 0/1 1/2 1/1 2/3 0/0 0/1 1/1 2/3 1/1 3/3 0/0 0/0	0/0 0/1 0/0 1/2 0/0 0/0 2/2 0/0 0/1 0/0 1/1 0/0 1/1 0/0 1/2 0/0	3rd & 4 0 / 0 1 / 1 0 / 0 0 / 0 0 / 0 0 / 1 2 / 3 0 / 2 0 / 1 0 / 0 2 / 3 1 / 2 0 / 0 0 / 1 1 / 3 0 / 2	3rd & 5 2/2 0/0 0/0 2/3 1/2 0/1 1/1 1/1 0/0 0/0 1/1 0/0 0/1 0/0 0/1	0/0 0/1 2/2 0/1 1/2 0/1 0/0 0/1 0/1 1/1 0/0 0/1 1/1 1/2 1/1 0/0	0/0 0/2 1/3 0/1 0/1 3/4 0/0 1/2 0/1 1/1 0/0 2/2 0/0 0/2 1/1	3/3 0/0 0/0 0/0 0/2 0/1 0/0 0/0 0/1 1/1 2/2 1/1 0/0 0/0 2/2 0/0	0/0 0/0 0/0 0/0 0/1 0/0 0/0 0/0	1/3 0/4 2/6 0/3 1/2 3/4 0/3 0/3 0/5 0/1 1/4 0/2 0/3 0/1 0/6	7/10 2/10 5/13 4/15 5/13 10/15 6/12 2/11 3/12 7/10 8/14 8/12 5/10 9/16 2/13
09/11 09/18 09/25 10/02 10/09 10/16 10/23 10/30 11/06 11/13 11/27 12/04 12/11 12/18 12/22 01/01	at Washington Indianapolis at L.A. Chargers at Philadelphia Houston at Indianapolis N.Y. Giants Denver Las Vegas at Kansas City Baltimore at Detroit at Tennessee Dallas at N.Y. Jets at Houston	1/1 0/0 0/1 1/2 1/1 1/1 1/1 0/2 0/0 0/1 2/2 3/3 0/0 4/5 0/2 3/4	0/1 1/1 0/1 0/1 1/2 1/1 2/3 0/0 0/1 1/1 2/3 1/1 2/3 1/1 3/3 0/0 0/0 0/0	0/0 0/1 0/0 1/2 0/0 0/0 2/2 0/0 0/1 0/0 1/1 0/0 1/1 0/0 1/2 0/0 1/1	3rd & 4 0 / 0 1 / 1 0 / 0 0 / 0 0 / 0 0 / 1 2 / 3 0 / 2 0 / 1 0 / 0 2 / 3 1 / 2 0 / 0 0 / 1 1 / 3 0 / 2 0 / 2	3rd & 5 2 / 2 0 / 0 0 / 0 2 / 3 1 / 2 0 / 1 1 / 1 1 / 1 0 / 0 0 / 0 0 / 1 0 / 0 1 / 1 0 / 0	0/0 0/1 2/2 0/1 1/2 0/1 0/0 0/1 0/1 1/1 0/0 0/1 1/2 1/1 0/0 0/2	0/0 0/2 1/3 0/1 0/1 3/4 0/0 1/2 0/1 1/1 0/0 2/2 0/0 0/2 1/1 1/1	3/3 0/0 0/0 0/0 0/2 0/1 0/0 0/0 0/1 1/1 2/2 1/1 0/0 0/0 2/2 0/0 0/3	0/0 0/0 0/0 0/0 0/0 0/1 0/0 0/0 0/0 2/2 0/0 0/0 2/2 0/0 1/1 0/0	1/3 0/4 2/6 0/3 1/2 3/4 0/3 0/3 0/5 0/1 1/4 0/2 0/3 0/1 0/6 1/3	7/10 2/10 5/13 4/15 5/13 10/15 6/12 2/11 3/12 7/10 8/14 8/12 5/10 9/16
09/11 09/18 09/25 10/02 10/09 10/16 10/23 10/30 11/06 11/13 11/27 12/04 12/11 12/18	at Washington Indianapolis at L.A. Chargers at Philadelphia Houston at Indianapolis N.Y. Giants Denver Las Vegas at Kansas City Baltimore at Detroit at Tennessee Dallas at N.Y. Jets	1/1 0/0 0/1 1/2 1/1 1/1 1/1 0/2 0/0 0/1 2/2 3/3 0/0 4/5 0/2	0/1 1/1 0/1 0/1 1/2 1/1 2/3 0/0 0/1 1/1 2/3 1/1 3/3 0/0 0/0	0/0 0/1 0/0 1/2 0/0 0/0 2/2 0/0 0/1 0/0 1/1 0/0 1/1 0/0 1/2 0/0	3rd & 4 0 / 0 1 / 1 0 / 0 0 / 0 0 / 0 0 / 1 2 / 3 0 / 2 0 / 1 0 / 0 2 / 3 1 / 2 0 / 0 0 / 1 1 / 3 0 / 2	3rd & 5 2/2 0/0 0/0 2/3 1/2 0/1 1/1 1/1 0/0 0/0 1/1 0/0 0/1 0/0 0/1	0/0 0/1 2/2 0/1 1/2 0/1 0/0 0/1 0/1 1/1 0/0 0/1 1/1 1/2 1/1 0/0	0/0 0/2 1/3 0/1 0/1 3/4 0/0 1/2 0/1 1/1 0/0 2/2 0/0 0/2 1/1	3/3 0/0 0/0 0/0 0/2 0/1 0/0 0/0 0/1 1/1 2/2 1/1 0/0 0/0 2/2 0/0	0/0 0/0 0/0 0/0 0/1 0/0 0/0 0/0	1/3 0/4 2/6 0/3 1/2 3/4 0/3 0/3 0/5 0/1 1/4 0/2 0/3 0/1 0/6	7/10 2/10 5/13 4/15 5/13 10/15 6/12 2/11 3/12 7/10 8/14 8/12 5/10 9/16 2/13

FOURTH DOWN EFFICIENCY

	JAGUARS					OPPONENT							
Date	Opponent	4th & 1	4th & 2	4th & 3	4th & 4	4th & 5+	Total	4th & 1	4th & 2	4th & 3	4th & 4	4th & 5+	Total
09/11	at Washington	0/0	0/0	0 / 1	0/0	0/0	0 / 1	0/0	0/0	0/0	0/0	0/0	0/0
09/18	Indianapolis	1/1	0/0	1 / 1	0/0	0/1	2/3	0/0	0/0	0/0	0/0	0/2	0/2
09/25	at L.A. Chargers	2/2	0/0	0/0	0/0	0/1	2/3	0/0	0/0	0/0	0/0	0/2	0/2
10/02	at Philadelphia	0/0	0/0	0/1	0/0	0/0	0 / 1	2/2	0/0	1/3	0/0	0/0	3 / 5
10/09	Houston	0/1	0/0	0/0	0/1	0/1	0/3	0/0	0/0	0/0	0/0	0/0	0/0
10/16	at Indianapolis	1/2	0/0	0/0	0/0	0/0	1/2	0/0	0/0	0/0	0/0	0/0	0/0
10/23	N.Y. Giants	1/2	0/0	0 / 1	0/0	1 / 1	2/4	0/0	0 / 1	0/0	0/0	0/0	0 / 1
10/30	Denver	0/0	0/0	0/0	0/0	0/0	0/0	2/2	0/0	0/0	0/0	0 / 1	2/3
11/06	Las Vegas	0/0	0/0	0/0	0/0	0/0	0/0	0/0	0 / 1	0/0	1/1	0 / 1	1/3
11/13	at Kansas City	0/0	1/1	1 / 1	0/0	0/0	2/2	0/0	1 / 1	0/0	0/0	0/0	1 / 1
11/27	Baltimore	0 / 1	0/0	0/0	0/0	2/2	2/3	0 / 1	0/0	0/0	0/0	0/0	0/1
12/04	at Detroit	3/3	0/0	0/0	0/0	0/1	3 / 4	0/0	0/0	0/0	0/0	0/0	0/0
12/11	at Tennessee	0/0	0/0	0 / 1	0/0	0/0	0 / 1	0/0	0/0	0/0	0/0	0 / 1	0/1
12/18	Dallas	0/0	0/0	0/0	0/0	0/0	0/0	0/0	0/0	0/0	0/0	0/0	0/0
12/22	at N.Y. Jets	0/0	0/0	0/0	0/0	0/0	0/0	0/0	0/2	0/0	1/1	0/2	1 / 5
01/01	at Houston	0/0	0/0	0/0	0/0	0/0	0/0	0/1	0/0	0/1	0/0	0/2	0/4
01/07	Tennessee												
	TOTALS	8 / 12 66.7%	1 / 1 100.0%	2 / 6 33.3%	0 / 1 0.0%	3 / 7 42.9%	14 / 27 51.9%	4 / 6 66.7%	1 / 5 20.0%	1 / 4 25.0%	2 / 2 100.0%	0 / 11 0.0%	8 / 28 28.6%



WEEK 1

58,192 ■ FedExField ■ Sep 11, 2022



28

-10

Jacksonville Jaguars	3	0	9	10	_	22
Washington Commanders	7	7	0	14	_	28

	SCORING DRIVES						
TEAM	QTR	TIME	SCORING PLAY	JAX	WAS		
Jaguars	1	11:57	R.Patterson 33 yd. Field Goal (7-60, 3:03)	3	0		
Commanders	1	07:36	C.Samuel 3 yd. pass from C.Wentz (J.Slye kick) (8-74, 4:21)	3	7		
Commanders	2	11:47	J.Dotson 7 yd. pass from C.Wentz (J.Slye kick) (14-71, 7:31)	3	14		
Jaguars	3	08:50	J.Robinson 3 yd. pass from T.Lawrence (pass failed) (6-80, 3:08)	9	14		
Jaguars	3	01:16	R.Patterson 43 yd. Field Goal (11-55, 5:29)	12	14		
Jaguars	4	12:04	R.Patterson 45 yd. Field Goal (6-19, 2:15)	15	14		
Jaguars	4	11:45	J.Robinson 11 yd. run (R.Patterson kick) (1-11, 0:07)	22	14		
Commanders	4	09:36	T.McLaurin 49 vd. pass from C.Wentz (pass failed) (4-78, 2:09)	22	20		
Commanders	4	01:46	J.Dotson 24 yd. pass from C.Wentz (C.Wentz-J.McKissic pass) (13-90, 5:02)	22	28		

J.D. McKissic

JACKSUNVILLE JAGUARS								
PASSING	ATT	СР	YDS	SK/YD	TD	LG	INT	RTG
Trevor Lawrence	42	24	275	2/15	1	49	1	75.0
TOTAL	42	24	275	2/15	1	49	1	75.0
RUSHING		ATT	YD	S	AVG		LG	TD
James Robinson		11	6	6	6.0		22	1
Travis Etienne Jr.		4	4	7	11.8		27	0
Jamal Agnew		1		6	6.0		6	0
Trevor Lawrence		2		4	2.0		6	0
TOTAL		18	12	:3	6.8		27	1

NO	YDS	AVG	LG	TD
6	117	19.5	49	0
6	65	10.8	18	0
4	38	9.5	12	0
4	28	7.0	11	0
2	18	9.0	23	0
1	6	6.0	6	0
1	3	3.0	3t	1
24	275	11.5	49	1
	6 4 4 2 1	6 65 4 38 4 28 2 18 1 6 1 3	6 65 10.8 4 38 9.5 4 28 7.0 2 18 9.0 1 6 6.0 1 3 3.0	6 65 10.8 18 4 38 9.5 12 4 28 7.0 11 2 18 9.0 23 1 6 6.0 6 1 3 3.0 3t

TOP DEFENSE	101	SOLO	ASI	SCK	YDS	IINII
Devin Lloyd	11	8	3	0.0	0.0	0
Foyesade Oluokun	10	6	4	0.0	0.0	0
Andre Cisco	5	5	0	0.0	0.0	0

FIELD GOALS	FGM/FGA	PERCENT	RESULTS
Riley Patterson	3-4	75.0	33G, 37RU, 43G, 45G
TOTAL	3-4	75.0	

WASHINGTON COMMANDERS								
PASSING	ATT	СР	YDS	SK/YD	TD	LG	INT	RTG
Carson Wentz	41	27	313	1/8	4	49t	2	101.0
TOTAL	41	27	313	1/8	4	49T	2	101.0
RUSHING		ATT	Y	DS	AVG		LG	TD
Antonio Gibson		14		58	4.1		13	0
Curtis Samuel		4		17	4.3		11	0
Carson Wentz		6		12	2 በ		8	n

TOTAL	28	85	3.0	13	U
RECEIVING	NO	YDS	AVG	LG	TD
Curtis Samuel	8	55	6.9	13	1
Antonio Gibson	7	72	10.3	26	0
Logan Thomas	3	45	15.0	27	0
Jahan Dotson	3	40	13.3	24t	2
J.D. McKissic	3	20	6.7	10	0
Terry McLaurin	2	58	29.0	49t	1
Armani Rogers	1	23	23.0	23	0
TOTAL	27	313	11.6	49T	4

TOP DEFENSE	ТОТ	SOLO	AST	SCK	YDS	INT
William Jackson III	9	8	1	0.0	0.0	0
Darrick Forrest	5	4	1	0.0	0.0	1
Cole Holcomb	5	2	3	0.0	0.0	0

FIELD GOALS	FGM/FGA	PERCENT	RESULTS
	No Field Goals		

Team Statistics	Jaguars	Commanders
First Downs	24	26
3rd-Down Eff. (Made/Att/Pct)	3/12/25%	7/10/70%
4th-Down Eff. (Made/Att/Pct)	0/1/0%	0/0/0%
Total Net Yards	383	390
Total Plays	62	70
Yards Per Play	6.2	5.6
Rushes/Net Yards	18/123	28/85
Net Passing	260	305
Pass Attempts/Completions	42/24	41/27
Had Intercepted	1	2
Sacked/Yards Lost	2/15	1/8
Punts/Average	3/50.0	3/49.0
Penalties/Yards	13/90	6/63
Fumbles/Lost	1/0	1/1
Possession Time	27:03	32:57



WEEK 2





Indianapolis Colts 0 0 0 0 - 0 Jacksonville Jaguars 7 10 7 0 - 24

									SCOR	RING DRIVES								
TEAM	QTR	TIME	SCO	RING P	AY												ND	JAX
Jaguars	1	02:21	C.Ki	rk 10 yd	. pass fror	n T.Lav	vrence	(R.Pat	terson k	tick) (15-68, 9:11)							0	7
Jaguars	2	07:52	J.Rd	binson	37 yd. run	(R.Pati	terson	kick) (8	5-79, 3:40	0)							0	14
Jaguars	2	01:43	R.Pa	atterson	52 yd. Fiel	ld Goal	(10-4	1, 4:00)									0	17
Jaguars	3	00:17	C.Ki	rk 5 yd.	pass from	T.Law	rence	(R.Patte	erson kid	ck) (12-92, 7:42)							0	24
		JACKSO	NVILL	E JAGL	ARS						INDIA	NAPOL	IS COL1	is .				
PASSING		ATT	СР	YDS	SK/YD	TD	LG	INT	RTG	PASSING	ATT	СР	YDS	SK/YD	TD	LG	INT	RTG
Trevor Lawrence		30	25	235	0/0	2	26	0	121.5	Matt Ryan	30	16	195	5/31	0	39	3	34.0

TOTAL	30 25	235	0/0 2	26 0	121.5
RUSHING	ATT	YDS	AVG	LG	TD
James Robinson	23	64	2.8	37t	1
Travis Etienne Jr.	9	20	2.2	6	0
Trevor Lawrence	3	11	3.7	8	0
Jamal Agnew	2	1	0.5	2	0
TOTAL	37	96	2.6	37T	1

RECEIVING	NO	YDS	AVG	LG	TD
Evan Engram	7	46	6.6	12	0
Christian Kirk	6	78	13.0	26	2
Travis Etienne Jr.	3	33	11.0	14	0
Marvin Jones Jr.	3	33	11.0	13	0
Zay Jones	3	23	7.7	10	0
James Robinson	2	14	7.0	10	0
Dan Arnold	1	8	8.0	8	0
TOTAL	25	235	9.4	26	2

TOP DEFENSE	ТОТ	SOLO	AST	SCK	YDS	INT
Andre Cisco	6	4	2	0.0	0.0	1
Devin Lloyd	6	3	3	0.0	0.0	1
Shaquill Griffin	4	3	1	0.0	0.0	0

FIELD GOALS	FGM/FGA	PERCENT	RESULTS
Riley Patterson	1-1	100.0	52G
TOTAL	1-1	100.0	

INDIANAI DEIG GGETG								
PASSING	ATT	CP	YDS	SK/YD	TD	LG	INT	RTG
Matt Ryan	30	16	195	5/31	0	39	3	34.0
TOTAL	30	16	195	5/31	0	39	3	34.0
RUSHING		ATT	YD	S	AVG		LG	TD
Ionathan Taylor		9	5	4	6.0		21	0

RUSHING	ATT	YDS	AVG	LG	TD
Jonathan Taylor	9	54	6.0	21	0
Ashton Dulin	1	3	3.0	3	0
Nyheim Hines	1	0	0.0	0	0
Deon Jackson	2	-3	-1.5	1	0
TOTAL	13	54	4.2	21	0

RECEIVING	NO	YDS	AVG	LG	TD
Ashton Dulin	5	79	15.8	39	0
Nyheim Hines	4	37	9.3	19	0
Dezmon Patmon	2	24	12.0	17	0
Kylen Granson	2	14	7.0	8	0
Mike Strachan	1	23	23.0	23	0
Mo Alie-Cox	1	9	9.0	9	0
Jonathan Taylor	1	9	9.0	9	0
TOTAL	16	195	12.2	39	0

TOP DEFENSE	TOT	S0L0	AST	SCK	YDS	INT
Bobby Okereke	11	9	2	0.0	0.0	0
Zaire Franklin	10	8	2	0.0	0.0	0
Rodney McLeod Jr.	6	5	1	0.0	0.0	0

FIELD GOALS	FGM/FGA	PERCENT	RESULTS
	No Field Goals		

Team Statistics	Colts	Jaguars
First Downs	9	21
3rd-Down Eff. (Made/Att/Pct)	2/10/20%	6/15/40%
4th-Down Eff. (Made/Att/Pct)	0/2/0%	2/3/67%
Total Net Yards	218	331
Total Plays	48	67
Yards Per Play	4.5	4.9
Rushes/Net Yards	13/54	37/96
Net Passing	164	235
Pass Attempts/Completions	30/16	30/25
Had Intercepted	3	0
Sacked/Yards Lost	5/31	0/0
Punts/Average	5/45.4	5/45.6
Penalties/Yards	5/30	3/19
Fumbles/Lost	2/0	0/0
Possession Time	21:45	38:15



WEEK 3

67,964 ■ SoFi Stadium ■ Sep 25, 2022



Jacksonville Jaguars	0	16	15	7	_	38
Los Angeles Chargers	0	7	3	0	_	10

			SCORING DRIVES		
TEAM	QTR	TIME	SCORING PLAY	JAX	LAC
Jaguars	2	14:57	R.Patterson 22 yd. Field Goal (12-63, 5:14)	3	0
Jaguars	2	13:52	R.Patterson 23 yd. Field Goal (4-0, 0:49)	6	0
Jaguars	2	10:23	Z.Jones 14 yd. pass from T.Lawrence (R.Patterson kick) (5-28, 1:58)	13	0
Chargers	2	06:10	M.Williams 15 yd. pass from J.Herbert (D.Hopkins kick) (9-75, 4:13)	13	7
Jaguars	2	01:02	R.Patterson 23 yd. Field Goal (11-70, 5:08)	16	7
Chargers	3	11:51	D.Hopkins 25 yd. Field Goal (10-68, 3:09)	16	10
Jaguars	3	10:38	J.Robinson 50 yd. run (R.Patterson kick) (5-75, 1:13)	23	10
Jaguars	3	01:15	C.Kirk 4 yd. pass from T.Lawrence (T.Lawrence-E.Engram pass) (14-60, 8:27)	31	10
Jaguars	4	04:54	M.Jones 11 yd. pass from T.Lawrence (R.Patterson kick) (14-68, 9:10)	38	10

	JACKSO	INVILL	E JAGU	ARS				
PASSING	ATT	СР	YDS	SK/YD	TD	LG	INT	RTG
Trevor Lawrence	39	28	262	0/0	3	35	0	115.5
TOTAL	39	28	262	0/0	3	35	0	115.5
RUSHING		ATT	YD	S	AVG		G	TD
James Robinson	<u>-</u>	17	10		5.9		0t	1
Travis Etienne Jr.		13	4	5	3.5		9	0
Trevor Lawrence		3		7	2.3		6	0
Evan Engram		1		0	0.0		0	0
Zay Jones		1		0	0.0		0	0
C.J. Beathard		1	-	-1	-1.0		-1	0
TOTAL		36	15	1	4.2	50	T	1
RECEIVING		NO	YD	S	AVG	L	G	TD
Zay Jones		10	8	5	8.5	1	6	1
Christian Kirk		6	7	2	12.0	3	5	1
Marvin Jones Jr.		4	3	3	8.3	11	lt	1
Travis Etienne Jr.		3	3	0	10.0	1	6	0
James Robinson		3	1	6	5.3		7	0
Jamal Agnew		1	1	7	17.0	1	7	0
Evan Engram		1		9	9.0		9	0
TOTAL		28	26	2	9.4	3	5	3

FIELD GOALS	FGM/	FGA	PERCE	NT	RES	ULTS
Tre Herndon	6	5	1	0.0	0.0	0
Devin Lloyd	7	5	2	0.0	0.0	1
i dyesade otdokuli	0	,		0.0	0.0	0

FIELD GOALS	FGM/FGA	PERCENT	RESULTS
Riley Patterson	3-3	100.0	22G, 23G, 23G
TOTAL	3-3	100.0	

LOS ANGELES CHARGERS								
PASSING	ATT	CP	YDS	SK/YD	TD	LG	INT	RTG
Justin Herbert	45	25	297	1/11	1	54	1	74.0
TOTAL	45	25	297	1/11	1	54	1	74.0

RUSHING	ATT	YDS	AVG	LG	TD
Sony Michel	5	22	4.4	8	0
Justin Herbert	1	7	7.0	7	0
Austin Ekeler	4	5	1.3	3	0
Joshua Kelley	1	-3	-3.0	-3	0
DeAndre Carter	1	-5	-5.0	-5	0
TOTAL	12	26	2.2	8	0

RECEIVING	NO	YDS	AVG	LG	TD
Austin Ekeler	8	48	6.0	12	0
Joshua Palmer	6	99	16.5	45	0
DeAndre Carter	3	31	10.3	17	0
Jalen Guyton	2	64	32.0	54	0
Gerald Everett	2	25	12.5	14	0
Joshua Kelley	2	6	3.0	8	0
Mike Williams	1	15	15.0	15t	1
Sony Michel	1	9	9.0	9	0
TOTAL	25	297	11.9	54	1

TOP DEFENSE	TOT	SOLO	AST	SCK	YDS	INT
Drue Tranquill	11	9	2	0.0	0.0	0
Michael Davis	10	8	2	0.0	0.0	0
Derwin James Jr	9	4	5	0.0	0.0	Ο

FIELD GOALS	FGM/FGA	PERCENT	RESULTS
Dustin Hopkins	1-1	100.0	25G
TOTAL	1-1	100.0	

Team Statistics	Jaguars	Chargers
First Downs	25	16
3rd-Down Eff. (Made/Att/Pct)	8/15/53%	5/13/38%
4th-Down Eff. (Made/Att/Pct)	2/3/67%	0/2/0%
Total Net Yards	413	312
Total Plays	75	58
Yards Per Play	5.5	5.4
Rushes/Net Yards	36/151	12/26
Net Passing	262	286
Pass Attempts/Completions	39/28	45/25
Had Intercepted	0	1
Sacked/Yards Lost	0/0	1/11
Punts/Average	1/56.0	4/43.8
Penalties/Yards	2/10	7/54
Fumbles/Lost	0/0	1/1
Possession Time	38:27	21:33



WEEK 4

69,879 ■ Lincoln Financial Field ■ Oct 2, 2022



 Jacksonville Jaguars
 14
 0
 0
 7
 21

 Philadelphia Eagles
 0
 20
 0
 9
 29

			SCORING DRIVES		
TEAM	QTR	TIME	SCORING PLAY	JAX.	PHI
Jaguars	1	11:15	A.Cisco 59 yd. interception return (R.Patterson kick)	7	0
Jaguars	1	03:50	J.Agnew 4 yd. pass from T.Lawrence (R.Patterson kick) (8-80, 4:32)	14	0
Eagles	2	09:13	J.Hurts 3 yd. run (J.Elliott kick) (7-57, 4:13)	14	7
Eagles	2	03:55	M.Sanders 10 yd. run (J.Elliott kick) (9-71, 4:29)	14	14
Eagles	2	00:26	K.Gainwell 10 yd. run (kick failed, wr) (8-35, 2:34)	14	20
Eagles	4	13:42	J.Elliott 28 yd. Field Goal (11-78, 5:35)	14	23
Eagles	4	08:49	M.Sanders 5 yd. run (pass failed) (6-24, 3:17)	14	29
Jaguars	4	07:19	J.Agnew 8 yd. pass from T.Lawrence (R.Patterson kick) (6-68, 1:30)	21	29

Eagles Jaguars	4	08:49 07:19	11.5dilder's 6 ya. rail (pass laited) (6 24, 6.17)					
		JACKSO	NVILL	E JAGU/	ARS			
PASSING		ATT	СР	YDS	SK/YD		LG IN	IT RTG
Trevor Lawrence		23	11	174	4/26		45	1 84.3
TOTAL		23	11	174	4/26	2	45	1 84.3
RUSHING			ATT	YD:	S	AVG	LG	TD
Travis Etienne Jr.			8	3:	2	4.0	11	0
James Robinson			8	2	9	3.6	9	0
Trevor Lawrence			2		7	3.5	7	0
Christian Kirk			1		3	3.0	3	0
TOTAL			19	7	1	3.7	11	0
RECEIVING			NO	YDS	;	AVG	LG	TD
Jamal Agnew			4	50)	12.5	24	2
Christian Kirk			2	60)	30.0	45	0
JaMycal Hasty			2	22	2	11.0	15	0
Dan Arnold			1	26	,	26.0	26	0
Evan Engram			1	16	,	16.0	16	0
Chris Manhertz			1	C)	0.0	0	0
TOTAL			11	174		15.8	45	2
TOP DEFENSE		ТО		S0L0	AST	SCF	YD:	int.
Foyesade Oluokun		16	5	12	4	0.0	0.0) 0
Devin Lloyd		14	4	4	10	0.0	0.0	0 0
Roy Robertson-Harr	is		9	3	6	0.0	0.0	0 0
FIELD COALC			ECM	/EOA	В	-DOENH		DECILITE

No Field Goals

-00, 1.30)							21	21
PHILADELPHIA EAGLES								
PASSING	ATT	CP	YDS	SK/YD	TD	LG	INT	RTG
Jalen Hurts	25	16	204	2/13	0	31	1	72.8
TOTAL	25	16	204	2/13	0	31	1	72.8
RUSHING		ATT.	YDS		AVG		LG	TD
Miles Sanders		27	134		5.0		35	2
Jalen Hurts		16	38		2.4		13	1
Kenneth Gainwell		5	19		3.8	1	0t	1
Trey Sermon		2	19		9.5		14	0
TOTAL		50	210		4.2		35	4
RECEIVING		NO	YDS		AVG		_G	TD
A.J. Brown		5	95		19.0	;	31	0
Dallas Goedert		5	72		14.4	:	26	0
DeVonta Smith		3	17		5.7		7	0
Miles Sanders		2	22		11.0		16	0
Kenneth Gainwell		1	-2		-2.0		-2	0
TOTAL		16	204		12.8	;	31	0
TOP DEFENSE	T0		S0L0	AST	SCK		YDS	INT

FIELD COALC	FC	M/ECA	DEL	CENT	DEC	1111-72
Haason Reddick	4	4	0	2.0	15.0	0
Josh Sweat	5	5	0	0.0	0.0	0
T.J. Edwards	6	4	2	1.0	0.0	0

FIELD GOALS	FGM/FGA	PERCENT	RESULTS
Jake Elliott	1-1	100.0	28G
TOTAL	1-1	100.0	

Team Statistics	Jaguars	Eagles
First Downs	13	25
3rd-Down Eff. (Made/Att/Pct)	2/7/29%	4/15/27%
4th-Down Eff. (Made/Att/Pct)	0/1/0%	3/5/60%
Total Net Yards	219	401
Total Plays	46	77
Yards Per Play	4.8	5.2
Rushes/Net Yards	19/71	50/210
Net Passing	148	191
Pass Attempts/Completions	23/11	25/16
Had Intercepted	1	1
Sacked/Yards Lost	4/26	2/13
Punts/Average	3/53.3	3/44.7
Penalties/Yards	4/38	3/20
Fumbles/Lost	5/4	1/0
Possession Time	20:09	39:51



WEEK 5

60,018 ■ TIAA Bank Field ■ Oct 9, 2022



Houston Texans	. 0	6	0	7	_	13
Jacksonville Jaguars	3	3	0	0	_	6

	SCORING DRIVES						
TEAM	QTR	TIME	SCORING PLAY	HOU	U J	JAX	
Jaguars	1	01:22	R.Patterson 26 yd. Field Goal (11-60, 4:03)	0		3	
Texans	2	12:24	K.Fairbairn 50 yd. Field Goal (8-44, 3:58)	3		3	
Texans	2	03:23	K.Fairbairn 51 yd. Field Goal (8-30, 4:44)	6		3	
Jaguars	2	00:06	R.Patterson 45 yd. Field Goal (9-51, 3:17)	6		6	
Texans	4	03:11	D.Pierce 1 yd. run (K.Fairbairn kick) (12-74, 6:48)	13	;	6	

JACKSUNVILLE JACUARS								
PASSING	ATT	СР	YDS	SK/YD	TD	LG	INT	RTG
Trevor Lawrence	47	25	286	0/0	0	37	2	54.0
TOTAL	47	25	286	0/0	0	37	2	54.0
RUSHING		ATT	YD	S .	AVG		LG	TD
Travis Etienne Jr.		10	7	'1	7.1		30	0

RUSHING	ATT	YDS	AVG	LG	TD
Travis Etienne Jr.	10	71	7.1	30	0
Trevor Lawrence	4	29	7.3	12	0
James Robinson	10	27	2.7	9	0
JaMycal Hasty	1	6	6.0	6	0
Jamal Agnew	1	3	3.0	3	0
TOTAL	26	136	5.2	30	0

RECEIVING	NO	YDS	AVG	LG	TD
Marvin Jones Jr.	7	104	14.9	37	0
Evan Engram	6	69	11.5	28	0
Travis Etienne Jr.	3	43	14.3	20	0
Zay Jones	3	12	4.0	7	0
Chris Manhertz	2	15	7.5	12	0
James Robinson	2	12	6.0	10	0
Dan Arnold	1	20	20.0	20	0
Christian Kirk	1	11	11.0	6	0
TOTAL	25	286	11.4	37	0

TOP DEFENSE	TOT	S0L0	AST	SCK	YDS	INT
Rayshawn Jenkins	12	7	5	0.0	0.0	0
Devin Lloyd	11	6	5	0.0	0.0	0
Foyesade Oluokun	8	6	2	1.0	8.0	0

FIELD GOALS	FGM/FGA	PERCENT	RESULTS
Riley Patterson	2-2	100.0	26G, 45G
TOTAL	2-2	100.0	

	HOUSTON TEXANS								
PASSING	ATT	СР	YDS	SK/YD	TD	LG	INT	RTG	
Davis Mills	24	16	140	1/8	0	23	0	81.9	
TOTAL	24	16	140	1/8	0	23	0	81.9	

RUSHING	ATT	YDS	AVG	LG	TD
Dameon Pierce	26	99	3.8	20	1
Rex Burkhead	3	15	5.0	9	0
Davis Mills	2	2	1.0	3	0
TOTAL	31	116	3.7	20	1

RECEIVING	NO	YDS	AVG	LG	TD
Nico Collins	4	65	16.3	23	0
Brandin Cooks	4	20	5.0	7	0
Dameon Pierce	3	14	4.7	11	0
Jordan Akins	2	22	11.0	11	0
Rex Burkhead	2	13	6.5	9	0
Mason Schreck	1	6	6.0	6	0
TOTAL	16	140	8.8	23	0

TOP DEFENSE	TOT	SOLO	AST	SCK	YDS	INT
Jalen Pitre	8	6	2	0.0	0.0	0
Christian Kirksey	8	5	3	0.0	0.0	0
Derek Stingley Ir	7	6	1	0.0	0.0	1

FIELD GOALS	FGM/FGA	PERCENT	RESULTS
Ka'imi Fairbairn	2-2	100.0	50G, 51G
TOTAL	2-2	100.0	

Team Statistics	Texans	Jaguars
First Downs	15	22
3rd-Down Eff. (Made/Att/Pct)	5/13/38%	6/14/43%
4th-Down Eff. (Made/Att/Pct)	0/0/0%	0/3/0%
Total Net Yards	248	422
Total Plays	56	73
Yards Per Play	4.4	5.8
Rushes/Net Yards	31/116	26/136
Net Passing	132	286
Pass Attempts/Completions	24/16	47/25
Had Intercepted	0	2
Sacked/Yards Lost	1/8	0/0
Punts/Average	6/48.8	3/53.0
Penalties/Yards	4/25	6/48
Fumbles/Lost	0/0	0/0
Possession Time	31:47	28:13



WEEK 6

65,749 ■ Lucas Oil Stadium ■ Oct 16, 2022



Jacksonville Jaguars 7	7	7	7	6	_	27
Indianapolis Colts)	13	6	15	_	34

		SCORING DRIVES							
TEAM	QTR	TIME	SCORING PLAY	JAX	IND				
Jaguars	1	03:48	T.Lawrence 1 yd. run (R.Patterson kick) (6-56, 3:30)	7	0				
Colts	2	13:56	C.McLaughlin 28 yd. Field Goal (13-67, 4:52)	7	3				
Jaguars	2	11:27	J.Hasty 61 yd. run (R.Patterson kick) (4-75, 2:29)	14	3				
Colts	2	02:06	P.Campbell 4 yd. pass from M.Ryan (C.McLaughlin kick) (8-54, 4:28)	14	10				
Colts	2	00:21	C.McLaughlin 42 yd. Field Goal (9-37, 1:10)	14	13				
Jaguars	3	10:55	T.Lawrence 2 yd. run (R.Patterson kick) (7-75, 4:05)	21	13				
Colts	3	05:44	D.Jackson 3 yd. run (pass failed) (10-75, 5:11)	21	19				
Colts	4	12:47	J.Woods 10 yd. pass from M.Ryan (C.McLaughlin kick) (9-66, 3:22)	21	26				
Jaguars	4	02:44	C.Kirk 4 yd. pass from T.Lawrence (pass failed) (18-84,10:03)	27	26				
Colts	4	00:17	A.Pierce 32 yd. pass from M.Ryan (P.Lindsay run) (11-66, 2:27)	27	34				

PASSING	IN	YDS	K	SC	AST	SOL0	Т	T01			DEFENSE
PASSING ATT CP YDS SK/YD TD LG INT Trevor Lawrence 22 20 165 4/29 1 22 0 TOTAL 22 20 165 4/29 1 22 0 RUSHING ATT YDS AVG LG Travis Etienne Jr. 10 86 8.6 48 Jamycal Hasty 3 57 19.0 61t James Robinson 12 54 4.5 14 Trevor Lawrence 6 23 3.8 13 Jamal Agnew 1 19 19.0 19 Christian Kirk 1 4 4.0 4 TOTAL 33 243 7.4 61T RECEIVING NO YDS AVG LG Zay Jones 5 42 8.4 18 Evan Engram 5 40 8.0 16 Christian Kirk 4	1	22		8.3		165	20				AL
PASSING ATT CP YDS SK/YD TD LG INT Trevor Lawrence 22 20 165 4/29 1 22 0 TOTAL 22 20 165 4/29 1 22 0 RUSHING ATT YDS AVG LG Travis Etienne Jr. 10 86 8.6 48 Jamycal Hasty 3 57 19.0 61t James Robinson 12 54 4.5 14 Trevor Lawrence 6 23 3.8 13 Jamal Agnew 1 19 19.0 19 Christian Kirk 1 4 4.0 4 TOTAL 33 243 7.4 61T RECEIVING NO YDS AVG LG Zay Jones 5 42 8.4 18 Evan Engram 5 40 8.0 16 Christian Kirk 4	(•				•	•				
PASSING ATT CP YDS SK/YD TD LG INT Trevor Lawrence 22 20 165 4/29 1 22 0 TOTAL 22 20 165 4/29 1 22 0 RUSHING ATT YDS AVG LG Travis Etienne Jr. 10 86 8.6 48 Jamycal Hasty 3 57 19.0 61t James Robinson 12 54 4.5 14 Trevor Lawrence 6 23 3.8 13 Jamal Agnew 1 19 19.0 19 Christian Kirk 1 4 4.0 4 TOTAL 33 243 7.4 61T RECEIVING NO YDS AVG LG Zay Jones 5 42 8.4 18 Evan Engram 5 40 8.0 16 Christian Kirk 4	(
PASSING ATT CP YDS SK/YD TD LG INT Trevor Lawrence 22 20 165 4/29 1 22 0 TOTAL 22 20 165 4/29 1 22 0 RUSHING ATT YDS AVG LG Travis Etienne Jr. 10 86 8.6 48 Jamycal Hasty 3 57 19.0 61t James Robinson 12 54 4.5 14 Trevor Lawrence 6 23 3.8 13 Jamal Agnew 1 19 19.0 19 Christian Kirk 1 4 4.0 4 TOTAL 33 243 7.4 61T RECEIVING NO YDS AVG LG Zay Jones 5 42 8.4 18 Evan Engram 5 40 8.0 16 Christian Kirk 4	(1				
PASSING	(•				
PASSING	(22		11.0		22	2				is Etienne Jr.
PASSING	1	12		6.0		24	4				stian Kirk
PASSING	(16		8.0		40	5				n Engram
PASSING	(18		8.4		42	5				Jones
PASSING	ΤL	LG		AVG		YDS	NO				EIVING
PASSING ATT CP YDS SK/YD TD LG INT Trevor Lawrence 22 20 165 4/29 1 22 0 TOTAL 22 20 165 4/29 1 22 0 RUSHING ATT YDS AVG LG Travis Etienne Jr. 10 86 8.6 48 Jamycal Hasty 3 57 19.0 61t James Robinson 12 54 4.5 14 Trevor Lawrence 6 23 3.8 13 Jamal Agnew 1 19 19.0 19 Christian Kirk 1 4 4.0 4	3	611	6	7.4		243	33				AL
PASSING ATT CP YDS SK/YD TD LG INT Trevor Lawrence 22 20 165 4/29 1 22 0 TOTAL 22 20 165 4/29 1 22 0 RUSHING ATT YDS AVG LG Travis Etienne Jr. 10 86 8.6 48 JaMycal Hasty 3 57 19.0 61t James Robinson 12 54 4.5 14 Trevor Lawrence 6 23 3.8 13 Jamal Agnew 1 19 19.0 19	(
PASSING ATT CP YDS SK/YD TD LG INT Trevor Lawrence 22 20 165 4/29 1 22 0 TOTAL 22 20 165 4/29 1 22 0 RUSHING ATT YDS AVG LG Travis Etienne Jr. 10 86 8.6 48 JaMycal Hasty 3 57 19.0 61t James Robinson 12 54 4.5 14 Trevor Lawrence 6 23 3.8 13	(•				
PASSING ATT CP YDS SK/YD TD LG INT Trevor Lawrence 22 20 165 4/29 1 22 0 TOTAL 22 20 165 4/29 1 22 0 RUSHING ATT YDS AVG LG Travis Etienne Jr. 10 86 8.6 48 JaMycal Hasty 3 57 19.0 61t James Robinson 12 54 4.5 14	2										
PASSING	(
PASSING ATT CP YDS SK/YD TD LG INT Trevor Lawrence 22 20 165 4/29 1 22 0 TOTAL 22 20 165 4/29 1 22 0 RUSHING ATT YDS AVG LG	1						-				
PASSING ATT CP YDS SK/YD TD LG INT Trevor Lawrence 22 20 165 4/29 1 22 0 TOTAL 22 20 165 4/29 1 22 0 RUSHING ATT YDS AVG LG	(48		8.6		86	10				is Etienne Jr.
PASSING ATT CP YDS SK/YD TD LG INT Trevor Lawrence 22 20 165 4/29 1 22 0	ΤP	LG		AVG		YDS		ļ			
PASSING ATT CP YDS SK/YD TD LG INT Trevor Lawrence 22 20 165 4/29 1 22 0	113.1	U	22	- 1	4/29	100	20	22			AL
PASSING ATT CP YDS SK/YD TD LG INT	113.1	-									
JACKSONVILLE JAGUARS	RIC										
					RS	E JAGUA	INVILL	ACKSO	J/		
Colts 4 00:17 A.Pierce 32 yd. pass from M.Ryan (P.Lindsay ru	ın) (11	indsay r	n (P.Liı	M.Rya	ass from	e 32 yd. pa	A.Pierc	P	00:17	4	;

Foyesade Oluokun	12	6	6	0.0	0.0	0
Shaquill Griffin	9	7	2	0.0	0.0	0
Andre Cisco	9	6	3	0.0	0.0	0
FIELD GOALS	FG	M/FGA	PE	RCENT	RE:	SULTS
	No Fie	eld Goals				

	INDIANAPOLIS COLTS									
PASSING	ATT	СР	YDS	SK/YD	TD	LG	INT	RTG		
Matt Ryan	58	42	389	0/0	3	32t	0	107.6		
TOTAL	58	42	389	0/0	3	32T	0	107.6		

RUSHING	ATT	YDS	AVG	LG	TD
Deon Jackson	12	42	3.5	11	1
Phillip Lindsay	3	7	2.3	3	0
Matt Ryan	1	-4	-4.0	-4	0
TOTAL	16	45	2.8	11	1

RECEIVING	N0	YDS	AVG	LG	TD
Michael Pittman Jr.	13	134	10.3	20	0
Deon Jackson	10	79	7.9	22	0
Parris Campbell	7	57	8.1	15	1
Kylen Granson	4	38	9.5	17	0
Alec Pierce	3	49	16.3	32t	1
Phillip Lindsay	3	5	1.7	5	0
Jelani Woods	2	27	13.5	17	1
TOTAL	42	389	9.3	32T	3

TOP DEFENSE	TOT	S0L0	AST	SCK	YDS	INT
Bobby Okereke	13	8	5	0.0	0.0	0
Zaire Franklin	11	7	4	0.0	0.0	0
Rodney Thomas II	7	4	3	0.0	0.0	0

FIELD GOALS	FGM/FGA	PERCENT	RESULTS
Chase McLaughlin	2-2	100.0	28G, 42G
TOTAL	2-2	100.0	

Team Statistics	Jaguars	Colts
First Downs	25	29
3rd-Down Eff. (Made/Att/Pct)	5/10/50%	10/15/67%
4th-Down Eff. (Made/Att/Pct)	1/2/50%	0/0/0%
Total Net Yards	379	434
Total Plays	59	74
Yards Per Play	6.4	5.9
Rushes/Net Yards	33/243	16/45
Net Passing	136	389
Pass Attempts/Completions	22/20	58/42
Had Intercepted	0	0
Sacked/Yards Lost	4/29	0/0
Punts/Average	3/50.3	3/36.7
Penalties/Yards	4/44	7/52
Fumbles/Lost	2/1	2/0
Possession Time	31:11	28:49



WEEK 7

65,664 ■ TIAA Bank Field ■ Oct 23, 2022

New York Giants	7	6	0	10 —	23
Jacksonville Jaguars	8	3	6	n –	17

			SCORING DRIVES		
TEAM	QTR	TIME	SCORING PLAY	NYG	JAX
Giants	1	10:21	D.Slayton 32 yd. pass from D.Jones (G.Gano kick) (9-75, 4:39)	7	0
Jaguars	1	06:55	T.Etienne 7 yd. run (T.Etienne run) (6-70, 3:23)	7	6
Jaguars	2	13:23	R.Patterson 27 yd. Field Goal (12-70, 5:44)	7	11
Giants	2	07:27	G.Gano 33 yd. Field Goal (10-60, 5:56)	10	11
Giants	2	00:28	G.Gano 33 yd. Field Goal (12-65, 2:58)	13	11
Jaquars	3	11:45	T.Lawrence 1 yd. run (kick blocked) (7-73, 3:15)	13	17
Giants	4	05:31	D.Jones 1 yd. run (G.Gano kick) (10-79, 5:54)	20	17
Giants	4	01:04	G.Gano 34 yd. Field Goal (9-61, 3:25)	23	17

JACKSONVILLE JAGUARS								
PASSING	ATT	СР	YDS	SK/YD	TD	LG	INT	RTG
Trevor Lawrence	43	22	310	0/0	0	34	0	74.8
Christian Kirk	1	0	0	0/0	0	0	0	39.6
TOTAL	44	22	310	0/0	0	34	0	73.1

RUSHING	ATT	YDS	AVG	LG	TD
Travis Etienne Jr.	14	114	8.1	49	1
Zay Jones	1	14	14.0	14	0
JaMycal Hasty	1	6	6.0	6	0
Christian Kirk	1	5	5.0	5	0
Trevor Lawrence	4	3	8.0	1t	1
TOTAL	21	142	6.8	49	2

RECEIVING	NO	YDS	AVG	LG	TD
Christian Kirk	7	96	13.7	34	0
Evan Engram	4	67	16.8	28	0
Marvin Jones Jr.	4	57	14.3	28	0
Zay Jones	4	54	13.5	20	0
Dan Arnold	1	24	24.0	24	0
Tim Jones	1	7	7.0	7	0
Travis Etienne Jr.	1	5	5.0	5	0
TOTAL	22	310	14.1	34	0

TOP DEFENSE	TOT	S0L0	AST	SCK	YDS	INT
Foyesade Oluokun	12	6	6	0.0	0.0	0
Andre Cisco	8	7	1	0.0	0.0	0
Darious Williams	8	5	3	0.0	0.0	0

FIELD GOALS	FGM/FGA	PERCENT	RESULTS
Riley Patterson	1-1	100.0	27G
TOTAL	1-1	100.0	

NEW YORK GIANTS								
PASSING	ATT	СР	YDS	SK/YD	TD	LG	INT	RTG
Daniel Jones	30	19	202	1/2	1	32t	0	94.0
TOTAL	30	19	202	1/2	1	32T	0	94.0

RUSHING	ATT	YDS	AVG	LG	TD
Saquon Barkley	24	110	4.6	20	0
Daniel Jones	11	107	9.7	24	1
Matt Breida	4	19	4.8	6	0
TOTAL	39	236	6.1	24	1

RECEIVING	NO	YDS	AVG	LG	TD
Wan'Dale Robinson	6	50	8.3	17	0
Saquon Barkley	4	25	6.3	9	0
Darius Slayton	3	58	19.3	32t	1
Chris Myarick	2	21	10.5	11	0
David Sills V	1	19	19.0	19	0
Matt Breida	1	14	14.0	14	0
Daniel Bellinger	1	13	13.0	13	0
Richie James	1	2	2.0	2	0
TOTAL	19	202	10.6	32T	1

TOP DEFENSE	TOT	SOLO	AST	SCK	YDS	INT
Julian Love	9	5	4	0.0	0.0	0
Adoree' Jackson	7	6	1	0.0	0.0	0
Fabian Moreau	7	5	2	0.0	0.0	0

FIELD GOALS	FGM/FGA	PERCENT	RESULTS
Graham Gano	3-3	100.0	33G, 33G, 34G
TOTAL	3-3	100.0	

Team Statistics	Giants	Jaguars
First Downs	27	27
3rd-Down Eff. (Made/Att/Pct)	6/12/50%	6/13/46%
4th-Down Eff. (Made/Att/Pct)	0/1/0%	2/4/50%
Total Net Yards	436	452
Total Plays	70	65
Yards Per Play	6.2	7.0
Rushes/Net Yards	39/236	21/142
Net Passing	200	310
Pass Attempts/Completions	30/19	44/22
Had Intercepted	0	0
Sacked/Yards Lost	1/2	0/0
Punts/Average	2/40.0	2/53.0
Penalties/Yards	8/67	13/81
Fumbles/Lost	0/0	1/1
Possession Time	34:10	25:50



WEEK 8

86,215 ■ Wembley Stadium ■ Oct 30, 2022



Denver Broncos	0	7	7	7 —	21
Jacksonville Jaguars	7	3	0	7 —	17

			SCORING DRIVES		
TEAM	QTR	TIME	SCORING PLAY	DEN	JAX
Jaguars	1	07:40	E.Engram 22 yd. pass from T.Lawrence (R.Patterson kick) (5-37, 2:56)	0	7
Jaguars	2	08:43	R.Patterson 37 yd. Field Goal (6-54, 2:09)	0	10
Broncos 2 02:44 J.Jeudy 6 yd. pass from R.Wilson (B.McManus kick) (11-75, 5:59)					10
Broncos	3	05:07	M.Gordon 1 yd. run (B.McManus kick) (9-98, 4:22)	14	10
Jaguars	4	03:54	T.Etienne 1 yd. run (R.Patterson kick) (6-47, 3:12)	14	17
Broncos	4	01:43	L.Murray 2 yd. run (B.McManus kick) (7-80, 2:11)	21	17
		JACKS	CONVILLE JAGUARS DENVER BRONCOS		
PASSING		ATT		LG INT	RTG

Trevor Lawrence	31	18	133	2/19	1	25	2	52.2
TOTAL	31	18	133	2/19	1	25	2	52.2
RUSHING		ATT	YDS		AVG	L	3	TD
Travis Etienne Jr.		24			6.5	4	9	1
Trevor Lawrence		3	15		5.0		9	0
JaMycal Hasty		4			3.3	1:	2	0
Zay Jones		1			7.0		7	0
TOTAL		32			6.0	4	9	1

RECEIVING	NO	YDS	AVG	LG	TD
Evan Engram	4	55	13.8	22t	1
Christian Kirk	3	40	13.3	25	0
Zay Jones	3	28	9.3	17	0
Travis Etienne Jr.	3	6	2.0	6	0
JaMycal Hasty	3	-3	-1.0	3	0
Dan Arnold	1	8	8.0	8	0
Chris Manhertz	1	-1	-1.0	-1	0
TOTAL	18	133	7.4	25	1

TOP DEFENSE	TOT	S0L0	AST	SCK	YDS	INT
Foyesade Oluokun	9	8	1	0.0	0.0	0
Rayshawn Jenkins	7	5	2	0.0	0.0	0
Tre Herndon	5	5	0	0.0	0.0	0

FIELD GOALS	FGM/FGA	PERCENT	RESULTS
Riley Patterson	1-1	100.0	37G
TOTAL	1-1	100.0	

DENVER BRONCOS										
PASSING	ATT	CP	YDS	SK/YD	TD	LG	INT	RTG		
Russell Wilson	30	18	252	3/22	1	47	1	84.3		
TOTAL	30	18	252	3/22	1	47	1	84.3		
RUSHING		ATT	YDS		AVG		LG	TD		
Latavius Murray		14	46		3.3		9	1		
Melvin Gordon III		9	29		3.2		9	1		
Russell Wilson		4	17	,	4.3		10	0		
KJ Hamler		1	9)	9.0		9	0		
TOTAL		28	101		3.6		10	2		
RECEIVING		NO	YDS		AVG		G	TD		
Jerry Jeudy		6	63		10.5		25	1		
Greg Dulcich		4	87		21.8		38	0		
Melvin Gordon III		3	23		7.7		12	0		
KJ Hamler		2	52		26.0		47	0		
Latavius Murray		1	13		13.0		13	0		
Courtland Sutton		1	13		13.0		13	0		
Montrell Washington		1	1		1.0		1	0		
TOTAL		18	252		14.0		47	1		
TOP DEFENSE	TO	_	SOLO	AST	SCK		YDS	INT		
Josey Jewell		9	7	AS1	0.0		0.0	0		
Kareem Jackson		, 3	6	2	0.0		0.0	0		
Dre'Mont Jones		7	5	2	1.0		6.0	0		

Broncos	Jaguars
18	24
2/11/18%	4/11/36%
2/3/67%	0/0/0%
331	305
61	65
5.4	4.7
28/101	32/191
230	114
30/18	31/18
1	2
3/22	2/19
6/51.0	6/47.8
12/80	5/54
0/0	1/0
25:56	34:04
	18 2/11/18% 2/3/67% 331 61 5.4 28/101 230 30/18 1 3/22 6/51.0 12/80 0/0



WEEK 9

62,758 ■ TIAA Bank Field ■ Nov 6, 2022



Las Vegas Raiders	7	13	0	0	_	20
Jacksonville Jaguars	0	10	7	10	_	27

			SCORING DRIVES		
TEAM	QTR	TIME	SCORING PLAY	LV	JAX
Raiders	1	04:45	D.Adams 25 yd. pass from D.Carr (D.Carlson kick) (10-71, 5:28)	7	0
Raiders	2	14:08	D.Carlson 38 yd. Field Goal (8-36, 3:56)	10	0
Raiders	2	10:51	D.Adams 38 yd. pass from D.Carr (D.Carlson kick) (3-69, 1:42)	17	0
Jaguars	2	04:50	T.Etienne 1 yd. run (R.Patterson kick) (10-75, 6:01)	17	7
Raiders	2	00:45	D.Carlson 38 yd. Field Goal (10-55, 4:05)	20	7
Jaguars	2	00:00	R.Patterson 44 yd. Field Goal (8-49, 0:45)	20	10
Jaguars	3	10:15	C.Kirk 7 yd. pass from T.Lawrence (R.Patterson kick) (9-45, 4:45)	20	17
Jaguars	4	14:56	T.Etienne 5 yd. run (R.Patterson kick) (12-82, 7:06)	20	24
Jaguars	4	01:03	R.Patterson 48 yd. Field Goal (4-9, 1:22)	20	27

JACKSONVILLE JAGUARS								
PASSING	ATT	СР	YDS	SK/YD	TD	LG	INT	RTG
Trevor Lawrence	31	25	235	0/0	1	23	0	109.0
TOTAL	31	25	235	0/0	1	23	0	109.0

RUSHING	ATT	YDS	AVG	LG	TD
Travis Etienne Jr.	28	109	3.9	18	2
Trevor Lawrence	6	53	8.8	24	0
JaMycal Hasty	3	6	2.0	4	0
TOTAL	37	168	4.5	24	2

RECEIVING	NO	YDS	AVG	LG	TD
Christian Kirk	8	76	9.5	23	1
Marvin Jones Jr.	5	48	9.6	15	0
Zay Jones	5	40	8.0	22	0
Travis Etienne Jr.	2	17	8.5	9	0
Dan Arnold	1	19	19.0	19	0
Luke Farrell	1	15	15.0	15	0
Evan Engram	1	8	8.0	8	0
Chris Manhertz	1	7	7.0	7	0
JaMycal Hasty	1	5	5.0	5	0
TOTAL	25	235	9.4	23	1

TOP DEFENSE	TOT	SOLO	AST	SCK	YDS	INT
Foyesade Oluokun	9	7	2	0.0	0.0	0
Andre Cisco	6	2	4	0.0	0.0	0
Rayshawn Jenkins	5	2	3	0.0	0.0	0

FIELD GOALS	FGM/FGA	PERCENT	RESULTS
Riley Patterson	2-3	66.7	44G, 41RU, 48G
TOTAL	2.2	44.0	

LAS VEGAS RAIDERS									
PASSING	ATT	CP	YDS	SK/YD	TD	LG	INT	RTG	
Derek Carr	36	21	259	2/11	2	38t	0	99.2	
TOTAL	36	21	259	2/11	2	38T	0	99.2	

RUSHING	ATT	YDS	AVG	LG	TD
Josh Jacobs	17	67	3.9	15	0
Brandon Bolden	1	5	5.0	5	0
Foster Moreau	0	2	0	2	0
Zamir White	1	-1	-1.0	-1	0
TOTAL	19	73	3.8	15	0

RECEIVING	NO	YDS	AVG	LG	TD
Davante Adams	10	146	14.6	38t	2
Hunter Renfrow	3	26	8.7	14	0
Josh Jacobs	3	20	6.7	13	0
Foster Moreau	2	42	21.0	30	0
Mack Hollins	2	17	8.5	13	0
Ameer Abdullah	1	8	8.0	8	0
TOTAL	21	259	12.3	38T	2

TOP DEFENSE	TOT	SOLO	AST	SCK	YDS	INT
Blake Martinez	11	8	3	0.0	0.0	0
Denzel Perryman	10	6	4	0.0	0.0	0
Duron Harmon	8	5	3	0.0	0.0	0

FIELD GOALS	FGM/FGA	PERCENT	RESULTS
Daniel Carlson	2-2	100.0	38G, 38G
TOTAL	2-2	100.0	

Team Statistics	Raiders	Jaguars
First Downs	16	22
3rd-Down Eff. (Made/Att/Pct)	3/12/25%	9/15/60%
4th-Down Eff. (Made/Att/Pct)	1/3/33%	0/0/0%
Total Net Yards	321	403
Total Plays	57	68
Yards Per Play	5.6	5.9
Rushes/Net Yards	19/73	37/168
Net Passing	248	235
Pass Attempts/Completions	36/21	31/25
Had Intercepted	0	0
Sacked/Yards Lost	2/11	0/0
Punts/Average	4/49.0	3/54.3
Penalties/Yards	5/45	4/30
Fumbles/Lost	1/1	1/1
Possession Time	27:35	32:25



WEEK 10

73,493 ■ GEHA Field at Arrowhead Stadium ■ Nov 13, 2022



Jacksonville Jaguars	0	7	3	7 -	- 1	7
Kansas City Chiefs	7	13	7	0 -	- 2	7

			SCORING DRIVES		
TEAM	QTR	TIME	SCORING PLAY	JAX	KC
Chiefs	1	03:32	K.Toney 6 yd. pass from P.Mahomes (H.Butker kick) (5-80, 2:38)	0	7
Chiefs	2	09:55	M.Valdes-Scantling 18 yd. pass from P.Mahomes (H.Butker kick) (3-59, 1:23)	0	14
Chiefs	2	00:46	N.Gray 13 yd. pass from P.Mahomes (kick failed, wl) (8-86, 2:35)	0	20
Jaguars	2	00:11	C.Kirk 3 yd. pass from T.Lawrence (R.Patterson kick) (5-61, 0:35)	7	20
Jaguars	3	05:46	R.Patterson 35 yd. Field Goal (17-58, 9:14)	10	20
Chiefs	3	00:38	T.Kelce 7 yd. pass from P.Mahomes (H.Butker kick) (10-75, 5:08)	10	27
Jaguars	4	05:26	C.Kirk 19 yd. pass from T.Lawrence (R.Patterson kick) (8-54, 2:29)	17	27

JACKSONVILLE JAGUARS								
PASSING	ATT	СР	YDS	SK/YD	TD	LG	INT	RTG
Trevor Lawrence	40	29	259	5/19	2	33	0	106.1
TOTAL	40	29	259	5/19	2	33	0	106.1
RUSHING		ΔΤΤ	Y	os	AVG		LG	TD

RUSHING	ATT	YDS	AVG	LG	TD
Travis Etienne Jr.	11	45	4.1	10	0
Trevor Lawrence	4	26	6.5	18	0
JaMycal Hasty	1	4	4.0	4	0
TOTAL	16	75	4.7	18	0

RECEIVING	NO	YDS	AVG	LG	TD
Christian Kirk	9	105	11.7	24	2
Zay Jones	8	68	8.5	14	0
Travis Etienne Jr.	3	28	9.3	24	0
Evan Engram	3	14	4.7	7	0
Jamal Agnew	3	4	1.3	6	0
Marvin Jones Jr.	1	33	33.0	33	0
Dan Arnold	1	8	8.0	8	0
JaMycal Hasty	1	-1	-1.0	-1	0
TOTAL	29	259	8.9	33	2

TOP DEFENSE	TOT	SOLO	AST	SCK	YDS	INT
Foyesade Oluokun	7	7	0	0.0	0.0	0
Josh Allen	7	4	3	0.0	0.0	0
Rayshawn Jenkins	5	4	1	0.0	0.0	0

FIELD GOALS	FGM/FGA	PERCENT	RESULTS
Riley Patterson	1-3	33.3	51WL, 41WL, 35G
TOTAL	1-3	33 N	

KANSAS CITY CHIEFS									
PASSING	ATT	СР	YDS	SK/YD	TD	LG	INT	RTG	
Patrick Mahomes	35	26	331	0/0	4	46	1	129.6	
TOTAL	35	26	331	0/0	4	46	1	129.6	

RUSHING	ATT	YDS	AVG	LG	TD
Isiah Pacheco	16	82	5.1	13	0
Patrick Mahomes	7	39	5.6	19	0
Kadarius Toney	2	33	16.5	32	0
Jerick McKinnon	1	2	2.0	2	0
Michael Burton	1	-1	-1.0	-1	0
TOTAL	27	155	5.7	32	0

RECEIVING	NO	YDS	AVG	LG	TD
Travis Kelce	6	81	13.5	46	1
Jerick McKinnon	6	56	9.3	19	0
Kadarius Toney	4	57	14.3	23	1
Marquez Valdes-Scantling	3	60	20.0	36	1
JuJu Smith-Schuster	2	33	16.5	25	0
Noah Gray	2	20	10.0	13t	1
Justin Watson	1	12	12.0	12	0
Jody Fortson	1	6	6.0	6	0
Skyy Moore	1	6	6.0	6	0
TOTAL	26	331	12.7	46	4

TOP DEFENSE	TOT	S0L0	AST	SCK	YDS	INT
Willie Gay	8	6	2	1.0	0.0	0
Nick Bolton	8	5	3	0.0	0.0	0
Trent McDuffie	7	4	3	0.0	0.0	0

FIELD GOALS	FGM/FGA	PERCENT	RESULTS
	No Field Goals		

Team Statistics	Jaguars	Chiefs
First Downs	17	26
3rd-Down Eff. (Made/Att/Pct)	4/14/29%	7/10/70%
4th-Down Eff. (Made/Att/Pct)	2/2/100%	1/1/100%
Total Net Yards	315	486
Total Plays	61	62
Yards Per Play	5.2	7.8
Rushes/Net Yards	16/75	27/155
Net Passing	240	331
Pass Attempts/Completions	40/29	35/26
Had Intercepted	0	1
Sacked/Yards Lost	5/19	0/0
Punts/Average	6/46.8	2/45.5
Penalties/Yards	5/30	0/0
Fumbles/Lost	0/0	3/2
Possession Time	31:39	28:21



WEEK 12



59,560 ■ TIAA Bank Field ■ Nov 27, 2022

27

Baltimore Ravens	6	3	3	15	_	27
Jacksonville Jaguars	0	10	0	18	_	28

			SCORING DRIVES		
TEAM	QTR	TIME	SCORING PLAY	BAL	JAX
Ravens	1	09:23	J.Tucker 27 yd. Field Goal (11-65, 5:37)	3	0
Ravens	1	02:03	J.Tucker 29 yd. Field Goal (8-38, 3:58)	6	0
Jaguars	2	09:57	J.Hasty 28 yd. pass from T.Lawrence (R.Patterson kick) (4-50, 1:55)	6	7
Ravens	2	04:51	J.Tucker 55 yd. Field Goal (12-38, 5:06)	9	7
Jaguars	2	00:09	R.Patterson 22 yd. Field Goal (12-71, 4:42)	9	10
Ravens	3	07:51	J.Tucker 24 yd. Field Goal (10-74, 5:29)	12	10
Ravens	4	13:07	G.Edwards 1 yd. run (J.Tucker kick) (7-25, 2:12)	19	10
Jaguars	4	05:55	J.Agnew 1 yd. pass from T.Lawrence (R.Patterson kick) (14-75, 7:12)	19	17
Jaguars	4	04:19	R.Patterson 29 yd. Field Goal (4-5, 1:23)	19	20
Ravens	4	02:02	J.Oliver 12 yd. pass from L.Jackson (L.Jackson-M.Andrews pass) (6-75, 2:17)	27	20
Jaguars	4	00:14	M.Jones 10 yd. pass from T.Lawrence (T.Lawrence-Z.Jones pass) (10-75, 1:48)	27	28

JACKSONVILLE JAGUARS											
PASSING	ATT	CP	YDS	SK/YD	TD	LG	INT	RTG			
Trevor Lawrence	37	29	321	4/27	3	29	0	129.8			
TOTAL	37	29	321	4/27	3	29	0	129.8			
RUSHING		ATT	ΥC	S	AVG		LG	TD			
JaMycal Hasty		12	2	28	2.3		13	0			
Snoop Conner		3	1	11	3.7		5	0			
Travis Etienne Jr.		2		3	1.5		3	0			
Trevor Lawrence		2		1	0.5		1	0			
Christian Kirk		1		-5	-5.0		-5	0			
TOTAL		20	3	88	1.9		13	0			
RECEIVING	1	10	YD:	S	AVG		LG	TD			
Zay Jones		11	14	5	13.2		29	0			
JaMycal Hasty		5	6	7	13.4	2	8t	1			
Jamal Agnew		5	3	7	7.4		17	1			
Christian Kirk		4	4	6	11.5		17	0			
Marvin Jones Jr.		3	2	2	7.3	1	0t	1			
Evan Engram		1		4	4.0		4	0			
TOTAL		29	32	1	11.1		29	3			

Andre Cisco	7	6	1	0.0	0.0	0
FIELD GOALS	FGN	1/FGA	PEF	RCENT	RES	ULTS
Riley Patterson		2-2		100.0	220	, 29G
TOTAL		2-2		100.0		

0.0

0.0

0.0

0

SS) (10-75, 1:48)							21	20
	BALT	MORE	RAVENS	}				
PASSING	ATT	СР	YDS	SK/YD		LG	INT	RTG
Lamar Jackson	32	16	254	1/1	1	62	0	87.2
TOTAL	32	16	254	1/1	1	62	0	87.2
RUSHING		ATT	YD:	5	AVG	L	.G	TI
Lamar Jackson		14	89	7	6.4	1	2	C
Gus Edwards		16	52	2	3.3	1	6	1
Devin Duvernay		2	16	5	8.0		9	C
Justice Hill		1	;	3	3.0		3	C
Kenyan Drake		2		2	1.0		6	C
TOTAL		35	162	2	4.6	1	6	1
RECEIVING		NO	YDS		AVG	L	G	TD
Josh Oliver		4	76		19.0	4	10	1
Mark Andrews		4	50		12.5	2	25	C
Devin Duvernay		3	23		7.7	1	1	C
DeSean Jackson		2	74		37.0	6	2	C
Patrick Ricard		2	14		7.0	1	0	C
Demarcus Robinson		1	17		17.0	1	7	C
TOTAL		16	254		15.9	6	2	1
TOP DEFENSE	TO	T	S0L0	AST	SCK	1	/DS	INI
Marcus Peters		8	6	2	0.0	J	0.0	C
Roquan Smith		8	5	3	0.0		0.0	(
Chuck Clark		7	4	3	0.0		0.0	(
FIELD GOALS	FGM/FG	A PER	CENT					SULTS
1 2 7 7	,	-	00.0		000	000 55		1001

4-5 **4-5** 80.0 **80.0**

Team Statistics	Ravens	Jaguars
First Downs	24	18
3rd-Down Eff. (Made/Att/Pct)	8/14/57%	4/13/31%
4th-Down Eff. (Made/Att/Pct)	0/1/0%	2/3/67%
Total Net Yards	415	332
Total Plays	68	61
Yards Per Play	6.1	5.4
Rushes/Net Yards	35/162	20/38
Net Passing	253	294
Pass Attempts/Completions	32/16	37/29
Had Intercepted	0	0
Sacked/Yards Lost	1/1	4/27
Punts/Average	1/53.0	3/68.7
Penalties/Yards	3/20	4/19
Fumbles/Lost	3/2	2/1
Possession Time	32:39	27:21

Justin Tucker TOTAL

Foyesade Oluokun

Chad Muma

27G, 29G, 55G, 24G, 67SH



WEEK 13

60,743 ■ Ford Field ■ Dec 4, 2022



Jacksonville Jaguars	3	3	8	0	_	14
Detroit Lions		9	7	10	_	40

			SCORING DRIVES		
TEAM	QTR	TIME	SCORING PLAY	JAX	DET
Lions	1	10:55	Ja.Williams 1 yd. run (M.Badgley kick) (7-38, 3:13)	0	7
Jaguars	1	07:42	R.Patterson 31 yd. Field Goal (10-62, 3:13)	3	7
Lions	1	04:04	A.St. Brown 10 yd. pass from J.Goff (M.Badgley kick) (7-75, 3:38)	3	14
Lions	2	12:39	M.Badgley 45 yd. Field Goal (9-59, 3:17)	3	17
Lions	2	06:58	M.Badgley 47 yd. Field Goal (8-41, 4:34)	3	20
Jaguars	2	04:15	R.Patterson 42 yd. Field Goal (9-51, 2:43)	6	20
Lions	2	00:31	M.Badgley 38 yd. Field Goal (11-47, 3:44)	6	23
Lions	3	10:35	D.Swift 1 yd. run (M.Badgley kick) (10-61, 4:25)	6	30
Jaguars	3	02:54	E.Engram 3 yd. pass from T.Lawrence (T.Lawrence-J.Agnew pass) (16-75, 7:41)	14	30
Lions	4	12:21	M.Badqley 44 yd. Field Goal (12-49, 5:33)	14	33
Lions	4	02:43	A.St. Brown 4 yd. pass from J.Goff (M.Badgley kick) (12-68, 7:33)	14	40

JACKSONVILLE JAGUARS									
PASSING	ATT	CP	YDS	SK/YD	TD	LG	INT	RTG	
Trevor Lawrence	31	17	179	2/14	1	37	0	82.6	
C.J. Beathard	3	2	6	0/0	0	3	0	70.1	
TOTAL	34	19	185	2/14	1	37	0	81.1	

RUSHING	ATT	YDS	AVG	LG	TD
Travis Etienne Jr.	13	54	4.2	13	0
Trevor Lawrence	4	32	8.0	12	0
Snoop Conner	1	6	6.0	6	0
Jamal Agnew	1	3	3.0	3	0
TOTAL	19	95	5.0	13	0

RECEIVING	NO	YDS	AVG	LG	TD
Christian Kirk	6	104	17.3	37	0
Evan Engram	5	30	6.0	7	1
Travis Etienne Jr.	3	12	4.0	13	0
Zay Jones	2	16	8.0	10	0
Marvin Jones Jr.	1	17	17.0	17	0
Luke Farrell	1	3	3.0	3	0
Tim Jones	1	3	3.0	3	0
TOTAL	19	185	9.7	37	1

TOP DEFENSE	тот	SOLO	AST	SCK	YDS	INT
Foyesade Oluokun	15	11	4	0.0	0.0	0
Chad Muma	11	7	4	1.5	2.0	0
Andrew Wingard	9	7	2	0.0	0.0	0

FIELD GOALS	FGM/FGA	PERCENT	RESULTS
Riley Patterson	2-2	100.0	31G, 42G
TOTAL	2-2	100.0	

DETROIT LIONS										
PASSING	ATT	СР	YDS	SK/YD	TD	LG	INT	RTG		
Jared Goff	41	31	340	2/3	2	41	0	115.9		
TOTAL	41	31	340	2/3	2	41	0	115.9		

RUSHING	ATT	YDS	AVG	LG	TD
D'Andre Swift	14	62	4.4	10	1
Jamaal Williams	11	35	3.2	12	1
Jason Cabinda	1	4	4.0	4	0
Justin Jackson	1	4	4.0	4	0
Amon-Ra St. Brown	1	2	2.0	2	0
Nate Sudfeld	2	-1	-0.5	0	0
Kalif Raymond	1	-6	-6.0	-6	0
TOTAL	31	100	3.2	12	2
RECEIVING	NO	YDS	AVG	LG	TD
RECEIVING Amon-Ra St. Brown	NO 11	YDS 114	AVG 10.4	LG 15	TD 2
Amon-Ra St. Brown	11	114	10.4	15	2
Amon-Ra St. Brown DJ Chark	11 5	114 98	10.4 19.6	15 41	2 0
Amon-Ra St. Brown DJ Chark D'Andre Swift	11 5 4	114 98 49	10.4 19.6 12.3	15 41 24	2 0 0
Amon-Ra St. Brown DJ Chark D'Andre Swift Justin Jackson	11 5 4 3	114 98 49 19	10.4 19.6 12.3 6.3	15 41 24 10	2 0 0 0
Amon-Ra St. Brown DJ Chark D'Andre Swift Justin Jackson Josh Reynolds	11 5 4 3 3	114 98 49 19	10.4 19.6 12.3 6.3 6.3	15 41 24 10 8	2 0 0 0
Amon-Ra St. Brown DJ Chark D'Andre Swift Justin Jackson Josh Reynolds Brock Wright	11 5 4 3 3 2	114 98 49 19 19 25	10.4 19.6 12.3 6.3 6.3 12.5	15 41 24 10 8 14	2 0 0 0 0

TOP DEFENSE	тот	SOLO	AST	SCK	YDS	INT
Kerby Joseph	8	7	1	0.0	0.0	0
DeShon Elliott	6	3	3	0.0	0.0	0
Alex Anzalone	5	5	0	0.0	0.0	0

FIELD GOALS	FGM/FGA	PERCENT	RESULTS
Michael Badgley	4-4	100.0	45G, 47G, 38G, 44G
TOTAL		100.0	

Team Statistics	Jaguars	Lions
First Downs	14	31
3rd-Down Eff. (Made/Att/Pct)	3/12/25%	8/12/67%
4th-Down Eff. (Made/Att/Pct)	3/4/75%	0/0/0%
Total Net Yards	266	437
Total Plays	55	74
Yards Per Play	4.8	5.9
Rushes/Net Yards	19/95	31/100
Net Passing	171	337
Pass Attempts/Completions	34/19	41/31
Had Intercepted	0	0
Sacked/Yards Lost	2/14	2/3
Punts/Average	3/45.7	0/0.0
Penalties/Yards	5/24	1/10
Fumbles/Lost	1/1	0/0
Possession Time	23:10	36:50





WEEK 14





Jacksonville Jaguars 7	13	13	3	_	36
Tennessee Titans 14	0	0	8	_	22

			SCORING DRIVES		
TEAM	QTR	TIME	SCORING PLAY	JAX	TEN
Titans	1	09:09	D.Henry 3 yd. run (R.Bullock kick) (10-76, 5:51)	0	7
Jaguars	1	06:01	E.Engram 12 yd. pass from T.Lawrence (R.Patterson kick) (3-20, 0:45)	7	7
Titans	1	03:03	C.Okonkwo 10 yd. pass from R.Tannehill (R.Bullock kick) (6-75, 2:58)	7	14
Jaguars	2	08:52	R.Patterson 37 yd. Field Goal (7-35, 4:04)	10	14
Jaguars	2	03:10	R.Patterson 43 yd. Field Goal (10-46, 4:06)	13	14
Jaguars	2	00:11	Z.Jones 20 yd. pass from T.Lawrence (R.Patterson kick) (6-78, 1:38)	20	14
Jaguars	3	07:53	T.Lawrence 1 yd. run (R.Patterson kick) (12-72, 7:07)	26	14
Jaguars	3	03:07	E.Engram 21 yd. pass from T.Lawrence (pass failed) (5-63, 2:09)	33	14
Jaguars	4	10:52	R.Patterson 33 yd. Field Goal (6-16, 3:12)	36	14
Titans	4	07:15	N.Westbrook-Ikhine 2 yd. pass from R.Tannehill (R.Tannehill-C.Okonkwo pass) (10-64, 3:37)	36	22

Titans	4	07:15	N.We	stbroo	k-Ikhine :	2 yd. pas	s from	R.Tann	ehill (R.Tanneh
		J	ACKSO	INVILL	E JAGU	ARS				
PASSING			ATT	СР	YDS	SK/YD	TD	LG	INT	RTG
Trevor Lawrence	9		42	30	368	0/0	3	25	0	121.9
TOTAL			42	30	368	0/0	3	25	0	121.9
RUSHING				ATT	YD	S	AVG		LG	TD
Travis Etienne Ji	r.			17	3	2	1.9		7	0
JaMycal Hasty				4	1	3	3.3		10	0
Jamal Agnew				1		8	8.0		8	0
Trevor Lawrence	•			3		7	2.3		7	1
TOTAL				25	6	0	2.4		10	1
RECEIVING				NO	YDS	;	AVG		LG	TD
Evan Engram				11	162	2	14.7		25	2
Zay Jones				8	77	7	9.6		20t	1
Christian Kirk				5	45	5	9.0		23	0
Jamal Agnew				3	36	5	12.0		16	0
Marvin Jones Jr.				1	22	2	22.0		22	0
Chris Manhertz				1	21		21.0		21	0
Dan Arnold				1	5	5	5.0		5	0
TOTAL				30	368	3	12.3		25	3
TOP DEFENSE			TO	ī	S0L0	AST	SC	K	YDS	INT
Foyesade Oluoki	ın		14	4	10	4	0	.0	0.0	0
Devin Lloyd				8	4	4	0	.0	0.0	0
Andrew Wingard	1			7	6	1	0	.0	0.0	1

FGM/FGA

	TENN	ESSE	TITANS					
PASSING	ATT	СР	YDS	SK/YD	TD	LG	INT	RTC
Ryan Tannehill	38	25	254	4/27	2	27	1	91.3
TOTAL	38	25	254	4/27	2	27	1	91.3
RUSHING		ATT	YD:	5	AVG		LG	Т
Derrick Henry		17	12	1	7.1		50	
Ryan Tannehill		2	14	5	8.0		8	
Chig Okonkwo		1)	0.0		0	
TOTAL		20	13	7	6.9		50	
RECEIVING		NO	YDS		AVG		LG	T
Chig Okonkwo		6	45		7.5		15	
Austin Hooper		5	68		13.6		24	
Robert Woods		5	49		9.8		18	
Derrick Henry		3	34		11.3		16	
Nick Westbrook-Ikhine		3	23		7.7		13	
Julius Chestnut		2	8		4.0		4	
Chris Conley		1	27		27.0		27	
TOTAL		25	254	,	10.2	:	27	
TOP DEFENSE	Т0		S0L0	AST	SCF	(YDS	IN
Monty Rice	1:	2	7	5	0.0)	0.0	
Andrew Adams	10	0	8	2	0.0)	0.0	
Bud Dupree		6	5	1	0.0)	0.0	
FIELD GOALS		FGM		PI	RCENT		RE	SULT

Team Statistics	Jaguars	Titans
First Downs	22	22
3rd-Down Eff. (Made/Att/Pct)	6/13/46%	5/10/50%
4th-Down Eff. (Made/Att/Pct)	0/1/0%	0/1/0%
Total Net Yards	428	364
Total Plays	67	62
Yards Per Play	6.4	5.9
Rushes/Net Yards	25/60	20/137
Net Passing	368	227
Pass Attempts/Completions	42/30	38/25
Had Intercepted	0	1
Sacked/Yards Lost	0/0	4/27
Punts/Average	3/44.3	3/50.0
Penalties/Yards	9/70	5/50
Fumbles/Lost	0/0	4/3
Possession Time	32:52	27:08

RESULTS

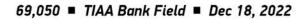
37G, 43G, 33G

100.0 **100.0**

FIELD GOALS
Riley Patterson
TOTAL



WEEK 15





Dallas Cowboys 7 14 6 34 Jacksonville Jaguars 0 7 **17** 10

	SCORING DRIVES						
TEAM	QTR	TIME	SCORING PLAY	DAL	JAX		
Cowboys	1	04:31	E.Elliott 10 yd. run (B.Maher kick) (6-41, 2:54)	7	0		
Cowboys	2	13:01	P.Hendershot 20 yd. pass from D.Prescott (B.Maher kick) (10-86, 4:50)	14	0		
Jaguars	2	07:45	Z.Jones 5 yd. pass from T.Lawrence (R.Patterson kick) (9-75, 5:16)	14	7		
Cowboys	2	01:55	N.Brown 1 yd. pass from D.Prescott (B.Maher kick) (11-66, 5:50)	21	7		
Jaguars	3	10:35	R.Patterson 33 yd. Field Goal (10-61, 4:25)	21	10		
Cowboys	3	07:36	B.Maher 24 yd. Field Goal (8-69, 2:59)	24	10		
Cowboys	3	05:21	B.Maher 53 yd. Field Goal (4-7, 1:06)	27	10		
Jaguars	3	03:57	Z.Jones 59 yd. pass from T.Lawrence (R.Patterson kick) (3-75, 1:24)	27	17		
Jaguars	3	01:23	M.Jones 10 yd. pass from T.Lawrence (R.Patterson kick) (4-39, 1:30)	27	24		
Jaguars	4	10:03	Z.Jones 3 yd. pass from T.Lawrence (R.Patterson kick) (8-75, 4:14)	27	31		
Cowboys	4	03:02	N.Brown 13 yd. pass from D.Prescott (B.Maher kick) (13-75, 7:01)	34	31		
Jaguars	4	00:00	R.Patterson 48 yd. Field Goal (7-41, 1:01)	34	34		
Jaguars	OT	06:52	R.Jenkins 52 yd. interception return	34	40		

Jaguars	4	00:00	R.Patterson 48 yd. Field Goal (7-41, 1:01)						
Jaguars	OT	06:52	R.Je	nkins 52 y	d. inter	eption	return		
		JACKSO	INVIL	LE JAGU	ARS				
PASSING		ATT	СР	YDS	SK/YD	TD	LG	INT	RTG
Trevor Lawrence		42	27	318	1/7	4	59t	1	109.0
TOTAL		42	27	318	1/7	4	59T	1	109.0
RUSHING			ATT	YD	S	AVG		LG	TD
Travis Etienne Jr			19	10	3	5.4		16	0
Jamal Agnew			3	5	2	17.3		30	0
Trevor Lawrence			3	2	1	7.0		11	0
JaMycal Hasty			1	1	3	13.0		13	0
Snoop Conner			1		3	3.0		3	0
TOTAL			27	19	2	7.1		30	0
RECEIVING			NO	YDS		AVG		LG	TD
Evan Engram			8	62		7.8		13	0
Zay Jones			6	109		18.2		59t	3
Christian Kirk			6	92		15.3		30	0
Travis Etienne Jr			2	24		12.0		13	0
Marvin Jones Jr.			2	17		8.5		10t	1
Jamal Agnew			2	12		6.0		7	0
JaMycal Hasty			1	2		2.0		2	0
TOTAL			27	318		11.8	Ę	59T	4
TOP DEFENSE		T0	Т	SOLO	AST	SC	CK	YDS	INT
Rayshawn Jenkir	ıs	1	8	9	9	C	0.0	0.0	2
Foyesade Oluoku	n	1	4	9	5	0	0.0	0.0	0
Devin Lloyd			9	7	2	0	0.0	0.0	0
FIELD GOALS			FGM	I/FGA	F	ERCEN	Т	R	ESULTS
Riley Patterson	•			2-2		100.	.0	- ;	33G, 48G
TOTAL				2-2		100.	.0		

	UALL	.AS LI	NMRN1.	S				
PASSING	ATT	СР	YDS	SK/YD	TD	LG I	NT	RTG
Dak Prescott	30	23	256	3/13	3	39	2	107.1
TOTAL	30	23	256	3/13	3	39	2	107.1
RUSHING		ATT	YD	S	AVG	L	;	TD
Tony Pollard		19	-	75	3.9	2	l	0
Ezekiel Elliott		16	5	58	3.6	10	t	1
Dak Prescott		5	2	20	4.0	10	2	0
CeeDee Lamb		1		1	1.0		I	0
TOTAL		41	15	54	3.8	2	I	1
RECEIVING		NO	YD:		AVG	LO		TD
CeeDee Lamb		7	12		18.0	39	7	0
Noah Brown		6	4	9	8.2	14	i	2
Tony Pollard		4	3	•	7.8	11		0
Dalton Schultz		2	1		7.5	9		0
Ezekiel Elliott		2	1:	3	6.5	7	7	0
Peyton Hendershot		1	2	-	20.0	20	-	1
Michael Gallup		1		2	2.0	- 2	_	0
TOTAL		23	25	6	11.1	39)	3
TOP DEFENSE	T0		S0L0	AST	SC		DS	INT
Damone Clark	1		6	5	0.	.0	0.0	0
Anthony Barr		8	6	2	0.		0.0	0
Trevon Diggs	,	7	7	0	0.	.0	0.0	0
FIELD GOALS		FGM	/FGA	P	ERCEN			ESULTS
Brett Maher			2-2		100.0		2	24G, 53G
TOTAL			2-2		100.0	0		

Team Statistics	Cowboys	Jaguars
First Downs	24	26
3rd-Down Eff. (Made/Att/Pct)	9/16/56%	8/12/67%
4th-Down Eff. (Made/Att/Pct)	0/0/0%	0/0/0%
Total Net Yards	397	503
Total Plays	74	70
Yards Per Play	5.4	7.2
Rushes/Net Yards	41/154	27/192
Net Passing	243	311
Pass Attempts/Completions	30/23	42/27
Had Intercepted	2	1
Sacked/Yards Lost	3/13	1/7
Punts/Average	4/46.3	3/53.3
Penalties/Yards	2/18	4/37
Fumbles/Lost	0/0	2/2
Possession Time	35:26	27:42



WEEK 16



70,043 ■ MetLife Stadium ■ Dec 22, 2022

3

Jacksonville Jaguars	3	10	3	3	_	19
New York Jets		0	0	0	_	3

	SCORING DRIVES						
TEAM	QTR	TIME	SCORING PLAY	JAX	ИҮЈ		
Jets	1	11:37	G.Zuerlein 37 yd. Field Goal (43, 1:59)	0	3		
Jaguars	1	07:15	R.Patterson 32 yd. Field Goal (10-61, 4:22)	3	3		
Jaguars	2	11:26	T.Lawrence 1 yd. run (R.Patterson kick) (16-96, 8:15)	10	3		
Jaguars	2	02:55	R.Patterson 45 yd. Field Goal (8-61, 4:44)	13	3		
Jaguars	3	07:06	R.Patterson 41 yd. Field Goal (12-49, 6:24)	16	3		
Jaguars	4	03:46	R.Patterson 37 yd. Field Goal (4-5, 0:24)	19	3		

JACKSONVILLE JAGUARS									
PASSING	ATT	CP	YDS	SK/YD	TD	LG	INT	RTG	
Trevor Lawrence	31	20	229	1/11	0	36	0	86.6	
TOTAL	31	20	229	1/11	0	36	0	86.6	

RUSHING	ATT	YDS	AVG	LG	TD
Travis Etienne Jr.	22	83	3.8	19	0
Trevor Lawrence	7	51	7.3	15	1
JaMycal Hasty	3	10	3.3	6	0
Snoop Conner	2	5	2.5	3	0
Christian Kirk	1	4	4.0	4	0
C.J. Beathard	3	-3	-1.0	-1	0
Zay Jones	1	-3	-3.0	-3	0
TOTAL	39	147	3.8	19	1

RECEIVING	NO	YDS	AVG	LG	TD
Evan Engram	7	113	16.1	36	0
Travis Etienne Jr.	3	29	9.7	22	0
Christian Kirk	3	22	7.3	12	0
Marvin Jones Jr.	3	15	5.0	7	0
Dan Arnold	1	17	17.0	17	0
Zay Jones	1	14	14.0	14	0
JaMycal Hasty	1	11	11.0	11	0
Jamal Agnew	1	8	8.0	8	0
TOTAL	20	229	11.5	36	0

TOP DEFENSE	TOT	S0L0	AST	SCK	YDS	INT
Devin Lloyd	9	6	3	0.0	0.0	1
Rayshawn Jenkins	8	4	4	0.0	0.0	0
Tyson Campbell	7	7	0	0.0	0.0	0

FIELD GOALS	FGM/FGA PERCENT	RESULTS
Riley Patterson	4-5 80.0	32G, 45G, 44WL, 41G, 37G
TOTAL	4-5 80.0	

NEW YORK JETS								
PASSING	ATT	CP	YDS	SK/YD	TD	LG	INT	RTG
Zach Wilson	18	9	92	3/21	0	27	1	41.9
Chris Streveler	15	10	90	0/0	0	30	0	82.6
TOTAL	33	19	182	3/21	0	30	1	60.4

RUSHING	ATT	YDS	AVG	LG	TD
Chris Streveler	9	54	6.0	14	0
Ty Johnson	2	7	3.5	6	0
Michael Carter	2	6	3.0	3	0
Zach Wilson	1	1	1.0	1	0
Zonovan Knight	6	-2	-0.3	4	0
TOTAL	20	66	3.3	14	0

RECEIVING	NO	YDS	AVG	LG	TD
Michael Carter	5	44	8.8	12	0
Tyler Conklin	4	34	8.5	27	0
Garrett Wilson	4	30	7.5	13	0
Elijah Moore	2	15	7.5	8	0
Corey Davis	2	14	7.0	8	0
C.J. Uzomah	1	30	30.0	30	0
Zonovan Knight	1	15	15.0	15	0
TOTAL	19	182	9.6	30	0

TOP DEFENSE	TOT	S0L0	AST	SCK	YDS	INT
C.J. Mosley	12	9	3	0.0	0.0	0
Quincy Williams	10	6	4	0.0	0.0	0
D.J. Reed	9	4	5	0.0	0.0	0

FIELD GOALS	FGM/FGA	PERCENT	RESULTS
Greg Zuerlein	1-1	100.0	37G
TOTAL	1-1	100.0	

Team Statistics	Jaguars	Jets
First Downs	19	10
3rd-Down Eff. (Made/Att/Pct)	7/16/44%	2/13/15%
4th-Down Eff. (Made/Att/Pct)	0/0/0%	1/5/20%
Total Net Yards	365	227
Total Plays	71	56
Yards Per Play	5.1	4.1
Rushes/Net Yards	39/147	20/66
Net Passing	218	161
Pass Attempts/Completions	31/20	33/19
Had Intercepted	0	1
Sacked/Yards Lost	1/11	3/21
Punts/Average	2/32.0	5/40.2
Penalties/Yards	3/25	9/64
Fumbles/Lost	1/1	2/1
Possession Time	34:52	25:08



WEEK 17

64,581 ■ NRG Stadium ■ Jan 1, 2023



Jacksonville Jaguars	7	14	7	3	_	31
Houston Texans	0	0	3	0	_	3

			SCOI	RING DRIVES			
TEAM	QTR	TIME	SCORING PLAY			JAX	HOU
Jaguars	1	08:24	J.Hasty 5 yd. run (R.Patterson kick) (8-45, 3:	06)		7	0
Jaguars	2	12:21	T.Etienne 62 yd. run (R.Patterson kick) (1-62	, 0:09)		14	0
Jaguars	2	11:35	T.Campbell 12 yd. fumble return (R.Patterso	n kick)		21	0
Jaguars	3	09:28	S.Conner 3 yd. run (R.Patterson kick) (11-75	, 5:32)		28	0
Texans	3	05:49	K.Fairbairn 56 yd. Field Goal (7-37, 3:39)			28	3
Jaguars	4	06:06	R.Patterson 53 yd. Field Goal (4-5, 2:09)			31	3
		IVLKGUNAI	ILE JAGUARS		HOUSTON TEYANS		

JACKSONVILLE JAGUARS									
PASSING	ATT	CP	YDS	SK/YD	TD	LG	INT	RTG	
Trevor Lawrence	21	17	152	1/8	0	30	1	77.0	
C.J. Beathard	8	5	29	1/5	0	11	1	29.7	
TOTAL	29	22	181	2/13	0	30	2	62.6	

RUSHING	ATT	YDS	AVG	LG	TD
Travis Etienne Jr.	9	108	12.0	62t	1
JaMycal Hasty	10	33	3.3	11	1
Snoop Conner	5	17	3.4	8	1
Evan Engram	1	13	13.0	13	0
Trevor Lawrence	2	4	2.0	4	0
Jamal Agnew	2	-6	-3.0	0	0
TOTAL	29	169	5.8	62T	3

RECEIVING	N0	YDS	AVG	LG	TD
Marvin Jones Jr.	6	61	10.2	17	0
JaMycal Hasty	6	23	3.8	11	0
Travis Etienne Jr.	3	32	10.7	30	0
Zay Jones	3	24	8.0	11	0
Christian Kirk	2	21	10.5	13	0
Evan Engram	1	16	16.0	16	0
Jamal Agnew	1	4	4.0	4	0
TOTAL	22	181	8.2	30	0

TOP DEFENSE	TOT	S0L0	AST	SCK	YDS	INT
Foyesade Oluokun	9	4	5	0.0	0.0	0
Gregory Junior	6	5	1	0.0	0.0	0
Josh Allen	6	3	3	1.0	9.0	0

FIELD GOALS	FGM/FGA	PERCENT	RESULTS
Riley Patterson	1-1	100.0	53G
TOTAL	1-1	100.0	

HOUSTON TEXANS								
PASSING	ATT	СР	YDS	SK/YD	TD	LG	INT	RTG
Davis Mills	40	22	202	1/9	0	29	0	69.0
Jeff Driskel	4	3	9	1/9	0	5	0	77.1
TOTAL	44	25	211	2/18	0	29	0	69.4

RUSHING	ATT	YDS	AVG	LG	TD
Davis Mills	4	33	8.3	13	0
Dare Ogunbowale	7	21	3.0	9	0
Royce Freeman	7	19	2.7	5	0
Jeff Driskel	2	7	3.5	7	0
Amari Rodgers	1	4	4.0	4	0
TOTAL	21	84	4.0	13	0

RECEIVING	NO	YDS	AVG	LG	TD
Brandin Cooks	4	39	9.8	17	0
Chris Moore	3	21	7.0	12	0
Royce Freeman	3	20	6.7	9	0
Phillip Dorsett	3	14	4.7	7	0
Rex Burkhead	3	10	3.3	5	0
Jordan Akins	2	38	19.0	29	0
Amari Rodgers	2	12	6.0	10	0
Dare Ogunbowale	2	4	2.0	2	0
O.J. Howard	1	26	26.0	26	0
Brevin Jordan	1	20	20.0	20	0
Troy Hairston	1	7	7.0	7	0
TOTAL	25	211	8.4	29	0

TOP DEFENSE	TOT	S0L0	AST	SCK	YDS	INT
Jalen Pitre	13	11	2	0.0	0.0	1
Desmond King II	8	6	2	0.0	0.0	1
Christian Kirksey	6	2	4	0.0	0.0	0

FIELD GOALS	FGM/FGA	PERCENT	RESULTS
Ka'imi Fairbairn	1-1	100.0	56G
TOTAL	1-1	100.0	

Team Statistics	Jaguars	Texans
First Downs	20	13
3rd-Down Eff. (Made/Att/Pct)	4/12/33%	6/17/35%
4th-Down Eff. (Made/Att/Pct)	0/0/0%	0/4/0%
Total Net Yards	337	277
Total Plays	60	67
Yards Per Play	5.6	4.1
Rushes/Net Yards	29/169	21/84
Net Passing	168	193
Pass Attempts/Completions	29/22	44/25
Had Intercepted	2	0
Sacked/Yards Lost	2/13	2/18
Punts/Average	5/43.4	6/45.7
Penalties/Yards	2/30	7/45
Fumbles/Lost	1/0	1/1
Possession Time	29:30	30:30