# 



REGULAR SEASON WEEK 15

12.17.23 | 8:20 P.M. | EVERBANK STADIUM







JOHN DEVER | SENIOR VICE PRESIDENT AND CHIEF COMMUNICATIONS OFFICER | DEVERJ@NFL.JAGUARS.COM AMANDA HOLT | DIRECTOR OF COMMUNICATIONS | HOLTAF@NFL.JAGUARS.COM LYNDSAY ROSSMAN | DIRECTOR OF BUSINESS COMMUNICATIONS | ROSSMANL@NFL.JAGUARS.COM DYLAN MORTON | PUBLIC RELATIONS COORDINATOR | MORTOND@NFL.JAGUARS.COM JACOB LAMOTTA | PUBLIC RELATIONS ASSOCIATE` | LAMOTTAJ@NFL.JAGUARS.COM

@JAGUARS | @JAGUARSPR | JAGUARS.COM



## JACKSONVILLE JAGUARS VS. BALTIMORE RAVENS I DECEMBER 17 I 8:20 P.M. ET 🦇



#### SUNDAY NIGHT SHOWDOWN

The Jaguars are back in primetime for the second time in three weeks. Jacksonville is playing its third straight game against an AFC North opponent when they welcome the Baltimore Ravens to EverBank Stadium. Both teams enter the game in first place in their respective division.

These two teams faced off last season in Duval with the Jaguars coming out victorious in a thrilling 28-27 finish. The Jaguars scored 18 fourth quarter points including a two-point conversion with 14 seconds left to take the lead. QB Trevor Lawrence finished the game 18-of-27 for 321 passing yards, three touchdowns and a passing rating of 129.8, his highest single-game rating in 2022.

#### DOUG IN DECEMBER

Head Coach Doug Pederson has a 8-2 career home record in the month of December. In the Jaguars lone home contest last season, Jacksonville defeated Dallas in overtime 40-34.



#### HELLO SUNDAY NIGHT



The Jaguars are back on Sunday Night Football for the first time in 14 years (Oct. 5, 2008). This week's game will be Jacksonville's fifth straight Sunday Night game played at home.

Date Sept. 24, 1995 vs. Green Bay (TNT) Dec. 15, 1996 vs. Seattle (ESPN) Dec. 20, 1998 at Minnesota (ESPN) Nov. 21, 1999 vs. New Orleans (ESPN) Oct. 8, 2000 vs. Baltimore (ESPN) Nov. 19, 2000 at Pittsburgh (ESPN) Nov. 3, 2002 at New York Giants (ESPN) Nov. 30, 2003 vs. Tampa Bay (ESPN) Dec. 5, 2004 vs. Pittsburgh (ESPN) Oct. 9, 2005 vs. Cincinnati (ESPN) Oct. 5, 2008 vs. Pittsburgh (NBC)	Result L 24-14 W 20-13 L 50-10 W 41-23 L 15-10 W 34-24 L 24-17 W 17-10 L 17-16 W 23-20 L 26-21
--------------------------------------------------------------------------------------------------------------------------------------------------------------------------------------------------------------------------------------------------------------------------------------------------------------------------------------------------------------------------------------------------------	------------------------------------------------------------------------------------------------

#### RARE AIR

TE Evan Engram surpassed 700 receiving yards last week against Cleveland. He has recorded 84 receptions for 701 yards this season. He is one of three active tight ends to produce at least 70+ receptions and 700 receiving yards in back-to-back seasons.

Last week at Cleveland, Engram had his fifth game this season with at least 40 yards after catch. Through Week 14, Engram is the only tight end in the NFL with 80+ receptions and 400+ yards after catch (401).



#### 70+ Recptions & 700 Receiving Yards 2022-23, NFL, Tight Ends

PLAYER (TEAM)	RECEPTIONS
TE Travis Kelce (K.C.)	190
TE T.J. Hockenson (DET, MIN)	171
TE <b>Evan Engram</b> (JAX)	157

2	023 REGULAR SEASON SCHE	DULE	
Date	Opponent	Time(TV) / Result	
Sun. Sept. 10	at Indianapolis Colts	W, 31-21	
Sun. Sept. 17	Kansas City Chiefs	L, 17-9	
Sun. Sept. 24	Houston Texans	L, 37-17	
Sun. Oct. 1	Atlanta Falcons	W, 23-7	
Sun. Oct. 8	at Buffalo Bills	W, 25-20	
Sun. Oct. 15	Indianapolis Colts	W, 37-20	
Thu. Oct. 19	at New Orleans Saints	W, 31-24	
Sun. Oct. 29	at Pittsburgh Steelers	W, 20-10	
	BYE		
Sun. Nov. 12	San Francisco 49ers	L, 34-3	
Sun. Nov. 19	Tennessee Titans	W, 34-14	
Sun. Nov. 26	at Houston Texans	W, 24-21	
Mon. Dec. 4	Cincinnati Bengals	L, 34-31	
Sun. Dec. 10	at Cleveland Browns	L, 31-27	
Sun. Dec. 17	Baltimore Ravens	8:20 p.m. (NBC)	
Sun. Dec. 24	at Tampa Bay Buccaneers 4:05 p.m. (CBS)		
Sun. Dec. 31	Carolina Panthers	1 p.m. (CBS)	
TBD	at Tennessee Titans	TBD	

# **JAGUARS INFORMATION**

#### **WEEK 15 MEDIA SCHEDULE**

WEDNESDAY, DECEMBER 13

10:35 a.m.: Head Coach Doug Pederson available in the media

workroom

12:40 p.m.: QB Trevor Lawrence available in the media workroom

1:30 - 1:50 p.m.: Practice open to media 2:55 - 3:40 p.m.: Open locker room

**THURSDAY, DECEMBER 14** 

11:10 a.m.: Offensive Coordinator Press Taylor and Defensive Coordinator Mike Caldwell available in the media workroom

**12:55 – 1:20 p.m.:** Practice open to media **3:20 – 4:05 p.m.:** Open locker room

**FRIDAY, DECEMBER 15** 

11 a.m.: Head Coach Doug Pederson available in the media

workroom

**12:15 - 12:30 p.m.:** Practice open to media **1:20 - 2:05 p.m.:** Open locker room

**SATURDAY, DECEMBER 16** 

NO MEDIA AVAILABILITY

**SUNDAY, DECEMBER 17** 

8:20 p.m.: Kickoff vs. Baltimore (NBC)

#### BROADCAST





Mike Tirico (play-by-play)



Cris Collinsworth (analyst)



Melissa Stark (sideline reporter)





Frank Frangie (play-by-play)



Jeff Lageman (analyst)



Tony Boselli (analyst)



Bucky Brooks (field analyst)

#### ACCIÓN LA PRIMERA EN NOTICIAS



Javier Carrero (play-by-play)



Victor Cora (analyst)

	AFC SOUTH	STANDIN	GS		
TEAM	RECORD	PCT.	PF	PA	DIFF
Jacksonville Jaguars	8-5	.615	312	290	+22
Indianapolis Colts	7-6	.538	314	330	-16
<b>Houston Texans</b>	7-6	.538	287	279	+8
Tennessee Titans	5-8	.333	241	282	-41

#### JAGUARS - RAVENS SERIES

Head Coach: John Harbaugh (since 2008 · 157-98, .616)

**Regular Season Series:** 13-10 (.565) **Home Record:** 8-3 (.727) **Postseason Series:** 0-0 (.000) **Road Record:** 5-7 (.417)

Location	Result	<b>Attendance</b>
Jacksonville	W, 28-27	59,560
Baltimore	L, 40-14	0
London	W, 44-7	84,592
Jacksonville	L, 19-17	60,127
Baltimore	W, 22-20	70,837
Baltimore	L, 20-12	70,801
Jacksonville	W, 12-7	62,976
Baltimore	L, 27-7	71,366
Jacksonville	W, 30-3	66,107
Baltimore	L, 24-17	69,486
Baltimore	L, 17-10	69,173
Jacksonville	L, 24-21	53,530
Baltimore	L, 18-17	69,439
Jacksonville	L, 15-10	65,194
Baltimore	L, 39-36	68,843
Baltimore		68,428
Jacksonville		67,391
Baltimore		68,915
Jacksonville		67,069
		63,712
Baltimore		61,018
Baltimore		57,384
Jacksonville	W, 30-27	64,628
	Jacksonville Baltimore London Jacksonville Baltimore Baltimore Jacksonville Baltimore Baltimore	Jacksonville Baltimore London Jacksonville Baltimore Baltimore Baltimore Jacksonville Baltimore W, 29-27 Baltimore Baltimore W, 28-27 W, 28-27 W, 28-25 (OT)

• Jacksonville scored 18 points in the fourth quarter including a twopoint conversion with two minutes left to beat the Ravens 28-27 on Nov. 27, 2022.

#### HONOR ROLL

**QB Trevor Lawrence** 

AFC Offensive Player of the Week (Week 11) Nickelodeon Valuable Player

Stats: 24/32, 262 passing yards, 2 passing TDs, 2 rushing TDs

**OLB Josh Allen** 

AFC Defensive Player of the Week (Week 12)

Stats: Five total tackles (four solo), 2.5 sacks, four QB hits

K Brandon McManus

AFC Special Teams Player of the Week (Week 4) Stats: 3/3 FGs, 2/2 Extra Points, 6 touchbacks

AFC Special Teams Player of the Month (October)
Stats (October): 12/12 FGs, 12/12 extra points, 4/4 on 50+ yard
FGs, 26 touchbacks, 48 total points

#### PRONUNCIATION GUIDE

Yasir Abdullah YA-seer C.J. Beathard BETH-urd K'Lavon Chaisson KAY-luh-von CHASE-on ETN Travis **Etienne** Jr. Luke Farrell FAIR-ull Folorunso Fatukasi fow-low-RUNE-so faa-too-KAH-see Adam Gotsis GOT-sis Tre Herndon Tray MATTA-sick Ross Matiscik Chad Muma M00-ma Fovesade Oluokun Fov-eh-sa-day oh-LOU-a-kin SCHER-eff Brandon Scherff duh-WAHN Dawuane Smoot Travon Walker TRAY-von Andrew Wingard WING-urd



# **EVERBANK STADIUM**

#### **EVERBANK STADIUM**



# **HOME OF THE JAGUARS**



After five years of football at TIAA Bank Field, the Jacksonville Jaguars returned full circle to a familiar stadium name, with a twist. In time for the team's first home game of the 2023 season, the Jaguars will play all home games at the renamed EverBank Stadium.

The Jaquars home stadium was previously named EverBank Field from 2010 through the 2017 season.

The return of the EverBank name brings with it a tradition of partnership, reliability and trust, as the bank transitions to new ownership and renews its long-standing commitment to provide a financial advantage to all its nationwide consumer and commercial clients.

"For more than a decade, we've proudly partnered with the Jaguars, and we're excited to continue building on a legacy of unwavering dedication to the Jacksonville community together," said Greg Seibly, EverBank's chief executive officer. "The incredible outpouring of support we've seen for the EverBank Stadium name says a lot about this this partnership and what it means to the First Coast community. In the years ahead, we look forward to deepening our connection with the Jaguars and the community, both on and off the field."

Jaguars fans embraced "The Bank," a nickname that not only the fans but the team itself adopted. With EverBank returning to the stadium's title, "The Bank" will solidify its place in the Jaguars' tradition.

#### LARGER THAN LIFE

EverBank Stadium is the proud home of two of the world's largest in-stadium video boards, which made their debuts in 2014. Each 362 feet wide and 60 feet high, the two massive end zone displays are wider than the length of a football field and turned on their sides would be taller than the Statue of Liberty. The video boards feature 13mm HD pixel spacing and are capable of showing any combination of live action, instant replays, vivid graphics, colorful animations, up-to-the-minute statistics, scoring information and sponsor advertisements. The wide-angle viewing capability provides fans with a clear view of the displays from any seat in the stadium.

#### JUST KEEP SWIMMING

Perhaps no feature at EverBank Stadium is more well-known than the two Tropical Smoothie Cafe Spas located on the top deck in the north end zone. Constructed in 2014, the two swim spas are still one-of-akind around the NFL and allow locals and visitors alike to cool off in the hot Florida sun. Guests can lounge in shaded cabanas in between dips in the pool and enjoy full concierge service. They can also join the party in the center of the north deck at EverBank Stadium. It's one of the biggest party scenes on game day as it's open to any ticketed guest in the stadium, regardless of seat location.



# MILLER ELECTRIC CENTER

#### MILLER ELECTRIC CENTER



## MILLER ELECTRIC CENTER

POWERING PERFORMANCE

On July 18, 2023, the Jacksonville Jaguars and City of Jacksonville celebrated the grand opening of the new Miller Electric Center, a state-of-the-art 125,000 square-foot facility that will serve as the new home to the team's football operations. Jaguars Owner Shad Khan was joined by Jacksonville Mayor Donna Deegan for an official ribbon cutting ceremony and media tour.

"Today is another example of vision becoming reality in Jacksonville," said Khan. "But what makes this particularly gratifying is the vision certainly wasn't mine alone. Our community, our city leadership, our football team and Miller Electric – everyone had the same vision and belief that we can do amazing things in Jacksonville. The best is still to come!"

A public-private partnership between the Jaguars and the City of Jacksonville, the Miller Electric Center includes locker rooms, training and medical facilities, office space and a draft room. It is home to two full-size grass practice fields and one indoor field, along with shaded public viewing stands, concession areas and a team store. The team will welcome fans to the new grandstands beginning at training camp.

#### **NAMES TO KNOW**

Development Partners - Jacksonville Jaguars and City of Jacksonville

Naming Rights Partner – Miller Electric Company (Jacksonville, Fla.)

Construction Manager – Haskell (Jacksonville, Fla.)

Architect - ROSSETTI (Detroit, Mich.)

Owner's Representative - Impact Development Management

# MALEN BACTRIC CENTER MALENCE CENTERS



#### BY THE NUMBERS

18 acres - Entire development site

124,767 sq. ft. - Miller Electric Center building

96,113 sq. ft. - Indoor practice field

4.1 acres - Two outdoor fields

23,563 sq. ft. - Fan amenity area

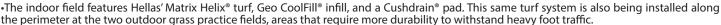


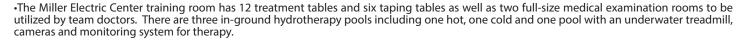


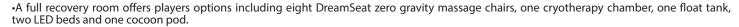
# MILLER ELECTRIC CENTER

#### **FACTS AND FIGURES**

- •The dining hall is over 5,000 square feet in size and will feed players, coaches and staff three meals and two snacks every day. The facility has a full-service kitchen, a gas-fired pizza oven with a teal brick dome and features multiple self-serve and buffet stations including two salad bars, a made-to-order deli station, a grill for proteins, a pasta station, a peanut butter machine and omelet station.
- •The team meeting room features auditorium seating for 153 with cushioned DreamSeat recliners. The room is designed with a video screen just over 23 feet wide and 13 feet high for watching film and other presentations.
- •The Dream Finders Homes Locker Room includes 91 dedicated individual lockers allowing the full offseason camp roster to fit inside one space unlike the previous stadium locker room. It also features a sauna and steam room alongside showers and restrooms.
- •The player lounge adjacent to the locker room includes couches and recliners, televisions, a two-seat barbershop, ping pong table and a Full Swing golf simulator bay. It also features an outside patio.
- •The Miller Electric Center weight room is 9,420 sq. ft. with an additional 1,910 sq. ft. upper cardio deck. There are 14-custom designed teal and black, Jaguars-branded Sorinex Base Camp weightlifting racks.
- •The indoor field features two hanging goals posts and two scoreboards. The ceiling height offers 71 feet of clearance. This area of the building also has dedicated restrooms for players and staff and additional team support spaces including training and equipment storage spaces.







- •The training room also supports rehabilitation for injured players with equipment like an AlterG anti-gravity treadmill to reduce body weight in return to running, Keiser performance trainer for resistance training and adjustable height massage tables.
- •The two outdoor practice fields include 144,000 square feet of natural hybrid Bermuda grass. There are 64 irrigation heads spaced 50 feet apart for consistent coverage.
- •The Miller Electric Center is the first NFL facility to utilize the Motz Group's AirPAT™ advanced rootzone management system that allows for vacuum drainage after a heavy storm, forced air aeration to cool the field, water recycling, rootzone warming for continued late fall and winter growth and automated and remote system operation.
- •There are 2,090 individual seats in the fully-shaded grandstand, which features 9 overhead fans for circulation and an overhead speaker system.
- •There are two permanent concession stands; one grab-and-go stand and one kitchen-based stand, all featuring Coca-Cola products. The fan plaza has permanent restrooms, both men's, women's and a family restroom.
- •A 900 sq. ft. pro shop will be operated by Fanatics. It will be open for every open training camp for ticketed guests, Fridays on home game weeks, and during all home games.











# HC DOUG PEDERSON & GM TRENT BAALKE



### DOUG PEDERSON HEAD COACH

The Jacksonville Jaguars hired two-time Super Bowl champion and former NFL QB Doug Pederson as head coach on Feb. 3, 2022.

In Pederson's first year as head coach of the Jaguars, he led the team to its first AFC South title and first playoff appearance since 2017. The Jaguars ranked first in the NFL in win differential from the 2021 to 2022 season and also became just the third team since 1970 to draft first overall and win their division the following season. Pederson was named the NFL 101 AFC Coach of the Year and was one of three finalists for AP NFL Coach of the Year.

Pederson, 55, joined the Jaguars after most recently spending five seasons as the head coach (2016-20) of the Philadelphia Eagles, compiling a 46-39-1 record during the regular season and postseason. During his time in Philadelphia, the Eagles made the postseason in three consecutive seasons (2017-19) and won two NFC East titles (2017 and 2019). In 2017, Pederson led the Eagles to their first-ever Super Bowl Championship in Super Bowl LII with a 41-33 victory against the Patriots. In Pederson's tenure, 11 players earned Pro Bowl nods, including six players named to multiple Pro Bowls.

In 2019, the Eagles claimed their second NFC East division title in Pederson's tenure. Philadelphia made their third straight playoff appearance, posting four consecutive wins against divisional opponents to close the season. The team had six players earn Pro Bowl nods and finished in the top half of the NFL in both points per game and points allowed per game. Sanders set rookie records in all-purpose yards (1,327) and rushing yards (818) to lead the offense.

In 2018, the Eagles offense ranked fifth in completions (422), eighth in passing yards (4,524) and eighth in passing yards per game (282.8) while Pederson's defense ranked seventh in rushing defense (1,551), tied for eighth in sacks (44), eighth in first downs allowed (308) and ninth in touchdowns allowed (37).

Pederson directed a historic campaign in 2017, as Philadelphia finished the regular season with a franchise-record-tying 13 wins, earned an NFC East title and the No. 1 seed in the NFC and delivered the first Super Bowl championship in Eagles history. Pederson became the eighth head coach in NFL history to win the Super Bowl in his first two seasons with a team and seventh to win the Super Bowl in his first playoff appearance. In 2017, Wentz earned Associated Press Second-Team All-Pro and Pro Bowl honors. Following Wentz's injury, Pederson prepared backup quarterback Nick Foles to take over Philadelphia's offense. Foles recorded a 100-plus passer rating in all three playoff contests, recorded the highest completion percentage (72.6 percent) in a single postseason in NFL history and garnered Super Bowl LII MVP honors.

As a first-year head coach in 2016, Pederson and the Eagles finished with a 7-9 record while Wentz set Eagles rookie records in passing yards (3,782), completions (379) and passing touchdowns (16). Prior to arriving in Philadelphia, Pederson served as the offensive coordinator of the Kansas City Chiefs from 2013-15, helping the team post a 31-17 regular season record over three seasons.

Before joining Kansas City, Pederson coached the quarterbacks in Philadelphia from 2011-12. In his first year in that role, Pederson saw Michael Vick become the second quarterback in NFL history to top the 3,000-yard passing and 500-yard rushing plateaus in consecutive seasons. Pederson began his pro coaching career as offensive quality control coach with the Eagles from 2009-10.

A 12-year NFL veteran, Pederson played quarterback for the Green Bay Packers, Miami Dolphins, Philadelphia Eagles and Cleveland Browns after originally being signed by the Dolphins as an undrafted rookie in 1991. Pederson played for Green Bay from 1996-98 and 2001-04 and was part of Packer teams that won Super Bowl XXXI, two NFC Championships (1996 and 1997) and six division titles.

Pederson and his wife Jeannie have three sons: Drew and his wife AnnMarie (the couple is expecting their first child); Josh and his wife Ryan (the couple have one son, Brodie, and are expecting their second child); and Joel, who is a senior at Clemson University.

## TRENT BAALKE

**GENERAL MANAGER** 



Trent Baalke was hired as the Jaguars general manager on Jan. 21, 2021.

He originally joined the Jaguars in Feb. 2020 as the team's director of player personnel before being named the interim general manager on Nov. 29, 2020.

Baalke and the Jaguars selected a franchise-record 13 players in the 2023 draft, including OL Anton Harrison with the No. 27 overall pick. Thanks to four trades triggered by Baalke, Jacksonville selected a franchise-record 10 players on day three of the NFL Draft. In Nov. 2022, Baalke engineered a trade with the Atlanta Falcons for Wide Receiver Calvin Ridley.

In the 2022 draft, Baalke and the Jaguars selected OLB Travon Walker as the number one overall pick. He subsequently led the Jaguars in reaching deals with an accomplished free agent class, including TE Evan Engram, WR Zay Jones, WR Christian Kirk, LB Foye Oluokun, OL Brandon Scherff, and CB Darious Williams. Baalke's free-agent haul helped establish a culture in Jacksonville that withstood a 3-7 start before rebounding to win the AFC South (9-8) and defeat the Chargers in one of the greatest comebacks in NFL postseason history.

Engram went on to set the franchise record in receptions and yards for a tight end. Jones recorded a personal mark for receptions (82) in a single season and, likewise, Kirk set personal highs in receptions (84) and touchdowns (8), as they helped take Jacksonville's offense to a new level. Oluokun and Scherff were both voted as captains for the 2022 season, and Williams provided vital veteran leadership for a defense that finished first in the league in passes defensed with 95.

In his first draft as general manager in Jacksonville, Baalke and the Jaguars selected QB Trevor Lawrence with the first overall selection of the 2021 draft. With the pick, Lawrence became the first No. 1 overall selection made by both Baalke and the Jaguars. The Clemson product set rookie franchise records in both completions (359) and passing yards (3,641) in his inaugural season with the Jaguars. Second-round selection CB Tyson Campbell finished his rookie season with 10 passes defensed, good for fifth all-time among rookies in franchise history. Seven of Baalke's nine 2021 draft selections saw playing time during the 2021 season.

Prior to arriving in Jacksonville, Baalke spent 12 seasons with the San Francisco 49ers, ascending to general manager (2011-16) after stints as western region scout (2005-07); director of player personnel (2008-09); and vice president of player personnel (2010) to. He was named Executive of the Year following the 2011 season by the Pro Football Writers of America and Pro Football Weekly after transforming a 6-10 team into a 13-3 team in his first season as general manager with San Francisco.

During Baalke's tenure in the Bay Area, the 49ers appeared in three consecutive NFC Championship games (2011-13) and Super Bowl XLVII, while tallying a 5-3 postseason record. After Baalke began overseeing all player acquisitions in 2010, six acquired players accounted for nine All-Pro selections, while eight of those players earned Pro Bowl honors. Overall, the 49ers produced 24 All-Pro selections and 35 Pro Bowl nods from 2010-16.

He previously spent four years with Washington's scouting staff, serving as the college scouting coordinator in his final season. From 2001-03, he was a national scout. Baalke began his NFL career as a personnel scout with the New York Jets from 1998-2000.

Prior to his NFL career, Baalke worked as a defensive line and strength and conditioning coach at South Dakota State from 1990-95 before working as the athletic director at Shanley High School in Fargo, N.D. in 1996 and 1997. He began his coaching career as a graduate assistant at North Dakota State in 1989, helping the team finish with a 14-0 record and Division II National Championship.

The Rosendale, Wis. native earned a bachelor's degree in health and physical education at Bemidji State (Minn.), where he played outside linebacker and was an All-Northern Sun Conference and All-Midwest Region honoree. He and his wife, Beth, have two daughters, Katy and Cassie.



# **ASSISTANT COACHES**



Press Taylor - Offensive Coordinator NFL Experience: 11 | Jaquars Experience: 2

Press Taylor enters his second season as the offensive coordinator for the Jacksonville Jaguars. In 2022, he helped the offense record the most scrimmage yards in franchise history. The Jaguars were one of only two teams in the NFL to have three players with 70 or more receptions (WR Zay Jones, WR Christian Kirk, TE Evan Engram). The Jaguars 2022 offense finished in the top three in franchise history in several categories including completion percentage (66.1%, first), first downs (352, first) and total points (404, third).



Mike Caldwell - Defensive Coordinator NFL Experience: 16 | Jaquars Experience: 2

Mike Caldwell enters his second season as the defensive coordinator for the Jaguars. In his first season as defensive coordinator in the NFL, Caldwell's defense finished first in passes defensed in the NFL (95). Jacksonville's defense finished with 27 turnovers under Caldwell in 2022, a +18 differential from the 2021 season. Last season, LB Foye Oluokun set the franchise single-season record for total tackles with 184, topping Paul Posluszny's 162 tackles in 2013.



Heath Farwell - Special Teams Coordinator NFL Experience: 8 | Jaguars Experience: 2

Heath Farwell enters his second season with the Jaguars as the team's special teams coordinator. In 2022, he helped K Riley Patterson convert 30 of 35 field goal attempts, including a game-tying field goal against the Cowboys to send the game into overtime and a game-winning field goal in the Wild Card Playoff game against the Chargers. LB Caleb Johnson was tied for second in the league with 16 special teams tackles. WR and returner Jamal Agnew was named to the 2023 Pro Bowl Games. In two playoff games last season, Agnew had seven kickoff returns for 265 yards (37.9 avg), including a long of 63 yards against Kansas City in the Divisional Round.

#### ASSISTANT COACHES



Richard Angulo Tight Ends Coach



**Greg Austin** Offensive Quality Control Coach



**Andrew Breiner** Assistant Quarterbacks Coach



Chad Hall Wide Receivers Coach



Nick Holz Passing Game Coordinator



Mike McCoy Quarterbacks Coach



Bernie Parmalee Running Backs Coach



Phil Rauscher Offensive Line Coach



Tyler Tettleton Assistant Wide Receivers Coach

**Cody Grimm** 

Safeties Coach



Todd Washington Assistant Offensive Line Coach



**Nick Williams** Offensive Quality Control Coach



**Brentson Buckner** Defensive Line Coach Defensive Quality Inside Linebackers



Sean Cullina Control Coach



Tony Gilbert Coach



Tee Mitchell Defensive Quality



**Patrick Reilly** Defensive Quality Assistant Defensive Control Coach



**Rory Segrest** Line Coach



**Bill Shuev** Outside Linebackers Coach



**Bob Sutton** Senior Defensive Assistant



Deshea Townsend Passing Game Coordinator/ Cornerbacks Coach



Luke Thompson Assistant Special Teams Coach



# **PLAYERS TO COACHES**

The Jaguars coaching staff consists of 12 former NFL players, including Head Coach Doug Pederson. Seven members of the staff have won Super




**Doug Pederson** 

Current Title: Head Coach Playing Position: Quarterback College: Louisiana Monroe Teams: G.B., MIA, PHI, CLE



MIKE CALDWELL

Current Title: Defensive Coord. Playing Position: Linebacker College: Middle Tennessee State Teams: CLE, BAL, ARI, CHI, CAR



HEATH FARWELL

Current Title: Special Teams Coord. Plaiyng Position: Linebacker College: San Jose State/San Diego State Teams: MIN. SEA



MIKE McCoy

Curent Title: Quarterbacks Coach Playing Position: Quarterback College: Long Beach State/Utah Teams: DEN, ĞB, S.F., PHI



Playing Position: Wide Receiver College: Air Force Teams: PHI, S.F., KC

CHAD HALL Current Title: Wide Receivers Coach Current Title: Tight Ends Coach



RICHARD ANGULO

Playing Position: Tight End College: Western New Mexico Teams: STL, MIN, JAX




BERNIE PARMALEE

Current Title: Running Backs Coach Position: Running Back College: Ball State Teams: MIA, NYJ



TODD WASHINGTON

Title: Asst. Offensive Line Coach Position: Guard/Center College: Virginia Tech Teams: TB, HOU



**Brentson Buckner** 

Title: Defensive Line Coach **Position:** Defensive Tackle College: Clemson Teams: PIT, CIN, S.F., CAR



TONY GILBERT

Title: Linebackers Coach Position: Linebacker College: Georgia Teams: JAX, ATL



**CODY GRIMM** 

Title: Safeties Coach Position: Safety College: Virginia Tech

Teams: TB



**DESHEA TOWNSEND** 

Title: Passing Game Coordinator/ Cornerbacks Coach Position: Cornerback

College: Alabama Teams: PIT, IND

# CONNECTIONS

#### PRO CONNECTIONS

#### **RAVENS JAGUARS**

CB Ronald Darby (2021-2022) QB Josh Johnson (2022)



K Brandon McManus (2014-2022)

QB Josh Johnson (2021) CB Arthur Maulet (2019-2020) T Morgan Moses (2021) LB Del'Shawn Phillips (2021)



DL Folorunso Fatukasi (2018-21)





WR Zay Jones (2019-2021)

DB Daryl Worley (2018-2019, 2020) WR Odell Beckham Jr. (2014-2018) G Kevin Zeitler (2019-2020)

G John Simpson (2020-2022)

WR Nelson Agholor (2020)



TE Evan Engram (2017-2021)

NT Michael Pierce (2020-2021)



OL Ezra Cleveland (2020-2023)

DE/OLB Jadeveon Clowney (2014-2018) QB Josh Johnson (2017)



DT Angelo Blackson (2017-2019)

WR Odell Beckham Jr. (2019-2021) DE/OLB Jadeveon Clowney (21-22)



OL Blake Hance (2020-2021) RB D'Ernest Johnson (2019-2022)

LB Del'Shawn Phillips (2019-2020)



WR Zay Jones (2017-2019)

CB Ronald Darby (2020) T Morgan Moses (2014-2020) QB Josh Johnson (2018)



OL Brandon Scherff (2015-2021)

WR Odell Beckham Jr. (2021)



CB Darious Williams (2018-2021) OL Chandler Brewer (2019-2022)

QB Josh Johnson (2020, 2022)



OL Blake Hance (2022) QB C.J. Beathard (2017-2020)

C Sam Mustipher (2019-2022) ILB Roquan Smith (2018-2022) DE Brent Urban (2019-2020)



DLRoy Robertson-Harris (2017-2020) LB Caleb Johnson (2021, 2022) DT Angelo Blackson (2021-2022)

#### RAVENS CONNECTIONS TO FLORIDA

PLAYER	HOMETOWN/COLLEGE
WR Nelson Agholor	Tampa
WR Zay Flowers	Fort Lauderdale
QB Tyler Huntley	Hallandale Beach
QB Lamar Jackson	Pompano Beach
CB Ronald Darby	Florida State University

#### HUMETUMN/COLLEGE ՐՈՒՐԱ

UUAUN		NOME TOWN/ COLLEG
	ght Ends Coach eorge Godsey	Tampa
	unning Backs Coach I'illie Taggart	Bradenton

#### DID YOU KNOW?

In the 1996 season, Defensive Coordinator Mike Caldwell played with the Ravens as a linebacker. In one season, he recorded 54 tackles, 4.5 sacks and one interception.

#### **COLLEGE CONNECTIONS**

#### **RAVENS JAGUARS**

G John Simpson (2016-2019) ILB Trenton Simpson (2020-2022)



RB Travis Etienne Jr. (2017-2020) QB Trevor Lawrence (2018-2020)

CB Marlon Humphrey (2014-2016)

WR Calvin Ridley (2015-2017) OLB K'Lavon Chaisson (2017-19)

ILB Patrick Queen (2017-2019) G Ben Cleveland (2016-2020)



CB Tyson Campbell (2018-2020) OLB Travon Walker (2019-2021)

RB Justice Hill (2016-2018) WR Tylan Wallace (2017-2020)



DL Tyler Lacy (2018-2022)

LB Malik Harrison (2016-2019)



TE Luke Farrell (2016-2020) DT DaVon Hamilton (2015-2019)

OLB Odafe Oweh (2018-2020) P Jordan Stout (2019-2021)



WR Parker Washington (2020-2022) TE Brenton Strange (2019-2022)

QB Tyler Huntley (2016-2019)

Zach Orr

Mike Caldwell

LB Devin Lloyd (2017-2021)

#### RAVENS CONNECTIONS TO JAGUARS

Offensive Coordinator Todd Monken	Wide Receivers Coach (2007-2010)
Inside Linebackers Coach	Outside Linebackers Coach (2021)

#### JAGUARS CONNECTIONS TO RAVENS

PLAYER	PREV. POSITION

**CB Darious Williams** CB (2018)

#### COACH PREV. POSITION

Asst. Offensive Line Coach Todd Washington	Asst. Offensive Line Coach (2011-2016)
Tight Ends Coach Richard Angulo	Asst. Offensive Line Coach (2017-2021) Tight Ends Coach (2015-2016) Coaching Intern (2014)
Defensive Coordinator	Player, I B (1996)



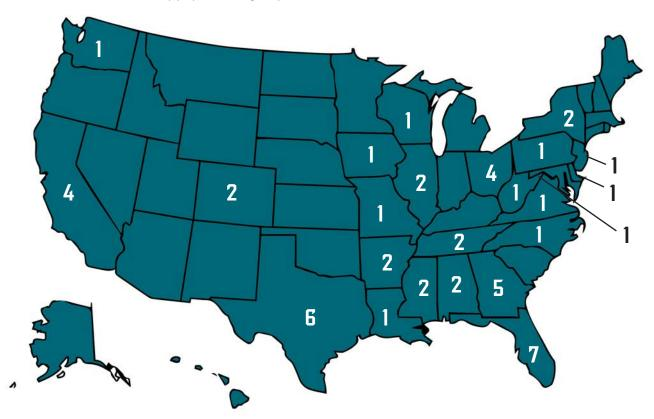
Jaguars OLB K'Lavon Chaisson and Ravens ILB Patrick Queen spent three seasons together at LSU. The duo combined for 223 total tackles and 13.5 sacks from 2017-2019, and won the College Football Playoff Championship in the 2019 season.



# **JAGUAR STATE OF MIND**

#### WHERE DOES THE JAGUARS ROSTER COME FROM?

Jaguars players on the active roster represent 23 states and two countries. Florida has the most players on the active roster with seven. DL Adam Gotsis and QB Nathan Rourke are the only players not originally from the United States on the active roster.



#### ALABAMA (2)

S Daniel Thomas - Montgomery OL Chandler Brewer - Florence

#### ARKANSAS (2)

CB Montaric Brown - Ashdown CB Gregory Junior - Crossett

#### CALIFORNIA (4)

DL Roy Robertson-Harris - Oakland LB Devin Lloyd - Chula Vista WR Elijah Cooks - Atascadero LB Caleb Johnson - Point Loma

#### COLORADO (2)

S Andrew Wingard - Arvada LB Chad Muma - Lone Tree

#### DELAWARE (1)

DT Angelo Blackson - Bear

#### FLORIDA (7)

CB Darious Williams - Jacksonville WR Calvin Ridley - Fort Lauderdale LB Shaquille Quarterman - Orange Park S Rayshawn Jenkins - St. Petersburg CB Tyson Campbell - Miramar OLB Yasir Abdullah - Miramar RB D'Ernest Johnson - Immokalee

#### GEORGIA (5)

OLB Travon Walker - Thomaston QB Trevor Lawrence - Cartersville TE Evan Engram - Powder Springs DL Jeremiah Ledbetter - Gainesville RB Tank Bigsby - LaGrange

#### ILLINOIS (2)

S Antonio Johnson - East St. Louis OL Blake Hance - Jacksonville

#### IOWA (1)

OL Brandon Scherff - Denison

#### LOUISIANA (1)

RB Travis Etienne Jr. - Jennings

#### MISSISSIPPI (2)

P Logan Cooke - Darbun WR Tim Jones - Biloxi

#### MISSOURI (1)

LB Foyesade Oluokun - St. Louis

#### NEW JERSEY (1)

OLB Josh Allen - Montclair

#### NEW YORK (2)

S Andre Cisco - Queens DL Folorunso Fatukasi - Far Rockaway

#### NORTH CAROLINA (1)

OL Tyler Shatley - Icard

#### NHIN (4)

TE Luke Farrell - Perry
OL Luke Fortner - Sylvania
OLB Dawuane Smoot - Groveport
DT DaVon Hamilton - Pickerington

#### PENNSYLVANIA (1)

K Brandon McManus - Lansdale

#### TENNESSEE (2)

QB C.J. Beathard - Franklin CB Tre Herndon - Chattanooga

#### TEXAS (F)

OLB K'Lavon Chaisson - Houston WR Zay Jones - Austin OL Walker Little - Houston LS Ross Matiscik - Mckinney DL Tyler Lacy - Sachse WR Parker Washington - Sugarland

#### WASHINGTON (1)

OL Ezra Cleveland - Spanaway

#### WASHINGTON D.C. (1)

**OL Anton Harrison** 

#### WEST VIRGINIA (1)

TE Brenton Strange - Parkersburg

#### WISCONSIN (1)

OL Cole Van Lanen - Green Bay

#### AUSTRALIA (1)

DL Adam Gotsis - Melbourne

#### BRITISH COLUMBIA (1)

QB Nathan Rourke - Victoria



#### TOP OF HIS CLASS

QB Trevor Lawrence has completed 1,045 passes since being selected first overall in the 2021 NFL Draft. He is the only QB from the 2021 draft class to record 1,000 completions and at least 10,000 passing yards.

#### **CAREER COMPLETIONS, 2021 DRAFT CLASS**

RK.	PLAYER (TEAM)	COMPLETIONS
1.	QB Trevor Lawrence (JAX)	1,045
2.	QB Mac Jones (N.E.)	864
3.	QB Davis Mills (HOU)	562
4.	QB Zach Wilson (NYJ)	558
5.	QB Justin Fields (CHI)	513

Lawrence eclipsed 11,000 passing yards in Week 14 against the Browns (11,015). He is still the only quarterback from the 2021 draft class to eclipse 10,000 passing yards.


#### **CAREER PASSING YARDS, 2021 DRAFT CLASS**

	RK.	PLAYER (TEAM)	PASS YARDS
Π	1.	QB Trevor Lawrence (JAX)	11,015
	2.	QB Mac Jones (N.E.)	8,918
	3.	QB Zach Wilson (NYJ)	6,267
	4.	QB Justin Fields (CHI)	5,922
	5.	QB Davis Mills (HOU)	5,806

Lawrence's 54 passing touchdowns are ranked first among all quarterbacks from the 2021 draft class.

#### **CAREER PASSING TDs, 2021 DRAFT CLASS**

RK.	PLAYER	PASSING TDS
1.	QB Trevor Lawrence (JAX)	54
2.	QB Mac Jones (N.E.)	46
3.	QB Justin Fields (CHI)	37
4.	QB Davis Mills (HOU)	33
5.	QB Zach Wilson (NYJ)	23



#### LASER LAWRENCE

In Week 12 against the Texans, Lawrence set a single-game high for passing yards per attempt (9.6). Throughout the 2023 season, he has set three additional single-game highs.

#### TREVOR LAWRENCE'S SINGLE-GAME HIGHS

CATEGORY	NUMBER	OPPONENT(WK/YEAR)
Completions	32	at SEA (WK 8, 10/31/21)
Passing Attempts	54	at SEA (WK 8, 10/31/21)
Completion Percentage	90.9	at IND (WK 6, 10/16/22)
Passing Yards	368	at TEN (WK 14, 12/11/22)
Passing Touchdowns	4	vs. DAL (WK 15, 12/18/22)
Passing Yards/Attempts	9.6	at HOU (WK 12, 11/26/23)
Passing First Downs	18	at TEN (WK 14, 12/11/22)
Longest Completion	59	vs. DAL (WK 15, 12/18/22)
25+ Yard Completions	5	at PIT (WK 8, 10/29/23)
Passer Rating	129.8	vs. BAL (WK 12, 11/27/22)
Rushing Attempts	10	vs. IND (WK 18, 1/9/22)
Rushing Yards	59	at N.O. (WK 7, 10/19/23)
Rushing Touchdowns	2	vs. TEN (WK 11, 11/19/23)
		at IND (WK 6, 10/16/22)



#### T-MOBILE

Through Week 14, Lawrence has recorded 259 rushing yards and four rushing touchdowns. His 259 rushing yards ranks fourth in the NFL, among quarterbacks who have thrown for at least 3,000 yards.

## MOST RUSHING YARDS BY A QB, MINIMUM OF 3,000 PASS YARDS, NFL, 2023

RK.	PLAYER	PASS YARDS	RUSHING YARDS
1.	QB Jalen Hurts (PHI)	3,192	460
2.	QB Josh Allen (BUF)	3,447	374
3.	QB Patrick Mahomes (K.C.)	3,398	339
4.	QB Trevor Lawrence	3,261	259
5.	QB Sam Howell (WAS)	3,466	243

Lawrence has rushed for 884 yards since entering the NFL in 2021, which is the fourth-most among quarterbacks in the AFC.

#### CAREER RUSHING YARDS, QUARTERBACKS, AFC, 2021-23

RK.	PLAYER (TEAM)	ATTEMPTS	RUSH YDS
1.	QB Lamar Jackson (BAL)	368	2,175
2.	QB Josh Allen (BUF)	318	1,899
3.	QB Patrick Mahomes (K.C.)	185	1,078
4.	QB Trevor Lawrence (JAX)	194	884
5.	QB Justin Herbert (LAC)	169	677

#### TREVOR AROUND THE NFL

Throughout 2023, QB Trevor Lawrence has averaged 7.3 yards per pass attempt. He is tied for third most among quarterbacks in the AFC who have at least 400 pass attempts.

## PASSING YARDS PER ATTEMPT, MINIMUM 400 ATTEMPTS AFC, 2023

RK.	PLAYER (TEAM)	<b>ATTEMPTS</b>	PASS YDS	YDS/ATT.
1.	QB Tua Tagovailoa (MIA)	434	3,697	8.5
2.	QB C.J. Stroud (HOU)	441	3,631	8.2
3.	QB Trevor Lawrence (JAX)	449	3,261	7.3
	QB Josh Allen (BUF)	475	3,447	7.3
5.	QB Patrick Mahomes (K.C.)	487	3,398	7.0

Lawrence has recorded 42 comppletions of 20 or more yards, which is tied for third most in the AFC.

#### 20+ YARD PASSES, AFC, 2023

RK.	PLAYER (TEAM)	20+ COMP.	TOTAL YARDS
1. QB C.J. Stroud (HOU)		61	3,631
2.	QB Tua Tagovailoa (MIA)	48	3,697
3.	QB Trevor Lawrence (JAX)	42	3,261
	QB Justin Herbert (LAC)	42	3,134
5.	QB Lamar Jackson (BAL)	41	2,934

Lawrence has totaled 299 completions this season and has recorded at least 20 completions in 12 games this season. His 12 games of 20 or more completions is tied for first in the NFL.

## GAMES WITH 20 OR MORE PASS COMPLETIONS, NFL, 2023

RK.	PLAYER (TEAM)	20+ COMP. GAMES	TOTAL COMP.
1.	QB Trevor Lawrence (JAX)	12	299
	QB Patrick Mahomes (K.C.)	12	326
3.	QB Josh Allen (BUF)	11	318
	QB Dak Prescott (DAL)	11	312
	QB Jared Goff (DET)	11	311
	QB Tua Tagovailoa (MIA)	11	281

Through Week 14, Lawrence has recorded 42 completions of 20 or more yards, 19 of which have come in the second half. His 19 completions of 20 or more yards in the second half ranks third among quarterbacks in the AFC.

## COMPLETIONS OF 20+ YARDS, SECOND HALF AFC, 2023

RK.	PLAYER (TEAM)	2ND HALF COMP. OF 20+	TOTAL COMP. OF 20+
1.	QB C.J. Stroud (HOU)	29	61
2.	QB Justin Herbert (LAC)	23	42
3.	QB Trevor Lawrence (JAX)	19	42
4.	QB Tua Tagovailoa (MIA)	18	45
	QB Josh Allen (BUF)	18	39
	QB Zach Wilson (NYJ)	18	27
	QB Kenny Pickett (PIT)	16	25

#### **66 77** NOTE THE QUOTE: TREVOR LAWRENCE

"What I've been most impressed with is how he's just leading the football team in Houston. He's just continuing to make impressive throws and continues to grow"

- Head Coach Doug Pederson

#### MR.CLUTCH

Throughout 2023, Lawrence has been efficient in the second half. He has recorded 12 total offensive touchdowns in the second half of games this season, ranking fourth among QB's in the AFC.

## OFFENSIVE TOUCHDOWNS, QBs, 2ND-HALF AFC, 2023

RK.	PLAYER (TEAM)	OFF. TDs	RUSH TDs	PASS TDs
1.	QB Josh Allen (BUF)	18	6	12
2.	QB Russell Wilson (DEN)	14	1	13
3.	QB C.J. Stroud (HOU)	13	3	10
4.	QB Trevor Lawrence (JAX)	12	3	9
5.	QB Justin Herbert (LAC)	9	1	8

Lawrence has recorded 145 completions in the second half of games this, which is tied first in the AFC.

#### COMPLETIONS, SECOND HALF AFC, 2023

RK.	PLAYER (TEAM)	2ND HALF COMP.	TOTAL COMP.
1.	QB Trevor Lawrence (JAX)	145	299
	QB Patrick Mahomes (K.C.)	145	326
3.	QB Josh Allen (BUF)	143	318
4.	QB Justin Herbert (LAC)	136	297
5.	QB C.J. Stroud (HOU)	125	275

Lawrence has recorded 128 completions on 194 attempts in the second half this season. His completion percentage (65.3) in the second half ranks fourth in the AFC among quarterbacks who have a minimum of 100 completions.

## COMPLETION PERCENTAGE, SECOND HALF, MINIMUM 100 COMPLETIONS, AFC, 2023

RK.	PLAYER (TEAM)	COMPLETIONS	COMP. %
1.	QB Josh Allen (BUF)	143	70.1
2.	QB Mac Jones (N.E.)	109	65.7
3.	QB Russell Wilson (DEN)	122	65.6
4.	QB Trevor Lawrence (JAX)	145	65.3
5.	QB Justin Herbert (LAC)	136	65.1

Throughout 2023, Lawrence is tied for the second-most games with a passer rating of 85.0 or better (10) in the AFC.

#### GAMES WITH A PASSER RATING OF 85.0+, AFC, 2023

RK.	PLAYER (TEAM)	85.0+ GAMES	AVG. PsrRt.
1.	QB Tua Tagovailoa (MIA)	12	104.0
2.	QB Trevor Lawrence (JAX)	10	91.2
	QB Russell Wilson (DEN)	10	98.3
4.	QB Lamar Jackson (BAL)	9	97.7
5.	QB Josh Allen (BUF)	8	93.4
	QB C.J. Stroud (HOU)	8	98.7





#### HERE TO STAY

In Week 14, QB Trevor Lawrence completed three passing touchdowns. His 54 career touchdowns are the fourth-most in Jaguars history, surpassing QB Byron Leftwich (51).

#### PASSING TOUCHDOWNS, FRANCHISE HISTORY

RK.	PLAYER	COMPLETIONS	PASS TDS
1.	QB Mark Brunell	2,184	144
2.	QB Blake Bortles	1,561	103
3.	QB David Garrard	1,406	89
4.	QB Trevor Lawrence	1,045	54
5.	QB Byron Leftwich	789	51



#### MR.CONSISTENT

OL Tyler Shatley has played in 136 consecutive games setting a franchise record previously held by LS Joe Zelenka who appeared in 128 consecutive games from 2001-08. Shatley's streak began on November 8, 2015.

## CONSECUTIVE GAMES PLAYED, FRANCHISE HISTORY

RK.	PLAYER	YEARS	GAMES
1.	OL Tyler Shatley	2015-23	136
2.	LS Joe Zelenka	2001-08	128
	DL Rob Meier	2000-08	128
4.	K Josh Scobee	2007-14	119
5.	OL Brad Meester	2000-06	108



#### AZY E

Through Week 14, TE Evan Engram has caught 84 passes for 701 yards. His 701 yards ranks second among tight ends in the AFC.

#### **RECEIVING YARDS, TIGHT ENDS, AFC, 2023**

RK.	PLAYER (TEAM)	RECEPTIONS	YARDS
1.	TE Travis Kelce (K.C.)	80	896
2.	TE Evan Engram (JAX)	84	701
3.	TE David Njoku (CLE)	59	600
4.	TE Mark Andrews (BAL)	45	544
5.	TE Tyler Conklin (NYJ)	46	506

Engram's 84 receptions rank second in the NFL among tight ends.

#### **RECEPTIONS, TIGHT ENDS, NFL, 2023**

RK.	PLAYER (TEAM)	RECEPTIONS	YARDS
1.	TE T.J. Hockenson (MIN)	85	839
2.	TE Evan Engram (JAX)	84	701
3.	TE Travis Kelce (K.C.)	80	896
4.	TE Sam LaPorta (DET)	66	702
5.	TE Cole Kmet (CHI)	61	548
	TE Dalton Kincaid (BUF)	61	495

Through Week 14, Engram's 401 yards-after-catch ranks second in the NFL among tight ends and he is one of only two tight ends to reach 400 yards-after-catch.

#### YARDS AFTER CATCH, TIGHT ENDS, NFL, 2023

RK.	PLAYER (TEAM)	RECEPTIONS	YAC
1.	TE David Njoku (CLE)	59	426
2.	TE Evan Engram (JAX)	84	401
3.	TE George Kittle (S.F.)	53	389
4.	TE Travis Kelce (K.C.)	80	380
5.	TE Jake Ferguson (DAL)	51	306

Engram is one-of-three tight ends in the NFL to have at least 700 recieving yards and 300 yards after catch this season.

#### 700 RECEIVING YARDS AND 300 YARDS-AFTER-CATCH, TIGHT ENDS, NFL, 2023

PLAYER (TEAM)	RECEIVING YARDS	YAC
TE Evan Engram (JAX)	701	401
TE Travis Kelce (K.C.)	896	380
TE George Kittle (S.F.)	811	389



#### TOO EAZY

In 10 of the 13 games this season, Engram has recorded at least 40 receiving yards. His 10 games of at least 40 receiving yards is tied for second among tight ends in the NFL.

#### GAMES WITH AT LEAST 40 RECEIVING YARDS, TIGHT ENDS, NFL, 2023

RK.	PLAYER (TEAM)	GAMES
1.	TE T.J. Hockenson (MIN)	11
2.	TE Evan Engram (JAX)	10
	TE Travis Kelce (K.C.)	10
4.	TE Sam LaPorta (DET)	9
5.	TE Mark Andrews (BAL) & 5 others	8

Through Week 14, Engram has had four games where he recorded at least 40 yards after catch. His four games rank second among tight ends in the NFL.

#### GAMES WITH AT LEAST 40 YARDS AFTER CATCH, TIGHT ENDS, NFL, 2023

RK.	PLAYER (TEAM)	GAMES
1.	TE George Kittle (S.F.)	5
2.	TE Evan Engram (JAX)	4
3.	TE David Njoku (CLE)	3
	TE Travis Kelce (K.C.)	3
	TE Jake Ferguson (DAL)	3

Engram has had 10 games where he recorded at least five receptions this season. His 10 games rank second among tight ends in the NFL.

#### GAMES WITH AT LEAST 5 RECEPTIONS, TIGHT ENDS, NFL, 2023

RK.	PLAYER (TEAM)	GAMES
1.	TE T.J. Hockenson (MIN)	11
2.	TE Evan Engram (JAX)	10
3.	TE Travis Kelce (K.C.)	9
4.	TE Cole Kmet (CHI)	8
	TE Dalton Kincaid (BUF)	8

In addition to Engram's games with at least five receptions, he also has a streak of 14 games with at least four receptions dating back to Week 18 of the 2022 season. This is the second longest active streak in the NFL.

## CONSECUTIVE GAMES WITH AT LEAST 4 RECEPTIONS, ACTIVE STREAK, NFL

RK.	PLAYER (TEAM)	DATE RANGE	GAMES
1.	WR CeeDee Lamb (DAL)	W2(2022)-W14(2023)	29
2.	TE Evan Engram (JAX)	W18(2022)-W14(2023)	14
3.	WR Keenan Allen (LAC)	W6-W14(2023)	9
	TE T.J. Hockenson (MIN)	W5-W14(2023)	9
	WR Tyreek Hill (MIA)	W5-W14(2023)	9



#### SET IN STONE

In Week 14, Evan Engram recorded 11 receptions. His 157 receptions with the Jaguars now ranks fourth-all time, passing TE Ernest Wilford (153).

#### **RECEPTIONS, TIGHT ENDS, FRANCHISE HISTORY**

RK.	PLAYER	RECEPTIONS	YARDS
1.	TE Marcedes Lewis	375	4,502
2.	TE Kyle Brady	241	2,500
3.	TE Pete Mitchell	191	2,091
4.	TE Evan Engram	157	1,467
5.	TE Ernest Wilford	153	2,120

Throughout the 2023 season, Engram has recorded 84 receptions for 701 yards. His 701 yards are the the third-most single-season receiving yards by a tight end in franchise history. He currently holds the franchise record after recorded 766 receiving yards in 2022.

#### RECEIVING YARDS, SINGLE-SEASON TIGHT ENDS, FRANCHISE HISTORY

RK.	PLAYER (SEASON)	YARDS
1.	TE Evan Engram (2022)	766
2.	TE Kyle Brady (2000)	729
3.	TE Evan Engram (2023)	701
4.	TE Marcedes Lewis (2010)	700
5.	TE Ernest Wilford	681

In 2022, Engram set the franchise single-season reception record among tight ends (73). In Week 14 in 2023, he recorded 11 receptions breaking the franchise single-season reception record among tight ends which he set last year.

## RECEPTIONS, TIGHT ENDS, SINGLE-SEASON, FRANCHISE HISTORY

RK.	PLAYER	SEASON	RECEPTIONS
1.	TE Evan Engram	2023	84
2.	TE Evan Engram	2022	73
3.	TE Kyle Brady	2000	64
4.	TE Marcedes Lewis	2010	58
5.	TE Marcedes Lewis	2012	52
	TE Pete Mitchell	1996	52

Through Engram's first 30 games with the Jaguars, he has recorded a total of 157 receptions. His 157 receptions rank second-all time among tight end's first 30 games with a team.

## FIRST 30 GAMES WITH A TEAM, RECEPTIONS, TIGHT ENDS, NFL

<u> </u>





#### DYNAMIC DUO

Through Week 14, WR Christian Kirk has recorded 11 receptions of 25 or more yards. In 10 games this season he has recorded a reception of 25 or more yards, which is tied for the most among wide receivers in the AFC. Teammate Calvin Ridely is tied for the fourth-most games with seven total this season.

## GAMES WITH AT LEAST ONE 25+ YARD RECEPTION, WIDE RECEIVERS, AFC, 2023

RK.	PLAYER (TEAM)	GAMES
1.	WR Christian Kirk (JAX)	10
	WR Tyreek Hill (MIA)	10
	WR Garrett Wilson (NYJ)	9
5.	WR Calvin Ridley (JAX) & seven others	7

Additionally, WR Christian Kirk (11) and WR Calvin Ridley (11) both rank in the top five for the most 25+ yard receptions in the AFC.

#### 25+ RECEPTIONS, WIDE RECEIVERS, AFC, 2023

RK.	PLAYER (TEAM)	25+ RECEPTIONS	YD/REC
1.	WR Tyreek Hill (MIA)	20	15.9
2.	WR Nico Collins (HOU)	12	16.7
3.	WR Christian Kirk (JAX)	11	13.8
	WR Keenan Allen (LAC)	11	11.5
5.	WR Calvin Ridley (JAX)	9	13.5
	WR DeAndre Hopkins (TEN)	9	15.5
	WR Noah Brown (HOU)	9	20.9
	WR George Pickens (PIT)	9	15.7
	WR Garrett Wilson (NYJ)	9	11.2
	WR Courtland Sutton (DEN)	9	13.2

Through Week 14, Kirk has recorded 57 receptions for 787 yards and three touchdowns. He currently averages 13.8 yards per reception which ranks third among receivers in the AFC with at least 55 receptions. Teammate Calvin Ridley ranks fourth with 13.5 yards per reception.

## YARDS-PER-RECEPTION WITH AT LEAST 55 RECEPTIONS, WIDE RECEIVERS, AFC, 2023

RK.	PLAYER (TEAM)	RECEPTIONS	YD/REC
1.	WR Nico Collins (HOU)	59	16.8
2.	WR Tyreek Hill (MIA)	93	15.9
3.	WR Christian Kirk (JAX)	57	13.8
4.	WR Calvin Ridley (JAX)	55	13.5
5.	WR Ja'Marr Chase (CIN)	86	12.4



#### RUNNING FREETIENE

In 2023, RB Travis Etienne Jr. has 219 rushing attempts for 806 rushing yards including nine rushing touchdowns. His 806 rushing yards tie for fifth among running backs in the NFL.

#### RUSHING YARDS, NFL, 2023

RK.	PLAYER (TEAM)	CARRIES	YARDS
1.	RB Christian McCaffrey (S.F.)	226	1,177
2.	RB Raheem Mostert (MIA)	183	924
3.	RB Derrick Henry (TEN)	197	841
4.	RB D'Andre Swift (PHI)	178	822
5.	RB Travis Etienne Jr. (JAX)	219	806

Through Week 14, Etienne has recorded 44 receptions for 383 yards and one touchdown. His 383 yards rank sixth among running backs in the NFL.

#### RECEIVING YARDS, RUNNING BACKS NFL, 2023

RK.	PLAYER	RECEPTIONS	REC. YARDS
1.	RB Christian McCaffrey (S.F.)	52	437
2.	RB Breece Hall (NYJ)	52	435
3.	RB Rachaad White (T.B.)	48	419
4.	RB Alvin Kamara (N.O.)	63	402
5.	RB James Cook (BUF)	38	391
6.	RB Travis Etienne Jr. (JAX)	44	383

Through Week 14, RB Travis Etienne Jr. has recorded 806 rushing yards and 383 receiving yards. His 1,189 scrimmage yards rank second among running backs in the NFL.

#### SCRIMMAGE YARDS, RUNNING BACKS NFL, 2023

RK.	PLAYER (TEAM)	RUSH YARDS	REC. YARDS	TOTAL
1.	RB Christian McCaffrey (S.F.)	1,177	437	1,614
2.	RB Travis Etienne Jr. (JAX)	806	383	1,189
3.	RB James Cook (BUF)	789	391	1,180
4.	RB Rachaad White (T.B.)	745	419	1,164
5.	RB Bijan Robinson (ATL)	790	320	1,110



## **44 77** NOTE THE QUOTE: TRAVIS ETIENNE JR.

"Travis has played well and has produced for us in critical moments. He's rattled off a bunch of explosive plays. He's a guy that's capable of breaking the game open at any point in time"

- Offensive Coordinator Press Taylor



#### 1-0F-1

In Week 7, Travis Etienne Jr. recorded 14 rushing attempts for 53 yards and two touchdowns. He became the first player in team history to rush for multiple touchdowns in three consecutive games.

#### CONSECUTIVE GAMES WITH 2+ RUSHING TDs, FRANCHISE HISTORY

RK.	PLAYER	SEASON	GAMES
1.	RB Travis Etienne Jr.	2023	3
2.	RB Maurice Jones-Drew	2009	2
	RB Maurice Jones-Drew	2008	2
	RB Fred Taylor	2000	2

In Week 12 against the Texans, Etienne recorded 56 rushing yards and 30 receiving yards. His 86 scrimmage yards eclipsed 1,000 total for this season, joining RB Maurice Jones-Drew as the only Jaguars to reach 1,000 scrimmage yards in their first two active NFL seasons.

## AT LEAST 1,000 SCRIMMAGE YARDS, FIRST TWO ACTIVE SEASONS, FRANCHISE HISTORY

PLAYER	SEASON	1ST SEASON	2ND SEASON
RB Travis Etienne Jr.	2022-2023	1,441	1,189
RB Maurice Jones-Drew	2006-2007	1.377	1.175

Through a Jaguars players' first 30 games, Etienne ranks fourth with 1,931 yards.

## RUSHING YARDS, FIRST 30 GAMES FRANCHISE HISTORY

RK.	PLAYER	YEAR	YARDS
1.	RB Fred Taylor	1998-99	2,326
2.	RB Leonard Fournette	2017-18	2,310
3.	RB James Robinson	2020-21	1,967
4.	RB Travis Etienne Jr.	2022-23	1,931
5	RR Maurice Iones-Drew	2004-07	1 665



#### TRUST IN TRAVIS

Since 2022, RB Travis Etienne Jr. has recorded 12 games with at least 100 scrimmage yards. His 12 games ties for second-most among running backs in the AFC.

## AT LEAST 100 SCRIMMAGE YARDS, RUNNING BACKS AFC, 2022-23

RK.	PLAYER (TEAM)	SCRIMMAGE YARDS	GAMES
1.	RB Derrick Henry (TEN)	2,962	18
2.	RB Travis Etienne Jr. (JAX)	2,630	12
	RB Nick Chubb (CLE)	1,955	12
	RB Josh Jacobs (L.V.)	3,154	12
5.	RB Austin Ekeler (LAC)	2.478	10

Through Week 14, Etienne Jr. has recorded 44 receptions for 385 yards, averaging 29.5 recieving yards per game. His 28.8 receiving yards per game rank third among running backs in the AFC.

## RECIEVING YARDS PER GAME, RUNNING BACKS AFC, 2023

RK.	PLAYER (TEAM)	RECEIVING YARDS	YPG
1.	RB Austin Ekeler (LAC)	344	34.4
2.	RB Breece Hall (NYJ)	435	33.5
3.	RB James Cook (BUF)	391	30.1
4.	RB Travis Etienne Jr. (JAX)	383	29.5
5.	RB Samaje Perine (DEN)	378	29.1

Etienne has recorded a career-high nine rushing touchdowns in 2023. His 14 total rushing touchdowns ranks seventh among running backs in franchise history.

## RUSHING TOUCHDOWNS, RUNNING BACKS FRANCHISE HISTORY

RK.	PLAYER	<b>RUSH YARDS</b>	RUSH TDs
1.	RB Maurice Jones-Drew	8,071	68
2.	RB Fred Taylor	11,271	62
3.	RB James Stewart	2,951	33
4.	RB Stacey Mack	1,498	19
5.	RB James Robinson	2,177	18
6.	RB Leonard Fournette	2,631	17
7.	RB Travis Etienne Jr.	1,931	14

Etienne is one touchdown away from recording 10 rushing touchdowns in a single-season. If he accomplishes this feat, it will be the first time since 2009 that a Jaguars running back records at least 10 rushing touchdowns in a single-season.

## RUSHING TOUCHDOWNS, SINGLE-SEASON FRANCHISE HISTORY

RK.	PLAYER (SEASON)	RUSH YARDS	RUSH TDs
1.	RB Maurice Jones-Drew (2009)	1,391	15
2.	RB Fred Taylor (1998)	1,223	14
3.	RB Maurice Jones-Drew (2006)	941	13
	RB James Stewart (1999)	931	13
5.	RB Maurice Jones-Drew (2008)	824	12
	RB Fred Taylor (2000)	1,399	12
7.	RB Travis Etienne Jr. (2023)	806	9



#### 41-FOR-41

Allen's 1.5 sacks in Week 13 put his career total to 41.0, making him the second palyer in franchise history to record over 40.0 sacks.

#### SACKS, FRANCHISE HISTORY

RK.	PLAYER	<b>TOTAL TACKLES</b>	SACKS
1.	DL Tony Brackens	153	55.0
2.	OLB <b>Josh Allen</b>	231	41.0
3.	DL Yannick Ngakoue	122	37.5
4.	DL Joel Smeenge	151	34.0
5.	DL Calais Campbell	137	31.5

Through Week 14, OLB Josh Allen has recorded 13.5 sacks and 50 tackles (33 solo). His 13.5 sacks tie for the third most in the NFL in 2023

#### SACKS, NFL, 2023

RK.	PLAYER (TEAM)	TOTAL TACKLES	SACKS
1.	OLB Khalil Mack (LAC)	53	15.0
2.	LB T.J. Watt (PIT)	47	14.0
3.	OLB <b>Josh Allen</b> (JAX)	45	13.5
	OLB Danielle Hunter (MIN)	60	13.5
	DL Trey Hendrickson (CIN)	34	13.5
	DL Maxx Crosby (L.V.)	76	13.5

Allen has recorded 41.0 sacks in 70 career games which is the most among all players in franchise history through their first 70 games.

## SACKS, FIRST 70 GAMES, FRANCHISE HISTORY

RK.	PLAYER	SACKS
1.	OLB Josh Allen (2019-23)	41.0
2.	DL Yannick Ngakoue (2016-19)	37.5
3.	DE Tony Brackens (1996-99)	32.5
4.	DE Bobby McCray (2004-06)	23.0
5.	DL John Henderson (2002-09)	21.5

Allen's 41.0 sacks since his rookie year is the fourth-most among the 2019 NFL draft class.

#### SACKS, 2019 DRAFT CLASS

RK.	PLAYER (TEAM)	GAMES	SACKS
1.	DL Nick Bosa (S.F.)	64	52.5
2.	DL Maxx Crosby (L.V.)	79	51.0
3.	LB Brian Burns (CAR)	76	44.0
4.	OLB Josh Allen (JAX)	70	41.0
5.	DL Montez Sweat (WAS)	72	39.0



#### **SUM 41**

Through Week 14, OLB Josh Allen recorded a career-high 76 pressures. His 76 pressures currently rank third in the NFL.

#### QB PRESSURES, NFL, 2023

RK.	PLAYER (TEAM)	SACKS	PRESSURES
1.	LB Micah Parsons (DAL)	12.5	81
2.	DL Nick Bosa (S.F.)	9.5	77
3.	OLB Josh Allen (JAX)	13.5	76
4.	DL Josh Sweat (PHI)	6.5	66
5.	DL Trey Hendrickson (CIN)	13.5	65

Allen has had 12 games this season with at least three quarterback pressures, leading the AFC.

#### GAMES WITH AT LEAST THREE QB PRESSURES, AFC, 2023

RK.	PLAYER (TEAM)	SACKS	GAMES
1.	OLB <b>Josh Allen</b> (JAX)	13.5	12
2.	LB T.J. Watt (PIT)	14.0	11
	DL Maxx Crosby (L.V.)	11.5	11
	DL Bryce Huff (NYJ)	6.0	11

In the fourth quarter this season, Allen has recorded a total of 4.5 sacks. His 4.5 sacks in the fourth quarter tie for the fourth most in the AFC.

## SACKS IN THE FOURTH QUARTER, AFC, 2023

RK.	PLAYER (TEAM)	SACKS
1.	DL Trey Hendrickson (CIN)	7.0
2.	DL Myles Garrett (CLE)	5.0
	DL Kwity Paye (IND)	5.0
4.	OLB Josh Allen (JAX)	4.5
	DL Justin Madubuike (BAL)	4.5
	DL Jaelan Phillips (MIA)	4.5

Throughout 2023, Allen has recorded 13 tackles for loss. In five games this year he has recorded at least two tackles for loss, which is the second most in the AFC.

## AT LEAST TWO TACKLES FOR LOSS, SINGLE-GAME AFC, 2023

RK.	PLAYER (TEAM)	TFLs	GAMES
1.	LB Jeremiah Owusu-Koramoah (CLE)	16	6
2.	OLB <b>Josh Allen</b> (JAX)	13	5
	DL Jonathan Greenard (HOU)	14	5
4.	DL Trey Hendrickson (CIN) & four others	14	4



#### D-WILL

In Week 14, CB Darious Williams recorded three passes defensed. His 19 total passes defensed ranks second in the NFL.

#### PASSES DEFENSED, NFL, 2023

RK.	PLAYER (TEAM)	PDs
1.	CB Charvarius Ward (S.F.)	20
2.	CB Darious Williams (JAX)	19
3.	CB Devon Witherspoon (SEA)	16
4.	CB Benjamin St-Juste (WAS)	15
	CB Darius Slay (PHI)	15

Through Week 14, CB Darious Williams has recorded at least one pass defensed in 11 games. His 11 games with one pass defensed is tied for the most in the NFL.

#### GAMES WITH AT LEAST ONE PASS DEFENSED, NFL, 2023

RK.	PLAYER (TEAM)	GAMES
1.	CB Darious Williams (JAX)	11
	CB Charvarius Ward (S.F.)	11
	CB Devon Witherspoon (S.F.)	11
4.	CB Daron Bland (DAL)	10
5.	CB Ahkello Witherspoon (LAR)	9
	CB Patrick Peterson (PIT)	9

In Week 14 against the Browns, CB Darious Williams recorded his fourth interception of the season. His four interceptions is tied for second-most in the AFC.

#### PASSES DEFENSED, NFL, 2023

RK.	PLAYER (TEAM)	INTs
1.	CB Geno Stone (BAL)	6
2.	CB Darious Williams (JAX)	4
	CB Jordan Whitehead (NYJ)	4
	CB Derek Stingley (HOU)	4
	CB Martin Emerson (CLE)	4
	CB Cam Taylor-Britt (CIN)	4

Both CB Darious Williams and LB Foye Oluokun have recorded at least one forced fumble and one interception returned for a touchdown in 2023. They are the only teammates in the AFC to accomplish this feat.

# TEAMMATES WITH AT LEAST ONE FORCED FUMBLE AND ONE INTERCEPTION RETURN TD, AFC, 2023

PLAYER	IRTD	FF
CB Darious Williams	1	2
LB Foye Oluokun	1	1



#### **GRITTY NOT PRETTY**

LB Foye Oluokun recorded seven tackles (two solo) against the Browns in Week 14. His 138 total tackles rank second in the NFL. If he reaches 150 tackles, he will be the third player in NFL history to record 150 tackles in three consecutive seasons.

#### **TOTAL TACKLES, NFL, 2023**

RK.	PLAYER (TEAM)	TOTAL TACKLES
1.	LB Zaire Franklin (IND)	144
2.	LB Foye Oluokun (JAX)	138
3.	LB Roquan Smith (BAL)	136
4.	LB T.J. Edwards (CHI)	131
5.	LB C.J. Mosley (NYJ)	124

Since joining the Jaguars in 2022, LB Foye Oluokun leads the league in both solo tackles and total tackles with a total of 322 (218 solo) through Week 14 of the 2023 season. He finished the 2022 regular season with 128 solo tackles and 184 total tackles.

#### TOTAL TACKLES NFL, 2022-23

RK.	PLAYER (TEAM)	SOLO TACKLES	TOTAL TACKLES
1.	LB Foye Oluokun (JAX)	218	322
2.	LB Zaire Franklin (IND)	188	311
3.	LB Roquan Smith (BAL)	178	305
4.	LB Alex Singleton (DEN)	172	299
5.	LB T.J. Edwards (CHI)	174	290

In 2023, Oluokun has had eight games with at least 10 total tackles. His eight games tie for the third-most in the NFL.

## GAMES WITH AT LEAST 10 TACKLES NFL, 2023

RK.	PLAYER (TEAM)	GAMES
1.	LB Alex Singleton (DEN)	10
2.	LB Zaire Franklin (IND)	9
3.	LB Foye Oluokun (JAX)	8
	LB Roquan Smith (BAL)	8
5.	LB Bobby Wagner (SEA)	7
	LB C.J. Mosley (NYJ)	7



#### COOKE'S CORNER

Through Week 14, P Logan Cooke has recorded 12 punts inside the 10 yard line and 27 inside the 20 yard line. Cooke's 12 punts inside the 10 is tied for the second most in the NFL.

#### PUNTS INSIDE 10 YARD LINE, NFL. 2023

RK.	PLAYER (TEAM)	PUNTS	INSIDE 10
1.	P Thomas Morstead (NYJ)	76	15
2.	P Logan Cooke (JAX)	53	12
	P Mitch Wishnowsky (S.F.)	43	12
4.	P Bradley Pinion (ATL)	59	10
	P Bryce Baringer (N.E.)	72	10

On a minimum of 300 attempts, Cooke has recorded the most punts inside the 20 in team history with 160.

## PUNTS INSIDE 20 YARD LINE, FRANCHISE HISTORY MIN. 300 PUNTS

RK.	PLAYER (TEAM/YEAR)	PUNTS	INSIDE 20
1.	P Logan Cooke (2018-2023)	392	160
2.	P Bryan Barker (1995-2000)	456	151
3.	P Chris Hanson (2001-2006)	424	136
4.	P Bryan Anger (2012-2015)	360	113



Since 2018, the fifth-year punter has punted 392 times with a 43.2 net punting average in his career. Among players with a minimum of 300 punts, Cooke's 43.2 career net punting average is first in NFL history.

## NET PUNTING AVERAGE, NFL HISTORY MIN. 300 PUNTS

RK.	PLAYER (TEAM/YEAR)	PUNTS	PUNTING AVG.
1.	P Logan Cooke (JAX, 2018-2023)	392	43.2
2.	P Johnny Hekker (CAR, 2012-2023)	870	43.0
3.	P Michael Dickson (SEA, 2018-2023)	412	42.8
4.	P Cameron Johnston (PHI/HOU, 2017-23)	424	42.2
5.	P Thomas Morstead (N.O./NYJ/ATL/ MIA/NYJ 2009-2023)	874	41.6

#### MAD MATISCIK

In Week 11 against the Titans, LS Ross Matiscik recorded one tackle, one forced fumble, and one fumble recovery on special teams. He is the first player since 49ers longsnapper Brian Jennings on 11/13/2005 to record a forced fumble and a fumble recovery in the same game.



Since entering the NFL in 2020, Matiscik leads all long snappers with 13 solo special teams tackles.

## SOLO SPECIAL TEAMS TACKLES AMONG LONG SNAPPERS, NFL, 2020-23

RK.	PLAYER (TEAM)	SOLO TACKLES
1.	LS Ross Matiscik (JAX)	12
2.	LS Reid Ferguson (BUF)	6
	LS Luke Rhodes (IND)	6
	LS Zach Triner (TB)	6
	LS Nick Moore (BAL)	6
	LS Jacob Bobenmoyer (LV)	6
	LS Josh Harris (LAC)	6
	LS Thomas Hennessy (NYJ)	6



In the 2023 season, Matiscik leads the NFL in solo tackles by a long snapper with eight.

## SOLO SPECIAL TEAMS TACKLES AMONG LONG SNAPPERS, NFL, 2023

RK.	PLAYER (TEAM)	SOLO TACKLES
1.	LS Ross Matiscik (JAX)	8
2.	LS Josh Harris (LAC)	3
	LS Casey Kreiter (NYG)	3
4.	LS Reid Ferguson (BUF)	2
	LS Christian Kuntz (PIT)	2
	LS Thomas Gennessy (NYJ)	2



#### HOUSE CALL JAMAL

Among active players, Jamal Agnew is third in punt return yards since entering the league in 2017.

## **PUNT RETURN YARDS, NFL, 2017 TO PRESENT**

RK.	PLAYER	PUNT RETURN YARDS
1.	WR Ray-Ray McCloud (S.F.)	1,309
2.	WR DeAndre Carter (L.V.)	1,263
3.	WR Jamal Agnew (JAX)	1,253
4.	WR Andre Roberts (CAR)	1,151
5.	WR Alex Erickson (LAC)	1,108
6.	WR Jakeem Grant (CLE)	1,063
7.	WR Kalif Raymond (DET)	1,051
8.	RB Nyheim Hines (BUF)	1,015
9.	WR Gunner Olszewski (NYG)	1,008
10.	WR Trent Taylor (CHI)	998



#### THE KID McMANUS

Through Week 14, McManus has recorded five field goals from 50 or more yards. His 45 field goals from 50 yards or further is tied for the sixth-most in NFL history.

#### 50+ YARD FIELD GOALS MADE, NFL HISTORY

RK.	PLAYER (TEAM)	SEASONS	50+ FG MADE
1.	K Matt Prater (DEN, DET, ARI)	2007-23	78
2.	K Justin Tucker (BAL)	2012-23	58
	K Sebastian Janikowski (OAK, SEA)	2000-18	58
4.	K Jason Hanson (DET)	1992-2012	52
5.	K Greg Zuerlein (LAR, DAL, NYJ)	2012-23	48
6.	K Brandon McManus (DEN, JAX)	2014-23	45
	K Adam Vinatieri (NE, IND)	1996-2019	45
8.	K Graham Gano (WAS, CAR, NYG)	2009-23	43
	K Mason Crosby (G.B.)	2007-22	43
10.	K Phil Dawson (CLE, S.F., ARI)	1999-2018	42
	K John Kasay (SEA, CAR, N.O.)	1991-2011	42

## **44 77** NOTE THE QUOTE: ON BRANDON MCMANUS

"Our kick line is probably a little further than most people, just because he has a big leg. We're always continuing to try to score, but it certainly helps influence some things. That's huge for us and the way we play and the way we operate."

- Offensive Coordinator Press Taylor

#### MCBOOT

Through Week 14, K Brandon McManus has recorded a total of 24 field goals. His 24 field goals are tied for the fifth-most in the AFC.

#### FIELD GOALS MADE, AFC. 2023

RK.	PLAYER (TEAM)	FG MADE	ATTEMPTS
1.	K Dustin Hopkins (CLE)	31	34
2.	K Greg Zuerlein (NYJ)	27	28
3.	K Wil Lutz (DEN)	26	28
	K Nick Folk (TEN)	26	27
5.	K Brandon McManus (JAX)	24	28
	K Justin Tucker (BAL)	24	29

In Week 7 against the Saints, McManus recorded his 1,000th point in the NFL. He is one-of-three active kickers in the AFC to record over 1,000 points.

#### 1,000 POINT KICKERS, AFC, 2023

PLAYER (YEARS)	FG MADE	XP MADE	POINTS
K Nick Folk (DAL, NYJ, T.B., N.E., TEN)	377	477	1,608
(2007-23)			
K Justin Tucker (BAL) (2012-23)	387	450	1,611
K Brandon McManus (DEN, JAX)	247	307	1,048

Since 2014, McManus has converted 247 field goals ranking fourth most in the NFL.

## FIELD GOALS MADE SINCE 2014,

RK.	PLAYER (TEAM)	FG MADE	ATTEMPTS
1.	K Justin Tucker (BAL)	319	356
2.	K Greg Zuerlein (NYJ)	272	327
3.	K Matt Prater (ARI)	251	297
4.	K Brandon McManus (JAX)	247	302
5.	K Graham Gano (NYG)	232	269



In the 2023 season, McManus is one of four AFC kickers to hold a 100 percent accuracy in extra point attempts through Week 14.

#### EXTRA POINTS MADE, AFC, 2023

RK	. PLAYER (TEAM)	XP MADE	XP ATTEMPTS
1.	K Brandon McManus (JAX)	30	30
	K Harrison Butker (K.C.)	31	31
	K Cameron Dicker (LAC)	31	31
	K Evan McPherson (CIN)	31	31



# **TEAM RANKINGS**

DEFINISE   DEFINISE   DEFINISE   TOTAL   RUSH   PASS   Edition Disk   PASS   PAS		AMERICAN	FOOTBALL COM	NFERENCE			
Battmore Ravers			OFFENSE		TOTAL		DACC
Butate Bills	Baltimore Ravens						
Cincinat Bragats		-	•				_
Deriver Frances		10	15	7	16	12	14
Houston Feane					·		*1
Indianappoils Cottes							
Jackson/Wille Jagours		-			• •	-	
Kansas CRI Chiefe							
Las Vegaga Raiders				=	·		
Les Angeles Chargers					•		
Mann Bolphins	3			• •	•		-
New York, Jets		*1		*1	6	3	
Pitsburgh Steelers	New England Patriots	14	10	13	5	*1	8
Tennessee Titans	New York Jets				=		2
NATIONAL FOOTBALL CONFERENCE   TOTAL   RUSH   PASS   TOTAL   PASS   TOTAL   PASS   TOTAL   RUSH   PASS   TOTAL   PASS   TOTAL   PASS   TOTAL   PASS   TOTAL   PASS   TOTAL   PASS   TOTAL   PASS   T							
OFFENSE   OFFENSE   Concluded   Conclude	Tennessee Titans				9	7	11
National Cardinals   14		NATIONAL		NFERENCE		DECENCE	
Arizona Cardinals         14         6         14         12         15         6           Attanta Falcons         8         4         12         5         8         5           Carolina Panthers         15         12         15         2         11         *1           Chicaga Bears         12         2         13         6         2         11           Dallas Cowboys         3         7         *1         *1         7         2           Detroil Lions         2         3         3         8         5         10           Green Bay Packers         10         10         10         10         16         4           Los Angeles Raffams         5         8         6         9         9         11           Minnesota Vikings         6         14         4         4         3         7         13         3           More York Grants         1         8         9         16         13         14         9           Plaidelpha Edgles         4         5         7         15         12         13           Seattle Sahawks         11         15         9         15		TOTAL		DASS	TOTAL		DASS
Mainta Falcons	Arizona Cardinals						
Carolina Panthers							
Chicago Bears   12   2   13   6   2   12   12   13   14   7   2   2   2   3   3   3   8   5   10   10   10   10   10   10   10		-	•		-		-
Dallas Cowboys							
Green Bay Packers			7	*1	*1	7	2
Los Angeles Rams         5         8         6         9         9         11           Minnesota Vikings         6         14         4         4         3         7           New Orleans Saints         7         11         8         7         13         3           New York Glants         16         9         16         13         14         9           Pilladelphia Eagles         4         5         7         11         4         14           San Francisco 49ers         **1         **1         12         2         3         **1         8           Seattle Seahawks         11         15         9         15         12         13           Tampa Bay Buccaneers         13         16         11         14         6         15           Washington Commanders         9         13         16         11         14         6         15           Washington Commanders         9         13         16         11         14         6         15           Washington Commanders         9         18         18         9         25         16         10         16           Washington Commanders	Detroit Lions	_	-	-	-	-	
Minnesota Vikings	•						
New Orleans Saints		-			•		
New York Glants				•	·		•
Philadelphia Eagles				-	•		
San Francisco Ápers   1							•
Seatlis Seahawks	·	•				-	
Washington Commanders		11	15		15		
NATIONAL FOOTBALL LEAGUE   OFFENSE   TOTAL   RUSH   PASS   TOTAL   RUSH   PASS   Arizona Cardinals   26   9   30   23   30   33   30   31   33   31   34   32   36   32   30   32   30   33   30   31   33   34   34   34   34   34   34	Tampa Bay Buccaneers	13	16	11	14	6	15
Name	W I: . 0 I				• • • • • • • • • • • • • • • • • • • •		
Arizona Cardinals         26         9         30         23         30         13           Atlanta Falcons         15         6         9         30         23         30         13           Atlanta Falcons         15         6         9         30         23         30         13           Baltimore Ravens         6         *1         19         2         12         4           Buffalo Bills         5         10         5         14         19         11           Carolina Panthers         30         21         31         4         22         3           Cincina Panthers         30         21         31         4         22         3           Cincinari Bengals         22         31         16         31         24         22           Cincinati Bengals         22         31         16         31         24         27           Cincinati Bengals         22         31         16         31         24         27           Cincinati Bengals         19         7         23         *1         11         11         11         22         3         3         3         27	Washington Commanders			5		10	16
Arizona Cardinals         26         9         30         23         30         13           Atlanta Falcons         15         6         21         11         15         9           Baltimore Ravens         6         *1         19         2         12         4           Buffalo Bills         5         10         5         14         19         11           Carolina Panthers         30         21         31         4         22         3           Chicago Bears         21         4         26         12         2         23           Chicago Bears         21         4         26         12         2         23           Chicago Bears         21         4         26         12         2         23           Chicago Bears         21         4         26         12         2         2         3           Chicago Bears         21         4         26         12         2         2         3         11         11         11         11         12         2         3         13         13         15         17         11         11         12         2         3         <	Washington Commanders		AL FOOTBALL L	5			16
Atlanta Falcons       15       6       21       11       15       9         Baltimore Ravens       6       *1       19       2       12       4         Buffalo Bills       5       10       5       14       19       11         Carolina Panthers       30       21       31       4       22       3         Chicago Bears       21       4       26       12       2       2       23         Cincinnati Bengals       22       31       16       31       24       27         Cleveland Browns       19       7       23       *1       11       *1       *1         Dallas Cowboys       4       11       2       3       13       3       5       7       11       *1       *1       *1       *1       *1       *1       *1       *1       *1       *1       *1       *1       *1       *1       *1       *1       *1       *1       *1       *1       *1       *1       *1       *1       *1       *1       *1       *1       *2       *3       *3       *3       *2       *2       *4       *2       *3       *3       *3	Washington Commanders	NATION	AL FOOTBALL L OFFENSE	5 EAGUE	16	DEFENSE	
Baltimore Ravens         6         *1         19         2         12         4           Buffalo Bills         5         10         5         14         19         11           Carolina Panthers         30         21         31         4         22         3           Chicago Bears         21         4         26         12         2         23           Cincinnati Bengals         22         31         16         31         24         27           Cincinnati Bengals         22         31         16         31         24         27           Del Commons         4         11         1         2         3         3         3         5         7         15         9         19           Green Bay Packers         18		NATION TOTAL	AL FOOTBALL L OFFENSE RUSH	EAGUE PASS	16 TOTAL	DEFENSE RUSH	PASS
Buffalo Bills         5         10         5         14         19         11           Carolina Panthers         30         21         31         4         22         3           Chicago Bears         21         4         26         12         2         23           Cincinati Bengals         22         31         16         31         24         27           Cleveland Browns         19         7         23         *1         11         *1           Dallas Cowboys         4         11         2         3         13         5           Denver Broncos         24         13         27         30         32         24           Dervoit Lions         3         5         7         15         9         19           Green Bay Packers         18         19         18         19         31         8           Houston Texans         9         25         4         20         8         26           Indianapolis Colts         14         16         17         25         26T         17           Jacksonville Jaguars         11         24         9         24         4         31	Arizona Cardinals	NATION TOTAL 26	AL FOOTBALL L OFFENSE RUSH 9	EAGUE  PASS 30	16 <b>TOTAL</b> 23	DEFENSE RUSH 30	<b>PASS</b> 13
Chicago Bears         21         4         26         12         2         23           Cincinati Bengals         22         31         16         31         24         27           Cleveland Browns         19         7         23         *1         11         *1         *1         11         *1         11         *1         *1         11         *1         *1         11         *1         *1         *1         *1         *1         *1         *1         *1         *1         *1         *1         *1         *1         *1         *1         *1         *1         *1         *1         *1         *1         *1         *1         *1         *1         *1         *1         *1         *1         *1         *1         *1         *1         *1         *1         *1         *1         *1         *1         *1         *1         *1         *1         *1         *1         *1         *1         *1         *2         *2         *2         *2         *2         *2         *2         *2         *2         *2         *2         *2         *2         *2         *2         *2         *2         *2         *2	Arizona Cardinals	NATION TOTAL 26 15	AL FOOTBALL L OFFENSE RUSH 9 6	5 .EAGUE PASS 30 21	16 <b>TOTAL</b> 23 11	DEFENSE RUSH 30 15	<b>PASS</b> 13 9
Cincinnati Bengals         22         31         16         31         24         27           Cleveland Browns         19         7         23         *1         11         *1           Dallas Cowboys         4         11         2         3         13         5           Dervore Broncos         24         13         27         30         32         24           Dervoit Lions         3         5         7         15         9         19           Green Bay Packers         18         19         18         19         31         8           Houston Texans         9         25         4         20         8         26           Indianapolis Cotts         14         16         17         25         26T         17           Jacksonville Jaguars         11         24         9         24         4         31           Kansas City Chiefs         7         17         6         6         20         6           Las Vegas Raiders         29         32         22         16         25         10           Las Vegas Raiders         10         12         12         18         17 <td< td=""><td>Arizona Cardinals</td><td>NATION  TOTAL  26  15  6</td><td>AL FOOTBALL L OFFENSE RUSH 9 6 *1</td><td>5 .EAGUE PASS 30 21 19</td><td>16 TOTAL 23 11 2</td><td>DEFENSE RUSH 30 15 12</td><td><b>PASS</b> 13 9 4</td></td<>	Arizona Cardinals	NATION  TOTAL  26  15  6	AL FOOTBALL L OFFENSE RUSH 9 6 *1	5 .EAGUE PASS 30 21 19	16 TOTAL 23 11 2	DEFENSE RUSH 30 15 12	<b>PASS</b> 13 9 4
Cleveland Browns         19         7         23         *1         11         *1           Dallas Cowboys         4         11         2         3         13         5           Denver Broncos         24         13         27         30         32         24           Detroit Lions         3         5         7         15         9         19           Green Bay Packers         18         19         18         19         31         8           Houston Texans         9         25         4         20         8         26           Indianapolis Colts         14         16         17         25         26T         17           Jacksonville Jaguars         11         24         9         24         4         31           Kansas City Chiefs         7         17         6         6         20         6           Las Vegas Raiders         29         32         22         16         25         10           Los Angeles Chargers         17         26         10         29         16         29           Los Angeles Chargers         17         26         10         29         16	Arizona Cardinals	NATION  TOTAL  26  15  6  5	AL FOOTBALL L OFFENSE RUSH 9 6 *1 10	5 EAGUE  PASS 30 21 19 5	16  TOTAL 23 11 2 14	DEFENSE RUSH 30 15 12	PASS 13 9 4 11
Dallas Cowboys     4     11     2     3     13     5       Denver Broncos     24     13     27     30     32     24       Derroit Lions     3     5     7     15     9     19       Green Bay Packers     18     19     18     19     31     8       Houston Texans     9     25     4     20     8     26       Indianapolis Colts     14     16     17     25     26 T     17       Jacksonville Jaguars     11     24     9     24     4     31       Kansas City Chiefs     7     17     6     6     20     6       Las Vegas Raiders     29     32     22     16     25     10       Los Angeles Chargers     17     26     10     29     16     29       Los Angeles Chargers     17     26     10     29     16     29       Los Angeles Rams     10     12     12     18     17     20       Miami Dolphins     *1     2     *1     9     7     12       Mismi Dolphins     *1     2     *1     9     7     12       New England Patriots     28     22     25 <td>Arizona Cardinals</td> <td>NATION  TOTAL  26  15  6  5  30  21</td> <td>AL FOOTBALL L OFFENSE RUSH 9 6 *1 10 21 4</td> <td>5 EAGUE  PASS 30 21 19 5 31 26</td> <td>16  TOTAL 23 11 2 14 4 12</td> <td>DEFENSE RUSH 30 15 12 19 22 2</td> <td>PASS 13 9 4 11 3 23</td>	Arizona Cardinals	NATION  TOTAL  26  15  6  5  30  21	AL FOOTBALL L OFFENSE RUSH 9 6 *1 10 21 4	5 EAGUE  PASS 30 21 19 5 31 26	16  TOTAL 23 11 2 14 4 12	DEFENSE RUSH 30 15 12 19 22 2	PASS 13 9 4 11 3 23
Denver Broncos         24         13         27         30         32         24           Detroit Lions         3         5         7         15         9         19           Green Bay Packers         18         19         18         19         31         8           Houston Texans         9         25         4         20         8         26           Indianapolis Colts         14         16         17         25         26T         17           Jacksonville Jaguars         11         24         9         24         4         31           Kansas City Chiefs         7         17         6         6         20         6           Las Vegas Raiders         29         32         22         16         25         10           Los Angeles Chargers         17         26         10         29         16         29           Los Angeles Rams         10         12         12         18         17         20           Miami Dolphins         *1         2         *1         9         7         12           Mismi Dolphins         *2         12         7         8         10	Arizona Cardinals	NATION  TOTAL  26  15  6  5  30  21  22	AL FOOTBALL L OFFENSE RUSH 9 6 *1 10 21 4 31	5 EAGUE  PASS 30 21 19 5 31 26 16	16  TOTAL 23 11 2 14 4 12 31	DEFENSE RUSH 30 15 12 19 22 2 2	PASS 13 9 4 11 3 23 27
Detroit Lions         3         5         7         15         9         19           Green Bay Packers         18         19         18         19         31         8           Houston Texans         9         25         4         20         8         26           Indianapolis Cotts         14         16         17         25         26T         17           Jacksonville Jaguars         11         24         9         24         4         31           Kansas City Chiefs         7         17         6         6         20         6           Las Vegas Raiders         29         32         22         16         25         10           Los Angeles Chargers         17         26         10         29         16         29           Los Angeles Rams         10         12         12         18         17         20           Miami Dotphins         *1         2         *1         9         7         12           Miami Dotphins         *1         2         *1         9         7         12           Miami Dotphins         *1         2         *1         9         7         12 <td>Arizona Cardinals Atlanta Falcons Baltimore Ravens Buffalo Bills Carolina Panthers Chicago Bears Cincinnati Bengals Cleveland Browns</td> <td>NATION  TOTAL  26  15  6  5  30  21  22  19</td> <td>AL FOOTBALL L OFFENSE RUSH 9 6 *1 10 21 4 31 7</td> <td>5 EAGUE  PASS 30 21 19 5 31 26 16 23</td> <td>16  TOTAL 23 11 2 14 4 12 31 *1</td> <td>DEFENSE RUSH 30 15 12 19 22 2 2 24 11</td> <td>PASS 13 9 4 11 3 23 27 *1</td>	Arizona Cardinals Atlanta Falcons Baltimore Ravens Buffalo Bills Carolina Panthers Chicago Bears Cincinnati Bengals Cleveland Browns	NATION  TOTAL  26  15  6  5  30  21  22  19	AL FOOTBALL L OFFENSE RUSH 9 6 *1 10 21 4 31 7	5 EAGUE  PASS 30 21 19 5 31 26 16 23	16  TOTAL 23 11 2 14 4 12 31 *1	DEFENSE RUSH 30 15 12 19 22 2 2 24 11	PASS 13 9 4 11 3 23 27 *1
Green Bay Packers     18     19     18     19     31     8       Houston Texans     9     25     4     20     8     26       Indianapolis Colts     14     16     17     25     26 T     17       Jacksonville Jaguars     11     24     9     24     4     31       Kansas City Chiefs     7     17     6     6     20     6       Las Vegas Raiders     29     32     22     16     25     10       Los Angeles Chargers     17     26     10     29     16     29       Los Angeles Rams     10     12     12     18     17     20       Miami Dotphins     *1     2     *1     9     7     12       Minnesota Vikings     12     27     8     10     5     14       New England Patriots     28     22     25     8     3     15       New Orleans Saints     13     20     14     13     26 T     7       New York Giants     31     14     32     26     29     18       New York Jets     32     30     29     5     28     2       Philadelphia Eagles     8     8	Arizona Cardinals Atlanta Falcons Baltimore Ravens Buffalo Bills Carolina Panthers Chicago Bears Cincinnati Bengals Cleveland Browns Dallas Cowboys	NATION  TOTAL  26  15  6  5  30  21  22  19	AL FOOTBALL L OFFENSE RUSH 9 6 *1 10 21 4 31 7	5 EAGUE  PASS 30 21 19 5 31 26 16 23 2	16  TOTAL 23 11 2 14 4 12 31 *1 3	DEFENSE RUSH  30 15 12 19 22 2 2 24 11 13	PASS 13 9 4 11 3 23 27 *1 5
Houston Texans	Arizona Cardinals	NATION  TOTAL  26  15  6  5  30  21  22  19  4  24	AL FOOTBALL L OFFENSE RUSH  9 6 *1 10 21 4 31 7 11 13	5 EAGUE  PASS 30 21 19 5 31 26 16 23 2 27	16  TOTAL 23 11 2 14 4 12 31 *1 3 30	DEFENSE RUSH  30 15 12 19 22 2 24 11 13 32	PASS 13 9 4 11 3 23 27 *1 5
Indianapolis Colts	Arizona Cardinals	NATION TOTAL 26 15 6 5 30 21 22 19 4 24 3	AL FOOTBALL L OFFENSE RUSH 9 6 *1 10 21 4 31 7 11 13 5	5 EAGUE  PASS 30 21 19 5 31 26 16 23 2 27 7	16  TOTAL  23  11  2  14  4  12  31  *1  3  30  15	DEFENSE RUSH 30 15 12 19 22 2 24 11 13 32 9	PASS 13 9 4 11 3 23 27 *1 5 24
Kansas City Chiefs       7       17       6       6       20       6         Las Vegas Raiders       29       32       22       16       25       10         Los Angeles Chargers       17       26       10       29       16       29         Los Angeles Rams       10       12       12       18       17       20         Miami Dolphins       *1       2       *1       9       7       12         Minnesota Vikings       12       27       8       10       5       14         New England Patriots       28       22       25       8       3       15         New Orleans Saints       13       20       14       13       26 T       7         New York Giants       31       14       32       26       29       18         New York Jets       32       30       29       5       28       2         Philadelphia Eagles       8       8       13       22       6       28         Pittsburgh Steelers       27       15       28       21       21       21         San Francisco 49ers       2       3       3       7       *1 <td>Arizona Cardinals</td> <td>NATION  TOTAL  26  15  6  5  30  21  22  19  4  24  3  18</td> <td>AL FOOTBALL L OFFENSE RUSH 9 6 *1 10 21 4 31 7 11 13 5</td> <td>5 EAGUE  PASS 30 21 19 5 31 26 16 23 2 27 7 18</td> <td>16  TOTAL  23  11  2  14  4  12  31  *1  3  30  15</td> <td>DEFENSE RUSH  30 15 12 19 22 2 24 11 13 32 9 31</td> <td>PASS 13 9 4 11 3 23 27 *1 5 24 19 8</td>	Arizona Cardinals	NATION  TOTAL  26  15  6  5  30  21  22  19  4  24  3  18	AL FOOTBALL L OFFENSE RUSH 9 6 *1 10 21 4 31 7 11 13 5	5 EAGUE  PASS 30 21 19 5 31 26 16 23 2 27 7 18	16  TOTAL  23  11  2  14  4  12  31  *1  3  30  15	DEFENSE RUSH  30 15 12 19 22 2 24 11 13 32 9 31	PASS 13 9 4 11 3 23 27 *1 5 24 19 8
Las Vegas Raiders       29       32       22       16       25       10         Los Angeles Chargers       17       26       10       29       16       29         Los Angeles Rams       10       12       12       18       17       20         Miami Dolphins       *1       2       *1       9       7       12         Minnesota Vikings       12       27       8       10       5       14         New England Patriots       28       22       25       8       3       15         New Forleans Saints       13       20       14       13       26 T       7         New York Giants       31       14       32       26       29       18         New York Jets       32       30       29       5       28       2         Philadelphia Eagles       8       8       8       13       22       6       28         Pittsburgh Steelers       27       15       28       21       21       21         San Francisco 49ers       2       3       3       7       *1       16         Seattle Seahawks       20       28       15       28<	Arizona Cardinals	NATION  TOTAL  26  15  6  5  30  21  22  19  4  24  3  18  9	AL FOOTBALL L OFFENSE RUSH 9 6 *1 10 21 4 31 7 11 13 5 19 25	5 EAGUE  PASS 30 21 19 5 31 26 16 23 2 27 7 18 4	16  TOTAL  23  11  2  14  4  12  31  *1  3  30  15  19  20	DEFENSE RUSH  30 15 12 19 22 2 24 11 13 32 9 31 8	PASS 13 9 4 11 3 23 27 *1 5 24 19 8
Los Angeles Chargers     17     26     10     29     16     29       Los Angeles Rams     10     12     12     18     17     20       Miami Dolphins     *1     2     *1     9     7     12       Minnesota Vikings     12     27     8     10     5     14       New England Patriots     28     22     25     8     3     15       New Orleans Saints     13     20     14     13     26 T     7       New York Giants     31     14     32     26     29     18       New York Jets     32     30     29     5     28     2       Philadelphia Eagles     8     8     8     13     22     6     28       Pittsburgh Steelers     27     15     28     21     21     21       San Francisco 49ers     2     3     3     7     *1     16       Seattle Seahawks     20     28     15     28     23     25       Tampa Bay Buccaneers     23     29     20     27     10     30       Tennessee Titans     25     18     24     17     14     22       Washington Commanders     16	Arizona Cardinals	NATION  TOTAL  26  15  6  5  30  21  22  19  4  24  3  18  9  14	AL FOOTBALL L OFFENSE RUSH  9 6 *1 10 21 4 31 7 11 13 5 19 25 16	5 EAGUE  PASS 30 21 19 5 31 26 16 23 2 27 7 18 4 17	16  TOTAL  23  11  2  14  4  12  31  *1  3  30  15  19  20  25	DEFENSE RUSH  30 15 12 19 22 2 4 11 13 32 9 31 8 26 T	PASS 13 9 4 11 3 23 27 *1 5 24 19 8 26
Los Angeles Rams       10       12       12       18       17       20         Miami Dolphins       *1       2       *1       9       7       12         Minnesota Vikings       12       27       8       10       5       14         New England Patriots       28       22       25       8       3       15         New Orleans Saints       13       20       14       13       26T       7         New York Giants       31       14       32       26       29       18         New York Jets       32       30       29       5       28       2         Philadelphia Eagles       8       8       13       22       6       28         Pittsburgh Steelers       8       8       13       22       6       28         Pittsburgh Steelers       27       15       28       21       21       21         San Francisco 49ers       2       3       3       7       *1       16         Seattle Seahawks       20       28       15       28       23       25         Tampa Bay Buccaneers       23       29       20       27       10 <td>Arizona Cardinals</td> <td>NATION  TOTAL  26 15 6 5 30 21 22 19 4 24 3 18 9 14</td> <td>AL FOOTBALL L OFFENSE RUSH  9 6 *1 10 21 4 31 7 11 13 5 19 25 16 24</td> <td>5 EAGUE  PASS 30 21 19 5 31 26 16 23 2 27 7 18 4 17 9</td> <td>16  TOTAL  23 11 2 14 4 12 31 *1 3 30 15 19 20 25 24</td> <td>DEFENSE RUSH  30 15 12 19 22 2 24 11 13 32 9 31 8 26 T 4</td> <td>PASS 13 9 4 11 3 23 27 *1 5 24 19 8 26 17 31</td>	Arizona Cardinals	NATION  TOTAL  26 15 6 5 30 21 22 19 4 24 3 18 9 14	AL FOOTBALL L OFFENSE RUSH  9 6 *1 10 21 4 31 7 11 13 5 19 25 16 24	5 EAGUE  PASS 30 21 19 5 31 26 16 23 2 27 7 18 4 17 9	16  TOTAL  23 11 2 14 4 12 31 *1 3 30 15 19 20 25 24	DEFENSE RUSH  30 15 12 19 22 2 24 11 13 32 9 31 8 26 T 4	PASS 13 9 4 11 3 23 27 *1 5 24 19 8 26 17 31
Miami Dolphins       *1       2       *1       9       7       12         Minnesota Vikings       12       27       8       10       5       14         New England Patriots       28       22       25       8       3       15         New Orleans Saints       13       20       14       13       26T       7         New York Giants       31       14       32       26       29       18         New York Jets       32       30       29       5       28       2         Philadelphia Eagles       8       8       13       22       6       28         Pittsburgh Steelers       27       15       28       21       21       21         San Francisco 49ers       2       3       3       7       *1       16         Seattle Seahawks       20       28       15       28       23       25         Tampa Bay Buccaneers       23       29       20       27       10       30         Tennessee Titans       25       18       24       17       14       22         Washington Commanders       16       23       11       32	Arizona Cardinals	NATION  TOTAL  26 15 6 5 30 21 22 19 4 24 3 18 9 14 11 7 29	AL FOOTBALL L OFFENSE RUSH 9 6 *1 10 21 4 31 7 11 13 5 19 25 16 24 17 32	5 EAGUE  PASS 30 21 19 5 31 26 16 23 2 27 7 18 4 17 9 6 22	16  TOTAL  23 11 2 14 4 12 31 *1 3 30 15 19 20 25 24 6 16	DEFENSE RUSH  30 15 12 19 22 2 24 11 13 32 9 31 8 26 T 4 20 25	PASS 13 9 4 11 3 23 27 *1 5 24 19 8 26 17 31 6 10
Minnesota Vikings       12       27       8       10       5       14         New England Patriots       28       22       25       8       3       15         New Orleans Saints       13       20       14       13       26 T       7         New York Giants       31       14       32       26       29       18         New York Jets       32       30       29       5       28       2         Philadelphia Eagles       8       8       13       22       6       28         Pittsburgh Steelers       27       15       28       21       21       21       21         San Francisco 49ers       2       3       3       7       *1       16         Seattle Seahawks       20       28       15       28       23       25         Tampa Bay Buccaneers       23       29       20       27       10       30         Tennessee Titans       25       18       24       17       14       22         Washington Commanders       16       23       11       32       18       32	Arizona Cardinals	NATION  TOTAL  26  15  6  5  30  21  22  19  4  24  3  18  9  14  11  7  29  17	AL FOOTBALL L OFFENSE RUSH  9 6 *1 10 21 4 31 7 11 13 5 19 25 16 24 17 32 26	5 EAGUE  PASS 30 21 19 5 31 26 16 23 2 27 7 18 4 17 9 6 22 10	16  TOTAL  23 11 2 14 4 12 31 *1 3 30 15 19 20 25 24 6 16 29	DEFENSE RUSH  30 15 12 19 22 2 24 11 13 32 9 31 8 26 T 4 20 25 16	PASS 13 9 4 11 3 23 27 *1 5 24 19 8 26 17 31 6 10 29
New England Patriots       28       22       25       8       3       15         New Orleans Saints       13       20       14       13       26 T       7         New York Giants       31       14       32       26       29       18         New York Jets       32       30       29       5       28       2         Philadelphia Eagles       8       8       13       22       6       28         Pittsburgh Steelers       27       15       28       21       21       21       21         San Francisco 49ers       2       3       3       7       *1       16         Seattle Seahawks       20       28       15       28       23       25         Tampa Bay Buccaneers       23       29       20       27       10       30         Tennessee Titans       25       18       24       17       14       22         Washington Commanders       16       23       11       32       18       32	Arizona Cardinals	NATION  TOTAL  26  15  6  5  30  21  22  19  4  24  3  18  9  14  11  7  29  17  10	AL FOOTBALL L OFFENSE RUSH  9 6 *1 10 21 4 31 7 11 13 5 19 25 16 24 17 32 26 12	5 EAGUE  PASS 30 21 19 5 31 26 16 23 2 27 7 18 4 17 9 6 22 10 12	16  TOTAL  23 11 2 14 4 12 31 *1 3 30 15 19 20 25 24 6 16 29 18	DEFENSE RUSH  30 15 12 19 22 2 24 11 13 32 9 31 8 26 T 4 20 25 16 17	PASS 13 9 4 11 3 23 27 *1 5 24 19 8 26 17 31 6 10 29 20
New Orleans Saints       13       20       14       13       26 T       7         New York Giants       31       14       32       26       29       18         New York Jets       32       30       29       5       28       2         Philadelphia Eagles       8       8       13       22       6       28         Pittsburgh Steelers       27       15       28       21       21       21       21         San Francisco 49ers       2       3       3       7       *1       16         Seattle Seahawks       20       28       15       28       23       25         Tampa Bay Buccaneers       23       29       20       27       10       30         Tennessee Titans       25       18       24       17       14       22         Washington Commanders       16       23       11       32       18       32	Arizona Cardinals	NATION  TOTAL  26  15  6  5  30  21  22  19  4  24  3  18  9  14  11  7  29  17  10  *1	AL FOOTBALL L OFFENSE RUSH  9 6 *1 10 21 4 31 7 11 13 5 19 25 16 24 17 32 26 12 2	5 EAGUE  PASS 30 21 19 5 31 26 16 23 2 27 7 18 4 17 9 6 22 10 12 *1	16  TOTAL  23 11 2 14 4 12 31 *1 3 30 15 19 20 25 24 6 16 29 18 9	DEFENSE RUSH  30 15 12 19 22 2 4 11 13 32 9 31 8 26 T 4 20 25 16 17 7	PASS 13 9 4 11 3 23 27 *1 5 24 19 8 26 17 31 6 10 29 20 12
New York Giants       31       14       32       26       29       18         New York Jets       32       30       29       5       28       2         Philadelphia Eagles       8       8       13       22       6       28         Pittsburgh Steelers       27       15       28       21       21       21       21         San Francisco 49ers       2       3       3       7       *1       16         Seattle Seahawks       20       28       15       28       23       25         Tampa Bay Buccaneers       23       29       20       27       10       30         Tennessee Titans       25       18       24       17       14       22         Washington Commanders       16       23       11       32       18       32	Arizona Cardinals	NATION  TOTAL  26  15  6  5  30  21  22  19  4  24  3  18  9  14  11  7  29  17  10  *1	AL FOOTBALL L OFFENSE RUSH  9 6 *1 10 21 4 31 7 11 13 5 19 25 16 24 17 32 26 12 2 27	5 EAGUE  PASS 30 21 19 5 31 26 16 23 2 27 7 18 4 17 9 6 22 10 12 *1 8	16  TOTAL  23 11 2 14 4 12 31 *1 3 30 15 19 20 25 24 6 16 29 18 9 10	DEFENSE RUSH  30 15 12 19 22 2 4 11 13 32 9 31 8 26 T 4 20 25 16 17 7 5	PASS 13 9 4 11 3 23 27 *1 5 24 19 8 26 17 31 6 10 29 20 12 14
New York Jets     32     30     29     5     28     2       Philadelphia Eagles     8     8     13     22     6     28       Pittsburgh Steelers     27     15     28     21     21     21       San Francisco 49ers     2     3     3     7     *1     16       Seattle Seahawks     20     28     15     28     23     25       Tampa Bay Buccaneers     23     29     20     27     10     30       Tennessee Titans     25     18     24     17     14     22       Washington Commanders     16     23     11     32     18     32	Arizona Cardinals	NATION  TOTAL  26  15  6  5  30  21  22  19  4  24  3  18  9  14  11  7  29  17  10  *1  12  28	AL FOOTBALL L OFFENSE RUSH  9 6 *1 10 21 4 31 7 11 13 5 19 25 16 24 17 32 26 12 2 27 22	5 EAGUE  PASS 30 21 19 5 31 26 16 23 2 27 7 18 4 17 9 6 22 10 12 *1 8 25	16  TOTAL  23 11 2 14 4 12 31 *1 3 30 15 19 20 25 24 6 16 29 18 9 10 8	DEFENSE RUSH  30 15 12 19 22 2 24 11 13 32 9 31 8 26 T 4 20 25 16 17 7 5 3	PASS 13 9 4 11 3 23 27 *1 5 24 19 8 26 17 31 6 10 29 20 12 14
Philadelphia Eagles     8     8     13     22     6     28       Pittsburgh Steelers     27     15     28     21     21     21       San Francisco 49ers     2     3     3     7     *1     16       Seattle Seahawks     20     28     15     28     23     25       Tampa Bay Buccaneers     23     29     20     27     10     30       Tennessee Titans     25     18     24     17     14     22       Washington Commanders     16     23     11     32     18     32	Arizona Cardinals	NATION  TOTAL  26  15  6  5  30  21  22  19  4  24  3  18  9  14  11  7  29  17  10  *1  12  28  13	AL FOOTBALL L OFFENSE RUSH  9 6 *1 10 21 4 31 7 11 13 5 19 25 16 24 17 32 26 12 2 27 22 20	5 EAGUE  PASS 30 21 19 5 31 26 16 23 2 27 7 18 4 17 9 6 22 10 12 *1 8 25 14	16  TOTAL  23 11 2 14 4 12 31 *1 3 30 15 19 20 25 24 6 16 29 18 9 10 8 13	DEFENSE RUSH  30 15 12 19 22 2 24 11 13 32 9 31 8 26 T 4 20 25 16 17 7 5 3 26 T	PASS 13 9 4 11 3 23 27 *1 5 24 19 8 26 17 31 6 10 29 20 12 14 15 7
Pittsburgh Steelers       27       15       28       21       21       21         San Francisco 49ers       2       3       3       7       *1       16         Seattle Seahawks       20       28       15       28       23       25         Tampa Bay Buccaneers       23       29       20       27       10       30         Tennessee Titans       25       18       24       17       14       22         Washington Commanders       16       23       11       32       18       32	Arizona Cardinals	NATION  TOTAL  26  15  6  5  30  21  22  19  4  24  3  18  9  14  11  7  29  17  10  *1  12  28  13  31	AL FOOTBALL L OFFENSE RUSH  9 6 *1 10 21 4 31 7 11 13 5 19 25 16 24 17 32 26 12 2 27 22 20 14	5 EAGUE  PASS 30 21 19 5 31 26 16 23 2 27 7 18 4 17 9 6 22 10 12 *1 8 25 14 32	16  TOTAL  23 11 2 14 4 12 31 *1 3 30 15 19 20 25 24 6 16 29 18 9 10 8 13 26	DEFENSE RUSH  30 15 12 19 22 2 24 11 13 32 9 31 8 26 T 4 20 25 16 17 7 5 3 26 T 29	PASS 13 9 4 11 3 23 27 *1 5 24 19 8 26 17 31 6 10 29 20 12 14 15 7
San Francisco 49ers     2     3     3     7     *1     16       Seattle Seahawks     20     28     15     28     23     25       Tampa Bay Buccaneers     23     29     20     27     10     30       Tennessee Titans     25     18     24     17     14     22       Washington Commanders     16     23     11     32     18     32	Arizona Cardinals	NATION  TOTAL  26  15  6  5  30  21  22  19  4  24  3  18  9  14  11  7  29  17  10  *1  12  28  13  31  32	AL FOOTBALL L OFFENSE RUSH  9 6 *1 10 21 4 31 7 11 13 5 19 25 16 24 17 32 26 12 2 27 22 20 14 30	5 EAGUE  PASS 30 21 19 5 31 26 16 23 2 27 7 18 4 17 9 6 22 10 12 *1 8 25 14 32 29	16  TOTAL  23 11 2 14 4 12 31 *1 3 30 15 19 20 25 24 6 16 29 18 9 10 8 13 26 5	DEFENSE RUSH  30 15 12 19 22 2 24 11 13 32 9 31 8 26 T 4 20 25 16 17 7 5 3 26 T 29 28	PASS 13 9 4 11 3 23 27 *1 5 24 19 8 26 17 31 6 10 29 20 12 14 15 7 18
Tampa Bay Buccaneers     23     29     20     27     10     30       Tennessee Titans     25     18     24     17     14     22       Washington Commanders     16     23     11     32     18     32	Arizona Cardinals	NATION  TOTAL  26  15  6  5  30  21  22  19  4  24  3  18  9  14  11  7  29  17  10  *1  12  28  13  31  32  8	AL FOOTBALL L OFFENSE RUSH  9 6 *1 10 21 4 31 7 11 13 5 19 25 16 24 17 32 26 12 2 27 22 20 14 30 8	5 EAGUE  PASS 30 21 19 5 31 26 16 23 2 27 7 18 4 17 9 6 22 10 12 *1 8 25 14 32 29 13	16  TOTAL  23 11 2 14 4 12 31 *1 3 30 15 19 20 25 24 6 16 29 18 9 10 8 13 26 5	DEFENSE RUSH  30 15 12 19 22 2 24 11 13 32 9 31 8 26 T 4 20 25 16 17 7 5 3 26 T 29 28 6	PASS 13 9 4 111 3 23 27 *1 5 24 19 8 26 17 31 6 10 29 20 12 14 15 7 18 2 28
Tennessee Titans     25     18     24     17     14     22       Washington Commanders     16     23     11     32     18     32	Arizona Cardinals	NATION  TOTAL  26  15  6  5  30  21  22  19  4  24  3  18  9  14  11  7  29  17  10  *1  12  28  13  31  32  8  27	AL FOOTBALL L OFFENSE RUSH  9 6 *1 10 21 4 31 7 11 13 5 19 25 16 24 17 32 26 12 2 27 22 20 14 30 8 15	5 EAGUE  PASS 30 21 19 5 31 26 16 23 2 27 7 18 4 17 9 6 22 10 12 *1 8 25 14 32 29 13 28	16  TOTAL  23 11 2 14 4 12 31 *1 3 30 15 19 20 25 24 6 16 29 18 9 10 8 13 26 5 22 21	DEFENSE RUSH  30 15 12 19 22 2 24 11 13 32 9 31 8 26 T 4 20 25 16 17 7 5 3 26 T 29 28 6 21	PASS 13 9 4 11 3 23 27 *1 5 24 19 8 26 17 31 6 10 29 20 12 14 15 7 18 2 28 21
Washington Commanders	Arizona Cardinals	NATION  TOTAL  26  15  6  5  30  21  22  19  4  24  3  18  9  14  11  7  29  17  10  *1  12  28  13  31  32  8  27  2  20	AL FOOTBALL L OFFENSE RUSH  9 6 *1 10 21 4 31 7 11 13 5 19 25 16 24 17 32 26 12 2 27 22 20 14 30 8 15 3 28	5 EAGUE  PASS 30 21 19 5 31 26 16 23 2 27 7 18 4 17 9 6 22 10 12 *1 8 25 14 32 29 13 28 3 15	16  TOTAL  23 11 2 14 4 12 31 *1 3 30 15 19 20 25 24 6 16 29 18 9 10 8 13 26 5 22 21 7 28	DEFENSE RUSH  30 15 12 19 22 2 24 11 13 32 9 31 8 26 T 4 20 25 16 17 7 5 3 26 T 29 28 6 21 *1 23	PASS 13 9 4 11 3 23 27 *1 5 24 19 8 26 17 31 6 10 29 20 12 14 15 7 18 2 28 21 16 25
	Arizona Cardinals	NATION  TOTAL  26  15  6  5  30  21  22  19  4  24  3  18  9  14  11  7  29  17  10  *1  12  28  13  31  32  8  27  2  20  23	AL FOOTBALL L OFFENSE RUSH  9 6 *1 10 21 4 31 7 11 13 5 19 25 16 24 17 32 26 12 2 27 22 20 14 30 8 15 3 28 29	5 EAGUE  PASS 30 21 19 5 31 26 16 23 2 27 7 18 4 17 9 6 22 10 12 *1 8 25 14 32 29 13 28 3 15 20	16  TOTAL  23 11 2 14 4 12 31 *1 3 30 15 19 20 25 24 6 16 29 18 9 10 8 13 26 5 22 21 7 28 27	DEFENSE RUSH  30 15 12 19 22 2 24 11 13 32 9 31 8 26 T 4 20 25 16 17 7 5 3 26 T 29 28 6 21 *1 23 10	PASS 13 9 4 11 3 23 27 *1 5 24 19 8 26 17 31 6 10 29 20 12 14 15 7 18 2 28 21 16 25 30
* = NFL leader   T = Tied for position	Arizona Cardinals	NATION  TOTAL  26  15  6  5  30  21  22  19  4  24  3  18  9  14  11  7  29  17  10  *1  12  28  13  31  32  8  27  2  20  23  25	AL FOOTBALL L OFFENSE RUSH  9 6 *1 10 21 4 31 7 11 13 5 19 25 16 24 17 32 26 12 2 27 22 20 14 30 8 15 3 28 29 18	5 EAGUE  PASS 30 21 19 5 31 26 16 23 2 27 7 18 4 17 9 6 22 10 12 *1 8 25 14 32 29 13 28 3 15 20 24	16  TOTAL  23 11 2 14 4 12 31 *1 3 30 15 19 20 25 24 6 16 29 18 9 10 8 13 26 5 22 21 7 28 27 17	DEFENSE RUSH  30 15 12 19 22 2 24 11 13 32 9 31 8 26 T 4 20 25 16 17 7 5 3 26 T 29 28 6 21 *1 23 10 14	PASS 13 9 4 11 3 23 27 *1 5 24 19 8 26 17 31 6 10 29 20 12 14 15 7 18 2 28 21 16 25 30 22



# **JAGUARS STATS**

JACKSONVILL	E JAGUA	RS / I	REGUL	AR SE	ASON	WEEK 14	/ THRO	UGH S	SUNDAY,	DECEMB	ER 10, 2023
WON 8, LOST 5							DOLLO	PEDE	RSON (13	GAMES)	* RUSHIN
09/10	W	31-	21		at li	ndianapolis				5.749	T. Etienne
09/17	L	9-1				idialiapolis	•			9,615	T. Lawren D. Johnso
09/24	L	17-	37		Hou	iston			6	1,466	T. Bigsby
10/01	W	23-				inta (Londo	n)			5,716	C. Ridley
10/08 10/15	W	25- 37-				luffalo anapolis			6	1,273 4,851	C. Kirk C. Beatha
10/13	w	31-				anapons Iew Orlean	S		7	0,009	J. Agnew
10/29	W	20-	10			ittsburgh				7,225	TEAM
11/12	L	3-3				Francisco				9,271	OPPONEN
11/19 11/26	W	34- 24-				nessee louston				7,175 1,324	* RECEIVI
12/04	Ľ		21 34 (OT)			cinnati				7,951	E. Engram
12/10	Ĺ	27-				leveland				7,431	C. Ridley C. Kirk
			20	23 TEA	1 STAT	ISTICS					T. Etienne
								AX		PP.	Z. Jones
FIRST DOWNS							2	61		241	L. Farrell
Rushii Passir							1	77 52		71 157	D. Johnso J. Agnew
Penalt								32		13	T. Jones
Third	Down-Made						66/1		62/		P. Washin
	Down Effici						37.			.4%	B. Strange
	h Down-Mad						9/ 47.	19 		/31 .6%	T. Bigsby
TOTAL NET YARI	h Down Effic <b>DS</b>	cicricy					4,4	55	<b>4</b> .	.0% 646	J. Hasty
	Per Game						34		35	7.4	OPPONEN
Total I								64		828	* INTERCI
Avg. F NET YARDS RUS	Per Play						1,2	5.2 <b>07</b>	1	5.6 <b>199</b>	D. William
	Per Game							9.8		2.2	A. Cisco
	Rushes							65		302	F. Oluokui R. Jenkins
	Per Rush							3.6	_	4.0	A. Johnso
NET YARDS PAS							3,1			447	J. Allen
	Per Game d/Yards Lo	st					24: 33/1		27/	55.2 174	A. Wingar
	Yards	31					3,3			621	T. Campbe
Attem	pts/Comple						466/3		499/		TEAM OPPONEN
	f Completio	n					67.		65	.7%	* FUMBLE
PUNTS/AVERAG	ntercepted						53/47	10 7 1	57/4	13	T. Lawren
	unting Aver	age						3.2		1.9	C. Kirk
PUNT RETURN/	AVG.						22/10	0.6	18/	6.9	T. Bigsby
KICKOFF RETUR							16/23		13/2		P. Washin
INTERCEPTION F PENALTIES/YAR		VG.					13/14 68/5		10/1 88/3		E. Engram J. Agnew
FUMBLES/BALL	LOST						23/			/11	T. Campbe
TOUCHDOWNS								34		35	F. Oluokui
Rushi								15		11	C. Beatha
Passir Returi								17 2		22	A. Cisco C. Ridley
EXTRA POINTS/	ATTEMPTS						30/		33	/33	L. Fortner
TWO POINT CON	IVERSION/	ATT.					3	/4		1/2	TEAM
FIELD GOALS/AT							24/			/20	OPPONEN
AVG. TIME OF PO							31:			:41	* PUNTIN
* SCORE BY PER TEAM	HODS		Q1 55		90	<b>Q3</b> 81	Q.4 86		0T 0	PTS 312	L. Cooke
OPPONENTS			30		70 71	87	99		3	290	OPPONEN
SCORING		TD				K-PAT	FG			PTS	* PUNT R
B. McManus		TD 0	RU 0	<b>PA</b> 0	RT 0	30/30	24/28	2PT 0	<b>S</b> 0	102	J. Agnew
T. Etienne Jr.		10	9	1	0	0/0	0/0	2	0	64	P. Washin
C. Ridley		5	0	5	0	0/0	0/0	1	0	32	C. Kirk
T. Lawrence		4	4	0	0	0/0	0/0	0	0	24	T. Campbe
E. Engram C. Kirk		3	0 0	3 3	0 0	0/0 0/0	0/0 0/0	0 0	0 0	18 18	TEAM OPPONEN
T. Bigsby		2	2	0	Ö	0/0	0/0	0	0	18	
Z. Jones		2	0	2	0	0/0	0/0	0	0	12	* KICKOF J. Agnew
P. Washington		2	0	2	0	0/0	0/0	0	0	12	D. Johnso
F. Oluokun		1	0	0	1	0/0	0/0	0	0	6	P. Washin
B. Strange		1	0	1 0	0 1	0/0 0/0	0/0 0/0	0	0 0	6	D. Thomas
D. Williams TEAM		34	15	17	2	30/30	24/28	3	0	312	TEAM
OPPONENTS		35	11	22	2	33/33	24/28 15/20	Ĭ	ŏ	290	OPPONEN
2-Pt Conv: C. Rid	llev 1. T. Fti	enne l	r. 2. <b>TM</b>	3-4. <b>OF</b>	P 1-2						* FIELD G
	, .,			- ,							B. McMan

R 10, 2023						
* RUSHING	NO	YDS	AVG	1	.ONG	TD
T. Etienne Jr.	NO. 219	806	AVG 3.7		35t	9
T. Lawrence	59	259	4.4		26	4
D. Johnson	34	102	3.0		19	0
T. Bigsby	36	86	2.4		9	2
	8	35	4.4		18	0
C. Ridley	1		6.0			
C. Kirk	4	6			6 7	0
C. Beathard		5 -2	1.3			0
J. Agnew	4	- <u>Z</u>	-0.5		1	0
TEAM	365	1,297	3.6		35t	15 11
OPPONENTS	302	1,199	4.0		38	11
* RECEIVING	TAR	NO.	YDS	8.3 13.5	LONG	TD
E. Engram	TAR 103	84	<b>YDS</b> 701	8.3	34	3
C. Ridley	97	55	742	13.5	45	
C. Kirk	85	57	787	13.8	57	5 3
T. Etienne Jr.	56	44	383	8.7	56t	1
Z. Jones	47	23	215	9.3	24	2
	13	11		10.9	42	
L. Farrell			120			0
D. Johnson	12	10	140	14.0	42	0
J. Agnew	12	9	90	10.0	14	0
T. Jones	10	7	44	6.3	13	0
P. Washington	9	8	88	11.0	19t	2
B. Strange	7	4	34	8.5	17	1
T. Bigsby	4	1	6	6.0	6	Ö
J. Hastv	2	Ô	Ō	0.0	Ō	Ö
TEAM	457	313	3,350	10.7		17
OPPONENTS	457 479	328	3,621	10.7 11.0	57 76t	22
* INTERCEPTIONS	NO.	YDS	AVG	L	ONG.	TD
D. Williams	4	72	18.0		61t	1
A. Cisco	3	39	13.0		21	0
F. Oluokun	1	24	24.0		24t	1
R. Jenkins	1	24	24.0		24	0
A. Johnson	1	23	23.0		23	Ō
J. Allen	1	8	8.0		8	Ö
A. Wingard	1	Ō	0.0		Ō	ŏ
T. Campbell	i	Ö	0.0		0	0
TEAM	12	190	14.6		/31t:	2
OPPONENTS	13 11	190 100	9.1		61t 34	2 0
		100	7.1		34	U
* FUMBLES	FUM	LST	FF		REC	TD
T. Lawrence	8	4	0		3	0
C. Kirk	2	2	0		0	0
T. Bigsby	2 2	2	0		1	0
P. Washington	2	1	0		2	Ō
E. Engram	2	1	Ō		1	Ö
J. Agnew	ī	i	ŏ		Ö	0
	i	i	ő		Ö	
T. Campbell	Ó	Ó				0
F. Oluokun			1		1	0
C. Beathard	1	0	0		0	0
A. Cisco	1	0	1		0	0
C. Ridley	1	0	0		0	0
C. Ridley L. Fortner	2	0	0		0	0
C. Ridley L. Fortner TEAM	2	0	0 <b>2</b>		0 0 8	0 0 <b>0</b>
C. Ridley L. Fortner			0		0	0
C. Ridley L. Fortner TEAM OPPONENTS	2 <b>23</b> 17	0 12 11	0 <b>2</b> <b>0</b>	TD	0 0 <b>8</b> 1	0 0 <b>0</b>
C. Ridley L. Fortner TEAM OPPONENTS * PUNTING	2 <b>23</b> 17	0 12 11	0 <b>2</b> <b>0</b>	TB	0 0 <b>8</b> 1	0 0 0 0 LG B
C. Ridley L. Fortner TEAM OPPONENTS PUNTING L. Cooke	2 23 17 NO. 53	0 12 11 YDS AVG 2 497 471	0 2 0 NET 43.2	4	0 0 8 1	0 0 0 0 LG B 62 0
C. Ridley L. Fortner TEAM OPPONENTS PUNTING L. Cooke TEAM	2 23 17 NO. 53 53	0 12 11 YDS AVG 2 497 471	0 2 0 NET 43.2 43.2	4 <b>4</b>	0 0 8 1 IN 27 27	0 0 0 0 LG B 62 0
C. Ridley L. Fortner TEAM OPPONENTS PUNTING L. Cooke TEAM OPPONENTS	2 23 17 NO. 53	0 12 11 YDS AVG 2,497 47.1 2,497 47.1 2,664 46.7	0 2 0 NET 43.2 43.2 41.9	4 <b>4</b>	0 0 8 1 IN 27 27	0 0 0 0 LG B 62 0 62 0 73 0
C. Ridley L. Fortner TEAM OPPONENTS PUNTING L. Cooke TEAM	2 23 17 NO. 53 53 57	0 12 11 YDS AVG 2,497 47.1 2,497 47.1 2,664 46.7	0 2 0 NET 43.2 43.2 41.9	4 4 2 AVG	0 0 8 1 IN 27 27	0 0 0 0 LG B 62 0
C. Ridley L. Fortner TEAM OPPONENTS PUNTING L. Cooke TEAM OPPONENTS PUNT RETURNS	2 23 17 NO. 53 53	0 12 11 YDS AVG 2,497 47.1 2,497 47.1 2,664 46.7	0 2 0 NET 43.2 43.2	4 4 2 AVG	0 0 8 1 IN 27 27 27 20 LONG 48	0 0 0 0 LG B 52 0 62 0 73 0
C. Ridley L. Fortner TEAM OPPONENTS PUNTING L. Cooke TEAM OPPONENTS PUNT RETURNS J. Agnew	2 23 17 NO. 53 53 57	0 12 11 YDS AVG 2,497 47.1 2,497 47.1 2,664 46.7	0 2 0 NET 43.2 43.2 41.9	4 4 2 AVG 10.6	0 0 8 1 IN 27 27 27 20 LONG 48	0 0 0 0 0 LG B 62 0 62 0 73 0
C. Ridley L. Fortner TEAM OPPONENTS  PUNTING L. Cooke TEAM OPPONENTS  PUNT RETURNS J. Agnew P. Washington	2 23 17 NO. 53 53 57 RET 11 8	0 12 11 11 YDS AVG 2,497 47.1 2,497 47.1 2,664 46.7	0 2 0 NET 43.2 43.2 41.9 YDS 117 90	4 2 AVG 10.6 11.3	0 0 8 1 IN 27 27 27 20 LONG 48 26	0 0 0 0 1.G B 62 0 62 0 73 0
C. Ridley L. Fortner TEAM OPPONENTS  • PUNTING L. Cooke TEAM OPPONENTS  • PUNT RETURNS J. Agnew P. Washington C. Kirk	2 23 17 No. 53 53 57 RET 11 8	0 12 11 YDS AVG 2,497 47.1 2,497 47.1 2,664 46.7	0 2 0 NET 43.2 43.2 41.9 YDS 117 90 27	4 4 2 10.6 11.3 13.5	0 0 8 1 1 1 27 27 20 LONG 48 26 15	0 0 0 0 0 0 62 0 73 0 0 0 73 0
C. Ridley L. Fortner TEAM OPPONENTS PUNTING L. Cooke TEAM OPPONENTS PUNT RETURNS J. Agnew P. Washington C. Kirk T. Campbell	2 233 17 NO. 53 53 57 RET 11 8 2	0 12 11 YDS AVG 2,497 47.1 2,497 47.1 2,664 46.7 FC 8 4 3 0	0 2 0 NET 43.2 43.2 41.9 YDS 117 90 27 0	4 4 2 10.6 11.3 13.5 0.0	0 0 8 1 1 1N 27 27 20 LONG 48 26 15 0	0 0 0 0 0 1 62 0 62 73 0 0 0 0
C. Ridley L. Fortner TEAM OPPONENTS PUNTING L. Cooke TEAM OPPONENTS PUNT RETURNS J. Agnew P. Washington C. Kirk T. Campbell TEAM	2 23 17 No. 53 53 57 RET 11 8 2 1	0 12 11 YDS AVG 2,497 47.1 2,497 47.1 2,664 46.7 FC 8 4 3 0	0 2 0 NET 43.2 43.2 41.9 YDS 117 90 27 0	4 4 2 10.6 11.3 13.5 0.0	0 0 8 1 1 IN 27 27 20 LONG 48 26 15 0 48	0 0 0 0 0 1 62 0 62 73 0 0 0 0
C. Ridley L. Fortner TEAM OPPONENTS  • PUNTING L. Cooke TEAM OPPONENTS  • PUNT RETURNS J. Agnew P. Washington C. Kirk T. Campbell TEAM OPPONENTS	2 23 17 No. 53 53 57 RET 11 8 2 1 22 18	0 12 11 YDS AVG 2,497 47.1 2,497 47.1 2,664 46.7 FC 8 4 3 0 15 19	0 2 0 NET 43.2 43.2 41.9 YDS 117 90 27 0 234 125	AVG 10.6 11.3 13.5 0.0 10.6 6.9	0 0 8 1 1 IN 27 27 27 20 LONG 48 26 15 0 48 16	0 0 0 0 0 62 0 62 0 73 0 0 0 0 0
C. Ridley L. Fortner TEAM OPPONENTS PUNTING L. Cooke TEAM OPPONENTS PUNT RETURNS J. Agnew P. Washington C. Kirk T. Campbell TEAM	2 23 17 No. 53 53 57 RET 11 8 2 1 22 18	0 12 11 YDS AVG 2,497 47.1 2,497 47.1 2,664 46.7 FC 8 4 3 0 15 19	0 2 0 NET 43.2 43.2 41.9 YDS 117 90 27 0 234 125	AVG 10.6 11.3 13.5 0.0 10.6 6.9	0 0 8 1 1 IN 27 27 27 20 LONG 48 26 15 0 48 16	0 0 0 0 0 1 62 0 62 73 0 0 0 0
C. Ridley L. Fortner TEAM OPPONENTS PUNTING L. Cooke TEAM OPPONENTS J. Agnew P. Washington C. Kirk T. Campbell TEAM OPPONENTS KICKOFF RETURNS	2 23 17 NO. 53 53 57 RET 11 8 2 1 22 18 NO.	0 12 11 YDS AVG 2,497 47.1 2,664 46.7 FC 8 4 3 0 0 15 19	0 2 0 NET 43.2 43.2 41.9 YDS 117 90 27 0 234 125	AVG 10.6 11.3 13.5 0.0 10.6 6.9	0 0 8 1 IN 27 27 27 20 LONG 48 26 15 0 48 16	0 0 0 0 0 62 0 62 0 73 0 0 0 0 0
C. Ridley L. Fortner TEAM OPPONENTS  PUNTING L. Cooke TEAM OPPONENTS  PUNT RETURNS J. Agnew P. Washington C. Kirk T. Campbell TEAM OPPONENTS  KICKOFF RETURNS J. Agnew  KICKOFF RETURNS J. Agnew	2 23 17 No. 53 53 57 RET 11 8 2 1 22 18	0 12 11 YDS AVG 2,497 47.1 2,497 47.1 2,664 46.7 FC 8 4 3 0 15 19	0 2 0 NET 43.2 43.2 41.9 YDS 117 90 27 0 234 125	AVG 10.6 11.3 13.5 0.0 10.6 6.9	0 0 8 1 1 IN 27 27 20 LONG 48 26 15 0 48	0 0 0 0 0 0 0 0 62 0 73 0 0 0 0 0 0 0 0
C. Ridley L. Fortner TEAM OPPONENTS PUNTING L. Cooke TEAM OPPONENTS PONT RETURNS J. Agnew P. Washington C. Kirk T. Campbell TEAM OPPONENTS KICKOFF RETURNS J. Agnew OPPONENTS URANGE OF TEAM OPPONENTS LAgnew D. Johnson	2 23 17 No. 53 53 57 RET 11 8 2 1 2 1 22 18 No.	0 12 11 YDS AVG 2,497 47.1 2,497 47.1 2,664 46.7 FC 8 4 3 0 15 19 YDS 194 104	0 2 0 NET 43.2 43.2 41.9 YDS 117 90 27 0 234 125 AVG 27.7 117.3	AVG 10.6 11.3 13.5 0.0 10.6 6.9	0 0 8 1 IN 27 27 20 LONG 48 26 15 0 48 16	0 0 0 0 0 0 62 0 62 0 73 0 0 0 0 0 0 0 0 0 0 0 0 0 0 0 0 0
C. Ridley L. Fortner TEAM OPPONENTS PUNTING L. Cooke TEAM OPPONENTS PUNT RETURNS J. Agnew P. Washington C. Kirk T. Campbell TEAM OPPONENTS KICKOFF RETURNS J. Agnew D. Johnson P. Washington P. Washington	2 23 17 NO. 53 53 57 RET 11 8 2 1 22 18 NO. 7 6 6 2	0 12 11 YDS AVG 2,497 47.1 2,497 47.1 2,664 46.7 FC 8 4 3 0 15 19 194 104 51	0 2 0 NET 43.2 43.2 41.9 YDS 117 90 27 0 234 125 AVG 27.7 17.3 25.5	AVG 10.6 11.3 13.5 0.0 10.6 6.9	0 0 8 1 1 1N 27 27 20 LONG 48 26 15 0 48 16 ONG 53 22 23 33	0 0 0 0 0 0 0 0 0 0 0 0 0 0 0 0 0 0 0
C. Ridley L. Fortner TEAM OPPONENTS  PUNTING L. Cooke TEAM OPPONENTS  PUNT RETURNS J. Agnew P. Washington C. Kirk T. Campbell TEAM OPPONENTS  KICKOFF RETURNS J. Agnew D. Johnson P. Washington D. Johnson P. Washington D. Thomas	2 23 17 NO. 53 53 57 RET 11 22 18 NO. 7 6 2 2	0 12 11 YDS AVG 2,497 47.1 2,497 47.1 2,664 46.7 FC 8 4 3 0 15 19 YDS 194 104 51 21	0 2 0 NET 43.2 43.2 41.9 YDS 117 90 27 0 234 125 AVG 27.7 117.3 25.5 21.0	AVG 10.6 11.3 13.5 0.0	0 0 8 1 1 1 27 27 20 <b>LONG</b> 48 26 15 0 48 16 <b>ONG</b> 53 22 33 21	0 0 0 0 0 0 0 0 0 0 0 0 0 0 0 0 0 0 0
C. Ridley L. Fortner TEAM OPPONENTS PUNTING L. Cooke TEAM OPPONENTS J. Agnew P. Washington C. Kirk T. Campbell TEAM OPPONENTS KICKOFF RETURNS J. Agnew D. Johnson P. Washington D. Thomas TEAM	2 23 17 NO. 53 53 57 RET 11 22 18 NO. 7 6 2 2	0 12 11 YDS AVG 2,497 47.1 2,497 47.1 2,664 46.7 FC 8 4 3 0 15 19 YDS 194 104 51 21	0 2 0 NET 43.2 43.2 41.9 YDS 117 90 27 0 234 125 AVG 27.7 117.3 25.5 21.0	AVG 10.6 11.3 13.5 0.0	0 0 8 1 1 1 27 27 20 <b>LONG</b> 48 26 15 0 48 16 <b>ONG</b> 53 22 33 21	0 0 0 0 0 0 0 0 0 0 0 0 0 0 0 0 0 0 0
C. Ridley L. Fortner TEAM OPPONENTS PUNTING L. Cooke TEAM OPPONENTS PUNT RETURNS J. Agnew P. Washington C. Kirk T. Campbell TEAM OPPONENTS KICKOFF RETURNS J. Agnew D. Johnson D. Thomas TEAM OPPONENTS	2 23 17 NO. 53 57 RET 111 8 2 1 22 18 NO. 7 6 2 1 16 13	0 12 11 YDS AVG 2,497 47.1 2,497 47.1 2,664 46.7 FC 8 4 3 0 15 19 104 51 21 370 339	0 2 0 NET 43.2 43.2 41.9 YDS 117 90 27 0 234 125 AVG 227.7 17.3 25.5 21.0 23.1 26.1	AVG 10.6 11.3 13.5 0.0 10.6 6.9	0 0 8 1 IN 27 27 27 20 LONG 48 26 15 0 48 16 ONG 53 22 33 21 53 85t	0 0 0 0 0 0 0 0 0 0 0 0 0 0 0 0 0 0 0
C. Ridley L. Fortner TEAM OPPONENTS  PUNTING L. Cooke TEAM OPPONENTS  PUNTRETURNS J. Agnew P. Washington C. Kirk T. Campbell TEAM OPPONENTS  * KICKOFF RETURNS J. Agnew D. Johnson P. Washington D. Thomas TEAM OPPONENTS  * FIELD GOALS	2 23 17 NO. 53 57 RET 111 8 2 1 22 18 NO. 7 6 2 1 16 13	0 12 11 YDS AVG 2,497 47.1 2,497 47.1 2,664 46.7 FC 8 4 3 0 15 19 104 51 21 370 339	0 2 0 NET 43.2 43.2 41.9 YDS 117 90 27 0 234 125 AVG 227.7 17.3 25.5 21.0 23.1 26.1	AVG 10.6 11.3 0.0 10.6 6.9	0 0 8 1 1 IN 127 27 27 20 LONG 48 26 15 0 48 16 ONG 553 22 33 32 21 53 885t O-49	0 0 0 0 0 0 0 0 0 0 0 0 0 0 0 0 0 0 0
C. Ridley L. Fortner TEAM OPPONENTS  PUNTING L. Cooke TEAM OPPONENTS  PUNT RETURNS J. Agnew P. Washington C. Kirk T. Campbell TEAM OPPONENTS  KICKOFF RETURNS J. Agnew D. Johnson P. Washington D. Thomas TEAM OPPONENTS  FIELD GOALS B. McManus	2 23 17 NO. 53 57 RET 11 8 2 2 1 2 1 2 1 8 8 0 7 6 6 2 1 1 1 1 6 1 1 1 1 1 1 1 1 1 1 1 1	0 12 11 YPS AVG 2,497 47.1 2,497 47.1 2,664 46.7 FC 8 4 3 0 15 19 194 104 51 21 370 339 20-29	0 2 0 NET 43.2 41.9 YDS 1117 90 27 0 234 125 25.5 21.0 23.1 26.1 30.39 7/7	AVG 10.6 11.3 13.5 0.0 10.6 6.9	0 0 8 1 1 IN 127 27 27 27 20 LONG 48 26 15 0 48 16 .0NG 53 22 23 33 21 553 85t .0-49 0/12	0 0 0 0 0 0 0 0 0 0 0 0 0 0 0 0 0 0 0
C. Ridley L. Fortner TEAM OPPONENTS PUNTING L. Cooke TEAM OPPONENTS PUNT RETURNS J. Agnew P. Washington C. Kirk T. Campbell TEAM OPPONENTS KICKOFF RETURNS J. Agnew D. Johnson P. Washington D. Thomas TEAM OPPONENTS FIELD GOALS B. McManus TEAM B. McManus TEAM B. McManus TEAM TEAM TEAM TEAM TEAM TEAM TEAM TEAM	2 23 17 NO. 53 53 57 RET 11 8 2 1 22 18 NO. 7 6 6 2 1 1 1 1 1 1 1 1 1 1 1 1 1 1 1 1 1	0 12 11 YPS AVG 2,497 47.1 2,497 47.1 2,664 46.7 FC 8 4 3 0 15 19 194 104 51 21 370 339 20-29	0 2 0 NET 43.2 41.9 YDS 117 90 27 0 234 125 AVG 27.7 17.3 25.5 21.0 23.1 23.1 26.1	4 2 AVG 10.6 11.3 13.5 0.0 10.6 6.9 L	0 0 8 1 1 IN 27 27 27 20 LONG 48 26 15 0 48 16 ONG 553 22 331 53 885t O-49 0/12 0/12	0 0 0 0 0 0 0 0 0 0 0 0 0 0 0 0 0 0 0
C. Ridley L. Fortner TEAM OPPONENTS  PUNTING L. Cooke TEAM OPPONENTS  PUNT RETURNS J. Agnew P. Washington C. Kirk T. Campbell TEAM OPPONENTS  KICKOFF RETURNS J. Agnew D. Johnson P. Washington D. Thomas TEAM OPPONENTS  FIELD GOALS B. McManus	2 23 17 NO. 53 57 RET 11 8 2 2 1 2 1 2 1 8 8 0 7 6 6 2 1 1 1 1 6 1 1 1 1 1 1 1 1 1 1 1 1	0 12 11 YDS AVG 2,497 47.1 2,497 47.1 2,664 46.7 FC 8 4 3 0 15 19 104 51 21 370 339	0 2 0 NET 43.2 41.9 YDS 1117 90 27 0 234 125 25.5 21.0 23.1 26.1 30.39 7/7	4 2 AVG 10.6 11.3 13.5 0.0 10.6 6.9 L	0 0 8 1 1 IN 127 27 27 27 20 LONG 48 26 15 0 48 16 .0NG 53 22 23 33 21 553 85t .0-49 0/12	0 0 0 0 0 0 0 0 0 0 0 0 0 0 0 0 0 0 0
C. Ridley L. Fortner TEAM OPPONENTS PUNTING L. Cooke TEAM OPPONENTS PUNT RETURNS J. Agnew P. Washington C. Kirk T. Campbell TEAM OPPONENTS KICKOFF RETURNS J. Agnew D. Johnson P. Washington D. Thomas TEAM OPPONENTS FIELD GOALS B. McManus TEAM B. McManus TEAM B. McManus TEAM TEAM TEAM TEAM TEAM TEAM TEAM TEAM	2 23 17 NO. 53 53 57 RET 11 8 2 1 22 18 NO. 7 6 6 2 1 1 1 1 1 1 1 1 1 1 1 1 1 1 1 1 1	0 12 11 YPS AVG 2,497 47.1 2,497 47.1 2,664 46.7 FC 8 4 3 0 15 19 194 104 51 21 370 339 20-29	0 2 0 NET 43.2 41.9 YDS 117 90 27 0 234 125 AVG 27.7 17.3 25.5 21.0 23.1 23.1 26.1	4 2 AVG 10.6 11.3 13.5 0.0 10.6 6.9 L	0 0 8 1 1 IN 27 27 27 20 LONG 48 26 15 0 48 16 ONG 553 22 331 53 885t O-49 0/12 0/12	0 0 0 0 0 0 0 0 0 0 0 0 0 0 0 0 0 0 0

B. McManus: (456) (326, 496, 226) (48WR, 51B, 336) (566, 436, 386) (446) (486, 496, 516) (436) (506, 516, 386, 376) (376) (306, 256) (406, 486, 536, 55WR) (48WR, 406) (-) OPP- (386) (286, 266, 336) (286, 566) (51WR, 236, 356, 426) (226, 61WR) (396, 356) (50WR, 58CR) (57CR, 546, 466) (556)

SACKS: J. Allen 13.5, T. Walker 5.0, F. Oluokun 2.5, K. Chaisson 2.0, R. Robertson-Harris 1.5, D. Smoot 1.0, A. Johnson 1.0, A. Cisco 0.5, TM 27.0, OPP 33.0 FUM/LOST: T. Lawrence 8/4, T. Bigsby 2/2, C. Kirk 2/2, P. Washington 2/1, E. Engram 2/1, L. Fortner 2/0, J. Agnew 1/1, T. Campbell 1/1, C. Ridley 1/0, A. Cisco 1/0, C. Beathard 1/0, TM 23/12, OPP 17/11

, , ,		, ,	, , , , , ,	,		, . ,							
* PASSING	ATT	CMP	YDS	CMP%	YDS/ATT	TD	TD%	INT	INT%	LONG	SACK	LOST	RATING
T. Lawrence	449	299	3,261	66.6	7.3	17	3.8	10	2.2	57	31	190	91.2
C. Beathard	14	12	77	85.7	5.5	0	0.0	0	0.0	19	2	2	89.6
C. Kirk	2	1	-1	50.0	-0.5	0	0.0	0	0.0	0	0	0	56.3
L. Cooke	1	1	13	100.0	13.0	0	0.0	0	0.0	13	0	0	118.8
TEAM	466	313	3,350	67.2	7.2	17	3.6	10	2.1	57	33	192	91.2
OPPONENTS	499	328	3,621	65.7	7.3	22	4.4	13	2.6	76t	27	174	90.9

# **RAVENS STATS**

BALTIMORE RAV	/ENS / REGI	JLAR S	EASO	N WEEK	14 / TH	ROUGH	SUND	AY, DEC	EMBER 10, 2
WON 10, LOST 3								UGH (13 (	CAMES)
09/10	W 25-9			Houston	1		-11.4(15)		
09/17	W 27-24	4		at Cinci					0,136 6,015
09/24	L 19-22	(OT)		Indiana					0,038
10/01	W 28-3			at Cleve					7,919
10/08	L 10-1			at Pittsh					7,272
10/15	W 24-16 W 38-6	5			essee (Lor	idon)			1,011
10/22	W 38-6 W 31-24			Detroit					0,989
10/29 11/05	W 31-24 W 37-3	+		at Arizo Seattle	na				3,064 0,753
11/12	L 31-3;	3		Clevela	nd				0,424
11/16	W 34-20			Cincinna					0,997
11/26	W 20-10				hargers				0,240
12/10	W 37-3	(OT)		L.A. Rar				70	0,492
		20	23 TE <i>l</i>	M STATI	STICS		BAL	01	PP.
FIRST DOWNS							274		233
Rushing							114		71
Passing							133	1	131
Penalty							27		31
	wn-Made/Att					70/		70/	193
	wn Efficiency						.7%		.3%
	own-Made/At						/10		/22
	lown Efficiency						.0%		.4%
TOTAL NET YARDS							342		597
Avg. Per							2.5		4.4
Total Pla Avg. Per							332 5.8		852 4.3
NET YARDS RUSHI							142	1 3	4.3 <b>355</b>
Avg. Per							7.1		4.2
Total Ru							416		316
Avg. Per	Rush						4.9		4.3
NET YARDS PASSI	NG						300		24.2
Avg. Per						21	5.4		0.2
	Yards Lost					31/	172	49/3	386
Gross Ya	ırds					2,9	972		728
Attempts	s/Completions					385/2	257	487/2	293
Pct. of C	ompletion					66.	.8%	60.	.2%
Had Inte	rcepted						6		11
PUNTS/AVERAGE						51/4		64/4	0.8
Net Punt	ing Average					0./4	9.6	3	9.6 <b>2.5</b>
PUNT RETURN/AV	U.					26/1	4.8	25/1	
KICKOFF RETURN/ INTERCEPTION RE						9/1 11/1	7.3 E E	11/2 6/1	
PENALTIES/YARDS						80/7		81/6	
FUMBLES/BALL LO						20/	7/9		5/8
TOUCHDOWNS	,51					20	41		19
Rushing							22		4
Passing							17		13
Returns							. 2		. 2
EXTRA POINTS/AT						37		12/	
TWO POINT CONVE						24	2/2	28	2/6 /29
FIELD GOALS/ATTI	SESSION						:07		:53
* SCORE BY PERIO		Q1		Q2	Q3	Q/		OT	PTS
TEAM		93 25		107	75	80		6	361
OPPONENTS SCORING	TD	25	DA	62 DT	33 <b>K-PAT</b>	95 FG		3	218 PTS
J. Tucker	<b>TD</b> 0	RU 0	<b>PA</b> 0	RT 0	37/38	24/29	<b>2PT</b> 0	<b>S</b> 0	109
G. Edwards	10	10	0	0	0/0	0/0	1	0	62
M. Andrews	6	0	6	0	0/0	0/0	0	0	36
L. Jackson	5	5	0	0	0/0	0/0	0	0	30
Z. Flowers	4	1	3	0	0/0	0/0	1	0	26
N. Agholor	3	0	3	0	0/0	0/0	0	0	18
O. Beckham Jr.	3	0	3	0	0/0	0/0	0	0	18
J. Hill	3	3	0	0	0/0	0/0	0	0	18
K. Mitchell	2	2	0	0	0/0	0/0	0	0	12
R. Bateman	1	0	1	0	0/0	0/0	0	0	6
J. Dobbins	1	1 0	0	0	0/0	0/0	0 0	0	6
K. Hamilton	1	0	1	1 0	0/0 0/0	0/0 0/0	0	0 0	6
I. Likely T. Wallace	i	0	Ó	1	0/0	0/0	0	0	6
i. vvauace							U	U	

* RUSHING	NO	YDS	AVC	LONG	TD
	NO. 123	644	<b>AVG</b> 5.2	LONG 26	
L. Jackson					5
G. Edwards	147	605	4.1	42	10
K. Mitchell	38	323	8.5	60	2
J. Hill	66	290	4.4	27	3
Z. Flowers	8	56	7.0	37t	1
M. Gordon III	13	53	4.1	22	Ö
J. Dobbins	8	22	2.8	4t	1
R. Bateman	1	18	18.0	18	0
T. Huntley	6	16	2.7	8	0
D. Duvernay	4	15	3.8	8	0
M. Andrews	1	0	0.0	0	Õ
K. Drake	1	0	0.0	0	0
TEAM	416	2.042	4.9	60	22
ODDONENTO	316	2,042 1,355	4.3	63	
OPPONENTS	310	1,555	4.3	00	4
* RECEIVING	TAD	NO	VDC	AV(0 1.0	ING TD
	<b>TAR</b> 90	NO.	YDS 673	AVG LC 10.5	
Z. Flowers		64			52 3
M. Andrews	61	45	544	12.1	88 6
	57		505		
O. Beckham Jr.		31			
R. Bateman	40	24	260	10.8	29 1
	33	25	314	12.6	37t 3
N. Agholor					
I. Likely	25	18	212	11.8 5	i4t 1
J. Hill	20	17	85	5.0 2	24 0
	11		130		
G. Edwards		10			
K. Mitchell	9	7	78	11.1	32 0
D. Duvernay	9	4	18	4.5	0 0
P. Ricard	5	4	48		28 0
M. Gordon III	3	3	46	15.3 2	23 0
	3	2	31		
K. Drake					
J. Dobbins	3	2	15	7.5 1	0 0
C. Kolar	2	1	13		3 0
			0.000	10.0	
TEAM	371	257	2,972	11.6	30 17
OPPONENTS	371 461	293	2,972 2,728	11.6 E	50 13
OFFORENTS		_,,		, . · · · · · · · · · · · · · · · · · ·	
* INTERCEPTIONS	NO.	vns	AVG 16.2	LONG	TD
		YDS 97	1/ 2	LONG	
G. Stone	6		16.2	36	0
B. Stephens	2	56	28.0	52	0
K. Hamilton	2	18	9.0	18t	Ī
A. Maulet	1	0	0.0	0	0
TEAM	11			E2	1
		19/1	15.5		
	1	171	15.5	52 24+	1
OPPONENTS	6	71	15.5 11.8	34t	i
OPPONENTS	6	71	11.8	34t	1
OPPONENTS * FUMBLES	6 FUM	71 LST	11.8 FF	34t REC	1 TD
OPPONENTS	6 FUM 11	71 LST	11.8 FF 0	REC 4	1 TD 0
OPPONENTS  * FUMBLES L. Jackson	6 FUM 11	71 LST	11.8 FF 0	REC 4	1 TD 0
• FUMBLES L. Jackson O. Beckham Jr.	FUM 11 1	71 LST 6 1	11.8 FF 0 0	34t REC 4 0	1 TD 0 0
OPPONENTS  * FUMBLES L. Jackson	FUM 11 1 1	71 LST 6 1 1	11.8 FF 0 0 0	34t REC 4 0 0	1 TD 0 0
• FUMBLES L. Jackson O. Beckham Jr. J. Hill	FUM 11 1	71 LST 6 1 1	11.8 FF 0 0	34t REC 4 0	1 TD 0 0
• FUMBLES L. Jackson O. Beckham Jr. J. Hill K. Drake	FUM 11 1 1 1	71 LST 6 1 1	11.8 FF 0 0 0	34t  REC 4 0 0 0	1 TD 0 0 0
• FUMBLES L Jackson O. Beckham Jr. J. Hill K. Drake J. Simpson	FUM 11 1 1 1 0	71 LST 6 1 1 1 0	11.8 FF 0 0 0 0	34t  REC 4 0 0 1	1 0 0 0 0
• FUMBLES L. Jackson O. Beckham Jr. J. Hill K. Drake	FUM 11 1 1 1	71 LST 6 1 1 0 0	11.8 FF 0 0 0 0 0	34t  REC 4 0 0 1 0 1	1 TD 0 0 0
• FUMBLES L. Jackson O. Beckham Jr. J. Hill K. Drake J. Simpson N. Agholor	FUM 11 1 1 1 0	71 LST 6 1 1 0 0	11.8 FF 0 0 0 0 0	34t  REC 4 0 0 1 0 1	1 0 0 0 0
OPPONENTS  • FUMBLES L. Jackson O. Beckham Jr. J. Hill K. Drake J. Simpson N. Agholor S. Mustipher	FUM 11 1 1 1 0 1	71 LST 6 1 1 0 0 0	11.8 FF 0 0 0 0 0 0	34t  REC 4 0 0 1 0 0 0 0 0 0 0 0 0 0 0 0 0 0 0 0	1 0 0 0 0 0 0
OPPONENTS  • FUMBLES L. Jackson O. Beckham Jr. J. Hill K. Drake J. Simpson N. Agholor S. Mustipher K. Zeitler	FUM 11 1 1 1 0 1 1	71 LST 6 1 1 1 0 0 0	11.8 FF 0 0 0 0 0 0 0	34t  REC 4 0 0 1 0 1 1 1	1 0 0 0 0 0 0
OPPONENTS  • FUMBLES L. Jackson O. Beckham Jr. J. Hill K. Drake J. Simpson N. Agholor S. Mustipher K. Zeitler	FUM 11 1 1 1 0 1	71 LST 6 1 1 0 0 0	11.8 FF 0 0 0 0 0 0	34t  REC 4 0 0 1 0 0 0 0 0 0 0 0 0 0 0 0 0 0 0 0	1 0 0 0 0 0 0
OPPONENTS  • FUMBLES L. Jackson O. Beckham Jr. J. Hill K. Drake J. Simpson N. Agholor S. Mustipher K. Zeitler K. Zeitler K. Seymour	FUM 11 1 1 1 0 1 1 0 1	71 LST 6 1 1 1 0 0 0 0	11.8 FF 0 0 0 0 0 0 0	34t  REC 4 0 0 1 0 1 0 1 0 0 1	1 TD 0 0 0 0 0 0 0 0 0
OPPONENTS  • FUMBLES L. Jackson O. Beckham Jr. J. Hill K. Drake J. Simpson N. Agholor S. Mustipher K. Zeitler K. Seymour T. Linderbaum	FUM 11 1 1 1 0 1 1 0 1	71 LST 6 1 1 1 0 0 0 0	11.8 FF 0 0 0 0 0 0 0 0 0 0 0 0 0 0 0 0 0 0	34t  REC 4 0 0 1 0 1 0 0 1 0 0	1 TD 0 0 0 0 0 0 0 0 0 0 0 0 0 0 0 0 0 0
OPPONENTS  • FUMBLES  L. Jackson  O. Beckham Jr.  J. Hill  K. Drake  J. Simpson  N. Agholor  S. Mustipher  K. Zeitler  K. Zeitler  K. Seymour  T. Linderbaum  M. Andrews	FUM 11 1 1 1 0 1 1 0 1 1 1	71 LST 6 1 1 1 0 0 0 0 0	11.8 FF 0 0 0 0 0 0 0	34t  REC 4 0 0 1 0 1 0 1 0 1 1 0 1	1 TD 0 0 0 0 0 0 0 0 0 0 0 0 0 0 0 0 0 0
OPPONENTS  • FUMBLES  L. Jackson  O. Beckham Jr.  J. Hill  K. Drake  J. Simpson  N. Agholor  S. Mustipher  K. Zeitler  K. Zeitler  K. Seymour  T. Linderbaum  M. Andrews	FUM 11 1 1 1 0 1 1 0 1	71 LST 6 1 1 1 0 0 0 0	11.8 FF 0 0 0 0 0 0 0 0 0 0 0 0 0 0 0 0 0 0	34t  REC 4 0 0 1 0 1 0 0 1 0 0	1 TD 0 0 0 0 0 0 0 0 0 0 0 0 0 0 0 0 0 0
OPPONENTS  • FUMBLES L. Jackson O. Beckham Jr. J. Hill K. Drake J. Simpson N. Agholor S. Mustipher K. Zeitler K. Seymour T. Linderbaum M. Andrews G. Edwards	FUM 11 1 1 1 1 0 1 1 1 1 1 1 1 1 1 1 1 1 1	71 LST 6 1 1 0 0 0 0 0 0	11.8 FF 0 0 0 0 0 0 0 0	REC 4 0 0 0 0 1 1 0 0 0 0 1 1 1 1 1 1 1 1 1	1 TD 0 0 0 0 0 0 0 0 0 0 0 0 0 0 0 0 0 0
OPPONENTS  • FUMBLES  L. Jackson  O. Beckham Jr.  J. Hill  K. Drake  J. Simpson  N. Agholor  S. Mustipher  K. Zeitler  K. Seymour  T. Linderbaum  M. Andrews  G. Edwards  TEAM	FUM 11 1 1 1 1 0 1 1 1 1 1 20	71 6 1 1 1 0 0 0 0 0 0	11.8 FF 0 0 0 0 0 0 0 0	34t  REC 4 0 0 1 0 1 0 1 1 0 1 1 1 1 8	1 TD 0 0 0 0 0 0 0 0 0 0 0 0 0 0 0 0 0 0
OPPONENTS  • FUMBLES L. Jackson O. Beckham Jr. J. Hill K. Drake J. Simpson N. Agholor S. Mustipher K. Zeitler K. Seymour T. Linderbaum M. Andrews G. Edwards	FUM 11 1 1 1 1 0 1 1 1 1 1 1 1 1 1 1 1 1 1	71 LST 6 1 1 0 0 0 0 0 0	11.8 FF 0 0 0 0 0 0 0 0	REC 4 0 0 0 0 1 1 0 0 0 0 1 1 1 1 1 1 1 1 1	1 TD 0 0 0 0 0 0 0 0 0 0 0 0 0 0 0 0 0 0
OPPONENTS  • FUMBLES L. Jackson O. Beckham Jr. J. Hill K. Drake J. Simpson N. Agholor S. Mustipher K. Zeitler K. Zeitler K. Seymour T. Linderbaum M. Andrews G. Edwards TEAM OPPONENTS	FUM 11 1 1 1 0 1 1 1 1 1 1 20 16	71 6 1 1 1 0 0 0 0 0 0 0 0 0	11.8 FF 0 0 0 0 0 0 0 0 0 0 0 0	34t  REC 4 0 0 0 1 0 1 0 1 1 0 1 1 8 3	1 TD 0 0 0 0 0 0 0 0 0 0 0 0 0 0 0 0 0 0
OPPONENTS  • FUMBLES L. Jackson O. Beckham Jr. J. Hill K. Drake J. Simpson N. Agholor S. Mustipher K. Zeitler K. Seymour T. Linderbaum M. Andrews G. Edwards TEAM OPPONENTS • PUNTING	FUM 11 1 1 1 0 1 1 1 1 1 1 20 16	71 6 1 1 1 0 0 0 0 0 0 0 0 0	11.8 FF 0 0 0 0 0 0 0 0 0 0 0 0	34t  REC 4 0 0 0 1 0 1 0 1 1 0 1 1 8 3	1 TD 0 0 0 0 0 0 0 0 0 0 0 0 0 0 0 0 0 0
OPPONENTS  • FUMBLES L. Jackson O. Beckham Jr. J. Hill K. Drake J. Simpson N. Agholor S. Mustipher K. Zeitler K. Zeitler K. Seymour T. Linderbaum M. Andrews G. Edwards TEAM OPPONENTS	FUM 11 1 1 1 1 1 1 1 1 1 1 1 1 1 1 1 1 1	71  LST 6 1 1 1 0 0 0 0 0 0 0 0 9 8  YDS AVG 2.451 48.1	11.8  FF 0 0 0 0 0 0 0 0 0 0 0 NET 39.6	34t  REC 4 0 0 0 1 1 0 0 1 1 0 1 1 8 3 TB IN 4 23	1 TD 0 0 0 0 0 0 0 0 0 0 0 0 0 0 0 0 0 0
OPPONENTS  • FUMBLES L. Jackson O. Beckham Jr. J. Hill K. Drake J. Simpson N. Agholor S. Mustipher K. Zeitler K. Seymour T. Linderbaum M. Andrews G. Edwards TEAM OPPONENTS • PUNTING J. Stout	FUM 11 1 1 1 1 1 1 1 1 1 1 1 1 1 1 1 1 1	71  LST 6 1 1 1 0 0 0 0 0 0 0 0 9 8  YDS AVG 2.451 48.1	11.8  FF 0 0 0 0 0 0 0 0 0 0 0 NET 39.6	34t  REC 4 0 0 0 1 1 0 0 1 1 0 1 1 8 3 TB IN 4 23	1 TD 0 0 0 0 0 0 0 0 0 0 0 0 0 0 0 0 0 0
OPPONENTS  • FUMBLES L. Jackson O. Beckham Jr. J. Hill K. Drake J. Simpson N. Agholor S. Mustipher K. Zeitler K. Seymour T. Linderbaum M. Andrews G. Edwards TEAM OPPONENTS  • PUNTING J. Stout	FUM 11 1 0 1 1 1 1 1 0 1 1 1 1 0 1 1 1 1 1	71  LST 6 1 1 1 0 0 0 0 0 0 0 0 0 2 451 48.1	11.8  FF  0 0 0 0 0 0 0 0 0 0 0 0 0 0 0 0 0	34t  REC 4 0 0 0 1 1 0 0 1 1 1 8 3 TB IN 4 23	1 TD 0 0 0 0 0 0 0 0 0 0 0 0 0 0 0 0 0 0 0
OPPONENTS  • FUMBLES L. Jackson O. Beckham Jr. J. Hill K. Drake J. Simpson N. Agholor S. Mustipher K. Zeitler K. Seymour T. Linderbaum M. Andrews G. Edwards TEAM OPPONENTS • PUNTING J. Stout	FUM 11 1 1 1 1 1 1 1 1 1 1 1 1 1 1 1 1 1	71  LST 6 1 1 1 0 0 0 0 0 0 0 0 9 8  YDS AVG 2.451 48.1	11.8  FF 0 0 0 0 0 0 0 0 0 0 0 NET 39.6	34t  REC 4 0 0 0 1 1 0 0 1 1 0 1 1 8 3 TB IN 4 23	1 TD 0 0 0 0 0 0 0 0 0 0 0 0 0 0 0 0 0 0
OPPONENTS  FUMBLES L. Jackson O. Beckham Jr. J. Hill K. Drake J. Simpson N. Agholor S. Mustipher K. Zeitler K. Seymour T. Linderbaum M. Andrews G. Edwards TEAM OPPONENTS  PUNTING J. Stout TEAM OPPONENTS	FUM 11 1 0 1 1 1 1 1 0 1 1 1 1 1 0 1 1 1 1	71 LST 6 1 1 1 0 0 0 0 0 0 0 0 0 0 2 451 48.1 2,4998 46.8	11.8  FF  0 0 0 0 0 0 0 0 0 0 0 0 0 0 0 0 0	34t  REC 4 0 0 0 1 1 0 0 1 1 1 8 3 TB IN 4 23 4 23 4 16	1 TD 0 0 0 0 0 0 0 0 0 0 0 0 0 0 0 0 0 0
OPPONENTS  • FUMBLES L. Jackson O. Beckham Jr. J. Hill K. Drake J. Simpson N. Agholor S. Mustipher K. Zeitler K. Seymour T. Linderbaum M. Andrews G. Edwards TEAM OPPONENTS • PUNTING J. Stout TEAM OPPONENTS	FUM 11 1 0 1 1 1 1 1 0 1 1 1 1 1 0 1 1 1 1	71  LST 6 1 1 1 0 0 0 0 0 0 0 0 0 0 0 2,451 48.1 2,451 48.1 2,978 46.8	11.8 FF 0 0 0 0 0 0 0 0 0 0 0 NET 39.6 39.6 39.6	34t  REC 4 0 0 0 1 1 0 0 1 1 1 8 3 TB IN 4 23 4 23 4 16	1 TD 0 0 0 0 0 0 0 0 0 0 0 0 0 0 0 0 0 0
OPPONENTS  • FUMBLES L. Jackson O. Beckham Jr. J. Hill K. Drake J. Simpson N. Agholor S. Mustipher K. Zeitler K. Seymour T. Linderbaum M. Andrews G. Edwards TEAM OPPONENTS • PUNTING J. Stout TEAM OPPONENTS	6 FUM 11 1 1 1 1 1 1 1 1 1 1 1 20 16 NO. 51 64 REET 23	71 LST 6 1 1 1 0 0 0 0 0 0 0 0 0 0 2 451 48.1 2,4998 46.8	11.8  FF  0 0 0 0 0 0 0 0 0 0 0 0 0 0 0 0 0	34t  REC 4 0 0 0 1 1 0 0 1 1 1 8 3 TB IN 4 23 4 16  AVG 12.6	1 TD 0 0 0 0 0 0 0 0 0 0 0 0 0 0 0 0 0 0 0
OPPONENTS  FUMBLES L. Jackson O. Beckham Jr. J. Hill K. Drake J. Simpson N. Agholor S. Mustipher K. Zeitler K. Seymour T. Linderbaum M. Andrews G. Edwards TEAM OPPONENTS  PUNTING J. Stout TEAM OPPONENTS  PUNT RETURNS D. Duvernay	6 FUM 11 1 1 1 1 1 1 1 1 1 1 1 20 16 NO. 51 64 REET 23	71 LST 6 1 1 1 0 0 0 0 0 0 0 0 0 0 0 0 0 2,451 48.1 2,998 46.8 FC 20	11.8  FF  0 0 0 0 0 0 0 0 0 0 0 0 0 0 0 0 0	34t  REC 4 0 0 0 1 1 0 0 1 1 1 8 3 TB IN 4 23 4 16  AVG 12.6	1 TD 0 0 0 0 0 0 0 0 0 0 0 0 0 0 0 0 0 0 0
OPPONENTS  • FUMBLES L. Jackson O. Beckham Jr. J. Hill K. Drake J. Simpson N. Agholor S. Mustipher K. Zeitler K. Seymour T. Linderbaum M. Andrews G. Edwards TEAM OPPONENTS • PUNTING J. Stout TEAM OPPONENTS • PUNT RETURNS D. Duvernay T. Wallace	FUM 11 1 1 1 0 1 1 1 1 1 0 1 1 1 1 0 1 1 6 NO. 51 51 64 RET 23 3	71 LST 6 1 1 1 0 0 0 0 0 0 0 0 0 0 0 0 0 0 0 0	11.8 FF 0 0 0 0 0 0 0 0 0 0 0 0 0 0 0 0 0 0	34t  REC 4 0 0 0 1 1 0 0 1 1 1 8 3 TB IN 4 23 4 23 4 16  AVG 12.6 7 31.7	1 TD 0 0 0 0 0 0 0 0 0 0 0 0 0 0 0 0 0 0 0
OPPONENTS  • FUMBLES L. Jackson O. Beckham Jr. J. Hill K. Drake J. Simpson N. Agholor S. Mustipher K. Zeitler K. Zeitler K. Seymour T. Linderbaum M. Andrews G. Edwards TEAM OPPONENTS  • PUNTING J. Stout TEAM OPPONENTS  • PUNT RETURNS D. Duvernay T. Wallace TEAM	6 FUM 11 1 1 1 1 1 1 1 1 1 1 1 1 1 1 1 1 1	71 LST 6 1 1 1 0 0 0 0 0 0 0 0 0 0 9 8 YDS AVG 2,451 48.1 2,4998 46.8 FC 20 1 21	11.8  FF  0 0 0 0 0 0 0 0 0 0 0 0 0 0 0 0 0	34t  REC 4 4 0 0 0 1 1 0 0 1 1 1 1 8 3 TB IN 4 23 4 16 AVG 12.6 7 11.8 7 11.8	1 TD 0 0 0 0 0 0 0 0 0 0 0 0 0 0 0 0 0 0 0
OPPONENTS  • FUMBLES L. Jackson O. Beckham Jr. J. Hill K. Drake J. Simpson N. Agholor S. Mustipher K. Zeitler K. Zeitler K. Seymour T. Linderbaum M. Andrews G. Edwards TEAM OPPONENTS  • PUNTING J. Stout TEAM OPPONENTS  • PUNT RETURNS D. Duvernay T. Wallace TEAM	6 FUM 11 1 1 1 1 1 1 1 1 1 1 1 1 1 1 1 1 1	71 LST 6 1 1 1 0 0 0 0 0 0 0 0 0 0 0 0 0 0 0 0	11.8 FF 0 0 0 0 0 0 0 0 0 0 0 0 0 0 0 0 0 0	34t  REC 4 4 0 0 0 1 1 0 0 1 1 1 1 8 3 TB IN 4 23 4 16 AVG 12.6 7 11.8 7 11.8	1 TD 0 0 0 0 0 0 0 0 0 0 0 0 0 0 0 0 0 0 0
OPPONENTS  • FUMBLES L. Jackson O. Beckham Jr. J. Hill K. Drake J. Simpson N. Agholor S. Mustipher K. Zeitler K. Seymour T. Linderbaum M. Andrews G. Edwards TEAM OPPONENTS  • PUNTING J. Stout TEAM OPPONENTS  • PUNT RETURNS D. Duvernay T. Wallace TEAM OPPONENTS	FUM 11 1 1 1 1 1 1 1 1 1 1 1 1 1 1 1 1 1	71  LST 6 1 1 1 0 0 0 0 0 0 0 0 0 0 0 9 8  YDS AVG 2,451 48.1 2,998 46.8  FC 20 1 14	11.8  FF  0 0 0 0 0 0 0 0 0 0 0 0 0 0 0 0 0	34t  REC 4 4 0 0 0 1 1 0 0 1 1 1 8 3 TB IN 4 23 4 16 AVG 12.6 31.7 7 114.8 114.8 12.5	1 TD 0 0 0 0 0 0 0 0 0 0 0 0 0 0 0 0 0 0 0
OPPONENTS  • FUMBLES L. Jackson O. Beckham Jr. J. Hill K. Drake J. Simpson N. Agholor S. Mustipher K. Zeitler K. Seymour T. Linderbaum M. Andrews G. Edwards TEAM OPPONENTS  • PUNTING J. Stout TEAM OPPONENTS  • PUNT RETURNS D. Duvernay T. Wallace TEAM OPPONENTS	FUM 11 1 1 1 1 1 1 1 1 1 1 1 1 1 1 1 1 1	71  LST 6 1 1 1 0 0 0 0 0 0 0 0 0 0 0 9 8  YDS AVG 2,451 48.1 2,998 46.8  FC 20 1 14	11.8  FF  0 0 0 0 0 0 0 0 0 0 0 0 0 0 0 0 0	34t  REC 4 4 0 0 0 1 1 0 0 1 1 1 8 3 TB IN 4 23 4 16 AVG 12.6 31.7 7 114.8 114.8 12.5	1 TD 0 0 0 0 0 0 0 0 0 0 0 0 0 0 0 0 0 0 0
OPPONENTS  FUMBLES L. Jackson O. Beckham Jr. J. Hill K. Drake J. Simpson N. Agholor S. Mustipher K. Zeitler K. Seymour T. Linderbaum M. Andrews G. Edwards TEAM OPPONENTS  PUNTING J. Stout TEAM OPPONENTS  PUNT RETURNS D. Duvernay T. Wallace TEAM OPPONENTS  KICKOFF RETURNS	FUM 11 1 1 1 1 1 1 1 1 1 1 1 1 1 1 1 1 1	71  LST 6 1 1 1 0 0 0 0 0 0 0 0 0 0 0 9 8  YDS AVG 2,451 48.1 2,998 46.8  FC 20 1 14	11.8  FF  0 0 0 0 0 0 0 0 0 0 0 0 0 0 0 0 0	34t  REC 4 4 0 0 0 1 1 0 0 1 1 1 8 3 TB IN 4 23 4 16 AVG 12.6 31.7 7 114.8 114.8 12.5	1 TD 0 0 0 0 0 0 0 0 0 0 0 0 0 0 0 0 0 0 0
OPPONENTS  FUMBLES L. Jackson O. Beckham Jr. J. Hill K. Drake J. Simpson N. Agholor S. Mustipher K. Zeitler K. Zeitler K. Seymour T. Linderbaum M. Andrews G. Edwards TEAM OPPONENTS  PUNTING J. Stout TEAM OPPONENTS  PUNT RETURNS D. Duvernay T. Waltace TEAM OPPONENTS  KICKOFF RETURNS D. Duvernay D. Duvernay D. Duvernay	6 FUM 11 1 1 1 1 1 1 1 1 1 1 1 1 1 1 1 1 1	71 LST 6 1 1 1 0 0 0 0 0 0 0 0 0 0 0 0 0 0 0 0	11.8  FF  0 0 0 0 0 0 0 0 0 0 0 0 0 0 0 0 0	34t  REC 4 4 0 0 0 1 1 0 0 1 1 1 8 3 TB IN 4 23 4 16  AVG LOG 12.6 7 11.5 8 12.5 8	1 TD 0 0 0 0 0 0 0 0 0 0 0 0 0 0 0 0 0 0 0
OPPONENTS  • FUMBLES L. Jackson O. Beckham Jr. J. Hill K. Drake J. Simpson N. Agholor S. Mustipher K. Zeitler K. Seymour T. Linderbaum M. Andrews G. Edwards TEAM OPPONENTS  • PUNTING J. Stout TEAM OPPONENTS  • PUNT RETURNS D. Duvernay T. Wallace TEAM OPPONENTS  • KICKOFF RETURNS D. Duvernay TEAM OPPONENTS	6 FUM 11 1 1 1 1 1 1 1 1 1 1 1 1 1 1 1 1 1	71 LST 6 1 1 1 0 0 0 0 0 0 0 0 0 0 0 0 0 0 0 0	11.8  FF  0 0 0 0 0 0 0 0 0 0 0 0 0 0 0 0 0	34t  REC 4 0 0 0 1 1 0 0 1 1 1 8 3 TB IN 4 23 4 23 4 216 AVG 112.5 31.7 7 14.8 12.5 LONG 28 28	1 TD 0 0 0 0 0 0 0 0 0 0 0 0 0 0 0 0 0 0 0
OPPONENTS  FUMBLES L. Jackson O. Beckham Jr. J. Hill K. Drake J. Simpson N. Agholor S. Mustipher K. Zeitler K. Seymour T. Linderbaum M. Andrews G. Edwards TEAM OPPONENTS  PUNTING J. Stout TEAM OPPONENTS  PUNT RETURNS D. Duvernay T. Wallace TEAM OPPONENTS  KICKOFF RETURNS D. Duvernay TEAM OPPONENTS	6 FUM 11 1 1 1 1 1 1 1 1 1 1 1 1 1 1 1 1 1	71 LST 6 1 1 1 0 0 0 0 0 0 0 0 0 0 0 0 0 0 0 0	11.8  FF  0 0 0 0 0 0 0 0 0 0 0 0 0 0 0 0 0	34t  REC 4 0 0 0 1 1 0 0 1 1 1 8 3 TB IN 4 23 4 23 4 216 AVG 112.5 31.7 7 14.8 12.5 LONG 28 28	1 TD 0 0 0 0 0 0 0 0 0 0 0 0 0 0 0 0 0 0 0
OPPONENTS  • FUMBLES L. Jackson O. Beckham Jr. J. Hill K. Drake J. Simpson N. Agholor S. Mustipher K. Zeitler K. Seymour T. Linderbaum M. Andrews G. Edwards TEAM OPPONENTS  • PUNTING J. Stout TEAM OPPONENTS  • PUNT RETURNS D. Duvernay T. Wallace TEAM OPPONENTS  • KICKOFF RETURNS D. Duvernay TEAM OPPONENTS	6 FUM 11 1 1 1 1 1 1 1 1 1 1 1 1 1 1 1 1 1	71 LST 6 1 1 1 0 0 0 0 0 0 0 0 0 0 0 0 0 0 0 0	11.8  FF  0 0 0 0 0 0 0 0 0 0 0 0 0 0 0 0 0	34t  REC 4 4 0 0 0 1 1 0 0 1 1 1 8 3 TB IN 4 23 4 23 4 16  AVG 12.6 7 14.8 12.5 LONG 28 28 33	1 TD 0 0 0 0 0 0 0 0 0 0 0 0 0 0 0 0 0 0 0
OPPONENTS  • FUMBLES L. Jackson O. Beckham Jr. J. Hill K. Drake J. Simpson N. Agholor S. Mustipher K. Zeitler K. Seymour T. Linderbaum M. Andrews G. Edwards TEAM OPPONENTS  • PUNTING J. Stout TEAM OPPONENTS  • PUNT RETURNS D. Duvernay T. Wallace TEAM OPPONENTS  • KICKOFF RETURNS D. Duvernay TEAM OPPONENTS	6 FUM 11 1 1 1 1 1 1 1 1 1 1 1 1 1 1 1 1 1	71 LST 6 1 1 1 0 0 0 0 0 0 0 0 0 0 0 0 0 0 0 0	11.8  FF  0 0 0 0 0 0 0 0 0 0 0 0 0 0 0 0 0	34t  REC 4 4 0 0 0 1 1 0 0 1 1 1 8 3 TB IN 4 23 4 23 4 16  AVG 12.6 7 14.8 12.5 LONG 28 28 33	1 TD 0 0 0 0 0 0 0 0 0 0 0 0 0 0 0 0 0 0 0
OPPONENTS  • FUMBLES L. Jackson O. Beckham Jr. J. Hill K. Drake J. Simpson N. Agholor S. Mustipher K. Zeitler K. Seymour T. Linderbaum M. Andrews G. Edwards TEAM OPPONENTS • PUNTING J. Stout TEAM OPPONENTS  • PUNT RETURNS D. DUVERNAY TEAM OPPONENTS  • KICKOFF RETURNS D. DUVERNAY TEAM OPPONENTS  • KICKOFF RETURNS D. DUVERNAY TEAM OPPONENTS  • KICKOFF RETURNS D. DUVERNAY TEAM OPPONENTS  • FIELD GOALS	6 FUM 11 1 1 1 1 1 1 1 1 1 1 1 1 1 1 1 1 1	71 LST 6 1 1 1 0 0 0 0 0 0 0 0 0 0 0 0 0 0 0 0	11.8  FF  0 0 0 0 0 0 0 0 0 0 0 0 0 0 0 0 0	34t  REC 4 4 0 0 0 1 1 0 0 1 1 1 8 3 TB IN 4 23 4 23 4 16  AVG 12.6 7 14.8 12.5 LONG 28 28 33	1 TD 0 0 0 0 0 0 0 0 0 0 0 0 0 0 0 0 0 0 0
OPPONENTS  • FUMBLES L. Jackson O. Beckham Jr. J. Hill K. Drake J. Simpson N. Agholor S. Mustipher K. Zeitler K. Seymour T. Linderbaum M. Andrews G. Edwards TEAM OPPONENTS • PUNTING J. Stout TEAM OPPONENTS • PUNT RETURNS D. Duvernay T. Wallace TEAM OPPONENTS • KICKOFF RETURNS D. Duvernay TEAM OPPONENTS • KICKOFF RETURNS D. Duvernay TEAM OPPONENTS • FIELD GOALS J. Tucker	6 FUM 11 1 1 1 1 1 1 1 1 1 1 1 1 1 1 1 1 1	71 LST 6 1 1 1 0 0 0 0 0 0 0 0 0 0 0 0 0 0 0 0	11.8  FF  0 0 0 0 0 0 0 0 0 0 0 0 0 0 0 0 0	34t  REC 4 4 0 0 0 1 1 0 0 1 1 1 8 3 TB IN 4 23 4 23 4 16 AVG 112.5 31.7 7 14.8 7 12.5 28 33 40-49 9/1/10	1 TD 0 0 0 0 0 0 0 0 0 0 0 0 0 0 0 0 0 0 0
OPPONENTS  • FUMBLES L. Jackson O. Beckham Jr. J. Hill K. Drake J. Simpson N. Agholor S. Mustipher K. Zeitler K. Seymour T. Linderbaum M. Andrews G. Edwards TEAM OPPONENTS • PUNTING J. Stout TEAM OPPONENTS • PUNT RETURNS D. Duvernay T. Wallace TEAM OPPONENTS • KICKOFF RETURNS D. Duvernay TEAM OPPONENTS • FIELD GOALS J. TUCKET	6 FUM 11 1 1 1 1 1 0 1 1 1 1 1 20 16 NO. 51 51 64 RET 23 3 26 25 NO. 9 9 11 1-19 0/0	71 LST 6 1 1 1 0 0 0 0 0 0 0 0 0 0 0 0 0 0 0 0	11.8 FF 0 0 0 0 0 0 0 0 0 0 0 0 0 0 0 0 0 0	34t  REC 4 4 0 0 0 1 1 0 0 1 1 1 8 3 TB IN 4 23 4 23 4 16 AVG 112.5 31.7 7 14.8 7 12.5 28 33 40-49 9/1/10	1 TD 0 0 0 0 0 0 0 0 0 0 0 0 0 0 0 0 0 0 0
OPPONENTS  • FUMBLES L. Jackson O. Beckham Jr. J. Hill K. Drake J. Simpson N. Agholor S. Mustipher K. Zeitler K. Seymour T. Linderbaum M. Andrews G. Edwards TEAM OPPONENTS • PUNTING J. Stout TEAM OPPONENTS • PUNT RETURNS D. Duvernay T. Wallace TEAM OPPONENTS • KICKOFF RETURNS D. Duvernay TEAM OPPONENTS • FIELD GOALS J. TUCKET	6 FUM 11 1 1 1 1 1 0 1 1 1 1 1 20 16 NO. 51 51 64 RET 23 3 26 25 NO. 9 9 11 1-19 0/0	71 LST 6 1 1 1 0 0 0 0 0 0 0 0 0 0 0 0 0 0 0 0	11.8 FF 0 0 0 0 0 0 0 0 0 0 0 0 0 0 0 0 0 0	34t  REC 4 4 0 0 0 1 1 0 0 1 1 1 8 3 TB IN 4 23 4 23 4 16 AVG 112.5 31.7 7 14.8 7 12.5 28 33 40-49 9/1/10	1 TD 0 0 0 0 0 0 0 0 0 0 0 0 0 0 0 0 0 0 0
OPPONENTS  FUMBLES L. Jackson O. Beckham Jr. J. Hill K. Drake J. Simpson N. Agholor S. Mustipher K. Zeitler K. Seymour T. Linderbaum M. Andrews G. Edwards TEAM OPPONENTS  PUNTING J. Stout TEAM OPPONENTS  PUNT RETURNS D. Duvernay T. Wallace TEAM OPPONENTS  KICKOFF RETURNS D. Duvernay TEAM OPPONENTS  FIELD GOALS J. Tucker	6 FUM 11 1 1 1 1 1 1 1 1 1 1 1 1 1 1 1 1 1	71 LST 6 1 1 1 0 0 0 0 0 0 0 0 0 0 0 0 0 0 0 0	11.8  FF  0 0 0 0 0 0 0 0 0 0 0 0 0 0 0 0 0	34t  REC 4 4 0 0 0 1 1 0 0 1 1 1 8 3 TB IN 4 23 4 23 4 16  AVG 12.6 7 14.8 12.5 LONG 28 28 33	1 TD 0 0 0 0 0 0 0 0 0 0 0 0 0 0 0 0 0 0 0

J. Tucker: (396) (59WR, 446, 406) (506, 615H) (-) (236) (416, 286, 236, 296, 206, 366) (326) (53LU, 486) (376, 456, 316) (376, 558) (256, 476) (426, 486, 44WL) (316, 476, 33G) (9PP: 1356, 386, 366) (276) (316, 466, 536, 536, 536) (530) (436, 256, 426) (266, 276, 386) (476) (336) (366, 286, 236, 406) (506, 53WL, 266) (396) (276, 516, 366)

SACKS: J. Madubuike 11.0, J. Clowney 7.5, K. Van Noy 6.0, 0. 0weh 4.0, P. Queen 3.5, K. Hamilton 3.0, B. Washington 2.0, A. Maulet 2.0, T. Jones 1.5, R. Smith 1.5, B. Urban 1.0, A. Washington 1.0, M. Pierce 1.0, D. Ojabo 1.0, T. Robinson 1.0, T. Robinson 1.0, T. Robinson 1.0, T. Linderbaum 1/0, G. Edwards 1/0, S. Mustipher 1/0, K. Seymour 1/0, N. Agholor 1/0, TM 20/9, OPP 16/8

* PASSING	ATT	CMP	YDS	CMP%	YDS/ATT	TD	TD%	INT	INT%	LONG	SACK	LOST	RATING
L. Jackson	377	252	2,934	66.8	7.8	16	4.2	6	1.6	80	31	172	97.7
T. Huntley	8	5	38	62.5	4.8	1	12.5	0	0.0	13	0	0	113.5
TEAM	385	257	2,972	66.8	7.7	17	4.4	6	1.6	80	31	172	98.1
OPPONENTS	487	293	2,728	60.2	5.6	13	2.7	11	2.3	50	49	386	75.0

TEAM 41 22 17 2 OPPONENTS 19 4 13 2 2-Pt Conv: Z. Flowers 1, G. Edwards 1, TM 2-2, OPP 2-6

# LAST MATCHUP VS. RAVENS



#### 2022 WEEK 12

59,560 ■ TIAA Bank Field ■ Nov 27, 2022



Baltimore Ravens	6	3	3	15	_	27
Jacksonville Jaguars	0	10	0	18	_	28

			SCORING DRIVES		
TEAM	QTR	TIME	SCORING PLAY	BAL	JAX
Ravens	1	09:23	J.Tucker 27 yd. Field Goal (11-65, 5:37)	3	0
Ravens	1	02:03	J.Tucker 29 yd. Field Goal (8-38, 3:58)	6	0
Jaguars	2	09:57	J.Hasty 28 yd. pass from T.Lawrence (R.Patterson kick) (4-50, 1:55)	6	7
Ravens	2	04:51	J.Tucker 55 yd. Field Goal (12-38, 5:06)	9	7
Jaguars	2	00:09	R.Patterson 22 yd. Field Goal (12-71, 4:42)	9	10
Ravens	3	07:51	J.Tucker 24 yd. Field Goal (10-74, 5:29)	12	10
Ravens	4	13:07	G.Edwards 1 yd. run (J.Tucker kick) (7-25, 2:12)	19	10
Jaguars	4	05:55	J.Agnew 1 yd. pass from T.Lawrence (R.Patterson kick) (14-75, 7:12)	19	17
Jaguars	4	04:19	R.Patterson 29 yd. Field Goal (4-5, 1:23)	19	20
Ravens	4	02:02	J.Oliver 12 yd. pass from L.Jackson (L.Jackson-M.Andrews pass) (6-75, 2:17)	27	20
Jaguars	4	00:14	M.Jones 10 yd. pass from T.Lawrence (T.Lawrence-Z.Jones pass) (10-75, 1:48)	27	28

PASSING

TOTAL

Lamar Jackson

9	-		, ,				
	JACKSO	INVILL	E JAGU	ARS			
PASSING	ATT	СР	YDS	SK/YD			NT RTG
Trevor Lawrence	37	29	321	4/27	3	29	0 129.8
TOTAL	37	29	321	4/27	3	29	0 129.8
RUSHING		ATT	Υſ	os	AVG	LG	TD
JaMycal Hasty		12		28	2.3	13	
Snoop Conner		3		11	3.7	5	0
Travis Etienne Jr.		2		3	1.5	3	0
Trevor Lawrence		2		1	0.5	1	0
Christian Kirk		1		-5	-5.0	-5	0
TOTAL		20	3	38	1.9	13	0
RECEIVING		NO	YD	S	AVG	LG	TD
Zay Jones		11	14		13.2	29	
JaMycal Hasty		5	6	7	13.4	28t	: 1
Jamal Agnew		5	3	7	7.4	17	1
Christian Kirk		4	4	6	11.5	17	0
Marvin Jones Jr.		3	2	2	7.3	10t	. 1
Evan Engram		1		4	4.0	4	. 0
TOTAL		29	32	1	11.1	29	3
TOP DEFENSE	T0	T	SOLO	AST	SC	K YI	OS INT
Foyesade Oluokun	1	8	13	5	0	.0 0	0.0
Chad Muma		9	4	5	0	.0 0	0.0
Andre Cisco		7	6	1	0	.0 0	0.0

2-2 2-2

PERCENT

100.0

100.0

	10	U	Lamai Jackson	1-	07	0	•
	5	0	Gus Edwards	16	52	3.3	3
	3	0	Devin Duvernay	2	16	8.0	)
	1	0	Justice Hill	1	3	3.0	)
	-5	0	Kenyan Drake	2	2	1.0	)
	13	0	TOTAL	35	162	4.6	5
	LG	TD	RECEIVING	NO	YDS	AVG	;
	29	0	Josh Oliver	4	76	19.0	1
	28t	1	Mark Andrews	4	50	12.5	,
	17	1	Devin Duvernay	3	23	7.7	,
	17	0	DeSean Jackson	2	74	37.0	1
	10t	1	Patrick Ricard	2	14	7.0	1
	4	0	Demarcus Robinson	1	17	17.0	1
	29	3	TOTAL	16	254	15.9	•
	YDS	INT	TOP DEFENSE	TOT S	0L0 /	AST S	SCK
)	0.0	0	Marcus Peters	8	6	2	0.0
)	0.0	0	Roquan Smith	8	5	3	0.0
)	0.0	0	Chuck Clark	7	4	3	0.0
	RES	SULTS	FIELD GOALS	FGM/FGA	PE	RCENT	
	(2	22, 29)	Justin Tucker	4-5	í	80.0	
			TOTAL	4-5	í	80.0	

**BALTIMORE RAVENS** ATT CP

YDS

SK/YD TD LG

62

1/1 1/1

INT RTG

0

0 0

ΤD

0

0

0

0

0

0

0 RESULTS

0 87.2

3

16 LG

> 40 25

11

62

10

17

62

0.0

(27, 29, 55, 24, 67)

Team Statistics	Ravens	Jaguars
First Downs	24	18
3rd-Down Eff. (Made/Att/Pct)	8/14/57%	4/13/31%
4th-Down Eff. (Made/Att/Pct)	0/1/0%	2/3/67%
Total Net Yards	415	332
Total Plays	68	61
Yards Per Play	6.1	5.4
Rushes/Net Yards	35/162	20/38
Net Passing	253	294
Pass Attempts/Completions	32/16	37/29
Had Intercepted	0	0
Sacked/Yards Lost	1/1	4/27
Punts/Average	1/53.0	3/68.7
Penalties/Yards	3/20	4/19
Fumbles/Lost	3/2	2/1
Possession Time	32:39	27:21

FIELD GOALS

Riley Patterson **TOTAL** 

BY JAGUARS		BY OPPONENT
* Never Has Happened *	PASSING 500 YARDS PASSING	527 yards, Matt Schaub @ Houston, 11/18/12
50 att., Trevor Lawrence @ Cleveland, 12/10/23	40+ PASS ATTEMPTS	45 att., Joe Flacco @ Cleveland, 12/10/23
50 att., Trevor Lawrence @ Cleveland, 12/10/23	50+ PASS ATTEMPTS	55 att., Derek Carr @ New Orleans, 10/19/23
430 yards, Blake Bortles @ Kansas City, 10/07/18	400 YARDS PASSING	412 yards, Drew Brees @ New Orleans, 12/27/15
364 yards, Trevor Lawrence @ Houston, 11/26/23	300 YARDS PASSING	311 yards, Joe Flacco @ Cleveland, 12/10/23
* Never Has Happened *	SIX TOUCHDOWN PASSES	* Never Has Happened *
* Never Has Happened *	SEVEN TOUCHDOWN PASSES	* Never Has Happened *
5 tds, Blake Bortles @ Tennessee, 12/06/15	FIVE+ TOUCHDOWN PASSES	5 tds, Matt Schaub @ Houston, 11/18/12
5 tds, Blake Bortles: (2, 1, 8, 9, 7) @ Tennessee, 12/06/15	FIVE TOUCHDOWN PASSES	5 tds, Matt Schaub: (9, 1, 1, 5, 48) @ Houston, 11/18/12
4 tds, Trevor Lawrence: (5, 59, 10, 3) vs. Dallas, 12/18/22	FOUR TOUCHDOWN PASSES	4 tds, Patrick Mahomes: (6, 18, 13, 7) @ Kansas City, 11/13/22
3 tds, Trevor Lawrence: (10, 19, 2) @ Cleveland, 12/10/23	THREE TOUCHDOWN PASSES	3 tds, Joe Flacco: (34, 30, 41) @ Cleveland, 12/10/23
* Never Has Happened *	FOUR OR MORE INTERCEPTION GAME	* Never Has Happened *
* Never Has Happened *	THREE INTERCEPTION GAME	3 ints, Samari Rolle @ Tennessee, 12/26/99
2 ints, Rayshawn Jenkins vs. Dallas, 12/18/22	TWO INTERCEPTION GAME	2 ints, Martin Emerson Jr. @ Cleveland, 12/10/23
* Never Has Happened *	SEVEN+ INTERCEPTIONS THROWN	* Never Has Happened *
* Never Has Happened *	SIX INTERCEPTIONS THROWN	* Never Has Happened *
* Never Has Happened *	FIVE INTERCEPTIONS THROWN	5 ints, Ben Roethlisberger @ Pittsburgh, 10/08/17
4 ints, Trevor Lawrence @ Tennessee, 12/12/21	FOUR INTERCEPTIONS THROWN	4 ints, Jon Kitna @ Dallas, 10/31/10
3 ints, Trevor Lawrence @ Cleveland, 12/10/23	THREE INTERCEPTIONS THROWN	3 ints, Gardner Minshew II vs. Indianapolis, 10/15/23
2 ints, Trevor Lawrence vs. San Francisco, 11/12/23	TWO INTERCEPTIONS THROWN	2 ints, Mitch Trubisky @ Pittsburgh, 10/29/23
* Never Has Happened *	RUSHING 300 YARDS RUSHING	* Never Has Happened *
225 yards, Leonard Fournette @ Denver, 09/29/19	200+ YARDS RUSHING	253 yards, Jonathan Taylor @ Indianapolis, 01/03/21
225 yards, Leonard Fournette @ Denver, 09/29/19	200 YARDS RUSHING	253 yards, Jonathan Taylor @ Indianapolis, 01/03/21
156 yards, Travis Etienne Jr. vs. Denver, 10/30/22	150-199 YARDS RUSHING	151 yards, Joe Mixon @ Cincinnati, 10/04/20
136 yards, Travis Etienne Jr. @ Buffalo, 10/08/23	100 YARDS RUSHING	105 yards, Bijan Robinson vs. Atlanta, 10/01/23
136 yards, Travis Etienne Jr. @ Buffalo, 10/08/23	100-149 YARDS RUSHING	105 yards, Bijan Robinson vs. Atlanta, 10/01/23
109 yards/101 yards, Rashad Jennings/Maurice Jones- Drew vs. Oakland, 12/12/10	TWO 100-YARD RUSHERS	110 yards/107 yards, Saquon Barkley/Daniel Jones vs. N.Y. Giants, 10/23/22
* Never Has Happened *	FIVE TOUCHDOWNS RUSHING	* Never Has Happened *
* Never Has Happened *	FOUR TOUCHDOWNS RUSHING	4 tds, Derrick Henry: (3, 99, 16, 54) @ Tennessee, 12/06/18
3 tds, Maurice Jones-Drew: (4, 1, 3) vs. St. Louis, 10/18/09	THREE TOUCHDOWNS RUSHING	3 tds, Derrick Henry: (1, 9, 10) vs. Tennessee, 10/10/21
2 tds, Trevor Lawrence: (9, 5) vs. Tennessee, 11/19/23	TWO TOUCHDOWNS RUSHING	2 tds, Joe Mixon: (6, 2) vs. Cincinnati, 12/04/23
* Never Has Happened *	TWO PLAYERS WITH TWO TD RUSHING	Rhamondre Stevenson: (1, 6)/Damien Harris: (2,7) @ New England, 01/02/22
Travis Etienne Jr.: (62)/JaMycal Hasty: (5)/Snoop Conner: (3) @ Houston, 01/01/23	THREE PLAYERS WITH ONE TD RUSHING	David Montgomery: (6)/Artavis Pierce: (3)/Mitchell Trubisky: (6) vs. Chicago, 12/27/20
156 yards, Travis Etienne Jr. vs. Denver, 10/30/22	150 YARDS RUSHING	253 yards, Jonathan Taylor @ Indianapolis, 01/03/21
30 att., Maurice Jones-Drew vs. Baltimore, 10/24/11	30+ RUSHING ATTEMPTS	30 att., Derrick Henry vs. Tennessee, 01/07/23
56 yards, Travis Etienne Jr. @ Houston, 11/26/23	50-74 YARD RUSHING	51 yards, Jerome Ford @ Cleveland, 12/10/23
79 yards, Travis Etienne Jr. @ Pittsburgh, 10/29/23	75+ YARD RUSHING	95 yards, Christian McCaffrey vs. San Francisco, 11/12/23
30 att., Maurice Jones-Drew vs. Baltimore, 10/24/11	30-39 RUSHING ATTEMPTS	30 att., Derrick Henry vs. Tennessee, 01/07/23
* Never Has Happened *	40+ RUSHING ATTEMPTS	* Never Has Happened *
* Never Has Happened *	400 YARDS RUSHING (TEAM)	* Never Has Happened *
375 yards vs. Indianapolis, 12/10/06	300 YARDS RUSHING (TEAM)	305 yards @ Tennessee, 11/01/09
243 yards @ Indianapolis, 10/16/22	200 YARDS RUSHING (TEAM)	236 yards vs. N.Y. Giants, 10/23/22
243 yards @ Indianapolis, 10/16/22	200-299 YARDS RUSHING (TEAM)	236 yards vs. N.Y. Giants, 10/23/22



243 yards @ Indianapolis, 10/16/22	200+ YARDS RUSHING (TEAM)	236 yards vs. N.Y. Giants, 10/23/22
375 yards vs. Indianapolis, 12/10/06	300+ YARDS RUSHING (TEAM)  RECEIVING	305 yards @ Tennessee, 11/01/09
130 yards/109 yards, Dede Westbrook/Donte Moncrief vs. N.Y. Jets, 09/30/18	TWO 100-YARD RECEIVERS	121 yards/100 yards, Stefon Diggs/Gabe Davis @ Buffalo, 10/08/23
236 yards, Justin Blackmon @ Houston, 11/18/12	200 YARDS RECEIVING	261 yards, Josh Gordon @ Cleveland, 12/01/13
103 yards, Calvin Ridley vs. Tennessee, 11/19/23	100 YARDS RECEIVING	149 yards, Ja'Marr Chase vs. Cincinnati, 12/04/23
* Never Has Happened *	FOUR TOUCHDOWN RECEPTIONS	* Never Has Happened *
* Never Has Happened *	FIVE TOUCHDOWN RECEPTIONS	* Never Has Happened *
3 tds, Zay Jones: (5, 59, 3) vs. Dallas, 12/18/22	THREE TOUCHDOWN RECEPTIONS	3 tds, Sammy Watkins: (68, 49, 3) vs. Kansas City, 09/08/19
2 tds, Evan Engram: (10, 2) @ Cleveland, 12/10/23	TWO TOUCHDOWN RECEPTIONS	2 tds, David Njoku: (34, 30) @ Cleveland, 12/10/23
* Never Has Happened *	TWO PLAYERS WITH TWO TD RECEPTIONS	Zach Miller: (1, 4)/Sidney Rice: (11, 23) @ Seattle, 09/22/13
162 yards, Evan Engram @ Tennessee, 12/11/22	150 YARDS RECEIVING	159 yards, Courtland Sutton vs. Denver, 09/19/21
11 , Evan Engram @ Cleveland, 12/10/23	10 OR MORE RECEPTIONS	11 , Ja'Marr Chase vs. Cincinnati, 12/04/23
103 yards, Calvin Ridley vs. Tennessee, 11/19/23	100-149 YARDS RECEIVING	149 yards, Ja'Marr Chase vs. Cincinnati, 12/04/23
162 yards, Evan Engram @ Tennessee, 12/11/22	150-199 YARDS RECEIVING	159 yards, Courtland Sutton vs. Denver, 09/19/21
236 yards, Justin Blackmon @ Houston, 11/18/12	200-299 YARDS RECEIVING	261 yards, Josh Gordon @ Cleveland, 12/01/13
* Never Has Happened *	300+ YARDS RECEIVING	* Never Has Happened *
136 yards/315 yards, Travis Etienne Jr./Trevor	COMBINED YARDS	120 yards/305 yards, Dalvin Cook/Kirk Cousins @
Lawrence @ Buffalo, 10/08/23	100-YARD RUSHER AND 300-YARD PASSER	Minnesota, 12/06/20 149 yards/354 yards, Ja'Marr Chase/Jake Browning vs.
122 yards/315 yards, Calvin Ridley/Trevor Lawrence @ Buffalo, 10/08/23	100-YARD RECEIVER AND 300-YARD PASSER	Cincinnati, 12/04/23
136 yards/122 yards, Travis Etienne Jr./Calvin Ridley @ Buffalo, 10/08/23	100-YARD RUSHER AND 100-YARD RECEIVER	121 yards/129 yards, Sony Michel/Cooper Kupp @ L.A. Rams, 12/05/21
136 yards/315 yards/122 yards, Travis Etienne Jr./Trevor Lawrence Calvin Ridley @ Buffalo, 10/08/23	100-YARD RUSHER, 300-YARD PASSER, 100-YARD RECEIVER	120 yards/305 yards/121 yards, Dalvin Cook/Kirk Cousins Justin Jefferson @ Minnesota, 12/06/20
133 yards/120/101 yards, Maurice Jones-Drew/Mike Sims-Walker/Torry Holt vs. St. Louis, 10/18/09	100-YARD RUSHER/TWO 100-YARD RECEIVERS	* Never Has Happened *
130/109 yards/388 yards, Dede Westbrook/Donte Moncrief/Blake Bortles vs. N.Y. Jets, 09/30/18	TWO 100-YARD RECEIVERS/300-YARD PASSER	121/100 yards/359 yards, Stefon Diggs/Gabe Davis/Josh Allen @ Buffalo, 10/08/23
	DEFENSE	
24 yards, Foyesade Oluokun @ New Orleans, 10/19/23	INTERCEPTED PASS RETURNED FOR A TOUCHDOWN	29 yards, Byron Murphy Jr. vs. Arizona, 09/26/21
37 yards, Josh Allen vs. Tennessee, 01/07/23	FUMBLE RETURNED FOR A TOUCHDOWN	26 yards, DeForest Buckner @ Indianapolis, 09/10/23
Leon Jacobs @ Tennessee, 12/06/18	SAFETY SCORED	Matthew Judon @ Baltimore, 12/20/20
vs. Indianapolis, 09/18/22	SHUTOUT	@ Tennessee, 12/12/21
* Never Has Happened *	FIVE+ SACK GAME	* Never Has Happened *
* Never Has Happened *	SIX+ SACK GAME	* Never Has Happened *
* Never Has Happened *	FIVE SACK GAME	* Never Has Happened *
4.0 sk, Calais Campbell @ Houston, 09/10/17	FOUR SACK GAME	4.0 sk, Ryan Kerrigan @ Washington, 09/14/14
3.0 sk, Josh Allen vs. Atlanta, 10/01/23	THREE SACK GAME	3.0 sk, Denico Autry vs. Indianapolis, 12/02/18
2.5 sk, Josh Allen @ Houston, 11/26/23	TWO SACK GAME	2.0 sk/2.0 sk, A.J. Epenesa/Leonard Floyd @ Buffalo, 10/08/23
* Never Has Happened *	TWO INTERCEPTIONS BY TEAMMATES	Terrell Edmunds: (4, 7)/Minkah Fitzpatrick: (37, 0) vs. Pittsburgh, 11/22/20
2 fr, Telvin Smith Sr. @ Indianapolis, 11/23/14	TWO OPPONENT FUMBLE RECOVERIES	2 fr, Haason Reddick @ Philadelphia, 10/02/22
72t yards, Rashean Mathis vs. Pittsburgh, 10/05/08	70+ YARD INTERCEPTION RETURN	84 yards, Kemal Ishmael vs. Atlanta, 12/20/15
2 ints, Rayshawn Jenkins vs. Dallas, 12/18/22	TWO INTERCEPTIONS	2 ints, Martin Emerson Jr. @ Cleveland, 12/10/23
* Never Has Happened *	THREE INTERCEPTIONS	3 ints, Samari Rolle @ Tennessee, 12/26/99
* Never Has Happened *	FOUR INTERCEPTIONS	* Never Has Happened *
19 yards vs. Tennessee, 01/07/23	LESS THAN 25 RUSHING YARDS	14 yards @ Detroit, 11/20/16
19 yards vs. Tennessee, 01/07/23	LESS THAN 50 RUSHING YARDS	44 yards vs. Indianapolis, 10/15/23
82 yards @ Cleveland, 12/10/23	LESS THAN 100 RUSHING YARDS	58 yards @ Cleveland, 12/10/23



20 yards vs. Washington, 12/16/18	LESS THAN 50 NET PASSING YARDS	45 yards vs. N.Y. Jets, 10/08/06
89 yards @ Houston, 12/30/18	LESS THAN 100 NET PASSING YARDS	83 yards vs. Tennessee, 09/23/18
148 yards vs. Indianapolis, 10/15/23	LESS THAN 150 NET PASSING YARDS	143 yards vs. Tennessee, 11/19/23
148 yards vs. Cincinnati, 11/05/17	LESS THAN 150 YARDS NET OFFENSE	119 yards @ Houston, 12/30/18
183 yards @ Miami, 12/23/18	LESS THAN 200 YARDS NET OFFENSE	192 yards @ Tennessee, 12/12/21
235 yards vs. Tennessee, 11/19/23	LESS THAN 300 YARDS NET OFFENSE	293 yards @ Cleveland, 12/10/23
4 to @ Cleveland, 12/10/23	FORCED FOUR TURNOVERS	4 to vs. Indianapolis, 10/15/23
5 to @ Philadelphia, 10/02/22	FORCED FIVE+ TURNOVERS	5 to @ Cleveland, 11/19/17
4 to @ Cleveland, 12/10/23	AT LEAST ONE TURNOVER	3 to @ Cleveland, 12/10/23
3 to @ Cleveland, 12/10/23	FORCED THREE+ TURNOVERS  SPECIAL TEAMS	4 to @ Cleveland, 12/10/23
102 yards, Jamal Agnew vs. Denver, 09/19/21	KICKOFF RETURNED FOR A TOUCHDOWN	85 yards, Andrew Beck vs. Houston, 09/24/23
91 yards, Keelan Cole Sr. @ Green Bay, 11/15/20	PUNT RETURNED FOR A TOUCHDOWN	55 yards, Andre Roberts @ Detroit, 11/20/16
* Never Has Happened *	BLOCKED FIELD GOAL RETURNED FOR A TOUCHDOWN	Calais Campbell vs. Arizona, 09/20/09
Daniel Thomas @ L.A. Chargers, 10/25/20	BLOCKED PUNT RETURNED FOR A TOUCHDOWN	Zaire Franklin @ Indianapolis, 11/14/21
53 yards, Brandon McManus @ Houston, 11/26/23	MADE FIELD GOAL OF 50 YARDS OR LONGER	55 yards, Dustin Hopkins @ Cleveland, 12/10/23
51 yards, Brandon McManus vs. Houston, 09/24/23	BLOCKED FIELD GOAL	56 yards, Joey Slye @ Carolina, 10/06/19
Logan Cooke @ Indianapolis, 11/14/21	BLOCKED PUNT	Ty Long @ L.A. Chargers, 10/25/20
Matthew Wright @ Indianapolis, 11/14/21	MISSED POINT AFTER TOUCHDOWN ATTEMPT	Harrison Butker @ Kansas City, 11/13/22
Nick Folk [Adam Gotsis blocked] @ New England, 01/02/22	POINT AFTER TOUCHDOWN ATTEMPT BLOCKED	Riley Patterson [Nick McCloud blocked] vs. N.Y. Giants, 10/23/22
Riley Patterson @ Kansas City, 11/13/22	SUCCESSFUL ONSIDE KICK	Quintin Demps vs. Houston, 11/27/11
5 fg, Josh Scobee: (49, 49, 34, 40, 46) @ Buffalo, 10/10/10	FIVE FIELD GOALS	6 fg, Jeff Reed: (25, 29, 30, 46, 33, 50) vs. Pittsburgh, 12/01/02
* Never Has Happened *	SIX FIELD GOALS	6 fg, Jeff Reed: (25, 29, 30, 46, 33, 50) vs. Pittsburgh, 12/01/02
53 yards, Brandon McManus @ Houston, 11/26/23	50-59 YARD FIELD GOAL	55 yards, Dustin Hopkins @ Cleveland, 12/10/23
4 fg, Brandon McManus: (50, 51, 38, 37) @ Pittsburgh, 10/29/23	FOUR FIELD GOALS	4 fg, Michael Badgley: (45, 47, 38, 44) @ Detroit, 12/04/22
* Never Has Happened *	60+ YARD FIELD GOAL	* Never Has Happened *
3 fg, Brandon McManus: (40, 48, 53) @ Houston, 11/26/23	THREE FIELD GOALS	3 fg, Blake Grupe: (23, 35, 42) @ New Orleans, 10/19/23
63t yards, Jaydon Mickens vs. Cincinnati, 11/05/17	50-69 YARD PUNT RETURN	55t yards, Andre Roberts @ Detroit, 11/20/16
74t yards, Dede Westbrook vs. Washington, 12/16/18	70-89 YARD PUNT RETURN	81t yards, Darius Reynaud @ Tennessee, 12/30/12
62 yds, Logan Cooke vs. San Francisco, 11/12/23	60-69 YARD PUNT	62 yds, Lou Hedley @ New Orleans, 10/19/23
91t yards, Keelan Cole Sr. @ Green Bay, 11/15/20	90+ YARD PUNT RETURN	* Never Has Happened *
70 yds, Logan Cooke vs. Baltimore, 11/27/22	70+ YARD PUNT	72 yds, Corey Bojorquez @ Cleveland, 12/10/23
53 yards, Jamal Agnew vs. Indianapolis, 10/15/23	50-69 YARD KICKOFF RETURN	65 yards, Brandon Powell @ L.A. Rams, 12/05/21
11 punts, Bryan Anger vs. Kansas City, 09/08/13	PUNTED 10+ TIMES	11 punts, Shane Lechler vs. Houston, 12/17/17
* Never Has Happened *	70-89 YARD KICKOFF RETURN	85t yards, Andrew Beck vs. Houston, 09/24/23
102t yards, Jamal Agnew vs. Denver, 09/19/21	90+ YARD KICKOFF RETURN	102t yards, Braxton Berrios @ N.Y. Jets, 12/26/21
	TEAM/MISCELLANEOUS	
503 yards vs. Dallas, 12/18/22	500 TOTAL YARDS OF OFFENSE	505 yards @ Cincinnati, 10/04/20
445 yards @ Houston, 11/26/23	400 TOTAL YARDS OF OFFENSE	491 yards vs. Cincinnati, 12/04/23
vs. Indianapolis, 12/13/15	TOUCHDOWN ON OFFENSE, DEFENSE AND SPECIAL TEAMS	@ Detroit, 11/20/16
Trevor Lawrence @ Houston, 11/26/23	MADE TWO-POINT CONVERSION	Derek Carr @ New Orleans, 10/19/23
Trevor Lawrence @ Cleveland, 12/10/23	FAILED TWO-POINT CONVERSION	Josh Allen @ Buffalo, 10/08/23
vs. Indianapolis, 12/13/15	50 POINTS	@ New England, 01/02/22
vs. Dallas, 12/18/22	40 POINTS	@ Detroit, 12/04/22
vs. Dallas, 12/18/22	OVERTIME WIN	vs. Cincinnati, 12/04/23
vs. Cincinnati, 12/04/23	OVERTIME LOSS	vs. Dallas, 12/18/22



* Never Has Happened *	OVERTIME TIE	* Never Has Happened *
vs. Philadelphia, 10/12/97	20 FIRST-QUARTER POINTS	@ Cincinnati, 11/23/97
vs. Indianapolis, 10/15/23	20 SECOND-QUARTER POINTS	@ Philadelphia, 10/02/22
vs. Seattle, 12/10/17	20 THIRD-QUARTER POINTS	vs. Chicago, 12/27/20
vs. Indianapolis, 12/13/15	20 FOURTH-QUARTER POINTS	@ San Francisco, 12/24/17
vs. Indianapolis, 09/18/22	SHUTOUT AT HOME	vs. Houston, 12/26/04
@ Indianapolis, 10/22/17	SHUTOUT ON THE ROAD	@ Tennessee, 12/12/21
vs. Dallas, 12/18/22	OVERTIME WIN AT HOME	vs. Cincinnati, 12/04/23
@ Pittsburgh, 10/16/05	OVERTIME WIN ON THE ROAD	@ Minnesota, 12/06/20
13 pen vs. N.Y. Giants, 10/23/22	10 PENALTIES	11 pen @ Buffalo, 10/08/23
3 td @ Buffalo, 10/08/23	THREE TOTAL TOUCHDOWNS	3 td @ Houston, 11/26/23
0 to vs. Cincinnati, 12/04/23	NO TURNOVERS	0 to @ Houston, 11/26/23
4 td @ Cleveland, 12/10/23	FOUR TOTAL TOUCHDOWNS	4 td @ Cleveland, 12/10/23
40:14 TOP vs. Cincinnati, 11/05/17	OVER 40:00 TIME OF POSSESSION (NON-OT)	43:17 TOP vs. Houston, 09/16/12
@ New Orleans, 10/19/23	NO SACKS/NO INTERCEPTIONS ALLOWED	vs. Houston, 09/24/23
(7, 10, 7, 7 Points) @ New Orleans, 10/19/23	SCORE TOUCHDOWN IN EACH QUARTER	(7, 7, 7, 10 Points) @ Cleveland, 12/10/23
31 (first half) vs. Houston, 12/17/17	30 ONE-HALF POINTS	35 (second half) @ Tennessee, 11/24/19
vs. Tennessee, 11/19/23	WON GAME BY 20+ POINTS	vs. San Francisco, 11/12/23

# ALPHABETICAL ROSTER

NO.	NAME	POS		WT	DOB	EXP	COLLEGE	HOMETOWN	HOW ACQ
56	Abdullah, Yasir	OLB	6-1	240	4/12/2000	R	Louisville	Miramar, Fla.	D5-'23
41 3	Allen, Josh Beathard, C.J.	OLB QB	6-5 6-2	255 215	7/13/1997 11/16/1993	5 7	Kentucky Iowa	Montclair, N.J. Franklin, Tenn.	D1-'19 UFA (S.F.)-'21
4	Bigsby, Tank	RB	5-11	215	8/30/2002	, R	Auburn	LaGrange, Ga.	D3-'23
90	Blackson, Angelo	DT	6-4	319	11/14/1992	6	Auburn	Bear, Del.	FA-'23
67	Brewer, Chandler	OL	6-6	320	6/12/1997	4	Middle Tennessee State	Florence, AL	FA- '23
30	Brown, Montaric	CB	6-0	190	8/24/1999	2	Arkansas	Ashdown, Ark.	D7-'22
32	Campbell, Tyson	CB	6-1	195	3/17/2000	3	Georgia	Miramar, Fla.	D2-'21
45	Chaisson, K'Lavon	OLB	6-3 6-0	245	7/25/1999	4	LSU	Houston, Texas	D1-'20
5 76	Cisco, Andre Cleveland, Ezra	S OL	6-6	210 312	3/23/2000 5/8/1998	3 4	Syracuse Boise State	Queens, N.Y. Spanaway, Wash.	D3-'21 T (MIN)-'23
9	Cooke, Logan	P	6-5	230	7/28/1995	6	Mississippi State	Darbun, Miss.	D7b-'18
14	Cooks, Elijah	WR	6-4	215	10/13/1998	Ř	San Jose State	Atascadero, Calif.	FA-'23
17	Engram, Évan	TE	6-3	240	9/2/1994	7	Mississippi	Powder Springs, Ga.	UFA (NYG)-'22
1	Etienne Jr., Travis	RB	5-10	215	1/26/1999	3	Clemson	Jennings, La.	D1-'21
89	Farrell, Luke	TE	6-5	250	10/14/1997	3	Ohio State	Perry, Ohio	D5-'21
94 79	Fatukasi, Folorunso Fortner, Luke	DL OL	6-4 6-4	318 307	3/4/1995 5/15/1998	6 2	Connecticut Kentucky	Far Rockaway, N.Y. Sylvania, Ohio	UFA (NYJ)-'22 D3-'22
96	Gotsis, Adam	DL	6-4	290	9/23/1992	8	Georgia Tech	Melbourne, Australia	FA-'21
52	Hamilton, DaVon	DT	6-4	335	2/1/1997	4	Ohio State	Pickerington, Ohio	D3-'20
73	Hance, Blake	OL	6-5	310	1/11/1996	3	Northwestern	Jacksonville, Ill.	FA-'23
77	Harrison, Anton	OL	6-4	315	2/2/2002	R	Oklahoma	Washington, D.C.	D1-'23
37	Herndon, Tre	CB	5-11	190	3/5/1996	6	Vanderbilt	Chattanooga, Tenn.	FA-'18
2 26	Jenkins, Rayshawn	S S	6-1 6-2	200 198	1/25/1994 10/29/2001	7 R	Miami (Fla.) Texas A&M	St. Petersburg, Fla. East St. Louis, Ill.	UFA (LAC)-'21
26 57	Johnson, Antonio Johnson, Caleb	LB	6-2	220	7/28/1998	3	Houston Baptist	Point Loma, Calif.	D5-'23 W (CHI)-'22
25	Johnson, D'Ernest	RB	5-10	208	2/27/1996	5	South Florida	Immokalee, Fla.	UFA (CLE) - '23
15	Jones, Tim	WR	6-1	200	5/15/1998	2	Southern Mississippi	Biloxi, Miss.	FA-'21
7	Jones, Zay	WR	6-2	200	3/30/1995	7	East Carolina	Austin, Texas	UFA (L.V.)-'22
34	Junior, Gregory	CB	6-0	190	6/21/1999	2	Ouachita Baptist	Crossett, Ark.	D6-'22
93	Lacy, Tyler_	DL	6-4	279	11/10/1999	R	Oklahoma State	Sachse, Texas	D4-'23
16	Lawrence, Trevor	QB	6-6	220 299	10/6/1999	3	Clemson	Cartersville, Ga.	D1-'21
99 72	Ledbetter, Jeremiah Little. Walker	DL OL	6-3 6-7	325	5/29/1994 4/1/1999	6 3	Arkansas Stanford	Gainesville, Ga. Houston, Texas	FA-'21 D2-'21
33	Lloyd, Devin	LB	6-3	235	9/30/1998	2	Utah	Chula Vista, Calif.	D1-'22
46	Matiscik, Ross	LS	6-0	240	9/13/1996	4	Baylor	McKinney, Texas	FA-'20
10	McManus, Brandon	K	6-3	201	7/25/1991	10	Temple	Lansdale, Pa.	FA-'23
48	Muma, Chad	LB	6-3	239	8/18/1999	2	Wyoming	Lone Tree, Colo.	D3-'22
23	Oluokun, Foyesade	LB	6-2	230	8/2/1995	6	Yale	St. Louis, Mo.	UFA (ATL)-'22
50	Quarterman, Shaquille	LB	6-0	240	10/28/1997	4	Miami (Fla.)	Orange Park, Fla.	D4-'20
0 95	Ridley, Calvin Robertson-Harris, Roy	WR DL	6-1 6-5	190 290	12/20/1994 7/23/1993	5 7	Alabama Texas-El Paso	Fort Lauderdale, Fla. Oakland, Calif.	T (ATL)-'22 UFA (CHI)-'21
12	Rourke, Nathan	QB	6-3 6-1	210	5/24/1998	, R	Ohio	Victoria, British Columbia	FA-'23
68	Scherff, Brandon	OL.	6-5	315	12/26/1991	9	lowa	Denison, Iowa	UFA (WAS)-'22
69	Shatley, Tyler	OL	6-3	305	5/5/1991	10	Clemson	Icard, N.C.	FA-'14
91	Smoot, Dawuane	OLB	6-3	275	3/2/1995	7	Illinois	Groveport, Ohio	FA-'23
85	Strange, Brenton	TE	6-4	253	12/27/2000	R	Penn State	Parkersburg, W. Va.	D2-'23
20	Thomas, Daniel	S	5-10	215	7/1/1998	4	Auburn	Montgomery, Ala.	D5a-'20
70 44	Van Lanen, Cole Walker, Travon	OL OLB	6-5 6-5	312 272	4/23/1998 12/18/2000	3 2	Wisconsin Georgia	Green Bay, Wis. Thomaston, Ga.	T (G.B.)-'22 D1-'22
11	Washington, Parker	WR	5-10	204	3/21/2002	R	Penn State	Sugarland, Texas	D6-'23
31	Williams, Darious	CB	5-9	187	3/15/1993	6	Alabama-Birmingham	Jacksonville, Fla.	UFA (LAR)-'22
42	Wingard, Andrew	S	6-0	200	12/5/1996	5	Wyoming	Arvada, Colo.	FA-'19
							-		
	Squad (16)								
29	Campbell, Tevaughn	CB	6-0	200	6/14/1993	5	Regina	Toronto, Canada	PS (L.V.)-'22
54	Coleman, D.J.	DE RB	6-5 5.10	263	9/22/1998	R	Mississippi	Atlanta, Ga.	FA-23
24 47	Conner, Snoop Dixon, De'Shaan	DL	5-10 6-4	222 247	8/1/2000 12/16/1998	2 2	Mississippi Norfolk State	Hattiesburg, Miss. Chesapeake, Va.	D5-'22 FA-'23
40	Hallett II, Erick	CB	5-11	190	4/24/2000	R R	Pittsburgh	Cypress, Texas	D6-'23
83	Harris, Jacob	WR	6-5	211	4/16/1997	3	Central Florida	Palm Harbor, Fla.	FA-'23
55	Jackson, Dequan	LB	6-1	225	10/7/1999	R	Colorado State	Jacksonville, Fla.	FA-'23
97	Mondeaux, Henry	DL	6-4	280	9/19/1995	5	Oregon	Portland, OR	UFA (NYG)-'23
64	Murray, Jimmy	0L	6-5	318	5/5/1995	5	Holy Cross	Evanston, IL	FA-'23
27	Oruwariye, Amani	CB DL	6-2	200 282	2/9/1996	5	Penn State Minnesota	Tampa, Fla.	FA-'23
92 35	Otomewo, Esezi Oyelola, Ayo	S	6-5 5-11	282	3/9/1999 10/19/1998	2 R	University of Nottingham	Indianapolis, Ind. Essex, England	FA'-23 FA-'23
35 87	Pederson, Josh	TE	6-5	235	9/22/1997	1	Lousiana-Monroe	Overland Park, Kan.	FA-23 FA-'23
78	Sutherland, Keaton	0L	6-5	316	2/12/1997	4	Texas A&M	Flower Mound, Texas	FA-'23
60	Williams, Darryl	OL	6-3	304	6/10/1997	4	Mississippi State	Bessemer, Ala.	FA-'23
18	Williams, Seth	WR	6-3	211	4/10/2000	3	Auburn	Cottondale, Ala.	FA-'23
							-		
	Reserve (6)	14/15	F **	100	//0/100=	-	Can Diagra	C Di C III	HEA (DET) :::
39 75	Agnew, Jamal	WR	5-10	190	4/3/1995	7	San Diego	San Diego, Calif.	UFA (DET)-'21
75 13	Hodges, Cooper Kirk, Christian	OL WR	6-4 5-11	305 200	7/13/2000 11/16/1996	R 6	Appalachian State Texas A&M	Glen St. Mary's, Fla. Scottsdale, Ariz.	D7-'23 UFA (ARZ)-'22
51	Miller, Ventrell	LB	6-0	232	1/15/1999	R	Florida	Lakeland, Fla.	D4-'23
83	Moore, Jaylon	WR	5-11	198	7/1/1997	4	Tennessee-Martin	Memphis, TN	FA-'22
74	Robinson, Cam	0L	6-6	335	10/9/1995	7	Alabama	West Monroe, La.	D2-'17
							-		
	teserve - Designated For Return (1)								
21	Braswell, Christian	CB	5-11	185	9/27/1999	R	Rutgers	Washington, D.C.	D6-'23
<b>.</b>	(1)						-		
	xemption (1)	CD	E 0	100	7/17/1007	,	Momphic	Nachville Tann	חמי דת
6	Claybrooks, Chris	СВ	5-9	180	7/17/1997	4	Memphis	Nashville, Tenn.	D7-'20



# NUMERICAL ROSTER

NO.	NAME	POS	HT	WT	DOB	AGE		COLLEGE	HOMETOWN	HOW ACQ
0	Ridley, Calvin	WR	6-1	190	12/20/94	28	5	Alabama	Fort Lauderdale, Fla.	T (ATL)-'22
1	Etienne Jr., Travis	RB	5-10	215 200	1/26/99	24 29	3 7	Clemson	Jennings, La.	D1-'21
2	Jenkins, Rayshawn Beathard, C.J.	S QB	6-1 6-2	215	1/25/94 11/16/93	29 30	7	Miami (Fla.) Iowa	St. Petersburg, Fla. Franklin, Tenn.	UFA (LAC)-'21 UFA (S.F.)-'21
4	Bigsby, Tank	RB	o-∠ 5-11	215	8/30/02	21	, R	Auburn	LaGrange, Ga.	D3-'23
5	Cisco, Andre	S	6-0	210	3/23/00	23	3	Syracuse	Queens, N.Y.	D3-'21
7	Jones, Zay	WR	6-2	200	3/30/95	28	7	East Carolina	Austin, Texas	UFA (L.V.)-'22
9	Cooke, Logan	Р	6-5	230	7/28/95	28	6	Mississippi State	Darbun, Miss.	D7b-'18
10	McManus, Brandon	K	6-3	201	7/25/91	32	10	Temple	Lansdale, Pa.	FA-'23
11	Washington, Parker	WR	5-10	204	3/21/02	21	R	Penn State	Sugarland, Texas	D6-'23
12	Rourke, Nathan	QB	6-1	210	5/24/98	25	R	Ohio	Victoria, British Columbia	FA-'23
14	Cooks, Elijah	WR	6-4	215	10/13/98	25	R	San Jose State	Atascadero, Calif.	FA-'23
15	Jones, Tim	WR	6-1	200	5/15/98	25	2	Southern Mississippi	Biloxi, Miss.	FA-'21
16	Lawrence, Trevor	QB	6-6	220	10/6/99	24	3	Clemson	Cartersville, Ga.	D1-'21
17 20	Engram, Evan Thomas, Daniel	TE S	6-3 5-10	240 215	9/2/94 7/1/98	29 25	7 4	Mississippi Auburn	Powder Springs, Ga. Montgomery, Ala.	UFA (NYG)-'22 D5a-'20
23	Oluokun. Fovesade	LB	6-2	230	8/2/95	28	6	Yale	St. Louis. Mo.	UFA (ATL)-'22
25	Johnson, D'Ernest	RB	5-10	208	2/27/96	27	5	South Florida	Immokalee, Fla.	UFA (CLE) - '23
26	Johnson, Antonio	S	6-2	198	10/29/01	22	R	Texas A&M	East St. Louis, Ill.	D5-'23
30	Brown, Montaric	CB	6-0	190	8/24/99	24	2	Arkansas	Ashdown, Ark.	D7-'22
31	Williams, Darious	CB	5-9	187	3/15/93	30	6	Alabama-Birmingham	Jacksonville, Fla.	UFA (LAR)-'22
32	Campbell, Tyson	CB	6-1	195	3/17/00	23	3	Georgia	Miramar, Fla.	D2-'21
33	Lloyd, Devin	LB	6-3	235	9/30/98	25	2	Utah	Chula Vista, Calif.	D1-'22
34	Junior, Gregory	CB	6-0	190	6/21/99	24	2	Ouachita Baptist	Crossett, Ark.	D6-'22
37	Herndon, Tre	CB	5-11	190	3/5/96	27	6	Vanderbilt	Chattanooga, Tenn.	FA-'18
41	Allen, Josh	OLB	6-5	255	7/13/97	26	5	Kentucky	Montclair, N.J.	D1-'19
42	Wingard, Andrew	S	6-0	200	12/5/96	27	5	Wyoming	Arvada, Colo.	FA-'19
44 45	Walker, Travon	OLB OLB	6-5 6-3	272 245	12/18/00 7/25/99	22	2 4	Georgia LSU	Thomaston, Ga.	D1-'22 D1-'20
45 46	Chaisson, K'Lavon Matiscik, Ross	LS	6-3 6-0	245 240	9/13/96	24 27	4	LSU Bavlor	Houston, Texas McKinney, Texas	D1-20 FA-'20
46 48	Matiscik, Ross Muma, Chad	LS LB	6-0 6-3	240	9/13/96 8/18/99	27	2	Wyoming Wyoming	McKinney, Texas Lone Tree. Colo.	PA- 20 D3-'22
50	Quarterman, Shaquille	LB	6-0	240	10/28/97	26	4	Miami (Fla.)	Orange Park, Fla.	D4-'20
52	Hamilton, DaVon	DT	6-4	335	2/1/97	26	4	Ohio State	Pickerington, Ohio	D3-'20
56	Abdullah, Yasir	OLB	6-1	240	4/12/00	23	R	Louisville	Miramar, Fla.	D5-'23
57	Johnson, Caleb	LB	6-2	220	7/28/98	25	3	Houston Baptist	Point Loma, Calif.	W (CHI)-'22
67	Brewer, Chandler	OL	6-6	320	6/12/97	26	4	Middle Tennessee State	Florence, AL	FA- '23
68	Scherff, Brandon	OL	6-5	315	12/26/91	31	9	lowa	Denison, Iowa	UFA (WAS)-'22
69	Shatley, Tyler	OL	6-3	305	5/5/91	32	10	Clemson	Icard, N.C.	FA-'14
70	Van Lanen, Cole	OL	6-5	312	4/23/98	25	3	Wisconsin	Green Bay, Wis.	T (G.B.)-'22
72	Little, Walker	OL	6-7	325	4/1/99	24	3	Stanford	Houston, Texas	D2-'21
73	Hance, Blake	OL	6-5	310	1/11/96	27	3	Northwestern	Jacksonville, Ill.	FA-'23
76	Cleveland, Ezra	0L	6-6	312	5/8/98	25	4	Boise State	Spanaway, Wash.	T (MIN)-'23
77 79	Harrison, Anton	OL OL	6-4 6-4	315 307	2/2/02 5/15/98	21 25	R 2	Oklahoma Kentucky	Washington, D.C.	D1-'23 D3-'22
79 85	Fortner, Luke Strange, Brenton	TE	6-4 6-4	253	12/27/00	23	Z R	Penn State	Sylvania, Ohio Parkersburg, W. Va.	D2-'23
89	Farrell, Luke	TE	6-5	250	10/14/97	26	3	Ohio State	Perry, Ohio	D5-'21
90	Blackson, Angelo	DT	6-4	319	11/14/92	31	6	Auburn	Bear, Del.	FA-'23
91	Smoot, Dawuane	OLB	6-3	275	3/2/95	28	7	Illinois	Groveport, Ohio	FA-'23
93	Lacy, Tyler	DL	6-4	279	11/10/99	24	R	Oklahoma State	Sachse, Texas	D4-'23
94	Fatukasi, Folorunso	DL	6-4	318	3/4/95	28	6	Connecticut	Far Rockaway, N.Y.	UFA (NYJ)-'22
95	Robertson-Harris, Roy	DL	6-5	290	7/23/93	30	7	Texas-El Paso	Oakland, Calif.	UFA (CHI)-'21
96	Gotsis, Adam	DL	6-4	290	9/23/92	31	8	Georgia Tech	Melbourne, Australia	FA-'21
99	Ledbetter, Jeremiah	DL	6-3	299	5/29/94	29	6	Arkansas	Gainesville, Ga.	FA-'21
Practice	Squad (16)							•		
18	Williams, Seth	WR	6-3	211	4/10/00	23	3	Auburn	Cottondale, Ala.	FA-'23
24	Conner, Snoop	RB	5-10	222	8/1/00	23	2	Mississippi	Hattiesburg, Miss.	D5-'22
27	Oruwariye, Amani	CB	6-2	200	2/9/96	27	5	Penn State	Tampa, Fla.	FA-'23
29	Campbell, Tevaughn	CB	6-0	200	6/14/93	30	5	Regina	Toronto, Canada	PS (L.V.)-'22
35	Oyelola, Ayo	S	5-11	213	10/19/98	25	R	University of Nottingham	Essex, England	FA-'23
40 47	Hallett II, Erick Dixon, De'Shaan	CB DL	5-11 6-4	190 247	4/24/00 12/16/98	23 24	R 2	Pittsburgh Norfolk State	Cypress, Texas Chesapeake, Va.	D6-'23 FA-'23
54	Coleman, D.J.	DE	6-4 6-5	263	9/22/98	24 25	∠ R	Missouri	Chesapeake, va. Atlanta, Ga.	FA-23 FA-23
55	Jackson, Dequan	LB	6-3 6-1	225	10/7/99	24	R	Colorado State	Jacksonville, Fla.	FA-'23
60	Williams, Darryl	OL	6-3	304	6/10/97	26	4	Mississippi State	Bessemer, Ala.	FA-'23
64	Murray, Jimmy	0L	6-5	318	5/5/95	28	5	Holy Cross	Evanston, IL	FA-'23
78	Sutherland, Keaton	OL	6-5	316	2/12/97	26	4	Texas A&M	Flower Mound, Texas	FA-'23
83	Harris, Jacob	WR	6-5	211	4/16/97	26	3	Central Florida	Palm Harbor, Fla.	FA-'23
87	Pederson, Josh	TE	6-5	235	9/22/97	26	1	Lousiana-Monroe	Overland Park, Kan.	FA-'23
92	Otomewo, Esezi	DL	6-5	282	3/9/99	24	2	Minnesota	Indianapolis, Ind.	FA'-23
97	Mondeaux, Henry	DL	6-4	280	9/19/95	28	5	Oregon	Portland, OR	UFA (NYG)-'23
Injured F	eserve (6)							•		
13	Kirk, Christian	WR	5-11	200	11/16/96	27	6	Texas A&M	Scottsdale, Ariz.	UFA (ARZ)-'22
39	Agnew, Jamal	WR	5-10	190	4/3/95	28	7	San Diego	San Diego, Calif.	UFA (DET)-'21
51	Miller, Ventrell	LB	6-0	232	1/15/99	24	R	Florida	Lakeland, Fla.	D4-'23
74	Robinson, Cam	0L	6-6	335	10/9/95	28	7	Alabama	West Monroe, La.	D2-'17
75	Hodges, Cooper	OL	6-4	305	7/13/00	23	R	Appalachian State	Glen St. Mary's, Fla.	D7-'23
83	Moore, Jaylon	WR	5-11	198	7/1/97	26	4	Tennessee-Martin	Memphis, TN	FA-'22
Injured F	leserve - Designated For Return (1)		5_11	105	9/27/99	24	R	Putgers	Washington D.C	D6-'23
۷1	Braswell, Christian	СВ	5-11	185	7/2//79	24	К	Rutgers .	Washington, D.C.	D0- 23
Roster E	kemption (1) Claybrooks, Chris	СВ	5-9	180	7/17/97	26	4	Memphis	Nashville, Tenn.	D7-'20
					-			·	•	



# **DEPTH CHART**

		(4 (5 ) 1 (40 0000)	
		(As of December 12, 2023)  OFFENSE	
WD	O Oaksia Bidlass		
WR	0 Calvin Ridley	<u>14 Elijah Cooks</u>	
LT LG	72 Walker Little	17 Chandles Brown	
	76 Ezra Cleveland	67 Chandler Brewer	
C	79 Luke Fortner	69 Tyler Shatley	
RG	68 Brandon Scherff	73 Blake Hance	
RT	77 Anton Harrison	70 Cole Van Lanen	
TE	17 Evan Engram		
TE	89 Luke Farrell	85 Brenton Strange	
QB	16 Trevor Lawrence	3 C.J. Beathard	12 Nathan Rourke
RB	1 Travis Etienne Jr.	4 Tank Bigsby	25 D'Ernest Johnson
WR	11 Parker Washington		
WR	7 Zay Jones	15 Tim Jones	
		DEFENSE	
NT	94 Folorunso Fatukasi	90 Angelo Blackson	
DE	52 DaVon Hamilton	99 Jeremiah Ledbetter	
DE	95 Roy Robertson-Harris	96 Adam Gotsis	93 Tyler Lacy
WILL	41 Josh Allen	91 Dawuane Smoot	56 Yasir Abdullah
SAM	44 Travon Walker	45 K'Lavon Chaisson	
LB	23 Foyesade Oluokun	50 Shaquille Quarterman	
LB	33 Devin Lloyd	48 Chad Muma	57 Caleb Johnson
СВ	31 Darious Williams		
СВ	32 Tyson Campbell	30 Montaric Brown	
СВ	37 Tre Herndon	34 Gregory Junior	
FS	5 Andre Cisco	20 Daniel Thomas	26 Antonio Johnson
SS	2 Rayshawn Jenkins	42 Andrew Wingard	== <del>== ===============================</del>
		SPECIALISTS	
K	10 Brandon McManus	3FEGIALISTS	
Н	9 Logan Cooke		
LS	46 Ross Matiscik		
P	9 Logan Cooke		
PR	11 Parker Washington		
KR	25 D'Ernest Johnson		
		PRONUNCIATION GUID	F
Vacin A	hdullah		<b>E</b> ndon Tray
	bdullahathard		ndon Tray atiscik MATTA-sick
	n Chaisson		umaM00-ma
	Etienne Jr		de Oluokun Foy-eh-sa-day oh-LOU-a-kin
Luke Fa	arrell	FAIR-ull Brandor	n Scherff SCHER-eff

Folorunso Fatukasi ...... fow-low-RUNE-so faa-too-KAH-see

Dawuane Smoot ...... duh-WAHN

# **POSITIONAL ROSTER**

NO.	NAME	POS.	HT.	WT.	AGE	EXP.	COLLEGE	HOMETOWN	HOW ACQ.
					QUA	RTERB	ACKS (3)		
3	Beathard, C.J.	QB	6-2	215	30	7	Iowa	Franklin, Tenn.	UFA (S.F.)-'21
12	Rourke, Nathan	QB	6-1	210	25	R	Ohio	Victoria, British Columbia	FA-'23
16	Lawrence, Trevor	QB	6-6	220	24	3	Clemson	Cartersville, Ga.	D1-'21
					RUN	NING B	ACKS (3)		
1	Etienne Jr., Travis	RB	5-10	215	24	3	Clemson	Jennings, La.	D1-'21
4	Bigsby, Tank	RB	5-11	215	21	R	Auburn	LaGrange, Ga.	D3-'23
25	Johnson, D'Ernest	RB	5-10	208	27	5	South Florida	Immokalee, Fla.	UFA (CLE) - '23
					WID	E RECEI	VERS (5)		
0	Ridley, Calvin	WR	6-1	190	28	5	Alabama	Fort Lauderdale, Fla.	T (ATL)-'22
7	Jones, Zay	WR	6-2	200	28	7	East Carolina	Austin, Texas	UFA (L.V.)-'22
11	Washington, Parker	WR	5-10	204	21	R	Penn State	Sugarland, Texas	D6-'23
14	Cooks, Elijah	WR	6-4	215	25	R	San Jose State	Atascadero, Calif.	FA-'23
15	Jones, Tim	WR	6-1	200	25	2	Southern Mississippi	Biloxi, Miss.	FA-'21
						GHT EN	IDS (3)		
17	Engram, Evan	TE	6-3	240	29	7	Mississippi	Powder Springs, Ga.	UFA (NYG)-'22
85	Strange, Brenton	TE	6-4	253	22	R	Penn State	Parkersburg, W. Va.	D2-'23
89	Farrell, Luke	TE	6-5	250	26	3	Ohio State	Perry, Ohio	D5-'21
							LINE (9)		
67	Brewer, Chandler	OL	6-6	320	26	4	Middle Tennessee State	Florence, AL	FA- '23
68	Scherff, Brandon	0L	6-5	315	31	9	Iowa	Denison, Iowa	UFA (WAS)-'22
69	Shatley, Tyler	0L	6-3	305	32	10	Clemson	Icard, N.C.	FA-'14
70	Van Lanen, Cole	OL OL	6-5 6-7	312 325	25 24	3 3	Wisconsin	Green Bay, Wis.	T (G.B.)-'22
72 73	Little, Walker Hance, Blake	OL OL	6-7 6-5	310	24 27	3	Stanford Northwestern	Houston, Texas Jacksonville, Ill.	D2-'21 FA-'23
76	Cleveland. Ezra	OL OL	6-6	312	25	4	Boise State	Spanaway, Wash.	T (MIN)-'23
77	Harrison, Anton	OL.	6-4	315	21	R	Oklahoma	Washington, D.C.	D1-'23
79	Fortner, Luke	OL	6-4	307	25	2	Kentucky	Sylvania, Ohio	D3-'22
					LINI	FBACK	ERS (10)		
23	Oluokun, Foyesade	LB	6-2	230	28	6	Yale	St. Louis, Mo.	UFA (ATL)-'22
33	Lloyd, Devin	LB	6-3	235	25	2	Utah	Chula Vista, Calif.	D1-'22
41	Allen, Josh	OLB	6-5	255	26	5	Kentucky	Montclair, N.J.	D1-'19
44	Walker, Travon	OLB	6-5	272	22	2	Georgia	Thomaston, Ga.	D1-'22
45	Chaisson, K'Lavon	OLB	6-3	245	24	4	LSU	Houston, Texas	D1-'20
48	Muma, Chad	LB	6-3	239	24	2	Wyoming	Lone Tree, Colo.	D3-'22
50	Quarterman, Shaquille	LB	6-0	240	26	4	Miami (Fla.)	Orange Park, Fla.	D4-'20
56 57	Abdullah, Yasir	OLB LB	6-1 6-2	240 220	23 25	R 3	Louisville	Miramar, Fla.	D5-'23 W (CHI)-'22
91	Johnson, Caleb Smoot, Dawuane	OLB	6-3	275	28	3 7	Houston Baptist Illinois	Point Loma, Calif. Groveport, Ohio	W (CHI)-22 FA-'23
71	Silloot, Dawdalle	GEB	0.0	270			ACKS (10)	Groveport, orno	1 A-25
2	Lambina Davishavan	C	/ 1	200				Ct Determinant Fla	LIEA (LAO) 101
2 5	Jenkins, Rayshawn	S S	6-1 6-0	200 210	29 23	7 3	Miami (Fla.)	St. Petersburg, Fla.	UFA (LAC)-'21 D3-'21
20	Cisco, Andre Thomas, Daniel	S	5-10	215	25	4	Syracuse Auburn	Queens, N.Y. Montgomery, Ala.	D5a-'20
26	Johnson, Antonio	S	6-2	198	22	R	Texas A&M	East St. Louis, Ill.	D5-'23
30	Brown, Montaric	СВ	6-0	190	24	2	Arkansas	Ashdown, Ark.	D7-'22
31	Williams, Darious	CB	5-9	187	30	6	Alabama-Birmingham	Jacksonville, Fla.	UFA (LAR)-'22
32	Campbell, Tyson	СВ	6-1	195	23	3	Georgia	Miramar, Fla.	D2-'21
34	Junior, Gregory	CB	6-0	190	24	2	Ouachita Baptist	Crossett, Ark.	D6-'22
37	Herndon, Tre	СВ	5-11	190	27	6	Vanderbilt	Chattanooga, Tenn.	FA-'18
42	Wingard, Andrew	S	6-0	200	27	5	Wyoming	Arvada, Colo.	FA-'19
					DEF	ENSIVE	LINE (7)		
52	Hamilton, DaVon	DT	6-4	335	26	4	Ohio State	Pickerington, Ohio	D3-'20
90	Blackson, Angelo	DT	6-4	319	31	6	Auburn	Bear, Del.	FA-'23
93	Lacy, Tyler	DL	6-4	279	24	R	Oklahoma State	Sachse, Texas	D4-'23
94	Fatukasi, Folorunso	DL DL	6-4 6-5	318 290	28 30	6 7	Connecticut	Far Rockaway, N.Y.	UFA (NYJ)-'22
95 96	Robertson-Harris, Roy Gotsis, Adam	DL	6-3 6-4	290 290	30	8	Texas-El Paso Georgia Tech	Oakland, Calif. Melbourne, Australia	UFA (CHI)-'21 FA-'21
96 99	Ledbetter, Jeremiah	DL	6-3	299	29	6	Arkansas	Gainesville, Ga.	FA-21 FA-'21
,,	Leabetter, Ser erriari							SameSvitte, Od.	1 A-21
0	Cooks Logs	P	4_F	220		ECIALI:		Dorbun Miss	DEL MO
9 10	Cooke, Logan McManus, Brandon	K	6-5 6-3	230 201	28 32	6 10	Mississippi State Temple	Darbun, Miss. Lansdale, Pa.	D7b-'18 FA-'23
46	Matiscik, Ross	LS	6-0	240	27	4	Baylor	McKinney, Texas	FA-23 FA-'20
40	ויוםנוסכות, ועשס	LJ	0 0	240	21	-	Daytoi	MCMINICY, TEXAS	FA-20

# **HOW BUILT**

YEAR	DRAFTEES (25)	FREE AGENTS (16)	COLLEGE FREE AGENTS (5)	TRADES/WAIVERS (4)	PRACTICE SQUAD (2)	SUP. DRAFT (0)
2014		OL Tyler Shatley (FA-'14)				
2018	P Logan Cooke (7)		CB Tre Herndon (FA-'18)			
2019	OLB Josh Allen (1)		S Andrew Wingard (FA-'19)			
2020	OLB K'Lavon Chaisson (1) DT DaVon Hamilton (3) LB Shaquille Quarterman (4) S Daniel Thomas (5)		LS Ross Matiscik (FA-'20)			
2021	RB Travis Etienne Jr. (1) QB Trevor Lawrence (1) CB Tyson Campbell (2) QL Walker Little (2) S Andre Cisco (3) TE Luke Farrell (5)	QB C.J. Beathard (UFA S.F '21) DL Adam Gotsis (FA-'21) S Rayshawn Jenkins (UFA LAC -'21) D. Jeremiah Ledbetter (FA- '21) DL Roy Robertson-Harris (UFA CHI -'21)	WR Tim Jones (FA-'21)			
2022	OLB Travon Walker (1) LB Devin Lloyd (1b) OL Luke Fortner (3) LB Chad Muma (3) CB Gregory Junior (6) CB Montaric Brown (7)	TE Evan Engram (UFA NYG - 122) DL Folorunso Fatukasi (UFA NYJ - 122) WR Zay Jones (UFA L.V 22) LB Foyesade Oluokun (UFA ATL - 22) OL Brandon Scherff (UFA WAS - 22) CB Darious Williams (UFA LAR - 22)		LB Caleb Johnson (W CHI - '22) WR Calvin Ridley (T ATL - '22) OL Cole Van Lanen (T G.B '22)		
2023	OL Anton Harrison (1) TE Brenton Strange (2) RB Tank Bigsby (3) DL Tyler Lacy (4) OLB Yasir Abdullah (5) S Antonio Johnson (5) WR Parker Washington (6)	DT Angelo Blackson (FA-'23) OL Blake Hance (FA-'23) K Brandon McManus (FA-'23) OLB Dawuane Smoot (FA-'23)	WR Elijah Cooks (FA-'23)	OL Ezra Cleveland (T MIN -'23)	OL Chandler Brewer (FA- '23) QB Nathan Rourke (FA-23)	



# **PLAYER PARTICIPATION**

	AT IND	KC	HOU	ATL	2023 F	EGULAR S IND	EASON JAC AT NO	KSONVILL AT PIT	E JAGUAR SF	S PLAYER I	PARTICIPATI AT HOU	ON CIN	AT CLE								
PLAYERS	9/10	9/17	9/24	10/1	10/8	10/15	10/19	10/29	11/12	11/19	11/26	12/4	12/10	12/17	12/24	12/31	1/7	GP	GS	DNP	IN
Yasir Abdullah	P	Р	Р	Р	P	N	N	N	N	N	N	N	N	-	-	-	-	5	0	0	8
Jamal Agnew	P	Р	P	N	Р	P	WR	Р	Р	IR	IR	IR	IR	-	-	-	-	8	1	0	1
Josh Allen Ben Bartch	LG	WILL LG	WILL LG	WILL P	WILL	WILL	WILL	WILL P	WILL PS	WILL PS	NOT	NOT	NOT	-	-	-	-	13	13	0	0
C.J. Beathard	X	X	P	X	X	P	X	X	P	P	X	P	X	-	-	-	-	5	0	8	0
Tank Bigsby	P	P	P	P	P	P	P	P	P	P	P	P	P	-	-	-	-	13	0	0	0
Angelo Blackson	P	Р	Р	Р	Р	Р	Р	Р	N	Р	Р	N	Р	1	-	-	-	11	0	0	2
Christian Braswell	N	Р	Р	Р	N	IR	IR	IR	IR	IR	IR	IR	IRD	-	-	-	-	3	0	0	2
Chandler Brewer	PS	PS	PS	PS	PS	PS P	PS	PS	PS	PS	PS	N	P	-	-	-	-	1	0	0	1
Montaric Brown Tevaughn Campbell	P PS	P PS	X PS	X PS	P PS	PS	CB P	CB P	N PS	CB PS	CB PS	N PS	CB X	-	-	-	-	9	5	2	0
Tyson Campbell	CB	CB	CB	CB	CB	CB	N	N	CB	N	N	CB	N	-	-	-	-	8	8	0	5
K'Lavon Chaisson	P	P	P	P	P	P	P	P	P	P	P	P	P	-	-	-	-	13	0	0	0
Andre Cisco	FS	FS	FS	FS	FS	FS	FS	N	FS	FS	FS	FS	FS	-	-	-	-	12	12	0	1
Chris Claybrooks	#	#	#	#	#	#	#	#	#	#	#	#	#	-	-	-	-	0	0	0	0
Ezra Cleveland	^	^	^	^	^	^	^	^	P	P	P	LG	LG	-	-	-	-	5	2	0	0
D.J. Coleman	PS PS	PS PS	PS PS	PS PS	PS PS	PS PS	PS PS	PS PS	PS PS	PS PS	PS PS	PS PS	PS PS	-	-	-	-	0	0	0	0
Snoop Conner Logan Cooke	P	P	P	P	P	P	P	P	P	P	P	P	P	-	-	-	-	13	0	0	0
Elijah Cooks	N N	N	N	N	N	P	P	P	P	N	N N	N N	P	-	-	-	-	5	0	0	8
Coy Cronk	PS	PS	PS	PS	PS	PS	PS	^	^	^	^	^	^	-	-	-	-	0	0	0	0
De'Shaan Dixon	PS	PS	PS	PS	PS	PS	PS	PS	PS	PS	PS	PS	PS	-	-	-	-	0	0	0	0
Evan Engram	TE	TE	TE	TE	TE	Р	TE	TE	TE	TE	TE	TE	TE	-	-	-	-	13	12	0	0
Travis Etienne Jr.	RB	RB	RB	RB	RB	RB	RB	RB	RB	RB	RB	RB	RB	-	-	-	-	13	13	0	0
Luke Farrell	P	P	TE	P	TE	TE	P	TE	TE	P	P	P	P	-	-	-	-	13	5	0	0
Folorunso Fatukasi Luke Fortner	NT C	NT C	NT C	NT C	NT C	NT C	NT C	NT C	NT C	NT C	NT C	NT C	N C	-	-	-	-	12	12	0	0
Adam Gotsis	P	DE	DE	DE	P	P	P	P	DE	DE	DE	P	DE	-	-	-	-	13	7	0	0
Erick Hallett II	PS	PS	PS	PS	PS	PS	PS	PS	PS	PS	PS	PS	PS	-	-	-	-	0	0	0	0
DaVon Hamilton	IR	IR	IR	IR	IR	IRD	IRD	P	P	N	N	P	DE	-	-	-	-	4	1	0	2
Blake Hance	P	Р	Р	Р	P	Р	Р	Р	Р	Р	Р	Р	Р	-	-	-	-	13	0	0	0
Jacob Harris	PS	PS	Р	P	PS	PS	PS	PS	PS	PS	PS	PS	PS	-	-	-	-	2	0	0	0
Anton Harrison	RT	RT	RT	RT	RT	RT	RT	RT	RT	RT	RT	RT	RT	-	-	-	-	13	13	0	0
JaMycal Hasty	N	N	N	P	P CB	N	N	P	NOT	NOT	NOT	NOT	NOT	-	-	-	-	3	0	0	5
Tre Herndon	CB IR	P IR	P IR	P IR	IR	P IR	P IR	CB IR	P IR	P IR	P IR	CB IR	IR	-	-	-	-	12	0	0	0
Cooper Hodges Dequan Jackson	PS	PS	PS	PS	PS	PS	PS	PS	PS	PS	PS	PS	PS	-	-	-	-	0	0	0	0
Rayshawn Jenkins	SS	SS	SS	SS	SS	SS	SS	SS	SS	SS	SS	SS	SS	-	-	-	-	13	13	0	0
Antonio Johnson	N	N	N	N	Р	Р	Р	Р	Р	Р	Р	Р	Р	-	-	-	-	9	0	0	4
Caleb Johnson	P	Р	Р	Р	P	Р	Р	Р	Р	Р	P	P	Р	-	-	-	-	13	0	0	0
D'Ernest Johnson	P	Р	Р	Р	P	Р	Р	Р	Р	Р	Р	P	Р	-	-	-	-	13	0	0	0
Tim Jones	P	P	P	WR	P	P	P	P	P	P	P	P	P	-	-	-	-	13	1	0	0
Zay Jones	WR P	WR IR	N IR	N IR	P IR	IR	N IR	N IRD	N P	P P	WR P	WR P	WR P	-	-	-	-	7	5	0	6
Gregory Junior Christian Kirk	WR	WR	WR	WR	WR	WR	WR	WR	WR	WR	WR	WR	IR	-	-	-	-	12	12	0	0
Tyler Lacy	N	P	P	P	P	P	P	N	P	P	P	P	P	-	-	-	-	11	0	0	2
Trevor Lawrence	QB	QB	QB	QB	QB	QB	QB	QB	QB	QB	QB	QB	QB	-	-	-	-	13	13	0	0
Jeremiah Ledbetter	P	Р	Р	Р	P	NT	NT	Р	Р	Р	Р	P	Р		-	-	-	13	2	0	0
Walker Little	LT	LT	LT	LT	LT	N	N	P	LG	LG	LG	LT	N	-	-	-	-	10	9	0	3
Devin Lloyd Ross Matiscik	LB P	LB P	<b>LB</b>	N P	N P	LB P	<b>LB</b>	LB P	LB P	LB P	LB P	LB P	LB	-	-	-	-		11	0	2
Brandon McManus	P		P		P	P	P P											11			
Ventrell Miller	Р		О	P	D	D	P		•				P	-	-	-	-	13	0	0	0
Henry Mondeaux	P IR	P	P IR	P IR	P IR	P IR	P IR	P	P	P	P	Р	Р			-	-	13 13	0	0	0
	P IR		P IR	P IR	P IR	P IR	P IR		•					-	-	-	-	13	0	0	
Jaylon Moore	IR	P IR	IR	IR	IR	IR	IR	P IR	P IR	P IR	P IR	P IR	P IR	-	-		-	13 13 0	0 0 0	0 0 0	0
Jaylon Moore Chad Muma	IR ^ IR P	P IR IR P	IR ^ IR P	IR	IR ^ IR LB	IR ^ IR P	IR ^ IR P	P IR PS IR	P IR PS	P IR PS	P IR PS IR	P IR PS IR P	P IR PS IR P		-	-	-	13 13 0	0 0 0 0 0	0 0 0 0 0	0 0 0 0
Jaylon Moore Chad Muma Jimmy Murray	IR ^ IR P ^	P IR  IR  P	IR ^ IR P	IR ^ IR LB	IR  ^ IR  LB	IR  ^ IR  P	IR ^ IR P	P IR PS IR P	P IR PS IR P	P IR PS IR P	P IR PS IR P	P IR PS IR P PS	P IR PS IR P PS			-		13 13 0 0 0 13	0 0 0 0 0 0 2	0 0 0 0 0	0 0 0 0 0
Jaylon Moore Chad Muma Jimmy Murray Qadree Ollison	IR  IR  P  NOT	P IR  IR  IR  NOT	IR  IR  P  NOT	IR ^ IR LB ^ NOT	IR  IR  LB  NOT	IR ^ IR P ^ NOT	IR ^ IR P ^ NOT	P IR PS IR P PS	P IR PS IR P IR NOT	P IR PS IR P IR NOT	P IR PS IR P IR NOT	P IR PS IR P PN NOT	P IR PS IR P PN NOT		-	- - - - -		13 13 0 0 0 13 0	0 0 0 0 0 0 2 0	0 0 0 0 0 0 0	0 0 0 0 0 0
Jaylon Moore Chad Muma Jimmy Murray Qadree Ollison Foyesade Oluokun	IR ^ IR P ^	P IR  IR  P	IR ^ IR P	IR ^ IR LB	IR  ^ IR  LB	IR  ^ IR  P	IR ^ IR P	P IR PS IR P	P IR PS IR P	P IR PS IR P	P IR PS IR P	P IR PS IR P PS NOT LB	P IR PS IR P PS			-		13 0 0 0 13 0 0	0 0 0 0 0 2 0 0	0 0 0 0 0 0 0	0 0 0 0 0 0
Jaylon Moore Chad Muma Jimmy Murray Qadree Ollison Foyesade Oluokun Amani Oruwariye	IR  IR  P  NOT	P IR  IR  P NOT LB	IR  IR  P  NOT  LB	IR  IR  LB  NOT  LB	IR  IR  LB  NOT  LB	IR ^ IR P ^ NOT	IR  P  NOT  LB	P IR PS IR P PS	P IR PS IR P NOT LB	P IR PS IR P IR NOT	P IR PS IR P IR NOT	P IR PS IR P PN NOT	P IR PS IR P PS NOT LB			- - - - -		13 13 0 0 0 13 0	0 0 0 0 0 2 0 0 0	0 0 0 0 0 0 0	0 0 0 0 0 0 0
Jaylon Moore Chad Muma Jimmy Murray Qadree Ollison Foyesade Oluokun	IR  IR  P  NOT	P IR IR IR P NOT LB	IR  P  NOT  LB	IR  IR  LB  NOT  LB	IR  IR  LB  NOT  LB	IR ^ IR P ^ NOT	IR  P  NOT  LB	P IR PS IR P A PS LB	P IR PS IR P NOT LB	P IR PS IR P IR NOT	P IR PS IR P ^ NOT LB ^	P IR PS IR P PS NOT LB PS	P IR PS IR P PS NOT LB		-			13 0 0 0 13 0 0	0 0 0 0 0 2 0 0	0 0 0 0 0 0 0 0	0 0 0 0 0 0
Jaylon Moore Chad Muma Jimmy Murray Qadree Ollison Foyesade Oluokun Amani Oruwariye Esezi Otomewo Ayo Oyelola Derek Parish	IR  ^ IR  P  ^ NOT  LB  ^ PS  PS	P	IR	IR	IR	IR	IR	P IR PS IR P ^ PS LB ^ PS NOT	P IR PS IR P NOT LB  PS NOT	P IR PS IR P ^ NOT LB ^ PS NOT	P	P IR PS IR P PS NOT LB PS PS NOT NOT NOT	P IR PS IR P PS NOT LB  PS NOT	-	-	-	-	13 0 0 0 13 0 0 13 0 0 0	0 0 0 0 0 2 0 0 0 13 0 0	0 0 0 0 0 0 0 0 0 0 0	0 0 0 0 0 0 0 0 0
Jaylon Moore Chad Muma Jimmy Murray Qadree Ollison Foyesade Oluokun Amani Oruwariye Esezi Otomewo Ayo Oyelola Derek Parish Josh Pederson	IR  ^ IR  P  ^ NOT  LB  ^ PS  PS  PS  PS	P	IR  ^ IR  P  ^ NOT  LB  ^ PS  PS  PS  PS	IR	IR	IR	IR	P IR PS IR P A A A A A A A A A A A A A A A A A A	P IR PS IR P NOT LB ^ PS NOT PS	P IR PS IR P NOT LB ^ PS NOT PS	P IR PS IR P IR P NOT LB   PS NOT PS	P IR PS IR PS NOT LB PS NOT PS NOT P	P IR PS IR P PS NOT LB  PS NOT P		-	-	-	13 13 0 0 0 13 0 0 13 0 0 0	0 0 0 0 0 2 0 0 0 13 0 0 0	0 0 0 0 0 0 0 0 0 0 0 0	0 0 0 0 0 0 0 0 0 0
Jaylon Moore Chad Muma Jimmy Murray Qadree Ollison Foyesade Oluokun Amani Oruwariye Esezi Otomewo Ayo Oyelola Derek Parish Josh Pederson Gerrit Prince	IR  ^ IR  P  ^ NOT  LB  ^ PS  PS  PS  NOT	P	IR  ^ IR  P  ^ NOT  LB  ^ PS  PS  PS  NOT	IR  IR  IR  LB  NOT  LB  PS  PS  PS  NOT	IR	IR  ^ IR  P  ^ NOT  LB  ^ PS  PS  PS  NOT	IR  ^ IR  P  ^ NOT  LB  ^ PS  NOT  PS  NOT	P P IR PS IR P A A A A A A A A A A A A A A A A A A	P P IR PS IR P ^ NOT LB ^ PS NOT PS NOT	P P IR PS IR P ^ ^ NOT LB ^ ^ PS NOT PS NOT	P	P IR PS IR PS NOT LB PS NOT P NOT P NOT	P IR PS IR P PS NOT LB  PS NOT  NOT  NOT  NOT  NOT		-	-		13 0 0 0 13 0 0 13 0 0 0 0 0 0 2	0 0 0 0 0 2 0 0 0 13 0 0 0	0 0 0 0 0 0 0 0 0 0 0 0 0 0 0	0 0 0 0 0 0 0 0 0 0 0
Jaylon Moore Chad Muma Jimmy Murray Qadree Ollison Foyesade Oluokun Amani Oruwariye Esezi Otomewo Ayo Oyelola Derek Parish Josh Pederson Gerrit Prince Kendric Pryor	IR  A  IR  P  NOT  LB  A  PS  PS  PS  NOT  NOT  NOT	P	IR  ^ IR  P  NOT  LB  ^ PS  PS  PS  NOT  NOT	IR	IR  IR  LB  NOT  LB  PS  PS  NOT  NOT  NOT	IR	IR  A  IR  P  A  NOT  LB  A  PS  NOT  PS  NOT  NOT  NOT	P IR PS IR P ^ ^ PS LB ^ ^ PS NOT PS NOT NOT	P P IR PS IR P ^ NOT LB ^ S NOT PS NOT NOT	P P IR PS IR P ^ ^ NOT LB ^ PS NOT NOT NOT	P	P IR PS IR PS NOT LB PS NOT PS NOT PS	P IR PS IR P PS NOT LB ^ PS NOT LB NOT NOT		-	-		13 13 0 0 0 13 0 0 13 0 0 0 0 0 0 0	0 0 0 0 0 0 2 0 0 0 13 0 0 0 0	0 0 0 0 0 0 0 0 0 0 0 0 0 0 0 0 0 0 0	0 0 0 0 0 0 0 0 0 0 0
Jaylon Moore Chad Muma Jimmy Murray Qadree Ollison Foyesade Oluokun Amani Oruwariye Esezi Otomewo Ayo Oyelola Derek Parish Josh Pederson Gerrit Prince Kendric Pryor Shaquille Quarterman	IR  ^ IR  P  ^ NOT  LB  ^ PS  PS  PS  NOT  NOT  NOT  P	P	IR  IR  NOT  LB  PS  PS  NOT  NOT  PS  NOT  NOT  P	IR  IR  IR  LB  NOT  LB  PS  PS  PS  NOT  NOT  P	IR  A  IR  B  NOT  LB  A  PS  PS  PS  NOT  NOT  NOT  P	IR  IR  P  NOT  LB  PS  PS  PS  NOT  NOT  P	IR  IR  P  NOT  LB  PS  NOT  PS  NOT  PS  NOT  PS  NOT  PP	P P IR PS IR P A A A A A A A A A A A A A A A A A A	P P IR PS IR P ^ ^ NOT LB ^ PS NOT PS NOT NOT P	P P IR PS IR P NOT LB ^ PS NOT PS NOT PP	P P IR PS IR P P NOT PS	P IR PS IR PS NOT LB PS NOT PS NOT PS PS NOT PS PS PS PS NOT PP NOT PS PS PS PS PS NOT PS PS NOT PS NOT PS PS NOT PS NOT PS PS NOT PS NO	P IR PS IR P P PS NOT LB NOT P NOT P	-	-	-		13 13 0 0 0 13 0 0 13 0 0 0 0 0 13 0 0 0 13 0 0 0 13 0 0 0 0 0 0 0 0 0 0 0 0 0	0 0 0 0 0 0 2 0 0 13 0 0 0 0 0	0 0 0 0 0 0 0 0 0 0 0 0 0 0 0 0 0 0 0	0 0 0 0 0 0 0 0 0 0 0 0 0 0 0
Jaylon Moore Chad Muma Jimmy Murray Qadree Ollison Foyesade Oluokun Amani Oruwariye Esezi Otomewo Ayo Oyelola Derek Parish Josh Pederson Gerrit Prince Kendric Pryor Shaquille Quarterman Sammis Reyes	IR  P  NOT  LB  P  PS  PS  NOT  NOT  PS  PS  RET	P	IR  A  IR  P  A  NOT  LB  A  PS  PS  NOT  NOT  NOT  RET	IR  IR  IR  LB  NOT  LB  PS  PS  PS  NOT  NOT  NOT  RET	IR  A  IR  LB  A  NOT  LB  A  PS  PS  PS  NOT  NOT  NOT  P  RET	IR  IR  P  NOT  LB  PS  PS  PS  NOT  NOT  NOT  RET	IR  A  IR  P  NOT  LB  A  PS  NOT  PS	P P IR PS IR PS IR PS LB ^ PS NOT PS NOT NOT P RET	P P IR PS IR PS IR P ^ NOT LB ^ PS NOT PS NOT NOT NOT PS RET	P P IR PS IR PS IR P ^ NOT LB ^ PS NOT PS NOT NOT NOT P RET	P IR PS NOT PS NOT P RET	P IR PS IR P PS NOT LB PS NOT P NOT PS RET	P IR PS IR P P P PS NOT LB	-		-		13 0 0 0 13 0 0 13 0 0 0 0 0 2 0 0	0 0 0 0 0 0 2 0 0 0 13 0 0 0 0 0 0 0 0 0 0 0 0 0 0 0	0 0 0 0 0 0 0 0 0 0 0 0 0 0 0 0 0 0 0	0 0 0 0 0 0 0 0 0 0 0 0 0 0 0
Jaylon Moore Chad Muma Jimmy Murray Qadree Ollison Foyesade Oluokun Amani Oruwariye Esezi Otomewo Ayo Oyelola Derek Parish Josh Pederson Gerrit Prince Kendric Pryor Shaquille Quarterman Sammis Reyes Calvin Ridley	IR  ^ IR  P  ^ NOT  LB  ^ PS  PS  PS  NOT  NOT  NOT  P	P	IR  IR  NOT  LB  PS  PS  NOT  NOT  PS  NOT  NOT  P	IR  IR  IR  LB  NOT  LB  PS  PS  PS  NOT  NOT  P	IR  A  IR  B  NOT  LB  A  PS  PS  PS  NOT  NOT  NOT  P	IR  IR  P  NOT  LB  PS  PS  PS  NOT  NOT  P	IR  IR  P  NOT  LB  PS  NOT  PS  NOT  PS  NOT  PS  NOT  PP	P P IR PS IR P A A A A A A A A A A A A A A A A A A	P P IR PS IR P ^ ^ NOT LB ^ PS NOT PS NOT NOT P	P P IR PS IR P NOT LB ^ PS NOT PS NOT PP	P P IR PS IR P P NOT PS	P IR PS IR PS NOT LB PS NOT PS NOT PS PS NOT PS PS PS PS NOT PP NOT PS PS PS PS PS NOT PS PS NOT PS NOT PS PS NOT PS NOT PS PS NOT PS NO	P IR PS IR P P PS NOT LB NOT P NOT P	-	-	-		13 13 0 0 0 13 0 0 13 0 0 0 0 0 13 0 0 0 13 0 0 0 13 0 0 0 0 0 0 0 0 0 0 0 0 0	0 0 0 0 0 0 2 0 0 13 0 0 0 0 0	0 0 0 0 0 0 0 0 0 0 0 0 0 0 0 0 0 0 0	0 0 0 0 0 0 0 0 0 0 0 0 0 0 0
Jaylon Moore Chad Muma Jimmy Murray Qadree Ollison Foyesade Oluokun Amani Oruwariye Esezi Otomewo Ayo Oyelola Derek Parish Josh Pederson Gerrit Prince Kendric Pryor Shaquille Quarterman Sammis Reyes	IR  A  IR  P  NOT  LB  A  PS  PS  PS  NOT  NOT  NOT  P  RET  WR	P IR A IR P A A IN OT LB A A A A A A A A A A A A A A A A A A	IR  A  IR  P  A  NOT  LB  A  A  PS  PS  PS  NOT  NOT  NOT  P  RET  WR	IR  A  IR  NOT  LB  A  PS  PS  PS  NOT  NOT  P  RET  WR	IR  A  IR  B  NOT  LB  A  PS  PS  NOT  NOT  P  RET  WR	IR  A  IR  P  A  NOT  LB  A  PS  PS  PS  NOT  NOT  NOT  NOT  P  RET  WR	IR  A  IR  P  A  NOT  LB  A  A  NOT  PS  NOT  PS  NOT  PS  NOT  NOT  P  RET  WR	P IR PS IR P A A A A A A A A A A A A A A A A A A	P P IR PS IR PS IR P ^ ^ NOT LB ^ ^ NOT PS NOT PS NOT NOT PS NOT NOT PRET WR	P P IR PS IR PS IR P ^ ^ NOT LB ^ ^ NOT PS NOT PS NOT NOT PS NOT WR RET WR	P P IR PS IR P P P P P P P P P P P P P P P P P P	P IR PS IR P P PS NOT LB PS PS NOT P NOT P RET WR	P IR PS IR P PS NOT LB A A PS NOT NOT P RET WR					13 0 0 0 13 0 0 13 0 0 0 0 2 0 0 13 0 0 13 0 0 13 0 0 13 0 0 0 13 0 0 0 0 0 0 0 0 0 0 0 0 0	0 0 0 0 0 0 2 0 0 0 13 0 0 0 0 0 0 0 0 0 0 0 0 0 0 0	0 0 0 0 0 0 0 0 0 0 0 0 0 0 0 0 0 0 0	0 0 0 0 0 0 0 0 0 0 0 0 0 0
Jaylon Moore Chad Muma Jimmy Murray Qadree Oltison Foyesade Oluokun Amani Oruwariye Esezi Otomewo Ayo Oyelola Derek Parish Josh Pederson Gerrit Prince Kendric Pryor Shaquille Quarterman Sammis Reyes Calvin Ridley Roy Robertson-Harris Cam Robinson Nathan Rourke	IR  IR  P  NOT  LB  NOT  NOT  P  RET  R/SUS  R/SUS  PS	P IR  IR  IR  P  NOT LB  PS PS PS PS NOT P RET WR DE R/SUS PS	IR  A  IR  P  A  NOT  LB  A  PS  PS  NOT  NOT  NOT  PS  PS  RET  WR  DE  R/SUS  PS	IR  A  IR  B  NOT  LB  A  PS  PS  NOT  NOT  PS  PS  NOT  NOT  PS  PS  NOT  NOT  PS  RET  WR  DE  R/SUS  PS	IR  IR  LB  NOT  LB  PS  PS  PS  NOT  NOT  NOT  P  RET  WR  DE  OL  PS	IR  A  IR  P  NOT  LB  A  PS  PS  NOT  NOT  PS  PS  NOT  NOT  PS  PS  LT  PS	IR  ^ IR  P  P  ^ NOT  LB  ^ NOT  PS  NOT  NOT  PS  NOT  NOT  PS  NOT  NOT  P  RET  WR  DE  LT  N	P IR PS IR P P S LB	P P IR PS IR P P P P P P P P P P P P P P P P P P	P P IR PS IR P P P P P P P P P P P P P P P P P P	P IR PS IR P NOT LB  NOT PS NOT PS NOT PS NOT PS T NOT PF RET WR DE LT PS	P IR PS IR PS NOT PS NOT P NOT P RET WR PS IR PS	P IR PS IR P PS NOT LB    PS NOT  NOT P RET WR DE IR					13 13 0 0 0 13 0 0 0 0 0 0 0 0 0 0 13 0 0 0 13 0 0 0 0 13 0 0 0 0 0 0 0 0 0 0 0 0 0	0 0 0 0 0 0 2 0 0 0 13 0 0 0 0 0 0 0 0 0 0 0 0 0 0 0	0 0 0 0 0 0 0 0 0 0 0 0 0 0 0 0 0 0 0	0 0 0 0 0 0 0 0 0 0 0 0 0 0 0 0 0 0 0
Jaylon Moore Chad Muma Jimmy Murray Qadree Ollison Foyesade Oluokun Amani Oruwariye Esezi Otonewo Ayo Oyelola Derek Parish Josh Pederson Gerrit Prince Kendric Pryor Shaquille Quarterman Sammis Reyes Calvin Ridley Roy Robertson-Harris Cam Robinson Nathan Rourke Brandon Scherff	IR	P IR IR P NOT LB A PS PS PS NOT P RET WR DE R/SUS RG	IR  A  IR  P  A  NOT  NOT  P  RET  WR  DE  R/SUS  RG	IR  IR  IR  LB  NOT  PS  PS  NOT  P  RET  WR  DE  R/SUS  PS  RG	IR  A  IR  LB  A  NOT  NOT  P  RET  WR  DE  OL  PS  RG	IR  A  IR  P  NOT  LB  A  PS  PS  NOT  NOT  P  RET  WR  DE  LT  PS  RG	IR  A  IR  P  A  NOT  PS  NOT  PS  NOT  PS  NOT  PS  NOT  P  RET  WR  DE  LT  N  RG	P IR PS IR P P S LB S NOT PS NOT PS NOT PS RET WR DE LT PS RG	P IR PS NOT LB NOT LB NOT NOT PS NOT NOT PS RET	P IR PS NOT LB NOT PS NOT NOT PS NOT PS NOT PS RET	P IR PS IR P NOT LB NOT PS NOT PS NOT PS NOT LT PS RET WR R R R R R R R R R R R R R R R R R R	P	P IR PS IR P P S NOT LB					13 13 0 0 0 13 0 0 0 0 0 0 0 0 0 0 0 0 0	0 0 0 0 0 0 0 0 0 0 0 0 0 0 0 0 0 0 0	0 0 0 0 0 0 0 0 0 0 0 0 0 0 0 0 0 0 0	0 0 0 0 0 0 0 0 0 0 0 0 0 0 0 0 0 0 0
Jaylon Moore Chad Muma Jimmy Murray Qadree Ollison Foyesade Oluokun Amani Oruwariye Esezi Otomewo Ayo Oyelola Derek Parish Josh Pederson Gerrit Prince Kendric Pryor Shaquille Quarterman Sammis Reyes Calvin Ridley Roy Robertson-Harris Cam Robinson Nathan Rourke Brandon Schefff Tyler Shattley	IR	P	IR	IR  A  IR  LB  A  NOT  PS  PS  NOT  P  RET  WR  DE  R/SUS  PS  RG  C	IR  IR  IR  LB  NOT  LB  PS  PS  NOT  NOT  PS  RET  WR  DE  OL  PS  RG  P	IR  A  IR  P  A  NOT  PS  NOT  P  RET  WR  DE  LIT  PS  RG  LG	IR  A  IR  P  A  NOT  PS  NOT  PS  NOT  PS  NOT  P  RET  WR  DE  LT  N  RG  LG	P IR PS IR P PS LB  A PS NOT NOT P RET WR DE LT PS RG LG	P IR PS IR P NOT LB  NOT PS NOT NOT PS NOT NOT PS RET WR DE LT PS RG P	P IR PS IR P NOT LB  NOT PS NOT NOT PS NOT NOT PS RET WR DE LT PS RG P	P	P IR PS IR P P S NOT LB PS NOT P P S NOT P R IR P S NOT P R R IR P S R IR P R IR P S R IR P	P IR PS IR P PS NOT LB    NOT P NOT P RET WR DE IR N R G C					13 13 0 0 0 13 0 0 0 0 0 0 0 0 0 0 0 0 0	0 0 0 0 0 0 0 0 0 0 0 0 0 0 0 0 0 0 0	0 0 0 0 0 0 0 0 0 0 0 0 0 0 0 0 0 0 0	0 0 0 0 0 0 0 0 0 0 0 0 0 0 0 0 0 0 0
Jaylon Moore Chad Muma Jimmy Murray Qadree Oltison Foyesade Oluokun Amani Oruwariye Esezi Otomewo Ayo Oyelola Derek Parish Josh Pederson Gerrit Prince Kendric Pryor Shaquille Quarterman Sammis Reyes Calvin Ridley Roy Robertson-Harris Cam Robinson Nathan Rourke Brandon Scherff Tyler Shatley Dawuane Smoot	IR	P	IR  IR  P  NOT  LB  PS  PS  NOT  NOT  NOT  P  RET  WR  DE  R/SUS  PS  RG  P  PUP	IR  IR  IR  LB  NOT  LB  PS  PS  NOT  NOT  NOT  P  RET  WR  DE  R/SUS  PS  RG  C  PUP	IR  A  IR  LB  NOT  LB  A  PS  PS  NOT  PS  PS  NOT  P  RET  G  RG  P  PUP	IR  IR  P  NOT  LB  NOT  PS  PS  PS  NOT  NOT  P  RET  WR  DE  LT  PS  RG  LG  P	IR  IR  P  NOT  LB  NOT  PS  NOT  NOT  PS  NOT  NOT  NOT  P  REI  N  RG  LG  P	P IR PS IR P A A PS LB A A PS NOT PS NOT PS NOT PS RET WR DE LT PS RG LG P	P IR PS IR P NOT LB  NOT LB  NOT NOT PS NOT NOT PS RET WR DE LT PS RG P	P IR PS NOT LB NOT PS NOT NOT PS NOT WR DE LT PS RG P	P	P	P IR PS IR PS NOT LB ^ ^ PS NOT P NOT P NOT P NOT P RET WR DE IR N R G C P					13 13 0 0 0 0 13 0 0 0 0 0 0 0 0 0 0 0 0	0 0 0 0 0 0 0 0 0 0 0 0 0 0 0 0 0 0 0	0 0 0 0 0 0 0 0 0 0 0 0 0 0 0 0 0 0 0	0 0 0 0 0 0 0 0 0 0 0 0 0 0 0 0 0 0 0
Jaylon Moore Chad Muma Jimmy Murray Qadree Ollison Foyesade Oluokun Amani Oruwariye Esezi Otonewo Ayo Oyelola Derek Parish Josh Pederson Gerrit Prince Kendric Pryor Shaquille Quarterman Sammis Reyes Calvin Ridley Roy Robertson-Harris Cam Robinson Nathan Rourke Brandon Scherff Tyler Shatey Dawuane Shatey Dawuane Strange	IR	P	IR	IR  IR  IR  LB  NOT  LB  PS  PS  NOT  NOT  P  RET  WR  DE  R/SUS  PS  RG  C  PUP	IR  IR  IR  LB  NOT  LB  PS  PS  NOT  NOT  P  RET  WR  DE  OL  PS  RG  P  P  P  P  P  P  P  P  P  P  P  P  P	IR	IR  IR  P  NOT  LB  S  NOT  PS  NOT  NOT  PS  NOT  NOT  PC  RET  WR  DE  LT  N  RG  LG  P	P IR PS IR P P PS LB A A PS NOT PS NOT PS NOT PS RET WR DE LT LT PS RG LG P	P IR PS IR P NOT LB NOT PS NOT PS NOT PS NOT PS RET WR DE LT LT PS RG P P	P IR PS IR P NOT LB NOT PS NOT NOT PS NOT NOT PS REI UT PS RG P P TE	P	P	P IR PS IR P PS NOT LB    NOT P NOT P RET WR DE IR N R G C					13 13 0 0 0 13 0 0 0 0 0 0 0 0 0 0 0 0 13 0 0 0 0	0 0 0 0 0 0 0 0 0 0 0 0 0 0 0 0 0 0 0	0 0 0 0 0 0 0 0 0 0 0 0 0 0 0 0 0 0 0	0 0 0 0 0 0 0 0 0 0 0 0 0 0 0 0 0 0 0
Jaylon Moore Chad Muma Jimmy Murray Qadree Ollison Foyesade Oluokun Amani Oruwariye Esezi Otomewo Ayo Oyelola Derek Parish Josh Pederson Gerrit Prince Kendric Pryor Shaquille Quarterman Sammis Reyes Calvin Ridley Roy Robertson-Harris Cam Robinson Nathan Rourke Brandon Scherff Tyler Shatley Dawuane Smoot Brenton Strange Leonard Taylor	IR	P	IR	IR  IR  IR  IR  LB  NOT  LB  PS  PS  NOT  NOT  PF  RET  WR  DE  R/SUS  PS  RO  C  PUP  P  R/SUS	IR	IR  IR  P  NOT  LB  S  PS  NOT  NOT  PS  PS  NOT  NOT  PS  LE  PS  PS  PS  PS  PS  PS  PS  PS  PS  P	IR  IR  P  NOT  LB  NOT  PS  NOT  NOT  PS  NOT  NOT  PS  LT  N  RET  WR  CDE  LT  P  IR	P IR PS IR P PS IR IR P PS IR	P IR PS IR P NOT LB A A A S NOT NOT NOT PS RGI WR DE LT PS RG P P IR	P IR PS IR P NOT LB A A S NOT NOT NOT PS RET WR DE LT PS RG P P T IR	P IR PS IR P NOT LB A A A S NOT NOT NOT PS NOT NOT PS RET WR DE LT PS RG P P P P IR	P	P IR PS IR PS NOT LB A A A S NOT P NOT NOT NOT P RET WR DE IR N RG C P N A					13 13 0 0 0 13 0 0 0 0 13 0 0 0 0 0 0 0	0 0 0 0 0 0 0 0 0 0 0 0 0 0 0 0 0 0 0	0 0 0 0 0 0 0 0 0 0 0 0 0 0 0 0 0 0 0	0 0 0 0 0 0 0 0 0 0 0 0 0 0 0 0 0 0 0
Jaylon Moore Chad Muma Jimmy Murray Qadree Ollison Foyesade Oluokun Amani Oruwariye Esezi Otomewo Ayo Oyelola Derek Parish Josh Pederson Gerrit Prince Kendric Pryor Shaquille Quarterman Samis Reyes Calvin Ridley Roy Robertson-Harris Cam Robinson Nathan Rourke Brandon Scherff Tyler Shatley Dawuane Smoot Brenton Strange Leonard Taylor Daniel Thomas	IR	P	IR	IR  IR  IR  IB  NOT  LB  A  PS  PS  NOT  PT  NOT  PT  RET  WR  DE  R/SUS  RG  C  PUP  P  R/SUS  P	IR	IR	IR  NOT  LB  NOT  PS  NOT  NOT  PS  NOT  NOT  PC  RET  IR  PS  NOT  NOT  PS  RET  IR  R  PS  NOT  NOT  PP  RET  IR  R  R  R  R  R  R  R  R  R  R  R  R	P IR PS IR P P PS IR P P PS IR P P PS IR P P PS IR P PS IR P PS NOT PS NOT PS NOT PS RET IR P IR P IR P	P	P	P	P	P IR PS IR PS NOT LB ^ ^ PS NOT P NOT P NOT P NOT P RET IR R C C P N P P P P P P					13 13 0 0 0 0 13 0 0 0 0 0 0 0 0 0 0 0 0	0 0 0 0 0 0 0 0 0 0 0 0 0 0 0 0 0 0 0	0 0 0 0 0 0 0 0 0 0 0 0 0 0 0 0 0 0 0	0 0 0 0 0 0 0 0 0 0 0 0 0 0 0 0 0 0 0
Jaylon Moore Chad Muma Jimmy Murray Qadree Ollison Foyesade Oluokun Amani Oruvariye Esezi Otomewo Ayo Oyelola Derek Parish Josh Pederson Gerrit Prince Kendric Pryor Shaquille Quarterman Sammis Reyes Calvin Ridley Roy Robertson-Harris Cam Robinson Nathan Rourke Brandon Scherff Tyler Shatley Dawuane Smoot Brenton Strange Leonard Taylor	IR	P	IR	IR  IR  IR  IR  LB  NOT  LB  PS  PS  NOT  NOT  PF  RET  WR  DE  R/SUS  PS  RO  C  PUP  P  R/SUS	IR	IR  IR  P  NOT  LB  S  PS  NOT  NOT  PS  PS  NOT  NOT  PS  LE  PS  PS  PS  PS  PS  PS  PS  PS  PS  P	IR  IR  P  NOT  LB  NOT  PS  NOT  NOT  PS  NOT  NOT  PS  LT  N  RET  WR  CDE  LT  P  IR	P IR PS IR P PS IR IR P PS IR	P IR PS IR P NOT LB A A A S NOT NOT NOT PS RGI WR DE LT PS RG P P IR	P IR PS IR P NOT LB A A S NOT NOT NOT PS RET WR DE LT PS RG P P T IR	P IR PS IR P NOT LB A A A S NOT NOT NOT PS NOT NOT PS RET WR DE LT PS RG P P P P IR	P	P IR PS IR PS NOT LB A A A S NOT P NOT NOT NOT P RET WR DE IR N RG C P N A					13 13 0 0 0 13 0 0 0 0 13 0 0 0 0 0 0 0	0 0 0 0 0 0 0 0 0 0 0 0 0 0 0 0 0 0 0	0 0 0 0 0 0 0 0 0 0 0 0 0 0 0 0 0 0 0	0 0 0 0 0 0 0 0 0 0 0 0 0 0 0 0 0 0 0
Jaylon Moore Chad Muma Jimmy Murray Qadree Ollison Foyesade Oluokun Amani Oruwariye Esezi Otomewo Ayo Oyelola Derek Parish Josh Pederson Gerrit Prince Kendric Pryor Shaquille Quarterman Sammis Reyes Calvin Ridley Roy Robertson-Harris Cam Robinson Nathan Rourke Brandon Scherff Tyler Shatel Tyler Shatel Tyler Shatel Dawuane Smoot Brenton Strange Leonard Taylor Daniel Thomas Tommy Togiai	IR	P	IR	IR	IR	IR  IR  P  NOT  LB  PS  PS  NOT  NOT  PF  RET  WR  DE  LT  PS  RG  LG  P  TE  IR  P  NOT	IR  IR  P  NOT  LB  NOT  PS  NOT  NOT  PS  NOT  NOT  P  RET  WR  DE  LIT  N  RG  LG  P  P  IR  P  NOT	P IR PS IR P P PS IR P P PS LB A A A PS NOT NOT NOT PS RET WR DE LT T F RG LG P IR P NOT IR P NOT	P IR PS IR P NOT LB NOT PS NOT NOT PS NOT NOT PS RET WR DE LT LT PS RG P P P R RG P P P R R R P P R R R P P R R R R	P IR PS IR P NOT LB NOT PS NOT PS NOT PS NOT PS RET WR DE LT PS RG P P TE IR P NOT	P	P	P IR PS IR PS NOT LB  A PS NOT P NOT NOT P RET UR RG C P P P P P P P P P P P P P P P P P P					13 13 0 0 0 0 13 0 0 0 0 0 13 0 0 0 0 0	0 0 0 0 0 0 0 0 0 0 0 0 0 0 0 0 0 0 0	0 0 0 0 0 0 0 0 0 0 0 0 0 0 0 0 0 0 0	0 0 0 0 0 0 0 0 0 0 0 0 0 0 0 0 0 0 0
Jaylon Moore Chad Muma Jimmy Murray Qadree Ollison Foyesade Oluokun Amani Oruwariye Esezi Otomewo Ayo Oyelola Derek Parish Josh Pederson Gerrit Prince Kendric Pryor Shaquille Quarterman Sammis Reyes Calvin Ridley Roy Robertson-Harris Cam Robinson Nathan Rourke Brandon Scherff Tyler Shatel Tyler Shatel Tyler Shatel Dawuane Smoot Brenton Strange Leonard Taylor Daniel Thomas Tommy Togiai Cole Van Lanen Travon Walker Parker Washington	IR	P	IR	IR	IR	IR  IR  IR  P  NOT  LB  S  PS  PS  NOT  NOT  P  RET  WR  DE  LT  PS  RG  LG  P  TE  IR  P  NOT  P  SAM  IR	IR  IR  P  NOT  LB  NOT  PS  NOT  NOT  PS  NOT  NOT  PI  RET  WR  LIT  N  RG  LG  P  IR  P  IR  P  SAM  IR	P IR PS IR PS IR P PS LB A A A PS NOT NOT NOT NOT PS RET WR DE LT F RG LG P IR P NOT N NOT NOT NOT NOT NOT NOT NOT NOT N	P IR PS IR P NOT LB NOT PS NOT NOT PS NOT NOT PS RET WR DE LT PS RG P P P IR P P NOT N NOT N SAM IR	P IR PS IR PS IR P NOT LB NOT PS NOT PS NOT PS RET WR DE LT PS RG P P TE IR P NOT N SAM P	P	P   IR   PS   IR   PS   IR   PS   IR   PS   IR   PS   IR   PS   PS   PS   PS   PS   PS   PS   P	P IR PS IR PS NOT LB A A PS NOT P NOT P NOT P RET IR R G C P P R S AM WR					13 13 0 0 0 0 0 13 0 0 0 0 0 0 0 0 0 0 0	0 0 0 0 0 0 0 0 0 0 0 0 0 0 0 0 0 0 0	0 0 0 0 0 0 0 0 0 0 0 0 0 0 0 0 0 0 0	0 0 0 0 0 0 0 0 0 0 0 0 0 0 0 0 0 0 0
Jaylon Moore Chad Muma Jimmy Murray Qadree Oltison Foyesade Oluokun Amani Oruwariye Esezi Otomewo Ayo Oyelola Derek Parish Josh Pederson Gerrit Prince Kendric Pryor Shaquille Quarterman Sammis Reyes Calvin Ridley Roy Robertson-Harris Cam Robinson Nathan Rourke Brandon Scherff Tyler Shatey Dawuane Smoot Brenton Strange Leonard Taylor Daniel Thomas Tommy Togiai Cole Van Lanen Travon Walker Parker Washington Darious Williams	IR	P	IR	IR	IR	IR  IR  IR  P  NOT  LB  S  PS  NOT  NOT  PS  PS  NOT  NOT  P  RET  WR  DE  LT  PS  RG  P  TE  IR  P  NOT  PS  RG  CB	IR  IR  P  NOT  LB  NOT  PS  NOT  NOT  PS  NOT  NOT  PI  RET  WR  GE  LT  N  RG  P  P  IR  P  NOT  NOT  P  RET  NOT  ROT  P  SAM  IR  CB	P IR PS IR P PS IR IR PS NOT PS NOT PS NOT PS RET WR DE LT PS RG LG P P IR P NOT P IR P RET NOT RET C RET	P IR PS IR P NOT LB A A A PS NOT PS NOT PS NOT PS NOT PS RET WR DE LT PS RG P P IR P P IR P NOT P S RG P C B C B C B C B C B C B C B C B C B C	P IR PS IR P NOT LB A A A PS NOT PI RET II PS RG P P II R P NOT PS RG P C B C B C B C B C B C B C B C B C B C	P	P   R   R   P   F   F   F   F   F   F   F   F   F	P IR PS IR PS NOT LB A A A A PS NOT P NOT NOT P RET WR DE IR N RG C P N RG C P N RG C P N RG C C P S S M R R R C C C C C C C C C C C C C C C C					13 13 0 0 0 0 13 0 0 0 0 0 0 0 0 0 0 0 0	0 0 0 0 0 0 0 0 0 0 0 0 0 0 0 0 0 0 0	0 0 0 0 0 0 0 0 0 0 0 0 0 0 0 0 0 0 0	0 0 0 0 0 0 0 0 0 0 0 0 0 0 0 0 0 0 0
Jaylon Moore Chad Muma Jimmy Murray Qadree Ollison Foyesade Oluokun Amani Oruwariye Esezi Otomewo Ayo Oyelola Derek Parish Josh Pederson Gerrit Prince Kendric Pryor Shaquille Quarterman Sammis Reyes Calvin Ridley Roy Robertson-Harris Cam Robinson Nathan Rourke Brandon Scherff Tyler Shattley Dawuane Smoot Brenton Strange Leonard Taylor Daniel Thomas Tommy Toglai Cote Van Lanen Travon Walker Parker Washington Darious Williams Darryt Williams	IR	P	IR	IR  IR  IR  IR  IB  NOT  LB  PS  PS  NOT  NOT  P  RET  WR  DE  R/SUS  P  P  R/SUS  R/SUS  P  R/SUS  R/SUS	IR	IR	IR	P IR PS IR	P IR PS IR P NOT LB A A PS NOT PS REG P P P RET RG P P R P R RG P P P P	P	P	P	P IR PS IR PS NOT LB ^ ^ PS NOT P NOT P NOT P RET IR R G C P S R G C P S S AM WR C B P S S AM WR C B P S R C C P S S AM WR C C P S S C C P S S C C C C C C C C C C					13 13 0 0 0 0 13 0 0 0 0 0 0 0 0 0 0 0 0	0 0 0 0 0 0 0 0 0 0 0 0 0 0 0 0 0 0 0	0 0 0 0 0 0 0 0 0 0 0 0 0 0 0 0 0 0 0	0 0 0 0 0 0 0 0 0 0 0 0 0 0 0 0 0 0 0
Jaylon Moore Chad Muma Jimmy Murray Qadree Ollison Foyesade Oluokun Amani Oruvariye Esezi Otomewo Ayo Oyelola Derek Parish Josh Pederson Gerrit Prince Kendric Pryor Shaquille Quarterman Sammis Reyes Calvin Ridley Roy Robertson-Harris Cam Robinson Nathan Rourke Brandon Scherff Tyler Shatey Dawuane Smoot Brenton Strange Leonard Taylor Daniel Thomas Tommy Togiai Cole Van Lanen Travon Walker Parker Washington Danious Williams	IR	P	IR	IR	IR	IR  IR  IR  P  NOT  LB  S  PS  NOT  NOT  PS  PS  NOT  NOT  P  RET  WR  DE  LT  PS  RG  P  TE  IR  P  NOT  PS  RG  CB	IR  IR  P  NOT  LB  NOT  PS  NOT  NOT  PS  NOT  NOT  PI  RET  WR  GE  LT  N  RG  P  P  IR  P  NOT  NOT  P  RET  NOT  ROT  P  SAM  IR  CB	P IR PS IR P PS IR IR PS NOT PS NOT PS NOT PS RET WR DE LT PS RG LG P P IR P NOT P IR P RET NOT RET C RET	P IR PS IR P NOT LB A A A PS NOT PS NOT PS NOT PS NOT PS RET WR DE LT PS RG P P IR P P IR P NOT P S RG P C B C B C B C B C B C B C B C B C B C	P IR PS IR P NOT LB A A A PS NOT PI RET II PS RG P P II R P NOT PS RG P C B C B C B C B C B C B C B C B C B C	P	P   R   R   P   F   F   F   F   F   F   F   F   F	P IR PS IR PS NOT LB A A A A PS NOT P NOT NOT P RET WR DE IR N RG C P N RG C P N RG C P N RG C C P S S M R R R C C C C C C C C C C C C C C C C					13 13 0 0 0 0 13 0 0 0 0 0 0 0 0 0 0 0 0	0 0 0 0 0 0 0 0 0 0 0 0 0 0 0 0 0 0 0	0 0 0 0 0 0 0 0 0 0 0 0 0 0 0 0 0 0 0	0 0 0 0 0 0 0 0 0 0 0 0 0 0 0 0 0 0 0

LEGEND

CAPS=Starter, P=Player was a substitution, X=Did Not Play (Non-injury), N=On Inactive List, PS=Practice Squad, NOT=Not on Roster, IR=Injured Reserve, RET=Reserve/Retired, #=Roster Exemption, IRD=Injured Reserve - Designated For Return, R/SUS=Reserve/League Susp., PUP=Active/PUP, ^=With Other Team



# **GAME-BY-GAME STARTERS**

2023 REGULAR SEASON														
	OFFENSE													
DATE OPPONENT	WR	WR	LT	LG	С	RG	RT	TE	QB	RB	WR	TE		
9/10 at Indianapolis	C. Kirk	Z. Jones	W. Little	B. Bartch	L. Fortner	B. Scherff	A. Harrison	E. Engram	T. Lawrence	T. Etienne Jr.	C. Ridley			
9/17 Kansas City	C. Kirk	Z. Jones	W. Little	B. Bartch	L. Fortner	B. Scherff	A. Harrison	E. Engram	T. Lawrence	T. Etienne Jr.	C. Ridley			
9/24 Houston	C. Kirk		W. Little	B. Bartch	L. Fortner	B. Scherff	A. Harrison	E. Engram	T. Lawrence	T. Etienne Jr.	C. Ridley	L. Farrell		
10/1 Atlanta	C. Kirk	T. Jones	W. Little	T. Shatley	L. Fortner	B. Scherff	A. Harrison	E. Engram	T. Lawrence	T. Etienne Jr.	C. Ridley			
10/8 at Buffalo	C. Kirk		C. Robinson	W. Little	L. Fortner	B. Scherff	A. Harrison	E. Engram	T. Lawrence	T. Etienne Jr.	C. Ridley	L. Farrell		
10/15 Indianapolis	C. Kirk		C. Robinson	T. Shatley	L. Fortner	B. Scherff	A. Harrison	B. Strange	T. Lawrence	T. Etienne Jr.	C. Ridley	L. Farrell		
10/19 at New Orleans	C. Kirk	J. Agnew	C. Robinson	T. Shatley	L. Fortner	B. Scherff	A. Harrison	E. Engram	T. Lawrence	T. Etienne Jr.	C. Ridley			
10/29 at Pittsburgh	C. Kirk		C. Robinson	T. Shatley	L. Fortner	B. Scherff	A. Harrison	E. Engram	T. Lawrence	T. Etienne Jr.	C. Ridley	L. Farrell		
11/12 San Francisco	C. Kirk		C. Robinson	W. Little	L. Fortner	B. Scherff	A. Harrison	E. Engram	T. Lawrence	T. Etienne Jr.	C. Ridley	L. Farrell		
11/19 Tennessee	C. Kirk		C. Robinson	W. Little	L. Fortner	B. Scherff	A. Harrison	E. Engram	T. Lawrence	T. Etienne Jr.	C. Ridley	B. Strange		
11/26 at Houston	C. Kirk	Z. Jones	C. Robinson	W. Little	L. Fortner	B. Scherff	A. Harrison	E. Engram	T. Lawrence	T. Etienne Jr.	C. Ridley			
12/4 Cincinnati	C. Kirk	Z. Jones	W. Little	E. Cleveland	L. Fortner	B. Scherff	A. Harrison	E. Engram	T. Lawrence	T. Etienne Jr.	C. Ridley			
12/10 at Cleveland	P. Washington	Z. Jones	E. Cleveland	T. Shatley	L. Fortner	B. Scherff	A. Harrison	E. Engram	T. Lawrence	T. Etienne Jr.	C. Ridley			
12/17 Baltimore														
12/24 at Tampa Bay														
12/31 Carolina														
1/7 at Tennessee														

	2023 REGULAR SEASON														
	DEFENSE														
DATE	OPPONENT	NT	DL	DL	OLB	LB	LB	OLB	СВ	СВ	FS	SS	NICKEL	S	
9/10	at Indianapolis		F. Fatukasi	R. Robertson-Harris	J. Allen	F. Oluokun	D. Lloyd	T. Walker	T. Campbell	D. Williams	A. Cisco	R. Jenkins	T. Herndon		
9/17	Kansas City	A. Gotsis	F. Fatukasi	R. Robertson-Harris	J. Allen	F. Oluokun	D. Lloyd	T. Walker	T. Campbell	D. Williams	A. Cisco	R. Jenkins			
9/24	Houston	A. Gotsis	F. Fatukasi	R. Robertson-Harris	J. Allen	F. Oluokun	D. Lloyd	T. Walker	T. Campbell	D. Williams	A. Cisco	R. Jenkins			
10/1	Atlanta	A. Gotsis	F. Fatukasi	R. Robertson-Harris	J. Allen	F. Oluokun	C. Muma	T. Walker	T. Campbell	D. Williams	A. Cisco	R. Jenkins			
10/8	at Buffalo		F. Fatukasi	R. Robertson-Harris	J. Allen	F. Oluokun	C. Muma	T. Walker	T. Campbell	D. Williams	A. Cisco	R. Jenkins	T. Herndon		
10/15	Indianapolis	J. Ledbetter	F. Fatukasi	R. Robertson-Harris	J. Allen	F. Oluokun	D. Lloyd	T. Walker	T. Campbell	D. Williams	A. Cisco	R. Jenkins			
10/19	at New Orleans	J. Ledbetter	F. Fatukasi	R. Robertson-Harris	J. Allen	F. Oluokun	D. Lloyd	T. Walker	M. Brown	D. Williams	A. Cisco	R. Jenkins			
10/29	at Pittsburgh		F. Fatukasi	R. Robertson-Harris	J. Allen	F. Oluokun	D. Lloyd	T. Walker	M. Brown	D. Williams	A. Wingard	R. Jenkins	T. Herndon		
11/12	San Francisco	A. Gotsis	F. Fatukasi	R. Robertson-Harris	J. Allen	F. Oluokun	D. Lloyd	T. Walker	T. Campbell	D. Williams	A. Cisco	R. Jenkins			
11/19	Tennessee	A. Gotsis	F. Fatukasi	R. Robertson-Harris	J. Allen	F. Oluokun	D. Lloyd	T. Walker	M. Brown	D. Williams	A. Cisco	R. Jenkins			
11/26	at Houston	A. Gotsis	F. Fatukasi	R. Robertson-Harris	J. Allen	F. Oluokun	D. Lloyd	T. Walker	M. Brown	D. Williams	A. Cisco	R. Jenkins			
12/4	Cincinnati		F. Fatukasi	R. Robertson-Harris	J. Allen	F. Oluokun	D. Lloyd	T. Walker	T. Campbell	D. Williams	A. Cisco	R. Jenkins	T. Herndon		
12/10	at Cleveland	A. Gotsis	D. Hamilton	R. Robertson-Harris	J. Allen	F. Oluokun	D. Lloyd	T. Walker	M. Brown	D. Williams	A. Cisco	R. Jenkins			
12/17	Baltimore														
12/24	at Tampa Bay														
12/31	Carolina														
1/7	at Tennessee														

Rookies underlined.

# **WEEK-BY-WEEK LEADERS**

		SCORIN	G _	RUSHING YA	\RDS	RECEPTION	NS	RECEIVII YARDS		TACKLE	s _	SOLO TACK	(LES	SACKS		INTERCEPTIO	INS.	FORCEI FUMBLE		RECOVER FUMBLE		PASSING YA	RDS	CARRIE	ES
DATE	OPPONENT	PLAYER	_	PLAYER		PLAYER		PLAYER		PLAYER		PLAYER		PLAYER				PLAYER		PLAYER		PLAYER		PLAYER	NO.
	at Colts	B. McManus		T. Etienne Jr.		C. Ridley		C. Ridley		F. Oluokun		F. Oluokun		J. Allen		T. Campbell	1	A. Cisco T. Campbell	1	D. Lloyd		T. Lawrence			18
09/1 7	Chiefs	B. McManus	9	T. Etienne Jr.	40	C. Kirk	11	C. Kirk	110	D. Lloyd	11	F. Oluokun R. Jenkins	6	K. Chaisson	1.0	A. Cisco	1	T. Herndon D. Williams	1	F. Oluokun	1	T. Lawrence	216	T. Etienne Jr.	12
09/2 4	Texans	T. Bigsby C. Kirk	6	T. Etienne Jr.	88	E. Engram	7	E. Engram	67	F. Oluokun	14	F. Oluokun	8									T. Lawrence	279	T. Etienne Jr.	19
10/0 1	Falcons	B. McManus	11	T. Etienne Jr.	55	C. Kirk	8	C. Kirk	84	F. Oluokun	9	F. Oluokun	8	J. Allen	3.0	D. Williams A. Cisco	1	J. Allen	1	F. Oluokun A. Blackson	1	T. Lawrence	207	T. Etienne Jr.	20
10/0 8	at Bills	T. Etienne Jr.	14	T. Etienne Jr.	136	C. Ridley	7	C. Ridley	122	D. Williams	7	D. Williams	7			D. Williams	1	D. Williams	1	T. Walker	1	T. Lawrence	315	T. Etienne Jr.	26
10/1 5	Colts	B. McManus	13	T. Etienne Jr.	55	E. Engram	7	C. Kirk	49	F. Oluokun	15	F. Oluokun	10	J. Allen K. Chaisson		R. Jenkins A. Cisco D. Williams	1	J. Allen	1	-		T. Lawrence	181	T. Etienne Jr.	18
10/1 9	at Saints	T. Etienne Jr.	12	T. Lawrence	59	C. Kirk	6	C. Kirk	90	F. Oluokun	14	F. Oluokun	9	D. Smoot	1.0	F. Oluokun	1	D. Smoot	1			T. Lawrence	204	T. Etienne Jr.	14
10/2 9	at Steelers	B. McManus	12	T. Etienne Jr.	79	E. Engram	10	E. Engram	88	F. Oluokun	11	F. Oluokun	9	J. Allen	2.0	A. Wingard A. Johnson	1	F. Oluokun	1			T. Lawrence	292	T. Etienne Jr.	24
11/1 2	49ers	B. McManus	3	T. Etienne Jr.	35	C. Kirk	6	C. Kirk	104	D. Lloyd	10	D. Lloyd	7	F. Oluokun	2.0							T. Lawrence	185	T. Etienne Jr.	9
11/1 9	Titans	T. Lawrence C. Ridley	12	T. Etienne Jr.	52	C. Ridley	7	C. Ridley	103	D. Lloyd	11	D. Lloyd	5	F. Oluokun A. Cisco T. Walker J. Allen	0.5					F. Oluokun	1	T. Lawrence	262	T. Etienne Jr.	14
11/2 6	at Texans	B. McManus	10	T. Etienne Jr.	56	E. Engram C. Ridley	5	C. Kirk C. Ridley	89	F. Oluokun	11	F. Oluokun	8	J. Allen	2.5			-				T. Lawrence	364	T. Etienne Jr.	20
12/0 4	Bengals	B. McManus	7	T. Etienne Jr.	45	E. Engram	9	E. Engram	82	F. Oluokun		F. Oluokun D. Lloyd	8	J. Allen	1.5	J. Allen	1					T. Lawrence	258	T. Etienne Jr.	11
12/1 0	at Browns	E. Engram	12	T. Etienne Jr.	35	E. Engram	11	E. Engram	95	D. Lloyd	11	M. Brown	7	A. Johnson	1.0	D. Williams	1	A. Wingard A. Johnson	1	D. Lloyd J. Ledbetter		T. Lawrence	257	T. Etienne Jr.	14
12/1 7	Ravens			-																		-			
12/2 4	at Buccanee rs			-				-														-			
12/3 1	Panthers			-																		-			
01/0 7	at Titans	-		-				-		-				-		-		-				-			
	TIMES LED UDING TIES)	B. MCMANUS		T. ETIENNE JR.	12	E. ENGRAM	6	C. KIRK	6	F. OLUOKUN	8	F. OLUOKUN	9	J. ALLEN	7	D. WILLIAMS	4	D. WILLIAMS J. ALLEN	2	F. OLUOKUN	3	T. LAWRENCE	13	T. ETIENNE JR.	13

# **DEFENSIVE STATS**

POS.	PLAYER	TKL.	AST.	TOTAL	TFL	SACKS/YDS.	PR	FR	FF	INT./YDS.	PD
LB	F. Oluokun	90	48	138	8	2.5/13.0	7	3	1	1/24	5
LB	D. Lloyd	57	42	99	1	0.0/0.0	0	2	0	0/0	7
S	R. Jenkins	52	25	77	4	0.0/0.0	0	0	0	1/24	7
S	A. Cisco	38	18	56	1	0.5/3.5	1	0	1	3/39	4
OLB	J. Allen	33	17	50	13	13.5/99.5	24	0	2	1/8	1
СВ	D. Williams	35	7	42	2	0.0/0.0	0	0	2	4/72	19
CB	T. Campbell	26	14	40	1	0.0/0.0	0	0	1	1/0	4
СВ	T. Herndon	25	12	37	1	0.0/0.0	3	0	1	0/0	6
OLB	T. Walker	15	20	35	5	5.0/25.5	13	1	0	0/0	2
СВ	M. Brown	21	8	29	0	0.0/0.0	0	0	0	0/0	4
S	A. Wingard	19	8	27	0	0.0/0.0	1	0	1	1/0	2
DL	R. Robertson-Harris	10	15	25	1	1.5/11.5	9	0	0	0/0	0
DL	A. Gotsis	15	7	22	2	0.0/0.0	5	0	0	0/0	1
DL	J. Ledbetter	5	14	19	1	0.0/0.0	1	1	0	0/0	1
DL	F. Fatukasi	11	7	18	3	0.0/0.0	2	0	0	0/0	1
DT	A. Blackson	8	5	13	2	0.0/0.0	0	3	0	0/0	0
LB	C. Muma	5	7	12	0	0.0/0.0	0	0	0	0/0	2
СВ	G. Junior	7	4	11	2	0.0/0.0	0	0	0	0/0	1
OLB	K. Chaisson	7	3	10	4	2.0/11.0	7	0	0	0/0	1
OLB	D. Smoot	6	2	8	0	1.0/6.0	2	0	1	0/0	0
DL	T. Lacy	3	5	8	0	0.0/0.0	2	0	0	0/0	1
S	A. Johnson	5	2	7	0	1.0/4.0	1	0	1	1/23	2
DT	D. Hamilton	0	2	2	0	0.0/0.0	0	0	0	0/0	0
OLB	Y. Abdullah	1	0	1	0	0.0/0.0	1	0	0	0/0	0
	JAGUARS TOTALS	494	292	786	51	27.0/174.0	79	10	11	13/190	71
	OPP. TOTALS	560	283	843	67	33.0/192.0	75	11	16	10/100	59
Ast.=Assist, TFL=	Tackle for a Loss, PR=Pressures, Int.=Interception, FR=Fumble F	Recovery, FF=Forced Fumble, F	D=Pass Defense								
DOC -	2023 JAGUARS SPECIAL TEAMS		CACKC		ITEDOEDTIONS	DEFENSIVE STAT		240050	DEFENCED	PDECCI	

POS.	PLAYER	TKL.	AST.	COMB.
LS	Matiscik, Ross	8	0	8
S	Thomas, Daniel	6	0	6
S	Wingard, Andrew	3	1	4
LB	Muma, Chad	3	0	3
S	Johnson, Antonio	2	1	3

S	Thomas, Daniel	6	0	6
S	Wingard, Andrew	3	1	4
LB	Muma, Chad	3	0	3
S	Johnson, Antonio	2	1	3
LB	Johnson, Caleb	2	1	3
LB	Quarterman, Shaquille	1	1	2
CB	Herndon, Tre	1	0	1
K	McManus, Brandon	1	0	1
S	Jenkins, Rayshawn	0	1	1
	TOTALS	27	5	32

				<b>DEFENSIVE STATS BY</b>	RAN	K			
SACKS		INTERCEPTI	ONS	TACKLES FOR LOS	SS	PASSES DEFE	NSED	PRESSUR	ES
PLAYER	NO.	PLAYER	NO.	PLAYER	NO.	PLAYER	NO.	PLAYER	NO.
J. Allen	13.5	D. Williams	4	J. Allen	13	D. Williams	19	J. Allen	24
T. Walker	5.0	A. Cisco	3	F. Oluokun	8	R. Jenkins	7	T. Walker	13
F. Oluokun	2.5	J. Allen	1	T. Walker	5	D. Lloyd	7	R. Robertson-Ha	arris 9
K. Chaisson	2.0	T. Campbell	1	K. Chaisson	4	T. Herndon	6	K. Chaisson	7
R. Robertson-Harris	1.5	R. Jenkins	1	R. Jenkins	4	F. Oluokun	5	F. Oluokun	7
A. Johnson	1.0	A. Johnson	1	F. Fatukasi	3	M. Brown	4	A. Gotsis	5
D. Smoot	1.0	F. Oluokun	1	A. Blackson	2	T. Campbell	4	T. Herndon	3
A. Cisco	0.5	A. Wingard	1	A. Gotsis	2	A. Cisco	4	F. Fatukasi	2
				G. Junior	2	A. Johnson	2	T. Lacy	2
				D. Williams	2	C. Muma	2	D. Smoot	2
				T. Campbell	1	T. Walker	2	Y. Abdullah	1
				A. Cisco	1	A. Wingard	2	A. Cisco	1
				T. Herndon	1	J. Allen	1	A. Johnson	1
				J. Ledbetter	1	K. Chaisson	1	J. Ledbetter	1
				D. Lloyd	1	F. Fatukasi	1	A. Wingard	1
				R. Robertson-Harris	: 1	A. Gotsis	1		
						G. Junior	1		
						T. Lacy	1		
						I Ledhetter	1		

# **BIG PLAYS**

		RUSH	IES			RECEPT	IONS			RETURNS		
DATE OPPONENT	GAIN	PLAYER	QTR	DR RESULT	GAIN	PLAYER	QTR	DR RESULT	GAIN	PLAYER	QTR	DR RESULT
09/10 at Indianapolis	11	Trevor Lawrence	4	TD	24	Calvin Ridley	1	TD	48	Jamal Agnew (PR)	4	Punt
	26t	Travis Etienne Jr.	4	TD	29	Calvin Ridley	2	TD				
					26	Evan Engram	3	FG				
09/17 Kansas City	18	Trevor Lawrence	4	Downs	26	Calvin Ridley	2	FG				
					45	Christian Kirk	3	FG				
09/24 Houston	11	Travis Etienne Jr.	3,	TD	28	Evan Engram	3	FG	33	Jamal Agnew (KR)	3	TD
	16	Travis Etienne Jr.	3	TD	21	Calvin Ridley	4'	TD				
					26t	Christian Kirk	4	TD				
10/01 Atlanta	22	Trevor Lawrence	1	TD	30t	Calvin Ridley	1	TD	61t	Darious Williams (INT)	2	INT
	10	Trevor Lawrence	4	FG	30	Christian Kirk	1	FG				
10/08 at Buffalo	11	Calvin Ridley	1	TD	30	Christian Kirk	1	TD				
	11	Trevor Lawrence	3,	Punt	20	Christian Kirk	1	FG				
	31	Travis Etienne Jr.	3,	Punt	22	Travis Etienne Jr.	2	Fumble				
	10	Travis Etienne Jr.	4'	TD	20	Calvin Ridley	4	TD				
	11	Travis Etienne Jr.	4'	TD	32	Calvin Ridley	4	TD				
	35t	Travis Etienne Jr.	4	TD								
10/15 Indianapolis	22t	Travis Etienne Jr.	2	TD	29t	Christian Kirk	2	TD	53	Jamal Agnew (KR)	4	FG
	19	D'Ernest Johnson	3	TD								
10/19 at New Orleans	26	Trevor Lawrence	2'	TD	21	Evan Engram	1	TD				
	17t	Travis Etienne Jr.	2'	TD	44t	Christian Kirk	4	TD				
	11	Travis Etienne Jr.	4	Punt								
	23	Trevor Lawrence	4	Punt								
10/29 at Pittsburgh	10	Trevor Lawrence	1	FG	26	Calvin Ridley	1	FG				
	12	Travis Etienne Jr.	2	INT	29	Christian Kirk	1	Fumble				
	10	Travis Etienne Jr.	2	FG	27	Calvin Ridley	2	INT				
	13	Travis Etienne Jr.	4	Punt	56t	Travis Etienne Jr.	3	TD				
					34	Evan Engram	4	FG				
11/12 San Francisco	16	Travis Etienne Jr.	2	Fumble	26	Christian Kirk	3	INT				
					39	Christian Kirk	3	Fumble				
11/19 Tennessee	18	Calvin Ridley	2	FG	20	Christian Kirk	1	TD				
	11	Travis Etienne Jr.	3	TD	34	Calvin Ridley	2	FG				
					34	D'Ernest Johnson	3	TD				
					26	Calvin Ridley	3,	TD				
					20t	Calvin Ridley	3	TD				
11/26 at Houston	20	Travis Etienne Jr.	4	Punt	21	Evan Engram	1	FG				
					42	D'Ernest Johnson	2	TD				
					42	Luke Farrell	2	FG				
					57	Christian Kirk	2	Half				
					45	Calvin Ridley	3	TD				
12/04 Cincinnati	10	Calvin Ridley	1	TD	26	Christian Kirk	1	TD	33	Parker Washington (KR)	3	Punt
	11	Travis Etienne Jr.	2	TD	21	Calvin Ridley	2'	TD				
	13	Travis Etienne Jr.	5	Punt	22t	Evan Engram	2'	TD				
					23	Zay Jones	3	TD				
					21	Evan Engram	4'	Miss FG				
					24	Zay Jones	4	Miss FG				
12/10 at Cleveland	16	Travis Etienne Jr.	1	Punt	23	Evan Engram	2	INT				
12/17 Baltimore										-		
12/24 at Tampa Bay			-							-		
12/31 Carolina										-		
TBD at Tennessee			-									

<sup>&#</sup>x27; - result within the same drive

# **BIG YARDAGE GAMES**

			2023 REGULAR SEASO	N BIG YARDAGE GA	MES										
	100-YARD PASS RECEIVERS														
DATE	OPPONENT	PLAYER	REC.	YDS.	AVG.	LG	TD								
9/10	at Colts	Calvin Ridley	8	101	12.6	29	1								
9/17	vs. Chiefs	Christian Kirk	11	110	10.0	45	0								
10/8	at Bills	Calvin Ridley	7	122	17.4	32	0								
11/12	vs. 49ers	Christian Kirk	6	104	17.3	39	0								
11/19	vs. Titans	Calvin Ridley	7	103	14.7	34	2								
			100-YAR	D RUSHERS											
DATE	OPPONENT	PLAYER	ATT.	YDS.	AVG.	LG	TD								
10/8	at Bills	Travis Etienne Jr.	26	136	5.2	35T	2								
			300-YAR	D PASSERS											
DATE	OPPONENT	PLAYER	ATT.	YDS.	COMP.	LG	TD								
10/8	at Bills	Trevor Lawrence	37	315	25	32	1								
11/26	at Texans	Trevor Lawrence	38	364	23	57	1								

	2023 OPPONENTS BIG YARDAGE GAMES													
			100-YARD PA	ASS RECEIVERS										
DATE	OPPONENT	PLAYER	REC.	YDS.	AVG.	LG	TD							
9/24	vs. Texans	Tank Dell	5	145	29.0	68T	1							
10/8	at Bills	Gabe Davis	6	100	16.7	29	1							
10/8	at Bills	Stefon Diggs	8	121	15.1	48	1							
10/15	vs. Colts	Michael Pittman Jr.	9	109	12.1	40	0							
11/12	vs. 49ers	George Kittle	3	116	38.7	66T	1							
11/26	at Texans	Nico Collins	7	104	14.9	24	1							
12/4	vs. Bengals	Ja'Marr Chase	11	149	13.5	76T	1							
100-YARD RUSHERS														
DATE	OPPONENT	PLAYER	ATT.	YDS.	AVG.	LG	TD							
10/1	vs. Falcons	Bijan Robinson	14	105	7.5	38	0							
			300-YAR	D PASSERS										
DATE	OPPONENT	PLAYER	ATT.	YDS.	COMP.	LG	TD							
9/17	vs. Chiefs	Patrick Mahomes	41	305	29	54	2							
10/8	at Bills	Josh Allen	40	359	27	48	2							
10/15	vs. Colts	Gardner Minshew II	55	329	33	45	1							
10/19	at Saints	Derek Carr	55	301	33	21	1							
11/26	at Texans	C.J. Stroud	36	304	26	34	2							
12/4	vs. Bengals	Jake Browning	37	354	32	76T	1							
2/10	at Browns	Joe Flacco	45	311	26	41T	3							

# TAKEAWAY/GIVEAWAY CHART

		FOF	RCED TURNOV	'ERS		TURN	NOVERS CONV	ERTED		OUTCOME
DATE	OPPONENT	FUM	INTS	TOTAL	TD	FG	PTS.	PTS. PCT.	TD PCT.	NET DIFF.
09/10	Jacksonville	2	1	3	1	0	7	33.3	100.0	+1
09/10	at Indianapolis	1	1	2	1	0	7	50.0	100.0	-1
00/17	Jacksonville	2	1	3	0	1	3	33.3	0.0	+2
09/17	Kansas City	1	0	1	0	0	0	0.0	0.0	-2
09/24	Jacksonville	0	0	0	0	0	0	0.0	0.0	-2
09/24	Houston	1	1	2	0	2	6	100.0	0.0	+2
10/01	Jacksonville	1	2	3	1	0	7	33.3	100.0	+3
10/01	Atlanta	0	0	0	0	0	0	0.0	0.0	-3
10/08	Jacksonville	1	1	2	1	0	7	50.0	100.0	0
10/08	at Buffalo	2	0	2	0	0	0	0.0	0.0	0
10/15	Jacksonville	1	3	4	2	1	17	75.0	66.7	+3
10/15	Indianapolis	0	1	1	0	0	0	0.0	0.0	-3
10/19	Jacksonville	0	1	1	1	0	7	100.0	100.0	-1
10/19	at New Orleans	2	0	2	0	2	6	100.0	0.0	+1
10/29	Jacksonville	0	2	2	0	1	3	50.0	0.0	-1
10/29	at Pittsburgh	2	1	3	0	1	3	33.3	0.0	+1
11/12	Jacksonville	0	0	0	0	0	0	0.0	0.0	-4
11/12	San Francisco	2	2	4	2	0	14	50.0	100.0	+4
11/19	Jacksonville	2	0	2	2	0	14	100.0	100.0	+2
11/19	Tennessee	0	0	0	0	0	0	0.0	0.0	-2
11/26	Jacksonville	0	0	0	0	0	0	0.0	0.0	-1
11/26	at Houston	0	1	1	1	0	7	100.0	100.0	+1
12/04	Jacksonville	0	1	1	1	0	7	100.0	100.0	+1
12/04	Cincinnati	0	0	0	0	0	0	0.0	0.0	-1
12/10	Jacksonville	2	1	3	2	0	14	66.7	100.0	-1
12/10	at Cleveland	1	3	4	2	0	14	50.0	100.0	+1
12/24										
12/31										
TBD										
	JAGUARS	11	13	24	11	3	86	58.3	78.6	+2
	OPPONENTS	12	10	22	6	5	57	50.0	54.5	-2

# **RED ZONE EFFICIENCY**

								JAGI	JARS									
		Num				Miss			Blk/					Drive End	s		Score	
Date	Opponent	Drives	TD	PAT	2-Pt.	PAT	FG	FGA	MFG	INT	Fum	Dwns	Half	Game	Pts	TD%	Pct.	Pts/Poss
09/10	at Indianapolis	3	3	3	0	0	0	0	0	0	0	0	0	0	21	100.0	100.0	7.0
09/17	Kansas City	3	0	0	0	0	2	2	0	0	0	1	0	0	6	0.0	66.7	2.0
09/24	Houston	2	1	1	0	0	1	1	0	0	0	0	0	0	10	50.0	100.0	5.0
10/01	Atlanta	1	0	0	0	0	0	0	0	0	0	1	0	0	0	0.0	0.0	0.0
10/08	at Buffalo	4	2	1	1	0	0	0	0	0	1	0	0	1	15	50.0	50.0	3.8
10/15	Indianapolis	3	2	2	0	0	1	1	0	0	0	0	0	0	17	66.7	100.0	5.7
10/19	at New Orleans	2	2	2	0	0	0	0	0	0	0	0	0	0	14	100.0	100.0	7.0
10/29	at Pittsburgh	3	0	0	0	0	1	1	0	1	1	0	0	0	3	0.0	33.3	1.0
11/12	San Francisco	2	0	0	0	0	1	1	0	0	1	0	0	0	3	0.0	50.0	1.5
11/19	Tennessee	5	3	3	0	0	2	2	0	0	0	0	0	0	27	60.0	100.0	5.4
11/26	at Houston	3	2	1	1	0	0	0	0	0	0	0	1	0	15	66.7	66.7	5.0
12/04	Cincinnati	3	3	3	0	0	0	0	0	0	0	0	0	0	21	100.0	100.0	7.0
12/10	at Cleveland	4	4	3	0	0	0	0	0	0	0	0	0	0	27	100.0	100.0	6.8
12/17	Baltimore											-			-			
12/24	at Tampa Bay				-							-						
12/31	Carolina																	
01/07	at Tennessee																	
	TOTALS	38	22	19	2	0	8	8	0	1	3	2	1	1	179	57.9	78.9	4.7

								OPPO	NENT									
		Num				Miss			Blk/					Drive End	s		Score	
Date	Opponent	Drives	TD	PAT	2-Pt.	PAT	FG	FGA	MFG	INT	Fum	Dwns	Half	Game	Pts	TD%	Pct.	Pts/Poss
09/10	at Indianapolis	3	1	1	0	0	0	0	0	0	0	2	0	0	7	33.3	33.3	2.3
09/17	Kansas City	4	2	2	0	0	1	1	0	0	0	0	0	1	17	50.0	75.0	4.3
09/24	Houston	5	2	2	0	0	3	3	0	0	0	0	0	0	23	40.0	100.0	4.6
10/01	Atlanta	2	1	1	0	0	0	0	0	0	0	1	0	0	7	50.0	50.0	3.5
10/08	at Buffalo	3	3	2	0	0	0	0	0	0	0	0	0	0	20	100.0	100.0	6.7
10/15	Indianapolis	4	2	2	0	0	1	1	0	1	0	0	0	0	17	50.0	75.0	4.3
10/19	at New Orleans	5	2	1	1	0	2	2	0	0	0	1	0	0	21	40.0	80.0	4.2
10/29	at Pittsburgh	1	0	0	0	0	1	1	0	0	0	0	0	0	3	0.0	100.0	3.0
11/12	San Francisco	4	1	1	0	0	2	2	0	0	0	1	0	0	13	25.0	75.0	3.3
11/19	Tennessee	1	1	1	0	0	0	0	0	0	0	0	0	0	7	100.0	100.0	7.0
11/26	at Houston	3	3	3	0	0	0	0	0	0	0	0	0	0	21	100.0	100.0	7.0
12/04	Cincinnati	3	3	3	0	0	0	0	0	0	0	0	0	0	21	100.0	100.0	7.0
12/10	at Cleveland	1	1	1	0	0	0	0	0	0	0	0	0	0	7	100.0	100.0	7.0
12/17	Baltimore																1	
12/24	at Tampa Bay																-	
12/31	Carolina																-	
01/07	at Tennessee																-	
	TOTALS	39	22	20	1	0	10	10	0	1	0	5	0	1	184	56.4	82.1	4.7

# **GOAL TO GO SITUATIONS**

								JAGI	JARS									
						Miss			Blk/					Drive End	s		Score	
Date	Opponent	Pos	TD	PAT	2-Pt.	PAT	FG	FGA	MFG	INT	Fum	Dwns	Half	Game	Pts	TD%	Pct.	Pts/Poss
09/10	at Indianapolis	1	1	1	0	0	0	0	0	0	0	0	0	0	7	100.0	100.0	7.0
09/17	Kansas City	1	0	0	0	0	1	1	0	0	0	0	0	0	3	0.0	100.0	3.0
09/24	Houston	1	1	1	0	0	0	0	0	0	0	0	0	0	7	100.0	100.0	7.0
10/01	Atlanta	0	0	0	0	0	0	0	0	0	0	0	0	0	0	0.0	0.0	0.0
10/08	at Buffalo	2	2	1	1	0	0	0	0	0	0	0	0	0	15	100.0	100.0	7.5
10/15	Indianapolis	2	2	2	0	0	0	0	0	0	0	0	0	0	14	100.0	100.0	7.0
10/19	at New Orleans	1	1	1	0	0	0	0	0	0	0	0	0	0	7	100.0	100.0	7.0
10/29	at Pittsburgh	1	0	0	0	0	0	0	0	1	0	0	0	0	0	0.0	0.0	0.0
11/12	San Francisco	1	0	0	0	0	0	0	0	0	1	0	0	0	0	0.0	0.0	0.0
11/19	Tennessee	3	3	3	0	0	0	0	0	0	0	0	0	0	21	100.0	100.0	7.0
11/26	at Houston	3	2	1	1	0	0	0	0	0	0	0	1	0	15	66.7	66.7	5.0
12/04	Cincinnati	2	2	2	0	0	0	0	0	0	0	0	0	0	14	100.0	100.0	7.0
12/10	at Cleveland	2	2	1	0	0	0	0	0	0	0	0	0	0	13	100.0	100.0	6.5
12/17	Baltimore			-														
12/24	at Tampa Bay											-						
12/31	Carolina																	
01/07	at Tennessee	-			-					-		-			-			
	TOTALS	20	16	13	2	0	1	1	0	1	1	0	1	0	116	80.0	85.0	5.8

								OPPO	NENT									
						Miss			Blk/					Drive End	S		Score	
Date	Opponent	Pos	TD	PAT	2-Pt.	PAT	FG	FGA	MFG	INT	Fum	Dwns	Half	Game	Pts	TD%	Pct.	Pts/Poss
09/10	at Indianapolis	2	1	1	0	0	0	0	0	0	0	1	0	0	7	50.0	50.0	3.5
09/17	Kansas City	3	1	1	0	0	1	1	0	0	0	0	0	1	10	33.3	66.7	3.3
09/24	Houston	2	1	1	0	0	1	1	0	0	0	0	0	0	10	50.0	100.0	5.0
10/01	Atlanta	0	0	0	0	0	0	0	0	0	0	0	0	0	0	0.0	0.0	0.0
10/08	at Buffalo	2	2	1	0	0	0	0	0	0	0	0	0	0	13	100.0	100.0	6.5
10/15	Indianapolis	2	2	2	0	0	0	0	0	0	0	0	0	0	14	100.0	100.0	7.0
10/19	at New Orleans	3	1	1	0	0	1	1	0	0	0	1	0	0	10	33.3	66.7	3.3
10/29	at Pittsburgh	1	0	0	0	0	1	1	0	0	0	0	0	0	3	0.0	100.0	3.0
11/12	San Francisco	1	0	0	0	0	0	0	0	0	0	1	0	0	0	0.0	0.0	0.0
11/19	Tennessee	1	1	1	0	0	0	0	0	0	0	0	0	0	7	100.0	100.0	7.0
11/26	at Houston	2	2	2	0	0	0	0	0	0	0	0	0	0	14	100.0	100.0	7.0
12/04	Cincinnati	3	3	3	0	0	0	0	0	0	0	0	0	0	21	100.0	100.0	7.0
12/10	at Cleveland	0	0	0	0	0	0	0	0	0	0	0	0	0	0	0.0	0.0	0.0
12/17	Baltimore									-								
12/24	at Tampa Bay																	
12/31	Carolina																	
01/07	at Tennessee																	
	TOTALS	22	14	13	0	0	4	4	0	0	0	3	0	1	109	63.6	81.8	5.0

W	EEK 1	: JAG	UAF	RS 31, COLT	TS 21																	SI	EPT	EMBE	R 10, 2023
100	AL 🚭	SUAR	s										C	) COL	TS										
# RECD LOST POSS OBTAINED BEGAN PLAYS YDS PEN NET 1ST ENDED GIVEN UP #													#	RECD	LOST	POSS	OBTAINED	BEGAN	PLAYS	YDS	PEN	NET	1ST	ENDED	GIVEN UP
1	13:35	12:42	0:53	Punt	JAX 37	3	6	0	6	0	JAX 43	Punt	1	15:00	13:35	1:25	Kickoff	IND 25	3	0	0	0	0	IND 25	Punt
2	10:25	05:18	5:07	Punt	JAX 39	9	61	0	61	4	IND 9	Touchdown	2	12:42	10:25	2:17	Punt	IND 6	3	9	0	9	0	IND 15	Punt
3	14:57	13:08	1:49	Kickoff	JAX 25	4	28	5	33	2	IND 42	Interception	3	05:18	14:57	5:21	Kickoff	IND 25	11	75	0	75	6	JAX 2	Touchdown
4	11:55	10:16	1:39	Downs	JAX 16	3	4	0	4	0	JAX 20	Punt	4	13:08	11:55	1:13	Interception	JAX 25	4	9	0	9	0	JAX 16	Downs
5	08:51	04:56	3:55	Downs	JAX 43	7	57	0	57	3	IND 18	Touchdown	5	10:16	08:51	1:25	Punt	JAX 48	4	11	-5	6	0	JAX 42	Downs
6	04:09	01:03	3:06	Fumble	JAX 32	6	25	0	25	2	IND 43	Punt	6	04:56	04:09	0:47	Kickoff	IND 24	3	26	15	41	2	JAX 41	Fumble
7	15:00	14:00	1:00	Kickoff	JAX 16	3	-1	0	-1	0	JAX 15	Punt	7	01:03	00:00	1:03	Punt	IND 8	3	6	0	6	1	IND 19	End Half
8	11:25	08:31	2:54	Kickoff	JAX 25	8	48	0	48	2	IND 27	Field Goal	8	14:00	11:25	2:35	Punt	IND 37	6	63	0	63	4	JAX 39	Touchdown
9	06:28	04:25	2:03	Punt	JAX 42	4	9	0	9	0	IND 49	Downs	9	08:31	06:28	2:03	Kickoff	IND 25	3	-4	0	-4	0	IND 21	Punt
10	03:10	02:27	0:43	Fumble	JAX 46	1	-10	-10	-20	0	JAX 36	Fumble	10	04:25	03:10	1:15	Downs	IND 49	4	7	0	7	0	JAX 42	Fumble
11	02:27	01:03	1:24	Kickoff	JAX 25	3	7	0	7	0	JAX 32	Punt	11	01:03	14:47	1:16	Punt	IND 27	3	7	-10	-3	0	IND 24	Punt
12	14:47	12:52	1:55	Punt	JAX 43	4	9	0	9	0	IND 48	Downs	12	12:52	10:46	2:06	Downs	IND 48	3	-3	5	2	0		Punt
13	10:46	05:14	5:32	Punt	IND 46	10	46	0	46	5	IND 1	Touchdown	13	05:14	05:00	0:14	Kickoff	IND 25	2	0	0	0	0	IND 25	Interception
14	05:00	04:08	0:52	Interception	IND 44	3	44	0	44	2	IND 26	Touchdown	14	04:08	00:45	3:23	Kickoff	IND 25	17	74	0	74	5	JAX 1	Downs
15	00:45	00:00	0:45	Downs	JAX 1	2	0	0	0	0	JAX 2	End Game													

١	VEEK 2	: JAG	JAR:	S 9, CHIEFS	17																		SEF	PTEMBI	R 17, 2023
	🐯 JAG	UARS											H	CHII	EFS										
#	# RECD LOST POSS OBTAINED BEGAN PLAYS YDS PEN NET 1ST ENDED GIVEN UP #														LOST	POSS	OBTAINED	BEGAN	PLAYS	YDS	PEN	NET	1ST	ENDED	GIVEN UP
1	1   15:00   10:52   4:08   Kickoff   JAX 25   7   29   0   29   2   KC 46   Punt   1														09:12	1:40	Punt	KC 10	3	9	0	9	0	KC 19	Punt
2	09:12	08:46	0:26	Punt	JAX 31	3	0	5	5	0	JAX 36	Punt	2	08:46	04:16	4:30	Punt	KC 14	9	59	-10	49	3	JAX 37	Punt
3	04:16	14:51	4:25	Punt	JAX 2	7	21	11	32	2	JAX 34	Punt	3	12:59	10:57	2:02	Kickoff	KC 25	5	27	0	27	1	KC 39	Fumble
4	14:51	12:59	1:52	Muffed Punt	KC 17	4	8	-5	3	0	KC 14	Field Goal	4	10:54	09:41	1:13	Fumble	KC 43	2	1	-5	-4	0	KC 39	Interception
5	10:57	10:54	0:03	Fumble	KC 37	1	-5	0	-5	0	KC 37	Fumble	5	04:04	00:27	3:37	Downs		7	55	-5	50	3	JAX 9	Touchdown
6	09:41	04:04	5:37	Interception	JAX 12	11	33	5	38	3	KC 45	Downs	6	15:00	11:30	3:30	Kickoff	KC 19	7	81	0	81	3	JAX 9	Touchdown
7	00:27	00:00	0:27	Kickoff	JAX 25	5	44	0	44	2	KC 31	Field Goal	7	08:25	04:45	3:40	Punt	KC 9	6	31	-18	13	1	KC 22	Punt
8	11:30	08:25	3:05	Kickoff	JAX 25	5	13	0	13	1	JAX 38	Punt	8	03:45	01:59	1:46	Punt	KC 23	3	-6	0	-6	0	KC 17	Punt
9	04:45	03:45	1:00	Punt	JAX 35	3	1	-5	-4	0	JAX 31	Punt	9	13:43	08:10	5:33	Kickoff	KC 25	13	65	-10	55	5	JAX 20	Field Goal
1	01:59	13:43	3:16	Punt	JAX 23	9	63	10	73	3	KC 4	Field Goal	10	04:18	00:00	4:18	Downs	KC 16	10	77	0	77	3	JAX 6	End Game
1	08:10	04:18	3:52	Kickoff	JAX 25	12	59	0	59	5	KC 16	Downs													

٧	VEEK 3	: JAG	UAR	S 17, TE	EXANS 3	37																SE	PT	EMBER	24, 2023
	💎 JAG	UARS	5										£.	<b>⋫TE</b> 〉	ANS										
#	RECD														LOST	POSS	OBTAINED	BEGAN	PLAYS	YDS	PEN	NET	1ST	ENDED	GIVEN UP
1	1   13:25   11:32   1:53   Punt   HOU 48   6   18   0   18   1   HOU 30   Missed FG												1	15:00	13:25	1:35	Kickoff	H0U 13	3	5	0	5	0	HOU 18	Punt
2 07:35 04:25 3:10 Kickoff JAX 25 5 26 -5 21 1 JAX 46 Punt												2	11:32	07:35	3:57	Missed FG	HOU 38	7	62	0	62	3	JAX 1	Touchdown	
3	01:43	11:51	4:52	Punt	JAX 17	11	50	0	50	3	HOU 33	Blocked FG	3	04:25	01:43	2:42	Punt	HOU 20	6	35	-5	30	2		Punt
4	07:27	04:55	2:32	Kickoff	JAX 23	4	27	-5	22	1	JAX 45	Punt	4	11:51	07:27	4:24	Blocked FG	JAX 41	7	46	-5	41	3	JAX 4	Touchdown
5	03:54	01:04	2:50	Punt	JAX 31	7	37	0	37	2	HOU 45	Fumble	5	04:55	03:54	1:01	Punt	H0U 15	3	5	-5	0	0	HOU 15	Punt
6	15:00	11:17	3:43	Kickoff	JAX 33	7	52	15	67	5	H0U 1	Touchdown	6	01:04	00:00	1:04	Fumble	HOU 34	9	56	0	56	3	JAX 10	Field Goal
7	09:19	04:35	4:44	Punt	JAX 32	8	53	0	53	2	HOU 15	Field Goal	7	11:17	09:19	1:58	Kickoff	HOU 25	4	12	-10	2	0	HOU 27	Punt
8	04:19	02:20	1:59	Kickoff	JAX 25	5	13	0	13	1	JAX 38	Interception	8	04:35	04:19	0:16	Kickoff	HOU 0	0	0	0	0	0	JAX 0	Touchdown
9	12:36	10:40	1:56	Kickoff	JAX 25	6	75	0	75	3	HOU 26	Touchdown	9	02:20	12:36	4:44	Interception	JAX 49	10	41	0	41	2	JAX 8	Field Goal
10	08:59	06:45	2:14	Kickoff	JAX 25	8	38	-19	19	2	JAX 44	Downs	10	10:40	08:59	1:41	Kickoff	HOU 25	3	75	0	75	1	HOU 32	Touchdown
11	1 02:10	00:00	2:10	Kickoff	JAX 13	5	15	0	15	1	JAX 27	End Game	11	06:45	02:10	4:35	Downs	JAX 44	7	29	0	29	1	JAX 15	Field Goal

W	EEK 4	: JAG	UAR	S 23, FALC	ONS 7																			OCTOE	ER 1, 2023
19	🖣 JAG	UAR!	S										T	FAL	CONS										
#	# RECD LOST POSS OBTAINED BEGAN PLAYS YDS PEN NET 1ST ENDED GIVEN UP											#	RECD	LOST	POSS	OBTAINED	BEGAN	PLAYS	YDS	PEN	NET	1ST	ENDED	GIVEN UP	
1	15:00	11:25	3:35	Kickoff	JAX 25	6	18	0	18	1	JAX 43	Punt	1	11:25	09:33	1:52	Punt	ATL 7	3	9	0	9	0	ATL 16	Punt
2	09:33	05:44	3:49	Punt	JAX 28	8	72	0	72	3	ATL 30	Touchdown	2	05:44	03:23	2:21	Kickoff	ATL 25	3	-4	5	1	0	ATL 26	Punt
3	03:23	14:51	3:32	Punt	JAX 16	8	56	-10	46	2	ATL 38	Field Goal	3	14:51	11:57	2:54	Kickoff	ATL 25	6	6	0	6	1	ATL 31	Punt
4	11:57	10:08	1:49	Punt	JAX 19	3	9	0	9	0	JAX 28	Punt	4	10:08	04:31	5:37	Punt	ATL 13	9	42	0	42	4	JAX 45	Interception
5	04:20	02:20	2:00	Interception	ATL 16	4	4	0	4	0	ATL 7	Downs	5	04:31	04:20	0:11	Kickoff	ATL 25	1	0	0	0	0	ATL 25	Interception
6	00:58	00:00	0:58	Punt	JAX 20	5	15	0	15	1	JAX 42	End Half	6	02:20	00:58	1:22	Downs	ATL 12	6	24	-5	19	1	ATL 31	Punt
7	11:38	07:24	4:14	Kickoff	JAX 25	7	21	0	21	2	JAX 46	Punt	7	15:00	11:38	3:22	Kickoff	ATL 25	8	75	0	75	3	JAX 15	Touchdown
8	02:57	10:36	7:21	Punt	JAX 10	13	75	-10	65	4	ATL 25	Field Goal	8	07:24	02:57	4:27	Punt	ATL 7	8	47	-5	42	3	ATL 49	Punt
9	06:01	01:56	4:05	Downs	JAX 6	10	34	40	74	3	ATL 20	Field Goal	9	10:36	06:01	4:35	Kickoff	ATL 25	10	69	0	69	3	JAX 6	Downs
10	01:28	00:00	1:28	Fumble	ATL 44	3	-4	0	-4	0	ATL 47	End Game	10	01:56	01:28	0:28	Kickoff	ATL 25	3	19	0	19	2	JAX 47	Fumble



							_		_				_												
				S 25, BILI	LS 20									≏ DU										OCTOB	ER 8, 2023
_		GUAR		007111150	PE0111	21.44		o 051				011/51/11/5		€ BIL		2000	007111150 00	-0.11	DI 43/0	1/00	DE11			EUDED	011/51/11/5
1	15:00	12:34	2:26	Kickoff	JAX 15		25		25	_	JAX 40	Punt	1	12:34	11:09	POSS 1:25			PLAYS 3	YDS 8	0	8	0	BUF 28	Punt
2	11:09	06:59	4:10	Punt	JAX 27		68	_	73	_	BUF 6	Touchdown	2	06:59	05:03	1:56			3	9	0	9	0	BUF 34	Punt
	05:03	01:13	3:50	Punt	JAX 30		44		44	_	BUF 26	Field Goal	3	01:13	14:08	2:05			6	18	0	18	1	BUF 43	Punt
4	14:08	10:15	3:53	Punt	JAX 22	8	30	0 -10	20	2	JAX 42	Punt	4	10:15	07:51	2:24	Punt B	UF 7	4	19	0	19	1	BUF 26	Punt
	07:51	05:44	2:07	Punt	JAX 21	3	13		8	0	JAX 29	Punt	5	05:44	01:14	4:30			11	86	0	86	5	JAX 15	Touchdown
6	01:14	00:10	1:04	Kickoff	JAX 25	7	52	2 0	52	_	BUF 12	Fumble	6	00:10	00:00	0:10	Fumble B	UF 23	1	-1	0	-1	0	BUF 23	End Half
7	13:34	09:30	4:04	Punt	JAX 6	7	25	-	_	_	JAX 43	Punt	7	15:00	13:34	1:26			4	14	0	14	1	BUF 39	Punt
	07:56	14:49	8:07	Punt	JAX 8	17	63		63	_	BUF 24	Fumble	8	09:30	07:56	1:34			4	48	0	48	1	JAX 42	Punt
9	13:06	07:44	5:22 1:07	Interception	JAX 7	10 5	71 75	_	93 75	_	BUF 6 BUF 35	Touchdown Touchdown	9	14:49	13:06	1:43			4 9	19	-10	9 75	1 5	BUF 41	Interception
10	04:03 02:11	02:56 00:22	1:49	Kickoff Kickoff	JAX 25 BUF 49	- 1	4	_	4	0	BUF 45	Punt	10	07:44 02:56	04:03 02:11	3:41 0:45			4	81 75	-6 n	75	3	JAX 19 JAX 3	Touchdown Touchdown
	00:13	00:00	0:13	Fumble	BUF 18		-1		-1	0	BUF 18	End Game	12	00:22	00:13	0:09			1	12	0	12	0	BUF 6	Fumble
																	j 200			-	-	-	-		
WE	EK (	5: JA0	UAF	S 37, COL	TS 20																		(	ОСТОВЕ	R 15, 2023
56	JA	GUAR	S										8	) COI	TS										
	RECD	LOST	POSS	OBTAINED	BEGAN	PLAYS	YD:	S PEN	NET	1ST	ENDED	GIVEN UP	#	RECD	LOST	POSS	OBTAINED	BEGAN	PLA	YS YI	OS PE	EN NE	T 1S	T ENDED	GIVEN UP
	06:27	14:17	7:10	Kickoff	JAX 25	13	65	_	75	6	IND 2	Touchdown	1	15:00	06:27	8:33	Kickoff	IND 25	_	6	5 0		_	JAX 10	Field Goal
2	14:10	14:01	0:09	Fumble	IND 22	1	22	_	22	1	IND 22	Touchdown	2	14:17	14:10	0:07	Kickoff	IND 25		-6				IND 25	Fumble
3	12:57	10:42	2:15	Punt	JAX 17	5	25		25	1	JAX 42	Punt	3	14:01	12:57	1:04	Kickoff	IND 25	_	3			0	IND 33	Punt
	08:08 04:39	06:44 01:40	1:24	Punt	JAX 34 JAX 35	3	-4 65		-4 65	0	JAX 30 IND 29	Punt Touchdown	4	10:42 06:44	08:08 04:39	2:34	Punt	IND 16 IND 25		1		3 9 45	0	JAX 30	Punt
_	00:06	00:00	0:06	Interception Kickoff	JAX 35	1	-1	-	-1	0	JAX 25	End Half	6	01:40	00:06	1:34	Punt Kickoff	IND 25	-  -	3			_	JAX 30	Interception Field Goal
7	15:00	14:33	0:27	Kickoff	JAX 25	3	0	0	0	0	JAX 25	Punt	7	14:33	12:31	2:02	Punt	IND 24		1	_	13	_	IND 37	
8	12:31	10:44	1:47	Interception	IND 39	4	14	-	9	0	IND 30	Field Goal	8	10:44	08:33	2:02	Kickoff	IND 24	_	-2			_	IND 37	Interception Punt
	08:33	03:51	4:42	Punt	JAX 31	9	51		69	5	IND 10	Touchdown	9	03:51	14:14	4:37	Kickoff	IND 25	_	7		_		JAX 2	Touchdown
10	14:14	13:24	0:50	Kickoff	JAX 25	3	6	0	6	0	JAX 31	Interception	10	13:24	11:06	2:18	Interception	JAX 40	_	2			_	JAX 15	Interception
11	11:06	08:42	2:24	Interception	JAX 20		-5	0	-5	0	JAX 15	Punt	11	08:42	07:14	1:28	Punt	IND 28	4	7		72		JAX 3	Touchdown
	07:14	04:50	2:24	Kickoff	IND 37	4	6	0	6	0	IND 31	Field Goal	12	04:50	03:19	1:31	Kickoff	IND 25		-7				IND 18	Downs
13	03:19	03:00	0:19	Downs	IND 19	4	-9		-14	_	IND 33	Field Goal	13	03:00	01:45	1:15	Kickoff	IND 25	7	2	2 0	22	1	IND 47	Downs
14	01:45	00:00	1:45	Downs	IND 47	3	-2	0	-2	0	IND 48	End Game													
	EEK '																								
6		JAC GUAR		S 31, SAI	NTS 24								6	SAI	INTS								(	ОСТОВЕ	R 19, 2023
_	JA(	GUAR LOST	S Poss	OBTAINED I	BEGAN	PLAYS			NET		ENDED	GIVEN UP	<b>*</b>	RECD	LOST	POSS			PLAYS	YDS			1ST	ENDED	GIVEN UP
#	JA( RECD 15:00	GUAR LOST 09:44	S Poss 5:16	OBTAINED I	BEGAN JAX 25		75	0	75	6	NO 2	Touchdown	1	RECD 09:44	05:16	4:28	Kickoff N	10 25	11	43	0	43	<b>1ST</b>	JAX 32	GIVEN UP Missed FG
1 2	JA( RECD 15:00 05:16	O9:44 05:02	5:16 0:14	OBTAINED  Kickoff  Missed FG	BEGAN JAX 25 JAX 41	PLAYS 10	75 19	0	75 19	6 0	NO 2 JAX 41	Touchdown Fumble	1 2	09:44 05:02	05:16 03:36	4:28 1:26	Kickoff N Fumble N	NO 25 NO 41	11 3	43 4	0	43 4	3 0	JAX 32 NO 45	GIVEN UP Missed FG Punt
#	JA( RECD 15:00	GUAR LOST 09:44	S Poss 5:16	OBTAINED  Kickoff  Missed FG	BEGAN JAX 25 JAX 41	PLAYS	75	0	75 19	6	NO 2	Touchdown	1	RECD 09:44	05:16	4:28	Kickoff N Fumble N	NO 25 NO 41	11	43	0	43	<b>1ST</b>	JAX 32	GIVEN UP Missed FG
1 2	JA( RECD 15:00 05:16	O9:44 05:02	5:16 0:14	OBTAINED  Kickoff  Missed FG  Kickoff	JAX 25 JAX 41 JAX 25	PLAYS 10	75 19	0 0 5	75 19 75	6 0	NO 2 JAX 41	Touchdown Fumble	1 2	09:44 05:02	05:16 03:36	4:28 1:26	Kickoff N Fumble N Muffed J Punt	IO 25 IO 41 IAX 17	11 3	43 4	0	43 4	3 0	JAX 32 NO 45	GIVEN UP Missed FG Punt
# 1 2 3	JA( RECD 15:00 05:16 01:26	O5:02 13:09	5:16 0:14 3:17	Kickoff Missed FG Kickoff Downs	JAX 25 JAX 41 JAX 25	PLAYS 10 1	75 19 70	0 0 5	75 19 75 0 7	6 0 5 0	NO 2 JAX 41 NO 17	Touchdown Fumble Touchdown	1 2 3	09:44 05:02 03:36	05:16 03:36 01:26	4:28 1:26 2:10	Kickoff N Fumble N Muffed J Punt Kickoff N	NO 25 NO 41 NAX 17	11 3 6	43 4 12 31 26	0 0 0	43 4 12 31 41	3 0	JAX 32 NO 45 JAX 5	GIVEN UP Missed FG Punt Field Goal
1 2 3 4	15:00 05:16 01:26	O9:44 05:02 13:09 09:47	5:16 0:14 3:17 0:56	Kickoff Missed FG Kickoff Downs Punt	JAX 25 JAX 41 JAX 25 JAX 45 JAX 18	PLAYS 10 1	75 19 70	0 0 5 0 0	75 19 75 0 7	6 0 5	NO 2 JAX 41 NO 17 JAX 45	Touchdown Fumble Touchdown Punt	1 2 3	09:44 05:02 03:36	05:16 03:36 01:26 10:43 07:17 01:57	4:28 1:26 2:10	Kickoff N Fumble N Muffed J Punt Kickoff N Punt N	NO 25 NO 41 NAX 17 NO 25 NO 13	11 3 6	43 4 12 31	0 0 0 0 15	43 4 12 31 41 29	3 0 1	JAX 32 NO 45 JAX 5 JAX 44 JAX 46 JAX 17	GIVEN UP Missed FG Punt Field Goal Downs
# 1 2 3 4 5 6	15:00 05:16 01:26 10:43 07:17 01:57	O5:02 13:09 09:44 05:02 13:09 09:47 05:41 00:32 07:39	5:16 0:14 3:17 0:56 1:36 1:25	OBTAINED Kickoff Missed FG Kickoff Downs Punt Kickoff Kickoff	JAX 25 JAX 41 JAX 25 JAX 45 JAX 18 JAX 25 JAX 25	PLAYS 10 1 7 3	75 19 70 0 7 55	0 0 5 0 0 -5 -5	75 19 75 0 7 50 9	6 0 5 0	NO 2 JAX 41 NO 17 JAX 45 JAX 25 NO 25 JAX 34	Touchdown Fumble Touchdown Punt Punt Field Goal	1 2 3 4 5	09:44 05:02 03:36 13:09 09:47	05:16 03:36 01:26 10:43 07:17	4:28 1:26 2:10 2:26 2:30	Kickoff N Fumble N Muffed Punt Kickoff N Punt N Punt J	NO 25 NO 41 NAX 17 NO 25 NO 13	11 3 6 6 5	43 4 12 31 26	0 0 0 0	43 4 12 31 41	1ST 3 0 1	JAX 32 NO 45 JAX 5	Missed FG Punt Field Goal Downs Punt
# 1 2 3 4 5 6 7 8	15:00 05:16 01:26 10:43 07:17 01:57 09:49 14:21	09:44 05:02 13:09 09:47 05:41 00:32 07:39 11:29	5:16 0:14 3:17 0:56 1:36 1:25 2:10	OBTAINED Kickoff Missed FG Kickoff Downs Punt Kickoff Kickoff Kickoff	JAX 25 JAX 41 JAX 25 JAX 45 JAX 18 JAX 25 JAX 25 JAX 25	PLAYS 10 1 7 3 3 10	75 19 70 0 7 55 14 14	0 0 5 0 0 -5 -5	75 19 75 0 7 50 9	6 0 5 0 0 3	NO 2 JAX 41 NO 17 JAX 45 JAX 25 NO 25 JAX 34 JAX 39	Touchdown Fumble Touchdown Punt Punt Field Goal Punt Punt	1 2 3 4 5	09:44 05:02 03:36 13:09 09:47 05:41 00:32 15:00	05:16 03:36 01:26 10:43 07:17 01:57 00:00 09:49	4:28 1:26 2:10 2:26 2:30 3:44 0:32 5:11	Kickoff Numble Muffed Punt Kickoff Numble Mickoff Numble Mickoff Numble Kickoff Numble Kickoff Numble Mickoff Numble Mickoff Numble Mickoff Numble Mickoff Numble Mickoff Numble	NO 25 NO 41 NAX 17 NO 25 NO 13 NAX 46 NO 25	11 3 6 6 5 8 1	43 4 12 31 26 29 -6	0 0 0 15 0 0	43 4 12 31 41 29 -6	3 0 1 1 2 1 0 3	JAX 32 NO 45 JAX 5 JAX 44 JAX 46 JAX 17 NO 25 JAX 23	Missed FG Punt Field Goal  Downs Punt Field Goal  End Half Field Goal
# 1 2 3 4 5 6 7 8 9	15:00 05:16 01:26 10:43 07:17 01:57 09:49 14:21 10:27	09:44 05:02 13:09 09:47 05:41 00:32 07:39 11:29 07:29	5:16 0:14 3:17 0:56 1:36 1:25 2:10 2:52 2:58	OSTAINED Kickoff Missed FG Kickoff Downs Punt Kickoff Kickoff Kickoff Funt	JAX 25 JAX 41 JAX 25 JAX 45 JAX 18 JAX 25 JAX 25 JAX 25 JAX 25	PLAYS 10 1 7 3 3 10 3 4 6	75 19 70 0 7 55 14 14 8	0 0 5 0 0 -5 -5 0	75 19 75 0 7 50 9 14 27	6 0 5 0 0 3	NO 2 JAX 41 NO 17 JAX 45 JAX 25 NO 25 JAX 34 JAX 39 NO 47	Touchdown Fumble Touchdown  Punt Punt Field Goal Punt Punt Punt Downs	# 1 2 3 4 5 6 7 8 9	09:44 05:02 03:36 13:09 09:47 05:41 00:32 15:00 07:39	05:16 03:36 01:26 10:43 07:17 01:57 00:00 09:49 06:47	4:28 1:26 2:10 2:26 2:30 3:44 0:32 5:11 0:52	Kickoff Numfled Dunt Nickoff Numble Numble Numble Nickoff Numble Numble Numble Nickoff Numble Ni	NO 25 NO 41 NAX 17 NO 25 NO 13 NAX 46 NO 25 NO 25 NO 25	11 3 6 5 8 1 11 3	43 4 12 31 26 29 -6 62 0	0 0 0 15 0 0 -10	43 4 12 31 41 29 -6 52 0	3 0 1 1 2 1 0 3 0	JAX 32 NO 45 JAX 5 JAX 44 JAX 46 JAX 17 NO 25 JAX 23 NO 13	Missed FG Punt Field Goal  Downs Punt Field Goal  End Half  Field Goal Interception
# 1 2 3 4 5 6 7 8 9 10	15:00 05:16 01:26 10:43 07:17 01:57 09:49 14:21 10:27 06:38	09:44 05:02 13:09 09:47 05:41 00:32 07:39 11:29 07:29 04:30	5:16 0:14 3:17 0:56 1:36 1:25 2:10 2:52 2:58 2:08	OBTAINED Kickoff Missed FG Kickoff Downs Punt Kickoff Kickoff Kickoff Funt Kickoff	JEGAN  JAX 25  JAX 41  JAX 25  JAX 45  JAX 18  JAX 25  JAX 25  JAX 25  JAX 25  JAX 25  JAX 25  JAX 26  JAX 25	PLAYS 10 1 7 3 3 10 3 4 6 5	75 19 70 0 7 55 14 14 8 26	0 0 5 0 0 -5 -5 0 19	75 19 75 0 7 50 9 14 27 26	6 0 5 0 0 3	NO 2 JAX 41 NO 17 JAX 45 JAX 25 NO 25 JAX 34 JAX 39 NO 47 NO 49	Touchdown Fumble Touchdown  Punt Punt Field Goal Punt Punt Downs Punt	# 1 2 3 4 5 6 7 8 9 10	09:44 05:02 03:36 13:09 09:47 05:41 00:32 15:00 07:39 06:47	1051 05:16 03:36 01:26 10:43 07:17 01:57 00:00 09:49 06:47 14:21	4:28 1:26 2:10 2:26 2:30 3:44 0:32 5:11 0:52 7:26	Kickoff Numble Numble Numble Numble Numble Numble Numble Numble Numble Nickoff Numble Nickoff Numble Nickoff Numble Nickoff Numble Nickoff Numble Num	NO 25 NO 41 NAX 17 NO 25 NO 13 NAX 46 NO 25 NO 25 NO 25 NO 13 NO 25	11 3 6 6 5 8 1 11 3	43 4 12 31 26 29 -6 62 0 73	0 0 0 15 0 0 -10 0	43 4 12 31 41 29 -6 52 0 75	1ST 3 0 1 1 2 1 0 3 0 7	JAX 32 NO 45 JAX 5 JAX 44 JAX 46 JAX 17 NO 25 JAX 23 NO 13 JAX 1	Missed FG Punt Field Goal  Downs Punt Field Goal  End Half Field Goal Interception Touchdown
# 1 2 3 4 5 6 7 8 9 10 11	15:00 05:16 01:26 10:43 07:17 01:57 09:49 14:21 10:27 06:38 03:45	09:44 05:02 13:09 09:47 05:41 00:32 07:39 11:29 07:29 04:30 03:08	S	OSTAINSD Kickoff Missed FG Kickoff Downs Punt Kickoff Kickoff Kickoff Funt Kickoff Punt Kickoff Punt	JEGAN JAX 25 JAX 41 JAX 25 JAX 45 JAX 18 JAX 25 JAX 26 JAX 26	PLAYS 10 1 7 3 3 10 3 4 6 5 2	75 19 70 0 7 55 14 14 8 26 46	0 0 5 0 0 -5 -5 0 19 0	75 19 75 0 7 50 9 14 27 26 46	6 0 5 0 0 3 0 1 1 1	NO 2 JAX 41 NO 17 JAX 45 JAX 25 NO 25 JAX 34 JAX 39 NO 47 NO 49 NO 44	Touchdown Fumble Touchdown Punt Punt Field Goal Punt Punt Downs Punt Touchdown	1 2 3 4 5 6 7 8 9	09:44 05:02 03:36 13:09 09:47 05:41 00:32 15:00 07:39 06:47 11:29	05:16 03:36 01:26 10:43 07:17 01:57 00:00 09:49 06:47 14:21 10:27	4:28 1:26 2:10 2:26 2:30 3:44 0:32 5:11 0:52 7:26 1:02	Kickoff Numble Numble Numble Numble Numble Numble Numble Numble Numble Nickoff Numble Nickoff Numble Nickoff Numble Nickoff Numble Numb	IO 25 IO 41 IAX 17 IO 25 IO 13 IAX 46 IO 25 IO 25 IO 13 IO 25 IO 7	11 3 6 5 8 1 11 3 16 3	43 4 12 31 26 29 -6 62 0 73 5	0 0 0 15 0 0 -10 0	43 4 12 31 41 29 -6 52 0 75 5	3 0 1 1 2 1 0 3 0 7	JAX 32 NO 45 JAX 5 JAX 44 JAX 46 JAX 17 NO 25 JAX 23 NO 13 JAX 1 NO 12	Missed FG Punt Field Goal Downs Punt Field Goal End Half Field Goal Interception Touchdown Punt
# 1 2 3 4 5 6 7 8 9 10 11	15:00 05:16 01:26 10:43 07:17 01:57 09:49 14:21 10:27 06:38	09:44 05:02 13:09 09:47 05:41 00:32 07:39 11:29 07:29 04:30	5:16 0:14 3:17 0:56 1:36 1:25 2:10 2:52 2:58 2:08	OSTAINSD Kickoff Missed FG Kickoff Downs Punt Kickoff Kickoff Kickoff Funt Kickoff Punt Kickoff Punt	JEGAN JAX 25 JAX 41 JAX 25 JAX 45 JAX 18 JAX 25 JAX 25 JAX 25 JAX 25 JAX 25 JAX 25 JAX 26 JAX 25 NO 46	PLAYS 10 1 7 3 3 10 3 4 6 5	75 19 70 0 7 55 14 14 8 26	0 0 5 0 0 -5 -5 0 19 0	75 19 75 0 7 50 9 14 27 26 46	6 0 5 0 0 3 0 1 1 1	NO 2 JAX 41 NO 17 JAX 45 JAX 25 NO 25 JAX 34 JAX 39 NO 47 NO 49	Touchdown Fumble Touchdown  Punt Punt Field Goal Punt Punt Downs Punt	# 1 2 3 4 5 6 7 8 9 10 11 12	09:44 05:02 03:36 13:09 09:47 05:41 00:32 15:00 07:39 06:47 11:29 07:29	05:16 03:36 01:26 10:43 07:17 01:57 00:00 09:49 06:47 14:21 10:27 06:38	4:28 1:26 2:10 2:26 2:30 3:44 0:32 5:11 0:52 7:26 1:02 0:51	Kickoff Numble N	NO 25 NO 41 NAX 17 NO 25 NO 13 NAX 46 NO 25 NO 25 NO 13 NO 25 NO 7 NO 47	11 3 6 5 8 1 11 3 16 3 3	43 4 12 31 26 29 -6 62 0 73 5	0 0 0 15 0 0 -10 0 2 0	43 4 12 31 41 29 -6 52 0 75 5 53	1ST 3 0 1 1 2 1 0 3 0 7 0 3 3	JAX 32 NO 45 JAX 44 JAX 46 JAX 17 NO 25 JAX 23 NO 13 JAX 1 NO 12 JAX 17	Missed FG Punt Field Goal Downs Punt Field Goal End Half Field Goal Interception Touchdown Punt Touchdown
# 1 2 3 4 5 6 7 8 9 10 11	15:00 05:16 01:26 10:43 07:17 01:57 09:49 14:21 10:27 06:38 03:45	09:44 05:02 13:09 09:47 05:41 00:32 07:39 11:29 07:29 04:30 03:08	S	OSTAINSD Kickoff Missed FG Kickoff Downs Punt Kickoff Kickoff Kickoff Funt Kickoff Punt Kickoff Punt	JEGAN JAX 25 JAX 41 JAX 25 JAX 45 JAX 18 JAX 25 JAX 26 JAX 26	PLAYS 10 1 7 3 3 10 3 4 6 5 2	75 19 70 0 7 55 14 14 8 26 46	0 0 5 0 0 -5 -5 0 19 0	75 19 75 0 7 50 9 14 27 26 46	6 0 5 0 0 3 0 1 1 1	NO 2 JAX 41 NO 17 JAX 45 JAX 25 NO 25 JAX 34 JAX 39 NO 47 NO 49 NO 44	Touchdown Fumble Touchdown Punt Punt Field Goal Punt Punt Downs Punt Touchdown	1 1 2 3 3 4 5 6 7 8 8 9 10 11 12 13	09:44 05:02 03:36 13:09 09:47 05:41 00:32 15:00 07:39 06:47 11:29 07:29 04:30	05:16 03:36 01:26 10:43 07:17 01:57 00:00 09:49 06:47 14:21 10:27 06:38 03:45	4:28 1:26 2:10 2:26 2:30 3:44 0:32 5:11 0:52 7:26 1:02 0:51 0:45	Kickoff Numble N	NO 25 NO 41 NAX 17 NO 25 NO 13 NAX 46 NO 25 NO 25 NO 13 NO 25 NO 7 NO 47 NO 10	11 3 6 5 8 1 11 3 16 3 3	43 4 12 31 26 29 -6 62 0 73 5 53 6	0 0 0 15 0 0 -10 0 2 0 0	43 4 12 31 41 29 -6 52 0 75 5 53 6	3 0 1 1 2 1 0 3 0 7 0 3 0	JAX 32 NO 45 JAX 5 JAX 44 JAX 17 NO 25 JAX 23 NO 13 JAX 1 NO 12 JAX 17 NO 16	Missed FG Punt Field Goal  Downs Punt Field Goal End Half Field Goal Interception Touchdown Punt Touchdown Punt
# 1 2 3 4 5 6 7 8 9 10 11	15:00 05:16 01:26 10:43 07:17 01:57 09:49 14:21 10:27 06:38 03:45	09:44 05:02 13:09 09:47 05:41 00:32 07:39 11:29 07:29 04:30 03:08	S	OSTAINSD Kickoff Missed FG Kickoff Downs Punt Kickoff Kickoff Kickoff Funt Kickoff Punt Kickoff Punt	JEGAN JAX 25 JAX 41 JAX 25 JAX 45 JAX 18 JAX 25 JAX 26 JAX 26	PLAYS 10 1 7 3 3 10 3 4 6 5 2	75 19 70 0 7 55 14 14 8 26 46	0 0 5 0 0 -5 -5 0 19 0	75 19 75 0 7 50 9 14 27 26 46	6 0 5 0 0 3 0 1 1 1	NO 2 JAX 41 NO 17 JAX 45 JAX 25 NO 25 JAX 34 JAX 39 NO 47 NO 49 NO 44	Touchdown Fumble Touchdown Punt Punt Field Goal Punt Punt Downs Punt Touchdown	# 1 2 3 4 5 6 7 8 9 10 11 12	09:44 05:02 03:36 13:09 09:47 05:41 00:32 15:00 07:39 06:47 11:29 07:29 04:30	05:16 03:36 01:26 10:43 07:17 01:57 00:00 09:49 06:47 14:21 10:27 06:38	4:28 1:26 2:10 2:26 2:30 3:44 0:32 5:11 0:52 7:26 1:02 0:51	Kickoff Numble N	NO 25 NO 41 NAX 17 NO 25 NO 13 NAX 46 NO 25 NO 25 NO 25 NO 13 NO 25 NO 7 NO 47 NO 10	11 3 6 5 8 1 11 3 16 3 3	43 4 12 31 26 29 -6 62 0 73 5	0 0 0 15 0 0 -10 0 2 0	43 4 12 31 41 29 -6 52 0 75 5 53	1ST 3 0 1 1 2 1 0 3 0 7 0 3 3	JAX 32 NO 45 JAX 44 JAX 46 JAX 17 NO 25 JAX 23 NO 13 JAX 1 NO 12 JAX 17	Missed FG Punt Field Goal Downs Punt Field Goal End Half Field Goal Interception Touchdown Punt Touchdown
# 1 2 3 4 5 6 7 8 9 10 11 12	15:00 05:16 01:26 10:43 07:17 01:57 09:49 14:21 10:27 06:38 03:45 00:21	09:44 05:02 13:09 09:47 05:41 00:32 07:39 11:29 07:29 04:30 03:08 00:00	S 2055 5:16 0:144 3:177 0:56 1:36 1:25 2:101 2:52 2:58 2:08 0:37 0:21	OSTAINSD Kickoff Missed FG Kickoff Downs Punt Kickoff Kickoff Kickoff Funt Kickoff Punt Kickoff Punt	JAX 25 JAX 41 JAX 25 JAX 45 JAX 18 JAX 25 JAX 25 JAX 25 JAX 26 JAX 25 NO 46 JAX 7	PLAYS 10 1 7 3 3 10 3 4 6 5 2 3	75 19 70 0 7 55 14 14 8 26 46	0 0 5 0 0 -5 -5 0 19 0	75 19 75 0 7 50 9 14 27 26 46	6 0 5 0 0 3 0 1 1 1	NO 2 JAX 41 NO 17 JAX 45 JAX 25 NO 25 JAX 34 JAX 39 NO 47 NO 49 NO 44	Touchdown Fumble Touchdown Punt Punt Field Goal Punt Punt Downs Punt Touchdown	1 1 2 3 3 4 5 6 7 8 8 9 10 11 12 13	09:44 05:02 03:36 13:09 09:47 05:41 00:32 15:00 07:39 06:47 11:29 07:29 04:30	05:16 03:36 01:26 10:43 07:17 01:57 00:00 09:49 06:47 14:21 10:27 06:38 03:45	4:28 1:26 2:10 2:26 2:30 3:44 0:32 5:11 0:52 7:26 1:02 0:51 0:45	Kickoff Numble N	NO 25 NO 41 NAX 17 NO 25 NO 13 NAX 46 NO 25 NO 25 NO 13 NO 25 NO 7 NO 47 NO 10	11 3 6 5 8 1 11 3 16 3 3	43 4 12 31 26 29 -6 62 0 73 5 53 6	0 0 0 15 0 0 -10 0 2 0 0	43 4 12 31 41 29 -6 52 0 75 5 53 6	3 0 1 1 2 1 0 3 0 7 0 3 0 4	JAX 32 NO 45 JAX 5 JAX 44 JAX 17 NO 25 JAX 23 NO 13 JAX 1 NO 15 JAX 1 NO 16 JAX 6	Missed FG Punt Field Goal  Downs Punt Field Goal End Half Field Goal Interception Touchdown Punt Touchdown Punt
1 2 3 4 5 6 7 8 9 10 11 12	DIAC RECD 15:00 05:16 01:26 10:43 07:17 01:57 09:49 14:21 06:38 03:45 00:21	09:44 05:02 13:09 09:47 05:41 00:32 07:39 11:29 07:29 04:30 03:08 00:00	S Poss 5:16 0:14 3:17 0:56 1:36 1:25 2:10 2:52 2:58 2:08 0:37 0:21	OSTAINED Kickoff Missed FG Kickoff Downs Punt Kickoff Kickoff Kickoff Vickoff Punt Kickoff Punt Downs	JAX 25 JAX 41 JAX 25 JAX 45 JAX 18 JAX 25 JAX 25 JAX 25 JAX 26 JAX 25 NO 46 JAX 7	PLAYS 10 1 7 3 3 10 3 4 6 5 2 3	75 19 70 0 7 55 14 14 8 26 46	0 0 5 0 0 -5 -5 0 19 0	75 19 75 0 7 50 9 14 27 26 46	6 0 5 0 0 3 0 1 1 1	NO 2 JAX 41 NO 17 JAX 45 JAX 25 NO 25 JAX 34 JAX 39 NO 47 NO 49 NO 44	Touchdown Fumble Touchdown Punt Punt Field Goal Punt Punt Downs Punt Touchdown	# 1 2 3 4 5 6 7 8 9 10 11 12 13 14	09:44 05:02 03:36 13:09 09:47 05:41 00:32 15:00 07:39 06:47 11:29 07:29 04:30 03:08	05:16 03:36 01:26 10:43 07:17 01:57 00:00 09:49 06:47 14:21 10:27 06:38 03:45 00:21	4:28 1:26 2:10 2:26 2:30 3:44 0:32 5:11 0:52 7:26 1:02 0:51 0:45 2:47	Kickoff Numble N	NO 25 NO 41 NAX 17 NO 25 NO 13 NAX 46 NO 25 NO 25 NO 13 NO 25 NO 7 NO 47 NO 10	11 3 6 5 8 1 11 3 16 3 3	43 4 12 31 26 29 -6 62 0 73 5 53 6	0 0 0 15 0 0 -10 0 2 0 0	43 4 12 31 41 29 -6 52 0 75 5 53 6	3 0 1 1 2 1 0 3 0 7 0 3 0 4	JAX 32 NO 45 JAX 5 JAX 44 JAX 17 NO 25 JAX 23 NO 13 JAX 1 NO 15 JAX 1 NO 16 JAX 6	Missed FG Punt Field Goal  Downs Punt Field Goal End Half Field Goal Interception Touchdown Punt Touchdown Punt Downs
1 2 3 4 5 6 7 8 9 10 11 12 WE	15:00 05:16 01:26 10:43 07:17 01:57 09:49 14:21 10:27 06:38 03:45 00:21	09:44 05:02 13:09 09:44 05:02 13:09 09:47 05:41 00:32 07:39 11:29 07:29 04:30 03:08 00:00 05:41 00:32 05:41 00:32 05:41 00:32 05:41 00:32 05:41 00:32 05:41 00:32 05:41 00:32 05:41 00:32 05:41 00:32 05:41 00:32 05:41 00:32 05:41 00:32 05:41 00:32 05:41 00:32 05:41 00:32 05:41 00:32 05:41 00:32 05:41 00:32 05:41 00:32 05:41 00:32 05:41 00:32 05:41 00:32 05:41 00:32 05:41 00:32 05:41 00:32 05:41 00:32 05:41 00:32 05:41 00:32 05:41 00:32 05:41 00:32 05:41 00:32 05:41 00:32 05:41 00:32 05:41 00:32 05:41 00:32 05:41 00:32 05:41 00:32 05:41 00:32 05:41 00:32 05:41 00:32 05:41 00:32 05:41 00:32 05:41 00:32 05:41 00:32 05:41 00:32 05:41 00:32 05:41 00:32 05:41 00:32 05:41 00:32 05:41 00:32 05:41 00:32 05:41 00:32 05:41 00:32 05:41 00:32 05:41 00:32 05:41 00:32 05:41 00:32 05:41 00:32 05:41 00:32 05:41 00:32 05:41 00:32 05:41 00:32 05:41 00:32 05:41 00:32 05:41 00:32 05:41 00:32 05:41 00:32 05:41 00:32 05:41 00:32 05:41 00:32 05:41 00:32 05:41 00:32 05:41 00:32 05:41 00:32 05:41 00:32 05:41 00:32 05:41 00:32 05:41 00:32 05:41 00:32 05:41 00:32 05:41 00:32 05:41 00:32 05:41 00:32 05:41 00:32 05:41 00:32 05:41 00:32 05:41 00:32 05:41 00:32 05:41 00:32 05:41 00:32 05:41 00:32 05:41 00:32 05:41 00:32 05:41 00:32 05:41 00:32 05:41 00:32 05:41 00:32 05:41 00:32 05:41 00:32 05:41 00:32 05:41 00:32 05:41 00:32 05:41 00:32 05:41 00:32 05:41 00:32 05:41 00:32 05:41 00:32 05:41 00:32 05:41 00:32 05:41 00:32 05:41 00:32 05:41 00:32 05:41 00:32 05:41 00:32 05:41 00:32 05:41 00:32 05:41 00:32 05:41 00:32 05:41 00:32 05:41 00:32 05:41 00:32 05:41 00:32 05:41 00:32 05:41 00:32 05:41 00:32 05:41 00:32 05:41 00:32 05:41 00:32 05:41 00:32 05:41 00:32 05:41 00:32 05:41 00:32 05:41 00:32 05:41 00:32 05:41 00:32 05:41 00:32 05:41 00:32 05:41 00:32 05:41 00:32 05:41 00:32 05:41 00:32 05:41 00:32 05:41 00:32 05:41 00:32 05:41 00:32 05:41 00:32 05:41 00:32 05:41 00:32 05:41 00:32 05:41 00:32 05:41 00:32 05:41 00:32 05:41 00:32 05:41 00:32 05:41 00:32 05:41 00:32 05:41 00:32 05:41 00:32 05:41 00:32 05:41 00:32 05:41 00:32 05:41 00:32 05:41 00:32	5:16 0:144 3:177 0:56 1:36 1:25 2:10 2:52 2:58 2:08 0:37 0:21	COSTAINED  COSTAINED  COSTAINED  CKICKOFF  CKI	JAX 25 JAX 41 JAX 25 JAX 45 JAX 18 JAX 25 JAX 25 JAX 25 JAX 25 JAX 26 JAX 26 JAX 7	PLAYS 10 7 3 3 110 3 4 6 5 2 3	75 19 70 0 7 55 14 14 8 26 46 -4	0 0 0 5 0 0 0 -5 5 0 0 19 0 0 0 0 0 0 0 0 0 0 0 0 0 0 0 0	75 19 75 0 7 50 9 14 27 26 46 -4	6 0 5 0 0 3 0 1 1 1 1 0	NO 2 JAX 41 NO 17 JAX 45 JAX 25 NO 25 JAX 34 JAX 39 NO 47 NO 49 JAX 4	Touchdown Fumble Touchdown Punt Punt Field Goal Punt Punt Downs Punt Touchdown End Game	# 1 2 3 4 5 6 7 8 9 10 11 12 13 14	REOD 09:44 05:02 03:36 13:09 09:47 05:41 00:32 15:00 07:39 06:47 11:29 04:30 03:08	05:16 03:36 01:26 10:43 07:17 01:57 00:00 09:49 06:47 14:21 10:27 06:38 03:45 00:21	4:28 1:26 2:10 2:26 2:30 3:44 0:32 5:11 0:52 7:26 1:02 0:51 0:45 2:47	Kickoff Numble N	NO 25 NO 41 NAX 17 NO 25 NO 13 NAX 46 NO 25 NO 13 NO 25 NO 13 NO 25 NO 10 NO 25	11 3 6 6 5 8 1 11 3 16 3 3 3 12	43 4 12 31 26 29 -6 62 0 73 5 53 6 69	0 0 0 15 0 0 -10 0 2 0 0 0	31 41 29 -6 52 0 75 5 53 6 69	3 0 1 1 2 1 0 3 0 7 0 3 0 4	JAX 32 NO 45 JAX 5 JAX 44 JAX 17 NO 25 JAX 23 NO 13 JAX 1 NO 12 JAX 17 NO 16 JAX 6	Missed FG Punt Field Goal  Downs Punt Field Goal End Half Field Goal Interception Touchdown Punt Touchdown Punt Downs  R 29, 2023
# 1 2 3 3 4 5 6 6 7 8 8 9 10 11 12 WE	JA( 15:00 05:16 01:26 10:43 07:17 01:57 09:49 14:21 10:27 06:38 03:45 00:21	09:424 09:444 09:020 13:09 09:47 00:32 07:39 11:29 07:29 04:30 00:00 00:00	S POSS 5:16 0:144 F F F F F F F F F F F F F F F F F F	Missed FG Kickoff Missed FG Kickoff Downs Punt Kickoff Kickoff Kickoff Punt Kickoff Punt Downs  SS 20, STE	JAX 25 JAX 41 JAX 25 JAX 45 JAX 18 JAX 25 JAX 25 JAX 25 JAX 25 JAX 26 JAX 25 JAX 27 JAX 26 JAX 27 JAX 27 JAX 27 JAX 37	PLAYS 10 11 7 3 3 10 3 4 6 5 5 2 3 10	75 19 70 0 7 55 14 14 8 26 46 -4	0 0 0 0 0 0 0 0 0 0 0 0 0 0 0 0 0 0 0	75 19 75 0 7 50 9 14 27 26 46 -4	6 0 5 0 0 3 0 1 1 1 1 0	NO 2 JAX 41 NO 17  JAX 45 JAX 25 NO 25 JAX 34 JAX 39 NO 47 NO 49 NO 44 JAX 4	Touchdown Fumble Touchdown Punt Punt Field Goal Punt Punt Downs Punt Touchdown End Game	1 1 2 3 4 5 6 7 8 9 10 11 12 13 14 11	REOD 09:44   05:02   03:36   13:09   09:47   05:41   00:32   15:00   07:39   06:47   11:29   07:29   04:30   03:08   STIE	05:16 03:36 01:26 10:43 07:17 01:57 00:00 09:49 06:47 14:21 10:27 06:38 03:45 00:21	4:28 1:26 2:10 2:26 2:30 3:44 0:32 5:11 0:52 7:26 1:02 0:51 0:45 2:47	Kickoff Nemble Muffed Junt Nickoff Nemble Muffed Junt Nickoff Nemble Muffed Mickoff Nemble Nemb	NO 25 NO 41 NAX 17 NO 25 NO 13 NAX 46 NO 25 NO 25 NO 25 NO 13 NO 25 NO 47 NO 10 NO 25 NO 25 NO 25 NO 25 NO 25 NO 25 NO 25 NO 25 NO 10 NO 25 NO 10 NO 25 NO 10 NO 25 NO 10 NO 10 NO 25 NO 10 NO NO 10 NO 10 N	11 3 6 6 5 8 1 1 11 3 16 3 3 3 12 PLAY	43 4 12 31 26 29 -6 62 0 73 5 53 6 69	0 0 0 115 0 0 0 -10 0 0 0 0	31 41 29 -6 52 0 75 5 3 6 6 69	3 0 1 1 2 1 0 3 0 7 0 3 0 4	JAX 32 NO 45 JAX 45 JAX 46 JAX 17 NO 25 JAX 23 NO 13 JAX 1 NO 16 JAX 6	Missed FG Punt Field Goal Downs Punt Field Goal End Half Field Goal Interception Touchdown Punt Downs R 29, 2023
# 1 2 3 4 5 6 6 7 8 8 9 10 11 12 WE	JA(05:16:00) 05:16:01:26:10:26:10:26:10:26:10:26:10:26:10:26:10:26:10:26:10:26:10:26:10:26:10:26:10:26:10:26:10:26:10:26:10:26:10:26:10:26:10:26:10:26:10:26:10:26:10:26:10:26:10:26:10:26:10:26:10:26:10:26:10:26:10:26:10:26:10:26:10:26:10:26:10:26:10:26:10:26:10:26:10:26:10:26:10:26:10:26:10:26:10:26:10:26:10:26:10:26:10:26:10:26:10:26:10:26:10:26:10:26:10:26:10:26:10:26:10:26:10:26:10:26:10:26:10:26:10:26:10:26:10:26:10:26:10:26:10:26:10:26:10:26:10:26:10:26:10:26:10:26:10:26:10:26:10:26:10:26:10:26:10:26:10:26:10:26:10:26:10:26:10:26:10:26:10:26:10:26:10:26:10:26:10:26:10:26:10:26:10:26:10:26:10:26:10:26:10:26:10:26:10:26:10:26:10:26:10:26:10:26:10:26:10:26:10:26:10:26:10:26:10:26:10:26:10:26:10:26:10:26:10:26:10:26:10:26:10:26:10:26:10:26:10:26:10:26:10:26:10:26:10:26:10:26:10:26:10:26:10:26:10:26:10:26:10:26:10:26:10:26:10:26:10:26:10:26:10:26:10:26:10:26:10:26:10:26:10:26:10:26:10:26:10:26:10:26:10:26:10:26:10:26:10:26:10:26:10:26:10:26:10:26:10:26:10:26:10:26:10:26:10:26:10:26:10:26:10:26:10:26:10:26:10:26:10:26:10:26:10:26:10:26:10:26:10:26:10:26:10:26:10:26:10:26:10:26:10:26:10:26:10:26:10:26:10:26:10:26:10:26:10:26:10:26:10:26:10:26:10:26:10:26:10:26:10:26:10:26:10:26:10:26:10:26:10:26:10:26:10:26:10:26:10:26:10:26:10:26:10:26:10:26:10:26:10:26:10:26:10:26:10:26:10:26:10:26:10:26:10:26:10:26:10:26:10:26:10:26:10:26:10:26:10:26:10:26:10:26:10:26:10:26:10:26:10:26:10:26:10:26:10:26:10:26:10:26:10:26:10:26:10:26:10:26:10:26:10:26:10:26:10:26:10:26:10:26:10:26:10:26:10:26:10:26:10:26:10:26:10:26:10:26:10:26:10:26:10:26:10:26:10:26:10:26:10:26:10:26:10:26:10:26:10:26:10:26:10:26:10:26:10:26:10:26:10:26:10:26:10:26:10:26:10:26:10:26:10:26:10:26:10:26:10:26:10:26:10:26:10:26:10:26:10:26:10:26:10:26:10:26:10:26:10:26:10:26:10:26:10:26:10:26:10:26:10:26:10:26:10:26:10:26:10:26:10:26:10:26:10:26:10:26:10:26:10:26:10:26:10:26:10:26:10:26:10:26:10:26:10:26:10:26:10:26:10:26:10:26:10:26:10:26:10:26:10:26:10:26:10:26:10:26:10:26:10:26:10:26:10:26:10:26:10:26:10:26:10:26:10:26:10:26:10:26:10:26:10:26:10:26:10:26:10:26	09:424 09:424 09:022 13:09 09:47 13:09 09:47 00:32 07:39 11:29 07:29 04:30 03:08 00:00 03:08 00:00 03:08 03:08 03:08 03:08 03:08 03:08 03:08 03:08 03:08 03:08 03:08 03:08 03:08 03:08 03:08 03:08 03:08 03:08 03:08 03:08 03:08 03:08 03:08 03:08 03:08 03:08 03:08 03:08 03:08 03:08 03:08 03:08 03:08 03:08 03:08 03:08 03:08 03:08 03:08 03:08 03:08 03:08 03:08 03:08 03:08 03:08 03:08 03:08 03:08 03:08 03:08 03:08 03:08 03:08 03:08 03:08 03:08 03:08 03:08 03:08 03:08 03:08 03:08 03:08 03:08 03:08 03:08 03:08 03:08 03:08 03:08 03:08 03:08 03:08 03:08 03:08 03:08 03:08 03:08 03:08 03:08 03:08 03:08 03:08 03:08 03:08 03:08 03:08 03:08 03:08 03:08 03:08 03:08 03:08 03:08 03:08 03:08 03:08 03:08 03:08 03:08 03:08 03:08 03:08 03:08 03:08 03:08 03:08 03:08 03:08 03:08 03:08 03:08 03:08 03:08 03:08 03:08 03:08 03:08 03:08 03:08 03:08 03:08 03:08 03:08 03:08 03:08 03:08 03:08 03:08 03:08 03:08 03:08 03:08 03:08 03:08 03:08 03:08 03:08 03:08 03:08 03:08 03:08 03:08 03:08 03:08 03:08 03:08 03:08 03:08 03:08 03:08 03:08 03:08 03:08 03:08 03:08 03:08 03:08 03:08 03:08 03:08 03:08 03:08 03:08 03:08 03:08 03:08 03:08 03:08 03:08 03:08 03:08 03:08 03:08 03:08 03:08 03:08 03:08 03:08 03:08 03:08 03:08 03:08 03:08 03:08 03:08 03:08 03:08 03:08 03:08 03:08 03:08 03:08 03:08 03:08 03:08 03:08 03:08 03:08 03:08 03:08 03:08 03:08 03:08 03:08 03:08 03:08 03:08 03:08 03:08 03:08 03:08 03:08 03:08 03:08 03:08 03:08 03:08 03:08 03:08 03:08 03:08 03:08 03:08 03:08 03:08 03:08 03:08 03:08 03:08 03:08 03:08 03:08 03:08 03:08 03:08 03:08 03:08 03:08 03:08 03:08 03:08 03:08 03:08 03:08 03:08 03:08 03:08 03:08 03:08 03:08 03:08 03:08 03:08 03:08 03:08 03:08 03:08 03:08 03:08 03:08 03:08 03:08 03:08 03:08 03:08 03:08 03:08 03:08 03:08 03:08 03:08 03:08 03:08 03:08	5:16 (1.36 (1.36 (1.36 (1.36 (1.36 (1.36 (1.36 (1.36 (1.36 (1.36 (1.36 (1.36 (1.36 (1.36 (1.36 (1.36 (1.36 (1.36 (1.36 (1.36 (1.36 (1.36 (1.36 (1.36 (1.36 (1.36 (1.36 (1.36 (1.36 (1.36 (1.36 (1.36 (1.36 (1.36 (1.36 (1.36 (1.36 (1.36 (1.36 (1.36 (1.36 (1.36 (1.36 (1.36 (1.36 (1.36 (1.36 (1.36 (1.36 (1.36 (1.36 (1.36 (1.36 (1.36 (1.36 (1.36 (1.36 (1.36 (1.36 (1.36 (1.36 (1.36 (1.36 (1.36 (1.36 (1.36 (1.36 (1.36 (1.36 (1.36 (1.36 (1.36 (1.36 (1.36 (1.36 (1.36 (1.36 (1.36 (1.36 (1.36 (1.36 (1.36 (1.36 (1.36 (1.36 (1.36 (1.36 (1.36 (1.36 (1.36 (1.36 (1.36 (1.36 (1.36 (1.36 (1.36 (1.36 (1.36 (1.36 (1.36 (1.36 (1.36 (1.36 (1.36 (1.36 (1.36 (1.36 (1.36 (1.36 (1.36 (1.36 (1.36 (1.36 (1.36 (1.36 (1.36 (1.36 (1.36 (1.36 (1.36 (1.36 (1.36 (1.36 (1.36 (1.36 (1.36 (1.36 (1.36 (1.36 (1.36 (1.36 (1.36 (1.36 (1.36 (1.36 (1.36 (1.36 (1.36 (1.36 (1.36 (1.36 (1.36 (1.36 (1.36 (1.36 (1.36 (1.36 (1.36 (1.36 (1.36 (1.36 (1.36 (1.36 (1.36 (1.36 (1.36 (1.36 (1.36 (1.36 (1.36 (1.36 (1.36 (1.36 (1.36 (1.36 (1.36 (1.36 (1.36 (1.36 (1.36 (1.36 (1.36 (1.36 (1.36 (1.36 (1.36 (1.36 (1.36 (1.36 (1.36 (1.36 (1.36 (1.36 (1.36 (1.36 (1.36 (1.36 (1.36 (1.36 (1.36 (1.36 (1.36 (1.36 (1.36 (1.36 (1.36 (1.36 (1.36 (1.36 (1.36 (1.36 (1.36 (1.36 (1.36 (1.36 (1.36 (1.36 (1.36 (1.36 (1.36 (1.36 (1.36 (1.36 (1.36 (1.36 (1.36 (1.36 (1.36 (1.36 (1.36 (1.36 (1.36 (1.36 (1.36 (1.36 (1.36 (1.36 (1.36 (1.36 (1.36 (1.36 (1.36 (1.36 (1.36 (1.36 (1.36 (1.36 (1.36 (1.36 (1.36 (1.36 (1.36 (1.36 (1.36 (1.36 (1.36 (1.36 (1.36 (1.36 (1.36 (1.36 (1.36 (1.36 (1.36 (1.36 (1.36 (1.36 (1.36 (1.36 (1.36 (1.36 (1.36 (1.36 (1.36 (1.36 (1.36 (1.36 (1.36 (1.36 (1.36 (1.36 (1.36 (1.36 (1.36 (1.36 (1.36 (1.36 (1.36 (1.36 (1.36 (1.36 (1.36 (1.36 (1.36 (1.36 (1.36 (1.36 (1.36 (1.36 (1.36 (1.36 (1.36 (1.36 (1.36 (1.36 (1.36 (1.36 (1.36 (1.36 (1.36 (1.36 (1.36 (1.36 (1.36 (1.36 (1.36 (1.36 (1.36 (1.36 (1.36 (1.36 (1.36 (1.36 (1.36 (1.36 (1.36 (1.36 (1.36 (1.36 (1.36 (1.36 (1.36 (1.36 (1.36 (1.36 (1.36 (1.36 (1.36 (1.36 (1.36 (1.36 (1.36 (1.36 (1.36 (1.36 (1.36 (1.36 (1.36 (1.36 (1.36 (	Kickoff Missed FG Kickoff Missed FG Kickoff Downs Punt Kickoff Kickoff Kickoff Punt Kickoff Punt Downs  S 20, STE	JAX 25 JAX 41 JAX 25 JAX 41 JAX 25 JAX 18 JAX 25 JAX 25 JAX 25 JAX 25 JAX 25 JAX 26 JAX 27 JAX 32	PLAYS 10 1 7 3 3 10 3 4 6 5 2 3 10 PLAYS 6 7	75 19 70 0 7 55 14 14 8 26 46 -4	0 0 0 0 0 0 0 0 0 0 0 0 0 0 0 0 0 0 0	75 19 75 0 7 50 9 14 27 26 46 -4	6 0 5 0 0 3 0 1 1 1 1 0	NO 2 JAX 41 NO 17  JAX 45 JAX 25 NO 25 JAX 34 JAX 39 NO 47 NO 49 NO 44 JAX 4	Touchdown Fumble Touchdown Punt Punt Field Goal Punt Downs Punt Touchdown End Game  GIVEN UP Field Goal Field Goal	1 1 2 3 4 5 6 7 8 9 10 11 12 13 14 1 1 2	13:09 09:44 05:02 03:36 13:09 09:47 05:41 00:32 15:00 07:39 06:47 11:29 07:29 04:30 03:08	05:16 03:36 01:26 10:43 07:17 00:00 09:49 06:47 14:21 10:27 06:38 03:45 00:21	4:28 1:26 2:10 2:26 2:30 3:44 0:32 5:11 0:52 7:26 1:02 0:51 0:45 2:47	Kickoff N Fumble M Muffed J Punt Kickoff N Punt N Kickoff N Funt N Kickoff N Punt N Kickoff N Funt N Kickoff N Punt N Kickoff N Funt N Costaliso	NO 25 NO 41 NAX 17 NO 25 NO 13 NAX 46 NO 25 NO 25 NO 25 NO 13 NO 25 NO 47 NO 10 NO 25 NO 25 NO 25 NO 25 NO 25 NO 10 NO 10 NO 25 NO 10 NO 25 NO 10 NO 10 NO 10 NO 25 NO 10 NO NO 10 NO 10 N	11 3 6 6 5 5 8 1 1 11 3 16 3 3 3 112	43 4 12 31 26 29 -6 62 0 73 5 53 6 69	0 0 0 115 0 0 0 -10 0 0 0 0	43 4 12 31 41 29 -6 52 0 75 5 53 6 69	3 0 1 1 2 1 0 3 0 7 0 3 0 4	JAX 32 NO 45 JAX 44 JAX 46 JAX 17 NO 25 JAX 23 NO 13 JAX 1 NO 12 JAX 17 NO 16 JAX 6	Missed FG Punt Field Goal Downs Punt Field Goal End Half Field Goal Interception Touchdown Punt Downs R 29, 2023  GIVEN UP Punt Punt Punt
1 1 2 3 4 5 6 7 8 9 10 11 12 WE	JA( 8ECD 05:16 01:26 01:26 10:43 07:17 01:57 09:49 14:21 10:27 06:38 03:45 00:21 EEEK { 14:03 09:23 04:27	05:02 07:44 08:02 08:02 13:09 09:47 00:32 07:39 11:29 04:30 03:08 00:00 00:00 00:00	S POSS 2:16 S POSS S POSS 3:16 3:29 4:04	OSTAINED  Kickoff Missed FG  Kickoff Downs Punt Kickoff Kickoff Punt Kickoff Punt Downs  S 20, STE  OSTAINED  Punt Punt Punt	JAX 25 JAX 41 JAX 25 JAX 45 JAX 25 JAX 26 JAX 27 JAX 27 JAX 32 JAX 32 JAX 20	PLAYS 10 11 7 3 3 110 3 4 6 5 2 3 10 PLAYS 7 7	75 19 70 0 7 55 14 14 8 26 46 -4	0 0 0 0 -5 -5 0 0 19 0 0 0 0 0 0 0 0 0 0 0 0 0 0 0 0	75 19 75 0 7 50 9 14 27 26 46 -4	6 0 5 0 0 3 0 1 1 1 1 1 0	NO 2 JAX 41 NO 17 JAX 45 JAX 25 NO 25 JAX 34 JAX 39 NO 47 NO 49 NO 44 JAX 4	Touchdown Fumble Touchdown Punt Punt Field Goal Punt Downs Punt Touchdown End Game  GIVEN UP Field Goal Field Goal Fumble	1 1 2 3 3 4 5 5 6 7 8 9 10 11 12 13 14 14 12 3 3	REOD 09:44 05:02 03:36 13:09 09:47 05:41 00:32 15:00 07:39 06:47 11:29 07:29 04:30 03:08	05:16 03:36 01:26 10:43 07:17 00:00 09:49 06:47 14:21 10:27 06:38 03:45 00:21	4:28 1:26 2:10 2:26 2:30 3:44 0:32 5:11 0:52 7:26 1:02 0:51 0:45 2:47	Kickoff Nemble Numffed Punt Nickoff Nickoff Nemble Number Nemble	NO 25 NO 41 NAX 17 NO 25 NO 13 NAX 46 NO 25 NO 25 NO 25 NO 25 NO 7 NO 47 NO 10 NO 25 PIT 25 PIT 25	11 3 6 6 5 5 8 1 11 3 16 3 3 3 3 12 PLAN	43 4 12 31 26 29 -6 62 0 73 5 53 6 69	0 0 0 15 0 0 -10 0 0 0 0 0	43 4 12 31 41 29 -6 52 0 75 5 53 6 69	3 0 1 1 2 1 0 3 0 7 0 3 0 4	JAX 32 NO 45 JAX 44 JAX 46 JAX 17 NO 25 JAX 23 NO 13 JAX 1 NO 12 JAX 17 NO 16 JAX 6	Missed FG Punt Field Goal Downs Punt Field Goal End Half Field Goal Interception Touchdown Punt Touchdown Punt Downs  R 29, 2023  GIVEN UP Punt Punt Punt Punt Punt Punt Punt
# 1 2 3 4 5 6 7 8 8 9 10 11 12 WE	JA( 05:16 01:26 01:26 10:43 07:17 09:49 14:21 10:27 06:38 03:45 00:21 JA( RECO 14:03 09:23 09:23 13:35	09:44 (05:41 (05:41 (05:41 (05:41 (05:41 (05:41 (05:41 (05:41 (05:41 (05:41 (05:41 (05:41 (05:41 (05:41 (05:41 (05:41 (05:41 (05:41 (05:41 (05:41 (05:41 (05:41 (05:41 (05:41 (05:41 (05:41 (05:41 (05:41 (05:41 (05:41 (05:41 (05:41 (05:41 (05:41 (05:41 (05:41 (05:41 (05:41 (05:41 (05:41 (05:41 (05:41 (05:41 (05:41 (05:41 (05:41 (05:41 (05:41 (05:41 (05:41 (05:41 (05:41 (05:41 (05:41 (05:41 (05:41 (05:41 (05:41 (05:41 (05:41 (05:41 (05:41 (05:41 (05:41 (05:41 (05:41 (05:41 (05:41 (05:41 (05:41 (05:41 (05:41 (05:41 (05:41 (05:41 (05:41 (05:41 (05:41 (05:41 (05:41 (05:41 (05:41 (05:41 (05:41 (05:41 (05:41 (05:41 (05:41 (05:41 (05:41 (05:41 (05:41 (05:41 (05:41 (05:41 (05:41 (05:41 (05:41 (05:41 (05:41 (05:41 (05:41 (05:41 (05:41 (05:41 (05:41 (05:41 (05:41 (05:41 (05:41 (05:41 (05:41 (05:41 (05:41 (05:41 (05:41 (05:41 (05:41 (05:41 (05:41 (05:41 (05:41 (05:41 (05:41 (05:41 (05:41 (05:41 (05:41 (05:41 (05:41 (05:41 (05:41 (05:41 (05:41 (05:41 (05:41 (05:41 (05:41 (05:41 (05:41 (05:41 (05:41 (05:41 (05:41 (05:41 (05:41 (05:41 (05:41 (05:41 (05:41 (05:41 (05:41 (05:41 (05:41 (05:41 (05:41 (05:41 (05:41 (05:41 (05:41 (05:41 (05:41 (05:41 (05:41 (05:41 (05:41 (05:41 (05:41 (05:41 (05:41 (05:41 (05:41 (05:41 (05:41 (05:41 (05:41 (05:41 (05:41 (05:41 (05:41 (05:41 (05:41 (05:41 (05:41 (05:41 (05:41 (05:41 (05:41 (05:41 (05:41 (05:41 (05:41 (05:41 (05:41 (05:41 (05:41 (05:41 (05:41 (05:41 (05:41 (05:41 (05:41 (05:41 (05:41 (05:41 (05:41 (05:41 (05:41 (05:41 (05:41 (05:41 (05:41 (05:41 (05:41 (05:41 (05:41 (05:41 (05:41 (05:41 (05:41 (05:41 (05:41 (05:41 (05:41 (05:41 (05:41 (05:41 (05:41 (05:41 (05:41 (05:41 (05:41 (05:41 (05:41 (05:41 (05:41 (05:41 (05:41 (05:41 (05:41 (05:41 (05:41 (05:41 (05:41 (05:41 (05:41 (05:41 (05:41 (05:41 (05:41 (05:41 (05:41 (05:41 (05:41 (05:41 (05:41 (05:41 (05:41 (05:41 (05:41 (05:41 (05:41 (05:41 (05:41 (05:41 (05:41 (05:41 (05:41 (05:41 (05:41 (05:41 (05:41 (05:41 (05:41 (05:41 (05:41 (05:41 (05:41 (05:41 (05:41 (05:41 (05:41 (05:41 (05:41 (05:41 (05:41 (05:41 (05:41 (05:41 (05:41 (05:41 (05	S POSS 2:184 OC 2 C C C C C C C C C C C C C C C C C	OBTAINED  Kickoff Missed FG Kickoff Downs Punt Kickoff Kickoff Kickoff Punt Kickoff Punt Downs  SS 20, STE  OBTAINED Punt Punt Punt Punt	JAX 25 JAX 41 JAX 25 JAX 45 JAX 18 JAX 25 JAX 25 JAX 25 JAX 25 JAX 25 JAX 26 JAX 26 JAX 7	PLAYS 10 17 3 3 10 3 4 6 5 5 2 3 10 PLAYS 6 7 7 6	75 19 70 0 7 55 14 14 8 26 46 -4	0 0 0 0 0 0 0 0 0 0 0 0 0 0 0 0 0 0 0	75 19 75 0 7 50 9 14 27 26 46 -4 Na 21 36 53	6 0 5 0 0 3 0 1 1 1 1 1 0	NO 2 JAX 41 NO 17  JAX 45 JAX 25 NO 25 JAX 34 JAX 39 NO 47 NO 47 NO 44 JAX 4  ENDED PIT 32 PIT 32 PIT 18 PIT 6	Touchdown Fumble Touchdown Punt Punt Field Goal Punt Punt Downs Punt Touchdown End Game  GIVEN UP Field Goal Field Goal Fumble Interception	1 1 2 3 4 5 6 7 8 9 10 11 12 13 14 14 2 3 4 4	REOD 09:44 05:02 03:36 13:09 09:47 05:41 00:32 15:00 03:08 STE RECO 15:00 15:00 15:00 10:47 05:54 00:23	05:16 03:36 01:26 10:43 07:17 01:57 00:00 09:49 06:47 14:21 10:27 06:38 03:45 00:21	4:28 1:26 2:10 2:26 2:30 0:32 5:11 0:52 7:26 1:02 0:51 0:45 2:47 S Poss 0:57 1:24 1:27	Kickoff Numble Numffed Punt Nickoff Nickoff Numble	NO 25 NO 41 NAX 17 NO 25 NO 13 NAX 46 NO 25 NO 25 NO 13 NO 25 NO 13 NO 25 NO 10 NO 47 NO 10 NO 25 PIT 25 PIT 25 PIT 25	11 3 6 6 5 5 8 8 1 111 3 16 3 3 3 12 PLAY	43 4 12 31 26 29 -6 62 0 73 5 53 6 69	0 0 0 15 0 0 -10 0 0 0 0 0	43 4 12 31 41 29 -6 52 0 75 5 53 6 69 Near 19 19 19 19 19 19 19 19 19 19 19 19 19 1	3 0 1 1 2 1 0 3 0 7 0 3 0 4	JAX 32 NO 45 JAX 45 JAX 46 JAX 17 NO 25 JAX 23 NO 13 JAX 17 NO 16 JAX 6 DCTOBE	Missed FG Punt Field Goal Downs Punt Field Goal End Half Field Goal Interception Touchdown Punt Touchdown Punt Downs  R 29, 2023  GIVEN UP Punt Punt Punt Punt Punt Punt Punt Pun
# 1 2 3 4 5 6 6 7 8 9 10 11 12 WE	JA( 01:26 01:26 01:26 01:26 10:43 07:17 01:57 09:49 14:21 10:27 06:38 06:38 00:21 JA( RECD 14:03 09:23 04:27 13:35 03:59	09:44 (05:02) 13:09 (09:44 (05:02) 13:09 (09:44 (05:02) 13:09 (09:47 (05:41 (00:32) 09:47 (05:41 (00:32) 09:47 (00:32) 09:47 (00:32) 10:47 (00:32) 10:15 (01:04	S POSS 3:16 G:255	Missed FG Kickoff Missed FG Kickoff Downs Punt Kickoff Kickoff Kickoff Punt Kickoff Punt Downs  SS 20, STE  OBTAINED Punt Punt Punt Punt Kickoff	JAX 25 JAX 41 JAX 25 JAX 45 JAX 18 JAX 25 JAX 25 JAX 25 JAX 25 JAX 26 JAX 26 JAX 7  BEGAN JAX 47 JAX 32 JAX 37 JAX 37	10 17 3 3 10 3 4 6 5 5 2 3 3	75 19 70 0 7 55 14 14 8 26 46 -4	0 0 0 0 0 0 0 0 0 0 0 0 0 0 0 0 0 0 0	75 19 75 0 7 50 9 14 27 26 46 -4 21 36 53 57 43	6 0 5 0 0 3 0 1 1 1 1 1 0	NO 2 JAX 41 NO 17 JAX 45 JAX 25 NO 25 JAX 34 JAX 39 NO 47 NO 49 NO 44 JAX 4  ENDED PIT 32 PIT 18 PIT 6 PIT 20	Touchdown Fumble Touchdown Punt Punt Field Goal Punt Downs Punt Touchdown End Game  GIVEN UP Field Goal Field Goal Fumble Interception Field Goal	1 1 2 3 3 4 5 5 6 7 8 9 10 11 12 13 14 14 12 3 3	REOD 09:44 05:02 03:36 13:09 09:47 05:41 00:32 15:00 07:39 04:47 11:29 04:30 03:08	05:16 03:36 01:26 10:43 07:17 01:57 00:00 09:49 06:47 14:21 10:27 06:38 03:45 00:21 14:03 09:23 04:27 13:35 03:59	4:28 1:26 2:10 2:26 2:30 3:44 0:32 5:11 0:52 7:26 1:02 0:51 0:45 2:47 S Poss 0:57 1:24 1:27 1:48 6:16	Kickoff Numble Numffed Punt Nickoff Numble Nickoff Numble Nickoff Numble Nickoff	NO 25 NO 41 NAX 17 NO 25 NO 13 NAX 46 NO 25 NO 25 NO 13 NO 25 NO 13 NO 25 NO 10 NO 25 NO 10 NO 25 PIT 25 PIT 25 PIT 25 PIT 25	11 3 6 6 6 5 8 1 1 11 3 16 3 3 3 12 PLA	43 4 12 31 26 29 -6 62 0 73 5 53 6 69	0 0 0 15 0 0 -10 0 0 0 0 0	31 41 29 -6 52 0 75 5 53 6 69 Near 1 8 2 9 3 4 8 8 2 9 9	3 0 1 1 2 1 0 3 0 7 0 3 0 4	JAX 32 NO 45 JAX 45 JAX 46 JAX 17 NO 25 JAX 23 NO 13 JAX 17 NO 12 JAX 17 NO 16 JAX 6	Missed FG Punt Field Goal  Downs Punt Field Goal  End Half Field Goal Interception Touchdown Punt Touchdown Punt Downs  R 29, 2023  GIVEN UP Punt Punt Punt Punt Punt Punt Punt Pun
# 1 2 3 4 5 6 6 6 6 6 6 6 6 6 6 6 6 6 6 6 6 6 6	JA( 01:26 01:26 01:26 01:27 01:57 09:49 14:21 10:27 06:38 03:45 00:21  JA( 09:23 04:27 03:59 15:00	09:447 05:02 13:09 09:447 05:41 00:32 07:39 11:29 07:29 04:30 03:08 00:00 00:00 00:00 00:00 00:00 00:00 00:00 00:00 00:00 00:00 00:00 00:00 00:00 00:00 00:00 00:00 00:00 00:00 00:00 00:00 00:00 00:00 00:00 00:00 00:00 00:00 00:00 00:00 00:00 00:00 00:00 00:00 00:00 00:00 00:00 00:00 00:00 00:00 00:00 00:00 00:00 00:00 00:00 00:00 00:00 00:00 00:00 00:00 00:00 00:00 00:00 00:00 00:00 00:00 00:00 00:00 00:00 00:00 00:00 00:00 00:00 00:00 00:00 00:00 00:00 00:00 00:00 00:00 00:00 00:00 00:00 00:00 00:00 00:00 00:00 00:00 00:00 00:00 00:00 00:00 00:00 00:00 00:00 00:00 00:00 00:00 00:00 00:00 00:00 00:00 00:00 00:00 00:00 00:00 00:00 00:00 00:00 00:00 00:00 00:00 00:00 00:00 00:00 00:00 00:00 00:00 00:00 00:00 00:00 00:00 00:00 00:00 00:00 00:00 00:00 00:00 00:00 00:00 00:00 00:00 00:00 00:00 00:00 00:00 00:00 00:00 00:00 00:00 00:00 00:00 00:00 00:00 00:00 00:00 00:00 00:00 00:00 00:00 00:00 00:00 00:00 00:00 00:00 00:00 00:00 00:00 00:00 00:00 00:00 00:00 00:00 00:00 00:00 00:00 00:00 00:00 00:00 00:00 00:00 00:00 00:00 00:00 00:00 00:00 00:00 00:00 00:00 00:00 00:00 00:00 00:00 00:00 00:00 00:00 00:00 00:00 00:00 00:00 00:00 00:00 00:00 00:00 00:00 00:00 00:00 00:00 00:00 00:00 00:00 00:00 00:00 00:00 00:00 00:00 00:00 00:00 00:00 00:00 00:00 00:00 00:00 00:00 00:00 00:00 00:00 00:00 00:00 00:00 00:00 00:00 00:00 00:00 00:00 00:00 00:00 00:00 00:00 00:00 00:00 00:00 00:00 00:00 00:00 00:00 00:00 00:00 00:00 00:00 00:00 00:00 00:00 00:00 00:00 00:00 00:00 00:00 00:00 00:00 00:00 00:00 00:00 00:00 00:00 00:00 00:00 00:00 00:00 00:00 00:00 00:00 00:00 00:00 00:00 00:00 00:00 00:00 00:00 00:00 00:00 00:00 00:00 00:00 00:00 00:00 00:00 00:00 00:00 00:00 00:00 00:00 00:00 00:00 00:00 00:00 00:00 00:00 00:00 00:00 00:00 00:00 00:00	S Poss 3:16 S Poss	Missed FG Kickoff Missed FG Kickoff Downs Punt Kickoff Kickoff Kickoff Punt Kickoff Punt Downs  S 20, STE  OBTAINED Punt Punt Punt Punt Kickoff Kickoff Kickoff Kickoff Rowns  S 20, STE	JAX 25 JAX 41 JAX 25 JAX 45 JAX 25 JAX 25 JAX 25 JAX 25 JAX 25 JAX 26 JAX 26 JAX 27 JAX 37 JAX 37 JAX 37 JAX 37 JAX 37	PLAYS 10 11 7 3 3 10 3 4 6 5 5 2 3 10 PLAYS 6 7 7 6 9 9	75 19 70 0 7 55 14 14 8 26 46 -4	0 0 0 0 0 0 0 0 0 0 0 0 0 0 0 0 0 0 0	75 19 75 0 7 50 9 14 27 26 46 -4 21 36 53 57 43	6 0 5 0 0 3 0 1 1 1 1 1 0 0	NO 2 JAX 41 NO 17  JAX 45 JAX 25 NO 25 JAX 34 JAX 39 NO 47 NO 49 JAX 4  SNDED PIT 32 PIT 32 PIT 32 PIT 18 PIT 6 PIT 20 PIT 35	Touchdown Fumble Touchdown Punt Punt Field Goal Punt Downs Punt Touchdown End Game  GIVEN UP Field Goal Field Goal Field Goal Fumble Interception Field Goal Fumble	1 1 2 3 4 5 6 7 8 9 10 11 12 13 14 14 2 3 4 4	REOD 09:44 05:02 03:36 13:09 09:47 05:41 00:32 15:00 07:39 04:47 11:29 04:30 03:08    STE REOD 15:00 03:08 15:00 05:54 00:23 10:15 01:04	05:16 03:36 01:26 10:43 07:17 01:57 00:00 09:49 06:47 14:21 10:27 06:38 03:45 00:21 14:03 09:23 04:27 13:35 03:59 00:00	4:28 1:26 2:10 2:26 2:30 3:44 0:32 5:11 0:52 7:26 1:02 0:51 0:45 2:47 S Poss 0:57 1:24 1:27 1:48 6:16 1:04	Kickoff Nemble Numffed Punt Nickoff Nemble N	NO 25 NO 41 NAX 17 NO 25 NO 13 NAX 46 NO 25 NO 25 NO 13 NO 25 NO 13 NO 25 NO 10 NO 25 NO 10 NO 25 PIT 25 PIT 25 PIT 25 PIT 25 PIT 25 PIT 27 PIT 27	11 3 6 6 6 5 8 1 1 11 3 16 3 3 3 12 6 6	43 4 12 31 26 29 -6 62 0 73 5 53 6 69	0 0 0 115 0 0 -10 0 0 0 0 0 0 0	43 4 12 31 41 29 -6 52 0 75 5 53 6 69 8 8 2 2 9 3 1	1ST 3 0 1 1 2 1 0 0 3 0 4 4 (C)	JAX 32 NO 45 JAX 45 JAX 46 JAX 17 NO 25 JAX 23 NO 13 JAX 17 NO 16 JAX 6 DCTOBE	Missed FG Punt Field Goal Downs Punt Field Goal End Half Field Goal Interception Touchdown Punt Touchdown Punt Downs  R 29, 2023  GIVEN UP Punt Punt Punt Punt Punt Punt Punt Pun
# 1 2 3 4 5 6 7 1 2 3 4 5 6 7 1	JA( 10:43 07:17 01:57 09:49 14:21 10:27 06:38 03:45 00:21  EEEK { JA( REGO 14:03 09:23 04:27 15:00 08:57	09:447 05:02 13:09 09:47 00:32 07:39 11:29 07:29 04:30 03:08 00:00 00:00 00:00 00:00 00:00 00:00 00:00 00:00	S Poss 2:55 4:38 1:24	Missed FG Kickoff Missed FG Kickoff Downs Punt Kickoff Kickoff Kickoff Punt Downs  S 20, STE  OPTAINED Punt Punt Punt Punt Kickoff Kickoff Funt Kickoff Funt Coptained	JAX 25 JAX 45 JAX 25 JAX 45 JAX 25 JAX 25 JAX 25 JAX 25 JAX 25 JAX 26 JAX 25 JAX 26 JAX 7  SELERS  BEGAN JAX 47 JAX 32 JAX 20 JAX 37 JAX 37 JAX 37 JAX 37	PLAYS 10 11 7 3 3 110 3 4 6 6 7 7 7 6 9 9 3	75 19 70 0 7 55 14 14 8 26 46 -4	0	75 19 75 0 7 50 9 14 27 26 46 -4 21 36 53 57 43	6 0 5 0 0 3 0 1 1 1 1 1 0	NO 2 JAX 41 NO 17  JAX 45 JAX 25 NO 25 JAX 34  JAX 39 NO 47 NO 49 JAX 4  STORED PIT 32 PIT 32 PIT 32 PIT 38 PIT 6 PIT 20 PIT 35 JAX 35	Touchdown Fumble Touchdown Punt Punt Field Goal Punt Downs Punt Touchdown End Game   OVEN UP Field Goal Field Goal Field Goal Fumble Interception Field Goal Fumble Punt	1 1 2 3 4 5 6 6 7 1 1 1 2 1 3 1 4 5 6 6 7 7	REOD 09:44   05:02   03:36   13:09   09:47   05:41   00:32   15:00   07:39   06:47   11:29   07:29   04:30   03:08    STE RECD   15:00   10:47   00:23   10:15   01:04   10:22	05:16 03:36 01:26 10:43 07:17 01:57 00:00 09:49 06:47 14:21 10:27 06:38 03:45 00:21 14:03 09:23 14:03 09:27 14:03 09:27 14:03 09:27 06:38	4:28 1:26 2:10 2:26 2:30 3:44 0:32 5:11 0:52 7:26 1:02 0:51 0:45 2:47 S poss 0:57 1:24 1:27 1:48 6:16 1:04	Kickoff Numble Number N	NO 25 NO 41 NAX 17 NO 25 NO 13 NAX 46 NO 25 NO 13 NO 25 NO 13 NO 25 NO 10 NO 25 NO 10 NO 25 PIT 36 PIT 36 P	11 3 6 6 5 8 1 1 11 3 3 3 3 3 3 3 3 3 3 12 6 3 3	43 4 12 31 26 29 -6 62 0 73 5 53 6 69	0 0 0 0 15 0 0 0 0 0 0 0 0 0 0 0 0 0 0 0	43 4 12 31 41 29 -6 52 0 75 5 53 6 69 N N N S S S S S S S S S S S S S S S S	3 0 1 1 2 1 0 3 0 7 0 3 0 4	JAX 32 NO 45 JAX 45 JAX 46 JAX 17 NO 25 JAX 23 NO 13 JAX 17 NO 16 JAX 6 DCTOBE	Missed FG Punt Field Goal Downs Punt Field Goal End Half Field Goal Interception Touchdown Punt Touchdown Punt Downs  R 29, 2023  GIVEN UP Punt Punt Punt Punt Punt Punt Punt Field Goal Missed FG Punt
1 2 3 4 5 6 7 8 9 10 11 12 WE	JA( 15:00 05:16 01:26 10:43 07:17 01:57 09:49 14:21 10:27 06:38 03:45 00:21  EEK ( RECO 14:03 09:23 04:27 13:35 04:27 13:35 13:35 05:51	09:42 09:44 09:02 13:09 09:47 00:32 07:39 11:29 07:29 04:30 00:00 33: JAC GUAR 10:47 05:54 00:23 10:47 10:47 10:47 10:15 10:10 10:10 10:10 10:10 10:10 10:10 10:10 10:10 10:10 10:10 10:10 10:10 10:10 10:10 10:10 10:10 10:10 10:10 10:10 10:10 10:10 10:10 10:10 10:10 10:10 10:10 10:10 10:10 10:10 10:10 10:10 10:10 10:10 10:10 10:10 10:10 10:10 10:10 10:10 10:10 10:10 10:10 10:10 10:10 10:10 10:10 10:10 10:10 10:10 10:10 10:10 10:10 10:10 10:10 10:10 10:10 10:10 10:10 10:10 10:10 10:10 10:10 10:10 10:10 10:10 10:10 10:10 10:10 10:10 10:10 10:10 10:10 10:10 10:10 10:10 10:10 10:10 10:10 10:10 10:10 10:10 10:10 10:10 10:10 10:10 10:10 10:10 10:10 10:10 10:10 10:10 10:10 10:10 10:10 10:10 10:10 10:10 10:10 10:10 10:10 10:10 10:10 10:10 10:10 10:10 10:10 10:10 10:10 10:10 10:10 10:10 10:10 10:10 10:10 10:10 10:10 10:10 10:10 10:10 10:10 10:10 10:10 10:10 10:10 10:10 10:10 10:10 10:10 10:10 10:10 10:10 10:10 10:10 10:10 10:10 10:10 10:10 10:10 10:10 10:10 10:10 10:10 10:10 10:10 10:10 10:10 10:10 10:10 10:10 10:10 10:10 10:10 10:10 10:10 10:10 10:10 10:10 10:10 10:10 10:10 10:10 10:10 10:10 10:10 10:10 10:10 10:10 10:10 10:10 10:10 10:10 10:10 10:10 10:10 10:10 10:10 10:10 10:10 10:10 10:10 10:10 10:10 10:10 10:10 10:10 10:10 10:10 10:10 10:10 10:10 10:10 10:10 10:10 10:10 10:10 10:10 10:10 10:10 10:10 10:10 10:10 10:10 10:10 10:10 10:10 10:10 10:10 10:10 10:10 10:10 10:10 10:10 10:10 10:10 10:10 10:10 10:10 10:10 10:10 10:10 10:10 10:10 10:10 10:10 10:10 10:10 10:10 10:10 10:10 10:10 10:10 10:10 10:10 10:10 10:10 10:10 10:10 10:10 10:10 10:10 10:10 10:10 10:10 10:10 10:10 10:10 10:10 10:10 10:10 10:10 10:10 10:10 10:10 10:10 10:10 10:10 10:10 10:10 10:10 10:10 10:10 10:10 10:10 10:10 10:10 10:10 10:10 10:10 10:10 10:10 10:10 10:10 1	S POSS 2:55 4:38 1:24 0:13	Missed FG Kickoff Missed FG Kickoff Downs Punt Kickoff Kickoff Kickoff Punt Kickoff Punt Downs  SS 20, STE  OBTAINED Punt Punt Punt Punt Kickoff Funt Costalise Punt Punt Punt Punt Funt Punt Funt Funt Punt Funt Funt Funt Funt Funt Funt Funt F	JAX 25 JAX 45 JAX 25 JAX 45 JAX 18 JAX 25 JAX 25 JAX 25 JAX 25 JAX 25 JAX 25 JAX 26 JAX 25 JAX 37 JAX 30 JAX 44	PLAYS 10 1 7 3 3 10 3 4 6 5 2 3 3 10 PLAYS 6 7 7 6 9 9 9 3 2	75 19 70 0 7 55 14 14 8 26 46 -4	0	75 19 75 0 7 50 9 14 27 26 46 -4 21 36 53 57 43 39 5 56	6 0 0 3 0 1 1 1 1 1 0 1 1 1 1 3 3 3 3 0 1	NO 2 JAX 41 NO 17  JAX 45 JAX 25 NO 25 JAX 34 JAX 39 NO 47 NO 49 NO 44 JAX 4  PIT 32 PIT 32 PIT 18 PIT 6 PIT 20 PIT 35 JAX 35 JAX 44	Touchdown Fumble Touchdown Punt Punt Field Goal Punt Downs Punt Touchdown End Game	1 1 2 3 4 5 6 7 8 9 10 11 12 13 14 14 2 3 4 4	09:44 05:02 03:36 13:09 09:47 05:41 00:32 15:00 07:39 06:47 11:29 07:29 04:30 03:08 5 STE 8ECD 15:00 10:47 05:54 00:23 10:15 01:04 10:15 01:04 10:15 01:04 10:15 01:04 10:15 01:04 10:15 01:04 10:15 01:04 10:15 01:04 10:15 01:04 10:15 01:04 10:15 01:04 10:15 01:04 10:15 10:15 10:15 10:15 10:15 10:15 10:15 10:15 10:15 10:15 10:15 10:15 10:15 10:15 10:15 10:15 10:15 10:15 10:15 10:15 10:15 10:15 10:15 10:15 10:15 10:15 10:15 10:15 10:15 10:15 10:15 10:15 10:15 10:15 10:15 10:15 10:15 10:15 10:15 10:15 10:15 10:15 10:15 10:15 10:15 10:15 10:15 10:15 10:15 10:15 10:15 10:15 10:15 10:15 10:15 10:15 10:15 10:15 10:15 10:15 10:15 10:15 10:15 10:15 10:15 10:15 10:15 10:15 10:15 10:15 10:15 10:15 10:15 10:15 10:15 10:15 10:15 10:15 10:15 10:15 10:15 10:15 10:15 10:15 10:15 10:15 10:15 10:15 10:15 10:15 10:15 10:15 10:15 10:15 10:15 10:15 10:15 10:15 10:15 10:15 10:15 10:15 10:15 10:15 10:15 10:15 10:15 10:15 10:15 10:15 10:15 10:15 10:15 10:15 10:15 10:15 10:15 10:15 10:15 10:15 10:15 10:15 10:15 10:15 10:15 10:15 10:15 10:15 10:15 10:15 10:15 10:15 10:15 10:15 10:15 10:15 10:15 10:15 10:15 10:15 10:15 10:15 10:15 10:15 10:15 10:15 10:15 10:15 10:15 10:15 10:15 10:15 10:15 10:15 10:15 10:15 10:15 10:15 10:15 10:15 10:15 10:15 10:15 10:15 10:15 10:15 10:15 10:15 10:15 10:15 10:15 10:15 10:15 10:15 10:15 10:15 10:15 10:15 10:15 10:15 10:15 10:15 10:15 10:15 10:15 10:15 10:15 10:15 10:15 10:15 10:15 10:15 10:15 10:15 10:15 10:15 10:15 10:15 10:15 10:15 10:15 10:15 10:15 10:15 10:15 10:15 10:15 10:15 10:15 10:15 10:15 10:15 10:15 10:15 10:15 10:15 10:15 10:15 10:15 10:15 10:15 10:15 10:15 10:15 10:15 10:15 10:15 10:15 10:15 10:15 10:15 10:15 10:15 10:15 10:15 10:15 10:15 10:15 10:15 10:15 10:15 10:15 10:15 10:15 10:15 10:15 10:15 10:15 10:15 10:15 10:15 10:15 10:15 10:15 10:15 10:15 10:15 10:15 10:15 10:15 10:15 10:15 10:15 10:15 10:15 10:15 10:15 10:15 10:15 10:15 10:15 10:15 10:15 10:15 10:15 10:15 10:15 10:15 10:15 10:15 10:15 10:15 10:15 10:15 10:15 10:15 10:15 10:15 10:15 10:15 10:15 10:15 10:15 10:15 10:15 10:15 10:15 1	05:16 03:36 01:26 10:43 07:17 00:00 09:49 06:47 14:21 10:27 06:38 03:45 00:21 14:03 09:23 04:27 13:35 00:00 08:57 05:18	4:28 1:26 2:10 2:26 2:30 3:44 0:32 5:11 0:52 7:26 0:51 1:02 0:51 1:24 1:24 1:24 1:24 1:24 1:25 2:15	Kickoff Numble Number N	NO 25 NO 41 NAX 17 NO 25 NO 13 NAX 46 NO 25 NO 25 NO 25 NO 13 NO 25 NO 47 NO 10 NO 25 PIT 25 PIT 25 PIT 25 PIT 22 PIT 22 PIT 22 PIT 32 PIT 36 PIT 13	111 3 6 6 6 5 8 8 1 1 113 3 16 3 3 3 3 12 6 6 3 5 5	43 4 12 31 26 29 -6 62 0 73 5 55 53 6 69	0 0 0 0 15 0 0 0 0 0 0 0 0 0 0 0 0 0 0 0	43 4 12 31 41 29 -6 52 0 75 5 53 6 69 N NET 4 8 8 2 2 9 3 6 9 1 6 9 1 1 1 1 1 1 1 1 1 1 1 1 1 1 1	1ST 3 0 1 1 2 1 0 3 0 7 7 0 3 0 0 4 4 1 1 1 1 1 1 1 1 1 1 1 1 1 1 1 1	JAX 32 NO 45 JAX 44 JAX 46 JAX 17 NO 25 JAX 23 NO 13 JAX 1 NO 16 JAX 6 DCTOBE	Missed FG Punt Field Goal Downs Punt Field Goal End Half Field Goal Interception Touchdown Punt Downs R 29, 2023  GIVEN UP Punt Punt Punt Punt Punt Punt Punt Pun
1 2 3 4 5 6 7 8 9 10 11 12 1 2 3 4 5 5 6 7 8 9 9	JA( 10:43 07:17 01:57 09:49 14:21 10:27 06:38 03:45 00:21  EEEK { JA( REGO 14:03 09:23 04:27 15:00 08:57	09:447 05:02 13:09 09:47 00:32 07:39 11:29 07:29 04:30 03:08 00:00 00:00 00:00 00:00 00:00 00:00 00:00 00:00	S Poss 2:55 4:38 1:24	Missed FG Kickoff Missed FG Kickoff Downs Punt Kickoff Kickoff Kickoff Punt Downs  S 20, STE  OPTAINED Punt Punt Punt Punt Kickoff Kickoff Funt Kickoff Funt Coptained	JAX 25 JAX 45 JAX 25 JAX 45 JAX 25 JAX 25 JAX 25 JAX 25 JAX 25 JAX 26 JAX 25 JAX 26 JAX 7  SELERS  BEGAN JAX 47 JAX 32 JAX 20 JAX 37 JAX 37 JAX 37 JAX 37	PLAYS 10 11 7 3 3 10 3 4 6 5 2 3 3 10 PLAYS 6 7 7 6 9 9 3 2 10	75 19 70 0 7 55 14 14 8 26 46 -4	0 0 0 5 0 0 0 0 0 0 0 0 0 0 0 0 0 0 0 0	75 19 75 0 7 50 9 14 27 26 46 -4	6 0 0 3 0 1 1 1 1 1 0 0	NO 2 JAX 41 NO 17  JAX 45 JAX 25 NO 25 JAX 34  JAX 39 NO 47 NO 49 JAX 4  STORED PIT 32 PIT 32 PIT 32 PIT 38 PIT 6 PIT 20 PIT 35 JAX 35	Touchdown Fumble Touchdown Punt Punt Field Goal Punt Downs Punt Touchdown End Game   OVEN UP Field Goal Field Goal Field Goal Fumble Interception Field Goal Fumble Punt	1 1 2 3 4 5 6 6 7 1 1 1 2 1 3 1 4 5 6 6 7 7	REOD 09:44   05:02   03:36   13:09   09:47   05:41   00:32   15:00   07:39   06:47   11:29   07:29   04:30   03:08    STE RECD   15:00   10:47   00:23   10:15   01:04   10:22	05:16 03:36 01:26 10:43 07:17 00:00 09:49 06:47 14:21 10:27 06:38 03:45 00:21 EELER Lost 14:03 09:23 04:27 13:35 03:59 00:00 08:57 05:18 00:53	4:28 1:26 2:10 2:26 2:30 3:44 0:32 5:11 0:52 7:26 1:02 0:51 0:45 2:47 S poss 0:57 1:24 1:27 1:48 6:16 1:04	Kickoff Numble Number N	NO 25 NO 41 NAX 17 NO 25 NO 13 NAX 46 NO 25 NO 13 NO 25 NO 13 NO 25 NO 10 NO 25 NO 10 NO 25 PIT 36 PIT 36 P	111 3 6 6 5 8 8 1 111 3 3 16 3 3 3 12 6 6 3 3 5 8 8	43 4 12 31 26 29 -6 62 0 73 5 55 53 6 69	0 0 0 0 15 0 0 0 0 0 0 0 0 0 0 0 0 0 0 0	43 4 12 31 41 29 -6 52 0 75 5 53 6 69 N N N S S S S S S S S S S S S S S S S	1ST 3 0 1 1 2 1 0 3 0 7 7 0 3 0 0 4 4 1 1 1 1 1 1 1 1 1 1 1 1 1 1 1 1	JAX 32 NO 45 JAX 45 JAX 46 JAX 17 NO 25 JAX 23 NO 13 JAX 17 NO 16 JAX 6 DCTOBE	Missed FG Punt Field Goal Downs Punt Field Goal End Half Field Goal Interception Touchdown Punt Touchdown Punt Downs  R 29, 2023  GIVEN UP Punt Punt Punt Punt Punt Punt Punt Field Goal Missed FG Punt
1 2 3 4 5 6 7 8 9 10 11 12 2 3 4 5 5 6 7 7 8 9 10 10 10 10 10 10 10 10 10 10 10 10 10	## JA( ## DIS-100   ## DIS-100	09:424 09:424 09:022 13:09 09:47 09:47 00:32 07:39 11:29 07:29 04:30 03:08 00:00 33: JAQ 00:00 33: JAQ 00:00 10:47 00:54 00:02 10:47 00:54 10:47 00:55 10:10 10:47 10:47 10:47 10:47 10:47 10:47 10:47 10:47 10:47 10:47 10:47 10:47 10:47 10:47 10:47 10:47 10:47 10:47 10:47 10:47 10:47 10:47 10:47 10:47 10:47 10:47 10:47 10:47 10:47 10:47 10:47 10:47 10:47 10:47 10:47 10:47 10:47 10:47 10:47 10:47 10:47 10:47 10:47 10:47 10:47 10:47 10:47 10:47 10:47 10:47 10:47 10:47 10:47 10:47 10:47 10:47 10:47 10:47 10:47 10:47 10:47 10:47 10:47 10:47 10:47 10:47 10:47 10:47 10:47 10:47 10:47 10:47 10:47 10:47 10:47 10:47 10:47 10:47 10:47 10:47 10:47 10:47 10:47 10:47 10:47 10:47 10:47 10:47 10:47 10:47 10:47 10:47 10:47 10:47 10:47 10:47 10:47 10:47 10:47 10:47 10:47 10:47 10:47 10:47 10:47 10:47 10:47 10:47 10:47 10:47 10:47 10:47 10:47 10:47 10:47 10:47 10:47 10:47 10:47 10:47 10:47 10:47 10:47 10:47 10:47 10:47 10:47 10:47 10:47 10:47 10:47 10:47 10:47 10:47 10:47 10:47 10:47 10:47 10:47 10:47 10:47 10:47 10:47 10:47 10:47 10:47 10:47 10:47 10:47 10:47 10:47 10:47 10:47 10:47 10:47 10:47 10:47 10:47 10:47 10:47 10:47 10:47 10:47 10:47 10:47 10:47 10:47 10:47 10:47 10:47 10:47 10:47 10:47 10:47 10:47 10:47 10:47 10:47 10:47 10:47 10:47 10:47 10:47 10:47 10:47 10:47 10:47 10:47 10:47 10:47 10:47 10:47 10:47 10:47 10:47 10:47 10:47 10:47 10:47 10:47 10:47 10:47 10:47 10:47 10:47 10:47 10:47 10:47 10:47 10:47 10:47 10:47 10:47 10:47 10:47 10:47 10:47 10:47 10:47 10:47 10:47 10:47 10:47 10:47 10:47 10:47 10:47 10:47 10:47 10:47 10:47 10:47 10:47 10:47 10:47 10:47 10:47 10:47 10:47 10:47 10:47 10:47 10:47 10:47 10:47 10:47 10:47 10:47 10:47 10:47 10:47 10:47 10:47 10:47 10:47 10:47 10:47 10:47 10:47 10:47 10:47 10:47 10:47 10:47 10:47 10:47 10	S   51.86   51.86   51.86   51.86   51.86   51.86   51.86   51.86   51.86   51.86   51.86   51.86   51.86   51.86   51.86   51.86   51.86   51.86   51.86   51.86   51.86   51.86   51.86   51.86   51.86   51.86   51.86   51.86   51.86   51.86   51.86   51.86   51.86   51.86   51.86   51.86   51.86   51.86   51.86   51.86   51.86   51.86   51.86   51.86   51.86   51.86   51.86   51.86   51.86   51.86   51.86   51.86   51.86   51.86   51.86   51.86   51.86   51.86   51.86   51.86   51.86   51.86   51.86   51.86   51.86   51.86   51.86   51.86   51.86   51.86   51.86   51.86   51.86   51.86   51.86   51.86   51.86   51.86   51.86   51.86   51.86   51.86   51.86   51.86   51.86   51.86   51.86   51.86   51.86   51.86   51.86   51.86   51.86   51.86   51.86   51.86   51.86   51.86   51.86   51.86   51.86   51.86   51.86   51.86   51.86   51.86   51.86   51.86   51.86   51.86   51.86   51.86   51.86   51.86   51.86   51.86   51.86   51.86   51.86   51.86   51.86   51.86   51.86   51.86   51.86   51.86   51.86   51.86   51.86   51.86   51.86   51.86   51.86   51.86   51.86   51.86   51.86   51.86   51.86   51.86   51.86   51.86   51.86   51.86   51.86   51.86   51.86   51.86   51.86   51.86   51.86   51.86   51.86   51.86   51.86   51.86   51.86   51.86   51.86   51.86   51.86   51.86   51.86   51.86   51.86   51.86   51.86   51.86   51.86   51.86   51.86   51.86   51.86   51.86   51.86   51.86   51.86   51.86   51.86   51.86   51.86   51.86   51.86   51.86   51.86   51.86   51.86   51.86   51.86   51.86   51.86   51.86   51.86   51.86   51.86   51.86   51.86   51.86   51.86   51.86   51.86   51.86   51.86   51.86   51.86   51.86   51.86   51.86   51.86   51.86   51.86   51.86   51.86   51.86   51.86   51.86   51.86   51.86   51.86   51.86   51.86   51.86   51.86   51.86   51.86   51.86   51.86   51.86   51.86   51.86   51.86   51.86   51.86   51.86   51.86   51.86   51.86   51.86   51.86   51.86   51.86   51.86   51.86   51.86   51.86   51.86   51.86   51.86   51.86   51.86   51.86   51.86   51.86   51.86   51.86   51	OSTAINED Kickoff Missed FG Kickoff Downs Punt Kickoff Kickoff Kickoff Punt Kickoff Punt Downs  SS 20, STE  OSTAINED Punt Punt Punt Punt Punt Punt Funt Punt Punt Kickoff Punt Kickoff Kickoff Kickoff Kickoff Kickoff Kickoff Kickoff Kickoff Rickoff Rickoff Rickoff Funt Punt Kickoff Kickoff	BEGAN  JAX 25  JAX 41  JAX 25  JAX 45  JAX 18  JAX 25  JAX 26  JAX 27  BEGAN  JAX 37	PLAYS 10 11 7 3 3 10 3 4 6 5 2 3 3 10 PLAYS 6 7 7 6 9 9 3 2 10	75 19 70 0 7 55 14 14 8 26 46 -4	0	75 19 75 0 7 50 9 114 227 226 446 4	6 0 0 3 0 1 1 1 1 1 0 0	NO 2 JAX 41 NO 17  JAX 45 JAX 25 NO 25 JAX 34 JAX 39 NO 47 NO 47 NO 44 JAX 4  #NO 49 FIT 32 PIT 32 PIT 18 PIT 6 PIT 25 JAX 35 JAX 44 PIT 40	Touchdown Fumble Touchdown Punt Punt Field Goal Punt Downs Punt Touchdown End Game  GIVEN UP Field Goal Field Goal Field Goal Fumble Interception Field Goal Fumble Punt Touchdown Punt	1 1 2 3 4 5 6 7 8 9 10 11 1 2 13 14 5 6 7 8 9 9	09:44 05:02 03:36 13:09 09:47 05:41 00:32 15:00 07:39 06:47 11:29 07:29 04:30 03:08 10:15 01:047 05:54 00:23 10:15 01:047 05:54 10:12 01:047 05:54 10:12 01:047 05:54 10:12 01:04 10:12 01:04 10:12 01:04 10:12 01:04 10:12 01:04 10:12 10:12 10:12 10:12 10:12 10:12 10:12 10:12 10:12 10:12 10:12 10:12 10:12 10:12 10:12 10:12 10:12 10:12 10:12 10:12 10:12 10:12 10:12 10:12 10:12 10:12 10:12 10:12 10:12 10:12 10:12 10:12 10:12 10:12 10:12 10:12 10:12 10:12 10:12 10:12 10:12 10:12 10:12 10:12 10:12 10:12 10:12 10:12 10:12 10:12 10:12 10:12 10:12 10:12 10:12 10:12 10:12 10:12 10:12 10:12 10:12 10:12 10:12 10:12 10:12 10:12 10:12 10:12 10:12 10:12 10:12 10:12 10:12 10:12 10:12 10:12 10:12 10:12 10:12 10:12 10:12 10:12 10:12 10:12 10:12 10:12 10:12 10:12 10:12 10:12 10:12 10:12 10:12 10:12 10:12 10:12 10:12 10:12 10:12 10:12 10:12 10:12 10:12 10:12 10:12 10:12 10:12 10:12 10:12 10:12 10:12 10:12 10:12 10:12 10:12 10:12 10:12 10:12 10:12 10:12 10:12 10:12 10:12 10:12 10:12 10:12 10:12 10:12 10:12 10:12 10:12 10:12 10:12 10:12 10:12 10:12 10:12 10:12 10:12 10:12 10:12 10:12 10:12 10:12 10:12 10:12 10:12 10:12 10:12 10:12 10:12 10:12 10:12 10:12 10:12 10:12 10:12 10:12 10:12 10:12 10:12 10:12 10:12 10:12 10:12 10:12 10:12 10:12 10:12 10:12 10:12 10:12 10:12 10:12 10:12 10:12 10:12 10:12 10:12 10:12 10:12 10:12 10:12 10:12 10:12 10:12 10:12 10:12 10:12 10:12 10:12 10:12 10:12 10:12 10:12 10:12 10:12 10:12 10:12 10:12 10:12 10:12 10:12 10:12 10:12 10:12 10:12 10:12 10:12 10:12 10:12 10:12 10:12 10:12 10:12 10:12 10:12 10:12 10:12 10:12 10:12 10:12 10:12 10:12 10:12 10:12 10:12 10:12 10:12 10:12 10:12 10:12 10:12 10:12 10:12 10:12 10:12 10:12 10:12 10:12 10:12 10:12 10:12 10:12 10:12 10:12 10:12 10:12 10:12 10:12 10:12 10:12 10:12 10:12 10:12 10:12 10:12 10:12 10:12 10:12 10:12 10:12 10:12 10:12 10:12 10:12 10:12 10:12 10:12 10:12 10:12 10:12 10:12 10:12 10:12 10:12 10:12 10:12 10:12 10:12 10:12 10:12 10:12 10:12 10:12 10:12 10:12 10:12 10:12 10:12 10:12 10:12 10:12 10:12 10:12 10:12 10:12 10:12 10:12 10:12 10:12 10:12 10 10:12	05:16 03:36 01:26 10:43 07:17 00:00 09:49 06:47 14:21 10:27 06:38 03:45 00:21 14:03 09:23 04:27 13:35 00:00 08:57 05:18	4:28 1:26 2:10 2:26 2:30 3:44 0:32 5:11 0:52 0:51 1:02 0:51 1:24 1:27 1:48 6:16 1:04 1:04 1:04 1:04 1:04 1:04 1:04 1:04	Kickoff Numble N	NO 25 NO 41 NAX 17 NO 25 NO 13 NAX 46 NO 25 NO 25 NO 25 NO 7 NO 47 NO 10 NO 25 PIT 25 PIT 25 PIT 29 PIT 29 PIT 2 PIT 32 PIT 32	11 3 6 6 5 8 8 1 1 11 3 3 16 3 3 3 3 12 6 6 3 5 8 2 2	43 4 12 31 26 29 -6 62 0 73 5 55 53 6 69	0 0 0 0 15 0 0 0 0 0 0 0 0 0 0 0 0 0 0 0	43 4 12 31 41 29 -6 52 0 75 5 53 6 69 N NE -5 4 8 8 2 2 9 16 75 -6 9 17 18 18 18 18 18 18 18 18 18 18 18 18 18	15T 3 0 1 1 2 1 0 0 3 0 4 4 (6 1 1 5 1 5 1 5 1 5 1 5 1 5 1 5 1 5 1 5	JAX 32 NO 45 JAX 44 JAX 46 JAX 17 NO 25 JAX 23 NO 13 JAX 1 NO 16 JAX 6 DCTOBE	Missed FG Punt Field Goal Downs Punt Field Goal End Half Field Goal Interception Touchdown Punt Downs  R 29, 2023  GIVEN UP Punt Punt Punt Punt Punt Punt Punt Pun
# 1 2 3 4 5 6 7 8 9 10 11 12 2 3 4 5 5 6 6 7 8 9 10 10 11 12 2 3 4 5 5 6 6 7 7 8 8 9 10 10 10 10 10 10 10 10 10 10 10 10 10	JA0 05:16 01:26 10:43 07:17 01:57 09:49 14:21 10:27 10:23 00:21  EEK 1  JA0 RECO 14:03 09:23 04:27 13:35 09:23 05:18 00:53	09:44 00:32 07:39 00:00 00:00 00:00 00:00 00:00 00:00 00:00 00:00 00:00 00:00 00:00 00:00 00:00 00:00 00:00 00:00 00:00 00:00 00:00 00:00 00:00 00:00 00:00 00:00 00:00 00:00 00:00 00:00 00:00 00:00 00:00 00:00 00:00 00:00 00:00 00:00 00:00 00:00 00:00 00:00 00:00 00:00 00:00 00:00 00:00 00:00 00:00 00:00 00:00 00:00 00:00 00:00 00:00 00:00 00:00 00:00 00:00 00:00 00:00 00:00 00:00 00:00 00:00 00:00 00:00 00:00 00:00 00:00 00:00 00:00 00:00 00:00 00:00 00:00 00:00 00:00 00:00 00:00 00:00 00:00 00:00 00:00 00:00 00:00 00:00 00:00 00:00 00:00 00:00 00:00 00:00 00:00 00:00 00:00 00:00 00:00 00:00 00:00 00:00 00:00 00:00 00:00 00:00 00:00 00:00 00:00 00:00 00:00 00:00 00:00 00:00 00:00 00:00 00:00 00:00 00:00 00:00 00:00 00:00 00:00 00:00 00:00 00:00 00:00 00:00 00:00 00:00 00:00 00:00 00:00 00:00 00:00 00:00 00:00 00:00 00:00 00:00 00:00 00:00 00:00 00:00 00:00 00:00 00:00 00:00 00:00 00:00 00:00 00:00 00:00 00:00 00:00 00:00 00:00 00:00 00:00 00:00 00:00 00:00 00:00 00:00 00:00 00:00 00:00 00:00 00:00 00:00 00:00 00:00 00:00 00:00 00:00 00:00 00:00 00:00 00:00 00:00 00:00 00:00 00:00 00:00 00:00 00:00 00:00 00:00 00:00 00:00 00:00 00:00 00:00 00:00 00:00 00:00 00:00 00:00 00:00 00:00 00:00 00:00 00:00 00:00 00:00 00:00 00:00 00:00 00:00 00:00 00:00 00:00 00:00 00:00 00:00 00:00 00:00 00:00 00:00 00:00 00:00 00:00 00:00 00:00 00:00 00:00 00:00 00:00 00:00 00:00 00:00 00:00 00:00 00:00 00:00 00:00 00:00 00:00 00:00 00:00 00:00 00:00 00:00 00:00 00:00 00:00 00:00 00:00 00:00 00:00 00:00 00:00 00:00 00:00 00:00 00:00 00:00 00:00 00:00 00:00 00:00 00:00 00:00 00:00 00:00 00:00 00:00 00:00 00:00 00:00 00:00 00:00 00:00 00:00 00:00 00:00 00:00 00:00 00:00 00:00 00:00 00:00 00:00 00:00 00:00 00:00 00:00 00:00 00:00 00:00 00:00 00:00 00:00 00:00 00:00 00:00 00:00 00:00 00:00 00:00 00:00 00:00 00:00 00:00 00:00 00:00 00:00 00:00 00:00 00:00 00:00 00:00 00:00 00:00 00:00 00:00 00:00 00:00 00:00 00:00 00:00 00:00 00:00 00:00 00:00 00:00 00:00 00:00 00:00 00:00 00:00 00:00 00:00 00:00 00:00 00:00 00:00 00:00 00:00 00:00 00:00	S POSS 3:16 0:255 4:38 1:24 4:35 5:39 4:45	OSTAINED  Kickoff Missed FG Kickoff Downs Punt Kickoff Kickoff Kickoff Punt Downs  SS 20, STE  OSTAINED  Punt Punt Punt Punt Kickoff Funt Punt Punt Kickoff Funt Costained Punt Costained Funt Costained Funt Costained Funt Funt Funt Funt Funt Funt Funt Kickoff Interception	BEGAN  JAX 25  JAX 41  JAX 25  JAX 45  JAX 18  JAX 25  JAX 25  JAX 25  JAX 25  JAX 26  JAX 26  JAX 7  BEGAN  JAX 37  JAX 41  JAX 25  JAX 30  JAX 44  JAX 27  JAX 41	PLAYS 10 17 3 3 10 3 4 6 5 5 2 3  10  PLAYS 6 7 7 6 9 9 3 2 10 7	75 19 70 0 7 55 14 14 8 26 46 -4 19 36 38 57 38 55 56 38 55	0	75 19 75 0 7 50 9 14 27 26 46 -4	6 0 0 3 0 1 1 1 1 1 0 0	NO 2 JAX 41 NO 17  JAX 45 JAX 25 NO 25 JAX 34 JAX 39 NO 47 NO 49 NO 44 JAX 4   STORE PIT 32 PIT 32 PIT 18 PIT 6 PIT 20 PIT 35 JAX 354 PIT 40 PIT 19	Touchdown Fumble Touchdown Punt Punt Field Goal Punt Punt Downs Punt Touchdown End Game  GIVEN UP Field Goal Field Goal Field Goal Field Goal Fumble Interception Field Goal Fumble Punt Touchdown Punt Field Goal	1 1 2 3 4 5 6 7 8 9 10 11 12 13 14 5 6 6 7 8 8 9 10 11 11 2 3 4 4 5 6 6 7 8 8 9 10 11 11	REOD 09:44 05:02 03:36 13:09 09:47 05:41 00:32 15:00 03:08 STI 88:00 10:47 05:54 00:23 10:15 00:01 10:47 05:54 10:22 07:33 05:05 10:14	05:16 03:36 01:26 10:43 07:17 01:57 00:00 97:49 06:47 14:21 10:27 06:38 03:45 00:21 14:03 09:23 04:27 13:35 03:59 00:00 08:57 05:18 00:53	4:28 1:26 2:10 2:26 2:30 3:44 0:32 5:11 0:52 0:51 0:45 2:47 S Poss 0:57 1:24 1:27 1:48 6:16 1:04 1:25 4:12 0:54	Kickoff Numble N	NO 25 NO 41 NAX 17 NO 25 NO 13 NAX 46 NO 25 NO 25 NO 25 NO 25 NO 27 NO 47 NO 10 NO 25 PIT 25 PIT 25 PIT 25 PIT 29 PIT 2 PIT 32 PIT 32 PIT 32 PIT 36 PIT 136	11 3 6 6 5 8 8 1 1 11 3 3 16 3 3 3 3 12 6 6 3 5 8 2 2	43 4 12 31 26 29 -6 62 0 73 5 5 3 6 69	0 0 0 0 115 0 0 0 0 0 0 0 0 0 0 0 0 0 0	43 44 12 31 41 29 -6 52 0 75 5 5 5 6 69 NE 2 2 9 3 4 8 2 9 1 6 6 7 7 7 8 8 8 8 9 9 1 9 1 1 1 1 1 1 1 1 1 1 1 1 1	15T 3 0 1 1 2 1 0 0 3 0 4 4 (6 1 1 5 1 5 1 5 1 5 1 5 1 5 1 5 1 5 1 5	ENDED DETERMINENT OF THE PIT 27 JAX 42 PIT 27 JAX 22 PIT 27 TO 45 JAX 43 PIT 27 JAX 22 PIT 27	Missed FG Punt Field Goal Downs Punt Field Goal End Half Field Goal Interception Touchdown Punt Downs  R 29, 2023  GIVEN UP Punt Punt Punt Punt Punt Punt Punt Pun



٧	VEEK 1	0: JA	GUAF	RS 3, 49	<b>ERS 34</b>																	N	07	EMBEF	12, 2023
٩	🗞 JAG	₹ JAGUARS																							
#	RECD	LOST	POSS	OBTAINED	BEGAN	PLAYS	YDS	PEN	NET	1ST	ENDED	GIVEN UP	#	RECD	LOST	POSS	OBTAINED	BEGAN	PLAYS	YDS	PEN	NET	1ST	ENDED	GIVEN UP
1	1   15:00   13:39   1:21   Kickoff   JAX 25   3   -1   0   -1   0   JAX 24   Punt													13:39	11:34	2:05	Punt	SF 43	4	57	0	57	3	JAX 13	Touchdown
2	11:34	08:59	2:35	Kickoff	JAX 25	3	0	-5	-5	0	JAX 20	Punt	2	08:59	04:21	4:38	Punt	SF 38	10	41	0	41	3	JAX 21	Field Goal
3	04:21	01:31	2:50	Kickoff	JAX 23	6	21	0	21	1	JAX 44	Punt	3	01:31	14:50	1:41	Punt	SF 20	3	13	-10	3	0	SF 23	Punt
4	14:50	13:22	1:28	Punt	JAX 43	4	13	-5	8	1	SF 46	Fumble	4	13:22	11:56	1:26	Fumble	SF 49	3	4	-10	-6	0	SF 43	Punt
5	11:56	04:20	7:36	Punt	JAX 1	14	85	-5	80	5	SF 19	Field Goal	5	04:20	00:00	4:20	Kickoff	SF 22	11	59	2	61	4	JAX 17	Field Goal
6	14:10	10:37	3:33	Kickoff	JAX 25	6	41	0	41	1	SF 34	Interception	6	15:00	14:10	0:50	Kickoff	SF 25	2	75	0	75	1	SF 34	Touchdown
7	08:29	05:17	3:12	Punt	JAX 15	8	63	15	78	3	SF 9	Fumble	7	10:37	08:29	2:08	Interception	SF 43	3	6	0	6	0	SF 49	Punt
8	01:20	14:12	2:08	Kickoff	JAX 23	5	-3	23	20	1	JAX 43	Interception	8	05:17	01:20	3:57	Fumble	SF 19	7	81	0	81	4	JAX 23	Touchdown
9	12:40	11:47	0:53	Kickoff	JAX 25	3	-4	-5	-9	0	JAX 16	Punt	9	14:12	12:40	1:32	Interception	JAX 40	3	40	0	40	2	JAX 22	Touchdown
10	02:56	01:43	1:13	Downs	JAX 5	3	6	0	6	0	JAX 11	Punt	10	11:47	02:56	8:51	Punt	SF 31	13	64	0	64	3	JAX 5	Downs
													11	01:43	00:00	1:43	Punt	SF 35	3	-3	0	-3	0	SF 33	End Game

1	WEEK	11: JA	GUA	RS 34, 1	TITANS	14																	NO	VEMBE	R 19, 2023
	W JA	₹ JAGUARS																							
#	# RECD LOST POSS OBTAINED BEGAN PLAYS YDS PEN NET 1ST ENDED GIVEN UP													RECD	LOST	POSS	OBTAINED	BEGAN	PLAYS	YDS	PEN	NET	1ST	ENDED	GIVEN UP
1	12:22	09:19	3:03	Punt	JAX 14	6	19	0	19	1	JAX 33	Punt	1	15:00	12:22	2:38	Kickoff	TEN 25	3	-5	5	0	0	TEN 25	Punt
2	07:41	02:58	4:43	Fumble	JAX 43	8	48	9	57	4	TEN 3	Touchdown	2	09:19	07:41	1:38	Punt	TEN 13	4	45	0	45	2	JAX 38	Fumble
3	08:59	02:43	6:16	Punt	JAX 11	11	50	27	77	4	TEN 12	Field Goal	3	02:58	08:59	8:59	Kickoff	TEN 26	13	30	4	34	3	JAX 40	Punt
4	01:48	00:14	1:34	Punt	JAX 29	11	60	5	65	3	TEN 6	Field Goal	4	02:43	01:48	0:55	Kickoff	TEN 21	3	9	0	9	0	TEN 30	Punt
5	15:00	09:12	5:48	Kickoff	JAX 27	9	73	0	73	4	TEN 9	Touchdown	5	00:14	00:00	0:14	Kickoff	TEN 25	1	-1	0	-1	0	TEN 25	End Half
6	06:51	03:22	3:29	Punt	JAX 20	6	80	0	80	4	TEN 20	Touchdown	6	09:12	06:51	2:21	Kickoff	TEN 18	3	14	-5	9	0	TEN 27	Punt
7	15:00	12:54	2:06	Kickoff	JAX 25	3	5	0	5	0	JAX 30	Punt	7	03:22	00:00	3:22	Kickoff	TEN 25	5	65	10	75	3	JAX 43	Touchdown
8	12:54	07:28	5:26	Fumble	TEN 36	9	36	0	36	3	TEN 5	Touchdown	8	07:28	04:28	3:00	Kickoff	TEN 25	5	75	0	75	4	JAX 2	Touchdown
9	04:28	00:27	4:01	Kickoff	TEN 46	8	18	0	18	1	TEN 28	Downs	9	00:27	00:00	0:27	Downs	TEN 28	1	-1	0	-1	0	TEN 28	End Game

١	WEEK 1	2: JA	GUA	RS 24, T	EXANS	21																N	0	EMBER	26, 2023
	💎 JAG	JAGUARS																							
#	RECD	LOST	POSS	OBTAINED	BEGAN	PLAYS	YDS	PEN	NET	1ST	ENDED	GIVEN UP	#	RECD	LOST	POSS	OBTAINED	BEGAN	PLAYS	YDS	PEN	NET	1ST	ENDED	GIVEN UP
1	11:48	05:54	5:54	Punt	JAX 13	12	65	0	65	3	HOU 22	Field Goal	1	15:00	11:48	3:12	Kickoff	HOU 25	4	22	-6	16	1	HOU 41	Punt
2	04:24	03:34	0:50	Punt	JAX 45	3	4	0	4	0	JAX 49	Punt	2	05:54	04:24	1:30	Kickoff	HOU 25	3	9	-10	-1	0	HOU 24	Punt
3	14:22	09:43	4:39	Punt	JAX 32	8	64	4	68	4	HOU 1	Touchdown	3	03:34	14:22	4:12	Punt	HOU 9	6	19	-5	14	1	HOU 23	Punt
4	06:37	02:24	4:13	Kickoff	JAX 25	8	50	-5	45	2	HOU 30	Field Goal	4	09:43	06:37	3:06	Kickoff	HOU 25	5	75	0	75	3	JAX 7	Touchdown
5	00:20	00:00	0:20	Missed	JAX 40	4	64	-5	59	1	H0U 1	End Half	5	02:24	00:20	2:04	Kickoff	HOU 25	10	44	0	44	3	JAX 31	Missed FG
L				FG																					
6	15:00	11:49	3:11	Kickoff	JAX 16	7	41	-5	36	2	HOU 48	Interception	6	11:49	08:10	3:39	Interception	JAX 46	7	46	0	46	3	JAX 1	Touchdown
7	08:10	04:29	3:41	Kickoff	JAX 25	8	56	19	75	4	HOU 1	Touchdown	7	04:29	02:33	1:56	Kickoff	HOU 25	4	16	0	16	1	HOU 41	Punt
8	02:33	11:20	6:13	Punt	JAX 11	10	64	-10	54	4	HOU 35	Field Goal	8	11:20	09:15	2:05	Kickoff	HOU 25	5	21	0	21	1	HOU 46	Downs
9	09:15	07:05	2:10	Downs	HOU 46	6	9	0	9	1	HOU 37	Missed FG	9	07:05	05:15	1:50	Missed FG	HOU 45	5	55	0	55	2	JAX 17	Touchdown
1	0 05:15	03:01	2:14	Kickoff	JAX 25	5	29	0	29	1	HOU 46	Punt	10	03:01	00:29	2:32	Punt	HOU 11	11	45	5	50	4	JAX 39	Missed FG
1	1 00:29	00:00	0:29	Missed FG	JAX 48	1	-1	0	-1	0	JAX 48	End Game													

W	EEK 1	3: JA	GUA	RS 31, BEN	IGALS 3	34																	D	ECEME	BER 4, 2023
Sq.	🎙 JAG	UAR	S										1	BEN 3	GALS										
#	RECD	LOST	POSS	OBTAINED	BEGAN	PLAYS	YDS	PEN	NET	1ST	ENDED	GIVEN UP	#	RECD	LOST	POSS	OBTAINED	BEGAN	PLAYS	YDS	PEN	NET	1ST	ENDED	GIVEN UP
1	10:40	06:51	3:49	Downs	JAX 49	7	51	0	51	4	CIN 4	Touchdown	1	15:00	10:40	4:20	Kickoff	CIN 22	8	14	15	29	2	JAX 44	Downs
2	02:13	01:16	0:57	Missed FG	JAX 47	3	6	0	6	0	CIN 47	Punt	2	06:51	02:13	4:38	Kickoff	CIN 16	7	46	0	46	2	JAX 38	Missed FG
3	12:24	06:24	6:00	Kickoff	JAX 25	10	80	-5	75	5	CIN 22	Touchdown	3	01:16	12:24	3:52	Punt	CIN 8	8	92	0	92	5	JAX 6	Touchdown
4	01:04	00:22	0:42	Kickoff	JAX 25	4	13	0	13	1	JAX 38	Punt	4	06:24	01:04	5:20	Kickoff	CIN 25	12	75	0	75	6	JAX 2	Touchdown
5	15:00	13:21	1:39	Kickoff	JAX 32	3	9	0	9	0	JAX 41	Punt	5	00:22	00:00	0:22	Punt	CIN 25	1	5	0	5	0	CIN 25	End Half
6	11:50	05:26	6:24	Kickoff	JAX 16	12	79	5	84	5	CIN 14	Touchdown	6	13:21	11:50	1:31	Punt	CIN 16	3	84	0	84	1	CIN 24	Touchdown
7	05:16	03:10	2:06	Interception	CIN 9	4	9	0	9	1	CIN 1	Touchdown	7	05:26	05:16	0:10	Kickoff	CIN 25	1	0	0	0	0	CIN 25	Interception
8	00:50	14:43	1:07	Punt	JAX 9	3	7	-10	-3	0	JAX 6	Punt	8	03:10	00:50	2:20	Kickoff	CIN 25	4	33	0	33	1	JAX 42	Punt
9	09:27	04:59	4:28	Kickoff	JAX 25	8	45	0	45	3	CIN 30	Missed FG	9	14:43	09:27	5:16	Punt	JAX 48	9	43	5	48	5	JAX 1	Touchdown
10	02:28	00:26	2:02	Kickoff	JAX 25	9	53	0	53	2	CIN 22	Field Goal	10	04:59	02:28	2:31	Missed FG	CIN 38	7	36	-10	26	1	JAX 36	Field Goal
11	10:00	05:02	4:58	Kickoff	JAX 25	7	26	-10	16	2	JAX 41	Punt	11	00:26	00:00	0:26	Kickoff	CIN 25	3	21	0	21	1	CIN 46	End Half
				•	•								12	05:02	01:45	3:17	Punt	CIN 28	12	42	0	42	3	JAX 30	Field Goal

٧	VEEK 1	4: JA	GUA	RS 27, BRC	WNS 3	31																[	DEC	EMBE	R 10, 2023
*	AL 🛷	SUAR!	S											BR(	OWNS	;									
#	# RECD LOST POSS OBTAINED BEGAN PLAYS YDS PEN NET 1ST ENDED GIVEN UP #													RECD	LOST	POSS	OBTAINED	BEGAN	PLAYS	YDS	PEN	NET	1ST	ENDED	GIVEN UP
1	11:39	09:18	2:21	Kickoff	JAX 16	3	7	0	7	0	JAX 23	Punt	1	15:00	11:39	3:21	Kickoff	CLE 25	6	75	0	75	3	JAX 34	Touchdown
2	07:48	05:32	2:16	Punt	JAX 16	6	45	-5	40	2	CLE 44	Punt	2	09:18	07:48	1:30	Punt	CLE 31	3	2	0	2	0	CLE 33	Punt
3	04:20	02:55	1:25	Punt	JAX 18	3	4	0	4	0	JAX 22	Punt	3	05:32	04:20	1:12	Punt	CLE 10	3	0	0	0	0	CLE 10	Punt
4	01:56	00:05	1:51	Punt	JAX 22	5	12	0	12	1	JAX 34	Punt	4	02:55	01:56	0:59	Punt	CLE 28	3	1	0	1	0	CLE 29	Punt
5	13:40	13:27	0:13	Kickoff	JAX 22	1	0	0	0	0	JAX 22	Interception	5	00:05	13:40	1:25	Punt	CLE 28	4	72	0	72	3	JAX 30	Touchdown
6	10:41	07:03	3:38	Interception	JAX 42	6	13	0	13	1	CLE 45	Punt	6	13:27	10:41	2:46	Interception	CLE 25	5	38	0	38	1	JAX 37	Interception
7	06:53	06:14	0:39	Fumble	CLE 12	2	12	0	12	1	CLE 10	Touchdown	7	07:03	06:53	0:10	Punt	CLE 5	1	17	0	17	0	CLE 5	Fumble
8	04:01	01:47	2:14	Punt	JAX 44	6	37	-5	32	2	CLE 24	Interception	8	06:14	04:01	2:13	Kickoff	CLE 25	3	18	-20	-2	0	CLE 23	Punt
9	01:07	00:47	0:20	Punt	JAX 23	3	0	0	0	0	JAX 23	Punt	9	01:47	01:07	0:40	Interception	CLE 19	5	23	-5	18	1	CLE 37	Punt
10	00:05	00:00	0:05	Punt	JAX 21	1	-1	0	-1	0	JAX 21	End Half	10	00:47	00:05	0:42	Punt	CLE 25	5	20	0	20	1	CLE 45	Punt
11	15:00	14:04	0:56	Kickoff	JAX 25	3	2	-5	-3	0	JAX 14	Fumble	11	14:04	09:39	4:25	Fumble	JAX 22	7	22	0	22	2	JAX 4	Touchdown
12	09:39	07:38	2:01	Kickoff	JAX 25	3	0	0	0	0	JAX 25	Punt	12	07:38	07:26	0:12	Punt	CLE 33	2	-4	0	-4	0	CLE 33	Fumble
13	07:26	04:59	2:27	Fumble	CLE 25	6	25	0	25	3	CLE 1	Touchdown	13	04:59	00:42	4:17	Kickoff	CLE 25	7	31	0	31	2	JAX 44	Punt
14	00:42	14:10	1:32	Punt	JAX 6	3	9	0	9	0	JAX 15	Interception	14	14:10	12:34	1:36	Interception	JAX 48	4	48	0	48	1	JAX 41	Touchdown
15	12:34	08:52	3:42	Kickoff	JAX 25	9	60	15	75	4	CLE 19	Touchdown	15	08:52	04:24	4:28	Kickoff	CLE 29	10	29	0	29	2	JAX 42	Punt
16	04:24	03:30	0:54	Punt	JAX 20	5	18	0	18	1	JAX 38	Downs	16	03:30	03:10	0:20	Downs	JAX 37	4	0	0	0	0	JAX 37	Field Goal
17	7 03:10	01:33	1:37	Kickoff	JAX 25	9	50	25	75	5	CLE 2	Touchdown	17	01:33	00:00	1:33	Kickoff	JAX 46	3	-3	0	-3	0	JAX 48	End Game

# INDIVIDUAL GAME-BY-GAME STATS: RUSHING

RUSHIN	NG:		TRAV	IS ETIENN	E JR.			TREV	OR LAWR	ENCE			D'ERN	NEST JOHN	ISON	
DATE	OPP.	NO.	YDS	AVG	LG	TD	NO.	YDS	AVG	LG	TD	NO.	YDS	AVG	LG	TD
09/10	at Indianapolis	18	77	4.3	26t	1	7	21	3.0	11	0	1	-4	-4.0	-4	0
09/17	Kansas City	12	40	3.3	9	0	5	26	5.2	18	0	1	8	8.0	8	0
09/24	Houston	19	88	4.6	16	0	3	12	4.0	8	0	3	6	2.0	3	0
10/01	Atlanta	20	55	2.8	7	0	8	42	5.3	22	0	1	-2	-2.0	-2	0
10/08	at Buffalo	26	136	5.2	35t	2	7	31	4.4	11	0	0	0	0.0		0
10/15	Indianapolis	18	55	3.1	22t	2	3	15	5.0	8	0	1	19	19.0	19	0
10/19	at New Orleans	14	53	3.8	17t	2	8	59	7.4	26	0	0	0	0.0		0
10/29	at Pittsburgh	24	79	3.3	13	0	1	10	10.0	10	0	2	8	4.0	4	0
11/12	San Francisco	9	35	3.9	16	0	2	7	3.5	4	0	3	12	4.0	5	0
11/19	Tennessee	14	52	3.7	11	0	5	17	3.4	9t	2	7	20	2.9	9	0
11/26	at Houston	20	56	2.8	20	0	2	0	0.0	1t	1	7	19	2.7	7	0
12/04	Cincinnati	11	45	4.1	13	1	5	8	1.6	2	1	5	4	0.8	4	0
12/10	at Cleveland	14	35	2.5	16	1	3	11	3.7	7	0	3	12	4.0	6	0
12/17	Baltimore															
12/24	at Tampa Bay															
12/31	Carolina															
01/07	at Tennessee															
TOTALS	;	219	806	3.7	35T	9	59	259	4.4	26	4	34	102	3.0	19	0

RUSHING:			T/	ANK BIGSE	SY.			CA	LVIN RIDL	.EY			СН	RISTIAN K	IRK	
DATE OF	PP.	NO.	YDS	AVG	LG	TD	NO.	YDS	AVG	LG	TD	NO.	YDS	AVG	LG	TD
09/10 at	: Indianapolis	7	13	1.9	4	1	0	0	0.0		0	0	0	0.0		0
09/17 Ka	ansas City	0	0	0.0		0	0	0	0.0		0	0	0	0.0		0
09/24 Ho	ouston	2	10	5.0	9	1	0	0	0.0		0	0	0	0.0		0
10/01 At	tlanta	3	10	3.3	6	0	0	0	0.0		0	0	0	0.0		0
10/08 at	: Buffalo	3	8	2.7	7	0	2	14	7.0	11	0	1	6	6.0	6	0
10/15 Ind	dianapolis	3	2	0.7	3	0	1	-4	-4.0	-4	0	0	0	0.0		0
10/19 at	: New Orleans	2	2	1.0	2	0	1	0	0.0		0	0	0	0.0		0
10/29 at	: Pittsburgh	3	9	3.0	9	0	0	0	0.0		0	0	0	0.0		0
11/12 Sa	an Francisco	3	5	1.7	3	0	0	0	0.0		0	0	0	0.0		0
11/19 Te	ennessee	9	21	2.3	6	0	1	18	18.0	18	0	0	0	0.0		0
11/26 at	: Houston	1	6	6.0	6	0	0	0	0.0	-	0	0	0	0.0		0
12/04 Cir	incinnati	0	0	0.0		0	3	7	2.3	10	0	0	0	0.0		0
12/10 at	: Cleveland	0	0	0.0		0	0	0	0.0		0		INJL	JRED RESE	RVE	
12/17 Ba	altimore															
12/24 at	: Tampa Bay															
12/31 Ca	arolina															
01/07 at	Tennessee															
TOTALS		36	86	2.4	9	2	8	35	4.4	18	0	1	6	6.0	6	0

RUSHIN	NG:		<u>C.</u> .	J. BEATHA	RD			JA	MAL AGNE	W	
DATE	OPP.	NO.	YDS	AVG	LG	TD	NO.	YDS	AVG	LG	TD
09/10	at Indianapolis		DID NOT	PLAY (NON	-INJURY)		2	-2	-1.0		0
09/17	Kansas City		DID NOT	PLAY (NON	-INJURY)		0	0	0.0		0
09/24	Houston	0	0	0.0		0	0	0	0.0		0
10/01	Atlanta		DID NOT	PLAY (NON	-INJURY)			ON	INACTIVE I	LIST	
10/08	at Buffalo		DID NOT	PLAY (NON	-INJURY)		1	1	1.0	1	0
10/15	Indianapolis	3	-2	-0.7	-	0	0	0	0.0		0
10/19	at New Orleans		DID NOT	PLAY (NON	-INJURY)		1	-1	-1.0	-1	0
10/29	at Pittsburgh		DID NOT	PLAY (NON	-INJURY)		0	0	0.0		0
11/12	San Francisco	0	0	0.0		0	0	0	0.0		0
11/19	Tennessee	0	0	0.0	-	0		INJU	JRED RESE	RVE	
11/26	at Houston		DID NOT	PLAY (NON	-INJURY)			INJU	JRED RESE	RVE	
12/04	Cincinnati	1	7	7.0	7	0		INJU	JRED RESE	RVE	
12/10	at Cleveland		DID NOT	PLAY (NON	-INJURY)			INJU	JRED RESE	RVE	
12/17	Baltimore										
12/24	at Tampa Bay										
12/31	Carolina										
01/07	at Tennessee										
TOTALS	;	4	5	1.3	7	0	4	-2	-0.5	1	0

# INDIVIDUAL GAME-BY-GAME STATS: RECEIVING

RECEIV	'ING:		CHI	RISTIAN K	<u>IRK</u>			CA	LVIN RIDL	<u>EY</u>			EV	AN ENGRA	<u>M</u>	
DATE	OPP.	NO.	YDS	AVG	LG	TD	NO.	YDS	AVG	LG	TD	NO.	YDS	AVG	LG	TD
09/10	at Indianapolis	1	9	9.0	9	0	8	101	12.6	29	1	5	49	9.8	26	0
09/17	Kansas City	11	110	10.0	45	0	2	32	16.0	26	0	6	57	9.5	17	0
09/24	Houston	4	54	13.5	26t	1	3	40	13.3	21	0	7	67	9.6	28	0
10/01	Atlanta	8	84	10.5	30	0	2	38	19.0	30t	1	7	59	8.4	19	0
10/08	at Buffalo	6	78	13.0	30	0	7	122	17.4	32	0	4	28	7.0	9	0
10/15	Indianapolis	3	49	16.3	29t	1	4	30	7.5	10	0	7	41	5.9	19	0
10/19	at New Orleans	6	90	15.0	44t	1	1	5	5.0	5	0	5	45	9.0	21	0
10/29	at Pittsburgh	4	46	11.5	29	0	6	83	13.8	27	0	10	88	8.8	34	0
11/12	San Francisco	6	104	17.3	39	0	2	20	10.0	11	0	4	12	3.0	6	0
11/19	Tennessee	3	48	16.0	20	0	7	103	14.7	34	2	4	29	7.3	13	0
11/26	at Houston	4	89	22.3	57	0	5	89	17.8	45	1	5	49	9.8	21	0
12/04	Cincinnati	1	26	26.0	26	0	4	26	6.5	21	0	9	82	9.1	22t	1
12/10	at Cleveland		INJU	JRED RESE	RVE		4	53	13.3	16	0	11	95	8.6	23	2
12/17	Baltimore															
12/24	at Tampa Bay															
12/31	Carolina															
01/07	at Tennessee															
TOTAL!	5	57	787	13.8	57	3	55	742	13.5	45	5	84	701	8.3	34	3

RECEIV	ING:		TRAV	IS ETIENN	IE JR.				AY JONES	5			D'ERI	NEST JOHN	NSON_	
DATE	OPP.	NO.	YDS	AVG	LG	TD	NO.	YDS	AVG	LG	TD	NO.	YDS	AVG	LG	TD
09/10	at Indianapolis	5	27	5.4	10	0	5	55	11.0	18t	1	0	0	0.0		0
09/17	Kansas City	2	2	1.0	3	0	0	0	0.0		0	1	9	9.0	9	0
09/24	Houston	4	50	12.5	18	0		ON	INACTIVE I	LIST		2	6	3.0	6	0
10/01	Atlanta	3	17	5.7	8	0		ON	INACTIVE I	LIST		0	0	0.0		0
10/08	at Buffalo	4	48	12.0	22	0	3	23	7.7	10	1	0	0	0.0		0
10/15	Indianapolis	3	28	9.3	13	0		ON	INACTIVE I	LIST		0	0	0.0		0
10/19	at New Orleans	3	24	8.0	15	0			INACTIVE			0	0	0.0		0
10/29	at Pittsburgh	3	70	23.3	56t	1		ON	INACTIVE I	LIST		0	0	0.0		0
11/12	San Francisco	2	9	4.5	5	0		ON	INACTIVE I	LIST		2	28	14.0	15	0
11/19	Tennessee	3	7	2.3	5	0	4	20	5.0	8	0	1	34	34.0	34	0
11/26	at Houston	4	30	7.5	12	0	1	10	10.0	10	0	1	42	42.0	42	0
12/04	Cincinnati	4	34	8.5	19	0	5	78	15.6	24	0	1	5	5.0	5	0
12/10	at Cleveland	4	37	9.3	18	0	5	29	5.8	12	0	2	16	8.0	10	0
12/17	Baltimore															
12/24	at Tampa Bay															
12/31	Carolina															
01/07	at Tennessee															
TOTALS	3	44	383	8.7	56T	1	23	215	9.3	24	2	10	140	14.0	42	0

<b>RECEIV</b>	ING:		LU	KE FARRE	<u>LL</u>			JA	MAL AGNE	W			PARKE	R WASHII	NGTON	
DATE	OPP.	NO.	YDS	AVG	LG	TD	NO.	YDS	AVG	LG	TD	NO.	YDS	AVG	LG	TD
09/10	at Indianapolis	0	0	0.0		0	0	0	0.0		0		ON	INACTIVE I	LIST	
09/17	Kansas City	0	0	0.0		0	1	5	5.0	5	0		ON I	INACTIVE I	LIST	
09/24	Houston	1	4	4.0	4	0	4	49	12.3	14	0		ON I	INACTIVE I	LIST	
10/01	Atlanta	2	10	5.0	7	0		ON	INACTIVE I	LIST		0	0	0.0		0
10/08	at Buffalo	1	16	16.0	16	0	0	0	0.0		0		INJL	JRED RESE	RVE	
10/15	Indianapolis	0	0	0.0		0	0	0	0.0		0		INJL	JRED RESE	RVE	
10/19	at New Orleans	0	0	0.0		0	4	36	9.0	14	0		INJL	JRED RESE	RVE	
10/29	at Pittsburgh	1	5	5.0	5	0	0	0	0.0		0		INJL	JRED RESE	RVE	
11/12	San Francisco	0	0	0.0		0	0	0	0.0	-	0		INJL	JRED RESE	RVE	
11/19	Tennessee	2	21	10.5	14	0		INJU	IRED RESE	RVE		0	0	0.0		0
11/26	at Houston	3	55	18.3	42	0		INJU	IRED RESE	RVE		0	0	0.0		0
12/04	Cincinnati	1	9	9.0	9	0		INJU	IRED RESE	RVE		6	61	10.2	18	1
12/10	at Cleveland	0	0	0.0		0		INJU	IRED RESE	RVE		2	27	13.5	19t	1
12/17	Baltimore															
12/24	at Tampa Bay															
12/31	Carolina															
01/07	at Tennessee															
TOTALS	5	11	120	10.9	42	0	9	90	10.0	14	0	8	88	11.0	19T	2

# INDIVIDUAL GAME-BY-GAME STATS: RECEIVING

RECEIVING	<u>G:</u>		]	TIM JONES				BREN	ITON STRA	ANGE			T/	NK BIGSB	Y	
DATE 0	PP.	NO.	YDS	AVG	LG	TD	NO.	YDS	AVG	LG	TD	NO.	YDS	AVG	LG	TD
09/10 at	t Indianapolis	0	0	0.0		0	0	0	0.0		0	0	0	0.0		0
09/17 K	Cansas City	0	0	0.0		0	0	0	0.0		0	0	0	0.0		0
09/24 H	louston	2	11	5.5	6	0	2	7	3.5	4	0	0	0	0.0		0
10/01 A	ıtlanta	1	-1	-1.0	-1	0	0	0	0.0		0	0	0	0.0		0
10/08 at	t Buffalo	0	0	0.0		0	0	0	0.0		0	0	0	0.0		0
10/15 In	ndianapolis	0	0	0.0		0	2	27	13.5	17	1	1	6	6.0	6	0
10/19 at	t New Orleans	2	17	8.5	13	0	0	0	0.0		0	0	0	0.0		0
10/29 at	t Pittsburgh	0	0	0.0		0	0	0	0.0		0	0	0	0.0		0
11/12 Sa	San Francisco	2	17	8.5	12	0	0	0	0.0		0	0	0	0.0		0
11/19 Te	ennessee	0	0	0.0		0	0	0	0.0		0	0	0	0.0		0
11/26 at	t Houston	0	0	0.0		0	0	0	0.0		0	0	0	0.0		0
12/04 C	Cincinnati	0	0	0.0		0		ON I	INACTIVE I	LIST		0	0	0.0		0
12/10 at	t Cleveland	0	0	0.0		0		ON I	INACTIVE I	LIST		0	0	0.0		0
12/17 B	Baltimore															
12/24 at	t Tampa Bay															
12/31 C	Carolina															
01/07 at	t Tennessee															
TOTALS		7	44	6.3	13	0	4	34	8.5	17	1	1	6	6.0	6	0

# INDIVIDUAL GAME-BY-GAME STATS: DEFENSIVE

					Į	OYE	SADI	E OLU	OKU	1								D	EVIN	LLOY	<u>′D</u>								F	RAYS	HAWN J	ENKI	NS			
DATE	OPP.	s	Α	TK	TFL	TFLY	SK	SKY	INT	FR	FF	PR	PD	S	A	TK	TFL	TFLY	SK	SKY	INT	FR	FF	PR	PD	s	A	TK	TFL	TFLY	SK SK	Y IN	T FR	FF	PR	PD
09/10	at Indianapolis	8	5	13	0	0	0.0	0.0	0	0	0	1	1	1	2	3	0	0	0.0	0.0	0	1	0	0	0	5	0	5	1	3	0.0 0.0	0 (	0	0	0	0
09/17	Kansas City	6	4	10	0	0	0.0	0.0	0	1	0	0	0	5	6	11	0	0	0.0	0.0	0	0	0	0	2	6	2	8	0	0	0.0 0.0	0 0	0	0	0	2
09/24	Houston	8	6	14	0	0	0.0	0.0	0	0	0	0	0	2	3	5	0	0	0.0	0.0	0	0	0	0	1	6	1	7	1	3	0.0 0.0	0 0	0	0	0	0
10/01	Atlanta	8	1	9	3	9	0.0	0.0	0	1	0	0	0					ON	INAC	TIVE L	IST					2	0	2	0	0	0.0 0.0	0 0	0	0	0	0
10/08	at Buffalo	4	2	6	0	0	0.0	0.0	0	0	0	1	0					ON	INAC	TIVE L	IST					5	0	5	1	6	0.0 0.0	0 0	0	0	0	1
10/15	Indianapolis	10	5	15	1	1	0.0	0.0	0	0	0	0	2	7	2	9	0	0	0.0	0.0	0	0	0	0	2	3	5	8	0	0	0.0 0.0	) 1	0	0	0	1
10/19	at New Orleans	9	5	14	0	0	0.0	0.0	1	0	0	0	2	5	6	11	0	0	0.0	0.0	0	0	0	0	1	3	6	9	0	0	0.0 0.0	0 0	0	0	0	0
10/29	at Pittsburgh	9	2	11	0	0	0.0	0.0	0	0	1	1	0	7	2	9	0	0	0.0	0.0	0	0	0	0	0	3	0	3	0	0	0.0 0.0	0 0	0	0	0	0
11/12	San Francisco	6	3	9	3	11	2.0	9.0	0	0	0	2	0	7	3	10	0	0	0.0	0.0	0	0	0	0	0	3	2	5	0	0	0.0 0.0	0 0	0	0	0	1
11/19	Tennessee	1	5	6	0	0	0.5	4.0	0	1	0	1	0	5	6	11	0	0	0.0	0.0	0	0	0	0	0	1	2	3	0	0	0.0 0.0	0 0	0	0	0	0
11/26	at Houston	8	3	11	0	0	0.0	0.0	0	0	0	0	0	6	2	8	1	1	0.0	0.0	0	0	0	0	1	5	4	9	0	0	0.0 0.0	0 0	0	0	0	1
12/04	Cincinnati	8	5	13	0	0	0.0	0.0	0	0	0	1	0	8	3	11	0	0	0.0	0.0	0	0	0	0	0	5	2	7	1	1	0.0 0.0	0 0	0	0	0	0
12/10	at Cleveland	5	2	7	1	0	0.0	0.0	0	0	0	0	0	4	7	11	0	0	0.0	0.0	0	1	0	0	0	5	1	6	0	0	0.0 0.0	0 (	0	0	0	1
12/17	Baltimore																																			
12/24	at Tampa Bay																																			
12/31	Carolina																																			
01/07	at Tennessee																																			
TOTALS		90	48	138	8	21	2.5	13. 0	1	3	1	7	5	57	42	99	1	1	0.0	0.0	0	2	0	0	7	52	25	77	4	13	0.0 0.0	) 1	0	0	0	7

						A	NDR	E CIS	0								Į	DARI	OUS WILL	IAM:	<u>s</u>								:	JOSH	ALLE	<u> </u>				
DATE	OPP.	s	A	TK	TFL	TFLY	SK	SKY	INT	FR	FF	PR	PD	s	Α	TK	TFL	TFLY	SK SKY	INT	FR	FF	PR	PD	s	A	TK	TFL	TFLY	SK	SKY	INT	FR	FF	PR	PD
09/10	at Indianapolis	7	3	10	0	0	0.0	0.0	0	0	1	0	0	1	0	1	0	0	0.0 0.0	0	0	0	0	1	7	3	10	3	6	3.0	3.0	0	0	0	2	0
09/17	Kansas City	1	1	2	0	0	0.0	0.0	1	0	0	0	2	4	1	5	1	0	0.0 0.0	0	0	1	0	1	1	0	1	0	0	0.0	0.0	0	0	0	1	0
09/24	Houston	4	3	7	0	0	0.0	0.0	0	0	0	0	0	1	1	2	0	0	0.0 0.0	0	0	0	0	1	0	2	2	0	0	0.0	0.0	0	0	0	3	0
10/01	Atlanta	4	0	4	1	1	0.0	0.0	1	0	0	0	1	4	1	5	0	0	0.0 0.0	1	0	0	0	3	3	0	3	2	22	3.0	31.0	0	0	1	3	0
10/08	at Buffalo	3	1	4	0	0	0.0	0.0	0	0	0	0	0	7	0	7	0	0	0.0 0.0	1	0	1	0	1	1	0	1	0	0	0.0	0.0	0	0	0	0	0
10/15	Indianapolis	5	0	5	0	0	0.0	0.0	1	0	0	0	1	3	0	3	0	0	0.0 0.0	1	0	0	0	2	3	1	4	1	4	1.0	6.0	0	0	1	2	0
10/19	at New Orleans	1	1	2	0	0	0.0	0.0	0	0	0	0	0	4	1	5	0	0	0.0 0.0	0	0	0	0	2	1	1	2	0	0	0.0	0.0	0	0	0	3	0
10/29	at Pittsburgh					O٨	V INA	CTIVE L	IST					2	0	2	0	0	0.0 0.0	0	0	0	0	3	3	2	5	2	15	2.0	15.0	0	0	0	2	0
11/12	San Francisco	2	2	4	0	0	0.0	0.0	0	0	0	0	0	0	0	0	0	0	0.0 0.0	0	0	0	0	1	2	1	3	0	0	0.0	0.0	0	0	0	1	0
11/19	Tennessee	1	4	5	0	0	0.5	3.5	0	0	0	1	0	1	1	2	0	0	0.0 0.0	0	0	0	0	1	0	2	2	0	0	0.5	3.5	0	0	0	1	0
11/26	at Houston	1	2	3	0	0	0.0	0.0	0	0	0	0	0	1	0	1	0	0	0.0 0.0	0	0	0	0	0	4	1	5	2	27	2.5	31.5	0	0	0	4	0
12/04	Cincinnati	6	1	7	0	0	0.0	0.0	0	0	0	0	0	5	2	7	1	3	0.0 0.0	0	0	0	0	0	3	4	7	1	7	1.5	9.5	1	0	0	2	1
12/10	at Cleveland	3	0	3	0	0	0.0	0.0	0	0	0	0	0	2	0	2	0	0	0.0 0.0	1	0	0	0	3	5	0	5	2	1	0.0	0.0	0	0	0	0	0
12/17	Baltimore																																			
12/24	at Tampa Bay																																			
12/31	Carolina																																			
01/07	at Tennessee																																			
TOTALS		38	18	56	1	1	0.	5 3.5	3	0	1	1	4	35	7	42	2	3	0.0 0.0	4	0	2	0	19	33	17	50	13	82	13.5	99.5	1	0	2	24	1

						TYS	ON	CAMPI	BELL									TR	E HE	RND	<u>NC</u>									MON	TARIC BE	ROW	N			
DATE	OPP.	s	Α	TK	TFL	TFLY	SI	SKY	INT	FR	FF	PR	PD	s	A	TK	TFL	TFLY	SK	SKY	INT	FR	FF	PR	PD	s	A	TK	TFL	TFLY	SK SKY	INT	FR	FF	PR	PD
09/10	at Indianapolis	6	0	6	0	0	0.	0.0	1	0	1	0	1	0	1	1	0	0	0.0	0.0	0	0	0	1	1	0	0	0	0	0	0.0 0.0	0	0	0	0	0
09/17	Kansas City	3	5	8	0	0	0.	0.0	0	0	0	0	0	4	3	7	0	0	0.0	0.0	0	0	1	0	1	0	0	0	0	0	0.0 0.0	0	0	0	0	0
09/24	Houston	2	1	3	0	0	0.	0.0	0	0	0	0	0	0	1	1	0	0	0.0	0.0	0	0	0	0	0				DIL	о мот	PLAY (NON	I-INJU	JRY)			
10/01	Atlanta	5	1	6	0	0	0.	0.0	0	0	0	0	2	3	1	4	0	0	0.0	0.0	0	0	0	0	1				DIL	о мот	PLAY (NON	I-INJU	JRY)			
10/08	at Buffalo	3	2	5	1	1	0.	0.0	0	0	0	0	1	2	0	2	0	0	0.0	0.0	0	0	0	1	0	0	0	0	0	0	0.0 0.0	0	0	0	0	0
10/15	Indianapolis	1	2	3	0	0	0.	0.0	0	0	0	0	0	2	1	3	0	0	0.0	0.0	0	0	0	0	1	2	2	4	0	0	0.0 0.0	0	0	0	0	0
10/19	at New Orleans						IN	ACTIVE						5	2	7	0	0	0.0	0.0	0	0	0	1	2	3	1	4	0	0	0.0 0.0	0	0	0	0	2
10/29	at Pittsburgh					01	V INA	CTIVE L	IST					1	1	2	1	1	0.0	0.0	0	0	0	0	0	1	2	3	0	0	0.0 0.0	0	0	0	0	0
11/12	San Francisco	2	1	3	0	0	0.	0.0	0	0	0	0	0	3	1	4	0	0	0.0	0.0	0	0	0	0	0					ON	INACTIVE	LIST				
11/19	Tennessee					01	V INA	CTIVE L	IST					1	0	1	0	0	0.0	0.0	0	0	0	0	0	4	2	6	0	0	0.0 0.0	0	0	0	0	1
11/26	at Houston					01	V INA	CTIVE L	IST					3	1	4	0	0	0.0	0.0	0	0	0	0	0	4	1	5	0	0	0.0 0.0	0	0	0	0	0
12/04	Cincinnati	4	2	6	0	0	0.	0.0	0	0	0	0	0	1	0	1	0	0	0.0	0.0	0	0	0	0	0					ON	INACTIVE	LIST				
12/10	at Cleveland					01	V INA	CTIVE L	IST									ON	INAC	TIVE L	IST					7	0	7	0	0	0.0 0.0	0	0	0	0	1
12/17	Baltimore																																			
12/24	at Tampa Bay																																			
12/31	Carolina																																			
01/07	at Tennessee																																			
TOTALS		26	14	40	1	1	0.	0.0	1	0	1	0	4	25	12	37	1	1	0.0	0.0	0	0	1	3	6	21	8	29	0	0	0.0 0.0	0	0	0	0	4



# INDIVIDUAL GAME-BY-GAME STATS: DEFENSIVE

						AND	REW WIN	GAR	<u>D</u>								A	DAM GOT	SIS									TR/	VON	WAL	KER				
DATE	OPP.	s	Α	TK	TFL	TFLY	SK SKY	INT	FR	FF	PR	PD	s	Α	TK	TFL	TFLY	SK SK	/ IN	T F	FF	P	R PD	s	Α	TK	TFL	TFLY	SK	SKY	INT	FR	FF	PR	PD
09/10	at Indianapolis	0	0	0	0	0	0.0 0.0	0	0	0	0	0	2	0	2	1	0	0.0 0.0	0	0	0	(	1	3	3	6	1	5	1.0	5.0	0	0	0	1	0
09/17	Kansas City	1	0	1	0	0	0.0 0.0	0	0	0	0	0	2	1	3	0	0	0.0 0.0	0	0	0	1	0	1	1	2	1	2	0.0	0.0	0	0	0	0	0
09/24	Houston	1	0	1	0	0	0.0 0.0	0	0	0	0	0	1	0	1	1	2	0.0 0.0	0	0	0	(	0	3	1	4	2	5	0.0	0.0	0	0	0	0	0
10/01	Atlanta	2	0	2	0	0	0.0 0.0	0	0	0	0	0	1	0	1	0	0	0.0 0.0	0	0	0	(	0	2	0	2	0	0	1.0	0.0	0	0	0	2	0
10/08	at Buffalo	0	0	0	0	0	0.0 0.0	0	0	0	0	0	1	0	1	0	0	0.0 0.0	0	0	0	1	0	1	0	1	0	0	0.0	0.0	0	1	0	1	0
10/15	Indianapolis	1	0	1	0	0	0.0 0.0	0	0	0	0	0	1	1	2	0	0	0.0 0.0	0	0	0	(	0	1	3	4	0	0	0.5	4.5	0	0	0	2	0
10/19	at New Orleans	4	1	5	0	0	0.0 0.0	0	0	0	0	0	2	0	2	0	0	0.0 0.0	0	0	0	1	0	0	1	1	0	0	0.0	0.0	0	0	0	0	0
10/29	at Pittsburgh	5	1	6	0	0	0.0 0.0	1	0	0	0	2	1	0	1	0	0	0.0 0.0	0	0	0	1	0	1	1	2	1	5	1.0	5.0	0	0	0	2	0
11/12	San Francisco	2	4	6	0	0	0.0 0.0	0	0	0	0	0	1	2	3	0	0	0.0 0.0	0	0	0	(	0	0	0	0	0	0	0.0	0.0	0	0	0	2	1
11/19	Tennessee	0	0	0	0	0	0.0 0.0	0	0	0	0	0	1	0	1	0	0	0.0 0.0	0	0	0	1	0	1	3	4	0	0	0.5	4.0	0	0	0	1	1
11/26	at Houston	0	0	0	0	0	0.0 0.0	0	0	0	0	0	1	1	2	0	0	0.0 0.0	0	0	0	(	0	1	2	3	0	0	0.5	4.5	0	0	0	1	0
12/04	Cincinnati	1	1	2	0	0	0.0 0.0	0	0	0	0	0	0	2	2	0	0	0.0 0.0	0	0	0	(	0	0	4	4	0	0	0.5	2.5	0	0	0	1	0
12/10	at Cleveland	2	1	3	0	0	0.0 0.0	0	0	1	1	0	1	0	1	0	0	0.0 0.0	0	0	0	(	0	1	1	2	0	0	0.0	0.0	0	0	0	0	0
12/17	Baltimore						•																												
12/24	at Tampa Bay																																		
12/31	Carolina																																		
01/07	at Tennessee																																		
TOTALS		19	8	27	0	0	0.0 0.0	1	0	1	1	2	15	7	22	2	2	0.0 0.0	0	0	0		1	15	20	35	5	17	5.0	25.5	0	1	0	13	2

					-	21.00	NING.	0.543	-1 II.C A	CL							D.O	V D0	DED	CON	LIADI	210								ANIO	EL 0	DI 40	/CO				
								0 FA1		_							_=			SON-		_										BLAC		_			
DATE	OPP.	S	Α	TK	TFL	TFLY	SK	SKY	INT	FR	FF	PR	PD	S	A	TK	TFL	TFLY	SK	SKY	INT	FR	FF	PR	PD	S	Α	TK	TFL	TFLY	SK	SKY	INT	FR	FF	PR	PD
09/10	at Indianapolis	2	1	3	0	0	0.0	0.0	0	0	0	1	0	2	2	4	0	0	0.0	0.0	0	0	0	0	0	0	0	0	0	0	0.0	0.0	0	1	0	0	0
09/17	Kansas City	0	0	0	0	0	0.0	0.0	0	0	0	0	0	1	1	2	0	0	0.0	0.0	0	0	0	1	0	1	1	2	0	0	0.0	0.0	0	0	0	0	0
09/24	Houston	2	0	2	1	0	0.0	0.0	0	0	0	0	0	2	3	5	0	0	0.0	0.0	0	0	0	0	0	0	0	0	0	0	0.0	0.0	0	0	0	0	0
10/01	Atlanta	0	1	1	0	0	0.0	0.0	0	0	0	0	0	1	1	2	0	0	0.0	0.0	0	0	0	1	0	1	1	2	0	0	0.0	0.0	0	1	0	0	0
10/08	at Buffalo	1	0	1	1	0	0.0	0.0	0	0	0	0	0	0	2	2	0	0	0.0	0.0	0	0	0	0	0	0	0	0	0	0	0.0	0.0	0	0	0	0	0
10/15	Indianapolis	1	0	1	0	0	0.0	0.0	0	0	0	0	0	0	1	1	0	0	0.5	4.5	0	0	0	3	0	0	0	0	0	0	0.0	0.0	0	1	0	0	0
10/19	at New Orleans	1	1	2	0	0	0.0	0.0	0	0	0	0	0	1	1	2	0	0	0.0	0.0	0	0	0	1	0	5	1	6	2	3	0.0	0.0	0	0	0	0	0
10/29	at Pittsburgh	1	1	2	0	0	0.0	0.0	0	0	0	0	0	1	2	3	0	0	0.0	0.0	0	0	0	1	0	0	0	0	0	0	0.0	0.0	0	0	0	0	0
11/12	San Francisco	0	1	1	0	0	0.0	0.0	0	0	0	1	1	0	1	1	0	0	0.0	0.0	0	0	0	0	0					01	√ INA	CTIVE L	IST				
11/19	Tennessee	1	1	2	0	0	0.0	0.0	0	0	0	0	0	0	1	1	0	0	0.0	0.0	0	0	0	0	0	0	0	0	0	0	0.0	0.0	0	0	0	0	0
11/26	at Houston	2	0	2	1	2	0.0	0.0	0	0	0	0	0	1	0	1	1	7	1.0	7.0	0	0	0	1	0	0	1	1	0	0	0.0	0.0	0	0	0	0	0
12/04	Cincinnati	0	1	1	0	0	0.0	0.0	0	0	0	0	0	0	0	0	0	0	0.0	0.0	0	0	0	1	0					01	INA	CTIVE L	IST				
12/10	at Cleveland					01	V INAC	TIVE L	IST					1	0	1	0	0	0.0	0.0	0	0	0	0	0	1	1	2	0	0	0.0	0.0	0	0	0	0	0
12/17	Baltimore																																				
12/24	at Tampa Bay																																				
12/31	Carolina																																				
01/07	at Tennessee																																				
TOTALS		11	7	18	3	2	0.0	0.0	0	0	0	2	1	10	15	25	1	7	1.5	11.5	0	0	0	9	0	8	5	13	2	3	0.0	0.0	0	3	0	0	0

						K'I A	VON	CHAIS	SSON									GRE	GORY	AUL Y	IIOR									DAV	WUAN	F SM	ООТ				
DATE	OPP.	s	А	TK	TFL	_			INT	FR	FF	PR	PD	s	Α	TK		TFLY		SKY	INT	FR	FF	PR	PD	s	Α	TK	TFL	TFLY			INT	FR	FF	PR	PD
09/10	at Indianapolis	0	0	0	0	0	0.0	0.0	0	0	0	0	0	0	0	0	0	0	0.0	0.0	0	0	0	0	0						ACTIVE	/PUP	,				
09/17	Kansas City	1	1	2	1	7	1.0	7.0	0	0	0	1	0					INJ	URED	RESE	RVE										ACTIVE	-/PUP	,				П
09/24	Houston	1	0	1	0	0	0.0	0.0	0	0	0	1	0					INJ	URED	RESE	RVE										ACTIVE	PUP	,				
10/01	Atlanta	0	0	0	0	0	0.0	0.0	0	0	0	1	0					INJ	URED	RESE	RVE										ACTIVE	-/PUP	,				$\Box$
10/08	at Buffalo	0	1	1	0	0	0.0	0.0	0	0	0	0	0					INJ	URED	RESE	RVE										ACTIVE	PUP	,				
10/15	Indianapolis	1	0	1	1	4	1.0	4.0	0	0	0	1	0					INJ	URED	RESE	RVE					1	1	2	0	0	0.0	0.0	0	0	0	0	0
10/19	at New Orleans	0	0	0	0	0	0.0	0.0	0	0	0	0	0					INJ	URED	RESE	RVE					2	0	2	0	0	1.0	6.0	0	0	1	1	0
10/29	at Pittsburgh	1	0	1	0	0	0.0	0.0	0	0	0	1	1		I	NJUR	ED RE	SERV	E - DE	SIGNA	TED F	OR R	ETURI	٧		1	0	1	0	0	0.0	0.0	0	0	0	1	0
11/12	San Francisco	1	0	1	0	0	0.0	0.0	0	0	0	0	0	1	1	2	0	0	0.0	0.0	0	0	0	0	0	2	0	2	0	0	0.0	0.0	0	0	0	0	0
11/19	Tennessee	0	1	1	0	0	0.0	0.0	0	0	0	0	0	0	0	0	0	0	0.0	0.0	0	0	0	0	0	0	0	0	0	0	0.0	0.0	0	0	0	0	0
11/26	at Houston	0	0	0	0	0	0.0	0.0	0	0	0	1	0	0	0	0	0	0	0.0	0.0	0	0	0	0	0	0	0	0	0	0	0.0	0.0	0	0	0	0	0
12/04	Cincinnati	2	0	2	2	7	0.0	0.0	0	0	0	1	0	5	1	6	2	0	0.0	0.0	0	0	0	0	1	0	1	1	0	0	0.0	0.0	0	0	0	0	0
12/10	at Cleveland	0	0	0	0	0	0.0	0.0	0	0	0	0	0	1	2	3	0	0	0.0	0.0	0	0	0	0	0	0	0	0	0	0	0.0	0.0	0	0	0	0	0
12/17	Baltimore																																				
12/24	at Tampa Bay																																				
12/31	Carolina																																				
01/07	at Tennessee																																				
TOTALS		7	3	10	4	18	2.0	11.0	0	0	0	7	1	7	4	11	2	0	0.0	0.0	0	0	0	0	1	6	2	8	0	0	1.0	6.0	0	0	1	2	0



# INDIVIDUAL GAME-BY-GAME STATS: DEFENSIVE

					J	EREN	MAIN	LEDE	ETTE	R								С	HAD	MUM	Α									ANT	ONIC	HOL (	NSON				
DATE	OPP.	s	Α	TK	TFL	TFLY	SK	SKY	INT	FR	FF	PR	PD	s	A	TK	TFL	TFLY	SK	SKY	INT	FR	FF	PR	PD	s	A	TK	TFL	TFLY	SK	SKY	INT	FR	FF	PR	PD
09/10	at Indianapolis	0	1	1	0	0	0.0	0.0	0	0	0	0	0	0	0	0	0	0	0.0	0.0	0	0	0	0	0					01	V INA	CTIVE L	IST				
09/17	Kansas City	0	0	0	0	0	0.0	0.0	0	0	0	0	0	0	0	0	0	0	0.0	0.0	0	0	0	0	0					01	V INA	CTIVE L	IST				
09/24	Houston	3	1	4	0	0	0.0	0.0	0	0	0	0	0	0	2	2	0	0	0.0	0.0	0	0	0	0	0					01	V INA	CTIVE L	IST				
10/01	Atlanta	0	0	0	0	0	0.0	0.0	0	0	0	0	0	3	4	7	0	0	0.0	0.0	0	0	0	0	2					01	V INA	CTIVE L	IST				
10/08	at Buffalo	0	0	0	0	0	0.0	0.0	0	0	0	1	0	2	1	3	0	0	0.0	0.0	0	0	0	0	0	0	0	0	0	0	0.0	0.0	0	0	0	0	0
10/15	Indianapolis	0	3	3	0	0	0.0	0.0	0	0	0	0	0	0	0	0	0	0	0.0	0.0	0	0	0	0	0	0	0	0	0	0	0.0	0.0	0	0	0	0	0
10/19	at New Orleans	0	3	3	0	0	0.0	0.0	0	0	0	0	0	0	0	0	0	0	0.0	0.0	0	0	0	0	0	0	0	0	0	0	0.0	0.0	0	0	0	0	0
10/29	at Pittsburgh	0	0	0	0	0	0.0	0.0	0	0	0	0	0	0	0	0	0	0	0.0	0.0	0	0	0	0	0	0	0	0	0	0	0.0	0.0	1	0	0	0	1
11/12	San Francisco	0	2	2	0	0	0.0	0.0	0	0	0	0	0	0	0	0	0	0	0.0	0.0	0	0	0	0	0	0	0	0	0	0	0.0	0.0	0	0	0	0	0
11/19	Tennessee	0	1	1	0	0	0.0	0.0	0	0	0	0	0	0	0	0	0	0	0.0	0.0	0	0	0	0	0	0	0	0	0	0	0.0	0.0	0	0	0	0	0
11/26	at Houston	0	0	0	0	0	0.0	0.0	0	0	0	0	1	0	0	0	0	0	0.0	0.0	0	0	0	0	0	0	0	0	0	0	0.0	0.0	0	0	0	0	0
12/04	Cincinnati	0	1	1	0	0	0.0	0.0	0	0	0	0	0	0	0	0	0	0	0.0	0.0	0	0	0	0	0	4	1	5	0	0	0.0	0.0	0	0	0	0	0
12/10	at Cleveland	2	2	4	1	0	0.0	0.0	0	1	0	0	0	0	0	0	0	0	0.0	0.0	0	0	0	0	0	1	1	2	0	0	1.0	4.0	0	0	1	1	1
12/17	Baltimore																																				
12/24	at Tampa Bay																																				
12/31	Carolina																																				
01/07	at Tennessee																																				
TOTALS		5	14	19	1	0	0.0	0.0	0	1	0	1	1	5	7	12	0	0	0.0	0.0	0	0	0	0	2	5	2	7	0	0	1.0	4.0	1	0	1	1	2

		TYLER LACY  S A TK TFL TFLY SK SKY INT FR FF PR F											YAS	IR AB	DUL	LAH									DAV	/ON I	HAMIL	TON									
DATE	OPP.	s	A	TK	TFL	TFLY	SK	SKY	INT	FR	FF	PR	PD	s	Α	TK	TFL	TFLY	SK	SKY	INT	FR	FF	PR	PD	s	Α	TK	TFL	TFLY	SK	SKY	INT	FR	FF	PR	PD
09/10	at Indianapolis					ON	INA	CTIVE L	IST					0	0	0	0	0	0.0	0.0	0	0	0	0	0					IN.	JUREI	D RESE	RVE				
09/17	Kansas City	0	1	1	0	0	0.0	0.0	0	0	0	0	0	0	0	0	0	0	0.0	0.0	0	0	0	0	0					IN.	JUREI	D RESE	RVE				
09/24	Houston	0	0	0	0	0	0.0	0.0	0	0	0	0	0	0	0	0	0	0	0.0	0.0	0	0	0	0	0					IN.	JUREI	D RESE	RVE				
10/01	Atlanta	0	0	0	0	0	0.0	0.0	0	0	0	0	0	1	0	1	0	0	0.0	0.0	0	0	0	0	0					IN.	JUREI	D RESE	RVE				
10/08	at Buffalo	1	0	1	0	0	0.0	0.0	0	0	0	0	0	0	0	0	0	0	0.0	0.0	0	0	0	1	0					IN.	JUREI	D RESE	RVE				
10/15	Indianapolis	0 0 0 0 0 0.0 0.0 0 0 0 0				0	0					ON	INACT	VE L	IST							INJUF	RED R	ESER	VE - D	ESIGNA	ATED I	FOR R	ETURN	,							
10/19	at New Orleans	1	0	1	0	0	0.0	0.0	0	0	0	0	0						INAC	IVE								INJUF	RED R	ESER	VE - D	ESIGNA	ATED I	FOR R	ETURN	J	
10/29	at Pittsburgh					ON	INA	CTIVE L	IST									ON	INACT	VE L	IST					0	0	0	0	0	0.0	0.0	0	0	0	0	0
11/12	San Francisco	0	3	3	0	0	0.0	0.0	0	0	0	1	0					ON	INACT	VE L	IST					0	1	1	0	0	0.0	0.0	0	0	0	0	0
11/19	Tennessee	1	1	2	0	0	0.0	0.0	0	0	0	0	0					ON	INACT	VE L	IST									01	V INA	CTIVE L	IST				
11/26	at Houston	0	0	0	0	0	0.0	0.0	0	0	0	0	0					ON	INACT	VE L	IST									01	V INA	CTIVE L	IST				
12/04	Cincinnati	0	0	0	0	0	0.0	0.0	0	0	0	0	0					ON	INACT	VE L	IST					0	1	1	0	0	0.0	0.0	0	0	0	0	0
12/10	at Cleveland	0	0	0	0	0	0.0	0.0	0	0	0	1	1					ON	INACT	VE L	IST					0	0	0	0	0	0.0	0.0	0	0	0	0	0
12/17	Baltimore																																				
12/24	at Tampa Bay																																				
12/31	Carolina																																				
01/07	at Tennessee																																				
ZOTALS		2	-		_	0	0.0	100	_	0	0	2	1	1	0	1	0	0	0.0	١ ٥	_	0	0	1	0	0	2	2	0	_	0.0	0.0	0	0	0	0	~

# **GAME-BY-GAME TEAM OFFENSE**

			20	23 BEG	III AD SI	EASON J	ACHAR	S GAME	-BV-GA	ME OFF	ENSE							
	09/10	09/17	09/24	10/01	10/08	10/15	10/19	10/29		11/19	11/26	12/04	12/10	12/17	12/24	12/31	01/07	
	@	•	•	.,	@	,	@	@	•	•	@	,	@	•	@	•	@	
	IND	KC	HOU	ATL	BUF	IND	NO_	PIT	SF	TEN	HOU	CIN	CLE	BAL	TB	CAR	TEN	Totals
FIRST DOWNS	20	18	22	16	29	17	18	20	12	24	22	23	20					2/1
Total Rushing	20 9	1	8	4	29 9	7	7	6	2	24 8	5	23 9	20 2					261 77
Passing	10	14	13	11	16	6	9	11	7	13	13	13	16					152
Penalty	1	3	1	1	4	4	2	3	3	3	4	1	2					32
THIRD DOWNS	<u> </u>		<u> </u>	•	<u> </u>	· ·					<u> </u>	-						
Attempts	12	12	13	14	18	14	11	13	12	12	13	15	17					176
Converted	3	3	5	5	10	4	2	6	4	4	7	6	7					66
Percentage	25.0%	25.0%	38.5%	35.7%	55.6%	28.6%	18.2%	46.2%	33.3%	33.3%	53.8%	40.0%	41.2%					37.5%
FOURTH DOWNS																		
Attempts	3	2	1	2	0	1	2	0	1	4	0	2	1					19
Converted	1	0	0	1	0	1	1	0	0	3	0	2	0					9
Percentage	33.3%	0.0%	0.0%	50.0%	0	100.0%	50.0%	0	0.0%	75.0%	0	100.0%	0.0%					47.4%
TOT. OFFENSE																		
Net Yards	342	271	404	300	474	233	330	377	221	389	445	376	293					4,455
Plays	69	64	69	64	82	62	56	65	54	69	68	68	74					864
Avg./Play	5.0	4.2	5.9	4.7	5.8	3.8	5.9	5.8	4.1	5.6	6.5	5.5	4.0					5.2
RUSHING																		
Net Yards	105	74	116	105	196	85	113	106	59	128	81	71	58					1,297
Rush. Att.	35	18	27	32	40	29	26	30	17	36	30	25	20					365
Avg./Att.	3.0	4.1	4.3	3.3	4.9	2.9	4.3	3.5	3.5	3.6	2.7	2.8	2.9					3.6
PASSING																		
Net Yards	237	197	288	195	278	148	217	271	162	261	364	305	235					3,158
Attempts	32	42	42	30	37	30	30	32	32	32	38	39	50					466
Completions	24	23	29	23	25	20	21	24	18	24	23	31	28					313
Intercepted	1	0	1	0	0	1	0	1	2	0	1	0	3					10
Gross Yards	241 2.0	215 4.0	288 0.0	207 2.0	315 5.0	181 3.0	217 0.0	292 3.0	190 5.0	262 1.0	364 0.0	321 4.0	257 4.0					3,350 33.0
Sacked Yards Lost	2.0 4	18	0.0	12	37	33	0.0	21	28	1.0	0.0	16	22					192
ADVANCES		10		12	- 37	- 33			20			10						172
Rushes	35	18	27	32	40	29	26	30	17	36	30	25	20					365
Completions	24	23	29	23	25	20	21	24	18	24	23	31	28					313
Totals	59	41	56	55	65	49	47	54	35	60	53	56	48					678
Total Drives	15	11	11	10	12	14	12	11	10	9	11	11	17					154
PENALTIES																		
Number	4	2	6	3	8	5	5	6	5	4	6	7	7					68
Yards	45	10	49	25	56	25	42	72	39	29	35	55	40					522
FUMBLES																		
Number	3	3	1	2	4	0	2	2	2	0	0	3	1					23
Lost	1	1	1	0	2	0	2	2	2	0	0	0	1					12
PUNTING																		
Yards	223	243	94	160	247	203	224	131	268	103	77	203	321					2,497
Punts	5	5	2	3	5	4	5	3	5	2	2	5	7					53
Net Avg.	40.6	47.0	37.0	53.3	43.6	47.5	44.8	37.0	43.6	44.0	38.5	38.4	43.1					43.2
Gross Avg.	44.6	48.6	47.0	53.3	49.4	50.8	44.8	43.7	53.6	51.5	38.5	40.6	45.9					47.1
SCORING																		
Points	31	9	17	23	25	37	31	20	3	34	24	31	27					312
Q1	7	0	0	7	11	0	7	6	0	7	3	7	0					55
Q2	7	6	0	10	0	21	10	3	3	6	10	7	7					90
Q3	3 14	0	10 7	0	0 14	10 6	7 7	8	0 0	14 7	8 3	14 3	7 13					81 86
Q4 OT	14 0	3 0	0	6 0	0	0	0	3 0	0	0	3 0	3 0	0					0
TD Rushing	2	0	1	0	2	2	2	0	0	2	1	2	1					15
TD Passing	2	0	1	1	1	2	1	1	0	2	1	2	3					17
TD KO Returns	0	0	0	0	Ö	0	Ö	Ö	0	0	Ö	0	0					0
TD Punt Returns	Ö	0	0	0	0	Ö	0	0	0	0	0	0	0					Ö
TD Sp. Teams	0	0	0	0	0	0	0	0	0	0	0	0	0					0
TD Def. Returns	0	0	0	1	0	0	1	0	0	0	0	0	0					2
FG Attempts	1	3	3	3	1	3	1	4	1	2	4	2	0					28
FG Made	1	3	1	3	1	3	1	4	1	2	3	1	0					24
Safety	0	0	0	0	0	0	0	0	0	0	0	0	0					0
2-Pt Attempts	0	0	0	0	1	0	0	1	0	0	1	0	1					4
2-Pt Made	0	0	0	0	1	0	0	1	0	0	1	0	0					3
Time of Possession	33:37	28:11	32:03	32:51	38:12	28:41	23:50	34:16	26:49	36:26	33:54	34:12	28:11					411:13

# **GAME-BY-GAME TEAM DEFENSE**

			202	2 DECL	II AD CE	MODA	IACLIAD	S CAMI	DV CA	ME DEFI	ENCE							
	09/10	09/17	09/24	10/01	10/08	10/15	10/19	10/29	11/12	11/19	11/26	12/04	12/10	12/17	12/24	12/31	01/07	
	@	0,,,,	07,2-	.0,0.	@	.0, .0	@	@	,	,	@	.2,04	@	, .,	@	.2,0.	@	
	IND	KC	HOU	ATL	BUF	IND	NO	PIT	SF	TEN	HOU	CIN	CLE	BAL	TB	CAR	TEN	Totals
FIRST DOWNS																		
Total	18	19	15	17	18	18	25	17	20	12	19	27	16					241
Rushing	4	7	4	6	3	4	8	4	8	4	6	8	5					71
Passing	12	12	11	11	13	14 0	15	12	11	6	12	17	11					157
Penalty	2	0	0	0	2	U	2	1	1	2	1	2	0					13
THIRD DOWNS	10	10	15	10	10	177	10	10	10	7	10	1/	10					175
Attempts	12 2	13 4	15 9	12 6	12 5	17 6	18 3	12 3	12 4	7 2	13 6	14 8	18 4					175 62
Converted	16.7%	30.8%	60.0%	50.0%	41.7%	35.3%	ە 16.7%	25.0%	33.3%	28.6%	46.2%	o 57.1%	22.2%					35.4%
Percentage	10.770	30.076	00.076	30.076	41.770	33.376	10.770	23.076	33.370	20.070	40.270	37.170	22.270					33.470
FOURTH DOWNS	5	2	0	1	0	6	6	2	2	1	1	2	3					31
Attempts Converted	1	2	0	0	0	3	4	0	1	1	0	1	3					16
Percentage	20.0%	100.0%	0	0.0%	0	50.0%	66.7%	0.0%	50.0%	100.0%	0.0%	50.0%	100.0%					51.6%
TOT. OFFENSE	201070			0.070		00.070		0.070				00.070						
Net Yards	280	399	366	287	388	354	407	261	437	235	352	491	389					4,646
Plays	69	64	56	57	54	75	87	64	60	38	58	72	74					828
Avg./Play	4.1	6.2	6.5	5.0	7.2	4.7	4.7	4.1	7.3	6.2	6.1	6.8	5.3					5.6
RUSHING																		
Net Yards	65	101	86	127	29	44	112	70	144	92	91	156	82					1,199
Rush. Att.	26	22	26	22	14	17	31	18	30	19	18	31	28					302
Avg./Att.	2.5	4.6	3.3	5.8	2.1	2.6	3.6	3.9	4.8	4.8	5.1	5.0	2.9					4.0
PASSING																		
Net Yards	215	298	280	160	359	310	295	191	293	143	261	335	307					3,447
Attempts	39	41	30	31	40	55	55	43	28	17	36	39	45					499
Completions	24	29	20	19	27	33	33	25	20	13	26	33	26					328
Intercepted	1	1	0	2	1	3	1	2	0	0	0	1	1					13
Gross Yards	223	305	280	191	359	329	301	211	302	158	304	347	311					3,621
Sacked	4.0	1.0	0.0	4.0	0.0	3.0	1.0	3.0	2.0	2.0	4.0	2.0	1.0					27.0
Yards Lost	8	7	0	31	0	19	6	20	9	15	43	12	4					174
<u>ADVANCES</u>																		
Rushes	26	22	26	22	14	17	31	18	30	19	18	31	28					302
Completions	24 50	29 51	20	19	27	33 50	33	25	20	13 32	26	33	26					328
Totals	14	10	46 11	41 10	41 12	13	64 14	43 12	50 11	32 9	44 10	64 12	54 17					630 155
Total Drives	14	10	- 11	10	12	13	14	12	- ' '		10	12	17					133
PENALTIES	4	12	8	3	11	6	3	6	7	7	7	6	8					88
Number Yards	35	94	75	50	109	46	34	52	, 90	66	, 49	35	75					810
			- 73		107	-40		- 52					73					
FUMBLES Number	2	4	0	1	2	1	1	2	0	2	0	0	2					17
Lost	2	2	0	1	1	i	0	0	0	2	0	0	2					11
				•														• •
<u>PUNTING</u> Yards	208	193	173	271	258	143	169	257	141	214	192	33	412					2,664
Punts	5	4	4	5	6	3	4	6	3	4	4	33 1	8					2,664 57
Net Avg.	30.0	47.0	43.3	50.8	42.2	45.7	40.0	37.2	42.0	48.5	42.5	33.0	41.1					41.9
Gross Avg.	41.6	48.3	43.3	54.2	43.0	47.7	42.3	42.8	47.0	53.5	48.0	33.0	51.5					46.7
SCORING																		
Points	21	17	37	7	20	20	24	10	34	14	21	34	31					290
Q1	0	0	7	0	0	3	3	0	10	0	0	0	7					30
Q2	7	7	10	0	7	3	3	3	3	0	7	14	7					71
Q3	14	7	7	7	0	0	3	7	14	7	7	7	7					87
Q4	0	3	13	0	13	14	15	0	7	7	7	10	10					99
ОТ	0	0	0	0	0	0	0	0	0	0	0	3	0					3
TD Rushing	1	0	1	0	1	1	1	0	1	0	1	3	1					11
TD Passing	1	2	2	1	2	1	1	1	3	2	2	1	3					22
TD KO Returns	0 0	0 0	1 0	0 0	0 0	0 0	0 0	0 0	0 0	0 0	0 0	0 0	0 0					1 0
TD Punt Returns	0	0	0	0	0	0	0	0	0	0	0	0	0					0
TD Sp. Teams	1	0	0	0	0	0	0	0	0	0	0	0	0					1
TD Def. Returns FG Attempts	0	1	3	0	0	2	4	2	2	0	2	3	1					20
FG Made	0	1	3	0	0	2	3	1	2	0	0	2	1					15
Safety	0	Ö	0	0	0	0	0	Ö	0	0	0	0	Ó					0
2-Pt Attempts	0	0	0	0	1	0	1	0	0	Ö	0	Ö	0					2
2-Pt Made	0	0	0	0	0	0	1	0	0	0	0	0	0					1
Time of Possession	26:23	31:49	27:57	27:09	21:48	31:19	36:10	25:44	33:11	23:34	26:06	34:03	31:49					377:02

# THIRD DOWN EFFICIENCY

					J	AGUARS						
Date	Opponent	3rd & 1	3rd & 2	3rd & 3	3rd & 4	3rd & 5	3rd & 6	3rd & 7	3rd & 8	3rd & 9	3rd & 10+	Total
09/10	at Indianapolis	2/3	0/1	0 / 1	0/2	0 / 1	0 / 1	1 / 1	0/0	0/0	0/2	3 / 12
09/17	Kansas City	0/0	0/1	0/0	1/2	1/2	1 / 2	0 / 1	0/0	0/0	0/4	3 / 12
09/24	Houston	2/2	1/2	0/0	2/2	0/0	0 / 2	0 / 1	0/1	0/2	0/1	5 / 13
10/01	Atlanta	0 / 1	1/3	1/1	1/1	0/3	1 / 1	1 / 1	0/0	0/1	0/2	5 / 14
10/08	at Buffalo	2/3	0/1	0/0	2/3	3/3	1 / 1	1 / 1	0/1	0/1	1/4	10 / 18
10/15	Indianapolis	2/3	0/1	0/0	0/2	0/0	1 / 1	0 / 1	0/0	0/1	1/5	4 / 14
10/19	at New Orleans	0 / 1	0 / 1	1/2	0/0	0 / 1	0 / 1	1 / 1	0/1	0/0	0/3	2 / 11
10/29	at Pittsburgh	2/2	0/1	1 / 1	1 / 1	1 / 1	0/0	1 / 1	0/0	0/1	0/5	6 / 13
11/12	San Francisco	1/2	1 / 1	0/0	2/4	0 / 1	0/0	0 / 1	0/0	0/0	0/3	4 / 12
11/19	Tennessee	0 / 1	1 / 2	1/2	0 / 1	0 / 1	0/0	1 / 2	0/0	0/1	1/2	4 / 12
11/26	at Houston	2/2	0/0	0/0	0/0	1 / 1	1 / 1	0/2	1/1	0/0	2/6	7 / 13
12/04	Cincinnati	3/5	0/1	0/1	0/1	0/0	1 / 1	1 / 1	0/0	1/2	0/3	6 / 15
12/10	at Cleveland	1 / 2	2/3	1 / 1	1/2	0/0	1 / 1	0/0	0/1	0 / 1	1/6	7 / 17
12/17	Baltimore											
12/24	at Tampa Bay											
12/31	Carolina											
01/07	at Tennessee							-				-
	TOTALS	17 / 27	6 / 18	5/9	10 / 21	6 / 14	7 / 12	7 / 14	1/5	1 / 10	6 / 46	66 / 176
		63.0%	33.3%	55.6%	47.6%	42.9%	58.3%	50.0%	20.0%	10.0%	13.0%	37.5%
						DOMENT						
Date					U	PPONENT						
Date		3rd & 1	3rd & 2	3rd & 3	3rd & 4	3rd & 5	3rd & 6	3rd & 7	3rd & 8	3rd & 9	3rd & 10+	Total
09/10	Opponent at Indiananolis	3rd & 1	3rd & 2	3rd & 3	3rd & 4	3rd & 5	3rd & 6	3rd & 7	3rd & 8	3rd & 9	3rd & 10+	<b>Total</b> 2 / 12
09/10	at Indianapolis	1/2	1/2	0 / 1	0/0	0/0	0/0	0/0	0/2	0 / 1	0 / 4	2 / 12
09/17	at Indianapolis Kansas City	1/2	1/2	0/1 2/2	0/0	0/0	0/0	0/0	0/2	0/1	0/4	2 / 12 4 / 13
09/17 09/24	at Indianapolis Kansas City Houston	1 / 2 0 / 1 4 / 4	1 / 2 0 / 0 2 / 2	0 / 1 2 / 2 1 / 1	0/0 0/0 0/0	0 / 0 0 / 0 1 / 2	0 / 0 1 / 2 1 / 1	0 / 0 0 / 2 0 / 1	0 / 2 0 / 0 0 / 1	0 / 1 0 / 0 0 / 1	0 / 4 1 / 6 0 / 2	2 / 12 4 / 13 9 / 15
09/17 09/24 10/01	at Indianapolis Kansas City Houston Atlanta	1 / 2 0 / 1 4 / 4 0 / 1	1/2 0/0 2/2 0/1	0/1 2/2	0/0	0/0 0/0 1/2 0/0	0/0 1/2 1/1 2/2	0/0	0/2	0/1	0/4	2 / 12 4 / 13
09/17 09/24 10/01 10/08	at Indianapolis Kansas City Houston Atlanta at Buffalo	1 / 2 0 / 1 4 / 4 0 / 1 2 / 2	1 / 2 0 / 0 2 / 2 0 / 1 1 / 2	0 / 1 2 / 2 1 / 1 0 / 0 0 / 1	0/0 0/0 0/0 1/1 1/1	0/0 0/0 1/2 0/0 0/0	0/0 1/2 1/1 2/2 1/2	0/0 0/2 0/1 1/1 0/1	0 / 2 0 / 0 0 / 1 1 / 1 0 / 0	0 / 1 0 / 0 0 / 1 1 / 3 0 / 0	0/4 1/6 0/2 0/2 0/3	2 / 12 4 / 13 9 / 15 6 / 12 5 / 12
09/17 09/24 10/01 10/08 10/15	at Indianapolis Kansas City Houston Atlanta at Buffalo Indianapolis	1 / 2 0 / 1 4 / 4 0 / 1	1/2 0/0 2/2 0/1	0 / 1 2 / 2 1 / 1 0 / 0	0/0 0/0 0/0 1/1	0/0 0/0 1/2 0/0	0/0 1/2 1/1 2/2	0/0 0/2 0/1 1/1	0 / 2 0 / 0 0 / 1 1 / 1	0 / 1 0 / 0 0 / 1 1 / 3	0 / 4 1 / 6 0 / 2 0 / 2	2 / 12 4 / 13 9 / 15 6 / 12
09/17 09/24 10/01 10/08 10/15 10/19	at Indianapolis Kansas City Houston Atlanta at Buffalo Indianapolis at New Orleans	1/2 0/1 4/4 0/1 2/2 2/3	1/2 0/0 2/2 0/1 1/2 3/4	0/1 2/2 1/1 0/0 0/1	0/0 0/0 0/0 1/1 1/1 0/0	0/0 0/0 1/2 0/0 0/0 1/2	0/0 1/2 1/1 2/2 1/2 0/1	0/0 0/2 0/1 1/1 0/1	0/2 0/0 0/1 1/1 0/0	0/1 0/0 0/1 1/3 0/0	0/4 1/6 0/2 0/2 0/3 0/4	2 / 12 4 / 13 9 / 15 6 / 12 5 / 12 6 / 17
09/17 09/24 10/01 10/08 10/15 10/19 10/29	at Indianapolis Kansas City Houston Atlanta at Buffalo Indianapolis at New Orleans at Pittsburgh	1/2 0/1 4/4 0/1 2/2 2/3 0/1 0/0	1/2 0/0 2/2 0/1 1/2 3/4 1/2	0/1 2/2 1/1 0/0 0/1 0/1 1/2 1/1	0/0 0/0 0/0 1/1 1/1 0/0 1/3	0/0 0/0 1/2 0/0 0/0 1/2 0/2	0/0 1/2 1/1 2/2 1/2 0/1 0/4	0/0 0/2 0/1 1/1 0/1 0/2 0/1	0/2 0/0 0/1 1/1 0/0 0/0	0/1 0/0 0/1 1/3 0/0 0/0	0/4 1/6 0/2 0/2 0/3 0/4 0/2	2 / 12 4 / 13 9 / 15 6 / 12 5 / 12 6 / 17 3 / 18
09/17 09/24 10/01 10/08 10/15 10/19	at Indianapolis Kansas City Houston Atlanta at Buffalo Indianapolis at New Orleans	1/2 0/1 4/4 0/1 2/2 2/3 0/1	1/2 0/0 2/2 0/1 1/2 3/4 1/2 2/4	0/1 2/2 1/1 0/0 0/1 0/1 1/2	0/0 0/0 0/0 1/1 1/1 0/0 1/3 0/0	0/0 0/0 1/2 0/0 0/0 1/2 0/2 0/1	0/0 1/2 1/1 2/2 1/2 0/1 0/4	0/0 0/2 0/1 1/1 0/1 0/2 0/1	0/2 0/0 0/1 1/1 0/0 0/0 0/1 0/0	0/1 0/0 0/1 1/3 0/0 0/0 0/0	0/4 1/6 0/2 0/2 0/3 0/4 0/2 0/3	2 / 12 4 / 13 9 / 15 6 / 12 5 / 12 6 / 17 3 / 18 3 / 12
09/17 09/24 10/01 10/08 10/15 10/19 10/29 11/12	at Indianapolis Kansas City Houston Atlanta at Buffalo Indianapolis at New Orleans at Pittsburgh San Francisco	1/2 0/1 4/4 0/1 2/2 2/3 0/1 0/0 0/0	1/2 0/0 2/2 0/1 1/2 3/4 1/2 2/4	0/1 2/2 1/1 0/0 0/1 0/1 1/2 1/1 0/2	0/0 0/0 0/0 1/1 1/1 0/0 1/3 0/0 0/1	0/0 0/0 1/2 0/0 0/0 1/2 0/2 0/1 0/0	0/0 1/2 1/1 2/2 1/2 0/1 0/4 0/1 1/2	0/0 0/2 0/1 1/1 0/1 0/2 0/1 0/2 0/0	0/2 0/0 0/1 1/1 0/0 0/0 0/1 0/0 1/1	0/1 0/0 0/1 1/3 0/0 0/0 0/0 0/0	0/4 1/6 0/2 0/2 0/3 0/4 0/2 0/3 0/4	2/12 4/13 9/15 6/12 5/12 6/17 3/18 3/12 4/12
09/17 09/24 10/01 10/08 10/15 10/19 10/29 11/12 11/19	at Indianapolis Kansas City Houston Atlanta at Buffalo Indianapolis at New Orleans at Pittsburgh San Francisco Tennessee	1/2 0/1 4/4 0/1 2/2 2/3 0/1 0/0 0/0	1/2 0/0 2/2 0/1 1/2 3/4 1/2 2/4 1/1 0/1	0/1 2/2 1/1 0/0 0/1 0/1 1/2 1/1 0/2 1/1	0/0 0/0 0/0 1/1 1/1 0/0 1/3 0/0 0/1	0/0 0/0 1/2 0/0 0/0 1/2 0/2 0/1 0/0 0/1	0/0 1/2 1/1 2/2 1/2 0/1 0/4 0/1 1/2 0/0	0/0 0/2 0/1 1/1 0/1 0/2 0/1 0/2 0/0 1/4	0/2 0/0 0/1 1/1 0/0 0/0 0/1 0/0 1/1 0/0	0/1 0/0 0/1 1/3 0/0 0/0 0/0 0/0 1/1 0/0	0/4 1/6 0/2 0/2 0/3 0/4 0/2 0/3 0/4 0/0	2/12 4/13 9/15 6/12 5/12 6/17 3/18 3/12 4/12 2/7
09/17 09/24 10/01 10/08 10/15 10/19 10/29 11/12 11/19 11/26	at Indianapolis Kansas City Houston Atlanta at Buffalo Indianapolis at New Orleans at Pittsburgh San Francisco Tennessee at Houston	1/2 0/1 4/4 0/1 2/2 2/3 0/1 0/0 0/0 0/0 3/4	1/2 0/0 2/2 0/1 1/2 3/4 1/2 2/4 1/1 0/1	0/1 2/2 1/1 0/0 0/1 0/1 1/2 1/1 0/2 1/1 0/0	0/0 0/0 0/0 1/1 1/1 0/0 1/3 0/0 0/1 0/0 1/1	0/0 0/0 1/2 0/0 0/0 1/2 0/2 0/1 0/0 0/1 0/0	0/0 1/2 1/1 2/2 1/2 0/1 0/4 0/1 1/2 0/0	0/0 0/2 0/1 1/1 0/1 0/2 0/1 0/2 0/0 1/4	0/2 0/0 0/1 1/1 0/0 0/0 0/1 0/0 1/1 0/0 1/1	0/1 0/0 0/1 1/3 0/0 0/0 0/0 0/0 1/1 0/0 0/2	0/4 1/6 0/2 0/2 0/3 0/4 0/2 0/3 0/4 0/0 0/3	2/12 4/13 9/15 6/12 5/12 6/17 3/18 3/12 4/12 2/7 6/13
09/17 09/24 10/01 10/08 10/15 10/19 10/29 11/12 11/19 11/26 12/04	at Indianapolis Kansas City Houston Atlanta at Buffalo Indianapolis at New Orleans at Pittsburgh San Francisco Tennessee at Houston Cincinnati	1/2 0/1 4/4 0/1 2/2 2/3 0/1 0/0 0/0 0/0 3/4 3/3	1/2 0/0 2/2 0/1 1/2 3/4 1/2 2/4 1/1 0/1 0/0 1/1	0/1 2/2 1/1 0/0 0/1 0/1 1/2 1/1 0/2 1/1 0/0 0/1	0/0 0/0 0/0 1/1 1/1 0/0 1/3 0/0 0/1 0/0 1/1 2/2	0/0 0/0 1/2 0/0 0/0 1/2 0/2 0/1 0/0 0/1 0/0 1/1	0/0 1/2 1/1 2/2 1/2 0/1 0/4 0/1 1/2 0/0 1/2 0/0	0/0 0/2 0/1 1/1 0/1 0/2 0/1 0/2 0/1 0/2 0/0 1/4 0/0 0/1	0/2 0/0 0/1 1/1 0/0 0/0 0/1 0/0 1/1 0/0 1/1 0/0	0/1 0/0 0/1 1/3 0/0 0/0 0/0 0/0 1/1 0/0 0/2 0/0	0/4 1/6 0/2 0/2 0/3 0/4 0/2 0/3 0/4 0/0 0/3 1/3	2/12 4/13 9/15 6/12 5/12 6/17 3/18 3/12 4/12 2/7 6/13 8/14
09/17 09/24 10/01 10/08 10/15 10/19 10/29 11/12 11/19 11/26 12/04	at Indianapolis Kansas City Houston Atlanta at Buffalo Indianapolis at New Orleans at Pittsburgh San Francisco Tennessee at Houston Cincinnati at Cleveland	1/2 0/1 4/4 0/1 2/2 2/3 0/1 0/0 0/0 0/0 3/4 3/3 2/4	1/2 0/0 2/2 0/1 1/2 3/4 1/2 2/4 1/1 0/1 0/0 1/1	0/1 2/2 1/1 0/0 0/1 1/2 1/1 0/2 1/1 0/0 0/1 1/2 1/1 0/0 0/1 1/2	0/0 0/0 0/0 1/1 1/1 0/0 1/3 0/0 0/1 0/0 1/1 2/2 0/1	0/0 0/0 1/2 0/0 0/0 1/2 0/2 0/1 0/0 0/1 0/0 1/1 0/0	0/0 1/2 1/1 2/2 1/2 0/1 0/4 0/1 1/2 0/0 1/2 0/0 0/1	0/0 0/2 0/1 1/1 0/1 0/2 0/1 0/2 0/1 0/2 0/0 1/4 0/0 0/1 1/3	0/2 0/0 0/1 1/1 0/0 0/0 0/1 0/0 1/1 0/0 1/1 0/0 1/1 0/0	0/1 0/0 0/1 1/3 0/0 0/0 0/0 0/0 1/1 0/0 0/2 0/0	0/4 1/6 0/2 0/2 0/3 0/4 0/2 0/3 0/4 0/0 0/3 1/3 0/5	2/12 4/13 9/15 6/12 5/12 6/17 3/18 3/12 4/12 2/7 6/13 8/14 4/18
09/17 09/24 10/01 10/08 10/15 10/19 10/29 11/12 11/19 11/26 12/04 12/10	at Indianapolis Kansas City Houston Atlanta at Buffalo Indianapolis at New Orleans at Pittsburgh San Francisco Tennessee at Houston Cincinnati at Cleveland Baltimore	1/2 0/1 4/4 0/1 2/2 2/3 0/1 0/0 0/0 0/0 3/4 3/3 2/4	1/2 0/0 2/2 0/1 1/2 3/4 1/2 2/4 1/1 0/1 0/0 1/1	0/1 2/2 1/1 0/0 0/1 1/2 1/1 0/2 1/1 0/0 0/1 1/2 1/1 0/0 0/1 1/2	0/0 0/0 0/0 1/1 1/1 0/0 1/3 0/0 0/1 0/0 1/1 2/2 0/1	0/0 0/0 1/2 0/0 0/0 1/2 0/2 0/1 0/0 0/1 0/0 1/1 0/0	0/0 1/2 1/1 2/2 1/2 0/1 0/4 0/1 1/2 0/0 1/2 0/0 0/1 -	0/0 0/2 0/1 1/1 0/1 0/2 0/1 0/2 0/1 0/2 0/0 1/4 0/0 0/1 1/3	0/2 0/0 0/1 1/1 0/0 0/0 0/1 0/0 1/1 0/0 1/1 0/0 1/1 0/0	0/1 0/0 0/1 1/3 0/0 0/0 0/0 0/0 1/1 0/0 0/2 0/0	0/4 1/6 0/2 0/2 0/3 0/4 0/2 0/3 0/4 0/0 0/3 1/3 0/5	2/12 4/13 9/15 6/12 5/12 6/17 3/18 3/12 4/12 2/7 6/13 8/14 4/18
09/17 09/24 10/01 10/08 10/15 10/19 10/29 11/12 11/19 11/26 12/04 12/10 12/17	at Indianapolis Kansas City Houston Atlanta at Buffalo Indianapolis at New Orleans at Pittsburgh San Francisco Tennessee at Houston Cincinnati at Cleveland Baltimore at Tampa Bay	1/2 0/1 4/4 0/1 2/2 2/3 0/1 0/0 0/0 0/0 3/4 3/3 2/4	1/2 0/0 2/2 0/1 1/2 3/4 1/2 2/4 1/1 0/1 0/0 1/1	0/1 2/2 1/1 0/0 0/1 1/2 1/1 0/2 1/1 0/0 0/1 1/2 1/1 0/0 0/1 1/2	0/0 0/0 0/0 1/1 1/1 0/0 1/3 0/0 0/1 0/0 1/1 2/2 0/1	0/0 0/0 1/2 0/0 0/0 1/2 0/0 0/0 1/2 0/2 0/1 0/0 0/1 0/0 1/1 0/0	0/0 1/2 1/1 2/2 1/2 0/1 0/4 0/1 1/2 0/0 1/2 0/0 0/1	0/0 0/2 0/1 1/1 0/1 0/2 0/1 0/2 0/0 1/4 0/0 0/1 1/3	0/2 0/0 0/1 1/1 0/0 0/0 0/1 0/0 1/1 0/0 1/1 0/2 0/0	0/1 0/0 0/1 1/3 0/0 0/0 0/0 0/0 1/1 0/0 0/2 0/0 0/1	0/4 1/6 0/2 0/2 0/3 0/4 0/2 0/3 0/4 0/0 0/3 1/3 0/5	2/12 4/13 9/15 6/12 5/12 6/17 3/18 3/12 4/12 2/7 6/13 8/14 4/18
09/17 09/24 10/01 10/08 10/15 10/19 10/29 11/12 11/19 11/26 12/04 12/10 12/17 12/24	at Indianapolis Kansas City Houston Atlanta at Buffalo Indianapolis at New Orleans at Pittsburgh San Francisco Tennessee at Houston Cincinnati at Cleveland Baltimore at Tampa Bay Carolina	1/2 0/1 4/4 0/1 2/2 2/3 0/1 0/0 0/0 0/0 3/4 3/3 2/4	1/2 0/0 2/2 0/1 1/2 3/4 1/2 2/4 1/1 0/1 0/0 1/1	0/1 2/2 1/1 0/0 0/1 1/2 1/1 0/2 1/1 0/0 0/1 1/2	0/0 0/0 0/0 1/1 1/1 0/0 1/3 0/0 0/1 0/0 1/1 0/0 1/1	0/0 0/0 1/2 0/0 0/0 1/2 0/0 0/0 1/2 0/2 0/1 0/0 0/1 0/0 1/1 0/1	0/0 1/2 1/1 2/2 1/2 0/1 0/4 0/1 1/2 0/0 1/2 0/0 0/1	0/0 0/2 0/1 1/1 0/1 0/2 0/1 0/2 0/0 1/4 0/0 0/1 1/3	0/2 0/0 0/1 1/1 0/0 0/0 0/1 0/0 1/1 0/0 1/1 0/2 0/0	0/1 0/0 0/1 1/3 0/0 0/0 0/0 0/0 0/0 1/1 0/0 0/2 0/0 0/1	0/4 1/6 0/2 0/2 0/3 0/4 0/2 0/3 0/4 0/0 0/3 1/3 0/5	2/12 4/13 9/15 6/12 5/12 6/17 3/18 3/12 4/12 2/7 6/13 8/14 4/18

# FOURTH DOWN EFFICIENCY

				JAGU	JARS					OPPO	NENT		
Date	Opponent	4th & 1	4th & 2	4th & 3	4th & 4	4th & 5+	Total	4th & 1	4th & 2	4th & 3	4th & 4	4th & 5+	Total
09/10	at Indianapolis	0/2	1 / 1	0/0	0/0	0/0	1/3	0/3	0/0	0/0	0/1	1/1	1/5
09/17	Kansas City	0/0	0/0	0/0	0/0	0/2	0/2	1 / 1	1 / 1	0/0	0/0	0/0	2/2
09/24	Houston	0/0	0/0	0/0	0/0	0 / 1	0 / 1	0/0	0/0	0/0	0/0	0/0	0/0
10/01	Atlanta	1/2	0/0	0/0	0/0	0/0	1 / 2	0/0	0/0	0/1	0/0	0/0	0/1
10/08	at Buffalo	0/0	0/0	0/0	0/0	0/0	0/0	0/0	0/0	0/0	0/0	0/0	0/0
10/15	Indianapolis	1 / 1	0/0	0/0	0/0	0/0	1 / 1	1 / 1	1 / 1	0/0	0/0	1/4	3/6
10/19	at New Orleans	0 / 1	1 / 1	0/0	0/0	0/0	1 / 2	2/2	1 / 2	1 / 1	0/0	0 / 1	4/6
10/29	at Pittsburgh	0/0	0/0	0/0	0/0	0/0	0/0	0/0	0/1	0/0	0/0	0/1	0/2
11/12	San Francisco	0/0	0/0	0/0	0/0	0 / 1	0 / 1	0/0	0/0	0/0	0/0	1/2	1 / 2
11/19	Tennessee	2/2	0/0	0/0	1 / 1	0 / 1	3 / 4	1 / 1	0/0	0/0	0/0	0/0	1/1
11/26	at Houston	0/0	0/0	0/0	0/0	0/0	0/0	0 / 1	0/0	0/0	0/0	0/0	0/1
12/04	Cincinnati	2/2	0/0	0/0	0/0	0/0	2/2	0/0	0/0	1/2	0/0	0/0	1 / 2
12/10	at Cleveland	0/0	0/0	0 / 1	0/0	0/0	0 / 1	2/2	0/0	1 / 1	0/0	0/0	3/3
12/17	Baltimore												
12/24	at Tampa Bay								-				
12/31	Carolina												
01/07	at Tennessee												
	TOTALS	6 / 10	2/2	0/1	1/1	0/5	9 / 19	7 / 11	3/5	3 / 5	0 / 1	3/9	16 / 31
		60.0%	100.0%	0.0%	100.0%	0.0%	47.4%	63.6%	60.0%	60.0%	0.0%	33.3%	51.6%



#### WEEK 1

65,749 ■ Lucas Oil Stadium ■ Sep 10, 2023



Jacksonville Jaguars	7	7	3	14	-	31
Indianapolis Colts	0	7	14	0	_	21

			SCORING DRIVES		
TEAM	QTR	TIME	SCORING PLAY	JAX	IND
Jaguars	1	05:18	C.Ridley 9 yd. pass from T.Lawrence (B.McManus kick) (9-61, 5:07)	7	0
Colts	2	14:57	A.Richardson 2 yd. run (M.Gay kick) (11-75, 5:21)	7	7
Jaguars	2	04:56	Z.Jones 18 yd. pass from T.Lawrence (B.McManus kick) (7-57, 3:55)	14	7
Colts	3	11:25	M.Pittman 39 yd. pass from A.Richardson (M.Gay kick) (6-63, 2:35)	14	14
Jaguars	3	08:31	B.McManus 45 yd. Field Goal (8-48, 2:54)	17	14
Colts	3	02:27	D.Buckner 26 yd. fumble return (M.Gay kick)	17	21
Jaquars	4	05:14	T.Bigsby 1 yd. run (B.McManus kick) (10-46, 5:32)	24	21
Jaguars	4	04:08	T.Etienne 26 yd. run (B.McManus kick) (3-44, 0:52)	31	21

	JACKSO	INVILL	E JAGL	IARS				
PASSING	ATT	СР	YDS	SK/YD	TD	LG	INT	RTG
Trevor Lawrence	32	24	241	2/4	2	29	1	103.8
TOTAL	32	24	241	2/4	2	29	1	103.8

RUSHING	ATT	YDS	AVG	LG	TD
Travis Etienne Jr.	18	77	4.3	26t	1
Trevor Lawrence	7	21	3.0	11	0
Tank Bigsby	7	13	1.9	4	1
Jamal Agnew	2	-2	-1.0	0	0
D'Ernest Johnson	1	-4	-4.0	-4	0
TOTAL	35	105	3.0	26T	2

RECEIVING	N0	YDS	AVG	LG	TD
Calvin Ridley	8	101	12.6	29	1
Zay Jones	5	55	11.0	18t	1
Evan Engram	5	49	9.8	26	0
Travis Etienne Jr.	5	27	5.4	10	0
Christian Kirk	1	9	9.0	9	0
TOTAL	24	241	10.0	29	2

TOP DEFENSE	ТОТ	S0L0	AST	SCK	YDS	INT
Foyesade Oluokun	13	8	5	0.0	0.0	0
Josh Allen	10	7	3	3.0	3.0	0
Andre Cisco	10	7	3	0.0	0.0	0

FIELD GOALS	FGM/FGA	PERCENT	RESULTS
Brandon McManus	1-1	100.0	45G
TOTAL	1-1	100.0	

INDIANAPOLIS COLTS								
PASSING	ATT	СР	YDS	SK/YD	TD	LG	INT	RTG
Anthony Richardson	37	24	223	4/8	1	39t	1	79.0
Gardner Minshew II	2	0	0	0/0	0	0	0	39.6
TOTAL	39	24	223	4/8	1	39T	1	75.1

RUSHING	ATT	YDS	AVG	LG	TD
Anthony Richardson	10	40	4.0	12	1
Deon Jackson	13	14	1.1	7	0
Jake Funk	2	10	5.0	7	0
Evan Hull	1	1	1.0	1	0
TOTAL	26	65	2.5	12	1

RECEIVING	NO	YDS	AVG	LG	TD
Michael Pittman Jr.	8	97	12.1	39t	1
Deon Jackson	5	14	2.8	8	0
Kylen Granson	4	39	9.8	14	0
Josh Downs	3	30	10.0	22	0
Drew Ogletree	1	20	20.0	20	0
Jake Funk	1	12	12.0	12	0
Evan Hull	1	6	6.0	6	0
Alec Pierce	1	5	5.0	5	0
TOTAL	24	223	9.3	39T	1

TOP DEFENSE	TOT	SOLO	AST	SCK	YDS	INT
Zaire Franklin	17	10	7	0.0	0.0	0
Shaquille Leonard	8	3	5	0.0	0.0	0
De Conset Buelman	7	,	2	1.0	1.0	0

FIELD GOALS	FGM/FGA	PERCENT	RESULTS
	No Field Goals		

Team Statistics	Jaguars	Colts
First Downs	20	18
3rd-Down Eff. (Made/Att/Pct)	3/12/25%	2/12/17%
4th-Down Eff. (Made/Att/Pct)	1/3/33%	1/5/20%
Total Net Yards	342	280
Total Plays	69	69
Yards Per Play	5.0	4.1
Rushes/Net Yards	35/105	26/65
Net Passing	237	215
Pass Attempts/Completions	32/24	39/24
Had Intercepted	1	1
Sacked/Yards Lost	2/4	4/8
Punts/Average	5/44.6	5/41.6
Penalties/Yards	4/45	4/35
Fumbles/Lost	3/1	2/2
Possession Time	33:37	26:23



#### WEEK 2

69,615 ■ EverBank Stadium ■ Sep 17, 2023



Kansas City Chiefs	0	7	7	3	_	17
Jacksonville Jaguars	0	6	0	3	_	9

	SCORING DRIVES							
TEAM	QTR	TIME	SCORING PLAY	KC	JAX			
Jaguars	2	12:59	B.McManus 32 yd. Field Goal (4-3, 1:52)	0	3			
Chiefs	2	00:28	S.Moore 9 yd. pass from P.Mahomes (H.Butker kick) (7-50, 3:37)	7	3			
Jaguars	2	00:00	B.McManus 49 yd. Field Goal (5-44, 0:27)	7	6			
Chiefs	3	11:30	T.Kelce 9 yd. pass from P.Mahomes (H.Butker kick) (7-81, 3:30)	14	6			
Jaguars	4	13:43	B.McManus 22 yd. Field Goal (9-73, 3:16)	14	9			
Chiefs	4	08:10	H.Butker 38 yd. Field Goal (13-55, 5:33)	17	9			

JACKSONVILLE JAGUARS								
PASSING	ATT	СР	YDS	SK/YD	TD	LG	INT	RTG
Trevor Lawrence	41	22	216	4/18	0	45	0	68.8
Christian Kirk	1	1	-1	0/0	0	-1	0	79.2
TOTAL	42	23	215	4/18	0	45	0	69.0

RUSHING	ATT	YDS	AVG	LG	TD
Travis Etienne Jr.	12	40	3.3	9	0
Trevor Lawrence	5	26	5.2	18	0
D'Ernest Johnson	1	8	8.0	8	0
TOTAL	18	74	4.1	18	0

RECEIVING	NO	YDS	AVG	LG	TD
Christian Kirk	11	110	10.0	45	0
Evan Engram	6	57	9.5	17	0
Calvin Ridley	2	32	16.0	26	0
Travis Etienne Jr.	2	2	1.0	3	0
D'Ernest Johnson	1	9	9.0	9	0
Jamal Agnew	1	5	5.0	5	0
TOTAL	23	215	9.3	45	0

TOP DEFENSE	TOT	SOLO	AST	SCK	YDS	INT
Devin Lloyd	11	5	6	0.0	0.0	0
Foyesade Oluokun	10	6	4	0.0	0.0	0
Rayshawn Jenkins	8	6	2	0.0	0.0	0

FIELD GOALS	FGM/FGA	PERCENT	RESULTS
Brandon McManus	3-3	100.0	32G, 49G, 22G
ΤΟΤΔΙ	3-3	100.0	

KANSAS CITY CHIEFS								
PASSING	ATT	СР	YDS	SK/YD	TD	LG	INT	RTG
Patrick Mahomes	41	29	305	1/7	2	54	1	98.1
TOTAL	41	29	305	1/7	2	54	1	98.1

RUSHING	ATT	YDS	AVG	LG	TD
Isiah Pacheco	12	70	5.8	31	0
Patrick Mahomes	7	30	4.3	14	0
Kadarius Toney	1	3	3.0	3	0
Clyde Edwards-Helaire	1	0	0.0	0	0
Jerick McKinnon	1	-2	-2.0	-2	0
TOTAL	22	101	4.6	31	0

RECEIVING	NO	YDS	AVG	LG	TD
Kadarius Toney	5	35	7.0	17	0
Travis Kelce	4	26	6.5	9t	1
Skyy Moore	3	70	23.3	54	1
Justin Watson	3	62	20.7	34	0
Noah Gray	3	38	12.7	16	0
Jerick McKinnon	3	24	8.0	11	0
Rashee Rice	2	20	10.0	15	0
Clyde Edwards-Helaire	2	17	8.5	10	0
Marquez Valdes-Scantling	2	13	6.5	8	0
Isiah Pacheco	1	0	0.0	0	0
Donovan Smith	1	0	0.0	0	0
TOTAL	29	305	10.5	54	2

TOP DEFENSE	TOT	SOLO	AST	SCK	YDS	INT	
Nick Bolton	8	5	3	0.0	0.0	0	
L'Jarius Sneed	7	6	1	0.0	0.0	0	
Justin Reid	6	5	1	0.0	0.0	0	

FIELD GOALS	FGM/FGA	PERCENT	RESULTS
Harrison Butker	1-1	100.0	38G
TOTAL	1-1	100.0	

Team Statistics	Chiefs	Jaguars
First Downs	19	18
3rd-Down Eff. (Made/Att/Pct)	4/13/31%	3/12/25%
4th-Down Eff. (Made/Att/Pct)	2/2/100%	0/2/0%
Total Net Yards	399	271
Total Plays	64	64
Yards Per Play	6.2	4.2
Rushes/Net Yards	22/101	18/74
Net Passing	298	197
Pass Attempts/Completions	41/29	42/23
Had Intercepted	1	0
Sacked/Yards Lost	1/7	4/18
Punts/Average	4/48.3	5/48.6
Penalties/Yards	12/94	2/10
Fumbles/Lost	4/2	3/1
Possession Time	31:49	28:11



#### WEEK 3

61,466 ■ EverBank Stadium ■ Sep 24, 2023



Houston Texans	. <b>7</b>	10	7	13	_	37
Jacksonville Jaguars	0	0	10	7	_	17

			SCORING DRIVES		
TEAM	QTR	TIME	SCORING PLAY	HOU	JAX
Texans	1	07:35	D.Pierce 1 yd. run (K.Fairbairn kick) (7-62, 3:57)	7	0
Texans	2	07:27	B.Jordan 4 yd. pass from C.Stroud (K.Fairbairn kick) (7-41, 4:24)	14	0
Texans	2	00:00	K.Fairbairn 28 yd. Field Goal (9-56, 1:04)	17	0
Jaguars	3	11:17	T.Bigsby 1 yd. run (B.McManus kick) (7-67, 3:43)	17	7
Jaguars	3	04:35	B.McManus 33 yd. Field Goal (8-53, 4:44)	17	10
Texans	3	04:19	A.Beck 85 yd. kickoff return (K.Fairbairn kick) (0-0, 0:16)	24	10
Texans	4	12:36	K.Fairbairn 26 yd. Field Goal (10-41, 4:44)	27	10
Jaguars	4	10:40	C.Kirk 26 yd. pass from T.Lawrence (B.McManus kick) (6-75, 1:56)	27	17
Texans	4	08:59	N.Dell 68 yd. pass from C.Stroud (K.Fairbairn kick) (3-75, 1:41)	34	17
Texans	4	02:10	K.Fairbairn 33 yd. Field Goal (7-29, 4:35)	37	17

JACKSONVILLE JAGUARS										
PASSING	ATT	СР	YDS	SK/YD	TD	LG	INT	RTG		
Trevor Lawrence	40	27	279	0/0	1	28	1	85.3		
C.J. Beathard	2	2	9	0/0	0	6	0	85.4		
TOTAL	42	29	288	0/0	1	28	1	86.2		

RUSHING	ATT	YDS	AVG	LG	TD
Travis Etienne Jr.	19	88	4.6	16	0
Trevor Lawrence	3	12	4.0	8	0
Tank Bigsby	2	10	5.0	9	1
D'Ernest Johnson	3	6	2.0	3	0
TOTAL	27	116	4.3	16	1

RECEIVING	NO	YDS	AVG	LG	TD
Evan Engram	7	67	9.6	28	0
Christian Kirk	4	54	13.5	26t	1
Travis Etienne Jr.	4	50	12.5	18	0
Jamal Agnew	4	49	12.3	14	0
Calvin Ridley	3	40	13.3	21	0
Tim Jones	2	11	5.5	6	0
Brenton Strange	2	7	3.5	4	0
D'Ernest Johnson	2	6	3.0	6	0
Luke Farrell	1	4	4.0	4	0
TOTAL	29	288	9.9	28	1

TOT DETENDE		SOLO	-01	SOIL		
Foyesade Oluokun	14	8	6	0.0	0.0	0
Rayshawn Jenkins	7	6	1	0.0	0.0	0
Andre Cisco	7	4	3	0.0	0.0	0

FIELD GOALS	FGM/FGA	PERCENT	RESULTS
Brandon McManus	1-3	33.3	48WR, 51B, 33G
TOTAL	1-3	33.0	

	HOU	STON	TEXAN	S				
PASSING	ATT	СР	YDS	SK/YD	TD	LG	INT	RTG
C.J. Stroud	30	20	280	0/0	2	68t	0	118.8
TOTAL	30	20	280	0/0	2	68T	0	118.8

RUSHING	ATT	YDS	AVG	LG	TD
Devin Singletary	9	41	4.6	14	0
Dameon Pierce	14	31	2.2	10	1
C.J. Stroud	3	14	4.7	11	0
TOTAL	26	86	3.3	14	1

RECEIVING	NO	YDS	AVG	LG	TD
Tank Dell	5	145	29.0	68t	1
Robert Woods	3	34	11.3	17	0
Dameon Pierce	3	28	9.3	11	0
Nico Collins	2	34	17.0	29	0
Brevin Jordan	2	13	6.5	9	1
John Metchie III	2	13	6.5	11	0
Devin Singletary	2	4	2.0	7	0
Dalton Schultz	1	9	9.0	9	0
TOTAL	20	280	14.0	68T	2

TOP DEFENSE	TOT	SOLO	AST	SCK	YDS	INT
Shaquill Griffin	10	7	3	0.0	0.0	0
Henry To'oTo'o	10	6	4	0.0	0.0	0
Jimmie Ward	8	5	3	0.0	0.0	0

FIELD GOALS	FGM/FGA	PERCENT	RESULTS
Ka'imi Fairbairn	3-3	100.0	28G, 26G, 33G
TOTAL	3-3	100.0	

Team Statistics	Texans	Jaguars
First Downs	15	22
3rd-Down Eff. (Made/Att/Pct)	9/15/60%	5/13/38%
4th-Down Eff. (Made/Att/Pct)	0/0/0%	0/1/0%
Total Net Yards	366	404
Total Plays	56	69
Yards Per Play	6.5	5.9
Rushes/Net Yards	26/86	27/116
Net Passing	280	288
Pass Attempts/Completions	30/20	42/29
Had Intercepted	0	1
Sacked/Yards Lost	0/0	0/0
Punts/Average	4/43.3	2/47.0
Penalties/Yards	8/75	6/49
Fumbles/Lost	0/0	1/1
Possession Time	27:57	32:03



#### WEEK 4

85,716 ■ Wembley Stadium ■ Oct 1, 2023



Atlanta Falcons	0	0	7	0 -	7
Jacksonville Jaguars	7	10	0	6 -	23

									SCOR	ING DRIVES								
TEAM	QTR	TIME	SC	ORING P	PLAY											A	ΤL	JAX
Jaguars	1	05:44	C.R	idley 30	yd. pass f	rom T.	Lawrer	ice (B.I	McManus	kick) (8-72, 3:49)							0	7
Jaguars	2	14:51	B.M	IcManus	56 yd. Fie	eld Goa	ıl (8-46,	3:32)									0	10
Jaguars	2	04:31	Dar	i.Williar	ns 61 yd. i	nterce	ption re	turn (I	B.McMan	us kick)							0	17
Falcons	3	11:38	D.L	ondon 1	5 yd. pass	from I	D.Ridde	r (Y.Ko	oo kick) (8	3-75, 3:22)							7	17
Jaguars	4	10:36	B.M	1cManus	43 yd. Fie	eld Goa	ıl (13-6	5, 7:21)	1								7	20
Jaguars	4	01:56	B.M	1cManus	38 yd. Fie	eld Goa	ıl (10-74	4, 4:05)	1								7	23
		JACKSC	INVILL	E JAGI	JARS						ATLA	NTA F	ALCONS					
PASSING		ATT	CP	YDS	SK/YD	TD	LG	INT	RTG	PASSING	ATT	CP	YDS	SK/YD	TD	LG	INT	RTG
Trevor Lawrence		30	23	207	2/12	1	30t	0	105.8	Desmond Ridder	31	19	191	4/31	1	33	2	62.7
TOTAL		30	23	207	2/12	1	30T	0	105.8	TOTAL	31	19	191	4/31	1	33	2	62.7
RUSHING			ATT	Υ	DS	AVG		LG	TD	RUSHING		ATT	YD	S	AVG	L	G	TD
Travis Etienne Jr.			20		55	2.8		7	0	Bijan Robinson		14	10	5	7.5	3	8	0
Trevor Lawrence			8		42	5.3		22	0	Tyler Allgeier		7	1	6	2.3		9	0
Tank Bigsby			3		10	3.3		6	0	Desmond Ridder		1		6	6.0		6	0
D'Ernest Johnson			1		-2	-2.0		-2	0	TOTAL		22	12	7	5.8	3	8	0
TOTAL			32	1	05	3.3		22	0									

ECEIVING	N0	YDS	AVG	LG	TD	RECEIVING	N0	ΥD	S
hristian Kirk	8	84	10.5	30	0	Jonnu Smith	6	9	5
van Engram	7	59	8.4	19	0	Bijan Robinson	5	32	
ravis Etienne Jr.	3	17	5.7	8	0	Drake London	3	28	
alvin Ridley	2	38	19.0	30t	1	Kyle Pitts	2	21	
uke Farrell	2	10	5.0	7	0	KhaDarel Hodge	2	19	
m Jones	1	-1	-1.0	-1	0	Tyler Allgeier	1	-4	
TOTAL .	23	207	9.0	30T	1	TOTAL	19	191	

TOP DEFENSE	TOT	S0L0	AST	SCK	YDS	INT	TOP DEFENSE	TOT	S0L0	AST	SCK	YDS	INT
Foyesade Oluokun	9	8	1	0.0	0.0	0	Richie Grant	11	9	2	0.0	0.0	0
Chad Muma	7	3	4	0.0	0.0	0	Nate Landman	9	7	2	0.0	0.0	0
Tyson Campbell	6	5	1	0.0	0.0	0	Jessie Bates III	8	5	3	0.0	0.0	0

FIELD GOALS	FGM/FGA	PERCENT	RESULTS	FIELD GOALS	FGM/FGA	PERCENT	RESULTS
Brandon McManus	3-3	100.0	56G, 43G, 38G		No Field Goals		
TOTAL	3-3	100.0					

Team Statistics	Falcons	Jaguars
First Downs	17	16
3rd-Down Eff. (Made/Att/Pct)	6/12/50%	5/14/36%
4th-Down Eff. (Made/Att/Pct)	0/1/0%	1/2/50%
Total Net Yards	287	300
Total Plays	57	64
Yards Per Play	5.0	4.7
Rushes/Net Yards	22/127	32/105
Net Passing	160	195
Pass Attempts/Completions	31/19	30/23
Had Intercepted	2	0
Sacked/Yards Lost	4/31	2/12
Punts/Average	5/54.2	3/53.3
Penalties/Yards	3/50	3/25
Fumbles/Lost	1/1	2/0
Possession Time	27:09	32:51



#### WEEK 5

61,273 ■ Tottenham Hotspur Stadium ■ Oct 8, 2023



Jacksonville Jaguars	11	0	0	14	_	25
Buffalo Bills	. 0	7	0	13	_	20

	SCORING DRIVES						
TEAM	QTR	TIME	SCORING PLAY	JAX	BUF		
Jaguars	1	06:59	Z.Jones 6 yd. pass from T.Lawrence (T.Etienne run) (9-73, 4:10)	8	0		
Jaguars	1	01:13	B.McManus 44 yd. Field Goal (9-44, 3:50)	11	0		
Bills	2	01:14	S.Diggs 15 yd. pass from J.Allen (T.Bass kick) (11-86, 4:30)	11	7		
Jaguars	4	07:44	T.Etienne 6 yd. run (B.McManus kick) (10-93, 5:22)	18	7		
Bills	4	04:03	G.Davis 19 yd. pass from J.Allen (pass failed) (9-75, 3:41)	18	13		
Jaguars	4	02:56	T.Etienne 35 yd. run (B.McManus kick) (5-75, 1:07)	25	13		
Bills	4	02:11	J.Allen 3 yd. run (T.Bass kick) (4-75, 0:45)	25	20		

	UNUNUU	NO III	L UNUU	Aito				
PASSING	ATT	СР	YDS	SK/YD	TD	LG	INT	RTG
Trevor Lawrence	37	25	315	5/37	1	32	0	102.9
TOTAL	37	25	315	5/37	1	32	0	102.9
RUSHING	į.	ATT.	YD	IS .	AVG		LG	TD
							_	

ATT	YDS	AVG	LG	TD
26	136	5.2	35t	2
7	31	4.4	11	0
2	14	7.0	11	0
3	8	2.7	7	0
1	6	6.0	6	0
1	1	1.0	1	0
40	196	4.9	35T	2
	26 7 2 3 1	26 136 7 31 2 14 3 8 1 6 1 1	26 136 5.2 7 31 4.4 2 14 7.0 3 8 2.7 1 6 6.0 1 1 1.0	26 136 5.2 35t 7 31 4.4 11 2 14 7.0 11 3 8 2.7 7 1 6 6.0 6 1 1 1 1.0 1

RECEIVING	NO	YDS	AVG	LG	TD
Calvin Ridley	7	122	17.4	32	0
Christian Kirk	6	78	13.0	30	0
Travis Etienne Jr.	4	48	12.0	22	0
Evan Engram	4	28	7.0	9	0
Zay Jones	3	23	7.7	10	1
Luke Farrell	1	16	16.0	16	0
TOTAL	25	315	12.6	32	1

TOP DEFENSE	TOT	S0L0	AST	SCK	YDS	INT
Darious Williams	7	7	0	0.0	0.0	1
Foyesade Oluokun	6	4	2	0.0	0.0	0
Rayshawn Jenkins	5	5	0	0.0	0.0	0

FIELD GOALS	FGM/FGA	PERCENT	RESULTS
Brandon McManus	1-1	100.0	44G
TOTAL	1-1	100.0	

BUFFALO BILLS									
PASSING	ATT	СР	YDS	SK/YD	TD	LG	INT	RTG	
Josh Allen	40	27	359	0/0	2	48	1	102.0	
TOTAL	40	27	359	0/0	2	48	1	102.0	

RUSHING	ATT	YDS	AVG	LG	TD
Josh Allen	4	14	3.5	7	1
Damien Harris	3	13	4.3	6	0
Latavius Murray	2	6	3.0	4	0
James Cook	5	-4	-0.8	5	0
TOTAL	14	29	2.1	7	1

RECEIVING	NO	YDS	AVG	LG	TD
Stefon Diggs	8	121	15.1	48	1
Gabe Davis	6	100	16.7	29	1
James Cook	3	25	8.3	18	0
Dawson Knox	3	17	5.7	11	0
Deonte Harty	2	62	31.0	43	0
Dalton Kincaid	2	19	9.5	14	0
Khalil Shakir	1	11	11.0	11	0
Trent Sherfield Sr.	1	3	3.0	3	0
Latavius Murray	1	1	1.0	1	0
TOTAL	27	359	13.3	48	2

TOP DEFENSE	TOT	SOLO	AST	SCK	YDS	INT
Terrel Bernard	16	8	8	0.0	0.0	0
Kaiir Elam	11	8	3	0.0	0.0	0
Ed Oliver	0	5	/.	1.0	5.0	n

FIELD GOALS	FGM/FGA	PERCENT	RESULTS
	No Field Cools		

Team Statistics	Jaguars	Bills
First Downs	29	18
3rd-Down Eff. (Made/Att/Pct)	10/18/56%	5/12/42%
4th-Down Eff. (Made/Att/Pct)	0/0/0%	0/0/0%
Total Net Yards	474	388
Total Plays	82	54
Yards Per Play	5.8	7.2
Rushes/Net Yards	40/196	14/29
Net Passing	278	359
Pass Attempts/Completions	37/25	40/27
Had Intercepted	0	1
Sacked/Yards Lost	5/37	0/0
Punts/Average	5/49.4	6/43.0
Penalties/Yards	8/56	11/109
Fumbles/Lost	4/2	2/1
Possession Time	38:12	21:48



#### WEEK 6

64,851 ■ EverBank Stadium ■ Oct 15, 2023



Indianapolis Colts	3	3	0	14	_	20
Jacksonville Jaguars	0	21	10	6	_	37

			SCORING DRIVES		
TEAM	QTR	TIME	SCORING PLAY	IND	JAX
Colts	1	06:27	M.Gay 28 yd. Field Goal (16-65, 8:33)	3	0
Jaguars	2	14:17	T.Etienne 2 yd. run (B.McManus kick) (13-75, 7:10)	3	7
Jaguars	2	14:01	T.Etienne 22 yd. run (B.McManus kick) (1-22, 0:09)	3	14
Jaguars	2	01:40	C.Kirk 29 yd. pass from T.Lawrence (B.McManus kick) (9-65, 2:59)	3	21
Colts	2	00:06	M.Gay 56 yd. Field Goal (9-37, 1:34)	6	21
Jaguars	3	10:44	B.McManus 48 yd. Field Goal (4-9, 1:47)	6	24
Jaguars	3	03:51	B.Strange 10 yd. pass from T.Lawrence (B.McManus kick) (9-69, 4:42)	6	31
Colts	4	14:14	J.Downs 2 yd. pass from G.Minshew (M.Gay kick) (12-75, 4:37)	13	31
Colts	4	07:14	Z.Moss 3 yd. run (M.Gay kick) (4-72, 1:28)	20	31
Jaguars	4	04:50	B.McManus 49 yd. Field Goal (4-6, 2:24)	20	34
Jaguars	4	03:00	B.McManus 51 yd. Field Goal (414, 0:19)	20	37

JACKSONVILLE JAGUARS								
PASSING	ATT	СР	YDS	SK/YD	TD	LG	INT	RTG
Trevor Lawrence	30	20	181	3/33	2	29t	1	91.1
TOTAL	30	20	181	3/33	2	29T	1	91.1

RUSHING	ATT	YDS	AVG	LG	TD
Travis Etienne Jr.	18	55	3.1	22t	2
D'Ernest Johnson	1	19	19.0	19	0
Trevor Lawrence	3	15	5.0	8	0
Tank Bigsby	3	2	0.7	3	0
C.J. Beathard	3	-2	-0.7	0	0
Calvin Ridley	1	-4	-4.0	-4	0
TOTAL	29	85	2.9	22T	2

RECEIVING	NO	YDS	AVG	LG	TD
Evan Engram	7	41	5.9	19	0
Calvin Ridley	4	30	7.5	10	0
Christian Kirk	3	49	16.3	29t	1
Travis Etienne Jr.	3	28	9.3	13	0
Brenton Strange	2	27	13.5	17	1
Tank Bigsby	1	6	6.0	6	0
TOTAL	20	181	9.1	29T	2

TOP DEFENSE	TOT	S0L0	AST	SCK	YDS	INT
Foyesade Oluokun	15	10	5	0.0	0.0	0
Devin Lloyd	9	7	2	0.0	0.0	0
Rayshawn Jenkins	8	3	5	0.0	0.0	1

FIELD GOALS	FGM/FGA	PERCENT	RESULTS
Brandon McManus	3-3	100.0	48G, 49G, 51G
TOTAL	3-3	100.0	

INDIANAPOLIS COLTS								
PASSING	ATT	СР	YDS	SK/YD	TD	LG	INT	RTG
Gardner Minshew II	55	33	329	3/19	1	45	3	60.3
TOTAL	55	33	329	3/19	1	45	3	60.3

RUSHING	ATT	YDS	AVG	LG	TD
Zack Moss	7	21	3.0	9	1
Jonathan Taylor	8	19	2.4	5	0
Gardner Minshew II	2	4	2.0	2	0
TOTAL	17	44	2.6	9	1

RECEIVING	NO	YDS	AVG	LG	TD
Michael Pittman Jr.	9	109	12.1	40	0
Zack Moss	6	38	6.3	16	0
Jonathan Taylor	5	46	9.2	40	0
Josh Downs	5	21	4.2	9	1
Kylen Granson	3	67	22.3	45	0
Alec Pierce	3	25	8.3	14	0
Isaiah McKenzie	2	23	11.5	12	0
TOTAL	33	329	10.0	45	1

TOP DEFENSE	TOT	SOLO	AST	SCK	YDS	INT
Zaire Franklin	8	6	2	0.0	0.0	0
JuJu Brents	7	5	2	0.0	0.0	1
Shaquille Leonard	7	5	2	0.0	0.0	0

FIELD GOALS	FGM/FGA	PERCENT	RESULTS
Matt Gay	2-2	100.0	28G, 56G
TOTAL	2-2	100.0	

Team Statistics	Colts	Jaguars
First Downs	18	17
3rd-Down Eff. (Made/Att/Pct)	6/17/35%	4/14/29%
4th-Down Eff. (Made/Att/Pct)	3/6/50%	1/1/100%
Total Net Yards	354	233
Total Plays	75	62
Yards Per Play	4.7	3.8
Rushes/Net Yards	17/44	29/85
Net Passing	310	148
Pass Attempts/Completions	55/33	30/20
Had Intercepted	3	1
Sacked/Yards Lost	3/19	3/33
Punts/Average	3/47.7	4/50.8
Penalties/Yards	6/46	5/25
Fumbles/Lost	1/1	0/0
Possession Time	31:19	28:41





#### WEEK 7

70,009 ■ Caesars Superdome ■ Oct 19, 2023



Jacksonville Jaguars	7	10	7	7	_	31
New Orleans Saints	3	3	3	15	_	24

	SCORING DRIVES						
TEAM	QTR	TIME	SCORING PLAY	JAX	NO		
Jaguars	1	09:44	T.Etienne 2 yd. run (B.McManus kick) (10-75, 5:16)	7	0		
Saints	1	01:26	B.Grupe 23 yd. Field Goal (6-12, 2:10)	7	3		
Jaguars	2	13:09	T.Etienne 17 yd. run (B.McManus kick) (7-75, 3:17)	14	3		
Saints	2	01:57	B.Grupe 35 yd. Field Goal (8-29, 3:44)	14	6		
Jaguars	2	00:32	B.McManus 43 yd. Field Goal (10-50, 1:25)	17	6		
Saints	3	09:49	B.Grupe 42 yd. Field Goal (11-52, 5:11)	17	9		
Jaguars	3	06:47	F.Oluokun 24 yd. interception return (B.McManus kick)	24	9		
Saints	4	14:21	T.Hill 1 yd. run (B.Grupe kick) (16-75, 7:26)	24	16		
Saints	4	06:38	M.Thomas 17 yd. pass from D.Carr (D.Carr-A.Kamara pass) (3-53, 0:51)	24	24		
Jaguars	4	03:08	C.Kirk 44 yd. pass from T.Lawrence (B.McManus kick) (2-46, 0:37)	31	24		

JACKSONVILLE JAGUARS								
PASSING	ATT	CP	YDS	SK/YD	TD	LG	INT	RTG
Trevor Lawrence	29	20	204	0/0	1	44t	0	100.4
Logan Cooke	1	1	13	0/0	0	13	0	118.8
TOTAL	30	21	217	0/0	1	44T	0	101.7

RUSHING	ATT	YDS	AVG	LG	TD
Trevor Lawrence	8	59	7.4	26	0
Travis Etienne Jr.	14	53	3.8	17t	2
Tank Bigsby	2	2	1.0	2	0
Calvin Ridley	1	0	0.0	0	0
Jamal Agnew	1	-1	-1.0	-1	0
TOTAL	26	113	4.3	26	2

RECEIVING	NO	YDS	AVG	LG	TD
Christian Kirk	6	90	15.0	44t	1
Evan Engram	5	45	9.0	21	0
Jamal Agnew	4	36	9.0	14	0
Travis Etienne Jr.	3	24	8.0	15	0
Tim Jones	2	17	8.5	13	0
Calvin Ridley	1	5	5.0	5	0
TOTAL	21	217	10.3	44T	1

TOP DEFENSE	TOT	SOLO	AST	SCK	YDS	INT
Foyesade Oluokun	14	9	5	0.0	0.0	1
Devin Lloyd	11	5	6	0.0	0.0	0
Rayshawn Jenkins	9	3	6	0.0	0.0	0

FIELD GOALS	FGM/FGA	PERCENT	RESULTS
Brandon McManus	1-1	100.0	43G
TOTAL	1-1	100.0	

	NEW O	RLEAN	IS SAIN	ITS				
PASSING	ATT	СР	YDS	SK/YD	TD	LG	INT	RTG
Derek Carr	55	33	301	1/6	1	21	1	73.4
TOTAL	55	33	301	1/6	1	21	1	73.4

RUSHING	ATT	YDS	AVG	LG	TD
Alvin Kamara	17	62	3.6	17	0
Taysom Hill	5	18	3.6	6	1
Jamaal Williams	5	14	2.8	4	0
Derek Carr	3	14	4.7	10	0
Rashid Shaheed	1	4	4.0	4	0
TOTAL	31	112	3.6	17	1

RECEIVING	NO	YDS	AVG	LG	TD
Alvin Kamara	12	91	7.6	21	0
Chris Olave	7	57	8.1	14	0
Taysom Hill	4	50	12.5	19	0
Rashid Shaheed	4	28	7.0	12	0
Michael Thomas	3	42	14.0	17t	1
Foster Moreau	3	33	11.0	18	0
TOTAL	33	301	9.1	21	1

TOP DEFENSE	TOT	SOLO	AST	SCK	YDS	INT
Paulson Adebo	7	5	2	0.0	0.0	0
Carl Granderson	6	5	1	0.0	0.0	0
Alontae Taylor	6	5	1	0.0	0.0	0

FIELD GOALS	FGM/FGA	PERCENT	RESULTS
Blake Grupe	3-4	75.0	51WR, 23G, 35G, 42G
TOTAL	3-4	75.0	

Team Statistics	Jaguars	Saints
First Downs	18	25
3rd-Down Eff. (Made/Att/Pct)	2/11/18%	3/18/17%
4th-Down Eff. (Made/Att/Pct)	1/2/50%	4/6/67%
Total Net Yards	330	407
Total Plays	56	87
Yards Per Play	5.9	4.7
Rushes/Net Yards	26/113	31/112
Net Passing	217	295
Pass Attempts/Completions	30/21	55/33
Had Intercepted	0	1
Sacked/Yards Lost	0/0	1/6
Punts/Average	5/44.8	4/42.3
Penalties/Yards	5/42	3/34
Fumbles/Lost	2/2	1/0
Possession Time	23:50	36:10



#### **WEEK 8**

67,225 ■ Acrisure Stadium ■ Oct 29, 2023



Jacksonville Jaguars	6	3	8	3 —	20
Pittsburgh Steelers	0	3	7	0 —	10

			SCORING DRIVES		
TEAM	QTR	TIME	SCORING PLAY	JAX	PIT
Jaguars	1	10:47	B.McManus 50 yd. Field Goal (6-21, 3:16)	3	0
Jaguars	1	05:54	B.McManus 51 yd. Field Goal (7-36, 3:29)	6	0
Steelers	2	03:59	C.Boswell 22 yd. Field Goal (12-93, 6:16)	6	3
Jaguars	2	01:04	B.McManus 38 yd. Field Goal (9-43, 2:55)	9	3
Jaguars	3	05:05	T.Etienne 56 yd. pass from T.Lawrence (T.Etienne run) (2-56, 0:13)	17	3
Steelers	3	00:53	G.Pickens 22 yd. pass from M.Trubisky (C.Boswell kick) (8-75, 4:12)	17	10
Jaguars	4	04:35	B.McManus 37 yd. Field Goal (7-40, 4:45)	20	10

	JACKSO	INVILI	E JAGI	JARS				
PASSING	ATT	СР	YDS	SK/YD	TD	LG	INT	RTG
Trevor Lawrence	32	24	292	3/21	1	56t	1	100.0
TOTAL	32	24	292	3/21	1	56T	1	100.0

RUSHING	ATT	YDS	AVG	LG	TD
Travis Etienne Jr.	24	79	3.3	13	0
Trevor Lawrence	1	10	10.0	10	0
Tank Bigsby	3	9	3.0	9	0
D'Ernest Johnson	2	8	4.0	4	0
TOTAL	30	106	3.5	13	0

RECEIVING	NO	YDS	AVG	LG	TD
Evan Engram	10	88	8.8	34	0
Calvin Ridley	6	83	13.8	27	0
Christian Kirk	4	46	11.5	29	0
Travis Etienne Jr.	3	70	23.3	56t	1
Luke Farrell	1	5	5.0	5	0
TOTAL	24	292	12.2	56T	1

TOP DEFENSE	TOT	SOLO	AST	SCK	YDS	INT
Foyesade Oluokun	11	9	2	0.0	0.0	0
Devin Lloyd	9	7	2	0.0	0.0	0
Andrew Wingard	6	5	1	0.0	0.0	1

FIELD GOALS	FGM/FGA	PERCENT	RESULTS
Brandon McManus	4-4	100.0	50G, 51G, 38G, 37G
TOTAL	/-/-	100.0	

PITTSBURGH STEELERS									
PASSING	ATT	СР	YDS	SK/YD	TD	LG	INT	RTG	
Mitch Trubisky	27	15	138	2/15	1	22t	2	51.2	
Kenny Pickett	16	10	73	1/5	0	16	0	73.2	
TOTAL	43	25	211	3/20	1	22T	2	59.4	

RUSHING	ATT	YDS	AVG	LG	TD
Jaylen Warren	5	19	3.8	8	0
Mitch Trubisky	3	18	6.0	8	0
Najee Harris	7	13	1.9	3	0
Calvin Austin III	2	10	5.0	10	0
Kenny Pickett	1	10	10.0	10	0
TOTAL	18	70	3.9	10	0

RECEIVING	NO	YDS	AVG	LG	TD
Diontae Johnson	8	85	10.6	16	0
Najee Harris	5	42	8.4	13	0
Connor Heyward	5	24	4.8	9	0
Jaylen Warren	4	19	4.8	11	0
Calvin Austin III	2	19	9.5	12	0
George Pickens	1	22	22.0	22t	1
TOTAL	25	211	8.4	22T	1

TOP DEFENSE	TOT	S0L0	AST	SCK	YDS	INT
Cole Holcomb	10	6	4	0.0	0.0	0
Keanu Neal	7	7	0	0.0	0.0	0
Damontae Kazee	5	5	0	0.0	0.0	1

FIELD GOALS	FGM/FGA	PERCENT	RESULTS
Chris Boswell	1-2	50.0	22G, 61WR
TOTAL	1-2	50.0	

Team Statistics	Jaguars	Steelers
First Downs	20	17
3rd-Down Eff. (Made/Att/Pct)	6/13/46%	3/12/25%
4th-Down Eff. (Made/Att/Pct)	0/0/0%	0/2/0%
Total Net Yards	377	261
Total Plays	65	64
Yards Per Play	5.8	4.1
Rushes/Net Yards	30/106	18/70
Net Passing	271	191
Pass Attempts/Completions	32/24	43/25
Had Intercepted	1	2
Sacked/Yards Lost	3/21	3/20
Punts/Average	3/43.7	6/42.8
Penalties/Yards	6/72	6/52
Fumbles/Lost	2/2	2/0
Possession Time	34:16	25:44



#### WEEK 10

69,271 ■ EverBank Stadium ■ Nov 12, 2023



34

San Francisco 49ers	10	3	14	7	_	34
Jacksonville Jaguars	0	3	0	0	_	3

	SCORING DRIVES							
TEAM	QTR	TIME	SCORING PLAY	SF	JAX			
49ers	1	11:34	B.Aiyuk 13 yd. pass from B.Purdy (J.Moody kick) (4-57, 2:05)	7	0			
49ers	1	04:21	J.Moody 39 yd. Field Goal (10-41, 4:38)	10	0			
Jaguars	2	04:20	B.McManus 37 yd. Field Goal (14-80, 7:36)	10	3			
49ers	2	00:00	J.Moody 35 yd. Field Goal (11-61, 4:20)	13	3			
49ers	3	14:10	G.Kittle 66 yd. pass from B.Purdy (J.Moody kick) (2-75, 0:50)	20	3			
49ers	3	01:20	D.Samuel 23 yd. run (J.Moody kick) (7-81, 3:57)	27	3			
49ers	4	12:40	K.Juszczyk 22 yd. pass from B.Purdy (J.Moody kick) (3-40, 1:32)	34	3			

JACKSONVILLE JAGUARS									
PASSING	ATT	CP	YDS	SK/YD	TD	LG	INT	RTG	
Trevor Lawrence	29	17	185	5/28	0	39	2	48.8	
C.J. Beathard	2	1	5	0/0	0	5	0	56.2	
Christian Kirk	1	0	0	0/0	0	0	0	39.6	
TOTAL	32	18	190	5/28	0	39	2	47.7	

RUSHING	ATT	YDS	AVG	LG	TD
Travis Etienne Jr.	9	35	3.9	16	0
D'Ernest Johnson	3	12	4.0	5	0
Trevor Lawrence	2	7	3.5	4	0
Tank Bigsby	3	5	1.7	3	0
TOTAL	17	59	3.5	16	0

RECEIVING	NO	YDS	AVG	LG	TD
Christian Kirk	6	104	17.3	39	0
Evan Engram	4	12	3.0	6	0
D'Ernest Johnson	2	28	14.0	15	0
Calvin Ridley	2	20	10.0	11	0
Tim Jones	2	17	8.5	12	0
Travis Etienne Jr.	2	9	4.5	5	0
TOTAL	18	190	10.6	39	0

TOP DEFENSE	ТОТ	S0L0	AST	SCK	YDS	INT
Devin Lloyd	10	7	3	0.0	0.0	0
Foyesade Oluokun	9	6	3	2.0	9.0	0
Andrew Wingard	6	2	4	0.0	0.0	0

FIELD GOALS	FGM/FGA	PERCENT	RESULTS
Brandon McManus	1-1	100.0	37G
TOTAL	1-1	100.0	

SAN FRANCISCO 49ERS									
PASSING	ATT	СР	YDS	SK/YD	TD	LG	INT	RTG	
Brock Purdy	26	19	296	2/9	3	66t	0	148.9	
Sam Darnold	2	1	6	0/0	0	6	0	56.2	
TOTAL	28	20	302	2/9	3	66T	0	142.3	

RUSHING	ATT	YDS	AVG	LG	TD
Christian McCaffrey	16	95	5.9	19	0
Deebo Samuel	3	29	9.7	23t	1
Elijah Mitchell	8	23	2.9	8	0
Sam Darnold	3	-3	-1.0	-1	0
TOTAL	30	144	4.8	23T	1

RECEIVING	NO	YDS	AVG	LG	TD
Christian McCaffrey	6	47	7.8	17	0
Deebo Samuel	4	30	7.5	9	0
George Kittle	3	116	38.7	66t	1
Brandon Aiyuk	3	55	18.3	21	1
Kyle Juszczyk	2	26	13.0	22t	1
Ronnie Bell	1	20	20.0	20	0
Jauan Jennings	1	8	8.0	8	0
TOTAL	20	302	15.1	66T	3

TOP DEFENSE	TOT	SOLO	AST	SCK	YDS	INT
Dre Greenlaw	8	6	2	0.0	0.0	0
Talanoa Hufanga	7	5	2	0.0	0.0	1
Deommodore Lenoir	7	4	3	0.0	0.0	0

FIELD GOALS	FGM/FGA	PERCENT	RESULTS
Jake Moody	2-2	100.0	39G, 35G
TOTAL	2-2	100.0	

Team Statistics	49ers	Jaguars
First Downs	20	12
3rd-Down Eff. (Made/Att/Pct)	4/12/33%	4/12/33%
4th-Down Eff. (Made/Att/Pct)	1/2/50%	0/1/0%
Total Net Yards	437	221
Total Plays	60	54
Yards Per Play	7.3	4.1
Rushes/Net Yards	30/144	17/59
Net Passing	293	162
Pass Attempts/Completions	28/20	32/18
Had Intercepted	0	2
Sacked/Yards Lost	2/9	5/28
Punts/Average	3/47.0	5/53.6
Penalties/Yards	7/90	5/39
Fumbles/Lost	0/0	2/2
Possession Time	33:11	26:49



#### WEEK 11

67,175 ■ EverBank Stadium ■ Nov 19, 2023



Tennessee Titans	0	0	7	7	_	14
Jacksonville Jaguars	7	6	14	7	_	34

			SCORING DRIVES		
TEAM	QTR	TIME	SCORING PLAY	TEN	JAX
Jaguars	1	02:58	C.Ridley 3 yd. pass from T.Lawrence (B.McManus kick) (8-57, 4:43)	0	7
Jaguars	2	02:43	B.McManus 30 yd. Field Goal (11-77, 6:16)	0	10
Jaguars	2	00:14	B.McManus 25 yd. Field Goal (11-65, 1:34)	0	13
Jaguars	3	09:12	T.Lawrence 9 yd. run (B.McManus kick) (9-73, 5:48)	0	20
Jaguars	3	03:22	C.Ridley 20 yd. pass from T.Lawrence (B.McManus kick) (6-80, 3:29)	0	27
Titans	3	00:00	D.Hopkins 43 yd. pass from W.Levis (N.Folk kick) (5-75, 3:22)	7	27
Jaguars	4	07:28	T.Lawrence 5 yd. run (B.McManus kick) (9-36, 5:26)	7	34
Titans	4	04:28	J.Simmons 2 yd. pass from W.Levis (N.Folk kick) (5-75, 3:00)	14	34

JACKSONVILLE JAGUARS									
ATT	СР	YDS	SK/YD	TD	LG	INT	RTG		
32	24	262	1/1	2	34	0	119.5		
32	24	262	1/1	2	34	0	119.5		
	<b>ATT</b> 32	ATT CP 32 24	ATT CP YDS 32 24 262	ATT CP YDS SK/YD 32 24 262 1/1	ATT CP YDS SK/YD TD 32 24 262 1/1 2	ATT CP YDS SK/YD TD LG 32 24 262 1/1 2 34	ATT CP YDS SK/YD TD LG INT 32 24 262 1/1 2 34 0		

RUSHING	ATT	YDS	AVG	LG	TD
Travis Etienne Jr.	14	52	3.7	11	0
Tank Bigsby	9	21	2.3	6	0
D'Ernest Johnson	7	20	2.9	9	0
Calvin Ridley	1	18	18.0	18	0
Trevor Lawrence	5	17	3.4	9t	2
TOTAL	36	128	3.6	18	2

RECEIVING	NO	YDS	AVG	LG	TD
Calvin Ridley	7	103	14.7	34	2
Evan Engram	4	29	7.3	13	0
Zay Jones	4	20	5.0	8	0
Christian Kirk	3	48	16.0	20	0
Travis Etienne Jr.	3	7	2.3	5	0
Luke Farrell	2	21	10.5	14	0
D'Ernest Johnson	1	34	34.0	34	0
TOTAL	24	262	10.9	34	2

TOP DEFENSE	TOT	S0L0	AST	SCK	YDS	INT
Devin Lloyd	11	5	6	0.0	0.0	0
Montaric Brown	6	4	2	0.0	0.0	0
Foyesade Oluokun	6	1	5	0.5	4.0	0

FIELD GOALS	FGM/FGA	PERCENT	RESULTS
Brandon McManus	2-2	100.0	30G, 25G
TOTAL	2-2	100.0	

TENNESSEE TITANS										
PASSING	ATT	СР	YDS	SK/YD	TD	LG	INT	RTG		
Will Levis	17	13	158	2/15	2	49	0	143.8		
TOTAL	17	12	150	2/15	2	7.0	0	1/2 0		

RUSHING	ATT	YDS	AVG	LG	TD
Derrick Henry	10	38	3.8	16	0
Chris Moore	1	38	38.0	38	0
Tyjae Spears	4	14	3.5	5	0
Will Levis	4	2	0.5	4	0
TOTAL	19	92	4.8	38	0

RECEIVING	NO	YDS	AVG	LG	TD
DeAndre Hopkins	4	59	14.8	43t	1
Tyjae Spears	2	12	6.0	6	0
Chris Moore	1	49	49.0	49	0
Kyle Philips	1	10	10.0	10	0
Nick Westbrook-Ikhine	1	7	7.0	7	0
Josh Whyle	1	7	7.0	7	0
Derrick Henry	1	6	6.0	6	0
Chig Okonkwo	1	6	6.0	6	0
Jeffery Simmons	1	2	2.0	2t	1
TOTAL	13	158	12.2	49	2

TOP DEFENSE	TOT	SOLO	AST	SCK	YDS	INT
Monty Rice	8	5	3	0.0	0.0	0
K'Von Wallace	6	6	0	0.0	0.0	0
Harold Landry III			2	0.0	0.0	0

FIELD GOALS	FGM/FGA	PERCENT	RESULTS
	No Field Goals		

Team Statistics	Titans	Jaguars
First Downs	12	24
3rd-Down Eff. (Made/Att/Pct)	2/7/29%	4/12/33%
4th-Down Eff. (Made/Att/Pct)	1/1/100%	3/4/75%
Total Net Yards	235	389
Total Plays	38	69
Yards Per Play	6.2	5.6
Rushes/Net Yards	19/92	36/128
Net Passing	143	261
Pass Attempts/Completions	17/13	32/24
Had Intercepted	0	0
Sacked/Yards Lost	2/15	1/1
Punts/Average	4/53.5	2/51.5
Penalties/Yards	7/66	4/29
Fumbles/Lost	2/2	0/0
Possession Time	23:34	36:26



#### **WEEK 12**

71,324 ■ NRG Stadium ■ Nov 26, 2023



Jacksonville Jaguars	3	10	8	3 —	24
Houston Texans		7	7	7 —	21

	SCORING DRIVES							
TEAM	QTR	TIME	SCORING PLAY	JAX	HOU			
Jaguars	1	05:54	B.McManus 40 yd. Field Goal (12-65, 5:54)	3	0			
Jaguars	2	09:43	T.Lawrence 1 yd. run (B.McManus kick) (8-68, 4:39)	10	0			
Texans	2	06:37	T.Dell 7 yd. pass from C.Stroud (M.Ammendola kick) (5-75, 3:06)	10	7			
Jaguars	2	02:24	B.McManus 48 yd. Field Goal (8-45, 4:13)	13	7			
Texans	3	08:10	C.Stroud 1 yd. run (M.Ammendola kick) (7-46, 3:39)	13	14			
Jaguars	3	04:29	C.Ridley 1 yd. pass from T.Lawrence (T.Lawrence-C.Ridley pass) (8-75, 3:41)	21	14			
Jaguars	4	11:20	B.McManus 53 yd. Field Goal (10-54, 6:13)	24	14			
Texans	4	05:15	N.Collins 17 yd. pass from C.Stroud (M.Ammendola kick) (5-55, 1:50)	24	21			

JACKSONVILLE JAGUARS											
PASSING	ATT	СР	YDS	SK/YD	TD	LG	INT	RTG			
Trevor Lawrence	38	23	364	0/0	1	57	1	90.2			
TOTAL	38	23	364	0/0	1	57	1	90.2			
RUSHING		ATT	YD:	S	AVG	L	G	TD			
Travis Etienne Jr.		20	5	6	2.8	2	0	0			
D'Ernest Johnson		7	11	9	2.7	1	7	0			
Tank Bigsby		1		6	6.0		6	0			
Trevor Lawrence		2	1	0	0.0	1	t	1			
TOTAL		30	8	1	2.7	2	0	1			
RECEIVING		NO	YDS		AVG	L	3	TD			
Calvin Ridley		5	89	1	17.8	4	5	1			
Evan Engram		5	49	,	9.8	2	1	0			
Christian Kirk		4	89	,	22.3	5'	7	0			
Travis Etienne Jr.		4	30	l	7.5	13	2	0			
Luke Farrell		3	55	i	18.3	4:	2	0			
D'Ernest Johnson		1	42		42.0	4:	2	0			
Zay Jones		1	10		10.0	10	0	0			
TOTAL		23	364	· '	15.8	5'	7	1			

TOP DEFENSE	TOT	S0L0	AST	SCK	YDS	INT
Foyesade Oluokun	11	8	3	0.0	0.0	0
Rayshawn Jenkins	9	5	4	0.0	0.0	0
Devin Lloyd	8	6	2	0.0	0.0	0

FIELD GOALS	FGM/FGA	PERCENT	RESULTS
Brandon McManus	3-4	75.0	40G, 48G, 53G, 55WR
TOTAL	3-4	75.0	

	HOU	STON	TEXAN	S				
PASSING	ATT	СР	YDS	SK/YD	TD	LG	INT	RTG
C.J. Stroud	36	26	304	4/43	2	34	0	116.0
ΤΩΤΔΙ	36	26	304	4/43	2	34	n	116 0

RUSHING	ATT	YDS	AVG	LG	TD
C.J. Stroud	6	47	7.8	16	1
Devin Singletary	6	18	3.0	14	0
Dameon Pierce	5	14	2.8	4	0
Tank Dell	1	12	12.0	12	0
TOTAL	18	91	5.1	16	1

RECEIVING	NO	YDS	AVG	LG	TD
Nico Collins	7	104	14.9	24	1
Devin Singletary	6	54	9.0	33	0
Tank Dell	5	50	10.0	17	1
Robert Woods	2	40	20.0	26	0
Xavier Hutchinson	1	34	34.0	34	0
Brevin Jordan	1	9	9.0	9	0
John Metchie III	1	6	6.0	6	0
Dameon Pierce	1	4	4.0	4	0
Dalton Schultz	1	2	2.0	2	0
Andrew Beck	1	1	1.0	1	0
TOTAL	26	304	11.7	34	2

TOP DEFENSE	TOT	S0L0	AST	SCK	YDS	INT
Christian Harris	12	7	5	0.0	0.0	0
Jalen Pitre	9	5	4	0.0	0.0	0
Tardana Thanas		2	,	0.0	0.0	

FIELD GOALS	FGM/FGA	PERCENT	RESULTS
Matt Ammendola	0-2	0.0	50WR, 58CR
TOTAL	0-2	0.0	

Team Statistics	Jaguars	Texans
First Downs	22	19
3rd-Down Eff. (Made/Att/Pct)	7/13/54%	6/13/46%
4th-Down Eff. (Made/Att/Pct)	0/0/0%	0/1/0%
Total Net Yards	445	352
Total Plays	68	58
Yards Per Play	6.5	6.1
Rushes/Net Yards	30/81	18/91
Net Passing	364	261
Pass Attempts/Completions	38/23	36/26
Had Intercepted	1	0
Sacked/Yards Lost	0/0	4/43
Punts/Average	2/38.5	4/48.0
Penalties/Yards	6/35	7/49
Fumbles/Lost	0/0	0/0
Possession Time	33:54	26:06



#### **WEEK 13**

67,951 ■ EverBank Stadium ■ Dec 4, 2023



Cincinnati Bengals ....... 0 14 7 10 3 — 34 Jacksonville Jaguars ...... 7 7 14 3 0 — 31

	SCORING DRIVES						
TEAM	QTR	TIME	SCORING PLAY	CIN	JAX		
Jaguars	1	06:51	T.Etienne 4 yd. run (B.McManus kick) (7-51, 3:49)	0	7		
Bengals	2	12:24	J.Mixon 6 yd. run (E.McPherson kick) (8-92, 3:52)	7	7		
Jaguars	2	06:24	E.Engram 22 yd. pass from T.Lawrence (B.McManus kick) (10-75, 6:00)	7	14		
Bengals	2	01:04	J.Mixon 2 yd. run (E.McPherson kick) (12-75, 5:20)	14	14		
Bengals	3	11:50	J.Chase 76 yd. pass from J.Browning (E.McPherson kick) (3-84, 1:31)	21	14		
Jaguars	3	05:26	P.Washington 14 yd. pass from T.Lawrence (B.McManus kick) (12-84, 6:24)	21	21		
Jaguars	3	03:10	T.Lawrence 1 yd. run (B.McManus kick) (4-9, 2:06)	21	28		
Bengals	4	09:27	J.Browning 1 yd. run (E.McPherson kick) (9-48, 5:16)	28	28		
Bengals	4	02:28	E.McPherson 54 yd. Field Goal (7-26, 2:31)	31	28		
Jaguars	4	00:26	B.McManus 40 yd. Field Goal (9-53, 2:02)	31	31		
Bengals	OT	01:45	E.McPherson 48 yd. Field Goal (12-42, 3:17)	34	31		

JACKSONVILLE JAGUARS								
PASSING	ATT	СР	YDS	SK/YD	TD	LG	INT	RTG
Trevor Lawrence	29	22	258	2/14	2	26	0	125.4
C.J. Beathard	10	9	63	2/2	0	19	0	92.9
TOTAL	39	31	321	4/16	2	26	0	118.1

RUSHING	ATT	YDS	AVG	LG	TD
Travis Etienne Jr.	11	45	4.1	13	1
Trevor Lawrence	5	8	1.6	2	1
Calvin Ridley	3	7	2.3	10	0
C.J. Beathard	1	7	7.0	7	0
D'Ernest Johnson	5	4	0.8	4	0
TOTAL	25	71	2.8	13	2

RECEIVING	N0	YDS	AVG	LG	TD
Evan Engram	9	82	9.1	22t	1
Parker Washington	6	61	10.2	18	1
Zay Jones	5	78	15.6	24	0
Travis Etienne Jr.	4	34	8.5	19	0
Calvin Ridley	4	26	6.5	21	0
Christian Kirk	1	26	26.0	26	0
Luke Farrell	1	9	9.0	9	0
D'Ernest Johnson	1	5	5.0	5	0
TOTAL	31	321	10.4	26	2

TOP DEFENSE	TOT	SOLO	AST	SCK	YDS	INT
Foyesade Oluokun	13	8	5	0.0	0.0	0
Devin Lloyd	11	8	3	0.0	0.0	0
Andre Cisco	7	6	1	0.0	0.0	0

FIELD GOALS	FGM/FGA	PERCENT	RESULTS
Brandon McManus	1-2	50.0	48WR, 40G
TOTAL	1-2	50.0	

CINCINNATI BENGALS										
PASSING	ATT	CP	YDS	SK/YD	TD	LG	INT	RTG		
Jake Browning	37	32	354	2/12	1	76t	0	115.5		
Tyler Boyd	1	0	0	0/0	0	0	1	0.0		
Ja'Marr Chase	1	1	-7	0/0	0	-7	0	79.2		
TOTAL	39	33	347	2/12	1	76T	1	101.6		

RUSHING	ATT	YDS	AVG	LG	TD
Joe Mixon	19	68	3.6	18	2
Chase Brown	9	61	6.8	31	0
Jake Browning	2	22	11.0	21	1
Tyler Boyd	1	5	5.0	5	0
TOTAL	31	156	5.0	31	3

RECEIVING	NO	YDS	AVG	LG	TD
Ja'Marr Chase	11	149	13.5	76t	1
Joe Mixon	6	49	8.2	28	0
Tyler Boyd	5	37	7.4	10	0
Tanner Hudson	4	35	8.8	24	0
Tee Higgins	3	36	12.0	14	0
Trenton Irwin	1	25	25.0	25	0
Mitchell Wilcox	1	12	12.0	12	0
Drew Sample	1	11	11.0	11	0
Jake Browning	1	-7	-7.0	-7	0
TOTAL	33	347	10.5	76T	1

TOP DEFENSE	TOT	SOLO	AST	SCK	YDS	INT
Germaine Pratt	12	4	8	0.0	0.0	0
DJ Turner II	8	8	0	0.0	0.0	0
Chidobe Awuzie	8	6	2	0.0	0.0	0

FIELD GOALS	FGM/FGA	PERCENT	RESULTS
Evan McPherson	2-3	66.7	57CR, 54G, 48G
TOTAL	2-3	66.0	

Team Statistics	Bengals	Jaguars
First Downs	27	23
3rd-Down Eff. (Made/Att/Pct)	8/14/57%	6/15/40%
4th-Down Eff. (Made/Att/Pct)	1/2/50%	2/2/100%
Total Net Yards	491	376
Total Plays	72	68
Yards Per Play	6.8	5.5
Rushes/Net Yards	31/156	25/71
Net Passing	335	305
Pass Attempts/Completions	39/33	39/31
Had Intercepted	1	0
Sacked/Yards Lost	2/12	4/16
Punts/Average	1/33.0	5/40.6
Penalties/Yards	6/35	7/55
Fumbles/Lost	0/0	3/0
Possession Time	34:03	34:12





#### **WEEK 14**





Jacksonville Jaguars	0	7	7	13	_	27
Cleveland Browns	7	7	7	10	_	31

			SCORING DRIVES		
TEAM	QTR	TIME	SCORING PLAY	JAX	CLE
Browns	1	11:39	D.Njoku 34 yd. pass from J.Flacco (D.Hopkins kick) (6-75, 3:21)	0	7
Browns	2	13:40	D.Njoku 30 yd. pass from J.Flacco (D.Hopkins kick) (4-72, 1:25)	0	14
Jaguars	2	06:14	E.Engram 10 yd. pass from T.Lawrence (B.McManus kick) (2-12, 0:39)	7	14
Browns	3	09:39	K.Hunt 4 yd. run (D.Hopkins kick) (7-22, 4:25)	7	21
Jaguars	3	04:59	T.Etienne 1 yd. run (B.McManus kick) (6-25, 2:27)	14	21
Browns	4	12:34	Dav.Bell 41 yd. pass from J.Flacco (D.Hopkins kick) (4-48, 1:36)	14	28
Jaguars	4	08:52	P.Washington 19 yd. pass from T.Lawrence (B.McManus kick) (9-75, 3:42)	20	28
Browns	4	03:10	D.Hopkins 55 yd. Field Goal (4-0, 0:20)	21	31
Jaguars	4	01:33	E.Engram 2 yd. pass from T.Lawrence (pass failed) (9-75, 1:37)	27	31

JAUKSUNVILLE JABUAKS										
PASSING	ATT	СР	YDS	SK/YD	TD	LG	INT	RTG		
Trevor Lawrence	50	28	257	4/22	3	23	3	65.2		
TOTAL	50	28	257	4/22	3	23	3	65.2		
RUSHING		ATT	YDS	5	AVG		LG	TD		
Travic Etioppo Ir		1 /.	25		2.5		1.4	1		

ATT	YDS	AVG	LG	TD
14	35	2.5	16	1
3	12	4.0	6	0
3	11	3.7	7	0
20	58	2.9	16	1
	14 3 3	14 35 3 12 3 11	14 35 2.5 3 12 4.0 3 11 3.7	14 35 2.5 16 3 12 4.0 6 3 11 3.7 7

RECEIVING	NO	YDS	AVG	LG	TD
Evan Engram	11	95	8.6	23	2
Zay Jones	5	29	5.8	12	0
Calvin Ridley	4	53	13.3	16	0
Travis Etienne Jr.	4	37	9.3	18	0
Parker Washington	2	27	13.5	19t	1
D'Ernest Johnson	2	16	8.0	10	0
TOTAL	28	257	9.2	23	3

TOP DEFENSE	TOT	S0L0	AST	SCK	YDS	INT
Devin Lloyd	11	4	7	0.0	0.0	0
Montaric Brown	7	7	0	0.0	0.0	0
Foyesade Oluokun	7	5	2	0.0	0.0	0

FIELD GOALS	FGM/FGA	PERCENT	RESULTS
	No Field Coals		

PASSING ATT CP YDS SK/YD TD LG INT													
PASSING	ATT	СР	YDS	SK/YD	TD	LG	INT	RTG					
Joe Flacco	45	26	311	1/4	3	41t	1	92.0					
TOTAL	45	26	311	1/4	3	41T	1	92.0					

RUSHING	ATT	YDS	AVG	LG	TD
Jerome Ford	12	51	4.3	26	0
Kareem Hunt	10	27	2.7	9	1
Dorian Thompson-Robinson	1	5	5.0	5	0
Pierre Strong Jr.	1	0	0.0	0	0
Joe Flacco	4	-1	-0.3	2	0
TOTAL	28	82	2.9	26	1

RECEIVING	NO	YDS	AVG	LG	TD
Amari Cooper	7	77	11.0	17	0
David Njoku	6	91	15.2	34t	2
Jerome Ford	5	31	6.2	10	0
Elijah Moore	3	42	14.0	20	0
Cedric Tillman	2	23	11.5	14	0
David Bell	1	41	41.0	41t	1
Jordan Akins	1	3	3.0	3	0
Kareem Hunt	1	3	3.0	3	0
TOTAL	26	311	12.0	41T	3

TOD DESENCE		601.0	407	601/	VDC	INI
TOP DEFENSE	101	SOLO	AST	SCK	YDS	IINII
Jeremiah Owusu-Koramoah	8	8	0	0.0	0.0	0
Greg Newsome II	5	5	0	0.0	0.0	1
Crant Dolnit		/.	1	1.0	12.0	0

FIELD GOALS	FGM/FGA	PERCENT	RESULTS
Dustin Hopkins	1-1	100.0	55G
TOTAL	1-1	100.0	

Team Statistics	Jaguars	<b>Browns</b>
First Downs	20	16
3rd-Down Eff. (Made/Att/Pct)	7/17/41%	4/18/22%
4th-Down Eff. (Made/Att/Pct)	0/1/0%	3/3/100%
Total Net Yards	293	389
Total Plays	74	74
Yards Per Play	4.0	5.3
Rushes/Net Yards	20/58	28/82
Net Passing	235	307
Pass Attempts/Completions	50/28	45/26
Had Intercepted	3	1
Sacked/Yards Lost	4/22	1/4
Punts/Average	7/45.9	8/51.5
Penalties/Yards	7/40	8/75
Fumbles/Lost	1/1	2/2
Possession Time	28:11	31:49



#### YASIR ABDULLAH | 56

**POSITION: OUTSIDE LINEBACKER** HT: 6-1 WT: 240 DOB: 4-12-2000 **COLLEGE: LOUISVILLE** HOMETOWN: MIRAMAR, FLA.

ACQ: D5-'23 EXP: R



@AbYasiir



yasirabdullah\_22



• Originally drafted by Jacksonville in the fifth round (136th overall) in the 2023 Draft

#### 2023 (Jaguars)

- 12/10 at CLE: Inactive
- 12/4 vs. CIN: Inactive
- 11/26 at HOU: Inactive
  11/19 vs. TEN: Inactive

- 11/12 vs. S.F.: Inactive 10/29 at PIT: Inactive
- 10/19 at N.O.: Inactive
- 10/15 vs. IND: Inactive
- 10/8 at BUF: Recorded one quarterback hit

- 10/3 at IND: Net of deal of equal terrack fit
  10/1 vs. ATL: Recorded one solo tackle
  9/24 vs. HOU: Saw action on defense
  9/17 vs. K.C.: Saw action on defense
  9/10 at IND: Saw action in first-career NFL game

#### COLLEGE

- Finished his career at Lousiville eighth in career sacks (23.5) and second in tackles for loss (43)
- Recorded 210 total tackles (124 solo) in five seasons
   In 2022, was named first-team All-ACC... Led the conference with 9.5 sacks which ranked 15th in the nation
- Played in the East-West Shrine Game

- His father, Xavier McCray, played football at Florida
   Majored in Sports Administration
- Favorite athlete growing up was Bills OLB Von Miller

				YAS	SIR	ABI	DULLA	H'S N	FL RE	GULAF	R SEAS	ON D	EFENS	IVE	STAT	ISTIC	S										
	TACKLES INTERCEPTIONS O. FUMB ST															MIS	C										
DATE	TEAM	GP	GS	TK	S	Α	TFL	YDS	SK	YDS	QBH	NO	YDS	Ŋ	TD	PD	FF	FR	TD	YDS	TK	S	Α	FF	FR	S	Α
2023	Jaguars	5	0	1	1	0	0	0	0.0	0.0	1	0	0	0	0	0	0	0	0	0	0	0	0	0	0	0	0
NFL TO	TALS	5	0	1	1	0	0	0	0.0	0.0	1	0	0	0	0	0	0	0	0	0	0	0	0	0	0	0	0

#### 2023 GAME-BY-GAME REGULAR-SEASON STATISTICS (JAGUARS)

			TACKLES							11	ITERC	EPT	ONS		O. FUMB				ST					MIS	SC			
DATE	OPPONENT	P/S	TK	S	Α	SK	YDS	TFL	YDS	QBH	NO	YDS	LG	TD	PD	FF	FR	TD	YDS	TK	S	Α	FF	FR	S	A	W/L	SCORE
09/10	at Colts	Р	0	0	0	0.0	0.0	0	0	0	0	0	0	0	0	0	0	0	0	0	0	0	0	0	0	0	W	31-21
09/17	Chiefs	Р	0	0	0	0.0	0.0	0	0	0	0	0	0	0	0	0	0	0	0	0	0	0	0	0	0	0	L	9-17
09/24	Texans	Р	0	0	0	0.0	0.0	0	0	0	0	0	0	0	0	0	0	0	0	0	0	0	0	0	0	0	L	17-37
10/01	Falcons	Р	1	1	0	0.0	0.0	0	0	0	0	0	0	0	0	0	0	0	0	0	0	0	0	0	0	0	W	23-7
10/08	at Bills	Р	0	0	0	0.0	0.0	0	0	1	0	0	0	0	0	0	0	0	0	0	0	0	0	0	0	0	W	25-20
10/15	Colts											II NO	NACT	IVE	LIS	Γ			·								W	37-20
10/19	at Saints												NAC	TIVE													W	31-24
10/29	at Steelers											II NO	NACT	IVE	LIS	Γ											W	20-10
11/12	49ers											II NO	NACT	IVE	LIST	Γ											L	3-34
11/19	Titans											II NO	NACT	IVE	LIS	Γ											W	34-14
11/26	at Texans											II NO	NACT	IVE	LIST	Γ											W	24-21
12/04	Bengals											II NO	NACT	IVE	LIS	Γ											L	31-34+
12/10	at Browns											II NO	NACT	IVE	LIST	Γ											L	27-31
2023 TO	TALS	5-0	1	1	0	0.0	0.0	0	0	1	0	0	0	0	0	0	0	0	0	0	0	0	0	0	0	0	8-5	

+ - Overtime





#### JOSH ALLEN 41

**POSITION: OUTSIDE LINEBACKER** HT: 6-5 WT: 255 DOB: 7-13-1997 **COLLEGE: KENTUCKY** HOMETOWN: MONTCLAIR, N.J. ACQ: D1-'19 **EXP: 5th YEAR** 



@JoshAllen41



joshallen\_41



#### **KEY TRANSACTIONS**

• Originally drafted by Jacksonville in the first round (7th overall) in the 2019 draft

#### 2023 (Jaguars)

- 12/10 at CLE: Started at outside linebacker and recorded five solo tackles and two tackles for loss... Saw action on special teams
- 12/10 at CLE: Started at outside linebacker and recorded five solo tackles and two tackles for loss... Saw action on special teams
  12/4 vs. CIN: Started at outside linebacker and posted seven total tackles (three solo), two quarterback hits, 1.5 sacks and one
  interception... He is one of two Jaguars in franchise history to acheive 13.0 or more sacks in a single-season... His 13.5 sacks are currently
  tied for third in the NFL through 13 weeks... Saw action on special teams
  11/26 at HOU: Started at outside linebacker and recorded five total tackles (four solo), four quarterback hits, 2.5 sacks and two tackles for
  loss... Surpassed DL Yannick Ngakoue for second place in franchise history with 39.5 sacks... His 12.0 sacks sets a single-season career
  high... Earned AFC Defensive Player of the Week honors
  11/19 vs. TEN: Started at outside linebacker and posted three total tackles and a 0.5 sack... Saw action on special teams
  11/12 vs. S.F.: Started at outside linebacker and recorded three total tackles (two solo) and one quarterback hit. Saw action on special
- 11/12 vs. S.F.: Started at outside linebacker and recorded three total tackles (two solo) and one quarterback hit... Saw action on special
- 10/29 at PIT: Started at outside linebacker and posted five total tackles (three solo) and 2.0 sacks for a 15-yard loss... His 9.0 sacks are the second-most sacks through Week 8 in franchise history and is currently tied for second in the AFC... Saw action on special teams 10/19 at N.O.: Started at outside linebacker and recorded two total tackles (one solo) with three quarterback hits... Saw action on special
- 10/15 vs. IND: Started at outside linebacker... Posted four total tackles (three solo), two quarterback hits, one forced fumble and 1.0 sack for six yards... Has recorded the second-most sacks through Week 6 in franchise history... Surpassed Joel Smeenge for third-most career sacks in franchise history with 34.5 sacks
- 10/8 at BUF: Started at outside linebacker... Recorded one solo tackle and saw action on special teams 10/1 vs. ATL: Started at outside linebacker... Recorded 3.0 sacks for the second time this season... Posted one forced fumble... Set the record for most sacks by a Jaguars player in the first four games of a season in franchise history 9/24 vs. HOU: Started at outside linebacker... Recorded two tackles and three quarterback hits 9/17 vs. K.C.: Started at outside linebacker... Posted one tackle and one quarterback hit... Briefly left the game with a shoulder injury

- 9/10 at IND: Posted 3.0 sacks recording the second most single-game sacks by a Jaguars player in Week 1... Set a single-game cáreér high in sacks with 3.0... Recorded 10 total tackles (eight solo)

#### 2022 (Jaguars)

- Voted a team captain for the 2022 season
   Started all 17 regular season games and both postseason games... In the regular season he posted 58 tackles (36 solo), 11 tackles for loss, 7.0 sacks, four forced fumbles, two fumble recoveries, one leading to a 38-yard return for a touchdown... In the postseason, he started both games and posted 11 tackles (four solo), 1.0 sack, and one tackle for loss
- 1/7 vs. TEN: Started at outside linebacker and posted six tackles (four solo), including one tackle for loss, 1.0 sack, two QB hits, one forced fumble, and one fumble recovery that was returned 38 yards for his first career touchdown... His 38-yard touchdown return was the Jaguars longest fumble recovery for a touchdown since LB Telvin Smith returned a fumble for a 50-yard touchdown against the Steelers in the Divisional Round on 1/14/2018
- 9/25 at LAC: Recorded a career-high eight QB pressures in the game, according to NextGen Stats, bringing his season total to 15
- 9/18 vs. IND: Recorded 2.0 sacks, marking his second consecutive home game with at least 2.0 sacks... Allen forced a fumble for the second consecutive week, joining DE Yannick Ngakoue and DE Andre Branch as the only players to record two forced fumbles through the first two weeks of a season

#### 2021 (Jaguars)

- Voted a team captain for the 2021 season
- 1/9 vs. IND: Sacked QB Carson Wentz twice in the first half, marking the fourth multi-sack game of his career... Finished the game with four total tackles (three solo), including 2.0 sacks
- 11/7 vs. BUF: Finished the game with a career-high eight tackles, including two tackles for loss and 1.0 sack... Allen also recorded the first INT of his career, becoming the second defensive lineman in franchise history to post at least 1.0 sack, one INT and one fumble recovery in a single game (DE Tony Brackens)... Allen is the only player in the NFL over the last three seasons (2019-21) to accomplish the feat... Allen
- sacked Bills QB Josh Allen, marking the first time a player sacked a QB with the same first and last name in NFL history

   9/12 at HOU: Started at outside linebacker and recorded five total tackles, including 1.0 sack, and two QB hits... With his sack, Allen joined DE Yannick Ngakoue and DE Tony Brackens as the only players in franchise history to tally at least 14.0 sacks in their first 25 career games

#### 2020 (Jaguars)

- Saw action in eight games, making seven starts
  Tallied 13 tackles (seven solo), 2.5 sacks, two tackles for loss and one pass defensed
  Named team captain as voted on by his teammates
  Placed on injured reserve on Nov. 24 with a knee injury
  9/24 vs. MIA: Started at defensive end and tallied two solo tackles, including his first sack of the season
- 11/8 vs. HOU: Started at defensive end and made four tackles, including a half-sack

#### 2019 (Jaguars)



Appeared in all 16 games, making four starts, during his rookie campaign

Became the seventh player in franchise history to compile double-digit sacks in a season Amassed 44 tackles (31 solo), 11 tackles for loss, 10.5 sacks and two forced fumbles Finished the year second on the team with 11 tackles for loss... His 10.5 sacks recorded in 2019 led all NFL rookies and were the most by a rookie in franchise history

- One of five NFL players over the last 10 seasons to post at least 10.0 sacks and multiple forced fumbles in their rookie seasons
  Became the first rookie in Jaguars history to make the Pro Bowl
  10/13 vs. N.O.: Notched two tackles and 1.0 sack, becoming the third player in franchise history to post at least 4.0 sacks through six career games, joining DE Yannick Ngakoue and former DT John Henderson
  10/27 vs. NYJ: Saw action at DE, amassing 2.0 sacks, one tackle for loss and a forced fumble... Became the first Jaguars rookie since DE Yannick Ngakoue in 2016 to post at least 1.0 sack in four straight games
  12/15 at OAK: Saw action at DE and tallied three tackles (two solo), including 1.0 sack, his 10th of the season

Did not miss a game during his four-year career with the Wildcats, playing in all 51 games with 35 starts
Career totals include 220 tackles, 31.5 sacks, 11 forced fumbles, eight passes defensed and two fumble recoveries
Named SEC Defensive Player of the Year, earned consensus First Team All American honors and was honored with the Bronco Nagurski Award, presented to the nation's top defensive player, as a senior in 2018
Allen's 17.0 sacks in 2018 were the most by an SEC player in a single season since the NCAA started official sack records in 2000, finishing the season ranked second nationally in sacks (17.0), fourth in forced fumbles (five) and sixth in tackles for loss (21.5)

He and his wife, Kaitlyn, have two sons, Wesley and Julian, and one daughter, Vanessa
 Son of Kim Allen and Robert Allen

Josh's sister, Myisha Hines-Allen, played collegiate basketball at Louisville and is currently a forward for the Washington Mystics, the 2019 WNBA champions

Uncle, Gregory Hines, played college basketball at Hampton and went on to a 12-year pro career

- Majored in communications
  Attended the 2023 UK Player Tour with WR Jamal Agnew, LB Devin Lloyd, and six other players from different teams around the league
- In June of 2022, traveled to England to participate in An Evening With Jáguars Stars as a player panelist with Jaguars' fans in London and

				ال	18H <i>l</i>		N'S N	FL REC	GULAR	SEASO	N DEF	ENSI	VE ST	ATIS	TICS												
							TA	CKLE	S			11	NTERC	EPT	IONS	3		0. F	UME	3			ST			MIS	SC
DATE	TEAM	GP	GS	TK	S	Α	TFL	YDS	SK	YDS	QBH	ОИ	YDS	G	TD	PD	FF	FR	TD	YDS	TK	S	Α	FF	FR	S	Α
2019	Jaguars	16	4	44	31	13	11	77	10.5	74.0	23	0	0	0	0	0	2	0	0	0	0	0	0	0	0	0	0
2020	Jaguars	8	7	13	7	6	2	9	2.5	7.0	11	0	0	0	0	1	0	0	0	0	0	0	0	0	0	0	0
2021	Jaguars	16	15	71	46	25	12	81	7.5	70.0	14	1	11	11	0	4	1	1	0	0	0	0	0	0	0	0	0
2022	Jaguars	17	17	58	36	22	11	46	7.0	45.0	22	0	0	0	0	2	4	2	1	38	0	0	0	0	0	0	0
2023	Jaguars	13	13	50	33	17	13	82	13.5	99.5	24	1	8	8	0	1	2	0	0	0	0	0	0	0	0	0	0
NFL TO	TALS	70	56	236	153	83	49	295	41.0	295.5	94	2	19	11	0	8	9	3	1	38	0	0	0	0	0	0	0

					ال	Ы	ALLE	N'S N	L PO	STSEA	SON D	EFEN	SIVE	TATE	Sili	S											
							T	ACKLE	S				NTERO	EPT	ONS	;		0. F	UME	3			ST			MI:	SC
DATE	TEAM	GP	GS	ΤK	S	Α	TFL	YDS	SK	YDS	QBH	NO	YDS	LG	TD	PD	FF	FR	TD	YDS	TK	S	Α	FF	FR	S	Α
2022	Jaguars	2	2	11	4	7	1	6	1.0	6.0	4	0	0	0	0	0	0	0	0	0	0	0	0	0	0	0	0
NFL TO	TALS	2	2	11	4	7	1	6	1.0	6.0	4	0	0	0	0	0	0	0	0	0	0	0	0	0	0	0	0

### SINGLE-GAME HIGHS: DEFENSIVE

Total Tackles	10 at Indianapolis Colts, Sep 10, 2023 10 vs. San Francisco 49ers, Nov 21, 2021	Fumble Recoveries	1 vs. Tennessee Titans, Jan 07, 2023 1 at Tennessee Titans, Dec 11, 2022
Solo Tackles	8 vs. Buffalo Bills, Nov 07, 2021		1 more at 1.
	7 at Indianapolis Colts, Sep 10, 2023	Tackles For Loss	4 at Seattle Seahawks, Oct 31, 2021
Sacks	3.0 vs. Atlanta Falcons, Oct 01, 2023		3 at Indianapolis Colts, Sep 10, 2023
	3.0 at Indianapolis Colts, Sep 10, 2023	Interceptions	1 vs. Cincinnati Bengals, Dec 04, 2023
Passes Defensed	1 vs. Cincinnati Bengals, Dec 04, 2023		1 vs. Buffalo Bills, Nov 07, 2021
	1 at Detroit Lions, Dec 04, 2022	Interception Return Yards	11 vs. Buffalo Bills, Nov 07, 2021
	6 more at 1.		8 vs. Cincinnati Bengals, Dec 04, 2023
Forced Fumbles	1 vs. Indianapolis Colts, Oct 15, 2023	Longest Opp Fumble Return	1 at Tennessee Titans, Dec 11, 2022

1 vs. Atlanta Falcons, Oct 01, 2023

...7 more at 1.

# SINGLE-GAME HIGHS - POSTSEASON: DEFENSIVE

Total Tackles 8 vs. Los Angeles Chargers, Jan 14, 2023 Sacks 1.0 vs. Los Angeles Chargers, Jan 14, 2023 3 at Kansas City Chiefs, Jan 21, 2023 Tackles For Loss 1 vs. Los Angeles Chargers, Jan 14, 2023 3 vs. Los Angeles Chargers, Jan 14, 2023 Solo Tackles

						TA	CKLES				IN	TERC	PΤ	ONS	;		0. F	UME	3		9	T			MIS	С		
DATE	OPPONENT	P/S	TK	S	Α	SK	YDS	TFL	YDS	QBH	NO	YDS	LG	TD	PD	FF	FR	TD	YDS	ΤK	S.	A F	FF	R	S	Α	W/L	SCORE
09/10	at Colts	S	10	7	3	3.0	3.0	3	6	2	0	0	0	0	0	0	0	0	0	0	0	0	0	0	0	0	W	31-21
09/17	Chiefs	S	1	1	0	0.0	0.0	0	0	1	0	0	0	0	0	0	0	0	0	0	0	0	0	0	0	0	L	9-17
09/24	Texans	S	2	0	2	0.0	0.0	0	0	3	0	0	0	0	0	0	0	0	0	0	0	0	0	0	0	0	L	17-37
10/01	Falcons	S	3	3	0	3.0	31.0	2	22	3	0	0	0	0	0	1	0	0	0	0	0	0	0	0	0	0	W	23-7
10/08	at Bills	S	1	1	0	0.0	0.0	0	0	0	0	0	0	0	0	0	0	0	0	0	0	0	0	0	0	0	W	25-20
10/15	Colts	S	4	3	1	1.0	6.0	1	4	2	0	0	0	0	0	1	0	0	0	0	0	0	0	0	0	0	W	37-20
10/19	at Saints	S	2	1	1	0.0	0.0	0	0	3	0	0	0	0	0	0	0	0	0	0	0	0	0	0	0	0	W	31-24
10/29	at Steelers	S	5	3	2	2.0	15.0	2	15	2	0	0	0	0	0	0	0	0	0	0	0	0	0	0	0	0	W	20-10
11/12	49ers	S	3	2	1	0.0	0.0	0	0	1	0	0	0	0	0	0	0	0	0	0	0	0	0	0	0	0	L	3-34
11/19	Titans	S	2	0	2	0.5	3.5	0	0	1	0	0	0	0	0	0	0	0	0	0	0	0	0	0	0	0	W	34-14
11/26	at Texans	S	5	4	1	2.5	31.5	2	27	4	0	0	0	0	0	0	0	0	0	0	0	0	0	0	0	0	W	24-21
12/04	Bengals	S	7	3	4	1.5	9.5	1	7	2	1	8	8	0	1	0	0	0	0	0	0	0	0	0	0	0	L	31-34+
12/10	at Browns	S	5	5	0	0.0	0.0	2	1	0	0	0	0	0	0	0	0	0	0	0	0	0	0	0	0	0	L	27-31
2023 TO	TALS	13-13	50	33	17	13.5	99.5	13	82	24	1	8	8	0	1	2	0	0	0	0	0	0	0	0	0	0	8-5	

<sup>+ -</sup> Overtime

# 2022 GAME-BY-GAME REGULAR-SEASON STATISTICS (JAGUARS)

				TΑ	CKLES	5			IN	ITERCI	EPT	IONS			0. Fl	JMB			S	T		М	SC				
DATE	OPPONENT	P/S	TK	S	Α	SK	YDS	TFL	YDS	QBH	NO	YDS	LG	TD	PD	FF	FR	TD	YDS	TK	S	\ FI	FR	S	A	W/L	SCORE
09/11	at Commanders	S	4	3	1	0.0	0.0	2	10	1	0	0	0	0	0	1	0	0	0	0	0	) (	0	0	0	L	22-28
09/18	Colts	S	3	2	1	2.0	11.0	1	9	2	0	0	0	0	0	1	0	0	0	0	0	) (	) 0	0	0	W	24-0
09/25	at Chargers	S	1	0	1	0.0	0.0	0	0	4	0	0	0	0	1	0	0	0	0	0	0	) (	0	0	0	W	38-10
10/02	at Eagles	S	7	3	4	1.0	10.0	1	10	2	0	0	0	0	0	0	0	0	0	0	0	) (	0	0	0	L	21-29
10/09	Texans	S	1	1	0	0.0	0.0	1	0	0	0	0	0	0	0	0	0	0	0	0	0	) (	0	0	0	L	6-13
10/16	at Colts	S	1	1	0	0.0	0.0	0	0	1	0	0	0	0	0	0	0	0	0	0	0	) (	0	0	0	L	27-34
10/23	Giants	S	2	1	1	0.0	0.0	0	0	1	0	0	0	0	0	0	0	0	0	0	0	) (	0	0	0	L	17-23
10/30	Broncos	S	2	2	0	0.0	0.0	0	0	1	0	0	0	0	0	0	0	0	0	0	0	) (	0	0	0	L	17-21
11/06	Raiders	S	3	1	2	0.0	0.0	0	0	0	0	0	0	0	0	0	0	0	0	0	0	) (	0	0	0	W	27-20
11/13	at Chiefs	S	7	4	3	0.0	0.0	0	0	1	0	0	0	0	0	0	0	0	0	0	0	) (	0	0	0	L	17-27
11/27	Ravens	S	5	2	3	0.0	0.0	1	4	0	0	0	0	0	0	0	0	0	0	0	0	) (	0	0	0	W	28-27
12/04	at Lions	S	2	2	0	0.0	0.0	0	0	0	0	0	0	0	1	0	0	0	0	0	0	) (	0	0	0	L	14-40
12/11	at Titans	S	3	3	0	1.0	8.0	1	8	2	0	0	0	0	0	0	1	0	1	0	0	) (	0	0	0	W	36-22
12/18	Cowboys	S	3	2	1	1.0	2.0	2	4	2	0	0	0	0	0	0	0	0	0	0	0	) (	0	0	0	W	40-34+
12/22	at Jets	S	2	2	0	0.0	0.0	1	0	0	0	0	0	0	0	0	0	0	0	0	0	) (	0	0	0	W	19-3
01/01	at Texans	S	6	3	3	1.0	9.0	0	0	3	0	0	0	0	0	1	0	0	0	0	0	) (	0	0	0	W	31-3
01/07	Titans	S	6	4	2	1.0	5.0	1	1	2	0	0	0	0	0	1	1	1	37	0	0	) (	0	0	0	W	20-16
2022 TO	TALS	17-17	58	36	22	7.0	45.0	11	46	22	0	0	0	0	2	4	2	1	38	0	0	) (	0	0	0	9-8	

<sup>+ -</sup> Overtime

						I	ACKL	ES			I۱	ITERC	EPT	ONS			0. F	UMB	}			ST			MIS	C		
DATE	OPPONENT	P/S	TK	S	Α	SK	YDS	TFL	YDS	QBH	ИО	YDS	LG	TD	PD	FF	FR	TD	YDS	TK	S	Α	FF I	FR	S	Α	W/L	SCORE
01/14	Chargers	S	8	3	5	1.0	6.0	1	6	4	0	0	0	0	0	0	0	0	0	0	0	0	0	0	0	0	W	31-30
01/21	at Chiefs	S	3	1	2	0.0	0.0	0	0	0	0	0	0	0	0	0	0	0	0	0	0	0	0	0	0	0	L	20-27
2022 TO	TALS	2-2	11	4	7	1.0	6.0	1	6	4	0	0	0	0	0	0	0	0	0	0	0	0	0	0	0	0	1-1	



# C.J. BEATHARD 3

**POSITION: QUARTERBACK** HT: 6-2 WT: 215 DOB: 11-16-1993 **COLLEGE: IOWA** HOMETOWN: FRANKLIN, TENN. ACQ: UFA (S.F.)-'21



@cjbeathard



@ceejaybeat\_hard



Originally drafted by San Francisco in the third round (107th overall) in the 2017 Draft

EXP: 7th YEAR

Signed by Jacksonville as an unrestricted free agent on 3/24/21

#### PRO

#### 2023 (Jaguars)

- 12/10 at CLE: Did not play against the Browns
   12/4 vs. CIN: Replaced Trevor Lawrence at quarterback in the fourth quarter... Completed nine passes on 10 attempts for 63 yards...
   Rushed for seven yards on one attempt
- 11/26 at HOU: Did not play against the Texans 11/19 vs. TEN: Saw action at quarterback
- 11/12 vs. S.F.: Recorded one completion for five yards 10/29 at PIT: Did not play against the Steelers

- 10/19 at N.O.: Did not play against the Saints 10/15 vs. IND: Replaced Trevor Lawrence at quarterback in the fourth quarter

- 10/8 at BUF: Did not play against the Bills
  10/1 vs. ATL: Did not play against the Falcons
  9/24 vs. HOU: Recorded two completions for nine yards
  9/17 vs. K.C.: Did not play against the Chiefs
  9/10 at IND: Did not play in season opener

### 2022 (Jaguars)

- Saw action in four games in 2022
- 1/1 at HOU: Replaced QB Trevor Lawrence in the third quarter and completed five of eight passes for 29 yards

#### 2021 (Jaguars)

- Appeared in two games in 2021
  11/7 vs. BUF: Replaced QB Trevor Lawrence in the second quarter after Lawrence briefly left the game with an ankle injury... Finished the game 2-of-2 for 33 yards

#### 2020 (49ers)

Appeared in six games (two starts) and completed 66 of 104 attempts for 787 yards and six TDs.

#### 2019 (49ers)

· Did not play

#### 2018 (49ers)

- Played in six games (five starts) and completed 102 of 169 attempts for 1,252 yards and eight TDs
   9/30 at LAC: Completed 23 of 37 attempts for 298 yards and tied his career high with two TDs

#### 2017 (49ers)

- Played in seven games (five starts) and completed 123 of 224 attempts for 1,430 yards and four TDs. Set the single-season franchise record for attempts (224), completions (123) and passing yards (1,430) by a rookie quarterback
   Added 26 carries for 136 yards and three TDs rushing
- His three rushing TDs set the single-season franchise record for rushing TDs by a rookie quaterback

- In four seasons with lowa, played in 41 games (28 starts) and completed 454 of 782 attempts for 5,562 yards, 40 TDs and 19 INTs
   Finished his collegiate career ranked sixth in school history in career TD passes (40), seventh in completions (454) and attempts (782) and eighth in passing yards (5,562)

- In 2016, was named a captain and earned Academic All-Big Ten and honorable mention All-Big Ten honors
   As a junior, was named the team's Most Valuable Player (offense) and was named a captain
   Also earned Second-Team All-Big Ten honors, the "Extra Heartbeat" Award (offense) and Players' Choice Award (offense)

#### PERSONAL

- Attended Battle Ground Academy (Franklin, Tenn.) and led the state of Tennessee in passing yards, completions and TDs as a junior and
- Earned first-team all-state honors and was runner-up for "Mr. Football Award" in Tennessee as a senior
- Four-year letterman in both football and baseball
- Born Casey Jarrett Beathard
- Majored in leisure studies (recreation and sport business) at lowa
- Has one daughter named Lyla
- His dad Casey Beathard is a countrymusic songwriter and his brother Tucker is country music singer
- His grandfather Bobby Beathard was inducted into the Pro Football Hall of Fame in 2018 for his role as the GM of the Commanders and



				C.J. BEA1	THARD'S NF	L REGULAR	SEASON PA	ASSING STA	TISTICS					
DATE	TEAM	GP	GS	ATT.	CMP.	PCT.	YDS	AVG.	TD	INT.	LG	SK	LST	RATE
2017	49ers	7	5	224	123	54.9	1,430	6.4	4	6	83t	19	141	69.2
2018	49ers	6	5	169	102	60.4	1,252	7.4	8	7	82t	18	156	81.8
2019	49ers	0	0	0	0	0.0	0	0.0	0	0	0	0	0	0.0
2020	49ers	6	2	104	66	63.5	787	7.6	6	0	49t	9	71	105.7
2021	Jaguars	2	0	2	2	100.0	33	16.5	0	0	28	0	0	118.8
2022	Jaguars	4	0	11	7	63.6	35	3.2	0	1	11	1	5	30.5
2023	Jaguars	5	0	14	12	85.7	77	5.5	0	0	19	2	2	89.6
TOTALS	S	30	12	524	312	59.5	3,614	6.9	18	14	83T	49	375	80.8

				C.J. B	EATHARD'S	NFL POSTS	EASON PAS	SSING STAT	ISTICS					
DATE	TEAM	GP	GS	ATT.	CMP.	PCT.	YDS	AVG.	TD	INT.	LG	SK	LST	RATE
2019	49ers	0	0	0	0	0.0	0	0.0	0	0	0	0	0	0.0
2022	Jaguars	0	0	0	0	0.0	0	0.0	0	0	0	0	0	0.0
TOTALS	S	0	0	0	0	0.0	0	0.0	0	0	0	0	0	0.0

		C.J. BEATH	ARD'S N	FL REGULAR SEASON RUSHING S	TATISTICS	
DATE	TEAM	NO.	YDS.	AVG.	LG	TD
2017	49ers	26	136	5.2	16	3
2018	49ers	19	69	3.6	13	1
2019	49ers	0	0	0.0	0	0
2020	49ers	6	28	4.7	17	0
2021	Jaguars	1	2	2.0	2	0
2022	Jaguars	4	-4	-1.0	0	0
2023	Jaguars	4	5	1.3	7	0
TOTALS		60	236	3.9	17	4

		C.J. BEA	THARD'S	NFL POSTSEASON RUSHING STAT	ISTICS	
DATE	TEAM	NO.	YDS.	AVG.	LG	TD
2019	49ers	0	0	0.0	0	0
2022	Jaguars	0	0	0.0	0	0
TOTALS		0	0	0.0	0	0

			C.,	J. B <mark>eat</mark>	HARD'S	NFL REG	ULAR SE	ASON P	ASSIN	G/RUSI	HING S	TATIS	TICS						
								PASS	NG							RU:	SHING		
DATE	TEAM	GP	GS	ATT.	CMP.	PCT.	YDS	AVG.	TD	INT.	LG	SK	LST	RATE	NO.	YDS.	AVG.	LG	TD
2017	49ers	7	5	224	123	54.9	1,430	6.4	4	6	83t	19	141	69.2	26	136	5.2	16	3
2018	49ers	6	5	169	102	60.4	1,252	7.4	8	7	82t	18	156	81.8	19	69	3.6	13	1
2019	49ers	0	0	0	0	0.0	0	0.0	0	0	0	0	0	0.0	0	0	0.0	0	0
2020	49ers	6	2	104	66	63.5	787	7.6	6	0	49t	9	71	105.7	6	28	4.7	17	0
2021	Jaguars	2	0	2	2	100.0	33	16.5	0	0	28	0	0	118.8	1	2	2.0	2	0
2022	Jaguars	4	0	11	7	63.6	35	3.2	0	1	11	1	5	30.5	4	-4	-1.0	0	0
2023	Jaguars	5	0	14	12	85.7	77	5.5	0	0	19	2	2	89.6	4	5	1.3	7	0
TOTALS	5	30	12	524	312	59.5	3,614	6.9	18	14	83T	49	375	80.8	60	236	3.9	17	4

				C.J. BE <i>l</i>	\THARD'	S NFL PI	OSTSEA	SON PAS	SSING	/RUSHI	NG S1	ATIST	ICS						
								PASS	ING							RU:	SHING		
DATE	TEAM	GP	GS	ATT.	CMP.	PCT.	YDS	AVG.	TD	INT.	LG	SK	LST	RATE	NO.	YDS.	AVG.	LG	TD
2019	49ers	0	0	0	0	0.0	0	0.0	0	0	0	0	0	0.0	0	0	0.0	0	0
2022	Jaguars	0	0	0	0	0.0	0	0.0	0	0	0	0	0	0.0	0	0	0.0	0	0
TOTALS	5	0	0	0	0	0.0	0	0.0	0	0	0	0	0	0.0	0	0	0.0	0	0

### **SINGLE-GAME HIGHS: QUARTERBACK**

Pass Attempts 54 vs. Arizona Cardinals, Oct 07, 2018 Passer Rating 153.3 at Dallas Cowboys, Dec 20, 2020 51 vs. Arizona Cardinals, Nov 05, 2017 125.4 at Arizona Cardinals, Dec 26, 2020 **Pass Completions** 34 vs. Arizona Cardinals, Oct 07, 2018 **Rush Attempts** 7 at Los Angeles Chargers, Sep 30, 2018 6 vs. Seattle Seahawks, Nov 26, 2017 25 vs. Seattle Seahawks, Jan 03, 2021 Yards Passing 349 vs. Arizona Cardinals, Oct 07, 2018 ...1 more at 6. 298 at Los Angeles Chargers, Sep 30, 2018 40 at Philadelphia Eagles, Oct 29, 2017 Rushing Yards **TD Passes** 3 at Arizona Cardinals, Dec 26, 2020 30 vs. Dallas Cowboys, Oct 22, 2017 2 at Green Bay Packers, Oct 15, 2018 **Rushing Average** 2.7 at Los Angeles Chargers, Sep 30, 2018 **Longest Runs** 17 at Arizona Cardinals, Dec 26, 2020 ...3 more at 2. 83t vs. New York Giants, Nov 12, 2017 Long Passes 16 vs. Dallas Cowboys, Oct 22, 2017 **Rushing TDs** 82t at Los Angeles Chargers, Sep 30, 2018 1 vs. Arizona Cardinals, Oct 07, 2018 Completion Percentage 76.0 vs. New York Giants, Nov 12, 2017 1 vs. New York Giants, Nov 12, 2017 73.7 vs. Philadelphia Eagles, Oct 04, 2020 ...2 more at 1.

### **300-YARD PASSING GAMES (1): REGULAR SEASON**

DATE	TEAM	NO.	YDS.	AVG.	LG	TD
10/07/18	CARDINALS	34	349	10.3	45	2

#### 2023 GAME-BY-GAME REGULAR-SEASON STATISTICS (JAGUARS)

							PA	SSING							RUSHII	١G			
DATE	OPPONENT	P/S	ATT	СМР	YDS	PCT	Y/A	Y/C	TD	INT	LG	SK/YD	RATE	ATT	YDS	LG	TD	W/L	SCORE
09/10	at Colts							DID NO	T PLA	Y (NOI	J-INJU	JRY)						W	31-21
09/17	Chiefs							DID NO	T PLA	Y (NOI	JLNI-N	JRY)						L	9-17
09/24	Texans	Р	2	2	9	100.0	4.5	4.5	0	0	6	0/0	85.4	0	0	0	0	L	17-37
10/01	Falcons							DID NO	T PLA	Y (NOI	J-INJU	JRY)						W	23-7
10/08	at Bills							DID NO	T PLA	Y (NOI	JLNI-N	JRY)						W	25-20
10/15	Colts	Р	0	0	0	0.0	0.0	0.0	0	0	0	0/0	0.0	3	-2	0	0	W	37-20
10/19	at Saints							DID NO	T PLA	Y (NOI	JLNI-N	JRY)						W	31-24
10/29	at Steelers							DID NO	T PLA	Y (NOI	J-INJU	JRY)						W	20-10
11/12	49ers	Р	2	1	5	50.0	2.5	5.0	0	0	5	0/0	56.2	0	0	0	0	L	3-34
11/19	Titans	Р	0	0	0	0.0	0.0	0.0	0	0	0	0/0	0.0	0	0	0	0	W	34-14
11/26	at Texans							DID NO	T PLA	Y (NOI	JLNI-N	JRY)						W	24-21
12/04	Bengals	Р	10	9	63	90.0	6.3	7.0	0	0	19	2/2	92.9	1	7	7	0	L	31-34+
12/10	at Browns							DID NO	T PLA	Y (NOI	J-INJU	JRY)						L	27-31
2023 TO	TALS	5-0	14	12	77	85.7	5.5	6.4	0	0	19	2/2	89.6	4	5	7	0	8-5	

<sup>+ -</sup> Overtime

### 2022 GAME-BY-GAME REGULAR-SEASON STATISTICS (JAGUARS)

							P/	ASSING							RUSHII	١G			
DATE	OPPONENT	P/S	ATT	CMP	YDS	PCT	Y/A	Y/C	TD	INT	LG	SK/YD	RATE	ATT	YDS	LG	TD	W/L	SCORE
09/11	at							DID NO	T PLA	Y (NC	UNI-N	JRY)						L	22-28
	Commanders																		
09/18	Colts							DID NO	T PLA	AY (NC	ועמו-מ(	JRY)						W	24-0
09/25	at Chargers	Р	0	0	0	0.0	0.0	0.0	0	0	0	0/0	0.0	1	-1	-1	0	W	38-10
10/02	at Eagles							DID NO	T PLA	AY (NC	ILNI-N	JRY)						L	21-29
10/09	Texans							DID NO	T PLA	AY (NC	ILNI-N	JRY)						L	6-13
10/16	at Colts							DID NO	T PLA	Y (NC	LNI-N	JRY)						L	27-34
10/23	Giants							DID NO	T PLA	Y (NC	LNI-N	JRY)						L	17-23
10/30	Broncos							DID NO	T PLA	Y (NC	LNI-N	JRY)						L	17-21
11/06	Raiders							DID NO	T PLA	Y (NC	LNI-NO	JRY)						W	27-20
11/13	at Chiefs							DID NO	T PLA	Y (NC	LNI-NO	JRY)						L	17-27
11/27	Ravens							DID NO	T PLA	Y (NC	LNI-NO	JRY)						W	28-27
12/04	at Lions	Р	3	2	6	66.7	2.0	3.0	0	0	3	0/0	70.1	0	0	0	0	L	14-40
12/11	at Titans							DID NO	T PLA	Y (NC	LNI-N	JRY)						W	36-22
12/18	Cowboys							DID NO	T PLA	Y (NC	N-INJ	JRY)						W	40-34+
12/22	at Jets	Р	0	0	0	0.0	0.0	0.0	0	0	0	0/0	0.0	3	-3	-1	0	W	19-3
01/01	at Texans	Р	8	5	29	62.5	3.6	5.8	0	1	11	1/5	29.7	0	0	0	0	W	31-3
01/07	Titans							DID NO	T PLA	Y (NC	N-INJ	JRY)						W	20-16
2022 TO	OTALS	4-0	11	7	35	63.6	3.2	5.0	0	1	11	1/5	30.5	4	-4	-1	0	9-8	

<sup>+ -</sup> Overtime

							P/	ASSING							RUSHII	1G			
DATE	OPPONENT	P/S	ATT	CMP	YDS	PCT	Y/A	Y/C	TD	INT	LG	SK/YD	RATE	ATT	YDS	LG	TD	W/L	SCORE
01/14	Chargers							DID NO	OT PLA	AY (NO	N-INJ	URY)						W	31-30
01/21	at Chiefs							DID NO	OT PLA	AY (NO	N-INJ	URY)						L	20-27
2022 TO	TALS	0-0	0	0	0	0.0	0.0	0.0	0	0	0	0/0	0.0	0	0	0	0	1-1	





# TANK BIGSBY 4

**POSITION: RUNNING BACK** HT: 5-11 | WT: 215 | DOB: 8-30-2002 **COLLEGE: AUBURN** HOMETOWN: LAGRANGE, GA.

ACQ: D3-'23 EXP: R



tank\_bigsby



tank\_bigsby



• Originally drafted by Jacksonville in the third round (88th overall) of the 2023 Draft

#### 2023 (Jaguars)

- 12/10 at CLE: Saw action at running back and on special teams
- 12/4 vs. CIN: Saw action at running back and on special teams
- 11/26 at HOU: Rushed for six yards on one attempt... Saw action on special teams 11/19 vs. TEN: Rushed for 21 yards on nine attempts... Saw action on special teams
- 11/12 vs. S.F.: Rushed for five yards on three attempts... Saw action on special teams
- 10/29 at PIT: Rushed for nine yards on three attempts
- 10/19 at N.O.: Saw action at running back
- 10/15 vs. IND: Saw action at running back... Recorded one reception for six yards

- 10/18 vs. IND: Saw action at running back... recorded one reception for six yards
  10/8 at BUF: Rushed for eight yards on three attempts
  10/1 vs. ATL: Rushed for 10 yards on three attempts
  9/24 vs. HOU: Rushed for 10 yards on two attempts including a one-yard rushing touchdown
  9/17 vs. KC.: Saw action at running back
- 9/10 at IND: Recorded 13 yards and a touchdown on seven attempts in NFL debut

#### COLLEGE

- Recorded 2,903 rushing yards, 25 touchdowns, and 13 career 100-yard games while at Auburn
   Rushed for a career-high 192 yards on 12/12/20 at Mississippi State
   Recorded a career-high 268 all-purpose yards on 10/10/20 at Arkansas

- Was the 2020 SEC Freshman of the Year

- Given name is Cartavious
- His mother gave him the nickname Tank when he was seven years old
- Was one of 45 drafted players to attend the NFL Players Association Rookie Premiere
- Favorite movie is Friday

			TAN	K BIGSBY'S	NFL REGULA	IR SEASON R	RUSHING/R	ECEIVIN	STATISTICS				
					RU	SHING				REC	EIVING		
DATE	TEAM	GP	GS	NO.	YDS.	AVG.	LG	TD	NO.	YDS.	AVG.	LG	TD
2023	Jaguars	13	0	36	86	2.4	9	2	1	6	6.0	6	0
NFL TO	TALS	13	0	36	86	2.4	9	2	1	6	6.0	6	0

			TANK	BIGSBY'S NF	L REGULAR	SEASON R	ETURN STAT	ISTICS							
	KICKOFF RETURNS  PUNT RETURNS  PUNT RETURNS  PUNT RETURNS														
DATE	TEAM	RET.	YDS.	AVG.	LG	TD	NO.	FC	YDS.	AVG.	LG	TD			
2023	Jaguars	0	0	0.0	0	0	0	0	0	0.0	0	0			
NFL TO	TALS	0	0	0.0	0	0	0	0	0	0.0	0	0			

## SINGLE-GAME HIGHS: RUSHING/RECEIVING

**Rushing TDs** Rush Attempts 9 vs. Tennessee Titans, Nov 19, 2023 1 vs. Houston Texans, Sep 24, 2023 7 at Indianapolis Colts, Sep 10, 2023 1 at Indianapolis Colts, Sep 10, 2023 Rushing Yards 21 vs. Tennessee Titans, Nov 19, 2023 **Longest Receptions** 6 vs. Indianapolis Colts, Oct 15, 2023 13 at Indianapolis Colts, Sep 10, 2023 All-Purpose Yards 21 vs. Tennessee Titans, Nov 19, 2023 **Rushing Average** 2.3 vs. Tennessee Titans, Nov 19, 2023 13 at Indianapolis Colts, Sep 10, 2023 **Most TDs** 1.9 at Indianapolis Colts, Sep 10, 2023 1 vs. Houston Texans, Sep 24, 2023 **Longest Runs** 9 at Pittsburgh Steelers, Oct 29, 2023 1 at Indianapolis Colts, Sep 10, 2023



9 vs. Houston Texans, Sep 24, 2023

				RUS	SHING				REC	EIVING			
DATE	OPPONENT	P/S	NO.	YDS.	AVG.	LG	TD	NO.	YDS.	AVG.	LG	TD W/L	SCORE
09/10	at Colts	Р	7	13	1.9	4	1	0	0	0.0	0	0 W	31-21
09/17	Chiefs	Р	0	0	0.0	0	0	0	0	0.0	0	0 L	9-17
09/24	Texans	Р	2	10	5.0	9	1	0	0	0.0	0	0 L	17-37
10/01	Falcons	Р	3	10	3.3	6	0	0	0	0.0	0	0 W	23-7
10/08	at Bills	Р	3	8	2.7	7	0	0	0	0.0	0	0 W	25-20
10/15	Colts	Р	3	2	0.7	3	0	1	6	6.0	6	0 W	37-20
10/19	at Saints	Р	2	2	1.0	2	0	0	0	0.0	0	0 W	31-24
10/29	at Steelers	Р	3	9	3.0	9	0	0	0	0.0	0	0 W	20-10
11/12	49ers	P	3	5	1.7	3	0	0	0	0.0	0	0 L	3-34
11/19	Titans	Р	9	21	2.3	6	0	0	0	0.0	0	0 W	34-14
11/26	at Texans	P	1	6	6.0	6	0	0	0	0.0	0	0 W	24-21
12/04	Bengals	Р	0	0	0.0	0	0	0	0	0.0	0	0 L	31-34+
12/10	at Browns	Р	0	0	0.0	0	0	0	0	0.0	0	0 L	27-31
2023 TO	TALS	13-0	36	86	2.4	9	2	1	6	6.0	6	0 8-5	

<sup>+ -</sup> Overtime



# ANGELO BLACKSON 90

**POSITION: DEFENSIVE TACKLE** HT: 6-4 WT: 319 DOB: 11-14-1992 **COLLEGE: AUBURN** HOMETOWN: BEAR, DEL.

ACQ: FA-'23 EXP: 6th YEAR



### **KEY TRANSACTIONS**

- Originally drafted by Tennessee in the fourth round (100th overall) of the 2015 Draft Walved by Tennessee on 9/2/17
- Signed with New England's practice squad on 9/4/17 Signed with Houston on 11/4/17
- Re-signed by Houston on 3/15/18
- Signed a contract extension with Houston on 3/11/19
- Signed with Arizona on 9/8/20
- Signed two-year contract with Chicago on 3/19/21
   Signed with Jacksonville on 8/31/23

### PRO

#### 2023 (Jaguars)

- 12/10 at CLE: Posted two total tackles (one solo)
  12/4 vs. CIN: Inactive
- 11/26 at HOU: Assisted on one tackle on defense
- 11/19 vs. TEN: Saw action on the defensive line
- 11/12 vs. S.F.: Inactive 10/29 at PIT: Saw action on the defensive line
- 10/19 at N.O.: Posted six total tackles (five solo) and two tackles for losses
- 10/15 vs. IND: Recorded one fumble recovery for the second time this season... Tied for most fumble recoveries in the NFL... Saw action
- on special teams
  10/8 at BUF: Saw action on the defensive line
  10/1 vs. ATL: Recorded two tackles (one solo) and a fumble recovery
- 9/24 vs. HOU: Saw action on the defensive line
- 9/17 vs. K.C.: Posted one tackle and assisted on one tackle... Saw action on special teams
- 9/10 at IND: Recorded a fumble recovery in Jaguars debut

#### 2022 (Bears)

Appeared in 15 games (four starts) and posted 22 tackles, one pass defensed, and one tackle for loss

#### 2021 (Bears)

Appeared in 16 games (seven starts) and recorded tackles 43, 2.5 sacks, and two passes defensed

#### 2020 (Cardinals)

Appeared in 16 games (nine starts) and recorded 24 tackles and 2.5 sacks

#### 2019 (Texans)

Started in 15 games and totaled 20 tackles, two tackles for loss

#### 2018 (Texans)

Appeared in 16 games (four starts) and recorded 24 tackles, three passes defensed, and 1.0 sack

Appeared in nine games and recorded nine tackles and one pass defensed

Appeared in 13 games and recorded nine tackles, two tackles for loss and one pass defensed

### 2015 (Titans)

Appeared in 16 games and recorded 15 tackles, 2.5 sacks, and one forced fumble

- Played four seasons (2011-14) at Auburn (Ala.) University
- · Appeared in 52 games with 18 starts and amassed 65 total tackles, 4.5 sacks, three forced fumbles, one fumble recovery and two passes
- Was on the field for the famous "Kick 6" play during the Auburn and Alabama game in 2013. Lined up on the defensive front to attempt to block the field goal and served as a blocker on the game winning missed field goal return for a touchdown

- Attended Red Lion Christian High School in Bear, Del.
- Posted 40 total tackles, 3.0 sacks, three forced fumbles, two passes defensed and one fumble recovery in just seven games as a senior



				ANGE	LO BL	ACKS	SON'S	NFL	REGU	LAR S	EASON	DEF	ENSIV	ST	ATIS	TICS											
							TAC	KLES				١N	ITERC	ΕΡΤ	ONS	3		0. F	UMB	}			ST			MIS	С
DATE	TEAM	GP	GS	TK	S	Α	TFL	YDS	SK	YDS	QBH	NO	YDS	LG	TD	PD	FF	FR	TD	YDS	TK	S	Α	FF	FR	S	Α
2015	2016 Titans 13 1 9 4 5 2 4 0.0 0.0 2 0 0 0 1 0 0 0 0 0 0 0 0 0 0 2 0 0 0 0															0	0										
2016	2016 Titans 13 1 9 4 5 2 4 0.0 0.0 2 0 0 0 1 0 0 0 0 0 0 0 0 0 0 0 0 0 0															0	0										
2017	2016 Titans 13 1 9 4 5 2 4 0.0 0.0 2 0 0 0 0 1 0 0 0 0 0 0 0 0 0 0 0 0 0															0	0										
	0 0 0 0 0 0 0 0 0 0 0 0 0 0 0 0 0 0 0																										
2017	2016 Titans 13 1 9 4 5 2 4 0.0 0.0 2 0 0 0 0 1 0 0 0 0 0 0 0 0 0 0 0 0 2 0 0 0 0															0	0										
2017	2016 Titans 13 1 9 4 5 2 4 0.0 0.0 2 0 0 0 0 1 0 0 0 0 0 0 0 0 0 0 0 0 0															0	0										
2016 Titans 13 1 9 4 5 2 4 0.0 0.0 2 0 0 0 0 0 0 0 0 0 0 0 0 0 0 0															0	0											
2019	Texans	15	15	20	11	9	2	11	0.0	0.0	1	0	0	0	0	0	0	0	0	0	0	0	0	0	0	0	0
2020	Cardinals	16	9	24	15	9	4	14	2.5	15.5	8	0	0	0	0	0	0	0	0	0	0	0	0	0	0	0	0
2021	Bears	17	8	43	24	19	3	16	2.5	19.5	9	1	6	6	0	2	0	0	0	0	0	0	0	0	0	0	0
2022	Bears	15	4	22	10	12	1	2	0.0	0.0	1	0	0	0	0	1	0	0	0	0	0	0	0	0	0	0	0
2023	Jaguars	11	0	13	8	5	2	3	0.0	0.0	0	0	0	0	0	0	0	3	0	0	0	0	0	0	0	0	0
NFL TO	TALS	128	42	179	106	73	17	71	8.5	59.5	27	1	6	6	0	8	1	4	0	0	0	0	0	0	0	0	0

				A	(GE	LO	BLACK	(SON'S	S NFL	POST	SEASO	N DE	FENSI	VE SI	ATIS	STICS											
							T/	ACKLE	S				NTERO	EPT	ONS	;		0. F	UME	3			ST			MIS	C
DATE	TEAM	GP	GS	TK	S	Α	TFL	YDS	SK	YDS	QBH	NO	YDS	LG	TD	PD	FF	FR	TD	YDS	TK	S	A	FF	FR	S	Α
2018	Texans	1	0	0	0	0	0	0	0.0	0.0	0	0	0	0	0	0	0	0	0	0	0	0	0	0	0	0	0
2019	Texans	2	2	4	3	1	0	0	0.0	0.0	0	0	0	0	0	0	0	0	0	0	0	0	0	0	0	0	0
NFL TO	TALS	3	2	4	3	1	0	0	0.0	0.0	0	0	0	0	0	0	0	0	0	0	0	0	0	0	0	0	0

## SINGLE-GAME HIGHS: DEFENSIVE

		==	
Total Tackles	6 at New Orleans Saints, Oct 19, 2023 5 at New York Giants, Oct 02, 2022	Fumble Recoveries	1 at Indianapolis Colts, Sep 10, 2023 1 at New York Jets, Dec 15, 2018
	3 more at 5.	Tackles For Loss	2 vs. New York Giants, Jan 02, 2022
Solo Tackles	5 at New Orleans Saints, Oct 19, 2023		1 at Green Bay Packers, Sep 18, 2022
	3 vs. New York Giants, Jan 02, 2022		12 more at 1.
	5 more at 3.	Interceptions	1 vs. Cincinnati Bengals, Sep 19, 2021
Sacks	1.0 at Minnesota Vikings, Jan 09, 2022	Interception Return Yards	6 vs. Cincinnati Bengals, Sep 19, 2021
	1.0 vs. New York Giants, Jan 02, 2022	Safeties	1 vs. New York Giants, Jan 02, 2022
	5 more at 1.0.		
Danasa Dafanasa	1 va Haveten Tayona Can 2F 2022		

Passes Defensed 1 vs. Houston Texans, Sep 25, 2022 1 vs. San Francisco 49ers, Oct 31, 2021

...6 more at 1.

Forced Fumbles 1 at Tampa Bay Buccaneers, Sep 13, 2015

### SINGLE-GAME HIGHS - POSTSEASON: DEFENSIVE

Total Tackles3 vs. Buffalo Bills, Jan 04, 2020Solo Tackles2 vs. Buffalo Bills, Jan 04, 20201 at Kansas City Chiefs, Jan 12, 20201 at Kansas City Chiefs, Jan 12, 2020

# 2023 GAME-BY-GAME REGULAR-SEASON STATISTICS (JAGUARS)

						T	ACKL	ES			١١	ITERC	EPTI	ONS			0. F	UMB				ST			MIS	С		
DATE	OPPONENT	P/S	TK	S	Α	SK	YDS	TFL	YDS	QBH	NO	YDS	LG	TD	PD	FF	FR	TD	YDS	TK	S	Α	FF	FR	S	Α	W/L	SCORE
09/10	at Colts	Р	0	0	0	0.0	0.0	0	0	0	0	0	0	0	0	0	1	0	0	0	0	0	0	0	0	0	W	31-21
09/17	Chiefs	Р	2	1	1	0.0	0.0	0	0	0	0	0	0	0	0	0	0	0	0	0	0	0	0	0	0	0	L	9-17
09/24	Texans	Р	0	0	0	0.0	0.0	0	0	0	0	0	0	0	0	0	0	0	0	0	0	0	0	0	0	0	L	17-37
10/01	Falcons	Р	2	1	1	0.0	0.0	0	0	0	0	0	0	0	0	0	1	0	0	0	0	0	0	0	0	0	W	23-7
10/08	at Bills	Р	0	0	0	0.0	0.0	0	0	0	0	0	0	0	0	0	0	0	0	0	0	0	0	0	0	0	W	25-20
10/15	Colts	Р	0	0	0	0.0	0.0	0	0	0	0	0	0	0	0	0	1	0	0	0	0	0	0	0	0	0	W	37-20
10/19	at Saints	Р	6	5	1	0.0	0.0	2	3	0	0	0	0	0	0	0	0	0	0	0	0	0	0	0	0	0	W	31-24
10/29	at Steelers	Р	0	0	0	0.0	0.0	0	0	0	0	0	0	0	0	0	0	0	0	0	0	0	0	0	0	0	W	20-10
11/12	49ers											II NO	NACT	IVE	LIST	-											L	3-34
11/19	Titans	Р	0	0	0	0.0	0.0	0	0	0	0	0	0	0	0	0	0	0	0	0	0	0	0	0	0	0	W	34-14
11/26	at Texans	Р	1	0	1	0.0	0.0	0	0	0	0	0	0	0	0	0	0	0	0	0	0	0	0	0	0	0	W	24-21
12/04	Bengals									,		II NO	NACT	IVE	LIST	-											L	31-34+
12/10	at Browns	Р	2	1	1	0.0	0.0	0	0	0	0	0	0	0	0	0	0	0	0	0	0	0	0	0	0	0	L	27-31
2023 TO	TALS	11-0	13	8	5	0.0	0.0	2	3	0	0	0	0	0	0	0	3	0	0	0	0	0	0	0	0	0	8-5	

+ - Overtime

						TA	CKLE	S			IN	TERC	EPT	ONS			0. F	UME	}			ST			MIS	C		
DATE	OPPONENT	P/S	TK	S	Α	SK	YDS	TFL	YDS	QBH	NO	YDS	LG	TD	PD	FF	FR	TD	YDS	TK	S	Α	FF	FR	S	Α	W/L	SCORE
09/11	49ers	S	0	0	0	0.0	0.0	0	0	0	0	0	0	0	0	0	0	0	0	0	0	0	0	0	0	0	W	19-10
09/18	at Packers	S	2	1	1	0.0	0.0	1	2	0	0	0	0	0	0	0	0	0	0	0	0	0	0	0	0	0	L	10-27
09/25	Texans	S	2	1	1	0.0	0.0	0	0	0	0	0	0	0	1	0	0	0	0	0	0	0	0	0	0	0	W	23-20
10/02	at Giants	Р	5	2	3	0.0	0.0	0	0	0	0	0	0	0	0	0	0	0	0	0	0	0	0	0	0	0	L	12-20
10/09	at Vikings	Р	1	0	1	0.0	0.0	0	0	0	0	0	0	0	0	0	0	0	0	0	0	0	0	0	0	0	L	22-29
10/13	Commanders	Р	1	1	0	0.0	0.0	0	0	0	0	0	0	0	0	0	0	0	0	0	0	0	0	0	0	0	L	7-12
10/24	at Patriots	Р	1	1	0	0.0	0.0	0	0	0	0	0	0	0	0	0	0	0	0	0	0	0	0	0	0	0	W	33-14
10/30	at Cowboys	Р	2	0	2	0.0	0.0	0	0	0	0	0	0	0	0	0	0	0	0	0	0	0	0	0	0	0	L	29-49
11/06	Dolphins	Р	1	1	0	0.0	0.0	0	0	1	0	0	0	0	0	0	0	0	0	0	0	0	0	0	0	0	L	32-35
11/13	Lions	Р	2	1	1	0.0	0.0	0	0	0	0	0	0	0	0	0	0	0	0	0	0	0	0	0	0	0	L	30-31
11/20	at Falcons	Р	0	0	0	0.0	0.0	0	0	0	0	0	0	0	0	0	0	0	0	0	0	0	0	0	0	0	L	24-27
11/27	at Jets	Р	1	0	1	0.0	0.0	0	0	0	0	0	0	0	0	0	0	0	0	0	0	0	0	0	0	0	L	10-31
12/04	Packers	Р	0	0	0	0.0	0.0	0	0	0	0	0	0	0	0	0	0	0	0	0	0	0	0	0	0	0	L	19-28
12/18	Eagles	Р	1	0	1	0.0	0.0	0	0	0	0	0	0	0	0	0	0	0	0	0	0	0	0	0	0	0	L	20-25
12/24	Bills											IN.	ACT	IVE													L	13-35
01/01	at Lions	S	3	2	1	0.0	0.0	0	0	0	0	0	0	0	0	0	0	0	0	0	0	0	0	0	0	0	L	10-41
01/08	Vikings										C	N INA	CTI	VE L	IST									,			L	13-29
2022 TO	TALS	15-4	22	10	12	0.0	0.0	1	2	1	0	0	0	0	1	0	0	0	0	0	0	0	0	0	0	0	3-14	



# CHANDLER BREWER | 67

**POSITION: OFFENSIVE LINEMAN** HT: 6-6 WT: 320 DOB: 6-12-1997 **COLLEGE: MIDDLE TENNESSEE STATE** HOMETOWN: FLORENCE, AL

ACQ: FA- '23 EXP: 4th YEAR







- Originally signed with the Los Angeles Rams as an undrafted free agent on 4/29/19
  Signed with Jacksonville as a free agent on 4/5/23
  Signed to Jacksonville's practice squad on 8/30/23
  Signed to Jacksonville's active roster on 11/27/23

### PRO

#### 2023 (Jaguars)

- 12/10 at CLE: Saw action on special teams
  12/4 vs. CIN: Inactive

#### 2022 (Rams)

• Appeared in six games with four starts

#### 2021 (Rams)

Spent the season on the practice squad

#### 2020 (Rams)

• Opted out of the 2020 season due to the COVID-19 pandemic

### 2019 (Rams)

· Appeared in seven games

- Played collegiately at Middle Tennessee State University, where he earned First Team All-Conference-USA honors his senior year
   In his sophomore season in 2016, he helped RB l'Tavius Mathers set the school record for rushing yards (1,561) and all-purpose yards
- (2,194) by a running back

- From Florence, Alabama
- Majored in Agriculture Business

#### REGULAR SEASON COMPARISON: DEFENSIVE - BALTIMORE RAVENS

			1	ACKLES									MISC	
DATE OPP	W/L	GP/GS	TOT	S0L0	ASST	SACK	YDS.	INT	TFL	PD	QBH	TD	FF	FR
11/25/1 LA vs. BLT 9	Ĺ	Р	0	0	0	0.0	0.0	0	0	0	0	0	0	0
TOTALS	0/1	1/0	0	0	0	0.0	0.0	0	0	0	0	0	0	0

			Cł	IANDLER BREWER'S NFL REGULAR SEASON STATISTICS
DATE	TEAM	GP	GS	
2019	Rams	7	0	
2020	Rams	0	0	
2021	Rams	0	0	
2022	Rams	6	4	
2023	Jaguars	1	0	
NFL TO	TALS	14	4	

				CHAI	NDL	ER	BREW	ER'S I	NFL R	EGULA	R SEA	SON	DEFEN	SIVE	STA	TIST	ICS										
							T/	CKLE	S				NTERC	EPT	IONS	;		0. F	UME	}			ST			MIS	C
DATE	TEAM	GP	GS	TK	S	Α	TFL	YDS	SK	YDS	QBH	NO	YDS	Ŋ	TD	PD	FF	FR	TD	YDS	TK	S	A	FF	FR	S	Α
2019	Rams	7	0	0	0	0	0	0	0.0	0.0	0	0	0	0	0	0	0	0	0	0	0	0	0	0	0	0	0
2020	Rams	0	0	0	0	0	0	0	0.0	0.0	0	0	0	0	0	0	0	0	0	0	0	0	0	0	0	0	0
2021	Rams	0	0	0	0	0	0	0	0.0	0.0	0	0	0	0	0	0	0	0	0	0	0	0	0	0	0	0	0
2022	Rams	6	4	0	0	0	0	0	0.0	0.0	0	0	0	0	0	0	0	0	0	0	0	0	0	0	0	0	0
2023	Jaguars	1	0	0	0	0	0	0	0.0	0.0	0	0	0	0	0	0	0	0	0	0	0	0	0	0	0	0	0
NFL TO	TALS	14	4	0	0	0	0	0	0.0	0.0	0	0	0	0	0	0	0	0	0	0	0	0	0	0	0	0	0



				Cł	ΔN	DĮĮ	R BRI	WER'	s nfl	POST	SEASO	N DE	FENSI	VE S	TATI	STICK	}										
							T/	ACKLE	S				NTERO	EPT	ONS	;		0. F	UME	3			ST			MI	SC
DATE	TEAM	GP	GS	TK	S	Α	TFL	YDS	SK	YDS	QBH	NO	YDS	LG	TD	PD	FF	FR	TD	YDS	TK	S	Α	7	FR	S	Α
2020	Rams	0	0	0	0	0	0	0	0.0	0.0	0	0	0	0	0	0	0	0	0	0	0	0	0	0	0	0	0
2021	Rams	0	0	0	0	0	0	0	0.0	0.0	0	0	0	0	0	0	0	0	0	0	0	0	0	0	0	0	0
NFL TO	TALS	0	0	0	0	0	0	0	0.0	0.0	0	0	0	0	0	0	0	0	0	0	0	0	0	0	0	0	0

DATE	OPPONENT	P/S		W/L	SCORE
09/10	at Colts		PRACTICE SQUAD	W	31-21
09/17	Chiefs		PRACTICE SQUAD	L	9-17
09/24	Texans		PRACTICE SQUAD	L	17-37
10/01	Falcons		PRACTICE SQUAD	W	23-7
10/08	at Bills		PRACTICE SQUAD	W	25-20
10/15	Colts		PRACTICE SQUAD	W	37-20
10/19	at Saints		PRACTICE SQUAD	W	31-24
10/29	at Steelers		PRACTICE SQUAD	W	20-10
11/12	49ers		PRACTICE SQUAD	L	3-34
11/19	Titans		PRACTICE SQUAD	W	34-14
11/26	at Texans		PRACTICE SQUAD	W	24-21
12/04	Bengals		ON INACTIVE LIST	L	31-34+
12/10	at Browns	Р		L	27-31
2023 TO	TALS	1-0		8-5	

<sup>+ -</sup> Overtime

## 2022 GAME-BY-GAME REGULAR-SEASON STATISTICS (RAMS)

DATE	OPPONENT	P/S		W/L	SCORE
09/08	Bills		PRACTICE SQUAD	L	10-31
09/18	Falcons		PRACTICE SQUAD	W	31-27
09/25	at Cardinals		PRACTICE SQUAD	W	20-12
10/03	at 49ers		PRACTICE SQUAD	L	9-24
10/09	Cowboys		PRACTICE SQUAD	L	10-22
10/16	Panthers		PRACTICE SQUAD	W	24-10
10/30	49ers		PRACTICE SQUAD	L	14-31
11/06	at Buccaneers		PRACTICE SQUAD	L	13-16
11/13	Cardinals		PRACTICE SQUAD	L	17-27
11/20	at Saints		INJURED RESERVE	L	20-27
11/27	at Chiefs		INJURED RESERVE	L	10-26
12/04	Seahawks		INJURED RESERVE	L	23-27
12/08	Raiders		INJURED RESERVE	W	17-16
12/19	at Packers		INJURED RESERVE	L	12-24
12/25	Broncos		INJURED RESERVE	W	51-14
01/01	at Chargers	S		L	10-31
01/08	at Seahawks	S		L	16-19+
2022 TO	TALS	2-2		5-12	

<sup>+ -</sup> Overtime

DATE	OPPONENT	P/S		W/L	SCORE
01/17	Cardinals		PRACTICE SQUAD	W	34-11
01/23	at Buccaneers		PRACTICE SQUAD	W	30-27
01/30	49ers		PRACTICE SQUAD	W	20-17
02/13	at Bengals		PRACTICE SQUAD	W	23-20
2021 TO	OTALS	0-0		4-0	
			2020 GAME-BY-GAME POSTSEASON STATISTICS (RAMS)		
DATE	OPPONENT	P/S		W/L	SCORE

DATE	OPPONENT	P/S		W/L	SCORE
01/09	at Seahawks		NOT ON ROSTER	W	30-20
01/16	at Packers		PRACTICE SQUAD	L	18-32
2020 TO	TALS	0-0		1-1	



						TA	KLES					INTE	RCE	PTI0	NS		C	). FL	JMB				ST			MI:	SC		
DATE	OPPONENT	P/S	TK	S	A	SK Y	DS T	FL Y	/DS	QBH	l NO	O YD	S L	_G 1	TD PI	D	FF I	FR '	TD '	YDS	TI	< s	Α	FF	FR	S	Α	W/L	SCORE
09/10	at Colts											PR	RACT	ΓICE	SQUA	۱D												W	31-21
09/17	Chiefs											PR	RACT	ΓICE	SQUA	۱D												L	9-17
09/24	Texans											PR	RACT	ΓICE	SQUA	۱D												L	17-37
10/01	Falcons											PR	RACT	ΓICE	SQUA	۱D												W	23-7
10/08	at Bills											PR	RACT	ΓICE	SQUA	۱D												W	25-20
10/15	Colts											PR	RACT	ΓICE	SQUA	۱D												W	37-20
10/19	at Saints											PR	RACT	ΓICE	SQUA	۱D												W	31-24
10/29	at Steelers											PR	RACT	ΓICE	SQUA	۱D												W	20-10
11/12	49ers											PR	RACT	ΓICE	SQUA	۸D												L	3-34
11/19	Titans											PR	RACT	ΓICE	SQUA	۱D												W	34-14
11/26	at Texans											PR	RACT	ΓICE	SQUA	۸D												W	24-21
12/04	Bengals											ON	IINA	ACTI	VE LIS	ST												L	31-34+
12/10	at Browns	Р	0	0	0	0.0	0.0	0	0	C	) (	0	0	0	0	0	0	0	0	0		0 0	0	0	0	0	0	L	27-31
2023 TO	TALS	1-0	0	0	0	0.0	0.0	0	0	0	) (	0	0	0	0	0	0	0	0	0		0 0	0	0	0	0	0	8-5	

<sup>+ -</sup> Overtime

# 2022 GAME-BY-GAME REGULAR-SEASON STATISTICS (RAMS)

						T	ACKL	S				INT	ERCE	PTI	ONS			0. FL	JMB				ST			MIS	С		
DATE	OPPONENT	P/S	TK	S	Α	SK	YDS	TFL	YDS	QBI	1 H	, Ot	YDS	LG	TD	PD	FF	FR	TD Y	/DS	ΤK	S	Α	FF	FR	S	Α	W/L	SCORE
09/08	Bills												PRAC	TICE	SQL	JAD												L	10-31
09/18	Falcons												PRAC	TICE	SQL	JAD												W	31-27
09/25	at Cardinals												PRAC	TICE	SQL	JAD												W	20-12
10/03	at 49ers												PRAC	TICE	SQL	JAD												L	9-24
10/09	Cowboys												PRAC	TICE	SQL	JAD												L	10-22
10/16	Panthers												PRAC	TICE	SQL	JAD												W	24-10
10/30	49ers												PRAC	TICE	SQL	JAD												L	14-31
11/06	at Buccaneers												PRAC	TICE	SQL	JAD												L	13-16
11/13	Cardinals												PRAC	TICE	SQL	JAD												L	17-27
11/20	at Saints											- 11	NJUR	RED F	RESE	RVE												L	20-27
11/27	at Chiefs											- 11	NJUR	RED F	RESE	RVE												L	10-26
12/04	Seahawks											- 11	NJUR	RED F	RESE	RVE												L	23-27
12/08	Raiders											- 11	NJUR	RED F	RESE	RVE												W	17-16
12/19	at Packers											- 11	NJUR	RED F	RESE	RVE												L	12-24
12/25	Broncos											Ш	NJUR	RED F	RESE	RVE												W	51-14
01/01	at Chargers	S	(	0 (	0	0.0	0.0	0	0	(	0	0	0	0	0	0	0	0	0	0	0	0	0	0	0	0	0	L	10-31
01/08	at Seahawks	S	(	0 (	0	0.0	0.0	0	0	(	0	0	0	0	0	0	0	0	0	0	0	0	0	0	0	0	0	L	16-19+
2022 TO	TALS	2-2	(	0	0	0.0	0.0	0	0		0	0	0	0	0	0	0	0	0	0	0	0	0	0	0	0	0	5-12	

<sup>+ -</sup> Overtime





# MONTARIC BROWN 30

**POSITION: CORNERBACK** HT: 6-0 WT: 190 DOB: 8-24-1999 **COLLEGE: ARKANSAS** 

HOMETOWN: ASHDOWN, ARK.

ACQ: D7-'22 EXP: 2nd YEAR



lockdown 2121



montaric\_brown



• Originally selected by Jacksonville in the seventh round (222nd overall) in the 2022 draft

#### 2023 (Jaguars)

- 12/10 at CLE: Started at cornerback and posted seven solo tackles and one pass defensed... Saw action on special teams
- 12/4 vs. CIN: Inactive
- 11/26 at HOU: Started at cornerback and recorded five total tackles (four solo)... Saw action on 57 out of 60 defensive plays 11/19 vs. TEN: Started at cornerback and recorded six total tackles (four solo) with one pass defensed... Saw action on special teams
- **11/12 vs. S.F.:** Inactive
- 10/29 at PIT: Started at cornerback and played all 67 defensive snaps... Recorded three total tackles (one solo)
- 10/19 at N.O.: Started at cornerback and posted four total tackles (three solo) and two passes defensed... Saw action on special teams
- 10/15 vs. IND: Recorded four total tackles (two solo)... Saw action on special teams
- 10/8 at BUF: Saw action on special teams
- 10/1 vs. ATL: Did not play against the Falcons
- 9/24 vs. HOU: Did not play against the Factors
  9/17 vs. K.C.: Saw action at cornerback
- 9/10 at IND: Saw action at cornerback in season opener

#### 2022 (Jaguars)

- Saw action in eight games with one start posting five tackles (four solo) on defense and one special teams tackle 11/13 at K.C.: Saw action on defense and special teams and recorded a career-high three solo tackles 11/6 vs. L.V.: Saw action on defense and posted two total tackles and saw action on special teams

- 9/25 at LAC: Saw action on four special teams snaps in his regular season NFL debut

- Started all 13 games for the Razorbacks in his final season leading the Southeastern Conference with five interceptions and making 54
- total tackles to earn First-Team All-SEC honors... His five interceptions were the most by a Razorback since Tramain Thomas in 2011

  As a junior, played and started in eight games at cornerback... Logged 31 tackles (20 solo) with 2.0 tackles for loss, one interception and one forced fumble... Led the team with six passes broken up
- Started all 10 games at cornerback he played in for the Razorbacks in 2019... Totaled 760 plays, according to Pro Football Focus, with 659 snaps on defense, also seeing time on Arkansas' various special teams units... Recorded 39 total tackles, 25 solo, with one for loss, as well as three pass breakups, an interception and a fumble recovery
- Played in 11 games, starting three for the Razorbacks as a freshman... Recorded nine tackles, eight unassisted, with one pass breakup

- No. 1 ranked player in Arkansas after his senior year of high school
   Chose Arkansas over Alabama, Auburn, LSU, Oklahoma, Oklahoma State, Baylor and Missouri
- · His favorite athlete growing up was Sean Taylor

#### REGULAR SEASON COMPARISON: DEFENSIVE - BALTIMORE RAVENS

			Ī	<b>TACKLES</b>									MISC	
DATE OPP	W/L	GP/GS	TOT	SOLO	ASST	SACK	YDS.	INT	TFL	PD	QBH	TD	FF	FR
11/27/2 JAX vs. BLT	W	Р	0	0	0	0.0	0.0	0	0	0	0	0	0	0
2														
TOTALS	1/0	1/0	0	0	0	0.0	0.0	0	0	0	0	0	0	0

				MON	ITAR	CE	ROW	N'S NE	L RE	GULAR	SEAS	ON D	EFENS	IVE	STAT	ISTIC	S										
							TΑ	CKLE	S			П	NTERC	EPT	ONS	3		0. F	UME	3			ST			MI:	SC
DATE	TEAM	GP	GS	TK	S	Α	TFL	YDS	SK	YDS	QBH	NO	YDS	LG	TD	PD	FF	FR	TD	YDS	TK	S	Α	FF	FR	S	Α
2022	Jaguars	8	1	5	4	1	0	0	0.0	0.0	0	0	0	0	0	0	0	0	0	0	1	0	1	0	0	0	0
2023	Jaguars	9	5	29	21	8	0	0	0.0	0.0	0	0	0	0	0	4	0	0	0	0	0	0	0	0	0	0	0
NFL TO	TALS	17	6	34	25	9	0	0	0.0	0.0	0	0	0	0	0	4	0	0	0	0	1	0	1	0	0	0	0

#### SINGLE-GAME HIGHS: DEFENSIVE

Total Tackles 7 at Cleveland Browns, Dec 10, 2023 6 vs. Tennessee Titans, Nov 19, 2023

7 at Cleveland Browns, Dec 10, 2023

4 at Houston Texans, Nov 26, 2023 ...1 more at 4.

Passes Defensed

2 at New Orleans Saints, Oct 19, 2023 1 at Cleveland Browns, Dec 10, 2023

...1 more at 1.



Solo Tackles

						T/	CKLE	S			IN	TERC	EPT	ONS	;		0. F	UME	3			ST			MIS	С		
DATE	OPPONENT	P/S	TK	S	Α	SK	YDS	TFL	YDS	QBH	NO	YDS	LG	TD	PD	FF	FR	TD	YDS	TK	S	Α	FF	FR	S	Α	W/L	SCORE
09/10	at Colts	Р	0	0	0	0.0	0.0	0	0	0	0	0	0	0	0	0	0	0	0	0	0	0	0	0	0	0	W	31-21
09/17	Chiefs	Р	0	0	0	0.0	0.0	0	0	0	0	0	0	0	0	0	0	0	0	0	0	0	0	0	0	0	L	9-17
09/24	Texans										DID N	OT PL	_AY (	NON	-IN	JURY	()										L	17-37
10/01	Falcons										DID N	OT PL	_AY (	NON	-IN.	JURY	()										W	23-7
10/08	at Bills	Р	0	0	0	0.0	0.0	0	0	0	0	0	0	0	0	0	0	0	0	0	0	0	0	0	0	0	W	25-20
10/15	Colts	Р	4	2	2	0.0	0.0	0	0	0	0	0	0	0	0	0	0	0	0	0	0	0	0	0	0	0	W	37-20
10/19	at Saints	S	4	3	1	0.0	0.0	0	0	0	0	0	0	0	2	0	0	0	0	0	0	0	0	0	0	0	W	31-24
10/29	at Steelers	S	3	1	2	0.0	0.0	0	0	0	0	0	0	0	0	0	0	0	0	0	0	0	0	0	0	0	W	20-10
11/12	49ers											ON IN	IACT	IVE L	IST												L	3-34
11/19	Titans	S	6	4	2	0.0	0.0	0	0	0	0	0	0	0	1	0	0	0	0	0	0	0	0	0	0	0	W	34-14
11/26	at Texans	S	5	4	1	0.0	0.0	0	0	0	0	0	0	0	0	0	0	0	0	0	0	0	0	0	0	0	W	24-21
12/04	Bengals											ON IN	IACT	IVE L	IST												L	31-34+
12/10	at Browns	S	7	7	0	0.0	0.0	0	0	0	0	0	0	0	1	0	0	0	0	0	0	0	0	0	0	0	L	27-31
2023 TO	TALS	9-5	29	21	8	0.0	0.0	0	0	0	0	0	0	0	4	0	0	0	0	0	0	0	0	0	0	0	8-5	


<sup>+ -</sup> Overtime

# 2022 GAME-BY-GAME REGULAR-SEASON STATISTICS (JAGUARS)

						T	ACKL	ES				NTER	CEPT	IONS			0. Fl	JMB				ST			MIS	C		
DATE	OPPONENT	P/S	TK	S	Α	SK	YDS	TFL	YDS	QBH	NO	YDS	LG	TD	PD	FF	FR	TD	YDS	TK	S	Α	FF	FR	S	Α	W/L	SCORE
09/11	at Commanders												INAC	TIVE													L	22-28
09/18	Colts												INAC	TIVE													W	24-0
09/25	at Chargers	Р	0	0	0	0.0	0.0	0	0	0	0	0	0	0	0	0	0	0	0	0	0	0	0	0	0	0	W	38-10
10/02	at Eagles												INAC	TIVE													L	21-29
10/09	Texans												INAC	TIVE													L	6-13
10/16	at Colts												INAC	TIVE													L	27-34
10/23	Giants	Р	0	0	0	0.0	0.0	0	0	0	0	0	0	0	0	0	0	0	0	0	0	0	0	0	0	0	L	17-23
10/30	Broncos	Р	0	0	0	0.0	0.0	0	0	0	0	0	0	0	0	0	0	0	0	0	0	0	0	0	0	0	L	17-21
11/06	Raiders	Р	2	1	1	0.0	0.0	0	0	0	0	0	0	0	0	0	0	0	0	0	0	0	0	0	0	0	W	27-20
11/13	at Chiefs	Р	3	3	0	0.0	0.0	0	0	0	0	0	0	0	0	0	0	0	0	0	0	0	0	0	0	0	L	17-27
11/27	Ravens	Р	0	0	0	0.0	0.0	0	0	0	0	0	0	0	0	0	0	0	0	0	0	0	0	0	0	0	W	28-27
12/04	at Lions	S	0	0	0	0.0	0.0	0	0	0	0	0	0	0	0	0	0	0	0	1	0	1	0	0	0	0	L	14-40
12/11	at Titans	Р	0	0	0	0.0	0.0	0	0	0	0	0	0	0	0	0	0	0	0	0	0	0	0	0	0	0	W	36-22
12/18	Cowboys												INAC	TIVE													W	40-34+
12/22	at Jets												INAC	TIVE													W	19-3
01/01	at Texans												INAC	TIVE													W	31-3
01/07	Titans												INAC	TIVE													W	20-16
2022 TO	TALS	8-1	5	4	1	0.0	0.0	0	0	0	0	0	0	0	0	0	0	0	0	1	0	1	0	0	0	0	9-8	

<sup>+ -</sup> Overtime





# TYSON CAMPBELL 32

**POSITION: CORNERBACK** HT: 6-1 WT: 195 DOB: 3-17-2000 **COLLEGE: GEORGIA** HOMETOWN: MIRAMAR, FLA.

ACQ: D2-'21 EXP: 3rd YEAR



@tysoncampbell\_



### **KEY TRANSACTIONS:**

Originally drafted by Jacksonville in the second round (33rd overall) in the 2021 draft

#### 2023 (Jaguars)

- 12/10 at CLE: Inactive (quad)
- 12/4 vs. CIN: Started at cornerback and recorded six total tackles (four solo)... Played all 73 defensive snaps
- 11/26 at HOU: Inactive (hamstring)
  11/19 vs. TEN: Inactive (hamstring)
- 11/12 vs. S.F.: Started at cornerback and recorded three total tackles (two solo)... Saw action on special teams... Left the game with a hamstring injury
  10/29 at PIT: Inactive (hamstring)
- 10/19 at N.O.: Inactive (hamstring)
- 10/15 vs. IND: Started at cornerback and posted three tackles (one solo)... Saw action on special teams... Left the game with a hamstring
- 10/8 at BUF: Started at cornerback and recorded five total tackles (three solo) and one tackle for loss... Played all 60 defensive snaps and four snaps on special teams 10/1 vs. ATL: Started at cornerback and posted six total tackles (five solo) and two passes defensed... Played all 58 defensive snaps and
- three snaps on special teams 9/24 vs. HOU: Started at cornerback and recorded three total tackles (two solo)
- 9/17 vs. K.C.: Started at cornerback and posted three solo tackles and five assisted tackles... Played all 67 defensive snaps
- 9/10 at IND: Started at cornerback and recorded one interception, marking his sixth-career interception and second in a season opener... Posted one forced fumble for the second time in his career... Recorded six solo tackles and a pass defensed

#### 2022 (Jaguars)

- Started in all 17 regular season games and both postseason games... In the regular season he posted 70 tackles (55 solo), a career-high 15 passes defensed, a career-high three interceptions including one 29-yard return, two tackles for loss, two fumble recoveries and one
- forced fumble... In the postseason he totaled six tackles (five solo)

  1/1 at HOU: Started at cornerback and recorded three tackles (two solo) and one fumble recovery that he returned for his first career
- touchdown to put the Jaguars ahead 21-0
  10/16 at IND: Started at cornerback and recorded seven tackles (seven solo), three passes defensed, and one forced fumble... Campbell surpassed 100 tackles for his career (101 total tackles)
- 9/11 at WAS: Started at cornerback and recorded three tackles (two solo) and his third career interception... Campbell became the first Jaguars player since 2020 (S Andrew Wingard and CB CJ Henderson) to record an interception in Week 1

#### 2021 (Jaguars)

- Concluded his rookie season with 14 starts in 15 games played... Had 73 total tackles, two interceptions and 10 passes defensed
   12/19 vs. HOU: Started at cornerback and recorded his second INT of the season, becoming the first Jaguars rookie cornerback since 2016
- (Jalen Ramsey) to record at least two INTs in a season... Finished with four tackles, two passes defensed and one INT

   11/28 vs. ATL: Started at cornerback and posted the first INT of his career when he picked off Falcons QB Matt Ryan with 19 seconds remaining in the first half... Campbell finished the game with three tackles, three passes defensed and one INT... He is the fourth Jaguars rookie in the last 20 years to record at least three passes defensed and one INT in a single game, joining CBs CJ Henderson (2020), Jalen Ramsey (2016, twice) and S Marlon McCree (2002)

- Played in 33 games at Georgia, including 30 starts and recorded 89 tackles, 11 passes defensed, three fumble recoveries, one INT and one
- In 2018 against Missouri, he forced, recovered and returned a first-quarter fumble for a 64-yard touchdown

- On June 10, 2023 hosted his first football camp with 300 local youth football athletes
  Attended the 2022 DUUUVAL draft party at Daily's Place as a player panelist
  2A state champion in the 100 meters and 200 meters

- Led American Heritage High School to a 50-5 record, including undefeated seasons as state champions in his junior and senior campaigns

				TYS	ON CA	MPB	ELL'S	NFL F	REGU	LAR SI	ASON	DEF	NSIV	E ST	ATIS	TICS											
							TAC	KLES				11	NTERC	EPT	IONS	3		0. F	UME	}			ST			MIS	C
DATE	TEAM	GP	GS	TK	S	Α	TFL	YDS	SK	YDS	QBH	NO	YDS	LG	TD	PD	FF	FR	TD	YDS	ΤK	S	Α	FF	FR	S	Α
2021	Jaguars	15	14	73	49	24	2	4	0.0	0.0	0	2	3	3	0	10	0	0	0	0	0	0	0	0	0	0	0
2022	Jaguars	17	17	70	55	15	2	9	0.0	0.0	0	3	32	29	0	15	1	2	1	12	0	0	0	0	0	0	0
2023	Jaguars	8	8	40	26	14	1	1	0.0	0.0	0	1	0	0	0	4	1	0	0	0	0	0	0	0	0	0	0
NFL TO	TALS	40	39	183	130	53	5	14	0.0	0.0	0	6	35	29	0	29	2	2	1	12	0	0	0	0	0	0	0



				Ī	YSO	N (	CAMP	BELL'S	NFL	POSTS	SEASO	DE	ENSIV	E ST	ATIS	TICS											
							T	ACKLE	S				NTERO	EPT	ONS	;		0. F	UMB	}			ST			MIS	C
DATE	TEAM	GP	GS	TK	S	Α	TFL	YDS	SK	YDS	QBH	ОИ	YDS	LG	TD	PD	FF	FR	TD	YDS	TK	S	A	FF	FR	S	Α
2022	Jaguars	2	2	6	5	1	0	0	0.0	0.0	0	0	0	0	0	0	0	0	0	0	0	0	0	0	0	0	0
NFL TO	TALS	2	2	6	5	1	0	0	0.0	0.0	0	0	0	0	0	0	0	0	0	0	0	0	0	0	0	0	0

### SINGLE-GAME HIGHS: DEFENSIVE

**Total Tackles** 9 at Cincinnati Bengals, Sep 30, 2021 Tackles For Loss 1 at New York Jets, Dec 22, 2022 8 vs. Kansas City Chiefs, Sep 17, 2023 1 at Los Angeles Chargers, Sep 25, 2022 ...2 more at 8. ...2 more at 1. Solo Tackles 7 at New York Jets, Dec 22, 2022 Interceptions 1 vs. Tennessee Titans, Jan 07, 2023 7 at Indianapolis Colts, Oct 16, 2022 1 vs. Denver Broncos, Oct 30, 2022 **Passes Defensed** 3 at Tennessee Titans, Dec 11, 2022 ...3 more at 1. 3 at Indianapolis Colts, Oct 16, 2022 **Interception Return Yards** 29 vs. Tennessee Titans, Jan 07, 2023 ...1 more at 3. 3 at Washington Commanders, Sep 11, 2022 **Forced Fumbles** 1 at Indianapolis Colts, Sep 10, 2023 ...1 more at 3. 1 at Indianapolis Colts, Oct 16, 2022 Longest Opp Fumble Return 12 at Houston Texans, Jan 01, 2023 **Fumble Recoveries** 1 vs. Baltimore Ravens, Nov 27, 2022

## SINGLE-GAME HIGHS - POSTSEASON: DEFENSIVE

Total Tackles4 vs. Los Angeles Chargers, Jan 14, 2023Solo Tackles3 vs. Los Angeles Chargers, Jan 14, 20232 at Kansas City Chiefs, Jan 21, 20232 at Kansas City Chiefs, Jan 21, 2023

#### 2023 GAME-BY-GAME REGULAR-SEASON STATISTICS (JAGUARS)

						TΑ	CKLE	S			11	ITERC	EPT	IONS			0. F	UME	3			ST			MIS	C		
DATE	OPPONENT	P/S	TK	S	Α	SK	YDS	TFL	YDS	QBH	NO	YDS	LG	TD	PD	FF	FR	TD	YDS	TK	S	A	FF	FR	S	Α	W/L	SCORE
09/10	at Colts	S	6	6	0	0.0	0.0	0	0	0	1	0	0	0	1	1	0	0	0	0	0	0	0	0	0	0	W	31-21
09/17	Chiefs	S	8	3	5	0.0	0.0	0	0	0	0	0	0	0	0	0	0	0	0	0	0	0	0	0	0	0	L	9-17
09/24	Texans	S	3	2	1	0.0	0.0	0	0	0	0	0	0	0	0	0	0	0	0	0	0	0	0	0	0	0	L	17-37
10/01	Falcons	S	6	5	1	0.0	0.0	0	0	0	0	0	0	0	2	0	0	0	0	0	0	0	0	0	0	0	W	23-7
10/08	at Bills	S	5	3	2	0.0	0.0	1	1	0	0	0	0	0	1	0	0	0	0	0	0	0	0	0	0	0	W	25-20
10/15	Colts	S	3	1	2	0.0	0.0	0	0	0	0	0	0	0	0	0	0	0	0	0	0	0	0	0	0	0	W	37-20
10/19	at Saints											IN	ACT	IVE													W	31-24
10/29	at Steelers											ON INA	ACTI	VE L	IST												W	20-10
11/12	49ers	S	3	2	1	0.0	0.0	0	0	0	0	0	0	0	0	0	0	0	0	0	0	0	0	0	0	0	L	3-34
11/19	Titans											ON INA	ACTI	VE L	IST												W	34-14
11/26	at Texans											ON INA	\CTI	VE L	IST												W	24-21
12/04	Bengals	S	6	4	2	0.0	0.0	0	0	0	0	0	0	0	0	0	0	0	0	0	0	0	0	0	0	0	L	31-34+
12/10 at Browns												ON INA	ACTI	VE L	IST												L	27-31
2023 TO	TALS	8-8	40	26	14	0.0	0.0	1	1	0	1	0	0	0	4	1	0	0	0	0	0	0	0	0	0	0	8-5	

<sup>+ -</sup> Overtime


#### 2022 GAME-BY-GAME REGULAR-SEASON STATISTICS (JAGUARS)

						TA	CKLES	S			IN.	TERC	EPT	ONS			). Fl	JME	}			ìΤ			MIS	С		
DATE	OPPONENT	P/S	TK	S	Α	SK	YDS	TFL	YDS	QBH	NO	YDS	LG	TD	PD	FF	FR	TD	YDS	TK	S	Α	FF	FR	S	Α	W/L	SCORE
09/11	at Commanders	S	3	2	1	0.0	0.0	0	0	0	1	3	3	0	1	0	0	0	0	0	0	0	0	0	0	0	L	22-28
09/18	Colts	S	3	3	0	0.0	0.0	0	0	0	0	0	0	0	0	0	0	0	0	0	0	0	0	0	0	0	W	24-0
09/25	at Chargers	S	4	4	0	0.0	0.0	1	5	0	0	0	0	0	1	0	0	0	0	0	0	0	0	0	0	0	W	38-10
10/02	at Eagles	S	5	2	3	0.0	0.0	0	0	0	0	0	0	0	1	0	0	0	0	0	0	0	0	0	0	0	L	21-29
10/09	Texans	S	6	4	2	0.0	0.0	0	0	0	0	0	0	0	0	0	0	0	0	0	0	0	0	0	0	0	L	6-13
10/16	at Colts	S	7	7	0	0.0	0.0	0	0	0	0	0	0	0	3	1	0	0	0	0	0	0	0	0	0	0	L	27-34
10/23	Giants	S	7	5	2	0.0	0.0	0	0	0	0	0	0	0	0	0	0	0	0	0	0	0	0	0	0	0	L	17-23
10/30	Broncos	S	5	3	2	0.0	0.0	0	0	0	1	0	0	0	1	0	0	0	0	0	0	0	0	0	0	0	L	17-21
11/06	Raiders	S	2	2	0	0.0	0.0	0	0	0	0	0	0	0	1	0	0	0	0	0	0	0	0	0	0	0	W	27-20
11/13	at Chiefs	S	2	2	0	0.0	0.0	0	0	0	0	0	0	0	0	0	0	0	0	0	0	0	0	0	0	0	L	17-27
11/27	Ravens	S	1	1	0	0.0	0.0	0	0	0	0	0	0	0	0	0	1	0	0	0	0	0	0	0	0	0	W	28-27
12/04	at Lions	S	4	4	0	0.0	0.0	0	0	0	0	0	0	0	1	0	0	0	0	0	0	0	0	0	0	0	L	14-40
12/11	at Titans	S	1	0	1	0.0	0.0	0	0	0	0	0	0	0	3	0	0	0	0	0	0	0	0	0	0	0	W	36-22
12/18	Cowboys	S	5	4	1	0.0	0.0	0	0	0	0	0	0	0	0	0	0	0	0	0	0	0	0	0	0	0	W	40-34+
12/22	at Jets	S	7	7	0	0.0	0.0	1	4	0	0	0	0	0	2	0	0	0	0	0	0	0	0	0	0	0	W	19-3
01/01	at Texans	S	3	2	1	0.0	0.0	0	0	0	0	0	0	0	0	0	1	1	12	0	0	0	0	0	0	0	W	31-3
01/07	Titans	S	5	3	2	0.0	0.0	0	0	0	1	29	29	0	1	0	0	0	0	0	0	0	0	0	0	0	W	20-16
2022 TO	DTALS	17-17	70	55	15	0.0	0.0	2	9	0	3	32	29	0	15	1	2	1	12	0	0	0	0	0	0	0	9-8	

<sup>+ -</sup> Overtime



						T	ACKL	ES			١N	ITERC	EPT	IONS	5		0. F	UMB	3			ST			MIS	C		
DATE	OPPONENT	P/S	TK	S	Α	SK	YDS	TFL	YDS	QBH	NO	YDS	LG	TD	БD	FF	FR	TD	YDS	TK	S	Α	FF	FR	S	Α	W/L	SCORE
01/14	Chargers	S	4	3	1	0.0	0.0	0	0	0	0	0	0	0	0	0	0	0	0	0	0	0	0	0	0	0	W	31-30
01/21	at Chiefs	S	2	2	0	0.0	0.0	0	0	0	0	0	0	0	0	0	0	0	0	0	0	0	0	0	0	0	L	20-27
2022 TO	TALS	2-2	6	5	1	0.0	0.0	0	0	0	0	0	0	0	0	0	0	0	0	0	0	0	0	0	0	0	1-1	



# K'LAVON CHAISSON 45

**POSITION: OUTSIDE LINEBACKER** HT: 6-3 WT: 245 DOB: 7-25-1999 **COLLEGE: LSU HOMETOWN: HOUSTON, TEXAS** ACQ: D1-'20



@S4CKGURU



@s4ckguru



• Originally drafted by Jacksonville in the first round (20th overall) in the 2020 draft... Pronounced KAY-luh-vahn Chase-on

#### 2023 (Jaguars)

- 12/10 at CLE: Saw action at outside linebacker and on special teams
- 12/4 vs. CIN: Posted two solo tackles and one quarterback hit... Both tackles were a tackle for loss... Saw action on special teams
- 11/26 at HOU: Recorded one quarterback hit and saw action on special teams

EXP: 4th YEAR

- 11/19 vs. TEN: Recorded one tackle and saw action on special teams... Played his 50th career game
- 11/12 vs. S.F.: Posted one solo tackle and saw action on special teams
- 10/29 at PIT: Recorded one solo tackle, one quarterback hit and one pass defensed... Saw action on special teams
- 10/19 at N.O.: Saw action on defense and on special teams
- 10/15 vs. IND: Posted one tackle and 1.0 sack for a four-yard loss... Marked his second sack of the season... Saw action on special teams
- 10/8 at BUF: Recorded one tackle and saw action on special teams 10/1 vs. ATL: Posted one quarterback hit... Saw action on special teams
- 9/24 vs. HOU: Recorded one tackle and one quarterback hit... Saw action on special teams
  9/17 vs. K.C.: Posted 1.0 sack for a seven-yard loss... Recorded two tackles and saw action on special teams
- 9/10 at IND: Saw action at outside linebacker and on special teams in season opener

#### 2022 (Jaguars)

- Saw action in nine regular season games and two postseason games... In the regular season he recorded nine tackles (six solo), 1.0 sack, and one special teams tackle... In the postseason he recorded two tackles and one special teams tackle
   1/1 at HOU: Saw action on defense and special teams and posted four tackles (three solo) and 1.0 sack
- 9/11 at WAS: Recorded one tackle and one special teams tackle

#### 2021 (Jaguars)

- Finished the season with eight starts in 15 games played... Produced 31 total tackles, four QB hits and 1.0 sack
- 10/10 vs. TEN: Started at outside linebacker and finished with a career-high six tackles, including 1.0 sack, two tackles for loss and three QB hits
- 9/30 at CIN: Saw action on defense and had one tackle and one QB hit

### 2020 (Jaguars)

- Saw action in all 16 games as a rookie, starting three... Amassed 19 tackles (12 solo), three tackles for loss, 1.0 sack and one pass
- 9/13 vs. IND: Saw extensive action (46 snaps) at defensive end in his NFL debut and posted two tackles (one solo)
- 9/20 at TEN: Saw action at defensive end and posted two tackles, including his first career sack
   10/11 at HOU: Made his first career start at defensive end and tallied one tackle and one pass defensed

- Played in 26 games with 17 starts in his three years with the Tigers
  Capped career with 92 tackles, 19.0 tackles for loss and 9.5 sacks
  Three-time member of the SEC Academic Honor Roll

- Inspired by his late father, Kelvin, who was a linebacker at Baylor from 1999-2001
- "I'm not going to sit here and lie to you and say I've always dreamed of playing at the next level or I've always dreamed about playing in the NFL because that's not true. The inspiration to play the sport was something that ran deeper. With my size and the tradition in my family involving the sport, it was sort of an obligation or you were looked at differently.

  Created an Instagram account for his dog, Prince Nino: @lifeofnino

  Also passionate about financial literacy, the environment and social justice

				K'LA	VON	CHA	ISSOI	N'S NF	L RE	GULAR	SEASI	DN DI	EFENS	IVE S	IAIE		S										
							TA	CKLES	5			11	NTERC	EPT	IONS	3		0. F	UME	3			ST			MIS	SC
DATE	TEAM	GP	GS	ΤK	S	Α	TFL	YDS	SK	YDS	QBH	NO	YDS	LG	TD	PD	FF	FR	TD	YDS	TK	S	A	FF	FR	S	Α
2020	Jaguars	16	3	19	12	7	3	13	1.0	8.0	9	0	0	0	0	1	0	0	0	0	0	0	0	0	0	0	0
2021	Jaguars	15	8	31	20	11	3	5	1.0	2.0	4	0	0	0	0	0	0	0	0	0	0	0	0	0	0	0	0
2022	Jaguars	9	0	9	6	3	1	9	1.0	9.0	2	0	0	0	0	0	0	0	0	0	1	1	0	0	0	0	0
2023	Jaguars	13	0	10	7	3	4	18	2.0	11.0	7	0	0	0	0	1	0	0	0	0	0	0	0	0	0	0	0
NFL TO	TALS	53	11	69	45	24	11	45	5.0	30.0	22	0	0	0	0	2	0	0	0	0	1	1	0	0	0	0	0



				K'	LAV	ON	CHAI	SSON'	s nfi	. POST	SEASO	IN DE	FENSI	VE S1	ATI	STICS	}										
							T/	ACKLE	S				NTERO	EPTI	ONS	;		0. F	UME	3			ST			MIS	SC
DATE	TEAM	GP	GS	ΤK	S	Α	TFL	YDS	SK	YDS	QBH	8	YDS	LG	TD	PD	FF	FR	TD	YDS	TK	S	Α	FF	FR	S	Α
2022	Jaguars	2	0	2	1	1	0	0	0.0	0.0	0	0	0	0	0	0	0	0	0	0	1	0	1	0	0	0	0
NFL TO	TALS	2	0	2	1	1	0	0	0.0	0.0	0	0	0	0	0	0	0	0	0	0	1	0	1	0	0	0	0

## SINGLE-GAME HIGHS: DEFENSIVE

**Passes Defensed** 

**Tackles For Loss** 

**Total Tackles** 6 vs. Tennessee Titans, Oct 10, 2021

4 at Houston Texans, Jan 01, 2023

...1 more at 4.

Solo Tackles 3 at Houston Texans, Jan 01, 2023

3 vs. San Francisco 49ers, Nov 21, 2021

...1 more at 3.

Sacks 1.0 at Houston Texans, Jan 01, 2023

1.0 vs. Tennessee Titans, Oct 10, 2021

...1 more at 1.0.

### SINGLE-GAME HIGHS - POSTSEASON: DEFENSIVE

Total Tackles 1 at Kansas City Chiefs, Jan 21, 2023

1 vs. Los Angeles Chargers, Jan 14, 2023

**Solo Tackles** 1 vs. Los Angeles Chargers, Jan 14, 2023

Special Teams Tackles 1 at Washington Commanders, Sep 11, 2022

1 at Pittsburgh Steelers, Oct 29, 2023 1 at Houston Texans, Oct 11, 2020

2 vs. Cincinnati Bengals, Dec 04, 2023

2 vs. Tennessee Titans, Oct 10, 2021

### 2023 GAME-BY-GAME REGULAR-SEASON STATISTICS (JAGUARS)

						T	ACKL	ES			١N	ITERC	EPT	ONS			0. F	UME	3			ST			MIS	С		
DATE	OPPONENT	P/S	TK	S	Α	SK	YDS	TFL	YDS	QBH	NO	YDS	LG	TD	PD	FF	FR	TD	YDS	TK	S	Α	FF	FR	S	Α	W/L	SCORE
09/10	at Colts	Р	0	0	0	0.0	0.0	0	0	0	0	0	0	0	0	0	0	0	0	0	0	0	0	0	0	0	W	31-21
09/17	Chiefs	Р	2	1	1	1.0	7.0	1	7	1	0	0	0	0	0	0	0	0	0	0	0	0	0	0	0	0	L	9-17
09/24	Texans	Р	1	1	0	0.0	0.0	0	0	1	0	0	0	0	0	0	0	0	0	0	0	0	0	0	0	0	L	17-37
10/01	Falcons	Р	0	0	0	0.0	0.0	0	0	1	0	0	0	0	0	0	0	0	0	0	0	0	0	0	0	0	W	23-7
10/08	at Bills	Р	1	0	1	0.0	0.0	0	0	0	0	0	0	0	0	0	0	0	0	0	0	0	0	0	0	0	W	25-20
10/15	Colts	Р	1	1	0	1.0	4.0	1	4	1	0	0	0	0	0	0	0	0	0	0	0	0	0	0	0	0	W	37-20
10/19	at Saints	Р	0	0	0	0.0	0.0	0	0	0	0	0	0	0	0	0	0	0	0	0	0	0	0	0	0	0	W	31-24
10/29	at Steelers	Р	1	1	0	0.0	0.0	0	0	1	0	0	0	0	1	0	0	0	0	0	0	0	0	0	0	0	W	20-10
11/12	49ers	Р	1	1	0	0.0	0.0	0	0	0	0	0	0	0	0	0	0	0	0	0	0	0	0	0	0	0	L	3-34
11/19	Titans	Р	1	0	1	0.0	0.0	0	0	0	0	0	0	0	0	0	0	0	0	0	0	0	0	0	0	0	W	34-14
11/26	at Texans	Р	0	0	0	0.0	0.0	0	0	1	0	0	0	0	0	0	0	0	0	0	0	0	0	0	0	0	W	24-21
12/04	Bengals	Р	2	2	0	0.0	0.0	2	7	1	0	0	0	0	0	0	0	0	0	0	0	0	0	0	0	0	L	31-34+
12/10	at Browns	Р	0	0	0	0.0	0.0	0	0	0	0	0	0	0	0	0	0	0	0	0	0	0	0	0	0	0	L	27-31
2023 TO	TALS	13-0	10	7	3	2.0	11.0	4	18	7	0	0	0	0	1	0	0	0	0	0	0	0	0	0	0	0	8-5	

<sup>+ -</sup> Overtime

## 2022 GAME-BY-GAME REGULAR-SEASON STATISTICS (JAGUARS)

						T	ACKL	ES			11	ITERC	EPTI	ONS			0. F	JMB				ST			MIS	C		
DATE	OPPONENT	P/S	TK	S	Α	SK	YDS	TFL	YDS	QBH	NO	YDS	LG	TD	PD	FF	FR	TD	YDS	TK	S	Α	FF	FR	S	Α	W/L	SCORE
09/11	at Commanders	Р	1	1	0	0.0	0.0	0	0	0	0	0	0	0	0	0	0	0	0	1	1	0	0	0	0	0	L	22-28
09/18	Colts	Р	1	0	1	0.0	0.0	0	0	0	0	0	0	0	0	0	0	0	0	0	0	0	0	0	0	0	W	24-0
09/25	at Chargers	Р	0	0	0	0.0	0.0	0	0	0	0	0	0	0	0	0	0	0	0	0	0	0	0	0	0	0	W	38-10
10/02	at Eagles												NAC	TIVE													L	21-29
10/09	Texans	Р	0	0	0	0.0	0.0	0	0	0	0	0	0	0	0	0	0	0	0	0	0	0	0	0	0	0	L	6-13
10/16	at Colts											INJU	RED	RESE	RVI	Ε											L	27-34
10/23	Giants											INJU	RED	RESE	RVI	Ε											L	17-23
10/30	Broncos											INJU	RED	RESE	RVI	Ε											L	17-21
11/06	Raiders											INJU	RED	RESE	RVI	Ε											W	27-20
11/13	at Chiefs											INJU	RED	RESE	RVI	Ε											L	17-27
11/27	Ravens								INJ	URED	RES	ERVE	- DE	SIGN	ATE	D FO	R RI	ETUF	RN								W	28-27
12/04	at Lions								INJ	URED	RES	ERVE	- DES	SIGN	ATE	D FO	R RI	ETUF	RN								L	14-40
12/11	at Titans	Р	1	0	1	0.0	0.0	0	0	0	0	0	0	0	0	0	0	0	0	0	0	0	0	0	0	0	W	36-22
12/18	Cowboys	Р	0	0	0	0.0	0.0	0	0	1	0	0	0	0	0	0	0	0	0	0	0	0	0	0	0	0	W	40-34+
12/22	at Jets	Р	1	1	0	0.0	0.0	0	0	0	0	0	0	0	0	0	0	0	0	0	0	0	0	0	0	0	W	19-3
01/01	at Texans	Р	4	3	1	1.0	9.0	1	9	1	0	0	0	0	0	0	0	0	0	0	0	0	0	0	0	0	W	31-3
01/07	Titans	Р	1	1	0	0.0	0.0	0	0	0	0	0	0	0	0	0	0	0	0	0	0	0	0	0	0	0	W	20-16
2022 TO	TALS	9-0	9	6	3	1.0	9.0	1	9	2	0	0	0	0	0	0	0	0	0	1	1	0	0	0	0	0	9-8	

<sup>+ -</sup> Overtime

						T	ACKL	ES			II.	ITERC	EPT	IONS	;		0. F	UMB			9	Ì			MIS	C		
DATE	OPPONENT	P/S	TK	S	Α	SK	YDS	TFL	YDS	QBH	NO	YDS	LG	TD	PD	FF	FR	TD	YDS	TK	S.	A I	FF	FR	S	Α	W/L	SCORE
01/14	Chargers	Р	1	1	0	0.0	0.0	0	0	0	0	0	0	0	0	0	0	0	0	0	0	0	0	0	0	0	W	31-30
01/21	at Chiefs	Р	1	0	1	0.0	0.0	0	0	0	0	0	0	0	0	0	0	0	0	1	0	1	0	0	0	0	L	20-27
2022 TO	DTALS	2-0	2	1	1	0.0	0.0	0	0	0	0	0	0	0	0	0	0	0	0	1	0	1	0	0	0	0	1-1	





# ANDRE CISCO 5

**POSITION: SAFETY** HT: 6-0 WT: 210 DOB: 3-23-2000 **COLLEGE: SYRACUSE** HOMETOWN: QUEENS, N.Y. ACQ: D3-'21



andrecisco7



@cincocisco



• Originally drafted by Jacksonville in the third round (65th overall) in the 2021 draft

EXP: 3rd YEAR

#### 2023 (Jaguars)

- 12/10 at CLE: Started at safety and recorded three solo tackles... Saw action on special teams... Left the game in the second half with a
- groin injury 12/4 vs. CIN: Started at safety and played 70 of 73 defensive snaps... Recorded seven total tackles (six solo) and saw action on special
- 11/26 at HOU: Started at safety and played all 60 defensive snaps... Posted three total tackles (one solo) and saw action on special teams 11/19 vs. TEN: Started at safety and recorded five total tackles (one solo) and a 0.5 sack... Saw action on special teams
- 11/12 vs. S.F.: Started at safetý and played all 62 defensive snaps... Recorded four total tackles (two solo) and saw action on special
- 10/29 at PIT: Inactive (hamstring)
  10/19 at N.O.: Started at safety and posted two total tackles (one solo)... Saw action on special teams... Left the game in the second half due to cramps
- 10/15 vs. IND: Started at safety and recorded five solo tackles and one interception for 21 yards... Interception marked his third of the season... Tied for the most interceptions in the NFL... Saw action on special teams

  10/8 at BUF: Started at safety and posted four total tackles (three solo)... Played all 60 defensive snaps and nine snaps on special teams

  10/1 vs. ATL: Started at safety and recorded four solo tackles, one pass defensed and one interception for 18 yards... Saw action on

- 9/24 vs. HOU: Started at safety and posted seven total tackles (four solo)... Played all 56 defensive plays and 11 plays on special teams
- 9/17 vs. K.C.: Started at safety and recorded an interception for the fourth time in his career... Posted two combined tackles and two passes defensed... Saw action on special teams
  • 9/10 at IND: Started at free safety and recorded a forced fumble with a single-game career-high 10 total tackles

### 2022 (Jaguars)

- Started in 15 regular season games after being inactive with a shoulder injury for two, and started both postseason games... In the regular season he posted a career-high 70 tackles (46 solo),10 passes defensed, three interceptions including one 59-yard touchdown return, 1.0 sack, and three solo tackles on special teams... In the postseason he recorded eight tackles (seven solo)... His 59-yard interception for a touchdown was the Jaguars longest interception touchdown return since S Tashaun Gipson recorded a 67-yard return in 2017
   12/22 at NYJ: Started at safety and recorded three tackles (one solo) and 1.0 sack... His sack in the first quarter marked the first of his
- 10/16 at IND: Started at safety and posted a career-high nine tackles, including a career-high six solo
- 10/2 at PHI: Started at safety and recorded three tackles (two solo), one pass defensed, and one interception returned 59 yards for a touchdown... His pick six was the first of his career
- 9/18 vs. IND: Started at safety and recorded a team-high six tackles (four solo) and his first career interception

### 2021 (Jaguars)

- Concluded his rookie season with 21 total tackles, two passes defensed and one forced fumble
- 1/9 vs. IND: Started at safety and recorded four total tackles (three solo) and one forced fumble 12/26 at NYJ: Made the first start of his NFL career... Recorded four total tackles (two solo) and one pass defensed
- 9/12 at HOU: Saw action on defense and special teams in his NFL debut... Recorded one solo tackle

- Played in 24 games at Syracuse
- Finished his career with 136 total tackles (94 solo), 13 interceptions and 29 passes defensed
   Three-year starter for the Orange and two-time All-ACC selection
- His 12 INTs from 2018-19 were the most by any player in college football during that span

- In April of 2023, performed stand-up comedy at a open mic night in New Orleans
   Attended the 2022 and 2023 DUUUVAL Draft Party at Daily's Place as a player panelist
- Has two sisters
- As a senior at IMG Academy, had 15 tackles, one interception, four passes defensed and recovered three fumbles as IMG finished ranked No. 2 in the USA Today Super 25 poll

				AN	IDRE (	CISC	0'S N	FL RE	GULA	R SEA	SON D	EFEN	SIVE	STATI	STIC	S											
							TAC	KLES					NTER	EPTI	ONS			0. F	UME	3			ST			MIS	SC
DATE	TEAM	GP	GS	TK	S	Α	TFL	YDS	SK	YDS	QBH	NO	YDS	LG	TD	PD	FF	FR	TD	YDS	TK	S	Α	FF	FR	S	Α
2021	Jaguars	17	3	21	17	4	0	0	0.0	0.0	0	0	0	0	0	2	1	0	0	0	5	2	3	1	0	0	0
2022	Jaguars	15	15	70	46	24	1	8	1.0	8.0	1	3	72	59t	1	10	0	0	0	0	3	3	0	0	0	0	0
2023	Jaguars	12	12	56	38	18	1	1	0.5	3.5	1	3	39	21	0	4	1	0	0	0	0	0	0	0	0	0	0
NFL TO	TALS	44	30	147	101	46	2	9	1.5	11.5	2	6	111	59T	1	16	2	0	0	0	8	5	3	1	0	0	0



					AN	DR	E CISI	co's N	FL P	ISTSE	ASON	DEFE	NSIVE	STAT	ISTI	CS											
							T	ACKLE	S			I	NTERO	EPTI	ONS	;		0. F	UME	}			ST			MIS	C
DATE	TEAM	GP	GS	TK	S	Α	TFL	YDS	SK	YDS	QBH	8	YDS	LG	TD	PD	FF	FR	TD	YDS	TK	S	Α	FF	FR	S	Α
2022	Jaguars	2	2	8	7	1	0	0	0.0	0.0	0	0	0	0	0	1	0	0	0	0	0	0	0	0	0	0	0
NFL TO	TALS	2	2	8	7	1	0	0	0.0	0.0	0	0	0	0	0	1	0	0	0	0	0	0	0	0	0	0	0

# SINGLE-GAME HIGHS: DEFENSIVE

**Total Tackles** 10 at Indianapolis Colts, Sep 10, 2023 Tackles For Loss 1 vs. Atlanta Falcons, Oct 01, 2023 9 at Indianapolis Colts, Oct 16, 2022 1 at New York Jets, Dec 22, 2022 Solo Tackles 7 at Indianapolis Colts, Sep 10, 2023 1 vs. Indianapolis Colts, Oct 15, 2023 Interceptions 7 vs. New York Giants, Oct 23, 2022 1 vs. Atlanta Falcons, Oct 01, 2023 1.0 at New York Jets, Dec 22, 2022 ...4 more at 1. Sacks 59 at Philadelphia Eagles, Oct 02, 2022 0.5 vs. Tennessee Titans, Nov 19, 2023 **Interception Return Yards Passes Defensed** 2 vs. Kansas City Chiefs, Sep 17, 2023 21 vs. Indianapolis Colts, Oct 15, 2023 **Special Teams Tackles** 1 vs. Dallas Cowboys, Dec 18, 2022 2 vs. Baltimore Ravens, Nov 27, 2022 ...1 more at 2. 1 at Philadelphia Eagles, Oct 02, 2022 ...6 more at 1. Forced Fumbles 1 at Indianapolis Colts, Sep 10, 2023 Special Teams Forced Fumbles 1 at Tennessee Titans, Dec 12, 2021

#### SINGLE-GAME HIGHS - POSTSEASON: DEFENSIVE

Total Tackles 4 at Kansas City Chiefs, Jan 21, 2023 **Passes Defensed** 1 vs. Los Angeles Chargers, Jan 14, 2023 4 vs. Los Angeles Chargers, Jan 14, 2023 Solo Tackles 4 vs. Los Angeles Chargers, Jan 14, 2023

### 2023 GAME-BY-GAME REGULAR-SEASON STATISTICS (JAGUARS)

						TA	CKLE	S			IN	TERC	EPT	ONS			0. F	UMB	}			ST			MIS	С		
DATE	OPPONENT	P/S	TK	S	Α	SK	YDS	TFL	YDS	QBH	NO	YDS	LG	TD	Б	FF	FR	TD	YDS	TK	S	A	FF	FR	S	Α	W/L	SCORE
09/10	at Colts	S	10	7	3	0.0	0.0	0	0	0	0	0	0	0	0	1	0	0	0	0	0	0	0	0	0	0	W	31-21
09/17	Chiefs	S	2	1	1	0.0	0.0	0	0	0	1	0	0	0	2	0	0	0	0	0	0	0	0	0	0	0	L	9-17
09/24	Texans	S	7	4	3	0.0	0.0	0	0	0	0	0	0	0	0	0	0	0	0	0	0	0	0	0	0	0	L	17-37
10/01	Falcons	S	4	4	0	0.0	0.0	1	1	0	1	18	18	0	1	0	0	0	0	0	0	0	0	0	0	0	W	23-7
10/08	at Bills	S	4	3	1	0.0	0.0	0	0	0	0	0	0	0	0	0	0	0	0	0	0	0	0	0	0	0	W	25-20
10/15	Colts	S	5	5	0	0.0	0.0	0	0	0	1	21	21	0	1	0	0	0	0	0	0	0	0	0	0	0	W	37-20
10/19	at Saints	S	2	1	1	0.0	0.0	0	0	0	0	0	0	0	0	0	0	0	0	0	0	0	0	0	0	0	W	31-24
10/29	at Steelers										(	N IN	ACTI	VE L	IST												W	20-10
11/12	49ers	S	4	2	2	0.0	0.0	0	0	0	0	0	0	0	0	0	0	0	0	0	0	0	0	0	0	0	L	3-34
11/19	Titans	S	5	1	4	0.5	3.5	0	0	1	0	0	0	0	0	0	0	0	0	0	0	0	0	0	0	0	W	34-14
11/26	at Texans	S	3	1	2	0.0	0.0	0	0	0	0	0	0	0	0	0	0	0	0	0	0	0	0	0	0	0	W	24-21
12/04	Bengals	S	7	6	1	0.0	0.0	0	0	0	0	0	0	0	0	0	0	0	0	0	0	0	0	0	0	0	L	31-34+
12/10	at Browns	S	3	3	0	0.0	0.0	0	0	0	0	0	0	0	0	0	0	0	0	0	0	0	0	0	0	0	L	27-31
2023 TC	TALS	12-12	56	38	18	0.5	3.5	1	1	1	3	39	21	0	4	1	0	0	0	0	0	0	0	0	0	0	8-5	

<sup>+ -</sup> Overtime

#### 2022 GAME-BY-GAME REGULAR-SEASON STATISTICS (JAGUARS)

						TA	CKLE	S			IN	TERC	EPTI	ONS			0. Fl	JME	3		9	ìΤ			MIS	C		
DATE	OPPONENT	P/S	TK	S	Α	SK	YDS	TFL	YDS	QBH	NO	YDS	LG	TD	PD	FF	FR	TD	YDS	TK	S	Α	FF	FR	S	Α	W/L	SCORE
09/11	at Commanders	S	5	5	0	0.0	0.0	0	0	0	0	0	0	0	0	0	0	0	0	0	0	0	0	0	0	0	L	22-28
09/18	Colts	S	6	4	2	0.0	0.0	0	0	0	1	1	1	0	1	0	0	0	0	0	0	0	0	0	0	0	W	24-0
09/25	at Chargers	S	4	2	2	0.0	0.0	0	0	0	0	0	0	0	0	0	0	0	0	1	1	0	0	0	0	0	W	38-10
10/02	at Eagles	S	3	2	1	0.0	0.0	0	0	0	1	59	59	1	1	0	0	0	0	1	1	0	0	0	0	0	L	21-29
10/09	Texans	S	2	1	1	0.0	0.0	0	0	0	0	0	0	0	0	0	0	0	0	0	0	0	0	0	0	0	L	6-13
10/16	at Colts	S	9	6	3	0.0	0.0	0	0	0	0	0	0	0	0	0	0	0	0	0	0	0	0	0	0	0	L	27-34
10/23	Giants	S	8	7	1	0.0	0.0	0	0	0	0	0	0	0	1	0	0	0	0	0	0	0	0	0	0	0	L	17-23
10/30	Broncos	S	4	3	1	0.0	0.0	0	0	0	0	0	0	0	1	0	0	0	0	0	0	0	0	0	0	0	L	17-21
11/06	Raiders	S	6	2	4	0.0	0.0	0	0	0	0	0	0	0	1	0	0	0	0	0	0	0	0	0	0	0	W	27-20
11/13	at Chiefs	S	3	3	0	0.0	0.0	0	0	0	1	8	8	0	2	0	0	0	0	0	0	0	0	0	0	0	L	17-27
11/27	Ravens	S	7	6	1	0.0	0.0	0	0	0	0	0	0	0	2	0	0	0	0	0	0	0	0	0	0	0	W	28-27
12/04	at Lions									·		IN	ACTI	VE					·					·			L	14-40
12/11	at Titans											IN	ACTI	VE													W	36-22
12/18	Cowboys	S	4	2	2	0.0	0.0	0	0	0	0	0	0	0	0	0	0	0	0	1	1	0	0	0	0	0	W	40-34+
12/22	at Jets	S	3	1	2	1.0	8.0	1	8	1	0	4	4	0	0	0	0	0	0	0	0	0	0	0	0	0	W	19-3
01/01	at Texans	S	1	1	0	0.0	0.0	0	0	0	0	0	0	0	0	0	0	0	0	0	0	0	0	0	0	0	W	31-3
01/07	Titans	S	5	1	4	0.0	0.0	0	0	0	0	0	0	0	1	0	0	0	0	0	0	0	0	0	0	0	W	20-16
2022 TO	TALS	15-15	70	46	24	1.0	8.0	1	8	1	3	72	59T	1	10	0	0	0	0	3	3	0	0	0	0	0	9-8	

<sup>+ -</sup> Overtime



1 vs. Indianapolis Colts, Jan 09, 2022

3 at Kansas City Chiefs, Jan 21, 2023

						T	ACKL	ES			IN	ITERC	EPT	IONS	;		0. F	UMB	3		9	ĬΤ			MIS	C		
DATE	OPPONENT	P/S	TK	S	Α	SK	YDS	TFL	YDS	QBH	NO	YDS	LG	TD	PD	FF	FR	TD	YDS	TK	S	A	FF	FR	S	Α	W/L	SCORE
01/14	Chargers	S	4	4	0	0.0	0.0	0	0	0	0	0	0	0	1	0	0	0	0	0	0	0	0	0	0	0	W	31-30
01/21	at Chiefs	S	4	3	1	0.0	0.0	0	0	0	0	0	0	0	0	0	0	0	0	0	0	0	0	0	0	0	L	20-27
2022 TO	TALS	2-2	8	7	1	0.0	0.0	0	0	0	0	0	0	0	1	0	0	0	0	0	0	0	0	0	0	0	1-1	



# EZRA CLEVELAND 76

**POSITION: OFFENSIVE LINEMAN** HT: 6-6 WT: 312 DOB: 5-8-1998

**COLLEGE: BOISE STATE** 

HOMETOWN: SPANAWAY, WASH.

ACQ: T (MIN)-'23 EXP: 4th YEAR



### **KEY TRANSACTIONS:**

- Selected in the second round (No. 58 overall) in the 2020 NFL Draft on 4/24/21.
  Acquired via trade by Jacksonville on 10/31/23

#### PRO

#### 2023 (Jaguars)

- 12/10 at CLE: Started at left tackle and saw action on special teams... Left the game with a knee injury
  12/4 vs. CIN: Started at left guard and played all 69 offensive snaps... Saw action on six special teams plays
  11/26 at HOU: Replaced Cam Robinson on the offensive line for the remainder of the game due to injury in the first quarter... Saw action on special teams 11/19 vs. TEN: Saw action on the offensive line and on special teams
- 11/12 vs. S.F.: Saw action on special teams in Jaguars debut

#### 2023 (Minnesota Vikings)

- Missed Week 7 and 8 due to injury.
  Started at LG Weeks 1-6, appearing in 100% of the team's offensive snaps before leaving Week 6 at Chicago (10/15) with an injury.

### 2022 (Minnesota Vikings)

- Started all 17 games at LG on the season, appearing in all but one snap, missing one vs. Dallas (11/20), blocking for Kirk Cousins who set a team record for passing attempts (698) and totaling the second-most completions (424) and passing yards (4,547) in club history.
   Paved the way for Dalvin Cook to secure his fourth 1,000-yard rushing season, tying him for the second-most in team history with Robert
- Smith, trailing only Adrian Peterson (7).

#### 2021 (Minnesota Vikings)

- Started all 17 games at LG and played all 1,082 offensive snaps in 2021, joining RT Brian O'Neill as the only Vikings to do so on offense.
  Started his 10th career game at Cincinnati (9/12) in Week 1.
  Started at Arizona (9/19) and helped Dalvin Cook to a 131-yard rushing day.
  Started vs. Seattle (9/26) and helped team to first win of the season, posting a 100-yard rusher (Alexander Mattison, 112), a 100-yard receiver (Justin Jefferson, 118) and a 300-yard passer (Kirk Cousins, 323) for the first time on the season.
  Started at Carolina (10/17) and helped offense to a 100+ yard RB (Cook, 140), WR (Thielen, 126) and 300+ yard QB (Cousins, 373) in an OT

#### 2020 (Minnesota Vikings)

- Appeared in 13 games (9 starts) at RG as the Vikings offense totaled the seventh-most rushing yards (2,283) and the second-most scrimmage yards (6,548) in team history.
  Made NFL debut at Indianapolis (9/20) in Week 2.
  Made first career start vs. Atlanta (10/18) and went on to start next three games before being injured vs. Dallas and Carolina.
  Returned to action and helped the Vikings record 420 total net yards of offense vs. Jacksonville (12/6) in an OT win.
  Started the final five straight games of the season.
  Vikings ranked foruth in NFL total offense, a 12-spot jump from 2019 and scored 55 offensive touchdowns, the second-best mark in team history behind the 1998 squad

- Vikings ranked foruth in NFL total offense, a 12-spot jump from 2019 and scored 55 offensive touchdowns, the second-best mark in team history behind the 1998 squad.
  Helped RB Dalvin Cook rush for 1,557 yards, the third-best mark in Vikings history and the second-most in the NFL for the year. Cook had 16 rushing TDs, the second-best season mark in Vikings history, and earned a second-straight Pro Bowl berth.
  Cook tied a team record in win at Green Bay (11/1) by scoring four touchdowns in a game (three rushing, one receiving), only the third time in Vikings history the feat has been accomplished, and tied the team record with three rushing touchdowns in a game.
  Helped rookie WR Justin Jefferson rewrite the NFL and team record book with an NFL post-merger record 1,400 yards receiving and a team-record 88 catches en route to Second-Team Associated Press All-Pro honors and a Pro Bowl berth.
  Protected QB Kirk Cousins as he threw for a career-high 35 TD passes and a 105.0 passer rating, the second-most touchdown passes in a season by a Vikings QB and the first time in team history a QB had consecutive seasons with a 100+ passer rating.

- Started in all 40 of his college games after redshirting in 2016.
  Two-time First-Team All-Mountain West in 2018 and '19 and honorable mention in 2017 as a redshirt freshman.
  Boise State played in Mountain West Championship Game each season, winning conference title in 2017 and 2019.
  Helped Broncos to 12-2 mark in 2019, with the only losses coming at BYU and in Las Vegas Bowl to Washington.
  Squad went 10-3 in 2018 and 11-3 in 2017, winning Las Vegas Bowl over Oregon.
  Blocked for Mountain West Freshman of the Year, RB George Holani, in 2019.

  Bursing bit time as a Person belond extended the toam's create of houring a 1000 yeard support to 12 consecutive so

- During his time as a Bronco, helped extended the team's streak of having a 1,000-yard rusher to 12 consecutive seasons. Alexander Mattison's rushing totals benefited from Cleveland in 2017 (1,086) and 2018 (1,415).
- Protected Mountain West Player of the Year, QB Brett Rypien, and the nation's 18th-ranked passing offense (292 ypg) in 2018.



• Started 14 games as a redshirt freshman while the Broncos finished second on the Mountain West in scoring (32.5 ppg).

### PERSONAL

- Earned academic All-Mountain West honors in 2017.
  One of 58 players that virtually attended the 2020 NFL Draft.
  Highest-drafted Boise State Bronco since Leighton Vander Esch was selected by Dallas in the first round of 2018 NFL Draft.
  Led the OL group at the NFL Combine with his 4.46 20-yard shuttle and 7.26 3-cone drill. Ran a 4.93 40-yard dash (third among OL) and 30 bench press reps (fifth among OL).
- Majored in construction management.
- Born three weeks premature but weighed 11 pounds at birth.
  Grew up in Spanaway, Washington, a suburb of Tacoma.

			Z	ZRA CLEVELAND'S NFL REGULAR SEASON STATISTICS
DATE	TEAM	GP	GS	
2020	Vikings	13	9	
2021	Vikings	17	17	
2022	Vikings	17	17	
2023	Vikings	6	6	
				Went from Minnesota to Jacksonville.
2023	Jaguars	5	2	
2023	TOTAL	11	8	
NFL TO	TALS	58	51	

				EZRA CLEVELAND'S NFL POSTSEASON STATISTICS
DATE	TEAM	GP	GS	
2022	Vikings	1	1	
NFL TO	TALS	1	1	

### 2023 GAME-BY-GAME REGULAR-SEASON STATISTICS (VIKINGS/JAGUARS)

DATE	OPPONENT	P/S		W/L	SCORE
09/10	Buccaneers	S		L	17-20
09/14	at Eagles	S		L	28-34
09/24	Chargers	S		L	24-28
10/01	at Panthers	S		W	21-13
10/08	Chiefs	S		L	20-27
10/15	at Bears	S		W	19-13
10/23	49ers		ON INACTIVE LIST	W	22-17
10/29	at Packers		ON INACTIVE LIST	W	24-10
			Went from <b>Vikings</b> to <b>Jaguars</b> .		
11/12	49ers	Р		L	3-34
11/19	Titans	Р		W	34-14
11/26	at Texans	Р		W	24-21
12/04	Bengals	S		L	31-34+
12/10	at Browns	S		L	27-31
2023 TO	OTALS	11-8		6-7	

<sup>+ -</sup> Overtime

## 2022 GAME-BY-GAME REGULAR-SEASON STATISTICS (VIKINGS)

DATE	OPPONENT	P/S	W/L	SCOR
09/11	Packers	S	W	23-7
09/19	at Eagles	S	L	7-24
09/25	Lions	S	W	28-24
10/02	at Saints	S	W	28-25
10/09	Bears	S	W	29-22
10/16	at Dolphins	S	W	24-16
10/30	Cardinals	S	W	34-26
11/06	at	S	W	20-17
	Commanders			
11/13	at Bills	S	W	33-30+
11/20	Cowboys	S	L	3-40
11/24	Patriots	S	W	33-26
12/04	Jets	S	W	27-22
12/11	at Lions	S	L	23-34
12/17	Colts	S	W	39-36+
12/24	Giants	S	W	27-24
01/01	at Packers	S	L	17-41
01/08	at Bears	S	W	29-13
2022 TO	OTALS	17-17	13-4	

<sup>+ -</sup> Overtime



# 2022 GAME-BY-GAME POSTSEASON STATISTICS (VIKINGS)

DATE	OPPONENT	P/S	W/L	SCORE
01/15	Giants	S	L	24-31
2022 TO	TALS	1-1	0-1	



# LOGAN COOKE 9

**POSITION: PUNTER** HT: 6-5 WT: 230 DOB: 7-28-1995 **COLLEGE: MISSISSIPPI STATE** HOMETOWN: DARBUN, MISS. ACQ: D7B-'18



@LoganCooke2



@logancooke9



# **KEY TRANSACTIONS**

• Originally drafted by Jacksonville in the seventh round (147th overall) of the 2018 draft

EXP: 6th YEAR

Since net punting average began being tracked in 1976, Cooke's career 43.2 net punting average is the highest in NFL history (min. 250 punts).

#### 2023 (Jaguars)

- 12/10 at CLE: Punted seven times for 321 yards with two punts downed inside the 20
  12/4 vs. CIN: Punted five times for 203 yards with two punts downed inside the 20
  11/26 at HOU: Punted twice for 77 yards with both punts downed inside the 20
  11/19 vs. TEN: Punted twice for 103 yards with one punt downed inside the 20
  11/12 vs. S.F.: Punted five times for 268 yards

- 10/29 at PIT: Punted three times for 131 yards with two punts downed inside the 20... Ranks second for the most punts inside the 20 (20)
- 10/19 at N.O.: Punted five times for 224 yards with four punts downed inside the 20... Successfully converted his sixth-career fake punt for a first down
- 10/15 vs. IND: Punted four times for 203 yards with one punt downed inside the 20... Ranks second in the NFL for punts inside the 20
- 10/8 at BUF: Punted five times for 247 yards with three punts downed inside the 20. It was second in the Ni 2 for punts inside the 20 10/1 vs. ATL: Punted five times for 247 yards with three punts were downed inside the 20... two of three punts were downed inside the 10 9/24 vs. HOU: Punted twice for 94 yards, one of two punts was downed inside the 20

- 9/17 vs. K.C.: Punted five times for 243 yards, four of five punts were downed inside the 20
  9/10 at IND: Punted five times for 223 yards, two of which were downed inside the 20... One punt was downed at the 6 yard line by S **Daniel Thomas**

#### 2022 (Jaguars)

- Was voted a captain for the 2022 season
  Saw action in 17 regular season games and two postseason games... In the regular season he totaled 58 punts for 2,862 yards (49.3 average), and 24 punts inside the 20... In the postseason he totaled seven punts for 315 yards and three inside the 20
  1/21 at K.C.: Punted four times for 191 yards with a long of 58... Two punts were downed inside the 20, including one punt downed at the 2 yard line by S Daniel Thomas
  1/1 at HoU: Punted five times for 217 yards with a long of 57... Four punts were downed inside the 20... One punt was downed at the 1 yard line by CR Chris Claybrooks
- yard line by CB Chris Claybrooks

  11/27 vs. BAL: Punted three times for 206 yards with a long of 70 yards, a season high... The second-longest career punt... One punt was downed inside the 20... Recorded a career high gross punting average (68.7) and net punting average (55.3)

  10/2 at PHI: Punted three times for 160 yards with a long of 61 yards... Cooke's net average of 52.7 was the best in the NFL in Week 4

#### 2021 (Jaguars)

- Handled the punting duties in 15 games and punted 64 times for a net average of 43.6 and a gross average of 47.3... He also placed 28
- punts inside the 20
  12/5 at LAR: Punted five times for 247 yards placing all five of his punts inside the 20... Cooke's net average of 49.4 was the third-highest
- in a single game in his career... Had a 68-yard punt downed on the 1-yard line
  11/28 vs. ATL: Punted three times for 130 yards, placing two of his three punts inside the 20... Cooke became the fourth punter in
- franchise history to down at least 100 punts inside the 20

   9/12 at HOU: Punted six times for 297 yards... Cooke's net punting average of 46.7 was the best among all punters in the NFL in Week 1

#### 2020 (Jaguars)

- Handled the team's punting duties in 14 games, punting 56 times for a gross punting average of 47.7, the second-highest season average
  in franchise history... His 43.4 net punting average was the third-highest in the AFC and is also the second-highest season average in

- 9/24 vs. MIA: Punted three times for 157 yards, including a 63-yard punt
  10/11 at HOU: Punted three times for 143 yards (44.7 net avg.) which were all downed inside the 20
  11/22 vs. PIT: Punted six times for 324 yards (54.0 gross avg. and 47.5 net avg.) and placed one punt inside the 20... Had a season-long 67-yard punt

#### 2019 (Jaguars)

- Finished the season with career-highs in gross punting average (46.8) and net punting average (44.5)... His 44.5 net punting average led all
- NFL punters (min. 10 punts) and set a new franchise record... Completed two passes for 16 yards
  12/15 at OAK: Punted five times for 248 yards (49.6 gross avg.), including two punts inside the 20 and a season-long punt of 66 yards
  12/22 at ATL: Punted five times for 254 yards (50.8 gross avg.), including one downed inside the 20... Completed one pass for 7 yards to S

## 2018 (Jaguars)

• Downed 37 punts inside the 20, a franchise record and the third-most in the NFL... Punted 86 times, placing 43.0 percent of his punts inside the 20, the highest mark by a rookie in franchise history



Cody Davis on a fake punt that resulted in a first down in the second quarter

#### COLLEGE

- · Appeared in 45 career games serving as the primary punter his last three years and the primary kickoff specialist as a senior and
- Averaged 41.7 yards per punt during his career, which ranked seventh in school history
   Of his 150 punts 35 traveled more than 50 yards, and 60 were pinned inside the 20

### **PERSONAL**

- Married the former Mary Menger Jones in February 2020, the couple has one son named Cooper born in 2021
  Attended Columbia (Miss.) Academy
  All-state punter tallied 24 punts for an average of 44.2 yards in his senior season, while also seeing action at wide receiver and defensive
- Avid hunter and fisherman, who also owns an outdoorsman company that specializes in turkey calls
- Involved with the Catch-A-Dream Foundation, which takes children with life-threatening illnesses on hunting and fishing adventures of a lifetime
- After he and his wife learned of the limitations Kenyans have to clean water, they partnered with Zoe Ministries in the summer of 2021 to help fund the drilling of a water well in a remote village on the Kenya-Uganda border

				LOGAN CO	OKE'S NFL	REGULAR SE	ASON PUNT	ING STATISTIC	S				
DATE	TEAM	GP	NO.	YDS.	AVG.	OPP. RET.	YDS.	NET YDS.	AVG.	ТВ	IN20	LG	вк
2018	Jaguars	16	86	3,872	45.0	37	184	3,548	41.3	7	37	72	0
2019	Jaguars	16	75	3,507	46.8	24	127	3,340	44.5	2	25	66	0
2020	Jaguars	14	56	2,669	47.7	26	148	2,421	43.2	5	19	67	0
2021	Jaguars	15	64	3,026	47.3	22	173	2,833	43.6	1	28	68	1
2022	Jaguars	17	58	2,862	49.3	29	203	2,539	43.8	6	24	70	0
2023	Jaguars	13	53	2,497	47.1	18	125	2,292	43.2	4	27	62	0
NFL TO	TALS	91	392	18,433	47.0	156	960	16,973	43.2	25	160	72	1

				LOGAN	N COOKE'S N	FL POSTSEAS	SON PUNTIN	G STATISTIC	S				
DATE	TEAM	GP	NO.	YDS.	AVG.	OPP. RET.	YDS.	NET YDS.	AVG.	ТВ	IN20	LG	вк
2022	Jaguars	2	7	315	45.0	3	23	292	41.7	0	3	58	0
NFL TO	TALS	2	7	315	45.0	3	23	292	41.7	0	3	58	0

### **SINGLE-GAME HIGHS: PUNTER**

Punts	9 at Houston Texans, Dec 30, 2018 9 vs. Pittsburgh Steelers, Nov 18, 2018	Inside the 20	5 at Los Angeles Rams, Dec 05, 2021 5 at Indianapolis Colts, Nov 14, 2021
Gross Punting Yards	449 at Houston Texans, Dec 30, 2018 415 vs. Pittsburgh Steelers, Nov 18, 2018	Pass Attempts	1 at Atlanta Falcons, Dec 22, 2019 1 vs. Los Angeles Chargers, Dec 08, 2019
Gross Punting Avg	68.7 vs. Baltimore Ravens, Nov 27, 2022		1 more at 1.
	59.0 at New York Jets, Dec 26, 20211 more at 59.0.	Pass Completions	1 at Atlanta Falcons, Dec 22, 2019 1 vs. Los Angeles Chargers, Dec 08, 2019
Net Punting Yards	393 at Houston Texans, Dec 30, 2018		1 more at 1.
	342 vs. Pittsburgh Steelers, Nov 18, 2018	Yards Passing	9 vs. Los Angeles Chargers, Dec 08, 2019
Net Punting Avg	55.3 vs. Baltimore Ravens, Nov 27, 2022		7 at Atlanta Falcons, Dec 22, 2019
	53.3 vs. Atlanta Falcons, Oct 01, 2023	Special Teams Tackles	1 vs. Houston Texans, Dec 19, 2021
Longest Punts	72 vs. Washington Redskins, Dec 16, 2018 70 vs. Baltimore Ravens, Nov 27, 2022		1 vs. Arizona Cardinals, Sep 26, 20211 more at 1.

## SINGLE-GAME HIGHS - POSTSEASON: PUNTER

Punts	4 at Kansas City Chiefs, Jan 21, 2023	Net Punting Avg	42.0 at Kansas City Chiefs, Jan 21, 2023
Gross Punting Yards	3 vs. Los Angeles Chargers, Jan 14, 2023 191 at Kansas City Chiefs, Jan 21, 2023 124 vs. Los Angeles Chargers, Jan 14, 2023	Longest Punts Inside the 20	41.3 vs. Los Angeles Chargers, Jan 14, 2023 46 vs. Los Angeles Chargers, Jan 14, 2023 2 at Kansas City Chiefs, Jan 21, 2023
Gross Punting Avg	47.8 at Kansas City Chiefs, Jan 21, 2023 41.3 vs. Los Angeles Chargers, Jan 14, 2023	morae are 20	1 vs. Los Angeles Chargers, Jan 14, 2023
Net Punting Yards	168 at Kansas City Chiefs, Jan 21, 2023 124 vs. Los Angeles Chargers, Jan 14, 2023		

						OPP.		NET							
DATE	OPPONENT		NO.	YDS.	AVG.	RET.	YDS.	YDS.	AVG	ТВ	IN20	LG	BK	W/L	SCORE
09/10	at Colts	Р	5	223	44.6	2	20	203	40.6	0	2	52	0	W	31-21
09/17	Chiefs	Р	5	243	48.6	3	8	235	47.0	0	4	57	0	L	9-17
09/24	Texans	Р	2	94	47.0	0	0	74	37.0	1	1	54	0	L	17-37
10/01	Falcons	Р	3	160	53.3	0	0	160	53.3	0	3	59	0	W	23-7
10/08	at Bills	Р	5	247	49.4	2	9	218	43.6	1	3	60	0	W	25-20
10/15	Colts	Р	4	203	50.8	2	13	190	47.5	0	1	62	0	W	37-20
10/19	at Saints	Р	5	224	44.8	0	0	224	44.8	0	4	54	0	W	31-24
10/29	at Steelers	Р	3	131	43.7	0	0	111	37.0	1	2	54	0	W	20-10
11/12	49ers	Р	5	268	53.6	4	30	218	43.6	1	0	62	0	L	3-34
11/19	Titans	Р	2	103	51.5	1	15	88	44.0	0	1	54	0	W	34-14
11/26	at Texans	Р	2	77	38.5	0	0	77	38.5	0	2	42	0	W	24-21
12/04	Bengals	Р	5	203	40.6	2	11	192	38.4	0	2	43	0	L	31-34+
12/10	at Browns	Р	7	321	45.9	2	19	302	43.1	0	2	57	0	L	27-31
2023 TO	TALS	13	53	2,497	47.1	18	125	2,292	43.2	4	27	62	0	8-5	

<sup>+ -</sup> Overtime

## 2022 GAME-BY-GAME REGULAR-SEASON STATISTICS (JAGUARS)

						OPP.		NET							
DATE	OPPONENT		NO.	YDS.	AVG.	RET.	YDS.	YDS.	AVG	TB	IN20	LG	BK	W/L	SCORE
09/11	at Commanders	Р	3	150	50.0	2	22	128	42.7	0	1	61	0	L	22-28
09/18	Colts	Р	5	228	45.6	3	19	189	37.8	1	1	55	0	W	24-0
09/25	at Chargers	Р	1	56	56.0	1	6	50	50.0	0	1	56	0	W	38-10
10/02	at Eagles	Р	3	160	53.3	1	2	158	52.7	0	0	61	0	L	21-29
10/09	Texans	Р	3	159	53.0	2	13	146	48.7	0	1	62	0	L	6-13
10/16	at Colts	Р	3	151	50.3	2	19	132	44.0	0	1	61	0	L	27-34
10/23	Giants	Р	2	106	53.0	1	2	104	52.0	0	0	57	0	L	17-23
10/30	Broncos	Р	6	287	47.8	4	22	245	40.8	1	4	63	0	L	17-21
11/06	Raiders	Р	3	163	54.3	3	29	134	44.7	0	0	60	0	W	27-20
11/13	at Chiefs	P	6	281	46.8	2	11	230	38.3	2	2	63	0	L	17-27
11/27	Ravens	Р	3	206	68.7	0	0	166	55.3	2	1	70	0	W	28-27
12/04	at Lions	Р	3	137	45.7	2	20	117	39.0	0	1	54	0	L	14-40
12/11	at Titans	Р	3	133	44.3	3	4	129	43.0	0	1	49	0	W	36-22
12/18	Cowboys	Р	3	160	53.3	1	16	144	48.0	0	0	61	0	W	40-34+
12/22	at Jets	Р	2	64	32.0	0	0	64	32.0	0	2	38	0	W	19-3
01/01	at Texans	Р	5	217	43.4	1	16	201	40.2	0	4	57	0	W	31-3
01/07	Titans	Р	4	204	51.0	1	2	202	50.5	0	4	56	0	W	20-16
2022 TO	TALS	17	58	2,862	49.3	29	203	2,539	43.8	6	24	70	0	9-8	

<sup>+ -</sup> Overtime

						OPP.		NET							
DATE	OPPONENT		NO.	YDS.	AVG.	RET.	YDS.	YDS.	AVG	TB	IN20	LG	BK	W/L	SCORE
01/14	Chargers	Р	3	124	41.3	0	0	124	41.3	0	1	46	0	W	31-30
01/21	at Chiefs	Р	4	191	47.8	3	23	168	42.0	0	2	58	0	L	20-27
2022 TO	TALS	2	7	315	45.0	3	23	292	41.7	0	3	58	0	1-1	



# **ELIJAH COOKS** 14

**POSITION: WIDE RECEIVER** HT: 6-4 WT: 215 DOB: 10-13-1998 **COLLEGE: SAN JOSE STATE** HOMETOWN: ATASCADERO, CALIF. ACQ: FA-'23



ElijahCooks



elijah\_cooks



• Originally signed as an undrafted free agent with Jacksonville on 5/1/23

EXP: R

#### 2023 (Jaguars)

- 12/10 at CLE: Saw action at wide receiver and on special teams
- 12/4 vs. CIN: Inactive
- 11/26 at HOU: Inactive 11/19 vs. TEN: Inactive
- 11/12 vs. S.F.: Saw action at wide receiver and on special teams 10/29 at PIT: Saw action at wide receiver and on special teams
- 10/19 at N.O.: Saw action at wide receiver and on special teams
- 10/15 vs. IND: Saw action at wide receiver and on special teams in NFL debut
- 10/8 at BUF: Inactive
- 10/1 vs. ATL: Inactive 9/24 vs. HOU: Inactive

- 9/17 vs. K.C.: Inactive
   9/10 at IND: Inactive

#### COLLEGE

- Was selected to the 2022 All-Mountain West First Team
- In his final collegiate season at San Jose State, recorded a career-high in both touchdowns (10) and receiving yards (1,076) in 12 games
   Playing for Nevada from 2017-2021, Cooks appeared in 39 games, recorded 1,478 yards on 115 receptions and scored 18 touchdowns

### PERSONAL

Majored in Sociology

Lists Kobe Bryant as his sports hero

His father, Adrian, played football at Fresno State and his sister, Mariah, played basketball at Washington State

	ELIJAH COOKS' NFL REGULAR SEASON RUSHING/RECEIVING STATISTICS												
					REC	EIVING				RU:	SHING		
DATE	TEAM	GP	GS	NO.	YDS.	AVG.	LG	TD	NO.	YDS.	AVG.	LG	TD
2023	Jaguars	5	0	0	0	0.0	0	0	0	0	0.0	0	0
NFL TO	NFL TOTALS 5 0 0 0 0.0 0 0 0 0.0 0								0				


			ELIJA	H COOKS' NF	L REGULAR	SEASON RI	ETURN STATI	STICS				
			KICKOFF	RETURNS					<b>PUNT RETU</b>	RNS		
DATE	TEAM	RET.	YDS.	AVG.	LG	TD	NO.	FC	YDS.	AVG.	LG	TD
2023	Jaguars	0	0	0.0	0	0	0	0	0	0.0	0	0
NFL TO	TALS	0	0	0.0	0	0	0	0	0	0.0	0	0

### 2023 GAME-BY-GAME REGULAR-SEASON STATISTICS (JAGUARS)

				REC	EIVING				RU:	SHING				
DATE	OPPONENT	P/S	NO.	YDS.	AVG.	LG	TD	NO.	YDS.	AVG.	LG	TD	W/L	SCORE
09/10	at Colts					40	INACTIVE	LIST					W	31-21
09/17	Chiefs					40	I INACTIVE	LIST					L	9-17
09/24	Texans					40	I INACTIVE	LIST					L	17-37
10/01	Falcons					40	I INACTIVE	LIST					W	23-7
10/08	at Bills					40	I INACTIVE	LIST					W	25-20
10/15	Colts	Р	0	0	0.0	0	0	0	0	0.0	0	0	W	37-20
10/19	at Saints	Р	0	0	0.0	0	0	0	0	0.0	0	0	W	31-24
10/29	at Steelers	Р	0	0	0.0	0	0	0	0	0.0	0	0	W	20-10
11/12	49ers	Р	0	0	0.0	0	0	0	0	0.0	0	0	L	3-34
11/19	Titans					40	INACTIVE	LIST					W	34-14
11/26	at Texans					40	I INACTIVE	LIST					W	24-21
12/04	Bengals					40	I INACTIVE	LIST					L	31-34+
12/10	at Browns	Р	0	0	0.0	0	0	0	0	0.0	0	0	L	27-31
2023 TO	TALS	5-0	0	0	0.0	0	0	0	0	0.0	0	0	8-5	

+ - Overtime





# EVAN ENGRAM 17

**POSITION: TIGHT END** HT: 6-3 WT: 240 DOB: 9-2-1994 **COLLEGE: MISSISSIPPI** 

HOMETOWN: POWDER SPRINGS, GA.

ACQ: UFA (NYG)-'22 EXP: 7th YEAR



@eazyengram



@eazyengram



### **KEY TRANSACTIONS**

- Originally drafted by the New York Giants in the first round (23rd overall) in the 2017 draft
   Signed by Jacksonville as an unrestricted free agent on 3/16/22

#### PRO

#### 2023 (Jaguars)

- 12/10 at CLE: Started at tight end and recorded 11 receptions for 95 yards and two touchdowns... His 84 receptions so far this season set
- 12/10 at CLE: Started at tight end and recorded T1 receptions for 95 yards and two touchdowns... His 84 receptions so far this season set a new single-season franchise record among tight ends, breaking the previous record he set last season of 73... His 11 receptions is the most in a single game by a Jaguar against Cleveland in team history
  12/4 vs. CIN: Started at tight end and posted nine receptions for 82 yards including one 22-yard touchdown... His five total touchdowns as a Jaguar rank seventh among tight ends in franchise history... Engram's 606 receiving yards this season through Week 13 are the most among tight ends in franchise history.... He has tied his own single season franchise record of 73 receptions
  11/26 at HOU: Started at tight end and recorded four receptions for 49 yards
  11/19 vs. TEN: Started at tight end and posted four receptions for 29 yards
- 11/19 vs. TEN: Started at tight end and posted four receptions for 29 yards

11/12 vs. S.F.: Started at tight end and recorded four receptions for 12 yards
10/29 at PIT: Started at tight end and posted 10 receptions for 88 yards... Eclipsed 4,000 career receiving yards... Joins Jeremy Shockey as the only tight ends in NFL history with 40 or more receptions and 400 receiving yards in each of their first seven seasons
10/19 at N.O.: Started at tight end and recorded five receptions for 45 yards

10/15 vs. IND: Posted seven receptions for 41 yards... 109 receptions as a Jaguar ranks fourth all-time among tight ends in team history 10/8 at BUF: Started at tight end and recorded four receptions for 28 yards 10/1 vs. ATL: Started at tight end and posted seven receptions for 59 yards 9/24 vs. HOU: Started at tight end and led the team with seven receptions for 67 yards... Recorded his second straight game with at least 50 yards after catch (52) **9/17 vs. K.C.:** Started at tight end and posted six repcetions for 57 yards

9/10 at IND: Started at tight end and recorded five repcetions for 49 yards

### 2022 (Jaguars)

Saw action in 17 regular season games with 14 starts and started both postseason games... In the regular season he recorded a careerhigh 73 receptions for a career-high 766 receiving yards and four touchdowns... His 766 receiving yards ranked fourth among tight ends... He also had two rushing attempts for 13 yards... In the postseason he recorded 12 receptions for 124 yards and one touchdown... His 124 total receiving yards is the second-most by a tight end in Jaguars postseason history
1/14 vs. LAC: Started at tight end and caught seven passes for a team-high 93 yards and one touchdown... Engram's 93 receiving yards were the most by a tight end and the fourth-most by any player in franchise history in a postseason game
12/23 by 18 Started at tight end and caught seven passes for 13 yards. Protocol laguars single career record for recordings by a tight.

12/22 at NYJ: Stárted at tight end and caught seven passes for 113 yards... Broke Jaguars single-season record for receptions by a tight

12/11 at TEN: Started at tight end and caught 11 passes for a career high 162 yards and 2 touchdowns... Set a career high in receiving yards in a game... First multi-TD game of his career... His 162 yards was the second-highest single-game performance by a tight end in

• 10/30 vs. DEN: Started at tight end and caught four passes for a team-high 55 yards and one touchdown marking his first touchdown as a Jaguar

## 2021 (Giants)

- Appeared in 15 games and posted 46 catches for 408 yards and three TDs
- 11/7 vs L.V.: Recorded three receptions for 38 yards and one TD

#### 2020 (Giants)

- · Selected to his first Pro Bowl
- Finished the season with 63 receptions for 654 yards and one TD
   11/8 at WAS: Recorded five receptions for 48 yards and one TD

#### 2019 (Giants)

- Appeared in eight games with six starts and posted 44 receptions for 467 yards and three TDs
   9/8 at DAL: Caught 11 passes for 116 yards and one TD

# 2018 (Giants)

- Finished the season with 45 receptions for 577 yards and three TDs 12/30 vs. DAL: Recorded five receptions for 81 yards and one TD

#### 2017 (Giants)

- Recorded the fifth most receptions (64) and receiving yards (722) by a rookie in franchise history... He also had the seventh most touchdown receptions (6) by a rookie in franchise history
   12/3 at OAK: Posted seven receptions for 99 yards and one TD

# COLLEGE



- All-time Ole Miss leader in receptions (162), receiving yards (2,320) and TD catches (15) by a tight end
  First player in school history to earn All-SEC honors four times
  Ended his career as nation's leader among active TEs in career receiving yards
  Among all Rebels, ranks fourth in career receptions, fifth in receiving yards and tied for sixth in TD catches
  Two-year team captain and started in 42 of 45 games played in his Rebel career

### PERSONAL

- Sister, Mackenzie, played basketball at Georgia and was named Second Team All-SEC in her senior season (2017-18)
   Son of Michelle Zelina and Derrick Engram
   Made U.M.A.A. Honor Roll for Fall 2014

- Integrated marketing communications major
   Favorite music artist is Drake
   In June of 2022, traveled to England to participate in An Evening With Jaguars Stars, an event hosted by Sky Sports' Neil Reynolds, as a player panelist in London and Manchester

	EVAN ENGRAM'S NFL REGULAR SEASON RUSHING/RECEIVING STATISTICS												
					REC	EIVING				RU:	SHING		
DATE	TEAM	GP	GS	NO.	YDS.	AVG.	LG	TD	NO.	YDS.	AVG.	LG	TD
2017	Giants	15	11	64	722	11.3	35	6	1	14	14.0	14	0
2018	Giants	11	8	45	577	12.8	54	3	3	36	12.0	14	0
2019	Giants	8	6	44	467	10.6	75t	3	3	7	2.3	5	0
2020	Giants	16	14	63	654	10.4	53	1	6	26	4.3	9	1
2021	Giants	15	12	46	408	8.9	30t	3	1	-3	-3.0	-3	0
2022	Jaguars	17	14	73	766	10.5	36	4	2	13	6.5	13	0
2023	Jaguars	13	12	84	701	8.3	34	3	0	0	0.0	0	0
NFL TO	TALS	95	77	419	4,295	10.3	75T	23	16	93	5.8	14	1

	EVAN ENGRAM'S NFL POSTSEASON RUSHING/RECEIVING STATISTICS												
					REC	EIVING				RUS	SHING		
DATE	TEAM	GP	GS	NO.	YDS.	AVG.	LG	TD	NO.	YDS.	AVG.	LG	TD
2022	Jaguars	2	2	12	124	10.3	24	1	0	0	0.0	0	0
NFL TOTALS 2 2 12 124 10.3 24 1 0							0	0.0	0	0			

### SINGLE-GAME HIGHS: RUSHING/RECEIVING

Rush Attempts	2 at Philadelphia Eagles, Oct 22, 2020 2 at Dallas Cowboys, Oct 11, 2020	Receiving Average	25.7 at Washington Redskins, Dec 09, 2018 21.5 at Cincinnati Bengals, Nov 29, 2020
	2 more at 2.	Longest Receptions	75t at Tampa Bay Buccaneers, Sep 22, 2019
Rushing Yards	26 at Indianapolis Colts, Dec 23, 2018		54 vs. Tampa Bay Buccaneers, Nov 18, 2018
	14 vs. Philadelphia Eagles, Dec 17, 2017	Receiving TDs	2 at Cleveland Browns, Dec 10, 2023
Longest Runs	14 at Indianapolis Colts, Dec 23, 2018		2 at Tennessee Titans, Dec 11, 2022
	14 vs. Philadelphia Eagles, Dec 17, 2017	All-Purpose Yards	162 at Tennessee Titans, Dec 11, 2022
Rushing TDs	1 at Dallas Cowboys, Oct 11, 2020		129 at Cincinnati Bengals, Nov 29, 2020
Receptions	11 at Cleveland Browns, Dec 10, 2023	Most TDs	2 at Cleveland Browns, Dec 10, 2023
	11 at Tennessee Titans, Dec 11, 2022		2 at Tennessee Titans, Dec 11, 2022
	1 more at 11.	Miscellaneous Tackles	1 at Dallas Cowboys, Oct 10, 2021
Receiving Yards	162 at Tennessee Titans, Dec 11, 2022		1 at Los Angeles Rams, Oct 04, 2020
	129 at Cincinnati Bengals, Nov 29, 2020		3 more at 1.

### SINGLE-GAME HIGHS - POSTSEASON: RECEIVING

Receptions	7 vs. Los Angeles Chargers, Jan 14, 2023 5 at Kansas City Chiefs, Jan 21, 2023	Receiving TDs All-Purpose Yards	1 vs. Los Angeles Chargers, Jan 14, 2023 93 vs. Los Angeles Chargers, Jan 14, 2023
Receiving Yards	93 vs. Los Angeles Chargers, Jan 14, 2023 31 at Kansas City Chiefs, Jan 21, 2023	Most TDs	31 at Kansas City Chiefs, Jan 21, 2023 1 vs. Los Angeles Chargers, Jan 14, 2023
Receiving Average	13.3 vs. Los Angeles Chargers, Jan 14, 2023 6.2 at Kansas City Chiefs, Jan 21, 2023		
Longest Receptions	24 vs. Los Angeles Chargers, Jan 14, 2023		

#### 100-YARD RECEIVING GAMES (5): REGULAR SEASON

DATE	TEAM	NO.	YDS.	AVG.	LG	TD
09/08/19	at Cowboys	11	116	10.5	22	1
09/22/19	at Buccaneers	6	113	18.8	75t	1
11/29/20	at Bengals	6	129	21.5	53	0
12/11/22	at Titans	11	162	14.7	25	2
12/22/22	at Jets	7	113	16.1	36	0

21 vs. Los Angeles Chargers, Jan 14, 2023

				REC	EIVING		RUSHING							
DATE	OPPONENT	P/S	NO.	YDS.	AVG.	LG	TD	NO.	YDS.	AVG.	LG	TD	W/L	SCORE
09/10	at Colts	S	5	49	9.8	26	0	0	0	0.0	0	0	W	31-21
09/17	Chiefs	S	6	57	9.5	17	0	0	0	0.0	0	0	L	9-17
09/24	Texans	S	7	67	9.6	28	0	0	0	0.0	0	0	L	17-37
10/01	Falcons	S	7	59	8.4	19	0	0	0	0.0	0	0	W	23-7
10/08	at Bills	S	4	28	7.0	9	0	0	0	0.0	0	0	W	25-20
10/15	Colts	Р	7	41	5.9	19	0	0	0	0.0	0	0	W	37-20
10/19	at Saints	S	5	45	9.0	21	0	0	0	0.0	0	0	W	31-24
10/29	at Steelers	S	10	88	8.8	34	0	0	0	0.0	0	0	W	20-10
11/12	49ers	S	4	12	3.0	6	0	0	0	0.0	0	0	L	3-34
11/19	Titans	S	4	29	7.3	13	0	0	0	0.0	0	0	W	34-14
11/26	at Texans	S	5	49	9.8	21	0	0	0	0.0	0	0	W	24-21
12/04	Bengals	S	9	82	9.1	22t	1	0	0	0.0	0	0	L	31-34+
12/10	at Browns	S	11	95	8.6	23	2	0	0	0.0	0	0	L	27-31
2023 TO	OTALS	13-12	84	701	8.3	34	3	0	0	0.0	0	0	8-5	

<sup>+ -</sup> Overtime

# 2022 GAME-BY-GAME REGULAR-SEASON STATISTICS (JAGUARS)

				REC	EIVING			RUSHING						
DATE	OPPONENT	P/S	NO.	YDS.	AVG.	LG	TD	NO.	YDS.	AVG.	LG	TD	W/L	SCORE
09/11	at Commanders	S	4	28	7.0	11	0	0	0	0.0	0	0	L	22-28
09/18	Colts	S	7	46	6.6	12	0	0	0	0.0	0	0	W	24-0
09/25	at Chargers	S	1	9	9.0	9	0	1	0	0.0	0	0	W	38-10
10/02	at Eagles	Р	1	16	16.0	16	0	0	0	0.0	0	0	L	21-29
10/09	Texans	S	6	69	11.5	28	0	0	0	0.0	0	0	L	6-13
10/16	at Colts	S	5	40	8.0	16	0	0	0	0.0	0	0	L	27-34
10/23	Giants	S	4	67	16.8	28	0	0	0	0.0	0	0	L	17-23
10/30	Broncos	S	4	55	13.8	22t	1	0	0	0.0	0	0	L	17-21
11/06	Raiders	Р	1	8	8.0	8	0	0	0	0.0	0	0	W	27-20
11/13	at Chiefs	Р	3	14	4.7	7	0	0	0	0.0	0	0	L	17-27
11/27	Ravens	S	1	4	4.0	4	0	0	0	0.0	0	0	W	28-27
12/04	at Lions	S	5	30	6.0	7	1	0	0	0.0	0	0	L	14-40
12/11	at Titans	S	11	162	14.7	25	2	0	0	0.0	0	0	W	36-22
12/18	Cowboys	S	8	62	7.8	13	0	0	0	0.0	0	0	W	40-34+
12/22	at Jets	S	7	113	16.1	36	0	0	0	0.0	0	0	W	19-3
01/01	at Texans	S	1	16	16.0	16	0	1	13	13.0	13	0	W	31-3
01/07	Titans	S	4	27	6.8	10	0	0	0	0.0	0	0	W	20-16
2022 TO	DTALS	17-14	73	766	10.5	36	4	2	13	6.5	13	0	9-8	

<sup>+ -</sup> Overtime

	RECEIVING								RUSHING					
DATE	OPPONENT	P/S	NO.	YDS.	AVG.	LG	TD	NO.	YDS.	AVG.	LG	TD	W/L	SCORE
01/14	Chargers	S	7	93	13.3	24	1	0	0	0.0	0	0	W	31-30
01/21	at Chiefs	S	5	31	6.2	16	0	0	0	0.0	0	0	L	20-27
2022 TO	OTALS	2-2	12	124	10.3	24	1	0	0	0.0	0	0	1-1	



# TRAVIS ETIENNE JR. | 1

**POSITION: RUNNING BACK** HT: 5-10 WT: 215 DOB: 1-26-1999 **COLLEGE: CLEMSON** HOMETOWN: JENNINGS, LA.

ACQ: D1-'21 EXP: 3rd YEAR



@swaggy\_t1



@t.etiennejr



• Originally drafted by Jacksonville in the first round (25th overall) in the 2021 draft

#### 2023 (Jaguars)

• 12/10 at CLE: Started at running back and rushed 14 times for 35 yards and a touchdown

• 12/4 vs. CIN: Started at running back and rushed 11 times for 45 yards and a touchdown... Surpassed RB T.J. Yeldon (1,872) to move into

seventh place for the most rushing back and rushed 20 times for 56 yards... Recorded four receptions for 30 yards... Now joins RB Maurice Jones-Drew as the only Jaguars to reach 1,000 scrimmage yards in their first two active NFL seasons... Surpassed 400-career rushes and

Jones-Drew as the only Jaguars to reach 1,000 scrimmage yards in their first two active NFL seasons... Surpassed 400-career rushes and 600-career receiving yards

11/19 vs. TEN: Started at running back and rushed 14 times for 52 yards... Posted three receptions for seven yards... Surpassed QB David Garrad (1,746) to move into ninth place for the most rushing yards in franchise history

11/12 vs. S.F.: Started at running back and rushed nine times for 35 yards... Recorded two receptions for nine yards

10/29 at PIT: Started at running back and posted 79 rushing yards on 24 attempts... Recorded three receptions for 70 yards and a touchdown... Successfully rushed for a two-point conversion in the third quarter... Recorded the longest touchdown reception against the Steelers in team history... Posted his third-most scrimmage yards in his career with 149 yards... Ranks second in the NFL in scrimmage yards among running backs this season

10/19 at N.O.: Started at running back and recorded 53 rushing yards and two touchdowns on 14 attempts... Posted 24 receiving yards on three attempts... Became the first player in franchise history to rush for multiple touchdowns in three consecutive games

10/15 vs. IND: Started at running back and posted 55 rushing yards and two touchdowns on 18 attempts... Posted three receptions for 28 yards... Has recorded the second most scrimmage yards in the NFL this season

10/8 at BUF: Started at running back and recorded 136 rushing yards on 26 attempts, four receptions for 48 reciving yards and two touchdowns... Posted the most scrimmage yards in a game in his career with 184 yards... Recorded the most scrimmage yards in a single game at Tottenham Hotspur Stadium in NFL history

10/1 vs. ATL: Started at running back and recorded 55 rushing yards on 20 attempts... Posted two receptions for 13 yards totaling 68 scrimmage yards

scrimmage yards

9/24 vs. HOU: Started at running back and posted 88 rushing yards on 19 attempts... Recorded four receptions for 50 yards and totaled 138 scrimmage yards

9/17 vs. K.C.: Started at running back and recorded 40 rushing yards on 12 attempts
9/10 at IND: Started at running back and posted 77 yards on 18 attempts... Recorded a touchdown on a 26-yard run

#### 2022 (Jaguars)

- He saw action in all 17 regular season games with 12 starts and started both postseason games... In the regular season he tallied 220
  rushing attempts for 1,125 yards and five touchdowns... His 1,125 rushing yards ranked ninth in the NFL and was the second-most rushing
  yards for a player who had under 250 attempts, trailing 49ers RB Christian McCaffrey (1,139 yards) by only 14 yards... He also recorded 35
  receptions for 316 yards... In the postseason he recorded 30 rushing attempts for 171 yards and one touchdown and 4 receptions for 30
- yards
  1/14 vs. LAC: Started at running back and rushed for 109 yards on 20 attempts, marking the second-most rushing yards by a player in

franchise history in their first career postseason game, trailing only Fred Taylor (162 yards)
12/22 at NYJ: Started at running back and rushed for 83 yards on 22 attempts... Became fourth player in franchise history to rush for 1,000 yards in his first 15 games

11/6 vs. L.V.: Started at running back and rushed for 109 yards and two touchdowns on 28 attempts... Caught two passes for 17 yards... Etienne joined Fred Taylor (twice) as the only players in team history to record three consecutive games with at least 100 rushing yards and one TD

• 10/23 vs. NYG: Started at running back and rushed for 114 yards on 14 carries and one touchdown and caught one pass for five yards... Etienne Jr. also recorded a two-point conversion, which marked the first time the Jaguars scored eight points on their opening drive in franchise history (courtesy of Elias Sports)

#### 2021 (Jaguars)

Missed the 2021 season with a foot injury suffered on 8/14 against New Orleans in the preseason

- Rushed 686 times for 4,952 yards with 70 rushing touchdowns and caught 102 passes for 1,155 yards and eight receiving TDs
   NCAA FBS record holder for most career games scoring a touchdown (46 of 55 career games) and is the ACC career record-holder for rushing yards (4,952), total touchdowns (78), rushing touchdowns (70) and points (468)
   Named ACC Offensive Player of the Year in 2018 and 2019

Finished his career ranked No. 1 in ACC history in both rushing yards (4,952) and rushing touchdowns (70)

Part of a senior class that helped Clemson to four ACC titles, four College Football Playoff berths, two national championship appearances and a national title, all while becoming the first FBS senior class since 2010 to go undefeated at home

#### PERSONAL

- Father (Bobby Joe Evans) was the 1994-95 Texas Gatorade High School Player of the Year in basketball and played at Oklahoma (lettered
- Brother (Tay) played linebacker at OU during 2015 and 2016 seasons.

Majored in human relations.



			TRAVIS	ETIENNE JR	R.'S NFL REGI	JLAR SEASO	N RUSHING	/RECEIVIN	IG STATISTI	CS			
	RUSHING RECEIVING												
DATE	TEAM	GP	GS	NO.	YDS.	AVG.	LG	TD	NO.	YDS.	AVG.	LG	TD
2021	Jaguars	0	0	0	0	0.0	0	0	0	0	0.0	0	0
2022	Jaguars	17	12	220	1,125	5.1	62t	5	35	316	9.0	30	0
2023	Jaguars	13	13	219	806	3.7	35t	9	44	383	8.7	56t	1_
NFL TO	TOTALS 30 25 439 1,931 4.4 62T 14 79 699 8.8 56T 1												

			TRAV	IS ETIENNE (	JR.'S NFL PO	ISTSEASON I	RUSHING/R	RECEIVING	STATISTICS				
				REC	EIVING								
DATE	TEAM	NO.	YDS.	AVG.	LG	TD							
2022	Jaguars	2	2	30	171	5.7	25	1	4	30	7.5	12	0
NFL TO	TALS	30	7.5	12	0								

# SINGLE-GAME HIGHS: RUSHING/RECEIVING

Rush Attempts	28 vs. Las Vegas Raiders, Nov 06, 2022 26 at Buffalo Bills, Oct 08, 2023	Receiving Yards	70 at Pittsburgh Steelers, Oct 29, 2023 50 vs. Houston Texans, Sep 24, 2023
Rushing Yards	156 vs. Denver Broncos, Oct 30, 2022	Receiving Average	23.3 at Pittsburgh Steelers, Oct 29, 2023
Rushing Average	136 at Buffalo Bills, Oct 08, 2023 12.0 at Houston Texans, Jan 01, 2023 8.6 at Indianapolis Colts, Oct 16, 2022	Longest Receptions	14.3 vs. Houston Texans, Oct 09, 2022 56t at Pittsburgh Steelers, Oct 29, 2023 30 at Houston Texans, Jan 01, 2023
Longest Runs	62t at Houston Texans, Jan 01, 2023 49 vs. Denver Broncos, Oct 30, 2022	Receiving TDs All-Purpose Yards	1 at Pittsburgh Steelers, Oct 29, 2023 184 at Buffalo Bills, Oct 08, 2023
D. III. TD.	1 more at 49.		162 vs. Denver Broncos, Oct 30, 2022
Rushing TDs	2 at New Orleans Saints, Oct 19, 2023 2 vs. Indianapolis Colts, Oct 15, 2023 2 more at 2.	Most TDs	2 at New Orleans Saints, Oct 19, 2023 2 vs. Indianapolis Colts, Oct 15, 2023 2 more at 2.
Receptions	5 at Indianapolis Colts, Sep 10, 2023 4 at Cleveland Browns, Dec 10, 2023		

# SINGLE-GAME HIGHS - POSTSEASON: RUSHING/RECEIVING

Rush Attempts	20 vs. Los Angeles Chargers, Jan 14, 2023 10 at Kansas City Chiefs, Jan 21, 2023	Receiving Yards	18 at Kansas City Chiefs, Jan 21, 2023 12 vs. Los Angeles Chargers, Jan 14, 2023
Rushing Yards	109 vs. Los Angeles Chargers, Jan 14, 2023	Receiving Average	6.0 at Kansas City Chiefs, Jan 21, 2023
•	62 at Kansas City Chiefs, Jan 21, 2023	Longest Receptions	12 vs. Los Angeles Chargers, Jan 14, 2023
Rushing Average	6.2 at Kansas City Chiefs, Jan 21, 2023		9 at Kansas City Chiefs, Jan 21, 2023
	5.5 vs. Los Angeles Chargers, Jan 14, 2023	All-Purpose Yards	121 vs. Los Angeles Chargers, Jan 14, 2023
Longest Runs	25 vs. Los Angeles Chargers, Jan 14, 2023		80 at Kansas City Chiefs, Jan 21, 2023
•	19 at Kansas City Chiefs, Jan 21, 2023	Most TDs	1 at Kansas City Chiefs, Jan 21, 2023
Rushing TDs	1 at Kansas City Chiefs, Jan 21, 2023		•
Receptions	3 at Kansas City Chiefs, Jan 21, 2023		
-	1 vs. Los Angeles Chargers, Jan 14, 2023		

# 100-YARD RUSHING GAMES (6): REGULAR SEASON

DATE	TEAM	ATT.	YDS.	AVG.	LG	TD
10/23/22	GIANTS	14	114	8.1	49	1
10/30/22	BRONCOS	24	156	6.5	49	1
11/06/22	RAIDERS	28	109	3.9	18	2
12/18/22	COWBOYS	19	103	5.4	16	0
01/01/23	at Texans	9	108	12.0	62t	1
10/08/23	at Bills	26	136	5.2	35t	2
		100-YARD I	RUSHING GAMES (1): POST	SEASON		
DATE	TEAM	ATT.	YDS.	AVG.	LG	TD
01/14/23	CHARGERS	20	109	5.5	25	0



...4 more at 4.

				RU	SHING		RECEIVING							
DATE	OPPONENT	P/S	NO.	YDS.	AVG.	LG	TD	NO.	YDS.	AVG.	LG	TD	W/L	SCORE
09/10	at Colts	S	18	77	4.3	26t	1	5	27	5.4	10	0	W	31-21
09/17	Chiefs	S	12	40	3.3	9	0	2	2	1.0	3	0	L	9-17
09/24	Texans	S	19	88	4.6	16	0	4	50	12.5	18	0	L	17-37
10/01	Falcons	S	20	55	2.8	7	0	3	17	5.7	8	0	W	23-7
10/08	at Bills	S	26	136	5.2	35t	2	4	48	12.0	22	0	W	25-20
10/15	Colts	S	18	55	3.1	22t	2	3	28	9.3	13	0	W	37-20
10/19	at Saints	S	14	53	3.8	17t	2	3	24	8.0	15	0	W	31-24
10/29	at Steelers	S	24	79	3.3	13	0	3	70	23.3	56t	1	W	20-10
11/12	49ers	S	9	35	3.9	16	0	2	9	4.5	5	0	L	3-34
11/19	Titans	S	14	52	3.7	11	0	3	7	2.3	5	0	W	34-14
11/26	at Texans	S	20	56	2.8	20	0	4	30	7.5	12	0	W	24-21
12/04	Bengals	S	11	45	4.1	13	1	4	34	8.5	19	0	L	31-34+
12/10	at Browns	S	14	35	2.5	16	1	4	37	9.3	18	0	L	27-31
2023 TC	OTALS	13-13	219	806	3.7	35T	9	44	383	8.7	56T	1	8-5	

<sup>+ -</sup> Overtime

# 2022 GAME-BY-GAME REGULAR-SEASON STATISTICS (JAGUARS)

				RUS	SHING		RECEIVING							
DATE	OPPONENT	P/S	NO.	YDS.	AVG.	LG	TD	NO.	YDS.	AVG.	LG	TD	W/L	SCORE
09/11	at Commanders	Р	4	47	11.8	27	0	2	18	9.0	23	0	L	22-28
09/18	Colts	Р	9	20	2.2	6	0	3	33	11.0	14	0	W	24-0
09/25	at Chargers	Р	13	45	3.5	9	0	3	30	10.0	16	0	W	38-10
10/02	at Eagles	Р	8	32	4.0	11	0	0	0	0.0	0	0	L	21-29
10/09	Texans	Р	10	71	7.1	30	0	3	43	14.3	20	0	L	6-13
10/16	at Colts	S	10	86	8.6	48	0	2	22	11.0	22	0	L	27-34
10/23	Giants	S	14	114	8.1	49	1	1	5	5.0	5	0	L	17-23
10/30	Broncos	S	24	156	6.5	49	1	3	6	2.0	6	0	L	17-21
11/06	Raiders	S	28	109	3.9	18	2	2	17	8.5	9	0	W	27-20
11/13	at Chiefs	S	11	45	4.1	10	0	3	28	9.3	24	0	L	17-27
11/27	Ravens	S	2	3	1.5	3	0	0	0	0.0	0	0	W	28-27
12/04	at Lions	S	13	54	4.2	13	0	3	12	4.0	13	0	L	14-40
12/11	at Titans	S	17	32	1.9	7	0	0	0	0.0	0	0	W	36-22
12/18	Cowboys	S	19	103	5.4	16	0	2	24	12.0	13	0	W	40-34+
12/22	at Jets	S	22	83	3.8	19	0	3	29	9.7	22	0	W	19-3
01/01	at Texans	S	9	108	12.0	62t	1	3	32	10.7	30	0	W	31-3
01/07	Titans	S	7	17	2.4	7	0	2	17	8.5	9	0	W	20-16
2022 TO	DTALS	17-12	220	1,125	5.1	62T	5	35	316	9.0	30	0	9-8	

<sup>+ -</sup> Overtime

### 2021 GAME-BY-GAME REGULAR-SEASON STATISTICS (JAGUARS)

ZUZI DAME BI DAME REDULAR SEASUN STATISTICS (GABUARS)															
				RU:	SHING				REC	EIVING					
DATE	OPPONENT	P/S	NO.	YDS.	AVG.	LG	TD	NO.	YDS.	AVG.	LG	ΔĮ	W/L	SCORE	
09/12	at Texans					INJ	URED RE	SERVE					L	21-37	
09/19	Broncos					INJ	URED RE	SERVE					L	13-23	
09/26	Cardinals					INJ	URED RE	SERVE					L	19-31	
09/30	at Bengals					INJ	URED RE	SERVE					L	21-24	
10/10	Titans					INJ	URED RE	SERVE					L	19-37	
10/17	Dolphins					INJ	URED RE	SERVE					W	23-20	
10/31	at Seahawks			INJURED RESERVE L 7-31											
11/07	Bills			INJURED RESERVE W 9-6											
11/14	at Colts					INJ	URED RE	SERVE					L	17-23	
11/21	49ers					INJ	URED RE	SERVE					L	10-30	
11/28	Falcons					INJ	URED RE	SERVE					L	14-21	
12/05	at Rams					INJ	URED RE	SERVE					L	7-37	
12/12	at Titans					INJ	URED RE	SERVE					L	0-20	
12/19	Texans					INJ	URED RE	SERVE					L	16-30	
12/26	at Jets					RES	SERVE/CO	OVID-19					L	21-26	
01/02	at Patriots					INJ	URED RE	SERVE					L	10-50	
01/09	Colts					INJ	URED RE	SERVE					W	26-11	
2021 TO	OTALS	0-0	0	0	0.0	0	0	0	0	0.0	0	0	3-14		

			RUSHING					RECEIVING						
DATE	OPPONENT	P/S	NO.	YDS.	AVG.	LG	TD	NO.	YDS.	AVG.	LG	TD	W/L	SCORE
01/14	Chargers	S	20	109	5.5	25	0	1	12	12.0	12	0	W	31-30
01/21	at Chiefs	S	10	62	6.2	19	1	3	18	6.0	9	0	L	20-27
2022 TOTALS		2-2	30	171	5.7	25	1	4	30	7.5	12	0	1-1	





# LUKE FARRELL 89

**POSITION: TIGHT END** 

HT: 6-5 WT: 250 DOB: 10-14-1997

**COLLEGE: OHIO STATE** HOMETOWN: PERRY, OHIO

ACQ: D5-'21 EXP: 3rd YEAR



@LukeFarrell89



@lukefarrell89



• Originally selected by Jacksonville in the fifth round (145th overall) in the 2021 Draft

#### 2023 (Jaguars)

- 12/10 at CLE: Saw action at tight end and on special teams
- 12/4 vs. CIN: Recorded one reception for nine yards... Saw action on special teams
  11/26 at HOU: Posted three receptions for 55 yards including a 42-yard reception... Saw action on special teams
  11/19 vs. TEN: Recorded two receptions for 21 yards and saw action on special teams

- 11/12 vs. S.F.: Started at tight end and saw action on special teams 10/29 at PIT: Started at tight end and recorded one reception for five yards... Saw action on special teams
- 10/19 at N.O.: Saw action at tight end and on special teams
- 10/15 vs. IND: Started at tight end and saw action on special teams

- 10/13 vs. IND. Stated at tight end and saw action on special teams
  10/1 vs. ATL: Recorded two receptions for 10 yards... Saw action on special teams
  9/24 vs. HOU: Started at tight end and posted one reception for four yards... Also saw action on special teams
  9/17 vs. K.C.: Saw action at tight end and on special teams
  9/10 at IND: Saw action at tight end

#### 2022 (Jaguars)

- Saw action in 15 regular season games with four starts and two postseason games... In the regular season he recorded seven receptions for 56 yards

  • 1/7 vs. TEN: Saw action at tight end and on special teams and caught one pass for 11 yards

  • 12/4 at DET: Saw action at tight end and on special teams... Caught one pass for 3 yards

  • 11/6 vs. L.V.: Saw action at tight end and on special teams... Caught one pass for 15 yards

### 2021 (Jaguars)

- Finished his rookie campaign with four starts in 15 games played... Compiled seven receptions for 56 yards
- 9/30 at CIN: Started at tight end for the first time in his career... Recorded a 7-yard reception
   9/19 vs DEN: Saw action on offense and special teams in home debut... Recorded a 6-yard catch, his first career reception
- 9/12 at HOU: Appeared on offense and special teams in NFL debut

## COLLEGE

- Played in 44 games for the Buckeyes and started 32 times
  Collegiate totals include 34 career receptions for 380 yards, four touchdowns and an 11.2 yards per reception average
  In 2020, caught a touchdown in the College Football Playoff semifinal versus Clemson

- Farrell was an Associated Press All-State selection as a senior in 2015 after catching 33 passes for 446 yards at Perry High School
- The ninth tight end to be drafted in Jaguars history
- Graduated with his degree in human development and family studies Is the son of Kelly and Matt Farrell
- Has an older brother, Nolan, who attended Ohio State, and a sister, Celeste
- His favorite movie is The Big Lebowski

			LUKE	FARRELL'S	NFL REGULA	R SEASON R	USHING/R	ECEIVING S	STATISTICS				
					REC	EIVING				RU:	SHING		
DATE	TEAM	GP	GS	NO.	YDS.	AVG.	LG	TD	NO.	YDS.	AVG.	LG	TD
2021	Jaguars	15	4	7	56	8.0	21	0	0	0	0.0	0	0
2022	Jaguars	17	0	4	40	10.0	15	0	0	0	0.0	0	0
2023	Jaguars	13	5	11	120	10.9	42	0	0	0	0.0	0	0
NFL TO	TALS	45	9	22	216	9.8	42	0	0	0	0.0	0	0

			LU	KE FARRELL	'S NFL POST	SEASON RUS	HING/REC	EIVING ST	ATISTICS				
					REC	EIVING				RUS	SHING		
DATE	TEAM	GP	GS	NO.	YDS.	AVG.	LG	TD	NO.	YDS.	AVG.	LG	TD
2022	Jaguars	2	0	0	0	0.0	0	0	0	0	0.0	0	0
NFL TO	TALS	2	0	0	0	0.0	0	0	0	0	0.0	0	0



# SINGLE-GAME HIGHS: RECEIVING

Receptions 2 vs. Tennessee Titans, Nov 19, 2023 2 vs. Atlanta Falcons, Oct 01, 2023

**Receiving Yards** 55 at Houston Texans, Nov 26, 2023 21 vs. Tennessee Titans, Nov 19, 2023

...1 more at 21.

Receiving Average 18.3 at Houston Texans, Nov 26, 2023

Longest Receptions 42

All-Purpose Yards

42 at Houston Texans, Nov 26, 2023 21 vs. Miami Dolphins, Oct 17, 2021 55 at Houston Texans, Nov 26, 2023 21 vs. Tennessee Titans, Nov 19, 2023

...1 more at 21.

# 2023 GAME-BY-GAME REGULAR-SEASON STATISTICS (JAGUARS)

				REC	EIVING				RU!	SHING				
DATE	OPPONENT	P/S	NO.	YDS.	AVG.	LG	TD	NO.	YDS.	AVG.	LG	TD	W/L	SCORE
09/10	at Colts	Р	0	0	0.0	0	0	0	0	0.0	0	0	W	31-21
09/17	Chiefs	Р	0	0	0.0	0	0	0	0	0.0	0	0	L	9-17
09/24	Texans	S	1	4	4.0	4	0	0	0	0.0	0	0	L	17-37
10/01	Falcons	Р	2	10	5.0	7	0	0	0	0.0	0	0	W	23-7
10/08	at Bills	S	1	16	16.0	16	0	0	0	0.0	0	0	W	25-20
10/15	Colts	S	0	0	0.0	0	0	0	0	0.0	0	0	W	37-20
10/19	at Saints	Р	0	0	0.0	0	0	0	0	0.0	0	0	W	31-24
10/29	at Steelers	S	1	5	5.0	5	0	0	0	0.0	0	0	W	20-10
11/12	49ers	S	0	0	0.0	0	0	0	0	0.0	0	0	L	3-34
11/19	Titans	P	2	21	10.5	14	0	0	0	0.0	0	0	W	34-14
11/26	at Texans	Р	3	55	18.3	42	0	0	0	0.0	0	0	W	24-21
12/04	Bengals	Р	1	9	9.0	9	0	0	0	0.0	0	0	L	31-34+
12/10	at Browns	Р	0	0	0.0	0	0	0	0	0.0	0	0	L	27-31
2023 TO	DTALS	13-5	11	120	10.9	42	0	0	0	0.0	0	0	8-5	

<sup>+ -</sup> Overtime

# 2022 GAME-BY-GAME REGULAR-SEASON STATISTICS (JAGUARS)

				REC	EIVING				RU:	SHING			
DATE	OPPONENT	P/S	NO.	YDS.	AVG.	LG	TD	NO.	YDS.	AVG.	LG	TD W	L SCORE
09/11	at Commanders	Р	0	0	0.0	0	0	0	0	0.0	0	0 L	22-28
09/18	Colts	Р	0	0	0.0	0	О	0	0	0.0	0	0 W	24-0
09/25	at Chargers	Р	0	0	0.0	0	0	0	0	0.0	0	0 W	38-10
10/02	at Eagles	Р	0	0	0.0	0	0	0	0	0.0	0	0 L	21-29
10/09	Texans	Р	0	0	0.0	0	0	0	0	0.0	0	0 L	6-13
10/16	at Colts	Р	1	11	11.0	11	0	0	0	0.0	0	0 L	27-34
10/23	Giants	Р	0	0	0.0	0	0	0	0	0.0	0	0 L	17-23
10/30	Broncos	Р	0	0	0.0	0	0	0	0	0.0	0	0 L	17-21
11/06	Raiders	Р	1	15	15.0	15	0	0	0	0.0	0	0 V	27-20
11/13	at Chiefs	Р	0	0	0.0	0	0	0	0	0.0	0	0 L	17-27
11/27	Ravens	Р	0	0	0.0	0	0	0	0	0.0	0	0 V	28-27
12/04	at Lions	Р	1	3	3.0	3	0	0	0	0.0	0	0 L	14-40
12/11	at Titans	Р	0	0	0.0	0	0	0	0	0.0	0	0 V	36-22
12/18	Cowboys	Р	0	0	0.0	0	0	0	0	0.0	0	0 V	40-34+
12/22	at Jets	Р	0	0	0.0	0	0	0	0	0.0	0	0 V	19-3
01/01	at Texans	Р	0	0	0.0	0	0	0	0	0.0	0	0 V	31-3
01/07	Titans	Р	1	11	11.0	11	0	0	0	0.0	0	0 V	20-16
2022 TO	TALS	17-0	4	40	10.0	15	0	0	0	0.0	0	0 9-	3

<sup>+ -</sup> Overtime

				LULL UNI	IL DI GANL		TOOK OIN		NOOMNO,					
				REC	EIVING				RU:	SHING				
DATE	OPPONENT	P/S	NO.	YDS.	AVG.	LG	TD	NO.	YDS.	AVG.	LG	TD	W/L	SCORE
01/14	Chargers	Р	0	0	0.0	0	0	0	0	0.0	0	0	W	31-30
01/21	at Chiefs	Р	0	0	0.0	0	0	0	0	0.0	0	0	L	20-27
2022 TO	OTALS	2-0	0	0	0.0	0	0	0	0	0.0	0	0	1-1	



# FOLORUNSO FATUKASI | 94

**POSITION: DEFENSIVE LINEMAN** HT: 6-4 WT: 318 DOB: 3-4-1995 **COLLEGE: CONNECTICUT** HOMETOWN: FAR ROCKAWAY, N.Y. ACQ: UFA (NYJ)-'22 EXP: 6th YEAR



### **KEY TRANSACTIONS**

- Originally selected by the New York Jets in the 6th round (180th overall) in the 2018 draft
   Signed by Jacksonville as an unrestricted free agent on 3/17/22

#### PRO

#### 2023 (Jaguars)

- 12/10 at CLE: Inactive (heel)
- 12/4 vs. CIN: Started on the defensive line and assisted on one tackle
  11/26 at HOU: Started on the defensive line and recorded two solo tackles with one tackle for loss
- 11/19 vs. TEN: Started on the defensive line and posted two total tackles (one solo)... Saw action on special teams 11/12 vs. S.F.: Started on the defensive line and recorded one tackle, one quarterback hit and one pass defensed 10/29 at PIT: Started on the defensive line and posted two total tackles (one solo)... Saw action on special teams 10/19 at N.O.: Started on the defensive line and recorded two total tackles (one solo)

- 10/15 vs. IND: Started on the defensive line and recorded one tackle... Saw action on special teams

- 10/8 at BUF: Started on the defensive line and recorded one tackle for loss
  10/1 vs. ATL: Started on the defensive line and posted one tackle
  9/24 vs. HOU: Started on the defensive line and posted two solo tackles, including a tackle for loss
  9/17 vs. K.C.: Started on the defensive line and appeared on special teams
- 9/10 at IND: Started on the defensive line and recorded three total tackles with one quarterback hit

#### 2022 (Jaguars)

- Saw action in 14 regular season games with 13 starts and both postseason games... He posted 24 tackles (13 solo), a career-high three passes defensed, two tackles for loss, and 1.5 sacks... In the postseason he posted five tackles (one solo) and one quarterback hit
  12/11 at TEN: Started at defensive end and recorded one solo tackle and 1.0 sack
  10/30 vs. DEN: Started at defensive end and recorded five total tackles (one solo) and one pass defensed

- 9/18 vs. IND: Started on the defensive line and recorded one solo tackle and one pass defensed
- 9/11 at WAS: Started at defensive tackle and recorded three solo tackles and one pass defensed

#### 2021 (Jets)

- Started in 15 games and finished the season with 46 tackles, including five tackles for loss
  Registered a single-season career high with 15 quarterback pressures
  1/22 vs. T.B.: Tallied four tackles, including two tackles for loss

# 2020 (Jets)

- Played in 15 games with eight starts and recorded 42 total tackles, 2.0 sacks, two passes defensed, one fumble recovery and one forced
- 12/13 at SEA: Recorded two tackles for loss and two guarterback hits

### 2019 (Jets)

- Saw action in 14 games and tallied 27 total tackles, 1.0 sack and one pass defensed
   12/22 vs. PIT: Recorded four tackles and 1.0 sack

# 2018 (Jets)

. Saw action in one game

- In 2016, started all 12 games at defensive tackle... Completed the season with 43 tackles, 2.5 tackles for loss, three sacks, four quarterback hurries and a blocked kick... Set a new career-high with 10 tackles and recorded a sack at ECU (Oct. 29)
   In 2015, named All-American Athletic Conference honorable mention. Also led the team with eight tackles for a loss and was third in sacks
- Played in all 12 games on the defensive line in 2014 and posted 31 tackles, including three tackles for loss

#### PERSONAL

- Selected by his teammates as a defensive captain at the start of the 2021 season Recipient of the Dennis Byrd Most Inspirational Player
- 2019 Kyle Clifton "Good Guy" Award winner
- A communication sciences major
- His younger brother Olakunle attended Rutgers University and currently plays for the New England Patriots



			Fl	DLORL	INSC	) FA	TUKAS	I'S N	L RE	GULAR	R SEAS	ON D	EFENS	IVE	STAI	ISTI	CS										
							TAC	KLES				ΙΝ	ITERC	EPT	IONS	;		0. F	UMB	}			ST			MIS	SC
DATE	TEAM	GP	GS	TK	S	Α	TFL	YDS	SK	YDS	QBH	NO	YDS	LG	TD	PD	FF	FR	TD	YDS	TK	S	Α	FF	FR	S	Α
2018	Jets	1	0	0	0	0	0	0	0.0	0.0	0	0	0	0	0	0	0	0	0	0	0	0	0	0	0	0	0
2019	Jets	14	0	27	14	13	7	20	1.0	5.0	3	0	0	0	0	1	0	0	0	0	0	0	0	0	0	0	0
2020	Jets	15	8	42	22	20	6	16	2.0	7.0	5	0	0	0	0	2	1	1	0	2	0	0	0	0	0	0	0
2021	Jets	15	15	45	25	20	5	24	0.0	0.0	5	0	0	0	0	0	0	0	0	0	0	0	0	0	0	0	0
2022	Jaguars	14	13	24	13	11	2	5	1.5	5.5	3	0	0	0	0	3	0	0	0	0	0	0	0	0	0	0	0
2023	Jaguars	12	12	18	11	7	3	2	0.0	0.0	2	0	0	0	0	1	0	0	0	0	0	0	0	0	0	0	0
NFL TO	TALS	71	48	156	85	71	23	67	4.5	17.5	18	0	0	0	0	7	1	1	0	2	0	0	0	0	0	0	0

				FOL	ORL	NS	O FAT	UKAS	'S N	FL POS	TSEAS	10 NO	EFENS	SIVE	ŠΙΛΙ		is:										
							T/	ACKLE	S			II	NTERO	EPT	IONS	;		0. F	UME	3			ST			MI:	SC
DATE	TEAM	GP	GS	TK	S	Α	TFL	YDS	SK	YDS	QBH	NO	YDS	LG	TD	PD	FF	FR	TD	YDS	TK	S	Α	FF	FR	S	Α
2022	Jaguars	2	0	5	1	4	0	0	0.5	3.5	1	0	0	0	0	0	0	0	0	0	0	0	0	0	0	0	0
NFL TO	TALS	2	0	5	1	4	0	0	0.5	3.5	1	0	0	0	0	0	0	0	0	0	0	0	0	0	0	0	0

# SINGLE-GAME HIGHS: DEFENSIVE

Total Tackles 7 vs. New England Patriots, Nov 09, 2020 Forced Fumbles 1 vs. New England Patriots, Nov 09, 2020 6 at Los Angeles Chargers, Nov 22, 2020 Fumble Recoveries 1 vs. Cleveland Browns, Dec 27, 2020 Tackles 4 vs. Tampa Bay Buccaneers, Jan 02, 2022 4 vs. Tennessee Titans, Oct 03, 2021 2 at Seattle Seahawks, Dec 13, 2020

...1 more at 2.

Sacks 1.0 at Tennessee Titans, Dec 11, 2022 Longest Opp Fumble Return 2 vs. Cleveland Browns, Dec 27, 2020

1.0 at Seattle Seahawks, Dec 13, 2020 ...2 more at 1.0.

Passes Defensed 1 vs. Indianapolis Colts, Sep 18, 2022

1 at Washington Commanders, Sep 11, 2022

...3 more at 1.

...1 more at 4.

SINGLE-GAME HIGHS - POSTSEASON: DEFENSIVE

Total Tackles 3 at Kansas City Chiefs, Jan 21, 2023 Sacks 0.5 vs. Los Angeles Chargers, Jan 14, 2023

2 vs. Los Angeles Chargers, Jan 14, 2023 1 at Kansas City Chiefs, Jan 21, 2023

## 2023 GAME-BY-GAME REGULAR-SEASON STATISTICS (JAGUARS)

						T/	ACKLE	S			IN	TERC	EPT	ONS			0. F	UMB				ST			MIS	C		
DATE	OPPONENT	P/S	TK	S	Α	SK	YDS	TFL	YDS	QBH	NO	YDS	LG	TD	PD	FF	FR	TD	YDS	TK	S	Α	FF	FR	S	Α	W/L	SCORE
09/10	at Colts	S	3	2	1	0.0	0.0	0	0	1	0	0	0	0	0	0	0	0	0	0	0	0	0	0	0	0	W	31-21
09/17	Chiefs	S	0	0	0	0.0	0.0	0	0	0	0	0	0	0	0	0	0	0	0	0	0	0	0	0	0	0	L	9-17
09/24	Texans	S	2	2	0	0.0	0.0	1	0	0	0	0	0	0	0	0	0	0	0	0	0	0	0	0	0	0	L	17-37
10/01	Falcons	S	1	0	1	0.0	0.0	0	0	0	0	0	0	0	0	0	0	0	0	0	0	0	0	0	0	0	W	23-7
10/08	at Bills	S	1	1	0	0.0	0.0	1	0	0	0	0	0	0	0	0	0	0	0	0	0	0	0	0	0	0	W	25-20
10/15	Colts	S	1	1	0	0.0	0.0	0	0	0	0	0	0	0	0	0	0	0	0	0	0	0	0	0	0	0	W	37-20
10/19	at Saints	S	2	1	1	0.0	0.0	0	0	0	0	0	0	0	0	0	0	0	0	0	0	0	0	0	0	0	W	31-24
10/29	at Steelers	S	2	1	1	0.0	0.0	0	0	0	0	0	0	0	0	0	0	0	0	0	0	0	0	0	0	0	W	20-10
11/12	49ers	S	1	0	1	0.0	0.0	0	0	1	0	0	0	0	1	0	0	0	0	0	0	0	0	0	0	0	L	3-34
11/19	Titans	S	2	1	1	0.0	0.0	0	0	0	0	0	0	0	0	0	0	0	0	0	0	0	0	0	0	0	W	34-14
11/26	at Texans	S	2	2	0	0.0	0.0	1	2	0	0	0	0	0	0	0	0	0	0	0	0	0	0	0	0	0	W	24-21
12/04	Bengals	S	1	0	1	0.0	0.0	0	0	0	0	0	0	0	0	0	0	0	0	0	0	0	0	0	0	0	L	31-34+
12/10	at Browns											ON IN	IACT	IVE L	IST												L	27-31
2023 TO	TALS	12-12	18	11	7	0.0	0.0	3	2	2	0	0	0	0	1	0	0	0	0	0	0	0	0	0	0	0	8-5	

+ - Overtime

Solo Tackles

						TΑ	CKLE	S			IN	TERC	EPT	ONS			0. Fl	JMB	}			ST			MIS	C		
DATE	OPPONENT	P/S	TK	S	Α	SK	YDS	TFL	YDS	QBH	ИО	YDS	LG	TD	PD	FF	FR	TD	YDS	TK	S	Α	FF	FR	S	Α	W/L	SCORE
09/11	at Commanders	S	3	3	0	0.0	0.0	0	0	0	0	0	0	0	1	0	0	0	0	0	0	0	0	0	0	0	L	22-28
09/18	Colts	S	1	1	0	0.0	0.0	0	0	0	0	0	0	0	1	0	0	0	0	0	0	0	0	0	0	0	W	24-0
09/25	at Chargers	S	0	0	0	0.0	0.0	0	0	0	0	0	0	0	0	0	0	0	0	0	0	0	0	0	0	0	W	38-10
10/02	at Eagles	S	0	0	0	0.0	0.0	0	0	0	0	0	0	0	0	0	0	0	0	0	0	0	0	0	0	0	L	21-29
10/09	Texans											IN	ACT	IVE													L	6-13
10/16	at Colts											IN	ACT	IVE													L	27-34
10/23	Giants	Р	3	3	0	0.0	0.0	0	0	0	0	0	0	0	0	0	0	0	0	0	0	0	0	0	0	0	L	17-23
10/30	Broncos	S	5	1	4	0.0	0.0	0	0	0	0	0	0	0	1	0	0	0	0	0	0	0	0	0	0	0	L	17-21
11/06	Raiders	S	3	1	2	0.0	0.0	0	0	0	0	0	0	0	0	0	0	0	0	0	0	0	0	0	0	0	W	27-20
11/13	at Chiefs	S	2	2	0	0.0	0.0	1	1	0	0	0	0	0	0	0	0	0	0	0	0	0	0	0	0	0	L	17-27
11/27	Ravens	S	1	1	0	0.0	0.0	0	0	0	0	0	0	0	0	0	0	0	0	0	0	0	0	0	0	0	W	28-27
12/04	at Lions	S	2	0	2	0.0	0.0	0	0	0	0	0	0	0	0	0	0	0	0	0	0	0	0	0	0	0	L	14-40
12/11	at Titans	S	1	1	0	1.0	4.0	1	4	1	0	0	0	0	0	0	0	0	0	0	0	0	0	0	0	0	W	36-22
12/18	Cowboys	S	1	0	1	0.5	1.5	0	0	1	0	0	0	0	0	0	0	0	0	0	0	0	0	0	0	0	W	40-34+
12/22	at Jets											IN	ACT	IVE													W	19-3
01/01	at Texans	S	0	0	0	0.0	0.0	0	0	1	0	0	0	0	0	0	0	0	0	0	0	0	0	0	0	0	W	31-3
01/07	Titans	S	2	0	2	0.0	0.0	0	0	0	0	0	0	0	0	0	0	0	0	0	0	0	0	0	0	0	W	20-16
2022 TO	TALS	14-13	24	13	11	1.5	5.5	2	5	3	0	0	0	0	3	0	0	0	0	0	0	0	0	0	0	0	9-8	

<sup>+ -</sup> Overtime

						_													-									
						T	ACKL	ES			11	NTERC	EPT	IONS			0. F	UMB	3			ST			MIS	C		
DATE	OPPONENT	P/S	TK	S	Α	SK	YDS	TFL	YDS	QBH	NO	YDS	LG	TD	PD	FF	FR	TD	YDS	TK	S	Α	FF	FR	S	Α	W/L	SCORE
01/14	Chargers	Р	2	0	2	0.5	3.5	0	0	1	0	0	0	0	0	0	0	0	0	0	0	0	0	0	0	0	W	31-30
01/21	at Chiefs	Р	3	1	2	0.0	0.0	0	0	0	0	0	0	0	0	0	0	0	0	0	0	0	0	0	0	0	L	20-27
2022 TO	OTALS	2-0	5	1	4	0.5	3.5	0	0	1	0	0	0	0	0	0	0	0	0	0	0	0	0	0	0	0	1-1	



# LUKE FORTNER 79

**POSITION: OFFENSIVE LINEMAN** HT: 6-4 WT: 307 DOB: 5-15-1998 **COLLEGE: KENTUCKY** HOMETOWN: SYLVANIA, OHIO

ACQ: D3-'22 **EXP: 2nd YEAR** 



@lukefortner79



@lfort79



Originally drafted by Jacksonville in the third round (65th overall) in the 2022 draft

### 2023 (Jaguars)

- 12/10 at CLE: Started at center and played all 76 offensive snaps and three snaps on special teams
- 12/4 vs. CIN: Started at center and played all 69 offensive snaps and six snaps on special teams
  11/26 at HOU: Started at center and played all 76 offensive snaps and five snaps on special teams
  11/19 vs. TEN: Started at center and played all 71 offensive snaps and six snaps on special teams
  11/12 vs. S.F.: Started at center and played all 57 offensive snaps and one snap on special teams
  10/19 at PIT: Started at center and played all 71 offensive snaps and four snaps on special teams

- 10/19 at N.O.: Started at center and played all 56 offensive snaps and five snaps on special teams
- 10/15 vs. IND: Started at center and played all 64 offensive snaps and seven snaps on special teams
- 10/8 at BUF: Started at center and played all 88 offensive snaps and three snaps on special teams
- 10/1 vs. ATL: Started at center and played all 66 offensive snaps and five plays on special teams 9/24 vs. HOU: Started at center and played all 73 offensive snaps and one play on special teams 9/17 vs. K.C.: Started at center and played all 67 offensive snaps

- 9/10 at IND: Started at center and played all 70 offensive snaps

### 2022 (Jaguars)

- Started all 17 regular season games and both postseason games... He did not miss an offensive snap in all 19 games he appeared in
  1/21 at K.C.: Started at center and played all 61 offensive snaps and four special teams snaps
  1/14 vs. LAC: Started at center during his first playoff appearance and played all 74 offensive snaps and three special teams snaps
  9/25 at LAC: Started at center and played all 76 offensive snaps and six special teams snaps

- Played in 55 career games with 36 consecutive starts

- Played in 55 career games with 36 consecutive starts
  Elected as a team captain in his sixth season and finished as a Campbell trophy finalist
  In 2020, started in all 10 games he appeared in
  During his junior season in 2019, started 13 games at right guard
  In 2018 appeared in 11 of 13 games... Blocked for All-SEC and All-American running back, Benny Snell Jr., UK's all-time leading rusher and the first player in school history to rush for 1,000 yards in three straight seasons
  As a redshirt freshman in 2017, saw action in eight games

- Graduated from Kentucky in December of 2019 with a degree in mechanical engineering ... Completed his master's degree requirements in
- Graduated from Kentucky in December of 2019 with a degree in mechanical engineering ... Completed his master's degree requirements in aerospace engineering and officially graduated in May of 2022
  Uncle, Don Svec, played football at Youngstown St.
  Along with other UK engineering students and a team of Toyota Manufacturing engineers, Fortner worked for months to help design, test and manufacture a specially-built push cart vehicle through a project called "Lift Them Up"... The push cart vehicle provided a Kentucky Children's Hospital patient the chance to both accompany the Wildcats on the Cat Walk and attend a game at Kroger Field
  His favorite athlete growing up was Cleveland Browns offensive lineman Joe Thomas

				LUKE FORTNER'S NFL REGULAR SEASON STATISTICS
DATE	TEAM	GP	GS	
2022	Jaguars	17	17	
2023	Jaguars	13	13	
NFL TO	TALS	30	30	

				LUKE FORTNER'S NFL POSTSEASON STATISTICS
DATE	TEAM	GP	GS	
2022	Jaguars	2	2	
NFL TO	TALS	2	2	



DATE	OPPONENT	P/S	W/L	SCORE
09/10	at Colts	S	W	31-21
09/17	Chiefs	S	L	9-17
09/24	Texans	S	L	17-37
10/01	Falcons	S	W	23-7
10/08	at Bills	S	W	25-20
10/15	Colts	S	W	37-20
10/19	at Saints	S	W	31-24
10/29	at Steelers	S	W	20-10
11/12	49ers	S	L	3-34
11/19	Titans	S	W	34-14
11/26	at Texans	S	W	24-21
12/04	Bengals	S	L	31-34+
12/10	at Browns	S	L	27-31
2023 TO	OTALS	13-13	8-5	


<sup>+ -</sup> Overtime

# 2022 GAME-BY-GAME REGULAR-SEASON STATISTICS (JAGUARS)

DATE	OPPONENT	P/S	W/L	SCORE
09/11	at	S	L	22-28
	Commanders			
09/18	Colts	S	W	24-0
09/25	at Chargers	S	W	38-10
10/02	at Eagles	S	L	21-29
10/09	Texans	S	L	6-13
10/16	at Colts	S	L	27-34
10/23	Giants	S	L	17-23
10/30	Broncos	S	L	17-21
11/06	Raiders	S	W	27-20
11/13	at Chiefs	S	L	17-27
11/27	Ravens	S	W	28-27
12/04	at Lions	S	L	14-40
12/11	at Titans	S	W	36-22
12/18	Cowboys	S	W	40-34+
12/22	at Jets	S	W	19-3
01/01	at Texans	S	W	31-3
01/07	Titans	S	W	20-16
2022 TO		17-17	9-8	

<sup>+ -</sup> Overtime

DATE	OPPONENT	P/S	W/L	
1/14	Chargers	S	W	T
01/21	at Chiefs	S	L	
2022 TO	TALS	2-2	1-1	



# ADAM GOTSIS | 96

**POSITION: DEFENSIVE LINEMAN** HT: 6-4 WT: 290 DOB: 9-23-1992 **COLLEGE: GEORGIA TECH** 

HOMETOWN: MELBOURNE, AUSTRALIA

ACQ: FA-'21 EXP: 8th YEAR



@gotsis96



@adamgotsis



- Originally drafted by Denver in the second round (63rd overall) in the 2016 NFL Draft
- Signed with Jacksonville on August 2, 2020

#### PRO

#### 2023 (Jaguars)

- 12/10 at CLE: Started on the defensive line and recorded one solo tackle... Saw action on special teams
- 12/4 vs. CIN: Assisted on two tackles and saw action on special teams
  11/26 at HOU: Started on the defensive line and posted two total tackles (one solo)... Saw action on special teams
- 11/19 vs. TEN: Started on the defensive line and recorded one tackle and one quarterback hit... Saw action on special teams 11/12 vs. S.F.: Started on the defensive line and posted three total tackles (two solo)... Saw action on special teams 10/29 at PIT: Recorded one solo tackle and one quarterback hit... Saw action on special teams

- 10/19 at N.O.: Recorded two solo tackles and one quarterback hit... Saw action on special teams
- 10/15 vs. IND: Posted two tackles (one solo) and saw action on special teams
- 10/8 at BUF: Recorded one tackle and one quarterback hit on the defensive line... Saw action on special teams

- 10/1 vs. ATL: Started on the defensive line... Recorded one tackle and saw action on special teams
  9/24 vs. HOU: Started on the defensive line... Posted one tackle for loss and saw action on special teams
  9/17 vs. K.C.: Started on the defensive line... Recorded three total tackles with one quarterback hit... Saw action on special teams
  9/10 at IND: Recorded two solo tackles, one tackle for loss and one pass defensed... Saw action on special teams

#### 2022 (Jaguars)

- Saw action in 15 regular season games with one start and both postseason games... On defense he posted 17 tackles (eight solo), three tackles for loss, two passes defensed and 1.5 sacks... Posted two solo tackles on special teams... In the postseason he recorded two
- 1/7 vs. TEN: Saw action on defense and special teams and posted two tackles (one solo), 0.5 sack, and one special teams tackle
  10/2 at PHI: Recorded four tackles, including 0.5 sack, two QB hits, and one pass defensed
  9/18 vs. IND: Recorded two solo tackles, including 1.0 sack... Also had three QB hits

#### 2021 (Jaguars)

- Finished the season with three starts in 16 games... Posted 27 total tackles (20 solo), 3.0 sacks, and seven QB hits
  1/9 vs. IND: Saw action along the defensive line and posted four solo tackles, including 1.0 sack
  9/19 vs. DEN: Saw action along the defensive line and recorded two total tackles (two solo) including 1.0 sack, and two QB hits

#### 2020 (Jaguars)

- Saw action in all 16 games, starting 13... Totaled 37 tackles (18 solo), four tackles for loss, three passes defensed and one forced fumble
- 10/18 vs. DET: Started at defensive end and posted two tackles, including one tackle for loss and one pass defensed
   12/13 vs. TEN: Made his 40th career start at defensive end, assisting on three tackles and notching one tackle for loss

## 2019 (Broncos)

Appeared in nine games with three starts before missing the last three contests due to a knee injury

#### 2018 (Broncos)

- Played in all 16 games and registered 38 tackles (25 solo), six passes defensed and 3.0 sacks
   12/15 vs. CLE: Tied a career high with six tackles, including a strip sack and a fourth-down tackle for loss in the fourth quarter

## 2017 (Broncos)

• Totaled 41 tackles (28 solo), four passes defensed and 2.0 sacks

#### 2016 (Broncos)

• Tallied 14 tackles (five solo), one pass defensed and one fumble recovery in his rookie season

- Appeared in 48 games (37 starts), totaling 110 tackles (69 solo), 12.5 sacks, two INTs, two fumble recoveries and four blocked kicks
   Named to the All-ACC Second Team by both the media and coaches as a junior

- Attended Kew High School in Abbotsford, Victoria, Australia
- Competed in Australian Rules Football for eight years before playing American Rules Football in the Gridiron Victoria (club league with 13 teams across the state of Victoria) for the Monash Warriors in Melbourne
- Became the highest-drafted Australian-born player in NFL history
- Has two sons named Ilias and Cassius



DATE TEAM 2016 Broncos 2017 Broncos	<b>GP</b> 16 16	<b>GS</b> 0	TK	S	Λ		KLES							_								ļ				
2016 Broncos	16			S	Α	į					118	TERC	3211	ONS			0. F	UMB	3			ST			MIS	C
		0	1/		- ^	TFL	YDS	SK	YDS	QBH	NO	YDS	LG	TD	PD	FF	FR	TD	YDS	TK	S	Α	FF	FR	S	Α
2017 Broncos	16		14	5	9	0	0	0.0	0.0	3	0	0	0	0	1	0	1	0	0	0	0	0	0	0	0	0
	10	13	41	28	13	4	10	2.0	4.0	5	0	0	0	0	4	0	1	0	0	0	0	0	0	0	0	0
2018 Broncos	16	12	38	25	13	4	16	3.0	17.0	7	0	0	0	0	6	2	1	0	0	0	0	0	0	0	0	0
2019 Broncos	9	3	16	11	5	1	2	0.0	0.0	0	0	0	0	0	2	0	0	0	0	0	0	0	0	0	0	0
2020 Jaguars	16	14	37	18	19	4	12	0.0	0.0	3	0	0	0	0	3	1	0	0	0	0	0	0	0	0	0	0
2021 Jaguars	16	3	27	20	7	6	24	3.0	17.0	7	0	0	0	0	0	0	0	0	0	0	0	0	0	0	0	0
2022 Jaguars	15	1	17	8	9	3	11	1.5	5.5	8	0	0	0	0	2	0	0	0	0	2	2	0	0	1	0	0
2023 Jaguars	13	7	22	15	7	2	2	0.0	0.0	5	0	0	0	0	1	0	0	0	0	0	0	0	0	0	0	0
NFL TOTALS	117	53	212	130	82	24	77	9.5	43.5	38	0	0	0	0	19	3	3	0	0	2	2	0	0	1	0	0

					ΑL	JAM	GOT	SIS' N	FL PO	STSE	ASON D	DEFEN	SIVE	STAT	ISTI	CS											
							T	ACKLE	S				NTERO	EPT	IONS	3		0. F	UME	3			ST			MI	SC
DATE	TEAM	GP	GS	TK	S	Α	TFL	YDS	SK	YDS	QBH	NO	YDS	LG	TD	PD	FF	FR	TD	YDS	TK	S	Α	FF	FR	S	Α
2022	Jaguars	2	0	2	0	2	0	0	0.0	0.0	0	0	0	0	0	0	0	0	0	0	1	1	0	0	0	0	0
NFL TO	TALS	2	0	2	0	2	0	0	0.0	0.0	0	0	0	0	0	0	0	0	0	0	1	1	0	0	0	0	0

# SINGLE-GAME HIGHS: DEFENSIVE

Total Tackles	6 vs. Cleveland Browns, Dec 15, 2018 6 at Indianapolis Colts, Dec 14, 2017	Fumble Recoveries	1 at New York Jets, Oct 07, 2018 1 vs. New York Jets, Dec 10, 2017
Solo Tackles	5 vs. Cleveland Browns, Dec 15, 2018	Taddes Ford see	1 more at 1.
_	5 vs. Los Angeles Chargers, Sep 11, 2017	Tackles For Loss	1 at Indianapolis Colts, Sep 10, 2023
Sacks	1.0 vs. Indianapolis Colts, Sep 18, 2022		1 at Indianapolis Colts, Oct 16, 2022
	1.0 vs. Indianapolis Colts, Jan 09, 2022		21 more at 1.
	7 more at 1.0.	Special Teams Tackles	1 vs. Tennessee Titans, Jan 07, 2023
Passes Defensed	2 vs. Seattle Seahawks, Sep 09, 2018		1 vs. Baltimore Ravens, Nov 27, 2022
	2 vs. Cincinnati Bengals, Nov 19, 2017	Special Teams Fumble Recoverie	es 1 at Kansas City Chiefs, Nov 13, 2022
Forced Fumbles	1 at Baltimore Ravens, Dec 20, 2020	-	
	1 vs. Cleveland Browns, Dec 15, 2018		

# SINGLE-GAME HIGHS - POSTSEASON: DEFENSIVE

**Total Tackles** 1 at Kansas City Chiefs, Jan 21, 2023 Special Teams Tackles 1 at Kansas City Chiefs, Jan 21, 2023 1 vs. Los Angeles Chargers, Jan 14, 2023

# 2023 GAME-BY-GAME REGULAR-SEASON STATISTICS (JAGUARS)

						T/	ACKLE	S			II N	TERC	EPT	ONS			0. F	UME	3			ST			MIS	SC		
DATE	OPPONENT	P/S	TK	S	Α	SK	YDS	TFL	YDS	QBH	NO	YDS	LG	TD	PD	FF	FR	TD	YDS	TK	S	Α	FF	FR	S	Α	W/L	SCORE
09/10	at Colts	Р	2	2	0	0.0	0.0	1	0	0	0	0	0	0	1	0	0	0	0	0	0	0	0	0	0	0	W	31-21
09/17	Chiefs	S	3	2	1	0.0	0.0	0	0	1	0	0	0	0	0	0	0	0	0	0	0	0	0	0	0	0	L	9-17
09/24	Texans	S	1	1	0	0.0	0.0	1	2	0	0	0	0	0	0	0	0	0	0	0	0	0	0	0	0	0	L	17-37
10/01	Falcons	S	1	1	0	0.0	0.0	0	0	0	0	0	0	0	0	0	0	0	0	0	0	0	0	0	0	0	W	23-7
10/08	at Bills	Р	1	1	0	0.0	0.0	0	0	1	0	0	0	0	0	0	0	0	0	0	0	0	0	0	0	0	W	25-20
10/15	Colts	Р	2	1	1	0.0	0.0	0	0	0	0	0	0	0	0	0	0	0	0	0	0	0	0	0	0	0	W	37-20
10/19	at Saints	Р	2	2	0	0.0	0.0	0	0	1	0	0	0	0	0	0	0	0	0	0	0	0	0	0	0	0	W	31-24
10/29	at Steelers	Р	1	1	0	0.0	0.0	0	0	1	0	0	0	0	0	0	0	0	0	0	0	0	0	0	0	0	W	20-10
11/12	49ers	S	3	1	2	0.0	0.0	0	0	0	0	0	0	0	0	0	0	0	0	0	0	0	0	0	0	0	L	3-34
11/19	Titans	S	1	1	0	0.0	0.0	0	0	1	0	0	0	0	0	0	0	0	0	0	0	0	0	0	0	0	W	34-14
11/26	at Texans	S	2	1	1	0.0	0.0	0	0	0	0	0	0	0	0	0	0	0	0	0	0	0	0	0	0	0	W	24-21
12/04	Bengals	Р	2	0	2	0.0	0.0	0	0	0	0	0	0	0	0	0	0	0	0	0	0	0	0	0	0	0	L	31-34+
12/10	at Browns	S	1	1	0	0.0	0.0	0	0	0	0	0	0	0	0	0	0	0	0	0	0	0	0	0	0	0	L	27-31
2023 TO	OTALS	13-7	22	15	7	0.0	0.0	2	2	5	0	0	0	0	1	0	0	0	0	0	0	0	0	0	0	0	8-5	

<sup>+ -</sup> Overtime

...1 more at 1.

						T	ACKL	ES			١N	ITERC	EPTI	ONS			0. Fl	JMB				ST			MIS	C		
DATE	OPPONENT	P/S	TK	S	Α	SK	YDS	TFL	YDS	QBH	ИО	YDS	LG	TD	PD	FF	FR	TD	YDS	TK	S	Α	FF	FR	S	Α	W/L/T	SCORE
09/11	at Commanders	Р	1	1	0	0.0	0.0	0	0	0	0	0	0	0	0	0	0	0	0	0	0	0	0	0	0	0	L	22-28
09/18	Colts	Р	2	2	0	1.0	4.0	1	4	3	0	0	0	0	0	0	0	0	0	0	0	0	0	0	0	0	W	24-0
09/25	at Chargers	Р	1	1	0	0.0	0.0	1	3	0	0	0	0	0	0	0	0	0	0	0	0	0	0	0	0	0	W	38-10
10/02	at Eagles	Р	4	0	4	0.5	1.5	0	0	2	0	0	0	0	1	0	0	0	0	0	0	0	0	0	0	0	L	21-29
10/09	Texans	S	1	1	0	0.0	0.0	0	0	0	0	0	0	0	1	0	0	0	0	0	0	0	0	0	0	0	L	6-13
10/16	at Colts	Р	2	1	1	0.0	0.0	1	4	0	0	0	0	0	0	0	0	0	0	0	0	0	0	0	0	0	L	27-34
10/23	Giants											- 1	NAC	TIVE													L	17-23
10/30	Broncos											- 1	NAC	TIVE													L	17-21
11/06	Raiders	Р	0	0	0	0.0	0.0	0	0	0	0	0	0	0	0	0	0	0	0	0	0	0	0	0	0	0	W	27-20
11/13	at Chiefs	Ρ	1	0	1	0.0	0.0	0	0	0	0	0	0	0	0	0	0	0	0	0	0	0	0	1	0	0	L	17-27
11/27	Ravens	Р	1	0	1	0.0	0.0	0	0	0	0	0	0	0	0	0	0	0	0	1	1	0	0	0	0	0	w	28-27
12/04	at Lions	Р	0	0	0	0.0	0.0	0	0	0	0	0	0	0	0	0	0	0	0	0	0	0	0	0	0	0	L	14-40
12/11	at Titans	Р	0	0	0	0.0	0.0	0	0	1	0	0	0	0	0	0	0	0	0	0	0	0	0	0	0	0	W	36-22
12/18	Cowboys	Р	1	0	1	0.0	0.0	0	0	0	0	0	0	0	0	0	0	0	0	0	0	0	0	0	0	0	W	40-34+
12/22	at Jets	Р	1	1	0	0.0	0.0	0	0	0	0	0	0	0	0	0	0	0	0	0	0	0	0	0	0	0	W	19-3
01/01	at Texans	Р	0	0	0	0.0	0.0	0	0	2	0	0	0	0	0	0	0	0	0	0	0	0	0	0	0	0	W	31-3
01/07	Titans	Р	2	1	1	0.0	0.0	0	0	0	0	0	0	0	0	0	0	0	0	1	1	0	0	0	0	0	W	20-16
2022 TO	TALS	15-1	17	8	9	1.5	5.5	3	11	8	0	0	0	0	2	0	0	0	0	2	2	0	0	1	0	0	9-8	

<sup>+ -</sup> Overtime

							ACKL	ES			II.	ITERC	EPT	IONS			0. F	UMB			9	šΤ			MIS	C		
DATE	OPPONENT	P/S	TK	S	Α	SK	YDS	TFL	YDS	QBH	NO	YDS	LG	TD	PD	FF	FR	TD	YDS	TK	S	Α	FF	FR	S	Α	W/L	SCORE
01/14	Chargers	Р	1	0	1	0.0	0.0	0	0	0	0	0	0	0	0	0	0	0	0	0	0	0	0	0	0	0	W	31-30
01/21	at Chiefs	Р	1	0	1	0.0	0.0	0	0	0	0	0	0	0	0	0	0	0	0	1	1	0	0	0	0	0	L	20-27
2022 TO	OTALS	2-0	2	0	2	0.0	0.0	0	0	0	0	0	0	0	0	0	0	0	0	1	1	0	0	0	0	0	1-1	



# DAVON HAMILTON 52

**POSITION: DEFENSIVE TACKLE** HT: 6-4 WT: 335 DOB: 2-1-1997

**COLLEGE: OHIO STATE** 

HOMETOWN: PICKERINGTON, OHIO

ACQ: D3-'20 EXP: 4th YEAR



@dmhamilton53



@davonhamilton53



• Originally selected by Jacksonville in the third round (73rd overall) of the 2020 draft

### 2023 (Jaguars)

- 12/10 at CLE: Started on the defensive line
- 12/4 vs. CIN: Assisted on one tackle on defense
- 11/26 at HOU: Inactive
- 11/19 vs. TEN: Inactive
- 11/12 vs. S.F.: Assisted on one tackle on defense
- 10/29 at PIT: Saw action on the defensive line in season debut

#### 2022 (Jaguars)

- Saw action in all 17 regular season games with 14 starts and started both postseason games... In the regular season he posted 56 tackles (27 solo), five tackles for loss, 2.5 sacks and one passes defensed... In the postseason he posted eight tackles (three solo), two passes defensed, one tackle for loss, and one quarterback hit
- 1/21 at K.C.: Started at defensive tackle and posted five tackles (three solo), including one tackle for loss, one QB hit, and one pass
- defensed
  12/22 at NYJ: Started at defensive tackle and recorded four tackles (two solo) and 1.0 sack
  11/27 vs. BAL: Saw action on defense and on special teams and recorded three tackles (one solo) including one tackle for loss, 1.0 sack, one forced fumble, and one fumble recovery

#### 2021 (Jaguars)

- Finished the season with 46 total tackles (26 solo) including two tackles for loss and two passes defensed in 16 games (eight starts)
- 12/19 vs. HOU: Started at defensive tackle and recorded three solo tackles, including one tackle for loss, and one pass defensed
- 10/10 vs. TEN: Started at defensive tackle and tied for a team-high seven total tackles (five solo) and one pass defensed

#### 2020 (Jaguars)

- Saw action in 11 games during his rookie campaign, starting five, and totaled 30 tackles (14 solo), 1.0 sack, one fumble recovery, one pass defense and one tackle for loss... Placed on injured reserve on Dec. 5 with a knee injury
  10/4 at CIN: Saw action at defensive tackle and collected a career-high five tackles
- 10/25 at LAC: Started at defensive end and posted a career-high eight tackles, including one tackle for loss, and two quarterback hits

- Played in 54 games with 17 starts during four seasons at Ohio State, accumulating 21 tackles for loss and 7.0 sacks
   Competed at the 2020 Senior Bowl
- Posted 33 reps on the bench press at the 2020 Combine, the most of any defensive lineman

- Named First-Team Associated Press All-State in 2014 after a 67-tackle, 13-tackle-for-loss season while helping Pickerington to an 11-1 record and into the second round of the state playoffs
- Named the Ohio Capital Conference's Ohio Division Player of the Year and Division I Central District Player of the Year as a senior
- Son of Sabrina and Damian Hamilton
- Him and his wife Julia have one child, Ace
- Younger brother, Ty, is a senior at Ohio State
- Has two dogs- Charlie and Woods

				DAV	ON H	AMI	LTON'S	S NFL	REGL	JLAR S	EASO	DEF	ENSIV	E S1	ATIS	TICS											
							TAC	CKLES	;			١N	ITERC	EPT	IONS			0. F	UMB				ST			MIS	SC
DATE	TEAM	GP	GS	TK	S	Α	TFL	YDS	SK	YDS	QBH	NO	YDS	LG	TD	PD	FF	FR	TD	YDS	TK	S	Α	FF	FR	S	Α
2020	Jaguars	11	6	30	14	16	2	11	1.0	10.0	5	0	0	0	0	1	0	1	0	0	0	0	0	0	0	0	0
2021	Jaguars	16	8	46	26	20	2	13	1.0	12.0	2	0	0	0	0	2	0	1	0	0	0	0	0	0	0	0	0
2022	Jaguars	17	14	56	27	29	5	10	2.5	7.0	6	0	0	0	0	1	1	1	0	0	0	0	0	0	0	0	0
2023	Jaguars	4	1	2	0	2	0	0	0.0	0.0	0	0	0	0	0	0	0	0	0	0	0	0	0	0	0	0	0
NFL TO	TALS	48	29	134	67	67	9	34	4.5	29.0	13	0	0	0	0	4	1	3	0	0	0	0	0	0	0	0	0

					AV	IJΝ	HAMII	LTON'S	NFL	POST	SEASO	N DE	ENSIV	E ST	ATIS	TICS											
							T	ACKLE	S				NTER	EPT	ONS			0. F	UME	3			ST			MI:	SC
DATE	TEAM	GP	GS	TK	S	Α	TFL	YDS	SK	YDS	QBH	NO	YDS	LG	TD	PD	FF	FR	TD	YDS	TK	S	A	FF	FR	S	Α
2022	Jaguars	2	2	8	3	5	1	3	0.0	0.0	1	0	0	0	0	2	0	0	0	0	0	0	0	0	0	0	0
NFL TO	TALS	2	2	8	3	5	1	3	0.0	0.0	1	0	0	0	0	2	0	0	0	0	0	0	0	0	0	0	0



# SINGLE-GAME HIGHS: DEFENSIVE

**Total Tackles** 8 at Los Angeles Chargers, Oct 25, 2020

7 vs. New York Giants, Oct 23, 2022

...1 more at 7.

Solo Tackles 4 at New England Patriots, Jan 02, 2022

4 vs. Tennessee Titans, Oct 10, 2021

...2 more at 4.

Sacks 1.0 at New York Jets, Dec 22, 2022

1.0 vs. Baltimore Ravens, Nov 27, 2022

...2 more at 1.0.

1 vs. Dallas Cowboys, Dec 18, 2022 Passes Defensed

1 vs. Houston Texans, Dec 19, 2021

...2 more at 1.

SINGLE-GAME HIGHS - POSTSEASON: DEFENSIVE

**Total Tackles** 5 at Kansas City Chiefs, Jan 21, 2023

3 vs. Los Angeles Chargers, Jan 14, 2023 **Tackles For Loss** 

Solo Tackles 3 at Kansas City Chiefs, Jan 21, 2023 **Passes Defensed** 

Forced Fumbles

**Tackles For Loss** 

**Fumble Recoveries** 

1 vs. Los Angeles Chargers, Jan 14, 2023

1 at Kansas City Chiefs, Jan 21, 2023

1 vs. Baltimore Ravens, Nov 27, 2022

1 vs. Indianapolis Colts, Jan 09, 2022

1 vs. Baltimore Ravens, Nov 27, 2022

1 vs. Houston Texans, Nov 08, 2020

1 at New York Jets, Dec 22, 2022

...7 more at 1.

## 2023 GAME-BY-GAME REGULAR-SEASON STATISTICS (JAGUARS)

							ACKL	ES			IN	TERC	EPTI	ONS			). FL	JMB				ST			MIS	C		
DATE	OPPONENT	P/S	TK	S	Α	SK	YDS	TFL	YDS	QBH	NO	YDS	LG	TD	PD	FF	FR	TD Y	/DS	ΤK	S	Α	FF	FR	S	Α	W/L	SCORE
09/10	at Colts											INJUF	RED	RESE	RVE	Ξ											W	31-21
09/17	Chiefs											INJUF	RED	RESE	RVE	Ξ											L	9-17
09/24	Texans											INJU	RED	RESE	RVE												L	17-37
10/01	Falcons											INJUF	RED	RESE	RVE	Ξ											W	23-7
10/08	at Bills											INJUF	RED	RESE	RVE	Ξ											W	25-20
10/15	Colts								INJ	URED	RESE	ERVE	- DES	SIGN	<b>ATE</b> I	D F0	R RE	TURI	N								W	37-20
10/19	at Saints								INJ	URED	RESE	ERVE	- DES	SIGN	ATE	D F0	R RE	TUR	N								W	31-24
10/29	at Steelers	Р	0	0	0	0.0	0.0	0	0	0	0	0	0	0	0	0	0	0	0	0	0	0	0	0	0	0	W	20-10
11/12	49ers	Р	1	0	1	0.0	0.0	0	0	0	0	0	0	0	0	0	0	0	0	0	0	0	0	0	0	0	L	3-34
11/19	Titans											ON IN	NACT	IVE L	IST												W	34-14
11/26	at Texans											ON IN	NACT	IVE L	IST												W	24-21
12/04	Bengals	Р	1	0	1	0.0	0.0	0	0	0	0	0	0	0	0	0	0	0	0	0	0	0	0	0	0	0	L	31-34+
12/10	at Browns	S	0	0	0	0.0	0.0	0	0	0	0	0	0	0	0	0	0	0	0	0	0	0	0	0	0	0	L	27-31
2023 TO	TALS	4-1	2	0	2	0.0	0.0	0	0	0	0	0	0	0	0	0	0	0	0	0	0	0	0	0	0	0	8-5	

<sup>+ -</sup> Overtime

## 2022 GAME-BY-GAME REGULAR-SEASON STATISTICS (JAGUARS)

									•/11:11										<del></del>											
						TA	CKLES	5			IN	TERC	421	ONS			0. Fl	JME	3			ST			MIS	C				
DATE	OPPONENT	P/S	TK	S	Α	SK	YDS	TFL	YDS	QBH	NO	YDS	LG	TD	PD	FF	FR	TD	YDS	TK	S	Α	FF	FR	S	Α	W/L	SCORE		
09/11	at	S	2	1	1	0.0	0.0	1	1	0	0	0	0	0	0	0	0	0	0	0	0	0	0	0	0	0	L	22-28		
	Commanders																													
09/18	Colts	S	1	1	0	0.0	0.0	0	0	0	0	0	0	0	0	0	0	0	0	0	0	0	0	0	0	0	W	24-0		
09/25	at Chargers	Р	0	0	0	0.0	0.0	0	0	0	0	0	0	0	0	0	0	0	0	0	0	0	0	0	0	0	W	38-10		
10/02	at Eagles	S	5	3	2	0.0	0.0	0	0	0	0	0	0	0	0	0	0	0	0	0	0	0	0	0	0	0	L	21-29		
10/09	Texans	S	2	1	1	0.0	0.0	0	0	1	0	0	0	0	0	0	0	0	0	0	0	0	0	0	0	0	L	6-13		
10/16	at Colts	S	6	2	4	0.0	0.0	0	0	1	0	0	0	0	0	0	0	0	0	0	0	0	0	0	0	0	L	27-34		
10/23	Giants	S	7	3	4	0.0	0.0	1	1	0	0	0	0	0	0	0	0	0	0	0	0	0	0	0	0	0	L	17-23		
10/30	Broncos	S	4	3	1	0.0	0.0	0	0	0	0	0	0	0	0	0	0	0	0	0	0	0	0	0	0	0	L	17-21		
11/06	Raiders	S	3	1	2	0.0	0.0	1	2	0	0	0	0	0	0	0	0	0	0	0	0	0	0	0	0	0	W	27-20		
11/13	at Chiefs	S	1	1	0	0.0	0.0	0	0	1	0	0	0	0	0	0	0	0	0	0	0	0	0	0	0	0	L	17-27		
11/27	Ravens	Р	3	1	2	1.0	1.0	1	1	1	0	0	0	0	0	1	1	0	0	0	0	0	0	0	0	0	W	28-27		
12/04	at Lions	Р	5	0	5	0.5	1.0	0	0	1	0	0	0	0	0	0	0	0	0	0	0	0	0	0	0	0	L	14-40		
12/11	at Titans	S	1	1	0	0.0	0.0	0	0	0	0	0	0	0	0	0	0	0	0	0	0	0	0	0	0	0	W	36-22		
12/18	Cowboys	S	4	3	1	0.0	0.0	0	0	0	0	0	0	0	1	0	0	0	0	0	0	0	0	0	0	0	W	40-34+		
12/22	at Jets	S	4	2	2	1.0	5.0	1	5	1	0	0	0	0	0	0	0	0	0	0	0	0	0	0	0	0	W	19-3		
01/01	at Texans	S	2	1	1	0.0	0.0	0	0	0	0	0	0	0	0	0	0	0	0	0	0	0	0	0	0	0	W	31-3		
01/07	Titans	S	6	3	3	0.0	0.0	0	0	0	0	0	0	0	0	0	0	0	0	0	0	0	0	0	0	0	W	20-16		
2022 TO	TALS	17-14	56	27	29	2.5	7.0	5	10	6	0	0	0	0	1	1	1	0	0	0	0	0	0	0	0	0	9-8			

<sup>+ -</sup> Overtime

						T	ACKL	ES			IN	ITERC	EPT	IONS			0. F	UMB			S	T			MIS	C		
DATE	OPPONENT	P/S	TK	S	Α	SK	YDS	TFL	YDS	QBH	NO	YDS	LG	TD	PD	FF	FR	TD	YDS	TK	S	\ FI	F	R	S	Α	W/L	SCORE
01/14	Chargers	S	3	0	3	0.0	0.0	0	0	0	0	0	0	0	1	0	0	0	0	0	0	) (	)	0	0	0	W	31-30
01/21	at Chiefs	S	5	3	2	0.0	0.0	1	3	1	0	0	0	0	1	0	0	0	0	0	0	) (	)	0	0	0	L	20-27
2022 TO	OTALS	2-2	8	3	5	0.0	0.0	1	3	1	0	0	0	0	2	0	0	0	0	0	0	) (	)	0	0	0	1-1	





# BLAKE HANCE 73

**POSITION: OFFENSIVE LINEMAN** HT: 6-5 WT: 310 DOB: 1-11-1996 **COLLEGE: NORTHWESTERN** HOMETOWN: JACKSONVILLE, ILL.

ACQ: FA-'23 EXP: 3rd YEAR



### **KEY TRANSACTIONS**

- Originally signed by Buffalo as a rookie free agent on 5/9/19 Signed by Washington on 6/3/19 Signed to Jacksonville's practice squad on 9/2/19 Signed by the New York Jets on 9/23/20

- Signed by Cleveland on 1/2/21
  Re-signed by Cleveland on 4/13/22
- Claimed off waivers by San Francisco on 8/31/22
- Claimed off waivers by Jacksonville on 11/1/22

## PRO

#### 2023 (Jaguars)

- 12/10 at CLE: Replaced Ezra Cleveland on the offensive line due to injury... Saw action on special teams
- 12/4 vs. CIN: Saw action on the offensive line and on special teams
- 11/26 at HOU: Saw action on the offensive line and on special teams
- 11/19 vs. TEN: Saw action on the offensive line and on special teams
- 11/12 vs. S.F.: Saw action on special teams 10/29 at PIT: Saw action on the offensive line and on special teams
- 10/19 at N.O.: Saw action on special teams
- 10/15 vs. IND: Replaced Brandon Scherff on the offensive line... Saw action on special teams
- 10/8 at BUF: Replaced Cam Robinson on the offensive line... Saw action on special teams 10/1 vs. ATL: Saw action on the offensive line and on special teams
- 9/24 vs. HOU: Saw action on special teams
- 9/17 vs. K.C.: Saw action on special teams
- 9/10 at IND: Saw action on the offensive line and on special teams

#### Jaguars (2022)

- After joining the Jaguars roster in Week 8, he saw action in the remaining nine games and both postseason games
  1/1 at HOU: Saw action on offense and special teams
  12/22 at NYJ: Replaced OL Brandon Scherff after he briefly left the game with an ankle injury and saw action on special teams
- 12/4 at DET: Saw action at guard and on special teams

#### 49ers (2022)

Played in seven games

#### Browns (2021)

Played in 17 games with eight starts

#### 2020 (Jets)

Spent the season on the Jets' practice squad

#### 2019 (Commanders & Jaguars)

Spent the season the Commanders and Jaguars' practice squad

#### COLLEGE

- Appeared in 51 games with 46 starts in four years at Northwestern
- Started all 13 games in 2017, four at left guard and nine at left tackle
  Started 8 games as a freshman in 2015 and was named to the Big Ten All-Freshman Team

- Attended Jacksonville High School in Ilinois where he earned four varsity letters as a tight end, defensive end, and long snapper
   Recorded 113 catches for 1,459 yards and seven touchdowns as well as 104 tackles and 9.0 sacks
   Also played four years of varsity basketball, earning the team's offensive MVP honor and was a two-year starting pitcher in varsity

- Earned an undergraduate degree in economics and master's degree in management studies



	BLAKE HANCE'S NFL REGULAR SEASON STATISTICS							
DATE	TEAM	GP	GS					
2019	Redskins	0	0					
2020	Jets	0	0					
2021	Browns	17	8					
2022	49ers	7	0					
				Went from San Francisco to Jacksonville.				
2022	Jaguars	9	0					
2022	TOTAL	16	0					
2023	Jaguars	13	0					
NFL TO	TALS	46	8					

				BLAKE HANCE'S NFL POSTSEASON STATISTICS
DATE	TEAM	GP	GS	
2020	Browns	2	0	
2022	Jaguars	2	0	
NFL TO	TALS	4	0	

DATE	OPPONENT	P/S	W/L	SCORE
09/10	at Colts	Р	W	31-21
09/17	Chiefs	Р	L	9-17
09/24	Texans	Р	L	17-37
10/01	Falcons	Р	W	23-7
10/08	at Bills	Р	W	25-20
10/15	Colts	Р	W	37-20
10/19	at Saints	Р	W	31-24
10/29	at Steelers	Р	W	20-10
11/12	49ers	Р	L	3-34
11/19	Titans	Р	W	34-14
11/26	at Texans	Р	W	24-21
12/04	Bengals	Р	L	31-34+
12/10	at Browns	Р	L	27-31
2023 TO	DTALS	13-0	8-5	

<sup>+ -</sup> Overtime

# 2022 GAME-BY-GAME REGULAR-SEASON STATISTICS (49ERS/JAGUARS)

DATE	OPPONENT	P/S		W/L	SCORE
09/11	at Bears	Р		L	10-19
09/18	Seahawks	Р		W	27-7
09/25	at Broncos	Р		L	10-11
10/03	Rams	Р		W	24-9
10/09	at Panthers	Р		W	37-15
10/16	at Falcons	Р		L	14-28
10/23	Chiefs	Р		L	23-44
10/30	at Rams		NOT ON ROSTER	W	31-14
			Went from <b>49ers</b> to <b>Jaguars</b> .		
11/06	Raiders	Р		W	27-20
11/13	at Chiefs	Р		L	17-27
11/27	Ravens	Р		W	28-27
12/04	at Lions	Р		L	14-40
12/11	at Titans	Р		W	36-22
12/18	Cowboys	Р		W	40-34+
12/22	at Jets	Р		W	19-3
01/01	at Texans	Р		W	31-3
01/07	Titans	Р		W	20-16
2022 TO	TALS	16-0		11-6	

<sup>+ -</sup> Overtime

OPPO	NENT	P/S	W/L	SCC
	Chargers	Р	W	31-
	at Chiefs	Р	L	20-
į	TALS	2-0	1-1	





# ANTON HARRISON 77

**POSITION: OFFENSIVE LINEMAN** HT: 6-4 WT: 315 DOB: 2-2-2002 **COLLEGE: OKLAHOMA** 

HOMETOWN: WASHINGTON, D.C.

ACQ: D1-'23 EXP: R



Ayee\_Tonn



ayeetonn



• Originally drafted by Jacksonville in the first round (27th overall) of the 2023 Draft

### 2023 (Jaguars)

- 12/10 at CLE: Started at right tackle and played all 76 offensive snaps and three snaps on special teams
- 12/10 at CLE: Started at right tackle and played all 76 offensive snaps and three snaps on special teams 12/4 vs. CIN: Started at right tackle and played all 69 offensive snaps and six snaps on special teams 11/16 at HOU: Started at right tackle and played all 76 offensive snaps and five snaps on special teams 11/19 vs. TEN: Started at right tackle and played all 57 offensive snaps and one snap on special teams 10/29 at PIT: Started at right tackle and played all 57 offensive snaps and four snaps on special teams 10/19 at N.O.: Started at right tackle and played all 56 offensive snaps and five snaps on special teams 10/19 at N.O.: Started at right tackle and played all 56 offensive snaps and five snaps on special teams

- 10/19 at N.O.: Started at right tackte and played all 56 offensive snaps and seven snaps on special teams
  10/15 vs. IND: Started on the offensive line and played all 64 offensive snaps and seven snaps on special teams
  10/18 at BUF: Started at right tackle and played all 88 offensive snaps and five snaps on special teams
  10/1 vs. ATL: Started at right tackle and played all 66 offensive snaps and five snaps on special teams
  9/24 vs. HOU: Started at right tackle and played all 67 offensive snaps and three snaps on special teams
  9/10 at IND: Started at right tackle and played all 70 offensive snaps and five snaps on special teams in NFL debut

#### COLLEGE

- Played in 34 career games and made 24 starts in three seasons
- Started 23 games at left tackle and one game at right tackle
- Named to the All-Big 12 First Team by the league's coaches and AP in 2022
   In 2022, allowed just one sack and no QB hits in 447 pass-blocking plays

- Was the No. 3 recruit in the Washington, D.C., area by Rivals, No. 4 by ESPN and No. 5 by 247Sports coming out of high school
   Was a dual athlete at Archbishop Carroll Catholic high school and was offered to play both basketball and football at the University of Maryland before deciding to commit to the University of Oklahoma
- Son of Andre Harrison and Crystal Wiley... Has two brothers Donte Harrison and Mehki Moore
- Majored in human relations

			A	NTON HARRISON'S NFL REGULAR SEASON STATISTICS
DATE	TEAM	GP	GS	
2023	Jaguars	13	13	
NFL TO	TALS	13	13	

## 2023 GAME-BY-GAME REGULAR-SEASON STATISTICS (JAGUARS)

DATE	OPPONENT	P/S	W/L	SCORE
09/10	at Colts	S	W	31-21
09/17	Chiefs	S	L	9-17
09/24	Texans	S	L	17-37
10/01	Falcons	S	W	23-7
10/08	at Bills	S	W	25-20
10/15	Colts	S	W	37-20
10/19	at Saints	S	W	31-24
10/29	at Steelers	S	W	20-10
11/12	49ers	S	L	3-34
11/19	Titans	S	W	34-14
11/26	at Texans	S	W	24-21
12/04	Bengals	S	L	31-34+
12/10	at Browns	S	L	27-31
2023 TO	OTALS	13-13	8-5	

+ - Overtime





# TRE HERNDON 37

**POSITION: CORNERBACK** HT: 5-11 | WT: 190 | DOB: 3-5-1996 **COLLEGE: VANDERBILT** 

HOMETOWN: CHATTANOOGA, TENN.

ACQ: FA-'18 EXP: 6th YEAR



@ 423hern



@423hern\_



Originally signed by Jacksonville as an undrafted rookie on 4/30/18

#### 2023 (Jaguars)

- 12/10 at CLE: Inactive (concussion)
- 12/4 vs. CIN: Started at cornerback and recorded one solo tackle... Left the game in the first guarter to be evaluated for a concussion
- 11/26 at HOU: Recorded four total tackles (three solo)... Saw action on special teams 11/19 vs. TEN: Posted one tackle on defense and one tackle on special teams

- 11/12 vs. S.F.: Recorded four total tackles (three solo) and saw action on special teams 10/29 at PIT: Started at cornerback and posted two total tackles (one solo) and one tackle for loss... Saw action on special teams
- 10/19 at N.O.: Recorded seven total tackles (five solo), two passes defensed and one quarterback hit... Saw action on special teams 10/15 vs. IND: Posted three tackles (two solo) and one quarterback hit... Saw action on special teams
- 10/8 at BUF: Started at cornerback and recorded two solo tackles and one quarterback hit... Saw action on special teams
- 10/1 vs. ATL: Posted four tackles (three solo) and one pass defensed... Saw action on special teams
- 9/24 vs. HOU: Recorded one tackle and saw action on special teams
  9/17 vs. K.C.: Posted seven combined tackles with one pass defensed... Recorded one forced fumble
- 9/10 at IND: Started at cornerback and recorded one quarterback hit, one pass defensed and one tackle

### 2022 (Jaguars)

- Saw action in 15 regular season games with one start and appeared in both postseason games... In the regular season he posted 34 tackles (27 solo), five passes defensed, two tackles for loss, one forced fumble, one fumble recovery, and two tackles on special teams... In the postseason he posted five solo tackles on defense
- 12/22 at NYJ: Saw action at cornerback and on special teams and recorded four solo tackles, including one tackle for loss, and one fumble recovery which was the first of his career
- 11/6 vs. L.V.: Saw action at cornerback and on special teams... Recorded three total tackles, one pass defensed and one forced fumble which was the first of his career
- 9/25 at LAC: Started at cornerback and recorded six tackles (five solo) and one pass defensed

## 2021 (Jaguars)

- Appeared in nine games making three starts... Had 17 total tackles inclduing one tackle for loss
  10/17 vs. MIA: Started at nickel cornerback and recorded five total tackles (three solo), including one tackle for loss
- 9/30 at CIN: Started at nickel in his first game of the 2021 season... Recorded five solo tackles

#### 2020 (Jaguars)

- Saw action in all 16 games on the year, starting in 12... Amassed a career-high 76 tackles (64 solo), five passes defensed and 1.0 sack 11/22 vs. PIT: Started at cornerback and notched a season-high seven tackles and one pass defensed
- 12/13 vs. TEN: Started at cornerback, tying a career-best nine tackles (seven solo) and notched one pass defensed

#### 2019 (Jaguars)

- Appeared in all 16 games, making 14 starts and led the team in both passes defensed (13) and INTs (three)... Also amassed 54 tackles (41 9/15 at HOU: Recorded his first career start at cornerback, registering four tackles (three solo) and one pass defensed
- 12/22 at ATL: Started and posted three solo tackles, two passes defensed and one INT

# 2018 (Jaguars)

- Tallied seven tackles (six solo) in 11 appearances
- 9/9 at NYG: Saw action on special teams and recorded one special teams tackle in his NFL debut

- Played both outside cornerback and nickel back for the Commodores
- Appeared in 48 career games with 36 starts and totaled 126 tackles (93 solo), 25 passes defensed, 2.5 tackles for a loss, 2.0 sacks and two
- Started 29 consecutive games starting his sophomore to senior season

- Three-year starter at East Hamilton (Chattanooga, Tenn.) High School where he helped the Hurricanes to a 10-3 record and 5A state playoffs in his senior year

- Named to Chattanooga Times-Free Press' "Best of Preps Team" and sportswriters' first-team all-state squad
  First football player from East Hamilton High School to sign a SEC scholarship
  Engaged to his fiancé, Treyleana, on July 17, 2021
  Son of Sabrina and Willie Herndon Jr.
  Has two dogs, a hound mix named Rambo and an American bull dog named Ali
  Herndon, along with his fiancé, Treyleana, donated 10,000 meals to Feeding Northeast Florida to those in need during COVID-19



• Has a strong passion for real estate investment

				TR	E HER	NDO	n's n	FL RE	GULA	R SEA	SON D	EFEN	ISIVE	STAT	TIST	CS											
							TAC	KLES				11	NTERC	EPT	IONS	3		0. F	UMB	}			ST			MIS	SC.
DATE	TEAM	GP	GS	TK	S	Α	TFL	YDS	SK	YDS	QBH	NO	YDS	LG	TD	PD	귀	FR	TD	YDS	TK	S	Α	FF	FR	S	Α
2018	Jaguars	11	0	7	6	1	0	0	0.0	0.0	0	0	0	0	0	0	0	0	0	0	6	4	2	0	0	0	0
2019	Jaguars	16	14	54	41	13	1	5	0.0	0.0	0	3	0	0	0	13	0	0	0	0	1	1	0	0	0	0	0
2020	Jaguars	16	12	76	64	12	4	16	1.0	8.0	2	0	0	0	0	5	0	0	0	0	0	0	0	0	0	0	0
2021	Jaguars	9	3	17	12	5	1	0	0.0	0.0	0	0	0	0	0	0	0	0	0	0	0	0	0	0	0	0	0
2022	Jaguars	15	1	34	27	7	2	2	0.0	0.0	1	0	0	0	0	5	1	1	0	14	2	0	2	0	0	0	0
2023	Jaguars	12	4	37	25	12	1	1	0.0	0.0	3	0	0	0	0	6	1	0	0	0	1	1	0	0	0	0	0
NFL TO	TALS	79	34	225	175	50	9	24	1.0	8.0	6	3	0	0	0	29	2	1	0	14	10	6	4	0	0	0	0

	TRE HERNDON'S NFL POSTSEASON DEFENSIVE STATISTICS																										
							T/	ACKLE	S				NTERO	EPT	IONS	;		0. F	UME	3			ST			MIS	SC
DATE	TEAM	GP	GS	ΤK	S	Α	TFL	YDS	SK	YDS	QBH	NO	YDS	LG	TD	PD	FF	FR	TD	YDS	TK	S	Α	FF	FR	S	Α
2022	Jaguars	2	0	5	5	0	0	0	0.0	0.0	0	0	0	0	0	0	0	0	0	0	0	0	0	0	0	0	0
NFL TO	TALS	2	0	5	5	0	0	0	0.0	0.0	0	0	0	0	0	0	0	0	0	0	0	0	0	0	0	0	0

# SINGLE-GAME HIGHS: DEFENSIVE

Total Tackles	9 vs. Tennessee Titans, Dec 13, 2020	Fumble Recoveries	1 at New York Jets, Dec 22, 2022
	9 at Minnesota Vikings, Dec 06, 2020	Tackles For Loss	2 vs. Houston Texans, Nov 08, 2020
	1 more at 9.		1 vs. Tennessee Titans, Jan 07, 2023
Solo Tackles	8 at Minnesota Vikings, Dec 06, 2020		5 more at 1.
	7 at Indianapolis Colts, Jan 03, 2021	Interceptions	2 vs. New York Jets, Oct 27, 2019
	2 more at 7.		1 at Atlanta Falcons, Dec 22, 2019
Sacks	1.0 vs. Houston Texans, Nov 08, 2020	Special Teams Tackles	2 vs. Tennessee Titans, Sep 23, 2018
Passes Defensed	2 at New Orleans Saints, Oct 19, 2023		1 at Los Angeles Chargers, Sep 25, 2022
	2 at Tennessee Titans, Dec 11, 2022		5 more at 1.
	4 more at 2.	Longest Opp Fumble Return	1 14 at New York Jets, Dec 22, 2022
Forced Fumbles	1 vs. Kansas City Chiefs, Sep 17, 2023		
	1 va Las Varas Daidara Nav. 0/ 2022		

1 vs. Las Vegas Raiders, Nov 06, 2022

SINGLE-GAME HIGHS - POSTSEASON: DEFENSIVE

**Total Tackles** 5 at Kansas City Chiefs, Jan 21, 2023 Solo Tackles 5 at Kansas City Chiefs, Jan 21, 2023

# 2023 GAME-BY-GAME REGULAR-SEASON STATISTICS (JAGUARS)


						TΑ	CKLE	S			IN	TERC	EPT	ONS			0. F	UMB	3		9	šΤ			MIS	С		
DATE	OPPONENT	P/S	TK	S	Α	SK	YDS	TFL	YDS	QBH	NO	YDS	LG	TD	PD	FF	FR	TD	YDS	TK	S	Α	FF	FR	S	Α	W/L	SCORE
09/10	at Colts	S	1	0	1	0.0	0.0	0	0	1	0	0	0	0	1	0	0	0	0	0	0	0	0	0	0	0	W	31-21
09/17	Chiefs	Р	7	4	3	0.0	0.0	0	0	0	0	0	0	0	1	1	0	0	0	0	0	0	0	0	0	0	L	9-17
09/24	Texans	Р	1	0	1	0.0	0.0	0	0	0	0	0	0	0	0	0	0	0	0	0	0	0	0	0	0	0	L	17-37
10/01	Falcons	Р	4	3	1	0.0	0.0	0	0	0	0	0	0	0	1	0	0	0	0	0	0	0	0	0	0	0	W	23-7
10/08	at Bills	S	2	2	0	0.0	0.0	0	0	1	0	0	0	0	0	0	0	0	0	0	0	0	0	0	0	0	W	25-20
10/15	Colts	Р	3	2	1	0.0	0.0	0	0	0	0	0	0	0	1	0	0	0	0	0	0	0	0	0	0	0	W	37-20
10/19	at Saints	Р	7	5	2	0.0	0.0	0	0	1	0	0	0	0	2	0	0	0	0	0	0	0	0	0	0	0	W	31-24
10/29	at Steelers	S	2	1	1	0.0	0.0	1	1	0	0	0	0	0	0	0	0	0	0	0	0	0	0	0	0	0	W	20-10
11/12	49ers	Р	4	3	1	0.0	0.0	0	0	0	0	0	0	0	0	0	0	0	0	0	0	0	0	0	0	0	L	3-34
11/19	Titans	Р	1	1	0	0.0	0.0	0	0	0	0	0	0	0	0	0	0	0	0	1	1	0	0	0	0	0	W	34-14
11/26	at Texans	Р	4	3	1	0.0	0.0	0	0	0	0	0	0	0	0	0	0	0	0	0	0	0	0	0	0	0	W	24-21
12/04	Bengals	S	1	1	0	0.0	0.0	0	0	0	0	0	0	0	0	0	0	0	0	0	0	0	0	0	0	0	L	31-34+
12/10	at Browns										(	N INA	ACTI	VE L	IST												L	27-31
2023 TO	TALS	12-4	37	25	12	0.0	0.0	1	1	3	0	0	0	0	6	1	0	0	0	1	1	0	0	0	0	0	8-5	

+ - Overtime

						TA	CKLE	S			IN	TERC	EPTI	ONS			0. F	JME	3		9	šΤ			MIS	С		
DATE	OPPONENT	P/S	TK	S	Α	SK	YDS	TFL	YDS	QBH	NO	YDS	LG	TD	PD	FF	FR	TD	YDS	TK	S	Α	FF	FR	S	Α	W/L	SCORE
09/11	at Commanders	Р	0	0	0	0.0	0.0	0	0	0	0	0	0	0	0	0	0	0	0	0	0	0	0	0	0	0	L	22-28
09/18	Colts	Р	0	0	0	0.0	0.0	0	0	0	0	0	0	0	0	0	0	0	0	0	0	0	0	0	0	0	W	24-0
09/25	at Chargers	S	6	5	1	0.0	0.0	0	0	0	0	0	0	0	1	0	0	0	0	1	0	1	0	0	0	0	W	38-10
10/02	at Eagles	Р	0	0	0	0.0	0.0	0	0	0	0	0	0	0	0	0	0	0	0	0	0	0	0	0	0	0	L	21-29
10/09	Texans	Р	0	0	0	0.0	0.0	0	0	0	0	0	0	0	0	0	0	0	0	0	0	0	0	0	0	0	L	6-13
10/16	at Colts	Р	0	0	0	0.0	0.0	0	0	0	0	0	0	0	0	0	0	0	0	1	0	1	0	0	0	0	L	27-34
10/23	Giants	Р	3	1	2	0.0	0.0	0	0	0	0	0	0	0	1	0	0	0	0	0	0	0	0	0	0	0	L	17-23
10/30	Broncos	Р	5	5	0	0.0	0.0	0	0	0	0	0	0	0	0	0	0	0	0	0	0	0	0	0	0	0	L	17-21
11/06	Raiders	Р	3	3	0	0.0	0.0	0	0	0	0	0	0	0	1	1	0	0	0	0	0	0	0	0	0	0	W	27-20
11/13	at Chiefs	Р	1	1	0	0.0	0.0	0	0	0	0	0	0	0	0	0	0	0	0	0	0	0	0	0	0	0	L	17-27
11/27	Ravens											IN	<b>NACT</b>	IVE													W	28-27
12/04	at Lions											IN	<b>NACT</b>	IVE													L	14-40
12/11	at Titans	Р	3	1	2	0.0	0.0	0	0	0	0	0	0	0	2	0	0	0	0	0	0	0	0	0	0	0	W	36-22
12/18	Cowboys	Р	4	4	0	0.0	0.0	0	0	0	0	0	0	0	0	0	0	0	0	0	0	0	0	0	0	0	W	40-34+
12/22	at Jets	Р	4	4	0	0.0	0.0	1	1	0	0	0	0	0	0	0	1	0	14	0	0	0	0	0	0	0	W	19-3
01/01	at Texans	Р	3	2	1	0.0	0.0	0	0	0	0	0	0	0	0	0	0	0	0	0	0	0	0	0	0	0	W	31-3
01/07	Titans	Р	2	1	1	0.0	0.0	1	1	1	0	0	0	0	0	0	0	0	0	0	0	0	0	0	0	0	w	20-16
2022 TO	TALS	15-1	34	27	7	0.0	0.0	2	2	1	0	0	0	0	5	1	1	0	14	2	0	2	0	0	0	0	9-8	

<sup>+ -</sup> Overtime

						-				···· ·									•									
						T	ACKL	ES			II.	NTERC	EPT	IONS			0. F	UMB	}			ST			MIS	C		
DATE	OPPONENT	P/S	TK	S	Α	SK	YDS	TFL	YDS	QBH	NO	YDS	LG	TD	PD	FF	FR	TD	YDS	TK	S	Α	FF	FR	S	Α	W/L	SCORE
01/14	Chargers	Р	0	0	0	0.0	0.0	0	0	0	0	0	0	0	0	0	0	0	0	0	0	0	0	0	0	0	W	31-30
01/21	at Chiefs	Р	5	5	0	0.0	0.0	0	0	0	0	0	0	0	0	0	0	0	0	0	0	0	0	0	0	0	L	20-27
2022 TO	OTALS	2-0	5	5	0	0.0	0.0	0	0	0	0	0	0	0	0	0	0	0	0	0	0	0	0	0	0	0	1-1	



# RAYSHAWN JENKINS 2

**POSITION: SAFETY** HT: 6-1 WT: 200 DOB: 1-25-1994 COLLEGE: MIAMI (FLA.)

HOMETOWN: ST. PETERSBURG, FLA.

ACQ: UFA (LAC)-'21 EXP: 7th YEAR



Jenkz 26



@jenkz\_26



- Originally drafted by the Los Angeles Chargers in the fourth round (113th overall) of the 2017 draft
   Signed by Jacksonville as an unrestricted free agent on 3/15/21

#### PRO

#### 2023 (Jaguars)

- 12/10 at CLE: Started at strong safety and played 74 of 76 defensive snaps... Posted six total tackles (five solo) and one pass defensed... Saw action on special teams
- 12/4 vs. CIN: Started at strong safety and recorded seven total tackle (five solo) and one tackle for loss... Played 72 of 73 defensive snaps... Assisted on one tackle on special teams

  11/26 at HOU: Started at strong safety and posted nine total tackles (five solo) and one pass defensed... Played 57 out of 60 defensive

- snaps and saw action on special teams
  11/19 vs. TEN: Started at strong safety and recorded two total tackles (one solo)... Saw action on special teams
  11/12 vs. S.F.: Started at strong safety and played all 62 defensive snaps... Posted five total tackles (three solo) and one pass defensed... Saw action on special teams
- 10/29 at PIT: Started at strong safety and played all 67 defensive snaps... Recorded three solo tackles and saw action on special teams... Played his 100th career game

  10/19 at N.O.: Started at strong safety and posted nine total tackles (three solo)... Played 89 out of 90 defensive snaps and 11 snaps on
- special teams
- 10/15 vs. IND: Started at strong safety and recorded eight total tackles (three solo) and one 24-yard interception... Played all 78 defensive snaps and 15 snaps on special teams

  10/8 at BUF: Started at strong safety and posted four solo tackles, one tackle for loss and one pass defensed... Played all 60 defensive
- snaps and 11 snaps on special teams

  10/1 vs. ATL: Started at strong safety and recorded two solo tackles... Also saw action on special teams
- 9/24 vs. HOU: Started at strong safety and posted seven total tackles (six solo), including one tackle for loss... Saw action on special
- 9/17 vs. K.C.: Started at strong safety and recorded eight total tackles (six solo) and two passes defensed... Saw action on special teams
   9/10 at IND: Started at strong safety and posted five solo tackles, one of which was a tackle for loss... Saw action on special teams

#### 2022 (Jaguars)

- Started all 17 regular season games and both postseason games... In the regular season he posted a career-high 112 tackles (71 solo), three interceptions including one 52 yard return, 12 passes defensed, three forced fumbles, and four tackles (two solo) on special teams... In the postseason he posted 12 tackles (eight solo) and one special teams tackle... His three forced fumbles tied for first among safeties in
- the 2022 season
  1/7 vs. TEN: Started at safety and recorded seven tackles (four solo), 1.0 sack, one pass defensed, and one forced fumble that was returned by OLB Josh Allen for the game-winning touchdown to secure the AFC South title
- 12/18 vs. DAL: Started at safety and recorded a career-high 18 tackles (nine solo) and a single-game career-high two interceptions, including a pick-6 to give the Jaguars the win in overtime... According to Pro Football Reference, Jenkins is the only player in NFL history to record at least 18 tackles and two interceptions in a game 10/9 vs. HOU: Started at safety and recorded a career-high 12 tackles (seven solo)
- 9/18 vs. IND: Started at safety and recorded three tackles (two solo), four passes defensed and one interception

#### 2021 (Jaguars)

- Voted a team captain for the 2021 season
- Started in 14 games and tallied 66 tackles (49 solo), including one tackle for loss and recorded three passes defensed 11/14 at IND: Started at safety and recorded six total tackles (four solo) and one special teams tackle
- 9/12 at HOU: Started at safety and had six solo tackles, one tackle for loss, one pass defensed and one QB hit in his Jaguars debut

#### 2020 (Chargers)

 Played and started in 15 games... Had a career-high 84 tackles (58 solo), four tackles for loss and two interceptions... Also had 1.0 sack and tied a career high with four passes defensed

## 2019 (Chargers)

- Started all 16 games at safety, registering 52 tackles (34 solo) and two tackles for loss
- Recorded three INTs and four passes defensed on the year... Had three tackles on special teams

# 2018 (Chargers)

- Appeared in 15 contests with one start at safety
- Posted 13 tackles (eight solo)... Recorded a half-sack, the first of his career, and 1.5 tackles for loss... Registered 10 tackles on special
- Started both postseason games at safety, recording 12 tackles (eight solo)... Added a special teams tackle

#### 2017 (Chargers)

Played in 15 games, missing one with a concussion



• Totaled five tackles (four solo), a pass defensed and 11 tackles on special teams, pinning the opponent inside their own 20 four times

- Played four seasons (2012-13, '15-16) at Miami with a medical redshirt in 2014, appearing in 49 career games with 33 starts
   Finished with 201 tackles, including eight tackles for loss and 1.5 sacks
- Posted nine INTs, 28 passes defensed and a fumble recovery
- Earned honorable mention All-Atlantic Coast Conference as a senior when he ranked third on the team with 76 tackles (56 solo) while leading the team with two INTs.

## PERSONAL

- Attended the 2022 DUUUVAL draft party at Daily's Place as a player panelist
- Has 17 siblings

- Earned a degree in criminology with a minor in sports administration from Miami
  Played quarterback, wide receiver, running back and defensive back at Admiral Farragut Academy in St. Petersburg, Fla.
  Also ran track as was named the school's Athlete of the Year after winning the 1A state title in the 110-meter hurdles and finishing second in the 300-meter hurdles
- . Lettered four years in football and three in track & field

				RAYS	HAWI	N JEN	KINS	' NFL	REGL	ILAR S	SEASO	N DE	FENSI	VE SI	Ail	STIC	}										
							TAC	KLES					NTER	CEPTI	ONS			0. FL	JME	3			ST			MIS	SC
DATE	TEAM	GP	GS	TK	S	Α	TFL	YDS	SK	YDS	QBH	NO	YDS	LG	TD	PD	FF	FR	TD	YDS	TK	S	Α	FF	FR	S	Α
2017	Chargers	15	0	5	4	1	0	0	0.0	0.0	1	0	0	0	0	1	0	0	0	0	8	6	2	0	0	0	0
2018	Chargers	15	1	13	8	5	1	1	0.5	3.5	2	0	0	0	0	0	0	0	0	0	10	5	5	0	0	0	0
2019	Chargers	16	16	53	34	19	2	9	0.0	0.0	0	3	10	8	0	4	0	0	0	0	1	0	1	0	0	0	0
2020	Chargers	15	15	81	56	25	4	9	1.0	6.0	1	2	23	23	0	4	0	0	0	0	3	2	1	0	0	0	0
2021	Jaguars	14	14	66	49	17	1	0	0.0	0.0	1	0	0	0	0	3	0	0	0	0	7	7	0	0	0	0	0
2022	Jaguars	17	17	112	71	41	3	9	1.0	0.0	2	3	64	52t	1	12	3	0	0	0	4	2	2	0	0	0	0
2023	Jaguars	13	13	77	52	25	4	13	0.0	0.0	0	1	24	24	0	7	0	0	0	0	1	0	1	0	0	0	0
NFL TO	TALS	105	76	407	274	133	15	41	2.5	9.5	7	9	121	52T	1	31	3	0	0	0	34	22	12	0	0	0	0

				R	AYSH	AW	I JEN	KINS'	NFL F	POSTS	EASON	DEF	ENSIV	E ST	ATIS	TICS											
							TA	CKLES	5			11	NTERC	EPT	IONS	;		0. F	UME	}			ST			MI	SC
DATE	TEAM	GP	GS	TK	S	Α	TFL	YDS	SK	YDS	QBH	NO	YDS	LG	TD	PD	FF	FR	TD	YDS	TK	S	Α	FF	FR	S	Α
2018	Chargers	2	2	12	8	4	0	0	0.0	0.0	0	0	0	0	0	0	0	0	0	0	1	0	1	0	0	0	0
2022	Jaguars	2	2	14	8	6	0	0	0.0	0.0	0	0	0	0	0	1	0	0	0	0	0	0	0	0	0	0	0
NFL TO	TALS	4	4	26	16	10	0	0	0.0	0.0	0	0	0	0	0	1	0	0	0	0	1	0	1	0	0	0	0

## SINGLE-GAME HIGHS: DEFENSIVE

	J		
Total Tackles	18 vs. Dallas Cowboys, Dec 18, 2022 12 vs. Houston Texans, Oct 09, 2022	Tackles For Loss	2 vs. Carolina Panthers, Sep 27, 2020 2 at Miami Dolphins, Sep 29, 2019
Solo Tackles	9 vs. Dallas Cowboys, Dec 18, 2022 7 at Indianapolis Colts, Oct 16, 2022 4 more at 7.	Interceptions	2 vs. Dallas Cowboys, Dec 18, 2022 1 vs. Indianapolis Colts, Oct 15, 2023 6 more at 1.
Sacks	1.0 vs. Tennessee Titans, Jan 07, 2023 1.0 vs. Carolina Panthers, Sep 27, 2020	Interception Return Yards	54 vs. Dallas Cowboys, Dec 18, 2022 23 at Denver Broncos, Nov 01, 2020
Passes Defensed	4 vs. Indianapolis Colts, Sep 18, 2022 2 vs. Kansas City Chiefs, Sep 17, 2023 3 more at 2.	Special Teams Tackles	3 vs. Denver Broncos, Nov 18, 2018 3 at Cleveland Browns, Oct 14, 2018
Forced Fumbles	1 vs. Tennessee Titans, Jan 07, 2023		

1 vs. Baltimore Ravens, Nov 27, 2022 ...1 more at 1.

5 at New England Patriots, Jan 13, 2019

# SINGLE-GAME HIGHS - POSTSEASON: DEFENSIVE

Total Tackles	9 at New England Patriots, Jan 13, 2019 7 at Kansas City Chiefs, Jan 21, 2023 1 more at 7.	Passes Defensed Special Teams Tackles	1 vs. Los Angeles Chargers, Jan 14, 2023 1 at Baltimore Ravens, Jan 06, 2019
Solo Tackles	5 at Kansas City Chiefs, Jan 21, 2023		

						TA	CKLE	S			IN	TERC	ΕPΤ	ONS			0. F	UMB	}			šΤ			MIS	C		
DATE	OPPONENT	P/S	TK	S	Α	SK	YDS	TFL	YDS	QBH	NO	YDS	LG	TD	PD	FF	FR	TD	YDS	TK	S	A	FF I	FR	S	Α	W/L	SCORE
09/10	at Colts	S	5	5	0	0.0	0.0	1	3	0	0	0	0	0	0	0	0	0	0	0	0	0	0	0	0	0	W	31-21
09/17	Chiefs	S	8	6	2	0.0	0.0	0	0	0	0	0	0	0	2	0	0	0	0	0	0	0	0	0	0	0	L	9-17
09/24	Texans	S	7	6	1	0.0	0.0	1	3	0	0	0	0	0	0	0	0	0	0	0	0	0	0	0	0	0	L	17-37
10/01	Falcons	S	2	2	0	0.0	0.0	0	0	0	0	0	0	0	0	0	0	0	0	0	0	0	0	0	0	0	W	23-7
10/08	at Bills	S	5	5	0	0.0	0.0	1	6	0	0	0	0	0	1	0	0	0	0	0	0	0	0	0	0	0	W	25-20
10/15	Colts	S	8	3	5	0.0	0.0	0	0	0	1	24	24	0	1	0	0	0	0	0	0	0	0	0	0	0	W	37-20
10/19	at Saints	S	9	3	6	0.0	0.0	0	0	0	0	0	0	0	0	0	0	0	0	0	0	0	0	0	0	0	W	31-24
10/29	at Steelers	S	3	3	0	0.0	0.0	0	0	0	0	0	0	0	0	0	0	0	0	0	0	0	0	0	0	0	W	20-10
11/12	49ers	S	5	3	2	0.0	0.0	0	0	0	0	0	0	0	1	0	0	0	0	0	0	0	0	0	0	0	L	3-34
11/19	Titans	S	3	1	2	0.0	0.0	0	0	0	0	0	0	0	0	0	0	0	0	0	0	0	0	0	0	0	W	34-14
11/26	at Texans	S	9	5	4	0.0	0.0	0	0	0	0	0	0	0	1	0	0	0	0	0	0	0	0	0	0	0	W	24-21
12/04	Bengals	S	7	5	2	0.0	0.0	1	1	0	0	0	0	0	0	0	0	0	0	1	0	1	0	0	0	0	L	31-34+
12/10	at Browns	S	6	5	1	0.0	0.0	0	0	0	0	0	0	0	1	0	0	0	0	0	0	0	0	0	0	0	L	27-31
2023 TO	TALS	13-13	77	52	25	0.0	0.0	4	13	0	1	24	24	0	7	0	0	0	0	1	0	1	0	0	0	0	8-5	

<sup>+ -</sup> Overtime

# 2022 GAME-BY-GAME REGULAR-SEASON STATISTICS (JAGUARS)

						TAC	KLES	,			ΙN	ITERC	EPTI	ONS			0. Fl	JMB	3		ST			MIS	C		
DATE	OPPONENT	P/S	TK	S	Α	SK	YDS	TFL	YDS	QBH	NO	YDS	LG	TD	PD	FF	FR	TD	YDS	TK	S A	FF	FR	S	Α	W/L	SCORE
09/11	at Commanders	S	2	1	1	0.0	0.0	0	0	1	0	0	0	0	1	0	0	0	0	0	0 0	0	0	0	0	L	22-28
09/18	Colts	S	3	2	1	0.0	0.0	0	0	0	1	10	10	0	4	0	0	0	0	0	0 0	0	0	0	0	W	24-0
09/25	at Chargers	S	5	4	1	0.0	0.0	0	0	0	0	0	0	0	0	0	0	0	0	0	0 0	0	0	0	0	W	38-10
10/02	at Eagles	S	6	4	2	0.0	0.0	0	0	0	0	0	0	0	1	0	0	0	0	0	0 0	0	0	0	0	L	21-29
10/09	Texans	S	12	7	5	0.0	0.0	0	0	0	0	0	0	0	0	0	0	0	0	0	0 0	0	0	0	0	L	6-13
10/16	at Colts	S	8	7	1	0.0	0.0	0	0	0	0	0	0	0	1	0	0	0	0	0	0 0	0	0	0	0	L	27-34
10/23	Giants	S	5	3	2	0.0	0.0	0	0	0	0	0	0	0	2	0	0	0	0	0	0 0	0	0	0	0	L	17-23
10/30	Broncos	S	7	5	2	0.0	0.0	0	0	0	0	0	0	0	0	0	0	0	0	1	0 1	0	0	0	0	L	17-21
11/06	Raiders	S	5	2	3	0.0	0.0	1	2	0	0	0	0	0	0	0	0	0	0	0	0 0	0	0	0	0	W	27-20
11/13	at Chiefs	S	5	4	1	0.0	0.0	0	0	0	0	0	0	0	0	1	0	0	0	0	0 0	0	0	0	0	L	17-27
11/27	Ravens	S	7	5	2	0.0	0.0	0	0	0	0	0	0	0	0	1	0	0	0	0	0 0	0	0	0	0	W	28-27
12/04	at Lions	S	5	3	2	0.0	0.0	0	0	0	0	0	0	0	0	0	0	0	0	0	0 0	0	0	0	0	L	14-40
12/11	at Titans	S	4	3	1	0.0	0.0	0	0	0	0	0	0	0	0	0	0	0	0	2	1 1	0	0	0	0	W	36-22
12/18	Cowboys	S	18	9	9	0.0	0.0	0	0	0	2	54	52	1	2	0	0	0	0	0	0 0	0	0	0	0	W	40-34+
12/22	at Jets	S	8	4	4	0.0	0.0	1	7	0	0	0	0	0	0	0	0	0	0	1	1 0	0	0	0	0	W	19-3
01/01	at Texans	S	5	4	1	0.0	0.0	1	0	0	0	0	0	0	0	0	0	0	0	0	0 0	0	0	0	0	W	31-3
01/07	Titans	S	7	4	3	1.0	0.0	0	0	1	0	0	0	0	1	1	0	0	0	0	0 0	0	0	0	0	W	20-16
2022 TO	TALS	17-17	112	71	41	1.0	0.0	3	9	2	3	64	52T	1	12	3	0	0	0	4	2 2	0	0	0	0	9-8	

<sup>+ -</sup> Overtime

						U	ACKL	ES			١N	ITERC	EPT	ONS	;		0. F	UMB	3			ST			MIS	C		
DATE	OPPONENT	P/S	TK	S	Α	SK	YDS	TFL	YDS	QBH	NO	YDS	LG	TD	PD	FF	FR	TD	YDS	TK	S	Α	FF	FR	S	Α	W/L	SCORE
01/14	Chargers	S	7	3	4	0.0	0.0	0	0	0	0	0	0	0	1	0	0	0	0	0	0	0	0	0	0	0	W	31-30
01/21	at Chiefs	S	7	5	2	0.0	0.0	0	0	0	0	0	0	0	0	0	0	0	0	0	0	0	0	0	0	0	L	20-27
2022 TO	TALS	2-2	14	8	6	0.0	0.0	0	0	0	0	0	0	0	1	0	0	0	0	0	0	0	0	0	0	0	1-1	



# ANTONIO JOHNSON | 26

**POSITION: SAFETY** 

HT: 6-2 WT: 198 DOB: 10-29-2001

**COLLEGE: TEXAS A&M** 

HOMETOWN: EAST ST. LOUIS, ILL.

ACQ: D5-'23

EXP: R



Antonio\_johns0n



iamaj2x



• Originally drafted by Jacksonville in the 5th round (160 overall) of the 2023 Draft

### 2023 (Jaguars)

- 12/10 at CLE: Posted two total tackles (one solo), one forced fumble, 1.0 sack and one pass defensed... Saw action on special teams
- 12/4 vs. CIN: Recorded five total tackles (four solo) and saw action on special teams 11/26 at HOU: Saw action on special teams 11/19 vs. TEN: Recorded one tackle on special teams... Saw action at safety

- 11/12 vs. S.F.: Recorded one tackle on special teams
- 10/29 at PIT: Recorded his first career interception... Saw action on special teams
- 10/19 at N.O.: Saw action on special teams
- 10/15 vs. IND: Saw action at safety and on special teams
- 10/8 at BUF: Saw action at safety and on special teams in NFL debut
- 10/1 vs. ATL: Inactive 9/24 vs. HOU: Inactive

- 9/17 vs. K.C.: Inactive 9/10 vs. IND: Inactive

#### COLLEGE

- Played in 28 games making 22 starts in three years at Texas A&M
  Recorded 164 total tackles (97 solo), 14 tackles for loss and eight passes defensed
  Was a member of the 2022 AP All-SEC First Team and 2021 PFF All-America First Team

- Finished his senior season at East St. Louis High School in Illinois as an Army All-American
- Played both offense and defense in high school, recording 98 tackles, two interceptions, 39 receptions for 830 yards, and scored seven
- Has one dog named Rambo
- Favorite player growing up was Troy Polamalu

				ANTI	DNI	] J	OHNS	ON'S I	NFL R	EGULA	R SEA	SON	DEFEN	SIVE	STA	TIST	CS										
							T	ACKLE	S			I	NTERO	EPT	IONS	;		0. F	UME	}			ST			MIS	SC
DATE	TEAM	GP	GS	TK	S	Α	TFL	YDS	SK	YDS	QBH	ОИ	YDS	LG	TD	PD	FF	FR	TD	YDS	TK	S	Α	FF	FR	S	Α
2023	Jaguars	9	0	7	5	2	0	0	1.0	4.0	1	1	23	23	0	2	1	0	0	0	3	2	1	0	0	0	0
NFL TO	TALS	9	0	7	5	2	0	0	1.0	4.0	1	1	23	23	0	2	1	0	0	0	3	2	1	0	0	0	0

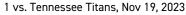
## SINGLE-GAME HIGHS: DEFENSIVE

**Total Tackles** 5 vs. Cincinnati Bengals, Dec 04, 2023 2 at Cleveland Browns, Dec 10, 2023

Solo Tackles 4 vs. Cincinnati Bengals, Dec 04, 2023 Passes Defensed 1 at Cleveland Browns, Dec 10, 2023 1 at Pittsburgh Steelers, Oct 29, 2023

**Special Teams Tackles** 

Interception Return Yards 23 at Pittsburgh Steelers, Oct 29, 2023 2 vs. San Francisco 49ers, Nov 12, 2023





						T	ACKL	ES			IN	TERC	EPTI	ONS		(	0. FL	JMB			S	T			MIS	C		
DATE	OPPONENT	P/S	TK	S	Α	SK	YDS	TFL	YDS	QBH	NO	YDS	LG	TD	PD	FF	FR	TD	YDS	TK	S	\ F	F F	R	S	Α	W/L	SCORE
09/10	at Colts											II NO	NACT	IVE I	LIST												W	31-21
09/17	Chiefs											II NO	NACT	IVE I	LIST												L	9-17
09/24	Texans											II NO	NACT	IVE I	LIST												L	17-37
10/01	Falcons											II NO	NACT	IVE I	LIST												W	23-7
10/08	at Bills	Р	0	0	0	0.0	0.0	0	0	0	0	0	0	0	0	0	0	0	0	0	0	)	0	0	0	0	W	25-20
10/15	Colts	Р	0	0	0	0.0	0.0	0	0	0	0	0	0	0	0	0	0	0	0	0	0	)	0	0	0	0	W	37-20
10/19	at Saints	Р	0	0	0	0.0	0.0	0	0	0	0	0	0	0	0	0	0	0	0	0	0	)	0	0	0	0	W	31-24
10/29	at Steelers	Р	0	0	0	0.0	0.0	0	0	0	1	23	23	0	1	0	0	0	0	0	0	)	0	0	0	0	W	20-10
11/12	49ers	Р	0	0	0	0.0	0.0	0	0	0	0	0	0	0	0	0	0	0	0	2	1	1	0	0	0	0	L	3-34
11/19	Titans	Р	0	0	0	0.0	0.0	0	0	0	0	0	0	0	0	0	0	0	0	1	1	)	0	0	0	0	W	34-14
11/26	at Texans	Р	0	0	0	0.0	0.0	0	0	0	0	0	0	0	0	0	0	0	0	0	0	)	0	0	0	0	W	24-21
12/04	Bengals	Р	5	4	1	0.0	0.0	0	0	0	0	0	0	0	0	0	0	0	0	0	0	)	0	0	0	0	L	31-34+
12/10	at Browns	Р	2	1	1	1.0	4.0	0	0	1	0	0	0	0	1	1	0	0	0	0	0	)	0	0	0	0	L	27-31
2023 TO	OTALS	9-0	7	5	2	1.0	4.0	0	0	1	1	23	23	0	2	1	0	0	0	3	2		0	0	0	0	8-5	

<sup>+ -</sup> Overtime



# CALEB JOHNSON 57

**POSITION: LINEBACKER** HT: 6-2 WT: 220 DOB: 7-28-1998 **COLLEGE: HOUSTON BAPTIST** HOMETOWN: POINT LOMA, CALIF. ACQ: W (CHI)-'22 EXP: 3rd YEAR





## **KEY TRANSACTIONS**

- Originally signed as a rookie free agent by Chicago on 5/14/21
  Claimed off of waivers by Jacksonville on 9/1/22

## PRO

#### 2023 (Jaguars)

- 12/10 at CLE: Saw action on special teams
- 12/4 vs. CIN: Saw action on special teams 11/26 at HOU: Saw action on special teams

- 11/19 vs. TEN: Saw action on special teams
  11/12 vs. S.F.: Saw action on special teams
  10/29 at PIT: Recorded one tackle on special teams
- 10/19 at N.O.: Saw action on special teams 10/15 vs. IND: Saw action on special teams

- 10/8 at BUF: Saw action on special teams 10/1 vs. ATL: Saw action on special teams
- 9/24 vs. HOU: Asswarding at lanebacker and on special teams
- 9/10 at IND: Saw action at linebacker and on special teams

#### 2022 (Jaguars)

- Saw action in 13 regular season games and both postseason games... In the regular season on special teams he posted 12 tackles (six solo) and one forced fumble... In the postseason he posted one special teams tackle
  11/13 at K.C.: Saw action on 17 special teams snaps and recorded two special teams tackles and one forced fumble
  9/11 at WAS: Saw action on 17 special teams snaps and recorded two special teams solo tackles

# 2021 (Bears)

- Played in 14 games with Chicago, primarily on special teams... Tallied seven special teams tackles and one fumble recovery
   9/26/21 at CLE: Recovered a fumble on special teams

- Three-year starter at Houston Baptist... Became first player in Houston Baptist football program's seven-year history to sign with an NFL team
- Named Southland Conference co-defensive player of the year in 2020 after recording 49 tackles while playing in just four games
   Ranks first all-time in school history with seven fumble recoveries, second with 10.0 sacks and third with 278 tackles

#### REGULAR SEASON COMPARISON: DEFENSIVE - BALTIMORE RAVENS

			1	<b>TACKLES</b>									MISC	
DATE OPP	W/L	GP/GS	TOT	S0L0	ASST	SACK	YDS.	INT	TFL	PD	QBH	TD	FF	FR
11/21/2 CHI vs. BLT 1	L	Р	0	0	0	0.0	0.0	0	0	0	0	0	0	0
11/27/2 JAX vs. BLT 2	W	Р	0	0	0	0.0	0.0	0	0	0	0	0	0	0
TOTALS	1/1	2/0	0	0	0	0.0	0.0	0	0	0	0	0	0	0

				CAI	EB	JOH	NSO	N'S N	FL RE	GULAF	R SEAS	ON D	EFENS	IVE	STA1	ISTI	CS										
							TΑ	CKLE	S			١N	ITERC	EPT	ONS			0. F	UMB				ST			MIS	C
DATE	TEAM	GP	GS	ΤK	S	<b>A</b> 1	TFL	YDS	SK	YDS	QBH	NO	YDS	LG	TD	PD	FF	FR	TD	YDS	TK	S	Α	FF	FR	S	Α
2021	Bears	14	0	1	0	1	0	0	0.0	0.0	0	0	0	0	0	0	0	0	0	0	7	4	3	0	1	0	0
2022	Jaguars	13	0	0	0	0	0	0	0.0	0.0	0	0	0	0	0	0	0	0	0	0	16	10	6	1	0	0	0
							١.	Went <sup>®</sup>	from	Jacks	onville	to C	hicago	).													
2022	Bears	0	0	0	0	0	0	0	0.0	0.0	0	0	ō	0	0	0	0	0	0	0	0	0	0	0	0	0	0
2022	TOTAL	13	0	0	0	0	0	0	0.0	0.0	0	0	0	0	0	0	0	0	0	0	16	10	6	1	0	0	0
2023	Jaguars	13	0	0	0	0	0	0	0.0	0.0	0	0	0	0	0	0	0	0	0	0	3	2	1	0	0	0	0
NFL TO	TALS	40	0	1	0	1	0	0	0.0	0.0	0	0	0	0	0	0	0	0	0	0	26	16	10	1	1	0	0



					CAL	B	JOHN	SON'S	NFL I	POSTS	EASON	DEF	ENSIV	E ST <i>i</i>	TISI	ics											
							T/	ACKLE	S				NTERC	EPTI	ONS			0. F	UME	3			ST			MI:	SC
DATE	TEAM	GP	GS	TK	S	Α	TFL	YDS	SK	YDS	QBH	ОИ	YDS	LG	TD	PD	FF	FR	TD	YDS	TK	S	A	FF	FR	S	Α
2022	Jaguars	2	0	0	0	0	0	0	0.0	0.0	0	0	0	0	0	0	0	0	0	0	1	0	1	0	0	0	0
NFL TO	TALS	2	0	0	0	0	0	0	0.0	0.0	0	0	0	0	0	0	0	0	0	0	1	0	1	0	0	0	0

# SINGLE-GAME HIGHS: DEFENSIVE

Total Tackles Special Teams Tackles

1 at Detroit Lions, Nov 25, 2021 3 vs. Detroit Lions, Oct 03, 2021 2 at Houston Texans, Jan 01, 2023 Special Teams Fumble Recoveries 1 at Cleveland Browns, Sep 26, 2021

...4 more at 2.

# SINGLE-GAME HIGHS - POSTSEASON: DEFENSIVE

Special Teams Tackles

1 at Kansas City Chiefs, Jan 21, 2023

# 2023 GAME-BY-GAME REGULAR-SEASON STATISTICS (JAGUARS)

						T	ACKL	ES			11	ITERC	EPT	ONS			0. F	UME	}			ST			MIS	С		
DATE	OPPONENT	P/S	TK	S	Α	SK	YDS	TFL	YDS	QBH	NO	YDS	LG	TD	PD	FF	FR	TD	YDS	TK	S	Α	FF	FR	S	Α	W/L	SCORE
09/10	at Colts	Р	0	0	0	0.0	0.0	0	0	0	0	0	0	0	0	0	0	0	0	1	1	0	0	0	0	0	W	31-21
09/17	Chiefs	Р	0	0	0	0.0	0.0	0	0	0	0	0	0	0	0	0	0	0	0	0	0	0	0	0	0	0	L	9-17
09/24	Texans	Р	0	0	0	0.0	0.0	0	0	0	0	0	0	0	0	0	0	0	0	1	0	1	0	0	0	0	L	17-37
10/01	Falcons	Р	0	0	0	0.0	0.0	0	0	0	0	0	0	0	0	0	0	0	0	0	0	0	0	0	0	0	W	23-7
10/08	at Bills	Р	0	0	0	0.0	0.0	0	0	0	0	0	0	0	0	0	0	0	0	0	0	0	0	0	0	0	W	25-20
10/15	Colts	Р	0	0	0	0.0	0.0	0	0	0	0	0	0	0	0	0	0	0	0	0	0	0	0	0	0	0	W	37-20
10/19	at Saints	Р	0	0	0	0.0	0.0	0	0	0	0	0	0	0	0	0	0	0	0	0	0	0	0	0	0	0	W	31-24
10/29	at Steelers	Р	0	0	0	0.0	0.0	0	0	0	0	0	0	0	0	0	0	0	0	1	1	0	0	0	0	0	W	20-10
11/12	49ers	Р	0	0	0	0.0	0.0	0	0	0	0	0	0	0	0	0	0	0	0	0	0	0	0	0	0	0	L	3-34
11/19	Titans	Р	0	0	0	0.0	0.0	0	0	0	0	0	0	0	0	0	0	0	0	0	0	0	0	0	0	0	W	34-14
11/26	at Texans	Р	0	0	0	0.0	0.0	0	0	0	0	0	0	0	0	0	0	0	0	0	0	0	0	0	0	0	W	24-21
12/04	Bengals	Р	0	0	0	0.0	0.0	0	0	0	0	0	0	0	0	0	0	0	0	0	0	0	0	0	0	0	L	31-34+
12/10	at Browns	Р	0	0	0	0.0	0.0	0	0	0	0	0	0	0	0	0	0	0	0	0	0	0	0	0	0	0	L	27-31
2023 TO	TALS	13-0	0	0	0	0.0	0.0	0	0	0	0	0	0	0	0	0	0	0	0	3	2	1	0	0	0	0	8-5	

<sup>+ -</sup> Overtime

# 2022 GAME-BY-GAME REGULAR-SEASON STATISTICS (JAGUARS)

TACKLES INTERCEPTIONS O. FUMB ST MISC																													
DATE	OPPONENT	P/S	TI	<b>(</b>	S /	A	SK	YDS	TFL	YDS	QBH	NO	YDS	LG	TD	PD	FF	FR	TD	YDS	TK	S	Α	FF	FR	S	Α	W/L	SCORE
09/11	at Commanders	Р		0	0	0	0.0	0.0	0	0	0	0	0	0	0	0	0	0	0	0	2	2	0	0	0	0	0	L	22-28
09/18	Colts	Р		0	0	0	0.0	0.0	0	0	0	0	0	0	0	0	0	0	0	0	1	0	1	0	0	0	0	W	24-0
09/25	at Chargers	Р		0	0	0	0.0	0.0	0	0	0	0	0	0	0	0	0	0	0	0	0	0	0	0	0	0	0	W	38-10
10/02	at Eagles	Р		0	0	0	0.0	0.0	0	0	0	0	0	0	0	0	0	0	0	0	1	0	1	0	0	0	0	L	21-29
10/09	Texans	Р		0	0	0	0.0	0.0	0	0	0	0	0	0	0	0	0	0	0	0	0	0	0	0	0	0	0	L	6-13
10/16	at Colts	Р		0	0	0	0.0	0.0	0	0	0	0	0	0	0	0	0	0	0	0	2	0	2	0	0	0	0	L	27-34
10/23	Giants	Р		0	0	0	0.0	0.0	0	0	0	0	0	0	0	0	0	0	0	0	0	0	0	0	0	0	0	L	17-23
10/30	Broncos	Р		0	0	0	0.0	0.0	0	0	0	0	0	0	0	0	0	0	0	0	0	0	0	0	0	0	0	L	17-21
11/06	Raiders	Р		0	0	0	0.0	0.0	0	0	0	0	0	0	0	0	0	0	0	0	1	1	0	0	0	0	0	W	27-20
11/13	at Chiefs	Р		0	0	0	0.0	0.0	0	0	0	0	0	0	0	0	0	0	0	0	2	2	0	1	0	0	0	L	17-27
11/27	Ravens	Р		0	0	0	0.0	0.0	0	0	0	0	0	0	0	0	0	0	0	0	2	0	2	0	0	0	0	W	28-27
12/04	at Lions	Р		0	0	0	0.0	0.0	0	0	0	0	0	0	0	0	0	0	0	0	1	1	0	0	0	0	0	L	14-40
12/11	at Titans	Р		0	0	0	0.0	0.0	0	0	0	0	0	0	0	0	0	0	0	0	0	0	0	0	0	0	0	W	36-22
2022 TO	TALS	13-0		0	0 (	0	0.0	0.0	0	0	0	0	0	0	0	0	0	0	0	0	12	6	6	1	0	0	0	5-8	

						T	ACKL	ES			١N	ITERC	EPT	ONS			0. F	UME	3			ST			MIS	C		
DATE	OPPONENT	P/S	TK	S	Α	SK	YDS	TFL	YDS	QBH	NO	YDS	LG	TD	PD	FF	FR	TD	YDS	TK	S	Α	FF	FR	S	Α	W/L	SCORE
01/14	Chargers	Р	0	0	0	0.0	0.0	0	0	0	0	0	0	0	0	0	0	0	0	0	0	0	0	0	0	0	W	31-30
01/21	at Chiefs	Р	0	0	0	0.0	0.0	0	0	0	0	0	0	0	0	0	0	0	0	1	0	1	0	0	0	0	L	20-27
2022 TO	OTALS	2-0	0	0	0	0.0	0.0	0	0	0	0	0	0	0	0	0	0	0	0	1	0	1	0	0	0	0	1-1	





# D'ERNEST JOHNSON 25

**POSITION: RUNNING BACK** HT: 5-10 | WT: 208 | DOB: 2-27-1996 **COLLEGE: SOUTH FLORIDA** HOMETOWN: IMMOKALEE, FLA. ACQ: UFA (CLE) - '23 EXP: 5th YEAR



DernestJohnson2



dernestjohnson2



## **KEY TRANSACTIONS**

- Originally signed with Cleveland on 5/16/19 after going undrafted in 2018
- Signed with Jacksonville as an unrestricted free agent on 3/22/23

#### PRO

#### 2023 (Jaguars)

- 12/10 at CLE: Rushed for 12 yards on three attempts and saw action on special teams
- 12/4 vs. CIN: Rushed for four yards on five attempts and recorded one reception for five yards
  11/26 at HOU: Rushed for 19 yards on seven attempts... Recorded one reception for 42 yards... Saw action on special teams
  11/19 vs. TEN: Rushed for 20 yards on seven attempts... Posted one reception for 34 yards... Saw action on special teams
  11/12 vs. S.F.: Rushed for 12 yards on three attempts... Recorded two receptions for 28 yards... Saw action on special teams
  10/19 at PIT: Rushed for eight yards on two attempts... Saw action on special teams

- 10/19 at N.O.: Saw action at running back and on special teams 10/15 vs. IND: Rushed for 19 yards on one attempt... Saw action on special teams

- 10/8 at BUF: Saw action at running back and on special teams
  10/1 vs. ATL: Saw action at running back and on special teams
  9/24 vs. HOU: Ran for six yards on three attempts... Saw action on special teams
  9/17 vs. K.C.: Saw action at running back... Ran for eight yards on one attempt and caught one pass for nine yards
- 9/10 at IND: Saw action at running back and on special teams

Appeared in 15 games and rushed for 17 yards on four carries... Caught three passes for seven yards

#### 2021 (Browns)

- Appeared in 17 games with two starts and rushed for 534 yards on 100 attempts and scored three touchdowns... Caught 19 passes for 137
- Rushed for a career high 146 yards on 22 carries and scored his first NFL touchdown against the Broncos on 10/21/21

#### 2020 (Browns)

- Appeared in 16 games and rushed for 166 yards on 33 attempts... Caught three passes for 14 yards
   Returned three punts for 13 yards and 14 kickoffs for 351 yards

#### 2019 (Browns)

- Made his NFL debut in the season opener against Tennessee
- Appeared in 16 games and rushed for 21 yards on 4 carrises... Caught six passes for 71 yards
   Returned two punts for nine yards and five kickoffs for 129 yards

- Appeared in 50 games and rushed for 1,796 yards on 421 carries and scored 16 touchdowns
  Caught 73 passes for 909 yards and scored 12 touchdowns
  Returned 28 punts for 289 yards and returned 49 kickoffs for 1,192 yards
  Finished as USF's career leader in all-purpose yards (4,186), receptions by a running back (73), and receiving yards by a running back (909)

## PERSONAL

- Before being signed in 2019, spent six weeks working on a fishing boat in Key West reeling in mahi mahi
- Worked as a personal trainer in Gainesville



# REGULAR SEASON COMPARISON: RECEIVING - BALTIMORE RAVENS

DATE OPP	W/L	GP/GS	REC	YDS.	AVG.	TD	LG	TGTS	YAC
9/29/19 CLV @ BLT	W	Р	0	0	0	0	0	0	0
12/22/1 CLV vs. BLT 9	L	Р	0	0	0	0	0	0	0
9/13/20 CLV @ BLT	L	Р	0	0	0	0	0	0	0
12/14/2 CLV vs. BLT 0	L	Р	0	0	0	0	0	0	0
11/28/2 CLV @ BLT 1	L	Р	0	0	0	0	0	0	0
12/12/2 CLV vs. BLT 1	W	Р	1	7	7.0	0	7	1	9
10/23/2 CLV @ BLT 2	L	Р	0	0	0	0	0	0	0
12/17/2 CLV vs. BLT 2	W	Р	0	0	0	0	0	0	0
TOTALS	3/5	8/0	1	7	7.0	0	7	1	9

			D'ERNES	T JOHNSON	I'S NFL REGL	JLAR SEASON	RUSHING	/RECEIVIN	G STATISTI	CS			
					RU:	SHING				REC	EIVING		
DATE	TEAM	GP	GS	NO.	YDS.	AVG.	LG	TD	NO.	YDS.	AVG.	LG	TD
2019	Browns	16	0	4	21	5.3	13	0	6	71	11.8	27	0
2020	Browns	16	0	33	166	5.0	28	0	3	14	4.7	5	0
2021	Browns	17	2	100	534	5.3	30	3	19	137	7.2	18	0
2022	Browns	15	0	4	17	4.3	7	0	3	7	2.3	7	0
2023	Jaguars	13	0	34	102	3.0	19	0	10	140	14.0	42	0
NFL TO	TALS	77	2	175	840	4.8	30	3	41	369	9.0	42	0

			D'ERN	NEST JOHNS	ON'S NFL PC	ISTSEASON F	RUSHING/R	ECEIVING	STATISTICS				
					RU:	SHING				REC	EIVING		
DATE	TEAM	GP	GS	NO.	YDS.	AVG.	LG	TD	NO.	YDS.	AVG.	LG	TD
2020	Browns	2	0	0	0	0.0	0	0	0	0	0.0	0	0
NFL TO	TALS	2	0	0	0	0.0	0	0	0	0	0.0	0	0

			D'ERNES	T JOHNSON'S	NFL REGUL	AR SEASOI	N RETURN S1	TATISTICS				
			KICKOFF	RETURNS					<b>PUNT RETU</b>	RNS		
DATE	TEAM	RET.	YDS.	AVG.	LG	TD	NO.	FC	YDS.	AVG.	LG	TD
2019	Browns	5	129	25.8	47	0	2	1	9	4.5	9	0
2020	Browns	14	351	25.1	43	0	3	4	13	4.3	10	0
2021	Browns	6	139	23.2	29	0	0	0	0	0.0	0	0
2022	Browns	1	27	27.0	27	0	0	0	0	0.0	0	0
2023	Jaguars	6	104	17.3	22	0	0	0	0	0.0	0	0
NFL TO	TALS	32	750	23.4	47	0	5	5	22	4.4	10	0

			D'ERNE	ST JOHNSON	'S NFL POS	TSEASON I	RETURN STAT	TISTICS				
			KICKOFF	RETURNS					<b>PUNT RETU</b>	RNS		
DATE	TEAM	RET.	YDS.	AVG.	LG	TD	NO.	FC	YDS.	AVG.	LG	TD
2020	Browns	5	120	24.0	33	0	0	0	0	0.0	0	0
NFL TO	TALS	5	120	24.0	33	0	0	0	0	0.0	0	0

## SINGLE-GAME HIGHS: RUSHING/RECEIVING

Rush Attempts 25 vs. Cincinnati Bengals, Jan 09, 2022 **Kickoff Returns** 5 at Pittsburgh Steelers, Jan 03, 2022 22 vs. Denver Broncos, Oct 21, 2021 4 vs. Pittsburgh Steelers, Jan 03, 2021 **Rushing Yards** 146 vs. Denver Broncos, Oct 21, 2021 **Kickoff Return Yards** 113 at Pittsburgh Steelers, Jan 03, 2022 123 vs. Cincinnati Bengals, Jan 09, 2022 107 vs. Pittsburgh Steelers, Jan 03, 2021 **Rushing Average** 7.3 at Dallas Cowboys, Oct 04, 2020 Longest Kickoff Return 47 at Cincinnati Bengals, Dec 29, 2019 6.6 vs. Denver Broncos, Oct 21, 2021 43 at Jacksonville Jaguars, Nov 29, 2020 30 at Green Bay Packers, Dec 25, 2021 4 at New York Jets, Dec 27, 2020 Longest Runs **Fair Catches** 28 vs. Indianapolis Colts, Oct 11, 2020 1 at Cincinnati Bengals, Dec 29, 2019 ...1 more at 28. **Punt Return Yards** 13 at New York Jets, Dec 27, 2020 9 at Cincinnati Bengals, Dec 29, 2019 Rushing TDs 1 vs. Cincinnati Bengals, Jan 09, 2022 1 vs. Pittsburgh Steelers, Oct 31, 2021 **Longest Punt Return** 10 at New York Jets, Dec 27, 2020 ...1 more at 1. 9 at Cincinnati Bengals, Dec 29, 2019 Receptions 7 at New England Patriots, Nov 14, 2021 **Punt Returns** 2 at New York Jets, Dec 27, 2020 4 vs. Las Vegas Raiders, Dec 20, 2021 1 vs. Washington Football Team, Sep 27, 2020 Receiving Yards 58 at New England Patriots, Nov 14, 2021 ...2 more at 1. Kickoff Return Average 31.0 at Jacksonville Jaguars, Nov 29, 2020 42 at Houston Texans, Nov 26, 2023 ...1 more at 42. 26.8 vs. Pittsburgh Steelers, Jan 03, 2021 14.0 at New York Jets, Sep 16, 2019 Special Teams Tackles 2 at Cincinnati Bengals, Dec 29, 2019 Receiving Average 8.3 at New England Patriots, Nov 14, 2021 1 at Minnesota Vikings, Oct 03, 2021 **Longest Receptions** 42 at Houston Texans, Nov 26, 2023 ...5 more at 1. **Most TDs** 1 vs. Cincinnati Bengals, Jan 09, 2022 34 vs. Tennessee Titans, Nov 19, 2023 All-Purpose Yards 168 vs. Denver Broncos, Oct 21, 2021 1 vs. Pittsburgh Steelers, Oct 31, 2021 157 at New England Patriots, Nov 14, 2021 ...1 more at 1.

SINGLE-GAME HIGHS - POSTSEASON: RUSHING/RECEIVING All-Purpose Yards 83 at Pittsburgh Steelers, Jan 10, 2021 Longest Kickoff Return 33 at Pittsburgh Steelers, Jan 10, 2021 37 at Kansas City Chiefs, Jan 17, 2021 30 at Pittsburgh Steelers, Jan 10, 2021 **Kickoff Returns** 3 at Pittsburgh Steelers, Jan 10, 2021 Kickoff Return Average 27.7 at Pittsburgh Steelers, Jan 10, 2021 **Special Teams Tackles** 2 at Kansas City Chiefs, Jan 17, 2021 3 at Pittsburgh Steelers, Jan 10, 2021 Kickoff Return Yards 83 at Pittsburgh Steelers, Jan 10, 2021 1 at Kansas City Chiefs, Jan 17, 2021 37 at Kansas City Chiefs, Jan 17, 2021

## 100-YARD RUSHING GAMES (2): REGULAR SEASON

DATE	TEAM	ATT.	YDS.	AVG.	LG	TD
10/21/21	BRONCOS	22	146	6.6	20	1
01/09/22	BENGALS	25	123	4.9	13	1

### 2023 GAME-BY-GAME REGULAR-SEASON STATISTICS (JAGUARS)

				RU:	SHING		RECEIVING							
DATE	OPPONENT	P/S	NO.	YDS.	AVG.	LG	TD	NO.	YDS.	AVG.	LG	TD	W/L	SCORE
09/10	at Colts	Р	1	-4	-4.0	-4	0	0	0	0.0	0	0	W	31-21
09/17	Chiefs	Р	1	8	8.0	8	0	1	9	9.0	9	0	L	9-17
09/24	Texans	Р	3	6	2.0	3	0	2	6	3.0	6	0	L	17-37
10/01	Falcons	Р	1	-2	-2.0	-2	0	0	0	0.0	0	0	W	23-7
10/08	at Bills	Р	0	0	0.0	0	0	0	0	0.0	0	0	W	25-20
10/15	Colts	Р	1	19	19.0	19	0	0	0	0.0	0	0	W	37-20
10/19	at Saints	P	0	0	0.0	0	0	0	0	0.0	0	0	W	31-24
10/29	at Steelers	Р	2	8	4.0	4	0	0	0	0.0	0	0	W	20-10
11/12	49ers	Р	3	12	4.0	5	0	2	28	14.0	15	0	L	3-34
11/19	Titans	Р	7	20	2.9	9	0	1	34	34.0	34	0	W	34-14
11/26	at Texans	Р	7	19	2.7	7	0	1	42	42.0	42	0	W	24-21
12/04	Bengals	Р	5	4	0.8	4	0	1	5	5.0	5	0	L	31-34+
12/10	at Browns	Р	3	12	4.0	6	0	2	16	8.0	10	0	L	27-31
2023 TO	TALS	13-0	34	102	3.0	19	0	10	140	14.0	42	0	8-5	

+ - Overtime

	RUSHING							RECEIVING						
DATE	OPPONENT	P/S	NO.	YDS.	AVG.	LG	TD	NO.	YDS.	AVG.	LG	TD	W/L	SCORE
09/11	at Panthers					10	N INACTIV	E LIST					W	26-24
09/18	Jets					10	N INACTIV	E LIST					L	30-31
09/22	Steelers	Р	0	0	0.0	0	0	0	0	0.0	0	0	W	29-17
10/02	at Falcons	Р	0	0	0.0	0	0	0	0	0.0	0	0	L	20-23
10/09	Chargers	Р	0	0	0.0	0	0	0	0	0.0	0	0	L	28-30
10/16	Patriots	Р	0	0	0.0	0	0	2	9	4.5	7	0	L	15-38
10/23	at Ravens	Р	0	0	0.0	0	0	0	0	0.0	0	0	L	20-23
10/31	Bengals	Р	4	17	4.3	7	0	0	0	0.0	0	0	W	32-13
11/13	at Dolphins	Р	0	0	0.0	0	0	1	-2	-2.0	-2	0	L	17-39
11/20	at Bills	Р	0	0	0.0	0	0	0	0	0.0	0	0	L	23-31
11/27	Buccaneers	Р	0	0	0.0	0	0	0	0	0.0	0	0	W	23-17+
12/04	at Texans	Р	0	0	0.0	0	0	0	0	0.0	0	0	W	27-14
12/11	at Bengals	Р	0	0	0.0	0	0	0	0	0.0	0	0	L	10-23
12/17	Ravens	Р	0	0	0.0	0	0	0	0	0.0	0	0	W	13-3
12/24	Saints	Р	0	0	0.0	0	0	0	0	0.0	0	0	L	10-17
01/01	at	Р	0	0	0.0	0	0	0	0	0.0	0	0	W	24-10
	Commanders													
01/08	at Steelers	Р	0	0	0.0	0	0	0	0	0.0	0	0	L	14-28
2022 TO	DTALS	15-0	4	17	4.3	7	0	3	7	2.3	7	0	7-10	

<sup>+ -</sup> Overtime



# TIM JONES 15

**POSITION: WIDE RECEIVER** HT: 6-1 WT: 200 DOB: 5-15-1998 **COLLEGE: SOUTHERN MISSISSIPPI** HOMETOWN: BILOXI, MISS.

ACQ: FA-'21 **EXP: 2nd YEAR** 



@Timnjones5



@timnjones



Originally signed with Jacksonville as an undrafted free agent on 5/1/2021

#### 2023 (Jaguars)

- 12/10 at CLE: Saw action at wide receiver and on special teams
- 12/4 vs. CIN: Saw action at wide receiver and on special teams
- 11/26 at HOU: Saw action at wide receiver and on special teams 11/19 vs. TEN: Saw action at wide receiver and on special teams
- 11/12 vs. S.F.: Posted two receptions for 17 yards and saw action on special teams 10/29 at PIT: Saw action at wide receiver and on special teams
- 10/19 at N.O.: Recorded two receptions for 17 yards, one of which was on a fake punt... Saw action on special teams
- 10/15 vs. IND: Saw action at wide receiver and on special teams
- 10/8 at BUF: Saw action at wide receiver and on special teams

- 10/1 vs. ATL: Started at wide receiver and on special teams
  9/24 vs. HOU: Posted two receptions for 11 yards... Saw action on special teams
  9/17 vs. K.C.: Recorded a fumble recovery for the first time in his career on special teams
  9/10 at IND: Saw action at wide receiver and on special teams

### 2022 (Jaguars)

- Saw action in 17 regular season games with one start and both postseason games... In the regular season he recorded three receptions for 30 yards and three special teams tackles (one solo)... In the postseason he recorded one special teams tackle
   10/16 at IND: Saw action at wide receiver and on special teams... Caught one pass for 20 yards
- 10/2 at PHI: Made his first career NFL start at wide receiver and saw action on special teams

#### 2021 (Jaguars)

• Spent season on the practice squad

## COLLEGE

- At Southern Mississippi, played in six games during his senior campaign... Caught 30 passes for 480 yards and a career-best four touchdown receptions during the season... Finished his four-year career fourth in receptions at the school (150)
  Started in all 13 games his junior year and was voted Second Team All-Conference USA... Led the team in receptions (73) and second in receiving yards (902)

- Second-team Class 6A All-State selection by the Mississippi Association of Coaches at wide receiver Selected first-team 4-6A All-Region
- Finished prep career with 209 catches for 3,524 yards and 29 touchdowns
- Jones is an avid fisherman

	TIM JONES' NFL REGULAR SEASON RUSHING/RECEIVING STATISTICS												
	RECEIVING RUSHING												
DATE	TEAM	GP	GS	NO.	YDS.	AVG.	LG	TD	NO.	YDS.	AVG.	LG	TD
2021	Jaguars	0	0	0	0	0.0	0	0	0	0	0.0	0	0
2022	Jaguars	17	1	3	30	10.0	20	0	0	0	0.0	0	0
2023	Jaguars	13	1	7	44	6.3	13	0	0	0	0.0	0	0
NFL TO	L TOTALS 30 2 10 74 7.4 20 0 0 0 0.0 0												

	TIM JONES' NFL POSTSEASON RUSHING/RECEIVING STATISTICS												
	RECEIVING RUSHING												
DATE TEAM GP GS NO. YDS. AVG. LG TD NO. YDS. AVG.									AVG.	LG	TD		
2022	Jaguars	2	0	0	0	0.0	0	0	0	0	0.0	0	0
NFL TO	NFL TOTALS 2 0 0 0 0.0 0 0 0 0.0 0 0												



# SINGLE-GAME HIGHS: RECEIVING

2 vs. San Francisco 49ers, Nov 12, 2023 2 at New Orleans Saints, Oct 19, 2023 Receptions

...1 more at 2.

**Receiving Yards** 20 at Indianapolis Colts, Oct 16, 2022

17 vs. San Francisco 49ers, Nov 12, 2023

...1 more at 17.

**Longest Receptions** 

20 at Indianapolis Colts, Oct 16, 2022 13 at New Orleans Saints, Oct 19, 2023

20 at Indianapolis Colts, Oct 16, 2022 All-Purpose Yards 17 vs. San Francisco 49ers, Nov 12, 2023

...1 more at 17.

# 2023 GAME-BY-GAME REGULAR-SEASON STATISTICS (JAGUARS)

		RECEIVING						RUSHING						
DATE	OPPONENT	P/S	NO.	YDS.	AVG.	LG	TD	NO.	YDS.	AVG.	LG	TD	W/L	SCORE
09/10	at Colts	Р	0	0	0.0	0	0	0	0	0.0	0	0	W	31-21
09/17	Chiefs	Р	0	0	0.0	0	0	0	0	0.0	0	0	L	9-17
09/24	Texans	Р	2	11	5.5	6	0	0	0	0.0	0	0	L	17-37
10/01	Falcons	S	1	-1	-1.0	-1	0	0	0	0.0	0	0	W	23-7
10/08	at Bills	Р	0	0	0.0	0	0	0	0	0.0	0	0	W	25-20
10/15	Colts	Р	0	0	0.0	0	0	0	0	0.0	0	0	W	37-20
10/19	at Saints	Р	2	17	8.5	13	0	0	0	0.0	0	0	W	31-24
10/29	at Steelers	Р	0	0	0.0	0	0	0	0	0.0	0	0	W	20-10
11/12	49ers	Р	2	17	8.5	12	0	0	0	0.0	0	0	L	3-34
11/19	Titans	Р	0	0	0.0	0	0	0	0	0.0	0	0	W	34-14
11/26	at Texans	Р	0	0	0.0	0	0	0	0	0.0	0	0	W	24-21
12/04	Bengals	Р	0	0	0.0	0	0	0	0	0.0	0	0	L	31-34+
12/10	at Browns	Р	0	0	0.0	0	0	0	0	0.0	0	0	L	27-31
2023 TO	OTALS	13-1	7	44	6.3	13	0	0	0	0.0	0	0	8-5	

<sup>+ -</sup> Overtime

# 2022 GAME-BY-GAME REGULAR-SEASON STATISTICS (JAGUARS)

	RECEIVING RUSHING													
DATE	OPPONENT	P/S	NO.	YDS.	AVG.	LG	TD	NO.	YDS.	AVG.	LG	TD	W/L	SCORE
09/11	at Commanders	Р	0	0	0.0	0	0	0	0	0.0	0	0	L	22-28
09/18	Colts	Р	0	0	0.0	0	0	0	0	0.0	0	0	W	24-0
09/25	at Chargers	Р	0	0	0.0	0	0	0	0	0.0	0	0	W	38-10
10/02	at Eagles	S	0	0	0.0	0	0	0	0	0.0	0	0	L	21-29
10/09	Texans	Р	0	0	0.0	0	0	0	0	0.0	0	0	L	6-13
10/16	at Colts	Р	1	20	20.0	20	0	0	0	0.0	0	0	L	27-34
10/23	Giants	Р	1	7	7.0	7	0	0	0	0.0	0	0	L	17-23
10/30	Broncos	Р	0	0	0.0	0	0	0	0	0.0	0	0	L	17-21
11/06	Raiders	Р	0	0	0.0	0	0	0	0	0.0	0	0	W	27-20
11/13	at Chiefs	Р	0	0	0.0	0	0	0	0	0.0	0	0	L	17-27
11/27	Ravens	Р	0	0	0.0	0	0	0	0	0.0	0	0	W	28-27
12/04	at Lions	Р	1	3	3.0	3	0	0	0	0.0	0	0	L	14-40
12/11	at Titans	Р	0	0	0.0	0	0	0	0	0.0	0	0	W	36-22
12/18	Cowboys	Р	0	0	0.0	0	0	0	0	0.0	0	0	W	40-34+
12/22	at Jets	Р	0	0	0.0	0	0	0	0	0.0	0	0	W	19-3
01/01	at Texans	Р	0	0	0.0	0	0	0	0	0.0	0	0	W	31-3
01/07	Titans	Р	0	0	0.0	0	0	0	0	0.0	0	0	W	20-16
2022 TO	OTALS	17-1	3	30	10.0	20	0	0	0	0.0	0	0	9-8	

<sup>+ -</sup> Overtime

RECEIVING										SHING			
DATE	OPPONENT	P/S	NO.	YDS.	AVG.	LG	TD	NO.	YDS.	AVG.	LG	TD V	V/L SCORE
01/14	Chargers	Р	0	0	0.0	0	0	0	0	0.0	0	0	W 31-30
01/21	at Chiefs	P	0	0	0.0	0	0	0	0	0.0	0	0	L 20-27
2022 TO	2022 TOTALS 2-0			0	0.0	0	0	0	0	0.0	0	0 1	<b>-1</b>



# ZAY JONES 7

**POSITION: WIDE RECEIVER** HT: 6-2 WT: 200 DOB: 3-30-1995 **COLLEGE: EAST CAROLINA HOMETOWN: AUSTIN, TEXAS** ACQ: UFA (L.V.)-'22



@zayjones11



@zay



# **KEY TRANSACTIONS**

Originally drafted by Buffalo in the second round (37th overall) in the 2017 draft
Acquired via trade by Las Vegas from Buffalo on 3/19/19
Signed by Jacksonville as an unrestricted free agent on 3/16/22

EXP: 7th YEAR

#### 2023 (Jaguars)

- 12/10 at CLE: Started at wide receiver and recorded five receptions for 29 yards
  12/4 vs. CIN: Started at wide receiver and recorded five receptions for 78 yards
  11/26 at HOU: Started at wide receiver and posted one reception for 10 yards... Played his 100th-career game
- 11/19 vs. TEN: Recorded four receptions for 20 yards
- 11/12 vs. S.F.: Inactive (knee) 10/29 at PIT: Inactive (knee)
- 10/19 at N.O.: Inactive (knee)
- 10/15 vs. IND: Inactive (knee)
- 10/8 at BUF: Recorded three receptions for 23 yards and a touchdown... Left the game with a knee injury 10/1 vs. ATL: Inactive (knee) 9/24 vs. HOU: Inactive (knee)

- 9/17 vs. K.C.: Started at wide receiver 9/10 at IND: Started at wide receiver and posted five receptions for 55 yards including an 18-yard touchdown

## 2022 (Jaguars)

- Saw action in 16 regular season games with 15 starts and started both postseason games... In the regular season he recorded careerhigh's in receptions (82), receiving yards (823), had the Jaguars longest receiving play (59 yards), and recorded five receiving touchdowns... In the postseason he recorded 13 receptions for 157 yards and one touchdown
  1/14 vs. LAC: Started at wide receiver and caught eight passes for 74 yards and one touchdown
  12/18 vs. DAL: Started at wide receiver and caught six passes for 109 yards and a career-high three touchdowns, marking the third multitouchdown game of his career... Jones' 59-yard touchdown reception was the longest of his career... Jones joined Marcedes Lewis (2017), Allen Robinson (2015) and Jimmy Smith (2000) as the only players in franchise history with three receiving TDs in a single game
  12/11 at TEN: Started at wide receiver and caught eight passes for 77 yards and one touchdown
  11/27 vs. BAL: Started at wide receiver and set career highs in receptions (11) and receiving yards (145)... Caught the game-winning two-noint conversion
- point conversion

## 2021 (Raiders)

- Appeared in all 17 games and made nine starts, compiling 47 receptions for 546 yards and one TD...Finished third on the team in receptions (47) and fourth in receiving yards (546)
   1/15/22 at CIN: In wild card game against Cincinnati started and recorded five receptions for 61 yards with one TD
- 1/2/22 at IND: Set career highs in receptions (eight) and receiving yards (120)...Marked his first career 100-yard receiving game

#### 2020 (Raiders)

Appeared in all 16 games for the second time in his career with two starts...Recorded 14 receptions for 154 yards with one TD in his second season with the Raiders

#### 2019 (Bills/Raiders)

- Appeared in 15 games with nine starts between Buffalo and Oakland
- Recorded 20 catches for 147 yards after joining the Silver and Black prior to Week 7
   Ended the season with 27 receptions for 216 yards

#### 2018 (Bills)

- Appeared in 16 games for the first time in his career, making 15 starts and logged a career-high 56 receptions for 652 yards and seven TDs. His seven TDs were tied for the second-most in the NFL by a second-year wide receiver in 2018
   Logged five TDs in December, the second-most by a player in December in franchise history...His five TD receptions over the last five games were tied for the most in the NFL with WR Julio Jones

# 2017 (Bills)

Appeared in 15 contests as a rookie, making 10 starts and compiled 27 receptions for 316 yards (11.7 avg.) and two TDs

- Played four seasons at East Carolina and appeared in 50 games with 41 starts over his four years (2013-16) with the program
   Owns FBS, American Athletic Conference and ECU career (399) and single-season (158) standards in receptions... Fred Biletnikoff Award, William V. Campbell Trophy and Senior CLASS Award Finalist in 2016
   Stands 13th on the all-time NCAA (FBS) receiving yards list with 4,279 yards... Became 19th player in FBS history with 4,000-plus receiving
- yards
   Was named first team All-American in 2016 at East Carolina after he led all NCAA FBS receivers with 158 receptions and 1,746 yards.



• Set a NCAA FBS record with 399 receptions during his collegiate career (2013-16)

## PERSONAL

- Attended the 2023 DUUUVAL Draft Party at Daily's Place as a player panelist
  A first-team All-District (15-5A) selection at wide receiver and kick returner in 2012 at Stephen F. Austin (Texas) High School
  Father is Robert Jones, who played 10 seasons in the NFL for the Cowboys, Rams, Dolphins and Washington... He was drafted in the first round of the 1992 NFL Draft and won three super bowls with the Cowboys
  His brother Cayleb Jones also played in the NFL for the Philadelphia Eagles and Minnesota Vikings

	ZAY JONES' NFL REGULAR SEASON RUSHING/RECEIVING STATISTICS												
	RECEIVING RUSHING												
DATE	TEAM	GP	GS	NO.	YDS.	AVG.	LG	TD	NO.	YDS.	AVG.	LG	TD
2017	Bills	15	10	27	316	11.7	33	2	0	0	0.0	0	0
2018	Bills	16	15	56	652	11.6	57	7	1	0	0.0	0	0
2019	Bills	5	2	7	69	9.9	23	0	0	0	0.0	0	0
					Went fro	om <b>Buffalo</b> to	Oakland.						
2019	Raiders	10	7	20	147	7.4	16	0	1	3	3.0	3	0
2019	TOTAL	15	9	27	216	8.0	23	0	1	3	3.0	3	0
2020	Raiders	16	2	14	154	11.0	37	1	0	0	0.0	0	0
2021	Raiders	17	9	47	546	11.6	43	1	2	3	1.5	4	0
2022	Jaguars	16	15	82	823	10.0	59t	5	4	18	4.5	14	0
2023	Jaguars	7	5	23	215	9.3	24	2	0	0	0.0	0	0
NFL TO	TALS	102	65	276	2,922	10.6	59T	18	8	24	3.0	14	0

	ZAY JONES' NFL POSTSEASON RUSHING/RECEIVING STATISTICS												
	RECEIVING RUSHING												
DATE	TEAM	GP	GS	NO.	YDS.	AVG.	LG	TD	NO.	YDS.	AVG.	LG	TD
2017	Bills	1	0	2	20	10.0	15	0	0	0	0.0	0	0
2021	Raiders	1	1	5	61	12.2	17	1	0	0	0.0	0	0
2022	Jaguars	2	2	13	157	12.1	39t	1	0	0	0.0	0	0
NFL TO	NFL TOTALS 4 3 20 238 11.9 39T 2 0 0 0.0 0 0												

# SINGLE-GAME HIGHS: RUSHING/RECEIVING

Rush Attempts	1 at Indianapolis Colts, Jan 02, 2022 1 at Dallas Cowboys, Nov 25, 2021	Longest Receptions	59t vs. Dallas Cowboys, Dec 18, 2022 57 vs. Los Angeles Chargers, Sep 16, 2018
Rushing Yards	2 more at 1. 14 vs. New York Giants, Oct 23, 2022 7 vs. Denver Broncos, Oct 30, 2022	Receiving TDs	3 vs. Dallas Cowboys, Dec 18, 2022 2 vs. Miami Dolphins, Dec 30, 2018 1 more at 2.
Longest Runs	14 vs. New York Giants, Oct 23, 2022 7 vs. Denver Broncos, Oct 30, 2022	All-Purpose Yards	145 vs. Baltimore Ravens, Nov 27, 2022 119 at Indianapolis Colts, Jan 02, 2022
Receptions	11 vs. Baltimore Ravens, Nov 27, 2022 10 at Los Angeles Chargers, Sep 25, 2022	Special Teams Tackles	1 vs. Cincinnati Bengals, Nov 21, 2021 1 vs. Miami Dolphins, Sep 26, 2021
Receiving Yards	145 vs. Baltimore Ravens, Nov 27, 2022 120 at Indianapolis Colts, Jan 02, 2022	Most TDs	3 vs. Dallas Cowboys, Dec 18, 2022 2 vs. Miami Dolphins, Dec 30, 2018
Receiving Average	18.2 vs. Dallas Cowboys, Dec 18, 2022 17.0 at Los Angeles Chargers, Nov 19, 2017	Miscellaneous Tackles	1 more at 2.

# SINGLE-GAME HIGHS - POSTSEASON: RECEIVING

Receptions	8 vs. Los Angeles Chargers, Jan 14, 2023 5 at Kansas City Chiefs, Jan 21, 2023	Receiving TDs	1 vs. Los Angeles Chargers, Jan 14, 2023 1 at Cincinnati Bengals, Jan 15, 2022
	1 more at 5.	All-Purpose Yards	83 at Kansas City Chiefs, Jan 21, 2023
Receiving Yards	83 at Kansas City Chiefs, Jan 21, 2023	•	74 vs. Los Angeles Chargers, Jan 14, 2023
_	74 vs. Los Angeles Chargers, Jan 14, 2023	Most TDs	1 vs. Los Angeles Chargers, Jan 14, 2023
Receiving Average	16.6 at Kansas City Chiefs, Jan 21, 2023		1 at Cincinnati Bengals, Jan 15, 2022
	12.2 at Cincinnati Bengals, Jan 15, 2022	Miscellaneous Tackles	1 at Cincinnati Bengals, Jan 15, 2022
Longest Receptions	39t vs. Los Angeles Chargers, Jan 14, 2023		

## 100-YARD RECEIVING GAMES (3): REGULAR SEASON

DATE	TEAM	NO.	YDS.	AVG.	LG	TD
01/02/22	at Colts	8	120	15.0	42	0
11/27/22	RAVENS	11	145	13.2	29	0
12/18/22	COWBOYS	6	109	18.2	59t	3

37 at Kansas City Chiefs, Jan 21, 2023

8

				REC	EIVING				RUS	SHING				
DATE	OPPONENT	P/S	NO.	YDS.	AVG.	LG	TD	NO.	YDS.	AVG.	LG	TD	W/L	SCORE
09/10	at Colts	S	5	55	11.0	18t	1	0	0	0.0	0	0	W	31-21
09/17	Chiefs	S	0	0	0.0	0	0	0	0	0.0	0	0	L	9-17
09/24	Texans					ON	INACTIVI	E LIST					L	17-37
10/01	Falcons					ON	INACTIVI	E LIST					W	23-7
10/08	at Bills	Р	3	23	7.7	10	1	0	0	0.0	0	0	W	25-20
10/15	Colts					ON	INACTIVI	E LIST					W	37-20
10/19	at Saints						INACTIV	Έ					W	31-24
10/29	at Steelers					ON	INACTIVI	E LIST					W	20-10
11/12	49ers					ON	INACTIVI	E LIST					L	3-34
11/19	Titans	Р	4	20	5.0	8	0	0	0	0.0	0	0	W	34-14
11/26	at Texans	S	1	10	10.0	10	0	0	0	0.0	0	0	W	24-21
12/04	Bengals	S	5	78	15.6	24	0	0	0	0.0	0	0	L	31-34+
12/10	at Browns	S	5	29	5.8	12	0	0	0	0.0	0	0	L	27-31
2023 TO	OTALS	7-5	23	215	9.3	24	2	0	0	0.0	0	0	8-5	

<sup>+ -</sup> Overtime

# 2022 GAME-BY-GAME REGULAR-SEASON STATISTICS (JAGUARS)

				REC	EIVING				RUS	SHING				
DATE	OPPONENT	P/S	NO.	YDS.	AVG.	LG	TD	NO.	YDS.	AVG.	LG	TD	W/L	SCORE
09/11	at Commanders	S	6	65	10.8	18	0	0	0	0.0	0	0	L	22-28
09/18	Colts	Р	3	23	7.7	10	0	0	0	0.0	0	0	W	24-0
09/25	at Chargers	S	10	85	8.5	16	1	1	0	0.0	0	0	W	38-10
10/02	at Eagles						INACTIV	/E					L	21-29
10/09	Texans	S	3	12	4.0	7	0	0	0	0.0	0	0	L	6-13
10/16	at Colts	S	5	42	8.4	18	0	0	0	0.0	0	0	L	27-34
10/23	Giants	S	4	54	13.5	20	0	1	14	14.0	14	0	L	17-23
10/30	Broncos	S	3	28	9.3	17	0	1	7	7.0	7	0	L	17-21
11/06	Raiders	S	5	40	8.0	22	0	0	0	0.0	0	0	W	27-20
11/13	at Chiefs	S	8	68	8.5	14	0	0	0	0.0	0	0	L	17-27
11/27	Ravens	S	11	145	13.2	29	0	0	0	0.0	0	0	W	28-27
12/04	at Lions	S	2	16	8.0	10	0	0	0	0.0	0	0	L	14-40
12/11	at Titans	S	8	77	9.6	20t	1	0	0	0.0	0	0	W	36-22
12/18	Cowboys	S	6	109	18.2	59t	3	0	0	0.0	0	0	W	40-34+
12/22	at Jets	S	1	14	14.0	14	0	1	-3	-3.0	-3	0	W	19-3
01/01	at Texans	S	3	24	8.0	11	0	0	0	0.0	0	0	W	31-3
01/07	Titans	S	4	21	5.3	8	0	0	0	0.0	0	0	W	20-16
2022 TO	DTALS	16-15	82	823	10.0	59T	5	4	18	4.5	14	0	9-8	

<sup>+ -</sup> Overtime

				REC	EIVING				RU:	SHING				
DATE	OPPONENT	P/S	NO.	YDS.	AVG.	LG	TD	NO.	YDS.	AVG.	LG	TD	W/L	SCORE
01/14	Chargers	S	8	74	9.3	39t	1	0	0	0.0	0	0	W	31-30
01/21	at Chiefs	S	5	83	16.6	37	0	0	0	0.0	0	0	L	20-27
2022 T	OTALS	2-2	13	157	12.1	39T	1	0	0	0.0	0	0	1-1	



# **GREGORY JUNIOR** 34

**POSITION: CORNERBACK** HT: 6-0 WT: 190 DOB: 6-21-1999 **COLLEGE: OUACHITA BAPTIST** HOMETOWN: CROSSETT, ARK.

ACQ: D6-'22 EXP: 2nd YEAR







• Originally drafted by Jacksonville in the sixth round (197th overall) in the 2022 draft

### 2023 (Jaguars)

- 12/10 at CLE: Posted three total tackles (one solo) and saw action on special teams
  12/4 vs. CIN: Recorded six total tackles (five solo), two tackles for loss and one pass defensed... Saw action on special teams
- 11/26 at HOU: Saw action on special teams
  11/19 vs. TEN: Saw action at cornerback and on special teams
- 11/12 vs. S.F.: Recorded two total tackles (one solo) and saw action on special teams after missing seven games due to injury
- 9/10 at IND: Saw action at cornerback and on special teams

#### 2022 (Jaguars)

- Saw action in one regular season game and posted six tackles (four solo)
  1/1 at HOU: Appeared in his first career game and recorded six tackles (four solo)

- Appeared in 11 games in 2021 and totaled 46 tackles (33 solo) and seven passes defensed
- In 2019, played in nine games and had 26 tackles and one pass defensed
   In his sophomore season, saw action in 13 games and recorded 42 tackles (26 solo), five passes defensed and one INT
- In 2017, played in 10 games and recorded 14 tackles (13 solo) and three passes defensed

- Became the first ever draft pick in the history of Ouachita Baptist University
- Graduated with a degree in kinesiology and pre-professional studies

4 at Houston Texans, Jan 01, 2023

Favorite athlete growing up was LeBrón James

				GRI	GOK	Y J	UNIO	R'S NF	L RE	GULAR	SEASO	ON D	EFENS	VE S	TAT	STIC	S										
							TA	CKLE	S				NTERC	EPT	IONS	3		0. F	UME	}			ST			MI:	SC
DATE	TEAM	GP	GS	TK	S	Α	TFL	YDS	SK	YDS	QBH	ИО	YDS	LG	TD	PD	FF	FR	TD	YDS	TK	S	Α	FF	FR	S	Α
2022	Jaguars	1	0	6	4	2	0	0	0.0	0.0	0	0	0	0	0	0	0	0	0	0	0	0	0	0	0	0	0
2023	Jaguars	6	0	11	7	4	2	0	0.0	0.0	0	0	0	0	0	1	0	0	0	0	0	0	0	0	0	0	0
NFL TO	TALS	7	0	17	11	6	2	0	0.0	0.0	0	0	0	0	0	1	0	0	0	0	0	0	0	0	0	0	0

# SINGLE-GAME HIGHS: DEFENSIVE

Total Tackles 6 vs. Cincinnati Bengals, Dec 04, 2023 **Passes Defensed** 1 vs. Cincinnati Bengals, Dec 04, 2023

6 at Houston Texans, Jan 01, 2023 Tackles For Loss 2 vs. Cincinnati Bengals, Dec 04, 2023 5 vs. Cincinnati Bengals, Dec 04, 2023 Solo Tackles

# 2023 GAME-BY-GAME REGULAR-SEASON STATISTICS (JAGUARS)

						T	ACKL	ES			IN	TERC	EPT	ONS			). Fl	UMB				ST			MIS	C		
DATE	OPPONENT	P/S	TK	S	Α	SK	YDS	TFL	YDS	QBH	NO	YDS	LG	TD I	PD	FF	FR	TD	YDS	TK	S	A	FF	FR	S	Α	W/L	SCORE
09/10	at Colts	Р	0	0	0	0.0	0.0	0	0	0	0	0	0	0	0	0	0	0	0	0	0	0	0	0	0	0	W	31-21
09/17	Chiefs											INJUF	RED	RESE	RVE	Ξ											L	9-17
09/24	Texans											INJUF	RED	RESE	RVE	Ξ											L	17-37
10/01	Falcons											INJUF	RED	RESE	RVE	Ξ											W	23-7
10/08	at Bills											INJUF	RED	RESE	RVE	Ξ											W	25-20
10/15	Colts											INJUF	RED	RESE	RVE	Ξ											W	37-20
10/19	at Saints											INJUF	RED	RESE	RVE	Ξ											W	31-24
10/29	at Steelers								INJ	URED	RES	ERVE ·	- DE	SIGNA	١TE	D FO	R RI	ETUF	RN								W	20-10
11/12	49ers	Р	2	1	1	0.0	0.0	0	0	0	0	0	0	0	0	0	0	0	0	0	0	0	0	0	0	0	L	3-34
11/19	Titans	Р	0	0	0	0.0	0.0	0	0	0	0	0	0	0	0	0	0	0	0	0	0	0	0	0	0	0	W	34-14
11/26	at Texans	Р	0	0	0	0.0	0.0	0	0	0	0	0	0	0	0	0	0	0	0	0	0	0	0	0	0	0	W	24-21
12/04	Bengals	Р	6	5	1	0.0	0.0	2	0	0	0	0	0	0	1	0	0	0	0	0	0	0	0	0	0	0	L	31-34+
12/10	at Browns	Р	3	1	2	0.0	0.0	0	0	0	0	0	0	0	0	0	0	0	0	0	0	0	0	0	0	0	L	27-31
2023 TO	TALS	6-0	11	7	4	0.0	0.0	2	0	0	0	0	0	0	1	0	0	0	0	0	0	0	0	0	0	0	8-5	





						T	ACKL	ES			١N	ITERC	EPTI(	DNS		0	. FU	МВ			S	T			MIS	С		
DATE	OPPONENT	P/S	TK	S	Α	SK	YDS	TFL	YDS	QBH	МО	YDS	LG '	TD P	D I	FF F	R T	D Y	'DS	ΤK	S	A F	FF	R	S	Α	W/L	SCORE
09/11	at											PRAC	TICE	SQUA	٩D												L	22-28
,	Commanders																											
09/18	Colts													SQUA													W	24-0
09/25	at Chargers											PRAC	CTICE	SQUA	٩D												W	38-10
10/02	at Eagles											PRAC	CTICE	SQUA	٩D												L	21-29
10/09	Texans											PRAC	CTICE	SQUA	٩D												L	6-13
10/16	at Colts											PRAC	CTICE	SQUA	٩D												L	27-34
10/23	Giants											PRAC	CTICE	SQUA	٩D												L	17-23
10/30	Broncos											PRAC	CTICE	SQUA	٩D												L	17-21
11/06	Raiders											PRAC	CTICE	SQUA	٩D												W	27-20
11/13	at Chiefs											PRAC	TICE	SQUA	٩D												L	17-27
11/27	Ravens											PRAC	TICE	SQUA	٩D												w	28-27
12/04	at Lions											PRAC	TICE	SQUA	٩D												L	14-40
12/11	at Titans											PRAC	CTICE	SQUA	٩D												w	36-22
12/18	Cowboys											PRAC	TICE	SQUA	٩D												w	40-34+
12/22	at Jets											- 1	NACT	IVE													w	19-3
01/01	at Texans	Р	6	4	2	0.0	0.0	0	0	0	0	0	0	0	0	0	0	0	0	0	0	0	0	0	0	0	w	31-3
01/07	Titans									'		- 1	NACT	IVE					'								W	20-16
2022 TO	TALS	1-0	6	4	2	0.0	0.0	0	0	0	0	0	0	0	0	0	0	0	0	0	0	0	0	0	0	0	9-8	

<sup>+ -</sup> Overtime



# TYLER LACY | 93

**POSITION: DEFENSIVE LINEMAN** HT: 6-4 WT: 279 DOB: 11-10-1999 **COLLEGE: OKLAHOMA STATE HOMETOWN: SACHSE, TEXAS** ACQ: D4-'23



tylerlacy85



tylerlacy85



• Originally drafted by Jacksonville in the fourth round (130th overall) of the 2023 Draft

#### 2023 (Jaguars)

- 12/10 at CLE: Recorded one quarterback hit and one pass defensed... Saw action on special teams
- 12/4 vs. CIN: Saw action on the defensive line and on special teams 11/26 at HOU: Saw action on the defensive line 11/19 vs. TEN: Recorded two total tackles (one solo)

EXP: R

- 11/12 vs. S.F.: Assisted on three tackles and recorded one quarterback hit
- 10/29 at PIT: Inactive
- 10/19 at N.O.: Recorded one solo tackle on defense
- 10/15 vs. IND: Saw action on defensive line
- 10/8 at BUF: Recorded one tackle on the defensive line
- 10/1 vs. ATL: Saw action on defensive line
- 9/24 vs. HOU: Saw action on defensive line
  9/17 vs. K.C.: Saw action on defensive line and assisted on one tackle in his NFL debut
  9/10 at IND: Inactive (Hip)

#### COLLEGE

- Started 44 career games and recorded 113 career tackles (59 solo), 11.5 sacks and three forced fumbles
- Was a three-time All-Big 12 Honorable Mention
   Participated in the 2023 Reese's Senior Bowl

Majored in Sports Management

				1	YLE	R L	ACY'S	S NFL	REGU	LAR S	EASON	DEF	ENSIV	E ST	ATIS	TICS											
							T/	CKLE	S				NTERO	EPT	IONS	3		0. F	UME	3			ST			MI	SC
DATE	TEAM	GP	GS	ΤK	S	Α	TFL	YDS	SK	YDS	QBH	ОИ	YDS	LG	TD	PD	FF	FR	TD	YDS	TK	S	Α	귀	FR	S	Α
2023	Jaguars	11	0	8	3	5	0	0	0.0	0.0	2	0	0	0	0	1	0	0	0	0	0	0	0	0	0	0	0
NFL TO	TALS	11	0	8	3	5	0	0	0.0	0.0	2	0	0	0	0	1	0	0	0	0	0	0	0	0	0	0	0

#### SINGLE-GAME HIGHS: DEFENSIVE

Total Tackles 3 vs. San Francisco 49ers, Nov 12, 2023 2 vs. Tennessee Titans, Nov 19, 2023

Solo Tackles

1 vs. Tennessee Titans, Nov 19, 2023 1 at New Orleans Saints, Oct 19, 2023

# 2023 GAME-RY-GAME REGILLAR-SEASON STATISTICS (JAGUARS)

						20	23 0	AIVIL L	JI UAI	ML KL	DULA	IN OLA	MOUN	JIA	וטוו	IUU	NUA	UUA	NO/									
						T	ACKL	ES			11	ITERC	EPT	ONS			0. F	UMB	3			ST			MIS	C		
DATE	OPPONENT	P/S	TK	S	Α	SK	YDS	TFL	YDS	QBH	NO	YDS	LG	TD	PD	FF	FR	TD	YDS	ΤK	S	Α	FF	FR	S	Α	W/L	SCORE
09/10	at Colts											ON IN	NACT	IVE	LIST	-											W	31-21
09/17	Chiefs	Р	1	0	1	0.0	0.0	0	0	0	0	0	0	0	0	0	0	0	0	0	0	0	0	0	0	0	L	9-17
09/24	Texans	Р	0	0	0	0.0	0.0	0	0	0	0	0	0	0	0	0	0	0	0	0	0	0	0	0	0	0	L	17-37
10/01	Falcons	Р	0	0	0	0.0	0.0	0	0	0	0	0	0	0	0	0	0	0	0	0	0	0	0	0	0	0	W	23-7
10/08	at Bills	Р	1	1	0	0.0	0.0	0	0	0	0	0	0	0	0	0	0	0	0	0	0	0	0	0	0	0	W	25-20
10/15	Colts	Р	0	0	0	0.0	0.0	0	0	0	0	0	0	0	0	0	0	0	0	0	0	0	0	0	0	0	W	37-20
10/19	at Saints	Р	1	1	0	0.0	0.0	0	0	0	0	0	0	0	0	0	0	0	0	0	0	0	0	0	0	0	W	31-24
10/29	at Steelers											ON IN	NACT	IVE	LIST	-											W	20-10
11/12	49ers	Р	3	0	3	0.0	0.0	0	0	1	0	0	0	0	0	0	0	0	0	0	0	0	0	0	0	0	L	3-34
11/19	Titans	Р	2	1	1	0.0	0.0	0	0	0	0	0	0	0	0	0	0	0	0	0	0	0	0	0	0	0	W	34-14
11/26	at Texans	Р	0	0	0	0.0	0.0	0	0	0	0	0	0	0	0	0	0	0	0	0	0	0	0	0	0	0	W	24-21
12/04	Bengals	Р	0	0	0	0.0	0.0	0	0	0	0	0	0	0	0	0	0	0	0	0	0	0	0	0	0	0	L	31-34+
12/10	at Browns	Р	0	0	0	0.0	0.0	0	0	1	0	0	0	0	1	0	0	0	0	0	0	0	0	0	0	0	L	27-31
2023 TO	OTALS	11-0	8	3	5	0.0	0.0	0	0	2	0	0	0	0	1	0	0	0	0	0	0	0	0	0	0	0	8-5	

+ - Overtime





# TREVOR LAWRENCE 16

**POSITION: QUARTERBACK** HT: 6-6 WT: 220 DOB: 10-6-1999 **COLLEGE: CLEMSON** HOMETOWN: CARTERSVILLE, GA.

ACQ: D1-'21 EXP: 3rd YEAR



@Trevorlawrencee



@tlawrence16



## **KEY TRANSACTIONS**

Originally drafted by Jacksonville in the first round (1st overall) in the 2021 draft

Was named to the 2023 Pro Bowl Games

# 2023 (Jaguars)

12/10 at CLE: Completed 28 passes on 50 attempts for 257 yards and three touchdowns... Rushed three times for 11 yards
 12/4 vs. CIN: Completed 22 passes on 29 attempts for 258 yards and two touchdowns... Rushed five times for eight yards and one touchdown... Eclipsed 1,000 career completions and 50-career passing touchdowns... Left the game in the fourth quarter with an ankle

11/26 at HOU: Completed 23 passes on 38 attempts for 364 yards with one touchdown and one rushing touchdown... Recorded the most passing yards in a single game against the Texans in franchise history, passing QB Chad Henne (354) in Week 11 of the 2012 season... Set

passing yards in a single game against the Texans in franchise history, passing QB Chad Henne (354) in Week 11 of the 2012 season... Set the second-most single-game passing yards in his career

11/19 vs. TEN: Completed 24 passes for 262 yards and two touchdowns... Rushed for 17 yards and two touchdowns on five attempts... Eclipsed 10,000 total career passing yards becoming the third youngest player in NFL history to reach 10,000 passing yards... Marked the first time in franchise history a quarterback recorded two passing touchdowns and two rushing touchdowns in a single game... Named AFC Offensive Player of the Week

11/12 vs. S.F.: Completed 17 of 29 passes for 185 yards... Rushed for seven yards on two attempts

10/19 at PIT: Completed 24 passes for 292 yards and a touchdown... Recorded his eighth consecutive game with at least 20 completions, setting a single-season franchise record... Posted the most completions by a Jaguar through Week 8 in team history

10/19 at N.O.: Completed 20 of 29 passes for 204 yards and a touchdown... Rushed for 59 yards on eight attempts... Surpassed 900 completions for his career

20/15 vs. IND: Completed 20 of 30 passes for 181 yards and two touchdowns. Rushed for 15 yards on three attempts. Ranks fourth all-

10/15 vs. IND: Completed 20 of 30 passes for 181 yards and two touchdowns... Rushed for 15 yards on three attempts... Ranks fourth all-time in passing yards in team history... Left the game in the fourth quarter with a knee injury
10/8 at BUF: Completed 25 of 37 passes for 315 yards and a touchdown... Marked the seventh time throwing for at least 300 yards in a game... Recorded the most completed 25 of 30 passes for 315 yards and at touchdown... Bushed for (3 yards on eight attempts including a 23 yard run.)

10/1 vs. ATL: Completed 23 of 30 passes for 207 yarsd and a touchdown... Rushed for 42 yards on eight attempts including a 22-yard run 9/24 vs. HOU: Completed 27 of 40 passes for 279 yards and a touchdown 9/17 vs. K.C.: Completed 22 passes on 41 attempts for 216 yards... Surpassed 8,000 career passing yards 9/10 at IND: Completed 24 of 32 passes for 241 yards, two passing touchdowns and a 103.8 rating... Marked the third consecutive season throwing for at least 240 yards in Week 1

# 2022 (Jaguars)

Was voted a team captain for the 2022 season

- Started all 17 regular season games and both playoff games... In the regular season he completed 387-of-584 passes for 4,113 yards and 25 touchdowns... His 4,113 passing yards ranked the ninth across the league and his 25 passing touchdowns ranked eighth... Had 62 rushing attempts for 291 yards and five touchdowns... In the postseason he completed 52-of-86 passes for 505 yards and five touchdowns and rushed four times for 34 yards... Despite only playing in two postseason games, Lawrence's five passing touchdowns tied with Cowboys Dak Prescott for second-most in the posteason only behind Chiefs QB Patrick Mahomes who completed seven passing
- 1/14 vs. LAC: Completed 28-of-47 passes for 288 yards and four TDs in his first postseason contest... Lawrence's four TDs were the most thrown by any player in franchise history in a postseason game... Became the youngest player in postseason history to throw four touchdowns in one game
- 12/11 at TEN: Lawrence completed 30-of-42 passes for a career high 368 yards, three passing touchdowns, one rushing touchdown, and a 121.9 rating... Lawrence surpassed 3,000 passing yards this season, becoming the first Jaguars QB to throw for at least 3,000 yards in each of the first two seasons of his career... Became the first player in franchise history with at least 300 passing yards, multiple passing

11/27 vs. BAL: Lawrence completed 29-of-37 passes for 321 yards and 3 TDs, including a TD to WR Marvin Jones Jr. with 14 seconds remaining and a completion to WR Zay Jones for the game-winning two-point conversion... Finished with a career-high 129.8 rating, marking the highest in franchise history among quarterbacks with 37-or-more passing attempts... It marked his fourth career game-

winning drive
11/6 vs. L.V.: Completed 25-of-31 passes for 235 yards and one touchdown and a 109.0 QB rating... His 80.6 completion percentage was his third game over 80 percent, tying him with QB Mark Brunell and QB David Garrard for the most in franchise history... Rushed for a career-high 53 yards on six attempts

#### 2021 (Jaguars)

 Voted a team captain for the 2021 season
 Finished his rookie season 359-of-602 for 3,641 passing yards and 12 touchdowns... Also compiled 334 rushing yards on 73 attempts and two touchdowns

• 1/9 vs. IND: Completed 23-of-32 passes for 223 yards and two TDs for a career-high passer rating of 111.8... Completed his first 12 passes of the game and capped off Jacksonville's first drive with a 2-yard TD pass to WR Laquon Treadwell
• 9/12 at HOU: Finished his Jaguars and NFL debut 28-of-51 for 332 yards, 3 TDs and 3 INTs... Lawrence's 332 yards passing was the fourthmost by a rookie quarterback in their first start in NFL history... Lawrence is the only rookie in franchise history to throw for 300-plus yards and at least three TDs in a single game and is one of nine players in NFL history to throw for 300-plus yards and three TDs in their first career start

### COLLEGE



• Started 36 of 40 games in three years at Clemson (2018-20)

His career 34-2 record as a starter is the third-best winning percentage by a starting quarterback with at least 30 career starts since Division I split in 1978

Completed 758-of-1138 career passes (66.6 percent) for 10,098 yards with 90 touchdowns

Became the first quarterback in Atlantic Coast Conference history to win three ACC Championship games and was only the sixth quarterback in ACC history to record at least 10,000 career passing yards

One of only 19 players in Clemson history to be a three-time All-ACC Academic Team honoree

- Holds Clemson career records in career winning percentage (.944), pass efficiency rating (164.3), yards per passing attempt (8.87) and tied for the most wins against Top 25 opponents (nine)
  2018 ACC Rookie of the Year, ACC Offensive Rookie of the Year, Second-Team All-ACC, AP ACC Newcomer of the Year and All-ACC

2019 First-team All-ACC selection and second straight All-ACC Academic selection
 2020 voted ACC Player of the Year, ACC Offensive Player of the Year and First-Team All-ACC honoree

## **PERSONAL**

Attended the 2023 DUUUVAL Draft Party at Daily's Place as a player panelist

Attended the 2023 DOUOVAL Draft Party at Daily's Place as a player panelist
Lawrence was the first No. 1 overall selection in Jaguars history
Married his longtime girlfriend, Marissa, on April 10, 2021 shortly before the 2021 NFL Draft
One of 19 players in Clemson history to be a three-time All-ACC Academic Team honoree
Started growing out his hair on a dare with three teammates during his freshman year of high school
Has two dogs, Indi and Jones
Favorite band is Queen

				REVOR LAW	/RENCE'S N	FL REGULA	R SEASON P	ASSING ST	ATISTICS	3				
DATE	TEAM	GP	GS	ATT.	CMP.	PCT.	YDS	AVG.	TD	INT.	LG	SK	LST	RATE
2021	Jaguars	17	17	602	359	59.6	3,641	6.0	12	17	58	32	238	71.9
2022	Jaguars	17	17	584	387	66.3	4,113	7.0	25	8	59t	27	184	95.2
2023	Jaguars	13	13	449	299	66.6	3,261	7.3	17	10	57	31	190	91.2
TOTALS	5	47	47	1,635	1,045	63.9	11,015	6.7	54	35	59T	90	612	85.5

				TREVOR (	AWRENCE'	S NFL POS1	TSEASON P	PASSING ST	ATISTICS					
DATE	TEAM	GP	GS	ATT.	CMP.	PCT.	YDS	AVG.	TD	INT.	LG	SK	LST	RATE
2022	Jaguars	2	2	86	52	60.5	505	5.9	5	5	39t	4	27	72.1
TOTAL!	S	2	2	86	52	60.5	505	5.9	5	5	39T	4	27	72.1

		TREVOR LAW	RENCE'S	NFL REGULAR SEASON RUSHING S	TATISTICS	
DATE	TEAM	NO.	YDS.	AVG.	LG	TD
2021	Jaguars	73	334	4.6	26	2
2022	Jaguars	62	291	4.7	24	5
2023	Jaguars	59	259	4.4	26	4
TOTALS		194	884	4.6	26	11

		TREVOR LA	(WRENCE	'S NFL POSTSEASON RUSHING S	TATISTICS	
DATE	TEAM	NO.	YDS.	AVG.	LG	TD
2022	Jaguars	4	34	8.5	12	0
TOTALS		4	34	8.5	12	0

			TREV	OR LAW	RENCE'S	NFL RE	GULAR SE	ASON P	ASSII	NG/RUS	SHING	STATI	STICS						
								PASSII	١G							RU:	SHING		
DATE	TEAM	GP	GS	ATT.	CMP.	PCT.	YDS	AVG.	TD	INT.	LG	SK	LST	RATE	NO.	YDS.	AVG.	LG	TD
2021	Jaguars	17	17	602	359	59.6	3,641	6.0	12	17	58	32	238	71.9	73	334	4.6	26	2
2022	Jaguars	17	17	584	387	66.3	4,113	7.0	25	8	59t	27	184	95.2	62	291	4.7	24	5
2023	Jaguars	13	13	449	299	66.6	3,261	7.3	17	10	57	31	190	91.2	59	259	4.4	26	4
TOTALS		47	47	1,635	1,045	63.9	11,015	6.7	54	35	59T	90	612	85.5	194	884	4.6	26	111

			TR	REVOR L	AWRENC	E'S NFL	POSTS	EASON F	PASSI	NG/RUS	SHING S	STATIS	STICS						
								PASS	SING							RU:	SHING		
DATE	TEAM	GP	GS	ATT.	CMP.	PCT.	YDS	AVG.	TD	INT.	LG	SK	LST	RATE	NO.	YDS.	AVG.	LG	TD
2022	Jaguars	2	2	86	52	60.5	505	5.9	5	5	39t	4	27	72.1	4	34	8.5	12	0
TOTALS	5	2	2	86	52	60.5	505	5.9	5	5	39T	4	27	72.1	4	34	8.5	12	0

# SINGLE-GAME HIGHS: QUARTERBACK

Pass Attempts	54 at Seattle Seahawks, Oct 31, 2021 51 at Houston Texans, Sep 12, 2021	Passer Rating	129.8 vs. Baltimore Ravens, Nov 27, 2022 125.4 vs. Cincinnati Bengals, Dec 04, 2023
Pass Completions	32 at Seattle Seahawks, Oct 31, 2021 30 at Tennessee Titans, Dec 11, 2022	Rush Attempts	10 vs. Indianapolis Colts, Jan 09, 2022 8 at New Orleans Saints, Oct 19, 2023
Yards Passing	368 at Tennessee Titans, Dec 11, 2022		2 more at 8.
TD Passes	364 at Houston Texans, Nov 26, 2023 4 vs. Dallas Cowboys, Dec 18, 2022	Rushing Yards	59 at New Orleans Saints, Oct 19, 2023 53 vs. Las Vegas Raiders, Nov 06, 2022
15 1 45565	3 at Cleveland Browns, Dec 10, 2023 4 more at 3.	Rushing Average	7.4 at New Orleans Saints, Oct 19, 2023 7.3 at New York Jets, Dec 22, 2022
Long Passes	59t vs. Dallas Cowboys, Dec 18, 2022 58 vs. Tennessee Titans, Oct 10, 2021	Longest Runs	26 at New Orleans Saints, Oct 19, 2023 26 at New York Jets, Dec 26, 2021
Completion Percentage	90.9 at Indianapolis Colts, Oct 16, 2022 83.3 vs. Indianapolis Colts, Sep 18, 2022	Rushing TDs	2 vs. Tennessee Titans, Nov 19, 2023 2 at Indianapolis Colts, Oct 16, 2022

# SINGLE-GAME HIGHS - POSTSEASON: QUARTERBACK

Pass Attempts	47 vs. Los Angeles Chargers, Jan 14, 2023	Completion Percentage	e 61.5 at Kansas City Chiefs, Jan 21, 2023
	39 at Kansas City Chiefs, Jan 21, 2023		59.6 vs. Los Angeles Chargers, Jan 14, 2023
Pass Completions	28 vs. Los Angeles Chargers, Jan 14, 2023	Passer Rating	74.4 at Kansas City Chiefs, Jan 21, 2023
	24 at Kansas City Chiefs, Jan 21, 2023		70.2 vs. Los Angeles Chargers, Jan 14, 2023
Yards Passing	288 vs. Los Angeles Chargers, Jan 14, 2023	Rush Attempts	3 at Kansas City Chiefs, Jan 21, 2023
	217 at Kansas City Chiefs, Jan 21, 2023		1 vs. Los Angeles Chargers, Jan 14, 2023
TD Passes	4 vs. Los Angeles Chargers, Jan 14, 2023	Rushing Yards	26 at Kansas City Chiefs, Jan 21, 2023
	1 at Kansas City Chiefs, Jan 21, 2023		8 vs. Los Angeles Chargers, Jan 14, 2023
Long Passes	39t vs. Los Angeles Chargers, Jan 14, 2023	Longest Runs	12 at Kansas City Chiefs, Jan 21, 2023
	39 vs. Los Angeles Chargers, Jan 14, 2023		11 at Kansas City Chiefs, Jan 21, 2023

# **300-YARD PASSING GAMES (8): REGULAR SEASON**

DATE	TEAM	NO.	YDS.	AVG.	LG	TD
09/12/21	at Texans	28	332	11.9	41t	3
10/17/21	DOLPHINS	25	319	12.8	29	1
10/23/22	GIANTS	22	310	14.1	34	0
11/27/22	RAVENS	29	321	11.1	29	3
12/11/22	at Titans	30	368	12.3	25	3
12/18/22	COWBOYS	27	318	11.8	59t	4
10/08/23	at Bills	25	315	12.6	32	1
11/26/23	at Texans	23	364	15.8	57	1

# 2023 GAME-BY-GAME REGULAR-SEASON STATISTICS (JAGUARS)

							PA	SSING							RUSHII	NG			
DATE	OPPONENT	P/S	ATT	СМР	YDS	PCT	Y/A	Y/C	TD	INT	LG	SK/YD	RATE	ATT	YDS	LG	TD	W/L	SCORE
09/10	at Colts	S	32	24	241	75.0	7.5	10.0	2	1	29	2/4	103.8	7	21	11	0	W	31-21
09/17	Chiefs	S	41	22	216	53.7	5.3	9.8	0	0	45	4/18	68.8	5	26	18	0	L	9-17
09/24	Texans	S	40	27	279	67.5	7.0	10.3	1	1	28	0/0	85.3	3	12	8	0	L	17-37
10/01	Falcons	S	30	23	207	76.7	6.9	9.0	1	0	30t	2/12	105.8	8	42	22	0	W	23-7
10/08	at Bills	S	37	25	315	67.6	8.5	12.6	1	0	32	5/37	102.9	7	31	11	0	W	25-20
10/15	Colts	S	30	20	181	66.7	6.0	9.1	2	1	29t	3/33	91.1	3	15	8	0	W	37-20
10/19	at Saints	S	29	20	204	69.0	7.0	10.2	1	0	44t	0/0	100.4	8	59	26	0	W	31-24
10/29	at Steelers	S	32	24	292	75.0	9.1	12.2	1	1	56t	3/21	100.0	1	10	10	0	W	20-10
11/12	49ers	S	29	17	185	58.6	6.4	10.9	0	2	39	5/28	48.8	2	7	4	0	L	3-34
11/19	Titans	S	32	24	262	75.0	8.2	10.9	2	0	34	1/1	119.5	5	17	9t	2	W	34-14
11/26	at Texans	S	38	23	364	60.5	9.6	15.8	1	1	57	0/0	90.2	2	0	1t	1	W	24-21
12/04	Bengals	S	29	22	258	75.9	8.9	11.7	2	0	26	2/14	125.4	5	8	2	1	L	31-34+
12/10	at Browns	S	50	28	257	56.0	5.1	9.2	3	3	23	4/22	65.2	3	11	7	0	L	27-31
2023 TO	TALS	13-13	449	299	3,261	66.6	7.3	10.9	17	10	57	31/190	91.2	59	259	26	4	8-5	

<sup>+ -</sup> Overtime

# 2022 GAME-BY-GAME REGULAR-SEASON STATISTICS (JAGUARS)

							P/	SSING							RUSHII	١G			
DATE	OPPONENT	P/S	ATT	CMP	YDS	PCT	Y/A	Y/C	TD	INT	LG	SK/YD	RATE	ATT	YDS	LG	TD	W/L	SCORE
09/11	at Commanders	S	42	24	275	57.1	6.5	11.5	1	1	49	2/15	75.0	2	4	6	0	L	22-28
09/18	Colts	S	30	25	235	83.3	7.8	9.4	2	0	26	0/0	121.5	3	11	8	0	W	24-0
09/25	at Chargers	S	39	28	262	71.8	6.7	9.4	3	0	35	0/0	115.5	3	7	6	0	W	38-10
10/02	at Eagles	S	23	11	174	47.8	7.6	15.8	2	1	45	4/26	84.3	2	7	7	0	L	21-29
10/09	Texans	S	47	25	286	53.2	6.1	11.4	0	2	37	0/0	54.0	4	29	12	0	L	6-13
10/16	at Colts	S	22	20	165	90.9	7.5	8.3	1	0	22	4/29	113.1	6	23	13	2	L	27-34
10/23	Giants	S	43	22	310	51.2	7.2	14.1	0	0	34	0/0	74.8	4	3	1t	1	L	17-23
10/30	Broncos	S	31	18	133	58.1	4.3	7.4	1	2	25	2/19	52.2	3	15	9	0	L	17-21
11/06	Raiders	S	31	25	235	80.6	7.6	9.4	1	0	23	0/0	109.0	6	53	24	0	W	27-20
11/13	at Chiefs	S	40	29	259	72.5	6.5	8.9	2	0	33	5/19	106.1	4	26	18	0	L	17-27
11/27	Ravens	S	37	29	321	78.4	8.7	11.1	3	0	29	4/27	129.8	2	1	1	0	W	28-27
12/04	at Lions	S	31	17	179	54.8	5.8	10.5	1	0	37	2/14	82.6	4	32	12	0	L	14-40
12/11	at Titans	S	42	30	368	71.4	8.8	12.3	3	0	25	0/0	121.9	3	7	7	1	W	36-22
12/18	Cowboys	S	42	27	318	64.3	7.6	11.8	4	1	59t	1/7	109.0	3	21	11	0	W	40-34+
12/22	at Jets	S	31	20	229	64.5	7.4	11.5	0	0	36	1/11	86.6	7	51	15	1	W	19-3
01/01	at Texans	S	21	17	152	81.0	7.2	8.9	0	1	30	1/8	77.0	2	4	4	0	W	31-3
01/07	Titans	S	32	20	212	62.5	6.6	10.6	1	0	33	1/9	92.2	4	-3	1	0	W	20-16
2022 TO	DTALS	17-17	584	387	4,113	66.3	7.0	10.6	25	8	59T	27/184	95.2	62	291	24	5	9-8	

<sup>+ -</sup> Overtime

				_															
							P.	ASSING	;						RUSHII	٧G			
DATE	OPPONENT	P/S	ATT	CMP	YDS	PCT	Y/A	Y/C	TD	INT	LG	SK/YD	RATE	ATT	YDS	LG	TD	W/L	SCORE
01/14	Chargers	S	47	28	288	59.6	6.1	10.3	4	4	39t	2/15	70.2	1	8	8	0	W	31-30
01/21	at Chiefs	S	39	24	217	61.5	5.6	9.0	1	1	37	2/12	74.4	3	26	12	0	L	20-27
2022 TO	OTALS	2-2	86	52	505	60.5	5.9	9.7	5	5	39T	4/27	72.1	4	34	12	0	1-1	



# JEREMIAH LEDBETTER 99

**POSITION: DEFENSIVE LINEMAN** HT: 6-3 WT: 299 DOB: 5-29-1994

**COLLEGE: ARKANSAS** 

HOMETOWN: GAINESVILLE, GA.

ACQ: FA-'21 EXP: 6th YEAR



@leddy\_55



@leddy5455



- Originally selected by Detroit in the sixth round (205th overall) of the 2017 Draft Signed to Tampa Bay's practice squad on 9/3/18 Signed to Baltimore's practice squad on 10/2/19

- Signed to Tampa Bay's practice squad on 10/22/19
- Signed to Arizona's practice squad on 9/3/21
  Signed to Jacksonville's practice squad on 11/1/21
- Signed to Jacksonville's active roster on 12/28/22

#### PRO

#### 2023 (Jaguars)

- 12/10 at CLE: Recorded four total tackles (two solo), one tackle for loss and one fumble recovery... Saw action on special teams
- 12/4 vs. CIN: Assisted on one tackle and saw action on special teams
- 11/26 at HOU: Recorded one pass defensed and saw action on special teams
- 11/19 vs. TEN: Assisted on one tackle and saw action on special teams
- 11/12 vs. S.F.: Assisted on two tackles and saw action on special teams 10/29 at PIT: Saw action on the defensive line and on special teams
- 10/19 at N.O.: Recorded three total tackles and saw action on special teams
- 10/15 vs. IND: Started on the defensive line and posted three total tackles
- 10/8 at BUF: Recorded one quarterback hit on the defensive line... Saw action on special teams 10/1 vs. ATL: Saw action on defensive line and on special teams 9/24 vs. HOU: Recorded four total tackles (three solo)... Saw action on special teams

- 9/17 vs. K.C.: Saw action on defensive line and on special teams
- 9/10 at IND: Saw action on defensive line and on special teams

#### 2022 (Jaguars)

- Spent most of the season on the practice squad and saw action against the Jets in Week 16
   12/22 at NYJ: Saw action on defense

#### 2021 (Jaguars)

Spent the season on the practice squad

#### 2020 (Buccaneers)

Appeared in three games and recorded two tackles, incuding 1.0 sack, one tackle for loss and two QB hits

#### 2019 (Ravens)

• Member of Ravens practice squad

#### 2018 (Buccaneers)

Appeared in one game and recorded one tackle

Played in 16 games and recorded six total tackles including 0.5 sack and four QB Hits

- In two seasons at Arkansas, compiled 104 tackles, including 15.0 for loss and 7.5 sacks... Started 25 of 26 games played
   Played two seasons at Hutchinson Community College (2013-14)... Finished his junior college career with 144 total tackles and 22.5 career sacks ... His 22.5 career sacks ranks second in Blue Dragons history

- Father, Weldon, played running back at Oklahoma from 1979-82 and was selected in the seventh round of the 1983 NFL Draft by the Tampa Bay Buccaneers
- Cousin, Isaac Byrd, played wide receiver at Kansas and was a sixth round selection by the Tennessee Titans in the 1997 NFL Draft



			ل	EREN	AIAH	LED	B <b>ETT</b>	R'S N	FL R	GULA	R SEAS	SON D	EFENS	SIVE	STA	TISTI	CS										
							TA	CKLES	3			ΙN	TERC	EPTI	ONS	;		0. F	UME	3			ST			MIS	SC
DATE	TEAM	GP	GS	TK	S	Α	TFL	YDS	SK	YDS	QBH	NO	YDS	LG	TD	PD	FF	FR	TD	YDS	TK	S	Α	FF	FR	S	Α
2017	Lions	16	0	14	6	8	0	0	0.5	1.5	4	0	0	0	0	0	0	0	0	0	0	0	0	0	0	0	0
2018	Buccaneers	1	0	1	1	0	0	0	0.0	0.0	0	0	0	0	0	0	0	0	0	0	0	0	0	0	0	0	0
2019	Buccaneers	0	0	0	0	0	0	0	0.0	0.0	0	0	0	0	0	0	0	0	0	0	0	0	0	0	0	0	0
2020	Buccaneers	3	0	3	2	1	1	11	1.0	11.0	2	0	0	0	0	0	0	0	0	0	0	0	0	0	0	0	0
2021	Cardinals	0	0	0	0	0	0	0	0.0	0.0	0	0	0	0	0	0	0	0	0	0	0	0	0	0	0	0	0
						Ċ	W	ent fro	om Air	izona	to Jac	kson	/ille.										Ľ.	Ċ	· ·		
2021	Jaguars	0	0	0	0	0	0	0	0.0	0.0	0	0	0	0	0	0	0	0	0	0	0	0	0	0	0	0	0
2021	TOTAL	0	0	0	0	0	0	0	0.0	0.0	0	0	0	0	0	0	0	0	0	0	0	0	0	0	0	0	0
2022	Jaguars	1	0	0	0	0	0	0	0.0	0.0	1	0	0	0	0	0	0	0	0	0	0	0	0	0	0	0	0
2023	Jaguars	13	2	19	5	14	1	0	0.0	0.0	1	0	0	0	0	1	0	1	0	0	0	0	0	0	0	0	0
NFL TO	TALS	34	2	37	14	23	2	11	1.5	12.5	8	0	0	0	0	1	0	1	0	0	0	0	0	0	0	0	0

# SINGLE-GAME HIGHS: DEFENSIVE

Total Tackles 4 at Cleveland Browns, Dec 10, 2023 4 vs. Houston Texans, Sep 24, 2023

Solo Tackles 3 vs. Houston Texans, Sep 24, 2023 2 at Cleveland Browns, Dec 10, 2023

Sacks 1.0 at Detroit Lions, Dec 26, 2020

0.5 at Chicago Bears, Nov 19, 2017

Fumble Recoveries1 at Cleveland Browns, Dec 10, 2023Tackles For Loss1 at Cleveland Browns, Dec 10, 20231 at Detroit Lions, Dec 26, 2020

# 2023 GAME-BY-GAME REGULAR-SEASON STATISTICS (JAGUARS)

						T/	ACKLE	S			IN	TERC	EPT	ONS			0. F	UME	3			ST			MIS	С		
DATE	OPPONENT	P/S	TK	S	Α	SK	YDS	TFL	YDS	QBH	NO	YDS	LG	TD	PD	FF	FR	TD	YDS	TK	S	Α	FF	FR	S	Α	W/L	SCORE
09/10	at Colts	Р	1	0	1	0.0	0.0	0	0	0	0	0	0	0	0	0	0	0	0	0	0	0	0	0	0	0	W	31-21
09/17	Chiefs	Р	0	0	0	0.0	0.0	0	0	0	0	0	0	0	0	0	0	0	0	0	0	0	0	0	0	0	L	9-17
09/24	Texans	Р	4	3	1	0.0	0.0	0	0	0	0	0	0	0	0	0	0	0	0	0	0	0	0	0	0	0	L	17-37
10/01	Falcons	Р	0	0	0	0.0	0.0	0	0	0	0	0	0	0	0	0	0	0	0	0	0	0	0	0	0	0	W	23-7
10/08	at Bills	Р	0	0	0	0.0	0.0	0	0	1	0	0	0	0	0	0	0	0	0	0	0	0	0	0	0	0	W	25-20
10/15	Colts	S	3	0	3	0.0	0.0	0	0	0	0	0	0	0	0	0	0	0	0	0	0	0	0	0	0	0	W	37-20
10/19	at Saints	S	3	0	3	0.0	0.0	0	0	0	0	0	0	0	0	0	0	0	0	0	0	0	0	0	0	0	W	31-24
10/29	at Steelers	Р	0	0	0	0.0	0.0	0	0	0	0	0	0	0	0	0	0	0	0	0	0	0	0	0	0	0	W	20-10
11/12	49ers	Р	2	0	2	0.0	0.0	0	0	0	0	0	0	0	0	0	0	0	0	0	0	0	0	0	0	0	L	3-34
11/19	Titans	Р	1	0	1	0.0	0.0	0	0	0	0	0	0	0	0	0	0	0	0	0	0	0	0	0	0	0	W	34-14
11/26	at Texans	Р	0	0	0	0.0	0.0	0	0	0	0	0	0	0	1	0	0	0	0	0	0	0	0	0	0	0	W	24-21
12/04	Bengals	Р	1	0	1	0.0	0.0	0	0	0	0	0	0	0	0	0	0	0	0	0	0	0	0	0	0	0	L	31-34+
12/10	at Browns	Р	4	2	2	0.0	0.0	1	0	0	0	0	0	0	0	0	1	0	0	0	0	0	0	0	0	0	L	27-31
2023 TC	TALS	13-2	19	5	14	0.0	0.0	1	0	1	0	0	0	0	1	0	1	0	0	0	0	0	0	0	0	0	8-5	

<sup>+ -</sup> Overtime

# 2022 GAME-BY-GAME REGULAR-SEASON STATISTICS (JAGUARS)

						Ū	ACKLE	S				ΙN	TERC	EPTI(	DNS			). Fl	JMB				ST			MIS	C		
DATE	OPPONENT	P/S	TK	S	A :	SK	YDS	TFL	<b>YDS</b>	QB	ΗΙ	NO	YDS	LG	TD I	PD	FF	FR	TD	YDS	TK	S	Α	FF	FR	S	Α	W/L	SCORE
10/16	at Colts												PRAC	TICE	SQL	JAD												L	27-34
10/23	Giants												PRAC	TICE	SQL	JAD												L	17-23
10/30	Broncos												PRAC	TICE	SQL	JAD												L	17-21
11/06	Raiders												PRAC	TICE	SQL	JAD												W	27-20
11/13	at Chiefs												PRAC	TICE	SQL	JAD												L	17-27
11/27	Ravens												PRAC	TICE	SQL	JAD												W	28-27
12/04	at Lions												PRAC	TICE	SQL	JAD												L	14-40
12/11	at Titans												PRAC	TICE	SQL	JAD												W	36-22
12/18	Cowboys												PRAC	TICE	SQL	JAD												W	40-34+
12/22	at Jets	Р	0	0	0	0.0	0.0	0	0		1	0	0	0	0	0	0	0	0	0	0	0	0	0	0	0	0	W	19-3
01/01	at Texans												- 1	NACT	IVE													W	31-3
01/07	Titans												- 1	NACT	IVE													W	20-16
2022 TO	DTALS	1-0	0	0	0 (	0.0	0.0	0	0		1	0	0	0	0	0	0	0	0	0	0	0	0	0	0	0	0	7-5	

<sup>+ -</sup> Overtime

					T	ACKLE	ES			IN	TERC	EPTI	ONS		0.	FUME	3		9	T		MI	SC		
DATE	OPPONENT	P/S	TK	S	A SK	YDS	TFL	YDS	QBH	NO	YDS	LG	TD P	D F	F FF	TD	YDS	TK	S	A F	F FR	≥ S	Α	W/L	SCORE
01/14	Chargers									-	I	NAC	TIVE											W	31-30
01/21	at Chiefs										- 1	NAC	TIVE											L	20-27
2022 TO	OTALS		0	0	0.0	0.0	0	0	0	0	0	0	0	0	0 0	0	0	0	0	0	0 0	0	0	1-1	



					T	ACKL	ES			II	NTERO	EPT	ONS		0	. FUN	1B			ST			MIS	SC		
DATE	OPPONENT	P/S	TK	S A	SK	YDS	TFL	YDS	QBH	NO	YDS	LG	TD F	ן סי	FF F	R T	D YD	S TI	S	Α	FF	FR	S	Α	W/L	SCORE
01/09	at Football Team										ON I	NACT	IVE L	IST											W	31-23
01/17	at Saints										ON I	NACT	IVE L	IST											W	30-20
01/24	at Packers										ON I	NACT	IVE L	IST											W	31-26
02/07	Chiefs										ON I	NACT	IVE L	IST											W	31-9
2020 TO	TALS		0	0 0	0.0	0.0	0	0	0	0	0	0	0	0	0	0	0	0 (	0	0	0	0	0	0	4-0	



# WALKER LITTLE 72

**POSITION: OFFENSIVE LINEMAN** HT: 6-7 WT: 325 DOB: 4-1-1999 **COLLEGE: STANFORD HOMETOWN: HOUSTON, TEXAS** ACQ: D2-'21





## **KEY TRANSACTIONS**

• Originally drafted by Jacksonville in the second round (45th overall) in the 2021 draft

EXP: 3rd YEAR

#### 2023 (Jaguars)

- 12/10 at CLE: Inactive (knee)
- 12/4 vs. CIN: Started at left tackle and saw action on special teams... Left the game in the fourth quarter with a hamstring injury
   11/26 at HOU: Started at left guard and played all 76 offensive snaps... Switched to left tackle in the first quarter due to an injury on the offensive line... Saw action on special teams
  11/19 vs. TEN: Started at left guard and saw action on special teams
  11/12 vs. S.F.: Started at left guard and played all 57 offensive snaps and one snap on special teams
  10/29 at PIT: Saw action on special teams

- 10/19 at N.O.: Inactive (knee)
- 10/15 vs. IND: Inactive (knee)

- 10/8 at BUF: Started at left guard... Left the game in the first quarter with a knee injury
  10/1 vs. ATL: Started at left tackle and played all 66 offensive snaps and five special teams snaps
  9/24 vs. HOU: Started at left tackle and played all 73 offensive snaps and five special teams snaps
  9/17 vs. K.C.: Started at left tackle and played all 67 offensive snaps and three special teams snaps
  9/18 vs. HDD: Started at left tackle and played all 70 offensive snaps and three special teams snaps
- 9/10 at IND: Started at left tackle and played all 70 offensive snaps and five special teams snaps

### 2022 (Jaguars)

- Saw action in all 17 regular season games with three starts and started both postseason games
   1/14 vs. LAC: Started at left tackle and played all 74 offensive snaps and three special teams snaps
- 12/22 at NYJ: Started at left tackle and played all 72 offensive snaps and six special teams snaps

# 2021 (Jaguars)

- Appeared in nine games with three starts as a rookie

- 1/9 vs. IND: Started at left tackle and played all 68 offensive snaps
   11/7 vs. BUF: Started at left tackle for the first time in his career and played all 61 offensive snaps... Replaced an injured Cam Robinson
   10/17 vs. MIA: Saw action on RB James Robinson's 1-yard touchdown run in the second quarter... Helped Robinson score a rushing TD in his fourth straight game

- Started 13 games in 2018 and earned All-Pac 12 First Team honors as a sophomore in 2018 prior to missing the 2019 season (knee injury)
  Opted out of the 2020 season due to COVID-19
  Voted Pac-12 Freshman Co-Offensive Player of the year as well as All-Pac-12 honorable mention in 2017
  Helped Bryce Love set single-game school record with 301 rushing yards (vs. Arizona State) in third career start
  Stanford's first true freshman to start at left tackle since 2000 (Kirk Chambers)

- Is one-quarter Jamaican from his maternal grandmother and has visited Jamaica throughout his high school and college years
- Led his high school (Episcopal) to a state title in 2014
- Grandfather, Gene Little, played football at Rice and professionally for the New York Giants
- Uncle, Jack Little, played football at Texas A&M and professionally for the Baltimore Colts

				WALKER LITTLE'S NFL REGULAR SEASON STATISTICS
DATE	TEAM	GP	GS	
2021	Jaguars	9	3	
2022	Jaguars	17	3	
2023	Jaguars	10	9	
NFL TO	TALS	36	15	

				WALKER LITTLE'S NFL POSTSEASON STATISTICS
DATE	TEAM	GP	GS	
2022	Jaguars	2	2	
NFL TO	TALS	2	2	



# 2023 GAME-BY-GAME REGULAR-SEASON STATISTICS (JAGUARS)

DATE	OPPONENT	P/S		W/L	SCORE
09/10	at Colts	S		W	31-21
09/17	Chiefs	S		L	9-17
09/24	Texans	S		L	17-37
10/01	Falcons	S		W	23-7
10/08	at Bills	S		W	25-20
10/15	Colts		ON INACTIVE LIST	W	37-20
10/19	at Saints		INACTIVE	W	31-24
10/29	at Steelers	Р		W	20-10
11/12	49ers	S		L	3-34
11/19	Titans	S		W	34-14
11/26	at Texans	S		W	24-21
12/04	Bengals	S		L	31-34+
12/10	at Browns		ON INACTIVE LIST	L	27-31
2023 TO	OTALS	10-9		8-5	

<sup>+ -</sup> Overtime

# 2022 GAME-BY-GAME REGULAR-SEASON STATISTICS (JAGUARS)

DATE	OPPONENT	P/S	W/L	SCORE
09/11	at	Р	L	22-28
	Commanders			
09/18	Colts	Р	W	24-0
09/25	at Chargers	Р	W	38-10
10/02	at Eagles	Р	L	21-29
10/09	Texans	Р	L	6-13
10/16	at Colts	Р	L	27-34
10/23	Giants	Р	L	17-23
10/30	Broncos	Р	L	17-21
11/06	Raiders	Р	W	27-20
11/13	at Chiefs	Р	L	17-27
11/27	Ravens	Р	W	28-27
12/04	at Lions	Р	L	14-40
12/11	at Titans	Р	W	36-22
12/18	Cowboys	Р	W	40-34+
12/22	at Jets	S	W	19-3
01/01	at Texans	S	W	31-3
01/07	Titans	S	W	20-16
2022 TO	TALS	17-3	9-8	

<sup>+ -</sup> Overtime

DATE	OPPONENT	P/S	W/L	
01/14	Chargers	S	W	;
01/21	at Chiefs	S	L	
2022 TC	TALS	2-2	1-1	



# DEVIN LLOYD 33

**POSITION: LINEBACKER** HT: 6-3 WT: 235 DOB: 9-30-1998 **COLLEGE: UTAH** 

HOMETOWN: CHULA VISTA, CALIF.

ACQ: D1-'22 **EXP: 2nd YEAR** 





## **KEY TRANSACTIONS**

• Originally drafted by Jacksonville in the first round (27th overall) in the 2022 draft

#### 2023 (Jaguars)

- 12/10 at CLE: Started at linebacker and played all 76 defensive snaps... Recorded 11 total tackles (four solo) and one fumble recovery... Saw action on special teams
- 12/4 vs. CIN: Started at linebacker and played 72 of 73 defensive snaps... Posted 11 total tackles (eight solo) and saw action on special
- 11/26 at HOU: Started at linebacker and played all 60 defensive snaps... Recorded eight total tackles (six solo) with one tackle for loss and one pass defensed... Saw action on special teams... Achieved 100-career solo tackles
   11/19 vs. TEN: Started at linebacker and posted 11 total tackles (five solo)... Saw action on special teams
- 11/12 vs. S.F.: Started at linebacker and played all 62 defensive snaps... Recorded 10 total tackles (seven solo) and saw action on special teams... Tied for the third-most single game tackles against the 49ers in team history
- 10/29 at PIT: Started at linebacker and posted nine total tackles (seven solo) and one pass defensed... Played all 67 defensive snaps and five snaps on special teams

  • 10/19 at N.O.: Started at linebacker and recorded 11 total tackles (five solo) and one pass defensed... Played 89 of 90 defensive snaps and
- six snaps on special teams

   10/15 vs. IND: Started at linebacker and posted nine total tackles (seven solo) and two passes defensed... Played 76 out of 78 defensive
- snaps and saw action on special teams
- 10/8 at BUF: Inactive (thumb)
  10/1 vs. ATL: Inactive (thumb)
- 9/24 vs. HOU: Started at linebacker and recorded five total tackles (two solo) and one pass defensed... Saw action on special teams 9/17 vs. K.C.: Started at linebacker and posted 11 total tackles (five solo) and two passes defensed... Saw action on special teams
- 9/10 at IND: Started at linebacker and recorded one fumble recovery with three total tackles... Saw action on special teams

## 2022 (Jaguars)

- Started 15 out of 17 regular season games and started both postseason games... In the regular season he posted 115 tackles (59 solo),
  eight passes defensed, three interceptions, and two fumble recoveries... In the postseason he posted 13 tackles (seven solo), two quartback hits, one tackle for loss, and one pass defensed... Lloyd's three interceptions tied for the most interceptions by a linebacker in
- Voted the Defensive Rookie of the Month for the month of September after posting 24 total tackles, six passes defensed and two interceptions
- 10/2 at PHI: Started at linebacker and recorded a career-high 14 tackles (four solo)
  9/25 at LAC: Posted an INT in his second consecutive game and is leading all NFL rookies in INTs... He is the first rookie in franchise
- history to record two INTs in their first three career games... Recorded seven tackles (five solo) and three passes defensed

   9/18 vs. IND: Recorded a team-high six tackles (three solo) and one pass defensed... Posted his first career interception in second career
- 9/11 at WAS: Started at linebacker and recorded a team-high 11 tackles (8 solo) in his NFL debut... 11 tackles is the most by a player in his NFL debut since LB Devin Bush recorded 11 tackles in 2019

- 47 career games as a Ute with 32 starts
- 47 Career games as a decement of the starts
   2021 Consensus All-America, the tenth such Ute in program history
   Finished his career with 43 tackles for loss, fourth-most in program history
   Tied for second-most TFLs in a season (22 in 2021)
- Finished the 2021 season as the only active Pac-12 player with three career interception return TDs
  One of six Utes all-time with three-plus career interception return TDs
  Three games in 2021 with a 90-plus grade by PFF, leading all linebackers nationally
  Ten career All-America accolades, including eight First Team honors in 2021
  Two-time Butkus Award Finalist (2020, 2021)

- Attended the 2023 UK Player Tour with WR Jamal Agnew, OLB Josh Allen, and six other players from different teams around the league Son of Joe Lloyd and Ronyta Johnson
- Both his mother and his father served in the military
- Communications major
- Born in Kansas City

				DI	EVIN L	LOY	D'S N	FL REC	GULAI	R SEAS	SON D	EFEN	SIVE S	STAT	ISTIC	S											
							TAC	KLES				١١	ITERC	EPT	IONS			0. F	UME	3			ST			MI:	SC
DATE	TEAM	GP	GS	TK	S	Α	TFL	YDS	SK	YDS	QBH	NO	YDS	LG	TD	PD	FF	FR	TD	YDS	ΤK	S	Α	FF	FR	S	Α
2022	Jaguars	17	15	115	59	56	0	0	0.0	0.0	2	3	42	19	0	8	0	2	0	28	0	0	0	0	0	0	0
2023	Jaguars	11	11	99	57	42	1	1	0.0	0.0	0	0	0	0	0	7	0	2	0	13	0	0	0	0	0	0	0
NFL TO	TALS	28	26	214	116	98	1	1	0.0	0.0	2	3	42	19	0	15	0	4	0	41	0	0	0	0	0	0	0



					DE	VI	l LLOY	/D'S N	FL PO	ISTSE	ASON I	DEFEN	ISIVE	STAT	ISTI	S											
	TACKLES INTERCEPTIONS O. FUMB ST MISC																										
DATE	TEAM	GP	GS	TK	S	A	TFL	YDS	SK	YDS	QBH	ОИ	YDS	LG	TD	PD	FF	FR	TD	YDS	TK	S	Α	FF	FR	S	Α
2022	Jaguars	2	2	13	7	6	1	0	0.0	0.0	2	0	0	0	0	1	0	0	0	0	0	0	0	0	0	0	0
NFL TO	TALS	2	2	13	7	6	1	0	0.0	0.0	2	0	0	0	0	1	0	0	0	0	0	0	0	0	0	0	0

# SINGLE-GAME HIGHS: DEFENSIVE

Total Tackles 14 at Philadelphia Eagles, Oct 02, 2022 Tackles For Loss 1 at Houston Texans, Nov 26, 2023 Interceptions 1 at Houston Texans, Nov 26, 2023 1 at New York Jets, Dec 22, 2022

...6 more at 11. 1 at Los Angeles Chargers, Sep 25, 2022

8 vs. Cincinnati Bengals, Dec 04, 2023 ...1 more at 1.

8 at Washington Commanders, Sep 11, 2022 Interception Return Yards 19 at New York Jets, Dec 22, 2022

Passes Defensed 3 at Los Angeles Chargers, Sep 25, 2022 13 vs. Indianapolis Colts, Sep 18, 2022

3 vs. Indianapolis Colts, Sep 18, 2022 Longest Opp Fumble Return 17 at Kansas City Chiefs, Nov 13, 2022

Fumble Recoveries 1 at Cleveland Browns, Dec 10, 2023 13 at Cleveland Browns, Dec 10, 2023

1 at Indianapolis Colts, Sep 10, 2023

...2 more at 1.

#### SINGLE-GAME HIGHS - POSTSEASON: DEFENSIVE

Total Tackles 8 at Kansas City Chiefs, Jan 21, 2023 Passes Defensed 1 vs. Los Angeles Chargers, Jan 14, 2023 Tackles For Loss 1 vs. Los Angeles Chargers, Jan 14, 2023

Solo Tackles 4 vs. Los Angeles Chargers, Jan 14, 2023 3 at Kansas City Chiefs, Jan 21, 2023

## 2023 GAME-BY-GAME REGULAR-SEASON STATISTICS (JAGUARS)

						TA	CKLE	S			١N	TERC	EPT	ONS			0. F	UMB	}			ST			MIS	С		
DATE	OPPONENT	P/S	TK	S	Α	SK	YDS	TFL	YDS	QBH	NO	YDS	LG	TD	Б	FF	FR	TD	YDS	TK	S	A	FF	FR	S	Α	W/L	SCORE
09/10	at Colts	S	3	1	2	0.0	0.0	0	0	0	0	0	0	0	0	0	1	0	0	0	0	0	0	0	0	0	W	31-21
09/17	Chiefs	S	11	5	6	0.0	0.0	0	0	0	0	0	0	0	2	0	0	0	0	0	0	0	0	0	0	0	L	9-17
09/24	Texans	S	5	2	3	0.0	0.0	0	0	0	0	0	0	0	1	0	0	0	0	0	0	0	0	0	0	0	L	17-37
10/01	Falcons										(	NI NC	<b>ACTI</b>	VE L	IST												W	23-7
10/08	at Bills										(	NI NC	<b>ACTI</b>	VE L	IST												W	25-20
10/15	Colts	S	9	7	2	0.0	0.0	0	0	0	0	0	0	0	2	0	0	0	0	0	0	0	0	0	0	0	W	37-20
10/19	at Saints	S	11	5	6	0.0	0.0	0	0	0	0	0	0	0	1	0	0	0	0	0	0	0	0	0	0	0	W	31-24
10/29	at Steelers	S	9	7	2	0.0	0.0	0	0	0	0	0	0	0	0	0	0	0	0	0	0	0	0	0	0	0	W	20-10
11/12	49ers	S	10	7	3	0.0	0.0	0	0	0	0	0	0	0	0	0	0	0	0	0	0	0	0	0	0	0	L	3-34
11/19	Titans	S	11	5	6	0.0	0.0	0	0	0	0	0	0	0	0	0	0	0	0	0	0	0	0	0	0	0	W	34-14
11/26	at Texans	S	8	6	2	0.0	0.0	1	1	0	0	0	0	0	1	0	0	0	0	0	0	0	0	0	0	0	W	24-21
12/04	Bengals	S	11	8	3	0.0	0.0	0	0	0	0	0	0	0	0	0	0	0	0	0	0	0	0	0	0	0	L	31-34+
12/10	at Browns	S	11	4	7	0.0	0.0	0	0	0	0	0	0	0	0	0	1	0	13	0	0	0	0	0	0	0	L	27-31
2023 TC	TALS	11-11	99	57	42	0.0	0.0	1	1	0	0	0	0	0	7	0	2	0	13	0	0	0	0	0	0	0	8-5	

<sup>+ -</sup> Overtime

Solo Tackles

## 2022 GAME-BY-GAME REGULAR-SEASON STATISTICS (JAGUARS)

TACKLES INTERCEPTIONS O. FUMB ST MISC																												
						IA	CKLES															ST			MIS	C		
DATE	OPPONENT	P/S	TK	S	Α	SK	YDS	TFL	YDS	QBH	NO	YDS	LG	TD	PD	FF	FR	TD	YDS	TK	S	Α	FF	FR	S	Α	W/L	SCORE
09/11	at	S	11	8	3	0.0	0.0	0	0	0	0	0	0	0	0	0	0	0	0	0	0	0	0	0	0	0	L	22-28
	Commanders																											
09/18	Colts	S	6	3	3	0.0	0.0	0	0	0	1	13	13	0	3	0	0	0	0	0	0	0	0	0	0	0	W	24-0
09/25	at Chargers	S	7	5	2	0.0	0.0	0	0	0	1	10	10	0	3	0	0	0	0	0	0	0	0	0	0	0	W	38-10
10/02	at Eagles	S	14	4	10	0.0	0.0	0	0	0	0	0	0	0	0	0	0	0	0	0	0	0	0	0	0	0	L	21-29
10/09	Texans	S	11	6	5	0.0	0.0	0	0	0	0	0	0	0	0	0	0	0	0	0	0	0	0	0	0	0	L	6-13
10/16	at Colts	S	7	5	2	0.0	0.0	0	0	0	0	0	0	0	0	0	0	0	0	0	0	0	0	0	0	0	L	27-34
10/23	Giants	S	7	2	5	0.0	0.0	0	0	0	0	0	0	0	0	0	0	0	0	0	0	0	0	0	0	0	L	17-23
10/30	Broncos	S	5	0	5	0.0	0.0	0	0	1	0	0	0	0	0	0	0	0	0	0	0	0	0	0	0	0	L	17-21
11/06	Raiders	S	1	1	0	0.0	0.0	0	0	1	0	0	0	0	1	0	1	0	11	0	0	0	0	0	0	0	W	27-20
11/13	at Chiefs	S	3	2	1	0.0	0.0	0	0	0	0	0	0	0	0	0	1	0	17	0	0	0	0	0	0	0	L	17-27
11/27	Ravens	Р	3	2	1	0.0	0.0	0	0	0	0	0	0	0	0	0	0	0	0	0	0	0	0	0	0	0	W	28-27
12/04	at Lions	Р	6	2	4	0.0	0.0	0	0	0	0	0	0	0	0	0	0	0	0	0	0	0	0	0	0	0	L	14-40
12/11	at Titans	S	8	4	4	0.0	0.0	0	0	0	0	0	0	0	0	0	0	0	0	0	0	0	0	0	0	0	W	36-22
12/18	Cowboys	S	9	7	2	0.0	0.0	0	0	0	0	0	0	0	0	0	0	0	0	0	0	0	0	0	0	0	W	40-34+
12/22	at Jets	S	9	6	3	0.0	0.0	0	0	0	1	19	19	0	1	0	0	0	0	0	0	0	0	0	0	0	W	19-3
01/01	at Texans	S	6	1	5	0.0	0.0	0	0	0	0	0	0	0	0	0	0	0	0	0	0	0	0	0	0	0	W	31-3
01/07	Titans	S	2	1	1	0.0	0.0	0	0	0	0	0	0	0	0	0	0	0	0	0	0	0	0	0	0	0	W	20-16
2022 TO	OTALS	17-15	115	59	56	0.0	0.0	0	0	2	3	42	19	0	8	0	2	0	28	0	0	0	0	0	0	0	9-8	

<sup>+ -</sup> Overtime



						I	ACKL	ES			١N	ITERC	EPT	IONS	;		0. F	UMB	}			ST			MIS	C		
DATE	OPPONENT	P/S	TK	S	Α	SK	YDS	TFL	YDS	QBH	NO	YDS	LG	TD	PD	FF	FR	TD	YDS	TK	S	Α	FF	FR	S	Α	W/L	SCORE
01/14	Chargers	S	5	4	1	0.0	0.0	1	0	0	0	0	0	0	1	0	0	0	0	0	0	0	0	0	0	0	W	31-30
01/21	at Chiefs	S	8	3	5	0.0	0.0	0	0	2	0	0	0	0	0	0	0	0	0	0	0	0	0	0	0	0	L	20-27
2022 TO	TALS	2-2	13	7	6	0.0	0.0	1	0	2	0	0	0	0	1	0	0	0	0	0	0	0	0	0	0	0	1-1	



# ROSS MATISCIK 46

**POSITION: LONG SNAPPER** HT: 6-0 WT: 240 DOB: 9-13-1996 **COLLEGE: BAYLOR HOMETOWN: MCKINNEY, TEXAS** 



@rossmatiscik



@ross\_matiscik



Originally signed by Jacksonville as a rookie free agent on 4/28/20

ACQ: FA-'20

EXP: 4th YEAR

#### 2023 (Jaguars)

- 12/10 at CLE: Served as team's long snapper on 10 special teams snaps... Posted two tackles on special teams... Holds the most solo

- 12/4 vs. CIN: Served as team's long snapper on 10 special teams snaps... Recorded two tackles on special teams
  11/26 at HOU: Served as team's long snapper on seven special teams snaps
  11/19 vs. TEN: Recorded one tackle, one forced fumble and one fumble recovery on special teams... Became the first longsnapper since
  49ers' LS Brian Jennings (2005) to record a forced fumble and a fumble recovery in a single game

- 49ers' LS Brian Jennings (2005) to record a forced fumble and a fumble recovery in a single game
  11/12 vs. S.F.: Served as team's long snapper on six special teams snaps
  10/19 at PIT: Served as team's long snapper on 11 special teams snaps
  10/19 at N.O.: Served as team's long snapper on 11 special teams snaps
  10/16 vs. IND: Served as team's long snapper on 11 special teams snaps
  10/18 at BUF: Served as team's long snapper on eight special teams snaps
  10/1 vs. ATL: Served as team's long snapper on eight special teams snaps
  9/24 vs. HOU: Served as team's long snapper on seven special teams snaps
  9/17 vs. K.C.: Served as team's long snapper on eight special teams snaps and recorded one special teams tackle
  9/10 at IND: Served as team's long snapper on ten special teams snaps and recorded one special teams tackle

### 2022 (Jaguars)

- Handled long snapping duties in all 17 regular season games and both postseason games... He recorded four special teams tackles (one
- 12/11 at TEN: Served as team's long snapper on six special teams snaps and recorded one special teams tackle
- 12/4 at DET: Served as team's long snapper on five special teams snaps and recorded one special teams tackle
- 10/16 at IND: Served as team's long snapper on six special teams snaps and recorded one special teams tackle

#### 2021 (Jaguars)

- Handled long snapping duties in all 17 games in 2021
   10/17 vs. MIA: Handled long snapping duties, helping K Matthew Wright convert on the game-tying 54-yard and game-winning 53-yard
- 9/19 vs. DEN: Served as team's long snapper and recorded one special teams tackle on a punt return

#### 2020 (Jaguars)

- Handled the team's long snapping duties in all 16 games on the season
   9/13 vs. IND: Served as the team's long snapper in NFL debut

- Appeared in 52 games throughout his college career, seeing time as a longsnapper for punts and place kicks, while also appearing at linehacker

- Played in 14 games in 2019, snapping on all punts and kicks and made 13 tackles, including 1.0 sack
  Served as the team's longsnapper for all 13 games and made 11 tackles on defense in 2018
  Played in 12 games as a sophomore in 2017 and totaled four tackles, one fumble recovery and one forced fumble
  Played in 12 games as a freshman and served as the primary long snapper

- Attended McKinney Boyd (McKinney, Texas) High School and was a 2014 all-state selection at linebacker
  Father, Marty, played football at Bowling Green
  Brother, Paine, played football at Rice

		F	OSS MATISCIK'S NFL REGULAR SEASON STATISTICS
DATE	TEAM	GP	
2020	Jaguars	16	
2021	Jaguars	17	
2022	Jaguars	17	
2023	Jaguars	13	
NFL TO	TALS	63	



			ROSS MATISCIK'S NFL POSTSEASON STATISTICS
DATE	TEAM	GP	
2022	Jaguars	2	
NFL TO	TALS	2	

# 2023 GAME-BY-GAME REGULAR-SEASON STATISTICS (JAGUARS)

DATE	OPPONENT		W/L	SCORE
09/10	at Colts	Р	W	31-21
09/17	Chiefs	Р	L	9-17
09/24	Texans	Р	L	17-37
10/01	Falcons	Р	W	23-7
10/08	at Bills	Р	W	25-20
10/15	Colts	Р	W	37-20
10/19	at Saints	Р	W	31-24
10/29	at Steelers	Р	W	20-10
11/12	49ers	Р	L	3-34
11/19	Titans	Р	W	34-14
11/26	at Texans	Р	W	24-21
12/04	Bengals	Р	L	31-34+
12/10	at Browns	Р	L	27-31
2023 TO	OTALS	13	8-5	

<sup>+ -</sup> Overtime

# 2022 GAME-BY-GAME REGULAR-SEASON STATISTICS (JAGUARS)

DATE OPF	ONENT	W/L	S
09/11 at Con	P nmanders	L	2
09/18 Colt	s P	W	2
	hargers P	W	3
	agles P	L	2
10/09 Tex	ans P	L	6
10/16 at C	olts P	L	2
10/23 Giar	nts P	L	1'
10/30 Bro	ncos P	L	1'
11/06 Raid	lers P	W	2'
	hiefs P	L	1'
11/27 Rav	ens P	W	2
12/04 at L	ions P	L	14
	itans P	W	3
12/18 Cov	boys P	W	40
12/22 at J	ets P	W	1
01/01 at T	exans P	W	3
01/07 Tita	ns P	W	2
<b>2022 TOTALS</b>	17	9-8	

<sup>+ -</sup> Overtime

DATE	OPPONENT		W/L	SCORE
01/14	Chargers	Р	W	31-30
01/21	at Chiefs	Р	L	20-27
2022 TO	OTALS	2	1-1	





# BRANDON MCMANUS 10

**POSITION: KICKER** HT: 6-3 WT: 201 DOB: 7-25-1991 **COLLEGE: TEMPLE** 

HOMETOWN: LANSDALE, PA.

ACQ: FA-'23 EXP: 10th YEAR



thekidmcmanus



thekidmcmanus



- Originally signed by Indianapolis as a rookie free agent on 4/30/13
- Signed to a futures contract by the New York Giants on 8/25/13 Traded to Denver on 8/26/14
- Waived by Denver on 11/25/14
- Signed to Denver's practice squad on 12/5/14
   Signed to Denver's active roster on 12/6/14
- Signed by Jacksonville as a free agent on 5/25/23

#### PRO

#### 2023 (Jaguars)

- Named Special Teams Player of the Month (October)
  12/10 at CLE: Made all four extra point attempts
  12/4 vs. CIN: Made one field goal and four extra points

- 11/26 at HOU: Made three field goal attempts with one from 53 yards and one extra point... Recorded 300 extra points made in his career... His 23 field goals made this season is the third-most through Week 12 in franchise history
- 11/19 vs. TEN: Successfully converted both field goal attempts and four extra points... His 20 field goals this season are the third-most through Week 11 in franchise history
  11/12 vs. S.F.: Made a 37-yard field goal
  10/29 at PIT: Successfully converted all four of his field goal attempts, two of which were from 50+ yards... Ranks seventh all time in

- 10/29 at P11: Successfully converted all four of his field goal attempts, two of which were from 50+ yards... Ranks seventh all time in made 50+ yard field goals with 44

  10/19 at N.O.: Made a 43-yard field goal and four extra points... Reached 1,000 career-points across 151 games since 2014

  10/15 vs. IND: Made all three field goal attempts and four extra points

  10/8 at BUF: Made a 44-yard field goal and two extra points

  10/1 vs. ATL: Made all three field goal attempts and two extra points... 56-yard field goal in first half matched the fifth-longest in team history... Named AFC Special Teams Player of the Week

  10/10 ws. HOLE Made a 33-yard field goal and two extra points.
- 9/24 vs. HOU: Made a 33-yard field goal and two extra points 9/17 vs. K.C.: Successfully converted all three of his field goal attempts
- 9/10 at IND: Made a 45-yard field goal and four extra points

#### 2022 (Broncos)

• Finished the season 28-of-36 on field goal attempts (77.8%), including 8-of-13 on attempts of 50+ yards... Also had 51 touchbacks on 71 kickoffs

#### 2021 (Broncos)

- Converted 26-of-31 field goal attempts (83.9 %)
- 1/2 at LAC: Made a career-long 61-yard field goal in the second guarter

## 2020 (Broncos)

- Led the NFL with 10 successful field goals from 50+ yards
- Concluded the season 28-of-34 (82.4%) on his field goal attempts with a long of 58 yards
- Converted a field goal attempt of 50+ yards in three straight games

### 2019 (Broncos)

• Finished his 2019 campaign 29-of-34 (85.3%) with a long of 53 yards

#### 2018 (Broncos)

Connected on 20-of-25 field goals (80.0%) and converted all 35 extra point attempts

## 2017 (Broncos)

- Ended the season 24-of-32 (75.0%) on field goal attempts and a perfect 27-for-27 on extra point attempts
- 11/5 at PHI: Nailed a pair of 50-plus yard attempts (52, 53)

#### 2016 (Broncos)

Connected on 29 field goals—three from 50-plus yards on 34 attempts

# 2015 (Broncos)

- Did not miss a field goal attempt in the postseason en route to helping the Broncos win Super Bowl 50
- Set career-highs in both field goal percentage (85.7%) and field goals made (30) after finishing the season 30-of-35, including three game
- Began the season converting his first 13 attempts



• Named AFC Special Teams Player for the Month for October after connecting on 10-of-11 field goals, including the first two game-winning kicks of his career

#### 2014 (Broncos)

• Finished his first season nine-of-13 on field goal attempts... Had a career-high 64 touchbacks on 91 kickoffs

- Holds Temple University career records for points scored (338), field goals made (60) and attempted (83) and punting average (45.4)
   Named the recipient of the 2012 College Football Performance Awards Specialist Trophy as the nation's best overall kicker after converting 14-of-17 field goals and 32-of-33 extra point tries for 74 points
   Punted 54 times for 2,433 yards (45.1 avg.), including 15 kicks of 50-plus yards as a senior
   Earned All-Big East first team honors as a punter and was a second-team choice as a kicker

#### **PERSONAL**

- He was a four-year letter winner as a kicker and punter at North Penn High School in Lansdale, Pa
  Selected to play in the 2009 Big 33 All-Star Game
  Majored in biology/pre-med at Temple

			BRAND	ION MCMANUS	S' NFL REGULA	R SEASON I	KICKING STATI	STICS			
DATE	TEAM	GP	FGM	FGA	PCT.	LG	XP	XPA	PCT.	BLK	PTS
2014	Broncos	15	9	13	69.2	44	41	41	100.0	0	68
2015	Broncos	16	30	35	85.7	57	35	36	97.2	0	125
2016	Broncos	16	29	34	85.3	55	32	33	97.0	0	119
2017	Broncos	16	24	32	75.0	53	27	27	100.0	2	99
2018	Broncos	16	20	25	80.0	53	35	35	100.0	0	95
2019	Broncos	16	29	34	85.3	53	25	26	96.2	0	112
2020	Broncos	15	28	34	82.4	58	24	27	88.9	2	108
2021	Broncos	17	26	31	83.9	61	33	34	97.1	1	111
2022	Broncos	17	28	36	77.8	55	25	27	92.6	2	109
2023	Jaguars	13	24	28	85.7	56	30	30	100.0	1	102
NFL TO	TALS	157	247	302	81.8	61	307	316	97.2	8	1,048

			BR	ANDON MCM <i>a</i>	NUS' NFL POS	TSEASON K	ICKING STAT	ISTICS			
DATE	TEAM	GP	FGM	FGA	PCT.	LG	ХР	XPA	PCT.	BLK	PTS
2014	Broncos	1	0	0	0.0	0	0	0	0.0	0	0
2015	Broncos	3	10	10	100.0	52	3	3	100.0	0	33
NFL TO	TALS	4	10	10	100.0	52	3	3	100.0	0	33

			BRANDON MC	MANUS' NFL	REGULAR SE	ASON FIELD-GO	DAL ACCURAC	Y STATISTICS			
DATE	TEAM	1-19	PCT.	20-29	PCT.	30-39	PCT.	40-49	PCT.	50+	PCT.
2014	Broncos	0-0	0.0	5-5	100.0	2-3	66.7	2-3	66.7	0-2	0.0
2015	Broncos	0-0	0.0	12-12	100.0	8-8	100.0	5-8	62.5	5-7	71.4
2016	Broncos	0-0	0.0	9-9	100.0	10-10	100.0	7-9	77.8	3-6	50.0
2017	Broncos	0-0	0.0	6-8	75.0	11-12	91.7	4-6	66.7	3-6	50.0
2018	Broncos	0-0	0.0	5-5	100.0	6-6	100.0	7-7	100.0	2-7	28.6
2019	Broncos	0-0	0.0	6-6	100.0	9-9	100.0	10-12	83.3	4-7	57.1
2020	Broncos	0-0	0.0	6-6	100.0	4-5	80.0	8-8	100.0	10-15	66.7
2021	Broncos	0-0	0.0	7-8	87.5	6-6	100.0	8-8	100.0	5-9	55.6
2022	Broncos	0-0	0.0	6-7	85.7	4-6	66.7	10-10	100.0	8-13	61.5
2023	Jaguars	0-0	0.0	2-2	100.0	7-7	100.0	10-12	83.3	5-7	71.4
NFL TO	TALS	0-0	0.0	64-68	94.1	67-72	93.1	71-83	85.5	45-79	57.0

			BRANDON MI	CMANUS' NFL	POSTSEASON	FIELD-GOAL A	CCURACY STA	TISTICS			
DATE	TEAM	1-19	PCT.	20-29	PCT.	30-39	PCT.	40-49	PCT.	50+	PCT.
2014	Broncos	0-0	0.0	0-0	0.0	0-0	0.0	0-0	0.0	0-0	0.0
2015	Broncos	0-0	0.0	1-1	100.0	4-4	100.0	3-3	100.0	2-2	100.0
NFL TO	TALS	0-0	0.0	1-1	100.0	4-4	100.0	3-3	100.0	2-2	100.0

SINGLE-GAME HIGHS: KICKER

Field Goals Made 4 at Pittsburgh Steelers, Oct 29, 2023

4 vs. New York Jets, Sep 26, 2021

...4 more at 4.

Field Goal Attempts 6 vs. Las Vegas Raiders, Jan 03, 2021

5 vs. Indianapolis Colts, Sep 18, 2016

...2 more at 5.

61 at Los Angeles Chargers, Jan 02, 2022 Longest Field Goals Made 58 vs. New Orleans Saints, Nov 29, 2020

Longest Field Goals Attempt 70 vs. Las Vegas Raiders, Jan 03, 2021

64 at Seattle Seahawks, Sep 12, 2022

...1 more at 64.

6 at Arizona Cardinals, Oct 18, 2018 PATs Made

6 vs. Dallas Cowboys, Sep 17, 2017

...1 more at 6.

PAT Attempts 6 at Arizona Cardinals, Oct 18, 2018

6 vs. Dallas Cowboys, Sep 17, 2017

...1 more at 6.

**Points** 14 vs. New York Jets, Sep 26, 2021

14 vs. Indianapolis Colts, Sep 18, 2016

...1 more at 14.

Special Teams Tackles 1 at Los Angeles Chargers, Jan 02, 2022

1 at Pittsburgh Steelers, Sep 20, 2020

...7 more at 1.

**Kickoff Average** 67.6 at Cincinnati Bengals, Dec 22, 2014 67.3 vs. Green Bay Packers, Nov 01, 2015

Extra Point Attempt Percentage 100.0 vs. Detroit Lions, Dec 12, 2021

100.0 at Houston Texans, Dec 08, 2019

...6 more at 100.0.

100.0 at Pittsburgh Steelers, Oct 29, 2023 Field Goal Percentage

100.0 vs. New York Jets, Sep 26, 2021

...1 more at 100.0.

**Touchbacks** 8 at New York Jets, Oct 01, 2020

8 vs. Arizona Cardinals, Oct 05, 2014

SINGLE-GAME HIGHS - POSTSEASON: KICKER

Field Goals Made 5 vs. Pittsburgh Steelers, Jan 17, 2016 3 vs. Carolina Panthers, Feb 07, 2016 5 vs. Pittsburgh Steelers, Jan 17, 2016 Field Goal Attempts

3 vs. Carolina Panthers, Feb 07, 2016

1 vs. Carolina Panthers, Feb 07, 2016

52 vs. New England Patriots, Jan 24, 2016 Longest Field Goals Made 51 vs. Pittsburgh Steelers, Jan 17, 2016

Longest Field Goals Attempt 52 vs. New England Patriots, Jan 24, 2016 51 vs. Pittsburgh Steelers, Jan 17, 2016 2 vs. New England Patriots, Jan 24, 2016

**PATs Made** 

**PAT Attempts** 2 vs. New England Patriots, Jan 24, 2016

1 vs. Carolina Panthers, Feb 07, 2016 15 vs. Pittsburgh Steelers, Jan 17, 2016 **Points** 10 vs. Carolina Panthers, Feb 07, 2016

65.3 vs. Carolina Panthers, Feb 07, 2016 **Kickoff Average** 65.0 vs. Pittsburgh Steelers, Jan 17, 2016

Field Goal Percentage 100.0 vs. Pittsburgh Steelers, Jan 17, 2016 Touchbacks 6 vs. Pittsburgh Steelers, Jan 17, 2016 4 vs. Carolina Panthers, Feb 07, 2016

...1 more at 4.

2023 GAME-BY-GAME REGULAR-SEASON STATISTICS (JAGUARS)

				FIELD GOA	LS			EXT	RA POINTS				
DATE	OPPONENT		FGM	FGA	PCT	LG	XP	XPA	PCT	BLK	PTS	W/L	SCORE
09/10	at Colts	Р	1	1	100.0	45	4	4	100.0	0	7	W	31-21
09/17	Chiefs	Р	3	3	100.0	49	0	0	0.0	0	9	L	9-17
09/24	Texans	Р	1	3	33.3	33	2	2	100.0	0	5	L	17-37
10/01	Falcons	Р	3	3	100.0	56	2	2	100.0	0	11	W	23-7
10/08	at Bills	Р	1	1	100.0	44	2	2	100.0	0	5	W	25-20
10/15	Colts	Р	3	3	100.0	51	4	4	100.0	0	13	W	37-20
10/19	at Saints	Р	1	1	100.0	43	4	4	100.0	0	7	W	31-24
10/29	at Steelers	Р	4	4	100.0	51	0	0	0.0	0	12	W	20-10
11/12	49ers	Р	1	1	100.0	37	0	0	0.0	0	3	L	3-34
11/19	Titans	Р	2	2	100.0	30	4	4	100.0	0	10	W	34-14
11/26	at Texans	Р	3	4	75.0	53	1	1	100.0	0	10	W	24-21
12/04	Bengals	Р	1	2	50.0	40	4	4	100.0	0	7	L	31-34+
12/10	at Browns	Р	0	0	0.0	0	3	3	100.0	0	3	L	27-31
2023 TC	OTALS	13	24	28	85.7	56	30	30	100.0	0	102	8-5	

<sup>+ -</sup> Overtime

## 2022 GAME-BY-GAME REGULAR-SEASON STATISTICS (BRONCOS)

				FIELD GOA	LS			EXT	RA POINTS				
DATE	OPPONENT		FGM	FGA	PCT	LG	XP	XPA	PCT	BLK	PTS	W/L	SCORE
09/12	at Seahawks	Р	3	4	75.0	40	1	1	100.0	0	10	L	16-17
09/18	Texans	Р	3	3	100.0	50	1	1	100.0	0	10	W	16-9
09/25	49ers	Р	1	2	50.0	55	0	0	0.0	0	3	W	11-10
10/02	at Raiders	Р	1	1	100.0	28	2	3	66.7	0	5	L	23-32
10/06	Colts	Р	3	4	75.0	45	0	0	0.0	0	9	L	9-12+
10/17	at Chargers	Р	3	3	100.0	51	1	1	100.0	0	10	L	16-19+
10/23	Jets	Р	1	2	50.0	44	0	1	0.0	0	3	L	9-16
10/30	at Jaguars	Р	0	0	0.0	0	3	3	100.0	0	3	W	21-17
11/13	at Titans	Р	1	1	100.0	39	1	1	100.0	0	4	L	10-17
11/20	Raiders	Р	3	4	75.0	52	1	1	100.0	0	10	L	16-22+
11/27	at Panthers	Р	1	2	50.0	27	1	1	100.0	0	4	L	10-23
12/04	at Ravens	Р	3	4	75.0	52	0	0	0.0	0	9	L	9-10
12/11	Chiefs	Р	0	0	0.0	0	4	4	100.0	0	4	L	28-34
12/18	Cardinals	Р	1	2	50.0	52	3	3	100.0	0	6	W	24-15
12/25	at Rams	Р	2	2	100.0	54	0	0	0.0	0	6	L	14-51
01/01	at Chiefs	Р	1	1	100.0	49	3	3	100.0	0	6	L	24-27
01/08	Chargers	Р	1	1	100.0	33	4	4	100.0	0	7	W	31-28
2022 TO	TALS	17	28	36	77.8	55	25	27	92.6	0	109	5-12	







# CHAD MUMA 48

**POSITION: LINEBACKER** HT: 6-3 WT: 239 DOB: 8-18-1999 **COLLEGE: WYOMING** HOMETOWN: LONE TREE, COLO.

ACQ: D3-'22 EXP: 2nd YEAR





## **KEY TRANSACTIONS**

• Originally drafted by Jacksonville in the third round (70th overall) in the 2022 draft

#### 2023 (Jaguars)

- 12/10 at CLE: Saw action at linebacker and on special teams
- 12/4 vs. CIN: Saw action at linebacker and on special teams
- 11/26 at HOU: Saw action at linebacker and on special teams 11/19 vs. TEN: Saw action at linebacker and on special teams
- 11/12 vs. S.F.: Recorded two tackles on special teams
- 10/29 at PIT: Saw action on special teams
- 10/19 at N.O.: Saw action at linebacker and on special teams
- 10/15 vs. IND: Saw action on special teams
- 10/8 at BUF: Started at linebacker and recorded three solo tackles... Posted one tackle on special teams
- 10/1 vs. ATL: Started at linebacker and posted seven tackles (three solo) and two passes defensed... Also saw action on special teams
- 9/24 vs. HOU: Recorded two total tackles and saw action on special teams 9/17 vs. K.C.: Saw action at linebacker and on special teams
- 9/10 at IND: Saw action on defense and special teams

#### 2022 (Jaguars)

- Saw action in 16 regular season games with two and both postseason games... In the regular season he posted 37 tackles (22 solo), three tackles for loss, three quarterback hits, 1.5 sacks and one pass defensed... On special teams he posted nine tackles (five solo).... In the postseason he posted three solo tackles
- 1/7 vs. TEN: Saw action at linebacker and on special teams and posted seven tackles (five solo), including one tackle for loss 12/4 at DET: Started at linebacker and posted 11 tackles (seven solo) and 1.5 sack
- 11/27 vs. BAL: Made his first career start at linebacker and played all 72 defensive snaps and 9 special teams snaps... Muma recorded a career high in tackles (9) and solo tackles (4)

## COLLEGE

- Named 2021 Second Team All American by both the Walter Camp Football Foundation and Pro Football Focus (PFF)
- 2021 Third Team All-America selection by Associated Press
- One of only six national finalists for this year's Butkus Award, honoring the nation's best linebacker, and he was one of 18 national semifinalists for the Chuck Bednarik Award, recognizing the nation's outstanding defensive player
  Ranked No. 3 in the nation in solo tackles (6.5 per game) and ranked No. 4 in the nation in total tackles (10.9 per game) for the 2021 season
  Tied for No. 2 in the nation in interceptions returned for touchdowns, with two "Pick Sixes" on the year

- Credited with 142 tackles for the 2021 season, which ranks as the fourth best single season total in school history
- Tallied 267 career total tackles
- Elected a team captain as both a junior and senior at Wyoming

- Nearing completion of his bachelor's degree in mechanical engineering
- Named to the National Football Foundation Hampshire Honor Society in 2022
- Earned Academic All-Mountain West Conference honors four consecutive years
   The son of former Wyoming Cowboy Ty Muma, who lettered for the Cowboys in 1990 and '91

## REGULAR SEASON COMPARISON: DEFENSIVE - BALTIMORE RAVENS

			1	ACKLES									MISC	
DATE OPP	W/L	GP/GS	TOT	SOL0	ASST	SACK	YDS.	INT	TFL	PD	QBH	TD	FF	FR
11/27/2 JAX vs. BLT	W	S	9	4	5	0.0	0.0	0	0	0	0	0	0	0
2														
TOTALS	1/0	1/1	9	4	5	0.0	0.0	0	0	0	0	0	0	0

				(	CHAD	MUI	MA'S	NFL RI	EGUL	AR SE	ASON I	]	NSIVE	STA	TIST	CS											
							TΑ	CKLES	3			П	NTERC	EPT	IONS	3		0. F	UME	3			ST			ΜI	SC
DATE	TEAM	GP	GS	ΤK	S	Α	TFL	YDS	SK	YDS	QBH	NO	YDS	LG	TD	PD	FF	FR	TD	YDS	TK	S	Α	FF	FR	S	Α
2022	Jaguars	16	2	37	22	15	3	4	1.5	2.0	3	0	0	0	0	1	0	0	0	0	9	5	4	0	0	0	0
2023	Jaguars	13	2	12	5	7	0	0	0.0	0.0	0	0	0	0	0	2	0	0	0	0	3	3	0	0	0	0	0
NFL TO	TALS	29	4	49	27	22	3	4	1.5	2.0	3	0	0	0	0	3	0	0	0	0	12	8	4	0	0	0	0



					Cł	AD	MUM	A'S N	FL PO	STSE/	SON D	EFEN	SIVE	STAT	STI	S											
							T	ACKLE	S			I	NTERO	EPTI	ONS	;		0. F	UMB	}			ST			MIS	C
DATE	TEAM	GP	GS	ΤK	S	Α	TFL	YDS	SK	YDS	QBH	ИО	YDS	LG	TD	PD	FF	FR	TD	YDS	TK	S	Α	FF	FR	S	Α
2022	Jaguars	2	0	3	3	0	0	0	0.0	0.0	0	0	0	0	0	0	0	0	0	0	0	0	0	0	0	0	0
NFL TO	TALS	2	0	3	3	0	0	0	0.0	0.0	0	0	0	0	0	0	0	0	0	0	0	0	0	0	0	0	0

# SINGLE-GAME HIGHS: DEFENSIVE

Total Tackles 11 at Detroit Lions, Dec 04, 2022 9 vs. Baltimore Ravens, Nov 27, 2022 Solo Tackles 7 at Detroit Lions, Dec 04, 2022

7 at Detroit Lions, Dec 04, 2022 5 vs. Tennessee Titans, Jan 07, 2023

Sacks 1.5 at Detroit Lions, Dec 04, 2022

Passes Defensed 2 vs. Atlanta Falcons, Oct 01, 2023

Tackles For Loss
Special Teams Tackles

1 vs. Las Vegas Raiders, Nov 06, 2022
2 at Detroit Lions, Dec 04, 2022
3 vs. Indianapolis Colts, Sep 18, 2022

3 vs. Indianapolis Colts, Sep 18, 2022 2 vs. San Francisco 49ers, Nov 12, 2023

...1 more at 2.

## SINGLE-GAME HIGHS - POSTSEASON: DEFENSIVE

Total Tackles 3 vs. Los Angeles Chargers, Jan 14, 2023 Solo Tackles 3 vs. Los Angeles Chargers, Jan 14, 2023

## 2023 GAME-BY-GAME REGULAR-SEASON STATISTICS (JAGUARS)

						I	ACKL	ES			١N	ITERC	EPTI	ONS			0. F	UMB				ST			MIS	С		
DATE	OPPONENT	P/S	TK	S	Α	SK	YDS	TFL	YDS	QBH	NO	YDS	LG	TD	PD	FF	FR	TD	YDS	TK	S	Α	FF	FR	S	Α	W/L	SCORE
09/10	at Colts	Р	(	0	0	0.0	0.0	0	0	0	0	0	0	0	0	0	0	0	0	0	0	0	0	0	0	0	W	31-21
09/17	Chiefs	Р	(	0	0	0.0	0.0	0	0	0	0	0	0	0	0	0	0	0	0	0	0	0	0	0	0	0	L	9-17
09/24	Texans	Р	2	2 0	2	0.0	0.0	0	0	0	0	0	0	0	0	0	0	0	0	0	0	0	0	0	0	0	L	17-37
10/01	Falcons	S	7	3	4	0.0	0.0	0	0	0	0	0	0	0	2	0	0	0	0	0	0	0	0	0	0	0	W	23-7
10/08	at Bills	S	3	2	1	0.0	0.0	0	0	0	0	0	0	0	0	0	0	0	0	1	1	0	0	0	0	0	W	25-20
10/15	Colts	Р	(	0	0	0.0	0.0	0	0	0	0	0	0	0	0	0	0	0	0	0	0	0	0	0	0	0	W	37-20
10/19	at Saints	Р	(	0	0	0.0	0.0	0	0	0	0	0	0	0	0	0	0	0	0	0	0	0	0	0	0	0	W	31-24
10/29	at Steelers	Р	(	0	0	0.0	0.0	0	0	0	0	0	0	0	0	0	0	0	0	0	0	0	0	0	0	0	W	20-10
11/12	49ers	Р	(	0	0	0.0	0.0	0	0	0	0	0	0	0	0	0	0	0	0	2	2	0	0	0	0	0	L	3-34
11/19	Titans	Р	(	0	0	0.0	0.0	0	0	0	0	0	0	0	0	0	0	0	0	0	0	0	0	0	0	0	W	34-14
11/26	at Texans	Р	(	0	0	0.0	0.0	0	0	0	0	0	0	0	0	0	0	0	0	0	0	0	0	0	0	0	W	24-21
12/04	Bengals	Р	(	0	0	0.0	0.0	0	0	0	0	0	0	0	0	0	0	0	0	0	0	0	0	0	0	0	L	31-34+
12/10	at Browns	Р	(	0	0	0.0	0.0	0	0	0	0	0	0	0	0	0	0	0	0	0	0	0	0	0	0	0	L	27-31
2023 TO	TALS	13-2	12	5	7	0.0	0.0	0	0	0	0	0	0	0	2	0	0	0	0	3	3	0	0	0	0	0	8-5	

<sup>+ -</sup> Overtime

# 2022 GAME-BY-GAME REGULAR-SEASON STATISTICS (JAGUARS)

						TA	CKLES	S			IN'	TERCI	EPΤ	ONS			0. Fl	JMB				ST			MIS	C		
DATE	OPPONENT	P/S	TK	S	Α	SK	YDS	TFL	YDS	QBH	NO	YDS	LG	TD	PD	FF	FR	TD	YDS	TK	S	Α	FF	FR	S	Α	W/L	SCORE
09/11	at Commanders	Р	0	0	0	0.0	0.0	0	0	0	0	0	0	0	0	0	0	0	0	1	0	1	0	0	0	0	L	22-28
09/18	Colts	Р	0	0	0	0.0	0.0	0	0	0	0	0	0	0	0	0	0	0	0	3	1	2	0	0	0	0	W	24-0
09/25	at Chargers	Р	0	0	0	0.0	0.0	0	0	0	0	0	0	0	0	0	0	0	0	0	0	0	0	0	0	0	W	38-10
10/02	at Eagles	Ρ	0	0	0	0.0	0.0	0	0	0	0	0	0	0	0	0	0	0	0	0	0	0	0	0	0	0	L	21-29
10/09	Texans	Р	1	0	1	0.0	0.0	0	0	0	0	0	0	0	0	0	0	0	0	0	0	0	0	0	0	0	L	6-13
10/16	at Colts	Р	0	0	0	0.0	0.0	0	0	0	0	0	0	0	0	0	0	0	0	0	0	0	0	0	0	0	L	27-34
10/23	Giants	Ρ	0	0	0	0.0	0.0	0	0	0	0	0	0	0	0	0	0	0	0	0	0	0	0	0	0	0	L	17-23
10/30	Broncos	Р	0	0	0	0.0	0.0	0	0	0	0	0	0	0	0	0	0	0	0	2	1	1	0	0	0	0	L	17-21
11/06	Raiders	Р	0	0	0	0.0	0.0	0	0	0	0	0	0	0	1	0	0	0	0	1	1	0	0	0	0	0	W	27-20
11/13	at Chiefs	Р	5	3	2	0.0	0.0	0	0	0	0	0	0	0	0	0	0	0	0	0	0	0	0	0	0	0	L	17-27
11/27	Ravens	S	9	4	5	0.0	0.0	0	0	0	0	0	0	0	0	0	0	0	0	0	0	0	0	0	0	0	W	28-27
12/04	at Lions	S	11	7	4	1.5	2.0	2	2	2	0	0	0	0	0	0	0	0	0	0	0	0	0	0	0	0	L	14-40
12/11	at Titans											IN.	ACT	IVE													W	36-22
12/18	Cowboys	Р	0	0	0	0.0	0.0	0	0	0	0	0	0	0	0	0	0	0	0	1	1	0	0	0	0	0	W	40-34+
12/22	at Jets	Р	0	0	0	0.0	0.0	0	0	0	0	0	0	0	0	0	0	0	0	0	0	0	0	0	0	0	W	19-3
01/01	at Texans	Р	4	3	1	0.0	0.0	0	0	1	0	0	0	0	0	0	0	0	0	1	1	0	0	0	0	0	W	31-3
01/07	Titans	Р	7	5	2	0.0	0.0	1	2	0	0	0	0	0	0	0	0	0	0	0	0	0	0	0	0	0	W	20-16
2022 TO	TALS	16-2	37	22	15	1.5	2.0	3	4	3	0	0	0	0	1	0	0	0	0	9	5	4	0	0	0	0	9-8	

<sup>+ -</sup> Overtime

						T	ACKL	ES			IN	ITERC	EPT	ONS			0. F	UMB	}		S	T			MIS	C		
DATE	OPPONENT	P/S	TK	S	Α	SK	YDS	TFL	YDS	QBH	NO	YDS	LG	TD	PD	FF	FR	TD	YDS	TK	S	A F	F F	R	S	Α	W/L	SCORE
01/14	Chargers	Р	3	3	0	0.0	0.0	0	0	0	0	0	0	0	0	0	0	0	0	0	0	0	0	0	0	0	W	31-30
01/21	at Chiefs	Р	0	0	0	0.0	0.0	0	0	0	0	0	0	0	0	0	0	0	0	0	0	0	0	0	0	0	L	20-27
2022 TO	TALS	2-0	3	3	0	0.0	0.0	0	0	0	0	0	0	0	0	0	0	0	0	0	0	0	0	0	0	0	1-1	





# FOYESADE OLUOKUN 23

**POSITION: LINEBACKER** HT: 6-2 WT: 230 DOB: 8-2-1995 **COLLEGE: YALE** HOMETOWN: ST. LOUIS, MO. ACQ: UFA (ATL)-'22 EXP: 6th YEAR



@foyelicious



@foyelicious



#### **KEY TRANSACTIONS**

- Originally drafted by Atlanta in the sixth round (200th overall) of the 2018 draft
- Signed by Jacksonville as an unrestricted free agent on 3/16/22

#### PRO

#### 2023 (Jaguars)

- 12/10 at CLE: Started at linebacker and played all 76 defensive snaps... Posted seven total tackles (five solo) and one tackle for loss... Saw action on special teams
- 12/4 vs. CIN: Started at linebacker and played 72 of 73 defensive snaps... Recorded 13 tackles (eight solo) and one quarterback hit... Saw
- action on special teams

  11/26 at HOU: Started at linebacker and posted 12 total tackles (nine solo) and saw action on special teams... Surpassed 300 total tackles
- as a Jaguar
  11/19 vs. TEN: Started at linebacker and recorded six total tackles (two solo), one fumble recovery and a 0.5 sack... Saw action on special
- 11/12 vs. S.F.: Started at linebacker and played all 62 defensive snaps and six snaps on special teams... Recorded nine total tackles (six solo) including three tackles for losses... Posted 2.0 sacks for a nine-yard loss, marking a single-game career-high sacks 10/29 at PIT: Started at linebacker and played all 67 defensive snaps and five snaps on special teams... Posted 11 total tackles (nine solo),
- one quarterback hit and one forced fumble... Marked his sixth game recording double-digit tackles this season... Ranks third in the league for most tackles at 92
- 10/19 at N.O.: Started at linebacker and played all 90 defensive snaps and six snaps on special teams... Posted 14 total tackles (nine solo), two passes defensed and a 24-yard interception resulting in a touchdown for the first time in his career 10/15 vs. IND: Started at linebacker and played all 78 defensive snaps... Recorded 15 total tackles (10 solo), two passes defensed and one tackle for loss... Tied the most tackles in a single game against the Colts in team history 10/8 at BUF: Started at linebacker and played all 60 defensive snaps... Posted seven total tackles (five solo) and one quarterback hit...
- Saw action on special teams 10/1 vs. ATL: Started at linebacker and played all 58 defensive snaps...Recorded nine total tackles (eight solo) including three tackles for loss...Posted one fumble recovery and saw action on special teams
- 9/24 vs. HOU: Started at linebacker and played all 56 defensive snaps... Posted 14 total tackles (eight solo) marking his sixth consecutive game with double digit tackles
- /17 vs. K.C.: Started at linebacker and played all 67 defensive snaps... Recorded 10 combined tackles (six solo) and a fumble recovery... Posted double digit tackles for the fifth consecutive game dating back to last season 9/10 at IND: Started at linebacker and posted 12 total tackles (eight solo), one quarterback hit and one pass defensed... Played all
- defensive snaps and four plays on special teams

# 2022 (Jaguars)

- Voted a captain for the 2022 season
- Started all 17 games and both postseason games... In the regular season he led the NFL with 184 tackles (128 solo), 12 tackles for loss five passes defensed, 2.0 sacks, two forced fumbles, and two fumble recoveries... In the postseason he posted 27 tackles (12 solo) and two quarterback hits... Oluokun's 184 single-season total tackles and 128 solo tackles are the most in franchise history
- 1/7 vs. TEN: Started at linebacker and recorded a team-leading 13 tackles (eight solo), 1.0 sack, and one pass defensed 12/22 at NYJ: Started at linebacker and recorded six tackles (three solo), one QB hit, two passes defensed, and two forced fumbles 12/18 vs. DAL: Started at linebacker and recorded 14 tackles (9 solo), including one tackle for loss... Oluokun surpassed 600 career
- tackles in the game

  11/27 vs. BAL: Recorded a career-high 18 tackles (13 solo)... Oluokun's 18 tackles tied for the third-most single-game tackles in the 2022
- season and were the most by any Jaguars player since LB Paul Posluszny recorded 18 in 2015

#### 2021 (Falcons)

- Started all 17 games totaling 192 total tackles (102 solo), four tackles for loss, seven quarterback hits, one forced fumble, 2.0 sacks, three interceptions and six passes defensed
- In 2021, led the NFL in tackles (192) and also set new single-season career-highs in passes defensed (six), interceptions (three)
- 9/26 at NYG: Matched his career-high with 14 total tackles (nine solo), one tackle for loss and one quarter back hit in Week 3 vs. the New York Giants

## 2020 (Falcons)

- Set single-season career-highs in sacks (3.0), forced fumbles (four) and quarterback hits (nine) in 15 games with 15 starts in 2020
   11/8 vs. DEN: Recorded 10 tackles and 1.0 sack

#### 2019 (Falcons)

Recorded 56 tackles (32 solo), two tackles for loss and six special teams tackles in 16 games in 2019

#### 2018 (Falcons)

• During rookie campaign, played in 16 games with seven starts, tallying 89 tackles (50 solo), two tackles for loss, two QB hits, one pass defensed and one special teams tackle

### COLLEGE



- Played in 42 total games for the Bulldogs and tallied 271 total tackles, 13.5 tackles for loss, and four interceptions Made 75 total stops in 2016, earning Ivy League Honor Roll in games against Cornell and Princeton Played in just three games before suffering an injury in 2015. Blocked two FG attempts with eight tackles and two pass breakups Earned second-team All-Ivy League honors after playing in all 10 games and tallying a team-high 79 total tackles (36 solo) with two interceptions, one blocked kick, two pass breakups, and 1.5 tackles for a loss in 2014 Named a second-team All-Ivy League performer after starting all 10 games during his freshman season... Received Yale's Charles Loftus Award for the most valuable freshman, posting 59 tackles, one tackle for loss, and four pass breakups

- Attended the 2023 DUUUVAL Draft Party at Daily's Place as a player panelist
   Named all-league, all-district, and first-team all-state during his senior year at Johns Burroughs High School
   Earned eight varsity letters between football and basketball and was a team captain, all-league, and all-district in basketball
- Played high school football with Dallas Cowboys running back Ezekiel Elliott
- In 2019, he served as a celebrity chef at a March of Dimes fundraiser at the College Football Hall of Fame
   <a href="https://www.foyeoluokun.com/">https://www.foyeoluokun.com/</a> (Has his own clothing line and website)

				OYES	ADE	OLUOI	(UN'S	NFL	REGU	LAR S	EASON	DEF	ENSIV	E ST	ATIS	TICS											
							TAC	<b>(LES</b>				I	NTERO	EPTI	ONS	3		0. F	UMB				ST		1	MIS	С
DATE	TEAM	GP	GS	TK	S	Α	TFL	YDS	SK	YDS	QBH	NO	YDS	LG	TD	PD	FF	FR	TD	YDS	TK	S	Α	FF	FR	S	Α
2018	Falcons	16	7	89	55	34	2	4	0.0	0.0	2	0	0	0	0	1	1	0	0	0	2	1	1	0	0	0	0
2019	Falcons	16	3	56	32	24	2	3	0.0	0.0	0	0	0	0	0	0	1	0	0	0	6	4	2	0	0	0	0
2020	Falcons	15	15	117	78	39	4	18	3.0	19.0	9	2	65	51	0	4	4	1	0	0	0	0	0	0	0	0	0
2021	Falcons	17	17	192	102	90	4	19	2.0	14.0	7	3	80	56	0	6	1	0	0	0	0	0	0	0	0	0	0
2022	Jaguars	17	17	184	128	56	12	26	2.0	12.0	9	0	0	0	0	5	2	2	0	0	0	0	0	0	0	0	0
2023	Jaguars	13	13	138	90	48	8	21	2.5	13.0	7	1	24	24t	1	5	1	3	0	0	0	0	0	0	0	0	0
NFL TO	TALS	94	72	776	485	291	32	91	9.5	58.0	34	6	169	56	1	21	10	6	0	0	8	5	3	0	0	0	0

				FO	YES	ADE I	DLUO	KUN'S	NFL	POSTS	EASON	DEF	ENSIV	E ST	ATIS	TICS											
							TA	CKLES					NTERC						UME				ST			MI	
DATE	TEAM	GP	GS	TK	S	Α	TFL	YDS	SK	YDS	QBH	NO	YDS	LG	TD	PD	FF	FR	TD	YDS	ΤK	S	Α	FF	FR	S	Α
2022	Jaguars	2	2	27	12	15	0	0	0.0	0.0	2	0	0	0	0	0	0	0	0	0	0	0	0	0	0	0	0
NFL TO	TALS	2	2	27	12	15	0	0	0.0	0.0	2	0	0	0	0	0	0	0	0	0	0	0	0	0	0	0	0

#### SINGLE-GAME HIGHS: DEFENSIVE

Total Tackles	18 vs. Baltimore Ravens, Nov 27, 2022 16 at Philadelphia Eagles, Oct 02, 2022 1 more at 16.	Fumble Recoveries	1 vs. Tennessee Titans, Nov 19, 2023 1 vs. Atlanta Falcons, Oct 01, 2023 4 more at 1.
Solo Tackles	13 vs. Baltimore Ravens, Nov 27, 2022 12 at Philadelphia Eagles, Oct 02, 2022 1 more at 12.	Tackles For Loss	3 vs. San Francisco 49ers, Nov 12, 2023 3 vs. Atlanta Falcons, Oct 01, 2023 2 more at 3.
Sacks	2.0 vs. San Francisco 49ers, Nov 12, 2023 1.0 vs. Tennessee Titans, Jan 07, 2023 6 more at 1.0.	Interceptions	1 at New Orleans Saints, Oct 19, 2023 1 at Buffalo Bills, Jan 02, 2022 4 more at 1.
Passes Defensed	2 at New Orleans Saints, Oct 19, 2023 2 vs. Indianapolis Colts, Oct 15, 2023 2 more at 2.	Interception Return Yards Special Teams Tackles	56 at Miami Dolphins, Oct 24, 2021 51 at Kansas City Chiefs, Dec 27, 2020 2 vs. Los Angeles Rams, Oct 20, 2019
Forced Fumbles	3 at Dallas Cowboys, Sep 20, 2020 2 at New York Jets, Dec 22, 2022	Special reality faction	1 vs. Carolina Panthers, Dec 08, 20195 more at 1.

#### SINGLE-GAME HIGHS - POSTSEASON: DEFENSIVE

14 at Kansas City Chiefs, Jan 21, 2023 **Solo Tackles** 8 vs. Los Angeles Chargers, Jan 14, 2023 13 vs. Los Angeles Chargers, Jan 14, 2023 4 at Kansas City Chiefs, Jan 21, 2023

#### 2023 GAME-BY-GAME REGULAR-SEASON STATISTICS (JAGUARS)

						CACKL	S				NTERC	EPTI	ONS	1		0. F	UME	3			ĬΤ			MIS	C		
DATE	OPPONENT	P/S	TK	S	A S	K YDS	TFL	YDS	QBH	NO	YDS	LG	TD	PD	FF	FR	TD	YDS	TK	S	A I	FF I	R	S	Α	W/L	SCORE
09/10	at Colts	S	13	8	5 0	.0 0.	0 (	0	1	0	0	0	0	1	0	0	0	0	0	0	0	0	0	0	0	W	31-21
09/17	Chiefs	S	10	6	4 0	.0 0.	0 (	0	0	0	0	0	0	0	0	1	0	0	0	0	0	0	0	0	0	L	9-17
09/24	Texans	S	14	8	6 0	.0 0.	0 (	0	0	0	0	0	0	0	0	0	0	0	0	0	0	0	0	0	0	L	17-37
10/01	Falcons	S	9	8	1 0	.0 0.	3	9	0	0	0	0	0	0	0	1	0	0	0	0	0	0	0	0	0	W	23-7
10/08	at Bills	S	6	4	2 0	.0 0.	0 (	0	1	0	0	0	0	0	0	0	0	0	0	0	0	0	0	0	0	W	25-20
10/15	Colts	S	15	10	5 0	.0 0.	) 1	1	0	0	0	0	0	2	0	0	0	0	0	0	0	0	0	0	0	W	37-20
10/19	at Saints	S	14	9	5 0	.0 0.	0 (	0	0	1	24	24	1	2	0	0	0	0	0	0	0	0	0	0	0	W	31-24
10/29	at Steelers	S	11	9	2 0	.0 0.	0 (	0	1	0	0	0	0	0	1	0	0	0	0	0	0	0	0	0	0	W	20-10
11/12	49ers	S	9	6	3 2	.0 9.0	3	11	2	0	0	0	0	0	0	0	0	0	0	0	0	0	0	0	0	L	3-34
11/19	Titans	S	6	1	5 0	.5 4.0	0 (	0	1	0	0	0	0	0	0	1	0	0	0	0	0	0	0	0	0	W	34-14
11/26	at Texans	S	11	8	3 0	.0 0.	0 (	0	0	0	0	0	0	0	0	0	0	0	0	0	0	0	0	0	0	W	24-21
12/04	Bengals	S	13	8	5 0	.0 0.	0 (	0	1	0	0	0	0	0	0	0	0	0	0	0	0	0	0	0	0	L	31-34+
12/10	at Browns	S	7	5	2 0	.0 0.	) 1	0	0	0	0	0	0	0	0	0	0	0	0	0	0	0	0	0	0	L	27-31
2023 TO	TALS	13-13	138	90	48 2	5 13.0	8 (	21	7	1	24	24T	1	5	1	3	0	0	0	0	0	0	0	0	0	8-5	





# 2022 GAME-BY-GAME REGULAR-SEASON STATISTICS (JAGUARS)

						TAC	KLES				ΙN	TERC	EPT	IONS	5		0. F	UMB	3		S			MI:	SC		
DATE	OPPONENT	P/S	TK	S	Α	SK	YDS	TFL	YDS	QBH	NO	YDS	LG	TD	PD	FF	FR	TD	YDS	TK	S A	FF	FR	S	Α	W/L	SCORE
09/11	at Commanders	S	10	6	4	0.0	0.0	0	0	0	0	0	0	0	0	0	1	0	0	0	0 0	0	0	0	0	L	22-28
09/18	Colts	S	4	3	1	0.0	0.0	0	0	2	0	0	0	0	1	0	0	0	0	0	0 0	0	0	0	0	W	24-0
09/25	at Chargers	S	8	7	1	0.0	0.0	0	0	1	0	0	0	0	0	0	1	0	0	0	0 0	0	0	0	0	W	38-10
10/02	at Eagles	S	16	12	4	0.0	0.0	3	4	0	0	0	0	0	0	0	0	0	0	0	0 0	0	0	0	0	L	21-29
10/09	Texans	S	8	6	2	1.0	8.0	2	8	2	0	0	0	0	0	0	0	0	0	0	0 0	0	0	0	0	L	6-13
10/16	at Colts	S	12	6	6	0.0	0.0	0	0	1	0	0	0	0	0	0	0	0	0	0	0 0	0	0	0	0	L	27-34
10/23	Giants	S	12	6	6	0.0	0.0	1	1	0	0	0	0	0	0	0	0	0	0	0	0 0	0	0	0	0	L	17-23
10/30	Broncos	S	9	8	1	0.0	0.0	0	0	0	0	0	0	0	0	0	0	0	0	0	0 0	0	0	0	0	L	17-21
11/06	Raiders	S	9	7	2	0.0	0.0	1	0	0	0	0	0	0	0	0	0	0	0	0	0 0	0	0	0	0	W	27-20
11/13	at Chiefs	S	7	7	0	0.0	0.0	0	0	0	0	0	0	0	0	0	0	0	0	0	0 0	0	0	0	0	L	17-27
11/27	Ravens	S	18	13	5	0.0	0.0	3	2	0	0	0	0	0	0	0	0	0	0	0	0 0	0	0	0	0	W	28-27
12/04	at Lions	S	15	11	4	0.0	0.0	0	0	1	0	0	0	0	0	0	0	0	0	0	0 0	0	0	0	0	L	14-40
12/11	at Titans	S	14	10	4	0.0	0.0	0	0	0	0	0	0	0	0	0	0	0	0	0	0 0	0	0	0	0	W	36-22
12/18	Cowboys	S	14	10	4	0.0	0.0	1	7	0	0	0	0	0	0	0	0	0	0	0	0 0	0	0	0	0	W	40-34+
12/22	at Jets	S	6	3	3	0.0	0.0	0	0	1	0	0	0	0	2	2	0	0	0	0	0 0	0	0	0	0	W	19-3
01/01	at Texans	S	9	5	4	0.0	0.0	0	0	0	0	0	0	0	1	0	0	0	0	0	0 0	0	0	0	0	W	31-3
01/07	Titans	S	13	8	5	1.0	4.0	1	4	1	0	0	0	0	1	0	0	0	0	0	0 0	0	0	0	0	W	20-16
2022 TO	TALS	17-17	184	128	56	2.0	12.0	12	26	9	0	0	0	0	5	2	2	0	0	0	0 0	0	0	0	0	9-8	

<sup>+ -</sup> Overtime

						TA	CKLE	S			IN	ITERC	EPT	IONS	;		0. F	UME	3		S	Т			MIS	C		
DATE	OPPONENT	P/S	TK	S	Α	SK	YDS	TFL	YDS	QBH	NO	YDS	LG	TD	PD	FF	FR	TD	YDS	TK	S	A F	FF F	R	S	Α	W/L	SCORE
01/14	Chargers	S	13	8	5	0.0	0.0	0	0	1	0	0	0	0	0	0	0	0	0	0	0	0	0	0	0	0	W	31-30
01/21	at Chiefs	S	14	4	10	0.0	0.0	0	0	1	0	0	0	0	0	0	0	0	0	0	0	0	0	0	0	0	L	20-27
2022 T	OTALS	2-2	27	12	15	0.0	0.0	0	0	2	0	0	0	0	0	0	0	0	0	0	0 (	0	0	0	0	0	1-1	




# SHAQUILLE QUARTERMAN 50

**POSITION: LINEBACKER** HT: 6-0 WT: 240 DOB: 10-28-1997

HOMETOWN: ORANGE PARK, FLA.

COLLEGE: MIAMI (FLA.)

ACQ: D4-'20 EXP: 4th YEAR



shaq\_da\_gr8



• Originally drafted by Jacksonville in the fourth round (140th overall) of the 2020 draft

#### 2023 (Jaguars)

- 12/10 at CLE: Saw action on special teams
- 12/4 vs. CIN: Assisted on one tackle on special teams
- 11/26 at HOU: Saw action at linebacker and on special teams 11/19 vs. TEN: Saw action at linebacker and on special teams
- 11/12 vs. S.F.: Saw action on special teams 10/29 at PIT: Saw action on special teams
- 10/19 at N.O.: Saw action on special teams
- 10/15 vs. IND: Saw action on special teams
- 10/8 at BUF: Saw action on special teams
- 10/1 vs. ATL: Saw action at linebacker and on special teams
- 9/24 vs. HOU: Saw action on special teams 9/17 vs. K.C.: Saw action on special teams
- 9/10 at IND: Saw action on special teams

#### 2022 (Jaguars)

- Saw action in all 17 regular season games and both postseason games... In the regular season he posted four tackles (three solo), one forced fumble, and 12 tackles (five solo) on special teams
   1/1 at HOU: Saw action at linebacker and on special teams and recorded three tackles (two solo)
- 12/11 at TEN: Saw action on defense and special teams and posted one solo tackle, one forced fumble, and two special teams tackles

#### 2021 (Jaguars)

- Appeared in all 17 games and posted 25 tackles from scrimmage and five special teams tackles
- 1/2 at N.E.: Saw action on defense and posted six total tackles (four solo)
- 12/26 at NYJ: Saw action on defense and special teams... Finished the game with four total tackles (two solo)
   11/28 vs. ATL: Saw action on defense and special teams... Recorded five total tackles (three solo)
- 9/12 at HOU: Saw action on defense and special teams... Recorded two assisted tackles and one assisted special teams tackle

### 2020 (Jaguars)

- Saw action in 12 games during his rookie campaign, playing primarily on special teams and posting five special teams tackles... Placed on injured reserve on Nov. 7 with a knee injury... Activated from injured reserve on Dec. 5
  9/13 vs. IND: Saw 13 snaps on special teams in NFL debut
  10/4 at CIN: Saw action on special teams and tallied one special teams tackle

- Only player in Miami (Fla.) history to start 52 games without missing a single start
   Finished his career with 356 tackles, which ranks ninth place in Miami (Fla.) history... Totaled 46.5 tackles for loss, 13.0 sacks, 13 passes defensed, five fumble recoveries, five fumble recoveries and one INT
- Named to the All-ACC team all four seasons, including earning First-Team honors as a junior and a senior

- Attended Oakleaf (Orange Park, Fla.) High School, which is fewer than 25 miles from EverBank Stadium
   Considers former Miami Hurricanes (and Panthers/Giants) LB Jon Beason his mentor
- Played Pop Warner football for the Orange Park Pee Wee Cyclones
- Was gathered with family in Jacksonville when he was drafted by the Jaguars
- Has a daughter, Nani
- Big fan of battle rap

			SHA	AQUI	LLE	QUA	RTER	MAN'S	NFL	REGU	LAR SE	ASO	IN DEF	ENSI	VE S	TAT	STIC	S									
							ΤA	CKLES	;				NTERC	EPT	ONS	;		0. F	UMB	}			ST			MIS	SC
DATE	TEAM	GP	GS	TK	S	Α	TFL	YDS	SK	YDS	QBH	NO	YDS	LG	TD	PD	FF	FR	TD	YDS	TK	S	Α	FF	FR	S	Α
2020	Jaguars	12	0	0	0	0	0	0	0.0	0.0	0	0	0	0	0	0	0	0	0	0	6	4	2	0	0	0	0
2021	Jaguars	17	0	25	13	12	1	1	0.0	0.0	0	0	0	0	0	0	0	0	0	0	5	3	2	0	0	0	0
2022	Jaguars	17	0	4	3	1	0	0	0.0	0.0	0	0	0	0	0	0	1	0	0	0	12	5	7	0	0	0	0
2023	Jaguars	13	0	0	0	0	0	0	0.0	0.0	0	0	0	0	0	0	0	0	0	0	2	1	1	0	0	0	0
NFL TO	TALS	59	0	29	16	13	1	1	0.0	0.0	0	0	0	0	0	0	1	0	0	0	25	13	12	0	0	0	0



				SHA	JUIL	LE	QUAR	TERM/	N'S	NFL PO	ISTSE/	ASON	DEFE	ISIVE	ST/	TIST	ICS										
							T	ACKLE	S			I	NTERO	EPT	ONS	;		0. F	UME	3			ST			MIS	C
DATE	TEAM	GP	GS	TK	S	Α	TFL	YDS	SK	YDS	QBH	8	YDS	LG	TD	PD	FF	FR	TD	YDS	TK	S	Α	FF	FR	S	Α
2022	Jaguars	2	0	1	1	0	0	0	0.0	0.0	0	0	0	0	0	0	0	0	0	0	0	0	0	0	0	0	0
NFL TO	TALS	2	0	1	1	0	0	0	0.0	0.0	0	0	0	0	0	0	0	0	0	0	0	0	0	0	0	0	0

# SINGLE-GAME HIGHS: DEFENSIVE

**Total Tackles** 6 at New England Patriots, Jan 02, 2022 5 vs. Atlanta Falcons, Nov 28, 2021

Solo Tackles 4 at New England Patriots, Jan 02, 2022

3 vs. Atlanta Falcons, Nov 28, 2021

Forced Fumbles 1 at Tennessee Titans, Dec 11, 2022

Tackles For Loss Special Teams Tackles 1 vs. Denver Broncos, Sep 19, 2021 2 at Tennessee Titans, Dec 11, 2022 2 vs. Denver Broncos, Oct 30, 2022

...4 more at 2.

## 2023 GAME-BY-GAME REGULAR-SEASON STATISTICS (JAGUARS)

						T	ACKL	ES			IN	ITERC	EPTI	ONS			0. F	UMB	}			ST			MIS	С		
DATE	OPPONENT	P/S	TK	S	Α	SK	YDS	TFL	YDS	QBH	ИО	YDS	LG	TD	PD	FF	FR	TD	YDS	TK	S	Α	FF	FR	S	Α	W/L	SCORE
09/10	at Colts	Р	0	0	0	0.0	0.0	0	0	0	0	0	0	0	0	0	0	0	0	0	0	0	0	0	0	0	W	31-21
09/17	Chiefs	Р	0	0	0	0.0	0.0	0	0	0	0	0	0	0	0	0	0	0	0	1	1	0	0	0	0	0	L	9-17
09/24	Texans	Р	0	0	0	0.0	0.0	0	0	0	0	0	0	0	0	0	0	0	0	0	0	0	0	0	0	0	L	17-37
10/01	Falcons	Р	0	0	0	0.0	0.0	0	0	0	0	0	0	0	0	0	0	0	0	0	0	0	0	0	0	0	W	23-7
10/08	at Bills	Р	0	0	0	0.0	0.0	0	0	0	0	0	0	0	0	0	0	0	0	0	0	0	0	0	0	0	W	25-20
10/15	Colts	Р	0	0	0	0.0	0.0	0	0	0	0	0	0	0	0	0	0	0	0	0	0	0	0	0	0	0	W	37-20
10/19	at Saints	Р	0	0	0	0.0	0.0	0	0	0	0	0	0	0	0	0	0	0	0	0	0	0	0	0	0	0	W	31-24
10/29	at Steelers	Р	0	0	0	0.0	0.0	0	0	0	0	0	0	0	0	0	0	0	0	0	0	0	0	0	0	0	W	20-10
11/12	49ers	Р	0	0	0	0.0	0.0	0	0	0	0	0	0	0	0	0	0	0	0	0	0	0	0	0	0	0	L	3-34
11/19	Titans	Р	0	0	0	0.0	0.0	0	0	0	0	0	0	0	0	0	0	0	0	0	0	0	0	0	0	0	W	34-14
11/26	at Texans	Р	0	0	0	0.0	0.0	0	0	0	0	0	0	0	0	0	0	0	0	0	0	0	0	0	0	0	W	24-21
12/04	Bengals	Р	0	0	0	0.0	0.0	0	0	0	0	0	0	0	0	0	0	0	0	1	0	1	0	0	0	0	L	31-34+
12/10	at Browns	Р	0	0	0	0.0	0.0	0	0	0	0	0	0	0	0	0	0	0	0	0	0	0	0	0	0	0	L	27-31
2023 TO	TALS	13-0	0	0	0	0.0	0.0	0	0	0	0	0	0	0	0	0	0	0	0	2	1	1	0	0	0	0	8-5	

<sup>+ -</sup> Overtime

# 2022 GAME-BY-GAME REGULAR-SEASON STATISTICS (JAGUARS)

							ACKL	ES			ΙN	ITERC	EPTI	ONS			). Fl	JMB				ST			MIS	С		
DATE	OPPONENT	P/S	TK	S	Α	SK	YDS	TFL	YDS	QBH	NO	YDS	LG	TD	PD	FF	FR	TD	YDS	TK	S	Α	FF	FR	S	Α	W/L	SCORE
09/11	at Commanders	Р	0	0	0	0.0	0.0	0	0	0	0	0	0	0	0	0	0	0	0	0	0	0	0	0	0	0	L	22-28
09/18	Colts	Р	0	0	0	0.0	0.0	0	0	0	0	0	0	0	0	0	0	0	0	2	0	2	0	0	0	0	W	24-0
09/25	at Chargers	Р	0	0	0	0.0	0.0	0	0	0	0	0	0	0	0	0	0	0	0	0	0	0	0	0	0	0	W	38-10
10/02	at Eagles	Р	0	0	0	0.0	0.0	0	0	0	0	0	0	0	0	0	0	0	0	0	0	0	0	0	0	0	L	21-29
10/09	Texans	Р	0	0	0	0.0	0.0	0	0	0	0	0	0	0	0	0	0	0	0	1	1	0	0	0	0	0	L	6-13
10/16	at Colts	Р	0	0	0	0.0	0.0	0	0	0	0	0	0	0	0	0	0	0	0	1	1	0	0	0	0	0	L	27-34
10/23	Giants	Р	0	0	0	0.0	0.0	0	0	0	0	0	0	0	0	0	0	0	0	0	0	0	0	0	0	0	L	17-23
10/30	Broncos	Р	0	0	0	0.0	0.0	0	0	0	0	0	0	0	0	0	0	0	0	2	1	1	0	0	0	0	L	17-21
11/06	Raiders	Р	0	0	0	0.0	0.0	0	0	0	0	0	0	0	0	0	0	0	0	1	0	1	0	0	0	0	W	27-20
11/13	at Chiefs	Р	0	0	0	0.0	0.0	0	0	0	0	0	0	0	0	0	0	0	0	1	0	1	0	0	0	0	L	17-27
11/27	Ravens	Р	0	0	0	0.0	0.0	0	0	0	0	0	0	0	0	0	0	0	0	0	0	0	0	0	0	0	W	28-27
12/04	at Lions	Р	0	0	0	0.0	0.0	0	0	0	0	0	0	0	0	0	0	0	0	0	0	0	0	0	0	0	L	14-40
12/11	at Titans	Р	1	1	0	0.0	0.0	0	0	0	0	0	0	0	0	1	0	0	0	2	0	2	0	0	0	0	W	36-22
12/18	Cowboys	Р	0	0	0	0.0	0.0	0	0	0	0	0	0	0	0	0	0	0	0	1	1	0	0	0	0	0	W	40-34+
12/22	at Jets	Р	0	0	0	0.0	0.0	0	0	0	0	0	0	0	0	0	0	0	0	0	0	0	0	0	0	0	W	19-3
01/01	at Texans	Р	3	2	1	0.0	0.0	0	0	0	0	0	0	0	0	0	0	0	0	0	0	0	0	0	0	0	W	31-3
01/07	Titans	Р	0	0	0	0.0	0.0	0	0	0	0	0	0	0	0	0	0	0	0	1	1	0	0	0	0	0	W	20-16
2022 TO	TALS	17-0	4	3	1	0.0	0.0	0	0	0	0	0	0	0	0	1	0	0	0	12	5	7	0	0	0	0	9-8	

<sup>+ -</sup> Overtime

						T	ACKL	ES			١N	ITERC	EPT	ONS			0. F	UMB			9	T		Ė	MIS	C		
DATE	OPPONENT	P/S	TK	S	Α	SK	YDS	TFL	YDS	QBH	NO	YDS	LG	TD	PD	FF	FR	TD	YDS	TK	S	A F	FF F	R	S	Α	W/L	SCORE
01/14	Chargers	Р	0	0	0	0.0	0.0	0	0	0	0	0	0	0	0	0	0	0	0	0	0	0	0	0	0	0	W	31-30
01/21	at Chiefs	Р	1	1	0	0.0	0.0	0	0	0	0	0	0	0	0	0	0	0	0	0	0	0	0	0	0	0	L	20-27
2022 TO	TALS	2-0	1	1	0	0.0	0.0	0	0	0	0	0	0	0	0	0	0	0	0	0	0	0	0	0	0	0	1-1	





# CALVIN RIDLEY O

**POSITION: WIDE RECEIVER** HT: 6-1 WT: 190 DOB: 12-20-1994 **COLLEGE: ALABAMA** HOMETOWN: FORT LAUDERDALE, FLA. ACQ: T (ATL)-'22 **EXP: 5th YEAR** 



## **KEY TRANSACTIONS**

- Originally selected in the first round (26<sup>th</sup> overall) by Atlanta in the 2018 NFL Draft
   Acquired via trade by Jacksonville on 11/1/22

#### PRO

## 2023 (Jaguars)

- 12/10 at CLE: Started at wide receiver and recorded four receptions for 53 yards
- 12/4 vs. CIN: Started at wide receiver and posted four receptions for 26 yards... Rushed for seven yards on three attempts
   11/26 at HOU: Started at wide receiver and recorded five receptions for 89 yards, one touchdown and one two-point conversion... Eclipsed
- 4,000 career receiving yards
  11/19 vs. TEN: Started at wide receiver and posted seven receptions for 103 yards and two touchdowns... rushed for 18 yards on one attempt... Marked his third game of the season recording at least 100 receiving yards
  11/12 vs. S.F.: Started at wide receiver and recorded two receptions for 20 yards
  10/29 at PIT: Started at wide receiver and posted six receptions for 83 yards
  10/19 vs. Started at wide receiver and recorded one reception for five yards

- 10/15 vs. IND: Started at wide receiver and posted four receptions for 30 yards
- 10/8 at BUF: Started at wide receiver and recorded seven receptions for 122 yards... Rushed for 14 yards on two attempts
- 10/1 vs. ATL: Started at wide receiver and posted two receptions for 38 yards including a 30-yard touchdown
- 9/24 vs. HOU: Started at wide receiver and recorded three receptions for 40 yads 9/17 vs. K.C.: Started at wide receiver and posted two receptions for 32 yards
- 9/10 at IND: Started at wide receiver and posted eight receptions for 101 yards and a touchdown in Jaguars debut

# Falcons (2021)

Started five games, totaling 31 receptions for 281 yards (9.6 avg.)

#### Falcons (2020)

- Tallied single-season career-highs in receptions (90) and receiving yards (1,374) with nine touchdown catches in 15 games
   Eclipsed 100 receiving yards in eight of 15 games, the most in the NFL in the 2020 season
- 12/20 vs. T.B.: Recorded a season high in receptions (10) and receiving yards (163) and scored one touchdown

## Falcons (2019)

- Saw action in 13 games with 10 starts, totaling 63 receptions for 866 yards and seven touchdowns before spending the remainder of the
- season on injured reserve
   11/17 at CAR: Recorded a season high in receiving yards (143) on eight receptions and scored one touchdown

## Falcons (2018)

- Appeared in 16 games with five starts, totaling 821 yards on 64 receptions, scoring 10 touchdowns
- 9/16 vs. CAR: Caught a career-long TD pass of 75 yards
   9/23 vs. N.O.: Recorded a season-high in receiving yards (146) and scored a career-high three touchdowns

- Had 224 receptions for 2,781 yards and 19 touchdowns in his three seasons at Alabama
   Finished second in Alabama history for receptions (224) and receiving touchdowns (19), while ranking third in receiving yards with 2,781
- yards... Added eight 100-yard receiving games in his career to tie for third in school annals
  One of the nation's most explosive wide receivers, caught 63 passes for 967 yards and five touchdowns, while averaging 15.3 yards per
- catch in his final season with the Crimson Tide

  Totaled 32 yards on four catches, including a game-tying seven-yard touchdown reception in the College Football Playoff National Championship game at Mercedes-Benz Stadium

- The Fort Lauderdale, Fla. native was the nation's top-ranked wide receiver coming out of high school by ESPN, 247Sports, and Rivals
   Was only able to play three games during his senior season due to age restrictions but hauled in 18 passes for 420 yards and four
- touchdowns in those three games
- Caught 41 passes for 1,131 yards and 12 touchdowns as a junior in 2013



			CALV	IN RIDLEY'S	NFL REGULA	R SEASON R	USHING/RE	CEIVING S	TATISTICS				
					REC	EIVING				RU:	SHING		
DATE	TEAM	GP	GS	NO.	YDS.	AVG.	LG	TD	NO.	YDS.	AVG.	LG	TD
2018	Falcons	16	5	64	821	12.8	75t	10	6	27	4.5	9	0
2019	Falcons	13	10	63	866	13.7	36	7	2	34	17.0	19	0
2020	Falcons	15	15	90	1,374	15.3	63	9	5	1	0.2	8	0
2021	Falcons	5	5	31	281	9.1	22	2	0	0	0.0	0	0
2022	Falcons	0	0	0	0	0.0	0	0	0	0	0.0	0	0
2023	Jaguars	13	13	55	742	13.5	45	5	8	35	4.4	18	0
NFL TO	TALS	62	48	303	4,084	13.5	75T	33	21	97	4.6	19	0

			CALVI	N RIDLEY'S	NFL REGUL <i>i</i>	AR SEASON	N RETURN ST	ATISTICS				
			KICKOF	F RETURNS					PUNT RETU	JRNS		
DATE	TEAM	RET.	YDS.	AVG.	LG	TD	NO.	FC	YDS.	AVG.	LG	TD
2018	Falcons	2	50	25.0	32	0	0	0	0	0.0	0	0
2019	Falcons	0	0	0.0	0	0	0	0	0	0.0	0	0
2020	Falcons	0	0	0.0	0	0	0	0	0	0.0	0	0
2021	Falcons	0	0	0.0	0	0	0	0	0	0.0	0	0
2022	Falcons	0	0	0.0	0	0	0	0	0	0.0	0	0
2023	Jaguars	0	0	0.0	0	0	0	0	0	0.0	0	0
NFL TO	TALS	2	50	25.0	32	0	0	0	0	0.0	0	0

# SINGLE-GAME HIGHS: RUSHING/RECEIVING

Rush Attempts	3 vs. Cincinnati Bengals, Dec 04, 2023 2 at Buffalo Bills, Oct 08, 2023	Receiving TDs	3 vs. New Orleans Saints, Sep 23, 2018 2 vs. Tennessee Titans, Nov 19, 2023
Rushing Yards	19 at New Orleans Saints, Nov 10, 2019		3 more at 2.
	18 vs. Tennessee Titans, Nov 19, 2023	All-Purpose Yards	163 vs. Tampa Bay Buccaneers, Dec 20, 2020
Longest Runs	19 at New Orleans Saints, Nov 10, 2019		155 vs. New Orleans Saints, Sep 23, 2018
	18 vs. Tennessee Titans, Nov 19, 2023	Kickoff Returns	2 vs. Carolina Panthers, Sep 16, 2018
Receptions	10 vs. Tampa Bay Buccaneers, Dec 20, 2020	Kickoff Return Yards	50 vs. Carolina Panthers, Sep 16, 2018
	9 vs. Seattle Seahawks, Sep 13, 2020	Longest Kickoff Return	32 vs. Carolina Panthers, Sep 16, 2018
Receiving Yards	163 vs. Tampa Bay Buccaneers, Dec 20, 2020	_	18 vs. Carolina Panthers, Sep 16, 2018
	146 vs. New Orleans Saints, Sep 23, 2018	Most TDs	3 vs. New Orleans Saints, Sep 23, 2018
Receiving Average	30.0 at Carolina Panthers, Dec 23, 2018		2 vs. Tennessee Titans, Nov 19, 2023
	26.0 at Kansas City Chiefs, Dec 27, 2020		3 more at 2.
Longest Receptions	75t at Carolina Panthers, Dec 23, 2018	Miscellaneous Tackles	1 at Miami Dolphins, Oct 24, 2021
	75t vs. New Orleans Saints, Sep 23, 2018		1 at Tampa Bay Buccaneers, Jan 03, 2021
	•		1 more at 1.

# 100-YARD RECEIVING GAMES (14): REGULAR SEASON

DATE	TEAM	NO.	YDS.	AVG.	LG	TD
09/23/18	SAINTS	7	146	20.9	75t	3
09/15/19	EAGLES	8	105	13.1	34t	1
11/17/19	at Panthers	8	143	17.9	36	1
09/13/20	SEAHAWKS	9	130	14.4	22	2
09/20/20	at Cowboys	7	109	15.6	25	2
09/27/20	BEARS	5	110	22.0	63	0
10/11/20	PANTHERS	8	136	17.0	26	0
12/06/20	SAINTS	5	108	21.6	31	0
12/13/20	at Chargers	8	124	15.5	39t	1
12/20/20	BUCCANEERS	10	163	16.3	33	1
12/27/20	at Chiefs	5	130	26.0	54	0
09/10/23	at Colts	8	101	12.6	29	1
10/08/23	at Bills	7	122	17.4	32	0
11/19/23	TITANS	7	103	14.7	34	2

# 2023 GAME-BY-GAME REGULAR-SEASON STATISTICS (JAGUARS)

				REC	EIVING				RU:	SHING				
DATE	OPPONENT	P/S	NO.	YDS.	AVG.	LG	TD	NO.	YDS.	AVG.	LG	TD	W/L	SCORE
09/10	at Colts	S	8	101	12.6	29	1	0	0	0.0	0	0	W	31-21
09/17	Chiefs	S	2	32	16.0	26	0	0	0	0.0	0	0	L	9-17
09/24	Texans	S	3	40	13.3	21	0	0	0	0.0	0	0	L	17-37
10/01	Falcons	S	2	38	19.0	30t	1	0	0	0.0	0	0	W	23-7
10/08	at Bills	S	7	122	17.4	32	0	2	14	7.0	11	0	W	25-20
10/15	Colts	S	4	30	7.5	10	0	1	-4	-4.0	-4	0	W	37-20
10/19	at Saints	S	1	5	5.0	5	0	1	0	0.0	0	0	W	31-24
10/29	at Steelers	S	6	83	13.8	27	0	0	0	0.0	0	0	W	20-10
11/12	49ers	S	2	20	10.0	11	0	0	0	0.0	0	0	L	3-34
11/19	Titans	S	7	103	14.7	34	2	1	18	18.0	18	0	W	34-14
11/26	at Texans	S	5	89	17.8	45	1	0	0	0.0	0	0	W	24-21
12/04	Bengals	S	4	26	6.5	21	0	3	7	2.3	10	0	L	31-34+
12/10	at Browns	S	4	53	13.3	16	0	0	0	0.0	0	0	L	27-31
2023 TC	OTALS	13-13	55	742	13.5	45	5	8	35	4.4	18	0	8-5	

<sup>+ -</sup> Overtime

# 2022 GAME-BY-GAME REGULAR-SEASON STATISTICS (FALCONS)

				REC	EIVING				RU:	SHING				
DATE	OPPONENT	P/S	NO.	YDS.	AVG.	LG	TD	NO.	YDS.	AVG.	LG	TD	W/L	SCORE
09/11	Saints					RESER	VE/LEAG	UE SUSP.					L	26-27
09/18	at Rams					RESER	VE/LEAG	UE SUSP.					L	27-31
09/25	at Seahawks					RESER	VE/LEAG	UE SUSP.					W	27-23
10/02	Browns					RESER	VE/LEAG	UE SUSP.					W	23-20
10/09	at Buccaneers					RESER	VE/LEAG	UE SUSP.					L	15-21
10/16	49ers					RESER	VE/LEAG	UE SUSP.					W	28-14
10/23	at Bengals					RESER	VE/LEAG	UE SUSP.					L	17-35
10/30	Panthers					RESER	VE/LEAG	UE SUSP.					W	37-34+
11/06	Chargers					N	OT ON ROS	STER					L	17-20
11/10	at Panthers					N	OT ON ROS	STER					L	15-25
11/20	Bears					N	OT ON ROS	STER					W	27-24
11/27	at					N	OT ON ROS	STER					L	13-19
	Commanders													
12/04	Steelers					N	OT ON ROS	STER					L	16-19
12/18	at Saints					N	OT ON ROS	STER					L	18-21
12/24	at Ravens					N	OT ON ROS	STER					L	9-17
01/01	Cardinals					N	OT ON ROS	STER					W	20-19
01/08	Buccaneers					N	OT ON ROS	STER					W	30-17
2022 TO	OTALS	0-0	0	0	0.0	0	0	0	0	0.0	0	0	7-10	

<sup>+ -</sup> Overtime





# ROY ROBERTSON-HARRIS | 95

**POSITION: DEFENSIVE LINEMAN** HT: 6-5 WT: 290 DOB: 7-23-1993 **COLLEGE: TEXAS-EL PASO** HOMETOWN: OAKLAND, CALIF. ACQ: UFA (CHI)-'21



@BigXander95



@bigxander95



#### **KEY TRANSACTIONS**

Orginally signed by Chicago as an undrafted free agent on 5/9/16
 Signed by Jacksonville as an unrestricted free agent on 3/17/21

EXP: 7th YEAR

#### PRO

#### 2023 (Jaguars)

- 12/10 at CLE: Started on the defensive line and recorded one solo tackle... Saw action on special teams
- 12/4 vs. CIN: Started on the defensive line and posted two quarterback hits... Saw action on special teams
  11/26 at HDU: Started on the defensive line and recorded one solo tackle and 1.0 sack for a several loss... Saw action on special teams

- 11/19 vs. TEN: Started on the defensive line and recorded one tackle... Saw action on special teams
  11/12 vs. S.F.: Started on the defensive line and assisted on one tackle... Saw action on special teams
  10/29 at PIT: Started on the defensive line and recorded three tackles (one solo) and one quarterback hit... Saw action on special teams
  10/19 at N.O.: Started on the defensive line and posted two tackles (one solo) and one quarterback hit... Saw action on special teams
  10/15 vs. IND: Started on the defensive line and recorded one tackle, three passes defensed and 0.5 sack for 4.5 yards... Saw action on

- 10/8 at BUF: Started on the defensive line and posted one tackle... Saw action on special teams
   10/1 vs. ATL: Started on the defensive line and recorded two total tackles (one solo) and one quarterback hit... Saw action on special
- 9/24 vs. HOU: Started on the defensive line and posted five total tackles (two solo)... Saw action on special teams
  9/17 vs. K.C.: Started on the defensive line and recorded two combined tackles and one quarterback hit... Saw action on special teams
  9/10 at IND: Started on the defensive line and saw action on special teams

#### 2022 (Jaguars)

- Started all 17 regular season games and both postseason games... In the regular season he posted a career-high 45 tackles (28 solo), seven tackles for loss, four passes defensed, and 3.0 sacks... In the postseason he posted 14 tackles (seven solo), five tackles for loss, two passes defensed, and one sack
- 1/14 vs. LAC: Started at defensive end and recorded seven tackles (five solo), 1.0 sack, and two passes defensed
- 12/22 at NYJ: Started at defensive end and recorded two tackles (one solo), 1.0 sack, and one pass defensed
- 10/2 at PHI: Started on the defensive line and recorded nine tackles (three solo)... His nine total tackles set a new career high

#### 2021 (Jaguars)

- Played in 14 games and recorded a career-high 37 tackles and 3.0 sacks
  12/19 vs. HOU: Started along the defensive line and recorded five total tackles (two solo)
  12/12 at TEN: Started along the defensive line and posted four total tackles (three solo), including 1.0 sack and one QB hit
  11/28 vs. ATL: Started along the defensive line and posted two tackles and 1.0 sack, marking the first time in his career he has recorded at least 1.0 sack in back-to-back games
  11/21 vs. S.F.: Started along the defensive line and totaled three tackles, including 1.0 sack and two QB hits
- 9/12 at HOU: Started at defensive end and recorded five total tackles (two solo) and one QB hit in Jaguars debut

#### 2020 (Bears)

- Started the first four games along the defensive front **9/13 vs. DET:** Recorded two QBHs in the win over the Lions
- Was placed on Injured Reserve prior to Week 10

#### 2019 (Bears)

- Appeared in 15 games with seven starts, recording 30 tackles, 2.5 sacks, three pass defenses and three tackles for loss
  9/5 vs. GB: Posted three tackles, 1.0 sack, two tackles for loss and three quarterback hits
  9/29 vs. MIN: Had three tackles, 1.5 sacks for minus-13 yards and two quarterback hits

#### 2018 (Bears)

- Appeared in 16 games, recording 20 tackles, 3.0 sacks, two passes defensed
  9/9 at GB: Had 1.0 sack in the opener
  1/6/19 vs. PHI: Appeared as a reserve in Wild Card playoff game

#### 2017 (Bears)

Appeared in 13 games as a reserve, recording 12 tackles, 2.0 sacks, two tackles for loss, one pass defensed, one fumble recovery and one

Tallied 138 career tackles, 25 tackles for loss, 10.5 sacks and nine pass breakups in four seasons at UTEP (2012-15)

- Attended South Grand Prairie High School
- Cousin, Carl Nicks, played for the New Orleans Saints and Tampa Bay Buccaneers and was a two-time Pro Bowler



	ROY ROBERTSON-HARRIS' NFL REGULAR SEASON DEFENSIVE STATISTICS  TACKLES INTERCEPTIONS O. FUMB ST MISC																										
							ΤA	CKLE	S			١N	ITERC	EPT	IONS	5		0. F	UME	3			ST			MIS	SC
DATE	TEAM	GP	GS	TK	S	Α	TFL	YDS	SK	YDS	QBH	NO	YDS	LG	TD	PD	FF	FR	TD	YDS	TK	S	Α	FF	FR	S	Α
2017	Bears	13	0	12	7	5	2	7	2.0	7.0	4	0	0	0	0	1	0	0	0	0	1	1	0	0	1	0	0
2018	Bears	16	0	22	10	12	3	22	3.0	25.0	11	0	0	0	0	2	0	0	0	0	0	0	0	0	0	0	0
2019	Bears	15	7	30	22	8	3	21	2.5	23.5	10	0	0	0	0	3	0	0	0	0	0	0	0	0	0	0	0
2020	Bears	8	6	10	7	3	1	5	0.0	0.0	5	0	0	0	0	0	0	0	0	0	0	0	0	0	0	0	0
2021	Jaguars	14	13	37	21	16	4	23	3.0	23.0	9	0	0	0	0	2	0	0	0	0	0	0	0	0	0	0	0
2022	Jaguars	17	17	45	28	17	7	33	3.0	21.0	12	0	0	0	0	4	0	0	0	0	0	0	0	0	0	0	0
2023	Jaguars	13	13	25	10	15	1	7	1.5	11.5	9	0	0	0	0	0	0	0	0	0	0	0	0	0	0	0	0
NFL TO	TALS	96	56	181	105	76	21	118	15.0	111.0	60	0	0	0	0	12	0	0	0	0	1	1	0	0	1	0	0

				ROY	RO	Ŋ	RTSON	-HARR	IS' N	FL PO	STSEA	SON	DEFEN	SIVE	STA	IISII	CS										
							T/	ACKLE	S				NTERO	EPT	IONS			0. F	UME	}			ST			MIS	SC
DATE	TEAM	GP	GS	TK	S	Α	TFL	YDS	SK	YDS	QBH	NO	YDS	LG	TD	PD	FF	FR	TD	YDS	TK	S	Α	FF	FR	S	Α
2018	Bears	1	0	0	0	0	0	0	0.0	0.0	0	0	0	0	0	0	0	0	0	0	0	0	0	0	0	0	0
2020	Bears	0	0	0	0	0	0	0	0.0	0.0	0	0	0	0	0	0	0	0	0	0	0	0	0	0	0	0	0
2022	Jaguars	2	2	14	7	7	5	20	1.0	7.0	2	0	0	0	0	2	0	0	0	0	0	0	0	0	0	0	0
NFL TO	TALS	3	2	14	7	7	5	20	1.0	7.0	2	0	0	0	0	2	0	0	0	0	0	0	0	0	0	0	0

#### SINGLE-GAME HIGHS: DEFENSIVE

Tackles For Loss

Special Teams Tackles

**Total Tackles** 9 at Philadelphia Eagles, Oct 02, 2022

5 vs. Houston Texans, Sep 24, 2023

...5 more at 5.

**Solo Tackles** 5 vs. Dallas Cowboys, Dec 18, 2022

4 at Tennessee Titans, Dec 12, 2021

...2 more at 4.

Sacks 1.5 vs. Minnesota Vikings, Sep 29, 2019

1.0 vs. Tennessee Titans, Jan 07, 2023

...10 more at 1.0.

Passes Defensed 1 at New York Jets, Dec 22, 2022

1 at Tennessee Titans, Dec 11, 2022

...10 more at 1.

## SINGLE-GAME HIGHS - POSTSEASON: DEFENSIVE

**Total Tackles** 7 at Kansas City Chiefs, Jan 21, 2023

7 vs. Los Angeles Chargers, Jan 14, 2023

Solo Tackles 5 vs. Los Angeles Chargers, Jan 14, 2023 2 at Kansas City Chiefs, Jan 21, 2023

Sacks 1.0 vs. Los Angeles Chargers, Jan 14, 2023

Passes Defensed2 vs. Los Angeles Chargers, Jan 14, 2023Tackles For Loss4 vs. Los Angeles Chargers, Jan 14, 2023

1 at Kansas City Chiefs, Jan 21, 2023

...1 more at 2.

Special Teams Fumble Recoveries 1 vs. Atlanta Falcons, Sep 10, 2017

2 vs. Indianapolis Colts, Sep 18, 2022

2 at Tennessee Titans, Dec 12, 2021

1 at Baltimore Ravens, Oct 15, 2017

# 2023 GAME-BY-GAME REGULAR-SEASON STATISTICS (JAGUARS)

						TA	CKLES	S			I۱	ITERC	EPT	ONS			0. F	UME			5	Ì			MIS	C		
DATE	OPPONENT	P/S	TK	S	Α	SK	YDS	TFL	YDS	QBH	NO	YDS	LG	TD	PD	FF	FR	TD	YDS	TK	S	A	FF	FR	S	Α	W/L	SCORE
09/10	at Colts	S	4	2	2	0.0	0.0	0	0	0	0	0	0	0	0	0	0	0	0	0	0	0	0	0	0	0	W	31-21
09/17	Chiefs	S	2	1	1	0.0	0.0	0	0	1	0	0	0	0	0	0	0	0	0	0	0	0	0	0	0	0	L	9-17
09/24	Texans	S	5	2	3	0.0	0.0	0	0	0	0	0	0	0	0	0	0	0	0	0	0	0	0	0	0	0	L	17-37
10/01	Falcons	S	2	1	1	0.0	0.0	0	0	1	0	0	0	0	0	0	0	0	0	0	0	0	0	0	0	0	W	23-7
10/08	at Bills	S	2	0	2	0.0	0.0	0	0	0	0	0	0	0	0	0	0	0	0	0	0	0	0	0	0	0	W	25-20
10/15	Colts	S	1	0	1	0.5	4.5	0	0	3	0	0	0	0	0	0	0	0	0	0	0	0	0	0	0	0	W	37-20
10/19	at Saints	S	2	1	1	0.0	0.0	0	0	1	0	0	0	0	0	0	0	0	0	0	0	0	0	0	0	0	W	31-24
10/29	at Steelers	S	3	1	2	0.0	0.0	0	0	1	0	0	0	0	0	0	0	0	0	0	0	0	0	0	0	0	W	20-10
11/12	49ers	S	1	0	1	0.0	0.0	0	0	0	0	0	0	0	0	0	0	0	0	0	0	0	0	0	0	0	L	3-34
11/19	Titans	S	1	0	1	0.0	0.0	0	0	0	0	0	0	0	0	0	0	0	0	0	0	0	0	0	0	0	W	34-14
11/26	at Texans	S	1	1	0	1.0	7.0	1	7	1	0	0	0	0	0	0	0	0	0	0	0	0	0	0	0	0	W	24-21
12/04	Bengals	S	0	0	0	0.0	0.0	0	0	1	0	0	0	0	0	0	0	0	0	0	0	0	0	0	0	0	L	31-34+
12/10	at Browns	S	1	1	0	0.0	0.0	0	0	0	0	0	0	0	0	0	0	0	0	0	0	0	0	0	0	0	L	27-31
2023 TO	TALS	13-13	25	10	15	1.5	11.5	1	7	9	0	0	0	0	0	0	0	0	0	0	0	0	0	0	0	0	8-5	

<sup>+ -</sup> Overtime

# 2022 GAME-BY-GAME REGULAR-SEASON STATISTICS (JAGUARS)

TACKLES													ONS			0. Fl	JMB	}			SΤ			MIS	C		
DATE	OPPONENT	P/S	TK	S	A S	( YDS	TFL	YDS	QBH	NO	YDS	LG	TD	PD	FF	FR	TD	YDS	ΤK	S	Α	FF	FR	S	Α	W/L	SCORE
09/11	at Commanders	S	3	1	2 0.	0.0	0	0	0	0	0	0	0	1	0	0	0	0	0	0	0	0	0	0	0	L	22-28
09/18	Colts	S	3	3	0 1.	0.8	2	12	2	0	0	0	0	0	0	0	0	0	0	0	0	0	0	0	0	W	24-0
09/25	at Chargers	S	1	1	0 0.	0.0	0	0	0	0	0	0	0	0	0	0	0	0	0	0	0	0	0	0	0	W	38-10
10/02	at Eagles	S	9	3	6 0.	0.0	1	1	0	0	0	0	0	0	0	0	0	0	0	0	0	0	0	0	0	L	21-29
10/09	Texans	S	1	1	0 0.	0.0	0	0	0	0	0	0	0	0	0	0	0	0	0	0	0	0	0	0	0	L	6-13
10/16	at Colts	S	2	0	2 0.	0.0	0	0	1	0	0	0	0	1	0	0	0	0	0	0	0	0	0	0	0	L	27-34
10/23	Giants	S	2	2	0 0.	0.0	1	4	1	0	0	0	0	0	0	0	0	0	0	0	0	0	0	0	0	L	17-23
10/30	Broncos	S	4	3	1 0.	0.0	0	0	0	0	0	0	0	0	0	0	0	0	0	0	0	0	0	0	0	L	17-21
11/06	Raiders	S	2	2	0 0.	0.0	1	3	0	0	0	0	0	0	0	0	0	0	0	0	0	0	0	0	0	W	27-20
11/13	at Chiefs	S	2	2	0 0.	0.0	0	0	1	0	0	0	0	0	0	0	0	0	0	0	0	0	0	0	0	L	17-27
11/27	Ravens	S	1	0	1 0.	0.0	0	0	0	0	0	0	0	0	0	0	0	0	0	0	0	0	0	0	0	W	28-27
12/04	at Lions	S	1	0	1 0.	0.0	0	0	0	0	0	0	0	0	0	0	0	0	0	0	0	0	0	0	0	L	14-40
12/11	at Titans	S	3	1	2 0.	0.0	0	0	0	0	0	0	0	1	0	0	0	0	0	0	0	0	0	0	0	W	36-22
12/18	Cowboys	S	5	5	0 0.	0.0	0	0	1	0	0	0	0	0	0	0	0	0	0	0	0	0	0	0	0	W	40-34+
12/22	at Jets	S	2	1	1 1.	0.8	1	8	2	0	0	0	0	1	0	0	0	0	0	0	0	0	0	0	0	W	19-3
01/01	at Texans	S	2	1	1 0.	0.0	0	0	2	0	0	0	0	0	0	0	0	0	0	0	0	0	0	0	0	W	31-3
01/07	Titans	S	2	2	0 1.	0 5.0	1	5	2	0	0	0	0	0	0	0	0	0	0	0	0	0	0	0	0	W	20-16
2022 TO	OTALS	17-17	45	28	17 3.	0 21.0	7	33	12	0	0	0	0	4	0	0	0	0	0	0	0	0	0	0	0	9-8	

<sup>+ -</sup> Overtime

						T	ACKL	ES			II.	ITERC	EPT	IONS			0. F	UMB	}			ST			MIS	C		
DATE	OPPONENT	P/S	TK	S	Α	SK	YDS	TFL	YDS	QBH	NO	YDS	LG	TD	PD	FF	FR	TD	YDS	TK	S	Α	FF	FR	S	Α	W/L	SCORE
01/14	Chargers	S	7	5	2	1.0	7.0	4	18	2	0	0	0	0	2	0	0	0	0	0	0	0	0	0	0	0	W	31-30
01/21	at Chiefs	S	7	2	5	0.0	0.0	1	2	0	0	0	0	0	0	0	0	0	0	0	0	0	0	0	0	0	L	20-27
2022 TO	OTALS	2-2	14	7	7	1.0	7.0	5	20	2	0	0	0	0	2	0	0	0	0	0	0	0	0	0	0	0	1-1	



# NATHAN ROURKE | 12

POSITION: QUARTERBACK HT: 6-1 WT: 210 DOB: 5-24-1998

**COLLEGE: OHIO** 

HOMETOWN: VICTORIA, BRITISH COLUMBIA

ACQ: FA-'23 EXP: R





# **KEY TRANSACTIONS**

- Signed by Jacksonville to a reserve/future contract on 1/16/23
  Signed to Jacksvonille's practice squad on 8/30/23

## PRO

#### 2023 (Jaguars)

• 12/10 at CLE: Inactive

# 2022 (BC Lions)

- Played in 10 games and completed 255 of 324 passes for 3,349 yards and 25 touchdowns... Rushed for 304 yards and seven touchdowns
- His completion percentage of 78.7 was a CFL record
- Earned the CFL award for Most Outstanding Canadian

#### 2021 (BC Lions)

• Played in 13 games and completed 52 of 82 passes for 754 yards and three touchdowns... Rushed for 111 yards and five touchdowns

Played one year at Fort Scott Community College before finishing his college career at Ohio where he threw for 7,457 yards and 60 TDs, leading the Bobcats to three consecutive bowl victories

- Raised in Oakville, Ontario, Canada Played his senior year of high school at Edgewood Academy in Elmore, Ala., leading the Wildcats to a perfect 13-0 record and an Alabama High School Athletic Association AA state championship
- Played his first three years of high school football at Holy Trinity High School in Oakville, Ontario, Canada, leading the Titans to their first Ontario Federation of School Athletic Associations Bowl Championship in 2014
- Younger brother Kurtis is a quarterback at Ohio

				NATHAN R	OURKE'S NE	L REGULAR	SEASON F	PASSING ST	ATISTICS					
DATE	TEAM	GP	GS	ATT.	CMP.	PCT.	YDS	AVG.	TD	INT.	LG	SK	LST	RATE
2023	Jaguars	0	0	0	0	0.0	0	0.0	0	0	0	0	0	0.0
TOTAL:	S	0	0	0	0	0.0	0	0.0	0	0	0	0	0	0.0

		NATHAN RO	URKE'S N	IFL REGULAR SEASON RUSHING :	STATISTICS	
DATE	TEAM	NO.	YDS.	AVG.	LG	TD
2023	Jaguars	0	0	0.0	0	0
TOTALS		0	0	0.0	0	0

			NA	THAN RO	URKE'S	NFL REG	ULAR S	SEASON	PASSI	NG/RU	SHING	STAT	ISTICS						
	PASSING  TEAM OR OS ATT CMD DCT VDS AVG TO INT IG SK IST DATE N															RU:	SHING		
DATE	TEAM	GP	GS	ATT.	CMP.	PCT.	YDS	AVG.	TD	INT.	LG	SK	LST	RATE	NO.	YDS.	AVG.	LG	TD
2023 <b>TOTAL</b>	Jaguars	0	0	0	0	0.0	0	0.0	0	0	0	0	0	0.0	0	0	0.0	0	0
TOTALS	5	0	0	0	0	0.0	0	0.0	0	0	0	0	0	0.0	0	0	0.0	0	0



# 2023 GAME-BY-GAME REGULAR-SEASON STATISTICS (JAGUARS)

							P/	ASSING						RUSHI	١G			
DATE	OPPONENT	P/S	ATT	CMP	YDS	PCT	Y/A	Y/C	TD INT	LG	SK/YD	RATE	ATT	YDS	LG	TD	W/L	SCORE
09/10	at Colts							PR	ACTICE :	SQUAD							W	31-21
09/17	Chiefs							PR	ACTICE :	SQUAD							L	9-17
09/24	Texans							PR	ACTICE :	SQUAD							L	17-37
10/01	Falcons							PR	ACTICE :	SQUAD							W	23-7
10/08	at Bills							PR	ACTICE :	SQUAD							W	25-20
10/15	Colts							PR	ACTICE :	SQUAD							W	37-20
10/19	at Saints								INACTI	VΕ							W	31-24
10/29	at Steelers							PR	ACTICE :	SQUAD							W	20-10
11/12	49ers							PR	ACTICE :	SQUAD							L	3-34
11/19	Titans							PR	ACTICE :	SQUAD							W	34-14
11/26	at Texans							PR	ACTICE :	SQUAD							W	24-21
12/04	Bengals							PR	ACTICE :	SQUAD							L	31-34+
12/10	at Browns							ON	INACTIV	E LIST							L	27-31
2023 TO	TALS	0-0	0	0	0	0.0	0.0	0.0	0 0	0	0/0	0.0	0	0	0	0	8-5	

<sup>+ -</sup> Overtime



# BRANDON SCHERFF | 68

**POSITION: OFFENSIVE LINEMAN** HT: 6-5 WT: 315 DOB: 12-26-1991 **COLLEGE: IOWA** HOMETOWN: DENISON, IOWA ACQ: UFA (WAS)-'22

@bscherff68



#### **KEY TRANSACTIONS**

Originally drafted by Washington in the first round (5th overall) in the 2015 draft
 Signed by Jacksonville as an unrestricted free agent on 3/16/22

EXP: 9th YEAR

#### PRO

#### 2023 (Jaguars)

- 12/10 at CLE: Started at right guard and played all 76 offensive snaps

- 12/10 at CLE: Started at right guard and played all 76 offensive snaps
  12/4 vs. CIN: Started at right guard and played all 69 offensive snaps
  11/26 at HOU: Started at right guard and played all 76 offensive snaps
  11/19 vs. TEN: Started at right guard and played 63 of 71 offensive snaps
  11/12 vs. S.F.: Started at right guard and played all 57 offensive snaps
  10/29 at PIT: Started at right guard and played all 71 offensive snaps
  10/19 at N.O.: Started at right guard and played all 56 offensive snaps
  10/15 vs. IND: Started on the offensive line... Played 23 offensive snaps before leaving the game with an ankle injury
  10/8 at BUF: Started at right guard and played all 88 offensive snaps... Saw action on special teams
  10/1 vs. ATL: Started at right guard and played 63 of 66 offensive snaps
  9/24 vs. HOU: Started at right guard and played all 73 offensive snaps
  9/17 vs. K.C.: Started at right guard and played all 67 offensive snaps
  9/10 at IND: Started at right guard... Left game in the second half with an ankle injury

### 2022 (Jaguars)

- Voted a captain for the 2022 season

- Started all 17 regular season games and both postseason games

  1/14 vs. LAC: Started at right guard and played all 74 offensive snaps

  10/9 vs. LAC: Started at right guard and played all 75 offensive snaps
- 9/25 at LAC: Started at right guard and played 75 offensive snaps

### 2021 (Washington)

- Started in 11 games and only allowed 2.0 sacks
  Finished the 2021-22 season as the fourth-highest ranked guard according to PFF... He registered a 86.3 overall grade

#### 2020 (Washington)

- Played and started in all 13 games he appeared in
- Named first-team All-Pro becoming the first Washington player to be named first-team All-Pro since punter Matt Turk in 1996
   Ranked 98th on the NFL Top 100 Players of 2021 list

#### 2019 (Washington)

Played and started in 11 games... Placed on injured reserve on [12/17].... Only gave up one and half sacks

# 2018 (Washington)

Started in all eight games in which he appeared, allowing only one sack on the season

## 2017 (Washington)

Started all 14 games in which he appeared, earning his second Pro Bowl selection

#### 2016 (Washington)

- Earned first career Pro Bowl selection
- Started all 16 games at right guard, joining Chris Samuels (2000-01) and Jon Jansen (1999-2000) as the only Washington offensive linemen to open their careers by starting 16 games in each of their first two NFL seasons

### 2015 (Washington)

- Started all 16 regular season games and one postseason game played by the organization, earning PFWA All-Rookie honors
   Missed only one offensive snap on the year, exiting the field momentarily after losing his shoe... Became only the third rookie offensive lineman to start 16 games for Washington (Jon Jansen in 1999 and Chris Samuels in 2000)

- Played collegiately at Iowa from 2011-14, appearing in 43 games with 36 starts... In 2014, won the Outland Trophy, which is awarded annually to the nation's most outstanding interior lineman Started all 26 games over final two seasons at left tackle and had 36 career starts
- One of five seniors named to 2014 Leadership Group

# PERSONAL



Played for Jaguars Offensive Line Coach Phil Rauscher in Washington from 2018-19... Rauscher was the assistant offensive line coach for Washington in 2018 and promoted to offensive line coach in 2019
 Played with Jaguars QB C.J. Beathard in college
 Attended Denison (Iowa) High School, where he was a five sport athlete, competing in football, basketball, baseball, tennis and track and field

field

- Has a wife, Jenni, and a 5-year old son, Easton and a daughter, Baylor Has two german shorthaired pointers dogs, Trigger and Rusty... Both also serve as hunting dogs Avid fisherman and hunter... Hunted in South Dakota in the 2021 offseason and has also went ice fishing

· Spends his offseason back home in Iowa

BRANDON SCHERFF'S NFL REGULAR SEASON STATISTICS				
DATE	TEAM	GP	GS	
2015	Redskins	16	16	
2016	Redskins	16	16	
2017	Redskins	14	14	
2018	Redskins	8	8	
2019	Redskins	11	11	
2020	Football Team	13	13	
2021	Football Team	11	11	
2022	Jaguars	17	17	
2023	Jaguars	13	13	
NFL TO	NFL TOTALS 119		119	

			BRANDON SCHERFF'S NFL POSTSEASON STATISTICS
TEAM	GP	GS	
Redskins	1	1	
Football Team	1	1	
Jaguars	2	2	
NFL TOTALS 4 4			
	Redskins Football Team Jaguars	Redskins 1 Football Team 1 Jaguars 2	Redskins11Football Team11Jaguars22

# 2023 GAME-BY-GAME REGULAR-SEASON STATISTICS (JAGUARS)

DATE	OPPONENT	P/S	W/L	SCORE
09/10	at Colts	S	W	31-21
09/17	Chiefs	S	L	9-17
09/24	Texans	S	L	17-37
10/01	Falcons	S	W	23-7
10/08	at Bills	S	W	25-20
10/15	Colts	S	W	37-20
10/19	at Saints	S	W	31-24
10/29	at Steelers	S	W	20-10
11/12	49ers	S	L	3-34
11/19	Titans	S	W	34-14
11/26	at Texans	S	W	24-21
12/04	Bengals	S	L	31-34+
12/10	at Browns	S	L	27-31
2023 TO	OTALS	13-13	8-5	

<sup>+ -</sup> Overtime

## 2022 GAME-BY-GAME REGULAR-SEASON STATISTICS (JAGUARS)

DATE	OPPONENT	P/S	W/L	SCORE
09/11	at Commanders	S	L	22-28
09/18	Colts	S	W	24-0
09/25	at Chargers	S	W	38-10
10/02	at Eagles	S	L	21-29
10/09	Texans	S	L	6-13
10/16	at Colts	S	L	27-34
10/23	Giants	S	L	17-23
10/30	Broncos	S	L	17-21
11/06	Raiders	S	W	27-20
11/13	at Chiefs	S	L	17-27
11/27	Ravens	S	W	28-27
12/04	at Lions	S	L	14-40
12/11	at Titans	S	W	36-22
12/18	Cowboys	S	W	40-34+
12/22	at Jets	S	W	19-3
01/01	at Texans	S	W	31-3
01/07	Titans	S	W	20-16
2022 TO	OTALS	17-17	9-8	

<sup>+ -</sup> Overtime



ΤE	OPPONENT	P/S	W/L	
14	Chargers	S	W	
/21	at Chiefs	S	L	
022 T	OTALS	2-2	1-1	



# TYLER SHATLEY 69

**POSITION: OFFENSIVE LINEMAN** HT: 6-3 WT: 305 DOB: 5-5-1991 **COLLEGE: CLEMSON** HOMETOWN: ICARD, N.C.

ACQ: FA-'14 EXP: 10th YEAR



@tyler\_shatley



@tyler.shatley



## **KEY TRANSACTIONS**

- Originally signed by Jacksonville as an undrafted rookie on 5/12/14
   Re-signed with Jacksonville on 3/29/19

## PRO

## 2023 (Jaguars)

- 12/10 at CLE: Started at left guard and played all 76 offensive snaps and three snaps on special teams
- 12/4 vs. CIN: Saw action on special teams
  11/26 at HOU: Saw action on the offensive line and on special teams... Recorded the sixth-most games played in franchise history with 139
- 11/19 vs. TEN: Saw action on the offensive line and on special teams
- 11/12 vs. S.F.: Saw action on special teams 10/29 at PIT: Started at left guard and played all 71 offensive snaps and four snaps on special teams
- 10/19 at N.O.: Started at left guard and played all 71 offensive snaps and five snaps on special teams
  10/15 vs. IND: Started at left guard and played all 64 offensive snaps and seven snaps on special teams... Recorded the most consecutive games played in Jaguars history at 129 games
  10/8 at BUF: Replaced Walker Little on the offensive line... Saw action on special teams... Tied the franchise record with Joe Zelenka for
- most consecutive games played at 128

  10/1 vs. ATL: Started at left guard and played all 66 offensive snaps... Also played five snaps on special teams
  9/24 vs. HOU: Saw action on special teams
  9/17 vs. K.C.: Saw action on special teams
  9/18 vs. HDD: Saw action on the offersive snaps...

- 9/10 at IND: Saw action on the offensive line and on special teams

#### 2022 (Jaguars)

- Saw action in 17 regular season games with 12 starts and started both postseason games 1/14 vs. LAC: Started at left guard and played all 74 offensive snaps and three special teams snaps 12/18 vs. DAL: Started at left guard and played all 70 offensive snaps and six special teams snaps... Surpassed DT John Henderson for sole possession of 10th place in franchise history in games played (125)
  12/11 at TEN: Started at left guard and played all 72 offensive snaps and six special teams snaps... Tied DT John Henderson for 10th all
- time in franchise history in games played (124)
- 10/30 vs. DEN: Started at left guard and played all 72 offensive snaps and three special teams snaps... Recorded one fumble recovery

## 2021 (Jaguars)

- Appeared in 17 games and made eight starts
- 1/9 vs. IND: Started at center and played all 68 offensive snaps 11/14 at IND: Started at center and played all 66 offensive snaps

- 11/7 vs. BUF: Started at center and played all 61 offensive snaps
  10/31 at SEA: Started at center and played all 76 offensive snaps
  10/17 vs. MIA: Started at center and played all 66 offensive snaps

## 2020 (Jaguars)

- Appeared in all 16 games, making 10 starts along the offensive line... Part of an offensive line that helped rookie RB James Robinson tally
  the most scrimmage yards (1,414) and the second-most rushing yards (1,070), by an undrafted rookie in NFL history
   9/20 at TEN: Saw action at center, replacing OL Brandon Linder after he left the game with a knee injury in the third quarter, and on
- special teams... Helped the team rush for 165 yards

### 2019 (Jaguars)

Appeared in all 16 games, primarily assisting on special teams

#### 2018 (Jaguars)

Stepped in as the starting center after OL Brandon Linder was placed on injured reserve prior to Week 11

### 2017 (Jaguars)

- Part of an offensive line that helped the team lead the league in rushing for the first time in franchise history and allowed a franchise-low
- 11/5 vs. CIN: Started at center and helped the team rush for 149 yards... Part of a unit that did not allow a sack for the third time this season

## 2016 (Jaguars)

Made two starts at center and two at left guard while seeing action in all 16 games

## 2015 (Jaguars)



• Saw action in 13 games, primarily on special teams

## 2014 (Jaguars)

• Earned spot on opening day roster after joining club as a rookie free agent... Was inactive for 15 games

### COLLEGE

- Began his career as a fullback for the Tigers, before moving to the defensive line in 2010 and the offensive line in the spring of 2012
  Played in 51 games with 27 starts
  Started 25 games on offense over his final two seasons and registered 60 knockdowns on 1,776 snaps
  As a senior in 2013, was a team captain and earned Third-Team All-ACC honors
  As a junior in 2013, named a Strength & Conditioning All-American by the NSCA
  Graduated with a degree in civil engineering

### PERSONAL

- Attended East Burke (Icard, N.C.) High School where he was the No. 3 rated fullback in the nation by Tom Lemming
  Did not play on the offensive line in high school
  As a fullback, had 2,000 rushing yards and 31 TDs in his junior and senior seasons
  Also served as the team's punter and averaged 40.7 yards per punt
  Full name is Christian Tyler Shattley
  He and his wife. Natalie have two sops. Boone and Deacon, and a daughter. Sutton

- He and his wife, Natalie, have two sons, Boone and Deacon, and a daughter, Sutton
- Is an avid fisherman

				TYLER SHATLEY'S NFL REGULAR SEASON STATISTICS
DATE	TEAM	GP	GS	
2014	Jaguars	1	0	
2015	Jaguars	13	0	
2016	Jaguars	16	4	
2017	Jaguars	16	4	
2018	Jaguars	16	7	
2019	Jaguars	16	0	
2020	Jaguars	16	10	
2021	Jaguars	17	8	
2022	Jaguars	17	12	
2023	Jaguars	13	5	
NFL TO		141	50	

				TYLER SHATLEY'S NFL POSTSEASON STATISTICS
DATE	TEAM	GP	GS	
2017	Jaguars	3	0	
2022	Jaguars	2	2	
NFL TO	TALS	5	2	

DATE	OPPONENT	P/S	W/L	SCORE
09/10	at Colts	Р	W	31-21
09/17	Chiefs	Р	L	9-17
09/24	Texans	Р	L	17-37
10/01	Falcons	S	W	23-7
10/08	at Bills	Р	W	25-20
10/15	Colts	S	W	37-20
10/19	at Saints	S	W	31-24
10/29	at Steelers	S	W	20-10
11/12	49ers	Р	L	3-34
11/19	Titans	Р	W	34-14
11/26	at Texans	Р	W	24-21
12/04	Bengals	Р	L	31-34+
12/10	at Browns	S	L	27-31
2023 TO	TALS	13-5	8-5	

<sup>+ -</sup> Overtime

DATE	OPPONENT	P/S	W/L	SCOR
09/11	at	Р	L	22-28
	Commanders			
09/18	Colts	Р	W	24-0
09/25	at Chargers	Р	W	38-10
10/02	at Eagles	Р	L	21-29
10/09	Texans	Р	L	6-13
10/16	at Colts	S	L	27-34
10/23	Giants	S	L	17-23
10/30	Broncos	S	L	17-21
11/06	Raiders	S	W	27-20
11/13	at Chiefs	S	L	17-27
11/27	Ravens	S	W	28-27
12/04	at Lions	S	L	14-40
12/11	at Titans	S	W	36-22
12/18	Cowboys	S	W	40-34-
12/22	at Jets	S	W	19-3
01/01	at Texans	S	W	31-3
01/07	Titans	S	W	20-16
2022 TO		17-12	9-8	

<sup>+ -</sup> Overtime

IENT	P/S	W/L
nargers	S	W
	S	L
2-2		1-1



# DAWUANE SMOOT 91

**POSITION: OUTSIDE LINEBACKER** HT: 6-3 WT: 275 DOB: 3-2-1995

**COLLEGE: ILLINOIS** 

HOMETOWN: GROVEPORT, OHIO

ACQ: FA-'23 EXP: 7th YEAR



@Bigsmoot\_94



@bigsmoot\_94



- Originally drafted by Jacksonville in the third round (68th overall) of the 2017 draft
- Re-signed by Jacksonville in February 2021

### PRO

### 2023 (Jaguars)

- 12/10 at CLE: Saw action at outside linebacker and on special teams

- 12/10 at CLE. Saw action at outside thebacker and on special teams
  12/4 vs. CIN: Assisted on one tackle on defense
  11/26 at HOU: Saw action at outside linebacker
  11/19 vs. TEN: Saw action at outside linebacker and on special teams
  11/12 vs. S.F.: Recorded two solo tackles
  10/29 at PIT: Recorded one solo tackle and one quarterback hit

- 10/19 at N.O.: Posted two total tackles, one forced fumble and 1.0 sack for a six-yard loss... Saw action on special teams
- 10/15 vs. IND: Recorded two total tackles (one solo) and saw action on special teams in season debut

## 2022 (Jaguars)

- Placed on Injured reserve on 12/26/22
  12/22 vs. NYJ: Saw action along the defensive line and posted one tackle... Suffered an Achilles injury in the second half
- 12/18 vs. DAL: Saw action on defense and special teams and recorded six tackles (four solo), including three tackles for loss, two QB hits, and one pass defensed
- 12/11 at TEN: Saw action on defense and recorded one QB hit and one fumble recovery
- 12/4 at DET: Saw action on defense and recorded three tackles (one solo)
- 11/27 vs. BAL: Saw action on defense and recorded one QB hit
- 11/13 at K.C.: Saw action on defense and recorded one solo tackle
  11/6 vs. L.V.: Posted 2.0 sacks on 29 defensive snaps... Marked the sixth career multisack game of his career
- 10/30 vs. DEN: Recorded three total tackles (one solo) including one tackle for loss, and 1.5 sack
- 10/23 vs. NYG: Saw action on defense and recorded one tackle and one pass defensed 10/16 at IND: Saw action on defense
- 10/9 vs. HOU: Saw action on defense and special teams and recorded one solo tackle
- 10/2 at PHI: Recorded one tackle, one QB hit and 0.5 sack
- 9/25 at LAC: Recorded two solo tackles, 1.0 sack for 11 yards, one QB hit, and one forced fumble
- 9/18 vs. IND: Saw action on 14 defensive snaps
- 9/11 at WAS: Saw action along the defensive line and posted one solo tackle

### 2021 (Jaguars)

- Appeared in 16 games making 10 starts... Recorded 36 total tackles (22 solo), 6.0 sacks and 16 QB hits
  1/9 vs. IND: Started at outisde linebacker and finished the game with 1.0 sack and one pass defensed
  12/12 at TEN: Started along the defensive line and posted two total tackles, including 1.0 sack and three QB hits
  10/10 vs. TEN: Sacked QB Ryan Tannehill for an 11-yard loss in the third quater and finished the game with 1.5 sacks, marking the third multi-sack game of his career

## 2020 (Jaguars)

- Saw action in all 16 games, starting seven... Notched a career-best 25 tackles (21 solo) and led the team with 5.5 sacks... Also posted five tackles for loss and two forced fumbles
- 10/11 at HOU: Earned his first career start at defensive end and collected two tackles, including 1.0 sack... One of his three pressures helped force CB Sidney Jones IV's second-quarter INT

  • 12/20 at BAL: Started at defensive end and tallied three solo tackles, 1.0 sack and one forced fumble

### 2019 (Jaguars)

- Appeared in all 16 games, amassing 17 tackles (12 solo), 6.0 sacks and one fumble recovery
  9/19 vs. TEN: Posted three tackles (two solo) including his first two career sacks
  12/22 at ATL: Saw action at defensive end and notched 1.0 sack

- 12/29 vs. IND: Posted two tackles, 1.0 sack and one fumble recovery

## 2018 (Jaguars)

- 11/11 at IND: Made his season debut and recorded one tackle
- 12/2 vs. IND: Saw action on the defensive line, posting two tackles (one solo)

#### 2017 (Jaguars)

- 9/10 at HOU: Made his NFL debut and recorded one solo tackle
- 11/26 at ARI: Recorded two solo tackles and two solo special teams tackles

## COLLEGE



- Finished his career with 24 straight starts
- Tied for sixth in Illinois history with 38.5 tackles for a loss and eighth with 16.5 career sacks
- Named team captain as a senior, starting all 12 games at defensive tackle and totaled 56 tackles, 15 for a loss, 10 QB pressures, 5.0 sacks, two forced fumbles and one pass defensed
- Recorded 8.0 sacks in his junior year

- Attended Groveport Madison (Ohio) High School
- In his final two seasons, totaled 204 tackles, 24.0 sacks, five forced fumbles, four passes defensed and one fumble recovery

- Earned defensive MVP at Madison his junior and senior years
  Has his own personal YouTube channel, 'Smoot TV', that chronicles his NFL journey on and off the field
  Received national media attention from various outlets after delivering his wife's baby, Ahlani, in his living room in 2021
- · Does mixed martial arts training in the offseason

	DAWUANE SMOOT'S NFL REGULAR SEASON DEFENSIVE STATISTICS  TACKLES INTERCEPTIONS O. FUMB ST MISC																									
						T/	CKLE	S			II.	ITERC	EPT	IONS			0. F	UMB				ST			MIS	SC
EAM	GP	GS	TK	S	Α	TFL	YDS	SK	YDS	QBH	ИО	YDS	LG	TD	PD	FF	FR	TD	YDS	TK	S	Α	FF	FR	S	Α
aguars	16	0	15	11	4	2	1	0.0	0.0	5	0	0	0	0	0	0	0	0	0	5	3	2	0	0	0	0
aguars	8	0	4	3	1	1	1	0.0	0.0	3	0	0	0	0	0	0	0	0	0	0	0	0	0	0	0	0
aguars	16	0	17	12	5	6	32	6.0	32.0	7	0	0	0	0	0	0	1	0	0	0	0	0	0	0	0	0
aguars	16	7	25	21	4	5	23	5.5	23.0	17	0	0	0	0	0	2	0	0	0	0	0	0	0	0	0	0
aguars	16	10	36	22	14	7	48	6.0	48.5	16	0	0	0	0	3	1	0	0	0	0	0	0	0	0	0	0
aguars	15	0	21	14	7	6	21	5.0	34.5	12	0	0	0	0	2	1	1	0	0	0	0	0	0	0	0	0
aguars	8	0	8	6	2	0	0	1.0	6.0	2	0	0	0	0	0	1	0	0	0	0	0	0	0	0	0	0
.S	95	17	126	89	37	27	126	23.5	144.0	62	0	0	0	0	5	5	2	0	0	5	3	2	0	0	0	0
	aguars aguars aguars aguars aguars aguars aguars	aguars 16 aguars 8 aguars 16 aguars 16 aguars 16 aguars 15 aguars 15	aguars 16 0 aguars 8 0 aguars 16 0 aguars 16 7 aguars 16 10 aguars 15 0 aguars 8 0	aguars 16 0 15 aguars 8 0 4 aguars 16 0 17 aguars 16 7 25 aguars 16 10 36 aguars 15 0 21 aguars 8 0 8	aguars 16 0 15 11 aguars 8 0 4 3 aguars 16 0 17 12 aguars 16 7 25 21 aguars 16 10 36 22 aguars 15 0 21 14 aguars 8 0 8 6	aguars 16 0 15 11 4 aguars 8 0 4 3 1 aguars 16 0 17 12 5 aguars 16 7 25 21 4 aguars 16 10 36 22 14 aguars 15 0 21 14 7 aguars 8 0 8 6 2	aguars 16 0 15 11 4 2 aguars 8 0 4 3 1 1 aguars 16 0 17 12 5 6 aguars 16 7 25 21 4 5 aguars 16 10 36 22 14 7 aguars 15 0 21 14 7 6 aguars 8 0 8 6 2 0	aguars 16 0 15 11 4 2 1 aguars 8 0 4 3 1 1 1 1 2 3 3 3 3 3 3 3 3 3 3 3 3 3 3	aguars 16 0 15 11 4 2 1 0.0 aguars 8 0 4 3 1 1 1 0.0 aguars 16 0 17 12 5 6 32 6.0 aguars 16 7 25 21 4 5 23 5.5 aguars 16 10 36 22 14 7 48 6.0 aguars 15 0 21 14 7 6 21 5.0 aguars 8 0 8 6 2 0 0 1.0	aguars 16 0 15 11 4 2 1 0.0 0.0 aguars 8 0 4 3 1 1 1 1 0.0 0.0 aguars 16 0 17 12 5 6 32 6.0 32.0 aguars 16 7 25 21 4 5 23 5.5 23.0 aguars 16 10 36 22 14 7 48 6.0 48.5 aguars 15 0 21 14 7 6 21 5.0 34.5 aguars 8 0 8 6 2 0 0 1.0 6.0	aguars 16 0 15 11 4 2 1 0.0 0.0 5 aguars 8 0 4 3 1 1 1 1 0.0 0.0 3 aguars 16 0 17 12 5 6 32 6.0 32.0 7 aguars 16 7 25 21 4 5 23 5.5 23.0 17 aguars 16 10 36 22 14 7 48 6.0 48.5 16 aguars 15 0 21 14 7 6 21 5.0 34.5 12 aguars 8 0 8 6 2 0 0 1.0 6.0 2	aguars 16 0 15 11 4 2 1 0.0 0.0 5 0 aguars 8 0 4 3 1 1 1 0.0 0.0 3 0 3 0 aguars 16 0 17 12 5 6 32 6.0 32.0 7 0 aguars 16 7 25 21 4 5 23 5.5 23.0 17 0 aguars 16 10 36 22 14 7 48 6.0 48.5 16 0 aguars 15 0 21 14 7 6 21 5.0 34.5 12 0 aguars 8 0 8 6 2 0 0 1.0 6.0 2 0	aguars 16 0 15 11 4 2 1 0.0 0.0 5 0 0 aguars 8 0 4 3 1 1 1 0.0 0.0 3 0 0 aguars 16 0 17 12 5 6 32 6.0 32.0 7 0 0 aguars 16 7 25 21 4 5 23 5.5 23.0 17 0 0 aguars 16 10 36 22 14 7 48 6.0 48.5 16 0 0 aguars 15 0 21 14 7 6 21 5.0 34.5 12 0 0 aguars 8 0 8 6 2 0 0 1.0 6.0 2 0 0	aguars 16 0 15 11 4 2 1 0.0 0.0 5 0 0 0 aguars 8 0 4 3 1 1 1 1 0.0 0.0 3 0 0 0 aguars 16 0 17 12 5 6 32 6.0 32.0 7 0 0 0 aguars 16 7 25 21 4 5 23 5.5 23.0 17 0 0 0 aguars 16 10 36 22 14 7 48 6.0 48.5 16 0 0 0 aguars 15 0 21 14 7 6 21 5.0 34.5 12 0 0 0 aguars 8 0 8 6 2 0 0 1.0 6.0 2 0 0 0	aguars 16 0 15 11 4 2 1 0.0 0.0 5 0 0 0 0 aguars 8 0 4 3 1 1 1 1 0.0 0.0 3 0 0 0 0 0 aguars 16 0 17 12 5 6 32 6.0 32.0 7 0 0 0 0 aguars 16 7 25 21 4 5 23 5.5 23.0 17 0 0 0 0 aguars 16 10 36 22 14 7 48 6.0 48.5 16 0 0 0 0 aguars 15 0 21 14 7 6 21 5.0 34.5 12 0 0 0 0 aguars 8 0 8 6 2 0 0 1.0 6.0 2 0 0 0 0	aguars 16 0 15 11 4 2 1 0.0 0.0 5 0 0 0 0 0 0 aguars 8 0 4 3 1 1 1 1 0.0 0.0 3 0 0 0 0 0 0 0 aguars 16 0 17 12 5 6 32 6.0 32.0 7 0 0 0 0 0 0 aguars 16 7 25 21 4 5 23 5.5 23.0 17 0 0 0 0 0 0 aguars 16 10 36 22 14 7 48 6.0 48.5 16 0 0 0 0 0 3 aguars 15 0 21 14 7 6 21 5.0 34.5 12 0 0 0 0 0 2 aguars 8 0 8 6 2 0 0 1.0 6.0 2 0 0 0 0 0	aguars 16 0 15 11 4 2 1 0.0 0.0 5 0 0 0 0 0 0 0 aguars 8 0 4 3 1 1 1 1 0.0 0.0 32.0 7 0 0 0 0 0 0 0 0 aguars 16 0 17 12 5 6 32 6.0 32.0 7 0 0 0 0 0 0 0 0 0 aguars 16 7 25 21 4 5 23 5.5 23.0 17 0 0 0 0 0 0 0 2 aguars 16 10 36 22 14 7 48 6.0 48.5 16 0 0 0 0 0 3 1 aguars 15 0 21 14 7 6 21 5.0 34.5 12 0 0 0 0 0 2 1 aguars 8 0 8 6 2 0 0 1.0 6.0 2 0 0 0 0 0 0 0 1	aguars 16 0 15 11 4 2 1 0.0 0.0 5 0 0 0 0 0 0 0 0 aguars 8 0 4 3 1 1 1 1 0.0 0.0 3 0 0 0 0 0 0 0 0 0 aguars 16 0 17 12 5 6 32 6.0 32.0 7 0 0 0 0 0 0 0 1 aguars 16 7 25 21 4 5 23 5.5 23.0 17 0 0 0 0 0 0 2 0 aguars 16 10 36 22 14 7 48 6.0 48.5 16 0 0 0 0 3 1 0 aguars 15 0 21 14 7 6 21 5.0 34.5 12 0 0 0 0 0 2 1 1 aguars 8 0 8 6 2 0 0 1.0 6.0 2 0 0 0 0 0 0 0 1 0	aguars 16 0 15 11 4 2 1 0.0 0.0 5 0 0 0 0 0 0 0 0 0 0 0 aguars 8 0 4 3 1 1 1 1 0.0 0.0 3 0 0 0 0 0 0 0 0 0 0 0 0 0 aguars 16 0 17 12 5 6 32 6.0 32.0 7 0 0 0 0 0 0 0 0 1 0 aguars 16 7 25 21 4 5 23 5.5 23.0 17 0 0 0 0 0 0 2 0 0 aguars 16 10 36 22 14 7 48 6.0 48.5 16 0 0 0 0 0 3 1 0 0 aguars 15 0 21 14 7 6 21 5.0 34.5 12 0 0 0 0 0 2 1 1 0 aguars 8 0 8 6 2 0 0 1.0 6.0 2 0 0 0 0 0 0 0 1 0 0	aguars 16 0 15 11 4 2 1 0.0 0.0 5 0 0 0 0 0 0 0 0 0 0 0 0 aguars 8 0 4 3 1 1 1 1 0.0 0.0 3 0 0 0 0 0 0 0 0 0 0 0 0 0 0 aguars 16 0 17 12 5 6 32 6.0 32.0 7 0 0 0 0 0 0 0 0 1 0 0 aguars 16 7 25 21 4 5 23 5.5 23.0 17 0 0 0 0 0 0 2 0 0 0 0 aguars 16 10 36 22 14 7 48 6.0 48.5 16 0 0 0 0 0 3 1 0 0 0 0 aguars 15 0 21 14 7 6 21 5.0 34.5 12 0 0 0 0 0 2 1 1 0 0 aguars 8 0 8 6 2 0 0 1.0 6.0 2 0 0 0 0 0 0 0 0 1 0 0	aguars 16 0 15 11 4 2 1 0.0 0.0 5 0 0 0 0 0 0 0 0 0 0 0 5 aguars 8 0 4 3 1 1 1 1 0.0 0.0 32.0 7 0 0 0 0 0 0 0 0 0 0 0 0 0 0 0 0 0 aguars 16 7 25 21 4 5 23 5.5 23.0 17 0 0 0 0 0 0 0 2 0 0 0 0 0 0 aguars 16 10 36 22 14 7 48 6.0 48.5 16 0 0 0 0 0 0 3 1 0 0 0 0 aguars 15 0 21 14 7 6 21 5.0 34.5 12 0 0 0 0 0 0 2 1 1 0 0 0 aguars 8 0 8 6 2 0 0 1.0 6.0 2 0 0 0 0 0 0 0 0 1 0 0 0 0	aguars 16 0 15 11 4 2 1 0.0 0.0 5 0 0 0 0 0 0 0 0 0 0 0 5 3 aguars 8 0 4 3 1 1 1 1 0.0 0.0 3 0 0 0 0 0 0 0 0 0 0 0 0 0 0 0	aguars 16 0 15 11 4 2 1 0.0 0.0 5 0 0 0 0 0 0 0 0 0 0 0 5 3 2 2 aguars 8 0 4 3 1 1 1 1 0.0 0.0 3 0 0 0 0 0 0 0 0 0 0 0 0 0 0 0	aguars 16 0 15 11 4 2 1 0.0 0.0 5 0 0 0 0 0 0 0 0 0 0 0 5 3 2 0 aguars 8 0 4 3 1 1 1 1 0.0 0.0 3 0 0 0 0 0 0 0 0 0 0 0 0 0 0 0	aguars 16 0 15 11 4 2 1 0.0 0.0 5 0 0 0 0 0 0 0 0 0 0 5 3 2 0 0 0 aguars 8 0 4 3 1 1 1 1 0.0 0.0 33 0 0 0 0 0 0 0 0 0 0 0 0 0 0	aguars 16 0 15 11 4 2 1 0.0 0.0 5 0 0 0 0 0 0 0 0 0 0 5 3 2 0 0 0 0 aguars 8 0 4 3 1 1 1 1 0.0 0.0 32.0 7 0 0 0 0 0 0 0 0 1 0 0 0 0 0 0 0 0 0

	DAWUANE SMOOT'S NFL POSTSEASON DEFENSIVE STATISTICS           TACKLES         INTERCEPTIONS         O. FUMB         ST         MISC           E         TEAM         GP         GS         TK         S         A         FF         FN         S         A           Jaguars         3         0         0         0         0         0         0         0         0         0         0         0         0         0         0         0         0         0         0         0         0         0         0         0         0         0         0         0         0         0         0         0         0         0         0         0         0         0         0         0         0         0         0         0         0         0         0         0         0         0         0         0         0         0         0         0         0         0         0         0         0         0         0         0         0         0         0         0         0         0         0         0         0         0         0         0         0         0         0																										
	DATE TEAM GP GS TK S A TFL YDS SK YDS QBH NO YDS LG TD PD FF FR TD YDS TK S A FF FR S A															SC											
DATE	TEAM	GP	GS	TK	S	Α	TFL	YDS	SK	YDS	QBH	NO	YDS	LG	TD	PD	FF	FR	TD	YDS	TK	S	Α	FF	FR	S	Α
2017	Jaguars		0	0	0	0	0	0	0.0	0.0	2	0	0	0	0	0	0	0	0	0	1	1	0	0	0	0	0
2022	Jaguars	0	0	0	0	0	0	0	0.0	0.0	0	0	0	0	0	0	0	0	0	0	0	0	0	0	0	0	0
NFL TO	TALS	3	0	0	0	0	0	0	0.0	0.0	2	0	0	0	0	0	0	0	0	0	1	1	0	0	0	0	0

1 vs. Buffalo Bills, Nov 07, 2021 5 vs. Houston Texans, Dec 19, 2021

...2 more at 1. ...2 more at 5.

Solo Tackles 4 vs. Dallas Cowboys, Dec 18, 2022 **Fumble Recoveries** 1 vs. Indianapolis Colts, Dec 29, 2019 3 at New York Jets, Dec 26, 2021 Tackles For Loss 3 vs. Dallas Cowboys, Dec 18, 2022

2 vs. Las Vegas Raiders, Nov 06, 2022 ...6 more at 3.

2.0 vs. Las Vegas Raiders, Nov 06, 2022 ...3 more at 2.

2.0 at Minnesota Vikings, Dec 06, 2020 Special Teams Tackles 2 at Arizona Cardinals, Nov 26, 2017 ...1 more at 2.0. 1 vs. Indianapolis Colts, Dec 03, 2017

1 vs. Dallas Cowboys, Dec 18, 2022 ...2 more at 1.

1 vs. New York Giants, Oct 23, 2022

...3 more at 1.

## SINGLE-GAME HIGHS - POSTSEASON: DEFENSIVE

Special Teams Tackles 1 at New England Patriots, Jan 21, 2018

## 2023 GAME-BY-GAME REGULAR-SEASON STATISTICS (JAGUARS)

							T	ACKL	ES				IN	TERCE	PTI	ONS			0. F	UMB	3			ST			МІ	SC		
DATE	OPPONENT	P/S	TI	<b>(</b>	S,	A	SK	YDS	TFL	YDS	QBI	H N	0	YDS	LG	TD	PD	FF	FR	TD	YDS	TK	S	Α	FF	FR	S	A	W/L	SCORE
09/10	at Colts													AC	TIVE	/PUI	>												W	31-21
09/17	Chiefs													AC.	TIVE	/PUI	>												L	9-17
09/24	Texans													AC.	TIVE	/PUI	>												L	17-37
10/01	10/01         Falcons         ACTIVE/PUP         W           10/08         at Bills         ACTIVE/PUP         W															W	23-7													
10/08	10/08 at Bills															25-20														
10/15	Colts	Р	:	2	1	1	0.0	0.0	0	0		0	0	0	0	0	0	0	0	0	0	0	0	0	0	0	0	0	W	37-20
10/19	at Saints	Р	:	2	2	0	1.0	6.0	0	0		1	0	0	0	0	0	1	0	0	0	0	0	0	0	0	0	0	W	31-24
10/29	at Steelers	Р		1	1	0	0.0	0.0	0	0		1	0	0	0	0	0	0	0	0	0	0	0	0	0	0	0	0	W	20-10
11/12	49ers	Р	:	2	2	0	0.0	0.0	0	0		0	0	0	0	0	0	0	0	0	0	0	0	0	0	0	0	0	L	3-34
11/19	Titans	Р		0	0	0	0.0	0.0	0	0		0	0	0	0	0	0	0	0	0	0	0	0	0	0	0	0	0	W	34-14
11/26	at Texans	Р		0	0	0	0.0	0.0	0	0		0	0	0	0	0	0	0	0	0	0	0	0	0	0	0	0	0	W	24-21
12/04	Bengals	Р		1	0	1	0.0	0.0	0	0		0	0	0	0	0	0	0	0	0	0	0	0	0	0	0	0	0	L	31-34+
12/10	at Browns	Р		0	0	0	0.0	0.0	0	0		0	0	0	0	0	0	0	0	0	0	0	0	0	0	0	0	0	L	27-31
2023 TC	TALS	8-0	- 1	8	6	2	1.0	6.0	0	0		2	0	0	0	0	0	1	0	0	0	0	0	0	0	0	0	0	8-5	

+ - Overtime

Sacks

Passes Defensed



						T/	ACKLE	S			IN	TERC	EPT	IONS		(	0. Fl	UMB				ST			MIS	C		
DATE	OPPONENT	P/S	TK	S	Α	SK	YDS	TFL	YDS	QBH	NO	YDS	LG	TD	PD	FF	FR	TD	YDS	ΤK	S	Α	FF	FR	S	Α	W/L	SCORE
09/11	at Commanders	Р	1	1	0	0.0	0.0	0	0	1	0	0	0	0	0	0	0	0	0	0	0	0	0	0	0	0	L	22-28
09/18	Colts	Р	0	C	0	0.0	0.0	0	0	0	0	0	0	0	0	0	0	0	0	0	0	0	0	0	0	0	W	24-0
09/25	at Chargers	Р	2	2	0	1.0	11.0	0	0	1	0	0	0	0	0	1	0	0	0	0	0	0	0	0	0	0	W	38-10
10/02	at Eagles	Р	1	C	1	0.5	1.5	0	0	1	0	0	0	0	0	0	0	0	0	0	0	0	0	0	0	0	L	21-29
10/09	Texans	Р	1	1	0	0.0	0.0	0	0	0	0	0	0	0	0	0	0	0	0	0	0	0	0	0	0	0	L	6-13
10/16	at Colts	Р	0	C	0	0.0	0.0	0	0	0	0	0	0	0	0	0	0	0	0	0	0	0	0	0	0	0	L	27-34
10/23	Giants	Р	1	C	1	0.0	0.0	0	0	0	0	0	0	0	1	0	0	0	0	0	0	0	0	0	0	0	L	17-23
10/30	Broncos	Р	3	1	2	1.5	11.0	1	7	3	0	0	0	0	0	0	0	0	0	0	0	0	0	0	0	0	L	17-21
11/06	Raiders	Р	2	2	0	2.0	11.0	2	11	2	0	0	0	0	0	0	0	0	0	0	0	0	0	0	0	0	W	27-20
11/13	at Chiefs	Р	1	1	0	0.0	0.0	0	0	0	0	0	0	0	0	0	0	0	0	0	0	0	0	0	0	0	L	17-27
11/27	Ravens	Р	0	C	0	0.0	0.0	0	0	1	0	0	0	0	0	0	0	0	0	0	0	0	0	0	0	0	W	28-27
12/04	at Lions	Р	3	1	2	0.0	0.0	0	0	0	0	0	0	0	0	0	0	0	0	0	0	0	0	0	0	0	L	14-40
12/11	at Titans	Р	0	C	0	0.0	0.0	0	0	1	0	0	0	0	0	0	1	0	0	0	0	0	0	0	0	0	W	36-22
12/18	Cowboys	Р	5	4	. 1	0.0	0.0	3	3	2	0	0	0	0	1	0	0	0	0	0	0	0	0	0	0	0	W	40-34+
12/22	at Jets	Р	1	1	0	0.0	0.0	0	0	0	0	0	0	0	0	0	0	0	0	0	0	0	0	0	0	0	W	19-3
01/01	at Texans										- 1	NJUR	ED F	RESER	RVĖ												W	31-3
01/07	Titans										- 1	NJUR	ED F	RESER	RVE	Ē											W	20-16
2022 TO	OTALS	15-0	21	14	. 7	5.0	34.5	6	21	12	0	0	0	0	2	1	1	0	0	0	0	0	0	0	0	0	9-8	

<sup>+ -</sup> Overtime

					T	ACKL	ES			11	NTERC	EPT	ONS		0. I	UME	3		9	Τ			MIS	С		
DATE	OPPONENT	P/S	TK	S A	SK	YDS	TFL	YDS	QBH	NO	YDS	LG	TD P	D F	F FR	TD	YDS	TK	S	A F	F	FR	S	Α	W/L	SCORE
01/14	Chargers										INJU	RED	RESEF	RVE											W	31-30
01/21	at Chiefs										INJU	RED	RESEF	₹VE											L	20-27
2022 TO	TALS		0	0 0	0.0	0.0	0	0	0	0	0	0	0	0	0 0	0	0	0	0	0	0	0	0	0	1-1	



# **BRENTON STRANGE | 85**

**POSITION: TIGHT END** 

HT: 6-4 WT: 253 DOB: 12-27-2000

**COLLEGE: PENN STATE** 

HOMETOWN: PARKERSBURG, W. VA.

ACQ: D2-'23 EXP: R



BrentonStrange



brentonstrange\_



• Originally drafted by Jacksonville in the second round (61st overall) in the 2023 NFL Draft

## 2023 (Jaguars)

- 12/10 at CLE: Inactive (foot)

- 12/4 vs. CIN: Inactive (foot)
  11/26 at HOU: Saw action at tight end and on special teams
  11/19 vs. TEN: Started at tight end and saw action on special teams
- 11/12 vs. S.F.: Saw action at tight end and on special teams 10/29 at PIT: Saw action at tight end and on special teams
- 10/19 at N.O.: Saw action at tight end and on special teams
- 10/15 vs. IND: Started at tight end and recorded two receptions for 27 yards and his first-career touchdown... Saw action on special teams
- 10/8 at BUF: Saw action at tight end and on special teams
- 10/1 vs. ATL: Saw action at tight end and on special teams
- 9/14 vs. HOU: Recorded two receptions for seven yards... Saw action on special teams 9/17 vs. K.C.: Saw action at tight end and on special teams 9/10 at IND: Saw action at tight end and on special teams in NFL debut

### COLLEGE

- Appeared in 37 games while at Penn State, making 31 starts
   Caught 70 passes for 755 yards, scoring 11 touchdowns
   In 2022, caught a career-high six passes for 80 yards at Auburn on 9/17
- Was named to the 2022 Mackey Award watch list
- In his sophomore season, was named All-Big Ten honorable mention
- Redshirted his freshman year and played the next three seasons

## PERSONAL

Majored in Recreation, Park and Tourism Management

			BRENTO	N STRANGE	'S NFL REGU	LAR SEASON	RUSHING	/RECEIVIN	G STATISTIC	S					
	RECEIVING RUSHING  ATE TEAM GP GS NO. YDS. AVG. LG TD NO. YDS. AVG. LG														
DATE	TEAM	GP	GS	TD	NO.	YDS.	AVG.	LG	TD						
2023	Jaguars	11	2	4	34	8.5	17	1	0	0	0.0	0	0		
NFL TO	TALS	11	2	4	34	8.5	17	1	0	0	0.0	0	0		

			BRENTON	I STRANGE'S	NFL REGUL	AR SEASON	N RETURN ST	ATISTICS				
			KICKOFF	RETURNS					<b>PUNT RETU</b>	RNS		
DATE	TEAM	RET.	YDS.	AVG.	LG	TD	NO.	FC	YDS.	AVG.	LG	TD
2023	Jaguars	0	0	0.0	0	0	0	0	0	0.0	0	0
NFL TO	TALS	0	0	0.0	0	0	0	0	0	0.0	0	0

### SINGLE-GAME HIGHS: RECEIVING

Receptions 2 vs. Indianapolis Colts, Oct 15, 2023

2 vs. Houston Texans, Sep 24, 2023

27 vs. Indianapolis Colts, Oct 15, 2023 Receiving Yards

7 vs. Houston Texans, Sep 24, 2023

Longest Receptions 17 vs. Indianapolis Colts, Oct 15, 2023

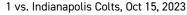
10t vs. Indianapolis Colts, Oct 15, 2023

Receiving TDs All-Purpose Yards

Most TDs

1 vs. Indianapolis Colts, Oct 15, 2023 27 vs. Indianapolis Colts, Oct 15, 2023

7 vs. Houston Texans, Sep 24, 2023





				REC	EIVING				RU:	SHING				
DATE	OPPONENT	P/S	NO.	YDS.	AVG.	LG	TD	NO.	YDS.	AVG.	LG	TD	W/L	SCORE
09/10	at Colts	Р	0	0	0.0	0	0	0	0	0.0	0	0	W	31-21
09/17	Chiefs	P	0	0	0.0	0	0	0	0	0.0	0	0	L	9-17
09/24	Texans	P	2	7	3.5	4	0	0	0	0.0	0	0	L	17-37
10/01	Falcons	Р	0	0	0.0	0	0	0	0	0.0	0	0	W	23-7
10/08	at Bills	P	0	0	0.0	0	0	0	0	0.0	0	0	W	25-20
10/15	Colts	S	2	27	13.5	17	1	0	0	0.0	0	0	W	37-20
10/19	at Saints	P	0	0	0.0	0	0	0	0	0.0	0	0	W	31-24
10/29	at Steelers	Р	0	0	0.0	0	0	0	0	0.0	0	0	W	20-10
11/12	49ers	P	0	0	0.0	0	0	0	0	0.0	0	0	L	3-34
11/19	Titans	S	0	0	0.0	0	0	0	0	0.0	0	0	W	34-14
11/26	at Texans	P	0	0	0.0	0	0	0	0	0.0	0	0	W	24-21
12/04	Bengals					ON	INACTIVI	E LIST					L	31-34+
12/10	at Browns					ON	INACTIVI	E LIST					L	27-31
2023 TO	DTALS	11-2	4	34	8.5	17	1	0	0	0.0	0	0	8-5	

<sup>+ -</sup> Overtime



# DANIEL THOMAS 20

**POSITION: SAFETY** HT: 5-10 WT: 215 DOB: 7-1-1998 **COLLEGE: AUBURN** HOMETOWN: MONTGOMERY, ALA. ACQ: D5A-'20



@gamechanger021



@daniel\_\_dt21



• Originally drafted by Jacksonville in the fifth round (157th overall) of the 2020 draft

EXP: 4th YEAR

#### 2023 (Jaguars)

- 12/10 at CLE: Recorded one solo tackle on special teams and saw action at safety
- 12/4 vs. CIN: Saw action on special teams
- 11/26 at HOU: Saw action on special teams
  11/19 vs. TEN: Saw action at safety and on special teams
  - 11/12 vs. S.F.: Saw action on special teams... Played his 50th career game
- 10/29 at PIT: Recorded a 21-yard kickoff return... Saw action at safety and on special teams
- 10/19 at N.O.: Saw action on special teams
- 10/15 vs. IND: Recorded two solo tackles on special teams
- 10/8 at BUF: Saw action on special teams
- 10/1 vs. ATL: Saw action at safety and on special teams... Downed one punt at the 3-yard-line

- 9/24 vs. HOU: Saw action on special teams and posted one tackle
  9/17 vs. K.C.: Saw action at safety and on special teams... Recorded one tackle on special teams
  9/10 at IND: Saw action on special teams posting one tackle and downed one punt at the 6-yard-line

## 2022 (Jaguars)

- Saw action in 15 regular season games and both postseason games... In the regular season he posted three tackles (two solo) on defense and five tackles (three solo) on special teams
   12/11 at TEN: Saw action on defense and special teams and recorded three tackles (two solo)
- 10/30 vs. DEN: Saw action on 20 special teams snaps and recorded one special teams tackle

### 2021 (Jaguars)

- Appeared in 16 games and posted 24 tackles
- 1/9 vs. IND: Started at safety and recorded four total tackles
- 1/2 at N.E.: Started at safety and posted eight total tackles (five solo)
  12/26 at NYJ: Saw action on defense and special teams and recorded six total tackles (three solo)
- 9/19 vs. DEN: Saw action in 15 special teams snaps

## 2020 (Jaguars)

- Appeared in nine games, making one start, before being placed on the reserve/injured list on Nov. 24 with an arm injury... Season totals include 15 tackles (13 solo), three special teams tackles, two passes defensed and one INT... Also blocked a punt and returned it for a TD in Week 7 vs. LAC, becoming the first Jaguars player to score on a blocked punt since CB Mike Harris in 2012

  9/13 vs. IND: Saw action on special teams in his NFL debut and made one special teams tackle
- 10/25 at LAC: Saw action at safety, posting one tackle, and on special teams, blocking a punt and returning it 16 yards for a third-quarter
- 11/22 vs. PIT: Made his second consecutive start, recording his first career interception off a pass from QB Ben Roethlisberger before exiting the game early with an arm injury

## COLLEGE

- Played 51 games at Auburn during his four-year career, amassing 199 tackles (124 solo), 13 passes defensed, 9.0 tackles for loss, five INTs, three forced fumbles and two fumble recoveries
- Two-year starter at safety who was also a team captain during his senior campaign in 2019

## PERSONAL

- Attended Robert E. Lee (Alabama) High School, where he recorded 87 tackles, seven INTs, five tackles for loss, three punt return TDs and two INT returns for a TD
- Also played basketball, track and tennis

- Son of Regina and Stanley Thomas
  Has three brothers: Davy, Mario and Joshua
  Received the 2019 Hard-Fighting Soldier Award for his leadership in Fellowship of Christian Athletes amid adversity

				D/	ANIE	. TH	DMAS	' NFL I	REGU	LAR S	EASON	DE	ENSIV	E ST	ATIS	TICS											
							TA	CKLES	;				NTERC	EPT	ONS	;		0. F	UME	3			ЯT			MIS	C
DATE	TEAM	GP	GS	TK	S	Α	TFL	YDS	SK	YDS	QBH	ИО	YDS	LG	TD	PD	FF	FR	TD	YDS	TK	S	Α	FF	FR	S	Α
2020	Jaguars	10	2	15	13	2	0	0	0.0	0.0	0	1	53	53	0	2	0	0	0	0	3	3	0	0	0	0	0
2021	Jaguars	16	2	24	16	8	0	0	0.0	0.0	0	0	0	0	0	0	0	0	0	0	3	1	2	0	0	0	0
2022	Jaguars	15	0	3	2	1	0	0	0.0	0.0	0	0	0	0	0	0	0	0	0	0	5	3	2	0	0	0	0
2023	Jaguars	13	0	0	0	0	0	0	0.0	0.0	0	0	0	0	0	0	0	0	0	0	6	6	0	0	0	0	0
NFL TO	TALS	54	4	42	31	11	0	0	0.0	0.0	0	1	53	53	0	2	0	0	0	0	17	13	4	0	0	0	0



					DAI	IIE	L THO	MAS' I	NFL P	OSTS	ASON	DEFE	NSIVE	STA	IST	CS											
							T	ACKLE	S			I	NTERO	EPTI	ONS	;		0. F	UME	}			ST			MIS	SC.
DATE	TEAM	GP	GS	TK	S	Α	TFL	YDS	SK	YDS	QBH	8	YDS	LG	TD	PD	FF	FR	TD	YDS	TK	S	Α	FF	FR	S	Α
2022	Jaguars	2	0	0	0	0	0	0	0.0	0.0	0	0	0	0	0	0	0	0	0	0	1	0	1	0	0	0	0
NFL TO	TALS	2	0	0	0	0	0	0	0.0	0.0	0	0	0	0	0	0	0	0	0	0	1	0	1	0	0	0	0

**Total Tackles** 8 at New England Patriots, Jan 02, 2022

7 at Green Bay Packers, Nov 15, 2020

...1 more at 7.

Solo Tackles 7 at Houston Texans, Oct 11, 2020

5 at New England Patriots, Jan 02, 2022

...1 more at 5.

Passes Defensed 2 vs. Pittsburgh Steelers, Nov 22, 2020

Special Teams Tackles

Interceptions1 vs. Pittsburgh Steelers, Nov 22, 2020Interception Return Yards53 vs. Pittsburgh Steelers, Nov 22, 2020 2 vs. Indianapolis Colts, Oct 15, 2023 2 at Cincinnati Bengals, Sep 30, 2021

## 2023 GAME-BY-GAME REGULAR-SEASON STATISTICS (JAGUARS)

						T	ACKL	ES			١N	ITERC	EPTI	ONS			0. F	UMB				ST			MIS	C		
DATE	OPPONENT	P/S	TK	S	Α	SK	YDS	TFL	YDS	QBH	NO	YDS	LG	TD	PD	FF	FR	TD	YDS	TK	S	Α	FF	FR	S	Α	W/L	SCORE
09/10	at Colts	Р	(	0	0	0.0	0.0	0	0	0	0	0	0	0	0	0	0	0	0	1	1	0	0	0	0	0	W	31-21
09/17	Chiefs	Р	(	0	0	0.0	0.0	0	0	0	0	0	0	0	0	0	0	0	0	1	1	0	0	0	0	0	L	9-17
09/24	Texans	Р	(	0	0	0.0	0.0	0	0	0	0	0	0	0	0	0	0	0	0	1	1	0	0	0	0	0	L	17-37
10/01	Falcons	Р	(	0	0	0.0	0.0	0	0	0	0	0	0	0	0	0	0	0	0	0	0	0	0	0	0	0	W	23-7
10/08	at Bills	Р	(	0	0	0.0	0.0	0	0	0	0	0	0	0	0	0	0	0	0	0	0	0	0	0	0	0	W	25-20
10/15	Colts	Р	C	0	0	0.0	0.0	0	0	0	0	0	0	0	0	0	0	0	0	2	2	0	0	0	0	0	W	37-20
10/19	at Saints	Р	(	0	0	0.0	0.0	0	0	0	0	0	0	0	0	0	0	0	0	0	0	0	0	0	0	0	W	31-24
10/29	at Steelers	Р	(	0	0	0.0	0.0	0	0	0	0	0	0	0	0	0	0	0	0	0	0	0	0	0	0	0	W	20-10
11/12	49ers	Р	(	0	0	0.0	0.0	0	0	0	0	0	0	0	0	0	0	0	0	0	0	0	0	0	0	0	L	3-34
11/19	Titans	Р	(	0	0	0.0	0.0	0	0	0	0	0	0	0	0	0	0	0	0	0	0	0	0	0	0	0	W	34-14
11/26	at Texans	Р	C	0	0	0.0	0.0	0	0	0	0	0	0	0	0	0	0	0	0	0	0	0	0	0	0	0	W	24-21
12/04	Bengals	Р	(	0	0	0.0	0.0	0	0	0	0	0	0	0	0	0	0	0	0	0	0	0	0	0	0	0	L	31-34+
12/10	at Browns	Р	(	0	0	0.0	0.0	0	0	0	0	0	0	0	0	0	0	0	0	1	1	0	0	0	0	0	L	27-31
2023 TO	TALS	13-0	C	0	0	0.0	0.0	0	0	0	0	0	0	0	0	0	0	0	0	6	6	0	0	0	0	0	8-5	

<sup>+ -</sup> Overtime

## 2022 GAME-BY-GAME REGULAR-SEASON STATISTICS (JAGUARS)

								EC	J. 0//				1232	CONTRACT OF THE PARTY OF THE PA			A E	IIVI.			_				VIII			
							TACK					ITERC					0. FL					šΤ			MIS			
DATE	OPPONENT	P/S	T	<b>K</b> :	S /	A S	< YDS	TFL	YDS	QBH	NO	YDS	LG	TD	PD	FF	FR	TD	YDS	ΤK	S	Α	FF	FR	S	Α	W/L	SCORE
09/11	at											I	NAC	TIVE													L	22-28
	Commanders																											
09/18	Colts											- 1	NAC	TIVE													W	24-0
09/25	at Chargers	Р		0	0	0 0	0.0	) 0	0	0	0	0	0	0	0	0	0	0	0	1	1	0	0	0	0	0	W	38-10
10/02	at Eagles	Р		0	0	0.0	0.0	) 0	0	0	0	0	0	0	0	0	0	0	0	0	0	0	0	0	0	0	L	21-29
10/09	Texans	Р		0	0	0.0	0.0	0	0	0	0	0	0	0	0	0	0	0	0	1	0	1	0	0	0	0	L	6-13
10/16	at Colts	Ρ		0	0	0.0	0.0	0	0	0	0	0	0	0	0	0	0	0	0	1	1	0	0	0	0	0	L	27-34
10/23	Giants	Р		0	0	0.0	0.0	0	0	0	0	0	0	0	0	0	0	0	0	0	0	0	0	0	0	0	L	17-23
10/30	Broncos	Ρ		0	0	0.0	0.0	0	0	0	0	0	0	0	0	0	0	0	0	1	0	1	0	0	0	0	L	17-21
11/06	Raiders	Р		0	0	0 0	0.0	) 0	0	0	0	0	0	0	0	0	0	0	0	0	0	0	0	0	0	0	W	27-20
11/13	at Chiefs	Ρ		0	0	0.0	0.0	0	0	0	0	0	0	0	0	0	0	0	0	1	1	0	0	0	0	0	L	17-27
11/27	Ravens	Р		0	0	0 0	0.0	0	0	0	0	0	0	0	0	0	0	0	0	0	0	0	0	0	0	0	W	28-27
12/04	at Lions	Ρ		0	0	0.0	0.0	0	0	0	0	0	0	0	0	0	0	0	0	0	0	0	0	0	0	0	L	14-40
12/11	at Titans	Ρ		3	2	1 0	0.0	0	0	0	0	0	0	0	0	0	0	0	0	0	0	0	0	0	0	0	W	36-22
12/18	Cowboys	Р		0	0	0.0	0.0	) 0	0	0	0	0	0	0	0	0	0	0	0	0	0	0	0	0	0	0	W	40-34+
12/22	at Jets	Р		0	0	0.0	0.0	0 (	0	0	0	0	0	0	0	0	0	0	0	0	0	0	0	0	0	0	W	19-3
01/01	at Texans	Р		0	0	0 0	0.0	0 (	0	0	0	0	0	0	0	0	0	0	0	0	0	0	0	0	0	0	W	31-3
01/07	Titans	Р		0	0	0 0	0.0	0 (	0	0	0	0	0	0	0	0	0	0	0	0	0	0	0	0	0	0	W	20-16
2022 TO	OTALS	15-0		3	2	1 0.	0.0	0	0	0	0	0	0	0	0	0	0	0	0	5	3	2	0	0	0	0	9-8	
	•																											


<sup>+ -</sup> Overtime

						_								••••					•									
						T	ACKL	ES			11	NTERC	EPT	IONS	5		0. F	UMB	}			ST			MIS	C		
DATE	OPPONENT	P/S	TK	S	Α	SK	YDS	TFL	YDS	QBH	NO	YDS	LG	TD	БD	FF	FR	TD	YDS	ΤK	S	Α	FF	FR	S	Α	W/L	SCORE
01/14	Chargers	Р	0	0	0	0.0	0.0	0	0	0	0	0	0	0	0	0	0	0	0	0	0	0	0	0	0	0	W	31-30
01/21	at Chiefs	Р	0	0	0	0.0	0.0	0	0	0	0	0	0	0	0	0	0	0	0	1	0	1	0	0	0	0	L	20-27
2022 TO	OTALS	2-0	0	0	0	0.0	0.0	0	0	0	0	0	0	0	0	0	0	0	0	1	0	1	0	0	0	0	1-1	



				KICKOFF	RETURNS	5			F	PUNT RETU	JRNS				
DATE	OPPONENT	P/S	RET	YDS	AVG	LG	TD	NO	FC	YDS	AVG	LG	TD	W/L	SCORE
09/10	at Colts	Р	0	0	0.0	0	0	0	0	0	0.0	0	0	W	31-21
09/17	Chiefs	Р	0	0	0.0	0	0	0	0	0	0.0	0	0	L	9-17
09/24	Texans	Р	0	0	0.0	0	0	0	0	0	0.0	0	0	L	17-37
10/01	Falcons	Р	0	0	0.0	0	0	0	0	0	0.0	0	0	W	23-7
10/08	at Bills	Р	0	0	0.0	0	0	0	0	0	0.0	0	0	W	25-20
10/15	Colts	Р	0	0	0.0	0	0	0	0	0	0.0	0	0	W	37-20
10/19	at Saints	Р	0	0	0.0	0	0	0	0	0	0.0	0	0	W	31-24
10/29	at Steelers	Р	1	21	21.0	21	0	0	0	0	0.0	0	0	W	20-10
11/12	49ers	Р	0	0	0.0	0	0	0	0	0	0.0	0	0	L	3-34
11/19	Titans	Р	0	0	0.0	0	0	0	0	0	0.0	0	0	W	34-14
11/26	at Texans	Р	0	0	0.0	0	0	0	0	0	0.0	0	0	W	24-21
12/04	Bengals	Р	0	0	0.0	0	0	0	0	0	0.0	0	0	L	31-34+
12/10	at Browns	Р	0	0	0.0	0	0	0	0	0	0.0	0	0	L	27-31
2023 TO	DTALS	13-0	1	21	21.0	21	0	0	0	0	0.0	0	0	8-5	

<sup>+ -</sup> Overtime



# COLE VAN LANEN 70

**POSITION: OFFENSIVE LINEMAN** HT: 6-5 WT: 312 DOB: 4-23-1998 **COLLEGE: WISCONSIN** HOMETOWN: GREEN BAY, WIS.

ACQ: T (G.B.)-'22 **EXP: 3rd YEAR** 





## **KEY TRANSACTIONS**

- Originally selected by Green Bay in the sixth round (214th overall) of the 2021 Draft
   Traded to Jacksonville on 8/23/2022

## PRO

### 2023 (Jaguars)

- 12/10 at CLE: Saw action on special teams
- 12/4 vs. CIN: Saw action on special teams 11/26 at HOU: Inactive

- 11/19 vs. TEN: Inactive 11/12 vs. S.F.: Inactive 10/29 at PIT: Inactive
- 10/19 at N.O.: Saw action on special teams 10/15 vs. IND: Saw action on special teams
- 10/8 at BUF: Inactive
- 10/1 vs. ATL: Did not play against the Falcons
  9/24 vs. HOU: Replaced Anton Harrison on the offensive line after he left the game with an ankle injury... Also saw action on special teams
  9/17 vs. K.C.: Saw action on special teams
- 9/10 at IND: Saw action on special teams

### 2022 (Jaguars)

- Saw action in 16 regular season games and both postseason games
   1/1 at HOU: Saw action on offense and special teams
- 12/22 at NYJ: Saw action on offense and special teams

### 2021 (Jaguars)

Spent majority of the season on the practice squad... Appeared in one game

- Played in 45 games with 19 starts at left tackle in his four seasons with the Badgers, with 18 of those starts coming over his final two
- Earned first-team All-Big Ten honors as a senior in 2020.

  Helped the Badgers rank in the top 15 in the country in rushing in both 2018 (273.4 ypg, No. 6) and 2019 (233.1 ypg, No. 15) as RB Jonathan Taylor posted back-to-back 2,000-yard rushing seasons.
- Received second-team All-Big Ten recognition from the coaches and media as a junior in 2019

- Swept discus and shot put titles at 2015 Wisconsin Division 1 state meet as a junior Invited to 2016 U.S. Army All-American Bowl
- Earned his degree in personal finance
- Father, Thomas, won the Wisconsin Division 2 state titles in discus and shot put for West De Pere (Wis.) High School in 1994

			[	COLE VAN LANEN'S NFL REGULAR SEASON STATISTICS
DATE	TEAM	GP	GS	
2021	Packers	1	0	
2022	Jaguars	16	0	
2023	Jaguars	7	0	
NFL TO	TALS	24	0	

				COLE VAN LANEN'S NFL POSTSEASON STATISTICS
DATE	TEAM	GP	GS	
2021	Packers	0	0	
2022	Jaguars	2	0	
NFL TO	TALS	2	0	



DATE	OPPONENT	P/S		W/L	SCORE
09/10	at Colts	Р		W	31-21
09/17	Chiefs	Р		L	9-17
09/24	Texans	Р		L	17-37
10/01	Falcons		DID NOT PLAY (NON-INJURY)	W	23-7
10/08	at Bills		ON INACTIVE LIST	W	25-20
10/15	Colts	Р		W	37-20
10/19	at Saints	Р		W	31-24
10/29	at Steelers		ON INACTIVE LIST	W	20-10
11/12	49ers		ON INACTIVE LIST	L	3-34
11/19	Titans		ON INACTIVE LIST	W	34-14
11/26	at Texans		ON INACTIVE LIST	W	24-21
12/04	Bengals	Р		L	31-34+
12/10	at Browns	Р		L	27-31
2023 TO	OTALS	7-0		8-5	


<sup>+ -</sup> Overtime

## 2022 GAME-BY-GAME REGULAR-SEASON STATISTICS (JAGUARS)

DATE	OPPONENT	P/S		W/L	SCORE
09/11	at	Р		L	22-28
	Commanders				
09/18	Colts	Р		W	24-0
09/25	at Chargers	Р		W	38-10
10/02	at Eagles		INACTIVE	L	21-29
10/09	Texans	Р		L	6-13
10/16	at Colts	Р		L	27-34
10/23	Giants	Р		L	17-23
10/30	Broncos	Р		L	17-21
11/06	Raiders	Р		W	27-20
11/13	at Chiefs	Р		L	17-27
11/27	Ravens	Р		W	28-27
12/04	at Lions	Р		L	14-40
12/11	at Titans	Р		W	36-22
12/18	Cowboys	Р		W	40-34+
12/22	at Jets	Р		W	19-3
01/01	at Texans	Р		W	31-3
01/07	Titans	Р		W	20-16
2022 TO	OTALS	16-0		9-8	

<sup>+ -</sup> Overtime

DATE	OPPONENT	P/S	W/L	
1/14	Chargers	Р	W	
01/21	at Chiefs	Р	L	
2022 TC	TALS	2-0	1-1	



# TRAVON WALKER 44

**POSITION: OUTSIDE LINEBACKER** HT: 6-5 WT: 272 DOB: 12-18-2000

**COLLEGE: GEORGIA** 

HOMETOWN: THOMASTON, GA.

ACQ: D1-'22 **EXP: 2nd YEAR** 



@44Ytw



ytw\_44



• Originally drafted by Jacksonville in the first round (1st overall) in the 2022 draft

## 2023 (Jaguars)

- 12/10 at CLE: Started at outside linebacker and posted two total tackles (one solo)... Saw action on special teams
- 12/4 vs. CIN: Started at outside linebacker and assisted on four tackles... Recorded a 0.5 sack and saw action on special teams
- 11/26 at HOU: Started at outside linebacker and assisted on two tackles... Posted 0.5 sack and saw action on special teams
- 11/19 vs. TEN: Started at outside linebacker and recorded four total tackles (one solo), one pass defensed and a 0.5 sack... Saw action on special teams
- 11/12 vs. S.F.: Started at outside linebacker and posted two quarterback hits and one pass defensed... Saw action on special teams
- 10/29 at PIT: Started at outside linebacker and recorded two total tackles (one solo), two quarterback hits, one tackle for loss and 1.0 sack for five yards... Saw action on special teams 10/19 at N.O.: Started at outside linebacker and posted one tackle... Saw action on special teams
- 10/15 vs. IND: Started at outside linebacker and recorded four total tackles (one solo), two passes defensed and 0.5 sack for 4.5 yards... v action on special teams
- 10/8 at BUF: Started at outside linebacker and posted one tackle, one guarterback hit and one fumble recovery... Saw action on special
- 10/1 vs. ATL: Started at outside linebacker and recorded two solo tackles, two quarterback hits and 1.0 sack... Saw action on special
- 9/24 vs. HOU: Started at outside linebacker and posted four tackles (three solo), including two tackles for loss... Saw action on special
- 9/17 vs. K.C.: Started at outside linebacker and recorded two total tackles including one tackle for loss... Saw action on special teams
- 9/10 at IND: Started at outside linebacker and posted six tackles (three solo), 1.0 sack for a loss of five yards and saw action on special teams... Made 1.0 sack in Week 1 for the second consecutive season

## 2022 (Jaguars)

- Started 14 of his 15 regular season game appearances and started both postseason games... In the regular season he posted 49 tackles (24 solo), five tackles for loss, 3.5 sacks, one interception and one forced fumble... In the postseason he posted five tackles (two solo), three quarterback hits, one tackle for loss, one pass defensed, and 0.5 sacks
- 1/21 at K.C.: Started at outside linebacker and recorded three tackles (two solo), incluing one tackle for loss, one QB hit, and one pass defensed
  12/11 at TEN: Started at outside linebacker and recorded three tackles (two solo), 1.0 sack, and one forced fumble
- 10/23 vs. NYG: Started at outside linebacker and recorded five tackles (two solo) and recorded 1.0 sack
- 9/11 at WAS: Started at outside linebacker and posted four tackles, including 1.0 sack, and one INT... Walker became the second player in franchise history (Kevin Hardy) to record at least 1.0 sack and one INT in their first career game... It's the first time a player has accomplished the feat in their NFL debut since 2018

## COLLEGE

- In 2021, started at defensive tackle in all 15 games
- Finished with 37 total tackles, second among interior linemen and had 6.0 QB sacks, 7.5 tackles for loss, and a team-high 36 QB hurries
  Career-high seven QB pressures in CFP Championship Game vs. Alabama
  2021 Pre-season third-team All-SEC, as voted by the league's 14 head coaches, as well as by attendees at SEC Media Days
  Freshman All-SEC Team, as voted by the league's 14 head coaches

- His full name is Yury Travon Walker
  Father, Stead Walker served in the Marine Corps

- Fatner, Stead Walker served in the Marine Corps
  Has two older sisters, Charmine and Nakeria
  Recipient of the Bill and Susan Robbins Family Football Scholarship
  Won back to back Class 4A state championships in basketball in high school
  His favorite athlete growing up was Kobe Bryant
  City officials proclaimed Jan. 18, 2022, Travon Walker Day in Walker's hometown, Thomaston, Ga.
  In May of 2023, Walker's No. 44 was officially retired at Upson-Lee High School in his hometown

				TR	AVON	W/	LKER'	'S NFL	REG	ULAR S	SEASOI	N DE	ENSI	VE S	Aik	<b>AIII</b>	8										
			NTERO	EPT	IONS	;		0. F	UMB	3			ST			MIS	SC										
DATE	TEAM	GP	GS	TK	S	Α	TFL	YDS	SK	YDS	QBH	NO	YDS	LG	TD	PD	FF	FR	TD	YDS	TK	S	Α	FF	FR	S	Α
2022	Jaguars	16	15	49	24	25	5	20	3.5	23.0	10	1	9	9	0	2	1	0	0	0	0	0	0	0	0	0	0
2023	Jaguars	13	13	35	15	20	5	17	5.0	25.5	13	0	0	0	0	2	0	1	0	0	0	0	0	0	0	0	0
NFL TO	TALS	29	28	84	39	45	10	37	8.5	48.5	23	1	9	9	0	4	1	1	0	0	0	0	0	0	0	0	0



					(RA)	VON	N WAL	KER'S	NFL	POSTS	EASOI	N DEF	ENSIV	E ST	ATIS	TICS											
					NTERO	EPT	IONS	;		0. F	UME	3			ST			MIS	SC								
DATE	TEAM	GP	GS	TK	S	Α	TFL	YDS	SK	YDS	QBH	ОИ	YDS	LG	TD	PD	FF	FR	TD	YDS	TK	S	Α	FF	FR	S	Α
2022	Jaguars	2	2	5	2	3	1	0	0.5	3.5	3	0	0	0	0	1	0	0	0	0	0	0	0	0	0	0	0
NFL TO	TALS	2	2	5	2	3	1	0	0.5	3.5	3	0	0	0	0	1	0	0	0	0	0	0	0	0	0	0	0

**Fumble Recoveries** 

**Tackles For Loss** 

Interceptions

**Total Tackles** 6 at Indianapolis Colts, Sep 10, 2023

5 at Detroit Lions, Dec 04, 2022

...4 more at 5.

Solo Tackles 3 vs. Houston Texans, Sep 24, 2023

3 at Indianapolis Colts, Sep 10, 2023

...3 more at 3.

Sacks 1.0 at Pittsburgh Steelers, Oct 29, 2023

1.0 vs. Atlanta Falcons, Oct 01, 2023

...4 more at 1.0.

Passes Defensed 1 vs. Tennessee Titans, Nov 19, 2023

1 vs. San Francisco 49ers, Nov 12, 2023

...2 more at 1.

## SINGLE-GAME HIGHS - POSTSEASON: DEFENSIVE

Total Tackles 3 at Kansas City Chiefs, Jan 21, 2023

2 vs. Los Angeles Chargers, Jan 14, 2023

Solo Tackles 2 at Kansas City Chiefs, Jan 21, 2023 Sacks 0.5 vs. Los Angeles Chargers, Jan 14, 2023 **Passes Defensed** 1 at Kansas City Chiefs, Jan 21, 2023 Tackles For Loss

1 at Kansas City Chiefs, Jan 21, 2023

1 at Buffalo Bills, Oct 08, 2023

...5 more at 1.

Interception Return Yards 9 at Washington Commanders, Sep 11, 2022

1 vs. Kansas City Chiefs, Sep 17, 2023

1 at Washington Commanders, Sep 11, 2022

1 at Indianapolis Colts, Sep 10, 2023

## 2023 GAME-BY-GAME REGULAR-SEASON STATISTICS (JAGUARS)

						TΑ	CKLE	S			ΙN	TERC	EPT	ONS			0. F	UME	}			ST			MIS	С		
DATE	OPPONENT	P/S	TK	S	Α	SK	YDS	TFL	YDS	QBH	NO	YDS	LG	TD	PD	FF	FR	TD	YDS	TK	S	Α	FF	FR	S	Α	W/L	SCORE
09/10	at Colts	S	6	3	3	1.0	5.0	1	5	1	0	0	0	0	0	0	0	0	0	0	0	0	0	0	0	0	W	31-21
09/17	Chiefs	S	2	1	1	0.0	0.0	1	2	0	0	0	0	0	0	0	0	0	0	0	0	0	0	0	0	0	L	9-17
09/24	Texans	S	4	3	1	0.0	0.0	2	5	0	0	0	0	0	0	0	0	0	0	0	0	0	0	0	0	0	L	17-37
10/01	Falcons	S	2	2	0	1.0	0.0	0	0	2	0	0	0	0	0	0	0	0	0	0	0	0	0	0	0	0	W	23-7
10/08	at Bills	S	1	1	0	0.0	0.0	0	0	1	0	0	0	0	0	0	1	0	0	0	0	0	0	0	0	0	W	25-20
10/15	Colts	S	4	1	3	0.5	4.5	0	0	2	0	0	0	0	0	0	0	0	0	0	0	0	0	0	0	0	W	37-20
10/19	at Saints	S	1	0	1	0.0	0.0	0	0	0	0	0	0	0	0	0	0	0	0	0	0	0	0	0	0	0	W	31-24
10/29	at Steelers	S	2	1	1	1.0	5.0	1	5	2	0	0	0	0	0	0	0	0	0	0	0	0	0	0	0	0	W	20-10
11/12	49ers	S	0	0	0	0.0	0.0	0	0	2	0	0	0	0	1	0	0	0	0	0	0	0	0	0	0	0	L	3-34
11/19	Titans	S	4	1	3	0.5	4.0	0	0	1	0	0	0	0	1	0	0	0	0	0	0	0	0	0	0	0	W	34-14
11/26	at Texans	S	3	1	2	0.5	4.5	0	0	1	0	0	0	0	0	0	0	0	0	0	0	0	0	0	0	0	W	24-21
12/04	Bengals	S	4	0	4	0.5	2.5	0	0	1	0	0	0	0	0	0	0	0	0	0	0	0	0	0	0	0	L	31-34+
12/10	at Browns	S	2	1	1	0.0	0.0	0	0	0	0	0	0	0	0	0	0	0	0	0	0	0	0	0	0	0	L	27-31
2023 TO	TALS	13-13	35	15	20	5.0	25.5	5	17	13	0	0	0	0	2	0	1	0	0	0	0	0	0	0	0	0	8-5	

<sup>+ -</sup> Overtime


## 2022 GAME-BY-GAME REGULAR-SEASON STATISTICS (JAGUARS)

						ΤA	CKLE	S			ΙN	TERC	EPT	IONS		(	0. Fl	JME	}			ìΤ			MIS	C		
DATE	OPPONENT	P/S	TK	S	Α	SK	YDS	TFL	YDS	QBH	МО	YDS	LG	TD	PD	FF	FR	TD	YDS	TK	S	Α	FF	FR	S	Α	W/L	SCORE
09/11	at Commanders	S	4	3	1	1.0	8.0	1	8	1	1	9	9	0	1	0	0	0	0	0	0	0	0	0	0	0	L	22-28
09/18	Colts	S	2	2	0	0.0	0.0	0	0	1	0	0	0	0	0	0	0	0	0	0	0	0	0	0	0	0	W	24-0
09/25	at Chargers	S	2	0	2	0.0	0.0	0	0	0	0	0	0	0	1	0	0	0	0	0	0	0	0	0	0	0	W	38-10
10/02	at Eagles	S	5	3	2	0.0	0.0	1	2	0	0	0	0	0	0	0	0	0	0	0	0	0	0	0	0	0	L	21-29
10/09	Texans	S	5	3	2	0.0	0.0	0	0	0	0	0	0	0	0	0	0	0	0	0	0	0	0	0	0	0	L	6-13
10/16	at Colts	S	4	1	3	0.0	0.0	0	0	1	0	0	0	0	0	0	0	0	0	0	0	0	0	0	0	0	L	27-34
10/23	Giants	S	5	2	3	1.0	2.0	1	2	1	0	0	0	0	0	0	0	0	0	0	0	0	0	0	0	0	L	17-23
10/30	Broncos	S	5	1	4	0.5	4.0	0	0	1	0	0	0	0	0	0	0	0	0	0	0	0	0	0	0	0	L	17-21
11/06	Raiders	S	2	2	0	0.0	0.0	0	0	0	0	0	0	0	0	0	0	0	0	0	0	0	0	0	0	0	W	27-20
11/13	at Chiefs	S	2	1	1	0.0	0.0	0	0	1	0	0	0	0	0	0	0	0	0	0	0	0	0	0	0	0	L	17-27
11/27	Ravens	S	1	0	1	0.0	0.0	0	0	0	0	0	0	0	0	0	0	0	0	0	0	0	0	0	0	0	W	28-27
12/04	at Lions	S	5	2	3	0.0	0.0	1	6	1	0	0	0	0	0	0	0	0	0	0	0	0	0	0	0	0	L	14-40
12/11	at Titans	S	3	2	1	1.0	9.0	0	0	1	0	0	0	0	0	1	0	0	0	0	0	0	0	0	0	0	W	36-22
12/18	Cowboys											IN	ACT	IVE													W	40-34+
12/22	at Jets											IN	ACT	IVE													W	19-3
01/01	at Texans	Р	0	0	0	0.0	0.0	0	0	1	0	0	0	0	0	0	0	0	0	0	0	0	0	0	0	0	W	31-3
01/07	Titans	S	4	2	2	0.0	0.0	1	2	1	0	0	0	0	0	0	0	0	0	0	0	0	0	0	0	0	W	20-16
2022 TO	TALS	15-14	49	24	25	3.5	23.0	5	20	10	1	9	9	0	2	1	0	0	0	0	0	0	0	0	0	0	9-8	

+ - Overtime



						T	ACKL	ES	١N	ITERC	EPT	IONS			0. F	UMB	}			ST			MIS	C				
DATE	OPPONENT	P/S	TK	S	Α	SK	YDS	TFL	YDS	QBH	NO	YDS	LG	TD	PD	FF	FR	TD	YDS	TK	S	Α	FF	FR	S	Α	W/L	SCORE
01/14	Chargers	S	2	0	2	0.5	3.5	0	0	2	0	0	0	0	0	0	0	0	0	0	0	0	0	0	0	0	W	31-30
01/21	at Chiefs	S	3	2	1	0.0	0.0	1	0	1	0	0	0	0	1	0	0	0	0	0	0	0	0	0	0	0	L	20-27
2022 TO	TALS	2-2	5	2	3	0.5	3.5	1	0	3	0	0	0	0	1	0	0	0	0	0	0	0	0	0	0	0	1-1	



# PARKER WASHINGTON | 11

**POSITION: WIDE RECEIVER** HT: 5-10 | WT: 204 | DOB: 3-21-2002 **COLLEGE: PENN STATE HOMETOWN: SUGARLAND, TEXAS** ACQ: D6-'23



CPW11



cpw11\_



• Originally drafted by Jacksonville in the sixth round (185th overall) of the 2023 Draft

EXP: R

## 2023 (Jaguars)

- 12/10 at CLE: Posted two receptions for 27 yards and a touchdown... Returned five punts for 63 yards
  12/4 vs. CIN: Recorded six receptions for 61 yards and his first-career touchdown... Returned two kicks for 51 yards
  11/26 at HOU: Returned one punt for 22 yards and saw action at wide receiver
  11/19 vs. TEN: Saw action at wide receiver and on special teams after returning from Reserve/Injured List
  10/19 vs. Text saw action at wide receiver and on special teams after returning from Reserve/Injured List

- 10/1 vs. ATL: Saw action at wide receiver and on special teams... Left the game with knee injury
- 9/24 vs. HOU: Inactive
- 9/17 vs. K.C.: Inactive
- 9/10 at IND: Inactive

### COLLEGE

- Caught a pass in every game of his college career, totaling 146 receptions, ranking 10th all-time at Penn State
  Recorded 1,920 receiving yards and scored 12 touchdowns
  Appeared in 32 games and made 24 starts in three seasons
  Was Penn State's primary punt returner in 2022, returning 18 punts for 99 yards

- Sister, Ashton, is a player personnel coordinator for the Chicago Bears
   Cousin Tyler Tolbert plays baseball for the Kansas City Royals

- Enjoys fishing and hunting
   Majored in Recreation, Park and Tourism Management

			PARKER	WASHINGTO	IN'S NFL REG	GULAR SEASO	IN RUSHING	/RECEIVII	NG STATISTI	CS			
		SHING											
DATE	TEAM	GP	GS	NO.	YDS.	AVG.	LG	TD	NO.	YDS.	AVG.	LG	TD
2023	Jaguars	5	1	8	88	11.0	19t	2	0	0	0.0	0	0
NFL TO	TALS	5	1	8	88	11.0	19T	2	0	0	0.0	0	0

			PARKER W	ASHINGTON'S	S NFL REGU	LAR SEASO	IN RETURN S	TATISTICS				
			KICKOFF	RETURNS					<b>PUNT RETU</b>	RNS		
DATE	TEAM	RET.	YDS.	AVG.	LG	TD	NO.	FC	YDS.	AVG.	LG	TD
2023	Jaguars	2	51	25.5	33	0	8	4	90	11.3	26	0
NFL TO	TALS	2	51	25.5	33	0	8	4	90	11.3	26	0

## SINGLE-GAME HIGHS: RUSHING/RECEIVING

Receptions	6 vs. Cincinnati Bengals, Dec 04, 2023	Longest Kickoff Return	<b>3</b> , , , , , , , , , , , , , , , , , , ,
Receiving Yards	2 at Cleveland Browns, Dec 10, 2023 61 vs. Cincinnati Bengals, Dec 04, 2023 27 at Cleveland Browns, Dec 10, 2023	Fair Catches	18 vs. Cincinnati Bengals, Dec 04, 2023 3 at Houston Texans, Nov 26, 2023 1 at Cleveland Browns, Dec 10, 2023
Receiving Average	10.2 vs. Cincinnati Bengals, Dec 04, 2023	Punt Return Yards	63 at Cleveland Browns, Dec 10, 2023
Longest Receptions	19t at Cleveland Browns, Dec 10, 2023		22 at Houston Texans, Nov 26, 2023
	18 vs. Cincinnati Bengals, Dec 04, 2023	Longest Punt Return	26 at Cleveland Browns, Dec 10, 2023
Receiving TDs	1 at Cleveland Browns, Dec 10, 2023		22 at Houston Texans, Nov 26, 2023
	1 vs. Cincinnati Bengals, Dec 04, 2023	Punt Returns	5 at Cleveland Browns, Dec 10, 2023
All-Purpose Yards	112 vs. Cincinnati Bengals, Dec 04, 2023		1 vs. Cincinnati Bengals, Dec 04, 2023
	90 at Cleveland Browns, Dec 10, 2023		2 more at 1.
Kickoff Returns	2 vs. Cincinnati Bengals, Dec 04, 2023	Punt Return Average	12.6 at Cleveland Browns, Dec 10, 2023
Kickoff Return Yards	51 vs. Cincinnati Bengals, Dec 04, 2023	Most TDs	1 at Cleveland Browns, Dec 10, 2023
			1 vs. Cincinnati Bengals, Dec 04, 2023



				REC	EIVING				RUS	HING				
DATE	OPPONENT	P/S	NO.	YDS.	AVG.	LG	TD	NO.	YDS.	AVG.	LG	TD	W/L	SCORE
09/10	at Colts					ON	INACTIVE	LIST					W	31-21
09/17	Chiefs					ON	INACTIVE	LIST					L	9-17
09/24	Texans					ON	INACTIVE	LIST					L	17-37
10/01	Falcons	Р	0	0	0.0	0	0	0	0	0.0	0	0	W	23-7
10/08	at Bills					INJU	JRED RES	ERVE					W	25-20
10/15	Colts					INJU	JRED RES	ERVE					W	37-20
10/19	at Saints					INJU	JRED RES	ERVE					W	31-24
10/29	at Steelers					INJU	JRED RES	ERVE					W	20-10
11/12	49ers					INJU	JRED RES	ERVE					L	3-34
11/19	Titans	Р	0	0	0.0	0	0	0	0	0.0	0	0	W	34-14
11/26	at Texans	Р	0	0	0.0	0	0	0	0	0.0	0	0	W	24-21
12/04	Bengals	Р	6	61	10.2	18	1	0	0	0.0	0	0	L	31-34+
12/10	at Browns	S	2	27	13.5	19t	1	0	0	0.0	0	0	L	27-31
2023 TO	OTALS	5-1	8	88	11.0	19T	2	0	0	0.0	0	0	8-5	

<sup>+ -</sup> Overtime



# DARIOUS WILLIAMS 31

**POSITION: CORNERBACK** HT: 5-9 WT: 187 DOB: 3-15-1993 **COLLEGE: ALABAMA-BIRMINGHAM** HOMETOWN: JACKSONVILLE, FLA. ACQ: UFA (LAR)-'22



@Dee\_Willl2



@dwill\_222



## **KEY TRANSACTIONS**

Originally signed as an undrafted rookie by Baltimore following the 2018 draft
Claimed off of waivers by the Los Angeles Rams on 10/8/18
Signed by Jacksonville as an unrestricted free agent on 3/16/22

EXP: 6th YEAR

#### 2023 (Jaguars)

- 12/10 at CLE: Started at cornerback and recorded two solo tackles, three passes defensed and one interception... Saw action on special
- 12/4 vs. CIN: Started at cornerback and posted seven total tackles (five solo) and one tackle for loss... Saw action on special teams 11/26 at HOU: Started at cornerback and recorded one solo tackle... Saw action on 55 out of 60 defensive snaps
- 11/19 vs. TEN: Started at cornerback and posted two total tackles (one solo) and one pass defensed... Saw action on special teams
- 11/12 vs. S.F.: Started at cornerback and recorded one pass defensed 10/29 at PIT: Started at cornerback and posted three passes defensed and two solo tackles... Played 65 out of 67 defensive snaps and saw action on special teams... Leads the NFL in passes defensed with 14... Holds the longest active streak in the NFL for consecutive games with a pass defensed (nine games), dating back to Week 18 of the 2022 season
- 10/19 at N.O.: Started at cornerback and recorded five total tackles (four solo) and two passes defensed... Saw action on special teams
  10/15 vs. IND: Started at cornerback and played all 78 defensive snaps... Posted three solo tackles, two passes defensed and one interception... Marked his third-straight game recording an interception... Saw action on special teams
  10/8 at BUF: Started at cornerback and posted seven solo tackles, one forced fumble and one interception... Saw action on special teams
  10/1 vs. ATL: Started at cornerback and recorded five total tackles (four solo) and three passes defensed... Recorded an interception resulting in 61-yard touchdown return. Saw action on special teams
- resulting in 61-yard touchdown return... Saw action on special teams
  9/24 vs. HOU: Started at cornerback and posted three total tackles (two solo) and one pass defensed... Saw action on special teams
  9/17 vs. K.C.: Started at cornerback and recorded five total tackles (four solo) and one pass defensed... Posted one forced fumble... Saw
- ction on five special teams plays
- 9/10 at IND: Started at corner back and played in all defensive snaps... Saw action on eight special teams plays

#### 2022 (Jaguars)

- Saw action in 17 regular season games (12 starts) and both postseason games (one start)... In the regular season he posted 53 tackles (35 solo), a career-high 16 passes defensed, and two tackles for loss... In the postseason he posted six tackles (two solo) and one pass defensed... His 16 passes defensed led the team in 2022 and he tied for fourth-most passes defensed across the league
- 1/7 vs. TEN: Started at cornerback and recorded eight tackles (six solo) and one pass defensed
  12/4 at DET: Started at cornerback and recorded three tackles (two solo) and two passes defensed
- 10/23 vs. NYG: Started at cornerback and saw action on special teams... Recorded eight tackles (five solo) and three passes defensed
- 9/25 at LAC: Started at cornerback and posted four tackles (three solo) and two passes defensed

## 2021 (Rams)

- Appeared in 14 games (13 starts) and posted 71 total tackles, nine passes defensed and one fumble recovery
- Won Super Bowl LVI with the Rams

### 2020 (Rams)

- Played in all 16 games (10 starts) and tallied 44 tackles, 14 passes defensed and four INTs (including one pick-six)
   Finished tied for third in the NFC in interceptions (four) and was ranked the fourth-best cornerback in the league by PFF... Also led the
- team in interceptions (four) and passes defensed (14) and registered a career-best 44 tackles

#### 2019 (Rams)

Played in four games with three starts and recorded 11 tackles, four passes defensed and two INTs

### 2018 (Rams/Ravens)

Saw action in four games

- Attended Alabama Birmingham and was named First Team All-America by Pro Football Focus...First Team All-Conference USA
   Started all 13 games at the cornerback position and led Conference USA and ranked fifth in the NCAA in passes defended with 20 (1.5/game) Earned first-team All-SEC honors as a return man and as an all-purpose player in both 2016 and 2017

- Son of Dexter and Renita Williams
- Attended the 2023 NCAA Leadership Development Conference and aspires to become a general manager after he completes his NFL career
- Has one brother, Dexter
- Majored in Communications and Nutrition
- Attended Creekside High School in Jacksvonille



				DARI	OUS 1	WILL	IAMS'	NFL I	REGU	LAR S	EASON	DEF	ENSIV	E ST	ATIS	ics											
							TAC	KLES					NTER	CEPTI	ONS			0. F	UMB				SТ			MIS	SC
DATE	TEAM	GF	GS	TK	S	Α	TFL	YDS	SK	YDS	QBH	NO	YDS	LG	TD	PD	FF	FR	TD	YDS	TK	S	Α	FF	FR	S	Α
2018	Ravens	3	3 0	0	0	0	0	0	0.0	0.0	0	0	0	0	0	0	0	0	0	0	0	0	0	0	0	0	0
					·	·	Wen	t fron	n <b>Bal</b>	timor	e to L.	A. Ra	ms.	·		·	·	Ţ,		·	·			· ·	·		
2018	Rams	1	0	0	0	0	0	0	0.0	0.0	0	0	0	0	0	0	0	0	0	0	0	0	0	0	0	0	0
2018	TOTAL	4	0	0	0	0	0	0	0.0	0.0	0	0	0	0	0	0	0	0	0	0	0	0	0	0	0	0	0
2019	Rams	12	? 3	12	11	1	1	3	0.0	0.0	0	2	0	0	0	4	0	0	1	0	3	3	0	0	1	0	0
2020	Rams	16	10	44	37	7	1	1	0.0	0.0	0	4	21	19	0	14	0	0	0	0	0	0	0	0	0	0	0
2021	Rams	14	13	71	60	11	3	4	0.0	0.0	0	0	0	0	0	9	0	1	0	0	0	0	0	0	0	0	0
2022	Jaguars	17	12	53	35	18	2	1	0.0	0.0	0	0	0	0	0	16	0	0	0	0	0	0	0	0	0	0	0
2023	Jaguars	13	3 13	42	35	7	2	3	0.0	0.0	0	4	72	61t	1	19	2	0	0	0	0	0	0	0	0	0	0
NFL TO	TALS	76	51	222	178	44	9	12	0.0	0.0	0	10	93	61T	1	62	2	1	1	0	3	3	0	0	1	0	0

				I	ARIO	IUS '	WILLI	AMS' I	NFL P	OSTSE	EASON	DEFE	NSIVE	STA	IISII	CS											
							TA	CKLES	3				NTERO	EPTI	ONS			0. F	UMB	3			ST			MIS	SC
DATE	TEAM	GP	GS	TK	S	Α	TFL	YDS	SK	YDS	QBH	NO	YDS	LG	TD	PD	FF	FR	TD	YDS	ΤK	S	Α	FF	FR	S	Α
2018	Rams	0	0	0	0	0	0	0	0.0	0.0	0	0	0	0	0	0	0	0	0	0	0	0	0	0	0	0	0
2020	Rams	2	1	7	6	1	0	0	0.0	0.0	0	1	42	42t	1	2	0	0	0	0	0	0	0	0	0	0	0
2021	Rams	4	4	24	13	11	1	2	0.0	0.0	0	0	0	0	0	3	0	0	0	0	0	0	0	0	0	0	0
2022	Jaguars	2	1	6	2	4	0	0	0.0	0.0	0	0	0	0	0	1	0	0	0	0	0	0	0	0	0	0	0
NFL TO	TALS	8	6	37	21	16	1	2	0.0	0.0	0	1	42	42T	1	6	0	0	0	0	0	0	0	0	0	0	0

Total Tackles	8 vs. Tennessee Titans, Jan 07, 2023	Tackles For Loss	1 vs. Cincinnati Bengals, Dec 04, 2023
	8 vs. New York Giants, Oct 23, 2022		1 vs. Kansas City Chiefs, Sep 17, 2023
Solo Tackles	7 at Buffalo Bills, Oct 08, 2023		7 more at 1.
	7 at Green Bay Packers, Nov 28, 2021	Interceptions	2 vs. Seattle Seahawks, Nov 15, 2020
	1 more at 7.		1 vs. Indianapolis Colts, Oct 15, 2023
Passes Defensed	3 at Cleveland Browns, Dec 10, 2023		6 more at 1.
	3 at Pittsburgh Steelers, Oct 29, 2023	Interception Return Yards	61 vs. Atlanta Falcons, Oct 01, 2023
	4 more at 3.		19 vs. Seattle Seahawks, Nov 15, 2020
Forced Fumbles	1 at Buffalo Bills, Oct 08, 2023	Special Teams Tackles	2 at Atlanta Falcons, Oct 20, 2019
	1 vs. Kansas City Chiefs, Sep 17, 2023		1 at Cleveland Browns, Sep 22, 2019
Fumble Recoveries	1 at Baltimore Ravens, Jan 02, 2022	Special Teams Fumble Recoverie	s 1 at Atlanta Falcons, Oct 20, 2019

## SINGLE-GAME HIGHS - POSTSEASON: DEFENSIVE

	SINULL DAME HIGHS	TOO INCANUM. DEFENSIVE	
Total Tackles	8 at Cincinnati Bengals, Feb 13, 2022 7 at Tampa Bay Buccaneers, Jan 23, 2022	Tackles For Loss Interceptions	1 at Tampa Bay Buccaneers, Jan 23, 2022 1 at Seattle Seahawks, Jan 09, 2021
Solo Tackles	5 at Tampa Bay Buccaneers, Jan 23, 2022 3 at Cincinnati Bengals, Feb 13, 2022 3 more at 3.	Interception Return Yards	42 at Seattle Seahawks, Jan 09, 2021
Passes Defensed	1 at Kansas City Chiefs Ian 21 2023		

## 2023 GAME-BY-GAME REGULAR-SEASON STATISTICS (JAGUARS)

						T/	ACKLE	S			li li	NTERC	EPTI	ONS			0. Fl	JMB	}		5	T			MISC	;		
DATE	OPPONENT	P/S	TK	S	Α	SK	YDS	TFL	YDS	QBH	NO	YDS	LG	TD	PD	FF	FR	TD	YDS	TK	S	A F	F FI	₹	S	Α	W/L	SCORE
09/10	at Colts	S	1	1	0	0.0	0.0	0	0	0	0	0	0	0	1	0	0	0	0	0	0	0	0	0	0	0	W	31-21
09/17	Chiefs	S	5	4	1	0.0	0.0	1	0	0	0	0	0	0	1	1	0	0	0	0	0	0	0	0	0	0	L	9-17
09/24	Texans	S	2	1	1	0.0	0.0	0	0	0	0	0	0	0	1	0	0	0	0	0	0	0	0	0	0	0	L	17-37
10/01	Falcons	S	5	4	1	0.0	0.0	0	0	0	1	61	61	1	3	0	0	0	0	0	0	0	0	0	0	0	W	23-7
10/08	at Bills	S	7	7	0	0.0	0.0	0	0	0	1	0	0	0	1	1	0	0	0	0	0	0	0	0	0	0	W	25-20
10/15	Colts	S	3	3	0	0.0	0.0	0	0	0	1	0	0	0	2	0	0	0	0	0	0	0	0	0	0	0	W	37-20
10/19	at Saints	S	5	4	1	0.0	0.0	0	0	0	0	0	0	0	2	0	0	0	0	0	0	0	0	0	0	0	W	31-24
10/29	at Steelers	S	2	2	0	0.0	0.0	0	0	0	0	0	0	0	3	0	0	0	0	0	0	0	0	0	0	0	W	20-10
11/12	49ers	S	0	0	0	0.0	0.0	0	0	0	0	0	0	0	1	0	0	0	0	0	0	0	0	0	0	0	L	3-34
11/19	Titans	S	2	1	1	0.0	0.0	0	0	0	0	0	0	0	1	0	0	0	0	0	0	0	0	0	0	0	W	34-14
11/26	at Texans	S	1	1	0	0.0	0.0	0	0	0	0	0	0	0	0	0	0	0	0	0	0	0	0	0	0	0	W	24-21
12/04	Bengals	S	7	5	2	0.0	0.0	1	3	0	0	0	0	0	0	0	0	0	0	0	0	0	0	0	0	0	L	31-34+
12/10	at Browns	S	2	2	0	0.0	0.0	0	0	0	1	11	11	0	3	0	0	0	0	0	0	0	0	0	0	0	L	27-31
2023 TC	TALS	13-13	42	35	7	0.0	0.0	2	3	0	4	72	61T	1	19	2	0	0	0	0	0	0	0	0	0	0	8-5	

<sup>+ -</sup> Overtime



1 at Cincinnati Bengals, Feb 13, 2022

...4 more at 1.

						TA	CKLES	5			IN	ITERC	EΡΤ	ONS			0. Fl	JMB	3		S			М	ISC			
DATE	OPPONENT	P/S	TK	S	Α	SK	YDS	TFL	YDS	QBH	ИО	YDS	LG	TD	PD	FF	FR	TD	YDS	TK	SA	FF	FR	Ş	<b>5</b> A	1	W/L	SCORE
09/11	at Commanders	Р	3	3	0	0.0	0.0	1	1	0	0	0	0	0	0	0	0	0	0	0	0 (	) (	0	(	) (	)	L	22-28
09/18	Colts	Р	1	0	1	0.0	0.0	0	0	0	0	0	0	0	0	0	0	0	0	0	0 (	) (	0	(	) (	)	W	24-0
09/25	at Chargers	S	4	3	1	0.0	0.0	0	0	0	0	0	0	0	2	0	0	0	0	0	0 (	) (	0	(	) (	)	W	38-10
10/02	at Eagles	Р	1	1	0	0.0	0.0	0	0	0	0	0	0	0	1	0	0	0	0	0	0 (	) (	0	(	) (	)	L	21-29
10/09	Texans	Р	0	0	0	0.0	0.0	0	0	0	0	0	0	0	1	0	0	0	0	0	0 (	) (	0	(	) (	)	L	6-13
10/16	at Colts	Р	2	1	1	0.0	0.0	0	0	0	0	0	0	0	0	0	0	0	0	0	0 (	) (	0	(	) (	)	L	27-34
10/23	Giants	S	8	5	3	0.0	0.0	0	0	0	0	0	0	0	3	0	0	0	0	0	0 (	) (	0	(	0	)	L	17-23
10/30	Broncos	S	3	0	3	0.0	0.0	0	0	0	0	0	0	0	1	0	0	0	0	0	0 (	) (	0	(	) (	)	L	17-21
11/06	Raiders	S	4	3	1	0.0	0.0	0	0	0	0	0	0	0	1	0	0	0	0	0	0 (	) (	0	(	) (	)	W	27-20
11/13	at Chiefs	S	3	3	0	0.0	0.0	0	0	0	0	0	0	0	0	0	0	0	0	0	0 (	) (	0	(	) (	)	L	17-27
11/27	Ravens	S	3	2	1	0.0	0.0	0	0	0	0	0	0	0	0	0	0	0	0	0	0 (	) (	0	(	) (	)	W	28-27
12/04	at Lions	S	3	2	1	0.0	0.0	0	0	0	0	0	0	0	2	0	0	0	0	0	0 (	) (	0	(	0	)	L	14-40
12/11	at Titans	S	3	2	1	0.0	0.0	1	0	0	0	0	0	0	1	0	0	0	0	0	0 (	) (	0	(	) (	)	W	36-22
12/18	Cowboys	S	2	1	1	0.0	0.0	0	0	0	0	0	0	0	1	0	0	0	0	0	0 (	) (	0	(	) (	)	W	40-34+
12/22	at Jets	S	1	1	0	0.0	0.0	0	0	0	0	0	0	0	2	0	0	0	0	0	0 0	) (	0	(	) (	o	W	19-3
01/01	at Texans	S	4	2	2	0.0	0.0	0	0	0	0	0	0	0	0	0	0	0	0	0	0 0	) (	0	(	0	)	W	31-3
01/07	Titans	S	8	6	2	0.0	0.0	0	0	0	0	0	0	0	1	0	0	0	0	0	0 0	) (	0	(	0	D	W	20-16
2022 TO	TALS	17-12	53	35	18	0.0	0.0	2	1	0	0	0	0	0	16	0	0	0	0	0	0 (	0	0	(	) (	)	9-8	

<sup>+ -</sup> Overtime

						_													-									
						T	ACKL	ES			11	NTERC	EPT	IONS			0. F	UMB	3			ST			MIS	C		
DATE	OPPONENT	P/S	TK	S	Α	SK	YDS	TFL	YDS	QBH	NO	YDS	LG	TD	PD	FF	FR	TD	YDS	TK	S	Α	FF	FR	S	Α	W/L	SCORE
01/14	Chargers	Р	3	0	3	0.0	0.0	0	0	0	0	0	0	0	0	0	0	0	0	0	0	0	0	0	0	0	W	31-30
01/21	at Chiefs	S	3	2	1	0.0	0.0	0	0	0	0	0	0	0	1	0	0	0	0	0	0	0	0	0	0	0	L	20-27
2022 TO	OTALS	2-1	6	2	4	0.0	0.0	0	0	0	0	0	0	0	1	0	0	0	0	0	0	0	0	0	0	0	1-1	



# ANDREW WINGARD | 42

**POSITION: SAFETY** HT: 6-0 WT: 200 DOB: 12-5-1996 **COLLEGE: WYOMING** HOMETOWN: ARVADA, COLO. ACQ: FA-'19

EXP: 5th YEAR



### **KEY TRANSACTIONS**

Originally signed by Jacksonville as an undrafted rookie on 5/10/19

#### 2023 (Jaguars)

- 12/10 at CLE: Recorded three total tackles (two solo), one guarterback hit and one forced fumble... Saw action on special teams
- 12/4 vs. CIN: Posted two total tackles (one solo) and saw action on special teams
- 11/26 at HOU: Saw action at safety and on special teams
- 11/19 vs. TEN: Recorded two tackles on special teams... Saw action at safety
- 11/12 vs. S.F.: Posted six total tackles (two solo) and one tackle on special teams
- 10/29 at PIT: Started at safety and recorded six total tackles (five solo), two passes defensed and one interception... Saw action on special
- 10/19 at N.O.: Posted five total tackles (one solo) and saw action on special teams
- 10/15 vs. IND: Recorded one solo tackle and saw action on special teams
- 10/8 at BUF: Saw action at safety and on special teams 10/1 vs. ATL: Posted two solo tackles and saw action on special teams
- 9/24 vs. HOU: Recorded one tackle and saw action on special teams
  9/17 vs. K.C.: Saw action at safety and on special teams... Posted three tackles (two solo)
- 9/10 at IND: Saw action at safety and on special teams

### 2022 (Jaguars)

- Saw action in 17 regular season games with two starts and both postseason games with one start... In the regular season on defense he posted 23 tackles (19 solo), two tackles for loss, one interception, one pass defensed, and one forced fumble... On special teams he posted 14 tackles (eight solo)... In the postseason he posted one solo tackle
  12/11 at TEN: Started at safety and recorded seven tackles (six solo), including one tackle for loss, one QB hit, and one interception
  12/4 at DET: Started at safety and recorded a season-high nine tackles (seven solo)
  11/27 vs. BAL: Started at safety and saw action on special teams... Recorded two tackles (one solo), one forced fumble, and one special

- teams tackle

## 2021 (Jaguars)

- Finished the season with 86 total tackles (56 solo), 1.0 sack and one interception in 15 games played (15 starts)
   10/17 vs. MIA: Started at safety and totaled seven tackles (five solo), including one tackle for loss
- 9/26 vs. ARI: Started at safety and recorded seven total tackles (four solo), one interception and one pass defensed... Recorded the third INT of his career when he intercepted QB Kyler Murray and returned it 22 yards in the third quarter
   9/19 vs. DEN: Started at safety and tallied a team-high eight tackles, including his second career sack

### 2020 (Jaguars)

- Saw action in 13 games, starting four... Tallied 42 tackles (30), five passes defensed, two INTs and one fumble recovery... Also made eight stops on special teams
- 9/13 vs. IND: Saw action at free safety, recording his first career INT in the fourth quarter, and on special teams, leading the team with
- two special teams stops
  9/20 at TEN: Started at free safety and posted a career-high nine tackles (seven solo)
  11/29 vs. CLE: Started at safety and tallied three tackles (one solo), one pass defensed and his first-career fumble recovery, which he returned for 17 yards

## 2019 (Jaguars)

- Apppeared in all 16 games, making two starts, while compiling 19 tackles (14 solo), 1.0 sack and one forced fumble... Led the team with 11 special teams tackles
- 9/8 vs. K.C.: Made his NFL debut, seeing action at safety and on special teams and totaled one solo tackle and two special teams tackles 12/1 vs. T.B.: Made his first career start at strong safety, recording six tackles (five solo), including a strip-sack, marking the first sack of his career

## COLLEGE

- Finished second in Wyoming school history with 454 tackles while adding 18 passes defensed, 10 INTs and five forced fumbles
- Recorded 87 tackles (46 solo), three passes defensed and two INTs as a senior in 2018, earning First-Team All-Mountain West honors Named First-Team All-Mountain West as a junior in 2017 after totaling 114 tackles and a career-high five INTs
- Recorded 131 total tackles in 2016, which ranked fourth in the FBS and first in the Mountain West Played in all 12 games (11 starts) as a freshman in 2015 and registered 122 total tackles
- His 6.9 solo tackles per game ranked No. 1 in the Mountain West and No. 4 in the NCAA

- Attended Ralston Valley (Arvada, Colo.) High School and rushed for 1,653 yards on 190 carries in his senior season
- Earned first-team all-state honors after totaling 2,702 all-purpose yards
- Father, Dan, was a punter at the University of Nebraska
- Avid skier and golfer



				ANDR	REW V	VING	ARD'S	S NFL	REGL	JLAR	SEASO	N DE	ENSI	VE S	TAT	STIC	S										
							TAC	KLES				ΙN	TERC	EPT	ION:	S		0. F	UMI	3			ST			MIS	SC.
DATE	TEAM	GP	GS	TK	S	Α	TFL	YDS	SK	YDS	QBH	NO	YDS	LG	TD	PD	FF	FR	TD	YDS	ΤK	S	Α	FF	FR	S	Α
2019	Jaguars	16	2	19	14	5	0	0	1.0	3.0	2	0	0	0	0	0	1	0	0	0	11	8	3	0	0	0	0
2020	Jaguars	13	4	42	30	12	3	8	0.0	0.0	0	2	31	19	0	5	0	1	0	17	8	5	3	0	0	0	0
2021	Jaguars	15	15	86	56	30	2	2	1.0	1.0	1	1	23	23	0	1	0	0	0	0	2	1	1	0	0	0	0
2022	Jaguars	17	3	23	19	4	2	1	0.0	0.0	1	1	13	13	0	1	1	0	0	0	14	8	6	0	0	0	0
2023	Jaguars	13	1	27	19	8	0	0	0.0	0.0	1	1	0	0	0	2	1	0	0	0	4	3	1	0	0	0	0
NFL TO	TALS	74	25	197	138	59	7	11	2.0	4.0	5	5	67	23	0	9	3	1	0	17	39	25	14	0	0	0	0

				A	NDR	EW	WINE	ARD'S	S NFL	POST	SEASO	N DE	FENSI	VE S	ATIS	STICS											
							T/	ACKLE	S				NTERO	EPT	IONS	;		0. F	UME	3			ST			MI:	SC
DATE	TEAM	GP	GS	ΤK	S	Α	TFL	YDS	SK	YDS	QBH	Ы	YDS	ŋ	TD	PD	FF	FR	TD	YDS	TK	S	Α	FF	FR	S	Α
2022	Jaguars	2	1	1	1	0	0	0	0.0	0.0	0	0	0	0	0	0	0	0	0	0	1	0	1	0	0	0	0
NFL TO	TALS	2	1	1	1	0	0	0	0.0	0.0	0	0	0	0	0	0	0	0	0	0	1	0	1	0	0	0	0

Total Tackles	9 at Detroit Lions, Dec 04, 2022 9 vs. Houston Texans, Dec 19, 2021 2 more at 9.	Tackles For Loss	3 at Indianapolis Colts, Jan 03, 2021 1 at Tennessee Titans, Dec 11, 2022 2 more at 1.
Solo Tackles	7 at Detroit Lions, Dec 04, 2022 7 at Tennessee Titans, Sep 20, 2020	Interceptions	1 at Pittsburgh Steelers, Oct 29, 2023 1 at Tennessee Titans, Dec 11, 2022
Sacks	1.0 vs. Denver Broncos, Sep 19, 2021		3 more at 1.
Passes Defensed	1.0 vs. Tampa Bay Buccaneers, Dec 01, 2019 2 at Pittsburgh Steelers, Oct 29, 2023	Interception Return Yards	23 vs. Arizona Cardinals, Sep 26, 2021 19 at Indianapolis Colts, Jan 03, 2021
i asses belefised	1 at Tennessee Titans, Dec 11, 2022 6 more at 1.	Special Teams Tackles	3 vs. Tennessee Titans, Nov 19, 2023 3 at Atlanta Falcons, Dec 22, 2019
Forced Fumbles	1 vs. Baltimore Ravens, Nov 27, 2022 1 vs. Tampa Bay Buccaneers, Dec 01, 2019	Longest Opp Fumble Return	17 vs. Cleveland Browns, Nov 29, 2020

Fumble Recoveries 1 vs. Cleveland Browns, Nov 29, 2020

## SINGLE-GAME HIGHS - POSTSEASON: DEFENSIVE

Total Tackles 1 at Kansas City Chiefs, Jan 21, 2023 Solo Tackles 1 at Kansas City Chiefs, Jan 21, 2023

						T/	CKLE	S			ΙN	TERC	EPT	ONS			0. F	UMB				ST			MIS	С		
DATE	OPPONENT	P/S	TK	S	Α	SK	YDS	TFL	YDS	QBH	NO	YDS	LG	TD	PD	FF	FR	TD	YDS	TK	S	Α	FF	FR	S	Α	W/L	SCORE
09/10	at Colts	Р	0	0	0	0.0	0.0	0	0	0	0	0	0	0	0	0	0	0	0	0	0	0	0	0	0	0	W	31-21
09/17	Chiefs	Р	1	1	0	0.0	0.0	0	0	0	0	0	0	0	0	0	0	0	0	0	0	0	0	0	0	0	L	9-17
09/24	Texans	Р	1	1	0	0.0	0.0	0	0	0	0	0	0	0	0	0	0	0	0	0	0	0	0	0	0	0	L	17-37
10/01	Falcons	Р	2	2	0	0.0	0.0	0	0	0	0	0	0	0	0	0	0	0	0	0	0	0	0	0	0	0	W	23-7
10/08	at Bills	Р	0	0	0	0.0	0.0	0	0	0	0	0	0	0	0	0	0	0	0	0	0	0	0	0	0	0	W	25-20
10/15	Colts	Р	1	1	0	0.0	0.0	0	0	0	0	0	0	0	0	0	0	0	0	0	0	0	0	0	0	0	W	37-20
10/19	at Saints	Р	5	4	1	0.0	0.0	0	0	0	0	0	0	0	0	0	0	0	0	0	0	0	0	0	0	0	W	31-24
10/29	at Steelers	S	6	5	1	0.0	0.0	0	0	0	1	0	0	0	2	0	0	0	0	0	0	0	0	0	0	0	W	20-10
11/12	49ers	Р	6	2	4	0.0	0.0	0	0	0	0	0	0	0	0	0	0	0	0	1	1	0	0	0	0	0	L	3-34
11/19	Titans	Р	0	0	0	0.0	0.0	0	0	0	0	0	0	0	0	0	0	0	0	3	2	1	0	0	0	0	W	34-14
11/26	at Texans	Р	0	0	0	0.0	0.0	0	0	0	0	0	0	0	0	0	0	0	0	0	0	0	0	0	0	0	W	24-21
12/04	Bengals	Р	2	1	1	0.0	0.0	0	0	0	0	0	0	0	0	0	0	0	0	0	0	0	0	0	0	0	L	31-34+
12/10	at Browns	Р	3	2	1	0.0	0.0	0	0	1	0	0	0	0	0	1	0	0	0	0	0	0	0	0	0	0	L	27-31
2023 TO	TALS	13-1	27	19	8	0.0	0.0	0	0	1	1	0	0	0	2	1	0	0	0	4	3	1	0	0	0	0	8-5	

<sup>+ -</sup> Overtime

						TA	CKLE	S			IN	TERC	EPTI	ONS			0. Fl	JMB			9	ĬΤ			MIS	С		
DATE	OPPONENT	P/S	TK	S	Α	SK	YDS	TFL	YDS	QBH	NO	YDS	LG	TD	PD	FF	FR	TD	YDS	TK	S	Α	FF	FR	S	Α	W/L	SCORE
09/11	at Commanders	Р	0	0	0	0.0	0.0	0	0	0	0	0	0	0	0	0	0	0	0	1	1	0	0	0	0	0	L	22-28
09/18	Colts	Р	0	0	0	0.0	0.0	0	0	0	0	0	0	0	0	0	0	0	0	2	1	1	0	0	0	0	W	24-0
09/25	at Chargers	Р	0	0	0	0.0	0.0	0	0	0	0	0	0	0	0	0	0	0	0	0	0	0	0	0	0	0	W	38-10
10/02	at Eagles	Р	0	0	0	0.0	0.0	0	0	0	0	0	0	0	0	0	0	0	0	2	2	0	0	0	0	0	L	21-29
10/09	Texans	Р	0	0	0	0.0	0.0	0	0	0	0	0	0	0	0	0	0	0	0	1	1	0	0	0	0	0	L	6-13
10/16	at Colts	Р	0	0	0	0.0	0.0	0	0	0	0	0	0	0	0	0	0	0	0	0	0	0	0	0	0	0	L	27-34
10/23	Giants	Р	0	0	0	0.0	0.0	0	0	0	0	0	0	0	0	0	0	0	0	1	0	1	0	0	0	0	L	17-23
10/30	Broncos	Р	0	0	0	0.0	0.0	0	0	0	0	0	0	0	0	0	0	0	0	1	0	1	0	0	0	0	L	17-21
11/06	Raiders	Р	1	1	0	0.0	0.0	0	0	0	0	0	0	0	0	0	0	0	0	2	1	1	0	0	0	0	W	27-20
11/13	at Chiefs	Р	0	0	0	0.0	0.0	0	0	0	0	0	0	0	0	0	0	0	0	1	0	1	0	0	0	0	L	17-27
11/27	Ravens	S	2	1	1	0.0	0.0	0	0	0	0	0	0	0	0	1	0	0	0	1	0	1	0	0	0	0	W	28-27
12/04	at Lions	S	9	7	2	0.0	0.0	0	0	0	0	0	0	0	0	0	0	0	0	0	0	0	0	0	0	0	L	14-40
12/11	at Titans	S	7	6	1	0.0	0.0	1	1	1	1	13	13	0	1	0	0	0	0	0	0	0	0	0	0	0	W	36-22
12/18	Cowboys	Р	0	0	0	0.0	0.0	0	0	0	0	0	0	0	0	0	0	0	0	1	1	0	0	0	0	0	W	40-34+
12/22	at Jets	Р	1	1	0	0.0	0.0	1	0	0	0	0	0	0	0	0	0	0	0	0	0	0	0	0	0	0	W	19-3
01/01	at Texans	Р	2	2	0	0.0	0.0	0	0	0	0	0	0	0	0	0	0	0	0	1	1	0	0	0	0	0	W	31-3
01/07	Titans	Р	1	1	0	0.0	0.0	0	0	0	0	0	0	0	0	0	0	0	0	0	0	0	0	0	0	0	W	20-16
2022 TO	TALS	17-3	23	19	4	0.0	0.0	2	1	1	1	13	13	0	1	1	0	0	0	14	8	6	0	0	0	0	9-8	

<sup>+ -</sup> Overtime

							ACKL	ES			11	ITERC	EPT	ONS			0. F	UMB			9	T			MIS	C		
DATE	OPPONENT	P/S	TK	S	Α	SK	YDS	TFL	YDS	QBH	NO	YDS	LG	TD	PD	FF	FR	TD	YDS	TK	S.	A	FF I	FR	S	Α	W/L	SCORE
01/14	Chargers	S	0	0	0	0.0	0.0	0	0	0	0	0	0	0	0	0	0	0	0	0	0	0	0	0	0	0	W	31-30
01/21	at Chiefs	Р	1	1	0	0.0	0.0	0	0	0	0	0	0	0	0	0	0	0	0	1	0	1	0	0	0	0	L	20-27
2022 TO	OTALS	2-1	1	1	0	0.0	0.0	0	0	0	0	0	0	0	0	0	0	0	0	1	0	1	0	0	0	0	1-1	